

FOOTBALL GAME NOTES

2023 SCHEDULE

DATE	OPPONENT/TV	TIME (CT)
Sept. 3	vs. Florida State [^] (ABC)	L, 45-24
Sept. 9	vs. Grambling State (SECN+)	W, 72-10
Sept. 16	at Mississippi State* (ESPN)	W, 41-14
Sept. 23	3 vs. Arkansas* (ESPN)	6:00 p.m.
Sept. 30	at Ole Miss* (ESPN)	5:00 p.m.
Oct. 7	at Missouri* (TBA)	TBA
Oct. 14	vs. Auburn* (TBA)	TBA
Oct. 21	vs. Army (TBA)	TBA
Nov. 4	at Alabama* (TBA)	TBA
Nov. 11	vs. Florida* (TBA)	TBA
Nov. 18	vs. Georgia State (TBA)	TBA
Nov. 25	vs. Texas A&M* (TBA)	TBA
Dec. 2	SEC Championship (CBS)	3:00 p.m.
*	Donotoo CEC Compos ^ nout	ral aita

* - Denotes SEC Games | ^ - neutral site All dates & times are Central and Subject to Change

COACH LOCATIONS

On The Field

Kerry Cooks, Safeties Coach Brad Davis, Offensive Line Coach Bob Diaco, Special Teams Coordinator/OLB Cortez Hankton, Recievers Coach John Jancek, Defensive Line Coach Brian Kelly, Head Coach Robert Steeples, Cornerbacks Coach Frank Willson III, Running Backs Coach

In The Press Box

Mike Denbrock. Offensive Coordinator Matt House, Defensive Coordinator Joe Sloan, Quarterbacks Coach

2023

BY THE NUMBERS

Number of times LSU has punted this year, the fewest in the FBS

Number of players with at

15 1Q completions last week for Javden Daniels. least 1 offensive TD for LSU in the most in any quarter in school history

ON THE AIR



Chris Blair, Play-By-Play Doug Moreau, Analyst Gordy Rush, Reporter



Chris Fowler, Play-by-Play Kirk Herbstreit, Analyst Holly Rowe, Reporter

LSU Media Central

Media can access the current media guide, updated statistics and game notes all in one location at www.LSUsports.net/media.

GAME FOUR



September 23, 2023 Tiger Stadium · Baton Rouge, La. 6:00 p.m. CT · ESPN



2-1, 1-0 SEC Record Ranking 12 - AP | 13 - Coaches Last Game Sept. 16, 2023 vs. MSU

W, 41-14

Head Coach Brian Kelly Career Record 296-102-2 LSU Record 12-5 vs. Arkansas 1-0 LSU vs. Arkansas 43-23-2

Arkansas

2-1, 0-0 SEC Record Ranking NR - AP | NR - Coaches Last Game Sept. 16, 2023 vs. BYU

L. 38-31

Head Coach Sam Pittman

Career Record 21-18 Record at Arkansas 21-18

LSU Hosts Arkansas In Annual Battle for The Boot

LSU (2-1, 1-0 SEC) hosts Arkansas (2-1, 0-0 SEC) for a rare early-season matchup with the Razorbacks. It's the earliest the teams have ever played and the first time since Arkansas joined the SEC in 1992 the teams are playing in late November. Saturday's contest will kickoff at 6 p.m. and will be televised on ESPN with Chris Fowler (pxp), Kirk Herbstreit (analyst) and Holly Rowe (sideline) on the call. LSU is coming off a 41-14 win over Mississippi State on Saturday in Starkville, while Arkansas dropped a 38-31 decision to BYU in Fayetteville. LSU beat the Razorbacks, 13-10, last year in Fayetteville. The Tigers enter the game ranked No. 12 in the AP poll and No. 13 in the Coaches poll. Arkansas is unranked. LSU has won 6 of its last 7 games with the Arkansas with the 2021 contest in Tiger Stadium being its only defeat (Lost 16-13 in OT). The game also serves as the annual Battle for the Boot, a 24-karat, 200-pound trophy shaped to resemble the states of Louisiana and Arkansas. The Battle for the Boot dates back to 1996 and LSU has won the trophy 18 times during that span. LSU enters the contest leading the SEC in total offense (537.0 yards per game) and ranked No.2 in the league in scoring (45.7). The Tigers are averaging 344.3 passing yards (No. 3 in SEC) and 192.7 rushing yards (No. 3 in SEC). QB Jayden Daniels has completed 70-of-95 passes for 976 yards, 8 TDs and 1 interception. He's No. 1 in the SEC in total offense (377.0) and passing yards per game (325.3) and No. 2 in total TDs (12). Junior WR Malik Nabers is coming off a career-game vs. Mississippi State with 13 receptions for 239 yards and 2 TDs. He leads the league in receiving yards (393) and ranks No. 2 in receptions (24). RB Logan Diggs leads all LSU running backs in rushing yards (156), followed by Josh Williams (104). Defensively, LSU is coming off its best outing of the year, holding Mississippi State to 201 yards (94 rushing, 107 passing) and 10 first downs. The Tigers are allowing 23.0 point and 338.3 total yards per game (130.7 rushing, 207.7 passing). CB Zy Alexander (16 tackles) and S Major Burns (15) lead LSU in tackles. LB Harold Perkins leads in tackles for loss (2.0), while 5 players have recorded 1 sack (Burns, Wingo, Perkins, Jefferson, and S. Jones).

LSU Coach Brian Kelly: Winningest Active Coach In College Football

Brian Kelly is in his second with the Tigers and has guided LSU to a 12-5 overall mark through 17 games. After inheriting a roster with only 39 scholarship players, Kelly quickly turned LSU into a 10-win team in his first season in 2022 as the Tigers went 10-4 overall, beat Top 10 teams in Ole Miss and Alabama and won the SEC Western Division, Kelly became the most accomplished hire in LSU football history when he was named to the position in December of 2021. He joined the Tigers after 12 years and 113 wins at Notre Dame. He's 296-102-2 overall (32 years) and is the winningest active coach (all divisions) in college football. His coaching resume includes 11 10-win seasons at the FBS level (7 at Notre Dame, 3 at Cincinnati, 1 at LSU), along with 14 bowl/CFP playoff appearances and 3 National Coach of the Year honors (2009 at Cincinnati, 2012 and 2018 at Notre Dame). Kelly's record includes a 113-40 mark at Notre Dame, where he's the winningest coach in school history; 34-6 at Cincinnati (4 years), 19-16 at Central Michigan (3 years) and 118-35-2 at Grand Valley State (13 years). He won two Division II National Championships at Grand Valley State. Kelly is 1-0 against Arkansas.

QUICK NOTES

- · LSU had another productive offensive outing last week, scoring 41 points and racking up 530 yards of offense (163 rushing, 367 passing) in the win over Mississippi State. LSU scored on 7 of its first 8 possessions (5 TDs, 2 FG) in building a 41-7 lead. LSU has outscored its last 2 opponents 113-24.
- · Defensively, the Tigers limited Mississippi State to 7 total yards and 1 first down on its first 5 possessions as LSU built a 24-0 lead. For the game, Mississippi State had 10 first downs, 201 total yards (94 rushing, 107 passing) and punted on 7 of its 10 possessions.
- · Saturday's game vs. Arkansas will be the earliest meeting between the Tigers and Razorbacks in the 67-game series between the teams. It's the first time since Arkansas joined the SEC in 1992 that the teams aren't playing in November. The teams have played 11 times during the month of October, all in the 1920s and 30s, and in Shreveport.
- · LSU QB Jayden Daniels has topped the 400-yard mark for total offense twice this year (425 vs. Mississippi State, 411 vs. Florida State). He now has gone over the 400-yard mark in total offense 3 times in his LSU career, which ranks No. 2 in school history behind Joe Burrow (6).
- · With Jayden Daniels at QB, LSU has scored 12 TDs, kicked 2 FGs and punted only 1 time in its last 15 possessions - final possession vs. Florida State, 6 vs. Grambling (all in first half), and 8 vs. Mississippi State (first 3 quarters).
- · QB Jayden Daniels accounted for 4 TDs (2 pass, 2 rush) vs. Mississippi State marking the fifth time in his LSU career he's been responsible for at least 4 TDs in a game. LSU is 7-0 when **Daniels** passes and rushes for a TD.

- · WR Malik Nabers became the 13th player in LSU history to top the 200-yard mark for receiving yards vs. Mississippi State with 13 receptions for 239 yards and 2 TDs. The 239 yards rank as the fourth-highest total in school history.
- · With 46 career starts, senior QB Jayden Daniels ranks No. 3 among active FBS guarterbacks in games started. He trails only Bo Nix (Oregon) with 50 and Sam Hartman (Notre Dame) with 47. Daniels has started 17 straight games at LSU (12-5) after starting 29 at Arizona State from 2019-21.
- · All 5 starters on LSU's offensive line have at least 13 career starts to their credit with C Charles Turner leading the way with 17. He's followed by LT Will Campbell (16), RG Miles Frazier (16), RT Emery Jones Jr. (15) and LG Garrett Dellinger (13). The group has combined for 77 career starts.
- · Brian Thomas and Malik Nabers stand as the top receiving duo in the SEC as they have combined for 44 catches for 673 yards and 6 TDs. The duo is combining to average 14.7 receptions for 224.3 yards and 2 TDs per
- Junior WR Malik Nabers ran his streak of consecutive games with a reception to 21 vs. Mississippi State. In 28 career games, Nabers has caught 5 passes or more 13 times. He led the SEC in receptions in 2022 with 72.
- · LSU has won 13 straight games when rushing for 200 yards. The Tigers are 1-0 in 2023 when rushing for 200 yards after posting a 6-0 mark in 2022 when eclipsing the mark. The last time LSU rushed for 200 yards on lost came at Texas A&M in the 70T game in 2018 (215 yards).

Arkansas Week

18

Stadium

MONDAY Brian Kelly Press Conference Noon - Lawton Room in Tiger 19 TUESDAY

Player Interviews
5:30 p.m. - Team
Room in Football Ops

20WEDNESDAY

SEC Teleconference 10:00 a.m. - Kelly on call 21

THURSDAY
Coach Kelly PostPractice Press
Conference

5:30 p.m. - Team Room at Football Ops

Brian Kelly Radio Show 7:00 p.m. - TJ Ribs on Acadian Thruway 22

No Media Availability

23 SATURDAY

Gameday LSU vs. Arkansas 6:00 p.m. CT on ESPN 24 SUNDAY No Media Availability

LSU Media Services

Brian Kelly Interviews

Monday Press Conference:

LSU head coach Brian Kelly meets with the media each **Monday of game week in the Lawton Room at Tiger Stadium**. A link to download the press conference will be emailed to members of the media each Monday afternoon during the season. Email Michael Bonnette at mbonnet@lsu.edu to be placed on the distribution list.

Listen To Brian Kelly's Weekly Press Conference

Members of the media can access the audio portion of Coach Kelly's Weekly Press Conference each Monday starting at 12:00 p.m. CT at www.LSUsports.net/live or over the radio in the Baton Rouge area on 104.5 FM.

SEC Teleconference

The 14 SEC coaches are featured on a weekly teleconference each **Wednesday at 10 a.m. CT** during the regular season. Coach Kelly speaks for 10 minutes starting at 10 a.m. Contact the LSU Sports Information Department to obtain the phone number to access the call.

Thursday Post-Practice

Coach Kelly meets with the media in the **Team Meeting Room of the Football Ops Building at approx. 6:00 p.m. each Thursday** during the regular season.

LSU Player Interviews

LSU players are available to the media during a typical game week on **Tuesday** at **6:00 p.m. in the Team Room at Football Ops**. Members of the media are not permitted to contact players on their cell phones under any circumstance.

LSU Video Newsfeed

LSU will be distributing video interviews via BOX during the 2023 season. A link to download the newsfeed will be emailed to members of the media each Monday afternoon during the season. Email Michael Bonnette at mbonnet@lsu.edu to be placed on the distribution list.

LSU Football on Social Media

facebook.com/LSUfootball twitter.com/LSUfootball instagram.com/LSUfootball twitter.com/CoachBrianKelly twitter.com/LSUMediaAlerts LSUsports.net/connect







Communications Office · (225) 578-8226

Michael Bonnette \cdot Assoc. AD/Communications

Coach Kelly and Player Interview Requests |

E-mail: mbonnet@lsu.edu

Kent Lowe · Sr. Assoc. Communications Director

Credentials | E-mail: clowe@lsu.edu

Brandon Berrio · Executive Director of Social Media and Branding

E-mail: bberri1@lsu.edu

Rece Beaugh · Graduate Assistant

E-mail: rbeaug1@lsu.edu

Kirby Koch · Graduate Assistant

E-mail: kkoch11@lsu.edu

South Stadium Productions

Cody Worsham · Associate AD/Chief Brand Officer

Branding | E-mail: cworsham@lsu.edu

Emily Dixon · Assistant AD/Chief of Creative Content

Video | E-mail: emily@lsu.edu

Jason Feirman · Executive Director/Creative Design

Logos | E-mail: jfeirman@lsu.edu

 $\textbf{Lindsey Thompson} \cdot \textbf{Director of Football Design}$

Graphics | E-mail: lthompson1@lsu.edu

 $\textbf{Gus Stark} \cdot \textbf{Director of Football Photography}$

Photos | E-mail: astar18@lsu.edu

LSU Director of Digital Media

Todd Politz - todd@lsusp.com Network Operations/SEC Network

John Schiebe - jschieb@lsu.edu

LSU Radio

Chris Blair - chris@lsusp.com

LSUsports.net/media

The Official Website of LSU Athletics is home to all the football information you need. Schedules, results, rosters, bios, statistics and game notes can be found and are always up to date. The Media section has SID emails, credential requests and branding information.

CollegePressBox.com

Collegepressbox is the official media website for Division I football. Access and download game notes, quotes, statistics, media guides, headshots, logos and more for all FBS schools, conferences, postseason games, awards and the College Football Playoff. For access, please register for an account at collegepressbox.com/register.



Brian Kelly

Head Coach

@CoachBrianKelly

Overall Record: 296-102-2 LSU Record: 12-5

- · SEC Western Division Champion 2022
- · National Coach of the Year 2009, 2012, 2018
- · College Football Playoff Berths 2018, 2020
- · BCS Championship Finalist 2012
- · All-Time Winningest Coach at Notre Dame (113)
- · NCAA Division II National Champion 2002, 2003

THE KELLY FILE

Year at LSU: Second	
Birthdate: October 25, 1961 in Everett, Mass.	
Wife: Paqui	
Children: Patrick, Grace, and Kenzel	
High School: St. John's Prepatory School (Danvers, Mass	s.)
College: Assumption College (Mass.), 1983	

OVERALL HEAD COACHING RECORD

SCHOOL	YEARS	OVERALL RECORD
Grand Valley State	1991-2003	118-35-2 (.761)
Central Michigan	2004-06	19-16 (.543)
Cincinnati	2006-09	34-6 (.850)
Notre Dame	2010-21	113-39 (.743)
LSU	2022-pres.	12-5 (.706)
Overall	1991-2023	296-102-2

PLAYING EXPERIENCE

1979-83 Assumption College (club) - Linebacker

COACHING EXPERIENCE

1987-89	Grand Valley State (graduate assistant)
1989-90	Grand Valley State (defensive coordinator)
1991-2003	Grand Valley State (head coach)
2004-06	Central Michigan (head coach)
2006-09	Cincinnati (head coach)
2010-21	Notre Dame (head coach)
2022-pres	LSU (head coach)

YEAR-BY-YEAR HEAD COACHING RECORD

YEAR	SCHOOL	OVERALL RECORD
1991	Grand Valley State	9-3
1992	Grand Valley State	8-3
1993	Grand Valley State	6-3-2
1994	Grand Valley State	8-4
1995	Grand Valley State	8-3
1996	Grand Valley State	8-3
1997	Grand Valley State	9-2
1998	Grand Valley State	9-3
1999	Grand Valley State	5-5
2000	Grand Valley State	7-4
2001	Grand Valley State	13-1
2002	Grand Valley State	14-0
2003	Grand Valley State	14-1
2004	Central Michigan	4-7
2005	Central Michigan	6-5
2006	Central Michigan	9-4
2006	Cincinnati	1-0
2007	Cincinnati	10-3
2008	Cincinnati	11-3
2009	Cincinnati	12-0
2010	Notre Dame	8-5
2011	Notre Dame	8-5
2012	Notre Dame	12-1
2013	Notre Dame	9-4
2014	Notre Dame	8-5
2015	Notre Dame	10-3
2016	Notre Dame	4-8
2017	Notre Dame	10-3
2018	Notre Dame	12-1
2019	Notre Dame	11-2
2020	Notre Dame	10-2
2021	Notre Dame	11-1
2022	LSU	10-4
2023	LSU	2-1
TOTAL		296-102-2

When Brian Kelly was hired away from Notre Dame in December of 2021, LSU announced at the time that "the search for LSU Football's next championship head coach

The most accomplished hire in program history, Kelly wasted little time in making his impact felt, leading the Tigers to a 10-win season and the SEC Western Division title. Despite inheriting a roster with only 39 scholarship players remaining from the 2021 season, Kelly guided the Tigers to Top 10 wins over Ole Miss and Alabama along with road victories over Auburn. Florida and Arkansas.

The Tigers capped the season with a resounding 63-7 win over Purdue in the Citrus Bowl completing one of the biggest turnarounds in college football a year ago.

Kelly, who has more victories than any active coach in major college football, was named LSU's 34th head football coach on December 1, taking over a program that has won four national championships.

Kelly's 10 wins at LSU in 2022 ran his career win total to 294 in 32 years as a head coach and it marked the 11th time he led a team to 10 or more wins in a season at the FBS level. Overall, Kelly has had teams reach double-figure wins 17 times with his teams winning nine games on five other occasions. His coaching career includes 13 seasons at Grand Valley State, three at Central Michigan, four at Cincinnati, 12 at Notre Dame and one

His overall mark of 296-102-2 puts him ahead of Alabama's Nick Saban (287) and North Carolina's Mack Brown (271) on the list of most victories by an active FBS head coach. Only twice during Kelly's 32-year coaching career has he had a team finish below 500

Kelly is also one of only five active FBS coaches who have guided their programs to multiple undefeated regular seasons since 2009 and he's led teams to one berth in the BCS National Championship Game and to a pair of College Football Playoff appearances. Overall, his teams have appeared in bowl games 14 times.

Prior to taking over at LSU in 2022, Kelly spent 12 years as the head coach at Notre Dame where he became the school's winningest coach with 113 victories, moving past legendary Knute Rockne for the top spot on the list. Kelly left Notre Dame with a 113-40 overall mark and his teams averaged 10 wins a season over his last five years - 54-9 during that span - with Irish.

During his Notre Dame career, Kelly led the Irish to the 2012 BCS national title game as well as College Football Playoff appearances in 2018 and 2020. He was named National Coach of the Year by numerous outlets in 2012 and 2018. He's the only coach to win the Home Depot Coach of the Year Award more than once, and he's done it three times (2009,

In 12 seasons at Notre Dame, Kelly's teams won at least 10 games seven times, including 2021, as the Irish posted an 11-1 mark and were ranked as high as No. 5 in the nation during his final season in South Bend, Kelly's final five seasons at Notre Dame saw the Irish win at least 10 games each year, including a 12-1 mark in 2018 and 11-2 in 2019.

Individually, Notre Dame players claimed eight consensus All-America honors playing for Kelly, while the Irish had players win nine national awards during that span. Kelly's Notre Dame teams produced 55 NFL Draft picks since 2012, including 10 in the first round.

Academically under Kelly, the Irish had eight players earn the prestigious CoSIDA Academic All-America honor, and three were selected as National Football Foundation Scholar-Athletes. As a team, Notre Dame consistently ranked among the nation's top four in the NCAA's Graduation Success Rate.

Prior to joining the Irish, Kelly transformed Cincinnati into a football powerhouse, winning Big East titles in 2008 and 2009. In three years at Cincinnati, the Bearcats won 34 games and appeared in the Orange and Sugar Bowls. In 2007, Kelly led Cincinnati to the school's first-ever 10-win season with a 10-3 mark and a win in the PapaJohns.com Bowl. In his final season at Cincinnati, Kelly's team posted a 12-0 regular season mark and earned a berth to the Sugar Bowl.

Kelly's first Division I head coaching position came in 2004 when he took over at Central Michigan. In three years with the Chippewas, Kelly's teams won 19 games, claimed the Mid-American Conference title in 2006 and appeared in a bowl game for the first time in 12 years.

Kelly's first head coaching job came at Division II Grand Valley State in 1991, a position he held for 13 years. In 13 years at Grand Valley, Kelly won 118 games, won five straight conference titles and made six Division II playoff appearances. He led the Lakers to back-to-back national titles in 2002 and 2003, going 14-0 and 14-1, respectively. He won 41 games during his final three years in

A native of Everett, Mass., Kelly was a four-year letterwinner at linebacker and twotime team captain at Assumption College in Worcester, Mass. He graduated from Assumption in 1983 with a degree in political science.

Kelly and his wife Paqui have three children - Patrick, Grace and Kenzel. The Kellys are active in community outreach and have established the Kelly Cares Foundation which has donated nearly \$8 million to support causes related to the fight against breast cancer since its founding in 2008.



WINNINGEST ACTIVE FBS HEAD COACHES

RANK	NAME	SCHOOL	YEARS	WINS	
1.	Brian Kelly	LSU	32	296	
2.	Nick Saban	Alabama	28	287	
3.	Mack Brown	North Carolina	34	271	
4.	Kirk Ferentz	lowa	27	201	
5	Willie Fritz	Tulane	24	199	

NOTABLE HONORS

2018

Home Depot National Coach of the Year Stallings National Coach of the Year Bobby Dodd National Coach of the Year AP National National Coach of the Year

2012

AP National Coach of the Year Walter Camp National Coach of the Year Sporting News National Coach of the Year Home Depot National Coach of the Year Liberty Mutual National Coach of the Year AFCA National Coach of the Year

2009

Home Depot National Coach of the Year

BOWL EXPERIENCE

SEASON	BOWL	TEAM	OPPONENT	RESULTS
2006	International	Cincinnati	Western Michigan	W, 27-24
2007	Papajohns.com	Cincinnati	Southern Mississippi	W, 31-21
2008	Orange	Cincinnati	Virginia Tech	L, 20-7
2010	Sun	Notre Dame	Miami	W, 33-17
2011	Champs Sports	Notre Dame	Florida State	L, 18-14
2012	BCS Championship	Notre Dame	Alabama	L, 42-14
2014	Music City	Notre Dame	LSU	W, 31-28
2015	Fiesta	Notre Dame	Ohio State	L, 44-28
2017	Citrus	Notre Dame	LSU	W, 21-17
2018	Cotton (CFP Semi)	Notre Dame	Clemson	L, 30-3
2019	Camping World	Notre Dame	Iowa State	W, 33-9
2020	Rose (CFP Semi)	Notre Dame	Alabama	L, 31-14
2023	Citrus	LSU	Purdue	W, 63-7



LSU President William F. Tate, Coach Brian Kelly and Athletics Director Scott Woodward.



Brian Kelly with (I-r) daughter Grace, wife Paqui, sons Kenzel and Patrick.

TRACKING THE TIGERS

WEEK	AP	COACHES	CFP
Preseason	5	5	
Week 2	14	14	
Week 3	14	14	
Week 4	12	13	
Week 5			
Week 6			
Week 7			
Week 8			
Week 9			
Week 10			
Week 11			
Week 12			
Week 13			
Week 14			
Week 15			

COACHES POLL

RK.	TEAM	REC.	POINTS	PREV
1	Georgia (62)	3-0	1598	1
2	Michigan (1)	3-0	1514	2
3	Florida State	3-0	1396	3
4	Ohio State (1)	3-0	1394	4
5	USC	3-0	1325	5
6	Texas	3-0	1312	6
7	Penn State	3-0	1224	7
8	Washington	3-0	1164	8
9	Notre Dame	4-0	1044	11
10	Utah	3-0	967	12
11	Oregon	3-0	946	13
12	Alabama	2-1	886	10
13	LSU	2-1	808	14
14	Oklahoma	3-0	683	16
15	Oregon State	3-0	660	17
16	Ole Miss	3-0	602	19
17	North Carolina	3-0	592	18
18	Duke	3-0	469	20
19	Colorado	3-0	435	21
20	Tennessee	2-1	362	9
21	Miami	3-0	298	23
22	lowa	3-0	206	24
23	Clemson	2-1	193	22
24	Washington State	3-0	160	NR
25	UCLA	3-0	156	25

3 Texas (3) 3-0 1380 4 Florida State (1) 3-0 1378 3 5 5 USC 3-0 1296 6 Ohio State 3-0 1291 6 Penn State 3-0 1217 8 Washington 3-0 1194 8 9 Notre Dame 4-0 1066 9 3-0 13 10 Oregon 942 3-0 11 Utah 921 12 LSU 805 14 12 2-1 13 Alabama 796 10 14 Oregon State 3-0 715 16 15 Ole Miss 3-0 657 17

3-0

3-0

3-0

3-0

3-0

3-0

2-1

3-0

2-1

606

567

530

509

359

278

204

198

125

103

REC

3-0

3-0

POINTS

1566

1481

PREV

2

19

20

21

18

22

23

24

11

25

NR

AP POLL

Georgia (57)

Michigan (2)

Oklahoma

Colorado

Duke

Miami

UCLA

lowa

Florida

Tennessee

North Carolina

Washington State 3-0

RK. TEAM

16

17

18

19

20

21

22

23

24

25

NOTEBOOK

LSU Hosts Arkansas In First-Ever September Contest Between Teams

LSU returns to Tiger Stadium on Saturday, hosting SEC Western Division rival Arkansas at 6 p.m. on ESPN. Saturday's contest will be the earliest LSU and Arkansas have met in football as the teams have played in mid-to-late November since the Razorbacks joined the SEC in 1992. LSU and Arkansas have played 11 times in October – all coming in the 1920s and 30s – with those games taking place at State Fair Stadium (now Independence Stadium) in Shreveport. LSU won last year's game, 13-10, in Fayetteville and have won 6 of the past 7 games against the Razorbacks. Arkansas' only win during that span came in 2021 in Tiger Stadium by a 16-13 count in overtime. The past 3 games between the teams have been decided by a total of 9 points.

What's a Few Degrees

With LSU and Arkansas playing in September for the first time, there will be quite the difference in temperature when the teams meet on Saturday. Last year in Fayetteville, kickoff temperature was 34 degrees and the field was covered with ice when the Tigers arrived at the stadium a year ago. There's a 100 percent chance that there won't be ice on the field in Tiger Stadium on Saturday as temperatures are expected to be near 90 degrees at kickoff.

LSU vs. Arkansas Trophy Game: The Golden Boot

First introduced prior to the 1996 season, LSU and Arkansas face each other every year for the Golden Boot, a 24-karat gold, 200-pound trophy molded to resemble the states of Louisiana and Arkansas. The Boot is valued at over \$10,000 and is believed to be one of the heaviest trophies awarded in a college football rivalry. LSU currently has possession of the Boot following last year's 13-10 win in Fayetteville. Since being introduced in 1996, LSU has won the Boot 18 times, while the Razorbacks have won the game and taken possession of the trophy 9 times. The Boot will sit on the LSU sideline during the game on Saturday.

LSU in the Polls

The Tigers jumped two spots to No. 12 in this week's AP poll following the win over Mississippi State. LSU moved up one position this week to No. 13 in the Coaches poll.

LSU-Arkansas Series: LSU leads 43-23-2

LSU won last year's meeting in Fayetteville, 13-10, and has won 6 of the past 7 games against the Razorbacks to take a 43-23-2 advantage in the series. This will be the earliest meeting between the teams as LSU and Arkansas have never played during the month of September. Since Arkansas joined the SEC in 1992, the teams have met in mid-to-late November each year. The series dates back to 1901 when the Tigers beat the Razorbacks, 15-0, in Baton Rouge. From 1913-36, the teams played in Shreveport, La., as part of the State Fair Classic. LSU and Arkansas have also met twice in the Cotton Bowl – the first being what's dubbed the "Ice Bowl" on Jan. 1, 1947 as the teams battled to a scoreless tie. LSU beat No. 2-ranked Arkansas, 14-7, in the 1966 Cotton Bowl. The teams didn't play again until Arkansas joined the SEC in 1992. Since then, LSU is 20-11 against the Razorbacks, which includes a 12-3 mark in Tiger Stadium. Of the 31 games between the teams as conference rivals, 12 have been decided by a touchdown or less and 3 have gone to overtime.

Up Next: LSU Travels to Ole Miss

LSU hits the road for the first of two straight games away from Tiger Stadium when the Tigers face Ole Miss in Oxford. Kickoff is scheduled for 5 p.m. CT on ESPN. LSU remains on the road the following week, traveling to Missouri on Oct. 7.

LSU's Arkansas Ties

LSU offensive line coach **Brad Davis** spent the 2020 season on the staff at Arkansas. LSU **S Greg Brooks** played 3 years at Arkansas, starting 31 games from 2019-21 before transferring to LSU last year. Arkansas' roster features 2 former LSU players in **CB Dwight McGlothern** (played at LSU in 2020-21) and **DL Landon Jackson** (played at LSU in 2021).

Daniels and Nabers Share SEC Offensive Player of the Week Honors

QB Jayden Daniels and WR Malik Nabers became just the fifth duo from the same team to share SEC Offensive Player of the Week honors after their performance against Mississippi State. The SEC began honoring players of the week in 1985. Against Mississippi State, Daniels completed his first 13 passes and went on to connect on 30-of-34 attempts for 361 yards and a pair of TDs. He also rushed for 64 yards and two scores as he accounted for 425 yards of offense in the LSU victory. Daniels set the LSU mark for completion percentage (min. 25 attempts) at 88.2 percent. Daniels also set the LSU mark for completions in a quarter with 15 during the opening 15 minutes of play. His lone incompletion in the first half was a pass he intentionally threw away after being pressured out of the pocket. Daniels led LSU on scoring drives on seven of its first eight possessions as the Tigers built a 41-7 lead early in the fourth quarter before giving way to Garrett Nussmeier. Daniels' top target against Mississippi State was Nabers, who caught 13 passes for 239 yards and two TDs. Nabers caught TD passes of 26 and 33 yards. He also had catches of 45 and 48 yards and nine of his 13 receptions resulted in either a first down or a touchdown. In the first half, Nabers tied an LSU record with 10 receptions for 188 yards. The 188 yards rank as the fourth-most in school history in any half of football. Nabers currently leads the SEC in receptions per game (8.0), receiving yards (393) and is tied for second in TD receptions with three. Last year, he led the SEC in receptions with 72 and ranked No. 2 in the league in receiving yards with 1,017.

LSU's 2023 Player of the Week Honors:

Game Player Award
Miss. State QB Jayden Daniels SEC Co-Offensive Player of the Week
WR Malik Nabers SEC Co-Offensive Player of the Week

NOTEBOOK

Past SEC Co-Offensive Player of the Week Honors Shared by Teammates

With **Jayden Daniels** and **Malik Nabers** sharing SEC Co-Offensive Player of the Week honors this week, it marked only the fifth time since the league began its weekly awards in 1985 that this has occurred. Here are the other times teammates shared SEC Offensive Player of the Week honors:

Year	Players	Opponent
2019	Joe Burrow/Clyde Edwards-Helaire (LSU)	Alabama
2011	Tyler Wilson/Jarius Wright (Arkansas)	Texas A&M
1990	Andy Kelly/Carl Pickens (Tennessee)	Kentucky
1986	Tommy Hodson/Wendell Davis (LSU)	Notre Dame

With Daniels At QB, Tigers Have Scored on 14 Of Last 15 Possessions

LSU goes into the Arkansas game riding a streak of scoring points on 14 of its last 15 possessions (12 TDs, 2 FGs) with **QB Jayden Daniels** in the game. Against Mississippi State, **Daniels** directed LSU to points on 7 of the 8 possessions he was in the contest. LSU scored 5 TDs and kicked 2 field goals in building a 41-7 lead early in 4Q before giving way to backup Garrett Nussmeier. Against Grambling in week 2, **Daniels** played only the first half and guided LSU to TDs on all 6 of his possessions. LSU scored on its final possession in week 1 vs. Florida State. During this 15-possesion stretch, Daniels has completed 49-of-59 passes for 705 yards, 8 TDs and no interceptions. He's also rushed for 157 yards and 2 TDs during that span as he's accounted for 10 of LSU's 12 touchdowns during this stretch. Here's a look at LSU's run of scoring with **Daniels** at QB:

Game	Noteworthy
Florida State	Scored on a 75-yard TD on final possession of game
Grambling	Scored 6 first half TDs - Did not punt in the game

Miss. State Scored TDs on 7 of 8 possessions (5 TDs, 2 FG); punted 1 time on a Daniels possession

Daniels Keeps Adding to His List of LSU Records

Madannaudlan

Jayden Daniels, one of the most dynamic quarterbacks in college football, is back for his second season as the starter for the Tigers after leading LSU to a 10-4 mark and the SEC Western Division title in 2022. A first-team preseason All-SEC by both the media and the SEC Coaches, **Daniels** opened 2023 with 411 yards of total offense (347 passing, 64 rushing) against Florida State. A year ago, **Daniels** set LSU records for rushing yards (875) and rushing TDs (11) by a quarterback. A year ago, **Daniels** well first player in LSU history to run for 3 TDs and pass for 3 TDs in the same game (at Florida in 2022). **Daniels** was one of only 2 quarterbacks (other was John Ryhs Plumlee of UCF) in FBS to rush for 800 yards (885) and throw for at least 2,500 yards (2,913). Here's a look at some of **Daniels**' notable accomplishments in his 17-games with the Tigers:

2023

- · Most total yards of offense in a season-opener in LSU history (411 vs. Florida State)
- · Most passing yards in a season-opener in school history (347 vs. Florida State)
- · Led LSU in rushing for 10th time in his career (64 yards vs. Mississippi State)
- · 5 TD passes vs. Grambling, a career-best and ties for third-highest total in LSU history
- · Had his LSU career-best 425 total yards (361 passing, 64 rushing) vs. Mississippi State
- Rushed (2) and passed (2) for 4 TDs vs. Mississippi State marking 7th time at LSU he's rushed/passed for TDs in same game (LSU is 7-0 in those games)

2022

- · Single-season record holder for rushing yards by a quarterback (885)
- · Single-season record holder for rushing TDs by a quarterback (11)
- · First player to rush for 3 TDs and pass for 3 TDs in a game decided in regulation (at Florida)
- First player to rush for 100 yards and pass for 200 yards in a game decided in regulation (vs. Florida State)
- \cdot Became only player in school history to rush for 100 yards and pass for 200 yards in a game in same season when he did it a second time vs. Ole Miss (121 rush, 247 pass)
- Did it a third time vs. UAB with 111 rushing yards and 297 passing yards
- First quarterback to lead LSU to wins at Auburn and at Florida in same season
- \cdot First quarterback to rush for a TD and pass for a TD in same game six times
- · 32 completions vs. Tennessee ties for No. 3 in single-game LSU history
- · 28 TDs accounted for ties for No. 4 in single-season LSU history
- · 3,798 yards of total offense (885 rushing, 2,913 passing) ranks No. 2 in single-season LSU history
- · Led all QBs nationally in rushing yards with 885 yards
- One of only 2 QBs nationally with 800-plus rushing yards and 2,500-plus passing yards

Daniels Ranks No. 2 to Only Burrow at LSU in Career 400-Yard Total Offense Games

QB Jayden Daniels had 400-yards of total offense for the third time of his LSU career vs. Mississippi State with 425 vs. the Bulldogs. It's the second time this year **Daniels** has gone over the 400-yard mark for total offense – he opened the season with 411 yards (367 passing, 64 rushing) against Florida State. Only Heisman Trophy winner Joe Burrow has more 400-yard games in LSU history than **Daniels**. Burrow did it 6 times during his career at LSU from 2018-19. Here's a look at **Daniels**' 400-yards of total offense games:

ame i	(Season)	State	
Jaille	Jeasuii	Jiai	3

UAB (2022) 408 total yards (297 passing, 111 rushing) Florida State (2023) 411 total yards (347 passing, 64 rushing) Miss. State (2023) 425 total yards (361 passing, 64 rushing)

TIGER TRENDS			
	2023	Kelly	Streak
August	0-0	0-0	W1
September	2-1	5-2	W2
October November	0-0	3-1 3-1	W2
December-January	0-0	1-1	L1 W1
LSU's Conference Recor		1-1	VVI
at home	0-0	3-1	W2
on the road	1-0	4-3	W1
LSU's Non-Conference F	lecord.		
at home	1-0	4-0	W4
on the road	0-0	0-0	L1
neutral LSU vs. Ranked Oppone	0-1	1-2	L1
at home	0-0	2-0	W2
on the road	0-0	0-1	L1
neutral	0-1	0-1	L1
LSU's Record in Games			
decided by 7 pts or less	0-0	3-1	W3
decided by 3 pts or less	0-0	3-1	W3
Away/neutral during day	1-0 0-1	4-1 1-3	W2 L2
Away/neutral at night Home during day	0-0	0-1	L2
Home at night	1-0	6-0	W6
LSU's Record When Sco		0 0	****
less than 20 points	0-0	1-1	W1
20+ points	2-1	9-3	W2
30+ points	2-0	9-1	W3
LSU's Record When Allo			14/0
14 or fewer points	2-0 1-0	6-0 8-1	W6 W5
24 or fewer points 25+ points	0-1	3-4	L3
LSU's Record When	0 1	0 4	LO
Leading after the 1st qtr	2-0	6-1	W6
Trailing after the 1st qtr	0-0	5-3	L2
Tied after the 1st qtr	0-1	0-1	L2
Leading at halftime	2-1	9-1	W2
Trailing at halftime	0-0	3-4	L2
Tied at halftime Leading after the 3rd qtr	0-0 2-0	0-0 11-0	L1 W11
Trailing after the 3rd qtr	0-1	1-5	L4
Tied after the 3rd qtr	0-0	0-0	L1
LSU's Record With			
less than 300 yds total of	f. 0-0	2-0	W2
300+ yards total offense	2-1	8-4	W2
400+ yards total offense	2-1	7-1	W2
500+ yards total offense	2-0	8-1	W3
600+ yards total offense	1-0 0-0	2-0 0-2	W2 L2
less than 100 yards rush 100+ yards rushing	2-1	8-2	W2
150+ yards rushing	2-0	10-1	W3
200+ yards rushing	1-0	5-0	W5
250+ yards rushing	1-0	3-0	W3
less than 200 yards pass	0-0	3-1	L1
200+ yards passing	2-1	9-3	W2
300+ yards passing	2-1	6-2	W2
350+ yards passing 400+ yards passing	2-0	4-0	W4
LSU's Record When Allo	0-0	1-1	L1
less than 200 total yards	0-0	1-0	W1
less than 300 total yards	1-0	6-0	W6
less than 400 total yards	2-0	6-1	W6
400+ yards total offense	0-1	3-4	L3
less than 100 yards rush	1-0	5-0	W5
100+ yards rush	1-1	7-4	W1
less than 200 yards pass	2-0	8-1	W3
less than 300 yards pass 300+ yards pass	2-0 0-1	8-3 2-1	W3 W3
OOOT yarus pass	U-1	۲-1	VVO

#NFLSU

Active NFL Rosters

Active NFL Rosters		
Updated as of Sept. 20, 20		
Jamal Adams	S	SEA
Kwon Alexander	LB	NYJ
Odell Beckham Jr.	WR	BAL
Kayshon Boutte	WR	NE
Anthony Bradford	OG	SEA
Joe Burrow	QB	CIN
K'Lavon Chaisson	OLB	JAX
DJ Chark	WR	DET
Saahdiq Charles	OT	WAS
Ja'Marr Chase	WR	CIN
Will Clapp	С	LAC
Damone Clark	LB	DAL
Lloyd Cushenberry	С	DEN
Ty Davis-Price	RB S	SF
Grant Delpit		CLE KC
Clyde Edwards-Helaire Neil Farrell	RB DT	KC
Breiden Fehoko	DT	PIT
Blake Ferguson	LS	MIA
Reid Ferguson	BUF	LS
Cordale Flott	DB	NYG
Kristian Fulton	CB	TEN
Davon Godchaux	DT	NE
Danielle Hunter	DE	MIN
Ed Ingram	G	MIN
Donte Jackson	СВ	CAR
Justin Jefferson	WR	MIN
Deion Jones	LB	CAR
Arden Key	DE	TEN
Damien Lewis	OG	SEA
Terrace Marshall Jr.	WR	CAR
Tyrann Mathieu	DB	NO
Jalen Mills	FS	NE
Foster Moreau	TE	NO
BJ Ojulari	LB	ARI
Patrick Peterson	CB	PIT
Ethan Pocic	С	CLE
Patrick Queen	LB	BAL
Duke Riley	LB	MIA
Jaquelin Roy	DT	MIN
Derek Stingley Jr.	CB	HOU
Jay Ward	CB	MIN
Devin White	LB	TAM
Tre'Davious White	CB	BUF
Al Woods	DT	NYJ
Injured Reserve		
Jarrick Bernard-Converse	CB	NYJ
Russell Gage	WR	TAM
Jacob Phillips	LB	CLE
Stephen Sullivan	TE	CAR
Trai Turner	G	NO
Drootice Cared		
Practice Squad	LP	CLI
Micah Baskerville Jabril Cox	LB LB	CHI
Austin Deculus	OT	WAS HOU
Mekhi Garner	CB	PHI
Ali Gaye	DE	HOU
Chasen Hines	G	MIA
Rashard Lawrence	DT	MIA
Racey McMath	WR	IND
Cade York	K	TEN

NOTEBOOK

Nabers Ties LSU Mark For Receptions in a Half; Fourth-Most Receiving Yards in a Half Malik Nabers tied the LSU mark for receptions in a half when he caught 10 passes for 188 yards in the win over Mississippi State, The 10 receptions tied Josh Reed's previous mark set against Alabama in 2001. In that game, Reed set the SEC record with 19 receptions for 293 yards in the 35-21 LSU victory. Nabers' 188 receiving yards stand as the fourth-highest total for a half in LSU history trailing only Kayshon Boutte (199 vs. Ole Miss, 2020), Ja'Marr Chase (199 at Vanderbilt, 2019), and Terrace Marshall (195 at Missouri, 2020).

Perkins Broke Out (Again) Last Year vs. Arkansas

Last year against Arkansas, sophomore **LB Harold Perkins** capped a 3-game run that saw him earn SEC Defensive Player of the Week honors twice and SEC Freshman of the Week honors one time with a performance for the ages in the win over the Razorbacks. In the 13-10 LSU win, **Perkins** had 8 tackles, 3 sacks totaling 27-yards in losses and forced 2 fumbles. He would have been awarded a fourth sack, but his tackle of Arkansas QB Cade Fortin behind the line of scrimmage caused a fumble that was recovered beyond the line statistically nullifying a sack. Nevertheless, his 3 sacks tied for most by a freshman in school history as he went on to earn Walter Camp National Defensive Player of the Week honors for his performance.

Thomas Reaches 1,000-Yard Career Mark vs. Mississippi State

Junior **WR Brian Thomas** topped the 1,000-yard mark for career receiving yards vs. Mississippi State with 7 catches for 60 yards. For his career, **Thomas** has 1,000 receiving yards and 10 TDs on 79 receptions. He's the 42nd player in LSU history to reach the 1,000-yard mark for receiving yards.

LSU Starts Same Group On Offensive Line In First 3 Games of Season - A First Since 2013 LSU's starting 5 on the offensive line remained intact for the Mississippi State as the Tigers used the same starting 5 for the first 3 games of the season. It's the first time since 2013 LSU has opened a season with the same starting offensive line in the first two games. This year's LSU offensive line has combined for 77 starts and all 5 starters have at least 13 career starts to their credit with C Charles Turner leading the way with 17. He's followed by LT Will Campbell (16), RG Miles Frazier (16), RT Emery Jones Jr. (15) and LG Garrett Dellinger (13). In 2013, LSU used its same starting 5 on the offensive line for the first 8 games of the season. That starting 5 included: La'el Collins (LT), Vadal Alexander (LG), Elliot Porter (C), Trae Turner (RG), and Jeremy Hawkins (RT).

Whit Weeks Makes Most of First Start

True freshman **LB Whit Weeks** made the most of his first start at LSU, leading the Tigers with 8 tackles in the win over Mississippi State. **Weeks** got the start due to an injury to Omar Speights. **Weeks** made tackles on the first two plays of the game and added a QB hurry in the second quarter that led to an incomplete pass on 2-and-8. Mississippi State punted two plays later. **Whit** and his older brother **West** (also an LSU linebacker) were on the field together for most of the fourth quarter vs. Mississippi State.

LSU's Won 13 Straight When Rushing for 200 Yards

LSU goes into the Mississippi State game riding a streak of 13 consecutive wins when rushing for 200 yards. LSU did it for the first time against Grambling with 302 yards in the 72-10 victory. Last year, LSU went 6-0 when reaching the 200-yard mark in rushing yards with wins over Southern (230 yards), Mississippi State (207 yards), New Mexico (219 yards), Ole Miss (252 yards), UAB (266), and Purdue in the Citrus Bowl (220). The last time LSU rushed for 200 yards and lost came in the 7 OT contest at Texas A&M on November 24, 2018. LSU rushed for 215 yards in that game and lost 74-72.

Emery Makes Return

Senior RB John Emery returned to the field vs. Mississippi State after sitting out the first two games of the season. Emery rushed 3 times for 7 yards and caught a pass for a 3-yard loss. For his career, Emery has rushed for 951 yards and 13 TDs.

Diggs Joins Cecil "The Diesel" In Rare LSU Company

When transfer **RB Logan Diggs** rushed for 115 yards in his LSU debut vs. Grambling, he became the first Tiger running back to go over 100 yards in his debut as a Tiger since Cecil "The Diesel" Collins did it in 1997. Collins rushed for 172 yards on 22 carries in a 24-9 win over Mississippi State in week 2 of the 1997 season. Collins didn't play in the season-opener that year against Texas-El Paso. **Diggs** is second on the team – first among running backs – in yards (156) and carries (24) this year. He's one of 7 LSU players to rush for a score this year.

Nabers and Thomas: Best 1-2 WR Punch in SEC

Three games into the season, juniors **Malik Nabers** and **Brian Thomas** have established themselves as the best 1-2 wide receiver combo in the SEC. The duo has combined to catch 44 passes for 673 yards and 6 TDs. They are averaging a combined 14.6 receptions per game for 224.3 yards and 2 TDs. Both players have 100-yard games to their credit this year – **Nabers** set career marks with 13 catches for 239 yards and 2 TDs vs. Mississippi State, while **Thomas** had a career-game vs. Florida State with 7 receptions for 142 yards and a TD. **Nabers** has 124 receptions for 1,830 yards and 13 TDs during his 28-game career with t he Tigers, while **Thomas** has 79 catches for 1,000 yards and 10 TDs in his 28-game career.

LSU's Running Back Room Features 3 Who Have Rushed for 100 Yards In A Game

With the return of **John Emery** to the field last week, LSU's running back room features 3 players who have a 100-yard rushing game to their credit. Notre Dame transfer **Logan Diggs** was the most recent to reach the 100-yard mark with 115 yards and a TD in the win over Grambling in what was his LSU debut. **Emery** and **Josh Williams** both have 100-yard games to their credit. Here's a look at the 100-yard rushers on the LSU roster, which includes **QB Jayden Daniels:**

NOTEBOOK

Player	100-Yd Games	Breakdown
Jayden Danels	3	114 vs. Fla. State, 2022 (L); 121 vs. Ole Miss, 2022 (W); 111 vs.
		UAB, 2022 (W)
Josh Williams	2	106 at Florida, 2022 (W); 118 at Arkansas, 2022 (W)
Logan Diggs	1	115 vs. Grambling, 2023 (W)
John Emery	1	103 at Vanderbilt, 2020 (W)

10 Tigers Have Earned Their First Start in an LSU Uniform

Ten players have started for the first-time in an LSU uniform this season, a list that includes 3 first-time starters in the win over Mississippi State in week 3. Here's a game-by-game breakdown of first-time starters in an LSU uniform this year:

Game First-Time Starters

Florida State CB Zy Alexander, LB Omar Speights, JACK Ovie Oghoufo, WR Aaron Anderson,

S Andre Sam

Grambling RB Logan Diggs, CB Denver Harris

Miss. State TE Mac Markway, LB Whit Weeks, JACK Bradyn Swinson

18 True Freshmen Have Seen Action in 2023

LSU has played 18 true freshmen through the first 3 games of the season. Of the 18, 2 have started have started for the Tigers – **LB Whit Weeks** and **TE Mac Markway** vs. Mississippi State. The list includes 16 scholarship players and 2 walk-ons (**Jake Ibieta** and **Ryan Robinson**). Here's the list of true freshmen who have seen action this year:

Player	Position	Games Played
Shelton Sampson	WR	2
Rickie Collins	QB	1
Jaxon Howard	JACK	2
Kyle Parker	WR	2
Da'Shawn Womack	DE	2
Ryan Yaites	S	3
Javien Toviano	S	3
Ashton Stamps	CB	3
Kaleb Jackson	RB	3
Jeremiah Hughes	CB	3
Whit Weeks	LB	3
Lance Heard	OT	3
DJ Chester	С	2
Jackson McGohan	TE	3
Mac Markway	TE	2
Ka'Morreun Pimpton	TE	2
Jake Ibieta	LB	1
Ryan Robinson Jr.	CB	1

LSU Scores TDs On Modern Day School-Record 10 Straight Possessions Against Grambling

LSU opened the Grambling game by scoring touchdowns on its first 10 possessions, a first in modern day school history. **QB Jayden Daniels** directed LSU on 6 TD drives in the first half before giving way to **Garrett Nussmeier**, who then directed the Tigers on 3 more scores. True freshman **Rickie Collins** guided LSU on the 10th and final scoring drive before the Tigers eventually turned the ball over on downs on their next possession.

LSU Goes Over 300-Yards Both Passing and Rushing vs. Grambling

LSU accomplished another rare feat against Grambling as the Tigers went over the 300-yard mark in both rushing and passing yards in the win over the G-Men. LSU finished the game with 302 yards on the ground and 320 yards through the air. It's the first time since 2013 vs. Furman, and only the fourth time in school history, that the Tigers managed to top the 300-yard mark in both categories. Here's a look at LSU's 300-yard rushing and passing games in school history:

Date	Opponent	Rush Yards	Pass Yards
Nov. 18, 1967	def. Mississippi State, 55-0	327	303
Sept. 30, 1989	def. Ohio, 57-6	313	306
Oct. 26, 2013	def. Furman, 48-16	332	340
Sept. 9, 2023	def. Grambling, 72-10	302	320

Daniels Has Third Game Accounting For 5 TDs; Ranks No. 2 in LSU History To Only Joe Burrow Senior QB Jayden Daniels accounted for 5 TDs in a game for the third time of his LSU career vs. Grambling. All 5 of Daniels's TDs came through the air. Last year, Daniels became the first player in LSU history to rush for 3 TDs and pass for 3 TDs in a game decided in a regulation when he did it in the win over Florida. The following week against Ole Miss, Daniels rushed for 3 TDs and passed for 2 more in the LSU victory. Daniels' 3 games of accounting for at least 5 TDs ranks second in LSU history to only Heisman Trophy quarterback Joe Burrow, who did it 7 times in his 2 years with the Tigers.

Daniels 1 of 4 LSU Quarterbacks With 5 Passing TDs in a Game

With 5 TD passes against Grambling, **QB Jayden Daniels** joined Joe Burrow, Max Johnson and Zach Mettenberger as the only players in school history to reach that total in a single-game. Burrow holds the school-record with 7 against Oklahoma in the CFP Semifinal and he has the most games with at least 5 TD passes at 6. Johnson did it against Central Michigan in 2021, while Mettenberger was the first Tiger to reach the mark against UAB in 2013.

FUTURE	FOOTBALL
2024	
Sept. 1	vs. USC (Las Vegas)
Sept. 7	NICHOLLS
Sept. 21	UCLA
Sept. 28	SOUTH ALABAMA
TBA	OLE MISS
TBA	VANDERBILT
TBA	OKLAHOMA
TBA	ALABAMA
TBA	at South Carolina
TBA	at Texas A&M
TBA	at Florida
TBA	at Arkansas
2025	
Aug. 30	at Clemson
Sept. 6	LA TECH
Nov. 22	WESTERN KENTUCKY
2026	
Sept. 5	CLEMSON
2027	
Sept. 18	at Oklahoma
Зері. 10	at Orial IOITIa
2028	
Sept. 9	OKLAHOMA
Зерг. э	ORLAHOWA
2029	
Sept. 8	ARIZONA STATE
Sept. 29	RICE
осрі. 20	11101
2030	
Sept. 7	at Arizona State
2031	
Sept. 6	at Utah
<u></u>	
2032	
Sept. 11	UTAH
<u>оори п</u>	· · · · · · · · · · · · · · · · · · ·

Home games in ALL CAPS

STATISTICAL COMPARISON (2023 Season)

			ONF. (FBS) F	RANKING
Category	LSU	ARK	LSU	ARK
Record:	2-1	2-1		
Conference:	1-0	0-0		
3rd Down Conversion:	.575	.425	1(5)	10(65)
Opp. 3rd Down Conversion:	.385	.300	8(66)	4(18)
4th Down Conversion	.500	.667	8(65)	6(36)
4th Down Conversion Defense	.600	.333	9(88)	4(24)
Fewest Penalties	10	25	2(9)	14(114)
Fewest Penalty Yards	100	245	2(19)	14(119)
1st Down Defense	48	49	5(25)	8(31)
1st Down Offense	84	61	1(8)	11(79)
Kickoff Return Defense	19.5	23.25	12(68)	10(107)
Kickoff Returns	17.1	18.67	12(99)	10(79)
Net Punting	42.4	43.29	6(23)	3(14)
Passing Offense	344.3	219.0	3(10)	11(84)
Passing Yards Allowed	207.7	201.7	8(61)	7(53)
Punt Returns	10.67	25.67	13(39)	6(3)
Punt Return Defense	0	3.00	(8)	(40)
Red Zone Offense	.882	.917	5(52)	4(31)
Red Zone Defense	.889	.800	11(93)	5(58)
Rushing Defense	130.7	55.7	11(74)	1(4)
Rushing Offense	192.7	151.3	3(34)	8(72)
Sacks Allowed	2.33	2.33	10(79)	11(79)
Scoring Defense	23.00	19.00	11(69)	9(45)
Scoring Offense	45.7	38.3	2(10)	6(33)
Passing Efficiency	174.2	168.72	2(18)	4(25)
Passing Efficiency Defense	129.5	121.35	8(64)	5(51)
Sacks	1.67	4.00	12(91)	2(7)
Tackles for Loss	5.0	10.0	(92)	(3)
Time of Possession	32	32	3(29)	2(27)
Total Defense	338.3	257.3	10(60)	2(11)
Total Offense	537.0	370.3	1(6)	12(81)
Turnover Margin	.33	1.67	5(45)	3(8)
Turnovers Gained	3	7	5(83)	1(11)
Turnovers Lost	2	2	2(10)	2(10))

THE LAST MEETING

LSU 13 Arkansas 10

November 12, 2022 · Razorback Stadium · Fayetteville, Ark.

LSU Clinches SEC Western Division Title with 13-10 Victory over Arkansas

Josh Williams rushed for a career-high 118 yards and scored LSU's only touchdown in a 13-10 win over Arkansas. LSU improved to 8-2 overall and clinched the SEC Western Division title, securing a spot in the league's championship game with its sixth league win. LSU's defense came up big –behind the play of freshmen linebacker Harold Perkins – as the Tigers limited Arkansas to 249 total yards (133 rushing, 116 passing). Perkins, who was named the National and SEC Defensive Player of the Week, had 3 sacks and forced 2 fumbles in the contest. A pair of Damian Ramos field goals (38, 29 yards) put gave the Tigers a 6-3 lead at halfitme. LSU stretched the advantage to 13-13 on a 1-yard run by Williams late in the third quarter. Arkansas pulled to within 13-10 at the 13:17 mark in the fourth quarter but LSU's defense responded, holding the Razorbacks to a pair of punts and forcing a turnover on their final three possessions of the game.

Series Notes: LSU will meet Arkansas in football for the 69th time when the teams square off Saturday in Baton Rouge. LSU is coming off a 41-14 win over Mississippi State last week, while Arkansas fell to BYU 38-31. Last year, LSU beat the Razorbacks 13-10 in a contest that clinched the SEC West for the Tigers. LSU holds a 43-23-2 advantage in the all-time series and holds a 13-3-1 advantage when playing in Baton Rouge. The first meeting came in 1901 in Baton Rouge when LSU came out victorious 15-0. Brian Kelly will be seeking his second win over Arkansas in this year's Battle for the Golden Boot.

NOTEBOOK

Here's a look at the LSU players with at least 5 TD passes in a game:		
Player	Year	Opponent
Joe Burrow	2019	7 vs. Oklahoma, 6 at Vandy, 5 vs. Clemson, at
		Ole Miss, vs. Utah State, vs.Ga. Southern
Jayden Daniels	2023	5 vs. Grambling
Max Johnson	2021	5 vs. Central Michigan
Zach Mettenberger	2013	5 vs. UAB

Everybody Eats

In LSU's 72-point performance against Grambling, the Tigers had 9 players record either receiving, rushing or passing touchdowns. Jayden Daniels led the way with 5 passing touchdowns, becoming the fourth Tiger to do so in a game. Furthermore, all 5 of his touchdowns came through the air as he joined Joe Burrow (7 vs. Oklahoma in the first half of the 2019 Chick-Fil-A Peach Bowl) as the only other LSU QB with at least 5 in one half. Logan Diggs (1), Kaleb Jackson (2), Noah Cain (1) and Garrett Nussmeier all had rushing touchdowns. Brian Thomas Jr. (2), Malik Nabers (1), Kyren Lacy (1) and Mason Taylor (1) recorded receiving touchdowns. It marked the third time in program history and first time since 1977 where the Tigers had at least five rushing touchdowns and five passing touchdowns in the same contest. The following is a list of games in which LSU has scored 5 TDs rushing and passing in the same contest:

Date	Opponent	Breakdown
Nov. 21, 1936	def. Louisiana-Lafayette, 93-0	9 rush, 5 pass
Sept. 24, 1977	def. Rice, 77-0	5 rush, 5 pass
Sept. 9, 2023	def. Grambling, 72-10	5 rush, 5 pass

BK and Dietzel Only Coaches In LSU History To Lead Tigers to 10 Wins After Dropping Opener

Last year, **Brian Kelly** joined Paul Dietzel as the only coaches in LSU history to lead their teams to a 10-win season after dropping the season-opener. In 2022, **Kelly** and the Tigers fell to Florida State, 24-23, in New Orleans and then went on to win 10 games, including victories over Ole Miss and Alabama, along with a berth in the SEC Championship Game. In 1961, fifth-ranked LSU fell to unranked Rice, 16-3, in Houston and then reeled off 10 straight victories to go 10-1 overall and win the SEC title. LSU won its 10th game that year in the Orange Bowl, beating No. 7 Colorado, 25-7.

Brian Kelly's Won At Least 10 Games For Six Straight Seasons; Nation's Third-Longest Active Streak

LSU coach **Brian Kelly** brings a 6-year streak of winning at least 10 games into the 2023 season. In his first year at LSU, **Kelly** guided the Tigers to a 10-4 mark and the SEC Western Division title. **Kelly's** streak of at least 10 wins goes back to 2017 at Notre Dame when the Irish were 10-3 overall. He followed that with a 12-1 mark in 2018, 11-2 in 2019, 10-2 in 2020, and 11-1 in 2021. His six consecutive seasons of at least 10 wins trails only Nick Saban (15) and Dabo Swinney (12).

Brooks, Campbell, Daniels and Wingo Named LSU Captains for 2023 LSU coach Brian Kelly announced Tuesday of Florida State game week that Jayden Daniels, Will Campbell, Mekhi Wingo and Greg Brooks will serve as team captains for the Tigers in 2023. The four captains were voted to their leadership role by their teammates. All four players are entering their second season with the Tigers and they were all starters on last year's team that won 10 games and claimed the SEC Western Division crown.

Cain Runs TD Mark To 12 Against Grambling

Senior **RB Noah Cain** scored his 12th touchdown as a Tiger when he found the endzone from 1-yard out in the fourth quarter against Grambling. **Cain** led all LSU running backs with 10 rushing TDs in 2022. He scored rushing TDs in 4 straight games dating back to last year before not scoring against Mississippi State. Dating back to last season, **Cain** has scored 8 rushing TDs in LSU's last 7 games: 3 vs. UAB, 1 vs. Georgia, 2 vs. Purdue, 1 vs. Florida State, 1 vs. Grambling.

Perkins Headlines List of 3 Tigers on AP Preseason All-America Team LSU sophomore LB Harold Perkins Jr. is one of 3 Tigers named to the AP Preseason All-America Team. Perkins is a first-team selection, while DT Mekhi Wingo and WR Malik Nabers were both named second-team. Here's how the three players have fared in LSU's first 3 games of the season:

LB Harold Perkins: 10 tackles, 2 TFL, 1 sack, 3 PBUs, 2 QB hurries **DT Mekhi Wingo:** 10 tackles, 1.5 TFL, 1 sack

WR Malik Nabers: 24 rec., 393 yards, 3 TDs (SEC Off. Player of Week vs. Miss.

State)

NOTEBOOK

Wingo To Wear No. 18 In 2023

Junior defensive tackle **Mekhi Wingo** will wear No. 18 for the Tigers this year. He was presented the jersey by head coach **Brian Kelly** following practice on the Saturday prior to the season opener in Tiger Stadium. "The number 18 has great historical significance with our program," **Kelly** said. "It's a number that has national championship significance with Matt Mauck wearing it in 2003 and leading LSU to its first national title since 1958. He passed it on to Jacob Hester who won a national championship in 2007. "It's worn by a player who represents the traits and spirit associated with a successful program and that's Mekhi." **Wingo** quickly established himself as a leader for the Tigers on and off the field after transferring to LSU prior to the 2022 season. Last year, he earned third-team AP All-America honors as well as being a member of the SEC Football Leadership Council and a nominee for the AFCA Good Works Team. He also was one of three players to represent LSU at SEC Football Media Days in July. In May, **Wingo** was one of 11 LSU players who traveled to Africa as part of the program's first Study Abroad initiative. "This means a lot to me and I want to thank BJ (Ojulari) for showing me how to properly wear this number," **Wingo** told the team after practice. "I'm going to play my heart out and represent this number and all those who have worn it before me the right way."

Here is a look at the players to wear No. 18:

Years	Player	Position
2003	Matt Mauck	QB
2004-07	Jacob Hester	RB
2008-09	Richard Dickson	TE
2010	Richard Murphy	RB
2011	Brandon Taylor	S
2012	Bennie Logan	DT
2013	Lamin Barrow	LB
2014	Terrence Magee	RB
2015-16	Tre'Davious White	CB
2017	Christian LaCouture	DL
2017	John David Moore	FB/TE
2018	Foster Moreau	TE
2019	Lloyd Cushenberry III	С
2019	K'Lavon Chaisson	LB
2020	Chris Curry	RB
2020-21	Damone Clark	LB
2021	Avery Atkins	PK
2022	BJ Ojulari	LB
2023	Mekhi Wingo	DT

Campbell Awarded No. 7 Jersey; Will Wear Patch On His No. 66 Uniform

Sophomore left tackle **Will Campbell** was awarded the No. 7 jersey for the 2023. **Kelly** presented **Campbell** with his jersey following practice on the Saturday prior to the season-opener in Tiger Stadium. As an offensive lineman, the rules of college football prevent **Campbell** from actually wearing the No. 7 jersey so instead his No. 66 jersey will be accompanied by a No. 7 patch. **Campbell**, a native of Monroe, was a day 1 starter on the offensive line for the Tigers in 2022, becoming the first true freshman in school history to be the everyday starter left tackle. He capped his rookie season earning second-team All-SEC honors as well as being a Freshman All-America. "The (number) 7 has an interesting history that starts with Patrick Peterson," **Kelly** said when presenting **Campbell** his jersey. "He was an outstanding player. Prolific playmakers have worn (number) 7. I wanted to take a spin and make it about Louisiana. That's my spin. This year we wanted to highlight the group that doesn't get much notoriety. We went with Louisiana bred **Will Campbell**. I like the significance of the left tackle because he is a playmaker who must protect the quarterback every play." Outside of Billy Cannon's retired No. 20 jersey, the Nos. 18 and 7 are two of the most iconic LSU football numbers and have been worn by some of the all-time greats in school history.

LSU No. 7 (since tradition started in 2008)

Years	Player	Position
2008-10	Patrick Peterson	CB/Return Specialist
2011	Tyrann Mathieu	CB/Return Specialist
2014-16	Leonard Fournette	RB
2017	DJ Chark	WR
2019	Grant Delpit	S
2020	Ja'Marr Chase	WR
2021	Derek Stingley Jr.	СВ
2022	Kayshon Boutte	WR
2023	Will Campbell	LT

Wingo Named to Allstate Good Works Team

DT Mekhi Wingo is one of 11 players from the Football Bowl Division (FBS) to be selected for the 2023 Allstate AFCA Good Works Team. The Allstate AFCA Good Works Team was established in 1992 as a way to recognize college football players for their work in communities. This year's Allstate AFCA Good Works Team was selected from 136 student-athletes who were nominated from across the country. **Wingo**, a junior from St. Louis, has been a leader for the Tigers since arriving on campus last year after transferring from Missouri. A member of the SEC Football Leadership Council, **Wingo** is one of four permanent team captains for the Tigers this year. He was also selected to wear No. 18 for the Tigers, a number given to a player who best represents the traits associated with LSU football and its mission to graduate champions.

Wingo's list of community involvement during his time at LSU include:

- · Served as a host for the Boys & Girls Club on a recent visit to the LSU Football Operations Center.
- Participated in Literacy Fest at McKinley Senior High School where he addressed the students about the importance of academics as well as being a well-rounded person
- Joined LSU teammates at the Baton Rouge Food Bank in August as they packed nearly 8,000 pounds of water, 32,000 pounds of food the equivalent of nearly 27,000 meals for the less fortunate in the Baton Rouge area.
- Distributed food for victims at the Domestic Violence Shelter.
- At a community service event at the Citrus Bowl, he befriended a young girl and noticed her shoes were too small. He took it upon himself to find out what size shoes she wore and purchased her a new pair.
- As part of LSU's football leadership, he helps coordinate visits with sick children and the team. Recently he was part of a group of players who hosted a 9-year-old boy with lymphoblastic lymphoma. Mekhi and his teammates presented the child with an LSU jersey, took pictures with the family and gave him a tour of the football facility.

- Serves as LSU's representative on the SEC Football Leadership Council. The council travels to the SEC headquarters to meet with the Commissioner and others around the league to discuss their sport and the student-athlete experience.
- He was one of 11 LSU football players to Study Abroad in May. The group traveled to Senegal where they learned about the culture, participated in community service events, and engaged in activities with the youth of Senegal. The 8-day trip is the first of its kind for LSU football players to participate in.

Josh Williams Nominated for NFF Scholar-Athlete Award

Senior running back **Josh Williams** has been nominated for the prestigious Campbell Trophy, the National Football Foundation Scholar-Athlete Award. **Williams** graduated with a 3.4 grade point average in marketing and is currently pursuing a Master's in business administration. He's a 3-time member of the SEC Academic Honor Roll. A former walk-on, **Williams** led all LSU running backs in rushing yards with 532 to go along with 6 TDs.

Three Players from 2019 National Championship Still on Roster

This year's LSU roster features 3 players who were part of the 2019 national championship team: **RB John Emery, C Charles Turner** and **RB Josh Williams**. All three were true freshmen on the 2019 team.

LSU Roster Features 9 College Graduates

LSU's roster features 9 players who have already earned their college degree. The following is a look at LSU's college graduates:

P Jay Bramblett (Notre Dame, 2022)

RB Noah Cain (Penn State, 2022)

QB Jayden Daniels (Arizona State, 2021)

OL Mason Lunsford (Maryland, 2023)

JACK Ovie Oghoufo (Texas, 2023)

DB Andre Sam (McNeese, 2021)

LB Omar Speights (Oregon State, 2022)

C Charles Turner (LSU, 2023)

RB Josh Williams (LSU, 2022)

BK Joined Miles and McElwain As First-Year SEC Coaches To Reach League Title Game

LSU coach **Brian Kelly** joined a small group of only two other SEC coaches to take their team to the league's title game in their first season in the conference last year. **Kelly** joined Les Miles (2005) and Jim McElwain (2015 at Florida) as the only three first-year SEC coaches to reach the championship game.

2022 Tigers: From Cellar to Championship Game In Just One Season Under Brian Kelly

In 2022, LSU joined Arkansas in 1995 and Auburn in 2013 as the only teams to reach the SEC title game a year after finishing last in its division. LSU finished last in the SEC Western Division in 2021 with a 3-5 league mark and advanced to the 2022 SEC Championship Game with a 6-2 conference record. Arkansas was the first to do it, going 2-6 in 1994, followed by a division-winning mark of 6-2 in 1995. Auburn was next to accomplish the feat, going 7-1 in 2013 after finishing last in the SEC West in 2012 with an 0-8 mark.

11 Tigers Studied Abroad in Senegal In May

The mission of LSU's football under **Brian Kelly** is to "Graduate Champions". One area **Kelly** has emphasized for the players is to build and identity outside of football. He wants them to be more than just football players and to create a brand and image that compliments what they are doing on the field. As he did for many years at Notre Dame, **Kelly** has implemented a "Study Abroad" program for LSU football players. In its first year, 11 players traveled to Senegal for 10 days in May to have an educational experience outside of the United States. "One of the things that I have tried to do since coming to LSU is to not only set the standards and the process of building a program that graduates champions, but to help our players establish an identity outside of football," **Kelly** said. "To get the opportunity to study abroad is an experience that student-athletes really don't get the chance to do so for our players to be able to participate in this unique educational program is something that I think will have a lifelong impact on them. I want our players to have the opportunity to see things from a different perspective and to really take ownership in their studies and to understand that there's much more out there than just being a football player. The opportunities of being an LSU football player go far beyond the field so I want to use the study abroad program to help them understand that. This is one of those pieces that we can continue to build on as we work with their identity outside of football and they are excited about it."

The 11 players who took part in the trip to Senegal include:

OL Bo Bordelon RB Noah Cain WR Chris Hilton OT Emery Jones, Jr. WR Malik Nabers WR Javen Nicholas LS Slade Roy LB West Weeks DL Fitzgerald West RB Josh Williams

DT Mekhi Wingo

LSU Games Of Note Played on September 23

Year	Game	Noteworthy
2017	def. Syracuse, 35-26	First-ever meeting between teams in Tiger Stadium
2006	def. Tulane, 49-7	Early Doucet scores 3 TDs (2 receiving, 1 rushing) in win
2000	lost UAB, 13-10	LSU didn't lose another non-conference home game until Troy in 2017
1995	def. Rice, 52-7	Jamie Howard passes for 356 yards and 4 TDs in win
1978	def. Wake Forest, 13-11	Teams combined for 10 turnovers (8 fumbles, 2 interceptions)
1972	def. Texas A&M, 42-17	LSU scores 21 unanswered points in second half to win going away
1961	lost at Rice, 16-3	Only loss of season, LSU won 10-straight to go 10-1 and win SEC title

9. 5,127 Alan Risher

10. 4,931 Jayden Daniels

(542 rush, 4,585 pass)

(1,042 rush, 3,889 pass)

RECORD BOO	WATCH						
CAREER RUSHIN	G YARDS BY A QUA	ARTERBACK	CA	۱RE	ER TOUCHDOW	N PASSES	
1. 1,042 Jayden Dani	els 2022-present		1.	76	Joe Burrow	2018-1	.9
2. 1,018 Jordan Jeffer	rson 2008-11			69	Tommy Hodson	1986-8	9
3. 938 Lee Hedges	1949-51		3.	52	JaMarcus Russell	2004-0	6
4. 890 Fred Haynes	1966-68		4.	40		1995-9	
829 David Woodle			5.	37	Matt Mauck	2001-0	
6. 821 Nelson Stokle	•		6.	35	Zach Mettenberge		
7. 778 Herb Tyler	1995-98		7.	34	Jamie Howard	1992-9	
8. 767 Joe Burrow	2018-19			34	Jordan Jefferson	2008-	
9. 671 Paul Lyons	1970-72		9.			2008-	
10. 617 Marcus Rand	all 2001-04		10.		Matt Flynn	2004-0	
CARFER RUSHIN	G TDS BY A QUART	FRRACK		31 25	Alan Risher Jayden Daniels	1980-8 2022-prese r	
1. 23 Herb Tyler	1995-98	LIBAOK		25	Jayuen Daniels	2022-pi esei	ıı
2. 15 David Woodle	•		CA	\ RF	EER TD'S RESPON	ISIRI F FOR	
3. 13 Jayden Dani	•				Joe Burrow (12 rush, 1		2018-1
13 Alan Risher	1980-82				Tommy Hodson (2 ru		1986-8
13 Nelson Stokle	•				Herb Tyler (23 rush, 4		1995-
6. 12 Joe Burrow	2018-19				JaMarcus Russell (4 r		2004-
12 Jordan Jeffer					Kevin Faulk (46 rush, 4		
8. 10 Steve Ensmir	•				Dalton Hilliard (44 rusl		1982-8
9. 9 Jeff Wickersh					Jordan Jefferson (12 r		2008
10. 8 Bert Jones	1970-72				Alan Risher (13 rush, 3		1980-
8 Mike Hillman	1967-69				Leonard Fournette (40		
					Matt Mauck (3 rush, 3		2001-
CAREER RECEPT					Charles Alexander (40		1975-7
	/is (2,708 yards)	1984-87			Jayden Daniels (13 ru	•	2022-
	/ton (2,582 yards)	2001-03					
	Fell (2,517 yards)	2006-09	CA	\RE	ER RECEPTIONS	BY A TIGHT	[END
4. 167 Josh Reed (1999-2001	1.	90		2006-0	
	rson (2,415 yards)	2017-19	2.		Mitch Andrews	1982-8	
	t (1,943 yards)	2004-07	3.		Malcolm Scott	1979-8	
•	we (2,403 yards)	2003-06		71	David LaFleur	1993-9	
	2,625 yards)	1981-84	5.	59	Robert Royal	1998-0	
	(1,843 yards)	1999-2000	6.	56	•	1971-7	
	am Jr. (2,340 yards)	2011-13		52	Foster Moreau	2015-1	
124 Malik Naber	rs (1,827 yards)	2021-present		52	Chris Hill	1992-9	
04 DEED DEOEN/	NO 1/4 DDO		9.	48	Brian Kinchen	1984-8	37
CAREER RECEIVI			10.	47	Thaddeus Moss	2017-1	9
1. 3,001 Josh Reed (•	1999-2001		43	Mason Taylor	2022-presen	nt
2. 2,708 Wendell Day		1984-87					
3. 2,625 Eric Martin (1981-84	PA	\T'	S MADE IN A SIN	GLE GAME	
4. 2,582 Michael Clay		2001-03	1.	10	Bobby Moreau vs.	Rice	
5. 2,517 Brandon Laf		2006-09	2.		Damian Ramos, G		<u> </u>
6. 2,415 Justin Jeffer		2017-19		9	Cade York vs. Okla		•
7. 2,403 Dwayne Box	•	2003-06		9	Cade York at Vano		
8. 2,340 Odell Beckh		2011-13		9	Colby Delahoussay		co St.
9. 2,196 Tony Moss (•	1986-89		9	Wade Richey vs. N		
10. 2,117 Craig Davis		2003-06		9	Drew Alleman vs. I		
1,827 Malik Nabe	rs (124 catches)	2021-present	6.		Cade York vs. Ark		
OADEED TOTAL \	(A DDC)			8	Cade York vs. Nor		ڊ
CAREER TOTAL Y	ARDS			8	Trend Domingue v	s. Texas Tech*	
1. 9,332 Joe Burrow	505	2018-19		8	Colby Delahoussay		St.
(676 rush, 8,	•	4000.00		8	Colby Delahoussay	re vs. UAB	
2. 8,938 Tommy Hod		1986-89		8	Colt David vs. Nort	h Texas	
(-177 rush, 9,	· ·	1000 05		8	Pedro Suarez vs. S	San Jose State	
3. 6,705 Jeff Wickers		1982-85		8	David Browndyke	vs. Cal State Fu	llerton
216 rush, 6) 4. 6,704 JaMarcus Rı		2004-06		8	Mark Lumpkin vs.	Ole Miss	
4. 0,704 Jaiwarcus At 79 rush, 6,6		2004-00		8	Mike Conway vs. C)regon	
79 rush, 6,6 5. 6,654 Herb Tyler	20 passi	1995-98	* -	Der	notes Bowl Game		
5. 6,654 Herb Tyler ,778 rush, 5,	876 pacc)	1990-90					
776 rush, 5,0 6. 6,010 Jamie Howa		1992-95					
6. 6,010 Jamie Howa 6-148 rush, 6		1336-30					
ا ۱46 rush, 6 7. 5,751 Jordan Jeffe		2008-11					
7. 5,751 Jordan Jene 1,018 rush, 4		2000-11					
۱,016 rush, 4 8. 5,470 Zach Metter		2011-13					
6. 5,470 Zach Wetter 6313 rush, 5	•	2011 10					
9. 5.127 Alan Risher	,, 00 paooj	1980-82					

1980-82

2022-present

2018-19 1986-89 1995-98 2004-06 1995-98 1982-85 2008-11 1980-82 2014-16 2001-03 1975-78 **2022-present**

2014 1996

1970 1977

RECORD BOOK WATCH

M	OST	POINTS SCORED IN A	SINGLE G	AME
(S	EC ER	A, SINCE 1933)		
1	93	vs. Louisiana-Lafavette	1936	

1.	93	vs. Louisiana-Lafayette	1936
2.	77	vs. Rice	1977
3.	72	vs. Grambling State	2023
	72	at Texas A&M (70T)	2018
5.	70	vs. Arkansas State	1991
6.	66	at Vanderbilt	2019
	66	vs. Wyoming	1977
8.	65	vs. Northwestern State	2019
9.	63	vs. Purdue	2022
	63	vs. Oklahoma	2019
	63	vs. New Mexico State	2014
	63	vs. Idaho	2012
	63	at Kentucky	1997
	63	vs. New Mexico State	1996
	63	vs. Baylor	1969

MOST POINTS IN A QUARTER

1.	37	vs. Southern (1st)	2022
	35	vs. Rice (3rd)	1977
	35	at Tulane (4th)	1958
3.	30	vs. Troy (4th)	2008
4.	28	vs. Grambling State (2nd)	2023
	28	vs. Oklahoma (2nd)	2019
	28	at Vanderbilt (1st)	2019
	28	vs. Southern Miss (3rd)	2016
	28	vs. Florida (2nd)	2015
	28	vs. New Mexico State (2nd)	2014
	28	at Mississippi State (4th)	2013
	28	vs. Georgia Tech* (2nd)	2008
	28	at Arizona State (4th)	2005
	28	vs. Louisiana Tech (1st)	2003
	28	vs. New Mexico State (2nd)	1996
	28	vs. Ole Miss (4th)	1970
	28	vs. Tulane (1st)	1965
	28	vs. Louisiana-Lafayette (3rd)	1936

RECEPTIONS IN A HALF

1.	10	Malik Nabers (at Mississippi St.)	2023
		(1st, 188 yards)	
	10	Josh Reed (at Alabama)	2003
		(1st, 137 yards)	
3.	9	Justin Jefferson (vs. Oklahoma)	2019
		(1st, 186 yards)	
	9	Brandon LaFell (vs. Troy)	2008
		(2nd, 110 yards)	
	9	Michael Clayton (at Alabama)	2003
		(1st, 103 yards)	
	9	Michael Clayton (vs. W. Illinois)	2003
		(1st, 134 yards)	
	9	Josh Reed (at Alabama)	2001
		(2nd, 156 yards)	
	9	Wendell Davis (vs. Ole Miss)	1986
		(2nd, 147 yards)	

RECEIVING YARDS IN A HALF

		INO TATIBO IN A TIALI	
1.	199	Kayshon Boutte (vs. Ole Miss)	2020
		(2nd, 8 rec.)	
	199	Ja'Marr Chase (at Vanderbilt)	2019
		(1st, 7 rec.)	
3.	195	Terrace Marshall Jr. (at Missouri)	2020
		(2nd, 8 rec.)	
4.	188	Malik Nabers (at Mississippi St.)	2023
		(1st, 10 rec.)	
5.	186	Justin Jefferson (vs. Oklahoma)	2019
		(1st, 9 rec.)	
6.	165	Todd Kinchen (at Mississippi St.)	1991
٥.	100	(2nd. 7 rec.)	1001
7.	162	Ja'Marr Chase (vs. Clemson)	2019
• •		(1st. 6 rec.)	_010
		(151, 6 166.)	

8. 160	Josh Reed (vs. Auburn)	2001
0 150	(1st, 8 rec.)	0001
9. 156	Josh Reed (at Alabama) (2nd. 9 rec.)	2001
10. 152	Ja'Marr Chase (vs. Ole Miss)	2019
	(1st, 6 rec.)	
152	Eric Martin (at Alabama)	1983
	(1st, 5 rec.)	

PASSING TD'S IN A HALF

- 4			
1.	7	Joe Burrow (1st; vs. Oklahoma)	2019
2.	5	Joe Burrow (1st; vs. Georgia Southern)	2019
	5	Jayden Daniels (1st; vs. Grambling St.)	2023
4.	4	Max Johnson (1st; vs. Central Michigan)	2021
	4	Joe Burrow (1st; at Vanderbilt)	2019
	4	Matt Mauck (1st; vs. Louisiana Tech)	2003
	4	Herb Tyler (1st; vs. Akron)	1997
	4	Steve Ensminger (1st; vs. Rice)	1977

Note: 2nd-half record is 3, 8x (since 1943); Last: Max Johnson at Mississippi St., 2021

TOUCHDOWNS IN A HALF

- 1. 7 vs. Oklahoma (1st; 2019)
- 2. 5 vs. Grambling St. (1st; 2023)
 - 5 vs. Georgia Southern (1st; 2019)
- 4. 4 vs. Central Michigan (1st; 2021)
 - 4 at Vanderbilt (1st; 2019)
 - 4 vs. Louisiana Tech (1st; 2003)
 - 4 vs. Akron (1st; 1997)
 - 4 vs. Ohio (1st; 1989)
 - 4 vs. Rice (1st; 1977)
 - 4 vs. Fordham (2nd; 1946)

ASSISTANT COACHES



Kerry Cooks Safeties

YEAR AT LSU: Second
BIRTHDATE: March 28, 1974
HOMETOWN: Irving, Tx.
WIFE: El

CHILDREN: Kerrington, Kenadee lowa, 2000



Brad DavisOffensive Line

YEAR AT LSU: Third BIRTHDATE: February 17, 1980 HOMETOWN: Baton Rouge, La.

HOMETOWN: Baton Rouge, La. WIFE: Anecia
CHILDREN: Bradley, Brayden
COLLEGE: Oklahoma, 2003



Mike Denbrock
Offensive Coordinator

YEAR AT LSU: BIRTHDATE: HOMETOWN:

Second January 29, 1964 Homer, Mich. Dianne Chance

CHILDREN: Chance
COLLEGE: Grand Valley State, 1987



Bob Diaco Special Teams Coordinator/OLB Coach

YEAR AT LSU: BIRTHDATE: HOMETOWN: COLLEGE:

First Feb. 19, 1973 Cedar Grove, N.J. Iowa, 1995



Cortez HanktonPassing Game Coordinator/Wide Receivers

YEAR AT LSU: BIRTHDATE: HOMETOWN: FIANCEE: CHILDREN:

COLLEGE:

Second Jan 20, 1981 New Orleans, La. Shon Trip, Cruz Texas Southern, 2002



Matt House
Defensive Coordinator

YEAR AT LSU: BIRTHDATE: HOMETOWN: WIFE: CHILDREN:

COLLEGE:

U: Second May 17, 1978 Harrison, Mi. Jessi Jackson, Jak

Jessi Jackson, Jake, Avery, Trent Michigan State, 2000



John Jancek
Defensive Line

YEAR AT LSU: BIRTHDATE: HOMETOWN: WIFE:

SU: Second :: April, 1968 N: Muskegon, Mich. Kelly

KIDS: Zac, Brock, Jack, Brady COLLEGE: Grand Valley State, 1991



Jimmy Lindsey
Defensive Line

YEAR AT LSU: BIRTHDATE: HOMETOWN:

August 22, 1977 Sacramento, Ca. Lauren Kiara

CHILDREN: Kiara
COLLEGE: Chattanooga, 2001



Joe Sloan Quarterbacks

YEAR AT LSU: BIRTHDATE: HOMETOWN: WIFE: CHILDREN:

COLLEGE:

Second December 6, 1986 Chester, Va. Taylor Whitley East Carolina, 2008



Robert Steeples

Cornerbacks

YEAR AT LSU: BIRTHDATE: HOMETOWN: WIFE: CHILDREN: COLLEGE: Second November 27, 1989 St. Louis, Mo. Evelyn Yara, Rocco Missouri, 2012



Frank Wilson Running Backs

YEAR AT LSU: BIRTHDATE: HOMETOWN: CHILDREN: COLLEGE: Seventh Nov. 5, 1973 New Orleans, La. Alaina, Ormani, Sabree, Quad

Nicholls, 1997

GAME-BY-GAME NOTABLES Coin Kickoff/ LSU Game Game Captains Time (Local) Length Opponent Toss Receive 1st Poss. **Jerseys** Result Brooks, Campbell, Daniels, Wingo vs. FSU Lost Receive Downs 7:44 p.m. 3:26 White L, 24-45 W, 72-10 vs. Grambling State Brooks, Campbell, Daniels, Wingo Lost Receive 6:32 p.m. 3:35 White Campbell, Daniels, Wingo Field Goal W, 41-14 at Mississippi St. Lost Kickoff 11:07 a.m. 3:17 White vs. Arkansas at Ole Miss at Missouri vs. Auburn vs. Army at Alabama

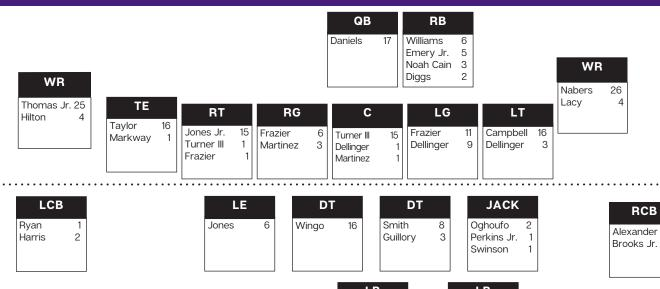
LSU CAREER STARTS/PARTICIPATION

vs. Florida vs. Georgia State vs. Texas A&M

Games Played/Starts	2019	2020	2021	2022	2023	Total	Consecutive Starts
Zy Alexander, DB					3/3	3/3	3
Jordan Allen, DB				4/0		4/0	-
Aaron Anderson, WR					3/2	3/2	1
ane Blue, DE				8/0	1/0	9/0	-
Bo Bordelon, OL				3/0	3/0	6/0	-
Tre Bradford, RB		5/1	1/0		1/1	7/2	-
Jay Bramblett, P	-			14/0	3/0	17/0	-
Greg Brooks Jr., DB			 E /E	14/13	2/1	16/14	
Major Burns, S			5/5	9/5	3/3	17/13	5
Noah Cain, RB				14/3	3/0	17/3 16/16	- 11
Will Campbell, OL DJ Chester, OL				13/13	2/0	2/0	- "
Duce Chestnut, DB					3/0	3/0	-
Gregory Clayton Jr., WR				12/0	3/0	15/0	-
Rickie Collins, QB				1270	1/0	1/0	
Jayden Daniels, QB				14/14	3/3	17/17	17
Garrett Dellinger, OL			12/4	9/6	3/3	24/13	4
Nathan Dibert, PK				11/0	3/0	14/0	
ogan Diggs, RB					2/2	2/2	2
John Emery Jr., RB		10/0	9/3	11/2	1/0	31/5	-
Ionathon Ferguson, LS			1/0	1/0	1/0	3/0	-
Ailes Frazier, OL				14/13	3/3	17/16	3
Connor Gilbreath, TE					3/0	3/0	-
Armoni Goodwin, RB			6/0	7/3		13/3	-
Jacobian Guillory, DL		1/0	11/0	14/2	3/1	28/3	-
Denver Harris, DB					2/2	2/2	2
ance Heard, OL					3/0	3/0	-
Tygee Hill, DT				3/0	1/0	4/0	-
Chris Hilton, WR			4/2	4/1	3/1	11/4	1
Jaxon Howard, LB	-		-		2/0	2/0	-
Jeremiah Hughes, DB	-		-		3/0	3/0	-
Jake Ibieta					1/0	1/0	
andon Ibieta, WR				1/0		1/0	-
Matt Jayne, LB				2/0	1/0	3/0	-
Kaleb Jackson, RB					3/0	3/0	-
Jordan Jefferson, DT			-		3/0	3/0	-
mery Jones, OL				14/12	3/3	17/15	15
Sai'vion Jones, DE			11/0	14/3	3/3	28/6	4
Kyren Lacy, WR				14/2	3/1	17/3	-
Matthew Langlois, DB			9/0	1/0		10/0	-
Bryce Langston, DT			1/0	2/0	1/0	4/0	-
Jalen Lee, DT					3/0 2/0	3/0	-
Mason Lunsford, OL			-			2/0	-
Kimo Makane'ole, OL				5/0	2/0	7/0	-
Princeton Malbrue, DE				5/0	3/0	8/0	-
Marlon Martinez, OL			9/0	12/1	3/0 2/1	24/1	1
Mac Markway, TE Jackson McGohan, TE					3/0	3/0	ı
Malik Nabers, WR			11/6	14/11	3/3	28/20	5
Javen Nicholas, WR				4/0	2/0	6/0	
Garrett Nussmeier, QB			4/0	7/0	2/0	13/0	
Ovie Oghoufo, DE					3/2	3/2	
Kyle Parker, WR					2/0	2/0	
Greg Penn III, LB			10/1	14/14	3/2	27/17	2
Harold Perkins, LB				14/8	3/3	17/11	9
Givanni Peterson, TE				3/0		3/0	-
Damian Ramos, K				14/0	3/0	17/0	-
Ryan Robinson, CB					1/0	1/0	-
Ka'Morreun Pimpton, TE					2/0	2/0	-
Blade Roy, LS				14/0	3/0	17/0	-
Sage Ryan, DB			4/2	14/1	3/1	21/4	-
Andre' Sam, DB			-	-	3/3	3/3	3
Shelton Sampson, WR					2/0	2/0	-
Paris Shand, DT					3/0	3/0	-
Maason Smith, DT			9/4	1/1	2/2	12/7	2
Omar Speights, LB			-		2/2	2/2	-
Ashton Stamps, DB					3/0	3/0	-
Bradyn Swinson, DE					3/1	3/1	1
Vason Taylor, TE				14/13	2/2	16/15	-
Irran Thansaa le MD			12/9	13/6	3/2	28/17	-
				1/0	1/0	2/0	-
Peyton Todd, P					3/0	3/0	-
Peyton Todd, P Javien Toviano, DB		0.7	4/1	12/12	3/3	30/17	6
Peyton Todd, P lavien Toviano, DB Charles Turner III, OL	3/0	8/1			3/0	17/0	
Peyton Todd, P Javien Toviano, DB Charles Turner III, OL West Weeks, LB			-	14/0			-
Peyton Todd, P lavien Toviano, DB Charles Turner III, OL West Weeks, LB Whit Weeks, LB					3/1	3/1	1
Peyton Todd, P lavien Toviano, DB Charles Turner III, OL West Weeks, LB Whit Weeks, LB Fitzgerald West Jr., OL				 5/0	3/1 1/0	3/1 6/0	1 -
Peyton Todd, P Javien Toviano, DB Charles Turner III, OL West Weeks, LB Whit Weeks, LB Fitzgerald West Jr., OL Laterrance Welch, DB				 5/0 13/0	3/1 1/0 3/0	3/1 6/0 16/0	1 - -
Peyton Todd, P Javien Toviano, DB Charles Turner III, OL West Weeks, LB Whit Weeks, LB Tittgerald West Jr., OL Laterrance Welch, DB Quency Wiggins, DE			 	5/0 13/0 5/0	3/1 1/0 3/0 2/0	3/1 6/0 16/0 7/0	1 - - -
Peyton Todd, P Javien Toviano, DB Charles Turner III, OL West Weeks, LB Mit Weeks, LB Titzgerald West Jr., OL Laterrance Welch, DB Juency Wiggins, DE Josh Williams, RB	 			5/0 13/0 5/0 11/6	3/1 1/0 3/0 2/0 3/0	3/1 6/0 16/0 7/0 37/6	1 - - -
Peyton Todd, P Javien Toviano, DB Charles Turner III, OL West Weeks, LB Whit Weeks, LB Titzgerald West Jr., OL Laterrance Welch, DB Juency Wiggins, DE Josh Williams, RB			 	5/0 13/0 5/0 11/6 1/0	3/1 1/0 3/0 2/0 3/0 1/0	3/1 6/0 16/0 7/0 37/6 2/0	1 - - -
Brian Thomas Jr., WR Peyton Todd, P Javien Toviano, DB Charles Turner III, OL West Weeks, LB Whit Weeks, LB Titzgerald West Jr., OL Laterrance Welch, DB Quency Wiggins, DE Josh Williams, RB Ju Willis, WR Quad Wilson, S	 		 13/0	5/0 13/0 5/0 11/6 1/0 2/0	3/1 1/0 3/0 2/0 3/0 1/0	3/1 6/0 16/0 7/0 37/6 2/0 2/0	1
Peyton Todd, P Javien Toviano, DB Charles Turner III, OL West Weeks, LB Whit Weeks, LB Titzgerald West Jr., OL Laterrance Welch, DB Juency Wiggins, DE Josh Williams, RB	 		 	5/0 13/0 5/0 11/6 1/0	3/1 1/0 3/0 2/0 3/0 1/0	3/1 6/0 16/0 7/0 37/6 2/0	1 - - -

C	AME-BY-GAME	PARTICIP	PATION											
NO	. PLAYER	GP/GS	FSU	GSU	MSU	ARK	ОМ	MIZZ	AUB	ARMY	BAMA	FLA	GAST	A&M
0	Maason Smith	2/2		START	START								•	
ı	Aaron Anderson	3/2	START	XXX	START									
	Omar Speights	2/2	START	START										
2	Kyren Lacy	3/1	XXX	START	XXX									
	Ovie Oghoufo	3/2	START	START	XXX									
	Greg Brooks Jr.	2/1	START	XXX										
	Logan Diggs	2/2		START	START									
	John Emery Jr.	1/0			XXX									
	Harold Perkins Jr.	3/3	START	START	START									
,	Jayden Daniels	3/3	START	START	START									
,	Laterrance Welch	3/0	XXX	XXX	XXX									
,	Shelton Sampson Jr.	2/0	XXX	XXX										
	Major Burns	3/3	START	START	START									
	Malik Nabers	3/3	START	START	START									
)	Denver Harris	2/2		START	START									
)	Rickie Collins	1/0		XXX										
_	Jaxon Howard	2/0		XXX	XXX									
	Brian Thomas Jr.	3/2	START	START	XXX									
2	Kyle Parker	2/0	XXX	XXX										
		2/0		XXX										
3	Garrett Nussmeier				XXX									
3	Bradyn Swinson	3/1	XXX	XXX	START									
	Andre' Sam	3/3	START	START	START									
5	Sage Ryan	3/1	START	XXX	XXX									
)	Da'Shawn Womack	2/0		XXX	XXX									
7	Chris Hilton Jr.	3/1	XXX	XXX	START									
3	Mekhi Wingo	3/3	START	START	START									
9	Jay Bramblett	3/0	XXX	XXX	XXX									
9	Javen Nicholas	1/0		XXX										
1	Noah Cain	3/0	XXX	XXX	XXX									
1	Ryan Yaites	3/0	XXX	XXX	XXX									
2	Duce Chestnut	3/0	XXX	XXX	XXX									
2	Armoni Goodwin	0/0												
4	Zy Alexander	3/3	START	START	START									
5	Javien Toviano	3/0	XXX	XXX	XXX									
6	Ashton Stamps	3/0	XXX	XXX	XXX									
7	Josh Williams	3/0	XXX	XXX	XXX									
8	Kaleb Jackson	3/0	XXX	XXX	XXX									
9	Jeremiah Hughes	3/0	XXX	XXX	XXX									
0		3/2	XXX	START	START									
0	3	1/0		XXX										
1	Everett Garard	1/0		XXX										
31	Nathan Dibert	3/0	XXX	XXX	XXX									
32	Tre Bradford	1/1	START											
32	Seth Marcione	1/0		XXX										
33	West Weeks	3/0	 XXX	XXX	XXX									
34		3/0	XXX	XXX	XXX									
			START	START										
5	Sai'vion Jones	3/3			START									
8	Peyton Todd	1/0		XXX	CTA DT									
	Whit Weeks	3/1	XXX	XXX	START									
	Lane Blue	1/0		XXX										
3		1/0		XXX										
4	,	3/0	XXX	XXX	XXX									
8	Sloan Wright	1/0		XXX										
9	Jonathan Ferguson	1/0		XXX										
	Emery Jones	3/3	START	START	START									
2		3/0	XXX	XXX	XXX									
	Lance Heard	3/0	XXX	XXX	XXX									
	Will Campbell	3/3	START	START	START									
7	Bo Bordelon	3/0	XXX	XXX	XXX									
8	Fitzgerald West Jr.	1/0		XXX										
9		3/3	START	START	START									
C	Miles Frazier	3/3	START	START	START									
2	Garrett Dellinger	3/3	START	START	START									
7	Marlon Martinez	3/0	XXX	XXX	XXX									
3	Mason Lunsford	2/0		XXX	XXX									
9	DJ Chester	2/0		XXX	XXX									
	Gregory Clayton Jr.	3/0	XXX	XXX	XXX									
1	Bryce Langston	1/0		XXX										
1	RJ Willis	1/0		XXX										
3		3/0	XXX	XXX	XXX									
		2/1		XXX	START									
4			 CTADT											
	Mason Taylor	2/2	START	START										
3		2/0		XXX	XXX									
9		3/0	XXX	XXX	XXX									
	Jacobian Guillory	3/1	START	XXX	XXX									
	Quency Wiggins	1/0		XXX										
	Paris Shand	3/0	XXX	XXX	XXX									
	Tygee Hill	1/0		XXX										
6		3/0	XXX	XXX	XXX									
8	Preston Hickey	1/0		XXX										
	Jordan Jefferson	3/0	XXX	XXX	XXX									

LSU GAME-BY-GAME STARTERS



Nickel
Brooks Jr. 5
Burns 1

S
Brooks Jr. 8
Ryan 3
Sam 3

LB LB
Speights 2 Penn III 16
Weeks 1 Perkins Jr. 10

S
Burns 13

3

GAME	LT	LG	С	RG	RT	TE	WR	WR	RB	WR	QB
vs. FSU	Campbel ¹	ll Dellinger	Turner	Frazier	Jones	Taylor	Nabers	Thomas	Bradford	Anderson	Daniels
vs. Grambling State	Campbel	I Dellinger	Turner	Frazier	Jones	Taylor	Nabers	Thomas	Diggs	Lacy	Daniels
at Mississippi St.	Campbel ¹	ll Dellinger	Turner	Frazier	Jones	Markway	Nabers	Hilton	Diggs	Anderson	Daniels
vs. Arkansas											
at Ole Miss											
at Missouri											
vs. Auburn											
vs. Army											
at Alabama											
vs. Florida											
vs. Georgia State											
vs. Texas A&M											

GAME	DE	DT	DT	JACK	LB	LB	LB	СВ	S	S	CB
vs. FSU	Jones	Wingo	Guillory	Oghoufo	Speights	Perkins	Sam (NICK)	Alexander	Burns	Brooks	Ryan
vs. Grambling State	Jones	Wingo	Smith	Oghoufo	Speights	Perkins	Penn	Alexander	Burns	Sam	Harris
at Mississippi St.	Jones	Wingo	Smith	Swinson	Weeks	Perkins	Penn	Alexander	Burns	Sam	Harris
vs. Arkansas											
at Ole Miss											
at Missouri											
vs. Auburn											
vs. Army											
at Alabama											
vs. Florida											
vs. Georgia State											
at Texas A&M											

TEAM STATIST	ICS	
TEAM STATISTICS	LSU	OPP
Scoring	137	69
Points per game	45.7	23.0
Points Off Turnovers	14	7
First Downs	84	48
Rushing	33	19
Passing	42	26
Penalty	9	3
Rushing Yardage	578	392
Yards gained rushing	629	458
Yards lost rushing	51	66
Rushing attempts	114	84
Average per rush	5.1	4.7
Average per game	192.7	130.7
TDs Rushing	10	3
Passing Yardage	1033	623
Comp-Att-Int	77-108-1	51-92-2
Average per pass	9.6	6.8
Average per catch	13.4	12.2
Average per game	344.3	207.7
TDs Passing	8	6
Total offense	1611	1015
Total plays	222	176
Average per play	7.3	5.8
Average per game	537.0	338.3
Kick returns: #-Yards	8-137	10-195
Punt returns: #-Yards	3-32	0-0
Int returns: #-Yards	2-2	1-0
Kick return average	17.1	19.5
Punt return average	10.7	0.0
Int return average	1.0	0.0
Fumbles-Lost	2-1	2-1
Penalties-Yards	10-100	24-209
Average per game	33.3	69.7
Punts-Yards	5-212	13-573
Average per punt	42.4	44.1
Net punt average	42.4	41.4
Kickoffs-Yards	22-1343	15-939
Average per kick	61.0	62.6
Net kick average	39.7	41.8
Time of possession/gan		27:50
3rd-down conversion	23/40 58%	15/39
3rd-down pct		38% 3/5
4rd-down conversion	4/8	
4rd-down pct	50%	60% 7-42
Sacks by-Yards Misc Yards	5-21	
Touchdowns scored	0 18	0 9
Field goals - attempts	3-3	2-3
On-Side kicks	0-1	0-0
	(15-17) 88%	
	(13-17) 76%	. ,
		(9-9) 100%
2-point conversion-att	(0-0) 0%	(0-0) 0%
Attendance	97735	60084
Games / Avg per game		1/60084
Neutral site games	-	1/65429
a.a. a.a garrioo		

Score by Quarter	s					
	1st	2nd	3rd	4th	ОТ	Total
LSU	31	52	24	30	0	137
Opponents	17	14	10	28	0	69

GAME RE	SULTS					
Date 09/03/2023	Opponent vs. FSU	Score 24-45	Overall O-1	Conf 0-0	Time 3:26	Attend 65429
09/09/2023	Grambling State	72-10	1-1	0-0	3:35	97735
09/16/2023	at Mississippi St.	41-14	2-1	1-0	3:17	60084
09/23/2023	Arkansas					
09/30/2023	at Ole Miss					
10/07/2023	at Missouri					
10/14/2023	Auburn					
10/21/2023	Army					
11/04/2023	at Alabama					
11/11/2023	Florida					
11/18/2023	Georgia State					
11/25/2023	Texas A&M					

SCORING									
					PATs				
	TD	FGs	Kick	Rush	Rcv	Pass	DXP	Saf	Points
Damian Ramos	-	3-3	17-17	-	-	-	-	-	26
Malik Nabers	3	-	-	-	-	-	-	-	18
Brian Thomas	3	-	-	-	-	-	-	-	18
Jayden Daniels	2	-	-	-	-	-	-	-	12
Noah Cain	2	-	-	-	-	-	-	-	12
Kaleb Jackson	2	-	-	-	-	-	-	-	12
Kyren Lacy	1	-	-	-	-	-	-	-	6
Josh Williams	1	-	-	-	-	-	-	-	6
Tre Bradford	1	-	-	-	-	-	-	-	6
Garrett Nussmeier	1	-	-	-	-	-	-	-	6
Chris Hilton	1	-	-	-	-	-	-	-	6
Logan Diggs	1	-	-	-	-	-	-	-	6
Nathan Dibert	-	-	1-1	-	-	-	-	-	1
Total	18	3-3	18-18	0	0	0	0	1	137
Opponents	9	2-3	9-9	0	0	0	0	0	69

TOTAL OFFENSE						
	GP	Plays	Rush	Pass	Total	Avg/G
Jayden Daniels	3	130	157	976	1133	377.7
Logan Diggs	2	24	156	0	156	78.0
Josh Williams	3	14	104	0	104	34.7
Kaleb Jackson	3	16	81	0	81	27.0
Garrett Nussmeier	2	10	1	54	55	27.5
Noah Cain	3	14	52	0	52	17.3
Rickie Collins	1	5	19	3	22	22.0
John Emery	1	3	7	0	7	7.0
Tre Bradford	1	4	1	0	1	1.0
Team	3	0	0	0	0	0.0
Total	3	222	578	1033	1611	537.0
Opponents	3	176	392	623	1015	338.3

RUSHING										PUNT R	ETU	RNS	5					
	GP	Att	Gain			Avg	TD		g Avg/G		N	No.	Yard	s i	Avg	TD	ı	ong.
Jayden Daniels	3	35	203	46 15		1.5	2	40	52.3	Gregory Clayt			35		7.5	0		22
Logan Diggs	2	24	156	0 15		5.5	1	21	78.0	Aaron Anders			-3		3.0	0)
Josh Williams	3	14 16	104	0 10		7.4 5.1	1 2	35	34.7	Total	3		32		10.7	0		22
Kaleb Jackson Noah Cain	3	14	81 52	0 8		3.7	2	21 15	27.0 17.3	Opponents	C)	0	(0.0	0	()
Rickie Collins	ა 1	3	19	0 19		5. <i>1</i> 5.3	0	13	17.3	INTEROL	BTI	ONIC						
John Emery	1	3	7	0 7		2.3	0	3	7.0	INTERC	EPIII							
Tre Bradford	1	4	6	5 1		0.3	1	4	1.0			No.		rds	Avg	TD)	Long
Garrett Nussmeier	2	1	1	0 1		.0	1	1	0.5	Greg Penn		1	0		0.0	0		0
Total	3	114	629	51 5	78 5	5.1	10	40	192.7	Duce Chestn	ut	1	2		2.0	0		2
Opponents	3	84	458	66 3	92 4	1.7	3	52	130.7	Total Opponents		2 1	2 0		1.0 0.0	0		2
PASSING										KICK RE	TUR	RNS						
	GP	Effic	Cmp-A	tt-Int P	ct '	Yards	TD	Long	Avg/G			lo.	Yard	ls	Avg	TI		Long
Jayden Daniels	3	185.7	70-95-1			976	8	75	325.3	Aaron Anders			39		13.0	0		17
Garrett Nussmeier	2	106.0	5-9-0	5	5.6	54	0	29	27.0	Kaleb Jackso			72		24.0	0		27
Rickie Collins	1	112.6	2-2-0	1	0.00	3	0	2	3.0	Gregory Clayto			26		13.0	0		14
Team	3	0.0	0-2-0	C	.0 (0	0	0	0.0	Total	8		137		17.1	0		27
Total	3	174.2	77-108-			1033	8	75	344.3	Opponents	1	0	195		19.5	0		39
Opponents	3	129.5	51-92-2	5	5.4	623	6	44	207.7	FUMBLE	RET	ΓUR	NS					
RECEIVING											1	No.	Yard	s	Avg		ΤD	Long
	GI	P No	. Yar	ds Av	g	TD	Lon	ıg A	vg/G	Jalen Lee	1		0		0.0		0	0
Malik Nabers	3	24	393	16.	4	3	48	10	31.0	Total	1		0		0.0		0	0
Brian Thomas	3	20	280	14.	0	3	75	9	3.3	Opponents	1		0		0.0	(0	0
Kyren Lacy	3	6	98	16.	3	1	38	3	2.7	PUNTING	_							
Aaron Anderson	3	6	19	3.2		0	14		5.3	PONTING	,							
Mason Taylor	2	5	39	7.8		0	15		9.5			No.	Yards	Avg	Long	TB FC	120 5	0+ Blkd
Chris Hilton	3	4	62	15.	-	1	47		0.7	Jay Bramblett		5	212	42.4	65	0 2	2 1	0
Logan Diggs	2	4	48	12.		0	18		4.0	Total		5	212	42.4	65	0 2	2 1	
Mac Markway	2	2 2	13	6.5		0 0	8		5.5	Opponents		13	573	44.1	51	0 9	4 2	0
Kaleb Jackson John Emery	3 1	1	15 -3	7.5 -3.		0	9		i.0 3.0	KICKOFF	.							
Josh Williams	3	1	13	-3. 13.		0	13		.3	RICKOTT								
Tre Bradford	1	1	55	55		0	55		5.0	Made on Direct		Yards	-	TB		Retn Ne	t Ydl	_n
Ka'Morreun Pimpto	n 2	1	1	1.0		0	1).5	Nathan Dibert Total		1343 1343	61.0 61.0	9 9	0 1	0 20	7 25	
Total	3	77	103			8	75		44.3	Opponents		939		7	0 8		.7 25 8 23	
Opponents	3	51	623	12.	2	6	44	2	07.7	Орропена			OLIO	<u> </u>		7 - 712		
ALL-PURPOS	E									FIELD GO	ALS							
Molile Nob	GP				KI			Total	Avg/G			Pct	01-19	20-29	30-39	40-49	50-9	9 Lg Blk
Malik Nabers Brian Thomas	3 3	0	393 280		0	C		393 280	131.0 93.3	Damian Ramos		100.0		1-1	1-1	1-1	0-0	41 C
Logan Diggs	2	156		0	0	C		204	93.3 102.0	Opponents	2-3	66.7	0-0	1-2	1-1	0-0	0-0	33 0
Kaleb Jackson	3	81	15	0	72			168	56.0									
Jayden Daniels	3	157		0	0	. C		157	52.3	FG SEQU	ENC	E						
Josh Williams	3	104		0	0	C		117	39.0			LSU			Орр	onent	s	
Kyren Lacy	3	0	98	0	0	C		98	32.7	Florida State	Э	(36)			(33)			
Chris Hilton	3	0	62	0	0	C		62	20.7	Grambling S					(23),2	23		
Gregory Clayton	3	0	0	35	26	6 C		61	20.3	Mississippi 9	State	(22),	(41)					
Tre Bradford	1	1	55	0	0	C)	56	56.0	Arkansas								
Aaron Anderson	3	0	19	-3	39			55	18.3	Ole Miss								
Noah Cain	3	52	0	0	0	C		52	17.3	Missouri								
Mason Taylor	2	0	39	0	0	C		39	19.5	Auburn								
Rickie Collins	1	19	0	0	0	C		19	19.0	Army								
Mac Markway	2	0	13	0	0	C		13	6.5	Alabama								
John Emery	1	7	-3	0	0	C)	4	4.0	Florida Goorgia Sta	to							

Opponents

Duce Chestnut

Garrett Nussmeier

Ka'Morreun Pimpton 2 Total 2

195 0

0.7

0.5

0.5

594.0

403.3

Georgia State

Numbers in (parentheses) indicate field goal was made.

Texas A&M

		TACKI	LES			SACKS	PASS DEI	ENSE		FUMBL	ES	BLKD	
DEFENSIVE LEADERS	GP-GS	SOLO	AST	TOTAL	TFL-YDS	NO-YDS	INT-YDS	BU	QBH	RCV-Y	DS FF	KICK	
24 Zy Alexander	3	9	7	16		١.	_	2					
8 Major Burns	3	4	11	15	1-3	1-3			1				
14 Andre Sam	3	11	3	14	0.5-1			1					
40 Whit Weeks	3	3	9	12					1				
30 Greg Penn	3	3	8	11	0.5-0		1-0						
18 Mekhi Wingo	3	3	7	10	1.5-7	1-7			1				
4 Harold Perkins	3	5	5	10	2-4	1-3		3	2				
13 Bradyn Swinson	3	3	6	9	1-6			1	3				
1 Omar Speights	2	3	6	9									
3 Greg Brooks	2	1	7	8	0.5-1			2	1				
33 West Weeks	3	1	7	8									
90 Jacobian Guillory	3		6	6									
99 Jordan Jefferson	3	2	4	6	2-5	1-1							
15 Sage Ryan	3	2	4	6	1-1								
2 Ovie Oghoufo	3	3	2	5				1			. 1		
35 Sai'vion Jones	3	2	3	5	2-9	1-7			4		. 1		
16 Da'Shawn Womack	2	2	2	4									
25 Javien Toviano	3	1	3	4									
22 Duce Chestnut	3	4		4	1-4		1-2						
0 Maason Smith	2	2	1	3	1-2			1	1				
21 Ryan Yaites	3	1	1	2									
96 Jalen Lee	3		2	2						1-0			
81 Bryce Langston	1		2	2									
34 Ryan Robinson	1	1	1	2									
94 Paris Shand	3	1	1	2	1-5								
5 Laterrance Welch	3		2	2									
52 Princeton Malbrue	3		2	2									
26 Ashton Stamps	3	1	1	2				1					
68 Fitzgerald West	1		1	1									
29 Jeremiah Hughes	3		1	1									
42 Lane Blue	1		1	1									
10 Denver Harris	2	1		1				1					
11 Jaxon Howard	2		1	1									
55 Jake Ibieta	1		1	1									
Totals	3	69	118	187	15-48	5-21	2-2	13	14	1-0	0	0	1
Opponents	3	107	148	255	13-59	7-42	1-0	9	3	1-0	1	0	0

PASSING							
	Comp-Att-Int	Pct	Yards	TD	Long	Sack-Yds	Effic
#5 Jayden Daniels							
Florida St.	22-37-1	59.5	346	1	75	4-26	141.5
Grambling	18-24-0	75.0	269	5	47	1-3	237.9
Mississippi St.	30-34-0	88.2	361	2	48	2-13	196.8
Totals	70-95-1	73.7	976	8	75	7-42	185.7
#10 Rickie Collins							
Grambling	2-2-0	100.0	3	0	2	0-0	112.6
Totals	2-2-0	100.0	3	0	2	0-0	112.6
#13 Garrett Nussmeie	r						
Grambling	4-6-0	66.7	48	0	29	0-0	133.9
Mississippi St.	1-3-0	33.3	6	0	6	0-0	50.1
Totals	5-9-0	55.6	54	0	29	0-0	106.0

RUSHING													
PLAYER	NO-YDS/TD	FSU	GSU	MSU	ARK	ОМ	MIZZ	AUB	ARMY	BAMA	FLA	GAST	TA&M
Jayden Daniels	35-157/2	15-64/0	5-29/0	15-64/2									
Logan Diggs	24-156/1	DNP	15-115/1	9-41/0									
Kaleb Jackson	16-81/2	-	11-62/2	5-19/0									
Josh Williams	14-104/1	4-44/0	6-43/0	4-17/1									
Noah Cain	14-52/2	4-4/1	7-33/1	3-15/0									
Tre Bradford	4-1/1	4-1/1	DNP	DNP									
Rickie Collins	3-19/0	DNP	3-19/0	DNP									
John Emery	3-7/0	DNP	DNP	3-7/0									
Garrett Nussmeier	r 1-1/1	DNP	1-1/1	-									

RECEIVIN	G												
PLAYER	NO-YDS/TD	FSU	GSU	MSU	ARK	ОМ	MIZZ	AUB	ARMY	BAMA	FLA	GAS	TA&M
Malik Nabers	24-393/3	6-67/0	5-87/1	13-239/2									
Brian Thomas	20-280/3	7-142/1	6-78/2	7-60/0									
Kyren Lacy	6-98/1	3-36/0	3-62/1	-									
Aaron Anderson	6-19/0	1-7/0	4-13/0	11/0									
Mason Taylor	5-39/0	4-39/0	1-0/0	DNP									
Chris Hilton	4-62/1	-	2-53/1	2-9/0									
Logan Diggs	4-48/0	DNP	1-18/0	3-30/0									
Kaleb Jackson	2-15/0	-	-	2-15/0									
Mac Markway	2-13/0	DNP	1-8/0	1-5/0									
Tre Bradford	1-55/0	1-55/0	DNP	DNP									
Josh Williams	1-13/0	-	-	1-13/0									
Ka'Morreun Pimpto	n1-1/0	DNP	1-1/0	-									
John Emery	13/0	DNP	DNP	13/0									

OFFENSIVE LIN	E SNA	PS											
PLAYER	FSU	GSU	MSU	ARK	ОМ	MIZZ	AUB	ARMY	BAMA	FLA	GAS	TA&M	тот
Will Campbell (LT)	65	62	67										194
Garrett Dellinger (LG)	65	55	69										189
Miles Frazier (RG)	65	48	61										174
Emery Jones (RT)	65	55	70										190
Charles Turner (C)	65	55	69										189
Lance Heard (RT)	0	54	19										73
DJ Chester (C)	0	30	8										38
Bo Bordelon (LT)	0	23	7										30
Marlon Martinez (C)	0	17	8										25
Kimo Makane'ole (RG)	0	13	2										15
Mason Lunsford (G)	0	13	5										18

	Attempts (GM)	Yards (GM)	TDs (GM)	Long (GM)	100-Yd Games	
RUNNING BACKS				-		
Logan Diggs	15 (GrSt, 2023)	115 (GrSt, 2023)	1 (GrSt., 2023)	21 (GrSt., 2023)	1	
John Emery	18 (SC, 2020)	103 (VAN, 2020)	3 (A&M, 2022)	54 (ALA, 2020)	1	
Noah Cain	13 (UAB, 2022)	94 (UNM, 2022)	3 (UAB, 2022)	49 (UNM, 2022)	-	
Armoni Goodwin	12 (SOU, 2022)	85 (SOU, 2022)	2 (UNM, 2022)	47 (MSU, 2022)	-	
Trey Holly	-	-	-	-	-	
Josh Williams	18 (ARK, 2022)	118 (ARK, 2022)	1 (ARK, 2022)	50 (FLA, 2022)	2	
Kaleb Jackson	11 (GrSt., 2023)	62 (GrSt., 2023)	2 (GrSt., 2023)	21 (GrSt., 2023)	-	
Tre Bradford	9 (OM, 2020)	53 (OM, 2020)	1 (FSU, 2023)	4 (FSU, 2023)		
Other Rushers						
Jayden Daniels	23 (OM, 2022)	121 (OM, 2022)	3 (FLA, OM-2022)	40 (FSU, 2023)	3	
Rickie Collins	3 (GrSt., 2023)	19 (GrSt., 2023)	-	13 (GrSt., 2023)	-	
	Attempts (GM)	Completions (GM)	Yards (GM)	TDs (GM)	Long (GM)	INT (GM)
QUARTERBACKS						
Jayden Daniels	45 (TENN, 2022)	32 (TENN, 2022)	361 (Miss.St., 2023) 5 (GrSt., 2023)	75 (FSU, 2023)	1 (FSU, 2023)
Garrett Nussmeier	31 (ARK, 2021)	18 (ARK, 2021)	294 (UGA, 2022)	2 (PURD, 2022)	75 (PURD, 2022)	2 (SOU, 2022)
		Receptions (GM)	Yards (GM)	TDs (GM)	Long (GM)	100-Yard Games
WIDE RECEIVERS/TIC	HT ENDS				_	
Aaron Anderson		1 (Miss.St, 2023)	-	-	-	-
Kyren Lacy		3 (GrSt, 2023)	62 (GrSt2023)	1 (GrSt., 2023)	38 (GrSt., 2023)	-
Shelton Sampson		_	_	_	_	_

	neceptions (OW)	rai us (Civi)	I Da (OIVI)	Long (Givi)	100-Talu Gallies
WIDE RECEIVERS/TIGHT ENDS					
Aaron Anderson	1 (Miss.St, 2023)	-	-	-	-
Kyren Lacy	3 (GrSt, 2023)	62 (GrSt2023)	1 (GrSt., 2023)	38 (GrSt., 2023)	-
Shelton Sampson	-	-	-	-	-
Malik Nabers	13 (Miss.St., 2023)	239 (Miss.St., 2023)	2 (Miss.St., 2023)	75 (PURD, 2022)	5
Brian Thomas	8 (Miss.St, 2023)	142 (FSU, 2023)	2 (GrSt., 2023)	75 (FSU, 2023)	1
Chris Hilton	5 (SOU, 2022)	81 (Kan.St., 2021)	1 (Gr.St., 2023)	81 (KanSt, 2021)	-
Mac Markway	2 (Miss.St, 2023)	8 (Gr.St., 2023)	-	8 (GrSt., 2023)	-
Mason Taylor	6 (UGA, 2022)	88 (PURD, 2022)	1 (PURD, 2022)	38 (OM, 2022)	-
Other Receivers					
Noah Cain	3 (TENN, 2022)	31 (TENN, 2022)	-	20 (TENN, 2022)	-
ogan Diggs	3 (Miss.St, 2023)	30 (Miss.St, 2023)	-	18 (GrSt, 2023)	-
John Emery	4 (Utah St., 2019)	39 (AUB, 2022)	1 (FLA, 2022)	39 (AUB, 2022)	-
Josh Williams	4 (MSU, 2022)	31 (UNM, 2022)	-	21 (UNM, 2022)	-
Tre Bradford	1 (FSU, 2023)	55 (FSU, 2023)	1 (FLA, 2020)	55 (FSU, 2023)	-
Kaleb Jackson	2 (Miss.St, 2023)	15 (Miss.St, 2023)	-	9 (Miss.St, 2023)	-

Field	Goal	History	for	Damian	Ramos
I ICIU	Out	I II S LOI Y	101	Dannan	11411103

 Year
 120
 20-29
 30-39
 40-49
 50-99
 Long

 2022
 0-0
 2-2
 6-9
 2-3
 0-0
 47 (UF)

 2023
 0-0
 1-1
 1-1
 1-1
 0-0
 41 (MSU)

FG Streak: 4

Last Miss: vs. Georgia (Blocked, 32 yards)

Career Placekicking for Damian Ramos

 Year
 PAT
 Pct.
 FG
 Pct.
 LG
 Pts.

 2022
 55-57
 96.5%
 10-14
 71.4%
 47
 85

 2023
 17-17
 100%
 3-3
 100%
 41
 26

FG Streak: 26

TACKLERS

Last Miss: vs. UAB, 3Q (2022)

Caree	r Pun	ting for	Jay Bra	amble	ett			
Year	No.	Yards	Avg.	120	50+	FC	BL	LG
2019	63	2485	39.4	18	5	24	0	61
2020	43	1839	42.8	12	10	15	0	59
2021	58	2502	43.1	19	12	24	0	72
2022	49	2181	44.5	18	15	17	0	66
2023	5	212	42.4	2	1	2	0	65
Caree	r Kick	coffs for	Nathar	n Dibe	ert			
Year	No.	Yards	TB	OB				
2022	60	3825	38	3				
2023	22	1343	9	0				

.,						
PLAYER, POS.	SOLO (G)	ASSIST (G)	TOTAL (G)	10+	TFL (G)	SACKS (G)
Maason Smith, DT	5 (MCN, 2021)	3 (KEN, 2021)	6 (MCN, 2021)		3.5 (MCN, 2021)	3 (MCN, 2021)
Omar Speights, LB	3 (FSU, 2023)	5 (FSU, 2023)	8 (FSU, 2023)	9		
Ovie Oghoufo, DE	3 (FSU, 2023)	2 (GrSt, 2023)	3 (GrSt., 2023)			
Greg Brooks, S	6 (TENN, 2022)	4 (FSU, 2023)	10 (TENN, 2022)	1	1 (PURD, 2022)	1 (UNM, 2022)
Harold Perkins, LB	8 (UGA, 2022)	7 (SOU, 2022)	10 (UGA,2022)	1	3 (ARK, 2022)	3 (ARK, 2022)
Major Burns, S	7 (UGA, 2022)	7 (FSU, 2023)	9 (MSU, 2021)		2 (FSU, 2022)	1 (Miss.St, 2023)
Denver Harris, CB	1 (Miss.St, 2023)		1 (Miss.St, 2023)			
Bradyn Swinson, DE	3 (FSU, 2023)	3 (Miss.St, 2023)	5 (FSU, 2023)		1 (Miss.St, 2023)	
Andre' Sam, S	4 (Miss.St, 2023)	2 (FSU, 2023)	5 (GrSt, 2023)		0.5 (FSU, 2023)	
Sage Ryan, S	4 (PURD, 2023)	3 (OM, 2022)	4 (TENN, 2022)		1 (Miss.St, 2023)	1 (Miss.St, 2023)
Mekhi Wingo, DE	6 (FSU, 2022)	3 (GrSt, 2023)	6 (FSU, 2022)		2 (PURD, 2022)	1.5 (OM, 2022)
Ryan Yaites, S	1 (Miss.St, 2023)	1 (Miss.St, 2023)	2 (Miss.St, 2023)			
Duce Chestnut, CB	4 (FSU, 2023)		4 (FSU, 2023)		1 (FSU, 2023)	
Zy Alexander, CB	5 (GrSt, 2023)	3 (Miss.St, 2023)	7 (FSU, 2023)			
Javien Toviano, S	1 (GrSt, 2023)	2 (Miss.St, 2023)	2 (Miss.St, 2023)			
Greg Penn, LB	6 (ARK, 2022)	6 (A&M, 2022)	10 (ARK, 2022)	1	2.5 (ARK, 2022)	
Sai'vion Jones, DE	2 (A&M, 2022)	3 (GrSt, 2023)	4 (ARK, 2022)		1 (Miss.St, 2023)	1 (Miss.St, 2023)
Jacobian Guillory, DT	2 (PURD, 2022)	5 (FSU, 2023)	5 (FSU, 2023)		1 (KanSt, 2021)	0.5 (CMich, 2021)
Paris Shand, DE	1 (Miss.St, 2023)	1 (FSU, 2023)	1 (Miss.St, 2023)			
Jordan Jefferson, DT	1 (GrSt, 2023)	2 (GrSt, 2023)	3 (GrSt, 2023)		1 (GrSt, 2023)	1 (GrSt, 2023)

LSU TEAM STATISTICS

		Rush	ning			Rec	eiving			Passing				Kic	k Ret			ĮΡι	ınt R	et		tot
Date	Opponent	no.	yds	td	lg	no.	yds	td	lg	c-a-i	yds	td	lg	no.	yds	td	lg	no	. yd	s td	l lg	off
09/03/2023	vs. Florida St.	27	113	2	40	22	347	1	75	22-37-1	347	1	75	4	51	0	17	1	-3	0	0	460
09/09/2023	Grambling St.	48	302	5	21	24	320	5	47	24-34-0	320	5	47	4	86	0	27	1	22	0	22	622
09/16/2023	at Mississippi St.	39	163	3	23	31	367	2	48	31-37-0	367	2	48	0	0	0	0	1	13	0	13	530
09/23/2023	Arkansas																					
09/30/2023	at Ole Miss																					
10/07/2023	at Missouri																					
10/14/2023	Auburn																					
10/21/2023	Army																					
11/04/2023	at Alabama																					
11/11/2023	Florida																					
11/18/2023	Georgia St.																					
11/25/2023	Texas A&M																					
LSU		114	578	10	40	77	1033	8	75	77-108-1	1033	8	75	8	137	0	27	3	32	0	22	1611
Opponents		84	392	3	52	51	623	6	44	51-92-2	623	6	44	10	195	0	39	0	0	0	0	1015

Games: 3 Avg/rush: 5.1 Avg/catch: 13.4 Pass effic: 174.2 KR avg: 17.1 PR avg: 10.7 All purpose avg/game: 594.0 Total offense avg/gm: 537.0

			Tack	des		Sacks	Fu	ımble	Pass Defe	nse		blkd	PAT A	ttemp	ts	off		
Date	Opponent	solo	ast	total	tfl-yds	no-yds	ff	fr-yds	int-yds	qbh	brup	kick	kicks	rush	rcv	saf	t/o	pts
09/03/2023	vs. Florida St.	26	42	69	4.0-16	0-0	0	0-0	1-2	4	2	0	3-3	0	0	0	0	24
09/09/2023	Grambling St.	24	48	72	4.0-5	1-1	0	1-0	1-0	6	7	0	10-10	0	0	1	14	72
09/16/2023	at Mississippi St.	19	28	47	7.0-27	4-20	0	0-0	0-0	4	4	0	5-5	0	0	0	0	41
09/23/2023	Arkansas																	
09/30/2023	at Ole Miss																	
10/07/2023	at Missouri																	
10/14/2023	Auburn																	
10/21/2023	Army																	
11/04/2023	at Alabama																	
11/11/2023	Florida																	
11/18/2023	Georgia St.																	
11/25/2023	Texas A&M																	
LSU		69	118	187	15.0-48	5-21	0	1-0	2-2	14	13	0	18-18	0	0	1	14	137
Opponents		107	148	255	13.0-59	7-42	1	1-0	1-0	3	9	0	9-9	0	0	0	7	69

		Punti	ng								Field	Goals			Kickof	fs		
Date	Opponent	no.	yds	avg	long	blkd	tb	fc	50+	in20	m-a	long	blkd	no.	yds	avg	tb	ob
09/03/2023	vs Florida St.	3	135	45.0	65	0	0	0	1	2	1-1	36	0	4	203	50.8	2	0
09/09/2023	Grambling St.	0	0	0.0	0	0	0	0	0	0	0-0	0	0	11	658	59.8	3	0
09/16/2023	at Mississippi St.	2	77	38.5	40	0	0	1	0	0	2-2	41	0	8	491	61.4	4	0
09/23/2023	Arkansas																	
09/30/2023	at Ole Miss																	
10/07/2023	at Missouri																	
10/14/2023	Auburn																	
10/21/2023	Army																	
11/04/2023	at Alabama																	
11/11/2023	Florida																	
11/18/2023	Georgia St.																	
11/25/2023	Texas A&M																	
LSU		5	212	42.4	65	0	0	2	1	2	3-3	41	0	22	1343	61.0	9	0
Opponents		13	573	44.1	51	0	0	9	2	4	2-3	33	0	15	939	62.6	7	0

OPPON	ENT TEAM ST	ATIS	STIC	S																		
			Rush	ning			Recei	ving	1	Passing				Kic	k Ret	t		Pui	nt Re	t		tot
Date	Opponent	no.	yds	td	lg	no.	yds	td	-	c-a-i	yds	td	lg	no.	. yds		lg	1	. yds		_	off
09/03/2023	vs. Florida St.	34	135	2	17	24	359	4	44	24-32-1	359	4	44	1	0	0	0	0	0	0	0	494
09/09/2023	vs. Grambling St.	29	163	0	36	15	157	1	34	15-31-1	157	1	34	7	93	0	18	0	0	0	0	320
09/16/2023	at Mississippi St.	21	94	1	52	12	107	1	22	12-29-0	107	1	22	3	102	0	39	0	0	0	0	201
09/23/2023	Arkansas																					
09/30/2023	at Ole Miss																					
10/07/2023	at Missouri																					
10/14/2023	Auburn																					
10/21/2023	Army																					
11/04/2023	at Alabama																					
11/11/2023	Florida																					
11/18/2023	Georgia St.																					
11/25/2023	Texas A&M																					
Opponents		84	392	3	52	51	623	6	44	51-92-2	623	6	44	10	195	0	39	0	0	0	0	1015
LSU		114	578	10	40	77 1	033	8	75	77-108-1	1033	8	75	8	137	0	27	3	32	0	22	1611

Games: 3 Avg/rush: 4.7 Avg/catch: 12.2 Pass effic: 129.5 KR avg: 19.5 PR avg: 0 All purpose avg/game: 403.3 Total offense avg/gm: 338.3

			Tack	kles		Sacks	Fu	ımble	Pass D	Defens	se	blkd	PAT	Atte	mpts	off	
Date	Opponent	solo	ast	total	tfl-yds	no-yds	ff	fr-yds	int-yds	qbh	brup	kick	kicks	rush	rcv	saf	t/o pts
09/03/2023	vs Florida St.	33	32	65	5.0-31	4-26	0	1-0	1-0	1	6	0	6-6	0	0	0	7 45
09/09/2023	Grambling St.	24	48	72	4.0-5	1-1	0	1-0	1-0	6	7	0	10-10	0	0	1	14 72
09/16/2023	at Mississippi St.	30	70	100	6.0-22	2-13	0	0-0	0-0	2	2	0	2-2	0	0	0	0 14
09/23/2023	Arkansas																
09/30/2023	at Ole Miss																
10/07/2023	at Missouri																
10/14/2023	Auburn																
10/21/2023	Army																
11/04/2023	at Alabama																
11/11/2023	Florida																
11/18/2023	Georgia St.																
11/25/2023	Texas A&M																
Opponents		107 1	48	255	13.0-59	7-42	1	1-0	1-0	3	9	0	9-9	0	0	0	7 69
LSU		69 1	118	187	15.0-48	5-21	0	1-0	2-2	14	13	0	18-18	0	0	1	14 137

						Puntir	ng					Field Goa	als		Kick	offs		
Date	Opponent	no.	yds	avg	long	blkd	tb	fc	50+	in20	m-a	long	blkd	no.	yds	avg	tb	ob
09/03/2023	vs. Florida St.	2	95	47.5	51	0	0	2	1	1	1-1	33	0	8	502	62.8	4	0
09/09/2023	Grambling	4	176	44.0	47	0	0	2	0	1	1-2	23	0	4	242	60.5	0	0
09/16/2023	at Mississippi St.	7	302	43.1	50	0	0	5	1	2	0-0	0	0	3	195	65.0	3	0
09/23/2023	Arkansas																	
09/30/2023	at Ole Miss																	
10/07/2023	at Missouri																	
10/14/2023	Auburn																	
10/21/2023	Army																	
11/04/2023	at Alabama																	
11/11/2023	Florida																	
11/18/2023	Georgia St.																	
11/25/2023	Texas A&M																	
Opponents		13	573	44.1	51	0	0	9	2	4	2-3	33	0	15	939	62.6	7	0
LSU		5	212	42.4	65	0	0	2	1	2	3-3	41	0	22	1343	61.0	9	0

							_		_					
TACKLES														
	UA-A	TOTAL	FSU	GSU	MSU	ARK	ОМ	MIZZ	AUB	ARMY	ALA	FLA	GAST	TAMU
Zy Alexander	9-7	16	4-3	5-1	0-3	-		_		-	_	_		_
Major Burns	4-11	15	1-7	2-3	1-1									
Andre Sam	11-3	14	3-2	4-1	4-0									
Whit Weeks	3-9	12	-	1-3	2-6									
Greg Penn	3-8	11	0-3	2-3	1-2									
Harold Perkins	5-5	10	2-3	1-0	2-2									
Mekhi Wingo	3-7	10	1-3	0-3	2-1									
Omar Speights	3-6	9	3-5	0-1	DNP									
Bradyn Swinson	3-6	9	3-2	0-1	0-3									
Greg Brooks	1-7	8	0-4	1-3	DNP									
West Weeks	1-7	8	-	1-5	0-2									
Sage Ryan	2-4	6	0-3	-	2-1									
Jordan Jefferson	2-4	6	1-1	1-2	0-1									
Jacobian Guillory	0-6	6	0-5	0-1	-									
Ovie Oghoufo	3-2	5	3-0	0-2	-									
Sai'vion Jones	2-3	5	1-0	0-3	1-0									
Duce Chestnut	4-0	4	4-0	-	-									
Da'Shawn Womack	2-2	4	DNP	2-2	-									
Javien Toviano	1-3	4	-	1-1	0-2									
Maason Smith	2-1	3	DNP	1-0	1-1									
Ryan Yaites	1-1	2	-	-	1-1									
Ashton Stamps	1-1	2	-	1-1	-									
Ryan Robinson	1-1	2	DNP	1-1	DNP									
Paris Shand	1-1	2	0-1	-	1-0									
Laterrance Welch	0-2	2	-	0-1	0-1									
Princeton Malbrue	0-2	2	-	0-2	-									
Bryce Langston	0-2	2	DNP	0-2	DNP									
Jalen Lee	0-2	2	-	0-1	0-1									
Denver Harris	1-0	1	DNP	-	1-0									
Jaxon Howard	0-1	1	DNP	0-1	-									
Jeremiah Hughes	0-1	1	-	0-1	-									
Lane Blue	0-1	1	DNP	0-1	DNP									
Jake Ibieta	0-1	1	DNP	0-1	DNP									
Fitzgerald West	0-1	1	DNP	0-1	DNP									

TACKLES F	OR L	oss												
	UA-A	TOTAL	FSU	GSU	MSU	ARK	ОМ	MIZZ	AUB	ARMY	ALA	FLA	GAST	TAMU
Harold Perkins	2-0	2.0	-	-	2.0-4									
Jordan Jefferson	2-0	2.0	1.0-4	1.0-1	-									
Sai'vion Jones	1-2	2.0	-	1.0-2	1.0-7									
Mekhi Wingo	1-1	1.5	-	0.5-0	1.0-7									
Maason Smith	1-0	1.0	DNP	1.0-2	-									
Major Burns	1-0	1.0	-	-	1.0-3									
Bradyn Swinson	1-0	1.0	1.0-6	-	-									
Sage Ryan	1-0	1.0	-	-	1.0-1									
Duce Chestnut	1-0	1.0	1.0-4	-	-									
Paris Shand	1-0	1.0	-	-	1.0-5									
Greg Brooks	0-1	0.5	0.5-1	-	DNP									
Andre Sam	0-1	0.5	0.5-1	-	-									
Greg Penn	0-1	0.5	-	0.5-0	-									

LSU'S 20-YARD PLAYS

Play Breakdown
Pass 15 Rush 5 TOTAL 20
By Game vs. FSU 6 vs. GSU 9 vs. MSU 5
By Quarter 1st
Rushing2Jayden Daniels
Passing Jayden Daniels14 Garrett Nussmeier1
Receiving Malik Nabers 7 Kyren Lacy 3 Brian Thomas 3 Tre Bradford 1 Chris Hilton 1
20 or More Touchdowns Malik Nabers 3 Brian Thomas 1 Chris Hilton 1

20-Plus Yard Plays of 2023

YARDS	TYPE	PLAYER	OPP.	QTR.
75	Pass	Brian Thomas from Jayden Daniels*	FSU	4
55	Pass	Tre Bradford from Jayden Daniels for a first down	FSU	1
47	Pass	Chris Hilton from Jayden Daniels*	GSU	1
45	Pass	Malik Nabers from Jayden Daniels*	MSU	4
40	Rush	Jayden Daniels for a first down	FSU	2
38	Pass	Kyren Lacy from Jayden Daniels for a first down	GSU	2
35	Rush	Josh Williams for a first down	FSU	2
33	Pass	Kyren Lacy from Jayden Daniels for a first down	FSU	1
33	Pass	Malik Nabers from Jayden Daniels*	MSU	2
32	Pass	Malik Nabers from Jayden Daniels for a first down	MSU	1
30	Pass	Malik Nabers from Jayden Daniels for a first down	GSU	1
29	Pass	Malik Nabers from Garrett Nussmeier for a first dow	nGSU	3
26	Pass	Brian Thomas from Jayden Daniels for a first down	GSU	1
26	Pass	Malik Nabers from Jayden Daniels*	MSU	1
23	Pass	Brian Thomas from Jayden Daniels for a first down	GSU	2
23	Rush	Jayden Daniels for a first down	MSU	3
21	Pass	Malik Nabers from Jayden Daniels for a first down	FSU	4
21	Pass	Kyren Lacy from Jayden Daniels for a first down	GSU	1
21	Rush	Logan Diggs for a first down	GSU	3
21	Rush	Kaleb Jackson for a first down	GSU	3

^{* -} Denotes play resulted in touchdown

LSU TEAM	GAME	HIGHS
Rushes	48	vs. Grambling (Sept. 9, 2023)
Yards Rushing	302	vs. Grambling (Sept. 9, 2023)
Yards Per Rush	6.3	vs. Grambling (Sept. 9, 2023)
TD Rushes	5	vs. Grambling (Sept. 9, 2023)
Pass attempts	37	vs. Florida State (Sept. 3, 2023)
		at Mississippi State (Sept. 16, 2023)
Pass completions	31	at Mississippi State (Sept. 16, 2023)
Yards Passing	367	at Mississippi State (Sept. 16, 2023)
Yards Per Pass	9.9	at Mississippi State (Sept. 16, 2023)
TD Passes	5	vs. Grambling (Sept. 9, 2023)
Total Plays	82	vs. Grambling (Sept. 9, 2023)
Total Offense	622	vs. Grambling (Sept. 9, 2023)
Yards Per Play	7.6	vs. Grambling (Sept. 9, 2023)
Points	72	vs. Grambling (Sept. 9, 2023)
Sacks By	4	at Mississippi State (Sept. 16, 2023)
First Downs	34	vs. Grambling (Sept. 9, 2023)
Penalties	6	at Mississippi State (Sept. 16, 2023)
Penalty Yards	50	at Mississippi State (Sept. 16, 2023)
Turnovers	2	vs. Florida State (Sept. 3, 2023)
Interceptions By	1	vs. Florida State (Sept. 3, 2023)
		vs. Grambling (Sept. 9, 2023)
Punts	3	vs. Florida State (Sept. 3, 2023)
Punting Avg	45.0	vs. Florida State (Sept. 3, 2023)
Long Punt	65	vs. Florida State (Sept. 3, 2023)
Punts inside 20	2	vs. Florida State (Sept. 3, 2023)
Long Punt Return	22	vs. Grambling (Sept. 9, 2023)

OPPONENT	TEAM	GAME HIGHS
Rushes	34	vs. Florida State (Sept. 3, 2023)
Yards Rushing	163	vs. Grambling (Sept. 9, 2023)
Yards Per Rush	5.6	vs. Grambling (Sept. 9, 2023)
TD Rushes	2	vs. Florida State (Sept. 3, 2023)
Pass attempts	32	vs. Florida State (Sept. 3, 2023)
Pass completions	24	vs. Florida State (Sept. 3, 2023)
Yards Passing	359	vs. Florida State (Sept. 3, 2023)
Yards Per Pass	11.2	vs. Florida State (Sept. 3, 2023)
TD Passes	4	vs. Florida State (Sept. 3, 2023)
Total Plays	66	vs. Florida State (Sept. 3, 2023)
Total Offense	494	vs. Florida State (Sept. 3, 2023)
Yards Per Play	7.5	vs. Florida State (Sept. 3, 2023)
Points	45	vs. Florida State (Sept. 3, 2023)
Sacks By	4	vs. Florida State (Sept. 3, 2023)
First Downs	22	vs. Florida State (Sept. 3, 2023)
Penalties	13	vs. Grambling (Sept. 9, 2023)
Penalty Yards	104	vs. Grambling (Sept. 9, 2023)
Turnovers	2	vs. Grambling (Sept. 9, 2023)
Interceptions By	1	vs. Florida State (Sept. 3, 2023)
Punts	7	at Mississippi State (Sept. 16, 2023)
Punting Avg	47.5	vs. Florida State (Sept. 3, 2023)
Long Punt	51	vs. Florida State (Sept. 3, 2023)
Punts inside 20	2	at Mississippi State (Sept. 16, 2023)
Long Punt Return	0	vs. Florida State (Sept. 3, 2023)
		vs. Grambling (Sept. 9, 2023)
		at Mississippi State (Sept. 16, 2023)

LSU INDIVID	UAL	GAME HIGHS
Rushes	15	Jayden Daniels vs. Florida State (Sept. 3, 2023)
		Logan Diggs vs. Grambling (Sept. 9, 2023)
		Jayden Daniels at Mississippi State (Sept. 16, 2023)
Yards Rushing	115	Logan Diggs vs. Grambling (Sept. 9, 2023)
TD Rushes	2	Kaleb Jackson vs. Grambling (Sept. 9, 2023)
		Jayden Daniels at Mississippi State (Sept. 16, 2023)
Long Rush	40	Jayden Daniels vs. Florida State (Sept. 3, 2023)
Pass attempts	37	Jayden Daniels vs. Florida State (Sept. 3, 2023)
Pass completions	30	Jayden Daniels at Mississippi State (Sept. 16, 2023)
Yards Passing	361	Jayden Daniels at Mississippi State (Sept. 16, 2023)
TD Passes	5	Jayden Daniels vs. Grambling (Sept. 9, 2023)
Long Pass	75	Jayden Daniels vs. Florida State (Sept. 3, 2023)
Receptions	13	Malik Nabers at Mississippi State (Sept. 16, 2023)
Yards Receiving	239	Malik Nabers at Mississippi State (Sept. 16, 2023)
TD Receptions	2	Brian Thomas vs. Grambling (Sept. 9, 2023)
		Malik Nabers at Mississippi State (Sept. 16, 2023)
Long Reception	75	Brian Thomas vs. Florida State (Sept. 3, 2023)
Field Goals	2	Damian Ramos at Mississippi State (Sept. 16, 2023)
Long Field Goal	41	Damian Ramos at Mississippi State (Sept. 16, 2023)
Punts	3	Jay Bramblett vs. Florida State (Sept. 3, 2023)
Punting Avg	45.0	Jay Bramblett vs. Florida State (Sept. 3, 2023)
Long Punt	65	Jay Bramblett vs. Florida State (Sept. 3, 2023)
Punts inside 20	2	Jay Bramblett vs. Florida State (Sept. 3, 2023)
Long Punt Return	22	Gregory Clayton vs. Grambling (Sept. 9, 2023)
Long Kickoff Return	27	Kaleb Jackson vs. Grambling (Sept. 9, 2023)
Tackles	8	Omar Speights vs. Florida State (Sept. 3, 2023
		Major Burns vs. Florida State (Sept. 3, 2023)
		Whit Weeks at Miss. St. (Sept. 16, 2023)
Sacks	1.0	Jordan Jefferson vs. Grambling (Sept. 9, 2023)
		Harold Perkins at Mississippi State (Sept. 16, 2023)
		Mekhi Wingo at Mississippi State (Sept. 16, 2023)
		Major Burns at Mississippi State (Sept. 16, 2023)
		Sai'vion Jones at Mississippi State (Sept. 16, 2023)
Tackles For Loss	2	Harold Perkins Jr. vs. Miss St. (Sept. 16, 2023)
Interceptions	1	Duce Chestnut vs. Florida State (Sept. 3, 2023)
		Greg Penn vs. Grambling (Sept. 9, 2023)

Rushes	12	Trey Benson vs. Florida State (Sept. 3, 2023)
Yards Rushing	106	Chance Williams vs. Grambling (Sept. 9, 2023)
TD Rushes	1	Trey Benson vs. Florida State (Sept. 3, 2023)
		Jaheim Bell vs. Florida State (Sept. 3, 2023)
		Antonio Harmon at Mississippi State (Sept. 16, 2023)
Long Rush	52	Jo'quavious Marks at Mississippi State (Sept. 16, 2023)
Pass attempts	31	Jordan Travis vs. Florida State (Sept. 3, 2023)
Pass completions	23	Jordan Travis vs. Florida State (Sept. 3, 2023)
Yards Passing	342	Jordan Travis vs. Florida State (Sept. 3, 2023)
TD Passes	4	Jordan Travis vs. Florida State (Sept. 3, 2023)
Long Pass	44	Jordan Travis vs. Florida State (Sept. 3, 2023)
Receptions	9	Keon Coleman vs. Florida State (Sept. 3, 2023)
Yards Receiving	122	Keon Coleman vs. Florida State (Sept. 3, 2023)
TD Receptions	3	Keon Coleman vs. Florida State (Sept. 3, 2023)
Long Reception	44	Jaheim Bell vs. Florida State (Sept. 3, 2023)
Field Goals	1	Ryan Fitzgerald vs. Florida State (Sept. 3, 2023)
		Tanner Rinker vs. Grambling (Sept. 9, 2023)
Long Field Goal	33	Ryan Fitzgerald vs. Florida State (Sept. 3, 2023)
Punts	6	Keelan Crimmins at Mississippi State (Sept. 16, 2023)
Punting Avg	46.0	Alex Mastromanno vs. Florida State (Sept. 3, 2023)
Long Punt	51	Alex Mastromanno vs. Florida State (Sept. 3, 2023)
Punts inside 20	2	Keelan Crimmins at Mississippi State (Sept. 16, 2023)
Long Punt Return	0	Team vs. Florida State (Sept. 3, 2023)
		Team vs. Grambling (Sept. 9, 2023)
		Team at Mississippi State (Sept. 16, 2023)
Long Kickoff Return	39	Lideatrick Griffin at Miss St. (Sept. 16, 2023)
Tackles	14	Jett Johnson at Mississippi State (Sept. 16, 2023)
Sacks	1.0	DJ Lundy vs. Florida State (Sept. 3, 2023)
		Joshua Farmer vs. Florida State (Sept. 3, 2023)
		Dennis Briggs Jr. vs. Florida State (Sept. 3, 2023)
		Jaden Crumedy at Mississippi State (Sept. 16, 2023)
Tackles For Loss	1.5	DJ Lundy vs. Florida State (Sept. 3, 2023)
Interceptions	1	Renardo Green vs. Florida State (Sept. 3, 2023)
		. 1

OPPONENT INDIVIDUAL GAME HIGHS

DRIVE SUPERLATIVES

Longest Drive	LSU	Opponents
No. of Plays	14 at Mississippi State (Sept. 16, 2023) results in a FG	12 vs. Grambling (Sept. 9, 2023) results in a FG
By No. of Yards	85 vs. Grambling (Sept. 9, 2023) results in a TD	86 vs. Florida State (Sept. 3, 2023) results in a TD
By Time of Possession	7:12 at Mississippi State (Sept. 16, 2023) results in a FG	5:59 vs. Grambling (Sept. 9, 2023) results in a FG
Shortest Drive	LSU	Opponents
By No. of Plays	1 vs. Florida State (Sept. 3, 2023) results in a TD	1 vs. Florida State (Sept. 3, 2023) results in INT
By No. of Plays By No. of Yards	1 vs. Florida State (Sept. 3, 2023) results in a TD -4 vs. Florida State (Sept. 3, 2023) results in Punt	1 vs. Florida State (Sept. 3, 2023) results in INT -25 vs. Grambling (Sept. 9, 2023) results in a Safety

SCORING DRIVE BREAKDOWN								
Yardage No. Drive	LSU TD	FG -	Oppo TD	nent FG				
Neg. Yards	-	-	-	-				
0-9	-	-	-	-				
10-19	-	-	-	-				
20-29	2	-	-	-				
30-39	-	-	-	-				
40-49	-	-	-	-				
50-59	3	1	4	-				
60-69	4	1	-	1				
70-79	7	1	2	-				
80-89	2	-	3	1				
90-99	-	-	-	-				
TOTALS	18	3	9	2				

THREE AND OUTS								
THREE A	LSU AND OUTS/DRIVES	Opponent THREE AND OUTS/DRIVES						
vs. Florida State	3/11	2/12						
vs. Grambling State	0/11	4/11						
at Mississippi St.	1/11	5/10						
vs. Arkansas								
at Ole Miss								
at Missouri								
vs. Auburn								
vs. Army								
at Alabama								
vs. Florida								
vs. Georgia State								
at Texas A&M								
TOTALS	4/44	11/33						

GAME OPENING DRIVES							
	LS PTS	SU 1STS	YDS	Opponent PTS 1STS YDS			
vs. Florida State	0	2	61	7	3	86	
vs. Grambling State	7	4	77	7	4	83	
at Mississippi State	3	4	77	0	1	12	
vs. Arkansas							
at Ole Miss							
at Missouri							
vs. Auburn							
vs. Army							
at Alabama							
vs. Florida							
vs. Georgia State							
vs. Texas A&M							
TOTALS	10	10	215	14	8	181	

SECOND-HALF OPENING DRIVES								
		LSU		O	ponent			
	PTS	1STS	YDS	PTS	1STS	YDS		
vs. Florida State	0	2	36	3	3	60		
vs. Grambling State	7	2	54	0	1	16		
at Mississippi State	3	3	53	0	2	38		
vs. Arkansas								
at Ole Miss								
at Missouri								
vs. Auburn								
vs. Army								
at Alabama								
vs. Florida								
vs. Georgia State								
vs. Texas A&M								
TOTALS	10	7	143	3	6	114		

1 15:00 LSU 25 8-61 3:06 Downs 1 7:53 LSU 25 9-75 4:05 TD 1 2:21 LSU 15 7-70 3:10 Downs 2 10:38 LSU 26 3-8 1:03 Punt 2 7:49 LSU 49 5-51 1:47 TD 2 0:57 LSU 14 10-67 0:57 FG 3 9:14 LSU 17 6-36 2:47 Punt 3 2:40 LSU 23 6-25 2:50 Int 4 10:18 LSU 25 3-(-4) 2:17 Punt 4 06:56 LSU 15 7-40 2:09 Downs 4 1:26 LSU 25 1-75 0:11 TD GSU TIME START PL-YDS TOP RESULT 1 14:56 LSU 23 3-76 0:45 TD 1 2:11 <th>LSU</th> <th>DRIVE C</th> <th>HARTS</th> <th></th> <th></th> <th></th>	LSU	DRIVE C	HARTS			
1 15:00 LSU 25 8-61 3:06 Downs 1 7:53 LSU 25 9-75 4:05 TD 1 2:21 LSU 15 7-70 3:10 Downs 2 10:38 LSU 26 3-8 1:03 Punt 2 7:49 LSU 49 5-51 1:47 TD 2 0:57 LSU 14 10-67 0:57 FG 3 9:14 LSU 17 6-36 2:47 Punt 3 2:40 LSU 23 6-25 2:50 Int 4 10:18 LSU 25 3-(-4) 2:17 Punt 4 06:56 LSU 15 7-40 2:09 Downs 4 1:26 LSU 25 1-75 0:11 TD GSU TIME START PL-YDS TOP RESULT 1 14:56 LSU 23 3-76 0:45 TD 1 2:11 <th>FSU</th> <th></th> <th></th> <th></th> <th></th> <th></th>	FSU					
1 7:53 LSU 25 9-75 4:05 TD 1 2:21 LSU 15 7-70 3:10 Downs 2 10:38 LSU 26 3-8 1:03 Punt 2 7:49 LSU 49 5-51 1:47 TD 2 0:57 LSU 14 10-67 0:57 FG 3 9:14 LSU 17 6-36 2:47 Punt 3 2:40 LSU 23 6-25 2:50 Int 4 10:18 LSU 25 3-(-4) 2:17 Punt 4 06:56 LSU 15 7-40 2:09 Downs 4 1:26 LSU 25 1-75 0:11 TD GSU TIME START PL-YDS TOP RESULT 1 14:56 LSU 23 8-77 2:40 TD 1 2:11 LSU 31 7-69 2:54 TD 1 2:11	QTR	TIME	START	PL-YDS	TOP	RESULT
1 2:21 LSU 15 7-70 3:10 Downs 2 10:38 LSU 26 3-8 1:03 Punt 2 7:49 LSU 49 5-51 1:47 TD 2 0:57 LSU 14 10-67 0:57 FG 3 9:14 LSU 17 6-36 2:47 Punt 3 2:40 LSU 23 6-25 2:50 Int 4 10:18 LSU 25 3-(-4) 2:17 Punt 4 06:56 LSU 15 7-40 2:09 Downs 4 1:26 LSU 25 1-75 0:11 TD GSU QTR TIME START PL-YDS TOP RESULT 1 14:56 LSU 23 8-77 2:40 TD 1 9:09 LSU 23 3-76 0:45 TD 1 2:11 LSU 31 7-69 2:54 TD 2 11:39 LSU 20 9-80 4:17 TD 2 5:51 LSU 30 9-70 3:51 TD 2 1:16 LSU 15 10-85 1:15 TD 3 12:29 LSU 46 6-54 2:59 TD	1	15:00	LSU 25	8-61	3:06	Downs
2 10:38 LSU 26 3-8 1:03 Punt 2 7:49 LSU 49 5-51 1:47 TD 2 0:57 LSU 14 10-67 0:57 FG 3 9:14 LSU 17 6-36 2:47 Punt 3 2:40 LSU 23 6-25 2:50 Int 4 10:18 LSU 25 3-(-4) 2:17 Punt 4 06:56 LSU 15 7-40 2:09 Downs 4 1:26 LSU 25 1-75 0:11 TD GSU QTR TIME START PL-YDS TOP RESULT 1 14:56 LSU 23 8-77 2:40 TD 1 9:09 LSU 23 3-76 0:45 TD 1 2:11 LSU 31 7-69 2:54 TD 2 1:39 LSU 20 9-80 4:17 TD 2	1	7:53	LSU 25	9-75	4:05	TD
2 7:49 LSU 49 5-51 1:47 TD 2 0:57 LSU 14 10-67 0:57 FG 3 9:14 LSU 17 6-36 2:47 Punt 3 2:40 LSU 23 6-25 2:50 Int 4 10:18 LSU 25 3-(-4) 2:17 Punt 4 06:56 LSU 15 7-40 2:09 Downs 4 1:26 LSU 25 1-75 0:11 TD GSU QTR TIME START PL-YDS TOP RESULT 1 14:56 LSU 23 8-77 2:40 TD 1 9:09 LSU 23 3-76 0:45 TD 1 2:11 LSU 31 7-69 2:54 TD 2 11:39 LSU 20 9-80 4:17 TD 2 5:51 LSU 30 9-70 3:51 TD 2		2:21	LSU 15	7-70	3:10	Downs
2 0:57 LSU 14 10-67 0:57 FG 3 9:14 LSU 17 6-36 2:47 Punt 3 2:40 LSU 23 6-25 2:50 Int 4 10:18 LSU 25 3-(-4) 2:17 Punt 4 06:56 LSU 15 7-40 2:09 Downs 4 1:26 LSU 25 1-75 0:11 TD GSU QTR TIME START PL-YDS TOP RESULT 1 14:56 LSU 23 8-77 2:40 TD 1 9:09 LSU 23 3-76 0:45 TD 1 2:11 LSU 31 7-69 2:54 TD 2 11:39 LSU 20 9-80 4:17 TD 2 5:51 LSU 30 9-70 3:51 TD 2 1:16 LSU 15 10-85 1:15 TD 3 12:29 LSU 46 6-54 2:59 TD	2	10:38	LSU 26	3-8	1:03	Punt
3 9:14 LSU 17 6-36 2:47 Punt 3 2:40 LSU 23 6-25 2:50 Int 4 10:18 LSU 25 3-(-4) 2:17 Punt 4 06:56 LSU 15 7-40 2:09 Downs 4 1:26 LSU 25 1-75 0:11 TD GSU GTR TIME START PL-YDS TOP RESULT 1 14:56 LSU 23 8-77 2:40 TD 1 9:09 LSU 23 3-76 0:45 TD 1 2:11 LSU 31 7-69 2:54 TD 2 11:39 LSU 20 9-80 4:17 TD 2 5:51 LSU 30 9-70 3:51 TD 2 1:16 LSU 15 10-85 1:15 TD 3 12:29 LSU 46 6-54 2:59 TD	2	7:49	LSU 49	5-51	1:47	TD
3 2:40 LSU 23 6-25 2:50 Int 4 10:18 LSU 25 3-(-4) 2:17 Punt 4 06:56 LSU 15 7-40 2:09 Downs 4 1:26 LSU 25 1-75 0:11 TD GSU QTR TIME START PL-YDS TOP RESULT 1 14:56 LSU 23 8-77 2:40 TD 1 9:09 LSU 23 3-76 0:45 TD 1 2:11 LSU 31 7-69 2:54 TD 2 11:39 LSU 20 9-80 4:17 TD 2 5:51 LSU 30 9-70 3:51 TD 2 1:16 LSU 15 10-85 1:15 TD 3 12:29 LSU 46 6-54 2:59 TD	2	0:57	LSU 14	10-67	0:57	FG
4 10:18 LSU 25 3-(-4) 2:17 Punt 4 06:56 LSU 15 7-40 2:09 Downs 4 1:26 LSU 25 1-75 0:11 TD GSU GTR TIME START PL-YDS TOP RESULT 1 14:56 LSU 23 8-77 2:40 TD 1 9:09 LSU 23 3-76 0:45 TD 1 2:11 LSU 31 7-69 2:54 TD 2 11:39 LSU 20 9-80 4:17 TD 2 5:51 LSU 30 9-70 3:51 TD 2 1:16 LSU 15 10-85 1:15 TD 3 12:29 LSU 46 6-54 2:59 TD		9:14	LSU 17	6-36	2:47	Punt
4 06:56 LSU 15 7-40 2:09 Downs 4 1:26 LSU 25 1-75 0:11 TD GSU QTR TIME START PL-YDS TOP RESULT 1 14:56 LSU 23 8-77 2:40 TD 1 9:09 LSU 23 3-76 0:45 TD 1 2:11 LSU 31 7-69 2:54 TD 2 11:39 LSU 20 9-80 4:17 TD 2 5:51 LSU 30 9-70 3:51 TD 2 1:16 LSU 15 10-85 1:15 TD 3 12:29 LSU 46 6-54 2:59 TD	3	2:40	LSU 23	6-25	2:50	Int
4 1:26 LSU 25 1-75 O:11 TD GSU GSU TIME START PL-YDS TOP RESULT 1 14:56 LSU 23 8-77 2:40 TD 1 9:09 LSU 23 3-76 0:45 TD 1 2:11 LSU 31 7-69 2:54 TD 2 11:39 LSU 20 9-80 4:17 TD 2 5:51 LSU 30 9-70 3:51 TD 2 1:16 LSU 15 10-85 1:15 TD 3 12:29 LSU 46 6-54 2:59 TD	4	10:18	LSU 25	3-(-4)	2:17	Punt
GSU TIME START PL-YDS TOP RESULT 1 14:56 LSU 23 8-77 2:40 TD 1 9:09 LSU 23 3-76 0:45 TD 1 2:11 LSU 31 7-69 2:54 TD 2 11:39 LSU 20 9-80 4:17 TD 2 5:51 LSU 30 9-70 3:51 TD 2 1:16 LSU 15 10-85 1:15 TD 3 12:29 LSU 46 6-54 2:59 TD	4	06:56	LSU 15	7-40	2:09	Downs
QTR TIME START PL-YDS TOP RESULT 1 14:56 LSU 23 8-77 2:40 TD 1 9:09 LSU 23 3-76 0:45 TD 1 2:11 LSU 31 7-69 2:54 TD 2 11:39 LSU 20 9-80 4:17 TD 2 5:51 LSU 30 9-70 3:51 TD 2 1:16 LSU 15 10-85 1:15 TD 3 12:29 LSU 46 6-54 2:59 TD	4	1:26	LSU 25	1-75	0:11	TD
1 14:56 LSU 23 8-77 2:40 TD 1 9:09 LSU 23 3-76 0:45 TD 1 2:11 LSU 31 7-69 2:54 TD 2 11:39 LSU 20 9-80 4:17 TD 2 5:51 LSU 30 9-70 3:51 TD 2 1:16 LSU 15 10-85 1:15 TD 3 12:29 LSU 46 6-54 2:59 TD	GSU					
1 9:09 LSU 23 3-76 0:45 TD 1 2:11 LSU 31 7-69 2:54 TD 2 11:39 LSU 20 9-80 4:17 TD 2 5:51 LSU 30 9-70 3:51 TD 2 1:16 LSU 15 10-85 1:15 TD 3 12:29 LSU 46 6-54 2:59 TD	QTR	TIME	START	PL-YDS	TOP	RESULT
1 2:11 LSU 31 7-69 2:54 TD 2 11:39 LSU 20 9-80 4:17 TD 2 5:51 LSU 30 9-70 3:51 TD 2 1:16 LSU 15 10-85 1:15 TD 3 12:29 LSU 46 6-54 2:59 TD	1	14:56		8-77	2:40	TD
2 11:39 LSU 20 9-80 4:17 TD 2 5:51 LSU 30 9-70 3:51 TD 2 1:16 LSU 15 10-85 1:15 TD 3 12:29 LSU 46 6-54 2:59 TD	1	9:09		3-76		TD
2 5:51 LSU 30 9-70 3:51 TD 2 1:16 LSU 15 10-85 1:15 TD 3 12:29 LSU 46 6-54 2:59 TD					2:54	
2 1:16 LSU 15 10-85 1:15 TD 3 12:29 LSU 46 6-54 2:59 TD		11:39	LSU 20	9-80	4:17	TD
3 12:29 LSU 46 6-54 2:59 TD	2			9-70		TD
		1:16		10-85	1:15	TD
0 0.00 CCLIOO 7.00 0.01 TD				6-54	2:59	TD
	3	8:08	GSU 29	7-29	3:21	TD
3 2:24 LSU 42 10-58 3:54 TD						
4 12:38 GSU 20 5-20 1:59 TD	4	12:38				TD
4 9:08 LSU 41 8-38 4:49 Downs	-	9:08	LSU 41	8-38	4:49	Downs
MSU						
	QTR					RESULT
1 13:48 LSU 17 14-77 7:12 FG	·					
1 5:28 LSU 30 4-70 1:50 TD						
1 2:26 LSU 37 8-63 3:15 TD						
2 12:54 LSU 20 8-13 5:27 Punt						
2 6:09 LSU 34 6-66 2:45 TD						
2 0:50 LSU 25 2-16 0:50 End						
3 15:00 LSU 25 11-53 4:19 FG				11-53		
3 5:58 LSU 37 5-63 2:31 TD						
3 2:19 LSU 25 12-75 5:08 TD						
4 9:41 LSU 15 3-6 0:56 Punt						Punt
4 4:26 LSU 25 5-14 4:26 End	4	4:26	LSU 25	5-14	4:26	End

OPPONENT DRIVE CHARTS

FSU					
QTR	TIME	START	PL-YDS	TOP	RESULT
1	11:54	FSU 14	9-86	4:01	TD
1	3:48	FSU 25	3-9	1:27	Punt
2	14:11	FSU 15	6-17	3:29	Punt
2	10:42	LSU 22	1-0	0:04	Int
	9:35	FSU 01	3-6	1:46	Punt
2	6:02	FSU 25	10-75	5:01	TD
3	15:00	FSU 25	9-60	5:41	FG
3	6:27	FSU 13	7-87	3:45	TD
4	14:50	FSU 43	8-57	4:32	TD
4	8:01	FSU 43	3-57	1:01	TD
4	4:47	FSU 46	6-54	3:21	TD
4	1:14	LSU 42	2-(-4)	1:14	End
GSU					
QTR	TIME	START	PL-YDS	TOP	RESULT
1	12:21	GSU 17	7-83	2:56	TD
1	8:20	GSU 14	12-80	5:59	FG
2	14:17	GSU 25	9-69	2:38	Missed FG
2	7:17	GSU 23	3-4	1:26	Punt
2	2:00	GSU 25	5-13	0:44	Punt
3	15:00	GSU 25	5-16	2:31	Int
3	9:26	GSU 09	3-(-4)	1:18	Punt
3	4:37	GSU 19	3-(-1)	2:13	Punt
4	13:23	GSU 21	3-(-1)	0:45	Fumble
4	10:39	GSU 25	4-(-25)	1:24	Safety
4	4:19	GSU 21	8-51	4:19	End
MSU					
QTR	TIME	START	PL-YDS	TOP	RESULT
1	15:00	MSU 25	4-12	1:12	Punt
1	6:28	MSU 41	3-(-7)	1:00	Punt
1	3:38	MSU 25	3-0	1:12	Punt
2	14:11	MSU 25	3-7	1:17	Punt
2	7:27	MSU 27	3-(-5)	1:18	Punt
2	3:17	MSU 28	6-72	2:27	TD
3	10:41	MSU 25	9-38	4:43	Downs
3	3:19	MSU 37	3-1	1:00	Punt
4	12:11	MSU 25	6-20	2:30	Punt
4	8:45	MSU 42	10-58	4:19	TD

TURNOVERS									
Opponent vs. Florida State	Forced Fum O	by LSU Int	Tot	Pts Off	Margin -1	Forced Fum 1	By Oppon Int	ent Tot 2	Pts Off 7
vs. Grambling State	0	1	2	14	1	1	0	1	0
at Mississippi St.	0	0	0	0	0	0	0	0	0
vs. Arkansas									
at Ole Miss									
at Missouri									
vs. Auburn									
vs. Army									
at Alabama									
vs. Florida									
vs. Georgia State									
vs. Texas A&M									
TOTALS	0	2	3	14	0	2	1	3	7

LSU BIG PLAYS	S									
Opponent	Rushing	-	30-39	40±	Passing 20-29	30-39	40-49	50 +	Special Teams	s Ret. TD
vs. Florida State	2	-	1	1	1	1	- -	2	-	ret. ID
vs. Grambling State	12	1	-	-	4	2	1	-	-	-
at Mississippi St.	3	1	-	-	1	2	1	-	-	-
vs. Arkansas	-	-	-	-	-	-	-	-	-	-
at Ole Miss	-	-	-	-	-	-	-	-	-	-
at Missouri	-	-	-	-	-	-	-	-	-	-
vs. Auburn	-	-	-	-	-	-	-	-	-	-
vs. Army	-	-	-	-	-	-	-	-	-	-
at Alabama	-	-	-	-	-	-	-	-	-	-
vs. Florida	-	-	-	-	-	-	-	-	-	-
vs. Georgia State	-	-	-	-	-	-	-	-	-	-
vs. Texas A&M	-	-	-	-	-	-	-	-	-	-
TOTALS	17	2	1	1	6	5	2	2	0	0

	Rushin	ng			Passing				Special Te	eams
Opponent	10-19	20-29	30-39	40+	20-29	30-39	40-49	50+	Block	Ret. TD
vs. Florida State	6	-	-	-	2	-	4	-	-	-
vs. Grambling State	5	2	1	-	1	1	-	-	-	-
at Mississippi St.	1	-	-	1	2	-	-	-	-	-
vs. Arkansas	-	-	-	-	-	-	-	-	-	-
at Ole Miss	-	-	-	-	-	-	-	-	-	-
at Missouri	-	-	-	-	-	-	-	-	-	-
vs. Auburn	-	-	-	-	-	-	-	-	-	-
vs. Army	-	-	-	-	-	-	-	-	-	-
at Alabama	-	-	-	-	-	-	-	-	-	-
vs. Florida	-	-	-	-	-	-	-	-	-	-
vs. Georgia State	-	-	-	-	-	-	-	-	-	-
vs. Texas A&M	-	-	-	-	-	-	-	-	-	-
TOTALS	12	2	1	1	5	1	4	0	0	0

THE LAST TIME...

Games against Ranked Teams

Beat a top 25 team

#6 Alabama, 32-31, in Baton Rouge (11/05/22)

Beat a top 10 team

#6 Alabama, 32-31, in Baton Rouge (11/05/22)

Beat a top 5 team

#3 Clemson, 42-25, in CFP National Championship (01/13/20)

Beat an FBS No. 1 team (AP or Coaches Poll)

#1 Ohio State, 38-24 (01/07/08 - BCS Championship Game)

Beat an FBS No. 1 team (AP or Coaches Poll) at home

#1 Florida, 28-21 (10/11/97)

Beat a ranked opponent at home

#6 Alabama, 32-31, in Baton Rouge (11/05/22)

Beat a ranked opponent on the road

#6 Florida, 37-34, in Gainesville (12/12/20)

Beat a ranked opponent at a neutral site

#3 Clemson, 42-25, in CFP National Championship (01/13/20)

Beat back-to-back ranked opponents

#7 Ole Miss, 45-20, in Baton Rouge (10/22/22) & #6 Alabama, 32-31, in Baton Rouge (11/05/22)

Beat a ranked team in three straight games

12/07/19 - 01/13/20 #4 Georgia (SEC CG), #4 Oklahoma (Chick-fil-A Peach

Bowl), #3 Clemson (CFP National Championship)

Beat a ranked team in four straight games 11/23/01 - 01/01/02 vs. #22 Arkansas, #24 Auburn, #2 Tennessee (SEC CG), #7

Illinois (Sugar Bowl)

Lost to a ranked opponent at home

#22 Auburn, 24-19 (10/02/21)

Lost to a ranked opponent on the road

at #2 Alabama, 20-14 (11/06/21)

Lost to a ranked opponent at a neutral site

#8 Florida State, 45-24 (09/03/23)

Lost to an unranked opponent at home

vs. Arkansas, 16-13 (11/13/21)

Lost to an unranked opponent on the road

at Texas A&M, 38-23 (11/26/22)

Special Situations

Won on the last play of the game

#6 Alabama, 32-31, in Baton Rouge (11/06/22); 3 yard pass to Mason Taylor by

Jayden Daniels as time expired Lost on the last play of the game

vs. Arkansas (16-13, 11/13/21); in overtime on a field goal

Came back and won from 10 or more down in 4th guarter

vs. #14 Wisconsin, 28-24 (08/30/14); down 24-13 entering 4th quarter

Lost when leading by 10 or more in 4th quarter

#14 Clemson, 25-24 in Chick-fil-A Bowl (12/31/12); led 24-13 entering fourth quarter

Lost when leading by 20 points or more

Tennessee, 30-27 OT (09/26/05); led 21-0 at halftime

Scored on the first play from scrimmage

Travin Dural (94-yard pass from QB Anthony Jennings) vs. Sam Houston State (09/06/14)

A QB caught a pass on a designed play

Jayden Daniels (5-yards from WR Malik Nabers) vs Purdue (01/02/23)

A RB threw a TD pass on a designated play

Clyde Edwards-Helaire (11 yards to Tory Carter) at Texas A&M in fifth overtime (11/24/18)

Had two RB rush for at least 100 yards each

Derrius Guice (127 yards) and Darrel Williams (106 yards) vs. Texas A&M (11/25/17)

A player gained 100 yards receiving and 100 yards rushing

Darrel Williams (103 yards rushing, 105 yards receiving) vs. Ole Miss (10/21/17)

Had a player be responsible for six touchdowns

Joe Burrow (6) vs. #3 Clemson in CFP National Championship (01/13/20)

Returns/Special Teams/Defense

Returned a KO for a TD

Trey Palmer, 93 yards vs. South Carolina (10/24/20)

Returned a Punt for a TD

Trey Palmer, 54 yards vs. Northwestern State (09/14/19)

Returned an INT for a TD

Micha Baskerville, 29 yards vs. Southern (09/10/22)

Returned 2 INTs for TDs Ronald Martin (45 yards) & Lavar Edwards (23 yards) vs. Idaho (09/15/12)

Returned 3 INTs for TDs

3 vs. Arkansas State (C. Raymond, D. Walkup, C. Buckels) (10/12/91)

Recovered a fumble in endzone for a TD

William Clapp at Ole Miss (11/21/15)

Returned a fumble for a TD

Jay Ward, 23-yard fumble recovery and return vs. Auburn (10/01/22)

Scored two defensive TDs in a game

2 vs. UL-Monroe (R. Brooks, INT; L. Edwards, FUM) (11/13/10)

Faked a field goal for a touchdown

Trent Domingue (kicker), 16-yard run (10/17/15 vs. Florida)

Faked a punt for a first down

Avery Atkins, 26-yd pass to Jack Mashburn in 1st quarter (11/6/21)

Faked a field goal for a first down

Josh Jasper, 5-yard run in 4th quarter (10/09/10 at Florida)

A player kicked the PAT after scoring the TD

Trent Domingue vs. Florida (10/17/15)

Blocked a FG

Jay Ward, 52-yard Anders Carlson attempt in third quarter against Auburn (10/2/21)

Returned a blocked FG for a TD

Patrick Peterson, 53 yards on the block of Ole Miss' 47-yard FG attempt (11/21/09)

Blocked a PAT (kick)

Neil Farrell Jr., kick attempt by Jace Christmann (10/16/21 vs. No. 20 Florida)

Returned a PAT for a Defensive Extra Point

Mark Roman, kick attempt by Seth Hanson (10/17/98 vs. Kentucky)

Blocked a punt

Micah Baskerville at Vanderbilt (09/21/19)

Blocked a punt for a safety

Micha Baskerville, on an Robens Beuplan punt (09/10/22 vs. Southern)

Returned a blocked punt for TD

Micah Baskerville, 23 yards, off Micah Baskerville's block at Vanderbilt (09/21/19)

Recovered an onside kick

vs. Auburn (10/26/19); recovered by Derrick Dillon with 2:32 left in Fourth

Recovered an onside kick to start the game

vs. Auburn (12/01/01)

Recorded a Safety (Team)

vs. Grambling State (09/09/23); snap sailed over punters head and went out the back of the endzone

Recorded a Safety (Individual tackle)

Neil Farrell Jr. vs. Texas A&M (11/30/19)

Recorded six interceptions (Team)

6 at Mississippi State (08/30/07)

Had a player record three interceptions 3 by Craig Steltz at Mississippi State (08/30/07)

Had a player record 15 tackles

20 by Damone Clark at Ole Miss (10/23/21)

Had six sacks as a team

8 vs. Louisville (12/31/16-Buffalo Wild Wings Citrus Bowl)

Opponent Returns/Special Teams

Returned a KO for a TD

Jerrion Ealy of Ole Miss, 100 yards in 2nd Quarter (12/19/20 in Baton Rouge) Returned a Punt for a TD

Antonio Callaway of Florida, 72 yards in 3rd Quarter (10/17/15 in Baton Rouge)

Returned an INT for a TD

Devonni Reed of Central Michigan, 20 yards in 3rd Quarter (09/18/21 in Baton Rouge)

Returned 3 INTs for TDs

Ken Alvis, Fred Smith, and Brian Robinson of Auburn on Jamie Howard (09/17/94 at Auburn)

Recovered a fumble in endzone for a TD

Chris Shelling of Auburn recovered fumble by Jermaine Sharp in 2nd Quarter (09/17/94 at Auburn)

Returned a fumble for a TD

Christian Tutt of Auburn, 20 yards on TJ Finley fumble in 2nd Quarter (10/13/20 at Auburn)

Blocked a FG

Nazir Stackhouse of Georgia on kick by Damian Ramos in 1st Quarter (12/02/22 in Atlanta)

Blocked a punt

Jordan Pouncey of Florida on a punt by Avery Atkins in 1st quarter (10/16/21) in Baton Rouge)

Blocked two punts

Justin Hamilton and Jason Lallis of Virginia Tech on punts by Donnie Jones (09/01/02 at Virginia Tech)

Blocked a punt for a safety

Justin Hamilton of Virginia Tech on punt by Donnie Jones (09/01/02 at Virginia Tech)

Recorded a Safety (Team)

Parris Bennett of Syracuse on rush by Darrel Williams in 3rd Quarter (09/23/17 in Baton Rouge)

Blocked a PAT (kick)

Johnathon Calvin of Mississippi State on PAT attempt by Colby Delahousse in 2nd Quarter (09/17/16 in Baton Rouge)

Returned a PAT for a Defensive Extra Point

Eric Kelly of Kentucky off a bad snap in the 2nd Quarter (10/17/98 in Baton Rouge)

Faked a field goal for a TD

Damon Duval of Auburn 1 yard run in 1st Quarter (09/18/99 in Baton Rouge) Recovered an onside kick

Dez Harris of Mississippi State in 4th Quarter (09/17/16 in Baton Rouge)

THE LAST TIME...

Scored 30 or more points

All Games: 72 vs Grambling State (09/09/23) SEC Games: 41 at Mississippi State (09/16/23)

Scored 40 or more points

All Games: 72 vs Grambling State (09/09/23) SEC Games: 41 at Mississippi State (09/16/23)

Scored 50 or more points

All Games: 72 vs Grambling State (09/09/23) SEC Games: 53 vs. Ole Miss (12/19/20)

Scored 60 or more points

All Games: 72 vs Grambling State (09/09/23) SEC Games: 72 at Texas A&M, 7 OTs (11/24/18)

Scored 70 or more points

All Games: 72 vs Grambling State (09/09/23) SEC Games: 72 at Texas A&M, 7 OTs (11/24/18)

Total Offense

Had more than 400 total yards

All Games: 622 vs. Grambling State (09/09/23) SEC Games: 530 at Mississippi State (09/16/23

Had more than 450 total yards

All Games: 622 vs. Grambling State (09/09/23) SEC Games: 530 at Mississippi State (09/16/23)

Had more than 500 total yards

All Games: 622 vs. Grambling State (09/09/23) SEC Games: 530 at Mississippi State (09/16/23)

Had more than 550 total yards

All Games: 622 vs. Grambling State (09/09/23) SEC Games: 593 vs. Ole Miss (12/19/20)

Had more than 600 total yards

All Games: 622 vs. Grambling State (09/09/23) SEC Games: 612 vs. Arkansas, (11/23/19)

Had More than 625 total yards

All Games: 633 vs. New Mexico (09/24/22) SEC Games: 714 at Ole Miss, (11/16/19)

Had more than 650 total yards

All Games: 692 vs. Oklahoma, (12/28/19) SEC Games: 714 at Ole Miss, (11/16/19)

Had more than 700 total yards All Games: 714 at Ole Miss, (11/16/19) SEC Games: 714 at Ole Miss, (11/16/19)

Rushing Offense

Rushed for 150 or more yards

All Games: 302 vs. Grambling State (09/09/23) SEC Games: 163 at. Mississippi State (09/16/23)

Rushed for 200 or more yards

All Games: 302 vs. Grambling State (09/09/23) SEC Games: 252 vs. Ole Miss (10/22/22)

Rushed for 250 or more yards

All Games: 302 vs. Grambling State (09/09/23) SEC Games: 321 vs. Florida (10/16/21)

Rushed for 300 or more yards

All Games: 302 vs. Grambling State (09/09/23)

SEC Games: 321 vs. Florida (10/16/21) Rushed for 350 or more yards

All Games: 393 vs Ole Miss (10/21/17) SEC Games: 393 vs Ole Miss (10/21/17)

Rushed for 400 or more yards

All Games: 418 vs. Missouri (10/01/16) SEC Games: 418 vs. Missouri (10/01/16)

Rushed for 425 or more yards

All Games: 433 vs. Houston (09/07/96) SEC Games: 426 vs. Ole Miss (10/30/76)

Rushed for 500 or more yards

All Games: 503 vs. Oregon (10/22/77)

SEC Games: Never

Passing Offense

Passed for 250 or more yards

All Games: 320 vs. Grambling State (09/09/23) SEC Games: 367 at Mississippi State (09/16/23)

Passed for 300 or more yards

All Games: 320 vs. Grambling State (09/09/23) SEC Games: 367 at Mississippi State (09/16/23)

Passed for 350 or more yards All Games: 369 vs. Purdue (01/02/23)

SEC Games: 367 at Mississippi State (09/16/23)

Passed for 400 or more yards

All Games: 414 vs. New Mexico (09/24/22) SEC Games: 502 vs. Georgia (12/03/22)

Passed for 450 or more yards

All Games: 463 vs. Clemson (01/13/20) SEC Games: 502 vs. Georgia (12/03/22)

Passed for 500 or more yards

All Games: 532 vs. Oklahoma, (12/28/19) SEC Games: 502 vs. Georgia (12/03/22)

Scoring Defense

Allowed 0 points

All Games: 0 vs. New Mexico (09/24/22) SEC Games: 0 at Mississippi State (08/30/07)

Allowed 3 or fewer points....

All Games: 0 vs. New Mexico (09/24/22) SEC Games: 3 vs. Mississippi State (10/20/18)

Allowed 7 or fewer points....

All Games: 7 vs. Purdue (01/02/23) SEC Games: 7 at Vanderbilt (10/03/20)

Allowed 10 or fewer points..

All Games: 10 vs. Grambling State (09/09/23) SEC Games: 7 at Vanderbilt (10/03/20)

Allowed 14 or fewer points

All Games: 10 vs. Grambling State (09/09/23) SEC Games: 14 at Mississippi State (09/16/23)

Total Defense

Allowed fewer than 75 total yards

All Games: 70 vs. Louisiana-Lafayette (10/05/02)

SEC Games: 69 at Kentucky (10/15/66) Allowed fewer than 100 total yards

All Games: 88 vs. New Mexico (09/24/22)

SEC Games: 90 vs. Auburn (10/13/73)

Allowed fewer than 125 total yards

All Games: 88 vs. New Mexico (09/24/22) SEC Games: 114 vs. Kentucky (10/19/85)

Allowed fewer than 150 total yards

All Games: 88 vs. New Mexico (09/24/22) SEC Games: 135 vs. Vanderbilt (09/11/10)

Allowed fewer than 175 total yards

All Games: 88 vs. New Mexico (09/24/22) SEC Games: 169 vs. Texas A&M, (11/30/19)

Allowed fewer than 200 total yards

All Games: 88 vs. New Mexico (09/24/22) SEC Games: 169 vs. Texas A&M, (11/30/19)

Allowed fewer than 225 total yards

All Games: 88 vs. New Mexico (09/24/22)

SEC Games: 201 at Mississippi State (09/16/23)

Allowed fewer than 250 total yards

All Games: 88 vs. New Mexico (09/24/22) SEC Games: 201 at Mississippi State (09/16/23)

Allowed fewer than 275 total yards

All Games: 263 vs. Purdue (01/02/23) SEC Games: 201 at Mississippi State (09/16/23)

Allowed fewer than 300 total yards All Games: 263 vs. Purdue (01/02/23)

SEC Games: 201 at Mississippi State (09/16/23)

Rushing Defense

Allowed fewer than 0 yards

All Games: -5 vs. BYU (09/02/17)

SEC Games: 0 at South Carolina (10/18/03)

Allowed fewer than 10 yards

All Games: 6 at Alabama (11/6/21) SEC Games: 6 at Alabama (11/6/21) Allowed fewer than 20 yards

All Games: 6 at Alabama (11/6/21)

SEC Games: 6 at Alabama (11/6/21)

Allowed fewer than 30 yards

All Games: 6 at Alabama (11/6/21) SEC Games: 6 at Alabama (11/6/21)

Allowed fewer than 40 yards

All Games: 37 vs. New Mexico (09/24/22)

SEC Games: 6 at Alabama (11/6/21) Allowed fewer than 50 yards

All Games: 48 vs. UAB (11/19/22)

SEC Games: 6 at Alabama (11/6/21)

Allowed fewer than 60 yards All Games: 48 vs. UAB (11/19/22)

SEC Games: 54 vs. Texas A&M (11/27/21) Allowed fewer than 70 yards

All Games: 48 vs. UAB (11/19/22)

SEC Games: 54 vs. Texas A&M (11/27/21)

Allowed fewer than 80 yards

All Games: 48 vs. UAB (11/19/22) SEC Games: 75 vs. Mississippi State (09/17/22)

Allowed fewer than 90 yards

All Games: 48 vs. UAB (11/19/22)

SEC Games: 75 vs. Mississippi State (09/17/22)

Allowed fewer than 100 yards

All Games: 94 vs. Purdue (01/02/23)

SEC Games: 94 a5 Mississippi State (09/16/23)

Passing Defense

Allowed 0 passing yards

All Games: 0 vs. Alabama (11/06/71) SEC Games: 0 vs. Alabama (11/06/71)

Allowed 25 or fewer passing yards

All Games: 24 vs. Georgia Southern (08/31/19)

SEC Games: 23 vs. Arkansas (11/27/93)

Allowed 50 or fewer passing yards

All Games: 24 vs. Georgia Southern (08/31/19)

SEC Games: 47 at Ole Miss (11/19/11)

Allowed 75 or fewer passing yards

All Games: 51 vs. New Mexico (09/24/22) SEC Games: 59 vs. Mississippi State (10/20/18)

Allowed 100 or fewer passing yards

All Games: 51 vs. New Mexico (09/24/22)

SEC Games: 97 vs. Texas A&M, (11/30/19)

Allowed 125 or fewer passing yards

All Games: 116 vs. Arkansas (11/12/22) SEC Games: 107 at Mississippi State (09/16/23)

Allowed 150 or fewer passing yards All Games: 51 vs. New Mexico (09/24/22)

SEC Games: 107 at Mississippi State (09/16/23)

Allowed 175 or fewer passing yards All Games: 157 vs. Grambling State (09/09/23)

SEC Games: 107 at Mississippi State (09/16/23)

Allowed 200 or fewer passing yards All Games: 157 vs. Grambling State (09/09/23) SEC Games: 107 at Mississippi State (09/16/23)

THE LAST TIME...

Individual Rushing

Had a player rush for 100 or more yards

All Games: 115 by Logan Diggs vs. Grambling State (09/09/23) SEC Games: 121 by Jayden Daniels vs. Ole Miss (10/22/22)

Had a player rush for 150 or more yards

All Games: 287 by Tyrion Davis-Price vs. Florida (10/16/21) SEC Games: 287 by Tyrion Davis-Price vs. Florida (10/16/21)

Had a player rush for 200 or more yards

All Games: 287 by Tyrion Davis-Price vs. Florida (10/16/21) SEC Games: 287 by Tyrion Davis-Price vs. Florida (10/16/21)

Had a player rush for 225 or more yards

All Games: 287 by Tyrion Davis-Price vs. Florida (10/16/21) SEC Games: 287 by Tyrion Davis-Price vs. Florida (10/16/21)

Had a player rush for 2 or more TDs

All Games: 2 by Kaleb Jackson vs. Grambling State (09/09/23) SEC Games: 3 by John Emery Jr. vs. Texas A&M (11/26/22)

Had a player rush for 3 or more TDs

All Games: 3 by Noah Cain vs. UAB (11/19/22)

SEC Games: 3 by John Emery Jr. vs. Texas A&M (11/26/22)

Had a player rush for 4 or more TDs

All Games: 4 by Derrius Guice at Texas A&M (11/24/16) SEC Games: 4 by Derrius Guice at Texas A&M (11/24/16)

Had a player rush for 5 or more TDs

All Games: 5 by Kevin Faulk at Kentucky (11/01/97) SEC Games: 5 by Kevin Faulk at Kentucky (11/01/97)

Individual Passing

Had a player pass for 200 or more yards

All Games: 269 by Jayden Daniles vs. Grambling State (09/09/23) SEC Games: 361 by Jayden Daniels at Mississippi State (09/16/23)

Had a player pass for 250 or more yards

All Games: 269 by Jayden Daniles vs. Grambling State (09/09/23) SEC Games: 361 by Jayden Daniels at Mississippi State (09/16/23)

Had a player pass for 300 or more yards.

All Games: 347 by Jayden Daniles vs. Florida State (09/03/23) SEC Games: 361 by Jayden Daniels at Mississippi State (09/16/23) **Had a player pass for 350 or more yards**

All Games: 372 by Max Johnson vs. Central Michigan (09/18/21)

SEC Games: 372 by Max Johnson Vs. Central Michigan (09/16/21)

Had a player pass for 400 or more yards

All Games: 435 by Max Johnson vs. Ole Miss (12/19/20) SEC Games: 435 by Max Johnson vs. Ole Miss (12/19/20)

Had a player pass for 450 or more yards

All Games: 463 by Joe Burrow vs. Clemson (01/13/20) SEC Games: 489 by Joe Burrow at Ole Miss (11/16/19)

Had a player pass for 500 or more yards

All Games: 528 by Rohan Davey at Alabama (11/03/01) SEC Games: 528 by Rohan Davey at Alabama (11/03/01)

Had a player pass for 2 or more TDs

All Games: 5 by Jayden Daniels vs Grambling State (09/09/23) SEC Games: 2 by Jayden Daniels at Mississippi State (09/16/23)

Had a player pass for 3 or more TDs

All Games: 5 by Jayden Daniels vs Grambling State (09/09/23) SEC Games: 3 by Jayden Daniels vs Florida (10/15/22)

Had a player pass for 4 or more TDs

All Games: 5 by Jayden Daniels vs Grambling State (09/09/23) SEC Games: 5 by Max Johnson at Mississippi State (09/25/21)

Had a player pass for 5 or more TDs

All Games: 5 by Jayden Daniels vs Grambling State (09/09/23) SEC Games: 5 by Max Johnson at Mississippi State (09/25/21)

Had a player complete 20 or more passes

All Games: 22 Jayden Daniels vs. Florida State (09/03/23) SEC Games: 30 by Jayden Daniels at Mississippi State (09/16/21)

Had a player complete 25 or more passes

All Games: 26 Jayden Daniels vs. FSU (09/04/22) SEC Games: 30 by Jayden Daniels at Mississippi State (09/16/21)

Had a player complete 30 or more passes

All Games: 31 by Joe Burrow vs. Clemson (01/13/20)

SEC Games: 30 by Jayden Daniels at Mississippi State (09/16/21)

Had a player complete 35 or more passes

All Games: 35 by Rohan Davey at Alabama (11/03/01) SEC Games: 35 by Rohan Davey at Alabama (11/03/01)

Had a player complete 15 straight passes

All Games: 17 by Rohan Davey vs. Arkansas-6 (11/26/99), vs. Western Carolina-11 (09/02/00) and 17 by Matt Mauck vs. Arizona-11 (09/06/03), vs. Western Illinois-6 (09/13/03) and 17 by Joe Burrow at Ole Miss (11/16/19)

Had a player throw 30 or more passes

All Games: 37 by Jayden Daniels vs. Florida State (09/03/23) SEC Games: 34 by Jayden Daniels at Mississippi State (09/16/23)

Had a player throw 35 or more passes

All Games: 37 by Jayden Daniels vs. Florida State (09/03/23) SEC Games: 435 by Jayden Daniels vs. Texas A&M (11/26/22)

Had a player throw 40 or more passes

All Games: 45 by Jayden Daniels vs. Tennessee (10/08/22) SEC Games: 45 by Jayden Daniels vs. Tennessee (10/08/22)

Had a player throw 45 or more passes

All Games: 45 by Jayden Daniels vs. Tennessee (10/08/22) SEC Games: 45 by Jayden Daniels vs. Tennessee (10/08/22)

Had a player throw 50 or more passes

All Games: 51 by Max Johnson vs. Ole Miss (12/19/20) SEC Games: 51 by Max Johnson vs. Ole Miss (12/19/20)

Individual Receiving

Had a player with 9 or more receptions in a game

All Games: 9 by Malik Nabers vs. Purdue (01/02/23) SEC Games: 13 by Malik Nabers at Ole Miss (09/16/23)

Had a player with 10 or more receptions in a game

All Games: 14 by Kayshon Boutte vs. Ole Miss (12/19/20) SEC Games: 13 by Malik Nabers at Ole Miss (09/16/23)

Had a player with 11 or more receptions in a game All Games: 14 by Kayshon Boutte vs. Ole Miss (12/19/20)

All Games: 14 by Kayshon Boutte vs. Ole Miss (12/19/20) SEC Games: 13 by Malik Nabers at Ole Miss (09/16/23)

Had a player with 12 or more receptions in a game All Games: 14 by Kayshon Boutte vs. Ole Miss (12/19/20)

SEC Games: 13 by Malik Nabers at Ole Miss (09/16/23)

Had a player with 13 or more receptions in a game

All Games: 14 by Kayshon Boutte vs. Ole Miss (12/19/20) SEC Games: 13 by Malik Nabers at Ole Miss (09/16/23)

Had a player with 14 or more receptions in a game

All Games: 14 by Kayshon Boutte vs. Ole Miss (12/19/20) SEC Games: 14 by Kayshon Boutte vs. Ole Miss (12/19/20)

Had a player with 15 or more receptions in a game

All Games: 19 by Josh Reed at Alabama (11/03/01) SEC Games: 19 by Josh Reed at Alabama (11/03/01)

Had a player receive 100 or more yards

All Games: 142 by Brian Thomas Jr. vs. Florida State (09/03/23) SEC Games: 239 by Malik Nabers at Mississippi State (09/16/23)

Had a player receive 150 or more yards

All Games: 163 by Malik Nabers vs. Purdue (01/02/23

SEC Games: 239 by Malik Nabers at Mississippi State (09/16/23)

Had a player receive 200 or more yards

All Games: 235 by Terrace Marshall Jr. at Missouri (10/10/20) SEC Games: 239 by Malik Nabers at Mississippi State (09/16/23)

Had a player receive 250 or more yards

All Games: 293 by Josh Reed at Alabama (11/03/01) - school record SEC Games: 293 by Josh Reed at Alabama (11/03/01) - school record

Had a player receive for 2 or more TDs

All Games: 2 by Brian Thomas JR. vs. Grambling State (09/09/23) SEC Games: 2 by Malik Nabers at Mississippi State (09/16/23)

Had a player receive for 3 or more TDs

All Games: 3 by Jaray Jenkins vs. Florida (10/16/21) SEC Games: 3 by Jaray Jenkins vs. Florida (10/16/21)

Had a player receive for 4 or more TDs

All Games: 4 by Justin Jefferson vs Oklahoma (12/28/19) SEC Games: 4 by Ja'Marr Chase at Vanderbilt (09/21/19)

Had a player receive for 5 or more TDs

All Games: 5 by Carlos Carson vs. Rice (09/24/77)

SEC Games: Never

Game 1

No. 5 LSU No. 8 Florida State				4 5	September 3, 2023 Camping World Stadiun Orlando, Fla. (65,429)			n	
LSU RUSHING Jayden Daniels Josh Williams Noah Cain Tre Bradford Nick Demas	Att. 15 4 4 4 1	Gain 90 44 4 6 2	Lost 26 0 0 5 0	Net 64 44 4 1 2	TD 0 0 1 1 0	Long 40 35 2 4 2	Avg. 4.3 11.0 1.0 0.2 2.0		
PASSING Jayden Daniels	Att. 37	Comp 22	olnt 1	Yds 347	TD	Long 75	Sacks 4	S	
RECEIVING Brian Thomas Jr. Malik Nabers Mason Taylor Kyren Lacy Tre Bradford Aaron Anderson Josh Williams	No. 7 6 4 3 1 1 0	Yds. 142 67 39 37 55 7	TD 1 0 0 0 0 0 0 0	Long 75 21 15 33 55 7					
PUNTING Jay Bramblett	No. 3	Yds. 135	Avg. 45.0	Long 65	120 2	TB 0			
FIELD GOALS Damian Ramos	Att. 1	Made 1	Long 36						
KICKOFFS Nathan Dilbert	No. 3	Yards 194	64.7	TB 2	OB O				
ALL RETURNS Aaron Anderson Gregory Clayton Jr. Duce Chestnut	Punt No. 0 0 0	Yds. 0 0 0	Lg. 0 0 0	Kicko No. 3 1	offs Yds. 39 12 0	Lg. 17 12 0	Interd No. 0 0 1	Yds. 0 0 2	
FSU RUSHING Trey Benson Jordan Travis Rodney Hill Lawrance Toafili Jaheim Bell Deuce Spann TEAM	Att. 12 7 5 6 1 1 2	Gain 55 38 33 20 4 1 0	Lost 8 0 4 0 0 0 0 4	Net 47 38 29 20 4 1	TD 0 1 0 0 1 0 0 1 0 0	Long 14 13 17 8 4 1 0	Avg. 3.9 5.4 5.8 3.3 4.0 1.0 -2.0		
PASSING Jordan Travis Deuce Spann	Att. 31	Comp 23	o int. 1 0	Yds. 342	TD 4	Long 44 17	Sacks 0 0	S	
RECEIVING Keon Coleman Johnny Wilson Jaheim Bell Lawrance Toafili Kyle Morlock Winston Wright Jr. Trey Benson Destyn Hill	No. 9 7 2 2 2 1 1 0	Yds. 122 104 49 49 10 18 7	TD 3 0 1 0 0 0 0 0	Long 41 22 44 41 7 18 7					
PUNTING Alex Mastromanno	No. 3	Yds. 138	Avg. 46.0	Long 51	120	TB 0			
FIELD GOALS Ryan Fitzgerald	Att. 1	Made 1	Long						
KICKOFFS Ryan Fitzgerald	No. 8	Yds. 502	Avg. 62.8		OB				
ALL RETURNS Aaron Anderson Azareye'h Thomas Renardo Green	No. 1 0 0	Punts Yds. -3 0 0	Lg. 0 0 0	Kicko No. 0 1		Lg. 0 0 0	Interes No. 0 0 1	Yds. 0 0	

Football Drops Season Opener to Florida State, 45-24

Fifth-ranked LSU held a 17-14 halftime lead over No. 8 Florida State, but the Seminoles scored 31 unanswered points in the second half to post a 45-24 win over the Tigers. FSU quarterback Jordan Travis threw for 342 yards and four touchdowns to lead the Seminoles to the season-opening victory. Wide receiver Keon Coleman caught nine of Travis' passes for 122 yards and three touchdowns, while wide receiver Jonny Wilson added seven catches for 104 yards. LSU quarterback Jayden Daniels completed 22-of-37 passes for 347 yards and one touchdown, marking his second-highest yardage total in two seasons with the Tigers. Wide receiver Brian Thomas caught seven passes for 142 yards, including a 75-yard TD from Daniels. The Tigers drove to the FSU one-yard line on the opening possession of the game; however, LSU could not convert the 61-yard march into points. Florida State grabbed a 7-0 lead when Travis completed a 40-yard touchdown pass to Coleman midway through the first quarter, but the Tigers quickly answered when running back Tre Bradford capped a 75-yard drive with a one-yard TD plunge. LSU surged ahead with 6:02 remaining in the first half when running back Noah Cain's one-yard dive culminated a 51-yard possession, and the Seminoles tied the contest at 14-14 at the 1:01 mark when Travis connected with Coleman on a 21-yard socring pass. Daniels led an efficient 67-yard drive over the last minute of the half, and Damian Ramos nailed a 36-yard field goal to give the Tigers a 17-14 advantage at intermission. Florida State placekicker Ryan Fitzgerald tied the game at 17-17 with a 33-yard field goal at the 9:19 mark of the third quarter, and the Seminoles followed with four consecutive touchdown drives to seize control of the game.

Scoring LSU			1	2 10	3 0	4	!					
Florida	State		7 7 10 21									
			•	•	.0							
FSU	1Q	7:53	Colema	n 40 yd pa	ass from Trav	is (Fitzgerald kick)						
LSU	1Q	3:48	Bradfor	d 1 yd rusł	n (Ramos kick	()						
LSU	2Q	6:02	Cain 1 y	d rush (Ra	mos kick)							
FSU	2Q	1:01	Colema	Coleman 21 yd pass from Travis (Fitzgerald kick)								
LSU	2Q	0:00	Ramos	36 yd FG								
FSU	3Q	9:19	Fitzgera	ald 33 yd F	G							
FSU	3Q	2:42	Travis 1	yd rush (F	itzgerald kick	<)						
FSU	4Q	10:18	Colema	n 7 yd pas	s from Travis	(Fitzgerald kick)						
FSU	4Q	7:00	Bell 44	yd pass fro	om Travis (Fit	zgerald kick)						
FSU	4Q	1:26	Bell 4 ye	d rush (Fitz	gerald kick)	-						
LSU	4Q	1:15	Thomas	s 75 yd pas	ss from Danie	els (Ramos kick)						

	, , , ,	,
Team Stats	LSU	Florida State
FIRST DOWNS	23	22
Rushing	6	7
Passing	13	13
Penalty	4	2
NET YARDS RUSHING	113	135
Rushing Attempts	27	34
Average Per Rush	4.2	4.0
Rushing Touchdowns	2	2
Yards Gained Rushing	144	151
Yards Lost Rushing	31	16
NET YARDS PASSING	347	359
Completions-Attempts-Int	22-37-1	24-32-1
Avg. Per Attempt	9.4	11.2
Avg. Per Completion	15.8	15.0
Passing Touchdowns	1	4
TOTAL OFFENSE YARDS	460	494
Total offense plays	64	66
Avg. Gain Per Play	7.2	7.5
Fumbles: Number-Lost	1-1	0-0
Penalties: Number-Yards	2-30	7-64
PUNTS-YARDS	3-135	3-138
Avg. Yard Per Punt	45.0	46.0
Net Yards Per Punt	45	47
Inside 20	2	1
50+ Yards	1	1
Touchbacks	0	0
Fair Catch	1	2
KICKOFF-YARDS	3-194	8-502
Avg. Yard Per Kickoff	64.7	62.8
Net Yards Per Kickoff	40	43.9
Touchbacks	2	4
Fair Catch Yards	24	0
Punt Returns: Number-Yds-TD	0-0-0	1-3-0
Avg. Punt Return	0.0	-3.0
Kick Returns: Number-Yds-TD	4-51-0	1-0-0
Avg. Per Return	12.8	0.0
Interception: Number-Yds-TD	1-2-0	1-0-0
Fumble Returns: Number-Yds-TD	0-0-0	1-0-0
Miscellaneous Yards	0	0
Possession Time	24:37	35:23
1st Quarter	09:32	05:28
2nd Quarter	04:40	10:20
3rd Quarter	05:34	09:26
4th Quarter	04:51	10:09
Third Down Conversions	3-10	9-14
Fourth Down Conversions	3-10 0-3	9-14 1-1
Red-Zone: Scores-Chances	0-3 3-5	1-1 4-4
	3-5 2-5	4-4 3-4
Touchdowns Field Goals	2-5 1-5	3-4 1-4
	1-5 0-0	1-4 4-26
Sacks By: Number-Yds	0-0 3-3	4-26 6-6
PAT Kicks		
Field Goals	1-1	1-1
Points off Turnover	0	7

Game 2

Grambling Sta	ate		_	0 2	Tiger	ember Stadii n Roug 35)	ım	3	
RUSHING Logan Diggs Kaleb Jackson Josh Williams Noah Cain Jayden Daniels Rickie Collins Garrett Nussmeier	Att. 15 11 6 7 5 3	Gain 115 62 43 33 32 19 1	Lost 0 0 0 0 0 3 0 0 0	Net 115 62 43 33 29 19	TD 1 2 0 1 0 0 1	Long 21 21 12 15 12 13 1	Avg. 7.7 5.6 7.2 4.7 5.8 6.3 1.0		
PASSING Jayden Daniels Garrett Nussmeier TEAM Rickie Collins	Att. 24 6 2 2	Comp 18 4 0 2	0 0 0 0	Yds 269 48 0 3	TD 5 0 0 0	Long 47 29 0 2	Sacks 1 0 0 0	•	
RECEIVING Brian Thomas Malik Nabers Aaron Anderson Kyren Lacy Chris Hilton Logan Diggs Mac Markway Ka'Morreun Pimpton Mason Taylor Shelton Sampson	No. 6 5 4 3 2 1 1 1 1 0 No.	Yds. 78 87 13 62 53 18 8 1 0 7 Yds.	TD 2 1 0 1 1 0 0 0 0 0 0 0 0 0 Avg.	Long 26 30 14 38 47 18 8 1 0 0 Long	120	тв			
FIELD GOALS	Att.	Made	Long						
KICKOFFS Nathan Dilbert	No. 11	Yards 658	Avg. 59.8	TB 3	OB				
ALL RETURNS Gregory Clayton Kaleb Jackson Greg Penn	Punts No. 1 0 0	Yds. 22 0 0	Kicko Lg. 22 0	offs No. 1 3	Yds. 14 72 0	Interc Lg. 14 27 0	eptions No. 0 0	Yds. 0 0 0	Lg. 0 0 0
Grambling Sta RUSHING Chance Williams Jacob Jones Floyd Chalk Dajon Richard Keilon Elder Julian Calvez TEAM	te Att. 7 4 7 5 3 2	Gain 106 47 26 7 2 0 0	Lost 0 0 1 0 1 5 18	Net 106 47 25 7 1 -5	TD 0 0 0 0 0 0 0	Long 36 19 13 3 1 0	Avg. 15.1 11.8 3.6 1.4 0.3 -2.5 -18.0		
PASSING Myles Crawley Julian Calvez Jacob Jones	Att. 25 5	Comp 14 1 0		Yds. 148 9	TD 1 0 0	Long 34 9	Sacks 0 1 0	ì	
RECEIVING Antonio Jones Javon Robinson Nae'Saan Dickerson JR Waters Lyndon Rash Tylon Williams Chance Williams Joshua Quiett Floyd Chalk C.J. Guidry Jaydon Brunson Keilon Elder Nigel Lanier	No. 7 1 1 1 1 1 1 1 1 0 0 0 0 0 0	Yds. 81 25 15 13 12 11 2 0 -2 0 0 0	TD 0 0 0 0 1 0 0 0 0 0 0 0 0 0 0 0 0 0 0	Long 34 25 15 13 12 11 2 0 0 0 0 0 0					
PUNTING Jimmy lles	No. 4	Yds. 176	Avg. 44.0	Long 47	120 1	TB 0			
Tanner Rinker KICKOFFS	Att. 2 No.	Made 1 Yds.	23 Avg.		ОВ				
Tanner Rinker	4 Dunt	242	60.5	0	0	ln*c=	onti		
ALL RETURNS Joshua Johnson Marquis Britten	Punts No. 0	Yds. 0 0	Kicko Lg. 0	No. 2 2	Yds. 35 27	Lg. 18 18	eptions No. 0 0	Yds. 0 0	Lg. 0 0

Football Dominates Grambling in Home Opener, 72-10

LSU quarterback Jayden Daniels fired five touchdown passes to lead the 14th-ranked Tigers to a 72-10 win over Grambling State in Tiger Stadium. LSU improved to 1-1 on the season, while Grambling oropped to 0-2 in the historic first meeting between the schools on the gridiron. LSU's 72 points marked its highest scoring total in a four-quarter game since September 24, 1977, when the Tigers blanked Rice, 77-0, in Death Valley. Daniels completed 18 of 24 passes for 269 yards and a career-high five touchdowns, all in the first half, as LSU bolted to a 42-10 halftime advantage. He became the fourth Tiger to throw for at least five TDs in a single game, joining Zach Mettenberger (one time in 2013), Joe Burrow (six times in 2019) and Max Johnson (one time in 2021) as LSU quarterbacks to accomplish the feat. Daniels' outing increased his total number of passing touchdowns at LSU to 23 and to 55 for his entire collegiate career. Brian Thomas Jr. led all of LSU's receivers with six receptions for 78 yards and two touchdowns. Running back Logan Diggs, a transfer from Notre Dame, saw action for the first time in an LSU uniform and led the Tigers with 115 yards rushing and a touchdown on 15 carries. The LSU defense blanked Grambling in the second half and limited the 650 offense to just 61 yards after halftime. Cornerback Zy Alexander and linebacker West Weeks each recorded six tackles to lead the Tigers. Linebacker Greg Penn III intercepted a pass with 12:29 left in the third quarter, marking the junior's first career interception. LSU did not record a punt in the game, marking the eighth time since 1960 the Tigers were not forced to punt for an entire contest.

Scoring LSU Gramb	j ling Sta	te	1 10 14	2 0 28	3 0 14	4 O 16	F 10 72
LSU GSU LSU GSU LSU LSU LSU LSU LSU LSU LSU LSU LSU L	1Q 1Q 1Q 2Q 2Q 2Q 2Q 3Q 3Q 4Q 4Q 4Q	12:16 9:15 8:24 2:21 14:17 7:22 2:00 0:01 9:30 4:47 13:30 10:39 9:15	Waters Hilton 47 Rinker 2 Nabers Diggs 3 Thomas Lacy 3 y Nussme Jackson Jackson	13 yd pass 7 yd pass f 13 yd FG 7 yd pass f yd rush (R 10 yd pas yd pass fro ier 1 yd rush 1 5 yd rush	from Crawl from Daniels from Daniels famos kick) s from Daniels (F sh (Ramos kich (Ramos kich (Ramos kich	ick) k)	

Team Stats	GSU	LSU
FIRST DOWNS	16	34
Rushing	8	18
Passing	7	14
Penalty	1	2
NET YARDS RUSHING	163	302
Rushing Attempts	29	48
Average Per Rush	5.6	6.3
Rushing Touchdowns	0	5
Yards Gained Rushing	188	305
Yards Lost Rushing	25	3
NET YARDS PASSING	157	320
Completions-Attempts-Int	15-31-1	24-34-0
Avg. Per Attempt	5.1	9.4
Avg. Per Completion	10.5	13.3
Passing Touchdowns	1	5
TOTAL OFFENSE YARDS	320	622
Total offense plays	60	82
Avg. Gain Per Play	5.3	7.6
Fumbles: Number-Lost	3-1	1-0
Penalties: Number-Yards	13-104	2-20
PUNTS-YARDS	4-176	0-0
Avg. Yard Per Punt	44.0	0.0
Net Yards Per Punt	38.5	0
Inside 20	1	0
50+ Yards	0	0
Touchbacks	0	0
Fair Catch	2	0
KICKOFF-YARDS	4-242	11-658
Avg. Yard Per Kickoff	60.5	59.8
Net Yards Per Kickoff	39	42.3
Touchbacks	0	3
Fair Catch Yards	0	25
Punt Returns: Number-Yds-TD	0-0-0	1-22-0
Avg. Punt Return	0.0	22.0
Kick Returns: Number-Yds-TD	7-93-0	4-86-0
Avg. Per Return	13.3	21.5
Interception: Number-Yds-TD	0-0-0	1-0-0
Fumble Returns: Number-Yds-TD	0-0-0	0-0-0
Miscellaneous Yards	0	0
Possession Time	26:45	33:11
1st Quarter	09:04	05:56
2nd Quarter	04:54	10:06
3rd Quarter	06:12	08:44
4th Quarter	06:35	08:25
Third Down Conversions	3-12	11-14
Fourth Down Conversions	0-1	2-3
Red-Zone: Scores-Chances	2-3	8-8
Touchdowns	1-3	8-8
Field Goals	1-3 1-3	0-8 1-1
Sacks By: Number-Yds PAT Kicks	1-3 1-1	10-10
Field Goals	1-1 1-2	0-10
Points off Turnover	1-2 0	14
FOILES OIT TUITIONEL	U	14

Game 3

No. 14 LSU Mississippi Sta		41 September Davis Wade Starkville, I (60,084)			Stadium		
LSU RUSHING Jayden Daniels Logan Diggs Kaleb Jackson Josh Williams Noah Cain John Emery	Att. 15 9 5 4 3 3	Gain 81 41 19 17 15 7	Lost 17 0 0 0 0 0	Net 64 41 19 17 15 7	TD 2 0 0 1 0 0	Long 23 8 13 13 9 3	Avg. 4.3 4.6 3.8 4.2 5.0 2.3
PASSING Jayden Daniels Garrett Nussmeier	Att. 34 3	Com 30 1	0 0	Yds 361 6	TD 2 0	Long 48 6	Sacks 2 0
RECEIVING Malik Nabers Brian Thomas Logan Diggs Kaleb Jackson Chris Hilton Josh Williams Mac Markway Aaron Anderson John Emery Ka'Morreun Pimpton	No. 13 7 3 2 1 1 1 1 0	Yds. 239 60 30 15 9 13 5 -1 -3 0	TD 2 0 0 0 0 0 0 0 0 0 0 0 0 0 0 0 0 0 0	Long 48 19 16 9 5 13 5 0 0			
PUNTING Jay Bramblett	No. 2	Yds. 77	Avg. 38.5	Long 40	120 0	TB 0	
FIELD GOALS Damian Ramos	Att. 2	Made 2	Long 41				
KICKOFFS Nathan Dilbert	No. 8	Yard 491	s A v g. 61.4	TB 4	OB 0		
ALL RETURNS Gregory Clayton	Punt No.	yds. 13	Lg. 13	Kicko No. O	offs Yds. O	Lg. 0	Interceptions No. Yds. Lg. 0 0 0
MISSISSIPPI S' RUSHING Jo'quavious Marks Lideatrick Griffin Jeffery Pittman Mike Wright Seth Davis Zavion Thomas Will Rogers	TATI Att. 8 3 2 1 1 5		Lost 0 0 0 0 0 0 0 25	Net 75 24 10 5 3 2 -25	TD 0 1 0 0 0 0 0 0	Long 52 14 6 5 3 2	Avg. 9.4 8.0 5.0 5.0 3.0 2.0 -5.0
PASSING Will Rogers Mike Wright	Att. 28	Com ₁ 11	0 0	Yds. 103 4	TD 0 1	Long 22 4	Sacks 4 0
RECEIVING Lideatrick Griffin Zavion Thomas Justin Robinson Seth Davis Antonio Harmon Jo'quavious Marks Jordan Mosley Freddie Roberson Creed Whittemore	No. 4 3 2 1 1 1 0 0 0 0	Yds. 16 52 23 13 4 -1 0 0	TD 0 0 0 0 1 0 0 0 0 0 0 0 0 0 0 0 0 0 0	Long 8 22 12 13 4 0 0 0 0 0			
PUNTING Keelan Crimmins Andrew Osteen	No. 6	Yds. 264 38	Avg. 44.0 38.0		120 2 0	TB 0 0	
FIELD GOALS	Att.	Made	Long				
KICKOFFS Nick Barr-Mira	No. 3	Yds. 195	Avg. 65.0		OB 0		
ALL RETURNS Lideatrick Griffin	Punt No.	s Yds. O	Lg. 0	Kicko No. 3	offs Yds. 102	Lg. 39	Interceptions No. Yds. Lg. 0 0 0

Daniels, Nabers Unstoppable; Football Rolls Past Mississippi State, 41-14

LSU quarterback Jayden Daniels completed 30-of-34 passes for 361 yards and two touchdowns to lead the 14th-ranked Tigers to a 41-14 win over Mississippi State in the Southeastern Conference opener for both teams. LSU improved to 2-1 on the season, 1-0 in the SEC, while Mississippi State dropped to 2-1 overall and 0-1 in league play. LSU, which compiled 530 yards in total offense, improved to 21-3 in its series with Mississippi State since the 2000 season. Daniels, who also rushed 15 times for 64 yards and two touchdowns, completed his first 13 passes of the game and recorded his ninth career 300-yard passing outing. Wide receiver Malik Nabers turned in spectacular performance with 13 receptions for 239 yards and two first-half touchdown connections with Daniels covering 26 and 33 yards, as the Tigers bolted to a 24-0 second-quarter lead. Nabers tied the LSU record for most receptions in a half, as he logged 10 catches for 188 yards in the first half, matching the first-half total of Josh Reed at Alabama in 2001. Nabers' total of 239 receiving yards was the fourth-highest singlegame mark in LSU history, and his total of 13 receptions was No. 5 in the Tigers' single-game annals. LSU's defense was also superb in Starkville, limiting Mississippi State to just 201 yards in total offense. The Bulldogs had only two first downs and 79 total yards in the first half. True freshman linebacker Whit Weeks, making his first career start, led the Tigers with eight total tackles, and he added a quarterback hurry. LSU posted four sacks, one each by linebacker Harold Perkins Jr., defensive tackle Mekhi Wingo, defensive end Sai'vion Jones and safety Major Burns.

Scoring LSU Mississ	•	nte	1 10 0	2 14 7	3 10 0	4 7 7	F 41 14
LSU LSU LSU MSU LSU LSU LSU LSU	1Q 1Q 2Q 2Q 2Q 3Q 3Q 4Q 4Q	6:36 3:38 14:11 3:24 0:50 10:41 3:27 12:11 4:26	Nabers : Nabers : Williams Griffin 9 Ramos 4 Daniels : Daniels :	33 yd pas s 1 yd rush yd rush (l 41 yd FG 5 yd rush 1 yd rush (s from Danie I (Ramos kick Ferrie kick) (Ramos kick) (Ramos kick)		

Team Stats	LSU	MSU
FIRST DOWNS	27	10
Rushing	9	4
Passing	15	6
Penalty	3	0
NET YARDS RUSHING	163	94
Rushing Attempts	39	21
Average Per Rush	4.2	4.5
Rushing Touchdowns	3	1
Yards Gained Rushing	180	119
Yards Lost Rushing	17	25
NET YARDS PASSING	367	107
Completions-Attempts-Int	31-37-0	12-29-0
Avg. Per Attempt	9.9	3.7
Avg. Per Completion	11.8	8.9
Passing Touchdowns	2	1
TOTAL OFFENSE YARDS	530	201
Total offense plays	76	50
Avg. Gain Per Play	7.0	4.0
Fumbles: Number-Lost	0-0	0-0
Penalties: Number-Yards	6-50	4-41
PUNTS-YARDS	2-77	7-302
Avg. Yard Per Punt	38.5	43.1
Net Yards Per Punt	38.5	41.3
Inside 20	0	2
50+ Yards	0	1
Touchbacks	0	0
Fair Catch	1	5
KICKOFF-YARDS	8-491	3-195
Avg. Yard Per Kickoff	61.4	65.0
Net Yards Per Kickoff	36.1	40
Touchbacks	4	3
Fair Catch Yards	0	0
Punt Returns: Number-Yds-TD	1-13-0	0-0-0
Avg. Punt Return	13.0	0.0
Kick Returns: Number-Yds-TD	0-0-0	3-102-0
Avg. Per Return	0.0	34.0
Interception: Number-Yds-TD	0-0-0	0-0-0
Fumble Returns: Number-Yds-TD	0-0-0	0-0-0
Miscellaneous Yards	0	0
Possession Time	38:39	21:21
1st Quarter	11:28	03:32
2nd Quarter	09:51	05:09
3rd Quarter	09:09	05:51
4th Quarter	08:11	06:49
Third Down Conversions	9-16	3-13
Fourth Down Conversions	2-2	2-3
Red-Zone: Scores-Chances	4-4	2-2
Touchdowns	3-4	2-2
Field Goals	1-4	0-2
Sacks By: Number-Yds	4-20	2-13
PAT Kicks	5-5	2-2
Field Goals	2-2	0-0
D :		

Points off Turnover



2023 LSU Fighting Tigers

Numerical Roster

Nι	ımerical Roste	r				
NO.	NAME	POS.	HT.	WT.	CLASS-EXP	HOMETOWN (HIGH SCHOOL/PREVIOUS SCHOOL)
0	Maason Smith	DT	6-6	315	SO-1L	Houma, La. (Terrebonne HS)
1	Aaron Anderson	WR	5-8	190	FR-TR	New Orleans, La. (Edna Karr HS/Alabama)
1	Omar Speights	LB	6-1	235	SR-TR	Philadelphia, Pa. (Crescent Valley HS/Oregon State)
2	Kyren Lacy	WR	6-2	215	SR-1L	Thibodaux, La. (Thibodaux HS/UL-Lafayette)
2	Ovie Oghoufo	JACK		250	SR-TR	Lathrup Village, Mich. (Harrison HS/Texas)
3	Greg Brooks Jr.	S	5-10	187	GR-1L	Harvey, La. (West Jefferson HS/Arkansas)
3	Logan Diggs	RB	6-1	215	JR-TR	Boutte, La. (Archbishop Rummel HS/Notre Dame)
4	John Emery Jr.	RB	6-0	224	SR-3L	St. Rose, La. (Destrehan HS)
4	Harold Perkins Jr.	LB	6-1	220	SO-1L	New Orleans, La. (Cy Park HS)
5	Jayden Daniels	QB	6-4	210	SR-1L	San Bernardino, Calif. (Cajon HS/Arizona St.)
5	Laterrance Welch	CB	6-1	193	SO-1L	Lafayette, La. (Acadiana HS)
6	Jordan Allen	S	5-11	196	FR-RS	Lafayette, La. (Lafayette Christian Academy)
6	Shelton Sampson Jr.	WR	6-4	190	FR-HS	Baton Rouge, La. (Catholic HS)
8	Major Burns	S	6-2	193	JR-2L	Baton Rouge, La. (Madison Prep Academy/Georgia)
8	Malik Nabers	WR	6-0	200	JR-2L	Lafayette, La. (Southside HS)
10	Rickie Collins	QB	6-2	200	FR-HS	Baton Rouge, La. (Woodlawn HS)
10	Denver Harris	CB	6-0	190	SO-TR	Houston, Texas (North Shore HS/Texas A&M)
11	Jaxon Howard	JACH WR		240	FR-HS	Crystal, Minn. (Robbinsdale Cooper HS)
11 12	Brian Thomas Jr.	CB	6-4 6-0	185	JR-2L	Walker, La. (Walker HS)
12	JK Johnson Kyle Parker	WR	5-11	194	SO-TR FR-HS	St. Louis, Mo. (De Smet Jesuit HS/Ohio State) Allen, Texas (Lovejoy HS)
13	Garrett Nussmeier	QB	6-2	205	SO-2L	Lake Charles, La. (Marcus HS)
13	Bradyn Swinson	JACK		252	JR-TR	Douglasville, Ga. (Chapel Hill HS/Oregon)
14	Jalen Brown	WR	6-1	178	FR-HS	Miami, Fla. (Gulliver Prep School)
14	Andre' Sam	S	6-0	190	SR-TR	lowa, La. (lowa HS/Marshall)
15	Matt O'Dowd	QB	6-1	206	SO-SQ	Plantation, Fla. (Marjory Stoneman Douglas HS)
15	Sage Ryan	S	5-11	202	SO-2L	Lafayette, La. (Lafayette Christian Academy)
16	George Hamsley	QB	6-5	220	FR-RS	Memphis, Tenn. (Memphis University School)
16	Da'Shawn Womack	DE	6-5	260	FR-HS	Baltimore, Md. (St. Frances Academy)
17	Chris Hilton Jr.	WR	6-0	190	SO-1L	Zachary, La. (Zachary HS)
17	Quad Wilson	S	5-9	160	JR-SQ	New Orleans, La. (Brandeis HS/McNeese)
18	Mekhi Wingo	DT	6-1	295	JR-1L	St. Louis, Mo. (De Smet HS/Missouri)
19	Jay Bramblett	Р	6-2	205	SR-1L	Tuscaloosa, Ala. (Hillcrest HS/Notre Dame)
19	Matthew Langlois	S	6-0	200	SO-1L	New Roads, La. (Catholic HS of Pointe Coupee)
21	Noah Cain	RB	5-11	220	SR-1L	Baton Rouge, La. (IMG Academy/Penn State)
21	Ryan Yaites	S	6-1	203	FR-HS	Denton, Texas (John H. Guyer HS)
22	Duce Chestnut	CB	5-11	205	JR-TR	Camden, N.J. (Camden HS/Syracuse)
22	Armoni Goodwin	RB	5-8	200	JR-2L	Birmingham, Ala. (Hewitt-Trussville HS)
23	Kylin Jackson	S	6-3	196	FR-HS	Clinton, La. (Zachary HS)
24	Zy Alexander	CB	6-2	188	JR-TR	Loreauville, La. (Loreauville HS/Southeastern Louisiana)
24	Landon Ibieta	WR	5-11	195	FR-RS	Mandeville, La. (Mandeville HS)
25	Trey Holly	RB	5-7	192	FR-HS	Farmerville, La. (Union Parish HS)
25	Javien Toviano	S	6-1	201	FR-HS	Arlington, Texas (Martin HS)
26	Cowinn Helaire	WR	5-9	156	FR-RS	Lafayette, La. (Lafayette Christian Academy)
26	Ashton Stamps	CB	6-0	188	FR-HS	Harvey, La. (Archbishop Rummel HS)
27	Josh Williams	RB	5-9	203	SR-3L	Houston, Texas (The Kinkaid School)
28	Kaleb Jackson	RB	6-0	225	FR-HS	Baton Rouge, La. (Liberty Magnet HS)
29	Jeremiah Hughes	CB	6-0	187	FR-HS	North Las Vegas, Nev. (Bishop Gorman HS)
30	Malachi Lane	RB	6-0	221	SO-SQ	Spring Branch, Texas (Smithson Valley HS)
30	Greg Penn III	LB	6-2	235	JR-2L	Baltimore, Md. (DeMatha Catholic HS)
31	Nathan Dibert	PK	5-11	216	SO-1L	Hartland, Mich. (Hartland HS)
31	Everett Garard	CB	5-10	184	SO-SQ	Atlanta, Ga. (North Gwinnett HS)
32	Tre Bradford	RB	6-0	208	SO-1L	Dallas, Texas (Lancaster HS)
32	Seth Marcione	LB	6-2	220	FR-RS	St. Louis, Mo. (De Smet Jesuit HS)
33	Javen Nicholas	WR	5-9	182	FR-RS	New Orleans, La. (St. Augustine HS)
33	West Weeks	LB	6-2	235	JR-1L	Watkinsville, Ga. (Oconee County HS/Virginia)
34	Damian Ramos	PK	6-2	186	SO-1L	Baltimore, Md. (St. Paul's HS)
34	Ryan Robinson Jr.	CB	5-11	180	FR-HS	New Orleans, La. (Edna Karr HS)
35	Sai'vion Jones	DE	6-6	280	JR-2L	Vacherie, La. (St. James HS)
36	Aidan Corbello	PK	5-8	176	FR-HS	New Orleans, La. (Jesuit HS)
38	Darian Blount	CB	6-3	170	FR-HS	New Orleans, La. (Holy Cross HS)
38	Peyton Todd	P	6-5	240	SO-SQ	West Monroe, La. (West Monroe HS)
39	Tyson Short	S	6-2	208	FR-HS	San Antonio, Texas (Brandeis HS)
40	Whit Weeks	LB	6-3	222	FR-HS	Watkinsville, Ga. (Oconee County HS)
41	Welton Spottsville	S	6-0	222	JR-TR	Havelock, N.C. (Havelock HS/Kennesaw St.)
42	Lane Blue	DE	6-0	260	SO-1L	Chatham, La. (Neville HS)
43	Matt Jayne	LB	5-8	200	JR-SQ	Kenner, La. (John Curtis HS/McNeese)
44	Christian Brathwaite	LB	6-1	217	FR-HS	Cypress, Texas (Cypress Ranch HS)
44	Slade Roy	SNP		225	JR-1L	Charlotte, N.C. (South Mecklenburg HS/East Carolina)
45	Jake Davis	SNP		215	FR-RS	Austin, Texas (Westwood HS)
4 -	(I) (opposit lietoroop	TE	6-5	256	SO-SQ	Highlands Ranch, Colo. (Valor Christian HS)
45 46	GiVanni Peterson Badger Hargett	P	5-8	180	FR-HS	Lafayette, La. (Ascension Episcopal HS)

Alphabetical Roster

NO.	NAME	POS.
47	Aristotle Abraham II	S
71	Tyree Adams	OL
24	Zy Alexander	CB
6	Jordan Allen	S
1	Aaron Anderson	WR
75	Braden Augustus	OL
38	Darian Blount	СВ
42	Lane Blue	DE
67	Bo Bordelon	OT
32	Tre Bradford	RB
19 44	Jay Bramblett Christian Brathwaite	P LB
3	Greg Brooks Jr.	S
14	Jalen Brown	WR
8	Major Burns	S
21	Noah Cain	RB
66	Will Campbell	OT
97	Dylan Carpenter	JACK
79	DJ Chester	С
22	Duce Chestnut	CB
80	Gregory Clayton Jr.	WR
10	Rickie Collins	QB
36	Aidan Corbello	PK
5	Jayden Daniels	QB
45	Jake Davis	SNP
72 31	Garrett Dellinger Nathan Dibert	OL PK
3	Logan Diggs	RB
4	John Emery Jr.	RB
49	Jonathan Ferguson	SNP
70	Miles Frazier	OG
31	Everett Garard	CB
89	Connor Gilbreath	TE
22	Armoni Goodwin	RB
90	Jacobian Guillory	DT
16	George Hamsley	QB
46	Badger Hargett	P
10	Denver Harris	CB
53 28	Lance Heard Cowinn Helaire	OL WR
98	Preston Hickey	DT
95	Tygee Hill	DT
17	Chris Hilton Jr.	WR
25	Trey Holly	RB
11	Jaxon Howard	LB
29	Jeremiah Hughes	CB
24	Landon Ibieta	WR
55	Jake Ibieta	DE
23	Kylin Jackson	S
26	Kaleb Jackson	RB
43	Matt Jayne	LB
99	Jordan Jefferson JK Johnson	DT CB
35	Sai'vion Jones	DE
50	Emery Jones Jr.	OT/G
91	JC Kwasny	DE
2	Kyren Lacy	WR
30	Malachi Lane	RB
19	Matthew Langlois	S
81	Bryce Langston	DT
46	Shelby Lee Jr.	LB
96	Jalen Lee	DT
85	Gabe Leonards	TE
54 78	Martin Lunsford	LB
78 55	Mason Lunsford Kimo Makane'ole	OL OL
52	Princeton Malbrue	LB
32	Seth Marcione	JACK
84	Mac Markway	TE
77	Marlon Martinez	OL
73	Jack McDevitt	OL
83	Jackson McGohan	TE

2023 LSU Fighting Tigers (

Numerical Roster

46 Shelby Lee Jr. LB 6-0 230 JR-SQ DeSoto, Texas (DeSoto HS) 47 Aristotle Abraham II S 5-11 190 SO-SQ Mansfield, Texas (Lake Ridge HS) 48 Sloan Wright LB 6-1 235 JR-SQ Lafayette, La. (St. Thomas More HS) 49 Jonathan Ferguson SNP 6-2 227 SO-SQ Sacramento, Calif. (Davis Senior HS) 50 Emery Jones Jr. OL 6-6 315 SO-IL Bann Rouge, La. (Catholic HS) 52 Princeton Malbrue LB 6-2 215 SO-IL Carencro, La. (Lafayette Christian Academy/Northwestern St.) 52 Kobe Roberts OL 6-6 340 FR-HS Monroe, La. (Neville HS) 54 Martin Lurisford LB 6-0 196 FR-HS Knoxville, lowa (Marriotts Ridge HS) 55 Jake Ibieta DE 6-1 238 FR-HS Moncovell, HS 65 Paul Mubenga OL 6-5 305 FR-HS Buford, Ga. (Buford HS) 66 Will Campbell OL 6-6 325 SO-IL Monroe, La. (Riceville HS) 67 Bo Bordelon OL 6-6 325 FR-RS Lafayette, La. (Lafayette, La. (Lafaye	NO.	NAME	POS.	HT.	WT.	CLASS-EXP	HOMETOWN (HIGH SCHOOL/PREVIOUS SCHOOL)
48 Sloan Wright LB 6-1 235 JR-SQ Lafayette, La. (St. Thomas More HS) 50 Emery Jones Jr. OL 6-6 315 SO-TL Baton Rouge, La. (Catholic HS) 52 Princeton Malbrue LB 6-2 215 SO-TL Carenor, La. (Lafayette Christian Academy/Northwestern St.) 52 Krobe Roberts OL 6-5 287 JR-RS Buford, Ga. (Mill Creek HS) 53 Lance Heard OL 6-6 340 FR-HS Monroe, La. (Neville HS) 54 Martin Lunsford LB 6-0 196 FR-HS Knoxville, lowa (Marriotts Ridge HS) 55 Jake bibleta DE 6-1 238 FR-HS Knoxville, La. (Ricitorut PSay HS) 55 Kimo Makaneble OL 6-6 325 SO-SQ Niceville, Fla. (Niceville HS) 66 Will Canapbell OL 6-6 325 SO-TL Monroe, La. (Rivelle HS) 67 Bo Bordelon OL 6-6 325 SO-TL Monroe, La. (Sicitore Newma	46	Shelby Lee Jr.	LB	6-0	230	JR-SQ	DeSoto, Texas (DeSoto HS)
49 Jonathan Ferguson SNP 6-2 227 SO-SQ Sacramento, Calif. (Davis Senior HS)	47	Aristotle Abraham II	S	5-11	190	SO-SQ	Mansfield, Texas (Lake Ridge HS)
Social	48	Sloan Wright	LB	6-1	235	JR-SQ	Lafayette, La. (St. Thomas More HS)
52 Princeton Malbrue LB 6-2 215 SO-IL Carencro, La (Lafayette Christian Academy/Northwestem St.) 52 Kobe Roberts OL 6-5 340 RF-HS Bufford, Ga. (Mill Creek HS) 53 Lance Heard OL 6-6 340 FR-HS Monroe, La. (Rovelle HS) 54 Martin Lunsford LB 6-0 196 FR-HS Monroe, La. (Neville HS) 55 Jake Ibieta DE 6-1 238 FR-HS Metairie, La. (Country Day HS) 55 Kimo Makaneole OL 6-6 305 FR-HS Metairie, La. (Country Day HS) 66 Will Campbell OL 6-6 305 FR-HS Bufford HS) 67 Bo Bordelon OL 6-6 305 FR-HS Baceland, La. (Isidore Newman School) 68 Fitzgerald West Jr. DT 6-3 325 SO-IL Monroe, La. (Isidore Newman School) 70 Miles Frazier OL 6-6 335 JR-IL Charjes Tuner III AL. (Academ	49	Jonathan Ferguson	SNP	6-2	227	SO-SQ	Sacramento, Calif. (Davis Senior HS)
52 Kobe Roberts OL 6-5 287 JR-RS Buford, Ga. (Mill Creek HS) 53 Lance Heard OL 6-6 340 FR-HS Monroe, La. (Neville HS) 54 Martin Lunsford LB 6-0 196 FR-HS Monroe, La. (Neville HS) 55 Jake Ibieta DE 6-1 238 FR-HS Metairie, La. (Country Day HS) 55 Vill Campbell OL 6-6 305 FR-HS Metairie, La. (Country Day HS) 66 Will Campbell OL 6-6 325 SO-IL Monroe, La. (Neville HS) 67 Bo Bordelon OL 6-6 325 SO-IL Monroe, La. (Neville HS) 68 Fitzgerald West Jr. DT 6-3 285 FR-RS Raceland, La. (Isidore Newman School) 69 Charles Turner III OL 6-4 300 SR-3L Canton, Ohio (IMG Academy)/Florida International) 70 Miles Frazier OL 6-5 325 JR-1L Chery Hill, N.J. (Milford Academy/Florida International	50	Emery Jones Jr.	OL	6-6	315	SO-1L	Baton Rouge, La. (Catholic HS)
53 Lance Heard OL 6-6 340 FR-HS Monroe, La. (Neville, Ibs) 54 Martin Lunsford LB 6-0 196 FR-HS Knoxville, Iowa (Marriotts Ridge HS) 55 Jake Ibeleta DE 6-1 238 FR-HS Mctarire, La. (Country Day HS) 55 Kimo Makaneble OL 6-4 310 SO-SQ Niceville, Fla. (Niceville HS) 67 Paul Mubenga OL 6-6 325 SO-IL Monroe, La. (Neville HS) 67 Bo Bordelon OL 6-6 325 SO-IL Monroe, La. (Neville HS) 68 Fitzgerald West Jr. DT 6-3 285 FR-RS Lafayette, La. (Lafayette Christian Academy) 69 Charles Turner III OL 6-6 335 JR-IL Canton, Ohio (IMG Academy) 70 Miles Frazier OL 6-6 335 JR-IL Chery Hill, N.J. (Milford Academy/Florida International) 71 Tyree Adams OL 6-7 300 FR-HS Marrental, St. Augustine HS)	52	Princeton Malbrue	LB	6-2	215	SO-1L	Carencro, La. (Lafayette Christian Academy/Northwestern St.)
54 Martin Lunsford LB 6-0 196 FR-HS Knoxville, lowa (Marriotts Ridge HS) 55 Jake Ibieta DE 6-1 238 FR-HS Metairie, La. (Country Day HS) 55 Kimo Makaneble OL 6-3 305 FR-HS Metairie, La. (Rocville, HS) 66 Paul Mubenga OL 6-5 305 FR-HS Buford, Ga. (Buford HS) 67 Ro Bordelon OL 6-6 325 SO-1L Monroe, La. (Reville HS) 68 Fitzgerald West Jr. DT 6-3 285 FR-RS Lafayette, La. (Lafayette Christian Academy) 69 Charles Turner III OL 6-4 300 SR-3L Canton, Ohio (IMG Academy) 70 Miles Frazier OL 6-6 335 JR-1L Chery Hill, N.J. (Milford Academy/Florida International) 71 Tyree Adams OL 6-7 300 FR-HS Marren, La. (St. Chouster 72 Garrett Dellinger OL 6-5 285 JR-R-B Fort Lauderdale, Fla. (St.	52	Kobe Roberts	OL	6-5	287	JR-RS	Buford, Ga. (Mill Creek HS)
55 Jake Ibieta DE 6-1 238 FR-HS Metairie, La. (Country Day HS) 55 Kimo Makaneòle OL 6-4 310 SO-SQ Niceville, Fla. (Niceville HS) 66 Paul Mubenga OL 6-5 305 FR-HS Buford, Ga. (Buford HS) 67 Bo Bordelon OL 6-6 325 SO-IL Monroe, La. (Neville HS) 67 Bo Bordelon OL 6-6 310 FR-RS Raceland, La. (Isidore Newman School) 67 Bo Bordelon OL 6-6 300 SR-3L Canton, Ohio (IMG Academy) 69 Charles Turner III OL 6-4 300 SR-3L Canton, Ohio (IMG Academy)/Florida International) 70 Miles Frazier OL 6-6 325 JR-1L Chery Hill, N.J. (Milford Academy)/Florida International) 71 Tyree Adams OL 6-7 300 JR-HS Marrero, La. (St. Augustine HS) 72 Garrett Dellinger OL 6-5 285 JR-RS Fort Lauderdale, Fla. (S	53	Lance Heard	OL	6-6	340	FR-HS	Monroe, La. (Neville HS)
55 Kimo Makane'ole OL 6-4 310 SO-SQ Niceville, Fla. (Niceville HS) 65 Paul Mubenga OL 6-5 305 FR-HS Buford, Ga. (Buford HS) 66 Will Campbell OL 6-6 325 SO-IL Monroe, La. (Neville HS) 67 Bo Bordelon OL 6-6 310 FR-RS Raceland, La. (Isidore Newman School) 68 Fitzgerald West Jr. DT 6-3 285 FR-RS Lafayette, La. (Lafayette Christian Academy) 69 Charles Turner III OL 6-4 300 SR-3L Canton, Ohio (IMG Academy) 70 Miles Frazier OL 6-6 335 JR-IL Chery Hill, NJ. (Milford Academy/Florida International) 71 Tyree Adams OL 6-7 300 FR-HS Marrero, La. (St. Augustine HS) 72 Garrett Dellinger OL 6-5 285 JR-2L Clarkston, Mich. (Clarkston HS) 73 Jack McDevitt OL 6-5 285 JR-R-BS Baton Rouge, La	54	Martin Lunsford	LB	6-0	196	FR-HS	Knoxville, Iowa (Marriotts Ridge HS)
65 Paul Mubenga OL 6-5 305 FR-HS Buford, Ga. (Buford HS) 66 Will Campbell OL 6-6 325 SO-IL Monroe, La. (Neville HS) 7 Bo Bordelon OL 6-6 330 FR-RS Raceland, La. (Isidore Newman School) 68 Fitzgerald West Jr. DT 6-3 285 FR-RS Lafayette, La. (Lafayette Christian Academy) 69 Charles Turner III OL 6-4 300 SR-3L Canton, Ohio (IMG Academy) 70 Miles Frazier OL 6-6 335 JR-IL Chery Hill, N.J. (Milford Academy/Florida International) 71 Tyree Adams OL 6-7 300 FR-HS Marrero, La. (St. Augustine HS) 72 Garrett Dellinger OL 6-5 285 FR-HS Hort Lauderdale, Fla. (St. Thomas Aquinas HS) 73 Jack McDevitt OL 6-5 285 FR-HS Baton Rouge, La. (The Dunham School) 74 Marion Martinez OL 6-1 340 FR-HS <	55	Jake Ibieta	DE	6-1	238	FR-HS	Metairie, La. (Country Day HS)
66 Will Campbell OL 6-6 325 SO-IL Monroe, La. (Neville HS) 67 Bo Bordelon OL 6-6 310 FR-RS Raceland, La. (Isidore Newman School) 68 Fitzgerald West Jr. DT 6-3 285 FR-RS Lafayette, La. (Lafayette Christian Academy) 69 Charles Turner III OL 6-4 300 SR-3L Canton, Ohio (IMG Academy) 70 Miles Frazier OL 6-6 335 JR-IL Chery Hill, N.J. (Milford Academy/Florida International) 71 Tyree Adams OL 6-7 300 FR-HS Marrero, La. (St. Augustine HS) 72 Garrett Dellinger OL 6-5 325 JR-2L Clarkston, Mich. (Clarkston HS) 73 Jack McDevitt OL 6-5 225 JR-2L Clarkston, Mich. (Clarkston HS) 75 Braden Augustus OL 6-1 340 FR-HS Baton Rouge, La. (The Dunham School) 76 Christian Stamps OL 6-1 340 FR-HS <t< td=""><td>55</td><td>Kimo Makane'ole</td><td>OL</td><td>6-4</td><td>310</td><td>SO-SQ</td><td>Niceville, Fla. (Niceville HS)</td></t<>	55	Kimo Makane'ole	OL	6-4	310	SO-SQ	Niceville, Fla. (Niceville HS)
67 Bo Bordelon OL 6-6 310 FR-RS Raceland, La. (Isidore Newman School) 68 Fitzgerald West Jr. DT 6-3 285 FR-RS Lafayette, La. (Lafayette Christian Academy) 69 Charles Turner III OL 6-4 300 SR-3L Canton, Ohio (IMG Academy) 70 Miles Frazier OL 6-6 335 JR-IL Chery Hill, N.J. (Milford Academy/Florida International) 71 Tyree Adams OL 6-7 300 FR-HS Marrero, La. (St. Augustine HS) 72 Garrett Dellinger OL 6-5 325 JR-2L Clarkston, Mich. (Clarkston HS) 73 Jack McDevitt OL 6-5 285 FR-HS Baton Rouge, La. (St. Thomas Aquinas HS) 75 Braden Augustus OL 6-2 298 FR-HS Baton Rouge, La. (The Dunham School) 76 Christian Stamps OL 6-1 340 FR-HS Baton Rouge, La. (The Dunham School) 77 Marlon Martinez OL 6-6 330 <t< td=""><td>65</td><td>Paul Mubenga</td><td>OL</td><td>6-5</td><td></td><td></td><td>Buford, Ga. (Buford HS)</td></t<>	65	Paul Mubenga	OL	6-5			Buford, Ga. (Buford HS)
68 Fitzgerald West Jr. DT 6-3 285 FR-RS Lafayette, La. (Lafayette Christian Academy) 69 Charles Turner III OL 6-4 300 SR-3L Canton, Ohio (IMG Academy) 70 Miles Frazier OL 6-6 335 JR-1L Chery Hill, N.J. (Milford Academy/Florida International) 71 Tyree Adams OL 6-7 300 FR-HS Marrero, La. (St. Augustine HS) 72 Garrett Dellinger OL 6-5 325 JR-2L Clarkston, Mich. (Clarkston HS) 73 Jack McDevitt OL 6-5 285 FR-RS Fort Lauderdale, Fla. (St. Thomas Aquinas HS) 75 Braden Augustus OL 6-2 298 FR-HS Baton Rouge, La. (The Dunham School) 76 Christian Stamps OL 6-1 340 FR-HS Metairie, La. (Archbishop Rummel HS) 77 Marlon Martinez OL 6-5 330 SR-3L Fort Lauderdale, Fla. (St. Thomas Aquinas HS) 78 Mason Lunsford OL 6-6 320	66	Will Campbell	OL	6-6	325	SO-1L	Monroe, La. (Neville HS)
69 Charles Turner III OL 6-4 300 SR-3L Canton, Ohio (IMG Academy) 70 Miles Frazier OL 6-6 335 JR-1L Chery Hill, N.J. (Milford Academy/Florida International) 71 Tyree Adams OL 6-7 300 FR-HS Marrero, La. (St. Augustine HS) 72 Garrett Dellinger OL 6-5 325 JR-2L Clarkston, Mich. (Clarkston HS) 73 Jack McDevitt OL 6-5 285 FR-RS Fort Lauderdale, Fla. (St. Thomas Aquinas HS) 75 Braden Augustus OL 6-2 298 FR-HS Baton Rouge, La. (The Dunham School) 76 Christian Stamps OL 6-1 340 FR-HS Metairie, La. (Archbishop Rummel HS) 77 Marlon Martinez OL 6-5 330 SR-3L Fort Lauderdale, Fla. (St. Thomas Aquinas HS) 78 Mason Lunsford OL 6-7 300 JR-TR Knoxville, lowa (Our Lady of Good Counsel HS/Maryland) 79 DJ Chester OL 6-6 32	67	Bo Bordelon	OL	6-6	310	FR-RS	Raceland, La. (Isidore Newman School)
70 Miles Frazier OL 6-6 335 JR-1L Chery Hill, N.J. (Milford Academy/Florida International) 71 Tyree Adams OL 6-7 300 FR-HS Marrero, La. (St. Augustine HS) 72 Garrett Dellinger OL 6-5 325 JR-2L Clarkston, Mich. (Clarkston HS) 73 Jack McDevitt OL 6-5 325 JR-2L Clarkston, Mich. (Clarkston HS) 75 Braden Augustus OL 6-2 298 FR-HS Fort Lauderdale, Fla. (St. Thomas Aquinas HS) 76 Christian Stamps OL 6-1 340 FR-HS Metairie, La. (Archbishop Rummel HS) 77 Marlon Martinez OL 6-5 330 SR-3L Fort Lauderdale, Fla. (St. Thomas Aquinas HS) 78 Mason Lunsford OL 6-7 300 JR-TR Knoxville, lowa (Our Lady of Good Counsel HS/Maryland) 79 DJ Chester OL 6-6 320 FR-HS Conyers, Ga. (Eagle's Landing Christian Academy) 80 Gregory Clayton Jr. WR 5-11<	68	Fitzgerald West Jr.	DT	6-3		FR-RS	Lafayette, La. (Lafayette Christian Academy)
71 Tyree Adams OL 6-7 300 FR-HS Marrero, La. (St. Augustine HS) 72 Garrett Dellinger OL 6-5 325 JR-2L Clarkston, Mich. (Clarkston HS) 73 Jack McDevitt OL 6-5 285 FR-RS Fort Lauderdale, Fla. (St. Thomas Aquinas HS) 75 Braden Augustus OL 6-1 340 FR-HS Baton Rouge, La. (The Dunham School) 76 Christian Stamps OL 6-1 340 FR-HS Metairie, La. (Archbishop Rummel HS) 77 Marlon Martinez OL 6-5 330 SR-3L Fort Lauderdale, Fla. (St. Thomas Aquinas HS) 78 Mason Lunsford OL 6-7 300 JR-TR Knoxville, lowa (Our Lady of Good Counsel HS/Maryland) 79 DJ Chester OL 6-6 320 FR-HS Conyers, Ga. (Eagle's Landing Christian Academy) 80 Gregory Clayton Jr. WR 5-11 193 SR-1L Lutcher, La. (Lutcher HS/UTSA) 81 Bryce Langston DT 6-3 300	69	Charles Turner III	OL	6-4	300	SR-3L	Canton, Ohio (IMG Academy)
72 Garrett Dellinger OL 6-5 325 JR-2L Clarkston, Mich. (Clarkston HS) 73 Jack McDevitt OL 6-5 285 FR-RS Fort Lauderdale, Fla. (St. Thomas Aquinas HS) 75 Braden Augustus OL 6-2 298 FR-HS Baton Rouge, La. (The Dunham School) 76 Christian Stamps OL 6-1 340 FR-HS Metairie, La. (Archbishop Rummel HS) 77 Marlon Martinez OL 6-5 330 SR-3L Fort Lauderdale, Fla. (St. Thomas Aquinas HS) 78 Mason Lunsford OL 6-6 320 FR-HS Conyers, Ga. (Eagle's Landing Christian Academy) 79 DJ Chester OL 6-6 320 FR-HS Conyers, Ga. (Eagle's Landing Christian Academy) 80 Gregory Clayton Jr. WR 5-11 193 SR-1L Lutcher, La. (Lutcher HS/UTSA) 81 Bryce Langston DT 6-3 300 SO-SQ Ocala, Fla. (Vanguard HS) 81 Bryce Langston DT 6-3 300	70	Miles Frazier	OL	6-6	335	JR-1L	Chery Hill, N.J. (Milford Academy/Florida International)
73 Jack McDevitit OL 6-5 285 FR-RS Fort Lauderdale, Fla. (St. Thomas Aquinas HS) 75 Braden Augustus OL 6-2 298 FR-HS Baton Rouge, La. (The Dunham School) 76 Christian Stamps OL 6-1 340 FR-HS Metairie, La. (Archbishop Rummel HS) 77 Marlon Martinez OL 6-5 330 SR-3L Fort Lauderdale, Fla. (St. Thomas Aquinas HS) 78 Mason Lunsford OL 6-7 300 JR-TR Knoxville, lowa (Our Lady of Good Counsel HS/Maryland) 79 DJ Chester OL 6-6 320 FR-HS Conyers, Ga. (Eagle's Landing Christian Academy) 80 Gregory Clayton Jr. WR 5-11 193 SR-1L Lutcher, La. (Lutcher HS/UTSA) 81 Bryce Langston DT 6-3 300 SO-SQ Ocala, Fla. (Vanguard HS) 81 Bryce Langston DT 6-3 300 SO-SQ Riverside, Calif. (Centennial HS) 81 Bryce Langston DT 6-3 300 <td>71</td> <td>Tyree Adams</td> <td>OL</td> <td>6-7</td> <td>300</td> <td>FR-HS</td> <td>Marrero, La. (St. Augustine HS)</td>	71	Tyree Adams	OL	6-7	300	FR-HS	Marrero, La. (St. Augustine HS)
75Braden AugustusOL6-2298FR-HSBaton Rouge, La. (The Dunham School)76Christian StampsOL6-1340FR-HSMetairie, La. (Archbishop Rummel HS)77Marlon MartinezOL6-5330SR-3LFort Lauderdale, Fla. (St. Thomas Aquinas HS)78Mason LunsfordOL6-7300JR-TRKnoxville, lowa (Our Lady of Good Counsel HS/Maryland)79DJ ChesterOL6-6320FR-HSConyers, Ga. (Eagle's Landing Christian Academy)80Gregory Clayton Jr.WR5-11193SR-1LLutcher, La. (Lutcher HS/UTSA)81Bryce LangstonDT6-3300SO-SQOcala, Fla. (Vanguard HS)81Bryce LangstonDT6-3300SO-SQRiverside, Calif. (Centennial HS)82Khai PreanWR6-0185SO-SQRiverside, Calif. (Centennial HS)83Jackson McGohanTE6-4235FR-HSMiamisburg, Ohio (Miamisburg HS)84Mac MarkwayTE6-4250FR-HSSt. Louis, Mo. (De Smet Jesuit HS)85Gabe LeonardsTE6-2226SO-SQCrowley, La. (Notre Dame HS)86Mason TaylorTE6-6255SO-ILPlantation, Fla. (St. Thomas Aquinas HS)87Noah NashWR5-11182SO-SQBaton Rouge, La. (Catholic HS)88Ka'Morreun PimptonTE6-6242FR-HSFort Worth, Texas (North Crowley	72	Garrett Dellinger	OL	6-5	325	JR-2L	Clarkston, Mich. (Clarkston HS)
76 Christian Stamps OL 6-1 340 FR-HS Metairie, La. (Archbishop Rummel HS) 77 Marlon Martinez OL 6-5 330 SR-3L Fort Lauderdale, Fla. (St. Thomas Aquinas HS) 78 Mason Lunsford OL 6-7 300 JR-TR Knoxville, lowa (Our Lady of Good Counsel HS/Maryland) 79 DJ Chester OL 6-6 320 FR-HS Conyers, Ga. (Eagle's Landing Christian Academy) 80 Gregory Clayton Jr. WR 5-11 193 SR-1L Lutcher, La. (Lutcher HS/UTSA) 81 Bryce Langston DT 6-3 300 SO-SQ Ocala, Fla. (Vanguard HS) 81 RJ Willis WR 6-0 185 SO-SQ Riverside, Calif. (Centennial HS) 82 Khai Prean WR 6-0 202 FR-HS Belle Rose, La. (St. James HS) 83 Jackson McGohan TE 6-4 235 FR-HS Miamisburg, Ohio (Miamisburg HS) 84 Mac Markway TE 6-4 250 FR-HS St. Louis, Mo. (De Smet Jesuit HS) 85 Gabe Leonards TE 6-2 226 SO-SQ Crowley, La. (Notre Dame HS) 86 Mason Taylor TE 6-6 255 SO-1L Plantation, Fla. (St. Thomas Aquinas HS) 87 Noah Nash WR 5-11 182 SO-SQ Baton Rouge, La. (Catholic HS) 88 Ka'Morreun Pimpton TE 6-6 242 FR-HS So-SQ Baton Rouge, La. (Catholic HS) 89 Connor Gilbreath TE 6-5 272 SO-JC Redding, Calif. (University Prep HS/Butte College) 90 Jacobian Guillory DT 6-2 320 JR-2L Alexandria, La. (Alexandria Senior HS) 91 JC Kwasny DE 6-3 219 FR-HS Madison, Miss. (Madison-Ridgeland Academy) 93 Quency Wiggins DE 6-6 265 FR-RS Napoleonville, La. (Madison Prep Academy) 94 Paris Shand DE 6-5 280 JR-TR Toronto, Ontairo, Canada (The Loomis Chaffee School/Arizona) 95 Tygee Hill DT 6-3 308 JR-TR Watson, La. (Edna Karr HS) 96 Jalen Lee DT 6-3 308 JR-TR Watson, La. (Edna Karr HS)		Jack McDevitt	OL			FR-RS	Fort Lauderdale, Fla. (St. Thomas Aquinas HS)
77Marlon MartinezOL6-5330SR-3LFort Lauderdale, Fla. (St. Thomas Aquinas HS)78Mason LunsfordOL6-7300JR-TRKnoxville, lowa (Our Lady of Good Counsel HS/Maryland)79DJ ChesterOL6-6320FR-HSConyers, Ga. (Eagle's Landing Christian Academy)80Gregory Clayton Jr.WR5-11193SR-1LLutcher, La. (Lutcher HS/UTSA)81Bryce LangstonDT6-3300SO-SQOcala, Fla. (Vanguard HS)81RJ WillisWR6-0185SO-SQRiverside, Calif. (Centennial HS)82Khai PreanWR6-0202FR-HSBelle Rose, La. (St. James HS)83Jackson McGohanTE6-4235FR-HSMiamisburg, Ohio (Miamisburg HS)84Mac MarkwayTE6-4255FR-HSSt. Louis, Mo. (De Smet Jesuit HS)85Gabe LeonardsTE6-2226SO-SQCrowley, La. (Notre Dame HS)86Mason TaylorTE6-6255SO-1LPlantation, Fla. (St. Thomas Aquinas HS)87Noah NashWR5-11182SO-SQBaton Rouge, La. (Catholic HS)88Ka'Morreun PimptonTE6-6242FR-HSFort Worth, Texas (North Crowley HS)89Connor GilbreathTE6-5272SO-JCRedding, Calif. (University Prep HS/Butte College)90Jacobian GuilloryDT6-2320JR-ZLAlexandria, La. (Alexand	75	Braden Augustus	OL	6-2	298	FR-HS	Baton Rouge, La. (The Dunham School)
78Mason LunsfordOL6-7300JR-TRKnoxville, lowa (Our Lady of Good Counsel HS/Maryland)79DJ ChesterOL6-6320FR-HSConyers, Ga. (Eagle's Landing Christian Academy)80Gregory Clayton Jr.WR5-11193SR-1LLutcher, La. (Lutcher HS/UTSA)81Bryce LangstonDT6-3300SO-SQOcala, Fla. (Vanguard HS)81RJ WillisWR6-0185SO-SQRiverside, Calif. (Centennial HS)82Khai PreanWR6-0202FR-HSBelle Rose, La. (St. James HS)83Jackson McGohanTE6-4235FR-HSMiamisburg, Ohio (Miamisburg HS)84Mac MarkwayTE6-4250FR-HSSt. Louis, Mo. (De Smet Jesuit HS)85Gabe LeonardsTE6-2226SO-SQCrowley, La. (Notre Dame HS)86Mason TaylorTE6-6255SO-1LPlantation, Fla. (St. Thomas Aquinas HS)87Noah NashWR5-11182SO-SQBaton Rouge, La. (Catholic HS)88Ka'Morreun PimptonTE6-6242FR-HSFort Worth, Texas (North Crowley HS)89Connor GilbreathTE6-5272SO-JCRedding, Calif. (University Prep HS/Butte College)90Jacobian GuilloryDT6-2320JR-2LAlexandria, La. (Alexandria Senior HS)91JC KwasnyDE6-3219FR-HSMadison, Miss. (Madison-Ridgeland Aca	76	Christian Stamps	OL		340	FR-HS	Metairie, La. (Archbishop Rummel HS)
79DJ ChesterOL6-6320FR-HSConyers, Ga. (Eagle's Landing Christian Academy)80Gregory Clayton Jr.WR5-11193SR-1LLutcher, La. (Lutcher HS/UTSA)81Bryce LangstonDT6-3300SO-SQOcala, Fla. (Vanguard HS)81RJ WillisWR6-0185SO-SQRiverside, Calif. (Centennial HS)82Khai PreanWR6-0202FR-HSBelle Rose, La. (St. James HS)83Jackson McGohanTE6-4235FR-HSMiamisburg, Ohio (Miamisburg HS)84Mac MarkwayTE6-4250FR-HSSt. Louis, Mo. (De Smet Jesuit HS)85Gabe LeonardsTE6-2226SO-SQCrowley, La. (Notre Dame HS)86Mason TaylorTE6-6255SO-1LPlantation, Fla. (St. Thomas Aquinas HS)87Noah NashWR5-11182SO-SQBaton Rouge, La. (Catholic HS)88Ka'Morreun PimptonTE6-6242FR-HSFort Worth, Texas (North Crowley HS)89Connor GilbreathTE6-5272SO-JCRedding, Calif. (University Prep HS/Butte College)90Jacobian GuilloryDT6-2320JR-2LAlexandria, La. (Alexandria Senior HS)91JC KwasnyDE6-3219FR-HSMadison, Miss. (Madison-Ridgeland Academy)94Paris ShandDE6-5280JR-TRToronto, Ontario, Canada (The Loomis Chaffee School/	77	Marlon Martinez	OL	6-5	330	SR-3L	Fort Lauderdale, Fla. (St. Thomas Aquinas HS)
80Gregory Clayton Jr.WR5-11193SR-1LLutcher, La. (Lutcher HS/UTSA)81Bryce LangstonDT6-3300SO-SQOcala, Fla. (Vanguard HS)81RJ WillisWR6-0185SO-SQRiverside, Calif. (Centennial HS)82Khai PreanWR6-0202FR-HSBelle Rose, La. (St. James HS)83Jackson McGohanTE6-4235FR-HSMiamisburg, Ohio (Miamisburg HS)84Mac MarkwayTE6-4250FR-HSSt. Louis, Mo. (De Smet Jesuit HS)85Gabe LeonardsTE6-2226SO-SQCrowley, La. (Notre Dame HS)86Mason TaylorTE6-6255SO-1LPlantation, Fla. (St. Thomas Aquinas HS)87Noah NashWR5-11182SO-SQBaton Rouge, La. (Catholic HS)88Ka'Morreun PimptonTE6-6242FR-HSFort Worth, Texas (North Crowley HS)89Connor GilbreathTE6-5272SO-JCRedding, Calif. (University Prep HS/Butte College)90Jacobian GuilloryDT6-2320JR-2LAlexandria, La. (Alexandria Senior HS)91JC KwasnyDE6-3219FR-HSMadison, Miss. (Madison-Ridgeland Academy)93Quency WigginsDE6-6265FR-RSNapoleonville, La. (Madison-Prep Academy)94Paris ShandDE6-5280JR-TRToronto, Ontario, Canada (The Loomis Chaffee School/Ari	78	Mason Lunsford	OL			JR-TR	Knoxville, lowa (Our Lady of Good Counsel HS/Maryland)
81Bryce LangstonDT6-3300SO-SQOcala, Fla. (Vanguard HS)81RJ WillisWR6-0185SO-SQRiverside, Calif. (Centennial HS)82Khai PreanWR6-0202FR-HSBelle Rose, La. (St. James HS)83Jackson McGohanTE6-4235FR-HSMiamisburg, Ohio (Miamisburg HS)84Mac MarkwayTE6-4250FR-HSSt. Louis, Mo. (De Smet Jesuit HS)85Gabe LeonardsTE6-2226SO-SQCrowley, La. (Notre Dame HS)86Mason TaylorTE6-6255SO-1LPlantation, Fla. (St. Thomas Aquinas HS)87Noah NashWR5-11182SO-SQBaton Rouge, La. (Catholic HS)88Ka'Morreun PimptonTE6-6242FR-HSFort Worth, Texas (North Crowley HS)89Connor GilbreathTE6-5272SO-JCRedding, Calif. (University Prep HS/Butte College)90Jacobian GuilloryDT6-2320JR-2LAlexandria, La. (Alexandria Senior HS)91JC KwasnyDE6-3219FR-HSMadison, Miss. (Madison-Ridgeland Academy)93Quency WigginsDE6-6265FR-RSNapoleonville, La. (Madison Prep Academy)94Paris ShandDE6-5280JR-TRToronto, Ontario, Canada (The Loomis Chaffee School/Arizona)95Tygee HillDT6-3308JR-TRToronto, Ontario, Canada (The Loomi							
81RJ WillisWR6-0185SO-SQRiverside, Calif. (Centennial HS)82Khai PreanWR6-0202FR-HSBelle Rose, La. (St. James HS)83Jackson McGohanTE6-4235FR-HSMiamisburg, Ohio (Miamisburg HS)84Mac MarkwayTE6-4250FR-HSSt. Louis, Mo. (De Smet Jesuit HS)85Gabe LeonardsTE6-2226SO-SQCrowley, La. (Notre Dame HS)86Mason TaylorTE6-6255SO-ILPlantation, Fla. (St. Thomas Aquinas HS)87Noah NashWR5-11182SO-SQBaton Rouge, La. (Catholic HS)88Ka'Morreun PimptonTE6-6242FR-HSFort Worth, Texas (North Crowley HS)89Connor GilbreathTE6-5272SO-JCRedding, Calif. (University Prep HS/Butte College)90Jacobian GuilloryDT6-2320JR-2LAlexandria, La. (Alexandria Senior HS)91JC KwasnyDE6-3219FR-HSMadison, Miss. (Madison-Ridgeland Academy)93Quency WigginsDE6-6265FR-RSNapoleonville, La. (Madison Prep Academy)94Paris ShandDE6-5280JR-TRToronto, Ontario, Canada (The Loomis Chaffee School/Arizona)95Tygee HillDT6-3308JR-TRWatson, La. (Edna Karr HS)96Jalen LeeDT6-3308JR-TRWatson, La. (Live Oak HS/Florida)<			WR				Lutcher, La. (Lutcher HS/UTSA)
82Khai PreanWR6-0202FR-HSBelle Rose, La. (St. James HS)83Jackson McGohanTE6-4235FR-HSMiamisburg, Ohio (Miamisburg HS)84Mac MarkwayTE6-4250FR-HSSt. Louis, Mo. (De Smet Jesuit HS)85Gabe LeonardsTE6-2226SO-SQCrowley, La. (Notre Dame HS)86Mason TaylorTE6-6255SO-LPlantation, Fla. (St. Thomas Aquinas HS)87Noah NashWR5-11182SO-SQBaton Rouge, La. (Catholic HS)88Ka'Morreun PimptonTE6-6242FR-HSFort Worth, Texas (North Crowley HS)89Connor GilbreathTE6-5272SO-JCRedding, Calif. (University Prep HS/Butte College)90Jacobian GuilloryDT6-2320JR-2LAlexandria, La. (Alexandria Senior HS)91JC KwasnyDE6-3219FR-HSMadison, Miss. (Madison-Ridgeland Academy)93Quency WigginsDE6-6265FR-RSNapoleonville, La. (Madison Prep Academy)94Paris ShandDE6-6280JR-TRToronto, Ontale, Canada (The Loomis Chaffee School/Arizona)95Tygee HillDT6-3288FR-RSNew Orleans, La. (Edna Karr HS)96Jalen LeeDT6-3308JR-TRWatson, La. (Live Oak HS/Florida)97Dylan CarpenterJACK 6-4248FR-HSSt. Amant, La. (St. Amant, HS)<		, ,	DT		300		Ocala, Fla. (Vanguard HS)
83Jackson McGohanTE6-4235FR-HSMiamisburg, Ohio (Miamisburg HS)84Mac MarkwayTE6-4250FR-HSSt. Louis, Mo. (De Smet Jesuit HS)85Gabe LeonardsTE6-2226SO-SQCrowley, La. (Notre Dame HS)86Mason TaylorTE6-6255SO-ILPlantation, Fla. (St. Thomas Aquinas HS)87Noah NashWR5-11182SO-SQBaton Rouge, La. (Catholic HS)88Ka'Morreun PimptonTE6-6242FR-HSFort Worth, Texas (North Crowley HS)89Connor GilbreathTE6-5272SO-JCRedding, Calif. (University Prep HS/Butte College)90Jacobian GuilloryDT6-2320JR-2LAlexandria, La. (Alexandria Senior HS)91JC KwasnyDE6-3219FR-HSMadison, Miss. (Madison-Ridgeland Academy)93Quency WigginsDE6-6265FR-RSNapoleonville, La. (Madison Prep Academy)94Paris ShandDE6-5280JR-TRToronto, Ontario, Canada (The Loomis Chaffee School/Arizona)95Tygee HillDT6-3288FR-RSNew Orleans, La. (Edna Karr HS)96Jalen LeeDT6-3308JR-TRWatson, La. (Live Oak HS/Florida)97Dylan CarpenterJACK 6-4248FR-HSSt. Amant, La. (St. Amant, HS)		RJ Willis	WR	6-0			Riverside, Calif. (Centennial HS)
84Mac MarkwayTE6-4250FR-HSSt. Louis, Mo. (De Smet Jesuit HS)85Gabe LeonardsTE6-2226SO-SQCrowley, La. (Notre Dame HS)86Mason TaylorTE6-6255SO-ILPlantation, Fla. (St. Thomas Aquinas HS)87Noah NashWR5-11182SO-SQBaton Rouge, La. (Catholic HS)88Ka'Morreun PimptonTE6-6242FR-HSFort Worth, Texas (North Crowley HS)89Connor GilbreathTE6-5272SO-JCRedding, Calif. (University Prep HS/Butte College)90Jacobian GuilloryDT6-2320JR-2LAlexandria, La. (Alexandria Senior HS)91JC KwasnyDE6-3219FR-HSMadison, Miss. (Madison-Ridgeland Academy)93Quency WigginsDE6-6265FR-RSNapoleonville, La. (Madison Prep Academy)94Paris ShandDE6-5280JR-TRToronto, Ontario, Canada (The Loomis Chaffee School/Arizona)95Tygee HillDT6-3288FR-RSNew Orleans, La. (Edna Karr HS)96Jalen LeeDT6-3308JR-TRWatson, La. (Live Oak HS/Florida)97Dylan CarpenterJACK 6-4248FR-HSSt. Amant, La. (St. Amant, HS)			WR				
85Gabe LeonardsTE6-2226SO-SQCrowley, La. (Notre Dame HS)86Mason TaylorTE6-6255SO-ILPlantation, Fla. (St. Thomas Aquinas HS)87Noah NashWR5-11182SO-SQBaton Rouge, La. (Catholic HS)88Ka'Morreun PimptonTE6-6242FR-HSFort Worth, Texas (North Crowley HS)89Connor GilbreathTE6-5272SO-JCRedding, Calif. (University Prep HS/Butte College)90Jacobian GuilloryDT6-2320JR-2LAlexandria, La. (Alexandria Senior HS)91JC KwasnyDE6-3219FR-HSMadison, Miss. (Madison-Ridgeland Academy)93Quency WigginsDE6-6265FR-RSNapoleonville, La. (Madison Prep Academy)94Paris ShandDE6-5280JR-TRToronto, Ontario, Canada (The Loomis Chaffee School/Arizona)95Tygee HillDT6-3288FR-RSNew Orleans, La. (Edna Karr HS)96Jalen LeeDT6-3308JR-TRWatson, La. (Live Oak HS/Florida)97Dylan CarpenterJACK 6-4248FR-HSSt. Amant, La. (St. Amant HS)	83	Jackson McGohan		6-4			Miamisburg, Ohio (Miamisburg HS)
86Mason TaylorTE6-6255SO-ILPlantation, Fla. (St. Thomas Aquinas HS)87Noah NashWR5-11182SO-SQBaton Rouge, La. (Catholic HS)88Ka'Morreun PimptonTE6-6242FR-HSFort Worth, Texas (North Crowley HS)89Connor GilbreathTE6-5272SO-JCRedding, Calif. (University Prep HS/Butte College)90Jacobian GuilloryDT6-2320JR-2LAlexandria, La. (Alexandria Senior HS)91JC KwasnyDE6-3219FR-HSMadison, Miss. (Madison-Ridgeland Academy)93Quency WigginsDE6-6265FR-RSNapoleonville, La. (Madison Prep Academy)94Paris ShandDE6-5280JR-TRToronto, Ontario, Canada (The Loomis Chaffee School/Arizona)95Tygee HillDT6-3288FR-RSNew Orleans, La. (Edna Karr HS)96Jalen LeeDT6-3308JR-TRWatson, La. (Live Oak HS/Florida)97Dylan CarpenterJACK 6-4248FR-HSSt. Amant, La. (St. Amant HS)	84	Mac Markway	TE	6-4			St. Louis, Mo. (De Smet Jesuit HS)
87Noah NashWR5-11182SO-SQBaton Rouge, La. (Catholic HS)88Ka'Morreun PimptonTE6-6242FR-HSFort Worth, Texas (North Crowley HS)89Connor GilbreathTE6-5272SO-JCRedding, Calif. (University Prep HS/Butte College)90Jacobian GuilloryDT6-2320JR-2LAlexandria, La. (Alexandria Senior HS)91JC KwasnyDE6-3219FR-HSMadison, Miss. (Madison-Ridgeland Academy)93Quency WigginsDE6-6265FR-RSNapoleo, Ontario, Canada (The Loomis Chaffee School/Arizona)94Paris ShandDE6-5280JR-TRToronto, Ontario, Canada (The Loomis Chaffee School/Arizona)95Tygee HillDT6-3288FR-RSNew Orleans, La. (Edna Karr HS)96Jalen LeeDT6-3308JR-TRWatson, La. (Live Oak HS/Florida)97Dylan CarpenterJACK 6-4248FR-HSSt. Amant, La. (St. Amant HS)	85	Gabe Leonards	TE				
88Ka'Morreun PimptonTE6-6242FR-HSFort Worth, Texas (North Crowley HS)89Connor GilbreathTE6-5272SO-JCRedding, Calif. (University Prep HS/Butte College)90Jacobian GuilloryDT6-2320JR-2LAlexandria, La. (Alexandria Senior HS)91JC KwasnyDE6-3219FR-HSMadison, Miss. (Madison-Ridgeland Academy)93Quency WigginsDE6-6265FR-RSNapoleonville, La. (Madison Prep Academy)94Paris ShandDE6-5280JR-TRToronto, Ontario, Canada (The Loomis Chaffee School/Arizona)95Tygee HillDT6-3288FR-RSNew Orleans, La. (Edna Karr HS)96Jalen LeeDT6-3308JR-TRWatson, La. (Live Oak HS/Florida)97Dylan CarpenterJACK 6-4248FR-HSSt. Amant, La. (St. Amant HS)	86	Mason Taylor	TE	6-6			
89 Connor Gilbreath TE 6-5 272 SO-JC Redding, Calif. (University Prep HS/Butte College) 90 Jacobian Guillory DT 6-2 320 JR-2L Alexandria, La. (Alexandria Senior HS) 91 JC Kwasny DE 6-3 219 FR-HS Madison, Miss. (Madison-Ridgeland Academy) 93 Quency Wiggins DE 6-6 265 FR-RS Napoleonville, La. (Madison Prep Academy) 94 Paris Shand DE 6-5 280 JR-TR Toronto, Ontario, Canada (The Loomis Chaffee School/Arizona) 95 Tygee Hill DT 6-3 288 FR-RS New Orleans, La. (Edna Karr HS) 96 Jalen Lee DT 6-3 308 JR-TR Watson, La. (Live Oak HS/Florida) 97 Dylan Carpenter JACK 6-4 248 FR-HS St. Amant, La. (St. Amant HS)	87	Noah Nash	WR	5-11	182	SO-SQ	Baton Rouge, La. (Catholic HS)
90 Jacobian Guillory DT 6-2 320 JR-2L Alexandria, La. (Alexandria Senior HS) 91 JC Kwasny DE 6-3 219 FR-HS Madison, Miss. (Madison-Ridgeland Academy) 93 Quency Wiggins DE 6-6 265 FR-RS Napoleonville, La. (Madison Prep Academy) 94 Paris Shand DE 6-5 280 JR-TR Toronto, Ontario, Canada (The Loomis Chaffee School/Arizona) 95 Tygee Hill DT 6-3 288 FR-RS New Orleans, La. (Edna Karr HS) 96 Jalen Lee DT 6-3 308 JR-TR Watson, La. (Live Oak HS/Florida) 97 Dylan Carpenter JACK 6-4 248 FR-HS St. Amant, La. (St. Amant HS)	88	Ka'Morreun Pimpton	TE			FR-HS	Fort Worth, Texas (North Crowley HS)
91 JC Kwasny DE 6-3 219 FR-HS Madison, Miss. (Madison-Ridgeland Academy) 93 Quency Wiggins DE 6-6 265 FR-RS Napoleonville, La. (Madison Prep Academy) 94 Paris Shand DE 6-5 280 JR-TR Toronto, Ontario, Canada (The Loomis Chaffee School/Arizona) 95 Tygee Hill DT 6-3 288 FR-RS New Orleans, La. (Edna Karr HS) 96 Jalen Lee DT 6-3 308 JR-TR Watson, La. (Live Oak HS/Florida) 97 Dylan Carpenter JACK 6-4 248 FR-HS St. Amant, La. (St. Amant HS)	89	Connor Gilbreath	TE		272	SO-JC	Redding, Calif. (University Prep HS/Butte College)
93 Quency Wiggins DE 6-6 265 FR-RS Napoleonville, La. (Madison Prep Academy) 94 Paris Shand DE 6-5 280 JR-TR Toronto, Ontario, Canada (The Loomis Chaffee School/Arizona) 95 Tygee Hill DT 6-3 288 FR-RS New Orleans, La. (Edna Karr HS) 96 Jalen Lee DT 6-3 308 JR-TR Watson, La. (Live Oak HS/Florida) 97 Dylan Carpenter JACK 6-4 248 FR-HS St. Amant, La. (St. Amant HS)	90	Jacobian Guillory	DT				Alexandria, La. (Alexandria Senior HS)
94 Paris Shand DE 6-5 280 JR-TR Toronto, Ontario, Canada (The Loomis Chaffee School/Arizona) 95 Tygee Hill DT 6-3 288 FR-RS New Orleans, La. (Edna Karr HS) 96 Jalen Lee DT 6-3 308 JR-TR Watson, La. (Live Oak HS/Florida) 97 Dylan Carpenter JACK 6-4 248 FR-HS St. Amant, La. (St. Amant HS)	91	JC Kwasny	DE	6-3	219	FR-HS	Madison, Miss. (Madison-Ridgeland Academy)
95 Tygee Hill DT 6-3 288 FR-RS New Orleans, La. (Edna Karr HS) 96 Jalen Lee DT 6-3 308 JR-TR Watson, La. (Live Oak HS/Florida) 97 Dylan Carpenter JACK 6-4 248 FR-HS St. Amant, La. (St. Amant HS)	93	Quency Wiggins				FR-RS	Napoleonville, La. (Madison Prep Academy)
96 Jalen Lee DT 6-3 308 JR-TR Watson, La. (Live Oak HS/Florida) 97 Dylan Carpenter JACK 6-4 248 FR-HS St. Amant, La. (St. Amant HS)	94	Paris Shand	DE				
97 Dylan Carpenter JACK 6-4 248 FR-HS St. Amant, La. (St. Amant HS)	95	Tygee Hill	DT		288	FR-RS	New Orleans, La. (Edna Karr HS)
	96	Jalen Lee	DT	6-3	308	JR-TR	Watson, La. (Live Oak HS/Florida)
00 B . III D							
	98	Preston Hickey	DT	6-1	300	FR-TR	Mandeville, La. (St. Paul's HS/Oklahoma State)
99 Jordan Jefferson DT 6-4 317 SR-TR Navarre, Fla. (Navarre HS/West Virginia)	99	Jordan Jefferson	DT	6-4	317	SR-TR	Navarre, Fla. (Navarre HS/West Virginia)

Alphabetical Roster

NO.	NAME	POS.
6 5	Paul Mubenga	OL
8	Malik Nabers	WR
87	Noah Nash	WR
33	Javen Nicholas	WR
13	Garrett Nussmeier	QB
15	Matt O'Dowd	QB
2	Ovie Oghoufo	JACK
12	Kyle Parker	WR
30	Greg Penn III	LB
4	Harold Perkins Jr.	LB
45	GiVanni Peterson	TE
88	Ka'Morreun Pimpton	TE
82	Khai Prean	WR
34	Damian Ramos	PK
52	Kobe Roberts	OL PK
34	Ryan Robinson Jr.	CB
44 15	Slade Roy	SNP S
	Sage Ryan	
14	Andre' Sam	S
6	Shelton Sampson Jr.	WR
94	Paris Shand	DE
39	Tyson Short	S
0	Maason Smith	DT
1	Omar Speights	LB
41	Welton Spottsville	S
26	Ashton Stamps	CB
76	Christian Stamps	OL
13	Bradyn Swinson	JACK
86	Mason Taylor	TE
11	Brian Thomas Jr.	WR
38	Peyton Todd	P
25	Javien Toviano	S
69	Charles Turner III	С
33	West Weeks	LB
40	Whit Weeks	LB
5	Laterrance Welch	CB
68	Fitzgerald West Jr.	DT
93	Quency Wiggins	DE
27	Josh Williams	RB
81	RJ Willis	WR
16	Quad Wilson	S
18	Mekhi Wingo	DT
17	Da'Shawn Womack	DE
48	Sloan Wright	LB
21	Ryan Yaites	S

Pronunciation Guide

	onunciation G	AIGE	
NO.	NAME	PRONUNCIATION	
44	Christian Braithwaite	brath-wait	
72	Garrett Dellinger	dell-in-ger	
31	Nathan Dibert	die-bert	
31	Everett Garard	guh-rard	
90	Jacobian Guillory	Juh-cō-bē-an	
95	Tygee Hill	tie-gee	
24	Landon Ibieta	eye-bee-et-uh	
55	Jake Ibieta	eye-bee-et-uh	
35	Sai'vion Jones	say-vee-ahn	
2	Kyren Lacy	kie-ren	
14	Matthew Langlois	lan-wah	
55	Kimo Makane'ole	key-moe mack-uh-nay-oh-lay	
52	Princeton Malbrue	mahl-brew	

NAME	PRONUNCIATION
Paul Mubenga	moo-bing-uh
Malik Nabers	muh-leek nay-bers
Garrett Nussmeier	nuss-my-er
Ovie Oghoufo	OH-vee uh-GO-fu
Ka'Morreun Pimpton	kuh-more-ee-un
Khai Prean	kie preen
Damian Ramos	RAH-mōs
Maason Smith	may-sun
Omar Speights	spates
Bradyn Swinson	bray-din
Mekhi Wingo	muh-kye
Da'Shawn Womack	duh-shawn
	Paul Mubenga Malik Nabers Garrett Nussmeier Ovie Oghoufo Ka'Morreun Pimpton Khai Prean Damian Ramos Maason Smith Omar Speights Bradyn Swinson Mekhi Wingo



Tyree Adams
Offensive Line
6-6 · 282 · Fr. · HS
Marrero, La. (St. Augustine)

A four-star offensive lineman from St. Augustine High School in New Orleans ... Ranked No. 14 at his position nationally and as Louisiana's No. 11 overall prospect in the On3 composite ... Listed at No. 7 nationally his position and No. 7 in the state by Rivals.com ... Position coach at St. Augustine was former LSU center Elliott Porter ... First team all-district 9-5A as a senior in 2022 ... Graduate of same high school that produced LSU greats Leonard Fournette and Tyrann Mathieu along with current Tiger coaches Cortez Hankton, Frank Wilson and Carter Sheridan.



24 Zy Alexander

Cornerback 6-2 · 188 · Jr.-Trf. Loreauville, La. (Loreauville HS/Southeastern Louisiana)

- · 2022 First Team All-Southland Conference
- · 2021 Second Team FCS All-America (Stats Perform)
- · 2021 Third Team FCS All-America (AP)
- · 2021 First Team All-Southland Conference
- · 2021 First Team All-Louisiana

Transfer from Southeastern Louisiana where he was a 3-year starter for the Lions ... Helped the Lions to back-to-back appearances in the FCS Playoffs in 2021 and 2022 ... Lions went 9-4 in both 2021 and 2022, falling in the second round of the FCS Playoffs each year ... Twice named first team All-Southland Conference ... Earned All-America honors in 2021 ... Appeared in 31 games at Southeastern, registering 97 tackles, 12 pass breakups and 9 interceptions ... Enrolled at LSU during the spring and took part in spring practice ... Majoring in sport administration.

JUNIOR SEASON (2023)

Logged three tackles at Mississippi State in starting corner role ... Started at cornerback vs. Grambling, recording a team-best six tackles with two PBUs ... Recorded his first careeer start in the season opener against Florida State and finished with seven tackles.

ZY ALEXANDERS' CAREER HIGHS

Tackles: 9 at Southern Illinois, 2020 (at Southeastern) Interceptions: 1, 9x (Last: vs. Idaho, 2022) (at Southeastern Passes Defended: 2, twice (Last: at McNeese, 2022) (at Southeastern)

ZY ALEXANDERS' CAREER STATS

G	UT	ΑT	TT	TFL	Sacks	PBU	QBH	INT	FF	FR
6	22	9	31	0	0	1	0	0	1	0
13	32	7	39	0	0	7	0	6-43	1	0
12	20	7	27	0	0	4	0	3-95	0	0
3	9	7	16	0	0	2	0	0	0	0
34	83	30	113	0	0	14	0	9-138	2	0
	6 13 12 3	6 22 13 32 12 20 3 9	6 22 9 13 32 7 12 20 7 3 9 7	6 22 9 31 13 32 7 39 12 20 7 27 3 9 7 16	6 22 9 31 0 13 32 7 39 0 12 20 7 27 0 3 9 7 16 0	6 22 9 31 0 0 13 32 7 39 0 0 12 20 7 27 0 0 3 9 7 16 0 0	6 22 9 31 0 0 1 13 32 7 39 0 0 7 12 20 7 27 0 0 4 3 9 7 16 0 0 2	6 22 9 31 0 0 1 0 13 32 7 39 0 0 7 0 12 20 7 27 0 0 4 0 3 9 7 16 0 0 2 0	6 22 9 31 0 0 1 0 0 0 1 1 0 0 13 32 7 39 0 0 7 0 6-43 12 20 7 27 0 0 4 0 3-95 3 9 7 16 0 0 2 0 0	6 22 9 31 0 0 1 0 0 1 13 32 7 39 0 0 7 0 6-43 1 12 20 7 27 0 0 4 0 3-95 0 3 9 7 16 0 0 2 0 0



Jordan Allen
Defensive Back
5-11 · 195 · Fr./RS
Lafayette, La. (Lafayette Christian Academy)

Talented defensive back who was part of Brian Kelly's first signing class at LSU ... Redshirted as a true freshman in 2022 after appearing in 4 games ... Can play a variety of positions on the field, but should be a contributor in the secondary for the Tigers in 2023 ... Majoring in sport administration.

TRUE FRESHMAN SEASON (2022)

Appeared in 4 games, seeing action in both the secondary and special teams ... Played against Southern, Mississippi State, New Mexico, and Purdue in the Citrus Bowl ... Recorded 2 tackles – $1\,\text{vs.}$

HIGH SCHOOL

Standout defensive back at Lafayette Christian Academy ... Ranked as a three-star cornerback by ESPN, Rivals and 247Sports ... Helped LCA to a 10-1 record and a Division III state championship in 2020 where the Knights defeated St. Charles, 12-7 ... Team advanced to Division III state title game in 2021 ... Ranked No. 20 overall prospect from the state of Louisiana by 247Sports ... Coached by former LSU standout linebacker Trev Faulk.

JORDAN ALLEN'S CAREER HIGHS

Tackles: 1, 2x (Last: vs. Purdue, 2023 Citrus Bowl; First: vs. Southern)
Tackles for Loss: 0
Sacks: 0
Interceptions: 0

JORDAN ALLEN'S CAREER DEFENSIVE STATS

YEAR	G-GS	UT	ΑT	TT	TFL	Sacks	PBU	QBH	INT	FF	FR
2022	4-0	2	0	2	0-0	0-0	0	0	0	0	0
Totals	4-0	2	0	2	0-0	0-0	0	0	0	0	0



Aaron Anderson Wide Receiver/Return Specialist 5-8 · 180 · Fr.-Trf. New Orleans, La. (Edna Karr HS/Alabama)

One of the nation's top prep wide receivers for the Class of 2022 ... Native of New Orleans and prepped at Edna Karr High School ... Spent one season at Alabama and redshirted after appearing in one game for the Crimson Tide in 2022 ... Officially transferred to LSU in December of 2022 ... Took part in spring practice ... Tremendous speed and change-of-direction ability ... Will help LSU in the return game ... Majoring in sports administration.

SOPHOMORE SEASON (2023)

Started at wide receiver at Mississippi State and caught one pass for -1 yard ... Caught four passes for 13 yards in Week 2 vs. Grambling ... Started in the season opener against Florida State at receiver and kick returner; recorded the first reception of his collegiate career for 7 yards and added 3 kick returns for 39 yards.

AARON ANDERSON'S CAREER STATS

YEAR	G-GS	REC.	YDS.	TD	LG
2022 (Alabama)	1-0	0	0	0	0
2023 (LSU)	3-2	6	19	0	14
Total	4-2	6	19	0	14



Bo Bordelon
Offensive Line
6-6 · 295 · Fr./RS
Raceland, La. (Newman High School)

· 2022 First-Year SEC Academic Honor Roll

Talented offensive lineman who is a second-generation Tiger ... Following in the footsteps of his dad Ben Bordelon, who was a standout offensive lineman for the Tigers in the 1990s ... Versatile player who can lineup at any position on the offensive line ... He called signing with LSU as a "dream come true" ... Redshirted as a true freshman in 2022 after appearing in 3 games ... Played a total of 15 snaps as a true freshman ... Took part in LSU's Study Abroad program in May of 2023 when he joined 10 of his teammates on a 10-day trip to Senegal ... Named to the First-Year SEC Academic Honor Roll ... Majoring in management.

REDSHIRT FRESHMAN SEASON (2023)

Played as a back-up tackle in Week 2 vs. Grambling.

TRUE FRESHMAN SEASON (2022)

Redshirted as a true freshman ... Appeared in 3 games – Southern, New Mexico and Purdue in the Citrus Bowl ... Logged a total of 15 snaps ... Played season-high 8 snaps vs. Southern in his LSU debut ... Played 3 offensive snaps vs. New Mexico and 4 vs. Purdue.

HIGH SCHOOL

One of the top offensive linemen in the state of Louisiana for the Class of 2022 ... Played final two seasons at Newman in New Orleans after transferring from E.D. White ... Helped Newman to back-to-back appearances in the Louisiana Division III state semifinals in 2020 and 2021 ... Team posted a 9-1 mark in 2020 ... Rated a four-star prospect by ESPN and Rivals and three-stars by 247sports... No. 27 prospect state-wide and No. 45 in the nation by 247sports... Named to the 2022 Under Armour All-America game roster... Father, Ben Bordelon, was an All-SEC lineman for the Tigers in the 1990s and played professionally for the San Diego Chargers.

LSU



Tre Bradford 6-0 · 190 · So./1L **Dallas, Tx. (Lancaster High School)**

Returned the LSU football team in the summer of 2023 after a two-year absence ... Originally signed with the Tigers as part of the class of 2020 ... He played in 5 games in 2020 and then saw action in 1 contest in 2021 before withdrawing from school following the season ... Spent the summer of 2022 on the roster at Oklahoma before returning to school at LSU.

SOPHOMORE SEASON (2023)

Opened season as the starter at running back against Florida State ... Hauled in a 55-yard pass from Jayden Daniels on a wheel route on LSU's first play from scrimmage against Florida State ... Rushed 4 times for 1 yard vs. the Seminoles ... Scored first rushing TD of LSU career late in first quarter against Seminoles on a 1-yard run, tying the game at 7-7.

Tre Bradford's Career Highs

Rushing attempts: 9 vs. Ole Miss, 2020 Rushing yards: 53 vs. Ole Miss, 2020 Rushing TDs: 1 vs. Florida State, 2023

Long rush: 12 vs. Ole Miss, 2023

Receptions: 1, 2x (Last: vs. Florida State, 2023; First: at Florida, 2020)

Receiving Yards: 55 vs. Florida State, 2023 Receiving TDs: 1 at Florida, 2020 Long reception: 55 vs. Florida State, 2023

TRE BRADFORD'S CAREER RUSHING STATISTICS

YEAR	G-GS	No.	Yards	TD	Long
2020	5-1	10	58	0	12
2021	1-0	2	11	0	6
2022		DI	NP –		
2023	1-1	4	1	0	4
Totals	7-2	16	70	0	12

TRE BRADFORD'S CAREER RECEIVING STATISTICS

Year	No.	Yards	TD	Lon
2020	3	13	1	12
2021	0	0	0	0
2022		DNP -		
2023	1	55	0	55
TOTAL	4	68	1	55



Jay Bramblett 6-2 · 202 · Sr./1L Tuscaloosa, Ala. (Hillcrest High School/ Notre Dame)

- · 2023 Second Team CSC Academic All-America
- · 2023 Hampshire Honor Society (National Football Foundation)

One of the nation's top punters entering the 2023 seasons \dots Will play his fifth season of college football in 2023 ... Transferred to LSU from Notre Dame for the 2022 season after serving as the punter for the Irish for 3 years ... Entered final season of college football with a 42.2 career average on 213 punts ... 67 of his punts were downed inside the 20-yard line, including 18 last year at LSU ... His 44.51 average last year with the Tigers ranks No. 7 on LSU's single-season Top 10 list ... Earned second team Academic All-America honors in 2022 ... Also serves as LSU's holder on placekicks ... At Notre Dame, averaged 41.6 yards on 164 punts in his 3 seasons with the Irish ... Native of Tuscaloosa, Alabama ... Punted and played quarterback at Hillcrest High School ... Received his undergraduate degree from Notre Dame and is pursuing a Master's degree at LSU in leadership and human resource development ... Has 43 career punts of 50 yards or longer with a long of 72 yards against Wisconsin in 2021

FIFTH-YEAR SENIOR SEASON (2023 at LSU)

Recorded two punts for a 38.5 yard average at Mississippi State ... Punted three times in the season opener against Florida State with two being downed inside the 20, including one on the 1-yard line ... Averaged 45.0 yards with a long kick of 65 yards.

JAY BRAMBLETT'S CAREER HIGHS

Punts: 10 at Michigan, 2019 (at Notre Dame) Punting Yards: 423 at Michigan, 2019 (at Notre Dame) Average: 54.0 vs. Tennessee, 2022 (at LSU) Longest Punt: 72 vs. Wisconsin, 2021 (at Notre Dame) Punts Inside 20: 4. 3x (Last: vs Auburn, 2022) (at LSU)

JAY BRAMBLETT'S CAREER PUNTING STATISTICS

G	No.	Yds.	Avg.	LG	TB	FC	120	50+
13	63	2,485	39.4	61	2	24	18	5
12	43	1,839	42.8	59	1	15	12	10
13	58	2,502	43.1	72	3	22	19	13
14	49	2,181	44.5	66	4	17	18	15
2	5	212	42.4	65	0	2	2	1
38	164	6,826	41.6	72	6	61	49	28
16	54	2,393	44.3	66	4	19	20	16
54	218	9,219	42.3	72	10	80	69	44
	13 12 13 14 2 38 16	13 63 12 43 13 58 14 49 2 5 38 164 16 54	13 63 2,485 12 43 1,839 13 58 2,502 14 49 2,181 2 5 212 38 164 6,826 16 54 2,393	13 63 2,485 39.4 12 43 1,839 42.8 13 58 2,502 43.1 14 49 2,181 44.5 2 5 212 42.4 38 164 6,826 41.6 16 54 2,393 44.3	13 63 2,485 39.4 61 12 43 1,839 42.8 59 13 58 2,502 43.1 72 14 49 2,181 44.5 66 2 5 212 42.4 65 38 164 6,826 41.6 72 16 54 2,393 44.3 66	13 63 2,485 39.4 61 2 12 43 1,839 42.8 59 1 13 58 2,502 43.1 72 3 14 49 2,181 44.5 66 4 2 5 212 42.4 65 0 38 164 6,826 41.6 72 6 16 54 2,393 44.3 66 4	13 63 2,485 39.4 61 2 24 12 43 1,839 42.8 59 1 15 13 58 2,502 43.1 72 3 22 14 49 2,181 44.5 66 4 17 2 5 212 42.4 65 0 2 38 164 6,826 41.6 72 6 61 16 54 2,393 44.3 66 4 19	13 63 2,485 39.4 61 2 24 18 12 43 1,839 42.8 59 1 15 12 13 58 2,502 43.1 72 3 22 19 14 49 2,181 44.5 66 4 17 18 2 5 212 42.4 65 0 2 2 38 164 6,826 41.6 72 6 61 49 16 54 2,393 44.3 66 4 19 20



Christian Brathwaite

6-1 · 213 · Fr. · HS Cypress, Texas (Cypress Ranch)

HIGH SCHOOL

Versatile linebacker from Cypress Ranch High School ... Rated with 4-stars from ESPN.com and 247Sports ... Ranked as the No. 10 player at his position nationally by ESPN.com and No. 20 by Rivals. com ... Logged 104 tackles, 12 tackles for loss and 9 sacks as a senior in 2022 ... Blocked a kick on special teams to go along with an interception and a pair of forced fumbles ... Junior season was slowed due to injuries ... Had 38 tackles and 2 tackles for loss as a sophomore in 2020.



Greg Brooks Jr. **Defensive Back** 5-10 · 187 · Sr./1L Harvey, La. (West Jefferson High School/Arkansas)

All-around outstanding player in the secondary who made an immediate impact in his first year at LSU in 2022 ... Has the ability to make plays all over the field ... Equally as effective defending the pass or the run \dots Transferred to LSU after starting for three years in the defensive backfield at Arkansas from 2019-21 ... Native of Harvey, La., and prepped at West Jefferson High School ... Started 13 of 14 games in his first year with the Tigers and entered his final season of college ball with 48 appearances and 44 starts ... Started 31 of the games he appeared in at Arkansas ... Prior to LSU, racked up 112 tackles, 5.5 tackles for loss, broke up 12 passes and hauled in 4 interceptions ... Helped turn around an Arkansas program that didn't win a conference game in 2019 to winning nine games, including a victory over Penn State in the Outback Bowl in 2021 ... Entered 2023 with career totals of 178 tackles, 8.5 tackles for loss, 15 pass breakups and 6 interceptions ... Majoring in sports administration.

SENIOR SEASON (2023)

Posted four tackles in Week 2 vs. Grambling .. Started in the season opener against Florida State; recorded four tackles and broke up two passes.

HIGH SCHOOL

Four-star prospect by Rivals and ESPN at West Jefferson High School ... Rated as the No. 35 cornerback in the nation and 18th overall in the state of Louisiana by ESPN ... Four-year varsity letterwinner at West Jefferson High School in Harvey, Louisiana ... Racked up 55 tackles and five interceptions as a junior in 2017 for the Buccaneers ... Father Greg Brooks Sr. played collegiate football as a defensive back for one year at Michigan and three seasons at Southern Miss before being drafted in the sixth round of the 2004 NFL Draft by the Cincinnati Bengals.

GREG BROOKS JR. CAREER HIGHS

Tackles: 10 vs. Tennessee, 2022 (at LSU) Tackles for loss: 1.5 vs. Ole Miss, 2020 (at Arkansas) Sacks: 1 vs. New Mexico, 2022 (at LSU) Interceptions: 1, 6x (Last: 1 vs. Purdue, 2023 Citrus Bowl) (at LSU)

CDEC BOOOKS ID CADEED STATISTICS

01120 2110 0110	J UA.				-						
YEAR	G-GS	UT	ΑT	TT	TFL	Sacks	PBU	QBH	INT	FF	FR
2019 (Arkansas)	12-12	13	12	25	0	0	4	0	1	0	0
2020 (Arkansas)	9-8	22	17	39	3	0	3	0	2	0	0
2021 (Arkansas)	13-11	23	25	48	2.5	0	5	0	1	0	0
2022 (LSU)	14-13	34	32	66	3.0-11	1-3	3	0	2-30	1	0
2023 (LSU)	2-1	1	7	8	0.5-1	0	2	1	0	0	0
Arkansas Totals	34-31	58	54	112	5.5	0	12	0	4	0	0
LSU Totals	16-14	35	39	74	3.5-12	1-3	5	1	2-30	1	0
College Totals	50-45	93	93	186	9.0	1	17	1	6	1	0



Jalen Brown
Wide Receiver
6-1 · 173 · Fr. · HS
Miami, Fla. (Gulliver Prep)

Graduated early from high school and enrolled at LSU in January ... Took part in spring practice ... Majoring in sports administration.

HIGH SCHOOL

One of the nation's top receiver prospects for the Class of 2023 ... A consensus 4-star receiver who is ranked as high as No. 11 nationally at his position by ESPN.com ... In On3 composite rankings, rated No. 62 overall nationally and the No. 15 wide receiver ... In 6 games in 2022, caught 22 passes for 401 yards and 3 TDs ... Hauled in 111 passes during his prep career for 2,396 yards and 25 TDs ... Named to MaxPreps Junior All-American second-team offense... Also was a Miami Herald All-Dade 5A-IND selection... Team went 11-2 and made Florida's 4A State playoffs in 2021 after advancing to the semifinals in 2020 ... Also runs track... Regional champion in the 100-meter dash as a sophomore... A state qualifier in the 200-meter dash who has been clocked at 20.98.



Major Burns
Safety
6-2 · 190 · Jr. · 2L

Baton Rouge, La. (Madison Prep/University of Georgia)

Veteran team leader who is in his third season with the Tigers ... Played true freshman season at Georgia in 2020 ... Very vocal player who plays with tremendous confidence ... Makes others around him better with his play and leadership ... Flies to the football and is a ball hawk in the secondary ... Tenacious hitter ... Missed time due to injuries in both 2021 and 2022 ... Started first 5 games of the 2021 season before suffering a foot injury that sidelined him for remainder of year ... Started first 3 games in 2022 before an injury sidelined him for 5 games ... entering the 2023 season, he had appeared in 20 games (14 at LSU, 6 at Georgia) with 10 starts, all coming at LSU ... entering 2023, he had posted 68 career tackles, 3.5 tackles for loss and an interception ... Majoring in sport administration.

JUNIOR SEASON (2023)

Posted two tackles, including 1.0 sack for -3 yards, at Mississippi State ... Recorded five tackles in Week 2 vs. Grambling ... Started in the seaosn opener against Florida State and recorded a team-high 8 tackles.

MAJOR BURNS' CAREER HIGHS

Tackles: 9 vs. Mississippi State, 2021 Tackles for loss: 2 vs. Florida State, 2022 Sacks: 1.0 at Mississippi State, 2023 Interceptions: 1 vs. Central Michigan, 2021

MAJOR BURNS' CAREER STATISTICS

YEAR	G-GS	UT	ΑT	TT	TFL	Sacks	PBU	QBH	INT	FF	FR
2020 (Georgia)	6-0	3	2	5	0-0	0-0	0	0	0	0	0
2021 (LSU)	5-5	16	9	25	0-0	0-0	2	0	1-18	0	0
2022 (LSU)	9-5	22	16	38	3.5-6	0-0	3	1	0	0	0
2023 (LSU)	3-3	4	11	15	1.0-3	1.0-3	0	1	0	0	0
Georgia Totals	6-0	3	2	5	0-0	0-0	0	0	0	0	0
LSU Totals	17-13	42	36	78	4.5-9	1.0-3	3	2	1-18	0	0
Colleges Totals	23-13	45	38	83	4.5-9	1.0-3	3	2	1-18	0	0



Noah Cain
Running Back
5-10 · 220 · Sr./1L
Baton Rouge, La. (IMG Academy/Penn State)

- · Penn State graduate (Communications May, 2022)
- · 2021 Academic All-Big Ten
- · 2020 Academic All-Big Ten

Enters second year on LSU roster after transferring from Penn State ... Spent three years at Penn State before joining the Tigers for the 2022 season ... Made an immediate impact in debut season with the Tigers ... Key component in LSU's running game ... Powerful runner who also helps in both pass protection and catching the football out of the backfield ... Led all LSU running backs in touchdowns with 10 and finished third on the team in rushing yards with 409 ... Caught 9 passes for 76 yards ... In college career, has appeared in 38 games (24 at Penn State, 14 at LSU) with 11 starts (8 at Penn State, 3 at LSU) ... Has 1,199 career rushing yards and 22 rushing TDs (790 and 12 TDs at Penn State, 409 yards and 10 TDs at LSU) ... Two-time member of the Academic All-Big Ten team (2020 and 2021) ... Native of Baton Rouge ... Family was forced to relocate after Hurricane Katrina in 2005 ... Moved to Denton, Texas Prepped at Guyer High School in Texas before transferring to IMG Academy for his final two years of high school ... Graduated from Penn State in May of 2022 with a degree in communications ... Pursuing a master's degree at LSU ... Joined 10 of his teammates for LSU's Study Abroad trip in May of 2023 ... The group spent 10 days in Africa.

SENIOR SEASON (2023)

Rushed three times for 15 yards at Mississippi State ... Carried seven times for 33 yards vs. Grambling, scoring on a one-yard plunge ... Rushed for a touchdown in the season opener against Florida State ... Dating back to last season, he has a combined 8 rushing touchdowns in LSU's last 6 games.

NOAH CAIN'S CAREER RUSHING HIGHS

Rush attempts: 22 at lowa, 2019 (Penn State) Rushing yards: 105 vs. Purdue, 2019 (Penn State) Rushing TDs: 3 vs. Texas &AM, 2022 (LSU) Longest Rush: 49 vs. New Mexico, 2022 (LSU)

NOAH CAIN'S CAREER RECEIVING HIGHS

Receptions: 5 at Wisconsin, 2021 (Penn State) Receiving yards: 31 vs. Tennessee, 2022 (LSU) Touchdowns: 0

Long reception: 27 vs. Tennessee, 2022 (LSU)

NOAH CAIN'S CAREER RUSHING STATISTICS

YEAR	G-GS	Att.	Yards	TD	Long
2019 (Penn State)	10-1	84	443	8	27
2020 (Penn State)	1-1	3	13	0	7
2021 (Penn State)	13-6	106	350	4	34
2022 (LSU)	14-3	76	409	10	49 (TD)
2023 (LSU)	3-0	14	52	2	15
Penn State Totals	24-8	193	806	12	34
LSU Totals	17-3	90	461	12	49 (TD)
TOTAL	41-11	283	1,267	24	49 (TD)

NOAH CAIN'S CAREER RECEIVING STATISTICS

NOAH CAIN 3 CA	ANEE	n nev	EI A IIA	91	AIIƏI
YEAR	G	Att.	Yards	TD	Long
2019	10	7	52	0	20
2020	1	0	0	0	0
2021	13	17	102	0	16
2022	14	9	76	0	27
Penn State Totals	24	24	154	0	20
LSU Totals	14	9	76	0	27
TOTAL	38	33	230	0	27

LSU



Will Campbell 6-6 · 325 · So./1L Monroe, La. (Neville High School)

- 2022 Freshman All-America (Football Writers Association of America)
- · 2022 True Freshman All-America (ESPN)
- · 2022 First Team Freshman All-America (College Football News)
- · 2022 Second Team All-SEC (Coaches)
- · 2022 Freshman All-SEC (Coaches)
- · 2022 SEC Offensive Lineman of the Week vs. Florida
- · 2022 LSU Offensive Lineman of the Year

Had as an impressive true freshman season as any player in LSU history ... Made an immediate impact when he joined the Tigers in January of 2022 as an early enrollee ... Took only a few spring practices before emerging as a player who couldn't be kept out of the lineup ... Joined right tackle Emery Jones and tight end Mason Taylor as 3 true freshman starters on offense for the Tigers in 2022 - the first time in school history an offensive lineup has featured 3 true freshmen as primary starters ... Named Freshman All-America by the Football Writers Association of America and College Football News and True Freshman All-America by ESPN ... Named second team All-SEC as well as being a member of the Freshman All-SEC Team ... Played every offensive snap in the 8 games he played against SEC opponents ... A true leader in every aspect ... Hard worker who never takes a play off, in game or in practice ... Brings toughness, a true understanding of the game, and size and strength to the field necessary to be a dominant offensive lineman in the SEC ... Excels in every facet of offensive line play ... Has quick feet, good hands and displays outstanding technique ... Still improving and used the spring of 2023 to continue his development under the guidance of offensive line coach Brad Davis ... Entered the 2023 season with 13 appearances, all starts, and 882 offensive snaps to his credit ... His dad, Brian, played college football at East Texas State University (now Texas A&M-Commerce) ... Majoring in sport administration

SOPHOMORE SEASON (2023)


Starting left tackle for the Tigers in Weeks 1-3 vs. Florida State, Grambling and Mississippi State.



Dylan Carpenter 6-4 · 234 · Fr. · HS

HIGH SCHOOL

A consensus 3-star edge rusher from St. Amant High School ... Versatile defender who played linebacker, defensive end and edge rusher in high school ... Listed with 4-stars by On3 and ranked No. 31 at his position nationally ... Ranked No. 44 nationally at his position and No. 21 in the state of Louisiana by 247Sports ... Selected to the 2022 5A/4A All-Metro Football team for Baton Rouge following senior season ... First team All-District 5-5A in 2022 ... District 5-5A defensive most valuable player and Ascension Parish Defensive MVP in 2021 ... As a junior, recorded 29 QB hurries, 17 tackles for loss and



DJ Chester Offensive Line 6-4 · 315 · Fr. · HS Conyers, Ga. (Eagle's Landing Christian Academy)

TRUE FRESHMAN SEASON (2023)

Made LSU debut as the back-up center in Week 2 vs. Grambling.



Duce Chestnut 6-0 · 198 · Jr. · Trf.

Camden, N.J. (Camden High School/Syracuse)

Joined the Tigers in the spring of 2023, transferring from Syracuse where he was a 2-year starter for the Orange ... Freshman All-America in 2021 as well as being runner-up for ACC Defensive Rookie of the Year ... 2-time All-ACC selection ... Started 24 games for the Orange with 83 tackles, 4 interceptions, 3.0 tackles for loss and 13 pass breakups ... Returned an interception 28 yards for a touchdown in win over Wagner in 2022 ... Name is Darian Chestnut, goes by "Duce" ... Majoring in sociology.

JUNIOR SEASON (2023 at LSU)

Recorded 4 tackles and an interception in his LSU debut against Florida State in the season opener.

DUCE CHESTNUT'S CAREER HIGHS

Tackles: 8 vs. Ohio, 2021 Tackles for loss: 1.0 vs. Boston College, 2021

Interceptions: 1, 5x (Last: vs. Florida State, 2023)

DUCE C	HESINU	11'5 C	AKEE	:K 5 I	AIISIICS						
YEAR	G-GS	UT	ΑT	TT	TFL	Sacks	PBU	QBH	INT	FF	FR
2021 (SU)	12-12	32	11	43	1.5-11	0-0	11	0	3-28	0	0
2022 (SU)	12-12	27	13	40	1.5-2	0-0	2	0	1-28	0	0
2023 (LSU	J) 3-0	4	0	4	1-4	0-0	0	0	1-2	0	0
Total	27-24	63	24	87	4 0-17	0-0	13	0	5-58	Λ	Λ



Gregory Clayton, Jr. Wide Receiver/Return Specialist 5-11 · 190 · Sr. · 1L Lutcher, La. (Lutcher High School/UT-San Antonio)

Enters second year at LSU after transferring from Texas-San Antonio prior to the 2022 season ... Emerged as LSU's punt return specialist in week 2 and held that position for the remainder of the season ... Appeared in 12 games in 2022, returning 11 punts for 51 yards ... Also played on kickoff return for the Tigers ... Played in 3 career games at UTSA ... Standout prep career at Lutcher High School ... Played junior college ball at Navarro College (2018) and Trinity Valley Community College (2019) ... Majoring in general business

FIFTH-YEAR SENIOR SEASON (2023 at LSU)

Logged one punt return for 13 yards at Mississippi State \dots Returned one punt for 22 yards and one kickoff for 14 yards in Week 2 vs. Grambling.

GREGORY CLAYTON'S CAREER HIGHS

Punt Returns: 3 vs. UAB, 2022 Punt Return Yards: 22 vs. Grambling, 2023 Long Punt Return: 22 vs. Grambling, 2023

GREGORY CLAYTON'S SPECIAL TEAMS STATISTICS

YEAR	G-GS	Punt Returns	Yards	TD	Long
2020 UTSA	3-0	0	0	0	0
2022 LSU	12-0	11	51	0	20
2023 LSU	3-0	2	35	0	22
College Totals	18-0	13	86	0	22



Rickie Collins 6-2 · 195 · Fr. · HS Baton Rouge, La. (Woodlawn)

Dual threat quarterback who enrolled at LSU in January ... Participated in spring drills with the Tigers ... Rushed for 19 yards and completed 3-of-7 passes for 25 yards in LSU's spring game ... Took advantage of being an early enrollee by learning the playbook and studying under veteran quarterbacks Jayden Daniels and Garrett Nussmeier ... Majoring in mass communications.

TRUE FRESHMAN SEASON (2023)

Made LSU debut in Week 2 vs. Grambling, completing 2-of-2 passes for three yards and rushing three times for 19 yards



Jayden Daniels
Quarterback 6-4 · 205 · Sr. · 1L

San Bernadino, Calif. (Cajon HS/Arizona State)

- · 2022 SEC Offensive Player of the Week vs. Alabama
- · 2022 SEC Offensive Player of the Week vs. Ole Miss
- · 2022 Charles McClendon MVP Award Offense
- · 2022 Davey O'Brien Award Semifinalist
- · 2019 Sun Bowl MVP (at Arizona State)

One of the nation's top quarterbacks and listed as the No. 1 quarterback in the SEC entering the 2023 season by several publications ... Has entered his fifth season as a starting collegiate quarterback – three at Arizona State and twp at LSU ... Tremendous all-around quarterback who can make plays with his arm and feet ... Outstanding at extending the play ... Can make all the throws necessary to win in the SEC ... Much more than just a running quarterback, used the spring to better develop his downfield passing ... Has used the offseason to get bigger and stronger, added nearly 20 pounds of good weight ... Confident player who has a command of the huddle and the offense ... Brings an authority element to the playing field ... Brian Kelly says Daniels has the "CLAP" effect on the offense - clear, loud, as an order, with pauses ... Team leader who makes everyone around him better ... Coming off a historic season for LSU quarterbacks as he set school records for rushing yards by a QB (885) and rushing TDs by a QB (11) ... He also became LSU's record holder for rushing and passing TDs in the same game, doing it six times - breaking Joe Burrow's previous mark of five ... Led all quarterbacks nationally in rushing yards with 885 and was one of only two QBs to rush for 800 yards and pass for 2,500 yards – along with John Rhys Plumlee of UCF ... Has led teams to three bowl appearances ... Passed for more than 6,000 yards and 32 touchdowns in 29 games with the Sun Devils and entered 2023 season at LSU with 8,938 career passing yards and 2,173 rushing yards ... Entered 2023 with 73 touchdowns during his career (49 passing and 24 rushing) ... Entered the 2023 season with 5 career 100-yard rushing games (3 at LSU, 2 at Arizona State) and seven 300-yard passing games (5 at Arizona State, 2 at LSU) ... He has rushed and passed for a touchdown 16 times (7 at LSU, 9 at Arizona State) ... Has a 30-16 mark as a starting quarterback, which includes a 12-5 record at LSU and 18-11 at Arizona State ... Graduated from Arizona State ... Pursuing a master's degree in liberal arts.

FIFTH-YEAR SENIOR SEASON (2023)

Completed 30-of-34 passes for 361 yards and two touchdowns at Mississippi State; also rushed 15 times for 64 yards and two touchdowns ... completed his first 13 passes of the MSU game and recorded his ninth career 300-yard passing outing ... Fired a career-best five touchdown passes to lead Tigers to Week 2 win over Grambling, completing 18 of 24 passes for 269 yards ... Became the fourth Tiger to throw for at least five TDs in a single game, joining Zach Mettenberger (1x in 2013), Joe Burrow (6x in 2019) and Max Johnson (1x in 2021) as LSU quarterbacks to accomplish the feat ... Daniels passed for 347 yards and touchdown while rushing for 64 yards in season opener against Florida State... The 411 total yards of offense was his LSU best ... Surpassed 3,000 yards in his LSU career and 9,000 yards for his collegiate career ... His 347 passing yards was the most by an LSU player in a season opener.

JAYDEN DANIELS' 100-yard rushing games

125 vs. UNLV, Sept. 11, 2021 (Arizona State) 121 vs. Ole Miss, Oct. 22 (LSU) 114 vs. Florida State, Sept. 4, 2022 (LSU) 111 vs. UAB, Nov. 19, 2022 (LSU) 111 vs. Southern Cal, Nov. 7, 2020 (Arizona State)

JAYDEN DANIELS' 300-YARD PASSING GAMES

408 vs. Oregon, Nov. 23, 2019 (Arizona State) 363 vs. Washington State, Oct. 12, 2019 (Arizona State) 361 at Mississippi State, Sept. 16, 2023 (LSU) 349 at Florida, Oct. 15, 2022 (LSU) 347 vs. Florida State, Sept. 3, 2023 (LSU) 345 vs. Colorado, Sept. 21, 2019 (Arizona State) 334 at Oregon State, Nov. 16, 2019 (Arizona State) 304 vs. Sacramento State, Sept. 6, 2019 (Arizona State) 300 vs. Tennessee, Oct. 8, 2022 (LSU)

JAYDEN DANIELS' 200-YARD PASSING GAMES/100-YARD RUSHING GAMES

Sept. 4, 2022 vs. Florida State (209 passing, 114 rushing) Oct. 22, 2022 vs. Ole Miss (248 passing, 121 rushing) Nov. 19, 2022 vs. UAB (297 passing, 111 rushing)

JAYDEN DANIELS' GAMES WITH RUSHING AND PASSING TD

Sept. 16, 2023 at Mississippi State (2 pass, 2 rush) Sept. 10, 2022 vs. Southern (1 rush, 3 pass) Sept. 17, 2022 vs. Mississippi State (1 rush, 1 pass) Oct. 15, 2022 at Florida (3 rush, 3 pass) Oct. 22, 2022 vs. Ole Miss (3 rush, 2 pass) Nov. 5, 2022 vs. Alabama (1 rush, 2 pass) Nov. 19, 2022 vs. UAB (1 rush, 1 pass) Oct. 16, 2021 at Utah (1 rush, 2 pass) Nov. 11, 2021 at Washington (1 rush, 1 pass) Nov. 27, 2021 vs. Arizona (1 rush, 2 pass) Dec. 5, 2020 vs. UCLA, (1 rush, 1 pass) Dec. 11, 2020 at Arizona (1 rush, 2 pass) Dec. 19, 2020 at Oregon State (2 rush, 1 pass) Aug. 29, 2019 vs. Kent State (1 rush, 2 pass) Oct. 12, 2019 vs. Washington State (1 rush, 3 pass) Oct. 26, 2019 at UCLA (1 rush, 3 pass)

JAYDEN DANIELS' LSU ACCOMPLISHMENTS OF NOTE

- One of four QBs in LSU history to throw at least five TDs in a game (vs. Grambling, 2023)
- Single-season record holder for rushing yards by a quarterback (885 in 2022)
- · Single-season record holder for rushing TDs by a quarterback (11 in 2022)
- · First player to rush for 3 TDs and pass for 3 TDs in a game decided in regulation (at Florida, 2022)
- · First player to rush for 100 yards and pass for 200 yards in a game decided in regulation (vs. Florida
- Became only player in school history to rush for 100 yards and pass for 200 yards in a game in same season when he did it a second time vs. Ole Miss (121 rush, 247 pass)
- · Did it a third time vs. UAB with 111 rushing yards and 297 passing yards
- · First quarterback to lead LSU to wins at Auburn and at Florida in same season (2022)
- First quarterback to rush for a TD and pass for a TD in same game six times (2022) 32 completions vs. Tennessee in 2022 ties for No. 3 in single-game LSU history
- · 28 TDs accounted for in 2022 ties for No. 4 in single-season LSU history
- · 3,798 yards of total offense (885 rushing, 2,913 passing) in 2022 ranks No. 2 in single-season LSU
- Led all QBs nationally in rushing yards in 2022 with 885 yards
- · One of only 2 QBs nationally with 800-plus rushing yards and 2,500-plus passing yards in 2022

JAYDEN DANIELS' CAREER PASSING HIGHS

Pass attempts: 45 vs. Tennessee, 2022 (at LSU) Pass completions: 32 vs. Tennessee, 2022 (at LSU) Pass yards: 408 vs. Oregon, 2019 (at Arizona State) Pass TDs: 5 vs. Grambling State, 2023 (at LSU) Had intercepted: 2, 4x (Last: vs. Arizona, 2021; First: vs. UNLV, 2021) Long pass: 86 vs. Washington State, 2019 (at Arizona State)

JAYDEN DANIELS' CAREER RUSHING HIGHS

Rush attempts: 23 vs. Ole Miss, 2022 (at LSU) Rush yards: 125 vs. UNLV, 2021 (at Arizona State)

Rush TDs: 3, 4x (Last: vs. Ole Miss, 2022; First: at Florida, 2022) (at LSU) Long rush: 53 at Oregon State, 2020 (at Arizona State)

JAYDEN DANIELS' CAREER STATISTICS

PASSING								
YEAR	G-GS	COM	Р	ATT	INT	YDS	TD	LONG
2019 (Arizona State)	12-12	205		338	2	2,943	17	86 (TD)
2020 (Arizona State)	4-4	49		84	1	701	5	74
2021 (Arizona State)	13-13	197		301	10	2,381	10	65
2022 (LSU)	14-14	266		388	3	2,913	17	54 (TD)
2023 (LSU)	3-3	70		95	1	977	8	75 (TD)
Arizona State Totals	29-29	451		723	13	6,025	32	86 (TD)
LSU Totals	17-17	336		483	4	3,890	25	75 (TD)
College Totals	46-46	787		1,202	17	9,915	57	86 (TD)
RUSHING								
YEAR	ATT	YDS	TD	LON	1G			
2019 (Arizona State)	125	355	3	27				
2020 (Arizona State)	33	223	4	53				
2021 (Arizona State)	138	710	6	51				
2022 (LSU)	186	885	11	37				
2023 (LSU)	35	137	2	40				
Arizona State Totals	296	1,288	13	53				
I SII Totale	221	1 041	12	40				

2,366 26



College Totals

Garrett Dellinger Offensive Line 6-5 · 320 · Jr. · 2L Clarkston, Mich. (Clarkston HS)

One of the most versatile offensive linemen on the LSU roster ... Can practically play any position on the line if needed ... Dominant offensive lineman who excels in both the running game and pass protection ... Opened the 2022 season as LSU's starting center ... Shifted to left guard the following week vs. Southern ... Made an immediate impact in 2021 after graduating high school early and enrolling at LSU during the spring ... Participated in spring practice and used that time to get acclimated to the college game ... Started 4 games as a true freshman (3 at LT and 1 at LG) ... Has a constant motor and plays hard on every down ... Outstanding technique and has shown tremendous improvement under the direction of offensive line coach Brad Davis ... Has appeared in 24 games in his career, starting 13 times . Starts have come at center (1), left tackle (3) and left guard (9) ... Majoring in finance.

JUNIOR SEASON (2023)

LSU's starting left guard in Weeks 1-3 vs. Florida State, Grambling and Mississippi State.



Nathan Dibert Placekicker/Kickoff Specialist 5-11 · 210 · So./1L Hartland, Mich. (Hartland High School)

- · 2022 Freshman All-SEC (Coaches)
- · 2022-23 First-Year SEC Academic Honor Roll

Made an immediate impact as a true freshman for the Tigers, serving as LSU's kickoff specialist for most of the year ... Took over kickoff duties against New Mexico in week 4 and never relinquished the role ... Backup to Damian Ramos on placekicks in 2022 ... Earned Freshman All-SEC honors as well as being named to the First-Year SEC Academic Honor Roll ... Strong leg with pinpoint accuracy ... Outstanding range ... One of the nation's top prep kickers in 2021 ... Majoring in construction management.

SOPHOMORE SEASON (2023)

Eight kickoffs for a 61.4 yard average at Mississippi State, including four touchbacks ... Kicked off 11 times vs. Grambling for an average of 59.7 yards, including three touchbacks.

NATHAN DIBERT'S CAREER HIGHS

Kickoffs: 11 vs. Grambling, 2023 Touchbacks: 7 vs. Purdue, 2023 Citrus Bowl Kickoff Yards: 657 vs. Grambling, 2023

NATHAN DIBERT'S SPECIAL TEAMS STATISTICS

YEAR	G	Kickoffs	Yards	Avg.	Touchbacks	Out of Bounds
2022	11	60	3,825	63.8	38	3
2023	3	22	1,343	61.0	9	0
Totals	14	82	5,168	63.0	47	3



Logan Diggs Running Back 6-0 · 214 · Jr./Trf Boutte, La. (Archbishop Rummel/Notre Dame)

Transferred to LSU from Notre Dame in May and joined the Tigers for the 2023 season ... Versatile running back who brings talent and experience to the position ... Rushed for over 1,000 yards and scored 7 TDs (4 rushing, 3 receiving) in his two years at Notre Dame ... Appeared in 20 games, starting 8 times, with the Irish Played 2021 season for Brian Kelly ... Standout prep running back at Rummel.

JUNIOR SEASON (2023 at LSU)

Started game at Mississippi State and rushed nine times for 41 yards and caught three passes for 30 yards ... Made LSU debut in Week 2 vs. Grambling, rushing 15 times for 115 yards and a three-yard TD ... also caught one pass for 18 yards.

LOGAN DIGGS' CAREER RUSHING HIGHS

Rush attempts: 28 vs. UNLV, 2022 (Notre Dame) Rushing yards: 130 vs. UNLV, 2022 (Notre Dame) Rushing TDs: 1, 8x (Last: vs. Grambling, 2023) Longest Rush: 51 vs. Boston College, 2022

LOGAN DIGGS' CAREER RECEIVING HIGHS

Receptions: 4 vs. Oklahoma State, 2022 Fiesta Bowl Receiving yards: 81 vs. South Carolina, 2022 Gator Bowl Touchdowns: 1, 3x (Last: vs. South Carolina, 2022 Gator Bowl) Long reception: 75 vs. South Carolina, 2022 Gator Bowl

Logan Diggs' Career Rushing Statistics

YEAR	G-GS	Att.	Yards	TD	Long
2021 (Notre Dame)	8-0	105	334	3	34
2022 (Notre Dame)	12-8	165	822	4	51
2023 (LSU)	2-2	24	156	1	21
TOTALS	22-10	241	1,208	8	51

LOGAN DIGGS' CAREER RECEIVING STATISTICS

TEAN	G	ALL.	Tarus	טו פ	Long
2021 (Notre Dame)	8	6	56	1	20
2022 (Notre Dame)	12	10	211	2	75 (TD)
2023 (LSU)	2	4	48	0	18
TOTALS	22	20	315	3	75 (TD)



John Emery Jr. 5-11 · 220 · Sr. · 3L St. Rose, La. (Destrehan High School)

Senior running back who is expected to be part of LSU's rotation at that position in 2023 ... One of the most talented and all-around gifted runners in the college football in 2023 ... Is an every-down back who can catch the ball out of the backfield and protect the quarterback on passing downs ... Explosive player with breakaway speed ... Won't get caught from behind ... Has the toughness to run between the tackles as well ... Excels when hitting the edge ... Entered 2023 having played in 30 games (5 starts) in his LSU career with 941 rushing yards and 13 touchdowns ... Sat out the 2021 season ... Majoring in interdisciplinary studies.

FIFTH-YEAR SENIOR SEASON (2023)

Rushed three times for seven yards in 2023 season debut at Mississippi State.

JOHN EMERY JR.'S CAREER RUSHING HIGHS

Rushing attempts: 18 vs. South Carolina, 2020 Rushing yards: 103 at Vanderbilt, 2020 Rushing TDs: 3 at Texas A&M, 2022 Long rush: 54 vs. Alabama, 2020

JOHN EMERY JR.'S CAREER RECEIVING HIGHS

Receptions: 4 vs. Utah State, 2019 Receiving yards: 39 at Auburn, 2022

Receiving TDs: 1, 2x (Last: vs. Alabama, 2022; First: at Florida, 2022)

Long reception: 39 at Auburn, 2022

JOHN EMERY JR.'S CAREER RUSHING STATISTICS

YEAR	G-GS	No.	Yards	ıυ	Long	
2019	10-0	39	188	4	39 (TD)	
2020	9-3	75	378	3	54 (TD)	
2021	0-0	0	0	0	0	
2022	11-2	76	375	6	32	
2023	1-0	3	7	0	3	
TOTAL	31-5	193	948	13	54 (TD)	

JOHN EMERY JR.'S CAREER RECEIVING STATISTICS

YEAR	Rec.	Yards	TD	Long
2019	6	60	0	17
2020	14	73	0	11
2021	0	0	0	0
2022	13	129	2	39
2023	1	-3	0	-3
TOTAL	34	259	2	39



Miles Frazier **Offensive Guard** 6-5 · 325 · Jr. · 1L

Cherry Hill, N.J. (Milford Academy/Florida International)

· 2021 Freshman All-America (at Florida International)

Didn't disappoint in his first year at LSU after transferring from Florida International, becoming a force on the offensive in 2022 ... Started all 14 games up front and helped the Tigers set the school mark for rushing TDs with 39 ... Played a key role in Jayden Daniels becoming LSU's single-season record holder for rushing yards and TDs by a quarterback ... Starts came at left guard (10), right guard (3) and right tackle (1) ... Dominant all-around offensive lineman ... Has versatility and excels in both the run and pass game ... Played every offensive snap in LSU's first 7 SEC games ... Entered second season with the Tigers having played 1,596 offensive snaps during his collegiate career (822 at LSU, 774 at Florida International) ... Earned Freshman All-America honors in 2021 at Florida International ... Majoring in sport administration.

JUNIOR SEASON (2023 at LSU)

LSU's starter at right guard in Weeks 1-3 vs. Florida State, Grambing and Mississippi State.



Armoni Goodwin
Running Back
5-8 · 200 · Jr. · 2L
Birmingham, Ala. (Hewitt-Trusville HS)

Explosive runner who will be part of LSU's running back rotation in 2023 ... Development slowed due to injuries in each of his first two years ... Still a very elusive runner with tremendous upside ... Runner who makes defenders miss and is difficult to tackle ... Will be at full strength when the 2023 season starts ... Helps LSU in the passing game as well with great hands ... Has appeared in 13 games during his career with 3 starts, all coming in 2022 ... 322 career rushing yards and 5 TDs on 61 carries ... Majoring in interdisciplinary studies.

SOPHOMORE SEASON (2022)

Appeared in 7 games with 3 starts ... Starts came against Southern, Mississippi State and New Mexico – all wins ... Rushed 45 times for 267 yards and 5 TDs ... In first career start, had career-highs for carries (12), yards (85) and TDs (2) in win over Southern ... Followed that with 9 carries for 76 yards, including a 47-yard TD, in win over Mississippi State ... Rushed for 24 yards and a pair of TDs in win over New Mexico ... Missed next 3 games with an injury ... Returned to action vs. Ole Miss with 55 yards on 8 carries ... Rushed 2 times for 6 yards vs. Arkansas but suffered season-ending injury in that game.

ARMONI GOODWIN'S CAREER RUSHING HIGHS

Rushing attempts: 12 vs. Southern, 2022 Rushing yards: 85 vs. Southern, 2022 Rushing TDs: 2, 2x (Last: vs. New Mexico, 2022; First: vs. Southern, 2022) Long rush: 47 vs. Mississippi State, 2022

ARMONI GOODWIN'S CAREER RECEIVING HIGHS

Receptions: 1, 6x (Last: vs. Ole Miss, 2022; First: at Mississippi State, 2021) Receiving yards: 14 vs. Mississippi State, 2022 Receiving TDs: 0

Long reception: 14 vs. Mississippi State, 2022

ARMONI GOODWIN'S CAREER RUSHING Statistics

YEAR	G-GS	No.	Yards	TD	Long
2021	6-0	16	65	0	21
2022	7-3	45	267	5	47 (TD)
TOTAL	13-3	61	322	5	47 (TD)

ARMONI GOODWIN'S CAREER Receiving Statistics

YEAR	Rec.	Yards	TD	Long
2021	2	5	0	3
2022	4	19	0	14
TOTAL	•	0.4	_	



Jacobian Guillory
Defensive Tackle
6-2 · 320 · Jr. · 2L
Alexandria, La. (Alexandria High School)

Standout defensive tackle who has put himself in position for his best season as a Tiger in 2023 ... Enters third season at LSU ... Improves with each practice session and has continued to make his mark in the weight room as one of the strongest players on the team ... Has proven to be difficult to block with his low center of gravity and lower body strength ... A former two-time 5A state champion in the shot put in high school, once heaving it 55-feet, 5-inches ... A hard worker, he continues to work on flexibility and his technique ... Nickname is Tank ... Majoring in sport administration.

JUNIOR SEASON (2023)

Recorded one tackle vs. Grambling \dots started in the season opener against Florida State and tallied five tackles.

JACOBIAN GUILLORY'S CAREER HIGHS

Tackles: 3, 2x (Last: vs. Purdue, 2023 Citrus Bowl; First: vs. Kansas State, 2022 Texas Bowl) Tackles for loss: 1.0 vs. Kansas State, 2022 Texas Bowl Sacks: 0.5 vs. Central Michigan, 2021

JACOBIAN GUILLORY'S CAREER STATISTICS

YEAR	G-GS	UT	ΑT	TT	TFL	Sacks	PBU	QBH	INT	FF	FR
2020	1-0	0	0	0	0-0	0-0	0	0	0	0	0
2021	11-0	2	7	9	1.5-4	0.5-3	0	0	0	0	0
2022	14-2	4	10	14	0.5-1	0-0	0	1	0	0	0
2023	3-1	0	6	6	0-0	0-0	0	0	0	0	0
Total	20-3	6	23	20	20-5	0.5-3	Λ	1	0	0	Λ



Denver Harris

6-1 · 175 · So. · Trf. Houston, Texas (Northshore HS/Texas A&M)

Transfer cornerback from Texas A&M ... One of the nation's top cornerback prospects for the Class of 2022 ... Former 5-star recruit from Northshore High School in Houston ... Appeared in 5 games as a true freshman in 2022 ... Signed with the Tigers in December of 2022.

SOPHOMORE SEASON (2023 at LSU)

Posted one tackle at Mississippi State ... Made LSU debut as a starting cornerback in Week 2 vs. Grambling, recording one PBU.

DENVER HARRIS' CAREER HIGHS (at Texas A&M)

Tackles: 4 at Alabama, 2022

Interceptions: 0

Passes Defended: 2 at Mississippi State, 2022

DENVER HARRIS' CAREER STATS (2022 at Texas A&M; 2023 at LSU)

YEAR	G-GS	UT	ΑT	TT	TFL	Sacks	PBU	QBH	INT	FF	FR	
2022	5-0	10	4	14	0	0	3	0	0	0	0	
2023	2-2	1	0	1	0	0	1	0	0	0	0	
Totals	7-3	11	4	15	0	0	4	0	0	0	0	



Lance Heard
Offensive Line
6-6-308-Fr.-HS
Monroe, La. (Neville)

TRUE FRESHMAN SEASON (2023)

Played significant snaps in win at Mississippi State \dots Made LSU debut as a reserve right tackle in Week 2 vs. Grambling.

HIGH SCHOOL

The top-rated player in LSU's Class of 2023 with 5-stars from On3 and 247Sports.com ... Ranked as Louisiana's No. 2 overall prospect in the On3 Composite ... Listed in the On3 Composite as the nation's No. 4 player at his position ... Played opposite of current LSU starting left tackle Will Campbell on Neville's 2021 team ... First team Class 4A All-State in both 2021 and 2022 ... Played both sides of the ball in high school ... Played two years at Neville after transferring from Bastrop High School, earning first team all-district honors as a defensive lineman ... Caught at TD pass in the Army All-American Game in December of 2022.



Tygee Hill
Defensive Tackle
6-2 · 285 · Fr./RS
New Orleans, La. (Edna Karr High School)

Young prospect who lends depth to the defensive line ... Redshirted as a true freshman in 2022 after appearing in 3 games ... Difficult to block and good and stopping the run ... Majoring in textiles/apparel and merchantising

TRUE FRESHMAN SEASON (2022)

Appeared in 3 games, all in a backup role ... Made LSU debut in win over Southern ... Had first career tackle in November win over UAB ... Also played against Purdue in the Citrus Bowl.

TYGEE HILL'S CAREER HIGHS

Tackles: 1 vs. UAB, 2022 Tackles for loss: 0 Sacks: 0

TYGEE HILL'S CAREER STATISTICS

Totals	4-0	1	0	1	0-0	0-0	0	0	0	0	0
2023	1-0	0	0	0	0-0	0-0	0	0	0	0	0
2022	3-0	1	0	1	0-0	0-0	0	0	0	0	0
YEAR	G-GS	UT	AT	TT	TFL	Sacks	PBU	QBH	INT	FF	FR



Chris Hilton Jr. 6-0 · 183 · So · 1L Zachary, La. (Zachary HS)

One of the most talented all-around athletes on the LSU football team ... One of the fastest players in college football ... Expected to be a key contributor in the passing game in 2023 after having a couple of impressive outings in 2022 ... Missed most of his redshirt freshman season (2022) with an injury ... Back at full strength in the spring and took more steps towards being a player the Tigers can look to for big plays in 2023 ... Joined the Tigers after a stellar high school career in both football and track and field at Zachary High School ... Player with outstanding speed and jumping ability ... Possesses great hands along with being a good route runner \dots Tremendous knowledge of the game \dots Hauled in an 81-yard TD pass as time expired against Kansas State in the 2022 Texas Bowl \dots Joined 10 of his teammates for LSU's Study Abroad program in May of 2023 that saw the group travel to Senegal for a 10-day trip ... Majoring in sport administration.

SOPHOMORE SEASON (2023)

Started at Mississippi State and had two receptions for nine yards ... Caught two passes for 53 yards, including a 47-yard TD catch, in Week 2 vs. Grambling.

ore and the 5A state championship in the same event as a freshman ... Coached by David Brewerton.

CHRIS HILTON'S CAREER HIGHS

Receptions: 5 vs. Southern, 2022 Receiving Yards: 81 vs. Kansas State, 2022 Texas Bowl Receiving TDs: 1, 2x (last - vs. Grambling, 2023) Longest Reception: 81 vs. Kansas State, 2022 Texas Bowl

CHRIS HILTON'S CAREER RECEIVING STATISTICS

YEAR	G-GS	REC.	YDS.	TD	LONG
2021	4-1	2	81	1	81 (TD)
2022	4-1	7	109	0	51
2023	2-1	4	62	1	47
TOTAL	10-3	13	252	2	81 (TD)




Trey Holly Running Back 5-7 · 191 · Fr. · HS Farmerville, La. (Union Parish)

Enrolled at LSU in January and took part in spring drills ... Joined the Tigers after setting the all-time Louisiana high school rushing record at Union Parish with 10,523 yards ... Rushed for 26 yards in spring game and caught a 15-yard TD pass from Jayden Daniels ... Majoring in sports administration.

HIGH SCHOOL

One of the most accomplished running backs in Louisiana high school history ... Five-year starter at running back at Union Parish High School in Farmerville ... Broke the state's all-time rushing record (all divisions) with 10,523 yards during his high school career ... Shattered the previous mark of 8,704 previously set by Nick Brossette, who is now a member of the LSU football support staff ... Scored 160 touchdowns during his prep career, 146 on the ground ... Capped prep career with 2,694 yards and 38 touchdowns in leading Union Parish to the LSHAA Division III State Championship game as a senior in 2022 ... In first year of high school football, rushed for 849 yards and 10 TDs as an eighthgrader ... Followed that with 1,638 yards and 10 TDs as a freshman and 2,709 yards and 44 scores as a sophomore ... As a junior, rushed for 2,633 yards and 33 touchdowns ... Had 51 100-plus yard rushing games during his prep career, including 13 of 14 games in 2022, all 14 in 2021 and all 12 in 2020 ... Finished career with 159.4 rushing yards per game ... Selected by the LSWA as the Class 3A Most Outstanding Player and first team 3A All-State as a junior in 2021 ... Rated with four-stars by On3 with a consensus ranking of No. 15 nationally at running back and No. 14 overall in the state of Louisiana Listed as high as the nation's No. 4 running back by Rivals.com



Jaxon Howard 6-4 · 240 · Fr. · HS Crystal, Minn. (Robbinsdale Cooper)

Graduated from high school early and enrolled at LSU in January ... Took part in spring drills ... Will play the JACK linebacker for the Tigers ... Dad was an All-Pac 10 defensive lineman and played in the NFL ... Majoring in management

TRUE FRESHMAN SEASON (2023)

Recorded one tackle in Week 2 vs. Grambling



Jeremiah Hughes 6-0 · 176 · Fr. · HS North Las Vegas, Nev. (Bishop Gorman)

Early enrollee for the Tigers ... Took part in spring practice ... Standout on both sides of the ball in high school ... Will play cornerback at LSU ... Majoring in sports administration.

TRUE FRESHMAN SEASON (2023)

Posted one tackle in Week 2 vs. Grambling



andon Ibieta Wide Receiver 5-11 . 192 . Fr./RS Mandeville, La. (Mandeville High School)

Outstanding all-around athlete who will compete for playing time at wide receiver for the Tigers in 2023 ... An injury during training camp slowed his progress as a true freshman ... Tremendous body control and excels in route running ... Great hands ... Has attended LSU football games since the age of 4, growing up a fan of the Tigers ... Appeared in 1 game in 2022, seeing action in the Citrus Bowl win over Purdue ... Majoring in kinesiology.

TRUE FRESHMAN SEASON (2022)

Appeared in 1 game, seeing action against Purdue in the Citrus Bowl ... Caught 2 passes for 15 yards in the win

LANDON IBIETA'S CAREER HIGHS

Receptions: 2 vs. Purdue, 2023 Citrus Bowl Receiving Yards: 15 vs. Purdue, 2023 Citrus Bowl Receiving TDs: 0 Longest Reception: 10 vs. Purdue, 2023 Citrus Bowl

LANDON IBIETA'S CAREER RECEIVING STATISTICS

YEAR G-GS REC. YDS. TD LONG 2022 15 TOTAL 1-0 2 15 O 10



Kaleb Jackson **Running Back** 5-11 · 222 · Fr. · HS Baton Rouge, La. (Liberty Magnet)

TRUE FRESHMAN SEASON (2023)

Rushed five times for 19 yards and caught two passes for 15 yards at Mississippi State \dots Rushed 11 times for 62 yards and two TDs in Week 2 vs. Grambling.



Kylin JacksonSafety
6-2 · 196 · Fr. · HS
Clinton, La. (Zachary)

All-around outstanding athlete at Zachary High School and one of the nation's top safeties ... Rated with 4-stars in the On3 Composite ... Listed as the nation's No. 11 prospect at his position and the ninth-best prospect in Louisiana according to the On3 Composite Ranked as high as No. 143 overall nationally, and No. 9 at his position by Rivals.com ... Named Most Outstanding Defensive Player in the Baton Rouge Advocate All-Metro Team for Class 5A and 4A in 2022 ... As a senior, recorded 72 tackles, 5 tackles for loss, 3 forced fumbles, 2 blocked kicks and an interception ... LSWA first team 5A All-State in 2021 and named to Baton Rouge Advocate Upper All-Metro Team ... Capped junior season with 74 tackles, 11 pass breakups, an interception and fumble recovery ... Helped lead Zachary to a 15-0 mark and the Louisiana Division I state title in 2021 ... Blocked 2 kicks in Class 5A state title game in 2021 ... Followed that with a 10-3 overall record and a appearance in the Division I semifinals in 2022 ... Three-year starter at Zachary after beginning his prep career at East Feliciana, where he started as a freshman.



Jordan Jefferson

Defensive Tackle
6-3 · 305 · Sr. · Trf.
Navarre, Fla. (Navarre HS/West Virginia)

Transfer from West Virginia ... Appeared in 42 games with 17 starts at nose tackle during his four years with the Mountaineers ... Two-time member of the Academic All-Big 12 Team (2021 and 2022) ... Started all 12 games at defensive tackle in 2022 and led the team in tackles for loss with 9.5 ... Played high school football at Navarre High School in Navarre, Florida ... His dad AJ Jefferson played college football at Alcorn State.

SENIOR SEASON (2023 at LSU)

Logged one tackle at Mississippi State ... Recorded three tackles and 1.0 sack (-1 yard) in Week 2 vs. Grambling ... Posted two tackles, incliuding one tackle for loss (-4 yards) vs. Florida State in season opener.

JORDAN JEFFERSON'S CAREER HIGHS (at West Virginia)

Tackles: 5, 2x (Last: vs. Kansas State, 2022) Tackles for Loss: 2.5 vs. Kansas State, 2022 Sacks: 1, 4x (Last: vs. Grambling, 2023)

JORDAN JEFFERSON'S CAREER STATS (2019-22 at West Virginia; 2023 at LSU)

YEAR	G-GS	UT	ΑT	TT	TFL	Sacks	PBU	QBH	INT	FF	FR	
2019	11-1	3	2	5	1.0-1	0	1	0	0	0	0	
2020	6-0	0	1	1	0	0	0	0	0	0	0	
2021	13-4	7	10	17	4.0-9	0.5-3	1	0	0	0	0	
2022	12-12	13	18	31	9.5-28	3.0-17	5	0	0	0	0	
2023	3-0	2	4	6	2.0-5	1.0-1	0	0	0	0	0	
Totals	45-17	25	35	60	16 5-43	4 5-21	7	0	0	0	0	



JK Johnson
Cornerback
6-0 · 179 · So. · Trf.
St. Louis, Mo.
De Smet High School (Ohio State)

Ohio State transfer who joined the Tigers in January of 2023 ... Appeared in 15 games with 5 starts in 2 years with the Buckeyes ... Tallied 22 tackles, including 20 as a redshirt freshman in 2022 ... Coached in high school by LSU cornerbacks coach Robert Steeples ... Name is Jakailin Johnson but goes by JK.

REDSHIRT FRESHMAN SEASON (2022 at Ohio State)

Appeared in 13 games, starting 5 times at cornerback ... Starts came against Wisconsin, Rutgers, Iowa, Penn State, and Northwestern ... Recorded 20 tackles of them being solo ... Had career-best 5 tackles in win over Northwestern ... Had 4 tackles in September win over Wisconsin.

JK JOHNSON'S CAREER HIGHS (at Ohio State)

Tackles: 5 vs. Northwestern, 2022 Tackles for loss: 0 Interceptions: 0

JK JOHNSON'S CAREER STATISTICS (at Ohio State)

YEAR	G-GS	UT	ΑT	TT	TFL	Sacks	PBU	QBH	INT	FF	FR
2021	2	2	0	2	0	0	0	0	0	0	0
2022	13	16	4	20	0	0	0	0	0	0	0
Total	15	18	4	22	Λ	0	Λ	Λ	0	Λ	0



Emery Jones
Offensive Line
6-6-325-Fr./HS
Baton Rouge, La. (Catholic High School)

- · 2022 True Freshman All-America (ESPN)
- · 2022 Third Team Freshman All-America (College Football News)
- · 2022 Freshman All-SEC (Coaches)

Baton Rouge product who wasted little time in breaking into the starting lineup for the Tigers as a true freshman in 2022 ... Played in all 14 games, starting 12 times at right tackle ... Named Freshman All-SEC and earned True Freshman All-America honors from ESPN and third team Freshman All-America distinction from College Football News ... Made first collegiate start in week 3 win over Mississippi State and never relinquished the role ... Saw action on 886 offensive snaps and another 89 on special teams protection unit ... Played every offensive snap in LSU's 9 games against SEC foes, which included 75 plays against Georgia in SEC Championship Game ... Another young offensive lineup for the Tigers with a bright future ... One of the most dominant offensive linemen nationally for the Class of 2022 ... Powerful in every aspect of the game with the ability to move defenders against their will ... Has great footwork ... Standout on the basketball court in high school ... Versatile and athletic and has the ability to play any position on the line of scrimmage ... Showed athletic ability when he made an open field tackle on Mississippi State punt return ... Took part in LSU's Study Abroad program in May of 2023 when he traveled to Senegal for 10 days with 10 of his teammates ... Majoring in interdisciplinary studies.

SOPHOMORE SEASON (2023)

LSU's starter at right tackle in Weeks 1-3 vs. Florida State, Grambling and Mississippi State.



Sai'vion Jones
Defensive End
6-6 - 268 · Jr. · 2L
Vacherie. La. (St. James)

Has positioned himself to be the next great LSU defensive end ... Has only scratched the surface of his potential as a player ... One of LSU's most productive defenders a year ago with 6.0 tackles for loss and 4.5 sacks ... Has the frame of an elite defensive end, standing 6-feet-6 and weighing 268 pounds ... Lengthy wingspan giving him the ability to bat down passes at the line of scrimmage ... Explodes off the ball with a quick first step ... 3-sport standout at St. James High School (football, basketball and track and field) ... Majoring in sports administration.

JUNIOR SEASON (2023)

Recorded 1.0 sack (-7 yards) and one QB hurry at Mississippi State ... Posted three tackles, one tackle for loss (-2 yards) and two quarterback hurries vs. Grambling ... Recorded one tackle and one QB hurry vs. Florida State.

SAI'VION JONES' CAREER HIGHS

Tackles: 6 vs. Southern, 2022

Tackles for Loss: 1.0, 7x (Last: at Mississippi State, 2023; First: vs. Mississippi State, 2022) Sacks: 1.0, 5x (Last: at Mississippi State, 2023; First: vs. Mississippi State, 2022)

SAI'VION JONES' CAREER STATISTICS

YEAF	R G-GS	UT	ΑT	TT	TFL	Sacks	PBU	QBH	INT	FF	FR
2021	11-0	1	2	3	0	0	0	1	0	0	0
2022	14-3	11	12	23	6.0-29	4.5-27	1	1	0	1	0
2023	3-3	2	3	5	2.0-9	0	0	4	0	0	0
Total	28-6	14	17	31	8.0-38	4.5-27	0	6	0	1	0

LSU

Thibodaux, La. (Thibodaux High School/Louisiana-



Kyren Lacy 6-2 · 212 · Sr./1L

Lafayette)

· 2022 SEC Academic Honor Roll

Part of LSU's elite wide receiver group ... Coming off an outstanding spring and has positioned himself to be one of LSU's go-to receivers in the fall ... In second season with the Tigers after transferring from Louisiana-Lafayette in the spring of 2022 ... Entered senior season having played in 39 games during his career, starting 9 times ... Entered 2023 season with 74 career receptions for 936 yards and 10 touchdowns ... Native of Thibodaux, Louisiana ... Majoring in sports administration ... Member of the 2022 SEC Academic Honor Roll.

SENIOR SEASON (2023 at LSU)

Caught three passes for 62 yards vs. Grambling, including a 3-yard TD reception ... Recorded 3 receptions for 37 yards in the season opener against Florida State.

KYREN LACY'S CAREER HIGHS

Receptions: 5 at ULM, 2020 (at ULL) Receiving Yards: 62 vs. Grambling, 2023 Receiving TDs: 1, 11x (Last: vs. Grambling, 2023) Long Reception: 55 vs. Appalachian State, 2021 (at ULL)

KYREN LACY'S CAREER STATISTICS

YEAR	G-GS	REC.	YDS.	TD	LONG
2020 (ULL)	11-1	28	364	4	36
2021 (ULL)	14-6	22	304	6	55
2022 (LSU)	14-2	24	268	0	45
2023 (LSU)	3-1	6	99	1	38
TOTAL	42-10	80	1035	11	55



Matthew Langlois 6-0 · 205 · Jr. · 1L New Roads, La. (Catholic of Pointe Coupee)

Enters third season with the Tigers in 2023 ... Missed most of 2022 season with an injury . Local product who signed with the Tigers in 2021 after starring in both football and track at Catholic of Pointe Coupee High School in New Roads ... A rangy safety who can make plays all over the field .. State champion sprinter in high school ... Saw action in the secondary and on coverage units on special teams as aa true freshman in 2021 ... Majoring in sport administration.

SOPHOMORE SEASON (2022)

Appeared in 1 game before suffering season-ending injury ... Action came in home-opener vs.

TRUE FRESHMAN SEASON (2021)

Played in 9 games with no starts ... Saw bulk of his action on LSU's special teams coverage units ... Did not record any statistics ... Made his collegiate debut in win over Mississippi State.

HIGH SCHOOL

Extremely athletic defensive back that starred on both sides of the ball for Catholic of Pointe Coupee . Listed as the nation's No. 30 ranked safety and the 15th best prospect in Louisiana by 247 Sports ... A three-star prospect by both 247 Sports and Rivals ... Clocked at 4.4 in the 40 ... As a senior scored 24 total touchdowns, rushed for 1,035 yards to go along with 75 tackles and 400 return yards ... Named to the Baton Rouge Advocate Metro Team ... Led his team to an appearance in the Louisiana Division IV state title game in 2019 ... Named the WAFB Sportsline Player of the Week in 2019 for semifinal game performance against Southern Lab... Tallied 1,343 rushing yards and 27 touchdowns in 2019... Had 68 tackles, 12 passes break ups, and four sacks on the defensive side of the ball in 2019 ... Showcased his all-around abilities in a game in 2020 against Sacred Heart of Ville Platte when he rushed for 192 yards and three TDs on 10 carries and added 16 tackles on defense to go along with a 65-yard interception return for a score ... Swept the Louisiana Class 1A state title in the 10 and 200-meter dashes in May of 2021 ... Ran a 10.79 in 100 meter race and clocked a 22.33 in the 200 despite slipping out of the blocks Coached by David Simoneaux

MATTHEW LANGLOIS' CAREER STATISTICS

YEAR	G-GS	UT	ΑT	TT	TFL	Sacks	PBU	QBH	INT	FF	FR
2021	9-0	0	0	0	0	0	0	0	0	0	0
2022	1-0	0	0	0	0	0	0	0	0	0	0
Total	10-0	0	0	0	0	0	0	0	0	0	0



Bryce Langston 6-3 · 290 · So. · Sqd. Ocala, Fla. (Vanguard HS)

Enters third season with the Tigers ... Continues his development as a defensive lineman ... Majoring in sports administration.

SOPHOMORE SEASON (2023)

Posted two tackles vs. Grambling in Week 2.

BRYCE LANGSTON'S CAREER HIGHS

Tackles: 2 vs. Grambling, 2023 Tackles for Loss: 0.5 vs. Southern, 2022 Sacks: 0.5 vs. Southern, 2022

BRYCE LANGSTON'S CAREER STATISTICS

YEAR	G-GS	UT	ΑT	TT	TFL	SACKS	PBU	QBH	INT	FF	FR
2021	1-0	0	0	0	0	0	0	0	0	0	0
2022	2-0	0	1	1	0.5	0.5	0	0	0	0	0
2023	1-0	0	2	2	0	0	0	0	0	0	0
Totals	3-0	0	3	3	0.5	0.5	0	0	0	0	0



Jalen Lee **Defensive Tackle** 6-2 · 299 · Jr. · Trf. Watson, La. (Live Oak HS/Florida)

Louisiana product who joined the Tigers after transferring from Florida ... Spent 3 years with the Gators, appearing in 25 games with 4 starts ... Played nose tackle for the Gators where he recorded 19 tackles, 3.0 tackles for loss and 1.0 sacks during his three years in Gainesville ... One of Louisiana's top defensive line prospects for the Class of 2020 ... Played high school football at Live Oak where he was a 2-time all-district selection and a member of the Baton Rouge Advocate's All-Metro Team in 2019 ... Majoring in anthropology.

JUNIOR SEASON (2023 at LSU)

Posted one tackle at Mississippi State ... Recorded one tackle and a fumble recovery vs. Grambling.

JALEN LEE'S CAREER HIGHS (at Florida)

Tackles: 4 vs. Eastern Washington, 2022 Tackles for Loss: 1.0, 2x (Last: vs. Florida State, 2021) Sacks: 1 vs. Missouri, 2020

JALEN LEE'S CAREER STATS (2020-22 at Florida; 2023 at LSU)

TEAR	6-65	UI	ΑI	11	IFL	Sacks	PBU	GDH	IINI	FF	FR
2020	5-0	1	1	2	1.0-7	1.0-7	0	0	0	1	0
2021	8-1	4	5	9	1.5-6	0	0	0	0	0	0
2022	12-3	0	8	8	0.5-0	0	0	0	0	0	0
2023	2-0	0	2	2	0	0	0	0	0	0	1
Totals	27-4	5	16	21	3.0-13	1.0-7	0	0	0	0	1



Mason Lunsford Offensive Line 6-7 · 305 · Jr./Trf. Knoxville, Iowa (Good Counsel HS/Maryland)

Transfer offensive lineman who joined the Tigers during the summer of 2023 ... Spent 4 years at Maryland, seeing action in 29 games with 26 starts ... Helped Maryland to an 8-5 mark and a win over North Carolina State in the Duke's Mayo Bowl in 2022 ... Joins the Tigers after seeing action on 1,670 offensive snaps during his 4 years with Maryland ... Majoring in general business.

JUNIOR SEASON (2023 at LSU)

Made LSU debut in a reserve role at tackle vs. Grambling.



Kimo Makane'ole Offensive Line 6-4 · 310 · So · Sqd. Niceville, Fla. (Niceville HS)

Enters third season with the Tigers in 2023 ... Provides depth on the offensive line ... Has continued to develop under the direction of offensive line coach Brad Davis ... Can play any position on the offensive line ... Standout on both sides of the ball in high school ... Majoring in sport administration ... Nickname

SOPHOMORE SEASON (2023)

Played in a reserve role in Week 2 vs. Grambling.



Princeton Malbrue **Defensive End** 6-2 · 220 · So./1L Carencro, La. (Lafayette Christian Academy/ **Northwestern State)**

- 2022 SEC Academic Honor Roll
- · 2021 Southland Conference Academic Honor Roll
- 2020 Southland Conference Academic Honor Roll

Enters second season with the Tigers ... Transferred to LSU from Northwestern State following the 2021 season ... Lends depth to the defensive line and also sees action on special teams ... Appeared in 5 games in his first season at LSU in 2022 ... Appeared in 7 games at Northwestern State with 3 starts Standout in the classroom as well ... SEC Academic Honor Roll in 2022 ... Brother played football at UL-Lafayette ... Cousin Darnell Lazare played basketball at LSU ... Majoring in sport administration.

SOPHOMORE SEASON (2023 at LSU)

Posted two tackles in Week 2 vs. Grambling.

PRINCETON MALBRUE'S CAREER HIGHS

Tackles: 4 vs. Southern, 2022

Tackles for Loss: 2.0 vs. McNeese, Spring 2021 (at Northwestern State) Sacks: 1.0 vs. McNeese, Spring 2021 (at Northwestern State)

PRINCETON MALBRUE'S CAREER STATISTICS

YEAR	G-GS	UT	ΑT	TT	TFL	SACKS	PBU	QBH	INT	FF	FR
2021 Spring NW State	5-3	5	3	8	2.0-6	1.0-5	1	0	0	0	0
2021 NW State	2-0	4	1	5	0	0	0	0	0	0	0
2022 LSU	5-0	2	2	4	0	0	0	0	0	0	0
2023 LSU	2-0	0	2	2	0	0	0	0	0	0	0
NW State Totals	7-3	9	4	13	2.0-6	1.0-5	1	0	0	0	0
LSU Totals	7-0	2	4	6	0	0	0	0	0	0	0
College Totals	14-3	11	8	19	2.0-6	1.0-5	1	0	0	0	0



Mac Markwav 6-4 · 242 · Fr. · HS St. Louis, Mo. (De Smet Jesuit)

Early enrollee for the Tigers ... Took part in spring drills and impressed coaches with his ability ... A true tight end - great in the running game and will be an asset in the passing game ... Majoring in sports administration

TRUE FRESHMAN SEASON (2023)

Made first career start at Mississippi State and caught one pass for five yards.



Marlon Martinez

6-5 · 330 · Sr. · 3L

Fort Lauderdale, Fla. (St. Thomas Aquinas High School)

Senior lineman with the ability to play any position on the line of scrimmage, including center ... Took the majority of the reps with the No. 1s during the spring at center due to returning starter Charles Turner being out ... Established himself as a dependable backup during the 2022 season as well as a contributor in punt protection ... Pressed into action at center early in first half of LSU's Citrus Bowl win over Purdue and had a dominant performance ... Entered 2023 season having appeared in 33 games with 4 starts ... Started at center in LSU's win over UAB in 2022 and had 3 starts at right guard in 2021 ... Entered 2023 with 649 total career snaps, which includes 149 on special teams ... Majoring in marketing.

SENIOR SEASON (2023)

Has seen playing time in Weeks 1-3 vs. Florida State, Grambling and Mississippi State.



Jackson McGohan **Tight End** 6-3 · 235 · Fr. · HS Miamisburg, Ohio (Miamisburg HS)

Enrolled at LSU in January and took part in spring drills ... Outstanding tight end who will help in both the running and passing games ... Majoring in mass communications.

HIGH SCHOOL

One of the nation's top tight end prospects and one of the elite players in the Class of 2023 for the state of Ohio ... Named to the All-Southwest Ohio team in both 2021 and 2022 ... First team Greater Western Ohio Conference in 2022 ... Led the Greater Western Ohio Conference with 52 catches for 941 yards and 11 TDs in 2022 ... Had season-high 11 receptions for 102 yards and a pair of TDs in season finale ... As a junior in 2021, caught 47 passes for 699 yards and 10 TDs ... A consensus 3-star prospect ... Rated as the nation's No. 25 prep tight end for this class by 247Sports and No. 26 by On3.



Paul Mubenga Offensive Line 6-4 · 291 · Fr. · HS Buford, Ga. (Buford)

Outstanding offensive line prospect from Georgia powerhouse Buford High School ... Team won three state championships from 2019-21 ... Rated with 3-stars in the On3 Composite ... Started playing football as a freshman in high school and has shown improvement each season ... Grew up playing soccer ... Moved to the United States from the Democratic Republic of the Congo in 2017 ... Comes from same high school that produced LSU's NFL long snappers in Reid and Blake Ferguson.



Malik Nabers 6-0 · 199 · Jr. · 2L Lafayette, La. (Southside HS)

- · 2023 Citrus Bowl MVP
- · 2021 Freshman All-SEC (SEC Coaches)

One of the nation's top receivers heading into the 2023 season ... Coming off best year as a Tiger with 72 receptions for 1,017 yards and 3 TDs ... Led the SEC in receptions in 2022 and ranked No. 2 in the league in receiving yards ... Became the 10th 1,000-yard receiver in school history when he went over the mark against Purdue in the Citrus Bowl ... Named MVP of LSU's Citrus Bowl win over Purdue ... In 25 career games, has caught at least 1 pass in 24 times ... Entered 2023 having caught a pass in 18 straight games, a streak that dates back to his 2-catch effort vs. Arkansas on Nov. 13, 2021 ... Only game without a catch came at Alabama on Nov. 6, 2021 ... Electric wide receiver who makes plays all over the field ... Developing into a team leader ... Can play either the slot or on the outside ... Is a natural at the position ... Very fluid, making his play look almost effortless ... Much more than just a passcatcher ... Can block and is a player who must be accounted for on every down ... Is a threat to score or make a big play every time he gets his hands on the ball \dots Reliable receiver with tremendous hands Good after the catch Elusive runner who is difficult to track down and tackle. Missed his senior season of high school football after being ruled ineligible after transferring schools between junior and senior seasons ... Over the summer joined 10 teammates in LSU's Study Abroad program that took them on a 10-day trip to Senegal ... Majoring in mass communications.

JUNIOR SEASON (2023)

Turned in spectacular performance with 13 receptions for 239 yards and two first-half touchdown covering 26 and 33 yards at Mississippi State; Nabers tied the LSU record for most receptions in a half, as he logged 10 catches for 188 yards in the first half, matching the first-half total of Josh Reed at Alabama in 2001 ... Nabers' total of 239 receiving yards was the fourth-highest single-game mark in LSU history, and his total of 13 receptions was No. 5 in the Tigers' single-game annals ... Recorded five catches for 87 yards, including a 7-yard TD, vs. Grambling ... Started in the season opener against Florida State and recorded 6 receptions for 67 yards... Surpassed 1,500 career receiving yards at LSU... Now has 19 consecutive games with a reception... Has caight 5 or more passes in a game 11 times.

MALIK NABERS' CAREER HIGHS

Receptions: 13 vs. at Mississippi State, 2023 Receiving Yards: 239 at Mississippi State, 2023 Receiving TDs: 2 at Mississippi State, 2023 Long Reception: 75 vs. Purdue, 2023 Citrus Bowl

MALIK NABERS' CAREER RECEIVING STATISTICS

YEAR	G-GS	No.	Yards	TD	Long
2021	11-6	28	417	4	67 (TD)
2022	14-11	72	1,017	3	75 (TD)
2023	3-3	24	393	3	48
TOTALS	28-20	124	1,830	10	75 (TD)



Javen Nicholas 5-9 · 181 · Fr. · RS New Orleans, La. (St. Augustine High School)

Joined the Tigers as a preferred walk-on in 2022 ... Speedy receiver who can also help in the return game ... Standout at St. Augustine High School in New Orleans ... Attended same high school as former LSU standouts Tyrann Mathieu and Leonard Fournette ... Fournette actually presented Nicholas with the No. 5 jersey in the spring of 2021 ... The No. 5 jersey was the same number Fournette wore during his prep days at St. Aug ... Majoring in finance

TRUE FRESHMAN SEASON (2022)

Appeared in 4 games ... Caught 1 pass for 2 yards in Citrus Bowl win over Purdue ... Returned 2 kickoffs for 36 yards ... Had 18-yard kickoff return vs. Southern in LSU debut and followed that with another 18-yard kickoff return in win over Mississippi State ... Also played against New Mexico.



Garrett Nussmeier 6-1 · 202 · So. · 2L Lake Charles, La. (Flower Mound (Texas) – Marcus High School)

- · 2022 SEC Academic Honor Roll
- 2021 SEC Academic Honor Roll

Enters third season with the Tigers ... Coming off an outstanding spring and has developed into an elite quarterback ... Continues to push returning starter Jayden Daniels every day in practice ... Prepares each day and each game week as if he's the starter ... Takes reps with the 1s each week ... Has the "it" factor ... Vocal player on the field with a big arm and a lot of confidence ... Has the ability to extend plays with his feet ... Can make all the throws necessary to win in the SEC ... Truly a student of the game, learning the position from his dad Doug, who played quarterback in the NFL ... His dad is the quarterbacks coach for the LA Chargers ... Born in Lake Charles, Louisiana, but spent part of his childhood living in Tuscaloosa and Gainesville ... Two-time member of the SEC Academic Honor Roll in 2021 and 2022 ... Majoring in mass communications ... Graduated high school early and enrolled at LSU in the spring of 2021, taking part in spring drills ... Entered 2023 season having appeared in 11 games at LSU, completing 81-of-141 passes for 1,129 yards and 7 touchdowns.

SOPHOMORE SEASON (2023)

Completed one of three passes for six yards at Mississippi State ... Completed 4-of-6 passes for 48 yards vs. Grambling; also scored on a 1-yard TD QB sneak.

GARRETT NUSSMEIER'S CAREER PASSING HIGHS

Pass attempts: 31 vs. Arkansas, 2021

Pass completions: 18 vs. Arkansas, 2021

Pass yards: 294 vs, Georgia, 2022 SEC Championship Game
Pass TDs: 2, 2x (Last: vs. Purdue, 2023 Citrus Bowl; First: vs. Georgia, 2022 SEC Championship Game) Had intercepted: 2, 2x (Last: vs. Southern, 2022; First: vs. Arkansas, 2021)

Long pass: 75 vs. Purdue, 2023 Citrus Bowl

GARRETT NUSSMEIER'S CAREER RUSHING HIGHS

Rush attempts: 2 vs. Arkansas, 2021 Rush yards: 1 vs. Grambling, 2023 Long rush: 1 vs. Grambling, 2023

GARRETT NUSSMEIER'S CAREER STATISTICS

PASSING

YEAR	G-GS	COMP	ATT	INT	YDS	TD	LONG
2021	4-0	29	57	2	329	2	33
2022	7-0	52	84	4	800	5	75 (TD)
2023	2-0	5	9	0	54	0	29
Total	13-0	86	150	6	1,183	7	75 (TD)

DUCLING

POSUIL	10			
YEAR	ATT	YDS	TD	LONG
2021	5	-46	0	0
2022	1	-13	0	0
2023	1	1	1	1
Total	7	-58	1	1



Ovie Oghoufo 6-3 · 239 · Sr. · Trf.

Lathrup Village, Mich. (Harrison High School/Notre Dame/Texas)

Joined the Tigers in January of 2023 and will play his final season of college football at LSU ... Proven to be a dominant edge rusher with 16.5 career tackles for loss and 13 sacks ... Spent first 3 years of college at Notre Dame playing for Brian Kelly ... Transferred to Texas where he played in 2021 and 2022 ... Came to LSU with 45 games of collegiate experience, starting 20 times (all at Texas) ... Tallied 118 career tackles prior to arriving at LSU ... Joined the Tigers after starting 20 games over the past 2 seasons at Texas, including 12 of the 13 games he appeared in during the 2022 season ... Twice named to the Big 12 Commissioner's Honor Roll at Texas ... Appeared in both the 2020 ACC Championship game and later against Alabama in the CFP National Semifinal at the Rose Bowl while at Notre Dame.

SIXTH-YEAR SENIOR SEASON (2023 at LSU)

Recorded two tackles and one PBU vs. Grambling .. Posted three tackles in season opener vs. Florida

OVIE OGHOUFO CAREER HIGHS (at Notre Dame and Texas)

Tackles: 8 vs. Oklahoma State, 2021

Tackles for loss: 2.0, 2x (Last: 2.0 vs TCU, 2022; First: at Texas Tech, 2022

Sacks: 1.0, several time (Last: vs. Rice, 2022)

OVIE OGHOUFO CAREER STATISTICS (at Notre Dame and Texas)

YEAR	G-GS	UI	ΑI	11	IFL	Sacks	PBU	QBH	INI	FF	FH
2018 (at ND)	0	Re	edshir	ted -							
2019 (at ND)	9-0	1	11	12	1.0-4	1.0-4	1	3	0	0	0
2020 (at ND)	11-0	7	3	10	1.5-9	1.5-9	2	1	0	0	0
2021 (at UT)	12-8	21	21	42	5.5-13	2.0-7	2	2	0	0	0
2022 (at UT)	13-12	20	34	54	8.5-22	8.5-22	3	4	0	2	0
2023 (at LSU)	2-2	3	2	5	0	0	0	0	0	0	0
Total	47-22	52	71	123	16.5-48	13.0-42	8	10	0	2	0



Kyle Parker
Wide Receiver
5-11 · 190 · Fr. · HS
Allen, Texas (Lovejoy)

Enrolled at LSU in January and took part in spring practice ... Another member of LSU's highly-touted group of receivers for the 2023 class ... Majoring in mass communications.

HIGH SCHOOL

Consensus 4-star receiver and one of the top players in the state of Texas ... Ranked as high as No. 33 at his position by Rivals.com ... Ranked as the nation's No. 37 receiver by ESPN.com As a senior, caught 72 passes for 1,091 yards and 13 touchdowns as a senior ... Also had 251 return yards on punts and kickoffs, 172 rushing yards on offense with 1,514 all-purpose yards with 19 total touchdowns ... Named first team District 7-5A Division II All-District in both 2021 and 2022 ... As a junior in 2021, caught 47 passes for 790 yards and 11 touchdowns ... Team posted a 12-2 mark in 2021 and reached the Texas 5A D-II regional finals ... In week 3 of senior season, caught 23 passes for 341 yards and 3 TDs vs. Argyle Kyle ... Standout on the track as well ... Clocked at 10.89 in the 100 meters and 23.04 in the 200.



Greg Penn III
Linebacker
6-2 · 235 · Jr. · 2L
Baltimore, Md. (DeMatha Catholic)

Returning starter at linebacker for the Tigers ... Started all 14 games at linebacker in 2022, finishing second on the team in tackles with 78 ... Emerged as a potential standout on the LSU defense late in the 2021 season ... Carried that over into an outstanding spring and then reaped those benefits to in 2022 to have his best season to date ... An every-down linebacker with good speed and the ability to make plays sideline-to-sideline ... Development has flourished in his time with defensive coordinator Matt House ... Tremendous practice player and was praised as such by former LSU All-America Damone Clark ... Majoring in sport administration.

JUNIOR SEASON (2023)

Recorded three tackles at Mississippi State ... Posted five tackles, 0.5 tackled for loss and his first career interception vs. Grambling ... Logged three tackles in season opener vs. Florida State.

GREG PENN'S CAREER HIGHS

Tackles: 10 at Arkansas, 2022 Tackles for loss: 2.5 at Arkansas, 2022 Sacks: 0

GREG PENN'S CAREER STATISTICS

YEAR	G-GS	UT	ΑT	TT	TFL	Sacks	PBU	QBH	INT	FF	FR
2021	10-1	5	6	11	0-0	0-0	0	0	0	0	0
2022	14-14	42	36	78	6.0-15	0-0	3	3	0	0	1-0
2023	3-2	3	8	11	0.5-0	0-0	0	0	1	0	0
Totals	27-17	50	50	100	6.5-15	0-0	3	3	1	0	1-0



Harold Perkins Jr.
Linebacker
6-1 · 220 · Fr.
New Orleans, La. (Cypress Park High School)

- · 2022 First Team All-SEC (AP)
- · 2022 Second Team All-SEC (Coaches)
- · 2022 Freshman All-America (Football Writers Association of America, The Athletic, College Football News)
- · 2022 True Freshman All-America (ESPN)
- · 2022 Freshman All-SEC (Coaches)
- · 2022 Walter Camp National Defensive Player of the Week vs. Arkansas
- · 2022 SEC Defensive Player of the Week vs. Arkansas
- · 2022 SEC Defensive Player of the Week vs. Alabama
- · 2022 SEC Freshman of the Week vs. Ole Miss
- · 2022 LSU Percy E. Roberts Defensive Player of the Year
- · 2022 First-Year SEC Academic Honor Roll

All-around outstanding linebacker who terrorized opposing quarterbacks during his first year with the Tigers in 2022 ... Will look to bring his game to the next level as a sophomore as an every-down player on the Tigers in 2023 ... Had as big an impact on LSU's 2022 SEC Western Division title as any player on the team ... Proved to be a game-plan wreaker for opposing offenses as a true freshman ... Played in all 14 games in 2022, starting 8 times ... Earned conference honors from the SEC for 3 consecutive weeks – SEC Freshman of the Week vs. Ole Miss; SEC Defensive Player of the Week vs. Alabama and Arkansas ... Named Walter Camp National Defensive Player of the Week vs. Arkansas ... Finished true freshman season with 72 tackles, 13.0 tackles for loss and 7.5 sacks ... A player who does everything really well on defense and yet is still learning to be a college linebacker ... A year ago, made plays with sheer athleticism, tracking down quarterbacks in the backfield ... Used the spring to continue his development as a college linebacker ... Has all of the tools to take his game to the next level ... Possesses tremendous speed, strength and instincts ... Makes plays in the backfield and sideline to sideline ... Difficult to block ... Established himself both on the field and in the classroom during his first year on campus, earning SEC Academic Honor Roll distinction ... Born in New Orleans, but family was forced to relocate to the Houston-area following Hurricane Katrina in 2005 ... Calls New Orleans his hometown ... Majoring in sports administration ... Will wear No. 4 in 2023 after wearing No. 40 in 2022.

SOPHOMORE SEASON (2023)

Recorded four tackles, 1.0 sack (-3 yards), 2.0 tackles for loss (-4 yards) and one PBU at Mississippi State ... Posted one tackle in the Grambling game, along with one PBU and one QB hurry ... Started in the season opener against Florida State and recorded five tackles.

HAROLD PERKINS' CAREER HIGHS

Tackles: 10 vs. Georgia, 2022 SEC Championship Game Tackles for Loss: 3.0 vs. Arkansas, 2022

Sacks: 3.0 vs. Arkansas, 2022

QB hurries: 3, 2x (Last: vs. Alabama, 2022; First: vs. Ole Miss, 2022)

Interceptions: 1 at Auburn, 2022

Pass Breakups: 1, 4x (Last: at Mississippi State, 2023; First: vs. Alabama, 2022)

Forced Fumble: 2 at Arkansas, 2022

Fumble Recovery: 0

HAROLD PERKINS' CAREER STATISTICS

YEAR	G-GS	UT	ΑT	TT	TFL	SACKS	PBU	QBH	INT	FF	FR
2022	14-8	39	33	72	13.0-75	7.5-59	2	14	1-3	4	0
2023	3-3	5	5	10	2.0-4	1.0-3	2	1	0	0	0
Totals	17-11	44	38	82	15.0-79	8.5-62	4	15	1-3	4	0



Ka'Morreun Pimpton
Tight End
6-6 - 227 · Fr. · HS
Fort Worth, Texas (North Crowley)

HIGH SCHOOL

A consensus 4-star prospect and one of the nation's top tight ends in the Class of 2023 ... Ranked as the nation's No. 6 tight end prospect and No. 55 overall for the state of Texas by On3 ... Had breakout season in 2022, catching 49 passes for 951 yards and 16 TDs at North Crowley ... As a junior, had 277 receiving yards and a pair of TDs ... Finished high school career with 85 receptions for 1,326 yards and 21 TDs ... Excels in track and field as well ... Won District 1-5A meet in the discus in 2021 with a throw of 143-9 and finished third in the shot put at 46-6 ... District champ in the shot put and finished second in the discus in 2022 ... Finished seventh in the 2022 Texas 5A state outdoor meet in the shot put with a toss of 52-09 ... Had a personal record of 54-10 feet in the shot put at the 2022 Texas UIL 5A Region meet, finishing second overall ... Advanced to 5A state meet in 2022 in the discus with a personal record throw of 160-10 in the UIL 5A Regional ... Played at Brewer High School before transferring to North Crowley as a senior.



Khai Prean 6-0 · 193 · Fr. · HS Belle Rose, La. (St. James)

One of the top players in the state of Louisiana for the Class of 2023 ... Consensus 4-star wide receiver according to On3 ... Ranked as high as the nation's No. 18 wide receiver prospect by 247Sports.com .. Caught 61 passes for 1,097 yards and 14 TDs as a senior at St. James High School ... Averaged 18.0 yards per catch in leading St. James to the Division III non-select semifinals ... Selected to Baton Rouge Advocate All-Metro Team for Class 3A and below following 2022 season ... First team Class 3A All-State in 2022 ... Played at Ascension Catholic before transferring to St. James High School for his senior season ... Ran for 897 yards and 14 TDs as a sophomore at Ascension Catholic ... Clocked at 10.94 in the 100 and 21.7 in the 200 on the track ... At the 2021 LHSAA Outdoor Meet, finished second in the 200 meters (22.50) and second in the 100 (11.14).



Damian Ramos 6-2 · 185 · So. · 1L Baltimore, Md. (St. Paul's High School)

· 2022 Freshman All-SEC (Coaches)

Enters third season with the Tigers after joining the team as a walk-on in the fall of 2021 ... Emerged as LSU's starting placekicker during camp last year and converted 10-of-14 field goals and 55-of-57 point-after attempts ... Earned Freshman All-SEC honors ... Strong leg with the ability to kick 50-yard field goals ... Outstanding accuracy ... Majoring in entrepreneurship.

SOPHOMORE SEASON (2023)

2-for-2 in FGs at Mississippi State, covering 22 and 41 yards ... 9-for-9 in PATs in Grambling game ... 1-for-1 in field goal attempts in season opener against Florida State when he connected on a 36-yard field goal to put LSU up 17-14 heading into halftime.

DAMIAN RAMOS' CAREER HIGHS

Field Goals: 2, 2x (Last: at Mississippi State, 2023; First: vs. Arkansas, 2022) Field Goals Attempted: 2, 6x (Last: at Mississippi State, 2023; First: 2 vs. Florida State, 2022) Long Field Goal: 47 at Florida, 2022 PATs: 9 vs. Grambling, 2023 PATs Attempted: 9 vs. Grambling, 2023

Points Scored: 11 at Mississippi State, 2023

DAMIAN RAMOS' FIELD GOALS

In Tiger Stadium: 4-of-6 In Road Games: 6-of-6 In Neutral Site Games: 2-of-4 On Natural Grass: 8-of-10 On Turf: 4-of-6

DAMIAN RAMOS' CAREER STATISTICS

YEAR	G	FGM-FGA	<20	20-29	30-39	40-49	50+	LONG	PAT	POINTS
2022	14	10-14	0-0	2-2	6-9	2-3	0-0	47	55-57	85
2023	3	3-3	0-0	1-1	1-1	1-1	0-0	41	17-17	26
Totals	17	13-17	0-0	3-3	7-10	3-4	0-0	47	72-74	100



Slade Rov Long Snapper

6-2 · 220 · Jr. · 1L Charlotte, N.C. (South Mecklenburg High School/East Carolina)

· 2022 SEC Academic Honor Roll

Enters second year at LSU after transferring from East Carolina in the summer of 2022 \dots LSU's starting long snapper for punts and placekicks ... Appeared in all 14 games for the SEC Western Division Champion Tigers as a sophomore in 2022 ... Prior to LSU, served as East Carolina's long snapper as he helped the Pirates to a 7-5 mark and a berth in the Military Bowl in 2021 ... Entering 2023 season, college career included 26 games with 239 total special teams snaps (105 punts, 134 placekicks) ... Excellent student ... Named to the 2022 SEC Academic Honor Roll ... Also earned a spot on the Dean's List at LSU during the summer of 2022 ... Took part in LSU's Study Abroad program in May of 2023 when he joined 10 of his teammates on a 10-day trip to Senegal ... Majoring in management.



Sage Ryan 5-11 · 203 · So · 1L Lafayette, La. (Lafayette Christian Academy)

Enters third season with the Tigers in 2023 ... Has shown steady improvement in each of his 2 previous seasons at LSU ... Versatile defensive back who can play either safety or the nickel position ... Ability to make plays all over the secondary ... Ball hawk with a knack for locating the football ... Can cover and tackle with equal ability ... Also a special teams contributor ... Uncle is former LSU standout linebacker Trev Faulk and is also related (cousin) to former Tiger All-America Kevin Faulk ... Older brother Shakeir was a standout at Northwestern State and played three seasons in the CFL ... Appeared in 4 games with a pair starts at safety as a true freshman in 2021 ... Majoring in sports administration.

SOPHOMORE SEASON (2023)

Posted three tackles and 1.0 tackle for loss (-1 yard) at Mississippi State ... Recorded three tackles in season opener vs. Florida State.

SAGE RYAN'S CAREER HIGHS

Tackles: 5 vs. Ole Miss, 2022

Tackles for loss: 1.0 at Mississippi State, 2023

Sacks: 0

Interceptions: 0

Passes Defended: 1, 3x (Last: at Auburn, 2022; First: vs. Florida, 2021)

Fumble Recoveries: 2 vs. Southern, 2022

Forced Fumbles: 1, 2x (Last: vs. Alabama, 2022; First: vs. Tennessee, 2022)

SAGE RYAN'S CAREER STATISTICS

YEAR	G-GS	UT	ΑT	TT	TFL	Sacks	PBU	QBH	INT	FF	FR
2021	4-2	2	4	6	0-0	0-0	2	0	0	0	0
2022	14-1	13	10	23	0-0	0-0	1	1	0	2	2-0
2023	3-1	2	4	6	1.0-1	0-0	0	0	0	0	0
Totals	21-4	17	18	35	1.0-1	0-0	3	1	0	2	2-0



André Sam 6-1 · 180 · Sr./Trf. Iowa, La. (Iowa High School/McNeese/Marshall)

- · 2021 First Team All-Southland Conference (at McNeese)
- · 2020 First Team All-Southland Conference (at McNeese)

Transfer safety who joined the Tigers following the spring semester in 2023 ... A former 2-time All-Southland Conference defensive back at McNeese ... Spent four years at McNeese before transferring to Marshall in the spring of 2022 ... Entered 2023 season with 55 career appearances (43 at McNeese, 12 at Marshall) with 48 starts (38 at McNeese, 10 at Marshall) ... Entered 2023 season with 232 career tackles to go with 7 interceptions and 22 pass breakups ... Played against LSU in Tiger Stadium in 2021 when the Tigers hosted McNeese ... Advocates for children who have speech impediments ... Has had a nearly life-long battle with stuttering

SUPER SENIOR SEASON (2023 at LSU)

Posted four tackles and one PBU at Mississippi State ... Recorded five tackles in starting role vs. Grambling ... Started against Florida State in the season opener and recorded five tackes.

ANDRE SAM'S CAREER HIGHS

Tackles: 10, 3x (Last: at Notre Dame, 2022 (at Marshall); First: vs. Northwestern State, Spring 2021 (at McNeese)

Tackles for Loss: 2.0 at James Madison, 2022 (at Marshall)

Sacks: 0.5 vs. Lamar, Spring 2021 (at McNeese)

Interceptions: 2 vs. Sam Houston State, Spring 2021 (at McNeese)

Pass Breakups: 3 vs. Sam Houston State, 2019 (at McNeese)

ANDDE SAMIS CADEED STATISTICS

ANDRE SAM'S	ANDRE SAM'S CAREER STATISTICS													
YEAR	G-GS	UT	ΑT	TT	TFL	SACKS	PBU	QBH	INT	FF	FR			
2018 McNeese	3-0	5	1	6	0	0	0	0	0	0	0			
2019 McNeese	12-12	37	14	51	2.0-4	0	6	0	1-0	0	0			
2020 McNeese	7-5	30	22	52	1.5-4	0.5-2	2	0	3-51	1	0			
2021 McNeese	11-11	48	22	70	1.0-2	0	7	0	1-23	0	0			
2022 Marshall	12-10	32	21	53	5.5-11	0	7	1	1-0	0	1-20			
2023 LSU	3-3	11	3	14	0.5-1	0	1	0	0	0	0			
McNeese Totals	43-38	120	59	179	4.5-10	0.5-2	15	0	5-74	1	0			
Marshall Totals	12-10	32	21	53	5.5-11	0	7	1	1-0	0	1-20			
LSU Totals	3-3	11	3	14	0.5-1	0	1	0	0	0	0			
College Totals	58-51	163	83	246	10 5-22	0.5-2	23	1	6-74	1	1-20			



Shelton Sampson Jr.
Wide Receiver
6-3 · 187 · Fr. · HS
Baton Rouge, La. (Catholic)

Standout wide receiver at Catholic High School in Baton Rouge where he finished his prep career as the most accomplished player at his position in school history... One of the top receiver prospects in the Class of 2023 ... Rated with 4-stars and No. 36 overall and No. 6 at his position in the On3 Composite ... Ranked as high as No. 23 overall nationally and the No. 4 wide receiver by On3 ... Ranked No. 41 nationally by ESPN.com ... Capped his prep career with 140 receptions for 2,495 yards and 31 touchdowns ... Ranks No. 1 in school history in receptions, receiving yards and TDs ... As a senior, caught 79 passes for 1,152 yards and 18 TDs becoming only the third player in Catholic history to reach 1,000 receiving yards in a season ... First team 5A All-State as both a junior and senior ... Named to 2022 Class 5A/4A All-Metro Football Team for Baton Rouge ... Hauled in 40 passes for 932 yards and 8 TDs as a junior ... Scored 192 points during his high school career, which ranks No. 7 all-time in school history ... In four years at Catholic, team went a combined 44-6 with two Louisiana Division I State Championships, three appearances in the state championship game and a pair of district titles ... High school teammates with LSU offensive lineman Emery Jones Jr ... Invited to participate in Under Armour All-America game ... His dad Shelton Sampson was a standout running back at Northwestern State from 2002-05.



94Paris Shand

6-5 · 290 · Jr. · Trf. Toronto, Ontario, Canada (The Loomis Chaffee School/ Arizona)

Tremendous all-around athlete who joins the Tigers after transferring from Arizona ... Spent three years at Arizona, appearing in 24 games with 10 starts ... Standout basketball player as well ... Member of Canada's U16 National Team in 2017, winning a silver medal at the FIBA U16 Americas Championship in Argentina ... Born in Canada ... Played high school football at the Loomis Chaffee School in Windsor, Connecticut ... Dad Kevin Shand played college basketball at Duquesne, was a member of the Canadian National Team and played professionally overseas.

JUNIOR SEASON (2023 at LSU)

Posted one tackle for loss (-5 yards) at Missisippi State.

PARIS SHAND'S CAREER HIGHS (at Arizona)

Tackles: 5 vs. San Diego State, 2022 Tackles for Loss: 1.5, 2x (Last: vs. Mississippi State, 2022) Sacks: 1.5 vs. Mississippi State, 2022

PARIS SHAND'S CAREER STATS (2020-22 at Arizona; 2023 at LSU)

YEAR	G-GS	UT	ΑT	TT	TFL	Sacks	PBU	QBH	INT	FF	FR
2020	4-0	2	0	2	1.0-2	1.0-2	0	0	0	0	0
2021	11-3	8	8	16	2.0-7	1.5-6	0	2	0	0	0
2022	9-7	12	11	23	2.5-15	2.5-15	0	0	0	2	1-0
2023	3-0	1	1	2	1.0-5	0	0	0	0	0	0
Totals	27-10	23	20	43	6.5-29	5.0-23	0	2	0	2	1-0



Maason Smith Defensive Tackle 6-5 · 300 · So. · 1L Houma, La. (Terrebonne HS)

- · 2021 Freshman All-America (Football Writers Association of America)
- · 2021 Freshman All-SEC

Enters third season with the Tigers ... One of the nation's top defensive linemen despite missing all but one quarter of the 2022 season ... Fully recovered and enters 2023 with no limitations ... Injured knee in first quarter of 2022 season-opener against Florida State ... Used his time off the field to serve as a mentor to the defensive linemen ... Despite injury, was still involved in every aspect of the team and serves as a team leader and an ambassador for the program ... Redshirted in 2022 ... Was in position for a breakout season in 2022 after earning Freshman All-America honors in 2021 ... The most imposing player on the LSU roster ... Extremely hard worker in all areas of the game – practice field, weight room and film room ... Strong, quick off the ball, and difficult to block ... Rarely gets beat 1-on-1

and often requires the attention of more than one offensive lineman ... Brings a great attitude to work each day ... Has the desire to be a great player ... Looked like an NFL veteran from the first time he stepped on campus ... Rated as the nation's top prep defensive lineman for the Class of 2021 ... Enrolled at LSU early and took part in spring practice prior to his rookie season ... First player in LSU history to wear No. 0 ... Recorded 19 tackles, 5.0 tackles for loss and 4.0 sacks as a true freshman in 2021 ... Majoring in interdisciplinary studies.

SOPHOMORE SEASON (2023)

Posted two tackles, one PBU and one QB hurry at Mississippi State ... Made 2023 season debut vs. Grambling, recording one tackle for loss (-2 yards).

MAASON SMITH'S CAREER HIGHS

Tackles: 6 vs. McNeese, 2021 Tackles for loss: 3.5 vs. McNeese, 2021 Sacks: 3.0 vs. McNeese, 2021

QB Hurries: 1, 2x: at Mississippi State, 2023; at Ole Miss, 2021

MAASON SMITH'S CAREER STATISTICS

YEAR	G-GS	UT	ΑT	TT	TFL	Sacks	PBU	QBH	INT	FF	FR
2021	9-4	13	6	19	5.0-29	4.0-25	0	1	0	0	0
2022	1-1	0	0	0	0	0	0	0	0	0	0
2023	2-2	2	1	3	1.0-2	0	1	1	0	0	0
Totals	12-7	15	7	22	6.0-31	4.0-25	1	2	0	0	0



Omar Speights

6-1 · 235 · Sr./Trf.
Philadelphia, Pa. (Crescent Valley HS/Oregon State)

- · 2022 First Team All-Pac 12 (Coaches)
- · 2022 Second Team All-Pac 12 (AP)
- · 2019 Freshman All-America (USA Today, FWAA, The Athletic)
- · 2019 Pac-12 Freshman of the Week vs. Washington

Standout linebacker who will factor heavily into LSU's defensive plans in 2023 ... Joined the Tigers in the spring of 2023 after transferring from Oregon State ... Went through spring drills and gained immediate respect from his teammates ... Emerged from spring as a player who will be a difference-maker for LSU this season as well as one who established himself as a team leader ... Four-year starter at linebacker at Oregon State ... First team All-Pac 12 in 2022 after leading Oregon State to a 10-win season ... Freshman All-America in 2019 ... Appeared in 45 games during his 4 years at Oregon State, starting 39 times ... Racked up 308 tackles, 25.0 tackles for loss and 5 sacks ... Graduated from Oregon State in December of 2022 with a degree in business administration ... Born and raised in Philadelphia, Pennsylvania ... His brother Jeromy also played football at Oregon State.

SENIOR SEASON (2023 at LSU)

Logged one tackle vs. Grambling ... Started in the season opener against Florida State and recorded a team-high 8 tackles in his first career game for LSU.

OMAR SPEIGHTS' CAREER HIGHS

Tackles: 18 vs. Washington, 2019
Tackles for Loss: 2.0, 2x (Last: vs. Florida, 2022 Las Vegas Bowl)
Sacks: 1.0, 4x (Last: vs. Utah State, 2021 LA Bowl)
Interceptions: 1, 3x (Last: at Washington State, 2021)
Fumble Recovery: 1, 2x (Last: at USC, 2021)

OMAR SPEIGHTS' CAREER STATISTICS

YEAR	G-GS	UT	ΑT	TT	TFL	SACKS	PBU	QBH	INT	FF	FR
2019 (OSU)	12-6	43	30	73	7.5-30	3.5-21	3	2	1-3	0	1
2020 (OSU)	7-7	32	31	63	4.5-8	1.0-2	0	0	0	0	0
2021 (OSU)	13-13	33	56	89	5.0-13	0.5-2	1	2	24	0	1
2022 (OSU)	13-13	39	44	83	8.0-21	0-0	1	4	0	0	0
2023 (LSU)	2-2	3	6	9	0-0	0-0	0	0	0	0	0
Totals	47-41	150	167	317	25.0-72	5.0-25	5	8	3-1	0	2



Ashton Stamps 6-0 · 167 · Fr. · HS Harvey, La. (Archbishop Rummel)

TRUE FRESHMAN SEASON (2023) Recorded two tackles and one PBU vs. Grambling.



Bradyn Swinson Douglasville, Ga. (Chapel Hill HS/Oregon)

Talented edge rusher who joined the Tigers after transferring from Oregon ... Signed with the Tigers in December of 2022 ... Spent 3 years at Oregon, appearing in 30 games with 1 start ... Highly-recruited prospect in the Class of 2020 ... Earned Pac-12 Defensive Lineman of the Week for his performance in Oregon's win over Ohio State in 2021.

JUNIOR SEASON (2023 at LSU)

Started at Mississippi State and recorded three tackles, one PBU and one QB hurry ... Provided one tackles and one QB hurry vs. Grambling ... Played in the season opener against Florida State and recorded 5 tackles, including one for a loss,

BRADYN SWINSON'S CAREER HIGHS

Tackles: 5, 3x (Last: vs. Florida State, 2023) Sacks: 1 3x (Last: vs. UCLA, 2021)

BRADYN SWINSON'S CAREER STATS

YEAR	G-GS	UT	ΑT	TT	TFL	Sacks	PBU	QBH	INT	FF	FR
2020 (Oregon	7-0	2	1	3	0	0	1	0	0	0	0
2021 (Oregon)	11-1	14	10	24	4.0-24	3.0-23	2	0	0	1	0
2022 (Oregon)	12-0	5	3	8	1.5-3	0	0	0	0	0	0
2023 (LSU)	3-1	3	6	9	1-6	0	1	3	0	0	0
Totals	33-2	24	20	44	6.5-33	3.0-23	4	3	0	1	0



Mason Taylor 6-5 · 245 · So./1L Plantation, Fla. (St. Thomas Aquinas High School)

- · 2022 Freshman All-SEC (Coaches, AP)
- · 2022 SEC Freshman of the Week vs. Alabama
- · 2022 SEC First-Year Academic Honor Roll

Outstanding young talent who made an immediate impact during his first season at LSU ... Goes into sophomore season as one of the nation's top tight ends after earning Freshman All-SEC honors in 2022 ... Entered 2023 season ranked second on LSU's all-time single-season list for receptions (38) and No. 3 in receiving yards (414) by a tight end ... Made Tiger Stadium erupt when he hauled in a 2-point conversion in overtime in LSU's 32-31 win over Alabama ... Does everything well on the football field ... Makes catches with ease, tremendous as a blocker in the running game especially when it comes to providing downfield blocks for a scrambling Jayden Daniels ... Comes from a football family as he dad Jason played 15 years in the NFL and is in the Pro Football Hall of Fame ... His uncle Zach Thomas is also a former NFL standout ... His brother Isaah plays football at Arizona ... Last year, head coach Brian Kelly said of Mason Taylor, "we hit a home run with Mason Taylor. He's been outstanding. I've been blessed. I've had some great tight ends. I've got seven of them right now who are active in the NFL. And Mason Taylor is as good as any freshman tight end that I've had." ... Named to First-Year SEC Academic Honor Roll for the 2022-23 academic year ... Majoring in general business.

SOPHOMORE SEASON (2023)

Started in the season opener against Florida State and tallied 4 receptions for 39 yards.

MASON TAYLOR'S CAREER HIGHS

Receptions: 6 vs. Georgia, 2022 SEC Championship Game Receiving Yards: 88 vs. Purdue, 2023 Citrus Bowl Receiving TDs: 1, 3x (Last: vs. Purdue, 2023 Citrus Bowl; First: vs. Ole Miss, 2022) Longest Reception: 38 vs. Ole Miss, 2022

MASON TAYLOR'S CAREER RECEIVING STATISTICS

YEAR	G-GS	REC.	YDS.	TD	LONG
2022	14-13	38	414	3	38 (TD)
2023	2-2	4	39	0	0
TOTAL	16-15	42	453	3	57 (TD)



Brian Thomas Jr. 6-4 · 201 · Jr. · 2L Walker, La. (Walker HS)

A big-play threat in LSU's passing game ... Big target for the Tigers who possesses tremendous speed and great hands ... Creates mismatches with cornerbacks due to his size ... Outstanding leaping ability and rarely gets beat on a 50-50 ball ... Part of LSU's receiving rotation for past two years and will continue to be a significant contributor on offense ... A natural athlete who also excelled in basketball in high school ... Turned down opportunity to play Division I basketball at a number of schools to attend LSU ... Majoring in sports administration.

JUNIOR SEASON (2023)

Logged seven receptions for 60 yards at Mississippi State ... Caught six passes for 78 yards and two TDs (covering 26 and 10 yards) vs. Grambling ... Started in the season opener against Florida State and recorded 7 receptions for 142 yards and a touchdown... Both his yards and receptions marked a carrer-high... 142 receiving yards was the fourth most by an LSU player in a season opener; it was also the first 100 yard receiving game of his career.

BRIAN THOMAS' CAREER HIGHS

Receptions: 7, 2x: at Mississippi State, 2023; vs. Florida State, 2023 Receiving Yards: 142 vs. Florida State 2023

Receiving TDs: 2 vs. Grambling, 2023 Longest Reception: 75 vs. Florida State, 2023

BRIAN THOMAS' CAREER RECEIVING STATISTICS

YEAR	G-GS	REC.	YDS. ID	LONG
2021	12-9	28	359 2	42 (TD)
2022	13-6	31	361 5	57 (TD)
2023	3-2	20	280 3	75 (TD)
TOTAL	28-17	79	1000 10	75 (TD)



Pevton Todd Punter 6-5 · 240 · So. · Sqd. West Monroe, La. (West Monroe HS)

· 2021 SEC Academic Honor Roll

Two-year squad member for the Tigers heading into 2023 \dots Redshirted as a true freshman in 2021 and then served as the backup punter to Jay Bramblett in 2022 ... LSU's backup holder on placekicks as well ... Appeared in 1 game during his career (vs. Purdue in the 2023 Citrus Bowl) ... Named to 2021 SEC Academic Honor Roll ... Majoring in Animal Science.

REDSHIRT FRESHMAN SEASON (2022)

Served as LSU's backup punter and holder for placekicks ... Played in 1 game, holding on a point-after touchdown in the Citrus Bowl win over Purdue.



Javien Toviano 6-1 · 199 · Fr. · HS **Arlington, Texas (Martin)**

Enrolled at LSU in January and took part in spring drills ... One of the nation's top cornerbacks in the Class of 2023 ... Majoring in mechanical engineering.

TRUE FRESHMAN SEASON (2023

Recorded two tackles at Mississippi State ... Posted two tackles vs. Grambling in Week 2.



Charles Turner III 6-4 · 295 · Sr. · 3L Canton, Ohio (IMG Academy)

· LSU Graduate (Interdisciplinary Studies), May 2023

Veteran offensive lineman who has developed tremendously under offensive line coach Brad Davis ... One of the top centers in the SEC going into 2023 ... Versatile player with the ability to play multiple positions on the offensive line if necessary ... Team leader ... Started 12 games at center for the Tigers in 2022 with LSU going 9-3 in those games ... Took over at center in 2022 after serving as a backup at the position in 2021 \dots Very athletic player with complete understanding of the center position . entered 2023 season aving appeared in 27 games at LSU, starting 13 times (12 at center, 1 at right tackle) ... Graduated in May of 2023 with a degree in interdisciplinary studies.

SENIOR SEASON (2023)

LSU's starting center in Weeks 1-3 vs. Florida State, Grambling and Mississippi State.



West Weeks 6-2 · 238 · Jr./1L Watkinsville, Ga. (Oconee County High School/Virginia)

Enters second season at LSU in 2023 after transferring from Virginia ... Is joined on the LSU roster by his brother, Whit ... Whit signed with the Tigers in December of 2022 and enrolled at LSU in January ... Appeared in 14 games in his first year with the Tigers after playing in 11 games as a true freshman at Virginia in 2021 ... His dad, David, was a three-year starter on the offensive line for Georgia from 1991-95 ... Joined 10 of his teammates for LSU's Study Abroad program in May of 2023 that saw the group travel to Senegal for a 10-day trip ... Majoring in entrepreneurship.

JUNIOR SEASON (2023)

Recorded two tackles at Mississippi State ... Logged a team-high six tackles in win over Grambling.

WEST WEEKS CAREER HIGHS

Tackles: 8 vs. Pittsburgh, 2021

Tackles for loss: 2.0 vs. New Mexico, 2022

Sacks: 1.0, 2x (Last: vs. New Mexico, 2022; First: vs. Virginia Tech, 2021)

Interceptions: 0

Pass Breakups: 2 vs. Pittsburgh, 2021

WEST WEEKS CAREER STATISTICS (at Virginia)

YEAR	G-GS	UT	ΑT	TT	TFL	Sacks	PBU	QBH	INT	FF	FR
2021 Virginia	11-1	15	16	31	1.0-14	1.0-14	5	2	0	0	1-0
2022 LSU	14-0	15	13	28	3.0-4	1.5-3	0	0	0	1	0
2023 LSU	3-0	1	7	8	0	0	0	0	0	0	0
Virginia Totals	11-1	15	16	31	1.0-14	1.0-14	5	2	0	1	1-0
LSU Totals	17-0	16	20	36	3.0-4	1.5-3	0	0	0	0	0
College Totals	28-1	31	36	67	4.0-18	2.5-17	5	2	0	0	1-0



t Weeks 6-3 · 217 · Fr. · HS Watkinsville, Ga. (Oconee County)

Enrolled at LSU in January and participated in spring practice ... Older brother West is also a linebacker for the Tigers ... Returned an interception for a touchdown in the spring game ... Dad played football at Georgia ... Majoring in entrepreneurship.

TRUE FRESHMAN SEASON (2023)

Made first career start at Mississippi State and led team with eight tackles while adding one QB hurry ... Logged four tackles in LSU win vs. Grambling.



Laterrance Welch Lafayette, La. (Acadiana High School)

Talented cornerback who saw action in 13 games as a true freshman ... Most of his playing time came on special teams ... Had a great spring and has positioned himself for additional playing time in 2023 ... Tremendous in coverage and a good tackler ... Proven in practice to be difficult to throw on ... Does a good job of reading the ball and reacting on the pass ... Majoring in sport administration.

SOPHOMORE SEASON (2023)

Recorded one tackle at Mississippi State ... Posted one tackle in Week 2 vs. Grambling.

Laterrance Welch's CAREER HIGHS

Tackles: 2 vs. Southern, 2022 Tackles for loss: 0 Sacks: 0 Interceptions: 0

Laterrance Welch's CAREER STATISTICS

YEAR	G-GS	UT	ΑT	TT	TFL	Sacks	PBU	QBH	INT	FF	FR
2022	13-0	4	0	4	0-0	0-0	0	0	0	0	0
2023	3-0	0	2	2	0-0	0-0	0	0	0	0	0
Totals	16-0	4	2	6	0-0	0-0	0	0	0	0	0



Fitzgerald West Jr.
Defensive fackle 6-2 · 300 · Fr./RS Lafayette, La. (Lafayette Christian Academy)

Enters second year with the Tigers after seeing action on both sides of the ball as a true freshman in 2022 ... Goes into redshirt freshman season playing defensive tackle ... Helped fill in where needed when injuries hurt depth on the offensive and defensive lines last season ... Played a total of 5 games .. Saw action on offensive line against Southern and played on defensive line against New Mexico and Purdue ... Other action came on special teams vs. Mississippi State and UAB ... Joined the Tigers after a standout career on both sides of the ball at Lafayette Christian Academy ... Took part in LSU's Study Abroad program in May of 2023 when he joined 10 of his teammates on a 10-day trip to Senegal .. Majoring in management.

REDSHIRT FRESHMAN SEASON (2023)

Logged one tackle in Week 2 vs. Grambling.

FITZGERALD WEST'S CAREER HIGHS

Tackles: 1 vs. Grambling, 2023; vs. Purdue, 2023 Citrus Bowl Tackles for Loss: 0 Sacks: 0

FITZGERALD WEST'S CAREER STATISTICS

YEAR	G-GS	UI	ΑI	11	IFL	Sacks	PBU	QBH	INI	FF	FK
2022	5-0	1	0	1	0-0	0-0	0	0	0	0	0
2023	1-0	0	1	1	0-0	0-0	0	0	0	0	0
Total	6-0	1	1	2	0-0	0-0	0	0	0	0	0



Quency Wiggins Defensive End 6-6 · 265 · Fr./RS Baton Rouge, La. (Madison Prep)

Defensive end prospect with huge upside ... Has all of the measurables and traits necessary to be a dominant defensive end for the Tigers - size, strength, work ethic, and determination to be great .. Showed a glimpse of what his future may hold with an outstanding performance vs. Purdue in the Citrus Bowl ... Had 4 tackles in bowl victory ... As a true freshman learned from some of the best at his position, working alongside the likes of BJ Ojulari and Ali Gaye each day in practice ... Local product who was a standout at Madison Prep in Baton Rouge ... Majoring in general business

TRUE FRESHMAN SEASON (2022)

Appeared in 5 games ... Recorded 5 tackles, including a career-best 4 in win over Purdue in the Citrus Bowl ... Made LSU debut in win over Mississippi State ... Had first career tackle the following week in

win over New Mexico ... Also played against Auburn and Tennessee ... Enrolled at LSU in January of 2022 and took part in spring practice.

QUENCY WIGGINS' CAREER HIGHS

Tackles: 4 vs. Purdue, 2023 Citrus Bowl Tackles for loss: 0 Sacks: 0

QUENCY WIGGINS' CAREER STATISTICS

YEAR	G-GS	UT	ΑT	TT	TFL	Sacks	PBU	QBH	INT	FF	FR
2022	5-0	3	2	5	0-0	0-0	0	0	0	0	0
2023	1-0	0	0	0	0-0	0-0	0	0	0	0	0
Totals	6-0	3	2	5	0-0	0-0	0	0	0	0	



Josh Williams **Running Back** 5-9 · 200 · Sr. · 3L Houston, Texas (The Kinkaid School)

- · LSU Graduate (Marketing) December, 2022
- · 2022 SEC Academic Honor Roll
- · 2021 SEC Academic Honor Roll
- · 2020 SEC Academic Honor Roll

Former walk-on to the team that has since earned a scholarship and become one of the top running backs on the LSU roster ... Enters fifth year with the Tigers in 2023 ... Has worked his way up from the scout team when he first arrived on campus to being one of the leading rushers for the Tigers ... Joined the team as a walk-on in 2019 and was awarded a scholarship after preseason camp in 2020 ...Turned down offers to some smaller Division I schools to attend LSU, a team that he was a huge fan of growing up ... Has proven to be a dependable back, both running the ball or in pass protection ... Equally as accomplished in the classroom, earning SEC Academic Honor Roll honors three times .. Graduated in December of 2022 with a marketing degree and with a 3.4 grade point average .. Pursuing an MBA ... Part of a group of LSU players who participated in the school's Study Abroad program in May of 2023, spending 10 days in Senegal ... Delivered the keynote speech at LSU's annual "Tribute", a graduation exercise for student-athletes held the night before graduation, in December of 2022 ... Recipient of the 2022 Percy E. Roberts Offensive Player of the Year Award for LSU.

SENIOR SEASON (2023)

Rushed four times for 17 yards, including a 1-yard TD, at Mississippi State ... Carried six times for 43 yards vs. Grambling ... Rushed for 44 yards in the season opener against Florida State.

JOSH WILLIAMS' CAREER HIGHS

Rushing attempts: 18 at Arkansas, 2022 Rushing yards: 118 at Arkansas, 2022 Rushing TDs: 1, 7x (Last: at Mississippi State, 2023) Long rush: 50 vs. at Florida, 2022

JOSH WILLIAMS' CAREER RUSHING STATISTICS

YEAR	G-GS	No.	Yards	TD	Long
2019	0-0	0	0	0	0
2020	10-0	22	88	0	30
2021	13-0	23	107	0	24
2022	11-6	97	532	6	50
2023	3-0	14	94	1	35
TOTAL	38-6	148	831	7	50



Mekhi Wingo 6-1 · 295 · Jr./1L St. Louis, Mo. (De Smet High School/Missouri)

- · 2022 Third Team All-America (AP)
- · 2022 Second Team All-SEC (Coaches, AP)
- \cdot 2022 SEC Defensive Lineman of the Week vs. Ole Miss
- · 2021 SEC Freshman All-SEC

Anchor on LSU's defensive line ... Tremendous talent who transferred to LSU after spending one season at Missouri ... Third team All-America and second team All-SEC in his first year at LSU in 2022 ... Joined LSU after a Freshman All-SEC season at Missouri ... Team leader on and off the field... One of five LSU representatives on the SEC Student-Athlete Leadership Council ... Majoring in mass communications ... Coached in high school by LSU cornerbacks coach Robert Steeples ... Took part in LSU's Study Abroad program in May of 2023 when he joined 10 of his teammates on a 10-day trip to Senegal ... Active in many community service endeavors including Baton Rouge Food Bank, the domestic violence shelter, literacy fest, and the Boys and Girls Club.

JUNIOR SEASON (2023 at LSU)

Logged three tackles, including 1.0 sack (-7 yards) at Mississippi State ... Recorded three tackles, including a 0.5 tackle for loss, vs. Grambling ... Posted four tackles in season opener vs. Florida State.

MEKHI WINGO'S CAREER HIGHS

Tackles: 7 vs. Ole Miss, 2022 Tackles for Loss: 1.5 vs. Ole Miss, 2022

Sacks: 1.5 vs. Ole Miss, 2022

Interceptions: 1 vs. North Texas, 2021 (at Missouri)

Pass Breakups: 2, 2x (Last: vs. Alabama, 2022; First: vs. Ole Miss, 2022) Fumble Recovery: 1, 2x (Last: at Arkansas, 2022; First: vs. Florida State, 2022)

Forced Fumble: 1 vs. Ole Miss. 2022

MEKHI WINGO'S CAREER STATISTICS

YEAR	G-GS	UT	ΑT	TT	TFL	SACKS	PBU	QBH	INT	FF	FR
2021 Missouri	11-3	14	13	27	2.0-8	1.0-7	0	2	1-40	0	0
2022 LSU	14-13	25	22	47	6.0-34	3.0-29	4	5	0	1	2-0
2023 LSU	3-3	3	7	10	1.5-7	0-0	0	0	0	0	0
Missouri Totals	11-3	14	13	27	2.0-8	1.0-7	0	2	1-40	0	0
LSU Totals	17-16	28	29	57	7.5-41	3.0-29	4	5	0	1	2-0
College Totals	28-19	42	42	84	9.5-49	4.0-36	4	5	1-40	1	2



Da'Shawn Womack 6-5 · 266 · Fr. · HS Parkville, Md. (St. Frances Academy)

Early enrollee who participated in spring practice ... One of the nation's top defensive ends for the Class of 2023 ... Majoring in interdisciplinary studies.

TRUE FRESHMAN SEASON (2023)

Recorded four tackles in Week 2 vs. Grambling



Ryan Yaites Jr. 6-0 · 193 · Fr. · HS Denton, Texas (John H. Guyer)

Outstanding defensive back who joined the Tigers after a stellar high school career in Texas ... Early enrollee ... Took part in spring drills ... Majoring in management.

TRUE FRESHMAN SEASON (2023)

Posted two tackles at Mississippi State.