

### FOOTBALL GAME NOTES

### **2023 SCHEDULE**

DATE	OPPONENT/TV	TIME (CT)
Sept. 3	vs. Florida State <sup>^</sup> (ABC)	L, 45-24
Sept. 9	vs. Grambling State (SECN+)	W, 72-10
Sept. 16	at Mississippi State* (ESPN)	W, 41-14
Sept. 23	vs. Arkansas* (ESPN)	W, 34-31
Sept. 30	at Ole Miss* (ESPN)	L, 55-49
Oct. 7	at Missouri* (ESPN)	W, 49-39
Oct. 14	vs. Auburn* (ESPN)	6:00 p.m.
	VOI AGDGITT (EOT IV)	0.00 p.iii.
Oct. 21	vs. Army (SECN)	6:30 p.m.
Oct. 21	vs. Army (SECN)	6:30 p.m.
Oct. 21 Nov. 4	vs. Army (SECN) at Alabama* (TBA)	6:30 p.m. TBA
Oct. 21 Nov. 4 Nov. 11	vs. Army (SECN) at Alabama* (TBA) vs. Florida* (TBA)	6:30 p.m. TBA TBA
Oct. 21 Nov. 4 Nov. 11 Nov. 18	vs. Army (SECN) at Alabama* (TBA) vs. Florida* (TBA) vs. Georgia State (TBA)	6:30 p.m. TBA TBA TBA

\* - Denotes SEC Games | ^ - neutral site All dates & times are Central and Subject to Change

### **COACH LOCATIONS**

### On The Field

Kerry Cooks, Safeties Coach Brad Davis, Offensive Line Coach Bob Diaco, Special Teams Coordinator/OLB Cortez Hankton, Recievers Coach John Jancek, Defensive Line Coach Brian Kelly, Head Coach Robert Steeples, Cornerbacks Coach Frank Willson III, Running Backs Coach

### In The Press Box

Mike Denbrock, Offensive Coordinator Matt House, Defensive Coordinator Joe Sloan, Quarterbacks Coach

### **BY THE NUMBERS**

3

Times Jayden Daniels has earned SEC Offensive POW in 2023 5 Consecut

Consecutive games **Jayden Daniels** has accounted for at least 4 TDs 15 Combine

Combined TD receptions for **Brian Thomas** and **Malik Nabers**, the most of any due nationally

### **ON THE AIR**



Chris Blair, Play-By-Play Doug Moreau, Analyst Gordy Rush, Reporter



Joe Tessitore, Play-by-Play Jesse Palmer, Analyst Katie George, Reporter

### **LSU Media Central**

Media can access the current media guide, updated statistics and game notes all in one location at **www.LSUsports.net/media**.

### **GAME SEVEN**



# October 14, 2023 Tiger Stadium · Baton Rouge, La. 6:00 p.m. CT · ESPN



#### LSU

Record 4-2, 3-1 SEC

Ranking 22 - AP | 20 - Coaches Last Game Oct. 7, 2023 vs. Missouri

W, 49-39

Head Coach Brian Kelly
Career Record 298-103-2
LSU Record 14-6
vs. Auburn 1-0
LSU vs. Auburn 32-24-1

### **Auburn**

Record 3-2, 0-2 SEC

Ranking NR - AP | NR - Coaches
Last Game Sept. 30, 2023 vs. Georgia

L, 27-20

Head Coach Hugh Freeze
Career Record 106-49
Record at Auburn 3-2

### **LSU Back In Tiger Stadium To Host Auburn on ESPN**

Saturday Night in Death Valley is back this week as LSU (4-2, 3-1 SEC) hosts Auburn (3-2, 0-2 SEC) in a crucial SEC Western Division matchup. Kickoff is set for 6 p.m. and will televised on ESPN with Joe Tessitore (pxp), Jesse Palmer (analyst) and Katie George (sideline) on the call. LSU is coming off a 49-39 road win over No. 21 Missouri last week, while Auburn enjoyed an open date. Auburn dropped a 27-20 decision to top-ranked Georgia in its last outing on Sept. 30. LSU enters the contest ranked No. 20 in the Coaches poll and No. 22 in the AP poll. Auburn is unranked. LSU won last year's meeting, 21-17, at Jordan-Hare Stadium and leads the overall series 32-24-1. The teams aren't scheduled to play next year, marking the end of a 32-year streak (1992-2023) between LSU and Auburn, LSU enters the contest with the top offense in the SEC and No. 3 nationally as the Tigers are averaging 558.3 yards per game (210.7 rushing, 337.7 passing). LSU also leads the SEC in scoring (44.8), pass efficiency (185.8 rating), offensive TDs (34), 3rd-down conversions (40-of-71, 56.3 pct) and first downs per game (28.2). LSU is No. 2 in the league in both pass offense (337.7) and rush offense (210.7). QB Jayden Daniels leads the SEC and ranks No. 2 in the nation in total offense with 398.5 yards per game (328.2 passing, 70.3 rushing). Daniels has accounted for 4 or more TDs in 5 consecutive games, the longest streak in school history. WR Brian Thomas leads the nation in TD receptions with 9. He's caught 37 passes for 603 yards, while teammate Malik Nabers is No. 2 in the nation in receiving yards (771) and second in the SEC and fifth nationally in receptions (46). RB Logan Diggs had his second straight 100-yard game vs. Missouri with a career-best 134 yards and a TD. Diggs has rushed for 488 yards and 4 TDs and ranks No. 2 in the SEC in yards per game (97.6). Defensively, the Tigers are allowing 32.3 points and 445.7 total yards a game (163.0 rushing, 282.7 passing). S Major Burns leads LSU in tackles with 42, followed S Andre Sam (41) and LB Greg Penn (40). LB Harold Perkins has 28 tackles and leads the Tigers in both tackles for loss (5.5) and sacks (2). He also has an interception, 4 pass breakups, 3 QB hurries and 2 forced fumbles.

### LSU Coach Brian Kelly: Winningest Active Coach In College Football

Brian Kelly is in his second with the Tigers and has guided LSU to a 14-6 overall mark through 20 games. After inheriting a roster with only 39 scholarship players, Kelly quickly turned LSU into a 10-win team in his first season in 2022 as the Tigers went 10-4 overall, beat Top 10 teams in Ole Miss and Alabama and won the SEC Western Division. Kelly became the most accomplished hire in LSU football history when he was named to the position in December of 2021. He joined the Tigers after 12 years and 113 wins at Notre Dame. He's 298-103-2 overall (32 years) and is the winningest active coach (all divisions) in college football. His coaching resume includes 11 10-win seasons at the FBS level (7 at Notre Dame, 3 at Cincinnati, 1 at LSU), along with 14 bowl/CFP playoff appearances and 3 National Coach of the Year honors (2009 at Cincinnati, 2012 and 2018 at Notre Dame). Kelly's record includes a 113-40 mark at Notre Dame, where he's the winningest coach in school history; 34-6 at Cincinnati (4 years), 19-16 at Central Michigan (3 years) and 118-35-2 at Grand Valley State (13 years). He won two Division II National Championships at Grand Valley State. Kelly is 1-0 vs. Auburn.

### **QUICK NOTES**

- LSU will wear a No. 3 decal on its helmet again this week to honor senior captain Greg Brooks, who was diagnosed with a brain tumor the week of the Mississippi State game. Brooks is in Memphis at St. Jude's Children's Hospital receiving treatment.
- LSU QB Jayden Daniels earned SEC Offensive Player of the Week honors for the third time this season on Monday for his performance vs. Missouri. Daniels has been the SEC Player of the Week following wins over Mississippi State. Arkansas and Mizzou.
- OT Emery Jones earned SEC Offensive Lineman of the Week honors for his performance in the win over Missouri. LSU had 2 100-yard rushers and racked up 274 rushing yards against a Missouri team that led the SEC in rushing defense at 74 yards per game.
- LSU's offense ranks in the Top 10 nationally in 6 categories: No. 1 in first downs (169), No. 3 in total offense (548.3) and 3rd-down conversions (56.3 pct.), No. 5 in scoring (44.8) and pass efficiency (185.8 rating), and No. 7 in passing (337.7).
- For only the 8th time in school history, LSU's offense vs. Missouri featured 2 100-yard rushers (**Logan Diggs**, 134 yards; **Jayden Daniels**, **130 yards**) and a 100-yard receiver (**Malik Nabers**, 146 yards).
- **Logan Diggs** has rushed for 100-yards in back-to-back games (101 vs. Ole Miss; 134 vs. Missouri) becoming the first LSU running back to do so in SEC games since Ty Davis-Price did it vs. Alabama (104) and Arkansas (106) in November of 2021.
- Against Arkansas in week 4, **Daniels** became just the 6th player in FBS history pass for 10,000 yards and rush for 4,000-yards in a career when he went over the 10,000-passing yard mark vs. the Razorbacks. In 49 career games, **Daniels** has thrown for 10,906 yards and rushed for 2,570 yards.
- Daniels has accounted for at least 4 TDs in 5 consecutive games. He's the only player in LSU history to account for 4 TDs in 5 straight

games.

- Daniels has also topped the 400-yard mark for total offense 3 times in 2023, joining Joe Burrow in 2019 as the only players in school history to do it at least 3 times in same season. Daniels has 4 games with 400 yards of total offense in his LSU career, second to only Burrow, who did it 6 times.
- WR Brian Thomas leads the nation in receiving TDs with 9. He's coming off a 4-catch, 66-yard, 1-TD effort vs. Missouri.
- WR Malik Nabers ranks No. 2 in the nation in receiving yards (771) and No. 5 in receptions (46). Nabers has caught a pass in 24 consecutive games and he's riding a streak of 4 straight 100-yard games, the third-longest streak in LSU history.
- Nabers became the 11th player in LSU history to top the 2,000-yard mark in receiving yards vs. Ole Miss with 8 catches for 102 yards. In 31 career games, Nabers has 178 receptions for 2,205 yards and 18
- With 49 career starts, senior QB Jayden Daniels ranks No. 3 among active FBS quarterbacks in games started. He trails only Bo Nix (Oregon) with 52 and Sam Hartman (Notre Dame) with 52. Daniels has started 20 straight games at LSU (14-6) after starting 29 at Arizona State from 2019-21.
- All 5 starters on LSU's offensive line have at least 16 career starts to their credit with C Charles Turner leading the way with 20. He's followed by LT Will Campbell (19), RG Miles Frazler (19), RT Emery Jones Jr. (18) and LG Garrett Dellinger (16). The group has combined for 92 career starts.
- Brian Thomas and Malik Nabers stand as the top receiving duo in the SEC as they have combined for 83 catches for 1,374 yards and 15 TDs. The duo is combining to average 13.8 receptions for 229.0 yards and 2.5 TDs per game

**Army Week** 

Stadium

**MONDAY Brian Kelly Press** Conference Noon - Lawton Room in Tiger

TUESDAY

**Player Interviews** 5:45 p.m. - Team Room in Football Ops WEDNESDAY

SEC Teleconference 10:00 a.m. - Kelly on call

**THURSDAY** 

Coach Kelly Post-**Practice Press** Conference

5:30 p.m. - Team Room at Football Ops

**Brian Kelly Radio** Show 7:00 p.m. - TJ Ribs on Acadian Thruway

No Media Availability

SATURDAY

Gameday LSU vs. Army 6:30 p.m. on SEC Network

No Media Availability

# **LSU Media Services**

### **Brian Kelly Interviews**

### **Monday Press Conference:**

LSU head coach Brian Kelly meets with the media each Monday of game week in the Lawton Room at Tiger Stadium. A link to download the press conference will be emailed to members of the media each Monday afternoon during the season. Email Michael Bonnette at mbonnet@lsu.edu to be placed on the distribution list.

### **Listen To Brian Kelly's Weekly Press Conference**

Members of the media can access the audio portion of Coach Kelly's Weekly Press Conference each Monday starting at 12:00 p.m. CT at www.LSUsports.net/live or over the radio in the Baton Rouge area on 104.5 FM.

### **SEC Teleconference**

The 14 SEC coaches are featured on a weekly teleconference each Wednesday at 10 a.m. CT during the regular season. Coach Kelly speaks for 10 minutes starting at 10 a.m. Contact the LSU Sports Information Department to obtain the phone number to access the call.

### **Thursday Post-Practice**

Coach Kelly meets with the media in the Team Meeting Room of the Football Ops Building at approx. 6:00 p.m. each Thursday during the regular season.

### LSU Plaver Interviews

LSU players are available to the media during a typical game week on **Tuesday** at 6:00 p.m. in the Team Room at Football Ops. Members of the media are not permitted to contact players on their cell phones under any circumstance.

### **LSU Video Newsfeed**

LSU will be distributing video interviews via BOX during the 2023 season. A link to download the newsfeed will be emailed to members of the media each Monday afternoon during the season. Email Michael Bonnette at mbonnet@lsu.edu to be placed on the distribution list.

### LSU Football on Social Media

facebook.com/LSUfootball twitter.com/LSUfootball instagram.com/LSUfootball twitter.com/CoachBrianKelly twitter.com/LSUMediaAlerts LSUsports.net/connect







### Communications Office · (225) 578-8226 Michael Bonnette · Assoc. AD/Communications

Coach Kelly and Player Interview Requests |

E-mail: mbonnet@lsu.edu

Kent Lowe · Sr. Assoc. Communications Director

Credentials | E-mail: clowe@lsu.edu

**Brandon Berrio · Executive Director of Social Media** and Branding

E-mail: bberri1@lsu.edu

Rece Beaugh · Graduate Assistant

E-mail: rbeaug1@lsu.edu

Kirby Koch · Graduate Assistant

E-mail: kkoch11@lsu.edu

### **South Stadium Productions**

Cody Worsham · Associate AD/Chief Brand Officer

Branding | E-mail: cworsham@lsu.edu

Emily Dixon · Assistant AD/Chief of Creative

Video | E-mail: emily@lsu.edu

Jason Feirman · Executive Director/Creative Design

Logos | E-mail: ifeirman@lsu.edu

Lindsey Thompson · Director of Football Design

Graphics | E-mail: Ithompson1@lsu.edu

Gus Stark · Director of Football Photography

Photos | E-mail: astar18@lsu.edu

### **LSU Director of Digital Media**

Todd Politz - todd@lsusp.com

**Network Operations/SEC Network** 

John Schiebe - jschieb@lsu.edu

LSU Radio

Chris Blair - chris@lsusp.com

### LSUsports.net/media

The Official Website of LSU Athletics is home to all the football information you need. Schedules, results, rosters, bios, statistics and game notes can be found and are always up to date. The Media section has SID emails, credential requests and branding information.

### CollegePressBox.com

Collegepressbox is the official media website for Division I football. Access and download game notes, quotes, statistics, media guides, headshots, logos and more for all FBS schools, conferences, postseason games, awards and the College Football Playoff. For access, please register for an account at collegepressbox.com/register.



# Brian Kelly

**Head Coach** 

@CoachBrianKelly

Overall Record: 298-103-2 LSU Record: 14-6

- · SEC Western Division Champion 2022
- · National Coach of the Year 2009, 2012, 2018
- · College Football Playoff Berths 2018, 2020
- · BCS Championship Finalist 2012
- · All-Time Winningest Coach at Notre Dame (113)
- · NCAA Division II National Champion 2002, 2003

### THE KELLY FILE

Year at LSU: Second Birthdate: October 25, 1961 in Everett, Mass. Wife: Pagui Children: Patrick, Grace, and Kenzel High School: St. John's Prepatory School (Danvers, Mass.) College: Assumption College (Mass.), 1983

### **OVERALL HEAD COACHING RECORD**

SCHOOL	YEARS	OVERALL RECORD	
Grand Valley State	1991-2003	118-35-2 (.761)	
Central Michigan	2004-06	19-16 (.543)	
Cincinnati	2006-09	34-6 (.850)	
Notre Dame	2010-21	113-39 (.743)	
LSU	2022-pres.	14-6 (.700)	
Overall	1991-2023	298-103-2	

### **PLAYING EXPERIENCE**

1979-83 Assumption College (club) - Linebacker

### **COACHING EXPERIENCE**

1987-89	Grand Valley State (graduate assistant)
1989-90	Grand Valley State (defensive coordinator)
1991-2003	Grand Valley State (head coach)
2004-06	Central Michigan (head coach)
2006-09	Cincinnati (head coach)
2010-21	Notre Dame (head coach)
2022-pres	LSU (head coach)

### YEAR-BY-YEAR HEAD COACHING RECORD

YEAR	SCHOOL	OVERALL RECORD
1991	Grand Valley State	9-3
1992	Grand Valley State	8-3
1993	Grand Valley State	6-3-2
1994	Grand Valley State	8-4
1995	Grand Valley State	8-3
1996	Grand Valley State	8-3
1997	Grand Valley State	9-2
1998	Grand Valley State	9-3
1999	Grand Valley State	5-5
2000	Grand Valley State	7-4
2001	Grand Valley State	13-1
2002	Grand Valley State	14-0
2003	Grand Valley State	14-1
2004	Central Michigan	4-7
2005	Central Michigan	6-5
2006	Central Michigan	9-4
2006	Cincinnati	1-0
2007	Cincinnati	10-3
2008	Cincinnati	11-3
2009	Cincinnati	12-0
2010	Notre Dame	8-5
2011	Notre Dame	8-5
2012	Notre Dame	12-1
2013	Notre Dame	9-4
2014	Notre Dame	8-5
2015	Notre Dame	10-3
2016	Notre Dame	4-8
2017	Notre Dame	10-3
2018	Notre Dame	12-1
2019	Notre Dame	11-2
2020	Notre Dame	10-2
2021	Notre Dame	11-1
2022	LSU	10-4
2023	LSU	4-2
TOTAL		298-103-2

When Brian Kelly was hired away from Notre Dame in December of 2021, LSU announced at the time that "the search for LSU Football's next championship head coach

The most accomplished hire in program history, Kelly wasted little time in making his impact felt, leading the Tigers to a 10-win season and the SEC Western Division title. Despite inheriting a roster with only 39 scholarship players remaining from the 2021 season, Kelly guided the Tigers to Top 10 wins over Ole Miss and Alabama along with road victories over Auburn. Florida and Arkansas.

The Tigers capped the season with a resounding 63-7 win over Purdue in the Citrus Bowl completing one of the biggest turnarounds in college football a year ago.

Kelly, who has more victories than any active coach in major college football, was named LSU's 34th head football coach on December 1, taking over a program that has won four national championships.

Kelly's 10 wins at LSU in 2022 ran his career win total to 294 in 32 years as a head coach and it marked the 11th time he led a team to 10 or more wins in a season at the FBS level. Overall, Kelly has had teams reach double-figure wins 17 times with his teams winning nine games on five other occasions. His coaching career includes 13 seasons at Grand Valley State, three at Central Michigan, four at Cincinnati, 12 at Notre Dame and one

His overall mark of 298-103-2 puts him ahead of Alabama's Nick Saban (290) and North Carolina's Mack Brown (273) on the list of most victories by an active FBS head coach. Only twice during Kelly's 32-year coaching career has he had a team finish below 500

Kelly is also one of only five active FBS coaches who have guided their programs to multiple undefeated regular seasons since 2009 and he's led teams to one berth in the BCS National Championship Game and to a pair of College Football Playoff appearances. Overall, his teams have appeared in bowl games 14 times.

Prior to taking over at LSU in 2022, Kelly spent 12 years as the head coach at Notre Dame where he became the school's winningest coach with 113 victories, moving past legendary Knute Rockne for the top spot on the list. Kelly left Notre Dame with a 113-40 overall mark and his teams averaged 10 wins a season over his last five years - 54-9 during that span - with Irish.

During his Notre Dame career, Kelly led the Irish to the 2012 BCS national title game as well as College Football Playoff appearances in 2018 and 2020. He was named National Coach of the Year by numerous outlets in 2012 and 2018. He's the only coach to win the Home Depot Coach of the Year Award more than once, and he's done it three times (2009,

In 12 seasons at Notre Dame, Kelly's teams won at least 10 games seven times, including 2021, as the Irish posted an 11-1 mark and were ranked as high as No. 5 in the nation during his final season in South Bend, Kelly's final five seasons at Notre Dame saw the Irish win at least 10 games each year, including a 12-1 mark in 2018 and 11-2 in 2019.

Individually, Notre Dame players claimed eight consensus All-America honors playing for Kelly, while the Irish had players win nine national awards during that span. Kelly's Notre Dame teams produced 55 NFL Draft picks since 2012, including 10 in the first round.

Academically under Kelly, the Irish had eight players earn the prestigious CoSIDA Academic All-America honor, and three were selected as National Football Foundation Scholar-Athletes. As a team, Notre Dame consistently ranked among the nation's top four in the NCAA's Graduation Success Rate.

Prior to joining the Irish, Kelly transformed Cincinnati into a football powerhouse, winning Big East titles in 2008 and 2009. In three years at Cincinnati, the Bearcats won 34 games and appeared in the Orange and Sugar Bowls. In 2007, Kelly led Cincinnati to the school's first-ever 10-win season with a 10-3 mark and a win in the PapaJohns.com Bowl. In his final season at Cincinnati, Kelly's team posted a 12-0 regular season mark and earned a berth to the Sugar Bowl.

Kelly's first Division I head coaching position came in 2004 when he took over at Central Michigan. In three years with the Chippewas, Kelly's teams won 19 games, claimed the Mid-American Conference title in 2006 and appeared in a bowl game for the first time in 12 years.

Kelly's first head coaching job came at Division II Grand Valley State in 1991, a position he held for 13 years. In 13 years at Grand Valley, Kelly won 118 games, won five straight conference titles and made six Division II playoff appearances. He led the Lakers to back-to-back national titles in 2002 and 2003, going 14-0 and 14-1, respectively. He won 41 games during his final three years in

A native of Everett, Mass., Kelly was a four-year letterwinner at linebacker and twotime team captain at Assumption College in Worcester, Mass. He graduated from Assumption in 1983 with a degree in political science.

Kelly and his wife Paqui have three children - Patrick, Grace and Kenzel. The Kellys are active in community outreach and have established the Kelly Cares Foundation which has donated nearly \$8 million to support causes related to the fight against breast cancer since its founding in 2008.



### **WINNINGEST ACTIVE FBS HEAD COACHES**

RANK	NAME	SCHOOL	YEARS	WINS	
1.	Brian Kelly	LSU	32	298	
2.	Nick Saban	Alabama	28	290	
3.	Mack Brown	North Carolina	34	273	
4.	Kirk Ferentz	lowa	27	203	
5	Willie Fritz	Tulane	24	201	

### **NOTABLE HONORS**

### 2018

Home Depot National Coach of the Year Stallings National Coach of the Year Bobby Dodd National Coach of the Year AP National National Coach of the Year

### 2012

AP National Coach of the Year Walter Camp National Coach of the Year Sporting News National Coach of the Year Home Depot National Coach of the Year Liberty Mutual National Coach of the Year AFCA National Coach of the Year

### 2009

Home Depot National Coach of the Year

### **BOWL EXPERIENCE**

-/			
BOWL	TEAM	OPPONENT	RESULTS
International	Cincinnati	Western Michigan	W, 27-24
Papajohns.com	Cincinnati	Southern Mississippi	W, 31-21
Orange	Cincinnati	Virginia Tech	L, 20-7
Sun	Notre Dame	Miami	W, 33-17
Champs Sports	Notre Dame	Florida State	L, 18-14
BCS Championship	Notre Dame	Alabama	L, 42-14
Music City	Notre Dame	LSU	W, 31-28
Fiesta	Notre Dame	Ohio State	L, 44-28
Citrus	Notre Dame	LSU	W, 21-17
Cotton (CFP Semi)	Notre Dame	Clemson	L, 30-3
Camping World	Notre Dame	Iowa State	W, 33-9
Rose (CFP Semi)	Notre Dame	Alabama	L, 31-14
Citrus	LSU	Purdue	W, 63-7
	International Papajohns.com Orange Sun Champs Sports BCS Championship Music City Fiesta Citrus Cotton (CFP Semi) Camping World Rose (CFP Semi)	International Cincinnati Papajohns.com Cincinnati Orange Cincinnati Sun Notre Dame Champs Sports Notre Dame BCS Championship Notre Dame Music City Notre Dame Fiesta Notre Dame Citrus Notre Dame Cotton (CFP Semi) Notre Dame Camping World Notre Dame Rose (CFP Semi) Notre Dame	International Cincinnati Western Michigan Papajohns.com Cincinnati Southern Mississippi Orange Cincinnati Virginia Tech Sun Notre Dame Miami Champs Sports Notre Dame Florida State BCS Championship Notre Dame Alabama Music City Notre Dame LSU Fiesta Notre Dame Citrus Notre Dame LSU Cotton (CFP Semi) Notre Dame Clemson Camping World Notre Dame lowa State Rose (CFP Semi) Notre Dame Alabama



LSU President William F. Tate, Coach Brian Kelly and Athletics Director Scott Woodward.



Brian Kelly with (I-r) daughter Grace, wife Paqui, sons Kenzel and Patrick.

### **TRACKING THE TIGERS**

WEEK	AP	COACHES	CFP
Preseason	5	5	
Week 2	14	14	
Week 3	14	14	
Week 4	12	13	
Week 5	13	12	
Week 6	23	23	
Week 7	22	20	
Week 8			
Week 9			
Week 10			
Week 11			
Week 12			
Week 13			
Week 14			
Week 15			

### **COACHES POLL**

RK.	TEAM	REC.	POINTS	PREV
1	Georgia (61)	6-0	1597	1
2	Michigan	6-0	1512	2
3	Ohio State (2)	5-0	1443	3
4	Florida State	5-0	1411	5
5	Penn State	5-0	1300	6
6	Washington (1)	5-0	1246	8
7	Oklahoma	6-0	1200	12
8	Oregon	5-0	1168	9
9	USC	6-0	1121	7
10	Alabama	5-1	1025	10
11	Texas	5-1	982	4
12	North Carolina	5-0	912	13
13	Ole Miss	5-1	764	15
14	Oregon State	5-1	713	16
15	Louisville	6-0	651	25
16	Utah	4-1	600	19
17	Tennessee	4-1	587	18
18	Duke	4-1	451	21
19	Washington State	4-1	370	14
20	LSU	4-2	355	23
21	Notre Dame	5-2	324	11
22	UCLA	4-1	276	NR
23	Kentucky	5-1	159	20
24	Kansas	5-1	120	NR
25	Missouri	5-1	78	22

### **AP POLL**

RK.	TEAM	REC	POINTS	PREV
1	Georgia (50)	6-0	1559	1
2	Michigan (11)	6-0	1489	2
3	Ohio State (1)	5-0	1408	4
4	Florida State (1)	5-0	1389	5
5	Oklahoma	6-0	1278	12
6	Penn State	5-0	1273	6
7	Washington	5-0	1239	7
8	Oregon	5-0	1150	8
9	Texas	5-1	1052	3
10	USC	6-0	999	9
11	Alabama	5-1	971	11
12	North Carolina	5-0	894	14
13	Ole Miss	5-1	748	16
14	Louisville	6-0	731	25
15	Oregon State	5-1	725	15
16	Utah	4-1	567	18
17	Duke	4-1	479	19
18	UCLA	4-1	438	NR
19	Washington State	4-1	412	13
20	Tennessee	4-1	344	22
21	Notre Dame	5-2	329	10
22	LSU	4-2	306	23
23	Kansas	5-1	149	NR
24	Kentucky	5-1	130	20
25	Miami	4-1	90	17

### **NOTEBOOK**

### LSU Hosts Auburn For Saturday Night in Tiger Stadium

After playing 4 of its first 6 games away from home, LSU returns to Tiger Stadium on Saturday night, hosting Auburn at 6 on ESPN in Death Valley. LSU has won 8 straight night games in Tiger Stadium and brings a 4-2 overall mark and a 3-1 SEC record into the contest. LSU is coming off a 49-39 win over No. 21 Missouri last week in Columbia. Auburn enters the contest with a 3-2 overall record and an 0-2 league mark. Auburn was off last week, but took top-ranked Georgia to the wire two weeks ago, falling 27-20 at Jordan-Hare Stadium. LSU enters the contest ranked No. 20 in the Coaches poll and No. 22 in the AP poll.

### LSU-Auburn Series: LSU leads 32-24-1

LSU holds a 32-24-1 advantage in the series that dates back to 1901 when Auburn posted a 28-0 victory in Baton Rouge. LSU won, 5-0, in the following year in Baton Rouge for its first victory in the series. The teams have met every year since 1992 when the league went to a divisional format when Arkansas and South Carolina joined the conference. Since 1992, LSU is 17-14 vs. Auburn, which includes a 21-17 victory last year at Jordan-Hare Stadium. During the 31-game streak since 1992, the LSU-Auburn game has been decided by a touchdown or less 17 times. LSU coach **Brian Kelly** is 1-0 vs. Auburn, rallying his Tigers from a 17-0 first half deficit to win, 21-17.

### **Expect The Unexpected When LSU and Auburn Get Together**

Since 1988, the LSU-Auburn series has become one of close calls and one in which the teams and the fans have come to expect the unexpected. The following is a listing of some of the notable happenings in the series since 1988:

**1988:** LSU's Tommy Hodson hit Eddie Fuller in the back of the endzone on fourth down with 1:41 left to lift the Tigers to a 7-6 win over fourth-ranked Auburn. The noise from the stadium crowd after the play registered on a seismograph across campus prompting the game to be titled "The Earthquake Game."

**1994:** Auburn intercepted five passes in the fourth quarter, returning three for TDs as the Tigers rally to post a 30-26 win over LSU in a game that become known as "The Interception Game."

1995: LSU donned white jerseys at home for the first time since the early 1980's and promptly went out and upset fifth-ranked Auburn, 12-6. LSU preserved the win with an interception in the endzone on the last play of the game. The contest was dubbed the "Bring Back the Magic" game.

**1996:** With the old Auburn Sports Arena burning to the ground a couple hundred yards away, LSU beat Auburn, 19-15, in a game titled "The Night the Barn Burned."

**1997:** Titled "The Comeback," Auburn QB Dameyune Craig engineered a 10-play, 80-yard drive late in the fourth quarter to spark the Tigers to a 31-28 upset of 10th-ranked LSU.

**2004:** Titled "The Call," Auburn appeared to have missed an extra point with 1:14 left that would have left the game tied at 9-9. However, LSU was called for a penalty on the extra point, thus giving Auburn a second chance at winning the game. The second PAT was good, and Auburn held on for a 10-9 win, snapping LSU's 10-game winning streak.

**2005:** Auburn missed five field goals, including one in overtime, as LSU held on for a 20-17 win over Auburn in Tiger Stadium. The win helped propel LSU to the SEC Western Division title and the game is now known as the "Field Goal Game."

2007: "Can't See Me" Demetrius Byrd caught a 22-yard TD pass from Matt Flynn with just one second left to send LSU to a 30-24 win over Auburn in Tiger Stadium. The play seemed to have caught Auburn off-guard as the Tigers could have attempted a 39-yard field goal for the win. However, LSU took one final shot at the endzone as Flynn connected with Byrd for the score, who then gave the "Can't See Me" gesture to the LSU student section after coming up with the catch.

**2008:** Freshman quarterback Jarrett Lee led LSU on a 7-play, 54-yard capped with an 18-yard TD pass to Brandon LaFell as the LSU Tigers rallied for a 26-21 win over Auburn. It marked the second straight year that LSU scored in the closing moments of the game to beat Auburn.

**2010:** Cam Newton rushed for 217 yards and 2 TDs in fourth-ranked Auburn's 24-17 win over undefeated and sixth-ranked LSU in Jordan-Hare Stadium. As a team, Auburn rushed for 440 yards, the most ever given up by an LSU team.

**2011:** LSU stepped out of its usual home attire and donned the Nike Pro Combat uniforms and responded with a 45-10 win in Tiger Stadium in what was the most lopsided victory (for either team) in the series.

**2012:** Trailing 10-9 at the half, No. 2 LSU held off an unranked Auburn team using a third-quarter field goal to prevail 12-10. Drew Alleman's field goal proved to be the only points for either team in the second half. Sam Montgomery had a safety and finished with 3.5 tackles for loss.

2016: Quarterback Danny Etling drove LSU the length of the field and connected with DJ Chark on 15-yard game-winning touchdown drive with no time remaining on the clock. The call was overturned by video review citing no time remaining on the clock and LSU fell to Auburn, 18-13. On the previous play, LSU was flagged for an illegal shift after picking up a first down at the Auburn 2-yard line with 0:01 to play. With the clock starting on the official's whistle, Etling - who rolled out of the pocket and found Chark for a tip-toe grab in the back-right corner of the endzone - was ruled to have received the snap after time had expired.

**2017:** Trailing 20-0 early in second quarter, LSU rallied for a 27-23 win to mark the largest comeback victory in a SEC game in Tiger Stadium for the Tigers. DJ Chark's 75-yard fourth quarter punt return got LSU to with 23-21 and then Connor Culp provided the go-ahead points on a 42-yard field goal to put the Tigers up 24-23 with 236 to go. Culp added a 36-yard field with 38 seconds left for the final margin.

**2018:** Down 21-13 midway through the fourth quarter, LSU quarterback Joe Burrow connected with Derrick Dillon for 71 yards on the first play of the drive to make it a two-point game at 21-19. After a defensive stop by LSU and with just over five minutes left in the contest, Burrow marched the Tigers down the field on a 14-play, 52-yard drive to the Auburn 24 where Cole Tracy drilled a 42-yard field goal as time expired, sending LSU to a 22-21 win over seventh-ranked Auburn in Jordan-Hare Stadium. Tracy's field goal marked the first time in school history LSU won a game on a field goal on the final play of regulation.

**2019:** No. 2 LSU overcame a pair of turnovers to defeat No. 9 Auburn, 23-20. Defensively, LSU held Auburn to 287 yards, forced 10 punts and had three sacks, as quarterback Bo Nix managed only 15-of-

35 passing for 157 yards with a touchdown and an interception. LSU was led by quarterback Joe Burrow, who posted career highs in passes (32) and attempts (42) for 321 yards with a touchdown passing and another rushing that put the homestanding Tigers ahead by 10 points early in the fourth quarter. It was the closest game LSU had in the 2019 perfect season.

**2021:** Auburn erased a 19-10 second half deficit, scoring 14 points in the fourth quarter to knock off LSU, 24-19, in Tiger Stadium.

**2022:** In **Brian Kelly's** first visit to the Plains, LSU came back from a 17-0 first half deficit, outscoring the homestanding Tigers 21-0 over the final 31 minutes of the contest to register the comeback.

### Up Next: LSU Welcomes Army to Tiger Stadium

LSU plays its eighth straight game before finally getting to an open date, when the Tigers host Army at 6:30 p.m. in Tiger Stadium. The game will be televised on the SEC Network. It's only the second meeting between LSU and Army. The teams first met in 1931 in West Point with Army posting a 20-0 win over the Tigers.

### LSU in the Polls

The Tigers remained in the Top 25 for the seventh straight week, moving up in both polls. The Tigers are No. 20 in this week's Coaches poll and No. 22 in the AP poll.

### LSU's Won 8 Straight Night Games in Tiger Stadium; BK 6-0 At Night in Death Valley

LSU enters the Auburn contest riding a streak of 8 straight night game wins in Tiger Stadium. LSU is 2-0 in night games in Tiger Stadium this year (Grambling, Arkansas) and the Tigers won all 4 of their night games in 2022 after wins over ULM and Texas A&M under the lights in 2021. LSU's last home night game loss came to Arkansas on Nov. 13, 2021 by a 16-13 count in overtime. LSU coach **Brian Kelly** is 6-0 in night games at Tiger Stadium.

### Nothing Like A Night Game in Tiger Stadium

There's not a better setting for college football than a night game in Tiger Stadium. It's not only the best atmosphere in college football, but it also creates a huge home field advantage for the Tigers. LSU has currently won 8 straight night games in Death Valley and since the turn of the century (2000-23), LSU is 103-15 in night games in Tiger Stadium. LSU went 49-5 from 2000-09, 43-7 from 2010-19 and is 11-3 in those games since 2020. Of the 15 losses since the start of the 2000 season, 8 have comes to teams ranked in the Top 10 with five of those coming to teams ranked No. 1. LSU has only 2 non-conference losses in night games in Tiger Stadium since 2000 (UAB in 2000; Troy in 2017). Here's at look at LSU's night game record in Tiger Stadium by decade since the first game was played under the lights on Oct. 31, 1931 vs. Sewanee (lost, 12-6).

Decade	Record	Pct.
1930-39	22-5-4	.726
1940-49	34-16-2	.663
1950-59	26-19-3	.552
1960-69	44-9-2	.809
1970-79	51-12-1	.805
1980-89	38-16-1	.700
1990-99	31-19-0	.630
2000-09	49-5	.917
2010-19	43-7	.870
2020-present	11-3	.821
Totals	349-111-13	.739

### LSU Wins Again Despite Double-Digit First Half Deficit

For the fifth time under **Brian Kelly**, LSU rallied from a double-digit first half deficit to win a game as the Tigers erased a Missouri 15-point second quarter lead to beat Mizzou, 49-39. LSU trailed Missouri, 22-7, at the 10:47 mark in the second quarter. From there, it was all LSU as the Tigers outscored Missouri, 42-17, the rest of the way to win. A **Harold Perkins** interception at the 5:08 mark in the second quarter ignited LSU's rally as the Tigers got to within 25-22 at halftime and then took their first lead of the game on a 42-yard TD pass from **Jayden Daniels** to **Brian Thomas** at the 6-minute mark in the third quarter. LSU nearly made it a sixth victory despite trailing by double-digits in the first half vs. Ole Miss but the Tigers came up short in that contest, 55-49. LSU trailed Ole Miss 21-7 and 28-14 in the first half only to take the lead at 35-31 early in the third quarter. Ole Miss scored with 39 seconds left to win. The following is a look at games LSU has won under BK despite trailing by double-digits in the first half:

Game	1st Half Deficit	Turning Point	Final
Miss. State	13-0 2Q	LSU scores just before half; opens 3Q with FG	LSU,31-16
At Auburn	17-0 2Q	Jay Ward returns fumble 23-yards for TD in 2Q	LSU, 21-17
Ole Miss	17-3 2Q	Joe Foucha interception in endzone on 2nd down in 3Q	LSU, 45-20
Arkansas	13-3 2Q	B.Thomas 49-yds TD reception just before half	LSU, 34-31
At Missouri	22-7 2Q	H. Perkins interception at 5:08 mark in 2Q	LSU. 49-39

### Daniels and Jones Earn SEC Player of the Week Honors

For the third time this year, **QB Jayden Daniels** has been tabbed as the SEC Offensive Player of the Week for his performance in the win over Missouri. **Daniels** is joined this week by sophomore **Emery Jones**, who earned SEC Offensive Lineman of the Week recognition. **Daniels**, who was also named SEC Player of the Week following wins over Mississippi State and Arkansas, turned in a gritty performance against Missouri, shaking off badly bruised ribs to lead the Tigers to the 49-39 victory. **Daniels** became the first player in LSU history to account for four TDs in a five straight games, throwing for three and rushing for one, as he guided a Tiger offense that racked up 533 total yards, including 274 on the ground. **Daniels** connected

TIGER TRENDS			
		Kelly	Streak
August	0-0	0-0	W1
September	3-2	6-3	L1
October	1-0 0-0	4-1	W3 L1
November January	0-0	3-1 1-1	W1
December-January  LSU's Conference Recor		1-1	VVI
at home	1-0	4-1	W3
on the road	2-1	4-4	W1
LSU's Non-Conference P	ecord		
at home	1-0	4-0	W4
on the road	0-0	0-0	L1
neutral	0-1	1-2	L1
LSU vs. Ranked Oppone		0.0	14/0
at home	0-0 1-1	2-0	W2 W1
on the road neutral	0-1	1-2 0-1	L1
LSU's Record in Games		0-1	LI
decided by 7 pts or less	1-1	4-2	
decided by 3 pts or less	1-0	4-1	W4
Away/neutral during day	2-0	5-1	W3
Away/neutral at night	0-2	1-4	L3
Home during day	0-0	0-1	L1
Home at night	2-0	7-0	W7
LSU's Record When Sco			
less than 20 points	0-0	1-1	W1
20+ points	3-1	10-3	W3
30+ points LSU's Record When Allo	3-1	10-2	L1
14 or fewer points	2-0	6-0	W6
24 or fewer points	1-0	8-1	W5
25+ points	2-2	5-5	W1
LSU's Record When			
Leading after the 1st qtr	2-0	6-1	W6
Trailing after the 1st qtr	2-1	7-4	W1
Tied after the 1st qtr	0-1	0-1	L2
Leading at halftime	2-1	9-1	W2
Trailing at halftime	2-1	5-5	W3
Tied at halftime Leading after the 3rd qtr	0-0 3-1	0-0 12-1	<u>L1</u>
Trailing after the 3rd qtr	1-1	2-5	W1
Tied after the 3rd qtr	0-0	0-0	VV1
LSU's Record With	0 0	0 0	
less than 300 yds total of	f. 0-0	2-0	W2
300+ yards total offense	3-2	9-5	L1
400+ yards total offense	3-2	8-2	L1
500+ yards total offense	4-1	10-2	W1
600+ yards total offense	1-1	2-1	L1
less than 100 yards rush	0-0	0-2	L2
100+ yards rushing	3-2	9-3	L1
150+ yards rushing 200+ yards rushing	3-1 1-1	11-2 5-1	L1 L1
250+ yards rushing	2-0	4-0	W4
less than 200 yards pass	0-0	3-1	L1
200+ yards passing	4-2	11-4	W5
300+ yards passing	3-2	7-3	W4
350+ yards passing	2-1	4-1	L1
400+ yards passing	0-1	1-2	L2
LSU's Record When Allo			
less than 200 total yards	0-0	1-0	W1
less than 300 total yards	1-0	6-0	W6
less than 400 total yards	2-0	6-1	W6
400+ yards total offense less than 100 yards rush	2-2 1-0	5-5 5-0	W1 W5
100+ yards rush	3-2	9-5	W1
less than 200 yards pass	2-0	8-1	W3
less than 300 yards pass	3-0	9-3	W4
300+ yards pass	1-2	3-2	W1

### #NFLSU

Active NEL Rosters

Active NFL Rosters		
Updated as of Sept. 27, 20		
Jamal Adams	S	SEA
Kwon Alexander	LB	NYJ
Odell Beckham Jr.	WR	BAL
Kayshon Boutte	WR	NE
Anthony Bradford	OG	SEA
Joe Burrow	QB	CIN
K'Lavon Chaisson	OLB	JAX
DJ Chark	WR	DET
Saahdiq Charles	OT	WAS
Ja'Marr Chase	WR	CIN LAC
Will Clapp Damone Clark	C LB	DAL
Lloyd Cushenberry	С	DEN
Ty Davis-Price	RB	SF
Grant Delpit	S	CLE
Clyde Edwards-Helaire	RB	KC
Neil Farrell	DT	KC
Breiden Fehoko	DT	PIT
Blake Ferguson	LS	MIA
Reid Ferguson	BUF	LS
Cordale Flott	DB	NYG
Kristian Fulton	CB	TEN
Davon Godchaux	DT	NE
Danielle Hunter	DE	MIN
Ed Ingram	G	MIN
Donte Jackson	CB	CAR
Justin Jefferson	WR	MIN
Deion Jones	LB	CAR
Arden Key	DE	TEN
Damien Lewis	OG	SEA
Terrace Marshall Jr.	WR	CAR
Tyrann Mathieu	DB	NO
Jalen Mills	FS	NE
Foster Moreau	TE	NO
BJ Ojulari	LB	ARI
Patrick Peterson Ethan Pocic	CB C	PIT CLE
Patrick Queen	LB	BAL
Duke Riley	LB	MIA
Jaquelin Roy	DT	MIN
Jay Ward	CB	MIN
Devin White	LB	TAM
Tre'Davious White	CB	BUF
Al Woods	DT	NYJ
Injured Reserve		
Jarrick Bernard-Converse	CB	NYJ
Russell Gage	WR	TAM
Jacob Phillips	LB	CLE
Derek Stingley Jr.	CB	HOU
Stephen Sullivan	TE	CAR
Trai Turner	G	NO
Practice Squad		
Micah Baskerville	LB	CHI
Jabril Cox	LB	WAS
Austin Deculus	OT	HOU
Mekhi Garner	CB DE	PHI HOU
Ali Gaye Chasen Hines	G	MIA
Rashard Lawrence	DT	MIA
Racey McMath	WR	IND
Brad Wing	P	PIT
Cade York	K	TEN

### **NOTEBOOK**

on 15-of-21 passes, including 10-of-12 in the second half, for 259 yards and three scores. He also set a career-best with 130 rushing yards as he accumulated 389 yards of total offense.

After leaving game for three plays early in fourth quarter, **Daniels** returned on LSU's next series, throwing a 35-yard pass to **Malik Nabers** and then scoring on a 35-yard run to give LSU a 35-32 advantage with 7:54 to play. He then connected with **Nabers** on a 28-yard TD pass on LSU's next possession, putting the Tigers up for good, 42-39, with 2:58 remaining. **Daniels** rallied LSU from a 22-7 first half deficit marking the fifth time in his two years with the Tigers he led his team to victory despite trailing by double-digits in first half. **Jones**, a sophomore from Baton Rouge, played a dominant game, helping the Tigers to 274 rushing yards against a Missouri defense that led the SEC and ranked No. 8 nationally in rush defense at 74.8 yards per game. LSU averaged 6.5 yards per carry and didn't have a negative play on designed runs as the Tigers produced two 100-yard rushers – the first time in 2023 Missouri allowed an opponent to top the 100-yard mark. Jones played all 73 snaps in the win as the Tigers ran their record to 4-2 overall and 3-1 in conference play. It's the first conference player of the week honor for **Jones**.

### LSU's 2023 SEC Player of the Week Honors

Game	Player	Award
Mississippi State	QB Jayden Daniels	Co-Offensive Player of the Week
	WR Malik Nabers	Co-Offensive Player of the Week
Arkansas	QB Jayden Daniels	Co-Offensive Player of the Week
Missouri	QB Jayden Daniels	Co-Offensive Player of the Week
	OT Emery Jones	Offensive Lineman of the Week

### Daniels Extends His Record Streak of Games With At Least 4 TDs to 5

**QB Jayden Daniels** extended his school-record streak of consecutive games accounting for at least 4 touchdowns to 5 in the win over Missouri when he rushed for 1 and threw for 3 in the 49-39 victory. **Daniels**' streak of consecutive games with at least 4 TDs dates back to the Grambling game in week 2 when he tossed 5 touchdown passes in the 72-10 win. Prior to last week, **Daniels** and Joe Burrow were the only players in LSU history to account for 4 TDs in 4 consecutive games. **Daniels** currently leads the SEC and ranks No. 2 in the nation in passing TDs (19), total TDs (23) and points responsible for (140). He trails only USC's Caleb Williams (22 passing TDs, 28 total TDs and 172 points responsible for) nationally in the 3 categories. Here's a look at **Daniels**' current streak:

Game	TDs Accounted For
Grambling	5 – all passing
Miss. State	4 – 2 passing, 2 rushing
Arkansas	4 – all passing
Ole Miss	4 – all passing
Missouri	4 – 3 passing, 1 rushing

### Daniels Closing In On Burrow For Career 4 TD-Responsible For Games

**QB Jayden Daniels** is closing in on Joe Burrow's LSU career record of 12 games of being responsible for at least 4 TDs. **Daniels** has 8 games where he's accounted for at least 4 TDs – 3 in 2022 and 5 this year. Burrow did it 3 times in his first year at LSU in 2018 and then followed that with 9 games of 4 or more TDs in 2019.

### Daniels Nearing 5,000 Passing Yards at LSU

**QB Jayden Daniels** goes into the Auburn game with 4,882 passing yards at LSU as he currently ranks No. 8 in LSU history on the career charts. **Daniels** is just 118 yards from becoming eighth player in LSU history to pass for 5,000 yards in a career. Tommy Hodson holds the LSU mark with 9,115 passing yards during his 4-year career from 1986-89.

### LSU Has 2 100-Yard Rushers in Win Over Missouri (And SEC's best Run Defense)

**RB Logan Diggs** and **QB Jayden Daniels** each topped the 100-yard mark in rushing yards in the win over Missouri as the Tiger racked up 274 yards on the ground against a Mizzou defense that entered the game allowing only 75 yards a contest – best in the SEC. **Diggs** led the Tigers with a career-best 134 yards and a TD, while **Daniels** also set a career-high with 130 yards and a score. It marked the first time since the Ole Miss game in 2017 that LSU has had 2 players rush for 100 yards in the same game. In that game, Derrius Guice rushed for 276 yards, while Darrel Williams added 103. Against Missouri, LSU averaged 6.4 yards per carry and didn't have any negative plays on designed rushes. For the year, LSU has only lost 10 yards on designed running plays.

## LSU Has 2 100-Yard Rushers and a 100-Yard Receiver vs. Missouri – Only 8th Time in School History

For only the 8th time in school history, LSU's offense featured a pair of 100-yard rushers along with a 100-yard receiver in the win over Missouri. **RB Logan Diggs** (134 yards) and **QB Jayden Daniels** (130 yards) both topped the 100-yard mark for rushing yards, while **WR Malik Nabers** had 146 receiving yards on 6 receptions. It's the first time since the Ole Miss game in 2017 that LSU featured 2 100-yard rushers and a 100-yard receiver in the same game – Derrius Guice, 276 rushing, Darrel Williams, 103 rushing, Darrel Williams 105 receiving. Here's a look at the 8 times LSU's offense has featured 2 100-yard rushers and a 100-yard receiver in the same game:

Year	Game	100-Yard Rushers	100-Yard Receiver
1971	Wisconsin	Paul Lyons (139), Art Cantrelle (101)	Andy Hamilton (129)
1982	Florida State	Dalton Hilliard (183), Garry James (116)	Eric Martin (121)
1986	Georgia	Harvey Williams (133), Sammy Martin (109)	Wendell Davis (108)

#### NOTEBOOK 100-Yard Receiver Year Game 100-Yard Rushers Stevan Ridley (105), Spencer Ware (102) 2010 Texas A&M Terrence Tolliver (113) 2013 Furman Jeremy Hill (143), Terrence Magee (108) Odell Beckham Jr. (204) 2015 South Carolina Derrius Guice (161), Leonard Fournette (158) Travin Dural (109) Ole Miss Derrius Guice (276), Darrel Williams (103) Darrel Williams (105) 2017 2023 Missouri Logan Diggs (134), Jayden Daniels (130) Malik Nabers (146)

#### LSU Brings SEC's Top Offense Back To Baton Rouge

LSU brings the SEC's top-rated offense into Saturday's game against Auburn as the Tigers lead the league in points per game (44.8) and total offense (548.3). LSU is No. 2 in the SEC in both passing offense (337.7) and rushing offense (210.7). LSU leads the nation in total first downs (169) and first downs per game (28.2) and they stand atop the SEC offensive TDs (35) and 3rd-down conversions (40-of-71 for 56 pct.).

### Daniels Ranks Among National Leaders in Most Passing Categories.

Six games into the season, **QB Jayden Daniels** has clearly established himself as one of the nation's top quarterbacks. The 3-time SEC Offensive Player of the Week in 2023, **Daniels** has completed 132-of-181 passes for 1,969 yards, 19 TDs, and only 2 interceptions. He's also rushed for 422 yards and four scores. Here's how he ranks both nationally and in the SEC in offensive categories:

Category	National Rank	SEC Rank	Stats
Total Offense	No. 2	No. 1	398.5 yards per game
Passing TDs	No. 2	No. 1	19
Points Responsible For	No. 2	No. 1	140
Passing	No. 3	No. 1	328.2 yards per game
Pass Efficiency	No. 2	No. 1	196.7 rating
Completion Pct.	No. 10	No. 4	72.9 (132-of-181)

### Nabers and Thomas - The Best 1-2 WR Punch in SEC

Through 6 games, **Malik Nabers** and **Brian Thomas** have established themselves as the top wide receiver combination in the SEC. The duo has combined to catch 83 passes for 1,374 yards and 15 TDs. There's no other pass-catching combination in the league with better numbers. **Nabers** is No. 2 in the SEC in total receptions (46), receptions per game (7.7), receiving yards (771) and is third in receiving TDs (6). **Thomas** leads the FBS in receiving TDs (9), and ranks No. 4 in the SEC in receiving yards (603), t-No. 3 in total receptions (37), and receptions per game (6.2). Here's how the **Nabers-Thomas** duo ranks both nationally and in the SEC:

Category Brian Thomas	National Rank	SEC Rank	Stats
Receiving TDs	No. 1	No. 1	9
Receiving Yards	No. 7	No. 4	603
Receiving Yards Per Game	No. 11	No. 4	100.5
Receptions Per Game	No. 28	No. 4	6.2
Malik Nabers			
Receiving TDs	No. 10	No. 4	6
Receiving Yards	No. 2	No. 2	771
Receiving Yards Per Game	No. 2	No. 2	128.5
Receptions Per Game	No. 5	No. 2	7.7

### Diggs Has 2nd Straight 100-Yard Game; Ranks No. 2 in SEC in Rushing

**RB Logan Diggs** had his second straight 100-yard game against Missouri, totaling a career-best 134 yards and a TD in the 49-39 victory. **Diggs** currently ranks No. 2 in the SEC in rushing yards per game with 97.6 a contest. He's the first LSU running back to have back-to-back 100-yard games in SEC play since 2021 when Ty Davis-Price did it against Alabama (104) and Arkansas (106). In 5 games (didn't play in the opener), **Diggs** has rushed for 488 yards and 4 TDs on 81 carries. He has yet to be tackled for a loss. He's averaging 6.4 yards a carry.

### Perkins Settles In At Outside Linebacker/Nickel Position

Sophomore **Harold Perkins** has found his home on the defensive side of the ball for the Tigers, playing the outside linebacker spot in LSU's base defense and then moving to the nickel position in subpackages. **Perkins** had another outstanding game against Missouri, recording 3 tackles, including one for a 3-yard loss, an interception, a pass breakup and a QB hurry in the win. It was **Perkins'** second quarter interception, when he dropped into coverage after showing blitz, that proved to be the spark the Tigers needed as LSU outscored Missouri, 42-17, from that point on. **Perkins'** interception resulted in an LSU touchdown 6 plays later as the Tigers pulled to within 22-17 late in the second quarter. Perkins, a preseason All-America selection, has 28 tackles, 5.5 tackles for loss, 2 sacks 4 pass breakups, 3 QB hurries, 2 forced fumbles and an interception through 6 games.

### Daniels Top 500-Yard Total Offense Mark vs. Ole Miss

**Jayden Daniels** topped the 500-yard mark for total offense for the first time of his career in week 5 vs. Ole Miss when he totaled 513 yards (414 passing, 99 rushing) in the contest. The 513 yards rank as the second-highest total in FBS this year (Byrum Brown of South Florida had 517 vs. Rice). **Daniels** joined only Rohan Davey and Joe Burrow as LSU players with 500-yard games to their credit. Davey did it once (540 vs. Alabama in 2001), while Burrow did it 3 times (all in 2019). **Daniels**' 513 yards vs. Ole Miss rank as the fifth-highest single-game total in LSU history.

FUTURE	FOOTBALL
2024	
Sept. 1	vs. USC (Las Vegas)
Sept. 7	NICHOLLS
Sept. 21	UCLA
Sept. 28	SOUTH ALABAMA
TBA	OLE MISS
TBA	VANDERBILT
TBA	OKLAHOMA
TBA	ALABAMA
TBA	at South Carolina
TBA	at Texas A&M
TBA	at Florida
TBA	at Arkansas
2025	
Aug. 30	at Clemson
Sept. 6	LA TECH
Nov. 22	WESTERN KENTUCKY
2026	
Sept. 5	CLEMSON
2027	
Sept. 18	at Oklahoma
зері. 10	at Okiai ioi i ia
2028	
Sept. 9	OKLAHOMA
оері. э	ORLAHOWA
2029	
Sept. 8	ARIZONA STATE
Sept. 29	RICE
<u> </u>	
2030	
Sept. 7	at Arizona State
2031	
Sept. 6	at Utah
2032	
Sept. 11	UTAH
· · ·	-

Home games in ALL CAPS

### STATISTICAL COMPARISON (2023 Season)

			CONF. (FBS)	RANKING
Category	LSU	AUB	LSU	AUB
Record:	4-2	3-2		
Conference:	3-1	0-2		
3rd Down Conversion:	.556	.349	1(3)	13(105)
Opp. 3rd Down Conversion:	.456	.348	14(109)	6(40)
4th Down Conversion	.500	.400	4(69)	9(96)
4th Down Conversion Defense	.636	.400	11(100)	4(32)
Fewest Penalties	32	27	3(54)	1(27)
Fewest Penalty Yards	269	210	3(52)	1(20)
1st Down Defense	128	77	12(110)	1(8)
1st Down Offense	169	96	1(1)	13(111)
Kickoff Return Defense	18.50	21.33	5(51)	11(91)
Kickoff Returns	18.18	25.50	13(89)	2(13)
Net Punting	40.46	39.29	6(42)	8(57)
Passing Offense	337.7	156.2	2(7)	14(119)
Passing Yards Allowed	282.7	194.2	11(119)	6(32)
Punt Returns	10.67	9.22	9(45)	12(57)
Punt Return Defense	3.00	6.83	5(26)	8(60)
Red Zone Offense	.871	.789	9(49)	12(91)
Red Zone Defense	.958	.692	14(126)	1(14)
Rushing Defense	163.0	128.6	14(94)	10(52)
Rushing Offense	210.7	202.0	2(14)	3(20)
Sacks Allowed	2.33	3.00	8(82)	11(107)
Scoring Defense	32.33	18.20	13(109)	5(25)
Scoring Offense	44.8	29.6	1(5)	11(69)
Passing Efficiency	185.80	119.92	1(5)	14(104)
Passing Efficiency Defense	147.35	116.38	13(108)	3(30)
Sacks	1.83	2.00	12(91)	9(79)
Tackles for Loss	5.3	6.0	12(85)	7(49)
Time of Possession	30	30	4(51)	5(60)
Total Defense	445.7	322.8	14(121)	6(25)
Total Offense	548.3	358.2	1(3)	13(88)
Turnover Margin	.50	.40	5(35)	6(43)
Turnovers Gained	7	10	8(80)	2(26)
Turnovers Lost	4	8	2(10)	11(61)

### THE LAST MEETING

LSU 21 Auburn 17

October 1, 2022  $\cdot$  Jordan-Hare Stadium  $\cdot$  Auburn, Ala.

### LSU Comes From 17 Down to Beat Auburn, 21-17

A 23-yard fumble return for a touchdown by Jay Ward in the second quarter sparked a rally as LSU overcame a 17-0 first half deficit to beat Auburn, 21-17, at Jordan-Hare Stadium. Auburn took an early 7-0 lead on a 53-yard TD reception by Ja'Varrius Johnson on the opening possession of the game. Auburn stretched the margin to 14-0 following a 99-yard scoring drive early in the second quarter. A 29-yard field goal gave Auburn a 17-0 advantage with 9:38 left before halftime, LSU punted on its first five possessions but found life when BJ Ojulari sacked Auburn quarterback Robby Ashford, forcing a fumble that was picked up by Ward, who raced 23-yards for a touchdown. Leading 17-7, Auburn missed a 40-yard field goal at the 1:56 mark in the second quarter and LSU took advantage, going 77 yards on 11 plays, capped with a 1-yard TD run by Jayden Daniels to pull to within 17-14 at halftime. After stopping Auburn on 4-and-10 at the LSU 37-yard line, LSU used its running game to go 63 yards on 7 plays, capped with a 20-yard TD run by John Emery to take its first lead of the game at 21-17 with 3:32 left in the third quarter. Auburn responded with a drive inside the LSU 10-yard line, however a Harold Perkins interception ended that Auburn drive. Auburn had one final chance at victory, driving to the LSU 35-yard line with just over two minutes left in the contest. However, on 2-and-11 at the LSU 36, Greg Brooks picked off Ashford at the 25-yard line, returning it 30 yards to the Auburn 45. LSU, needing only a first down to run out the clock, got it when Josh Williams moved the chains with a 3-yard run on 3-and-3 icing the victory.

Series Notes: No. 20/22 LSU will meet Auburn in football for the 58th time when the teams square off in Baton Rouge on Saturday. LSU is coming off a 49-39 victory over No. 25 Missouri last week, while Auburn had a bye week following a 27-20 loss to No. 1 Georgia. The last meeting between the two squads came in 2022, where LSU erased a 17-point deficit by scoring 21 unanswered points to come out of Jordan-Hare Stadium victorious. The Bayou Bengals hold a 32-24-1 advantage in the all-time series and a 19-6-1 advantage at their home stadium. The first meeting came in 1901 in Baton Rouge when LSU was defeated 28-0. Brian Kelly will be seeking his second career win over Auburn in this year's battle of the Tigers.

### **NOTEBOOK**

### Nabers Becomes Fifth-Fastest LSU WR to Reach 2,000 Career Receiving Yards

When LSU **WR Malik Nabers** recorded a catch-and-run of 39 yards on his third reception of the contest against Ole Miss, he became the fifth-fastest WR in program history to surpass 2,000 career receiving yards. By reaching the 2,000-yard mark in his 30th game, he sits behind only Ja'Marr Chase (24 games), Wendell Davis (26 games), Josh Reed (26 games), and Justin Jefferson (29 games) as the fastest to 2,000 yards in school history.

### **Defensive First-Timers**

Unlike the LSU offense where the Tigers returned 17 players who had at least 1 career start for the Tigers at their position, that's not the case on the other side of the ball where the defense features just 8 players with at least 1 start at LSU. The Tiger defense is starting a transfer at cornerback (**Zy Alexander** rom Southeastern Louisiana), a true freshman **Whit Weeks** or transfer **Omar Speights** (Oregon State) at linebacker, a pair of transfers at the JACK position (**Ovie Oghoufo** from Texas or **Bradyn Swinson** from Oregon), and McNeese/ Marshall transfer **Andre Sam** at safety.

## Nabers and Thomas Jr. Both Eclipse 100 Receiving Yards In 2 Straight Games – Arkansas and Ole Miss

Through 5 contests, LSU **WR Malik Nabers** and **Brian Thomas Jr.** have consistently shown they are the best receiving duo in the country. Against Ole Miss, **Nabers** and **Thomas Jr.** both finished the contest with 100-plus receiving yards for the second game in a row, marking the first time in program history a wide receiver tandem has done so. **Nabers** caught 8 passes for 102 yards against the Rebels, while **Thomas Jr.** hauled in 8 catches for 124 yards. In the matchup vs. Arkansas, **Nabers** (130) and **Thomas Jr.** (133) became the second wide receiver pair at LSU to account for more than 130 receiving yards in the same game since Ja'Marr Chase and Justin Jefferson did so against Texas in 2019.

### LSU Pulls A Rarity With 2 100-Yard Receivers, 100-Yard Rusher vs. Ole Miss

With a pair of 100-yard receivers and a 100-yard rusher against Ole Miss, LSU's offensive trio of **Malik Nabers, Brian Thomas** and **Logan Diggs** pulled a rarity in the loss to the Rebels. It marked only the seventh time in school history LSU has had 2 100-yard receivers and a 100-yard rusher in the same game. The last time it happened came against Clemson in the 2019 CFP National Championship Game when Ja'Marr Chase (221 receiving), Justin Jefferson (106 receiving) and Clyde Edwards-Helaire (110 rushing) all hit the mark. Here's a look at the list of players who have accomplished this feat:

Game (Season)	Players (Stats)
Ole Miss (2023)	Brian Thomas (124), Malik Nabers (102), Logan
	Diggs (101 rush)
Clemson (2019 CFP)	Ja'Marr Chase (221), Justin Jefferson (106),
	Clyde Edwards-Helaire (110 rush)
Ole Miss (2019)	Ja'Marr Chase (227) Justin Jefferson (112),
	Clyde Edwards-Helaire (172 rush)
Florida (2019)	Ja'Marr Chase (127) Justin Jefferson (123),
	Clyde Edwards-Helaire (134 rush)
Illinois (2001 Sugar)	Josh Reed (239), Michael Clayton (120),
	Domanick Davis (122 rush)
Kentucky (2001)	Josh Reed (160), Michael Clayton (105),
	LaBrandon Toefield (129 rush)
Miss. State (2000)	Josh Reed (113), Reggie Robinson (102),
	LaBrandon Toefield (119 rush)

## Daniels Becomes First LSU QB To Account for 4-Plus TDs in 5 Straight Games During Same Season

3 passing TDs, 1 rushing TD

With his performance against Missouri, **QB Jayden Daniels** became the first LSU QB to account for 4-plus TD's in 5 straight games in the same season. Prior to accomplishing this feat, **Daniels** was the first LSU QB to account for 4-plus TDs in four-straight games. In the last 5 games, **Daniels** has thrown 18 TD passes and run for 4 scores. Only 1 other player in LSU history has accounted for 4 TDs in 4 straight games – Joe Burrow, who did it in the final 2 games of 2018 and the first 2 games of the 2019 season. **Daniels** has now accounted for 51 TDs (36 passing, 15 rushing) in his 20-game career with the Tigers. The 51 TDs rank No. 6 in school history for a career. Burrow holds the mark with 88 and **Daniels** needs 3 more to jump into the top-5 and eclipse legendary RB Kevin Faulk's 53 total TDs.

### Here's a look at Daniels' 5-TD game streak:

Missouri

ricie 3 a look at Darliels o 1D gaine streak.		
Opponent	Daniels' TDs	
Grambling	5 passing TDs	
Mississippi State	2 rushing TDs, 2 passing TDs	
Arkansas	4 passing TDs	
Ole Miss	4 passing TDs, 1 rushing TD	

### Daniels Moves Up Career TD Responsible For List at LSU

By accounting for 4 TDs against Missouri (3 passing, 1 rushing), **QB Jayden Daniels** ran his career total to 51, which ranks No. 6 in school history. During his 20-game LSU career, **Daniels** has passed for 36 TDs and rushed for another 15. Joe Burrow holds the LSU mark with 88 TDs responsible for during his 29-game career with the Tigers. **Daniels** sits behind Kevin Faulk at No. 5 with 53 and JaMarcus Russell at No. 4 with 56.

LSU Starts Same Group On Offensive Line In First 6 Games of Season - A First Since 2013 LSU's starting 5 on the offensive line remained intact against Missouri as the Tigers used the same starting 5 for the first 6 games of the season. It's the first time since 2013 LSU has opened a season with the same starting offensive line in the first 6 games of the year. This year's LSU offensive line has combined for 92 starts and all 5 starters have at least 16 career starts to their credit with C Charles Turner leading the way with 20. He's followed by LT Will Campbell (19), RG Miles Frazier (19), RT Emery Jones Jr. (18) and LG Garrett Dellinger (16). In 2013, LSU used its same starting 5 on the offensive line for the first 8 games of the season. That starting 5 included: La'el Collins (LT), Vadal Alexander (LG), Elliot Porter (C), Trae Turner (RG), and Jeremy Hawkins (RT).

### LSU Is 5-1 After A Loss Under BK

LSU is 5-1 under head coach **Brian Kelly** is games following a loss. The Tigers were 3-1 in those games last year and are 2-0 this year. The Tigers have lost back-to-back games only once under BK, that coming last year when the Tigers dropped a 38-23 decision to Texas A&M in the regular-season finale and then fell to No. 1 Georgia, 50-30, in the SEC Championship Game.

### Daniels Joins Elite Group in FBS 10,000-Passing Yard, 2,000-Rushing Yard Club

LSU **QB** Jayden Daniels became only the 6th player in FBS history to pass for 10,000 yards and rush for 2,000 yards in a career against Arkansas in week 4. **Daniels** reached the 10,000-yard milestone on a 26-yard completion to **Brian Thomas** with 38 seconds remaining in the second quarter. **Daniels**, who spent his first 3 years at Arizona State, accomplished the milestone in the 46th game of his career. The following is a look at the other players in the 10,000-2,000 (passing-rushing) club in FBS history:

Player (Years)	School	Passing Yards	Rushing Yards
Dan LeFevour (2006-09)	Central Michigan	12,905	2,948
Jayden Daniels (2019-23)	Arizona State/LSU	10,906	2,570
Marcus Mariota (2012-14)	Oregon	10,796	2,237
Trevone Boykin (2012-15)	TCU	10,728	2,049
Robert Griffin III (2008-11)	Baylor	10,366	2,254
Colin Kaepernick (2007-10)	Nevada	10,098	4,112

**Noteworthy: Brian Kelly** coached 2 players on this list – LeFevour at Central Michigan in 2006 and **Daniels** at LSU in 2022-23.

### Daniels Joins Jordan Jefferson on LSU's 4,000-1,000-Yard (Passing-Rushing) Club

When **Jayden Daniels** connected with **Brian Thomas** on a 49-yard TD just before halftime in week 4 vs. Arkansas, he became the latest 4,000-yard passer in LSU history, topping the mark with 38 seconds left in the second quarter. In doing so, **Daniels** joined former Tiger Jordan Jefferson as the only players in school history with 4,000 passing yards and 1,000 rushing yards in an LSU uniform. **Daniels** goes into the Auburn game with 4,882 passing yards and 1,177 rushing yards during his 20-game LSU career. Jefferson finished his career with 4,733 passing yards and 1,307 rushing yards.

### Daniels Holds LSU Career Mark for Rushing Yards By A QB

**Jayden Daniels** set the LSU career rushing mark by a quarterback when bettered Jordan Jefferson's previous record of 1,018 against Mississippi State in week 3. **Daniels** needed only 16 games to break the mark. He goes into the Auburn game with 1,307 yards rushing in 20 games at LSU.

### Nabers and Thomas Add Names To Jefferson-Chase List

When **Malik Nabers** and **Brian Thomas** each went over 130 receiving yards against Arkansas, they became only the second duo in LSU history to accomplish such a feat. The only other time in school history LSU has had a pair of receivers with 130 yards or more in the same game came against Texas in 2019 when Justin Jefferson (163) and Ja'Marr Chase (147) did it in the win over the Longhorns. LSU actually had a third receiver with 100 yards in the Texas game as Terrace Marshall hauled in 6 passes for 123 yards.

### **Game Ball**

Following each win dating back to the beginning of head coach **Brian Kelly's** tenure in 2022, he and the staff present the "game ball" to a player who had the biggest impact on the win. **RB Noah Cain** received the first game ball of the season in the locker room following LSU's win over Grambling State in week 2. **WR Brian Thomas Jr.** earned the game ball for his performance against Arkansas, catching 5 passes for 133 yards and 2 TDs. Most recently, **Jayden Daniels** was awarded the game ball for his gutsy performance vs. Missouri where he accounted for 4 TDs and 389 yards of total offense (130 rushing, 259 passing) in the victory. **Greg Brooks** earned the game ball following LSU's win over Mississippi State when the team dedicated its performance to its team captain. The following is a look at LSU's game ball recipients this year:

### **SERIES HISTORY**

Year		Rankings	Date (Site)
1901	AU, 28-0	NR/NR	Nov. 20 at Baton Rouge
1902	LSU, 5-0	NR/NR	Oct. 27 at Baton Rouge
1903	AU, 12-0	NR/NR	Nov. 11 at Auburn
1908	LSU, 10-2	NR/NR	Oct. 31 at Auburn
1912	AU, 7-0	NR/NR	Nov. 9 at Mobile
1913	AU, 7-0	NR/NR	Nov. 1 at Mobile
1924	AU, 3-0	NR/NR	Oct. 25 at Birmingham
1926	LSU, 10-0	NR/NR	Oct. 16 at Montgomery
1927	LSU, 9-0	NR/NR	Oct. 15 at Montgomery
1934	LSU, 20-6	NR/NR	Oct. 13 at Baton Rouge
1935	LSU, 6-0	NR/NR	Nov. 2 at Baton Rouge
1936	LSU, 19-6	#7/NR	Nov. 14 at Birmingham
1937	LSU, 9-7	#12/#14	Nov. 13 at Baton Rouge
1938	AU, 28-6	#12/#14 NR/NR	
			Nov. 12 at Birmingham
1939	AU, 21-7	NR/NR	Nov. 18 at Baton Rouge
1940	LSU, 21-13	NR/NR	Nov. 16 at Birmingham
1941	Tie, 7-7	NR/NR	Nov. 15 at Baton Rouge
1942	AU, 25-7	NR/NR	Nov. 14 at Birmingham
1969	LSU, 21-20	#9/#14	Oct. 25 at Baton Rouge
1970	LSU, 17-9	#14/#6	Oct. 24 at Auburn
1972	LSU, 35-7	#8/#9	Oct. 14 at Baton Rouge
1973	LSU, 20-6	#10/NR	Oct. 13 at Auburn
1980	LSU, 21-17	NR/NR	Oct. 11 at Baton Rouge
1981	AU, 19-7	NR/NR	Oct. 10 at Auburn
1988	LSU, 7-6	NR/#4	Oct. 8 at Baton Rouge
1989	AU, 10-6	NR/#12	Oct. 14 at Auburn
1992	AU, 30-28	NR/NR	Sept. 19 at Auburn
1993	AU, 34-10	NR/NR	Sept. 18 at Baton Rouge
1994	AU, 30-26	NR/#11	Sept. 17 at Auburn
1995	LSU, 12-6	NR/#5	Sept.16 at Baton Rouge
1996	LSU, 19-15	#21/#13	Sept. 21 at Auburn
1997	AU, 31-28	#10/#12	Sept. 20 at Baton Rouge
1998	LSU, 31-19	#7/NR	Sept. 19 at Auburn
1999	AU, 41-7	NR/NR	Sept. 18 at Baton Rouge
2000	AU, 34-17	NR/#24	Sept. 16 at Auburn
2001	LSU, 27-14	#22/#25	Dec. 1 at Baton Rouge
2002	AU, 31-7	#10/NR	Oct. 26 at Auburn
2002	LSU, 31-7	#9/#17	Oct. 25 at Baton Rouge
2003	AU, 10-9	#5/#14	Sept. 18 at Auburn
2004	LSU, 20-17(ot)		Oct. 22 at Baton Rouge
2005		#6/#3	Sept. 16 at Auburn
	AU, 7-3		
2007	LSU, 30-24	#5/#18	Oct. 20 at Baton Rouge
2008	LSU, 26-21	#6/#10	Sept. 20 at Auburn
2009	LSU, 31-10	#9/NR	Oct. 24 at Baton Rouge
2010	AU, 24-17	#6/#5	Oct. 23 at Auburn
2011	LSU, 45-10	#1/#19	Oct. 22 at Baton Rouge
2012^	LSU, 12-10	#2/NR	Sept. 22 at Auburn
2013^	LSU, 35-21	#6/NR	Sept. 21 at Baton Rouge
2014	AU, 41-7	#15/#5	Oct. 4 at Auburn
2015^	LSU, 45-21	#13/#18	Sept. 19 at Baton Rouge
2016	AU, 18-13	#18/NR	Sept. 24 at Auburn
2017	LSU, 27-23	NR/#10	Oct. 14 at Baton Rouge
2018	LSU, 22-21	#12/#7	Sept. 15 at Auburn
2019	LSU, 23-20	#2/#9	Oct. 26 at Baton Rouge
2020	AU, 48-11	NR/NR	Oct. 31 at Auburn
2021	AU, 24-19	NR/22	Oct. 2, at Baton Rouge
2022	LSU, 21-17	NR/NR	Oct. 1 at Auburn
	- ,		

LSU's Game Ball

GamePlayerGrambling StateRB Noah CainMiss. StateS Greg Brooks Jr.ArkansasWR Brian Thomas Jr.MissouriQB Jayden Daniels

#### Daniels Keeps Adding to His List of LSU Records

Jayden Daniels, one of the most dynamic quarterbacks in college football, is back for his second season as the starter for the Tigers after leading LSU to a 10-4 mark and the SEC Western Division title in 2022. A first-team preseason All-SEC by both the media and the SEC Coaches, Daniels opened 2023 with 411 yards of total offense (347 passing, 64 rushing) against Florida State. A year ago, Daniels set LSU records for rushing yards (875) and rushing TDs (11) by a quarterback. He also became the first player in LSU history to run for 3 TDs and pass for 3 TDs in game decided in regulation (at Florida in 2022). Daniels was one of only 2 quarterbacks (other was John Rhys Plumlee of UCF) in FBS to rush for 800 yards (885) and throw for at least 2,500 yards (2,913). Here's a look at some of Daniels' notable accomplishments in his 19 games with the Tigers:

#### 2023

- 513 total yards vs. Ole Miss (414 pass, 99 rush) fifth-highest total in LSU history
- · Most total yards of offense in a season-opener in LSU history (411 vs. Florida State)
- · Most passing yards in a season-opener in school history (347 vs. Florida State)
- · Led LSU in rushing for 10th time in his career (64 yards vs. Mississippi State)
- 5 TD passes vs. Grambling, a career-best and ties for third-highest total in LSU history
- · Had his then-LSU best 425 total yards (361 passing, 64 rushing) vs. Mississippi State
- · Rushed (2) and passed (2) for 4 TDs vs. Mississippi State marking 7th time at LSU he's rushed/passed for TDs in same game (LSU is 7-0 in those games)
- · Accounted for 5 TD's against Ole Miss, becoming the first LSU QB to account for 4-plus TD's in four-straight games during the same season
- ·Added to his streak of games with 4-plus TDs accounted for by passing for 3 and rushing for 1 against Missouri

#### 2022

- · Single-season record holder for rushing yards by a quarterback (885)
- · Single-season record holder for rushing TDs by a quarterback (11)
- First player to rush for 3 TDs and pass for 3 TDs in a game decided in regulation (at Florida)
- · First player to rush for 100 yards and pass for 200 yards in a game decided in regulation (vs. Florida State)
- Became only player in school history to rush for 100 yards and pass for 200 yards in a game in same season when he did it a second time vs. Ole Miss (121 rush, 247 pass)
- Did it a third time vs. UAB with 111 rushing yards and 297 passing yards
- First quarterback to lead LSU to wins at Auburn and at Florida in same season
- · First quarterback to rush for a TD and pass for a TD in same game six times
- · 32 completions vs. Tennessee ties for No. 3 in single-game LSU history
- · 28 TDs accounted for ties for No. 4 in single-season LSU history
- · 3,798 yards of total offense (885 rushing, 2,913 passing) ranks No. 2 in single-season LSU history
- $\cdot$  Led all QBs nationally in rushing yards with 885 yards
- One of only 2 QBs nationally with 800-plus rushing yards and 2,500-plus passing yards

### Daniels Ranks No. 2 to Only Burrow at LSU in Career 400-Yard Total Offense Games

**QB Jayden Daniels** had 400 yards of total offense for the fourth time of his LSU career vs. Ole Miss with 513 vs. the Rebels. It's the third time this year **Daniels** has gone over the 400-yard mark for total offense – he opened the season with 411 yards (367 passing, 64 rushing) against Florida State. Only Heisman Trophy winner Joe Burrow has more 400-yard games in LSU history than **Daniels**. Burrow did it 6 times during his career at LSU from 2018-19. Here's a look at **Daniels**' 400-yards of total offense games:

Game (Season) Stats

UAB (2022) 408 total yards (297 passing, 111 rushing)
Florida State (2023) 411 total yards (347 passing, 64 rushing)
Miss. State (2023) 425 total yards (361 passing, 64 rushing)
Ole Miss (2023) 513 total yards (414 passing, 99 rushing)

### Mason Taylor Moves Up Tight End Receiving List

With 4 receptions against Missouri, sophomore **TE Mason Taylor** ran his career numbers to 55 receptions for 574 yards. **Taylor's** 55 receptions rank No. 7 on LSU's all-time list for a player at his position. **Taylor** is one catch short of tying Brad Boyd and needs 5 receptions to move past Robert Royal (59 catches). Richard Dickson holds the LSU record for receptions by a tight end with 90.

### Nabers Ties LSU Mark For Receptions in a Half; Fourth-Most Receiving Yards in a Half

WR Malik Nabers tied the LSU mark for receptions in a half when he caught 10 passes for 188 yards in the win over Mississippi State. The 10 receptions tied Josh Reed's previous mark set against Alabama in 2001. In that game, Reed set the SEC record with 19 receptions for 293 yards in the 35-21 LSU victory. Nabers' 188 receiving yards stand as the fourth-highest total for a half in LSU history trailing only Kayshon Boutte (199 vs. Ole Miss, 2020), Ja'Marr Chase (199 at Vanderbilt, 2019), and Terrace Marshall (195 at Missouri, 2020).

### LSU Has Punted Only 13 Times In 2023

The one person who suffers from an efficient offense is that of the punter as senior **Jay Bramblett** has punted only 13 times this year. The 13 punts are the fewest in the SEC and tie for the third-fewest among all FBS teams in 2023. **Bramblett** has made the most of his punts, averaging 42.2 yards on 13 punts. He's had 5 of his punts downed inside the 20-yard line, including one at the goal line vs. Florida State and one at the Missouri 5-yard line on their second-to-last drive of the game.

### Diggs Joins Cecil "The Diesel" In Rare LSU Company

When transfer **RB Logan Diggs** rushed for 115 yards in his LSU debut vs. Grambling, he became the first Tiger running back to go over 100 yards in his debut as a Tiger since Cecil "The Diesel" Collins did it in 1997. Collins rushed for 172 yards on 22 carries in a 24-9 win over Mississippi State in week 2 of the 1997 season. Collins didn't play in the season-opener that year against Texas-El Paso. **Diggs** leads the Tigers n rushing with 354 yards and 3 TDs on 57 carries. He's averaging 88.5 yards per game, which ranks No. 3 in the SEC.

Missouri

### LSU's Running Back Room Features 3 Who Have Rushed for 100 Yards In A Game

With the return of John Emery to the field in week 3 vs. Mississippi State, LSU's running back room features 3 players who have a 100-yard rushing game to their credit. Notre Dame transfer Logan Diggs (134) and QB Jayden Daniels (130) are the most recent to reach the 100-yard mark with 264 yards and 2 TD's combined in the win against Missouri. Emery and Josh Williams both have 100-yard games to their credit. Here's a look at the 100-yard rushers on the LSU roster, which includes QB Jayden Daniels:

Player	100-Yd Games	Breakdown
Jayden Danels	4	114 vs. Fla. State, 2022 (L); 121 vs. Ole Miss, 2022 (W); 111 vs. UAB, 2022 (W); 130 vs. Missouri, 2023 (W)
Josh Williams	2	106 at Florida, 2022 (W); 118 at Arkansas, 2022 (W)
Logan Diggs	3	115 vs. Grambling, 2023 (W), 101 vs. Ole Miss, 2023 (L); 134 vs. Missouri, 2023 (W)
John Emery	1	103 at Vanderbilt. 2020 (W)

### 11 Tigers Have Earned Their First Start in an LSU Uniform

11 players have started for the first time in an LSU uniform this season, a list that includes CB Ashton Stamps, who earned his first start vs. Ole Miss. Here's a game-by-game breakdown of first-time starters in an LSU uniform this year:

Game	First-Time Starters
Florida State	CB Zy Alexander, LB Omar Speights, JACK Ovi Oghoufo, WR Aaron Anderson, S Andre Sam
Grambling	RB Logan Diggs, CB Denver Harris
Miss. State	TE Mac Markway, LB Whit Weeks, JACK Bradyn Swinson
Arkansas	None
Ole Miss	CB Ashton Stamps

### None 20 True Freshmen Have Seen Action in 2023

LSU has played 20 true freshmen through the first 6 games of the season. Of the 20, 3 have started have started for the Tigers - LB Whit Weeks and TE Mac Markway vs. Mississippi State; and CB Ashton Stamps vs. Ole Miss. The list includes 18 scholarship players and 2 walk-ons (Jake Ibieta and Ryan Robinson). Here's the list of true freshmen who have seen action this year:

Player	Position	Games Played
Shelton Sampson	WR	2
Rickie Collins	QB	1
Jaxon Howard	JACK	2
Kyle Parker	WR	2
Da'Shawn Womack	DE	5
Ryan Yaites	S	6
Javien Toviano	S	6
Ashton Stamps	СВ	6
Kaleb Jackson	RB	6
Jeremiah Hughes	СВ	6
Whit Weeks	LB	6
Lance Heard	OT	6
DJ Chester	С	4
Jackson McGohan	TE	5
Mac Markway	TE	5
Ka'Morreun Pimpton	TE	4
Jake Ibieta	LB	1
Ryan Robinson Jr.	СВ	3
Christian Brathwaite	LB	1
Jalen Brown	WR	1

### LSU Scores TDs On Modern Day School-Record 10 Straight Possessions Against Grambling

LSU opened the Grambling game by scoring touchdowns on its first 10 possessions, a first in modern day school history. QB Jayden Daniels directed LSU on 6 TD drives in the first half before giving way to Garrett Nussmeier, who then directed the Tigers on 3 more scores. True freshman Rickie Collins guided LSU on the 10th and final scoring drive before the Tigers eventually turned the ball over on downs on their next possession.

### LSU Goes Over 300-Yards Both Passing and Rushing vs. Grambling

LSU accomplished another rare feat against Grambling as the Tigers went over the 300-yard mark in both rushing and passing yards in the win over the G-Men. LSU finished the game with 302 yards on the ground and 320 yards through the air. It's the first time since 2013 vs. Furman, and only the fourth time in school history that the Tigers managed to top the 300-yard mark in both categories. Here's a look at LSU's 300-yard rushing and passing games in school history:

Date	Opponent	Rush Yards	Pass Yards
Nov. 18, 1967	def. Mississippi State, 55-0	327	303
Sept. 30, 1989	def. Ohio, 57-6	313	306
Oct. 26, 2013	def. Furman, 48-16	332	340
Sept. 9, 2023	def. Grambling, 72-10	302	320

### **Daniels Has Fourth Game Accounting For 5 TDs**

Jayden Daniels accounted for 5 TDs in a game for the fourth time of his career in week 5 vs. Ole Miss. Daniels passed for 4 TDs and rushed for another against the Rebels. It marked the fourth time in his 19-game LSU career Daniels has been responsible for 5 touchdowns in a game. Joe Burrow did it 7 times during his career, the most in school history. Last year, Daniels became the first player in LSU history to rush for 3 TDs and pass for 3 TDs in a game decided in a regulation when he did it in the win over Florida. The following week against Ole Miss, Daniels rushed for 3 TDs and passed for 2 more in the LSU victory. Here's a look at Daniels' 5 TD games at LSU:

Year	Game	Stats
2022	at Florida	3 rush TDs, 3 pass TDs
2022	Ole Miss	2 rush TDs, 3 pass TDs
2023	Grambling	5 pass TDs
2023	at Ole Miss	4 pass TDs, 1 rush TD

### Daniels 1 of 4 LSU Quarterbacks With 5 Passing TDs in a Game

With 5 TD passes against Grambling, **QB Jayden Daniels** joined Joe Burrow, Max Johnson and Zach Mettenberger as the only players in school history to reach that total in a single-game. Burrow holds the school-record with 7 against Oklahoma in the CFP Semifinal and he has the most games with at least 5 TD passes at 6. Johnson did it against Central Michigan in 2021, while Mettenberger was the first Tiger to reach the mark against UAB in 2013. Here's a look at the LSU players with at least 5 TD passes in a game:

Player	Year	Opponent
Joe Burrow	2019	7 vs. Oklahoma, 6 at Vandy, 5 vs. Clemson, at Ole Miss, vs. Utah State, vs.Ga. Southern
Jayden Daniels	2023	5 vs. Grambling
Max Johnson	2021	5 vs. Central Michigan
Zach Mettenberger	2013	5 vs. UAB

#### **Everybody Eats**

In LSU's 72-point performance against Grambling, the Tigers had 9 players record either receiving, rushing or passing touchdowns. Jayden Daniels led the way with 5 passing touchdowns, becoming the fourth Tiger to do so in a game. Furthermore, all 5 of his touchdowns came through the air as he joined Joe Burrow (7 vs. Oklahoma in the first half of the 2019 Chick-Fil-A Peach Bowl) as the only other LSU QB with at least 5 in one half. Logan Diggs (1), Kaleb Jackson (2), Noah Cain (1) and Garrett Nussmeier all had rushing touchdowns. Brian Thomas Jr. (2), Malik Nabers (1), Kyren Lacy (1) and Mason Taylor (1) recorded receiving touchdowns. It marked the third time in program history and first time since 1977 where the Tigers had at least five rushing touchdowns and five passing touchdowns in the same contest. The following is a list of games in which LSU has scored 5 TDs rushing and passing in the same contest:

Date	Opponent	Breakdown
Nov. 21, 1936	def. Louisiana-Lafayette, 93-0	9 rush, 5 pass
Sept. 24, 1977	def. Rice, 77-0	5 rush, 5 pass
Sept. 9. 2023	def. Grambling, 72-10	5 rush. 5 pass

### BK and Dietzel Only Coaches In LSU History To Lead Tigers to 10 Wins After Dropping Opener

Last year, **Brian Kelly** joined Paul Dietzel as the only coaches in LSU history to lead their teams to a 10-win season after dropping the season-opener. In 2022, **Kelly** and the Tigers fell to Florida State, 24-23, in New Orleans and then went on to win 10 games, including victories over Ole Miss and Alabama, along with a berth in the SEC Championship Game. In 1961, fifth-ranked LSU fell to unranked Rice, 16-3, in Houston and then reeled off 10 straight victories to go 10-1 overall and win the SEC title. LSU won its 10th game that year in the Orange Bowl, beating No. 7 Colorado, 25-7.

### Brian Kelly's Won At Least 10 Games For Six Straight Seasons; Nation's Third-Longest Active Streak

LSU coach **Brian Kelly** brings a 6-year streak of winning at least 10 games into the 2023 season. In his first year at LSU, Kelly guided the Tigers to a 10-4 mark and the SEC Western Division title. **Kelly's** streak of at least 10 wins goes back to 2017 at Notre Dame when the Irish were 10-3 overall. He followed that with a 12-1 mark in 2018, 11-2 in 2019, 10-2 in 2020, and 11-1 in 2021. His six consecutive seasons of at least 10 wins trails only Nick Saban (15) and Dabo Swinney (12).

### Brooks, Campbell, Daniels and Wingo Named LSU Captains for 2023

LSU coach **Brian Kelly** announced Tuesday of Florida State game week that **Jayden Daniels, Will Campbell, Mekhi Wingo** and **Greg Brooks** will serve as team captains for the Tigers in 2023. The four captains were voted to their leadership role by their teammates. All four players are entering their second season with the Tigers and they were all starters on last year's team that won 10 games and claimed the SEC Western Division crown.

### Perkins Headlines List of 3 Tigers on AP Preseason All-America Team

LSU sophomore LB Harold Perkins Jr. is one of 3 Tigers named to the AP Preseason All-America Team. Perkins is a first-team selection, while DT Mekhi Wingo and WR Malik Nabers were both named second-team. Here's how the three players have fared in LSU's first 6 games of the season:

LB Harold Perkins: 28 tackles, 5.5 TFL, 2 sacks, 4 PBUs, 4 QB hurries, 2 forced fumbles and 1 INT

DT Mekhi Wingo: 20 tackles, 2.0 TFL, 1.5 sacks

WR Malik Nabers: 46 rec., 771 yards, 6 TDs (SEC Off. Player of Week vs. Miss. State)

### Wingo To Wear No. 18 In 2023

Junior **DT Mekhi Wingo** will wear No. 18 for the Tigers this year. He was presented the jersey by head coach **Brian Kelly** following practice on the Saturday prior to the season opener in Tiger Stadium. "The number 18 has great historical significance with our program," **Kelly** said. "It's a number that has national championship significance with Matt Mauck wearing it in 2003 and leading LSU to its first national title since 1958. He passed it on to Jacob Hester who won a national championship in 2007. "It's worn by a player who represents the traits and spirit associated with a successful program and that's Mekhi." **Wingo** quickly established himself as a leader for the Tigers on and off the field after transferring to LSU prior to the 2022 season. Last year, he earned third-team AP All-America honors as well as being a member of the SEC Football Leadership Council and a nominee for the AFCA Good Works Team. He also was one of three players to represent LSU at SEC Football Media Days in July. In May, **Wingo** was one of 11 LSU players who traveled to Africa as part of the program's first Study Abroad initiative. "This means a lot to me and I want to thank BJ (Ojulari) for showing me how to properly wear this number," **Wingo** told the team after practice. "I'm going to play my heart out and represent this number and all those who have worn it before me the right way."

### Here is a look at the players to wear ${\bf No.~18:}$

Years	Player	Position
2003	Matt Mauck	QB
2004-07	Jacob Hester	RB
2008-09	Richard Dickson	TE
2010	Richard Murphy	RB
2011	Brandon Taylor	S
2012	Bennie Logan	DT
2013	Lamin Barrow	LB
2014	Terrence Magee	RB
2015-16	Tre'Davious White	CB
2017	Christian LaCouture	DL
2017	John David Moore	FB/TE
2018	Foster Moreau	TE
2019	Lloyd Cushenberry III	С
2019	K'Lavon Chaisson	LB
2020	Chris Curry	RB
2020-21	Damone Clark	LB

Years	Player	Position
2021	Avery Atkins	PK
2022	BJ Ojulari	LB
2023	Mekhi Wingo	DT

### Campbell Awarded No. 7 Jersey; Will Wear Patch On His No. 66 Uniform

Sophomore left tackle **Will Campbell** was awarded the No. 7 jersey for the 2023. **Kelly** presented **Campbell** with his jersey following practice on the Saturday prior to the season-opener in Tiger Stadium. As an offensive lineman, the rules of college football prevent **Campbell** from actually wearing the No. 7 jersey so instead his No. 66 jersey will be accompanied by a No. 7 patch. **Campbell**, a native of Monroe, was a day 1 starter on the offensive line for the Tigers in 2022, becoming the first true freshman in school history to be the everyday starter left tackle. He capped his rookie season earning second-team All-SEC honors as well as being a Freshman All-America. "The (number) 7 has an interesting history that starts with Patrick Peterson," **Kelly** said when presenting **Campbell** his jersey. "He was an outstanding player. Prolific playmakers have worn (number) 7. I wanted to take a spin and make it about Louisiana. That's my spin. This year we wanted to highlight the group that doesn't get much notoriety. We went with Louisiana bred Will Campbell. I like the significance of the left tackle because he is a playmaker who must protect the quarterback every play." Outside of Billy Cannon's retired No. 20 jersey, the Nos. 18 and 7 are two of the most iconic LSU football numbers and have been worn by some of the all-time greats in school history.

#### LSU No. 7 (since tradition started in 2008)

Years	Player	Position
2008-10	Patrick Peterson	CB/Return Specialist
2011	Tyrann Mathieu	CB/Return Specialist
2014-16	Leonard Fournette	RB
2017	DJ Chark	WR
2019	Grant Delpit	S
2020	Ja'Marr Chase	WR
2021	Derek Stingley Jr.	CB
2022	Kayshon Boutte	WR
2023	Will Campbell	LT

### Wingo Named to Allstate Good Works Team

**DT Mekhi Wingo** is one of 11 players from the Football Bowl Division (FBS) to be selected for the 2023 Allstate AFCA Good Works Team. The Allstate AFCA Good Works Team was established in 1992 as a way to recognize college football players for their work in communities. This year's Allstate AFCA Good Works Team was selected from 136 student-athletes who were nominated from across the country. **Wingo**, a junior from St. Louis, has been a leader for the Tigers since arriving on campus last year after transferring from Missouri. A member of the SEC Football Leadership Council, **Wingo** is one of four permanent team captains for the Tigers this year. He was also selected to wear No. 18 for the Tigers, a number given to a player who best represents the traits associated with LSU football and its mission to graduate champions.

### Wingo's list of community involvement during his time at LSU include:

- · Served as a host for the Boys & Girls Club on a recent visit to the LSU Football Operations Center.
- Participated in Literacy Fest at McKinley Senior High School where he addressed the students about the importance of academics as well as being a well-rounded person.
- · Joined LSU teammates at the Baton Rouge Food Bank in August as they packed nearly 8,000 pounds of water, 32,000 pounds of food the equivalent of nearly 27,000 meals for the less fortunate in the Baton Rouge area.
- · Distributed food for victims at the Domestic Violence Shelter.
- At a community service event at the Citrus Bowl, he befriended a young girl and noticed her shoes were too small. He took it upon himself to find out what size shoes she wore and purchased her a new pair.
- As part of LSU's football leadership, he helps coordinate visits with sick children and the team. Recently he was part of a group of players who hosted a 9-year-old boy with lymphoblastic lymphoma. Mekhi and his teammates presented the child with an LSU jersey, took pictures with the family and gave him a tour of the football facility.
- Serves as LSU's representative on the SEC Football Leadership Council. The council travels to the SEC headquarters to meet with the Commissioner and others around the league to discuss their sport and the student-athlete experience.
- He was one of 11 LSU football players to Study Abroad in May. The group traveled to Senegal where they learned about the culture, participated in community service events, and engaged in activities with the youth of Senegal. The 8-day trip is the first of its kind for LSU football players to participate in.

### Josh Williams Nominated for NFF Scholar-Athlete Award

Senior running back **Josh Williams** has been nominated for the prestigious Campbell Trophy, the National Football Foundation Scholar-Athlete Award. **Williams** graduated with a 3.4 grade point average in marketing and is currently pursuing a Master's in business administration. He's a 3-time member of the SEC Academic Honor Roll. A former walk-on, **Williams** led all LSU running backs in rushing yards with 532 to go along with 6 TDs in 2022.

### Three Players from 2019 National Championship Still on Roster

This year's LSU roster features 3 players who were part of the 2019 national championship team: **RB John Emery, C Charles Turner** and **RB Josh Williams**. All three were true freshmen on the 2019 team.

### **LSU Roster Features 9 College Graduates**

LSU's roster features 9 players who have already earned their college degree. The following is a look at LSU's college graduates:

P Jay Bramblett (Notre Dame, 2022)

RB Noah Cain (Penn State, 2022)

QB Jayden Daniels (Arizona State, 2021)

OL Mason Lunsford (Maryland, 2023)

JACK Ovie Oghoufo (Texas, 2023)

DB Andre Sam (McNeese, 2021)

LB Omar Speights (Oregon State, 2022)

C Charles Turner (LSU, 2023)

RB Josh Williams (LSU, 2022)

### BK Joined Miles and McElwain As First-Year SEC Coaches To Reach League Title Game

LSU coach **Brian Kelly** joined a small group of only two other SEC coaches to take their team to the league's title game in their first season in the conference last year. **Kelly** joined Les Miles (2005) and Jim McElwain (2015 at Florida) as the only three first-year SEC coaches to reach the championship game.

### 2022 Tigers: From Cellar to Championship Game In Just One Season Under Brian Kelly

In 2022, LSU joined Arkansas in 1995 and Auburn in 2013 as the only teams to reach the SEC title game a year after finishing last in its division. LSU finished last in the SEC Western Division in 2021 with a 3-5 league mark and advanced to the 2022 SEC Championship Game with a 6-2 conference record. Arkansas was the first to do it, going 2-6 in 1994, followed by a division-winning mark of 6-2 in 1995. Auburn was next to accomplish the feat, going 7-1 in 2013 after finishing last in the SEC West in 2012 with an 0-8 mark.

### 11 Tigers Studied Abroad in Senegal In May

The mission of LSU's football under **Brian Kelly** is to "Graduate Champions". One area Kelly has emphasized for the players is to build and identity outside of football. He wants them to be more than just football players and to create a brand and image that compliments what they are doing on the field. As he did for many years at Notre Dame, **Kelly** has implemented a "Study Abroad" program for LSU football players. In its first year, 11 players traveled to Senegal for 10 days in May to have an educational experience outside of the United States. "One of the things that I have tried to do since coming to LSU is to not only set the standards and the process of building a program that graduates champions, but to help our players establish an identity outside of football," **Kelly** said. "To get the opportunity to study abroad is an experience that student-athletes really don't get the chance to do so for our players to be able to participate in this unique educational program is something that I think will have a lifelong impact on them. I want our players to have the opportunity to see things from a different perspective and to really take ownership in their studies and to understand that there's much more out there than just being a football player. The opportunities of being an LSU football player go far beyond the field so I want to use the study abroad program to help them understand that. This is one of those pieces that we can continue to build on as we work with their identity outside of football and they are excited about it."

### The 11 players who took part in the trip to Senegal include:

OL Bo Bordelon RB Noah Cain WR Chris Hilton OT Emery Jones, Jr. WR Malik Nabers WR Javen Nicholas LS Slade Roy LB West Weeks DL Fitzgerald West RB Josh Williams DT Mekhi Wingo

RECORD BOOK WATCH						
CAREER RUSHING YARDS BY A QUA 1. 1,307 Jayden Daniels 2022-present	RTERBACK	5. 6,654	Herb Tyler (778 rush, 5,876 pass)	1995-98		
2. 1,018 Jordan Jefferson 2008-11 3. 938 Lee Hedges 1949-51		6. 6,189	Jayden Daniels (1,307 rush, 4,882 pass)	2022-prese	nt	
4. 890 Fred Haynes 1966-68 5. 829 David Woodley 1976-79		7. 6,010	Jamie Howard (-148 rush, 6,158 pass)	1992-95		
6. 821 Nelson Stokley 1965-67		8 5,751	Jordan Jefferson (1,018 rush, 4,733 pass)	2008-11		
7. 778 Herb Tyler 1995-98 8. 767 Joe Burrow 2018-19		9. 5,470	2 Zach Mettenberger (-313 rush, 5,783 pass)	2011-13		
9. 671 Paul Lyons       1970-72         10. 617 Marcus Randall       2001-04		10. 5,127	Alan Risher	1980-82		
CAREER RUSHING TDS BY A QUART	ERBACK		(542 rush, 4,585 pass)			
1. 23 Herb Tyler 1995-98		CAREE	R TOUCHDOWN PAS	SSES		
2. 15 Jayden Daniels 2022-present		1. 76	Joe Burrow	2018-19		
15 David Woodley 1977-79		2. 69	Tommy Hodson	1986-89		
4. 13 Alan Risher 1980-82 13 Nelson Stokley 1965-67		3. 52	JaMarcus Russell	2004-06		
6. 12 Joe Burrow 2018-19		4. 40	Herb Tyler	1995-98		
12 Jordan Jefferson 2008-11		5. 37	Matt Mauck	2001-03		
8. 10 Steve Ensminger 1976-79		6. 36	•	2-present		
9. 9 Jeff Wickersham 1982-85		7. 35	Zach Mettenberger	2011-13		
10. 8 Bert Jones 1970-72		8. 34 34	Jamie Howard Jordan Jefferson	1992-95		
8 Mike Hillman 1967-69				2008-11		
		10. 32	Jarrett Lee	2008-11		
CAREER PASSING YARDS						
1. 9,115 Tommy Hodson (674-1,163)	1986-89		R TD'S RESPONSIBL			
2. 8,565 Joe Burrow (621-906)	2018-19	1. 88	Joe Burrow (12 rush, 76 pa		2018-19	
3. 6,921 Jeff Wickersham (587-1,005)	1982-85	2. 71	Tommy Hodson (2 rush, 6		1986-89	
4. 6,625 JaMarcus Russell (493-797) 5. 6,158 Jamie Howard (459-934)	2004-06 1992-95	3. 63	Herb Tyler (23 rush, 40 pa		1995-98	
6. 5,876 Herb Tyler (434-715)	1995-98	4. 56 5. 53	JaMarcus Russell (4 rush, Kevin Faulk (46 rush, 4 rec, 2		2004-06 1995-98	
7. 5,783 Zach Mettenberger (407-659)	2011-13	6. <b>51</b>	Jayden Daniels (15 rush, 3		2022-present	
9. 4,882 Jayden Daniels (398-569)	2022-present	7. 50	Dalton Hilliard (44 rush, 6	•	1982-85	
9. 4,733 Jordan Jefferson (397-678)	2008-11	8. 46	Jordan Jefferson (12 rush,		2008-11	
10. 4,586 Danny Etling (325-544)	2016-17	9. 44	Alan Risher (13 rush, 31 pa		1980-82	
CAREER RECEPTIONS		10. 42	Leonard Fournette (40 rush,	1 rec, 1 KOR)	2014-16	
	1984-87					
1. 183 Wendell Davis (2,708 yards) 2. 182 Michael Clayton (2,582 yards)	2001-03	CAREE	R RECEPTIONS BY A	TIGHT EN	D	
3. 175 Brandon LaFell (2,517 yards)	2006-09	1. 90	Richard Dickson	2006-09		
4. 167 Josh Reed (3,001 yards)	1999-2001	2. 87	Mitch Andrews	1982-85		
5. 165 Justin Jefferson (2,415 yards)	2017-19	3. 75	Malcolm Scott	1979-82		
6. 160 Early Doucet (1,943 yards)	2004-07	4. 71	David LaFleur	1993-96		
7. 154 Dwayne Bowe (2,403 yards)	2003-06	5. 59	Robert Royal	1998-01		
8. 152 Eric Martin (2,625 yards)	1981-84	6. 56	Brad Boyd	1971-74		
9. 149 Jerel Myers (1,843 yards)	1999-2000	<b>7. 55</b> 8. 52	Mason Taylor 2022 Foster Moreau	<b>2-present</b> 2015-18		
10. 146 Malik Nabers (2,205 yards)	2021-present	52 52	Chris Hill	1992-95		
CAREER RECEIVING VARRE		10. 48	Brian Kinchen	1984-87		
CAREER RECEIVING YARDS  1. 3,001 Josh Reed (167 catches)	1999-2001		2.16.1.1.1.16.16.1	.00.0.		
<ol> <li>3,001 Josh Reed (167 catches)</li> <li>2,708 Wendell Davis (183 catches)</li> </ol>	1984-87	PAT'S	MADE IN A SINGLE G	AME		
3. 2,625 Eric Martin (152 catches)	1981-84	1. 10	Bobby Moreau vs. Rice	,, <u> </u>	1977	
4. 2,582 Michael Clayton (182 catches)	2001-03	2. 9	Damian Ramos, Grambli	ng State	2023	3
5. 2,517 Brandon LaFell (175 catches)	2006-09	9	Cade York vs. Oklahoma*	•	2019	
6. 2,415 Justin Jefferson (165 catches)	2017-19	9	Cade York at Vanderbilt		2019	
7. 2,403 Dwayne Bowe (154 catches)	2003-06	9	Colby Delahoussaye vs. N	ew Mexico St.	. 2014	
8. 2,340 Odell Beckham Jr. (143 catches)	2011-13	9	Wade Richey vs. New Me:	xico State	1996	
9. 2,205 Malik Nabers (146 catches)	2021-present	9	Drew Alleman vs. Idaho		2012	
10. 2,196 Tony Moss (132 catches)	1986-89	6. 8	Cade York vs. Arkansas	O	2019	
		8	Cade York vs. Northweste		2019	
CAREER TOTAL YARDS		8 g	Trend Domingue vs. Texa		2015	
1. 9,332 Joe Burrow 2018-19		8 8	Colby Delahoussaye at Mis Colby Delahoussaye vs. U.		2013 2013	
(676 rush, 8,565 pass)		8	Colt David vs. North Texas		2005	
2. 8,938 Tommy Hodson 1986-89		8	Pedro Suarez vs. San Jose		1991	•
(-177 rush, 9,115 pass)		8	David Browndyke vs. Cal			
3. 6,705 Jeff Wickersham 1982-85 (-216 rush, 6,921 pass)		8	Mark Lumpkin vs. Ole Mis		1970	
4. 6,704 JaMarcus Russell 2004-06		8	Mike Conway vs. Oregon		1977	
(79 rush, 6,625 pass)		* - Deno	tes Bowl Game			

RECO	ORD BOOK WATCH						
CONS	ECUTIVE COMPLETION	IS			28	vs. Florida (2nd)	2015
	Joe Burrow (at Ole Miss)		2019		28	vs. New Mexico State (2nd)	2014
	JaMarcus Russell (vs. Mississi	nni State)	2006		28	at Mississippi State (4th)	2013
	Matt Mauck (vs. Louisiana Ted	•	2003		28	vs. Georgia Tech* (2nd)	2008
	Chad Loup (vs. Arkansas)	21.1)	1993		28	at Arizona State (4th)	2005
	Jayden Daniels (vs. Mississi	opi State)	2023		28 28	vs. Louisiana Tech (1st)	2003 1996
	Joe Burrow (at Alabama)	-	2019		28	vs. New Mexico State (2nd) vs. Ole Miss (4th)	1970
	Jayden Daniels (at Ole Miss)		2023		28	vs. Tulane (1st)	1965
12	Joe Burrow (vs. Arkansas)		2019		28	vs. Louisiana-Lafayette (3rd)	1936
12	Joe Burrow (vs. Florida)		2019				
12	Joe Burrow (at Vanderbilt)		2019	RF	CFP	TIONS IN A HALF	
	Zach Mettenberger (at Mississ		2013	1.		Malik Nabers (at Mississippi St.)	2023
	Tommy Hodson (at Tennesse	e)	1988			(1st, 188 yards)	
	Jeff Wickersham (at Tulane)		1985		10	Josh Reed (at Alabama)	2003
12	Alan Risher (vs. Rice)		1981	0	0	(1st, 137 yards)	0010
				3.	9	Justin Jefferson (vs. Oklahoma) (1st, 186 yards)	2019
	S IN A SEASON WITH		SSING TD		9	Brandon LaFell (vs. Troy)	2008
1. 6	Jayden Daniels	2022			_	(2nd, 110 yards)	
2. 5	Joe Burrow	2019			9	Michael Clayton (at Alabama)	2003
5	Herb Tyler	1998			_	(1st, 103 yards)	
3. 4 4	Herb Tyler Bert Jones	1997 1972			9	Michael Clayton (vs. W. Illinois)	2003
4	bert Jones	1972			9	(1st, 134 yards) Josh Reed (at Alabama)	2001
					J	(2nd, 156 yards)	2001
	ER GAMES WITH A RU		G TD		9	Wendell Davis (vs. Ole Miss)	1986
1. 11	Herb Tyler	1995-98				(2nd, 147 yards)	
2. 9	Jayden Daniels	2022-Present					
3. 8	Joe Burrow	2018-19		RE	CEI\	/ING YARDS IN A HALF	
4. 7 5. 5	Bert Jones	1970-72		1.		Kayshon Boutte (vs. Ole Miss)	2020
5. 5	Alan Risher	1980-82				(2nd, 8 rec.)	
	DECENTING VARRO IN	4 ONIOLE 0 414E			199	Ja'Marr Chase (at Vanderbilt)	2019
	RECEIVING YARDS IN			3.	105	(1st, 7 rec.)	2020
	8 Kayshon Boutte vs. Ole Misss (1		2021	٥.	195	Terrace Marshall Jr. (at Missouri) (2nd, 8 rec.)	2020
2. 293	Josh Reed at Alabama (19 o	·	2001	4.	188	Malik Nabers (at Mississippi St.)	2023
3. 248 <b>4. 239</b>	Todd Kinchen vs. Mississippi Malik Nabers at Mississippi St		1991 <b>2023</b>			(1st, 10 rec.)	
5. 235	Terrace Marshall Jr. at Misso		2021	5.	186	Justin Jefferson (vs. Oklahoma)	2019
6. 229	Ja'Marr Chase at Vanderbill		2019			(1st, 9 rec.)	
7. 227	Justin Jefferson vs. Oklahom		2019	6.	165	Todd Kinchen (at Mississippi St.)	1991
227	Ja'Marr Chase at Ole Miss (	,	2019	7.	162	(2nd, 7 rec.) Ja'Marr Chase (vs. Clemson)	2019
8. 221	Ja'Marr Chase vs. Clemson	(9 catches)	2019	٧.	102	(1st, 6 rec.)	2019
10. 209	Eric Martin vs. Alabama (8 d	catches)	1983	8.	160	Josh Reed (vs. Auburn)	2001
* - SEC	Record					(1st, 8 rec.)	
				9.	156	Josh Reed (at Alabama)	2001
MOST	POINTS SCORED IN A	SINGLE GAME		10	150	(2nd, 9 rec.)	2010
	A, SINCE 1933)			10.	152	Ja'Marr Chase (vs. Ole Miss) (1st, 6 rec.)	2019
1. 93	vs. Louisiana-Lafayette		1936		152	Eric Martin (at Alabama)	1983
2. 77	vs. Rice		1977		.02	(1st, 5 rec.)	
3. 72	vs. Grambling State		2023			(131, 3 166.)	
72 5. 70	at Texas A&M (70T) vs. Arkansas State		2018 1991	РΔ	SSII	NG TD'S IN A HALF	
5. 70 6. 66	at Vanderbilt		2019	1.		Joe Burrow (1st; vs. Oklahoma)	2019
66	vs. Wyoming		1977	2. :		Joe Burrow (1st; vs. Georgia Southern)	2019
8. 65	vs. Northwestern State		2019		5	Jayden Daniels (1st; vs. Grambling St.)	2023
9. 63	vs. Purdue		2022	4. 4		Max Johnson (1st; vs. Central Michigan)	2021
63	vs. Oklahoma		2019			Joe Burrow (1st; at Vanderbilt)	2019
63	vs. New Mexico State		2014			Matt Mauck (1st; vs. Louisiana Tech)	2003
63	vs. Idaho		2012			Herb Tyler (1st; vs. Akron) Steve Ensminger (1st; vs. Rice)	1997 1977
63	at Kentucky		1997		_	Steve Ensiminger (1st, vs. ruce)	1377
63	vs. New Mexico State		1996	Not	<b>e</b> : 2n	d-half record is 3, 8x (since 1943); Last: M	lax Johnson at Mississippi
63	vs. Baylor			St.,	2021		
MOST	POINTS IN A QUARTE	D					
1. 37	vs. Southern (1st)	n	2022			IDOWNS IN A HALF	
1. 37 35	vs. Rice (3rd)		1977	1.		vs. Oklahoma (1st; 2019)	
35	at Tulane (4th)		1958	2.		vs. Grambling St. (1st; 2023)	
3. 30	vs. Troy (4th)		2008	4.		vs. Georgia Southern (1st; 2019) vs. Central Michigan (1st; 2021)	
4. 28	vs. Grambling State (2nd)		2023	⊣.		at Vanderbilt (1st; 2019)	
28	vs. Oklahoma (2nd)		2019			vs. Louisiana Tech (1st; 2003)	
28	at Vanderbilt (1st)		2019			vs. Akron (1st; 1997)	
28	vs. Southern Miss (3rd)		2016			vs. Ohio (1st; 1989)	
						vs. Rice (1st; 1977)	
					4	vs. Fordham (2nd; 1946)	

### **ASSISTANT COACHES**



Kerry Cooks Safeties

YEAR AT LSU: Second
BIRTHDATE: March 28, 1974
HOMETOWN: Irving, Tx.
WIFE: El

CHILDREN: Kerrington, Kenadee lowa, 2000



**Brad Davis**Offensive Line

YEAR AT LSU: Third BIRTHDATE: February 17, 1980 HOMETOWN: Baton Rouge, La.

HOMETOWN: Baton Rouge, La. WIFE: Anecia
CHILDREN: Bradley, Brayden
COLLEGE: Oklahoma, 2003



Mike Denbrock
Offensive Coordinator

YEAR AT LSU: BIRTHDATE: HOMETOWN:

Second January 29, 1964 Homer, Mich. Dianne Chance

CHILDREN: Chance
COLLEGE: Grand Valley State, 1987



**Bob Diaco** Special Teams Coordinator/OLB Coach

YEAR AT LSU: BIRTHDATE: HOMETOWN: COLLEGE:

First Feb. 19, 1973 Cedar Grove, N.J. Iowa, 1995



**Cortez Hankton**Passing Game Coordinator/Wide Receivers

YEAR AT LSU: BIRTHDATE: HOMETOWN: FIANCEE: CHILDREN:

COLLEGE:

Second Jan 20, 1981 New Orleans, La. Shon Trip, Cruz Texas Southern, 2002



Matt House
Defensive Coordinator

YEAR AT LSU: BIRTHDATE: HOMETOWN: WIFE: CHILDREN:

COLLEGE:

U: Second May 17, 1978 Harrison, Mi. Jessi Jackson, Jak

Jessi Jackson, Jake, Avery, Trent Michigan State, 2000



John Jancek
Defensive Line

YEAR AT LSU: BIRTHDATE: HOMETOWN: WIFE:

SU: Second :: April, 1968 N: Muskegon, Mich. Kelly

KIDS: Zac, Brock, Jack, Brady COLLEGE: Grand Valley State, 1991



Jimmy Lindsey
Defensive Line

YEAR AT LSU: BIRTHDATE: HOMETOWN:

August 22, 1977 Sacramento, Ca. Lauren Kiara

CHILDREN: Kiara
COLLEGE: Chattanooga, 2001



Joe Sloan Quarterbacks

YEAR AT LSU: BIRTHDATE: HOMETOWN: WIFE: CHILDREN:

COLLEGE:

Second December 6, 1986 Chester, Va. Taylor Whitley East Carolina, 2008



**Robert Steeples** 

Cornerbacks

YEAR AT LSU: BIRTHDATE: HOMETOWN: WIFE: CHILDREN: COLLEGE: Second November 27, 1989 St. Louis, Mo. Evelyn Yara, Rocco Missouri, 2012



Frank Wilson Running Backs

YEAR AT LSU: BIRTHDATE: HOMETOWN: CHILDREN: COLLEGE: Seventh Nov. 5, 1973 New Orleans, La. Alaina, Ormani, Sabree, Quad

Nicholls, 1997

		Coin	Kickoff/	LSU	Game	Game		
Opponent	Captains	Toss	Receive	1st Poss.	Time (Local)	Length	Jerseys	Result
vs. FSU	Brooks, Campbell, Daniels, Wingo	Lost	Receive	Downs	7:44 p.m.	3:26	White	L, 24-45
vs. Grambling State	Brooks, Campbell, Daniels, Wingo	Lost	Receive	TD	6:32 p.m.	3:35	White	W, 72-10
at Mississippi St.	Campbell, Daniels, Wingo	Lost	Kickoff	Field Goal	11:07 a.m.	3:17	White	W, 41-14
vs. Arkansas	Campbell, Daniels, Wingo	Won	Kickoff	Punt	6:08 p.m.	3:19	White	W, 34-31
at Ole Miss	Campbell, Daniels, Wingo	Won	Kickoff	Punt	5:01 p.m.	3:50	White	L, 49-55
at Missouri	Campbell, Daniels, Wingo	Won	Receive	Punt	11:07 a.m.	3:44	White	W, 49-39
vs. Auburn								
vs. Army								
at Alabama								
vs. Florida								
vs. Georgia State								
vs. Texas A&M								

# LSU CAREER STARTS/PARTICIPATION Games Played/Starts

Games Played/Starts							
	2019	2020	2021	2022	2023	Total	Consecutive Starts
Zy Alexander, DB		-	-	-	6/6	6/6	6
Jordan Allen, DB		-	-	4/0		4/0	-
Aaron Anderson, WR		-	-	-	5/2	5/2	-
Lane Blue, DE				8/0	1/0	9/0	-
Bo Bordelon, OL				3/0	6/0	9/0	-
Tre Bradford, RB		5/1	1/0		1/1	7/2	-
Jay Bramblett, P				14/0	6/0	20/0	-
Christian Braithwaite LE	3				1/0	1/0	-
Greg Brooks Jr., DB				14/13	2/1	16/14	-
Jalen Brown, WR		-			1/0	1/0	-
Major Burns, S		_	5/5	9/5	6/6	20/16	8
Noah Cain, RB		-		14/3	6/0	20/3	-
Will Campbell, OL	-	_	_	13/13	6/6	19/19	14
DJ Chester, OL		-	_	-	3/0	3/0	-
Duce Chestnut, DB			-		4/0	4/0	-
Gregory Clayton Jr., WR	_	_		12/0	6/0	18/0	-
Rickie Collins, QB	_	_	_	_	1/0	1/0	-
Jayden Daniels, QB	_	_	_	14/14	6/6	20/20	20
Garrett Dellinger, OL		_	12/4	9/6	6/6	27/16	7
Nathan Dibert, PK		_		11/0	6/0	17/0	<u>-</u>
Logan Diggs, RB		_	_		5/5	5/5	5
John Emery Jr., RB	_	10/0	9/3	11/2	3/0	33/5	-
Jonathon Ferguson, LS	_	_	1/0	1/0	1/0	3/0	-
Miles Frazier, OL		_	_	14/13	5/5	20/19	6
Connor Gilbreath, TE		_	_		6/0	6/0	-
Armoni Goodwin, RB		_	6/0	7/3		13/3	_
Jacobian Guillory, DL		1/0	11/0	14/2	6/1	32/3	_
Denver Harris, DB		-	-		4/3	4/3	
Lance Heard, OL					6/0	6/0	-
Tygee Hill, DT	_	_	_	3/0	1/0	4/0	_
Chris Hilton, WR	_	_	4/2	4/1	5/2	13/5	_
Jaxon Howard, LB	_	_			3/0	3/0	<u>-</u>
Jeremiah Hughes, DB		_	_		6/0	6/0	
Landon Ibieta, WR		_	_	1/0		1/0	-
Matt Jayne, LB		_	_	2/0	1/0	3/0	
Kaleb Jackson, RB		_	_		6/0	6/0	
Jordan Jefferson, DT			_	_	6/0	6/0	<u> </u>
Emery Jones, OL	_			14/12	6/6	20/19	- 18
							7
Sai'vion Jones, DE	-	-	11/0	14/3	6/6	31/9	
Kyren Lacy, WR	-			14/2	6/3	20/5	2
Matthew Langlois, DB		-	9/0	1/0		10/0	-

Games Played/Starts							
		2020		2022	2023		Consecutive Starts
Mason Lunsford, OL		-			3/0	3/0	-
Kimo Makane'ole, OL		-		5/0	2/0	7/0	-
Princeton Malbrue, DE		-		5/0	6/0	11/0	-
Marlon Martinez, OL		-	9/0	12/1	6/0	27/1	-
Mac Markway, TE		-		-	5/1	5/1	-
Jackson McGohan, TE		-	-		5/0	5/0	-
Malik Nabers, WR			11/6	14/11	6/6	31/23	8
Javen Nicholas, WR				4/0	3/0	7/0	-
Garrett Nussmeier, QB			4/0	7/0	3/0	14/0	-
Ovie Oghoufo, DE					6/4	6/4	1
Kyle Parker, WR					2/0	2/0	-
Greg Penn III, LB			10/1	14/14	6/4	30/20	5
Harold Perkins, LB				14/8	6/6	20/14	12
Givanni Peterson, TE				3/0	2/0	5/0	-
Damian Ramos, K	-	-	-	14/0	6/0	20/0	-
Ryan Robinson, CB		-	-	-	3/0	3/0	-
Ka'Morreun Pimpton, TE					4/0	4/0	-
Slade Roy, LS				14/0	6/0	20/0	-
Sage Ryan, DB			4/2	14/1	6/3	24/6	2
Andre' Sam, DB					6/6	6/6	6
Shelton Sampson, WR				-	2/0	2/0	-
Paris Shand, DT				-	6/0	6/0	-
Maason Smith, DT			9/4	1/1	6/6	15/10	5
Omar Speights, LB					3/3	3/3	-
Ashton Stamps, DB					6/1	6/1	2
Bradyn Swinson, DE					6/1	6/1	-
Mason Taylor, TE				14/13	5/5	19/18	3
Brian Thomas Jr., WR			12/9	13/6	6/5	31/20	3
Peyton Todd, P				1/0	1/0	2/0	-
Javien Toviano, DB				_	6/0	6/0	-
Charles Turner III, OL	3/0	8/1	4/1	12/12	6/6	33/20	9
West Weeks, LB				14/0	6/0	20/0	-
Whit Weeks, LB			_	-	6/3	6/3	1
Fitzgerald West Jr., OL	_		_	5/0	1/0	6/0	-
Laterrance Welch, DB	_			13/0	6/0	19/0	
Quency Wiggins, DE			_	5/0	2/0	7/0	
Josh Williams, RB	_	10/0	13/0	11/6	6/0	40/6	
RJ Willis, WR	_			1/0	1/0	1/0	
Quad Wilson, S	_	_	_	2/0		2/0	-
Mekhi Wingo, DL				14/13	6/6	20/19	18
Da'Shawn Womack, DE	_			14/13	5/0	5/0	- 10
				_	6/0	6/0	-
Ryan Yaites, DB			-		0/0	0/0	

G	AME-BY-GAME P	PARTIC	IPATIO	N										
	PLAYER	GP/GS	FSU	GSU	MSU	ARK	ОМ	MIZZ	AUB	ARMY	BAMA	FLA	GAST	A&M
0	Maason Smith	5/5		START	START	START	START	START						
Ī	Aaron Anderson	5/2	START	XXX	START	XXX								
	Omar Speights	3/3	START	START			START							
	Kyren Lacy	6/3	XXX	START	XXX	XXX	START	START						
	Ovie Oghoufo	6/4	START	START	XXX	START	XXX	START						
	Greg Brooks Jr.	2/1	START	XXX										
	Logan Diggs	5/5		START	START	START	START	START						
	John Emery Jr.	3/0			XXX	XXX	XXX							
	Harold Perkins Jr.	6/6	START	START	START	START	START	START						
	Jayden Daniels	6/6	START	START	START	START	START	START						
	Laterrance Welch	6/0	XXX	XXX	XXX	XXX	XXX	XXX						
	Shelton Sampson Jr.	2/0	XXX	XXX										
	Major Burns	6/6	START	START	START	START	START	START						
_	Malik Nabers	6/6	START	START	START	START	START	START						
)	Denver Harris	4/3		START	START	START	XXX							
)	Rickie Collins	1/0		XXX										
	Jaxon Howard	3/0	XXX	XXX	XXX									
	Brian Thomas Jr.	6/5	START	START	XXX	START	START	START						
	Kyle Parker	2/0	XXX	XXX										
	Garrett Nussmeier	3/0		XXX	XXX			XXX						
	Bradyn Swinson	6/1	XXX	XXX	START	XXX	XXX	XXX						
	Jalen Brown	1/0						XXX						
	Andre' Sam	6/6	START	START	START	START	START	START						
	Sage Ryan	6/3	START	XXX	XXX	XXX	START	START						
	Da'Shawn Womack	5/0		XXX	XXX	XXX	XXX	XXX						
	Chris Hilton Jr.	5/2	XXX	XXX	START	START	XXX	 CTADT						
	Mekhi Wingo	6/6	START	START	START	START	START	START						
	Jay Bramblett	6/0	XXX	XXX	XXX	XXX	XXX	XXX						
	Javen Nicholas	3/0		XXX			XXX	XXX						
	Noah Cain	6/0	XXX	XXX	XXX	XXX	XXX	XXX						
	Ryan Yaites	6/0	XXX	XXX	XXX	XXX	XXX	XXX						
-	Duce Chestnut	4/0 6/6	XXX START	START	XXX START	START	 CTADT	 CTADT						
	Zy Alexander						START	START						
5	Javien Toviano	6/0	XXX	XXX	XXX	XXX	XXX	XXX						
	Ashton Stamps	6/1	XXX	XXX	XXX	XXX	START	XXX						
,	Josh Williams	6/0	XXX	XXX	XXX	XXX	XXX	XXX						
}	Kaleb Jackson	6/0 6/0		XXX	XXX	XXX	XXX	XXX						
	Jeremiah Hughes Greg Penn III	6/5	XXX	START	START	START	XXX START	START						
)	Malachi Lane	1/0		XXX										
J I	Everett Garard	1/0		XXX										
<u>.</u>	Nathan Dibert	6/0	XXX	XXX	XXX	XXX	XXX	XXX						
2	Tre Bradford	1/1	START											
2	Seth Marcione	1/0		XXX										
3	West Weeks	6/0	XXX	XXX	XXX	XXX	XXX	XXX						
4	Damian Ramos	6/0	XXX	XXX	XXX	XXX	XXX	XXX						
4	Ryan Robinson Jr.	3/0	7000	XXX	7000	7000	XXX	XXX						
5	Sai'vion Jones	6/6	START	START	START	START	START	START						
3	Peyton Todd	1/0		XXX										
5	Whit Weeks	6/6	XXX	XXX	START	START	XXX	START						
2	Lane Blue	1/0		XXX										
3	Matt Jayne	1/0		XXX										
1	Christian Braithwaite	1/0						XXX						
1	Slade Roy	6/0	XXX	XXX	XXX	XXX	XXX	XXX						
5	GiVanni Peterson	2/0				XXX		XXX						
3	Sloan Wright	1/0		XXX										
)	Jonathan Ferguson	1/0		XXX										
)	Emery Jones	6/6	START	START	START	START	START	START						
	Princeton Malbrue	6/0	XXX	XXX	XXX	XXX	XXX	XXX						
3	Lance Heard	6/0	XXX	XXX	XXX	XXX	XXX	XXX						
,	Kimo Makane'ole	2/0		XXX	XXX									
ò	Will Campbell	6/6	START	START	START	START	START	START						
	Bo Bordelon	6/0	XXX	XXX	XXX	XXX	XXX	XXX						
3	Fitzgerald West Jr.	1/0		XXX										
)	Charles Turner III	6/6	START	START	START	START	START	START						
)	Miles Frazier	6/6	START	START	START	START	START	START						
	Garrett Dellinger	6/6	START	START	START	START	START	START						
_	Marlon Martinez	6/0	XXX	XXX	XXX	XXX	XXX	XXX						
_	Mason Lunsford	3/0		XXX	XXX		XXX							
	DJ Chester	3/0		XXX	XXX			XXX						
	O Ol ' '	6/0	XXX	XXX	XXX	XXX	XXX	XXX						
	Gregory Clayton Jr.			XXX										
	Bryce Langston	1/0												
	Bryce Langston RJ Willis	1/0 1/0		XXX			\/\^/							
	Bryce Langston RJ Willis Jackson McGohan	1/0 1/0 5/0	 XXX	XXX	XXX	XXX	XXX							
3	Bryce Langston RJ Willis Jackson McGohan Mac Markway	1/0 1/0 5/0 5/1	XXX	XXX XXX XXX	XXX START	XXX	XXX	XXX						
	Bryce Langston RJ Willis Jackson McGohan Mac Markway Mason Taylor	1/0 1/0 5/0 5/1 5/5	XXX  START	XXX XXX XXX START	XXX START	XXX XXX START	XXX START	XXX START						
3	Bryce Langston RJ Willis Jackson McGohan Mac Markway Mason Taylor Ka'Morreun Pimpton	1/0 1/0 5/0 5/1 5/5 4/0	XXX START	XXX XXX XXX START XXX	XXX START  XXX	XXX XXX START	XXX START XXX	XXX START XXX						
} } }	Bryce Langston RJ Willis Jackson McGohan Mac Markway Mason Taylor Ka'Morreun Pimpton Connor Gilbreath	1/0 1/0 5/0 5/1 5/5 4/0 6/0	XXX START XXX	XXX XXX XXX START XXX XXX	XXX START  XXX XXX	XXX XXX START  XXX	XXX START XXX XXX	XXX START XXX XXX						
) 	Bryce Langston RJ Willis Jackson McGohan Mac Markway Mason Taylor Ka'Morreun Pimpton Connor Gilbreath Jacobian Guillory	1/0 1/0 5/0 5/1 5/5 4/0 6/0 6/1	START  XXX  START  XXX  START	XXX XXX XXX START XXX XXX	XXX START  XXX XXX XXX	XXX XXX START  XXX XXX	XXX START XXX XXX XXX	XXX START XXX XXX XXX						
i i	Bryce Langston RJ Willis Jackson McGohan Mac Markway Mason Taylor Ka'Morreun Pimpton Connor Gilbreath Jacobian Guillory Quency Wiggins	1/0 1/0 5/0 5/1 5/5 4/0 6/0 6/1 1/0	START  XXX  START  XXX  START	XXX XXX XXX START XXX XXX XXX XXX	XXX START  XXX XXX XXX	XXX XXX START XXX XXX	XXX START XXX XXX XXX	XXX START XXX XXX XXX						
; ; ;	Bryce Langston RJ Willis Jackson McGohan Mac Markway Mason Taylor Ka'Morreun Pimpton Connor Gilbreath Jackson McGohan Uniformatical Pimpton Consopian Guillory Quency Wiggins Paris Shand	1/0 1/0 5/0 5/1 5/5 4/0 6/0 6/1 1/0 6/0	XXX START XXX START XXX	XXX XXX XXX START XXX XXX XXX XXX XXX	XXX START XXX XXX XXX XXX XXX	XXX XXX START  XXX XXX  XXX	XXX START XXX XXX XXX 	XXX START XXX XXX XXX XXX						
	Bryce Langston RJ Willis Jackson McGohan Mac Markway Mason Taylor Ka'Morreun Pimpton Connor Gilbreath Jacobian Guillory Quency Wiggins Paris Shand Tygee Hill	1/0 1/0 5/0 5/1 5/5 4/0 6/0 6/1 1/0 6/0 1/0	XXX  START  XXX  START  XXX  START  XXX  START  XXX  START	XXX XXX XXX START XXX XXX XXX XXX XXX XXX XXX XXX	XXX START XXX XXX XXX XXX XXX	XXX XXX START XXX XXX XXX	XXX START XXX XXX XXX XXX 	XXX START XXX XXX XXX XXX						
3 3 3 3 3 3 3 3 3 3 3 3 3 3 3 3 3 3 3 3	Bryce Langston RJ Willis Jackson McGohan Mac Markway Mason Taylor Ka'Morreun Pimpton Connor Gilbreath Jacobian Guillory Quency Wiggins Paris Shand Tygee Hill Jalen Lee	1/0 1/0 5/0 5/1 5/5 4/0 6/0 6/1 1/0 6/0 1/0 4/0	XXX START XXX START XXX START XXX START XXX XXX	XXX XXX XXX START XXX XXX XXX XXX XXX XXX XXX XXX XXX X	XXX START XXX XXX XXX XXX XXX	XXX XXX START XXX XXX XXX	XXX START XXX XXX XXX XXX XXX XXX	XXX START XXX XXX XXX XXX XXX						
)	Bryce Langston RJ Willis Jackson McGohan Mac Markway Mason Taylor Ka'Morreun Pimpton Connor Gilbreath Jacobian Guillory Quency Wiggins Paris Shand Tygee Hill	1/0 1/0 5/0 5/1 5/5 4/0 6/0 6/1 1/0 6/0 1/0	XXX  START  XXX  START  XXX  START  XXX  START  XXX  START	XXX XXX XXX START XXX XXX XXX XXX XXX XXX XXX XXX	XXX START XXX XXX XXX XXX XXX	XXX XXX START XXX XXX XXX	XXX START XXX XXX XXX XXX 	XXX START XXX XXX XXX XXX						

### LSU GAME-BY-GAME STARTERS

s

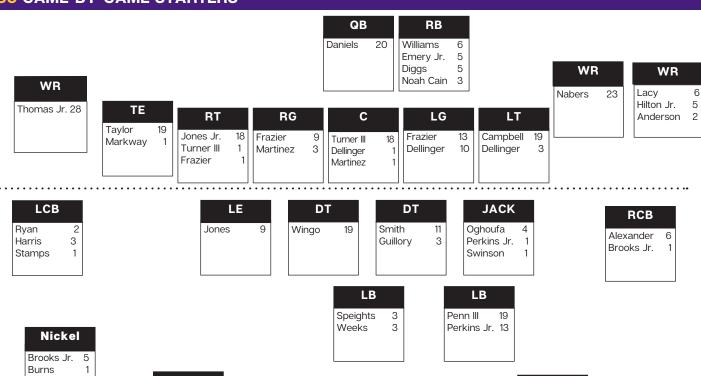
8

6

3

Brooks Jr.

Sam Ryan



2023 OFFEN	SIVE G	AME-B	Y-GA	ME STAR	TERS						
GAME	LT	LG	С	RG	RT	TE	WR	WR	RB	WR	QB
/s. FSU	Campbell	Dellinger	Turner	Frazier	Jones	Taylor	Nabers	Thomas	Bradford	Anderson	Daniels
s. Grambling State	e Campbell	Dellinger	Turner	Frazier	Jones	Taylor	Nabers	Thomas	Diggs	Lacy	Daniels
at Mississippi St.	Campbell	Dellinger	Turner	Frazier	Jones	Markway	Nabers	Hilton	Diggs	Anderson	Daniels
s. Arkansas	Campbell	Dellinger	Turner	Frazier	Jones	Taylor	Nabers	Thomas	Diggs	Hilton	Daniels
t Ole Miss	Campbell	Dellinger	Turner	Frazier	Jones	Taylor	Nabers	Thomas	Diggs	Lacy	Daniels
nt Missouri	Campbell	Dellinger	Turner	Frazier	Jones	Taylor	Nabers	Thomas	Diggs	Lacy	Daniels
s. Auburn											
s. Army											
it Alabama											

S

16

Burns

vs. Florida vs. Georgia State vs. Texas A&M

Ryan

2023 DEFENSI	2023 DEFENSIVE GAME-BY-GAME STARTERS												
GAME	DE	DT	DT	JACK	LB	LB	LB	СВ	S	S	СВ		
vs. FSU	Jones	Wingo	Guillory	Oghoufo	Speights	Perkins	Sam (NICK)	Alexander	Burns	Brooks	Ryan		
vs. Grambling State	Jones	Wingo	Smith	Oghoufo	Speights	Perkins	Penn	Alexander	Burns	Sam	Harris		
at Mississippi St.	Jones	Wingo	Smith	Swinson	Weeks	Perkins	Penn	Alexander	Burns	Sam	Harris		
vs. Arkansas	Jones	Wingo	Smith	Oghoufo	Weeks	Perkins	Penn	Alexander	Burns	Sam	Harris		
at Ole Miss	Jones	Wingo	Smith	Ryan (NICK)	Speights	Perkins	Penn	Alexander	Burns	Sam	Stamps		
at Missouri	Jones	Wingo	Smith	Oghoufo	Weeks	Perkins	Penn	Alexander	Burns	Same	Ryan		
vs. Auburn													
vs. Army													
at Alabama													

vs. Florida vs. Georgia State

at Texas A&M

TEAM STATISTICS										
TEAM STATISTICS	LSU	OPP								
Scoring	269	194								
Points per game	44.8	32.3								
Points Off Turnovers	28	14								
First Downs	169	128								
Rushing	64	50								
Passing	86	72								
Penalty	19	6								
Rushing Yardage	1264	978								
Yards gained rushing	1359	1104								
Yards lost rushing	95	126								
Rushing attempts	223	191								
Average per rush	5.7	5.1								
Average per game	210.7	163.0								
TDs Rushing	15	9								
Passing Yardage	2026	1696								
Comp-Att-Int	139-198-2	128-209-6								
Average per pass	10.2	8.1								
Average per catch	14.6	13.3								
Average per game	337.7	282.7								
TDs Passing	19	15								
Total offense	3290	2674								
Total plays	421	400								
Average per play	7.8	6.7								
Average per game	548.3	445.7								
Kick returns: #-Yards	11-200	14-259								
Punt returns: #-Yards	3-32	1-3								
Int returns: #-Yards	6-19	2-15								
Kick return average	18.2	18.5								
Punt return average	10.7	3.0								
Int return average Fumbles-Lost	3.2 5-2	7.5 6-1								
Penalties-Yards	32-269	57-462								
	44.8	77.0								
Average per game Punts-Yards	13-549	19-842								
Average per punt	42.2	44.3								
Net punt average	40.5	42.6								
Kickoffs-Yards	46-2759	38-2427								
Average per kick	60.0	63.9								
Net kick average	39.1	41.2								
Time of possession/gar		29:22								
3rd-down conversion	40/71	36/79								
3rd-down pct	56%	46%								
4rd-down conversion	4/8	7/11								
4rd-down pct	50%	64%								
Sacks by-Yards	11-64	14-70								
Misc Yards	0	0								
Touchdowns scored	35	24								
Field goals - attempts	7-9	8-11								
On-Side kicks	0-1	0-0								
Red-zone scores	(27-31) 87%	(23-24) 96%								
Red-zone touchdowns	(22-31) 71%	(17-24) 71%								
PAT-attempts (	34-34) 100%	% (20-20) 100%								
2-point conversion-att (		(3-4) 75%								
Attendance	197383	189408								
Games / Avg per game	2/98692	3/63136								
Neutral site games	-	1/65429								

Score by Quarters	;					
	1st	2nd	3rd	4th	OT	Total
LSU	45	93	62	69	0	269
Opponents	56	44	23	71	0	194

GAME RE	ESULTS					
<b>Date</b> 09/03/2023	<b>Opponent</b> vs. FSU	<b>Score</b> 24-45	<b>Overall</b> 0-1	Conf O-O	<b>Time</b> 3:26	Attend 65429
09/09/2023	Grambling State	72-10	1-1	0-0	3:35	97735
09/16/2023	at Mississippi St.	41-14	2-1	1-0	3:17	60084
09/23/2023	Arkansas	34-31	3-1	2-0	3:20	99648
09/30/2023	at Ole Miss	49-55	3-2	2-1	3:51	66703
10/07/2023	at Missouri	49-39	4-2	3-1	3:45	62621
10/14/2023	Auburn					
10/21/2023	Army					
11/04/2023	at Alabama					
11/11/2023	Florida					
11/18/2023	Georgia State					
11/25/2023	Texas A&M					

SCORING									
					PATs				
	TD	FGs	Kick	Rush	Rcv	Pass	DXP	Saf	Points
Brian Thomas	9	-	-	-	-	-	-	-	54
Damian Ramos	-	7-9	33-33	-	-	-	-	-	54
Malik Nabers	6	-	-	-	1	-	-	-	38
Jayden Daniels	4	-	-	-	-	1	-	-	24
Logan Diggs	4	-	-	-	-	-	-	-	24
Kyren Lacy	2	-	-	-	-	-	-	-	12
Noah Cain	2	-	-	-	-	-	-	-	12
Kaleb Jackson	2	-	-	-	-	-	-	-	12
Josh Williams	1	-	-	-	-	-	-	-	6
Tre Bradford	1	-	-	-	-	-	-	-	6
Garrett Nussmeier	1	-	-	-	-	-	-	-	6
Chris Hilton	1	-	-	-	-	-	-	-	6
Major Burns	1	-	-	-	-	-	-	-	6
Mason Taylor	1	-	-	-	-	-	-	-	6
Nathan Dibert	-	-	1-1	-	-	-	-	-	1
Total	35	7-9	34-34	0	1	1	0	1	269
Opponents	24	8-11	20-20	2	1	1	0	0	194

TOTAL OFFENS	Ξ					
	GP	Plays	Rush	Pass	Total	Avg/G
Jayden Daniels	6	256	422	1969	2391	398.5
Logan Diggs	5	81	488	0	488	97.6
Josh Williams	6	17	155	0	155	25.8
Kaleb Jackson	6	18	93	0	93	15.5
Garrett Nussmeier	3	12	1	54	55	18.3
Noah Cain	6	14	52	0	52	8.7
John Emery	3	8	33	0	33	11.0
Rickie Collins	1	5	19	3	22	22.0
Tre Bradford	1	4	1	0	1	1.0
Malik Nabers	6	1	1	0	1	0.2
Team	6	0	-1	0	-1	-0.2
Total	6	421	1264	2026	3290	548.3
Opponents	6	400	978	1696	2674	445.7

RUSHING									PUNT RET
поотпио	GP	Att	Gain Lo	oss Net	Avg	TD	Long	Avg/G	PONT RE
Logan Diggs	5	81	488 0	488	6.0	4	34	97.6	Gregory Clayton
Jayden Daniels	6	75	511 89	9 422	5.6	4	55	70.3	Aaron Anderso
Josh Williams	6	17	155 0	155	9.1	1	41	25.8	Total
Kaleb Jackson	6	18	93 0	93	5.2	2	21	15.5	Opponents
Noah Cain	6	14	52 0	52	3.7	2	15	8.7	
John Emery	3	8	33 0	33	4.1	0	14	11.0	INTERCE
Rickie Collins	1	3	19 0	19	6.3	0	13	19.0	
Tre Bradford	1	4	6 5	1	0.3	1	4	1.0	Andre Sam
Garrett Nussmeier	3	1	1 0	1	1.0	1	1	0.3	Zy Alexander
Malik Nabers	6	1	1 0	1	1.0	0	1	0.2	Major Burns
Team	6	1	0 1	-1 - 100	-1.0	0	0	-0.2	Greg Penn
Total	6 6	223 191	1359 99 1104 12	5 1264 26 978	4 5.7 5.1	15 9	55 52	210.7 163.0	Duce Chestnut
Opponents	0	191	1104 12	20 9/0	5.1	9	52	103.0	Harold Perkins Total
PASSING									Opponents
	GP	Effic	Cmp-Att-	Int Pct	Yar	ds TD	Long	Avg/G	
Jayden Daniels	6	196.7	132-181-2	72.9	196	9 19	75	328.2	KICK RET
Garrett Nussmeier	3	86.7	5-11-0	45.	5 54	0	29	18.0	
Rickie Collins	1	112.6	2-2-0	100	.0 3	0	2	3.0	Kaleb Jackson
Team	6	0.0	0-4-0	0.0	0	0	0	0.0	Aaron Andersor
Total	6	185.8	139-198-2	2 70.	2 202	26 19	75	337.7	Gregory Claytor
Opponents	6	147.4	128-209-	6 61.2	2 169	6 15	63	282.7	Total
RECEIVING									Opponents
	GF	No.	Yards	Avg	TD	Lon	g Av	/g/G	<b>FUMBLE F</b>
Malik Nabers	6	46	771	16.8	6	48	_	8.5	- OMBEE
Brian Thomas	6	37	603	16.3	9	75	10	0.5	
Mason Taylor	5	17	160	9.4	1	22	32	2.0	Jalen Lee Total
Kyren Lacy	6	9	169	18.8	2	38	28		Opponents
Aaron Anderson	5	8	33	4.1	0	14	6.0		
Logan Diggs	5	7	73	10.4	0	18	14.		<b>PUNTING</b>
Chris Hilton	5	5	104	20.8	1	47	20		
John Emery	3	2	9	4.5	0	12	3.0		Jay Bramblett
Josh Williams	6 5	2 2	20 13	10.0	0	13 8	3.0 2.0		Total
Mac Markway Kaleb Jackson	6	2	15	6.5 7.5	0	9	2.5		Opponents
Tre Bradford	1	1	55	7.5 55.0	0	55	55		
Ka'Morreun Pimpto		1	1	1.0	0	1	0.3		<b>KICKOFFS</b>
Total	6	139		14.6	19	75		37.7	
Opponents	6	128		13.3	15	63	28	32.7	Nathan Dibert 4
<b>ALL-PURPOS</b>	F								Total 4
ALL-PONFOC		Due	h Day	DD	I/D	ID	Total	Aver /C	Opponents 3
Malik Nabers	GP	' Rus	h Rcv	PR	KR O	<b>IR</b> 0	Total	<b>Avg/G</b> 128.7	
Brian Thomas	6 6	0	771 603	0	0	0	772 603	100.5	FIELD GO
Logan Diggs	5	488		0	0	0	561	112.2	
Jayden Daniels	6	422		0	0	0	422	70.3	Damian Ramos
Kaleb Jackson	6	93	15	Ö	135	Ö	243	40.5	Opponents
Josh Williams	6	155	20	0	0	0	175	29.2	
Kyren Lacy	6	0	169	0	0	0	169	28.2	FG SEQUE
Mason Taylor	5	0	160	0	0	0	160	32.0	
Chris Hilton	5	0	104	0	0	0	104	20.8	Florida State
Aaron Anderson	5	0	33	-3	39	0	69	13.8	Grambling State
Gregory Clayton	6	0	0	35	26	0	61	10.2	Mississippi Sta
Tre Bradford	1	1	55	0	0	0	56	56.0	Arkansas
Noah Cain	6	52	0	0	0	0	52	8.7	Ole Miss
John Emery	3	33	9	0	0	0	42	14.0	Missouri
Rickie Collins	1	19	0	0	0	0	19	19.0	Auburn
Major Burns	6	0	0	0	0	17	17	2.8	Army
Mac Markway	5	0	13	0	0	0	13	2.6	Alabama
Duce Chestnut	4	0	0	0	0	2	2	0.5	Florida
Garrett Nussmeier	3	1	0	0	0	0	1	0.3	Georgia State
Ka'Morreun Pimpton	4 6	0 -1	1	0	0	0	1 -1	0.3	Texas A&M
Team <b>Total</b>	6	-1 126	0 <b>4 2026</b>	0 <b>32</b>	0 <b>200</b>	0 <b>19</b>	- 3541	-0.2 <b>590.2</b>	Numbers in (
Opponents	6	978		3	259	15	2951	491.8	made.
- 1-1	Ū	0.0	.000	-					
									1

	<b>PUNT RETU</b>	JRNS				
ng Avg/G		No.	Yards	Avg	TD	Long
97.6	Gregory Clayton	2	35	17.5	0	22
70.3	Aaron Anderson	1	-3	-3.0	0	0
25.8	Total	3	32	10.7	0	22
15.5 8.7	Opponents	1	3	3.0	0	3
11.0	INTERCEPT	IONS				
19.0		No.	Yards	Avg	TD	Long
1.0	Andre Sam	1	0	0.0	0	0
0.3	Zy Alexander	1	0	0.0	0	0
0.2	Major Burns	1	17	17.0	1	17
-0.2	Greg Penn	1	0	0.0	0	0
210.7 163.0	Duce Chestnut	1	2	2.0	0	2
103.0	Harold Perkins <b>Total</b>	1 <b>6</b>	0 <b>19</b>	0.0 <b>3.2</b>	0 <b>1</b>	0 <b>17</b>
	Opponents	2	15	7.5	0	15
g Avg/G		_				
328.2	KICK RETU					
18.0		No.	Yards	Avg	TD	Long
3.0 0.0		6 3	135	22.5	0	30
<b>337.7</b>		ა 2	39 26	13.0 13.0	0	17 14
282.7	, ,	_ 11	200	18.2	Ö	30
	Opponents	14	259	18.5	0	39
Avg/G	<b>FUMBLE RE</b>	TURN	S			
28.5 00.5		No.	Yards	Avg	TD	Long
32.0	Jalen Lee	1	0	0.0	0	0
28.2	Total Opponents	1	0	0.0 0.0	0	0
3.6			•	0.0	•	
4.6	PUNTING					
20.8 3.0			ards Avg	Long		50+ Blkd
3.3	Jay Bramblett		49 42.2	65	1 3 5	2 0
2.6	Total		49 42.2 42 44.3	65 73	1 3 5 0 12 6	2 0
2.5	Opponents	19 0	142 44.3	13	0 12 0	4 0
55.0	KICKOFFS					
D.3 <b>337.7</b>		Vanda	A TD	OD	Date Nat	Vall se
282.7	<b>No.</b> Nathan Dibert 46		Avg TB	ОВ	Retn Net	YdLn
JOE!!	Total 46	2759 <b>2759</b>	60.0 22 <b>60.0 22</b>	0	15 39.1	25
	Opponents 38	2427	63.9 26	Ö	11 41.2	
Avg/G						
128.7 100.5	<b>FIELD GOAL</b>	S				
112.2			1-19 20-29	30-39	40-49 50-	99 La Blk
70.3		9 77.8 0		1-1	2-2 0-1	48 0
40.5	Opponents 8-	11 72.7 0	-0 4-5	1-1	2-3 1-2	50 0
29.2	FG SEQUEN	CE				
28.2 32.0	1 0 SEGULIA					
20.8	Florida Otata	LSU			onents	
13.8	Florida State Grambling State	(36)		(33) (23),2	2	
10.2	Mississippi State		11)	(20),2	_0	
56.0	Arkansas	(24),(2		(23),(	23),(40)	
8.7 14.0	Ole Miss	56		(28),(	48)	
14.0	Missouri	(48),(2	29),29	(50),4	14,54	
2.8	Auburn					
2.6	Army Alabama					
0.5	Florida					
0.3	Georgia State					
0.3	Texas A&M					
-0.2 <b>590.2</b>	Numbers in (pa	renthe	ses) indic	ate fi	eld goal w	as
491.8	made.					

		I	TAC	CKLES		SACKS	PASS DEF	ENSE		FUMBL	.ES	BLKD	
DEFENSIVE LEADERS	GP-GS	SOLO	AST	TOTAL	TFL-YDS	NO-YDS	INT-YDS	BU	QBH	RCV-Y	DS FF	KICK	SA
8 Major Burns	6-6	17	25	42	1-3	1-3	1-17	1	1		.		
14 Andre Sam	6-6	26	15	41	1-2	1.	1-0	1					
30 Greg Penn	6-5	15	25	40	1.5-5	1-5	1-0	1					
40 Whit Weeks	6-3	11	24	35	3-8	0.5-4	1.		4				
24 Zy Alexander	6-6	20	10	30			1-0	5					
4 Harold Perkins	6-6	14	14	28	5.5-21	2-12	1-0	4	3		2		
18 Mekhi Wingo	6-6	7	13	20	2-11	1.5-11			1				
15 Sage Ryan	6-3	9	8	17	3-3		i.						
13 Bradyn Swinson	6-1	5	9	14	2.5-17	1-10		2	5		1		
1 Omar Speights	3-3	4	9	13			i.						
99 Jordan Jefferson	6-0	3	8	11	3.5-8	1-1							
35 Sai'vion Jones	6-6	4	7	11	2-9	1-7			5	i i			
0 Maason Smith	5-5	5	6	11	2.5-8	1-6		2	2				
2 Ovie Oghoufo	6-4	5	5	10				1	1				
90 Jacobian Guillory	6-1		9	9			1.		1	· ·			
3 Greg Brooks	2-1	1	7	8	0.5-1			2	1				
26 Ashton Stamps	6-1	5	3	8				1					
33 West Weeks	6-0	1	7	8									
10 Denver Harris	4-3	6	1	7				2					
5 Laterrance Welch	6-0	1	5	6	0.5-1		1.	1					
16 Da'Shawn Womack	5-0	4	2	6	1-5	1-5			1				
21 Ryan Yaites	6-0	4	2	6			1.	1		i i			
22 Duce Chestnut	4-0	4	2	6	1-4		1-2				.		
94 Paris Shand	6-0	1	3	4	1.5-5		1.						
25 Javien Toviano	6-0	1	3	4									
34 Ryan Robinson	3-0	1	2	3			i.						
52 Princeton Malbrue	6-0		3	3									
96 Jalen Lee	4-0		2	2		·   .			<u> </u>	1-0			
81 Bryce Langston	1-0		2	2					<u> </u>			•	•
55 Jake Ibieta	1-0		1	1	<u>.</u>				<u> </u>		-:-		•
5 Jayden Daniels	6-6		1	1		·		<u>.                                      </u>	<u>.</u>				•
28 Kaleb Jackson	6-0		1	1	<u>.                                      </u>				<u> </u>				•
42 Lane Blue	1-0		1	1	· .	·   .		· .	· .				-
68 Fitzgerald West	1-0		1	1				· .	· .			•	•
29 Jeremiah Hughes	6-0		1	1	· .			·	· · · · · ·			•	•
44 Christian Braithwaite	1-0		1	1	· .			· .	· .			•	•
11 Jaxon Howard	3-0		1	1	· .				· · · · · · · · · · · · · · · · · · ·			•	•
70 Miles Frazier	6-6		1	1		·						•	
Totals	6	174	240	414	32-111	11-64	6-19	24	25	1-0	3	0	1
Opponents	6	195	272	467	22-102	14-70	2-15	20	9	2-0	4	0	0

		Comp-Att	t-Int	Pct		Yards	TD		Long	Sac	ck-Yds	Ef	fic
5 Jayden Dan	iels	oomp /				rarao			_og	- Jul	on ruo		
lorida St.		22-37-1		59.5		346	1		75	4-2	6	14	1.5
Grambling		18-24-0		75.0		269	5		47	1-3			37.9
/lississippi St.		30-34-0		88.2		361	2		48	2-10	3		6.8
Arkansas		20-29-1		69.0		320	4		49	2-9			0.3
Ole Miss		27-36-0		75.0		414	4		42	3-1	5	20	08.3
∕lissouri		15-21-0		71.4		259	3		42	2-4		22	2.2
Totals		132-181-2		72.9		1969	19		75	14-	70	19	6.7
10 Rickie Colli	ns												
Grambling		2-2-0		100.0		3	0		2	0-0		112	2.6
otals		2-2-0		100.0		3	0		2	0-0	)	112	2.6
13 Garrett Nu	ssmeier												
rambling		4-6-0		66.7		48	0		29	0-0			3.9
⁄lississippi St.		1-3-0		33.3		6	0		6	0-0		50	
/lissouri		0-2-0		0.0		0	0		0	0-0		0.0	
otals		5-11-0		45.5		54	0		29	0-0	)	86	5.7
RUSHING													
LAYER	NO-YDS/TD	FSU	GSU	MSU	ARK	OM	MIZZ	AUB	ARMY	BAMA	FLA	GAST	TA&M
ogan Diggs	81-488/4	DNP	15-115/1	9-41/0	14-97/0	19-101/2	24-134/1						
layden Daniels		15-64/0	5-29/0	15-64/2	10-36/0	15-99/1	15-130/1						
(aleb Jackson		4.44/0	11-62/2	5-19/0	2-12/0	-	2 10 /0						
osh Williams	17-155/1	4-44/0	6-43/0	4-17/1	1-41/0	-	2-10/0						
loah Cain ohn Emery	14-52/2 8-33/0	4-4/1 DNP	7-33/1 DNP	3-15/0 3-7/0	2-3/0	3-23/0	DNP						
re Bradford	4-1/1	4-1/1	DNP	DNP	2-3/0 DNP	DNP	DNP						
Rickie Collins	3-19/0	DNP	3-19/0	DNP	DNP	DNP	DNP						
Malik Nabers	1-1/0	-	-	-	-	-	1-1/0						
6. Nussmeier	1-1/1	DNP	1-1/1	_	DNP	DNP	-						
		DIVI	1 17 1		DIVI	DIVI							
RECEIVIN													
PLAYER	NO-YDS/T		GSU 5.07/1	MSU	ARK	OM	MIZZ	AUB	ARMY	BAMA	FLA	GAST	TA&N
Malik Nabers	46-771/6	6-67/0	5-87/1	13-239/2		8-102/0	6-146/1						
Brian Thomas Mason Taylor	37-603/9 17-160/1	7-142/1 4-39/0	6-78/2 1-0/0	7-60/0 DNP	5-133/2 3-33/0	8-124/3 5-61/0	4-66/1 4-27/1						
viason rayioi Cyren Lacy	9-169/2	3-36/0	3-62/1	-	- -	2-51/1	1-20/0						
Aaron Anderso		1-7/0	4-13/0	11/0	2-14/0	DNP	-						
Logan Diggs	7-73/0	DNP	1-18/0	3-30/0	1-3/0	2-22/0	_						
Chris Hilton	5-104/1	-	2-53/1	2-9/0	-	1-42/0	DNP						
Josh Williams	2-20/0	_	-	1-13/0	1-7/0	-	-						
Kaleb Jackson	2-15/0	_	-	2-15/0	-	_	_						
Aac Markway	2-13/0	DNP	1-8/0	1-5/0	-	-	-						
John Emery	2-9/0	DNP	DNP	13/0	-	1-12/0	DNP						
Tre Bradford	1-55/0	1-55/0	DNP	DNP	DNP	DNP	DNP						
(a'Morreun Pimpt		DNP	1-1/0	-	DNP	-	-						
TOTAL OF	FENSE												

OFFENSIVE LIN	E SNA	PS											
PLAYER	FSU	GSU	MSU	ARK	ОМ	MIZZ	AUB	ARMY	BAMA	FLA	GAST	TA&M	TOT
Will Campbell (LT)	65	62	67	59	76	73							402
Garrett Dellinger (LG)	65	55	69	56	76	73							394
Miles Frazier (RG)	65	48	61	59	76	73							382
Emery Jones (RT)	65	55	70	59	76	73							398
Charles Turner (C)	65	55	69	59	76	36							360
Lance Heard (RT)	0	54	19	0	0	0							73
DJ Chester (C)	0	30	8	0	0	16							54
Bo Bordelon (LT)	0	23	7	0	0	0							30
Marlon Martinez (C)	0	17	8	3	0	21							49
Kimo Makane'ole (RG)	0	13	2	0	0	0							15
Mason Lunsford (G)	0	13	5	0	0	0							18

LSU CAREER HIGHS	
Attempts (GM) Yards (GM) TDs (G	M) Long (GM) 100-Yd Games
RUNNING BACKS	
Logan Diggs 24 (MIZZ, 2023) 134 (MIZZ, 2023) 2 (OM,	2023) 34 (MIZZ, 2023) 3
John Emery 18 (SC, 2020) 103 (VAN, 2020) 3 (A&N	, 2022) 54 (ALA, 2020) 1
Noah Cain 13 (UAB, 2022) 94 (UNM, 2022) 3 (UAB	2022) 49 (UNM, 2022) -
Armoni Goodwin 12 (SOU, 2022) 85 (SOU, 2022) 2 (UNN	, 2022) 47 (MSU, 2022) -
Trey Holly	
Josh Williams 18 (ARK, 2022) 118 (ARK, 2022) 1 (ARK,	2022) 50 (FLA, 2022) 2
Kaleb Jackson 11 (GrSt., 2023) 62 (GrSt., 2023) 2 (GrSt	, 2023) 21 (GrSt., 2023) -
Tre Bradford 9 (OM, 2020) 53 (OM, 2020) 1 (FSU,	2023) 4 (FSU, 2023) -
Other Rushers	
Jayden Daniels 23 (OM, 2022) 130 (MIZZ, 2023) 3 (FLA	OM-2022) 40 (FSU, 2023) 4
Rickie Collins 3 (GrSt., 2023) 19 (GrSt., 2023) -	13 (GrSt., 2023) -

TD- (OM)

2 (Miss.St, 2023)

	Attempts (GM)	Completions (GM)	Yards (GM)	TDs (GM)	Long (GM)	INT (GM)
QUARTERBACKS						
Jayden Daniels	45 (TENN, 2022)	32 (TENN, 2022)	414 (OM, 2023)	5 (GrSt., 2023)	75 (FSU, 2023)	1 (ARK, 2023)
Garrett Nussmeier	31 (ARK, 2021)	18 (ARK, 2021)	294 (UGA, 2022)	2 (PURD, 2022)	75 (PURD, 2022)	2 (SOU, 2022)
		Receptions (GM)	Yards (GM)	TDs (GM)	Long (GM)	100-Yard Games
WIDE RECEIVERS/TIG	HT ENDS					
Aaron Anderson		1 (Miss.St, 2023)	-	-	-	-
Kyren Lacy		4 (OM, 2023)	62 (GrSt2023)	1 (OM, 2023)	38 (GrSt., 2023)	-
Shelton Sampson		-	-	-	-	-
Malik Nabers		13 (Miss.St., 2023)	239 (Miss.St., 2023)	2 (ARK, 2023)	75 (PURD, 2022)	6
Brian Thomas		10 (OM, 2023)	142 (FSU, 2023)	3 (OM, 2023)	75 (FSU, 2023)	3
Chris Hilton		5 (SOU, 2022)	81 (Kan.St., 2021)	1 (Gr.St., 2023)	81 (KanSt, 2021)	-
Mac Markway		2 (Miss.St, 2023)	8 (Gr.St., 2023)	-	8 (GrSt., 2023)	-
Mason Taylor		6 (UGA, 2022)	88 (PURD, 2022)	1 (PURD, 2022)	38 (OM, 2022)	-
Other Receivers						
Noah Cain		3 (TENN, 2022)	31 (TENN, 2022)	-	20 (TENN, 2022)	-
Logan Diggs		3 (OM, 2023)	30 (Miss.St, 2023)	-	18 (GrSt, 2023)	-
John Emery		4 (Utah St., 2019)	39 (AUB, 2022)	1 (FLA, 2022)	39 (AUB, 2022)	-
Josh Williams		4 (MSU, 2022)	31 (UNM, 2022)	-	21 (UNM, 2022)	-
Tre Bradford		1 (FSU, 2023)	55 (FSU, 2023)	1 (FLA, 2020)	55 (FSU, 2023)	-

15 (Miss.St, 2023)

**Field Goal History for Damian Ramos** 

 Year
 120
 20-29
 30-39
 40-49
 50-99
 Long

 2022
 0-0
 2-2
 6-9
 2-3
 0-0
 47 (UF)

 2023
 0-0
 4-5
 1-1
 2-2
 0-1
 48 (MIZZ)

FG Streak: -

Kaleb Jackson

Last Miss: vs. Missouri (Wide right, 29 yards)

**Career Placekicking for Damian Ramos** 

 Year
 PAT
 Pct.
 FG
 Pct.
 LG
 Pts.

 2022
 55-57
 96.5%
 10-14
 71.4%
 47
 85

 2023
 33-33
 100%
 7-9
 77.8%
 48
 54

FG Streak: -

Last Miss: vs. Missouri, 4Q (2023)

Career Punting for Jay Bramblett

Year	No.	Yards	Avg.	120	50+	FC	BL	LG
2019	63	2485	39.4	18	5	24	0	61
2020	43	1839	42.8	12	10	15	0	59
2021	58	2502	43.1	19	12	24	0	72
2022	49	2181	44.5	18	15	17	0	66
2023	13	549	42.2	5	2	3	0	65

9 (Miss.St, 2023) -

INIT (ONA)

Career Kickoffs for Nathan Dibert Year No. Yards TB OB

2022 60 3825 38 3 2023 46 2759 22 0

ТΔ	CKI	ERS

PLAYER, POS.	SOLO (G)	ASSIST (G)	TOTAL (G)	10+	TFL (G)	SACKS (G)
Maason Smith, DT	5 (MCN, 2021)	3 (KEN, 2021)	6 (MCN, 2021)		3.5 (MCN, 2021)	3 (MCN, 2021)
Omar Speights, LB	3 (FSU, 2023)	5 (FSU, 2023)	8 (FSU, 2023)	9		
Ovie Oghoufo, DE	3 (FSU, 2023)	2 (GrSt, 2023)	3 (GrSt., 2023)			
Greg Brooks, S	6 (TENN, 2022)	4 (FSU, 2023)	10 (TENN, 2022)	1	1 (PURD, 2022)	1 (UNM, 2022)
Harold Perkins, LB	8 (UGA, 2022)	7 (SOU, 2022)	10 (UGA,2022)	1	3 (ARK, 2022)	3 (ARK, 2022)
Major Burns, S	7 (ARK, 2023)	7 (OM, 2023)	12 (ARK, 2023)	2	2 (FSU, 2022)	1 (Miss.St, 2023)
Denver Harris, CB	5 (ARK, 2023)	1 (OM, 2023)	5 (ARK, 2023)			
Bradyn Swinson, DE	3 (FSU, 2023)	3 (ARK, 2023)	5 (FSU, 2023)		1 (MIZZ, 2023)	1 (MIZZ, 2023
Andre' Sam, S	9 (OM, 2023)	5 (OM, 2023)	14 (OM, 2023)	1	0.5 (FSU, 2023)	
Sage Ryan, S	4 (OM, 2023)	3 (OM, 2023)	4 (TENN, 2022)		1 (Miss.St, 2023)	1 (Miss.St, 2023)
Mekhi Wingo, DE	6 (FSU, 2022)	3 (GrSt, 2023)	6 (FSU, 2022)		2 (PURD, 2022)	1.5 (OM, 2022)
Ryan Yaites, S	2 (MIZZ, 2023)	1 (MIZZ, 2023)	3 (MIZZ, 2023)			
Duce Chestnut, CB	4 (FSU, 2023)	2 (ARK, 2023)	4 (FSU, 2023)		1 (FSU, 2023)	
Zy Alexander, CB	7 (MIZZ, 2023)	3 (ARK, 2023)	7 (MIZZ, 2023			
Javien Toviano, S	1 (GrSt, 2023)	2 (Miss.St, 2023)	2 (Miss.St, 2023)			
Greg Penn, LB	6 (ARK, 2022)	9 (ARK, 2023)	12 (ARK, 2023)	3	2.5 (ARK, 2022)	1.0 (ARK, 2023)
Sai'vion Jones, DE	2 (OM, 2023)	4 (ARK, 2023)	4 (ARK, 2023)		1 (Miss.St, 2023)	1 (Miss.St, 2023)
Whit Weeks, LB	2 (ARK, 2023)	7 (OM, 2023)	9 (OM, 2023)		1.5 (OM, 2023)	0.5 (ARK, 2023)
Jacobian Guillory, DT	2 (PURD, 2022)	5 (FSU, 2023)	5 (FSU, 2023)		1 (KanSt, 2021)	0.5 (CMich, 2021)
Paris Shand, DE	1 (Miss.St, 2023)	1 (ARK, 2023)	1 (ARK, 2023)			
Jordan Jefferson, DT	1 (MIZZ, 2023)	3 (ARK, 2023)	3 (ARK, 2023)		1 (MIZZ, 2023)	1 (GrSt, 2023)

LSU IEA	AM STATISTIC																					
		Rusł	ning			Rec	eiving			Passing				Kic	k Ret	:		Pι	unt R	et		tot
Date	Opponent	no.	yds	td	lg	no.	yds	td	lg	c-a-i	yds	td	lg	no.	yds	td	lg	no	. yds	td	lg	off
09/03/2023	vs. Florida St.	27	113	2	40	22	347	1	75	22-37-1	347	1	75	4	51	0	17	1	-3	0	0	460
09/09/2023	Grambling St.	48	302	5	21	24	320	5	47	24-34-0	320	5	47	4	86	0	27	1	22	0	22	622
09/16/2023	at Mississippi St.	39	163	3	23	31	367	2	48	31-37-0	367	2	48	0	0	0	0	1	13	0	13	530
09/23/2023	Arkansas	29	189	0	41	20	320	4	49	20-29-1	320	4	49	0	0	0	0	0	0	0	0	509
09/30/2023	at Ole Miss	37	223	3	55	27	414	4	42	27-38-0	414	4	42	2	33	0	18	0	0	0	0	637
10/07/2023	at Missouri	43	274	2	35	15	259	3	42	15-23-0	259	3	42	1	30	0	30	0	0	0	0	533
10/14/2023	Auburn																					
10/21/2023	Army																					
11/04/2023	at Alabama																					
11/11/2023	Florida																					
11/18/2023	Georgia St.																					
11/25/2023	Texas A&M																					
LSU		223	1264	15	55	139	2026	19	75	139-198-2	2026	19	75	11	200	0	30	3	32	0	22	3290
Opponents		191	978	9	52	128	1696	15	63	128-209-6	1696	15	63	14	259	0	39	1	3	0	3	2674

Games: 6 Avg/rush: 5.7 Avg/catch: 14.6 Pass effic: 185.8 KR avg: 18.2 PR avg: 10.7 All purpose avg/game: 590.2 Total offense avg/gm: 548.3

			Tack	cles		Sacks	Fun	nble	Pass I	Defense		blkd	PAT	Atter	npts	off	
Date	Opponent	solo	ast	total	tfl-yds	no-yds	ff	fr-yds	int-yd	s qbh	brup	kick	kicks	rush	rcv	saf t/o	pts
09/03/2023	vs. Florida St.	26	42	68	4.0-16	0-0	0	0-0	1-2	4	2	0	3-3	0	0	0 0	24
09/09/2023	Grambling St.	24	48	72	4.0-5	1-1	0	1-0	1-0	6	7	0	10-10	0	0	1 14	72
09/16/2023	at Mississippi St.	19	28	47	7.0-27	4-20	0	0-0	0-0	4	4	0	5-5	0	0	0 0	41
09/23/2023	Arkansas	32	48	80	6.0-33	4-27	2	0-0	2-0	3	3	0	4-4	0	0	0 0	34
09/30/2023	at Ole Miss	40	54	94	6.0-8	0-0	0	0-0	0-0	4	6	0	7-7	0	0	0 0	49
10/07/2023	at Missouri	35	16	51	5.0-22	2-16	1	0-0	2-17	3	2	0	5-5	0	1	0 14	49
10/14/2023	Auburn																
10/21/2023	Army																
11/04/2023	at Alabama																
11/11/2023	Florida																
11/18/2023	Georgia St.																
11/25/2023	Texas A&M																
LSU		174	240	414	32.0-111	11-64	3	1-0	6-19	25	24	0	34-34	0	1	1 28	269
Opponents		195	272	467	22.0-102	14-70	4	2-0	2-15	9	20	0	20-20	2	1	0 14	194

			Punting	3							Field C	oals		K	<b>Cickoffs</b>	3		
Date	Opponent	no.	yds	avg	long	blkd	tb	fc	50+	in20	m-a	long	blkd	no.	yds	avg	tb	ob
09/03/2023	vs Florida St.	3	135	45.0	65	0	0	0	1	2	1-1	36	0	4	203	50.8	2	0
09/09/2023	Grambling St.	0	0	0.0	0	0	0	0	0	0	0-0	0	0	11	658	59.8	3	0
09/16/2023	at Mississippi St.	2	77	38.5	40	0	0	1	0	0	2-2	41	0	8	491	61.4	4	0
09/23/2023	Arkansas	2	76	38.0	40	0	1	0	0	0	2-2	24	0	7	403	57.6	4	0
09/30/2023	at Ole Miss	3	130	43.3	49	0	0	1	0	1	0-1	0	0	8	466	58.3	6	0
10/07/2023	at Missouri	3	131	43.7	57	0	0	0	1	2	2-3	48	0	9	540	60.0	3	0
10/14/2023	Auburn																	
10/21/2023	Army																	
11/04/2023	at Alabama																	
11/11/2023	Florida																	
11/18/2023	Georgia St.																	
11/25/2023	Texas A&M																	
LSU		13	549	42.2	65	0	1	3	2	5	7-9	48	0	46	2759	60.0	22	0
Opponents		19	842	44.3	73	0	0	12	4	6	8-11	50	0	38	2427	63.9	26	0

OPPON	ENT TEAM ST	ATI	STIC	S																	
			Rush	ning			Recei	ving		Passing				Kic	k Ret			Pu	nt Re	t	tot
Date	Opponent	no.	yds	td	lg	no.	yds	td	lg	c-a-i	yds	td	lg	no.	yds	td	lg	no	. yds	td lg	off
09/03/2023	vs. Florida St.	34	135	2	17	24	359	4	44	24-32-1	359	4	44	1	0	0	0	0	0	0 0	494
09/09/2023	vs. Grambling St.	29	163	0	36	15	157	1	34	15-31-1	157	1	34	7	93	0	18	0	0	0 0	320
09/16/2023	at Mississippi St.	21	94	1	52	12	107	1	22	12-29-0	107	1	22	3	102	0	39	0	0	0 0	201
09/23/2023	Arkansas	37	137	0	25	21	289	3	59	21-31-2	289	3	59	2	19	0	19	0	0	0 0	426
09/30/2023	at Ole Miss	49	317	3	43	26	389	4	63	26-39-0	389	4	63	2	18	0	18	1	3	0 3	706
10/07/2023	at Missouri	21	132	3	52	30	395	2	42	30-47-2	395	2	42	1	20	0	20	0	0	0 0	527
10/14/2023	Auburn																				
10/21/2023	Army																				
11/04/2023	at Alabama																				
11/11/2023	Florida																				
11/18/2023	Georgia St.																				
11/25/2023	Texas A&M																				
Opponents		191	978	9	52	128	1696	15	63	128-209-	6 1696	15	63	14	259	0	39	1	3	0 3	2674
LSU		223	1264	15	55	139	202	6 19	75	139-198-2	2 2026	19	75	11	200	0	30	3	32	0 22	3290

Games: 6 Avg/rush: 5.1 Avg/catch: 13.3 Pass effic: 147.4 KR avg: 18.5 PR avg: 3.0 All purpose avg/game: 491.8 Total offense avg/gm: 445.7

			Tack	les		Sacks	Fui	mble	Pass De	fense		blkd	PAT	Atte	mpts	off		
Date	Opponent	solo	ast	total	tfl-yds	no-yds	ff	fr-yds	int-yds	qbh	brup	kick	kicks	rush	rcv	saf	t/o	pts
09/03/2023	vs Florida St.	33	32	65	5.0-31	4-26	0	1-0	1-0	1	6	0	6-6	0	0	0	7	45
09/09/2023	Grambling St.	24	48	72	4.0-5	1-1	0	1-0	1-0	6	7	0	10-10	0	0	1	14	72
09/16/2023	at Mississippi St.	30	70	100	6.0-22	2-13	0	0-0	0-0	2	2	0	2-2	0	0	0	0	14
09/23/2023	Arkansas	25	34	59	2.0-9	2-9	0	0-0	1-15	1	2	0	2-2	0	1	0	0 3	31
09/30/2023	at Ole Miss	37	38	75	4.0-19	3-15	1	1-0	0-0	4	5	0	5-5	1	0	0	7	55
10/07/2023	at Missouri	27	50	77	3.0-15	2-4	2	0-0	0-0	1	4	0	4-4	1	0	0	0	39
10/14/2023	Auburn																	
10/21/2023	Army																	
11/04/2023	at Alabama																	
11/11/2023	Florida																	
11/18/2023	Georgia St.																	
11/25/2023	Texas A&M																	
Opponents		195	272	467	22.0-102	14-70	4	2-0	2-15	9	20	0	20-20	2	1	0	14	194
LSU		174	240	414	32.0-111	11-64	3	1-0	6-19	25	24	0	34-34	0	1	1	28	269

						Puntin	g				Fi	ield Goa	ls		Kick	offs		
Date	Opponent	no.	yds	avg	long	blkd	tb	fc	50+	in20	m-a	long	blkd	no.	yds	avg	tb	ob
09/03/2023	vs. Florida St.	2	95	47.5	51	0	0	2	1	1	1-1	33	0	8	502	62.8	4	0
09/09/2023	Grambling St.	4	176	44.0	47	0	0	2	0	1	1-2	23	0	4	242	60.5	0	0
09/16/2023	at Mississippi St.	7	302	43.1	50	0	0	5	1	2	0-0	0	0	3	195	65.0	3	0
09/23/2023	Arkansas	1	53	53.0	53	0	0	1	1	1	3-3	40	0	7	455	65.0	7	0
09/30/2023	at Ole Miss	2	83	41.5	42	0	0	2	0	0	2-2	48	0	10	646	64.6	8	0
10/07/2023	at Missouri	2	90	45.0	73	0	0	0	1	1	1-3	50	0	6	387	64.5	4	0
10/14/2023	Auburn																	
10/21/2023	Army																	
11/04/2023	at Alabama																	
11/11/2023	Florida																	
11/18/2023	Georgia St.																	
11/25/2023	Texas A&M																	
Opponents		19	842	44.3	73	0	0	12	4	6	8-11	50	0	38	2427	7 63.9	26	0
LSU		13	549	42.2	65	0	1	3	2	5	7-9	48	0	46	2759	9 60.0	22	0

TACKLES														
	UA-A	TOTAL	FSU	GSU	MSU	ARK	ОМ	MIZZ	AUB	ARMY	ALA	FLA	GAST	TAMU
Major Burns	17-25	42	1-7	2-3	1-1	6-6	4-7	3-1						
Andre Sam	26-15	41	3-2	4-1	4-0	3-4	9-5	3-3						
Greg Penn	15-25	40	0-3	2-3	1-2	2-10	6-5	4-2						
Whit Weeks	11-24	35	-	1-3	2-6	2-7	2-7	4-1						
Zy Alexander	20-10	30	4-3	5-1	0-3	2-3	2-0	7-0						
Harold Perkins	14-14	28	2-3	1-0	2-2	3-3	4-5	2-1						
Mekhi Wingo	7-13	20	1-3	0-3	2-1	2-2	1-2	1-2						
Sage Ryan	9-8	17	0-3	-	2-1	1-0	3-4	3-0						
Bradyn Swinson	5-9	14	3-2	0-1	0-3	0-3	-	2-0						
Omar Speights	4-9	13	3-5	0-1	DNP	DNP	1-3	DNP						
Maason Smith	5-6	11	DNP	1-0	1-1	1-1	0-2	2-2						
Sai'vion Jones	4-7	11	1-0	0-3	1-0	0-4	2-0	-						
Jordan Jefferson	3-8	11	1-1	1-2	0-1	0-3	0-1	1-0						
Ovie Oghoufo	5-5	10	3-0	0-2	-	-	1-2	1-1						
Jacobian Guillory	0-9	9	0-5	0-1	-	0-1	0-2	-						
Ashton Stamps	5-3	8	-	1-1	-	-	4-2	-						
Greg Brooks	1-7	8	0-4	1-3	DNP	DNP	DNP	DNP						
West Weeks	1-7	8	-	1-5	0-2	-	-	-						
Denver Harris	6-1	7	DNP	-	1-0	5-0	0-1	DNP						
Da'Shawn Womack	4-2	6	DNP	2-2	-	2-0	-	-						
Ryan Yaites	4-2	6	-	-	1-1	1-0	-	2-1						
Duce Chestnut	4-2	6	4-0	-	-	0-2	DNP	DNP						
Laterrance Welch	1-5	6	-	0-1	0-1	-	1-3	-						
Javien Toviano	1-3	4	-	1-1	0-2	-	-	-						
Paris Shand	1-3	4	0-1	-	1-0	0-1	0-1	-						
Ryan Robinson	1-2	3	DNP	1-1	DNP	DNP	0-1	-						
Princeton Malbrue	0-3	3	-	0-2	-	-	0-1	-						
Bryce Langston	0-2	2	DNP	0-2	DNP	DNP	DNP	DNP						
Jalen Lee	0-2	2	-	0-1	0-1	DNP	-	DNP						
Jayden Daniels	0-1	1	-	-	-	0-1	-	-						
Jaxon Howard	0-1	1	-	0-1	-	DNP	DNP	DNP						
Kaleb Jackson	0-1	1	-	-	-	-	-	0-1						
Jeremiah Hughes	0-1	1	-	0-1	-	-	-	-						
Lane Blue	0-1	1	DNP	0-1	DNP	DNP	DNP	DNP						
Christian Braithwaite	0-1	1	DNP	DNP	DNP	DNP	DNP	0-1						
Jake Ibieta	0-1	1	DNP	0-1	DNP	DNP	DNP	DNP						
Fitzgerald West	0-1	1	DNP	0-1	DNP	DNP	DNP	DNP						
Miles Frazier	0-1	1	-	-	-	0-1	-	-						

<b>TACKLES</b>	OR L	oss												
	UA-A	TOTAL	FSU	GSU	MSU	ARK	ОМ	MIZZ	AUB	ARMY	ALA	FLA	GAST	TAMU
Harold Perkins	5-1	5.5	-	-	2.0-4	1.5-11	1.0-3	1.0-3						
Jordan Jefferson	3-1	3.5	1.0-4	1.0-1	-	0.5-2	-	1.0-1						
Sage Ryan	2-2	3.0	-	-	1.0-1	-	2.0-2	-						
Whit Weeks	2-2	3.0	-	-	-	0.5-4	1.5-2	1.0-2						
Maason Smith	2-1	2.5	DNP	1.0-2	-	-	0.5-0	1.0-6						
Bradyn Swinson	2-1	2.5	1.0-6	-	-	0.5-1	-	1.0-10						
Mekhi Wingo	1-2	2.0	-	0.5-0	1.0-7	0.5-4	-	-						
Sai'vion Jones	1-2	2.0	-	1.0-2	1.0-7	-	-	-						
Greg Penn	1-1	1.5	-	0.5-0	-	1.0-5	-	-						
Paris Shand	1-1	1.5	-	-	1.0-5	-	0.5-0	-						
Major Burns	1-0	1.0	-	-	1.0-3	-	-	-						
Da'Shawn Womack	1-0	1.0	DNP	-	-	1.0-5	-	-						
Duce Chestnut	1-0	1.0	1.0-4	-	-	-	DNP	DNP						
Andre Sam	0-2	1.0	0.5-1	-	-	0.5-1	-	-						
Greg Brooks	0-1	0.5	0.5-1	-	DNP	DNP	DNP	DNP						
Laterrance Welch	0-1	0.5	-	-	-	-	0.5-1	-						

### LSU'S 20-YARD PLAYS

Pass       36         Rush       12         TOTAL       48
TOTAL48
TOTAL48
D., O.,
By Game
vs. FSU6
vs. GSU9
vs. MSU5
vs. ARK9
vs. OM9
vs. MIZ10
By Quarter
1st12
2nd12
3rd10
4th14
Overtime0
Rushing
Jayden Daniels6
Logan Diggs3
Josh Williams2
Kaleb Jackson1
Passing
Jayden Daniels35
Garrett Nussmeier1
Receiving
Malik Nabers17
Brian Thomas9
Kyren Lacy5
Chris Hilton2
Mason Taylor2
Tre Bradford1
20 or More Touchdowns
Brian Thomas6
Malik Nabers
Chris Hilton1

Jayden Daniels.....1

### 20-Plus Yard Plays of 2023

ZU-PI Yards	US Y AF	d Plays of 2023	OPP.	QTR.
7 <b>5</b>	Pass	Brian Thomas from Jayden Daniels*	FSU	4
55	Pass	,	FSU	1
55 55		Tre Bradford from Jayden Daniels for a first down	OM	2
19	Rush	Jayden Daniels for a first down	ARK	2
	Pass	Brian Thomas from Jayden Daniels*		
19	Pass	Brian Thomas from Jayden Daniels*	ARK	3
17 1 <i>5</i>	Pass Pass	Chris Hilton from Jayden Daniels*	GSU MSU	<u>1</u>
45		Malik Nabers from Jayden Daniels*		4
12	Pass	Chris Hilton from Jayden Daniels for a first down	OM	
42	Pass	Brian Thomas from Jayden Daniels*	MIZ	<u>3</u>
41	Rush	Josh Williams for a first down	ARK	
40	Rush	Jayden Daniels for a first down	FSU	2
39	Pass	Malik Nabers from Jayden Daniels for a first down	OM	2
39	Pass	Malik Nabers from Jayden Daniels for a first down	MIZ	1
38	Pass	Kyren Lacy from Jayden Daniels for a first down	GSU	2
36	Pass	Malik Nabers from Jayden Daniels for a first down	ARK	4
35	Rush	Josh Williams for a first down	FSU	2
35	Pass	Malik Nabers from Jayden Daniels for a first down	MIZ	4
35	Rush	Jayden Daniels*	MIZ	4
34	Pass	Brian Thomas from Jayden Daniels*	OM	4
34	Rush	Logan Diggs for a first down	MIZ	2
33	Pass	Kyren Lacy from Jayden Daniels for a first down	FSU	1
33	Pass	Malik Nabers from Jayden Daniels*	MSU	2
32	Pass	Malik Nabers from Jayden Daniels for a first down	MSU	1
31	Rush	Jayden Daniels for a first down	MIZ	4
30	Pass	Malik Nabers from Jayden Daniels for a first down	GSU	1
29	Pass	Malik Nabers from Garrett Nussmeier for a first dow		3
29	Pass	Malik Nabers from Jayden Daniels*	OM	2
29	Pass	Malik Nabers from Jayden Daniels*	MIZ	4
27	Rush	Jayden Daniels for a first down	MIZ	3
26	Pass	Brian Thomas from Jayden Daniels for a first down	GSU	1
26	Pass	Malik Nabers from Jayden Daniels*	MSU	1
26	Pass	Brian Thomas from Jayden Daniels for a first down	ARK	2
23	Pass	Brian Thomas from Jayden Daniels for a first down	GSU	2
23	Rush	Jayden Daniels for a first down	MSU	3
23	Pass	Malik Nabers from Jayden Daniels for a first down	OM	1
22	Pass	Malik Nabers from Jayden Daniels for a first down	ARK	1
22	Pass	Kyren Lacy from Jayden Daniels for a first down	OM	3
22	Pass	Mason Taylor from Jayden Daniels for a first down	OM	4
21	Pass	Malik Nabers from Jayden Daniels for a first down	FSU	4
21	Pass	Kyren Lacy from Jayden Daniels for a first down	GSU	1
21	Rush	Logan Diggs for a first down	GSU	3
21	Rush	Kaleb Jackson for a first down	GSU	3
21	Rush	Logan Diggs for a first down	ARK	4
21	Pass	Malik Nabers from Jayden Daniels for a first down	MIZ	3
20	Pass	Mason Taylor from Jayden Daniels for a first down	ARK	4
20	Pass	Malik Nabers from Jayden Daniels*	ARK	4
20	Pass	Brian Thomas from Jayden Daniels*	OM	1
20	Pass	Kyren Lacy from Jayden Daniels for a first down	MIZ	3

<sup>\* -</sup> Denotes play resulted in touchdown

<b>LSU TEAM</b>	GAME	HIGHS
Rushes	48	vs. Grambling (Sept. 9, 2023)
Yards Rushing	302	vs. Grambling (Sept. 9, 2023)
Yards Per Rush	6.5	vs. Arkansas (Sept. 23, 2023)
TD Rushes	5	vs. Grambling (Sept. 9, 2023)
Pass attempts	38	at Ole Miss (Sept. 30, 2023)
Pass completions	31	at Mississippi State (Sept. 16, 2023)
Yards Passing	414	at Ole Miss (Sept. 30, 2023)
Yards Per Pass	11.3	at Missouri (Oct. 7, 2023)
TD Passes	5	vs. Grambling (Sept. 9, 2023)
Total Plays	82	vs. Grambling (Sept. 9, 2023)
Total Offense	637	at Ole Miss (Sept. 30, 2023)
Yards Per Play	8.8	vs. Arkansas (Sept. 23, 2023)
Points	72	vs. Grambling (Sept. 9, 2023)
Sacks By	4	at Mississippi State (Sept. 16, 2023)
		vs. Arkansas (Sept. 23, 2023)
First Downs	34	vs. Grambling (Sept. 9, 2023)
		at Ole Miss (Sept. 30, 2023)
Penalties	11	at Missouri (Oct. 7, 2023)
Penalty Yards	83	at Missouri (Oct. 7, 2023)
Turnovers	2	vs. Florida State (Sept. 3, 2023)
Interceptions By	2	vs. Arkansas (Sept. 23, 2023)
Punts	3	vs. Florida State (Sept. 3, 2023)
		at Ole Miss (Sept. 30, 2023)
		at Missouri (Oct. 7, 2023)
Punting Avg	45.0	vs. Florida State (Sept. 3, 2023)
Long Punt	65	vs. Florida State (Sept. 3, 2023)
Punts inside 20	2	vs. Florida State (Sept. 3, 2023)
		at Missouri (Oct. 7, 2023)
Long Punt Return	22	vs. Grambling (Sept. 9, 2023)

<b>OPPONENT</b>	TEAM	GAME HIGHS
Rushes	49	at Ole Miss (Sept. 30, 2023)
Yards Rushing	317	at Ole Miss (Sept. 30, 2023)
Yards Per Rush	6.5	at Ole Miss (Sept. 30, 2023)
TD Rushes	3	at Ole Miss (Sept. 30, 2023)
Pass attempts	47	at Missouri (Oct. 7, 2023)
Pass completions	30	at Missouri (Oct. 7, 2023)
Yards Passing	395	at Missouri (Oct. 7, 2023)
Yards Per Pass	11.2	vs. Florida State (Sept. 3, 2023)
TD Passes	4	vs. Florida State (Sept. 3, 2023)
		at Ole Miss (Sept. 30, 2023)
Total Plays	88	at Ole Miss (Sept. 30, 2023)
Total Offense	706	at Ole Miss (Sept. 30, 2023)
Yards Per Play	8.0	at Ole Miss (Sept. 30, 2023)
Points	55	at Ole Miss (Sept. 30, 2023)
Sacks By	4	vs. Florida State (Sept. 3, 2023)
First Downs	32	at Ole Miss (Sept. 30, 2023)
Penalties	13	vs. Grambling (Sept. 9, 2023)
Penalty Yards	121	at Ole Miss (Sept. 30, 2023)
Turnovers	2	vs. Grambling (Sept. 9, 2023)
		vs. Arkansas (Sept. 23, 2023)
		at Missouri (Oct. 7, 2023)
Interceptions By	1	vs. Florida State (Sept. 3, 2023)
Punts	7	at Mississippi State (Sept. 16, 2023)
Punting Avg	53.0	vs. Arkansas (Sept. 23, 2023)
Long Punt	73	at Missouri (Oct. 7, 2023)
Punts inside 20	2	at Mississippi State (Sept. 16, 2023)
Long Punt Return	3	at Ole Miss (Sept. 30, 2023)

LSU INDIVID	UAL	GAME HIGHS
Rushes	24	Logan Diggs at Missouri (Oct. 7, 2023)
Yards Rushing	134	Logan Diggs at Missouri (Oct. 7, 2023)
TD Rushes	2	Kaleb Jackson vs. Grambling (Sept. 9, 2023)
	_	Jayden Daniels at Mississippi State (Sept. 16, 2023)
		Logan Diggs at Ole Miss (Sept. 30, 2023)
Long Rush	55	Jayden Daniels at Ole Miss (Sept. 30, 2023)
Pass attempts	37	Jayden Daniels vs. Florida State (Sept. 3, 2023)
Pass completions	30	Jayden Daniels at Mississippi State (Sept. 16, 2023)
Yards Passing	414	Jayden Daniels at Ole Miss (Sept. 30, 2023)
TD Passes	5	Jayden Daniels vs. Grambling (Sept. 9, 2023)
Long Pass	75	Jayden Daniels vs. Florida State (Sept. 3, 2023)
Receptions	13	Malik Nabers at Mississippi State (Sept. 16, 2023)
Yards Receiving	239	Malik Nabers at Mississippi State (Sept. 16, 2023)
TD Receptions	3	Brian Thomas at Ole Miss (Sept. 30, 2023)
Long Reception	75	Brian Thomas vs. Florida State (Sept. 3, 2023)
Field Goals	2	Damian Ramos at Mississippi State (Sept. 16, 2023)
		Damian Ramos vs. Arkansas (Sept. 23, 2023)
		Damian Ramos at Missouri (Oct. 7, 2023)
Long Field Goal	48	Damian Ramos at Missouri (Oct. 7, 2023)
Punts	3	Jay Bramblett vs. Florida State (Sept. 3, 2023)
		Jay Bramblett at Ole Miss (Sept. 30, 2023)
		Jay Bramblett at Missouri (Oct. 7, 2023)
Punting Avg	45.0	Jay Bramblett vs. Florida State (Sept. 3, 2023)
Long Punt	65	Jay Bramblett vs. Florida State (Sept. 3, 2023)
Punts inside 20	2	Jay Bramblett vs. Florida State (Sept. 3, 2023)
		Jay Bramblett at Missouri (Oct. 7, 2023)
Long Punt Return	22	Gregory Clayton vs. Grambling (Sept. 9, 2023)
Long Kickoff Return	27	Kaleb Jackson vs. Grambling (Sept. 9, 2023)
Tackles	14	Andre Sam at Ole Miss (Sept. 30, 2023)
Sacks	1.0	Jordan Jefferson vs. Grambling (Sept. 9, 2023)
		Harold Perkins at Mississippi State (Sept. 16, 2023)
		Mekhi Wingo at Mississippi State (Sept. 16, 2023)
		Major Burns at Mississippi State (Sept. 16, 2023)
		Sai'vion Jones at Mississippi State (Sept. 16, 2023)
		Greg Penn vs. Arkansas (Sept. 23, 2023)
		Harold Perkins vs. Arkansas (Sept. 23, 2023)
		Da'Shawn Womack vs. Arkansas (Sept. 23, 2023)
		Maason Smith at Missouri (Oct. 7, 2023)
		Bradyn Swinson at Missouri (Oct. 7, 2023)
Tackles For Loss	2	Harold Perkins at Mississippi State (Sept. 16, 2023) Sage Ryan at Ole Miss (Sept. 30, 2023)
Interceptions	1	Duce Chestnut vs. Florida State (Sept. 3, 2023)
•		Greg Penn vs. Grambling (Sept. 9, 2023)
		Andre Sam vs. Arkansas (Sept. 23, 2023)
		Zy Alexander vs. Arkansas (Sept. 23, 2023)
		Harold Perkins at Missouri (Oct. 7, 2023)

OPPONENT	INDIV	IDUAL GAME HIGHS
Rushes	33	Quinshon Judkins at Ole Miss (Sept. 30, 2023)
Yards Rushing	177	Quinshon Judkins at Ole Miss (Sept. 30, 2023)
TD Rushes	3	Cody Schrader at Missouri (Oct. 7, 2023)
Long Rush	52	Jo'quavious Marks at Mississippi State (Sept. 16, 2023)
		Cody Schrader at Missouri (Oct. 7, 2023)
Pass attempts	47	Brady Cook at Missouri (Oct. 7, 2023)
Pass completions	30	Brady Cook at Missouri (Oct. 7, 2023)
Yards Passing	411	Brady Cook at Missouri (Oct. 7, 2023)
TD Passes	4	Jordan Travis vs. Florida State (Sept. 3, 2023)
		Jaxson Dart at Ole Miss (Sept. 30, 2023)
Long Pass	63	Jaxson Dart at Ole Miss (Sept. 30, 2023)
Receptions	11	Luther Burden at Missouri (Oct. 7, 2023)
Yards Receiving	153	Tre Harris at Ole Miss (Sept. 30, 2023)
TD Receptions	3	Keon Coleman vs. Florida State (Sept. 3, 2023)
Long Reception	63	Jordan Watkins at Ole Miss (Sept. 30, 2023)
Field Goals	3	Cam Little vs. Arkansas (Sept. 23, 2023)
Long Field Goal	50	Harrison Mevis at Missouri (Oct. 7, 2023)
Punts	6	Keelan Crimmins at Mississippi State (Sept. 16, 2023)
Punting Avg	53.0	Max Fletcher vs. Arkansas (Sept. 23, 2023)
Long Punt	73	Luke Bauer at Missouri (Oct. 7, 2023)
Punts inside 20	2	Keelan Crimmins at Mississippi State (Sept. 16, 2023)
Long Punt Return	1	Jordan Watkins at Ole Miss (Sept. 30, 2023)
Long Kickoff Return	39	Lideatrick Griffin at Mississippi State (Sept. 16,
2023		
Tackles	14	Jett Johnson at Mississippi State (Sept. 16, 2023)
Sacks	2.0	Ashanti Cistrunk at Ole Miss (Sept. 30, 2023)
Tackles For Loss	2.0	Ashanti Cistrunk at Ole Miss (Sept. 30, 2023)
Interceptions	1	Renardo Green vs. Florida State (Sept. 3, 2023)
		Dwight McGlothern vs. Arkansas (Sept. 23, 2023)

### **DRIVE SUPERLATIVES**

Longest Drive	LSU	Opponents
No. of Plays	14 at Mississippi State (Sept. 16, 2023) results in a FG	14 at Ole Miss (Sept. 30, 2023) results in a TD
By No. of Yards	92 at Missouri (Oct. 7, 2023) results in a TD	88 at Ole Miss (Sept. 30, 2023) results in a TD
By Time of Possession	7:12 at Mississippi State (Sept. 16, 2023) results in a FG	8:16 vs. Arkansas (Sept. 23, 2023) results in a FG
Shortest Drive	LSU	Opponents
By No. of Plays	1 vs. Florida State (Sept. 3, 2023) results in a TD	1 vs. Florida State (Sept. 3, 2023) results in INT
	1 at Missouri (Oct. 7, 2023) results in End of Game	1 vs. Arkansas (Sept. 23, 2023) results in INT
By No. of Yards	-5 at Ole Miss (Sept. 30, 2023) results in Punt	-25 vs. Grambling (Sept. 9, 2023) results in a Safety
By Time of Possession	0:02 at Missouri (Oct. 7, 2023) results in End of Game	0:04 vs. Florida State (Sept. 3, 2023) results in INT
-		0:04 vs. Arkansas (Sept. 23, 2023) results in INT

<b>SCORING DRIV</b>	E BRE	AKDOV	VN	
<b>Yardage</b> No. Drive	LSU TD	FG -	Oppone TD	nt FG -
Neg. Yards	-	-	-	-
0-9	-	-	-	-
10-19	-	-	-	-
20-29	2	-	-	-
30-39	-	-	-	-
40-49	2	1	-	2
50-59	4	1	5	2
60-69	4	3	1	1
70-79	18	2	13	1
80-89	3	-	5	1
90-99	1	-	-	-
TOTALS	34	7	24	7

THREE AND C	OUTS	
THREE A	LSU AND OUTS/DRIVES	Opponent THREE AND OUTS/DRIVES
vs. Florida State	3/11	2/12
vs. Grambling State	0/11	4/11
at Mississippi St.	1/11	5/10
vs. Arkansas	1/9	1/10
at Ole Miss	1/13	2/12
at Missouri	3/12	2/13
vs. Auburn		
vs. Army		
at Alabama		
vs. Florida		
vs. Georgia State		
at Texas A&M		
TOTALS	9/68	16/68

GAME OPENI	NG I	DRIVE	S			
vs. Florida State	LSU PTS	<b>1STS</b> 2	<b>YDS</b> 61	Oppo PTS	nent 1STS 3	<b>YDS</b> 86
vs. Grambling State	7	4	77	7	4	83
at Mississippi State	3	4	77	0	1	12
vs. Arkansas	0	0	6	0	0	8
at Ole Miss	0	1	15	7	5	75
at Missouri	0	0	5	8	4	87
vs. Auburn						
vs. Army						
at Alabama						
vs. Florida						
vs. Georgia State						
vs. Texas A&M						
TOTALS	10	11	241	29	17	351

SECOND-HA	SECOND-HALF OPENING DRIVES								
	LSU			Oppo	nent				
	PTS	1STS	YDS	PTS	1STS	YDS			
vs. Florida State	0	2	36	3	3	60			
vs. Grambling State	7	2	54	0	1	16			
at Mississippi State	3	3	53	0	2	38			
vs. Arkansas	7	3	75	3	5	53			
at Ole Miss	7	4	85	3	3	45			
at Missouri	3	3	61	0	3	48			
vs. Auburn									
vs. Army									
at Alabama									
vs. Florida									
vs. Georgia State									
vs. Texas A&M									
TOTALS	27	17	364	9	17	260			

LSU	DRIVE C	HARTS_			
FSU					
QTR	TIME	START	PL-YDS	TOP	RESULT
1	15:00	LSU 25	8-61	3:06	Downs
1	7:53	LSU 25	9-75	4:05	TD
1	2:21	LSU 15	7-70	3:10	Downs
2	10:38 7:49	LSU 26 LSU 49	3-8 5.51	1:03	Punt TD
2	0:57	LSU 49	5-51 10-67	0:57	FG
3	9:14	LSU 17	6-36	2:47	Punt
3	2:40	LSU 23	6-25	2:50	Int
4	10:18	LSU 25	3-(-4)	2:17	Punt
4	06:56	LSU 15	7-40	2:09	Downs
4	1:26	LSU 25	1-75	0:11	TD
GSU	-				
QTR	TIME	START	PL-YDS	TOP	RESULT
1	14:56	LSU 23	8-77	2:40	TD
1	9:09	LSU 23	3-76	0:45	TD
1	2:11	LSU 31	7-69	2:54	TD
2	11:39	LSU 20	9-80	4:17	TD
2	5:51	LSU 30	9-70	3:51	TD
2	1:16	LSU 15	10-85	1:15	TD
3	12:29	LSU 46	6-54	2:59	TD
3	8:08	GSU 29	7-29	3:21	TD
3	2:24	LSU 42	10-58	3:54	TD
4	12:38	GSU 20	5-20	1:59	TD
4	9:08	LSU 41	8-38	4:49	Downs
MSU					
QTR	TIME	START	PL-YDS	TOP	RESULT
1	13:48	LSU 17	14-77	7:12	FG
1	5:28	LSU 30	4-70	1:50	TD
1	2:26	LSU 37	8-63	3:15	TD
2	12:54 6:09	LSU 20 LSU 34	8-13 6-66	5:27 2:45	Punt TD
2	0:50	LSU 25	2-16	0:50	End
3	15:00	LSU 25	11-53	4:19	FG
3	5:58	LSU 37	5-63	2:31	TD
3	2:19	LSU 25	12-75	5:08	TD
4	9:41	LSU 15	3-6	0:56	Punt
4	4:26	LSU 25	5-14	4:26	End
ARK					
QTR	TIME	START	PL-YDS	TOP	RESULT
1	13:40	LSU 14	3-6	0:51	Punt
1	5:56	LSU 25	6-39	2:50	Int
1	2:59	LSU 31	9-29	4:35	Punt
2	6:33	LSU 25	8-68	2:31	FG
2	0:48	LSU 25	3-75	0:18	TD
3	15:00	LSU 25	3-75	1:00	TD
3	5:44	LSU 25	9-75	4:04	TD
4	14:11	LSU 25	10-75	4:28	TD
4	5:56	LSU 25	9-72	5:21	FG
ОМ					
QTR	TIME	START	PL-YDS	TOP	RESULT
1	10:25	LSU 25	4-15	1:25	Punt
1	7:43	LSU 41	8-30	2:59	Fumble
1	4:00	LSU 25	6-75	2:35	TD
1	0:07	LSU 22	6-78	2:21	TD
2	8:10 1:42	LSU 25	7-75 5-75	3:40 0:44	TD TD
2	0:35	LSU 25 LSU 37	6-25	0:44	Miss FG
3	14:55	LSU 37	8-85	3:25	TD
3	8:20	LSU 25	9-75	4:39	TD
4	14:13	LSU 25	3-(-5)	1:42	Punt
4	10:27	LSU 45	4-55	1:53	TD
4	5:06	LSU 25	4-30	2:30	Punt
4	0:39	LSU 25	6-49	0:39	End
•	3.03			3.00	

OPP	ONENT D	PRIVE CH	ARTS		
FSU					
QTR	TIME	START	PL-YDS	TOP	RESULT
1	11:54	FSU 14	9-86	4:01	TD
1	3:48	FSU 25	3-9	1:27	Punt
2	14:11	FSU 15	6-17	3:29	Punt
2	10:42	LSU 22	1-0	0:04	Int
2	9:35	FSU 01	3-6	1:46	Punt
3	6:02 15:00	FSU 25	9-60	5:01 5:41	TD FG
3	6:27	FSU 13	7-87	3:45	TD
4	14:50	FSU 43	8-57	4:32	TD
4	8:01	FSU 43	3-57	1:01	TD
4	4:47	FSU 46	6-54	3:21	TD
4	1:14	LSU 42	2-(-4)	1:14	End
GSU	1.14	L30 42	Z-(- <del>4</del> )	1.17	LIIG
QTR	TIME	START	PL-YDS	TOP	RESULT
1	12:21	GSU 17	7-83	2:56	TD
1	8:20	GSU 14	12-80	5:59	FG
2	14:17	GSU 25	9-69	2:38	Missed FG
2	7:17	GSU 23	3-4	1:26	Punt
2	2:00	GSU 25	5-13	0:44	Punt
3	15:00	GSU 25	5-16	2:31	Int
3	9:26	GSU 09	3-(-4)	1:18	Punt
3	4:37	GSU 19	3-(-1)	2:13	Punt
4	13:23	GSU 21	3-(-1)	0:45	Fumble
4	10:39	GSU 25	4-(-25)	1:24	Safety
4	4:19	GSU 21	8-51	4:19	End
MSU					
QTR	TIME	START	PL-YDS	TOP	RESULT
1	15:00	MSU 25	4-12	1:12	Punt
1	6:28	MSU 41	3-(-7)	1:00	Punt
1	3:38	MSU 25	3-0	1:12	Punt
2	14:11	MSU 25	3-7	1:17	Punt
2	7:27	MSU 27	3-(-5)	1:18	Punt
2	3:17	MSU 28	6-72	2:27	TD
3	10:41	MSU 25	9-38	4:43	Downs
3	3:19	MSU 37	3-1	1:00	Punt
4	12:11	MSU 25	6-20	2:30	Punt
4	8:45	MSU 42	10-58	4:19	TD
ARK					
QTR	TIME	START	PL-YDS	TOP	RESULT
1	15:00	ARK 25	3-8	1:20	Punt
1	12:49	ARK 44	12-51	6:53	FG
1	3:06	ARK 45	1-0	0:07	Int
2	13:24	ARK 20	12-75	6:51	FG
2	4:02	ARK 25	8-75	3:14	TD
2	0:23	ARK 31	3-6	0:23	End
3	14:00	ARK 25	15-53	8:16	FG
3	1:40	ARK 25	6-75	2:29	TD
4	9:43	ARK 25	10-75	4:37	TD
4	0:04	ARK 24	1-0	0:04	Int
ОМ		07457	DI VD0		DE0111 T
QTR	TIME	START	PL-YDS	TOP	RESULT
1	15:00	OM 25	14-75	4:35	TD
1	9:00	OM 12	3-5	1:17	Punt
1	4:44	OM 25	3-71	0:44	TD
	1:25	OM 25	4-75	1:13	TD
2	12:41	OM 25	10-78	4:31	TD
2	4:30	OM 25	7-65	2:48	FG
2	0:58	OM 25	3-(-3)	0:23	Punt
3	11:30	OM 25	9-45	3:10	FG
4	3:41	OM 25	13-75	4:28	TD
	12:31	OM 34	6-21	2:04	Downs
4	8:24 2:36	OM 35 OM 12	10-65	3:18 1:57	TD TD
+	2.30	OIVI IZ	8-88	1.57	טו

LSU	DRIVE C	HARTS			
MIZ					
QTR	TIME	START	PL-YDS	TOP	RESULT
1	15:00	LSU 25	3-5	1:25	Punt
1	9:50	LSU 25	11-75	6:17	TD
1	0:53	LSU 20	3-7	1:34	Punt
2	10:47	LSU 25	11-44	5:04	FG
2	5:08	MIZ 45	6-45	3:09	TD
3	11:27	LSU 27	8-61	3:15	FG
3	6:26	MIZ 45	2-45	0:46	TD
3	2:22	LSU 25	9-64	4:06	Miss FG
4	11:23	LSU 08	7-92	3:29	TD
4	5:40	LSU 25	5-75	2:42	TD
4	1:06	MIZ 48	3-(-1)	0:21	Punt
4	0:02	LSU 37	1-(-1)	0:02	End

OPP	ONENT D	RIVE CH	ARTS		
MIZ QTR	TIME	START	PL-YDS	ТОР	RESULT
1	13:35	MIZ 13	9-87	3:45	TD
1	3:33	MIZ 25	6-75	2:30	TD
2	14:19	MIZ 43	6-57	3:32	TD
2	5:43	MIZ 25	3-5	0:35	Int
2	1:59	MIZ 25	9-42	1:59	FG
3	15:00	MIZ 25	9-48	3:33	Miss FG
3	8:12	MIZ 25	3-3	1:26	Punt
3	6:00	MIZ 25	6-75	3:38	TD
4	13:16	MIZ 20	3-(-1)	1:53	Punt
4	7:54	MIZ 30	5-70	2:14	TD
4	2:58	MIZ 25	5-23	1:52	Downs
4	0:45	MIZ 05	2-0	0:11	Int
4	0:28	MIZ 32	5-31	0:26	Miss FG

	Forced by LSU							ent	
Opponent	Fum	Int	Tot	Pts Off	Margin	Fum	Int	Tot	Pts Off
vs. Florida State	0	1	1	0	-1	1	1	2	7
vs. Grambling State	0	1	1	14	1	1	0	1	0
at Mississippi St.	0	0	0	0	0	0	0	0	0
vs. Arkansas	0	2	2	0	1	0	1	1	0
at Ole Miss	0	0	0	0	-1	1	0	1	7
at Missouri	0	2	2	14	2	0	0	0	0
vs. Auburn									
vs. Army									
at Alabama									
vs. Florida									
vs. Georgia State									
vs. Texas A&M									
TOTALS	0	6	6	28	2	3	2	5	14

LSU BIG PLAYS	5									
	Rushing				Passing				Special Teams	
Opponent	10-19	20-29	30-39	40+	20-29	30-39	40-49		Block	Ret. TD
vs. Florida State	2	-	1	1	1	1	-	2	-	-
vs. Grambling State	12	1	-	-	4	2	1	-	-	-
at Mississippi St.	3	1	-	-	1	2	1	-	-	-
vs. Arkansas	4	1	-	1	4	1	2	-	-	-
at Ole Miss	7	-	-	1	6	2	1	-	-	-
at Missouri	5	1	3	-	3	2	1	-	-	-
vs. Auburn	-	-	-	-	-	-	-	-	-	-
vs. Army	-	-	-	-	-	-	-	-	-	-
at Alabama	-	-	-	-	-	-	-	-	-	-
vs. Florida	-	-	-	-	-	-	-	-	-	-
vs. Georgia State	-	-	-	-	-	-	-	-	-	-
vs. Texas A&M	-	-	-	-	-	-	-	-	-	-
TOTALS	33	4	4	3	19	10	6	2	0	0

<b>OPPONENT BI</b>	G PLA	YS								
		Passing				Special Te	Special Teams			
Opponent	10-19	20-29	30-39	40+	20-29	30-39	40-49	50+	Block	Ret. TD
vs. Florida State	6	-	-	-	2	-	4	-	-	-
vs. Grambling State	5	2	1	-	1	1	-	-	-	-
at Mississippi St.	1	-	-	1	2	-	-	-	-	-
vs. Arkansas	4	1	-	-	2	1	-	1	-	-
at Ole Miss	9	1	1	1	2	1	-	2	-	-
at Missouri	4	1	-	1	4	2	1	-	-	-
vs. Auburn	-	-	-	-	-	-	-	-	-	-
vs. Army	-	-	-	-	-	-	-	-	-	-
at Alabama	-	-	-	-	-	-	-	-	-	-
vs. Florida	-	-	-	-	-	-	-	-	-	-
vs. Georgia State	-	-	-	-	-	-	-	-	-	-
vs. Texas A&M	-	-	-	-	-	-	-	-	-	-
TOTALS	29	5	2	3	13	5	5	3	0	0

### THE LAST TIME...

### Games against Ranked Teams

Beat a top 25 team

#21 Missouri, 49-39, in Columbia (10/07/23)

Beat a top 10 team

#6 Alabama, 32-31, in Baton Rouge (11/05/22)

Beat a top 5 team

#3 Clemson, 42-25, in CFP National Championship (01/13/20)

Beat an FBS No. 1 team (AP or Coaches Poll)

#1 Ohio State, 38-24 (01/07/08 - BCS Championship Game)

Beat an FBS No. 1 team (AP or Coaches Poll) at home

#1 Florida, 28-21 (10/11/97)

Beat a ranked opponent at home

#6 Alabama, 32-31, in Baton Rouge (11/05/22)

Beat a ranked opponent on the road

#21 Missouri, 49-39, in Columbia (10/07/23)

Beat a ranked opponent at a neutral site

#3 Clemson, 42-25, in CFP National Championship (01/13/20)

Beat back-to-back ranked opponents

#7 Ole Miss, 45-20, in Baton Rouge (10/22/22) & #6 Alabama, 32-31, in Baton Rouge (11/05/22)

Beat a ranked team in three straight games

12/07/19 - 01/13/20 #4 Georgia (SEC CG), #4 Oklahoma (Chick-fil-A Peach

Bowl), #3 Clemson (CFP National Championship)

Beat a ranked team in four straight games 11/23/01 - 01/01/02 vs. #22 Arkansas, #24 Auburn, #2 Tennessee (SEC CG), #7 Illinois (Sugar Bowl)

Lost to a ranked opponent at home #22 Auburn, 24-19 (10/02/21)

Lost to a ranked opponent on the road

at #20 Ole Miss, 55-49 (09/30/23)

Lost to a ranked opponent at a neutral site #8 Florida State, 45-24 (09/03/23)

Lost to an unranked opponent at home

vs. Arkansas, 16-13 (11/13/21)

Lost to an unranked opponent on the road

at Texas A&M, 38-23 (11/26/22)

### **Special Situations**

Won on the last play of the game

#6 Alabama, 32-31, in Baton Rouge (11/06/22); 3 yard pass to Mason Taylor by Jayden Daniels as time expired

Lost on the last play of the game

vs. Arkansas (16-13, 11/13/21); in overtime on a field goal

Came back and won from 10 or more down in 4th quarter

vs. #14 Wisconsin, 28-24 (08/30/14); down 24-13 entering 4th quarter

Lost when leading by 10 or more in 4th quarter

#14 Clemson, 25-24 in Chick-fil-A Bowl (12/31/12); led 24-13 entering fourth

Lost when leading by 20 points or more

Tennessee, 30-27 OT (09/26/05); led 21-0 at halftime

Scored on the first play from scrimmage

Travin Dural (94-yard pass from QB Anthony Jennings) vs. Sam Houston State (09/06/14)

A QB caught a pass on a designed play

Jayden Daniels (5-yards from WR Malik Nabers) vs Purdue (01/02/23)

A RB threw a TD pass on a designated play

Clyde Edwards-Helaire (11 yards to Tory Carter) at Texas A&M in fifth overtime (11/24/18)

Had two RB rush for at least 100 yards each

Derrius Guice (127 yards) and Darrel Williams (106 yards) vs. Texas A&M

A player gained 100 yards receiving and 100 yards rushing

Darrel Williams (103 yards rushing, 105 yards receiving) vs. Ole Miss (10/21/17)

Had a player be responsible for six touchdowns

Joe Burrow (6) vs. #3 Clemson in CFP National Championship (01/13/20)

### **Returns/Special Teams/Defense**

Returned a KO for a TD

Trey Palmer, 93 yards vs. South Carolina (10/24/20)

Returned a Punt for a TD

Trey Palmer, 54 yards vs. Northwestern State (09/14/19)

Returned an INT for a TD

Major Burns, 17 yards at Missouri (10/07/23)

**Returned 2 INTs for TDs** 

Ronald Martin (45 yards) & Lavar Edwards (23 yards) vs. Idaho (09/15/12)

**Returned 3 INTs for TDs** 

3 vs. Arkansas State (C. Raymond, D. Walkup, C. Buckels) (10/12/91)

Recovered a fumble in endzone for a TD

William Clapp at Ole Miss (11/21/15)

Returned a fumble for a TD

Jay Ward, 23-yard fumble recovery and return vs. Auburn (10/01/22) Scored two defensive TDs in a game

2 vs. UL-Monroe (R. Brooks, INT; L. Edwards, FUM) (11/13/10)

Faked a field goal for a touchdown

Trent Domingue (kicker), 16-yard run (10/17/15 vs. Florida)

Faked a punt for a first down

Avery Atkins, 26-yd pass to Jack Mashburn in 1st quarter (11/6/21)

Faked a field goal for a first down

Josh Jasper, 5-yard run in 4th quarter (10/09/10 at Florida)

A player kicked the PAT after scoring the TD

Trent Domingue vs. Florida (10/17/15)

Blocked a FĞ

Jay Ward, 52-yard Anders Carlson attempt in third quarter against Auburn (10/2/21)

Returned a blocked FG for a TD

Patrick Peterson, 53 yards on the block of Ole Miss' 47-yard FG attempt (11/21/09)

Blocked a PAT (kick)

Neil Farrell Jr., kick attempt by Jace Christmann (10/16/21 vs. No. 20 Florida)

Returned a PAT for a Defensive Extra Point

Mark Roman, kick attempt by Seth Hanson (10/17/98 vs. Kentucky)

Blocked a punt

Micah Baskerville at Vanderbilt (09/21/19)

Blocked a punt for a safety

Micha Baskerville, on an Robens Beuplan punt (09/10/22 vs. Southern)

Returned a blocked punt for TD

Micah Baskerville, 23 yards, off Micah Baskerville's block at Vanderbilt (09/21/19)

Recovered an onside kick

vs. Auburn (10/26/19); recovered by Derrick Dillon with 2:32 left in Fourth quarter

Recovered an onside kick to start the game

vs. Auburn (12/01/01)

Recorded a Safety (Team)

vs. Grambling State (09/09/23); snap sailed over punters head and went out the back of the endzone

Recorded a Safety (Individual tackle)

Neil Farrell Jr. vs. Texas A&M (11/30/19

Recorded six interceptions (Team)

6 at Mississippi State (08/30/07)

Had a player record three interceptions 3 by Craig Steltz at Mississippi State (08/30/07)

Had a player record 15 tackles

20 by Damone Clark at Ole Miss (10/23/21)

Had six sacks as a team

8 vs. Louisville (12/31/16-Buffalo Wild Wings Citrus Bowl)

### **Opponent Returns/Special Teams**

Returned a KO for a TD

Jerrion Ealy of Ole Miss, 100 yards in 2nd Quarter (12/19/20 in Baton Rouge)
Returned a Punt for a TD

Antonio Callaway of Florida, 72 yards in 3rd Quarter (10/17/15 in Baton Rouge)

Returned an INT for a TD

Devonni Reed of Central Michigan, 20 yards in 3rd Quarter (09/18/21 in Baton Rouge)

**Returned 3 INTs for TDs** 

Ken Alvis, Fred Smith, and Brian Robinson of Auburn on Jamie Howard (09/17/94 at Auburn)

Recovered a fumble in endzone for a TD

Chris Shelling of Auburn recovered fumble by Jermaine Sharp in 2nd Quarter (09/17/94 at Auburn)

Returned a fumble for a TD

Christian Tutt of Auburn, 20 yards on TJ Finley fumble in 2nd Quarter (10/13/20 at Auburn)

Blocked a FG

Nazir Stackhouse of Georgia on kick by Damian Ramos in 1st Quarter (12/02/22 in Atlanta)

Blocked a punt

Jordan Pouncey of Florida on a punt by Avery Atkins in 1st quarter (10/16/21) in Baton Rouge)

Blocked two punts

Justin Hamilton and Jason Lallis of Virginia Tech on punts by Donnie Jones (09/01/02 at Virginia Tech)

Blocked a punt for a safety

Justin Hamilton of Virginia Tech on punt by Donnie Jones (09/01/02 at Virginia

Recorded a Safety (Team)

Parris Bennett of Syracuse on rush by Darrel Williams in 3rd Quarter (09/23/17 in Baton Rouge)

Blocked a PAT (kick)

Johnathon Calvin of Mississippi State on PAT attempt by Colby Delahousse in 2nd Quarter (09/17/16 in Baton Rouge)

Returned a PAT for a Defensive Extra Point

Eric Kelly of Kentucky off a bad snap in the 2nd Quarter (10/17/98 in Baton Rouge)

Faked a field goal for a TD

Damon Duval of Auburn 1 yard run in 1st Quarter (09/18/99 in Baton Rouge)

Recovered an onside kick

Dez Harris of Mississippi State in 4th Quarter (09/17/16 in Baton Rouge)

#### THE LAST TIME...

#### Scoring

Scored 30 or more points

All Games: 72 vs Grambling State (09/09/23) SEC Games: 49 at Missouri (10/07/23)

Scored 40 or more points

All Games: 72 vs Grambling State (09/09/23) SEC Games: 49 at Missouri (10/07/23)

Scored 50 or more points

All Games: 72 vs Grambling State (09/09/23) SEC Games: 59 vs. Ole Miss (09/30/23)

Scored 60 or more points

All Games: 72 vs Grambling State (09/09/23) SEC Games: 72 at Texas A&M, 7 OTs (11/24/18)

Scored 70 or more points

All Games: 72 vs Grambling State (09/09/23) SEC Games: 72 at Texas A&M, 7 OTs (11/24/18)

#### **Total Offense**

Had more than 400 total yards

All Games: 622 vs. Grambling State (09/09/23) SEC Games: 533 at Missouri, (10/07/23)

Had more than 450 total yards

All Games: 622 vs. Grambling State (09/09/23) SEC Games: 533 at Missouri, (10/07/23)

Had more than 500 total yards

All Games: 622 vs. Grambling State (09/09/23) SEC Games: 533 at Missouri, (10/07/23)

Had more than 550 total yards

All Games: 622 vs. Grambling State (09/09/23) SEC Games: 637 at Ole Miss, (09/30/23)

Had more than 600 total yards

All Games: 622 vs. Grambling State (09/09/23) SEC Games: 637 at Ole Miss, (09/30/23)

Had More than 625 total yards

All Games: 633 vs. New Mexico (09/24/22) SEC Games: 637 at Ole Miss, (09/30/23)

Had more than 650 total yards

All Games: 692 vs. Oklahoma, (12/28/19) SEC Games: 637 at Ole Miss, (09/30/23)

Had more than 700 total yards All Games: 714 at Ole Miss, (11/16/19) SEC Games: 714 at Ole Miss, (11/16/19)

#### **Rushing Offense**

Rushed for 150 or more yards

All Games: 302 vs. Grambling State (09/09/23) SEC Games: 274 at Missouri (10/07/23)

Rushed for 200 or more yards

All Games: 302 vs. Grambling State (09/09/23) SEC Games: 274 at Missouri (10/07/23)

Rushed for 250 or more yards

All Games: 302 vs. Grambling State (09/09/23)

SEC Games: 274 at Missouri (10/07/23) Rushed for 300 or more yards

All Games: 302 vs. Grambling State (09/09/23)

SEC Games: 321 vs. Florida (10/16/21)

Rushed for 350 or more yards All Games: 393 vs Ole Miss (10/21/17)

SEC Games: 393 vs Ole Miss (10/21/17)

Rushed for 400 or more yards

All Games: 418 vs. Missouri (10/01/16) SEC Games: 418 vs. Missouri (10/01/16)

Rushed for 425 or more yards

All Games: 433 vs. Houston (09/07/96) SEC Games: 426 vs. Ole Miss (10/30/76)

Rushed for 500 or more yards

All Games: 503 vs. Oregon (10/22/77)

SEC Games: Never

#### **Passing Offense**

Passed for 250 or more yards

All Games: 320 vs. Grambling State (09/09/23) SEC Games: 259 at Missouri (10/07/23)

Passed for 300 or more yards

All Games: 320 vs. Grambling State (09/09/23) SEC Games: 414 at Ole Miss (09/30/23)

Passed for 350 or more yards

All Games: 369 vs. Purdue (01/02/23) SEC Games: 414 at Ole Miss (09/30/23)

Passed for 400 or more yards

All Games: 414 vs. New Mexico (09/24/22) SEC Games: 414 at Ole Miss (09/30/23)

Passed for 450 or more yards

All Games: 463 vs. Clemson (01/13/20) SEC Games: 502 vs. Georgia (12/03/22)

Passed for 500 or more yards

All Games: 532 vs. Oklahoma, (12/28/19) SEC Games: 502 vs. Georgia (12/03/22)

#### **Scoring Defense**

Allowed 0 points ......

All Games: 0 vs. New Mexico (09/24/22) SEC Games: 0 at Mississippi State (08/30/07)

Allowed 3 or fewer points....

All Games: 0 vs. New Mexico (09/24/22) SEC Games: 3 vs. Mississippi State (10/20/18)

Allowed 7 or fewer points....

All Games: 7 vs. Purdue (01/02/23) SEC Games: 7 at Vanderbilt (10/03/20)

Allowed 10 or fewer points..

All Games: 10 vs. Grambling State (09/09/23) SEC Games: 7 at Vanderbilt (10/03/20)

Allowed 14 or fewer points

All Games: 10 vs. Grambling State (09/09/23) SEC Games: 14 at Mississippi State (09/16/23)

#### **Total Defense**

Allowed fewer than 75 total yards

All Games: 70 vs. Louisiana-Lafayette (10/05/02)

SEC Games: 69 at Kentucky (10/15/66) Allowed fewer than 100 total yards

All Games: 88 vs. New Mexico (09/24/22)

SEC Games: 90 vs. Auburn (10/13/73)

Allowed fewer than 125 total yards

All Games: 88 vs. New Mexico (09/24/22) SEC Games: 114 vs. Kentucky (10/19/85)

Allowed fewer than 150 total yards

All Games: 88 vs. New Mexico (09/24/22) SEC Games: 135 vs. Vanderbilt (09/11/10)

Allowed fewer than 175 total yards All Games: 88 vs. New Mexico (09/24/22)

SEC Games: 169 vs. Texas A&M, (11/30/19)

Allowed fewer than 200 total yards All Games: 88 vs. New Mexico (09/24/22)

SEC Games: 169 vs. Texas A&M, (11/30/19)

Allowed fewer than 225 total yards

All Games: 88 vs. New Mexico (09/24/22)

SEC Games: 201 at Mississippi State (09/16/23)

Allowed fewer than 250 total yards

All Games: 88 vs. New Mexico (09/24/22) SEC Games: 201 at Mississippi State (09/16/23)

Allowed fewer than 275 total yards

All Games: 263 vs. Purdue (01/02/23) SEC Games: 201 at Mississippi State (09/16/23)

Allowed fewer than 300 total yards

All Games: 263 vs. Purdue (01/02/23)

SEC Games: 201 at Mississippi State (09/16/23)

#### **Rushing Defense**

Allowed fewer than 0 yards

All Games: -5 vs. BYU (09/02/17)

SEC Games: 0 at South Carolina (10/18/03)

Allowed fewer than 10 yards

All Games: 6 at Alabama (11/6/21) SEC Games: 6 at Alabama (11/6/21)

Allowed fewer than 20 yards

All Games: 6 at Alabama (11/6/21) SEC Games: 6 at Alabama (11/6/21) Allowed fewer than 30 yards

All Games: 6 at Alabama (11/6/21)

SEC Games: 6 at Alabama (11/6/21)

Allowed fewer than 40 yards All Games: 37 vs. New Mexico (09/24/22)

SEC Games: 6 at Alabama (11/6/21)

Allowed fewer than 50 yards

All Games: 48 vs. UAB (11/19/22) SEC Games: 6 at Alabama (11/6/21)

Allowed fewer than 60 yards

All Games: 48 vs. UAB (11/19/22) SEC Games: 54 vs. Texas A&M (11/27/21)

Allowed fewer than 70 yards

All Games: 48 vs. UAB (11/19/22) SEC Games: 54 vs. Texas A&M (11/27/21)

Allowed fewer than 80 yards

All Games: 48 vs. UAB (11/19/22)

SEC Games: 75 vs. Mississippi State (09/17/22)

Allowed fewer than 90 yards

All Games: 48 vs. UAB (11/19/22)

SEC Games: 75 vs. Mississippi State (09/17/22)

Allowed fewer than 100 yards

All Games: 94 vs. Purdue (01/02/23)

SEC Games: 94 a5 Mississippi State (09/16/23)

#### **Passing Defense**

Allowed 0 passing yards

All Games: 0 vs. Alabama (11/06/71)

SEC Games: 0 vs. Alabama (11/06/71) Allowed 25 or fewer passing yards

All Games: 24 vs. Georgia Southern (08/31/19)

SEC Games: 23 vs. Arkansas (11/27/93) Allowed 50 or fewer passing yards

All Games: 24 vs. Georgia Southern (08/31/19)

SEC Games: 47 at Ole Miss (11/19/11)

Allowed 75 or fewer passing yards

All Games: 51 vs. New Mexico (09/24/22)

SEC Games: 59 vs. Mississippi State (10/20/18)

Allowed 100 or fewer passing yards

All Games: 51 vs. New Mexico (09/24/22)

SEC Games: 97 vs. Texas A&M, (11/30/19)

Allowed 125 or fewer passing yards

All Games: 116 vs. Arkansas (11/12/22)

SEC Games: 107 at Mississippi State (09/16/23) Allowed 150 or fewer passing yards

All Games: 51 vs. New Mexico (09/24/22)

SEC Games: 107 at Mississippi State (09/16/23)

Allowed 175 or fewer passing yards All Games: 157 vs. Grambling State (09/09/23)

SEC Games: 107 at Mississippi State (09/16/23)

Allowed 200 or fewer passing yards

All Games: 157 vs. Grambling State (09/09/23) SEC Games: 107 at Mississippi State (09/16/23)

#### **THE LAST TIME...**

#### **Individual Rushing**

#### Had a player rush for 100 or more yards

All Games: 115 by Logan Diggs vs. Grambling State (09/09/23) SEC Games: 134 by Logan Diggs, 130 by Jayden Daniels at Missouri (10/07/23)

#### Had a player rush for 150 or more yards

All Games: 287 by Tyrion Davis-Price vs. Florida (10/16/21) SEC Games: 287 by Tyrion Davis-Price vs. Florida (10/16/21)

#### Had a player rush for 200 or more yards

All Games: 287 by Tyrion Davis-Price vs. Florida (10/16/21) SEC Games: 287 by Tyrion Davis-Price vs. Florida (10/16/21)

#### Had a player rush for 225 or more yards

All Games: 287 by Tyrion Davis-Price vs. Florida (10/16/21) SEC Games: 287 by Tyrion Davis-Price vs. Florida (10/16/21)

#### Had a player rush for 2 or more TDs

All Games: 2 by Kaleb Jackson vs. Grambling State (09/09/23) SEC Games: 2 by Logan Diggs at Ole Miss (09/30/23)

#### Had a player rush for 3 or more TDs

All Games: 3 by Noah Cain vs. UAB (11/19/22)

SEC Games: 3 by John Emery Jr. vs. Texas A&M (11/26/22)

#### Had a player rush for 4 or more TDs

All Games: 4 by Derrius Guice at Texas A&M (11/24/16) SEC Games: 4 by Derrius Guice at Texas A&M (11/24/16)

#### Had a player rush for 5 or more TDs

All Games: 5 by Kevin Faulk at Kentucky (11/01/97) SEC Games: 5 by Kevin Faulk at Kentucky (11/01/97)

#### **Individual Passing**

#### Had a player pass for 200 or more yards

All Games: 269 by Jayden Daniles vs. Grambling State (09/09/23) SEC Games: 259 by Jayden Daniels at Missouri (10/07/23

#### Had a player pass for 250 or more yards

All Games: 269 by Jayden Daniles vs. Grambling State (09/09/23) SEC Games: 259 by Jayden Daniels at Missouri (10/07/23)

#### Had a player pass for 300 or more yards.

All Games: 347 by Jayden Daniles vs. Florida State (09/03/23) SEC Games: 414 by Jayden Daniels at Ole Miss (09/30/23)

#### Had a player pass for 350 or more yards

All Games: 372 by Max Johnson vs. Central Michigan (09/18/21) SEC Games: 414 by Jayden Daniels at Ole Miss (09/30/23)

#### Had a player pass for 400 or more yards

All Games: 435 by Max Johnson vs. Ole Miss (12/19/20) SEC Games: 414 by Jayden Daniels at Ole Miss (09/30/23)

#### Had a player pass for 450 or more yards

All Games: 463 by Joe Burrow vs. Clemson (01/13/20) SEC Games: 489 by Joe Burrow at Ole Miss (11/16/19)

#### Had a player pass for 500 or more yards

All Games: 528 by Rohan Davey at Alabama (11/03/01) SEC Games: 528 by Rohan Davey at Alabama (11/03/01)

#### Had a player pass for 2 or more TDs

All Games: 5 by Jayden Daniels vs Grambling State (09/09/23) SEC Games: 3 by Jayden Daniels at Missouri (10/07/23)

#### Had a player pass for 3 or more TDs

All Games: 5 by Jayden Daniels vs Grambling State (09/09/23) SEC Games: 3 by Jayden Daniels at Missouri (10/07/23)

#### Had a player pass for 4 or more TDs

All Games: 5 by Jayden Daniels vs Grambling State (09/09/23) SEC Games: 4 by Jayden Daniels at Ole Miss (09/30/23)

#### Had a player pass for 5 or more TDs

All Games: 5 by Jayden Daniels vs Grambling State (09/09/23) SEC Games: 5 by Max Johnson at Mississippi State (09/25/21)

#### Had a player complete 20 or more passes

All Games: 22 Jayden Daniels vs. Florida State (09/03/23) SEC Games: 27 by Jayden Daniels at Ole Miss (09/30/23)

#### Had a player complete 25 or more passes

All Games: 26 Jayden Daniels vs. FSU (09/04/22)

SEC Games: 27 by Jayden Daniels at Ole Miss (09/30/23)

#### Had a player complete 30 or more passes

All Games: 31 by Joe Burrow vs. Clemson (01/13/20) SEC Games: 30 by Jayden Daniels at Mississippi State (09/16/21)

#### Had a player complete 35 or more passes

All Games: 35 by Rohan Davey at Alabama (11/03/01) SEC Games: 35 by Rohan Davey at Alabama (11/03/01)

#### Had a player complete 15 straight passes

All Games: 17 by Rohan Davey vs. Arkansas-6 (11/26/99), vs. Western Carolina-11 (09/02/00) and 17 by Matt Mauck vs. Arizona-11 (09/06/03), vs. Western Illinois-6 (09/13/03) and 17 by Joe Burrow at Ole Miss (11/16/19)

#### Had a player throw 30 or more passes

All Games: 37 by Jayden Daniels vs. Florida State (09/03/23) SEC Games: 36 by Jayden Daniels at Ole Miss (09/30/23)

#### Had a player throw 35 or more passes

All Games: 37 by Jayden Daniels vs. Florida State (09/03/23) SEC Games: 36 by Jayden Daniels at Ole Miss (09/30/23))

#### Had a player throw 40 or more passes

All Games: 45 by Jayden Daniels vs. Tennessee (10/08/22) SEC Games: 45 by Jayden Daniels vs. Tennessee (10/08/22)

#### Had a player throw 45 or more passes

All Games: 45 by Jayden Daniels vs. Tennessee (10/08/22) SEC Games: 45 by Jayden Daniels vs. Tennessee (10/08/22)

#### Had a player throw 50 or more passes

All Games: 51 by Max Johnson vs. Ole Miss (12/19/20) SEC Games: 51 by Max Johnson vs. Ole Miss (12/19/20)

#### **Individual Receiving**

#### Had a player with 9 or more receptions in a game

All Games: 9 by Malik Nabers vs. Purdue (01/02/23) SEC Games: 10 by Malik Nabers at Missouri (10/07/23)

#### Had a player with 10 or more receptions in a game

All Games: 14 by Kayshon Boutte vs. Ole Miss (12/19/20) SEC Games: 10 by Brian Thomas at Ole Miss (09/30/23)

#### Had a player with 11 or more receptions in a game

All Games: 14 by Kayshon Boutte vs. Ole Miss (12/19/20) SEC Games: 14 by Malik Nabers vs. Arkansas (09/23/23)

#### Had a player with 12 or more receptions in a game

All Games: 14 by Kayshon Boutte vs. Ole Miss (12/19/20) SEC Games: 14 by Malik Nabers vs. Arkansas (09/23/23)

#### Had a player with 13 or more receptions in a game

All Games: 14 by Kayshon Boutte vs. Ole Miss (12/19/20) SEC Games: 14 by Malik Nabers vs. Arkansas (09/23/23)

#### Had a player with 14 or more receptions in a game

All Games: 14 by Kayshon Boutte vs. Ole Miss (12/19/20) SEC Games: 14 by Malik Nabers vs. Arkansas (09/23/23)

#### Had a player with 15 or more receptions in a game

All Games: 19 by Josh Reed at Alabama (11/03/01) SEC Games: 19 by Josh Reed at Alabama (11/03/01)

#### Had a player receive 100 or more yards

All Games: 142 by Brian Thomas Jr. vs. Florida State (09/03/23) SEC Games: 124 by Brian Thomas at Ole Miss; 102 by Malik Nabers at Ole Miss (09/30/23)

#### Had a player receive 150 or more yards

All Games: 163 by Malik Nabers vs. Purdue (01/02/23

SEC Games: 239 by Malik Nabers at Mississippi State (09/16/23)

#### Had a player receive 200 or more yards

All Games: 235 by Terrace Marshall Jr. at Missouri (10/10/20) SEC Games: 239 by Malik Nabers at Mississippi State (09/16/23)

#### Had a player receive 250 or more yards

All Games: 293 by Josh Reed at Alabama (11/03/01) - school record SEC Games: 293 by Josh Reed at Alabama (11/03/01) - school record

#### Had a player receive for 2 or more TDs

All Games: 2 by Brian Thomas JR. vs. Grambling State (09/09/23)

SEC Games: 3 by Brian Thomas at Ole Miss (09/30/23)

#### Had a player receive for 3 or more TDs

All Games: 3 by Jaray Jenkins vs. Florida (10/16/21) SEC Games: 3 by Brian Thomas at Ole Miss (09/30/23)

#### Had a player receive for 4 or more TDs

All Games: 4 by Justin Jefferson vs Oklahoma (12/28/19) SEC Games: 4 by Ja'Marr Chase at Vanderbilt (09/21/19)

#### Had a player receive for 5 or more TDs

All Games: 5 by Carlos Carson vs. Rice (09/24/77)

SEC Games: Never

No. 5 LSU No. 8 Florida S	State	)	2 4	4 5	Cam	ember ping W ndo, Fla 29)	orld S		n
RUSHING Jayden Daniels Josh Williams Noah Cain Tre Bradford Nick Demas	<b>Att.</b> 15 4 4 4 1	<b>Gain</b> 90 44 4 6 2	<b>Lost</b> 26 0 0 5 0	<b>Net</b> 64 44 4 1 2	<b>TD</b> 0 0 1 1 0	<b>Long</b> 40 35 2 4 2	<b>Avg.</b> 4.3 11.0 1.0 0.2 2.0		
<b>PASSING</b> Jayden Daniels	<b>Att.</b> 37	Comp 22	olnt 1	<b>Yds</b> 347	<b>TD</b> 1	Long 75	Sacks 4	S	
RECEIVING Brian Thomas Jr. Malik Nabers Mason Taylor Kyren Lacy Tre Bradford Aaron Anderson Josh Williams	No. 7 6 4 3 1 1 0	<b>Yds.</b> 142 67 39 37 55 7	<b>TD</b> 1 0 0 0 0 0 0 0	Long 75 21 15 33 55 7					
<b>PUNTING</b> Jay Bramblett	<b>No.</b> 3	<b>Yds.</b> 135	<b>Avg.</b> 45.0	Long 65	<b>120</b> 2	<b>TB</b> 0			
FIELD GOALS Damian Ramos	<b>Att.</b> 1	Made 1	Long 36						
<b>KICKOFFS</b> Nathan Dilbert	No. 3	Yards 194	64.7	TB 2	OB 0				
ALL RETURNS Aaron Anderson Gregory Clayton Jr. Duce Chestnut	<b>Punt No.</b> 0 0 0	<b>Yds.</b> 0 0 0	<b>Lg.</b> 0 0 0	<b>Kicko No.</b> 3 1	<b>Yds.</b> 39 12 0	<b>Lg.</b> 17 12 0	<b>Interd No.</b> 0 0 1	Yds. 0 0 2	
FSU RUSHING Trey Benson Jordan Travis Rodney Hill Lawrance Toafili Jaheim Bell Deuce Spann TEAM	<b>Att.</b> 12 7 5 6 1 1 2	<b>Gain</b> 55 38 33 20 4 1 0	Lost 8 0 4 0 0 0 0 4	Net 47 38 29 20 4 1	<b>TD</b> 0 1 0 0 1 0 0 1 0 0	Long 14 13 17 8 4 1 0	<b>Avg.</b> 3.9 5.4 5.8 3.3 4.0 1.0 -2.0		
PASSING Jordan Travis Deuce Spann	<b>Att.</b> 31	<b>Comp</b> 23	o <b>int.</b> 1 0	<b>Yds.</b> 342 17	<b>TD</b> 4 0	<b>Long</b> 44 17	Sacks 0 0	s	
RECEIVING Keon Coleman Johnny Wilson Jaheim Bell Lawrance Toafili Kyle Morlock Winston Wright Jr. Trey Benson Destyn Hill	No. 9 7 2 2 1 1 0	Yds. 122 104 49 49 10 18 7	<b>TD</b> 3 0 1 0 0 0 0 0	Long 41 22 44 41 7 18 7					
<b>PUNTING</b> Alex Mastromanno	<b>No.</b> 3	<b>Yds.</b> 138	<b>Avg.</b> 46.0	Long 51	<b>120</b> 1	<b>TB</b> 0			
<b>FIELD GOALS</b> Ryan Fitzgerald	<b>Att.</b> 1	Made 1	Long 33						
<b>KICKOFFS</b> Ryan Fitzgerald	<b>No.</b> 8	<b>Yds.</b> 502	<b>Avg.</b> 62.8	<b>TB</b> 4	<b>OB</b>				
ALL RETURNS Aaron Anderson Azareye'h Thomas Renardo Green	<b>No.</b> 1 0 0	Punts Yds. -3 0	<b>Lg.</b> 0 0 0	<b>Kicko No.</b> 0 1	offs Yds. 0 0	<b>Lg.</b> 0 0 0	<b>Interd No.</b> 0 0 1	Yds. 0 0	

# Football Drops Season Opener to Florida State, 45-24 Fifth-ranked LSU held a 17-14 halftime lead over No. 8 Florida State, but the Seminoles scored 31

Fifth-ranked LSU held a 17-14 halftime lead over No. 8 Florida State, but the Seminoles scored 31 unanswered points in the second half to post a 45-24 win over the Tigers. FSU quarterback Jordan Travis threw for 342 yards and four touchdowns to lead the Seminoles to the season-opening victory. Wide receiver Keon Coleman caught nine of Travis' passes for 122 yards and three touchdowns, while wide receiver Jonny Wilson added seven catches for 104 yards. LSU quarterback Jayden Daniels completed 22-of-37 passes for 347 yards and one touchdown, marking his second-highest yardage total in two seasons with the Tigers. Wide receiver Brian Thomas caught seven passes for 142 yards, including a 75-yard TD from Daniels. The Tigers drove to the FSU one-yard line on the opening possession of the game; however, LSU could not convert the 61-yard march into points. Florida State grabbed a 7-0 lead when Travis completed a 40-yard touchdown pass to Coleman midway through the first quarter, but the Tigers quickly answered when running back Tre Bradford capped a 75-yard drive with a one-yard TD plunge. LSU surged ahead with 6:02 remaining in the first half when running back Noah Cain's one-yard dive culminated a 51-yard possession, and the Seminoles tied the contest at 14-14 at the 1:01 mark when Travis connected with Coleman on a 21-yard scoring pass. Daniels led an efficient 67-yard drive over the last minute of the half, and Damian Ramos nailed a 36-yard field goal to give the Tigers a 17-17 with a 33-yard field goal at the 9:19 mark of the third quarter, and the Seminoles followed with four consecutive touchdown drives to seize control of the game.

L	coring SU Iorida S	State		7 7	10 7	0 10	7 21	24 45
LS ES ES ES	SU SU SU SU SU SU SU SU SU SU	1Q 1Q 2Q 2Q 2Q 3Q 3Q 4Q 4Q 4Q	7:53 3:48 6:02 1:01 0:00 9:19 2:42 10:18 7:00 1:26 1:15	Bradfor Cain 1 y Colema Ramos Fitzgera Travis 1 Colema Bell 44 y Bell 4 y	d 1 yd rush d rush (Ra n 21 yd pa 36 yd FG Ild 33 yd F yd rush (F n 7 yd pas yd pass fro d rush (Fitz	n (Ramos kicl) mos kick) ss from Trav G iitzgerald kicl s from Travis om Travis (Fit gerald kick)	is (Fitzgerald kick	:)

		(,
Team Stats	LSU	Florida State
FIRST DOWNS	23	22
Rushing	6	7
Passing	13	13
Penalty	4	2
NET YARDS RUSHING	113	135
Rushing Attempts	27	34
Average Per Rush	4.2	4.0
Rushing Touchdowns	2	2
Yards Gained Rushing	144	151
Yards Lost Rushing	31	16
NET YARDS PASSING	347	359
Completions-Attempts-Int	22-37-1	24-32-1
Avg. Per Attempt	9.4	11.2
Avg. Per Completion	15.8	15.0
Passing Touchdowns	1	4
TOTAL OFFENSE YARDS	460	494
Total offense plays	64	66
Avg. Gain Per Play	7.2	7.5
Fumbles: Number-Lost	1-1	0-0
Penalties: Number-Yards	2-30	7-64
PUNTS-YARDS	3-135	3-138
Avg. Yard Per Punt	45.0	46.0
Net Yards Per Punt	45	47
Inside 20	2	1
50+ Yards	1	1
Touchbacks	0	0
Fair Catch	1	2
KICKOFF-YARDS	3-194	8-502
Avg. Yard Per Kickoff	64.7	62.8
Net Yards Per Kickoff	40	43.9
Touchbacks	2	4
Fair Catch Yards	24	0
Punt Returns: Number-Yds-TD	0-0-0	1-3-0
Avg. Punt Return	0.0	-3.0
Kick Returns: Number-Yds-TD	4-51-0	1-0-0
Avg. Per Return	12.8	0.0
Interception: Number-Yds-TD	1-2-0	1-0-0
Fumble Returns: Number-Yds-TD	0-0-0	1-0-0
Miscellaneous Yards	0	0
Possession Time	24:37	35:23
1st Quarter	09:32	05:28
2nd Quarter	04:40	10:20
3rd Quarter	05:34	09:26
4th Quarter	04:51	10:09
Third Down Conversions	3-10	9-14
Fourth Down Conversions	0-3	1-1
Red-Zone: Scores-Chances	3-5	4-4
Touchdowns	2-5	3-4
Field Goals	1-5	1-4
Sacks By: Number-Yds	0-0	4-26
PAT Kicks	3-3	6-6
Field Goals	1-1	1-1
Points off Turnover	0	7
	=	•

Grambling Sta	ate		_	0 2	Tiger	ember Stadii n Roug 35)	um	3	
RUSHING Logan Diggs Kaleb Jackson Josh Williams Noah Cain Jayden Daniels Rickie Collins Garrett Nussmeier	Att. 15 11 6 7 5 3	<b>Gain</b> 115 62 43 33 32 19 1	Lost 0 0 0 0 0 3 0 0 0	Net 115 62 43 33 29 19	<b>TD</b> 1 2 0 1 0 0 1	Long 21 21 12 15 12 13 1	Avg. 7.7 5.6 7.2 4.7 5.8 6.3 1.0		
PASSING Jayden Daniels Garrett Nussmeier TEAM Rickie Collins	<b>Att.</b> 24 6 2 2	Comp 18 4 0 2	0 0 0 0	<b>Yds</b> 269 48 0 3	<b>TD</b> 5 0 0 0	<b>Long</b> 47 29 0 2	Sacks 1 0 0 0	•	
RECEIVING Brian Thomas Malik Nabers Aaron Anderson Kyren Lacy Chris Hilton Logan Diggs Mac Markway Ka'Morreun Pimpton Mason Taylor Shelton Sampson	No. 6 5 4 3 2 1 1 1 1 0 No.	Yds. 78 87 13 62 53 18 8 1 0 7 Yds.	<b>TD</b> 2 1 0 1 1 0 0 0 0 0 <b>Avg.</b>	Long 26 30 14 38 47 18 8 1 0 0 Long	120	тв			
FIELD GOALS	Att.	Made	Long						
KICKOFFS Nathan Dilbert	<b>No.</b> 11	Yards 658	<b>Avg.</b> 59.8	<b>TB</b> 3	<b>OB</b>				
ALL RETURNS Gregory Clayton Kaleb Jackson Greg Penn	<b>Punts No.</b> 1 0 0	Yds. 22 0 0	<b>Kicko Lg.</b> 22 0	offs No. 1 3	<b>Yds.</b> 14 72 0	Interc Lg. 14 27 0	eptions No. 0 0	<b>Yds.</b> 0 0 0	<b>Lg.</b> 0 0 0
Grambling Sta RUSHING Chance Williams Jacob Jones Floyd Chalk Dajon Richard Keilon Elder Julian Calvez TEAM	<b>te</b> Att. 7 4 7 5 3 2	<b>Gain</b> 106 47 26 7 2 0 0	Lost 0 0 1 0 1 5 18	Net 106 47 25 7 1 -5	<b>TD</b> 0 0 0 0 0 0 0	Long 36 19 13 3 1 0	<b>Avg.</b> 15.1 11.8 3.6 1.4 0.3 -2.5 -18.0		
PASSING Myles Crawley Julian Calvez Jacob Jones	Att. 25 5	Comp 14 1 0		<b>Yds.</b> 148 9	<b>TD</b> 1 0 0	Long 34 9	<b>Sacks</b> 0 1 0	ì	
RECEIVING Antonio Jones Javon Robinson Nae'Saan Dickerson JR Waters Lyndon Rash Tylon Williams Chance Williams Joshua Quiett Floyd Chalk C.J. Guidry Jaydon Brunson Keilon Elder Nigel Lanier	No. 7 1 1 1 1 1 1 1 1 0 0 0 0 0 0	<b>Yds.</b> 81 25 15 13 12 11 2 0 -2 0 0 0 0	TD 0 0 0 0 1 0 0 0 0 0 0 0 0 0 0 0 0 0 0	Long 34 25 15 13 12 11 2 0 0 0 0 0 0					
<b>PUNTING</b> Jimmy lles	<b>No.</b> 4	<b>Yds.</b> 176	<b>Avg.</b> 44.0	Long 47	<b>120</b> 1	<b>TB</b> 0			
Tanner Rinker  KICKOFFS	Att. 2 No.	Made 1 Yds.	23 <b>Avg.</b>		ОВ				
Tanner Rinker	4 Dunt	242	60.5	0	0	lute-	onti		
<b>ALL RETURNS</b> Joshua Johnson Marquis Britten	Punts No. 0	Yds. 0 0	Kicko Lg. 0	<b>No.</b> 2 2	<b>Yds.</b> 35 27	Lg. 18 18	eptions No. 0 0	<b>Yds.</b> 0 0	<b>Lg.</b> 0 0

#### Football Dominates Grambling in Home Opener, 72-10

LSU quarterback Jayden Daniels fired five touchdown passes to lead the 14th-ranked Tigers to a 72-10 win over Grambling State in Tiger Stadium. LSU improved to 1-1 on the season, while Grambling oropped to 0-2 in the historic first meeting between the schools on the gridiron. LSU's 72 points marked its highest scoring total in a four-quarter game since September 24, 1977, when the Tigers blanked Rice, 77-0, in Death Valley. Daniels completed 18 of 24 passes for 269 yards and a career-high five touchdowns, all in the first half, as LSU bolted to a 42-10 halftime advantage. He became the fourth Tiger to throw for at least five TDs in a single game, joining Zach Mettenberger (one time in 2013), Joe Burrow (six times in 2019) and Max Johnson (one time in 2021) as LSU quarterbacks to accomplish the feat. Daniels' outing increased his total number of passing touchdowns at LSU to 23 and to 55 for his entire collegiate career. Brian Thomas Jr. led all of LSU's receivers with six receptions for 78 yards and two touchdowns. Running back Logan Diggs, a transfer from Notre Dame, saw action for the first time in an LSU uniform and led the Tigers with 115 yards rushing and a touchdown on 15 carries. The LSU defense blanked Grambling in the second half and limited the 650 offense to just 61 yards after halftime. Cornerback Zy Alexander and linebacker West Weeks each recorded six tackles to lead the Tigers. Linebacker Greg Penn III intercepted a pass with 12:29 left in the third quarter, marking the junior's first career interception. LSU did not record a punt in the game, marking the eighth time since 1960 the Tigers were not forced to punt for an entire contest.

Scoring LSU Gramb	j ling Sta	te	<b>1</b> 10 14	<b>2</b> 0 28	<b>3</b> 0 14	<b>4</b> O 16	<b>F</b> 10 72
LSU GSU LSU GSU LSU LSU LSU LSU LSU LSU LSU LSU LSU L	1Q 1Q 1Q 2Q 2Q 2Q 2Q 3Q 3Q 4Q 4Q 4Q	12:16 9:15 8:24 2:21 14:17 7:22 2:00 0:01 9:30 4:47 13:30 10:39 9:15	Waters Hilton 47 Rinker 2 Nabers Diggs 3 Thomas Lacy 3 y Nussme Jackson Jackson	13 yd pass 7 yd pass f 13 yd FG 7 yd pass f yd rush (R 10 yd pas yd pass fro ier 1 yd rush 1 5 yd rush	from Crawl from Daniels from Daniels famos kick) s from Daniels (F sh (Ramos kich (Ramos kich (Ramos kich	ick) k)	

Team Stats	GSU	LSU
FIRST DOWNS	16	34
Rushing	8	18
Passing	7	14
Penalty	1	2
NET YARDS RUSHING	163	302
Rushing Attempts	29	48
Average Per Rush	5.6	6.3
Rushing Touchdowns	0	5
Yards Gained Rushing	188	305
Yards Lost Rushing	25	3
NET YARDS PASSING	157	320
Completions-Attempts-Int	15-31-1	24-34-0
Avg. Per Attempt	5.1	9.4
Avg. Per Completion	10.5	13.3
Passing Touchdowns	1	5
TOTAL OFFENSE YARDS	320	622
Total offense plays	60	82
Avg. Gain Per Play	5.3	7.6
Fumbles: Number-Lost	3-1	1-0
Penalties: Number-Yards	13-104	2-20
PUNTS-YARDS	4-176	0-0
Avg. Yard Per Punt	44.0	0.0
Net Yards Per Punt	38.5	0
Inside 20	1	0
50+ Yards	0	0
Touchbacks	0	0
Fair Catch	2	0
KICKOFF-YARDS	4-242	11-658
Avg. Yard Per Kickoff	60.5	59.8
Net Yards Per Kickoff	39	42.3
Touchbacks	0	3
Fair Catch Yards	0	25
Punt Returns: Number-Yds-TD	0-0-0	1-22-0
Avg. Punt Return	0.0	22.0
Kick Returns: Number-Yds-TD	7-93-0	4-86-0
Avg. Per Return	13.3	21.5
Interception: Number-Yds-TD	0-0-0	1-0-0
Fumble Returns: Number-Yds-TD	0-0-0	0-0-0
Miscellaneous Yards	0	0
Possession Time	26:45	33:11
1st Quarter	09:04	05:56
2nd Quarter	04:54	10:06
3rd Quarter	06:12	08:44
4th Quarter	06:35	08:25
Third Down Conversions	3-12	11-14
Fourth Down Conversions	0-1	2-3
Red-Zone: Scores-Chances	2-3	8-8
Touchdowns	1-3	8-8
Field Goals	1-3 1-3	0-8 1-1
Sacks By: Number-Yds PAT Kicks	1-3 1-1	10-10
Field Goals	1-1 1-2	0-10
Points off Turnover	1-2 0	14
FOILES OIT TUITIONEL	U	14

No. 14 LSU Mississippi Sta	41 ate 14			•	September 16, 2023 Davis Wade Stadium Starkville, Miss. (60,084)			
LSU RUSHING Jayden Daniels Logan Diggs Kaleb Jackson Josh Williams Noah Cain John Emery	<b>Att.</b> 15 9 5 4 3 3	<b>Gain</b> 81 41 19 17 15 7	Lost 17 0 0 0 0 0	Net 64 41 19 17 15 7	<b>TD</b> 2 0 0 1 0 0	<b>Long</b> 23 8 13 13 9 3	<b>Avg.</b> 4.3 4.6 3.8 4.2 5.0 2.3	
PASSING Jayden Daniels Garrett Nussmeier	<b>Att.</b> 34	<b>Comp</b> 30	0 0	<b>Yds</b> 361 6	<b>TD</b> 2 0	<b>Long</b> 48 6	Sacks 2 0	
RECEIVING Malik Nabers Brian Thomas Logan Diggs Kaleb Jackson Chris Hilton Josh Williams Mac Markway Aaron Anderson John Emery Ka'Morreun Pimpton	No. 13 7 3 2 2 1 1 1 1 0 No.	Yds. 239 60 30 15 9 13 5 -1 -3 0 Yds.	TD 2 0 0 0 0 0 0 0 0 0 0 0 0 0 0 0 0 0 0	Long 48 19 16 9 5 13 5 0 0 Long	120	ТВ		
Jay Bramblett	2	77	38.5	40	0	0		
FIELD GOALS Damian Ramos	<b>Att.</b> 2	Made 2	Long 41					
KICKOFFS Nathan Dilbert	<b>No.</b> 8	Yards 491	61.4	<b>TB</b> 4	<b>OB</b> 0			
<b>ALL RETURNS</b> Gregory Clayton	Punt No.	<b>yds.</b> 13	<b>Lg.</b> 13	Kicko No. O	ffs Yds. O	<b>Lg.</b> 0	Interceptions No. Yds. Lg. 0 0 0	
MISSISSIPPI ST RUSHING Joʻquavious Marks Lideatrick Griffin Jeffery Pittman Mike Wright Seth Davis Zavion Thomas Will Rogers	Att. 8 3 2 1 1 1 5		Lost 0 0 0 0 0 0 0 0 25	Net 75 24 10 5 3 2 -25	<b>TD</b> 0 1 0 0 0 0 0 0 0	<b>Long</b> 52 14 6 5 3 2 0	<b>Avg.</b> 9.4 8.0 5.0 5.0 3.0 2.0 -5.0	
<b>PASSING</b> Will Rogers Mike Wright	<b>Att.</b> 28	<b>Comp</b> 11 1	0 0	<b>Yds.</b> 103	<b>TD</b> 0	<b>Long</b> 22 4	Sacks 4 0	
RECEIVING Lideatrick Griffin Zavion Thomas Justin Robinson Seth Davis Antonio Harmon Jo'quavious Marks Jordan Mosley Freddie Roberson Creed Whittemore	No. 4 3 2 1 1 0 0 0 0	Yds. 16 52 23 13 4 -1 0 0 0	TD 0 0 0 0 1 0 0 0 0 0 0 0 0 0 0 0 0 0 0	Long 8 22 12 13 4 0 0 0 0 0				
<b>PUNTING</b> Keelan Crimmins Andrew Osteen	<b>No.</b> 6	<b>Yds.</b> 264 38	<b>Avg.</b> 44.0 38.0		<b>120</b> 2 0	<b>TB</b> 0 0		
FIELD GOALS	Att.		Long		-	-		
KICKOFFS Nick Barr-Mira	<b>No.</b> 3	<b>Yds.</b> 195	<b>Avg.</b> 65.0		<b>OB</b>			
ALL RETURNS Lideatrick Griffin	Punt No.	s Yds. O	<b>Lg.</b> O	Kicko No. 3	<b>ffs</b> <b>Yds.</b> 102	<b>Lg.</b> 39	Interceptions No. Yds. Lg. 0 0 0	

#### Daniels, Nabers Unstoppable; Football Rolls Past Mississippi State, 41-14

LSU quarterback Jayden Daniels completed 30-of-34 passes for 361 yards and two touchdowns to lead the 14th-ranked Tigers to a 41-14 win over Mississippi State in the Southeastern Conference opener for both teams. LSU improved to 2-1 on the season, 1-0 in the SEC, while Mississippi State dropped to 2-1 overall and 0-1 in league play. LSU, which compiled 530 yards in total offense, improved to 21-3 in its series with Mississippi State since the 2000 season. Daniels, who also rushed 15 times for 64 yards and two touchdowns, completed his first 13 passes of the game and recorded his ninth career 300-yard passing outing. Wide receiver Malik Nabers turned in spectacular performance with 13 receptions for 239 yards and two first-half touchdown connections with Daniels covering 26 and 33 yards, as the Tigers bolited to a 24-0 second-quarter lead. Nabers tied the LSU record for most receptions in a half, as he logged 10 catches for 188 yards in the first half, matching the first-half total of Josh Reed at Alabama in 2001. Nabers' total of 239 receiving yards was the fourth-highest singlegame mark in LSU history, and his total of 13 receptions was No. 5 in the Tigers' single-game annals. LSU's defense was also superb in Starkville, limiting Mississippi State to just 201 yards in total offense. The Bulldogs had only two first downs and 79 total yards in the first half. True freshman linebacker Whit Weeks, making his first career start, led the Tigers with eight total tackles, and he added a quarterback hurry. LSU posted four sacks, one each by linebacker Harold Perkins Jr., defensive tackle Mekhi Wingo, defensive end Sai'vion Jones and safety Major Burns.

Scoring LSU Mississ	j ippi Sta	ite	<b>1</b> 10 0	<b>2</b> 14 7	<b>3</b> 10 0	<b>4</b> 7 7	<b>F</b> 41 14
LSU LSU LSU MSU LSU LSU LSU LSU MSU	1Q 1Q 2Q 2Q 2Q 3Q 3Q 4Q 4Q	6:36 3:38 14:11 3:24 0:50 10:41 3:27 12:11 4:26	Nabers : Nabers : Williams Griffin 9 Ramos 4 Daniels : Daniels :	33 yd pas s 1 yd rush yd rush (l 41 yd FG 5 yd rush 1 yd rush (	s from Danie I (Ramos kick Ferrie kick) (Ramos kick) (Ramos kick)		

Team Stats	LSU	MSU
FIRST DOWNS	27	10
Rushing	9	4
Passing	15	6
Penalty	3	0
NET YARDS RUSHING	163	94
Rushing Attempts	39	21
Average Per Rush	4.2	4.5
Rushing Touchdowns	3	1
Yards Gained Rushing	180	119
Yards Lost Rushing	17	25
NET YARDS PASSING	367	107
Completions-Attempts-Int	31-37-0	12-29-0
Avg. Per Attempt	9.9	3.7
Avg. Per Completion	11.8	8.9
Passing Touchdowns	2	1
TOTAL OFFENSE YARDS	530	201
Total offense plays	76	50
Avg. Gain Per Play	7.0	4.0
Fumbles: Number-Lost	0-0	0-0
Penalties: Number-Yards	6-50	4-41
PUNTS-YARDS	2-77	7-302
Avg. Yard Per Punt	38.5	43.1
Net Yards Per Punt	38.5	41.3
Inside 20	0	2
50+ Yards	0	1
Touchbacks	0	0
Fair Catch	1	5
KICKOFF-YARDS	8-491	3-195
Avg. Yard Per Kickoff	61.4	65.0
Net Yards Per Kickoff	36.1	40
Touchbacks	4	3
Fair Catch Yards	0	0
Punt Returns: Number-Yds-TD	1-13-0	0-0-0
Avg. Punt Return	13.0	0.0
Kick Returns: Number-Yds-TD	0-0-0	3-102-0
Avg. Per Return	0.0	34.0
Interception: Number-Yds-TD	0-0-0	0-0-0
Fumble Returns: Number-Yds-TD	0-0-0	0-0-0
Miscellaneous Yards	0	0
Possession Time	38:39	21:21
1st Quarter	11:28	03:32
2nd Quarter	09:51	05:09
3rd Quarter	09:09	05:51
4th Quarter	08:11	06:49
Third Down Conversions	9-16	3-13
Fourth Down Conversions	2-2	2-3
Red-Zone: Scores-Chances	4-4	2-2
Touchdowns	3-4	2-2
Field Goals	1-4	0-2
Sacks By: Number-Yds	4-20	2-13
PAT Kicks	5-5	2-2
Field Goals	2-2	0-0
Points off Turnover	0	0

Arkansas No. 12 LSU			3	31 4	Tiger	Stadiu n Roug		
LSU RUSHING Logan Diggs Josh Williams Jayden Daniels Kaleb Jackson John Emery	<b>Att.</b> 14 1 10 2 2	<b>Gain</b> 97 41 45 12 3	Lost 0 0 9 0	Net 97 41 36 12 3	<b>TD</b> 0 0 0 0 0	<b>Long</b> 21 41 12 8 3	<b>Avg.</b> 6.9 41.0 3.6 6.0 1.5	
<b>PASSING</b> Jayden Daniels	<b>Att.</b> 29	Comp 20	Int 1	<b>Yds</b> 320	<b>TD</b> 4	Long 49	Sacks 2	
RECEIVING Malik Nabers Brian Thomas Mason Taylor Aaron Anderson Josh Williams Logan Diggs	No. 8 5 3 2 1	Yds. 130 133 33 14 7 3	<b>TD</b> 2 2 0 0 0 0	<b>Long</b> 36 49 20 9 7 3				
<b>PUNTING</b> Jay Bramblett	<b>No.</b> 2	<b>Yds.</b> 76	<b>Avg.</b> 38.0	Long 40	<b>I20</b> 0	<b>TB</b> 1		
FIELD GOALS Damian Ramos	<b>Att.</b> 2	Made 2	Long 24					
<b>KICKOFFS</b> Nathan Dilbert	<b>No.</b> 7	Yards 403	<b>5Avg.</b> 57.6	<b>TB</b> 4	<b>OB</b> 0			
<b>ALL RETURNS</b> Andre Sam Zy Alexander	Punt No. 0	<b>Yds.</b> 0 0	<b>Lg.</b> 0 0	Kicko No. 0	offs Yds. O	<b>Lg.</b> 0 0	No. Yds. Lg. 1 0 0 1 0 0	
ARKANSAS RUSHING Rashod Dubinion KJ Jefferson Max Fletcher Dominique Johnson AJ Green	<b>Att.</b> 15 16 1 2 3	<b>Gain</b> 84 75 8 3 0	<b>Lost</b> 6 27 0 0 0	<b>Net</b> 78 48 8 3 0	<b>TD</b> 0 0 0 0 0 0	<b>Long</b> 15 25 8 2 0	<b>Avg.</b> 5.2 3.0 8.0 1.5 0.0	
<b>PASSING</b> KJ Jefferson	<b>Att.</b> 31	Comp 21	<b>olnt.</b> 2	<b>Yds.</b> 289	<b>TD</b> 3	Long 59	Sacks 4	
RECEIVING Luke Hasz Andrew Armstrong Rashod Dubinion Tyrone Bolden Isaac TeSlaa Jaedon Wilson	No. 6 6 3 3 0	<b>Yds.</b> 116 76 35 31 31 0	<b>TD</b> 2 0 0 1 0 0	<b>Long</b> 59 22 26 19 17 0				
<b>PUNTING</b> Max Fletcher	<b>No.</b> 1	<b>Yds.</b> 53	<b>Avg.</b> 53.0	Long 53	<b>120</b> 1	<b>TB</b> 0		
FIELD GOALS Cam Little	<b>Att.</b> 3	Made 3	Long 40					
KICKOFFS Cam Little	<b>No.</b> 7	<b>Yds.</b> 455	<b>Avg.</b> 65.0		<b>OB</b> O			
<b>ALL RETURNS</b> Isaiah Sategna Landon Jackson Dwight McGlothern	<b>Punt No.</b> 0 0 0	<b>Yds.</b> 0 0 0	<b>Lg.</b> 0 0 0	Kicko No. 1 1 0	offs Yds. 19 0 0	<b>Lg.</b> 19 0	No.   Yds.   Lg.   Co.   Co.	

#### Late Field Goal Powers No. 12 LSU Past Arkansas, 34-31

LSU placekicker Damian Ramos booted a 20-yard field goal with five second remaining in the game to lift the 12th-ranked Tigers to a 34-31 win over Arkansas in the Southeastern Conference opener for both teams. LSU improved to 3-1 on the season, 2-0 in the SEC, while Arkansas dropped to 2-2 overall and 0-1 in league play. The game-winning drive was engineered by quarterback Jayden Daniels, who led the Tigers on a nine-play, 72-yard march to the Razorbacks' three-yard line that ran 5:01 off the clock and set up Ramos' deciding kick. Daniels directed an LSU offense that rolled up 509 total yards, as he completed 20-of-29 passes for 320 yards and four touchdowns. Wide receivers Brian Thomas Jr. and Malik Nabers combined to catch 13 of Daniels' tosses for 263 yards and four touchdowns. Thomas Jr. recorded five receptions for 133 yards and two touchdowns, with each score covering 49 yards. Nabers caught eight passes for 130 yards and two touchdowns that covered eight and 20 yards. The Tigers also netted 189 yards on the ground, with running back Logan Diggs gaining 97 yards on 14 carries. LSU trailed 13-3 with 48 seconds left in the first half when Daniels whisked the Tigers 75 yards in three plays, with the march culminating in a 49-yard TD strike to Thomas Jr. The Tigers grabbed their first lead of the contest in the opening minute of the second half, as Daniels again directed a three-play, 75-yard drive that also ended in a 49-yard scoring connection with Thomas Jr. Daniels' 20-yard TD pass to Nabers in the fourth quarter broke a 24-24 deadlock, and after Arkansas responded to tie the game with 5:06 remaining, the Tigers embarked on their final march to victory.

Scoring Arkans LSU			<b>1</b> 3 0	<b>2</b> 10 10	<b>3</b> 3 14	<b>4</b> 15 10	<b>F</b> 31 34
ARK LSU ARK LSU LSU ARK LSU ARK LSU ARK LSU ARK	1Q 2Q 2Q 2Q 3Q 3Q 3Q 4Q 4Q	5:56 6:33 4:02 0:48 0:30 14:00 5:44 1:40 14:11 9:43 5:06	Broden Thomas Thomas Little 40 Nabers Hasz 59 Nabers Hasz 11	yd FG 24 yd FG 19 yd pass 49 yd pa 5 49 yd pa 0 yd FG 8 yd pass 0 yd pass f 20 yd pass fr	ss from Dan ss from Dan from Daniel from Jeffers s from Danie	rson (Little kick) iels (Ramos kick) iels (Ramos kick) s (Ramos kick) on (Hasz pass fror els (Ramos kick) n (Little kick)	n Jefferson)
LSU	4Q	0:05	Ramos	20 yd FG			

Item Stats         ARK         LSI           FIRST DOWNS         25         26           Rushing         9         9           Passing         13         14           Penalty         3         3           BET YARDS RUSHING         137         18           Rushing Attempts         37         25           Average Per Rush         3.7         6.6           Rushing Touchdowns         0         0           Yards Gained Rushing         170         196           Yards Lost Rushing         33         9           JET YARDS PASSING         289         32           Completions-Attempts-Int         21-31-2         20-2	6 9 4 3
Rushing         9         9           Passing         13         14           Penalty         3         3           JET YARDS RUSHING         137         18           Rushing Attempts         37         25           Average Per Rush         3.7         6.8           Rushing Touchdowns         0         0           Yards Gained Rushing         170         19           Yards Lost Rushing         33         9           MET YARDS PASSING         289         32           Completions-Attempts-Int         21-31-2         20-2	9 4 3
Passing         13         14           Penalty         3         3           JET YARDS RUSHING         137         18           Rushing Attempts         37         25           Average Per Rush         3.7         6.1           Rushing Touchdowns         0         0           Yards Gained Rushing         170         19           Yards Lost Rushing         33         9           JET YARDS PASSING         289         32           Completions-Attempts-Int         21-31-2         20-2	4
Penalty         3         3           NET YARDS RUSHING         137         188           Rushing Attempts         37         25           Average Per Rush         3.7         6.6           Rushing Touchdowns         0         0           Yards Gained Rushing         170         196           Yards Lost Rushing         33         9           NET YARDS PASSING         289         32           Completions-Attempts-Int         21-31-2         20-2	3
NET YANDS RUSHING         137         188           Rushing Attempts         37         25           Average Per Rush         3.7         6.4           Rushing Touchdowns         0         0           Yards Gained Rushing         170         199           Yards Lost Rushing         33         9           NET YARDS PASSING         289         32           Completions-Attempts-Int         21-31-2         20-2	
Rushing Attempts         37         25           Average Per Rush         3.7         6.3           Rushing Touchdowns         0         0           Yards Gained Rushing         170         19           Yards Lost Rushing         33         9           JET YARDS PASSING         289         32           Completions-Attempts-Int         21-31-2         20-2	10
Average Per Rush         3.7         6.8           Rushing Touchdowns         0         0           Yards Gained Rushing         170         19           Yards Lost Rushing         33         9           JET YARDS PASSING         289         32           Completions-Attempts-Int         21-31-2         20-2	39
Rushing Touchdowns         0         0           Yards Gained Rushing         170         19           Yards Lost Rushing         33         9           JET YARDS PASSING         289         32           Completions-Attempts-Int         21-31-2         20-2	9
Yards Gained Rushing         170         19           Yards Lost Rushing         33         9           NET YARDS PASSING         289         32           Completions-Attempts-Int         21-31-2         20-2	.5
Yards Lost Rushing         33         9           NET YARDS PASSING         289         32           Completions-Attempts-Int         21-31-2         20-2	)
NET YARDS PASSING 289 32 Completions-Attempts-Int 21-31-2 20-2	8
Completions-Attempts-Int 21-31-2 20-2	9
·	20
A D Attained	29-1
Avg. Per Attempt 9.3 11.0	.0
Avg. Per Completion 13.8 16.	.0
Passing Touchdowns 3 4	1
OTAL OFFENSE YARDS 426 50	)9
Total offense plays 68 58	8
Avg. Gain Per Play 6.3 8.8	.8
Fumbles: Number-Lost 2-0 0-	-0
Penalties: Number-Yards 11-69 5-5	-51
PUNTS-YARDS 1-53 2-7	76
Avg. Yard Per Punt 53.0 38.	3.0
Net Yards Per Punt 53 28	8
Inside 20 1 0	)
50+ Yards 1 0	)
Touchbacks 0 1	1
Fair Catch 1 0	)
CICKOFF-YARDS 7-455 7-46	03
Avg. Yard Per Kickoff 65.0 57.	.6
Net Yards Per Kickoff 40 39.	9.3
Touchbacks 7 4	4
Fair Catch Yards 0 9	9
Punt Returns: Number-Yds-TD 0-0-0 0-0	0-0
Avg. Punt Return 0 0.0	.0
(ick Returns: Number-Yds-TD 2-19-0 0-0	0-0
Avg. Per Return 9.5 0	)
nterception: Number-Yds-TD 1-15-0 2-0	)-0
Fumble Returns: Number-Yds-TD 0-0-0 0-0	0-0
Miscellaneous Yards 0 0	)
Possession Time 34:32 25:3	:38
1st Quarter 08:20 06:	:40
2nd Quarter 10:35 04:	:25
3rd Quarter 09:56 05:	:04
4th Quarter 05:31 09:3	:29
Third Down Conversions 8-13 6-1	10
Fourth Down Conversions 1-1 0-	-0
Red-Zone: Scores-Chances 5-5 4-	-4
Touchdowns 2-5 2-	-4
Field Goals 3-5 2-	-4
Sacks By: Number-Yds 2-9 4-2	27
PAT Kicks 2-2 4-	-4
Field Goals 3-3 2-3	-2
Points off Turnover 0 0	)

No. 13 LSU No. 20 Ole Mis	SS			.9 5	Vaug	jht-Her rd, Mis	30, 2023 ningway Stadium s.
RUSHING Logan Diggs Jayden Daniels John Emery	<b>Att.</b> 19 15 3	<b>Gain</b> 101 118 23	<b>Lost</b> 0 19 0	<b>Net</b> 101 99 23	<b>TD</b> 2 1 0	<b>Long</b> 13 55 14	<b>Avg.</b> 5.3 6.6 7.7
<b>PASSING</b> Jayden Daniels	<b>Att.</b> 36	<b>Com</b> 27	p <b>int</b> O	<b>Yds</b> 414	<b>TD</b> 4	Long 42	Sacks 3
RECEIVING Brian Thomas Malik Nabers Mason Taylor Kyren Lacy Logan Diggs Chris Hilton John Emery Kaleb Jackson	No. 8 8 5 2 2 1 1	Yds. 124 102 61 51 22 42 12 0	TD 3 0 0 1 0 0 0 0 0 0 0	Long 34 39 22 29 14 42 12 0			
<b>PUNTING</b> Jay Bramblett	<b>No.</b> 3	<b>Yds.</b> 130	<b>Avg.</b> 43.3	Long 49	<b>I20</b> 1	<b>TB</b> 0	
FIELD GOALS Damian Ramos	<b>Att.</b> 1	<b>Made</b> 0	Long 56	ı			
<b>KICKOFFS</b> Nathan Dilbert	<b>No.</b> 8	Yard 466	<b>sAvg.</b> 58.2		<b>OB</b> 0		
<b>ALL RETURNS</b> Kaleb Jackson	Punt No.	s Yds. O	<b>Lg.</b> 0	Kicko No. 2	offs Yds. 33	<b>Lg.</b> 18	Interceptions No. Yds. Lg. 0 0 0
OLE MISS RUSHING Quinshon Judkins Ulyssess Bentley Jaxson Dart	<b>Att.</b> 33 9 7	<b>Gain</b> 180 91 53	<b>Lost</b> 3 1 3	<b>Net</b> 177 90 50	<b>TD</b> 1 1 1	<b>Long</b> 37 43 27	<b>Avg.</b> 5.4 10.0 7.1
PASSING Jaxson Dart	<b>Att.</b> 39	<b>Com</b> <sub>26</sub>	p <b>int.</b> O	<b>Yds.</b> 389	<b>TD</b> 4	Long 63	Sacks 0
RECEIVING Tre Harris Dayton Wade Jordan Watkins Caden Prieskorn Ulysses Bentley Zakhari Franklin Quinshon Judkins	<b>No.</b> 8 7 5 3 1 1 1	Yds. 153 64 103 41 17 7 4	TD 1 1 1 0 0 1 1 1 1 1 1 1 1 1 1 1 1 1 1	Long 56 15 63 16 17 7			
<b>PUNTING</b> Fraser Masin	<b>No.</b> 2	<b>Yds.</b> 83	<b>Avg.</b> 41.5	Long 42	<b>I20</b> 0	<b>TB</b> 0	
<b>FIELD GOALS</b> Caden Davis	<b>Att.</b> 2	Made 2	Long 48	l			
<b>KICKOFFS</b> Caden Davis	<b>No.</b> 10	<b>Yds.</b> 646	<b>Avg.</b> 64.6		<b>OB</b> 0		
ALL RETURNS Jordan Watkins Ulysses Bentley Ladarius Tennison	<b>Punt No.</b> 1 0 0	<b>Yds.</b> 3 0 0	<b>Lg.</b> 3 0 0	<b>Kicko No.</b> 0 1	offs Yds. 0 18 0	<b>Lg.</b> 0 18 0	No.   Yds.   Lg.

# Football Falls to No. 20 Ole Miss in Offensive Shootout, 55-49

Ole Miss quarterback Jaxson Dart threw a 13-yard touchdown pass to wide receiver Tre Harris with 39 seconds remaining in the game to give the 20th-ranked Rebels a 55-49 win over No. 12 LSU. The Tigers dropped to 3-2 on the season, 2-1 in the SEC, while Ole Miss improved to 4-1 overall and 1-1 in league play. LSU quarterback Jayden Daniels guided the Tigers to the Ole Miss 26-yard line with a chance to win the game, but his final pass to the end zone fell incomplete, securing the Rebels' victory. Daniels produced a phenomenal performance, completing 27-of-36 passes for 414 yards and four touchdowns. He also rushed 15 times for 99 yards and one TD. LSU accumulated 637 yards in total offense, 414 through the air and 223 on the ground. Wide receiver Brian Thomas Jr. caught eight passes from Daniels for 124 yards and three touchdowns covering 20, 11 and 34 yards. Wide receiver Malik Nabers added eight receptions for 102 yards, including a 39-yard catch. LSU running back Logan Diggs rushed for 101 yards on 19 carries, and he scored twice on TD bursts of one and 12 yards. The Tigers overcame a 14-point first-half deficit and grabbed their first lead of the game at the 11:30 mark of the third quarter when Daniels' one-yard quarterback sneak gave LSU a 35-31 advantage. Daniels' 34-yard TD strike to Thomas Jr. with 8:34 left in the contest gave the Tigers their largest lead at 49-40, but Ole Miss scored touchdowns on its next two offensive possessions to claim the win.

Scoring LSU Ole Mis			<b>1</b> 7 21	<b>2</b> 21 10	<b>3</b> 14 3	<b>4</b> 7 21	<b>F</b> 49 55
OM OM LSU OM OM OM	1Q 1Q 1Q 2Q 2Q 2Q 2Q 2Q 3Q 3Q 3Q 4Q 4Q 4Q	10:25 4:00 1:25 0:12 12:46 8:10 4:30 1:42 0:58 11:30 8:20 3:41 14:13 8:34 5:06 0:39	Bentley Thomas Watkins Diggs 1 y Wade 15 Thomas Davis 28 Lacy 29 Daniels 1 Davis 48 Diggs 12 Judkins Thomas Dart 1 yo	43 yd rusl 20 yd pas 63 yd pas yd rush (Ri 5 yd pass f 11 yd pass 8 yd FG yd pass fi 1 yd rush (f 11 yd rush (f 11 yd rush (f 11 yd rush (f 11 yd rush (Da'	ss from Dart amos kick) from Dart (Da from Daniels rom Daniels (Ramos kick) (Harris pass from Danie	lels (Ramos kick) (Davis kick) avis kick) Is (Ramos kick) (Ramos kick) from Dart failed) els (Ramos kick)	

OM	4Q 4Q	5:06 0:39	Dart 1 yd rush Harris 13 vd p	ı (Davis kick) ass from Dart (Jud	kins rush)
0		0.00	riairio io ya p	aoo	
Team Sta	ats			LSU	ОМ
FIRST DO	WNS			34	32
Rushing	g			11	16
Passing	3			20	16
Penalty				3	0
NET YAR	DS RUS	SHING		223	317
Rushing	g Atten	npts		37	49
Averag	je Per F	Rush		6.0	6.5
		ndowns		3	3
Yards (	Gained	Rushing		242	324
Yards L				19	7
NET YAR	DS PAS	SSING		414	389
Comple	etions-A	Attempts-In	t	27-38-0	26-39-0
Avg. Pe	er Atter	npt		10.9	10.0
Avg. Pe	er Com	pletion		15.3	15.0
Passing	g Touch	ndowns		4	4
TOTAL O	FFENSI	E YARDS		637	706
Total of	ffense	olays		75	88
Avg. G	ain Per	Play		8.5	8.0
Fumble	s: Num	ber-Lost		1-1	0-0
Penaltie	es: Nun	nber-Yards		6-35	11-121
PUNTS-	YARDS			3-130	2-83
Avg. Ya	ard Per	Punt		43.3	41.5
Net Yar	rds Per	Punt		42.3	41.5
Inside 2	20			1	0
50+ Ya	rds			0	0
Touchb	acks			0	0
Fair Ca				1	2
KICKOFF-	-YARDS	6		8-466	10-646
Avg. Ya	ard Per	Kickoff		58.2	64.6
Net Yar	rds Per	Kickoff		37.2	41.3
Touchb	acks			6	8
Fair Ca	tch Yar	ds		0	0
Punt Retu	urns: Ni	umber-Yds	-TD	0-0-0	1-3-0
Avg. Pu	unt Ret	urn		0	3.0
Kick Retu	ırns: Nu	ımber-Yds	-TD	2-33-0	2-18-0
Avg. Pe	er Retu	rn		16.5	9.0
Intercepti	ion: Nu	mber-Yds-	TD	0-0-0	0-0-0
		: Number-\	ds-TD	0-0-0	0-0-0
Miscellan				0	0
Possessio	on Time	9		29:17	30:43
1st Qua	rter			07:11	07:49
2nd Qu				07:13	07:47
3rd Qu	arter			08:09	06:51
4th Qua	arter			06:44	08:16
Third Dov				5-10	9-16
		nversions		0-0	2-3
		es-Chances	5	5-6	6-6
Toucho				5-6	5-6
Field G				0-6	1-6
Sacks By		er-Yds		0-0	3-15
PAT Kick				7-7	5-5
Field Goa				0-1	2-2
Points off	Turno	ver		0	7

No. 23 LSU No. 21 Missour	ri		4 3	9 9	Mem	ber 7, 2 orial S mbia, N 321)	tadium	1	
LSU RUSHING Logan Diggs Jayden Daniels Josh Williams Malik Nabers TEAM	<b>Att.</b> 24 15 2 1	<b>Gain</b> 134 145 10 1	Lost 0 15 0 0	Net 134 130 10 1 -1	<b>TD</b> 1 1 0 0 0	<b>Long</b> 34 35 7 0	<b>Avg.</b> 5.6 8.7 5.0 1.0 -1.0		
PASSING Jayden Daniels Garrett Nussmeier	<b>Att.</b> 21 2	<b>Com</b> <sub>1</sub> 15 0	p <b>int</b> 0 0	<b>Yds</b> 259 0	<b>TD</b> 3 0	<b>Long</b> 42 0	Sacks 2 0	s	
RECEIVING Malik Nabers Brian Thomas Mason Taylor Kyren Lacy	<b>No.</b> 6 4 4 1	<b>Yds.</b> 146 66 27 20	<b>TD</b> 1 1 0	<b>Long</b> 39 42 9 20					
<b>PUNTING</b> Jay Bramblett	<b>No.</b> 3	<b>Yds.</b> 131	<b>Avg.</b> 43.7	Long 57	<b>120</b> 2	<b>TB</b> 0			
FIELD GOALS Damian Ramos	<b>Att.</b> 3	Made 2	Long 48						
<b>KICKOFFS</b> Nathan Dilbert	<b>No.</b> 9	Yard 540	<b>sAvg.</b> 60.0		<b>OB</b> O				
ALL RETURNS Kaleb Jackson Harold Perkins Jr. Major Burns	<b>Punt No.</b> 0 0 0	Yds. 0 0 0	<b>Lg.</b> 0 0 0	<b>Kicko No.</b> 1 0	offs Yds. 30 0	<b>Lg.</b> 30 0	<b>Interd No.</b> 0 1	Yds. 0 0 17	
MISSOURI RUSHING Cody Schrader Brady Cook Nathaniel Peat Luther Burden	<b>Att.</b> 13 5 2 1	<b>Gain</b> 114 28 10 0	<b>Lost</b> 0 19 1 0	<b>Net</b> 114 9 9 0	<b>TD</b> 3 0 0 0	<b>Long</b> 52 16 10 0	<b>Avg.</b> 8.8 1.8 4.5 0.0		
PASSING Brady Cook	<b>Att.</b> 47	Com <sub>l</sub>	plnt. 2	<b>Yds.</b> 395	<b>TD</b> 2	Long 42	Sacks	s	
RECEIVING Luther Burden Mookie Cooper Theo Wease Marquis Johnson Cody Schrader Daniel Blood Tyler Stephens Brett Norfleet	No. 11 7 4 2 2 1 1	Yds. 149 80 80 42 11 4 20 9	<b>TD</b> 0 0 1 0 0 0 1 1 1 1 1 1 1 1 1 1 1 1 1	Long 42 23 25 31 6 16 20 9					
<b>PUNTING</b> Luke Bauer	<b>No.</b> 2	<b>Yds.</b> 90	<b>Avg.</b> 45.0	Long 73	<b>I20</b> 1	<b>TB</b> 0			
FIELD GOALS Harrison Mevis	<b>Att.</b> 3	Made 1	Long 50						
KICKOFFS Harrison Mevis	<b>No.</b> 6	<b>Yds.</b> 387	<b>Avg.</b> 64.5		<b>OB</b>				
<b>ALL RETURNS</b> Marquis Johnson	Punt No.	s Yds. O	<b>Lg.</b> 0	Kicko No.	offs Yds. 20	<b>Lg.</b> 20	Interd No. O	Yds.	

# Defense Holds Late; Football Powers Past No. 21

Missouri, 49-39
LSU quarterback Jayden Daniels fired a 29-yard touchdown pass to wide receiver Malik Nabers with 2:58 remaining in the game to provide the go-ahead score, and safety Major Burns sealed the outcome with a pick-six as No. 23 LSU defeated No. 21 Missouri, 49-39. LSU improved to 4-2 on the season, 3-1 in the SEC, while Missouri dropped to 5-1 overall and 1-1 in league play. The Daniels-toseason, 3-1 in the SEC, while Missouri dropped to 5-1 overall and 1-1 in league play. The Jamies-to-Nabers connection capped a five-play, 75-yard march that erased a 39-35 Missouri lead. The LSU defense followed with two stops of the Mizzou offense, the first on a turnover-on-downs and the second on Burns' interception of quarterback Brady Cook that resulted in a 17-yard touchdown return. LSU, which trailed 22-7 in the second quarter, won its seventh game away from home since 1943 when trailing by 15+ points. The Tigers improved to 33-3 since 2000 when recording a pick-6 in a game. Daniels brilliantly guided the LSU offense to a total of 533 yards, as he rushed 15 times a game. Daniels brilliantly guided the LSU offense to a total of 533 yards, as he rushed is times for 130 yard and a 35-yard touchdown, and he completed 15-of-21 passes for 259 yards and three TDs. Running back Logan Diggs rushed for a career-high 134 yards and one touchdown on 24 carries, averaging 5.6 yards per attempt. Nabers caught six passes for 146 and one TD, and wide receiver Brian Thomas Jr. had four receptions for 66 yards and one score. Burns' late-game interception was the second turnover produced by the LSU defense, as linebacker Harold Perkins Jr.'s second-quarter pick of a Cook pass at the Mizzou 45-yard line led to a three-yard scoring pass from Daniels to tight end Mason Taylor.

Scoring LSU Missour	i		<b>1</b> 7 15	<b>2</b> 10 10	<b>3</b> 10 7	<b>4</b> 22 7	<b>F</b> 49 39
Mizzou LSU Mizzou Mizzou LSU LSU Mizzou LSU Mizzou LSU Mizzou LSU Mizzou LSU Mizzou LSU Mizzou	1Q 1Q 2Q 2Q 2Q 2Q 3Q 3Q 3Q 4Q 4Q 4Q	9:50 3:33 1:03 10:47 5:43 1:59 0:00 8:12 6:00 2:22 7:54 5:40 2:58 0:34	Diggs 1 y Schrade Norfleet Ramos 4 Taylor 3 Mevis 50 Ramos 2 Thomas Schrade Daniels 3 Schrade Nabers 2	rd rush (R r 21 yd ru: 9 yd pass 8 yd FG yd pass f O yd FG 29 yd FG 42 yd pas r 2 yd rus 85 yd rus r 1 yd rusl 29 yd pas	amos kick) sh (Mevis ki from Cook rom Daniels ss from Dan h (Mevis kic n (Nabers pa n (Mevis kic s from Daniel	(Mevis kick) (Ramos kick) iels (Ramos kick) k) iss from Daniels)	
Team St	ats				LSU	MIZZ	

LSU	4Q 4Q	0:34		nterception return (I	
Team S	itats			LSU	MIZZ
FIRST D	OWNS			25	23
Rushi	_			11	6
Passi				10	17
Penal				4	0
	RDS RU			274	132
	ng Atte			43	21
	age Per			6.4	6.3
		chdowns		2 290	3 152
	S Gained S Lost R	l Rushing		290 16	20
	RDS PA			259	395
		Attempts-	Int	15-23-0	30-47-2
	Per Atte			11.3	8.4
	Per Con			17.3	13.2
		hdowns		3	2
		SE YARDS		533	527
Total	offense	plays		66	68
Avg.	Gain Pe	r Play		8.1	7.8
Fumb	les: Nur	mber-Lost		2-0	2-0
Penal	ties: Nu	mber-Yard	ls	11-83	11-63
PUNT:	S-YARD	S		3-131	2-90
	Yard Pe			43.7	45.0
	ards Pe	r Punt		43.7	45
Inside				2	1
50+ \				1	1
	nbacks			0	0
Fair C	atcn F-YARD			0 9-540	0 6-387
		r Kickoff		60.0	64.5
		r Kickoff		39.2	40.8
	arus re 1backs	RICKUII		3	40.8
	atch Ya	ards		92	22
		lumber-Yo	ls-TD	0-0-0	0-0-0
	Punt Re			0.0	0.0
		lumber-Yo	s-TD	1-30-0	1-20-0
Avg.	Per Retu	urn		30.0	20.0
Interce	otion: Nu	umber-Yds	-TD	2-17-1	0-0-0
Fumble	Returns	s: Number	-Yds-TD	0-0-0	0-0-0
Miscella	aneous '	Yards		0	0
	sion Tim	ie		32:20	27:40
	uarter			08:45	06:15
	Quarter			08:54	06:06
	uarter			06:23	08:37
	uarter			08:18	06:42
		nversions onversions		6-12	4-11 1-2
		onversions res-Chanc		0-0 3-4	1-2 4-4
Touchd		es-Crianc	25	2-4	4-4 4-4
	Goals			1-4	0-4
		ber-Yds		2-16	2-4
PAT Kid				5-5	4-4
	nversio	ns		1-1	1-1
Field Go				2-3	1-3
	off Turn	over		14	0
Field Go				O-1	2-2
Points of	off Turn	over		0	7



# 2023 LSU Fighting Tigers

#### **Numerical Roster**

Nι	ımerical Roste	r				
NO.	NAME	POS.	HT.	WT.	CLASS-EXP	HOMETOWN (HIGH SCHOOL/PREVIOUS SCHOOL)
0	Maason Smith	DT	6-6	315	SO-1L	Houma, La. (Terrebonne HS)
1	Aaron Anderson	WR	5-8	190	FR-TR	New Orleans, La. (Edna Karr HS/Alabama)
1	Omar Speights	LB	6-1	235	SR-TR	Philadelphia, Pa. (Crescent Valley HS/Oregon State)
2	Kyren Lacy	WR	6-2	215	SR-1L	Thibodaux, La. (Thibodaux HS/UL-Lafayette)
2	Ovie Oghoufo	JACK		250	SR-TR	Lathrup Village, Mich. (Harrison HS/Texas)
3	Greg Brooks Jr.	S	5-10	187	GR-1L	Harvey, La. (West Jefferson HS/Arkansas)
3	Logan Diggs	RB	6-1	215	JR-TR	Boutte, La. (Archbishop Rummel HS/Notre Dame)
4	John Emery Jr.	RB	6-0	224	SR-3L	St. Rose, La. (Destrehan HS)
4	Harold Perkins Jr.	LB	6-1	220	SO-1L	New Orleans, La. (Cy Park HS)
5	Jayden Daniels	QB	6-4	210	SR-1L	San Bernardino, Calif. (Cajon HS/Arizona St.)
5	Laterrance Welch	CB	6-1	193	SO-1L	Lafayette, La. (Acadiana HS)
6	Jordan Allen	S	5-11	196	FR-RS	Lafayette, La. (Lafayette Christian Academy)
6	Shelton Sampson Jr.	WR	6-4	190	FR-HS	Baton Rouge, La. (Catholic HS)
8	Major Burns	S	6-2	193	JR-2L	Baton Rouge, La. (Madison Prep Academy/Georgia)
8	Malik Nabers	WR	6-0	200	JR-2L	Lafayette, La. (Southside HS)
10	Rickie Collins	QB	6-2	200	FR-HS	Baton Rouge, La. (Woodlawn HS)
10	Denver Harris	CB	6-0	190	SO-TR	Houston, Texas (North Shore HS/Texas A&M)
11	Jaxon Howard	JACH WR		240	FR-HS	Crystal, Minn. (Robbinsdale Cooper HS)
11 12	Brian Thomas Jr.	CB	6-4 6-0	185	JR-2L	Walker, La. (Walker HS)
12	JK Johnson Kyle Parker	WR	5-11	194	SO-TR FR-HS	St. Louis, Mo. (De Smet Jesuit HS/Ohio State)  Allen, Texas (Lovejoy HS)
13	Garrett Nussmeier	QB	6-2	205	SO-2L	Lake Charles, La. (Marcus HS)
13	Bradyn Swinson	JACK		252	JR-TR	Douglasville, Ga. (Chapel Hill HS/Oregon)
14	Jalen Brown	WR	6-1	178	FR-HS	Miami, Fla. (Gulliver Prep School)
14	Andre' Sam	S	6-0	190	SR-TR	lowa, La. (lowa HS/Marshall)
15	Matt O'Dowd	QB	6-1	206	SO-SQ	Plantation, Fla. (Marjory Stoneman Douglas HS)
15	Sage Ryan	S	5-11	202	SO-2L	Lafayette, La. (Lafayette Christian Academy)
16	George Hamsley	QB	6-5	220	FR-RS	Memphis, Tenn. (Memphis University School)
16	Da'Shawn Womack	DE	6-5	260	FR-HS	Baltimore, Md. (St. Frances Academy)
17	Chris Hilton Jr.	WR	6-0	190	SO-1L	Zachary, La. (Zachary HS)
17	Quad Wilson	S	5-9	160	JR-SQ	New Orleans, La. (Brandeis HS/McNeese)
18	Mekhi Wingo	DT	6-1	295	JR-1L	St. Louis, Mo. (De Smet HS/Missouri)
19	Jay Bramblett	Р	6-2	205	SR-1L	Tuscaloosa, Ala. (Hillcrest HS/Notre Dame)
19	Matthew Langlois	S	6-0	200	SO-1L	New Roads, La. (Catholic HS of Pointe Coupee)
21	Noah Cain	RB	5-11	220	SR-1L	Baton Rouge, La. (IMG Academy/Penn State)
21	Ryan Yaites	S	6-1	203	FR-HS	Denton, Texas (John H. Guyer HS)
22	Duce Chestnut	CB	5-11	205	JR-TR	Camden, N.J. (Camden HS/Syracuse)
22	Armoni Goodwin	RB	5-8	200	JR-2L	Birmingham, Ala. (Hewitt-Trussville HS)
23	Kylin Jackson	S	6-3	196	FR-HS	Clinton, La. (Zachary HS)
24	Zy Alexander	CB	6-2	188	JR-TR	Loreauville, La. (Loreauville HS/Southeastern Louisiana)
24	Landon Ibieta	WR	5-11	195	FR-RS	Mandeville, La. (Mandeville HS)
25	Trey Holly	RB	5-7	192	FR-HS	Farmerville, La. (Union Parish HS)
25	Javien Toviano	S	6-1	201	FR-HS	Arlington, Texas (Martin HS)
26	Cowinn Helaire	WR	5-9	156	FR-RS	Lafayette, La. (Lafayette Christian Academy)
26	Ashton Stamps	CB	6-0	188	FR-HS	Harvey, La. (Archbishop Rummel HS)
27	Josh Williams	RB	5-9	203	SR-3L	Houston, Texas (The Kinkaid School)
28	Kaleb Jackson	RB	6-0	225	FR-HS	Baton Rouge, La. (Liberty Magnet HS)
29	Jeremiah Hughes	CB	6-0	187	FR-HS	North Las Vegas, Nev. (Bishop Gorman HS)
30	Malachi Lane	RB	6-0	221	SO-SQ	Spring Branch, Texas (Smithson Valley HS)
30	Greg Penn III	LB	6-2	235	JR-2L	Baltimore, Md. (DeMatha Catholic HS)
31	Nathan Dibert	PK	5-11	216	SO-1L	Hartland, Mich. (Hartland HS)
31	Everett Garard	CB	5-10	184	SO-SQ	Atlanta, Ga. (North Gwinnett HS)
32	Tre Bradford	RB	6-0	208	SO-1L	Dallas, Texas (Lancaster HS)
32	Seth Marcione	LB	6-2	220	FR-RS	St. Louis, Mo. (De Smet Jesuit HS)
33	Javen Nicholas	WR	5-9	182	FR-RS	New Orleans, La. (St. Augustine HS)
33	West Weeks	LB	6-2	235	JR-1L	Watkinsville, Ga. (Oconee County HS/Virginia)
34	Damian Ramos	PK	6-2	186	SO-1L	Baltimore, Md. (St. Paul's HS)
34	Ryan Robinson Jr.	CB	5-11	180	FR-HS	New Orleans, La. (Edna Karr HS)
35	Sai'vion Jones	DE	6-6	280	JR-2L	Vacherie, La. (St. James HS)
36	Aidan Corbello	PK	5-8	176	FR-HS	New Orleans, La. (Jesuit HS)
38	Darian Blount	CB	6-3	170	FR-HS	New Orleans, La. (Holy Cross HS)
38	Peyton Todd	Р	6-5	240	SO-SQ	West Monroe, La. (West Monroe HS)
39	Tyson Short	S	6-2	208	FR-HS	San Antonio, Texas (Brandeis HS)
40	Whit Weeks	LB	6-3	222	FR-HS	Watkinsville, Ga. (Oconee County HS)
41	Welton Spottsville	S	6-0	222	JR-TR	Havelock, N.C. (Havelock HS/Kennesaw St.)
42	Lane Blue	DE	6-0	260	SO-1L	Chatham, La. (Neville HS)
43	Matt Jayne	LB	5-8	200	JR-SQ	Kenner, La. (John Curtis HS/McNeese)
44	Christian Brathwaite	LB	6-1	217	FR-HS	Cypress, Texas (Cypress Ranch HS)
44	Slade Roy	SNP		225	JR-1L	Charlotte, N.C. (South Mecklenburg HS/East Carolina)
45	Jake Davis	SNP		215	FR-RS	Austin, Texas (Westwood HS)
4 -	( I) (opposit lietoroop	TE	6-5	256	SO-SQ	Highlands Ranch, Colo. (Valor Christian HS)
45 46	GiVanni Peterson Badger Hargett	P	5-8	180	FR-HS	Lafayette, La. (Ascension Episcopal HS)

### **Alphabetical Roster**

NO.	NAME	POS.
47	Aristotle Abraham II	S
71	Tyree Adams	OL
24	Zy Alexander	CB
6	Jordan Allen	S
1	Aaron Anderson	WR
75	Braden Augustus	OL
38	Darian Blount	СВ
42	Lane Blue	DE
67	Bo Bordelon	OT
32	Tre Bradford	RB
19 44	Jay Bramblett Christian Brathwaite	P LB
3	Greg Brooks Jr.	S
14	Jalen Brown	WR
8	Major Burns	S
21	Noah Cain	RB
66	Will Campbell	OT
97	Dylan Carpenter	JACK
79	DJ Chester	С
22	Duce Chestnut	CB
80	Gregory Clayton Jr.	WR
10	Rickie Collins	QB
36	Aidan Corbello	PK
5	Jayden Daniels	QB
45	Jake Davis	SNP
72 31	Garrett Dellinger Nathan Dibert	OL PK
3	Logan Diggs	RB
4	John Emery Jr.	RB
49	Jonathan Ferguson	SNP
70	Miles Frazier	OG
31	Everett Garard	CB
89	Connor Gilbreath	TE
22	Armoni Goodwin	RB
90	Jacobian Guillory	DT
16	George Hamsley	QB
46	Badger Hargett	P
10	Denver Harris	CB
53 28	Lance Heard Cowinn Helaire	OL WR
98	Preston Hickey	DT
95	Tygee Hill	DT
17	Chris Hilton Jr.	WR
25	Trey Holly	RB
11	Jaxon Howard	LB
29	Jeremiah Hughes	CB
24	Landon Ibieta	WR
55	Jake Ibieta	DE
23	Kylin Jackson	S
26	Kaleb Jackson	RB
43	Matt Jayne	LB
99	Jordan Jefferson  JK Johnson	DT CB
35	Sai'vion Jones	DE
50	Emery Jones Jr.	OT/G
91	JC Kwasny	DE
2	Kyren Lacy	WR
30	Malachi Lane	RB
19	Matthew Langlois	S
81	Bryce Langston	DT
46	Shelby Lee Jr.	LB
96	Jalen Lee	DT
85	Gabe Leonards	TE
54 78	Martin Lunsford	LB
78 55	Mason Lunsford Kimo Makane'ole	OL OL
52	Princeton Malbrue	LB
32	Seth Marcione	JACK
84	Mac Markway	TE
77	Marlon Martinez	OL
73	Jack McDevitt	OL
83	Jackson McGohan	TE

# 2023 LSU Fighting Tigers (

#### **Numerical Roster**

46 Shelby Lee Jr.         LB 6-0         230         JR-SQ         DeSoto, Texas (DeSoto HS)           47 Aristotle Abraham II         S 5-11         190         SO-SQ         Mansfield, Texas (Lake Ridge HS)           48 Sloan Wright         LB 6-1         235         JR-SQ         Lafayette, La. (St. Thomas More HS)           49 Jonathan Ferguson         SNP 6-2         227         SO-SQ         Sacramento, Calif. (Davis Senior HS)           50 Emery Jones Jr.         OL 6-6         315         SO-IL         Bann Rouge, La. (Catholic HS)           52 Princeton Malbrue         LB 6-2         215         SO-IL         Carencro, La. (Lafayette Christian Academy/Northwestern St.)           52 Kobe Roberts         OL 6-6         340         FR-HS         Monroe, La. (Neville HS)           54 Martin Lurisford         LB 6-0         196         FR-HS         Knoxville, lowa (Marriotts Ridge HS)           55 Jake Ibieta         DE 6-1         238         FR-HS         Moncovell, HS           65 Paul Mubenga         OL 6-5         305         FR-HS         Buford, Ga. (Buford HS)           66 Will Campbell         OL 6-6         325         SO-IL         Monroe, La. (Riceville HS)           67 Bo Bordelon         OL 6-6         325         FR-RS         Lafayette, La. (Lafayette, La. (Lafaye	NO.	NAME	POS.	HT.	WT.	CLASS-EXP	HOMETOWN (HIGH SCHOOL/PREVIOUS SCHOOL)
48         Sloan Wright         LB         6-1         235         JR-SQ         Lafayette, La. (St. Thomas More HS)           50         Emery Jones Jr.         OL         6-6         315         SO-TL         Baton Rouge, La. (Catholic HS)           52         Princeton Malbrue         LB         6-2         215         SO-TL         Carenor, La. (Lafayette Christian Academy/Northwestern St.)           52         Krobe Roberts         OL         6-5         287         JR-RS         Buford, Ga. (Mill Creek HS)           53         Lance Heard         OL         6-6         340         FR-HS         Monroe, La. (Neville HS)           54         Martin Lunsford         LB         6-0         196         FR-HS         Knoxville, lowa (Marriotts Ridge HS)           55         Jake biblata         DE         6-1         238         FR-HS         Knoxville, La. (Ricitorut PSay HS)           55         Kimo Makaneble         OL         6-6         325         SO-SQ         Niceville, Fla. (Niceville HS)           66         Will Canapbell         OL         6-6         325         SO-L         Monroe, La. (Rivelle HS)           67         Bo Bordelon         OL         6-6         325         SO-L         Monroe, La. (Sicitore Newman	46	Shelby Lee Jr.	LB	6-0	230	JR-SQ	DeSoto, Texas (DeSoto HS)
49   Jonathan Ferguson   SNP 6-2   227   SO-SQ   Sacramento, Calif. (Davis Senior HS)	47	Aristotle Abraham II	S	5-11	190	SO-SQ	Mansfield, Texas (Lake Ridge HS)
Social	48	Sloan Wright	LB	6-1	235	JR-SQ	Lafayette, La. (St. Thomas More HS)
52         Princeton Malbrue         LB         6-2         215         SO-IL         Carencro, La (Lafayette Christian Academy/Northwestem St.)           52         Kobe Roberts         OL         6-5         340         RF-HS         Bufford, Ga. (Mill Creek HS)           53         Lance Heard         OL         6-6         340         FR-HS         Monroe, La. (Rovelle HS)           54         Martin Lunsford         LB         6-0         196         FR-HS         Monroe, La. (Neville HS)           55         Jake Ibieta         DE         6-1         238         FR-HS         Metairie, La. (Country Day HS)           55         Kimo Makaneole         OL         6-6         305         FR-HS         Metairie, La. (Country Day HS)           66         Will Campbell         OL         6-6         305         FR-HS         Bufford HS)           67         Bo Bordelon         OL         6-6         305         FR-HS         Baceland, La. (Isidore Newman School)           68         Fitzgerald West Jr.         DT         6-3         325         SO-IL         Monroe, La. (Isidore Newman School)           70         Miles Frazier         OL         6-6         335         JR-IL         Charjes Tuner III         AL. (Academ	49	Jonathan Ferguson	SNP	6-2	227	SO-SQ	Sacramento, Calif. (Davis Senior HS)
52         Kobe Roberts         OL         6-5         287         JR-RS         Buford, Ga. (Mill Creek HS)           53         Lance Heard         OL         6-6         340         FR-HS         Monroe, La. (Neville HS)           54         Martin Lunsford         LB         6-0         196         FR-HS         Monroe, La. (Neville HS)           55         Jake Ibieta         DE         6-1         238         FR-HS         Metairie, La. (Country Day HS)           55         Vill Campbell         OL         6-6         305         FR-HS         Metairie, La. (Neville HS)           66         Will Campbell         OL         6-6         325         SO-IL         Monroe, La. (Neville HS)           67         Bo Bordelon         OL         6-6         325         SO-IL         Monroe, La. (Neville HS)           68         Fitzgerald West Jr.         DT         6-3         285         FR-RS         Raceland, La. (Isidore Newman School)           69         Charles Turner III         OL         6-4         300         SR-3L         Canton, Ohio (IMG Academy)/Florida International)           70         Miles Frazier         OL         6-5         325         JR-1L         Chery Hill, N.J. (Milford Academy/Florida International) <td>50</td> <td>Emery Jones Jr.</td> <td>OL</td> <td>6-6</td> <td>315</td> <td>SO-1L</td> <td>Baton Rouge, La. (Catholic HS)</td>	50	Emery Jones Jr.	OL	6-6	315	SO-1L	Baton Rouge, La. (Catholic HS)
53         Lance Heard         OL         6-6         340         FR-HS         Monroe, La. (Neville, Ibs)           54         Martin Lunsford         LB         6-0         196         FR-HS         Knoxville, Iowa (Marriotts Ridge HS)           55         Jake Ibeleta         DE         6-1         238         FR-HS         Mctarire, La. (Country Day HS)           55         Kimo Makaneble         OL         6-4         310         SO-SQ         Niceville, Fla. (Niceville HS)           67         Paul Mubenga         OL         6-6         305         FR-HS         Buford, Ga. (Buford HS)           67         Bo Bordelon         OL         6-6         325         SO-1L         Monroe, La. (Neville HS)           68         Fitzgerald West Jr.         DT         6-3         285         FR-RS         Lafayette, La. (Lafayette Christian Academy)           69         Charles Turner III         OL         6-6         335         JR-1L         Canton, Ohio (IMG Academy)           70         Miles Frazier         OL         6-6         335         JR-1L         Chery Hill, N.J. (Milford Academy/Florida International)           71         Tyree Adams         OL         6-7         300         FR-HS         Marrental, St. Augustine HS)<	52	Princeton Malbrue	LB	6-2	215	SO-1L	Carencro, La. (Lafayette Christian Academy/Northwestern St.)
54         Martin Lunsford         LB         6-0         196         FR-HS         Knoxville, lowa (Marriotts Ridge HS)           55         Jake Ibieta         DE         6-1         238         FR-HS         Metairie, La. (Country Day HS)           55         Kimo Makaneble         OL         6-3         305         FR-HS         Metairie, La. (Rocville, HS)           66         Paul Mubenga         OL         6-5         305         FR-HS         Buford, Ga. (Buford HS)           67         Ro Bordelon         OL         6-6         325         SO-1L         Monroe, La. (Reville HS)           68         Fitzgerald West Jr.         DT         6-3         285         FR-RS         Lafayette, La. (Lafayette Christian Academy)           69         Charles Turner III         OL         6-4         300         SR-3L         Canton, Ohio (IMG Academy)           70         Miles Frazier         OL         6-6         335         JR-1L         Chery Hill, N.J. (Milford Academy/Florida International)           71         Tyree Adams         OL         6-7         300         FR-HS         Marren, La. (St. Chouster           72         Garrett Dellinger         OL         6-5         285         JR-R-B         Fort Lauderdale, Fla. (St.	52	Kobe Roberts	OL	6-5	287	JR-RS	Buford, Ga. (Mill Creek HS)
55         Jake Ibieta         DE         6-1         238         FR-HS         Metairie, La. (Country Day HS)           55         Kimo Makaneòle         OL         6-4         310         SO-SQ         Niceville, Fla. (Niceville HS)           66         Paul Mubenga         OL         6-5         305         FR-HS         Buford, Ga. (Buford HS)           67         Bo Bordelon         OL         6-6         325         SO-IL         Monroe, La. (Neville HS)           67         Bo Bordelon         OL         6-6         310         FR-RS         Raceland, La. (Isidore Newman School)           67         Bo Bordelon         OL         6-6         300         SR-3L         Canton, Ohio (IMG Academy)           69         Charles Turner III         OL         6-4         300         SR-3L         Canton, Ohio (IMG Academy)/Florida International)           70         Miles Frazier         OL         6-6         325         JR-1L         Chery Hill, N.J. (Milford Academy)/Florida International)           71         Tyree Adams         OL         6-7         300         JR-HS         Marrero, La. (St. Augustine HS)           72         Garrett Dellinger         OL         6-5         285         JR-RS         Fort Lauderdale, Fla. (S	53	Lance Heard	OL	6-6	340	FR-HS	Monroe, La. (Neville HS)
55         Kimo Makane'ole         OL         6-4         310         SO-SQ         Niceville, Fla. (Niceville HS)           65         Paul Mubenga         OL         6-5         305         FR-HS         Buford, Ga. (Buford HS)           66         Will Campbell         OL         6-6         325         SO-IL         Monroe, La. (Neville HS)           67         Bo Bordelon         OL         6-6         310         FR-RS         Raceland, La. (Isidore Newman School)           68         Fitzgerald West Jr.         DT         6-3         285         FR-RS         Lafayette, La. (Lafayette Christian Academy)           69         Charles Turner III         OL         6-4         300         SR-3L         Canton, Ohio (IMG Academy)           70         Miles Frazier         OL         6-6         335         JR-IL         Chery Hill, NJ. (Milford Academy/Florida International)           71         Tyree Adams         OL         6-7         300         FR-HS         Marrero, La. (St. Augustine HS)           72         Garrett Dellinger         OL         6-5         285         JR-2L         Clarkston, Mich. (Clarkston HS)           73         Jack McDevitt         OL         6-5         285         JR-R-BS         Baton Rouge, La	54	Martin Lunsford	LB	6-0	196	FR-HS	Knoxville, Iowa (Marriotts Ridge HS)
65         Paul Mubenga         OL         6-5         305         FR-HS         Buford, Ga. (Buford HS)           66         Will Campbell         OL         6-6         325         SO-IL         Monroe, La. (Neville HS)           7         Bo Bordelon         OL         6-6         330         FR-RS         Raceland, La. (Isidore Newman School)           68         Fitzgerald West Jr.         DT         6-3         285         FR-RS         Lafayette, La. (Lafayette Christian Academy)           69         Charles Turner III         OL         6-4         300         SR-3L         Canton, Ohio (IMG Academy)           70         Miles Frazier         OL         6-6         335         JR-IL         Chery Hill, N.J. (Milford Academy/Florida International)           71         Tyree Adams         OL         6-7         300         FR-HS         Marrero, La. (St. Augustine HS)           72         Garrett Dellinger         OL         6-5         285         FR-HS         Hort Lauderdale, Fla. (St. Thomas Aquinas HS)           73         Jack McDevitt         OL         6-5         285         FR-HS         Baton Rouge, La. (The Dunham School)           74         Marion Martinez         OL         6-1         340         FR-HS         <	55	Jake Ibieta	DE	6-1	238	FR-HS	Metairie, La. (Country Day HS)
66         Will Campbell         OL         6-6         325         SO-IL         Monroe, La. (Neville HS)           67         Bo Bordelon         OL         6-6         310         FR-RS         Raceland, La. (Isidore Newman School)           68         Fitzgerald West Jr.         DT         6-3         285         FR-RS         Lafayette, La. (Lafayette Christian Academy)           69         Charles Turner III         OL         6-4         300         SR-3L         Canton, Ohio (IMG Academy)           70         Miles Frazier         OL         6-6         335         JR-IL         Chery Hill, N.J. (Milford Academy/Florida International)           71         Tyree Adams         OL         6-7         300         FR-HS         Marrero, La. (St. Augustine HS)           72         Garrett Dellinger         OL         6-5         325         JR-2L         Clarkston, Mich. (Clarkston HS)           73         Jack McDevitt         OL         6-5         225         JR-2L         Clarkston, Mich. (Clarkston HS)           75         Braden Augustus         OL         6-1         340         FR-HS         Baton Rouge, La. (The Dunham School)           76         Christian Stamps         OL         6-1         340         FR-HS <t< td=""><td>55</td><td>Kimo Makane'ole</td><td>OL</td><td>6-4</td><td>310</td><td>SO-SQ</td><td>Niceville, Fla. (Niceville HS)</td></t<>	55	Kimo Makane'ole	OL	6-4	310	SO-SQ	Niceville, Fla. (Niceville HS)
67         Bo Bordelon         OL         6-6         310         FR-RS         Raceland, La. (Isidore Newman School)           68         Fitzgerald West Jr.         DT         6-3         285         FR-RS         Lafayette, La. (Lafayette Christian Academy)           69         Charles Turner III         OL         6-4         300         SR-3L         Canton, Ohio (IMG Academy)           70         Miles Frazier         OL         6-6         335         JR-IL         Chery Hill, N.J. (Milford Academy/Florida International)           71         Tyree Adams         OL         6-7         300         FR-HS         Marrero, La. (St. Augustine HS)           72         Garrett Dellinger         OL         6-5         325         JR-2L         Clarkston, Mich. (Clarkston HS)           73         Jack McDevitt         OL         6-5         285         FR-HS         Baton Rouge, La. (St. Thomas Aquinas HS)           75         Braden Augustus         OL         6-2         298         FR-HS         Baton Rouge, La. (The Dunham School)           76         Christian Stamps         OL         6-1         340         FR-HS         Baton Rouge, La. (The Dunham School)           77         Marlon Martinez         OL         6-6         330 <t< td=""><td>65</td><td>Paul Mubenga</td><td>OL</td><td>6-5</td><td></td><td></td><td>Buford, Ga. (Buford HS)</td></t<>	65	Paul Mubenga	OL	6-5			Buford, Ga. (Buford HS)
68         Fitzgerald West Jr.         DT         6-3         285         FR-RS         Lafayette, La. (Lafayette Christian Academy)           69         Charles Turner III         OL         6-4         300         SR-3L         Canton, Ohio (IMG Academy)           70         Miles Frazier         OL         6-6         335         JR-1L         Chery Hill, N.J. (Milford Academy/Florida International)           71         Tyree Adams         OL         6-7         300         FR-HS         Marrero, La. (St. Augustine HS)           72         Garrett Dellinger         OL         6-5         325         JR-2L         Clarkston, Mich. (Clarkston HS)           73         Jack McDevitt         OL         6-5         285         FR-RS         Fort Lauderdale, Fla. (St. Thomas Aquinas HS)           75         Braden Augustus         OL         6-2         298         FR-HS         Baton Rouge, La. (The Dunham School)           76         Christian Stamps         OL         6-1         340         FR-HS         Metairie, La. (Archbishop Rummel HS)           77         Marlon Martinez         OL         6-5         330         SR-3L         Fort Lauderdale, Fla. (St. Thomas Aquinas HS)           78         Mason Lunsford         OL         6-6         320	66	Will Campbell	OL	6-6	325	SO-1L	Monroe, La. (Neville HS)
69         Charles Turner III         OL         6-4         300         SR-3L         Canton, Ohio (IMG Academy)           70         Miles Frazier         OL         6-6         335         JR-1L         Chery Hill, N.J. (Milford Academy/Florida International)           71         Tyree Adams         OL         6-7         300         FR-HS         Marrero, La. (St. Augustine HS)           72         Garrett Dellinger         OL         6-5         325         JR-2L         Clarkston, Mich. (Clarkston HS)           73         Jack McDevitt         OL         6-5         285         FR-RS         Fort Lauderdale, Fla. (St. Thomas Aquinas HS)           75         Braden Augustus         OL         6-2         298         FR-HS         Baton Rouge, La. (The Dunham School)           76         Christian Stamps         OL         6-1         340         FR-HS         Metairie, La. (Archbishop Rummel HS)           77         Marlon Martinez         OL         6-5         330         SR-3L         Fort Lauderdale, Fla. (St. Thomas Aquinas HS)           78         Mason Lunsford         OL         6-7         300         JR-TR         Knoxville, lowa (Our Lady of Good Counsel HS/Maryland)           79         DJ Chester         OL         6-6         32	67	Bo Bordelon	OL	6-6	310	FR-RS	Raceland, La. (Isidore Newman School)
70         Miles Frazier         OL         6-6         335         JR-1L         Chery Hill, N.J. (Milford Academy/Florida International)           71         Tyree Adams         OL         6-7         300         FR-HS         Marrero, La. (St. Augustine HS)           72         Garrett Dellinger         OL         6-5         325         JR-2L         Clarkston, Mich. (Clarkston HS)           73         Jack McDevitt         OL         6-5         325         JR-2L         Clarkston, Mich. (Clarkston HS)           75         Braden Augustus         OL         6-2         298         FR-HS         Fort Lauderdale, Fla. (St. Thomas Aquinas HS)           76         Christian Stamps         OL         6-1         340         FR-HS         Metairie, La. (Archbishop Rummel HS)           77         Marlon Martinez         OL         6-5         330         SR-3L         Fort Lauderdale, Fla. (St. Thomas Aquinas HS)           78         Mason Lunsford         OL         6-7         300         JR-TR         Knoxville, lowa (Our Lady of Good Counsel HS/Maryland)           79         DJ Chester         OL         6-6         320         FR-HS         Conyers, Ga. (Eagle's Landing Christian Academy)           80         Gregory Clayton Jr.         WR         5-11<	68	Fitzgerald West Jr.	DT	6-3		FR-RS	Lafayette, La. (Lafayette Christian Academy)
71         Tyree Adams         OL         6-7         300         FR-HS         Marrero, La. (St. Augustine HS)           72         Garrett Dellinger         OL         6-5         325         JR-2L         Clarkston, Mich. (Clarkston HS)           73         Jack McDevitt         OL         6-5         285         FR-RS         Fort Lauderdale, Fla. (St. Thomas Aquinas HS)           75         Braden Augustus         OL         6-1         340         FR-HS         Baton Rouge, La. (The Dunham School)           76         Christian Stamps         OL         6-1         340         FR-HS         Metairie, La. (Archbishop Rummel HS)           77         Marlon Martinez         OL         6-5         330         SR-3L         Fort Lauderdale, Fla. (St. Thomas Aquinas HS)           78         Mason Lunsford         OL         6-7         300         JR-TR         Knoxville, lowa (Our Lady of Good Counsel HS/Maryland)           79         DJ Chester         OL         6-6         320         FR-HS         Conyers, Ga. (Eagle's Landing Christian Academy)           80         Gregory Clayton Jr.         WR         5-11         193         SR-1L         Lutcher, La. (Lutcher HS/UTSA)           81         Bryce Langston         DT         6-3         300	69	Charles Turner III	OL	6-4	300	SR-3L	Canton, Ohio (IMG Academy)
72         Garrett Dellinger         OL         6-5         325         JR-2L         Clarkston, Mich. (Clarkston HS)           73         Jack McDevitt         OL         6-5         285         FR-RS         Fort Lauderdale, Fla. (St. Thomas Aquinas HS)           75         Braden Augustus         OL         6-2         298         FR-HS         Baton Rouge, La. (The Dunham School)           76         Christian Stamps         OL         6-1         340         FR-HS         Metairie, La. (Archbishop Rummel HS)           77         Marlon Martinez         OL         6-5         330         SR-3L         Fort Lauderdale, Fla. (St. Thomas Aquinas HS)           78         Mason Lunsford         OL         6-6         320         FR-HS         Conyers, Ga. (Eagle's Landing Christian Academy)           79         DJ Chester         OL         6-6         320         FR-HS         Conyers, Ga. (Eagle's Landing Christian Academy)           80         Gregory Clayton Jr.         WR         5-11         193         SR-1L         Lutcher, La. (Lutcher HS/UTSA)           81         Bryce Langston         DT         6-3         300         SO-SQ         Ocala, Fla. (Vanguard HS)           81         Bryce Langston         DT         6-3         300	70	Miles Frazier	OL	6-6	335	JR-1L	Chery Hill, N.J. (Milford Academy/Florida International)
73         Jack McDevitit         OL         6-5         285         FR-RS         Fort Lauderdale, Fla. (St. Thomas Aquinas HS)           75         Braden Augustus         OL         6-2         298         FR-HS         Baton Rouge, La. (The Dunham School)           76         Christian Stamps         OL         6-1         340         FR-HS         Metairie, La. (Archbishop Rummel HS)           77         Marlon Martinez         OL         6-5         330         JR-TR         Knoxville, La. (Archbishop Rummel HS)           78         Mason Lunsford         OL         6-7         300         JR-TR         Knoxville, lowa (Our Lady of Good Counsel HS/Maryland)           79         DJ Chester         OL         6-6         320         FR-HS         Conyers, Ga. (Eagle's Landing Christian Academy)           80         Gregory Clayton Jr.         WR         5-11         193         SR-1L         Lutcher, La. (Lutcher HS/UTSA)           81         Bryce Langston         DT         6-3         300         SO-SQ         Ocala, Fla. (Vanguard HS)           81         Bryce Langston         DT         6-3         300         SO-SQ         Riverside, Calif. (Centennial HS)           81         Bryxillia         WR         6-0         185 <t< td=""><td>71</td><td>Tyree Adams</td><td>OL</td><td>6-7</td><td>300</td><td>FR-HS</td><td>Marrero, La. (St. Augustine HS)</td></t<>	71	Tyree Adams	OL	6-7	300	FR-HS	Marrero, La. (St. Augustine HS)
75Braden AugustusOL6-2298FR-HSBaton Rouge, La. (The Dunham School)76Christian StampsOL6-1340FR-HSMetairie, La. (Archbishop Rummel HS)77Marlon MartinezOL6-5330SR-3LFort Lauderdale, Fla. (St. Thomas Aquinas HS)78Mason LunsfordOL6-7300JR-TRKnoxville, lowa (Our Lady of Good Counsel HS/Maryland)79DJ ChesterOL6-6320FR-HSConyers, Ga. (Eagle's Landing Christian Academy)80Gregory Clayton Jr.WR5-11193SR-1LLutcher, La. (Lutcher HS/UTSA)81Bryce LangstonDT6-3300SO-SQOcala, Fla. (Vanguard HS)81Bryce LangstonDT6-3300SO-SQRiverside, Calif. (Centennial HS)82Khai PreanWR6-0185SO-SQRiverside, Calif. (Centennial HS)83Jackson McGohanTE6-4235FR-HSMiamisburg, Ohio (Miamisburg HS)84Mac MarkwayTE6-4250FR-HSSt. Louis, Mo. (De Smet Jesuit HS)85Gabe LeonardsTE6-2226SO-SQCrowley, La. (Notre Dame HS)86Mason TaylorTE6-6255SO-ILPlantation, Fla. (St. Thomas Aquinas HS)87Noah NashWR5-11182SO-SQBaton Rouge, La. (Catholic HS)88Ka'Morreun PimptonTE6-6242FR-HSFort Worth, Texas (North Crowley	72	Garrett Dellinger	OL	6-5	325	JR-2L	Clarkston, Mich. (Clarkston HS)
76 Christian Stamps OL 6-1 340 FR-HS Metairie, La. (Archbishop Rummel HS) 77 Marlon Martinez OL 6-5 330 SR-3L Fort Lauderdale, Fla. (St. Thomas Aquinas HS) 78 Mason Lunsford OL 6-7 300 JR-TR Knoxville, lowa (Our Lady of Good Counsel HS/Maryland) 79 DJ Chester OL 6-6 320 FR-HS Conyers, Ga. (Eagle's Landing Christian Academy) 80 Gregory Clayton Jr. WR 5-11 193 SR-1L Lutcher, La. (Lutcher HS/UTSA) 81 Bryce Langston DT 6-3 300 SO-SQ Ocala, Fla. (Vanguard HS) 81 RJ Willis WR 6-0 185 SO-SQ Riverside, Calif. (Centennial HS) 82 Khai Prean WR 6-0 202 FR-HS Belle Rose, La. (St. James HS) 83 Jackson McGohan TE 6-4 235 FR-HS Miamisburg, Ohio (Miamisburg HS) 84 Mac Markway TE 6-4 250 FR-HS St. Louis, Mo. (De Smet Jesuit HS) 85 Gabe Leonards TE 6-2 226 SO-SQ Crowley, La. (Notre Dame HS) 86 Mason Taylor TE 6-6 255 SO-1L Plantation, Fla. (St. Thomas Aquinas HS) 87 Noah Nash WR 5-11 182 SO-SQ Baton Rouge, La. (Catholic HS) 88 Ka'Morreun Pimpton TE 6-6 242 FR-HS Fort Worth, Texas (North Crowley HS) 89 Connor Gilbreath TE 6-5 272 SO-JC Redding, Calif. (University Prep HS/Butte College) 90 Jacobian Guillory DT 6-2 320 JR-2L Alexandria, La. (Alexandria Senior HS) 91 JC Kwasny DE 6-3 219 FR-HS Madison, Miss. (Madison-Ridgeland Academy) 93 Quency Wiggins DE 6-6 265 FR-RS Napoleonville, La. (Madison Prep Academy) 94 Paris Shand DE 6-5 280 JR-TR Toronto, Ontairo, Canada (The Loomis Chaffee School/Arizona) 95 Tygee Hill DT 6-3 308 JR-TR Watson, La. (Edna Karr HS) 96 Jalen Lee DT 6-3 308 JR-TR Watson, La. (Edna Karr HS)		Jack McDevitt	OL			FR-RS	Fort Lauderdale, Fla. (St. Thomas Aquinas HS)
77Marlon MartinezOL6-5330SR-3LFort Lauderdale, Fla. (St. Thomas Aquinas HS)78Mason LunsfordOL6-7300JR-TRKnoxville, lowa (Our Lady of Good Counsel HS/Maryland)79DJ ChesterOL6-6320FR-HSConyers, Ga. (Eagle's Landing Christian Academy)80Gregory Clayton Jr.WR5-11193SR-1LLutcher, La. (Lutcher HS/UTSA)81Bryce LangstonDT6-3300SO-SQOcala, Fla. (Vanguard HS)81RJ WillisWR6-0185SO-SQRiverside, Calif. (Centennial HS)82Khai PreanWR6-0202FR-HSBelle Rose, La. (St. James HS)83Jackson McGohanTE6-4235FR-HSMiamisburg, Ohio (Miamisburg HS)84Mac MarkwayTE6-4255FR-HSSt. Louis, Mo. (De Smet Jesuit HS)85Gabe LeonardsTE6-2226SO-SQCrowley, La. (Notre Dame HS)86Mason TaylorTE6-6255SO-1LPlantation, Fla. (St. Thomas Aquinas HS)87Noah NashWR5-11182SO-SQBaton Rouge, La. (Catholic HS)88Ka'Morreun PimptonTE6-6242FR-HSFort Worth, Texas (North Crowley HS)89Connor GilbreathTE6-5272SO-JCRedding, Calif. (University Prep HS/Butte College)90Jacobian GuilloryDT6-2320JR-ZLAlexandria, La. (Alexand	75	Braden Augustus	OL	6-2	298	FR-HS	Baton Rouge, La. (The Dunham School)
78Mason LunsfordOL6-7300JR-TRKnoxville, lowa (Our Lady of Good Counsel HS/Maryland)79DJ ChesterOL6-6320FR-HSConyers, Ga. (Eagle's Landing Christian Academy)80Gregory Clayton Jr.WR5-11193SR-1LLutcher, La. (Lutcher HS/UTSA)81Bryce LangstonDT6-3300SO-SQOcala, Fla. (Vanguard HS)81RJ WillisWR6-0185SO-SQRiverside, Calif. (Centennial HS)82Khai PreanWR6-0202FR-HSBelle Rose, La. (St. James HS)83Jackson McGohanTE6-4235FR-HSMiamisburg, Ohio (Miamisburg HS)84Mac MarkwayTE6-4250FR-HSSt. Louis, Mo. (De Smet Jesuit HS)85Gabe LeonardsTE6-2226SO-SQCrowley, La. (Notre Dame HS)86Mason TaylorTE6-6255SO-1LPlantation, Fla. (St. Thomas Aquinas HS)87Noah NashWR5-11182SO-SQBaton Rouge, La. (Catholic HS)88Ka'Morreun PimptonTE6-6242FR-HSFort Worth, Texas (North Crowley HS)89Connor GilbreathTE6-5272SO-JCRedding, Calif. (University Prep HS/Butte College)90Jacobian GuilloryDT6-2320JR-2LAlexandria, La. (Alexandria Senior HS)91JC KwasnyDE6-3219FR-HSMadison, Miss. (Madison-Ridgeland Aca	76	Christian Stamps	OL		340	FR-HS	Metairie, La. (Archbishop Rummel HS)
79DJ ChesterOL6-6320FR-HSConyers, Ga. (Eagle's Landing Christian Academy)80Gregory Clayton Jr.WR5-11193SR-1LLutcher, La. (Lutcher HS/UTSA)81Bryce LangstonDT6-3300SO-SQOcala, Fla. (Vanguard HS)81RJ WillisWR6-0185SO-SQRiverside, Calif. (Centennial HS)82Khai PreanWR6-0202FR-HSBelle Rose, La. (St. James HS)83Jackson McGohanTE6-4235FR-HSMiamisburg, Ohio (Miamisburg HS)84Mac MarkwayTE6-4250FR-HSSt. Louis, Mo. (De Smet Jesuit HS)85Gabe LeonardsTE6-2226SO-SQCrowley, La. (Notre Dame HS)86Mason TaylorTE6-6255SO-1LPlantation, Fla. (St. Thomas Aquinas HS)87Noah NashWR5-11182SO-SQBaton Rouge, La. (Catholic HS)88Ka'Morreun PimptonTE6-6242FR-HSFort Worth, Texas (North Crowley HS)89Connor GilbreathTE6-5272SO-JCRedding, Calif. (University Prep HS/Butte College)90Jacobian GuilloryDT6-2320JR-2LAlexandria, La. (Alexandria Senior HS)91JC KwasnyDE6-3219FR-HSMadison, Miss. (Madison-Ridgeland Academy)94Paris ShandDE6-5280JR-TRToronto, Ontario, Canada (The Loomis Chaffee School/	77	Marlon Martinez	OL	6-5	330	SR-3L	Fort Lauderdale, Fla. (St. Thomas Aquinas HS)
80Gregory Clayton Jr.WR5-11193SR-1LLutcher, La. (Lutcher HS/UTSA)81Bryce LangstonDT6-3300SO-SQOcala, Fla. (Vanguard HS)81RJ WillisWR6-0185SO-SQRiverside, Calif. (Centennial HS)82Khai PreanWR6-0202FR-HSBelle Rose, La. (St. James HS)83Jackson McGohanTE6-4235FR-HSMiamisburg, Ohio (Miamisburg HS)84Mac MarkwayTE6-4250FR-HSSt. Louis, Mo. (De Smet Jesuit HS)85Gabe LeonardsTE6-2226SO-SQCrowley, La. (Notre Dame HS)86Mason TaylorTE6-6255SO-1LPlantation, Fla. (St. Thomas Aquinas HS)87Noah NashWR5-11182SO-SQBaton Rouge, La. (Catholic HS)88Ka'Morreun PimptonTE6-6242FR-HSFort Worth, Texas (North Crowley HS)89Connor GilbreathTE6-5272SO-JCRedding, Calif. (University Prep HS/Butte College)90Jacobian GuilloryDT6-2320JR-2LAlexandria, La. (Alexandria Senior HS)91JC KwasnyDE6-3219FR-HSMadison, Miss. (Madison-Ridgeland Academy)93Quency WigginsDE6-6265FR-RSNapoleonville, La. (Madison-Prep Academy)94Paris ShandDE6-5280JR-TRToronto, Ontario, Canada (The Loomis Chaffee School/Ari	78	Mason Lunsford	OL			JR-TR	Knoxville, lowa (Our Lady of Good Counsel HS/Maryland)
81Bryce LangstonDT6-3300SO-SQOcala, Fla. (Vanguard HS)81RJ WillisWR6-0185SO-SQRiverside, Calif. (Centennial HS)82Khai PreanWR6-0202FR-HSBelle Rose, La. (St. James HS)83Jackson McGohanTE6-4235FR-HSMiamisburg, Ohio (Miamisburg HS)84Mac MarkwayTE6-4250FR-HSSt. Louis, Mo. (De Smet Jesuit HS)85Gabe LeonardsTE6-2226SO-SQCrowley, La. (Notre Dame HS)86Mason TaylorTE6-6255SO-ILPlantation, Fla. (St. Thomas Aquinas HS)87Noah NashWR5-11182SO-SQBaton Rouge, La. (Catholic HS)88Ka'Morreun PimptonTE6-6242FR-HSFort Worth, Texas (North Crowley HS)89Connor GilbreathTE6-5272SO-JCRedding, Calif. (University Prep HS/Butte College)90Jacobian GuilloryDT6-2320JR-2LAlexandria, La. (Alexandria Senior HS)91JC KwasnyDE6-3219FR-HSMadison, Miss. (Madison-Ridgeland Academy)93Quency WigginsDE6-6265FR-RSNapoleonville, La. (Madison Prep Academy)94Paris ShandDE6-5280JR-TRToronto, Ontario, Canada (The Loomis Chaffee School/Arizona)95Tygee HillDT6-3308JR-TRToronto, Ontario, Canada (The Loomi							
81RJ WillisWR6-0185SO-SQRiverside, Calif. (Centennial HS)82Khai PreanWR6-0202FR-HSBelle Rose, La. (St. James HS)83Jackson McGohanTE6-4235FR-HSMiamisburg, Ohio (Miamisburg HS)84Mac MarkwayTE6-4250FR-HSSt. Louis, Mo. (De Smet Jesuit HS)85Gabe LeonardsTE6-2226SO-SQCrowley, La. (Notre Dame HS)86Mason TaylorTE6-6255SO-ILPlantation, Fla. (St. Thomas Aquinas HS)87Noah NashWR5-11182SO-SQBaton Rouge, La. (Catholic HS)88Ka'Morreun PimptonTE6-6242FR-HSFort Worth, Texas (North Crowley HS)89Connor GilbreathTE6-5272SO-JCRedding, Calif. (University Prep HS/Butte College)90Jacobian GuilloryDT6-2320JR-2LAlexandria, La. (Alexandria Senior HS)91JC KwasnyDE6-3219FR-HSMadison, Miss. (Madison-Ridgeland Academy)93Quency WigginsDE6-6265FR-RSNapoleonville, La. (Madison Prep Academy)94Paris ShandDE6-5280JR-TRToronto, Ontario, Canada (The Loomis Chaffee School/Arizona)95Tygee HillDT6-3308JR-TRWatson, La. (Edna Karr HS)96Jalen LeeDT6-3308JR-TRWatson, La. (Live Oak HS/Florida)<			WR				Lutcher, La. (Lutcher HS/UTSA)
82Khai PreanWR6-0202FR-HSBelle Rose, La. (St. James HS)83Jackson McGohanTE6-4235FR-HSMiamisburg, Ohio (Miamisburg HS)84Mac MarkwayTE6-4250FR-HSSt. Louis, Mo. (De Smet Jesuit HS)85Gabe LeonardsTE6-2226SO-SQCrowley, La. (Notre Dame HS)86Mason TaylorTE6-6255SO-LPlantation, Fla. (St. Thomas Aquinas HS)87Noah NashWR5-11182SO-SQBaton Rouge, La. (Catholic HS)88Ka'Morreun PimptonTE6-6242FR-HSFort Worth, Texas (North Crowley HS)89Connor GilbreathTE6-5272SO-JCRedding, Calif. (University Prep HS/Butte College)90Jacobian GuilloryDT6-2320JR-2LAlexandria, La. (Alexandria Senior HS)91JC KwasnyDE6-3219FR-HSMadison, Miss. (Madison-Ridgeland Academy)93Quency WigginsDE6-6265FR-RSNapoleonville, La. (Madison Prep Academy)94Paris ShandDE6-6280JR-TRToronto, Ontale, Canada (The Loomis Chaffee School/Arizona)95Tygee HillDT6-3288FR-RSNew Orleans, La. (Edna Karr HS)96Jalen LeeDT6-3308JR-TRWatson, La. (Live Oak HS/Florida)97Dylan CarpenterJACK 6-4248FR-HSSt. Amant, La. (St. Amant, HS)<		, ,	DT		300		Ocala, Fla. (Vanguard HS)
83Jackson McGohanTE6-4235FR-HSMiamisburg, Ohio (Miamisburg HS)84Mac MarkwayTE6-4250FR-HSSt. Louis, Mo. (De Smet Jesuit HS)85Gabe LeonardsTE6-2226SO-SQCrowley, La. (Notre Dame HS)86Mason TaylorTE6-6255SO-ILPlantation, Fla. (St. Thomas Aquinas HS)87Noah NashWR5-11182SO-SQBaton Rouge, La. (Catholic HS)88Ka'Morreun PimptonTE6-6242FR-HSFort Worth, Texas (North Crowley HS)89Connor GilbreathTE6-5272SO-JCRedding, Calif. (University Prep HS/Butte College)90Jacobian GuilloryDT6-2320JR-2LAlexandria, La. (Alexandria Senior HS)91JC KwasnyDE6-3219FR-HSMadison, Miss. (Madison-Ridgeland Academy)93Quency WigginsDE6-6265FR-RSNapoleonville, La. (Madison Prep Academy)94Paris ShandDE6-5280JR-TRToronto, Ontario, Canada (The Loomis Chaffee School/Arizona)95Tygee HillDT6-3288FR-RSNew Orleans, La. (Edna Karr HS)96Jalen LeeDT6-3308JR-TRWatson, La. (Live Oak HS/Florida)97Dylan CarpenterJACK 6-4248FR-HSSt. Amant, La. (St. Amant, HS)		RJ Willis	WR	6-0			Riverside, Calif. (Centennial HS)
84Mac MarkwayTE6-4250FR-HSSt. Louis, Mo. (De Smet Jesuit HS)85Gabe LeonardsTE6-2226SO-SQCrowley, La. (Notre Dame HS)86Mason TaylorTE6-6255SO-ILPlantation, Fla. (St. Thomas Aquinas HS)87Noah NashWR5-11182SO-SQBaton Rouge, La. (Catholic HS)88Ka'Morreun PimptonTE6-6242FR-HSFort Worth, Texas (North Crowley HS)89Connor GilbreathTE6-5272SO-JCRedding, Calif. (University Prep HS/Butte College)90Jacobian GuilloryDT6-2320JR-2LAlexandria, La. (Alexandria Senior HS)91JC KwasnyDE6-3219FR-HSMadison, Miss. (Madison-Ridgeland Academy)93Quency WigginsDE6-6265FR-RSNapoleonville, La. (Madison Prep Academy)94Paris ShandDE6-5280JR-TRToronto, Ontario, Canada (The Loomis Chaffee School/Arizona)95Tygee HillDT6-3288FR-RSNew Orleans, La. (Edna Karr HS)96Jalen LeeDT6-3308JR-TRWatson, La. (Live Oak HS/Florida)97Dylan CarpenterJACK 6-4248FR-HSSt. Amant, La. (St. Amant, HS)			WR				
85Gabe LeonardsTE6-2226SO-SQCrowley, La. (Notre Dame HS)86Mason TaylorTE6-6255SO-ILPlantation, Fla. (St. Thomas Aquinas HS)87Noah NashWR5-11182SO-SQBaton Rouge, La. (Catholic HS)88Ka'Morreun PimptonTE6-6242FR-HSFort Worth, Texas (North Crowley HS)89Connor GilbreathTE6-5272SO-JCRedding, Calif. (University Prep HS/Butte College)90Jacobian GuilloryDT6-2320JR-2LAlexandria, La. (Alexandria Senior HS)91JC KwasnyDE6-3219FR-HSMadison, Miss. (Madison-Ridgeland Academy)93Quency WigginsDE6-6265FR-RSNapoleonville, La. (Madison Prep Academy)94Paris ShandDE6-5280JR-TRToronto, Ontario, Canada (The Loomis Chaffee School/Arizona)95Tygee HillDT6-3288FR-RSNew Orleans, La. (Edna Karr HS)96Jalen LeeDT6-3308JR-TRWatson, La. (Live Oak HS/Florida)97Dylan CarpenterJACK 6-4248FR-HSSt. Amant, La. (St. Amant HS)	83	Jackson McGohan		6-4			Miamisburg, Ohio (Miamisburg HS)
86Mason TaylorTE6-6255SO-ILPlantation, Fla. (St. Thomas Aquinas HS)87Noah NashWR5-11182SO-SQBaton Rouge, La. (Catholic HS)88Ka'Morreun PimptonTE6-6242FR-HSFort Worth, Texas (North Crowley HS)89Connor GilbreathTE6-5272SO-JCRedding, Calif. (University Prep HS/Butte College)90Jacobian GuilloryDT6-2320JR-2LAlexandria, La. (Alexandria Senior HS)91JC KwasnyDE6-3219FR-HSMadison, Miss. (Madison-Ridgeland Academy)93Quency WigginsDE6-6265FR-RSNapoleonville, La. (Madison Prep Academy)94Paris ShandDE6-5280JR-TRToronto, Ontario, Canada (The Loomis Chaffee School/Arizona)95Tygee HillDT6-3288FR-RSNew Orleans, La. (Edna Karr HS)96Jalen LeeDT6-3308JR-TRWatson, La. (Live Oak HS/Florida)97Dylan CarpenterJACK 6-4248FR-HSSt. Amant, La. (St. Amant HS)	84	Mac Markway	TE	6-4			St. Louis, Mo. (De Smet Jesuit HS)
87Noah NashWR5-11182SO-SQBaton Rouge, La. (Catholic HS)88Ka'Morreun PimptonTE6-6242FR-HSFort Worth, Texas (North Crowley HS)89Connor GilbreathTE6-5272SO-JCRedding, Calif. (University Prep HS/Butte College)90Jacobian GuilloryDT6-2320JR-2LAlexandria, La. (Alexandria Senior HS)91JC KwasnyDE6-3219FR-HSMadison, Miss. (Madison-Ridgeland Academy)93Quency WigginsDE6-6265FR-RSNapoleo, Ontario, Canada (The Loomis Chaffee School/Arizona)94Paris ShandDE6-5280JR-TRToronto, Ontario, Canada (The Loomis Chaffee School/Arizona)95Tygee HillDT6-3288FR-RSNew Orleans, La. (Edna Karr HS)96Jalen LeeDT6-3308JR-TRWatson, La. (Live Oak HS/Florida)97Dylan CarpenterJACK 6-4248FR-HSSt. Amant, La. (St. Amant HS)	85	Gabe Leonards	TE				
88Ka'Morreun PimptonTE6-6242FR-HSFort Worth, Texas (North Crowley HS)89Connor GilbreathTE6-5272SO-JCRedding, Calif. (University Prep HS/Butte College)90Jacobian GuilloryDT6-2320JR-2LAlexandria, La. (Alexandria Senior HS)91JC KwasnyDE6-3219FR-HSMadison, Miss. (Madison-Ridgeland Academy)93Quency WigginsDE6-6265FR-RSNapoleonville, La. (Madison Prep Academy)94Paris ShandDE6-5280JR-TRToronto, Ontario, Canada (The Loomis Chaffee School/Arizona)95Tygee HillDT6-3288FR-RSNew Orleans, La. (Edna Karr HS)96Jalen LeeDT6-3308JR-TRWatson, La. (Live Oak HS/Florida)97Dylan CarpenterJACK 6-4248FR-HSSt. Amant, La. (St. Amant HS)	86	Mason Taylor	TE	6-6			
89 Connor Gilbreath TE 6-5 272 SO-JC Redding, Calif. (University Prep HS/Butte College) 90 Jacobian Guillory DT 6-2 320 JR-2L Alexandria, La. (Alexandria Senior HS) 91 JC Kwasny DE 6-3 219 FR-HS Madison, Miss. (Madison-Ridgeland Academy) 93 Quency Wiggins DE 6-6 265 FR-RS Napoleonville, La. (Madison Prep Academy) 94 Paris Shand DE 6-5 280 JR-TR Toronto, Ontario, Canada (The Loomis Chaffee School/Arizona) 95 Tygee Hill DT 6-3 288 FR-RS New Orleans, La. (Edna Karr HS) 96 Jalen Lee DT 6-3 308 JR-TR Watson, La. (Live Oak HS/Florida) 97 Dylan Carpenter JACK 6-4 248 FR-HS St. Amant, La. (St. Amant HS)	87	Noah Nash	WR	5-11	182	SO-SQ	Baton Rouge, La. (Catholic HS)
90 Jacobian Guillory DT 6-2 320 JR-2L Alexandria, La. (Alexandria Senior HS) 91 JC Kwasny DE 6-3 219 FR-HS Madison, Miss. (Madison-Ridgeland Academy) 93 Quency Wiggins DE 6-6 265 FR-RS Napoleonville, La. (Madison Prep Academy) 94 Paris Shand DE 6-5 280 JR-TR Toronto, Ontario, Canada (The Loomis Chaffee School/Arizona) 95 Tygee Hill DT 6-3 288 FR-RS New Orleans, La. (Edna Karr HS) 96 Jalen Lee DT 6-3 308 JR-TR Watson, La. (Live Oak HS/Florida) 97 Dylan Carpenter JACK 6-4 248 FR-HS St. Amant, La. (St. Amant HS)	88	Ka'Morreun Pimpton	TE			FR-HS	Fort Worth, Texas (North Crowley HS)
91 JC Kwasny DE 6-3 219 FR-HS Madison, Miss. (Madison-Ridgeland Academy) 93 Quency Wiggins DE 6-6 265 FR-RS Napoleonville, La. (Madison Prep Academy) 94 Paris Shand DE 6-5 280 JR-TR Toronto, Ontario, Canada (The Loomis Chaffee School/Arizona) 95 Tygee Hill DT 6-3 288 FR-RS New Orleans, La. (Edna Karr HS) 96 Jalen Lee DT 6-3 308 JR-TR Watson, La. (Live Oak HS/Florida) 97 Dylan Carpenter JACK 6-4 248 FR-HS St. Amant, La. (St. Amant HS)	89	Connor Gilbreath	TE		272	SO-JC	Redding, Calif. (University Prep HS/Butte College)
93 Quency Wiggins DE 6-6 265 FR-RS Napoleonville, La. (Madison Prep Academy) 94 Paris Shand DE 6-5 280 JR-TR Toronto, Ontario, Canada (The Loomis Chaffee School/Arizona) 95 Tygee Hill DT 6-3 288 FR-RS New Orleans, La. (Edna Karr HS) 96 Jalen Lee DT 6-3 308 JR-TR Watson, La. (Live Oak HS/Florida) 97 Dylan Carpenter JACK 6-4 248 FR-HS St. Amant, La. (St. Amant HS)	90	Jacobian Guillory	DT				Alexandria, La. (Alexandria Senior HS)
94 Paris Shand DE 6-5 280 JR-TR Toronto, Ontario, Canada (The Loomis Chaffee School/Arizona) 95 Tygee Hill DT 6-3 288 FR-RS New Orleans, La. (Edna Karr HS) 96 Jalen Lee DT 6-3 308 JR-TR Watson, La. (Live Oak HS/Florida) 97 Dylan Carpenter JACK 6-4 248 FR-HS St. Amant, La. (St. Amant HS)	91	JC Kwasny	DE	6-3	219	FR-HS	Madison, Miss. (Madison-Ridgeland Academy)
95         Tygee Hill         DT         6-3         288         FR-RS         New Orleans, La. (Edna Karr HS)           96         Jalen Lee         DT         6-3         308         JR-TR         Watson, La. (Live Oak HS/Florida)           97         Dylan Carpenter         JACK 6-4         248         FR-HS         St. Amant, La. (St. Amant HS)	93	Quency Wiggins				FR-RS	Napoleonville, La. (Madison Prep Academy)
96         Jalen Lee         DT         6-3         308         JR-TR         Watson, La. (Live Oak HS/Florida)           97         Dylan Carpenter         JACK 6-4         248         FR-HS         St. Amant, La. (St. Amant HS)	94	Paris Shand	DE				
97 Dylan Carpenter JACK 6-4 248 FR-HS St. Amant, La. (St. Amant HS)	95	Tygee Hill	DT		288	FR-RS	New Orleans, La. (Edna Karr HS)
	96	Jalen Lee	DT	6-3	308	JR-TR	Watson, La. (Live Oak HS/Florida)
00 B . III D							
	98	Preston Hickey	DT	6-1	300	FR-TR	Mandeville, La. (St. Paul's HS/Oklahoma State)
99 Jordan Jefferson DT 6-4 317 SR-TR Navarre, Fla. (Navarre HS/West Virginia)	99	Jordan Jefferson	DT	6-4	317	SR-TR	Navarre, Fla. (Navarre HS/West Virginia)

### **Alphabetical Roster**

NO.	NAME	POS.
<b>6</b> 5	Paul Mubenga	OL
8	Malik Nabers	WR
87	Noah Nash	WR
33	Javen Nicholas	WR
13	Garrett Nussmeier	QB
15	Matt O'Dowd	QB
2	Ovie Oghoufo	JACK
12	Kyle Parker	WR
30	Greg Penn III	LB
4	Harold Perkins Jr.	LB
45	GiVanni Peterson	TE
88	Ka'Morreun Pimpton	TE
82	Khai Prean	WR
34	Damian Ramos	PK
52	Kobe Roberts	OL PK
34	Ryan Robinson Jr.	CB
44 15	Slade Roy	SNP S
	Sage Ryan	
14	Andre' Sam	S
6	Shelton Sampson Jr.	WR
94	Paris Shand	DE
39	Tyson Short	S
0	Maason Smith	DT
1	Omar Speights	LB
41	Welton Spottsville	S
26	Ashton Stamps	CB
76	Christian Stamps	OL
13	Bradyn Swinson	JACK
86	Mason Taylor	TE
11	Brian Thomas Jr.	WR
38	Peyton Todd	P
25	Javien Toviano	S
69	Charles Turner III	С
33	West Weeks	LB
40	Whit Weeks	LB
5	Laterrance Welch	CB
68	Fitzgerald West Jr.	DT
93	Quency Wiggins	DE
27	Josh Williams	RB
81	RJ Willis	WR
16	Quad Wilson	S
18	Mekhi Wingo	DT
17	Da'Shawn Womack	DE
48	Sloan Wright	LB
21	Ryan Yaites	S

#### **Pronunciation Guide**

	onunciation G	AIGE	
NO.	NAME	PRONUNCIATION	
44	Christian Braithwaite	brath-wait	
72	Garrett Dellinger	dell-in-ger	
31	Nathan Dibert	die-bert	
31	Everett Garard	guh-rard	
90	Jacobian Guillory	Juh-cō-bē-an	
95	Tygee Hill	tie-gee	
24	Landon Ibieta	eye-bee-et-uh	
55	Jake Ibieta	eye-bee-et-uh	
35	Sai'vion Jones	say-vee-ahn	
2	Kyren Lacy	kie-ren	
14	Matthew Langlois	lan-wah	
55	Kimo Makane'ole	key-moe mack-uh-nay-oh-lay	
52	Princeton Malbrue	mahl-brew	

NAME	PRONUNCIATION
Paul Mubenga	moo-bing-uh
Malik Nabers	muh-leek nay-bers
Garrett Nussmeier	nuss-my-er
Ovie Oghoufo	OH-vee uh-GO-fu
Ka'Morreun Pimpton	kuh-more-ee-un
Khai Prean	kie preen
Damian Ramos	RAH-mōs
Maason Smith	may-sun
Omar Speights	spates
Bradyn Swinson	bray-din
Mekhi Wingo	muh-kye
Da'Shawn Womack	duh-shawn
	Paul Mubenga Malik Nabers Garrett Nussmeier Ovie Oghoufo Ka'Morreun Pimpton Khai Prean Damian Ramos Maason Smith Omar Speights Bradyn Swinson Mekhi Wingo



Tyree Adams 6-6 · 282 · Fr. · HS Marrero, La. (St. Augustine)

#### HIGH SCHOOL

A four-star offensive lineman from St. Augustine High School in New Orleans ... Ranked No. 14 at his position nationally and as Louisiana's No. 11 overall prospect in the On3 composite ... Listed at No. 7 nationally his position and No. 7 in the state by Rivals.com ... Position coach at St. Augustine was former LSU center Elliott Porter ... First team all-district 9-5A as a senior in 2022 ... Graduate of same high school that produced LSU greats Leonard Fournette and Tyrann Mathieu along with current Tiger coaches Cortez Hankton, Frank Wilson and Carter Sheridan.



**Zy Alexander** 

Cornerback 6-2 · 188 · Jr.-Trf. Loreauville, La. (Loreauville HS/Southeastern Louisiana)

- · 2022 First Team All-Southland Conference
- · 2021 Second Team FCS All-America (Stats Perform)
- · 2021 Third Team FCS All-America (AP)
- · 2021 First Team All-Southland Conference
- · 2021 First Team All-Louisiana

Transfer from Southeastern Louisiana where he was a 3-year starter for the Lions ... Helped the Lions to back-to-back appearances in the FCS Playoffs in 2021 and 2022 ... Lions went 9-4 in both 2021 and 2022, falling in the second round of the FCS Playoffs each year ... Twice named first team All-Southland Conference ... Earned All-America honors in 2021 ... Appeared in 31 games at Southeastern, registering 97 tackles, 12 pass breakups and 9 interceptions ... Enrolled at LSU during the spring and took part in spring practice ... Majoring in sport administration.

#### **JUNIOR SEASON (2023)**

LSU's leading tackler at Missouri with seven total stops ... Posted two tackles and two PBUs at Ole Miss ... Recorded five tackles, one interception and one PBU vs. Arkansas ... Logged three tackles at Mississippi State in starting corner role ... Started at cornerback vs. Grambling, recording a team-best six tackles with two PBUs ... Recorded his first careeer start in the season opener against Florida State and finished with seven tackles.

#### **ZY ALEXANDERS' CAREER HIGHS**

Tackles: 9 at Southern Illinois, 2020 (at Southeastern) Interceptions: 1, 10x (Last: vs. Arkansas, 2023) (at LSU)
Passes Defended: 2, three times (Last: at Ole Miss, 2023) (at LSU)

#### **ZY ALEXANDERS' CAREER STATS**

YEAR	G	UT	ΑT	TT	TFL	Sacks	PBU	QBH	INT	FF	FR
2020 (SLU)	6	22	9	31	0	0	1	0	0	1	0
2021 (SLU)	13	32	7	39	0	0	7	0	6-43	1	0
2022 (SLU)	12	20	7	27	0	0	4	0	3-95	0	0
2023 (LSU)	6	20	10	30	0	0	5	0	1-0	0	0
Totals	37	94	33	127	0	0	17	0	10-138	2	0



Jordan Allen Defensive Back 5-11 · 195 · Fr./RS Lafayette, La. (Lafayette Christian Academy)

Talented defensive back who was part of Brian Kelly's first signing class at LSU ... Redshirted as a true freshman in 2022 after appearing in 4 games ... Can play a variety of positions on the field, but should be a contributor in the secondary for the Tigers in 2023  $\dots$  Majoring in sport administration.

#### TRUE FRESHMAN SEASON (2022)

Appeared in 4 games, seeing action in both the secondary and special teams ... Played against Southern, Mississippi State, New Mexico, and Purdue in the Citrus Bowl ... Recorded 2 tackles - 1 vs.

Standout defensive back at Lafayette Christian Academy ... Ranked as a three-star cornerback by ESPN, Rivals and 247Sports ... Helped LCA to a 10-1 record and a Division III state championship in 2020 where the Knights defeated St. Charles, 12-7 ... Team advanced to Division III state title game in 2021 ...

Ranked No. 20 overall prospect from the state of Louisiana by 247Sports ... Coached by former LSU standout linebacker Trey Faulk

#### JORDAN ALLEN'S CAREER HIGHS

Tackles: 1, 2x (Last: vs. Purdue, 2023 Citrus Bowl; First: vs. Southern) Tackles for Loss: 0 Sacks: 0 Interceptions: 0

#### **JORDAN ALLEN'S CAREER DEFENSIVE STATS**

YEAR	G-GS	UT	ΑT	TT	TFL	Sacks	PBU	QBH	INT	FF	FR
2022	4-0	2	0	2	0-0	0-0	0	0	0	0	0
Totals	4-0	2	0	2	0-0	0-0	0	0	0	0	0



# **Aaron Anderson** Wide Receiver/Return Specialist 5-8 · 180 · Fr.-Trf. New Orleans, La. (Edna Karr HS/Alabama)

One of the nation's top prep wide receivers for the Class of 2022 ... Native of New Orleans and prepped at Edna Karr High School ... Spent one season at Alabama and redshirted after appearing in one game for the Crimson Tide in 2022 ... Officially transferred to LSU in December of 2022 ... Took part in spring practice ... Tremendous speed and change-of-direction ability ... Will help LSU in the return game ... Majoring in sport administration.

#### SOPHOMORE SEASON (2023)

Logged two catches for 14 yards vs. Arkansas ... Started at wide receiver at Mississippi State and caught one pass for -1 yard ... Caught four passes for 13 yards in Week 2 vs. Grambling ... Started in the season opener against Florida State at receiver and kick returner; recorded the first reception of his collegiate career for 7 vards and added 3 kick returns for 39 vards.

#### **AARON ANDERSON'S CAREER STATS**

YEAR	G-GS	REC.	YDS.	TD	LG
2022 (Alabama)	1-0	0	0	0	0
2023 (LSU)	5-2	8	33	0	14
Total	6-2	8	33	0	14



**Bo Bordelon** Offensive I ine 6-6 · 295 · Fr./RS Raceland, La. (Newman High School)

#### · 2022 First-Year SEC Academic Honor Roll

Talented offensive lineman who is a second-generation Tiger ... Following in the footsteps of his dad Ben Bordelon, who was a standout offensive lineman for the Tigers in the 1990s ... Versatile player who can lineup at any position on the offensive line ... He called signing with LSU as a "dream come true" ... Redshirted as a true freshman in 2022 after appearing in 3 games ... Played a total of 15 snaps as a true freshman ... Took part in LSU's Study Abroad program in May of 2023 when he joined 10 of his teammates on a 10-day trip to Senegal ... Named to the First-Year SEC Academic Honor Roll ... Majoring in management.

#### **REDSHIRT FRESHMAN SEASON (2023)**

Played as a back-up tackle in Week 2 vs. Grambling

#### **TRUE FRESHMAN SEASON (2022)**

Redshirted as a true freshman ... Appeared in 3 games - Southern, New Mexico and Purdue in the Citrus Bowl ... Logged a total of 15 snaps ... Played season-high 8 snaps vs. Southern in his LSU debut ... Played 3 offensive snaps vs. New Mexico and 4 vs. Purdue.

One of the top offensive linemen in the state of Louisiana for the Class of 2022 ... Played final two seasons at Newman in New Orleans after transferring from E.D. White ... Helped Newman to back-to-back appearances in the Louisiana Division III state semifinals in 2020 and 2021 ... Team posted a 9-1 mark in 2020 ... Rated a four-star prospect by ESPN and Rivals and three-stars by 247sports... No. 27 prospect state-wide and No. 45 in the nation by 247sports... Named to the 2022 Under Armour All-America game roster... Father, Ben Bordelon, was an All-SEC lineman for the Tigers in the 1990s and played professionally for the San Diego Chargers.



Tre Bradford 6-0 · 190 · So./1L **Dallas, Texas (Lancaster High School)** 

Returned the LSU football team in the summer of 2023 after a two-year absence ... Originally signed with the Tigers as part of the class of 2020 ... He played in 5 games in 2020 and then saw action in 1 contest in 2021 before withdrawing from school following the season ... Spent the summer of 2022 on the roster at Oklahoma before returning to school at LSU.

#### **SOPHOMORE SEASON (2023)**

Opened season as the starter at running back against Florida State ... Hauled in a 55-yard pass from Jayden Daniels on a wheel route on LSU's first play from scrimmage against Florida State ... Rushed 4 times for 1 yard vs. the Seminoles ... Scored first rushing TD of LSU career late in first quarter against Seminoles on a 1-yard run, tying the game at 7-7.

#### **Tre Bradford's Career Highs**

Rushing attempts: 9 vs. Ole Miss, 2020 Rushing yards: 53 vs. Ole Miss, 2020 Rushing TDs: 1 vs. Florida State, 2023 Long rush: 12 vs. Ole Miss, 2023

Receptions: 1, 2x (Last: vs. Florida State, 2023; First: at Florida, 2020)

Receiving Yards: 55 vs. Florida State, 2023 Receiving TDs: 1 at Florida, 2020 Long reception: 55 vs. Florida State, 2023

#### TRE BRADFORD'S CAREER RUSHING STATISTICS

YEAR	G-GS	No.	Yards	TD	Lo
2020	5-1	10	58	0	12
2021	1-0	2	11	0	6
2022		DI	NP –		
2023	1-1	4	1	0	4
Totals	7-2	16	70	n	12

#### TRE BRADFORD'S CAREER RECEIVING STATISTICS

Year	No.	Yards	TD	Lon
2020	3	13	1	12
2021	0	0	0	0
2022		DNP -		
2023	1	55	0	55
TOTAL	4	68	1	55



Jay Bramblett 6-2 · 202 · Sr./1L Tuscaloosa, Ala. (Hillcrest High School/ Notre Dame)

- · 2023 Second Team CSC Academic All-America
- · 2023 Hampshire Honor Society (National Football Foundation)

One of the nation's top punters entering the 2023 seasons  $\dots$  Will play his fifth season of college football in 2023 ... Transferred to LSU from Notre Dame for the 2022 season after serving as the punter for the Irish for 3 years ... Entered final season of college football with a 42.2 career average on 213 punts ... 67 of his punts were downed inside the 20-yard line, including 18 last year at LSU ... His 44.51 average last year with the Tigers ranks No. 7 on LSU's single-season Top 10 list ... Earned second team Academic All-America honors in 2022 ... Also serves as LSU's holder on placekicks ... At Notre Dame, averaged 41.6 yards on 164 punts in his 3 seasons with the Irish ... Native of Tuscaloosa, Alabama ... Punted and played quarterback at Hillcrest High School ... Received his undergraduate degree from Notre Dame and is pursuing a Master's degree at LSU in leadership and human resource development ... Has 44 career punts of 50 yards or longer with a long of 72 yards against Wisconsin in 2021

#### FIFTH-YEAR SENIOR SEASON (2023 at LSU)

Punted three times for a 43.7 yard average at Missouri, including a 57-yarder and two kicks inside the 20-yard line ... Logged three punts for a 43.3 yard average at Ole Miss, with one punt downed inside the 20-yard line ... Punted twice for a 38.0 yard average vs. Arkansas ... Recorded two punts for a 38.5 yard average at Mississippi State ... Punted three times in the season opener against Florida State with two being downed inside the 20, including one on the 1-yard line ... Averaged 45.0 yards with a long kick of 65 vards.

#### JAY BRAMBLETT'S CAREER HIGHS

Punts: 10 at Michigan, 2019 (at Notre Dame) Punting Yards: 423 at Michigan, 2019 (at Notre Dame) Average: 54.0 vs. Tennessee, 2022 (at LSU) Longest Punt: 72 vs. Wisconsin, 2021 (at Notre Dame) Punts Inside 20: 4, 3x (Last: at Auburn, 2022) (at LSU)

JAY BRAMBLETT'S CAREER PUNTING STATISTICS											
Year	G	No.	Yds.	Avg.	LG	TB	FC	120			
2019 (Notre Dame)	13	63	2,485	39.4	61	2	24	18			
2020 (Notro Damo)	12	13	1830	12 B	50	1	15	12			

College Totals	57	226	9,556	42.3	72	11	81	72	45
LSU Totals	19	62	2,730	44.0	66	5	20	23	17
Notre Dame Totals	38	164	6,826	41.6	72	6	61	49	28
2023	5	13	549	42.2	65	1	3	5	2
2022 (LSU)	14	49	2,181	44.5	66	4	17	18	15
2021 (Notre Dame)	13	58	2,502	43.1	72	3	22	19	13
2020 (Notre Dame)	12	43	1,839	42.8	59	1	15	12	10



**Christian Brathwaite** 6-1 · 213 · Fr. · HS Cypress, Texas (Cypress Ranch)

50+

#### TRUE FRESHMAN SEASON (2023)

Made collegiate debut at Missouri in Week 6 and recorded one tackle.

#### **HIGH SCHOOL**

Versatile linebacker from Cypress Banch High School Bated with 4-stars from ESPN com and 247Sports ... Ranked as the No. 10 player at his position nationally by ESPN.com and No. 20 by Rivals. com ... Logged 104 tackles, 12 tackles for loss and 9 sacks as a senior in 2022 ... Blocked a kick on special teams to go along with an interception and a pair of forced fumbles ... Junior season was slowed due to injuries ... Had 38 tackles and 2 tackles for loss as a sophomore in 2020.



Greg Brooks Jr.
Defensive Back 5-10 · 187 · Sr./1L Harvey, La. (West Jefferson High School/Arkansas)

All-around outstanding player in the secondary who made an immediate impact in his first year at LSU in 2022 ... Has the ability to make plays all over the field ... Equally as effective defending the pass or the run ... Transferred to LSU after starting for three years in the defensive backfield at Arkansas from 2019-21 ... Native of Harvey, La., and prepped at West Jefferson High School ... Started 13 of 14 games in his first year with the Tigers and entered his final season of college ball with 48 appearances and 44 starts ... Started 31 of the games he appeared in at Arkansas ... Prior to LSU, racked up 112 tackles, 5.5tackles for loss, broke up 12 passes and hauled in 4 interceptions ... Helped turn around an Arkansas program that didn't win a conference game in 2019 to winning nine games, including a victory over Penn State in the Outback Bowl in 2021 ... Entered 2023 with career totals of 178 tackles, 8.5 tackles for loss, 15 pass breakups and 6 interceptions  $\dots$  Majoring in sport administration.

#### **SENIOR SEASON (2023)**

Posted four tackles in Week 2 vs. Grambling .. Started in the season opener against Florida State; recorded four tackles and broke up two passes.

#### **HIGH SCHOOL**

Four-star prospect by Rivals and ESPN at West Jefferson High School ... Rated as the No. 35 cornerback in the nation and 18th overall in the state of Louisiana by ESPN ... Four-year varsity letterwinner at West Jefferson High School in Harvey, Louisiana ... Racked up 55 tackles and five interceptions as a junior in 2017 for the Buccaneers ... Father Greg Brooks Sr. played collegiate football as a defensive back for one year at Michigan and three seasons at Southern Miss before being drafted in the sixth round of the 2004 NFL Draft by the Cincinnati Bengals.

#### **GREG BROOKS JR. CAREER HIGHS**

Tackles: 10 vs. Tennessee, 2022 (at LSU) Tackles for loss: 1.5 vs. Ole Miss, 2020 (at Arkansas) Sacks: 1 vs. New Mexico, 2022 (at LSU) Interceptions: 1, 6x (Last: 1 vs. Purdue, 2023 Citrus Bowl) (at LSU)

#### CDEC ROOMS ID CADEED STATISTICS

GREG BROOKS	GREG BROOKS JR. CAREER STATISTICS												
YEAR	G-GS	UT	ΑT	TT	TFL	Sacks	PBU	QBH	INT	FF	FR		
2019 (Arkansas)	12-12	13	12	25	0	0	4	0	1	0	0		
2020 (Arkansas)	9-8	22	17	39	3	0	3	0	2	0	0		
2021 (Arkansas)	13-11	23	25	48	2.5	0	5	0	1	0	0		
2022 (LSU)	14-13	34	32	66	3.0-11	1-3	3	0	2-30	1	0		
2023 (LSU)	2-1	1	7	8	0.5-1	0	2	1	0	0	0		
Arkansas Totals	34-31	58	54	112	5.5	0	12	0	4	0	0		
LSU Totals	16-14	35	39	74	3.5-12	1-3	5	1	2-30	1	0		
College Totals	50-45	93	93	186	9.0	1	17	1	6	1	0		



Jalen Brown
Wide Receiver
6-1 · 173 · Fr. · HS
Miami, Fla. (Gulliver Prep)

Graduated early from high school and enrolled at LSU in January ... Took part in spring practice ... Majoring in sport administration.

#### HIGH SCHOOL

One of the nation's top receiver prospects for the Class of 2023 ... A consensus 4-star receiver who is ranked as high as No. 11 nationally at his position by ESPN.com ... In On3 composite rankings, rated No. 62 overall nationally and the No. 15 wide receiver ... In 6 games in 2022, caught 22 passes for 401 yards and 3 TDs ... Hauled in 111 passes during his prep career for 2,396 yards and 25 TDs ... Named to MaxPreps Junior All-American second-team offense... Also was a Miami Herald All-Dade 5A-IND selection... Team went 11-2 and made Florida's 4A State playoffs in 2021 after advancing to the semifinals in 2020 ... Also runs track... Regional champion in the 100-meter dash as a sophomore... A state qualifier in the 200-meter dash who has been clocked at 20,98.



Major Burns
Safety
6-2 · 190 · Jr. · 2L

Baton Rouge, La. (Madison Prep/University of Georgia)

Veteran team leader who is in his third season with the Tigers ... Played true freshman season at Georgia in 2020 ... Very vocal player who plays with tremendous confidence ... Makes others around him better with his play and leadership ... Flies to the football and is a ball hawk in the secondary ... Tenacious hitter ... Missed time due to injuries in both 2021 and 2022 ... Started first 5 games of the 2021 season before suffering a foot injury that sidelined him for remainder of year ... Started first 3 games in 2022 before an injury sidelined him for 5 games ... entering the 2023 season, he had appeared in 20 games (14 at LSU, 6 at Georgia) with 10 starts, all coming at LSU ... entering 2023, he had posted 68 career tackles, 3.5 tackles for loss and an interception ... Majoring in sport administration.

#### **JUNIOR SEASON (2023)**

Sealed win at Missouri with a 17-yard interception return for a TD with 34 seconds remaining in the game; also recorded four tackles in the contest ... Recorded 11 tackles and one PBU at Ole Miss ... Logged a career-high 12 tackles vs. Arkansas ... Posted two tackles, including 1.0 sack for -3 yards, at Mississippi State ... Recorded five tackles in Week 2 vs. Grambling ... Started in the seaosn opener against Florida State and recorded a team-high eight tackles.

#### **MAJOR BURNS' CAREER HIGHS**

Tackles: 12 vs. Arkansas, 2023 Tackles for loss: 2 vs. Florida State, 2022 Sacks: 1.0 at Mississippi State, 2023

Interceptions: 1, 2x - at Missouri, 2023; vs. Central Michigan, 2021

#### **MAJOR BURNS' CAREER STATISTICS**

YEAR	G-GS	UT	ΑT	TT	TFL	Sacks	PBU	QBH	INT	FF	FR
2020 (Georgia)	6-0	3	2	5	0-0	0-0	0	0	0	0	0
2021 (LSU)	5-5	16	9	25	0-0	0-0	2	0	1-18	0	0
2022 (LSU)	9-5	22	16	38	3.5-6	0-0	3	1	0	0	0
2023 (LSU)	6-6	17	25	42	1.0-3	1.0-3	1	1	1-17	0	0
Georgia Totals	6-0	3	2	5	0-0	0-0	0	0	0	0	0
LSU Totals	20-16	55	50	105	4.5-9	1.0-3	6	2	2-35	0	0
Colleges Totals	26-16	58	52	110	4.5-9	1.0-3	6	2	2-35	0	0



Noah Cain
Running Back
5-10 · 220 · Sr./1L
Baton Rouge, La. (IMG Academy/Penn State)

- Penn State graduate (Communications May, 2022)
- · 2021 Academic All-Big Ten
- · 2020 Academic All-Big Ten

Enters second year on LSU roster after transferring from Penn State ... Spent three years at Penn State before joining the Tigers for the 2022 season ... Made an immediate impact in debut season with the Tigers ... Key component in LSU's running game ... Powerful runner who also helps in both pass protection and catching the football out of the backfield ... Led all LSU running backs in touchdowns with 10 and finished third on the team in rushing yards with 409 ... Caught 9 passes for 76 yards ... In college career, has appeared in 38 games (24 at Penn State, 14 at LSU) with 11 starts (8 at Penn State, 3 at LSU) ... Has 1,199 career rushing yards and 22 rushing TDs (790 and 12 TDs at Penn State, 409 yards and 10 TDs at LSU) ... Two-time member of the Academic All-Big Ten team (2020 and 2021) ... Native of Baton Rouge ... Family was forced to relocate after Hurricane Katrina in 2005 ... Moved to Denton, Texas Prepped at Guyer High School in Texas before transferring to IMG Academy for his final two years of high school ... Graduated from Penn State in May of 2022 with a degree in communications ... Pursuing a master's degree at LSU ... Joined 10 of his teammates for LSU's Study Abroad trip in May of 2023 ... The group spent 10 days in Africa.

#### **SENIOR SEASON (2023)**

Rushed three times for 15 yards at Mississippi State ... Carried seven times for 33 yards vs. Grambling, scoring on a one-yard plunge ... Rushed for a touchdown in the season opener against Florida State ... Dating back to last season, he has a combined 8 rushing touchdowns in LSU's last 6 games.

#### NOAH CAIN'S CAREER RUSHING HIGHS

Rush attempts: 22 at lowa, 2019 (Penn State) Rushing yards: 105 vs. Purdue, 2019 (Penn State) Rushing TDs: 3 vs. Texas &AM, 2022 (LSU) Longest Rush: 49 vs. New Mexico, 2022 (LSU)

#### **NOAH CAIN'S CAREER RECEIVING HIGHS**

Receptions: 5 at Wisconsin, 2021 (Penn State) Receiving yards: 31 vs. Tennessee, 2022 (LSU) Touchdowns: 0

Long reception: 27 vs. Tennessee, 2022 (LSU)

#### NOAH CAIN'S CAREER RUSHING STATISTICS

YEAR	G-GS	Att.	Yards	TD	Long
2019 (Penn State)	10-1	84	443	8	27
2020 (Penn State)	1-1	3	13	0	7
2021 (Penn State)	13-6	106	350	4	34
2022 (LSU)	14-3	76	409	10	49 (TD)
2023 (LSU)	6-0	14	52	2	15
Penn State Totals	24-8	193	806	12	34
LSU Totals	20-3	90	461	12	49 (TD)
TOTAL	44-11	283	1,267	24	49 (TD)

#### **NOAH CAIN'S CAREER RECEIVING STATISTICS**

NOAH CAIN'S CA	AREE	R REC	EIVIN	G ST	ATIST
YEAR	G	Att.	Yards	TD	Long
2019	10	7	52	0	20
2020	1	0	0	0	0
2021	13	17	102	0	16
2022	14	9	76	0	27
2023	6	0	0	0	0
Penn State Totals	24	24	154	0	20
LSU Totals	20	9	76	0	27
TOTAL	44	33	230	0	27

LSU



Will Campbell 6-6 · 325 · So./1L Monroe, La. (Neville High School)

- 2022 Freshman All-America (Football Writers Association of America)
- · 2022 True Freshman All-America (ESPN)
- · 2022 First Team Freshman All-America (College Football News)
- · 2022 Second Team All-SEC (Coaches)
- · 2022 Freshman All-SEC (Coaches)
- · 2022 SEC Offensive Lineman of the Week vs. Florida
- · 2022 LSU Offensive Lineman of the Year

Had as an impressive true freshman season as any player in LSU history ... Made an immediate impact when he joined the Tigers in January of 2022 as an early enrollee ... Took only a few spring practices before emerging as a player who couldn't be kept out of the lineup ... Joined right tackle Emery Jones and tight end Mason Taylor as 3 true freshman starters on offense for the Tigers in 2022 - the first time in school history an offensive lineup has featured 3 true freshmen as primary starters ... Named Freshman All-America by the Football Writers Association of America and College Football News and True Freshman All-America by ESPN ... Named second team All-SEC as well as being a member of the Freshman All-SEC Team ... Played every offensive snap in the 8 games he played against SEC opponents ... A true leader in every aspect ... Hard worker who never takes a play off, in game or in practice ... Brings toughness, a true understanding of the game, and size and strength to the field necessary to be a dominant offensive lineman in the SEC... Excels in every facet of offensive line play Has quick feet, good hands and displays outstanding technique... Still improving and used the spring of 2023 to continue his development under the guidance of offensive line coach Brad Davis ... Entered the 2023 season with 13 appearances, all starts, and 882 offensive snaps to his credit ... His dad, Brian, played college football at East Texas State University (now Texas A&M-Commerce) ... Majoring in sport administration

#### **SOPHOMORE SEASON (2023)**

Starting left tackle for the Tigers in Weeks 1-6 vs. Florida State, Grambling, Mississippi State, Arkansas, Ole Miss and Missouri



ylan Carpenter

#### HIGH SCHOOL

A consensus 3-star edge rusher from St. Amant High School ... Versatile defender who played linebacker, defensive end and edge rusher in high school ... Listed with 4-stars by On3 and ranked No. 31 at his position nationally ... Ranked No. 44 nationally at his position and No. 21 in the state of Louisiana by 247Sports ... Selected to the 2022 5A/4A All-Metro Football team for Baton Bouge following senior season ... First team All-District 5-5A in 2022 ... District 5-5A defensive most valuable player and Ascension Parish Defensive MVP in 2021 ... As a junior, recorded 29 QB hurries, 17 tackles for loss and 7 sacks.



DJ Chester 6-4 · 315 · Fr. · HS Conyers, Ga. (Eagle's Landing Christian Academy)

#### **TRUE FRESHMAN SEASON (2023)**

Played significant snaps at center in LSU's win at Missouri after an injury to starting center Charles Turner III ... Made LSU debut as the back-up center in Week 2 vs. Grambling.



**Duce Chestnut** 6-0 · 198 · Jr. · Trf. Camden, N.J. (Camden High School/Syracuse)

Joined the Tigers in the spring of 2023, transferring from Syracuse where he was a 2-year starter for the Orange ... Freshman All-America in 2021 as well as being runner-up for ACC Defensive Rookie of the Year ... 2-time All-ACC selection ... Started 24 games for the Orange with 83 tackles, 4 interceptions, 3.0 tackles for loss and 13 pass breakups ... Returned an interception 28 yards for a touchdown in win over Wagner in 2022 ... Name is Darian Chestnut, goes by "Duce" ... Majoring in sociology.

#### JUNIOR SEASON (2023 at LSU)

Posted two tackles vs. Arkansas ... Recorded 4 tackles and an interception in his LSU debut against Florida State in the season opener.

#### **DUCE CHESTNUT'S CAREER HIGHS**

Tackles: 8 vs. Ohio, 2021

Tackles for loss: 10 vs. Boston College, 2021 Interceptions: 1, 5x (Last: vs. Florida State, 2023)

#### DUCE CHESTNUT'S CAREER STATISTICS

YEAR	G-GS	UT	ΑT	TT	TFL	Sacks	PBU	QBH	INT	FF	FR
2021 (SU)	12-12	32	11	43	1.5-11	0-0	11	0	3-28	0	0
2022 (SU)	12-12	27	13	40	1.5-2	0-0	2	0	1-28	0	0
2023 (LSU	J) 3-0	4	0	4	1-4	0-0	0	0	1-2	0	0
Total	27-24	63	24	87	4.0-17	0-0	13	0	5-58	0	0



Gregory Clayton, Jr. Wide Receiver/Return Specialist 5-11 · 190 · Sr. · 1L Lutcher, La. (Lutcher High School/UT San Antonio)

Enters second year at LSU after transferring from Texas-San Antonio prior to the 2022 season ... Emerged as LSU's punt return specialist in week 2 and held that position for the remainder of the season ... Appeared in 12 games in 2022, returning 11 punts for 51 yards ... Also played on kickoff return for the Tigers ... Played in 3 career games at UTSA ... Standout prep career at Lutcher High School ... Played junior college ball at Navarro College (2018) and Trinity Valley Community College (2019) ... Majoring in general business

#### FIFTH-YEAR SENIOR SEASON (2023 at LSU)

 $Logged \ one \ punt \ return \ for \ 13 \ yards \ at \ Mississippi \ State \ ... \ Returned \ one \ punt \ for \ 22 \ yards \ and \ one$ kickoff for 14 yards in Week 2 vs. Grambling.

#### **GREGORY CLAYTON'S CAREER HIGHS**

Punt Returns: 3 vs. UAB, 2022

Punt Return Yards: 22 vs. Grambling, 2023 Long Punt Return: 22 vs. Grambling, 2023

#### GREGORY CLAYTON'S SPECIAL TEAMS STATISTICS

YEAR	G-GS	Punt Returns	Yards	TD	Long
2020 UTSA	3-0	0	0	0	0
2022 LSU	12-0	11	51	0	20
2023 LSU	5-0	2	35	0	22
College Totals	20-0	13	86	0	22



Rickie Collins 6-2 · 195 · Fr. · HS Baton Rouge, La. (Woodlawn)

Dual threat quarterback who enrolled at LSU in January ... Participated in spring drills with the Tigers .. Rushed for 19 yards and completed 3-of-7 passes for 25 yards in LSU's spring game ... Took advantage of being an early enrollee by learning the playbook and studying under veteran quarterbacks Jayden Daniels and Garrett Nussmeier ... Majoring in mass communications.

#### TRUE FRESHMAN SEASON (2023)

Made LSU debut in Week 2 vs. Grambling, completing 2-of-2 passes for three yards and rushing three times for 19 yards.



Jayden Daniels
Quarterback

San Bernadino, Calif. (Cajon HS/Arizona State)

· 2023 SEC Co-Offensive Player of the Week vs. Arkansas · 2023 SEC Co-Offensive Player of the Week vs. Mississippi State

· 2022 SEC Offensive Player of the Week vs. Alabama

· 2022 SEC Offensive Player of the Week vs. Ole Miss

· 2022 Charles McClendon MVP Award - Offense

· 2022 Davey O'Brien Award Semifinalist

· 2019 Sun Bowl MVP (at Arizona State)

One of the nation's top quarterbacks and listed as the No. 1 quarterback in the SEC entering the 2023 season by several publications ... Has entered his fifth season as a starting collegiate quarterback – three at Arizona State and twp at LSU ... Tremendous all-around quarterback who can make plays with his arm and feet ... Outstanding at extending the play ... Can make all the throws necessary to win in the SEC ... Much more than just a running quarterback, used the spring to better develop his downfield passing ... Has used the offseason to get bigger and stronger, added nearly 20 pounds of good weight ... Confident player who has a command of the huddle and the offense ... Brings an authority element to the playing field ... Brian Kelly says Daniels has the "CLAP" effect on the offense - clear, loud, as an order, with pauses ... Team leader who makes everyone around him better ... Coming off a historic season for LSU quarterbacks as he set school records for rushing yards by a QB (885) and rushing TDs by a QB (11) ... He also became LSU's record holder for rushing and passing TDs in the same game, doing it six times – breaking Joe Burrow's previous mark of five ... Led all quarterbacks nationally in rushing yards with 885 and was one of only two QBs to rush for 800 yards and pass for 2,500 yards – along with John Rhys Plumlee of UCF ... Has led teams to three bowl appearances ... Passed for more than 6,000 yards and 32 touchdowns in 29 games with the Sun Devils and entered 2023 season at LSU with 8,938 career passing yards and 2,173 rushing yards ... Has accounted for 96 touchdowns during his career (68 passing and 28 rushing) ... Has six career 100-yard rushing games (4 at LSU, 2 at Arizona State) and 11 300-yard passing games (5 at Arizona State, 6 at LSU) ... He has rushed and passed for a touchdown 18 times (9 at LSU, 9 at Arizona State) ... Has a 32-17 mark as a starting quarterback, which includes a 14-6 record at LSU and 18-11 at Arizona State ... Graduated from Arizona State ... Pursuing a master's degree in liberal arts.

#### FIFTH-YEAR SENIOR SEASON (2023)

Guided offense to a total of 533 yards at Missouri, as he rushed 15 times for a career-high 130 yards and a 35-yard touchdown, and he completed 15-of-21 passes for 259 yards and three TDs ... Produced a phenomenal performance at Ole Miss, completing 27-of-36 passes for a career-best 414 yards and four touchdowns; also rushed 15 times for 99 yards and one TD ... Named SEC Co-Offensive Player of the Week (with South Carolina QB Spencer Rattler) for the second week in a row after completing 20of-29 passes for 320 yards and four touchdowns, and rushingfor 36 yards, vs. Arkansas ... Became in the Arkansas game just the sixth QB in NCAA history to collect 10,000 career passing yards and 2,000 career rushing yards ... Named SEC Co-Offensive Player of the Week (with LSU teammate WR Malik Nabers), as he completed 30-of-34 passes for 361 yards and two touchdowns at Mississippi State; also rushed 15 times for 64 yards and two touchdowns ... completed his first 13 passes of the MSU game and recorded his ninth career 300-yard passing outing ... Fired a career-best five touchdown passes to lead Tigers to Week 2 win over Grambling, completing 18 of 24 passes for 269 yards ... Became the fourth Tiger to throw for at least five TDs in a single game, joining Zach Mettenberger (1x in 2013), Joe Burrow (6x in 2019) and Max Johnson (1x in 2021) as LSU quarterbacks to accomplish the feat ... Daniels passed for 347 yards and touchdown while rushing for 64 yards in season opener against Florida State ... The 411 total yards of offense was his LSU best ... Surpassed 3,000 yards in his LSU career and 9,000 yards for his collegiate career ... His 347 passing yards was the most by an LSU player in a season opener.

#### JAYDEN DANIELS' 100-yard rushing games

130 at Missouri, Oct. 7, 2023 (LSU) 125 vs. UNLV, Sept. 11, 2021 (Arizona State) 121 vs. Ole Miss, Oct. 22 (LSU) 114 vs. Florida State, Sept. 4, 2022 (LSU) 111 vs. UAB, Nov. 19, 2022 (LSU) 111 vs. Southern Cal, Nov. 7, 2020 (Arizona State)

#### **JAYDEN DANIELS' 300-YARD PASSING GAMES**

414 at Ole Miss, Sept. 30, 2023 (LSU) 408 vs. Oregon, Nov. 23, 2019 (Arizona State) 363 vs. Washington State, Oct. 12, 2019 (Arizona State) 361 at Mississippi State, Sept. 16, 2023 (LSU) 349 at Florida, Oct. 15, 2022 (LSU) 347 vs. Florida State, Sept. 3, 2023 (LSU) 345 vs. Colorado, Sept. 21, 2019 (Arizona State) 334 at Oregon State, Nov. 16, 2019 (Arizona State) 320 vs. Arkansas, Sept. 23, 2023 (LSU) 304 vs. Sacramento State, Sept. 6, 2019 (Arizona State) 300 vs. Tennessee, Oct. 8, 2022 (LSU)

#### JAYDEN DANIELS' 200-YARD PASSING GAMES/100-YARD RUSHING GAMES

Oct. 7, 2023 at Missouri (259 passing, 130 rushing) Sept. 4, 2022 vs. Florida State (209 passing, 114 rushing) Oct. 22, 2022 vs. Ole Miss (248 passing, 121 rushing) Nov. 19, 2022 vs. UAB (297 passing, 111 rushing)

#### JAYDEN DANIELS' GAMES WITH RUSHING AND PASSING TO

Oct. 7, 2023 at Missouri (3 pass, 1 rush) Sept. 30, 2023 at Ole Miss (4 pass, 1 rush) Sept. 16, 2023 at Mississippi State (2 pass, 2 rush) Sept. 10, 2022 vs. Southern (1 rush, 3 pass) Sept. 17, 2022 vs. Mississippi State (1 rush, 1 pass)

Oct. 15, 2022 at Florida (3 rush, 3 pass) Oct. 22, 2022 vs. Ole Miss (3 rush, 2 pass) Nov. 5, 2022 vs. Alabama (1 rush, 2 pass) Nov. 19, 2022 vs. UAB (1 rush, 1 pass) Oct. 16, 2021 at Utah (1 rush, 2 pass) Nov. 11, 2021 at Washington (1 rush, 1 pass) Nov. 27, 2021 vs. Arizona (1 rush, 2 pass) Dec. 5, 2020 vs. UCLA, (1 rush, 1 pass) Dec. 11, 2020 at Arizona (1 rush, 2 pass) Dec. 19, 2020 at Oregon State (2 rush, 1 pass) Aug. 29, 2019 vs. Kent State (1 rush, 2 pass) Oct. 12, 2019 vs. Washington State (1 rush, 3 pass)

Oct. 26, 2019 at UCLA (1 rush, 3 pass)

#### JAYDEN DANIELS' LSU ACCOMPLISHMENTS OF NOTE

One of six QBs in NCAA history to throw for 10,000 yards and rush for 2,000 yards
 One of four QBs in LSU history to throw at least five TDs in a game (vs. Grambling, 2023)

· Single-season record holder for rushing yards by a quarterback (885 in 2022)

· Single-season record holder for rushing TDs by a quarterback (11 in 2022)

 $\cdot$  First player to rush for 3 TDs and pass for 3 TDs in a game decided in regulation (at Florida, 2022)

First player to rush for 100 yards and pass for 200 yards in a game decided in regulation (vs. Florida

- Became only player in school history to rush for 100 yards and pass for 200 yards in a game in same season when he did it a second time vs. Ole Miss (121 rush, 247 pass)

Did it a third time vs. UAB with 111 rushing yards and 297 passing yards

· First quarterback to lead LSU to wins at Auburn and at Florida in same season (2022)

First quarterback to rush for a TD and pass for a TD in same game six times (2022)
 32 completions vs. Tennessee in 2022 – ties for No. 3 in single-game LSU history

28 TDs accounted for in 2022 ties for No. 4 in single-season LSU history

· 3,798 yards of total offense (885 rushing, 2,913 passing) in 2022 ranks No. 2 in single-season LSU

· Led all QBs nationally in rushing yards in 2022 with 885 yards

· One of only 2 QBs nationally with 800-plus rushing yards and 2,500-plus passing yards in 2022

#### JAYDEN DANIELS' CAREER PASSING HIGHS

Pass attempts: 45 vs. Tennessee, 2022 (at LSU) Pass completions: 32 vs. Tennessee, 2022 (at LSU) Pass yards: 414 vs. at Ole Miss, 2023 (at LSU) Pass TDs: 5 vs. Grambling State, 2023 (at LSU) Had intercepted: 2, 4x (Last: vs. Arizona, 2021; First: vs. UNLV, 2021) Long pass: 86 vs. Washington State, 2019 (at Arizona State)

#### JAYDEN DANIELS' CAREER RUSHING HIGHS

Rush attempts: 23 vs. Ole Miss. 2022 (at LSU) Rush yards: 130 at Missouri, 2023 (at LSU) Rush TDs: 3, 4x (Last: vs. Ole Miss, 2022; First: at Florida, 2022) (at LSU) Long rush: 55 at Ole Miss, 2023 (at LSU)

#### JAYDEN DANIELS' CAREER STATISTICS

PASSING								
YEAR	G-GS	COM	IΡ	ATT	INT	YDS	TD	LONG
2019 (Arizona State)	12-12	205		338	2	2,943	17	86 (TD)
2020 (Arizona State)	4-4	49		84	1	701	5	74
2021 (Arizona State)	13-13	197		301	10	2,380	10	65
2022 (LSU)	14-14	266		388	3	2,913	17	54 (TD)
2023 (LSU)	6-6	132		181	2	1,969	19	75 (TD)
Arizona State Totals	29-29	451		723	13	6,024	32	86 (TD)
LSU Totals	20-20	398		569	5	4,882	36	75 (TD)
College Totals	49-49	849		1,292	18	10,906	68	86 (TD)
RUSHING								
YEAR	ATT	YDS	TD	LON	1G			
2019 (Arizona State)	125	355	3	27				
2020 (Arizona State)	33	223	4	53				
2021 (Arizona Stata)	122	685	6	51				

2021 (Arizona State) 2022 (LSU) 186 885 11 37 2023 (LSU) 422 Arizona State Totals 296 1,263 13 53 **LSU Totals** 261 1,307 15 55 College Totals



**Garrett Dellinger** Offensive Line 6-5 · 320 · Jr. · 2L Clarkston, Mich. (Clarkston HS)

One of the most versatile offensive linemen on the LSU roster ... Can practically play any position on the line if needed ... Dominant offensive lineman who excels in both the running game and pass protection ... Opened the 2022 season as LSU's starting center ... Shifted to left guard the following week vs. Southern ... Made an immediate impact in 2021 after graduating high school early and enrolling at LSU during the spring ... Participated in spring practice and used that time to get acclimated to the college game ... Started 4 games as a true freshman (3 at LT and 1 at LG) ... Has a constant motor and plays hard on every down ... Outstanding technique and has shown tremendous improvement under the direction of offensive line coach Brad Davis ... Has appeared in 24 games in his career, starting 13 times ... Starts have come at center (1), left tackle (3) and left guard (9) ... Majoring in finance.

#### JUNIOR SEASON (2023)

LSU's starting left guard in Weeks 1-6 vs. Florida State, Grambling, Mississippi State, Arkansas, Ole Miss and Missouri.

LSU



Nathan Dibert Placekicker/Kickoff Specialist 5-11 · 210 · So./1L Hartland, Mich. (Hartland High School)

- · 2022 Freshman All-SEC (Coaches)
- · 2022-23 First-Year SEC Academic Honor Roll

Made an immediate impact as a true freshman for the Tigers, serving as LSU's kickoff specialist for most of the year ... Took over kickoff duties against New Mexico in week 4 and never relinquished the role ... Backup to Damian Ramos on placekicks in 2022 ... Earned Freshman All-SEC honors as well as being named to the First-Year SEC Academic Honor Roll ... Strong leg with pinpoint accuracy ... Outstanding range ... One of the nation's top prep kickers in 2021 ... Majoring in construction

#### **SOPHOMORE SEASON (2023)**

Kicked off nine times for a 60.0 yard average with three touchbacks ... Eight kickoffs for a 59.1 yard average and six touchbacks at Ole Miss ... Seven kickoffs for a 57.6 yard average and four touchbacks vs. Arkansas ... Eight kickoffs for a 61.4 yard average at Mississippi State, including four touchbacks .. Kicked off 11 times vs. Grambling for an average of 59.7 yards, including three touchbacks.

#### **NATHAN DIBERT'S CAREER HIGHS**

Kickoffs: 11 vs. Grambling, 2023 Touchbacks: 7 vs. Purdue, 2023 Citrus Bowl Kickoff Yards: 657 vs. Grambling, 2023

#### **NATHAN DIBERT'S SPECIAL TEAMS STATISTICS**

YEAR	G	Kickoffs	Yards	Avg.	Touchbacks	Out of Bound
2022	11	60	3,825	63.8	38	3
2023	6	46	2,759	60.0	22	0
Totals	17	106	6.584	62.1	60	3



Logan Diggs Running Back 6-0 · 214 · Jr./Trf Boutte, La. (Archbishop Rummel/Notre Dame)

Transferred to LSU from Notre Dame in May and joined the Tigers for the 2023 season ... Versatile running back who brings talent and experience to the position ... Rushed for over 1,000 yards and scored 7 TDs (4 rushing, 3 receiving) in his two years at Notre Dame ... Appeared in 20 games, starting 8 times, with the Irish .... Played 2021 season for Brian Kelly ... Standout prep running back at Rummel.

#### **JUNIOR SEASON (2023 at LSU)**

Rushed for a career-high 134 yards on 24 carries with a one-yard TD and a long of 34 yards ... Rushed for 101 yards on 19 carries at Ole Miss, and he scored twice on TD bursts of one and 12 yards; also caught two passes for 22 yards ... Led LSU with 97 yards on 14 carries vs. Arkansas ... Started game at Mississippi State and rushed nine times for 41 yards and caught three passes for 30 yards ... Made LSU debut in Week 2 vs. Grambling, rushing 15 times for 115 yards and a three-yard TD ... also caught one pass for 18 yards.

#### **LOGAN DIGGS' CAREER RUSHING HIGHS**

Rush attempts: 28 vs. UNLV, 2022 (Notre Dame) Rushing yards: 134 at Missouri, 2023 (LSU) Rushing TDs: 2 at Ole Mlss, 2023 (LSU) Longest Rush: 51 vs. Boston College, 2022 (Notre Dame)

#### **LOGAN DIGGS' CAREER RECEIVING HIGHS**

Receptions: 4 vs. Oklahoma State, 2022 Fiesta Bowl Receiving yards: 81 vs. South Carolina, 2022 Gator Bowl Touchdowns: 1, 3x (Last: vs. South Carolina, 2022 Gator Bowl) Long reception: 75 vs. South Carolina, 2022 Gator Bowl

#### **Logan Diggs' Career Rushing Statistics**

YEAR	G-GS	Att.	Yards	TD	Long
2021 (Notre Dame)	8-0	52	230	3	26
2022 (Notre Dame)	12-8	165	822	4	51
2023 (LSU)	5-5	81	488	4	34
TOTALS	25-13	298	1.540	11	51

#### LOGAN DIGGS' CAREER RECEIVING STATISTICS

YEAR	G	Rec.	Yards	TD	Long
2021 (Notre Dame)	8	6	56	1	20
2022 (Notre Dame)	12	10	211	2	75 (TD)
2023 (LSU)	5	7	73	0	18
TOTALS	25	23	340	3	75 (TD)



John Emery Jr. 5-11 · 220 · Sr. · 3L St. Rose, La. (Destrehan High School)

Senior running back who is expected to be part of LSU's rotation at that position in 2023 ... One of the most talented and all-around gifted runners in the college football in 2023 ... Is an every-down back who can catch the ball out of the backfield and protect the quarterback on passing downs ... Explosive player with breakaway speed ... Won't get caught from behind ... Has the toughness to run between the tackles as well ... Excels when hitting the edge ... Entered 2023 having played in 30 games (5 starts) in his LSU career with 941 rushing yards and 13 touchdowns ... Sat out the 2021 season ... Majoring in interdisciplinary studies.

#### FIFTH-YEAR SENIOR SEASON (2023)

Rushed three times for 23 yards and caught one pass for 12 yards at Ole Miss ... Carried twice for three yards vs. Arkansas ... Rushed three times for seven yards in 2023 season debut at Mississippi State.

#### JOHN EMERY JR.'S CAREER RUSHING HIGHS

Rushing attempts: 18 vs. South Carolina, 2020 Rushing yards: 103 at Vanderbilt, 2020 Rushing TDs: 3 at Texas A&M, 2022 Long rush: 54 vs. Alabama, 2020

#### JOHN EMERY JR.'S CAREER RECEIVING HIGHS

Receptions: 4 vs. Utah State, 2019 Receiving yards: 39 at Auburn, 2022

Receiving TDs: 1, 2x (Last: vs. Alabama, 2022; First: at Florida, 2022)

Long reception: 39 at Auburn, 2022

#### **JOHN EMERY JR.'S CAREER RUSHING STATISTICS**

YEAR	G-GS	No.	Yards	TD	Long
2019	10-0	39	188	4	39 (TD)
2020	9-3	75	378	3	54 (TD)
2021	0-0	0	0	0	0
2022	11-2	76	375	6	32
2023	3-0	8	33	0	14
TOTAL	33-5	198	974	13	54 (TD)

#### JOHN EMERY JR.'S CAREER RECEIVING STATISTICS

Rec.	Yards	TD	Lon
6	60	0	17
14	73	0	11
0	0	0	0
13	129	2	39
2	9	0	12
35	271	2	39
	6 14 0 13 2	6 60 14 73 0 0 13 129 2 9	6 60 0 14 73 0 0 0 0 13 129 2 2 9 0



∕liles Frazier Offensive Guard

6-5 · 325 · Jr. · 1L

Cherry Hill, N.J. (Milford Academy/Florida International)

· 2021 Freshman All-America (at Florida International)

Didn't disappoint in his first year at LSU after transferring from Florida International, becoming a force on the offensive in 2022 ... Started all 14 games up front and helped the Tigers set the school mark for rushing TDs with 39 ... Played a key role in Jayden Daniels becoming LSU's single-season record holder for rushing yards and TDs by a quarterback ... Starts came at left guard (10), right guard (3) and right tackle (1) ... Dominant all-around offensive lineman ... Has versatility and excels in both the run and pass game ... Played every offensive snap in LSU's first 7 SEC games ... Entered second season with the Tigers having played 1,596 offensive snaps during his collegiate career (822 at LSU, 774 at Florida International) ... Earned Freshman All-America honors in 2021 at Florida International ... Majoring in

#### JUNIOR SEASON (2023 at LSU)

LSU's starter at right guard in Weeks 1-6 vs. Florida State, Grambing, Mississippi State, Arkansas, Ole Miss and Missouri.



Armoni Goodwin
Running Back
5-8 · 200 · Jr. · 2L
Birmingham, Ala. (Hewitt-Trusville HS)

Explosive runner who will be part of LSU's running back rotation in 2023 ... Development slowed due to injuries in each of his first two years ... Still a very elusive runner with tremendous upside ... Runner who makes defenders miss and is difficult to tackle ... Will be at full strength when the 2023 season starts ... Helps LSU in the passing game as well with great hands ... Has appeared in 13 games during his career with 3 starts, all coming in 2022 ... 322 career rushing yards and 5 TDs on 61 carries ... Majoring in interdisciplinary studies.

#### **SOPHOMORE SEASON (2022)**

Appeared in seven games with three starts ... Starts came against Southern, Mississippi State and New Mexico – all wins ... Rushed 45 times for 267 yards and 5 TDs ... In first career start, had career-highs for carries (12), yards (85) and TDs (2) in win over Southern ... Followed that with 9 carries for 76 yards, including a 47-yard TD, in win over Mississippi State ... Rushed for 24 yards and a pair of TDs in win over New Mexico ... Missed next 3 games with an injury ... Returned to action vs. Ole Miss with 55 yards on 8 carries ... Rushed 2 times for 6 yards vs. Arkansas but suffered season-ending injury in that game .

#### **ARMONI GOODWIN'S CAREER RUSHING HIGHS**

Rushing attempts: 12 vs. Southern, 2022 Rushing yards: 85 vs. Southern, 2022

Rushing TDs: 2, 2x (Last: vs. New Mexico, 2022; First: vs. Southern, 2022)

Long rush: 47 vs. Mississippi State, 2022

#### **ARMONI GOODWIN'S CAREER RECEIVING HIGHS**

Receptions: 1, 6x (Last: vs. Ole Miss, 2022; First: at Mississippi State, 2021) Receiving yards: 14 vs. Mississippi State, 2022

Receiving TDs: 0

Long reception: 14 vs. Mississippi State, 2022

#### **ARMONI GOODWIN'S CAREER RUSHING Statistics**

YEAR	G-GS	No.	Yards	TD	Long
2021	6-0	16	65	0	21
2022	7-3	45	267	5	47 (TD)
TOTAL	13-3	61	322	5	47 (TD)

#### ARMONI GOODWIN'S CAREER Receiving Statistics

YEAR	Rec.	Yards	TD	Lon
2021	2	5	0	3
2022	4	19	0	14
TOTAL	6	24	Λ	14



Jacobian Guillory
Defensive Tackle
6-2 - 320 - Jr. - 2L
Alexandria, La. (Alexandria High School)

Standout defensive tackle who has put himself in position for his best season as a Tiger in 2023 ... Enters third season at LSU ... Improves with each practice session and has continued to make his mark in the weight room as one of the strongest players on the team ... Has proven to be difficult to block with his low center of gravity and lower body strength ... A former two-time 5A state champion in the shot put in high school, once heaving it 55-feet, 5-inches ... A hard worker, he continues to work on flexibility and his technique ... Nickname is Tank ... Majoring in sport administration.

#### JUNIOR SEASON (2023)

Recorded two tackles and one QB hurry at Ole Miss ... Logged one tackle vs. Arkansas ... Recorded one tackle vs. Grambling ... started in the season opener against Florida State and tallied five tackles.

#### **JACOBIAN GUILLORY'S CAREER HIGHS**

Tackles: 3, 2x (Last: vs. Purdue, 2023 Citrus Bowl; First: vs. Kansas State, 2022 Texas Bowl) Tackles for loss: 1.0 vs. Kansas State, 2022 Texas Bowl Sacks: 0.5 vs. Central Michigan, 2021

#### **JACOBIAN GUILLORY'S CAREER STATISTICS**

YEAR	G-GS	UT	ΑT	TT	TFL	Sacks	PBU	QBH	INT	FF	FR
2020	1-0	0	0	0	0-0	0-0	0	0	0	0	0
2021	11-0	2	7	9	1.5-4	0.5-3	0	0	0	0	0
2022	14-2	4	10	14	0.5-1	0-0	0	1	0	0	0
2023	6-1	0	9	9	0-0	0-0	0	1	0	0	0
Total	32-3	6	26	32	2.0-5	0.5-3	0	2	0	0	0



Denver Harris

6-1 · 175 · So. · Trf. Houston, Texas (Northshore HS/Texas A&M)

Transfer cornerback from Texas A&M ... One of the nation's top cornerback prospects for the Class of 2022 ... Former 5-star recruit from Northshore High School in Houston ... Appeared in 5 games as a true freshman in 2022 ... Signed with the Tigers in December of 2022.

#### **SOPHOMORE SEASON (2023 at LSU)**

Recorded one tackle and one PBU at Ole Miss ... Logged five tackles vs. Arkansas ... Posted one tackle at Mississippi State ... Made LSU debut as a starting cornerback in Week 2 vs. Grambling, recording one PBU.

#### **DENVER HARRIS' CAREER HIGHS**

Tackles: 5 vs. Arkansas, 2023 (LSU)

Interceptions: 0

Passes Defended: 2 at Mississippi State, 2022 (Texas A&M)

#### DENVER HARRIS' CAREER STATS (2022 at Texas A&M; 2023 at LSU)

YEAR	G-GS	UT	ΑT	TT	TFL	Sacks	PBU	QBH	INT	FF	FR
2022	5-0	10	4	14	0	0	3	0	0	0	0
2023	4-3	6	1	7	0	0	2	0	0	0	0
Totals	9-3	16	5	21	0	0	5	0	0	0	0



Lance Heard
Offensive Line
6-6 · 308 · Fr. · HS
Monroe, La. (Neville)

#### TRUE FRESHMAN SEASON (2023)

Played significant snaps in win at Mississippi State ... Made LSU debut as a reserve right tackle in Week 2 vs. Grambling.

#### HIGH SCHOOL

The top-rated player in LSU's Class of 2023 with 5-stars from On3 and 247Sports.com ... Ranked as Louisiana's No. 2 overall prospect in the On3 Composite ... Listed in the On3 Composite as the nation's No. 4 player at his position ... Played opposite of current LSU starting left tackle Will Campbell on Neville's 2021 team ... First team Class 4A All-State in both 2021 and 2022 ... Played both sides of the ball in high school ... Played two years at Neville after transferring from Bastrop High School, earning first team all-district honors as a defensive lineman ... Caught at TD pass in the Army All-American Game in December of 2022.



Tygee Hill
Defensive Tackle
6-2 · 285 · Fr./RS
New Orleans, La. (Edna Karr High School)

Young prospect who lends depth to the defensive line ... Redshirted as a true freshman in 2022 after appearing in 3 games ... Difficult to block and good and stopping the run ... Majoring in textiles/apparel and merchandising.

#### TRUE FRESHMAN SEASON (2022)

Appeared in 3 games, all in a backup role ... Made LSU debut in win over Southern ... Had first career tackle in November win over UAB ... Also played against Purdue in the Citrus Bowl.

#### **TYGEE HILL'S CAREER HIGHS**

Tackles: 1 vs. UAB, 2022 Tackles for loss: 0 Sacks: 0

#### TYGEE HILL'S CAREER STATISTICS

	TORE THE CONTROL OF A LIGHT														
YEAR	G-GS	UT	ΑT	TT	TFL	Sacks	PBU	QBH	INT	FF	FR				
2022	3-0	1	0	1	0-0	0-0	0	0	0	0	0				
2023	1-0	0	0	0	0-0	0-0	0	0	0	0	0				
Totale	4-0	1	^	1	0-0	0-0	^	^	^	^	^				



Chris Hilton Jr. 6-0 · 183 · So · 1L Zachary, La. (Zachary HS)

One of the most talented all-around athletes on the LSU football team ... One of the fastest players in college football ... Expected to be a key contributor in the passing game in 2023 after having a couple of impressive outings in 2022 ... Missed most of his redshirt freshman season (2022) with an injury ... Back at full strength in the spring and took more steps towards being a player the Tigers can look to for big plays in 2023 ... Joined the Tigers after a stellar high school career in both football and track and field at Zachary High School ... Player with outstanding speed and jumping ability ... Possesses great hands along with being a good route runner ... Tremendous knowledge of the game ... Hauled in an 81-yard TD pass as time expired against Kansas State in the 2022 Texas Bowl ... Joined 10 of his teammates for LSU's Study Abroad program in May of 2023 that saw the group travel to Senegal for a 10-day trip ...

#### **SOPHOMORE SEASON (2023)**

Caught one pass for 42 yards at Ole Miss ... Started at Mississippi State and had two receptions for nine yards ... Caught two passes for 53 yards, including a 47-yard TD catch, in Week 2 vs. Grambling.

#### **CHRIS HILTON'S CAREER HIGHS**

Receptions: 5 vs. Southern, 2022

Receiving Yards: 81 vs. Kansas State, 2022 Texas Bowl Receiving TDs: 1, 2x (last - vs. Grambling, 2023) Longest Reception: 81 vs. Kansas State, 2022 Texas Bowl

#### **CHRIS HILTON'S CAREER RECEIVING STATISTICS**


YEAR	G-GS	REC.	YDS.	TD	LONG
2021	4-1	2	81	1	81 (TD)
2022	4-1	7	109	0	51
2023	4-2	5	104	1	47
TOTAL	12-4	14	294	2	81 (TD)



Trey Holly Running Back 5-7 · 191 · Fr. · HS Farmerville, La. (Union Parish)

Enrolled at LSU in January and took part in spring drills ... Joined the Tigers after setting the all-time Louisiana high school rushing record at Union Parish with 10,523 yards ... Rushed for 26 yards in spring game and caught a 15-yard TD pass from Jayden Daniels ... Majoring in sports administration.

One of the most accomplished running backs in Louisiana high school history ... Five-year starter at running back at Union Parish High School in Farmerville ... Broke the state's all-time rushing record (all divisions) with 10,523 yards during his high school career ... Shattered the previous mark of 8,704 previously set by Nick Brossette, who is now a member of the LSU football support staff ... Scored 160 touchdowns during his prep career, 146 on the ground ... Capped prep career with 2,694 yards and 38 touchdowns in leading Union Parish to the LSHAA Division III State Championship game as a senior in 2022 ... In first year of high school football, rushed for 849 yards and 10 TDs as an eighthgrader ... Followed that with 1,638 yards and 10 TDs as a freshman and 2,709 yards and 44 scores as a sophomore ... As a junior, rushed for 2,633 yards and 33 touchdowns ... Had 51 100-plus yard rushing games during his prep career, including 13 of 14 games in 2022, all 14 in 2021 and all 12 in 2020 . Finished career with 159.4 rushing yards per game ... Selected by the LSWA as the Class 3A Most Outstanding Player and first team 3A All-State as a junior in 2021 ... Rated with four-stars by On3 with a consensus ranking of No. 15 nationally at running back and No. 14 overall in the state of Louisiana Listed as high as the nation's No. 4 running back by Rivals.com



Jaxon Howard 6-4 · 240 · Fr. · HS Crystal, Minn. (Robbinsdale Cooper)

Graduated from high school early and enrolled at LSU in January ... Took part in spring drills ... Will play the JACK linebacker for the Tigers ... Dad was an All-Pac 10 defensive lineman and played in the NFL ... Majoring in management

#### TRUE FRESHMAN SEASON (2023)

Recorded one tackle in Week 2 vs. Grambling



Jeremiah Hughes 6-0 · 176 · Fr. · HS North Las Vegas, Nev. (Bishop Gorman)

Early enrollee for the Tigers ... Took part in spring practice ... Standout on both sides of the ball in high school ... Will play cornerback at LSU ... Majoring in sports administration.

#### TRUE FRESHMAN SEASON (2023)

Posted one tackle in Week 2 vs. Grambling



andon Ibieta 5-11 . 192 . Fr./RS Mandeville, La. (Mandeville High School)

Outstanding all-around athlete who will compete for playing time at wide receiver for the Tigers in 2023 An injury during training camp slowed his progress as a true freshman ... Tremendous body control and excels in route running ... Great hands ... Has attended LSU football games since the age of 4, growing up a fan of the Tigers ... Appeared in 1 game in 2022, seeing action in the Citrus Bowl win over Purdue ... Majoring in kinesiology.

#### **TRUE FRESHMAN SEASON (2022)**

Appeared in 1 game, seeing action against Purdue in the Citrus Bowl ... Caught 2 passes for 15 yards in the win

#### **LANDON IBIETA'S CAREER HIGHS**

Receptions: 2 vs. Purdue, 2023 Citrus Bowl Receiving Yards: 15 vs. Purdue, 2023 Citrus Bowl Receiving TDs: 0 Longest Reception: 10 vs. Purdue, 2023 Citrus Bowl

#### **LANDON IBIETA'S CAREER RECEIVING STATISTICS**

YEAR G-GS REC. YDS. TD LONG TOTAL 1-0 15 O 10



Kaleb Jackson **Running Back** 5-11 · 222 · Fr. · HS Baton Rouge, La. (Liberty Magnet)

#### **TRUE FRESHMAN SEASON (2023)**

Logged one kickoff return for 30 yards at Missouri ... Returned two kickoffs for 33 yards at Ole Miss . Carried twice for 12 yards vs. Arkansas ... Rushed five times for 19 yards and caught two passes for 15 yards at Mississippi State ... Rushed 11 times for 62 yards and two TDs in Week 2 vs. Grambling.



**Kylin Jackson**Safety
6-2 · 196 · Fr. · HS
Clinton, La. (Zachary)

#### **HIGH SCHOOL**

All-around outstanding athlete at Zachary High School and one of the nation's top safeties ... Rated with 4-stars in the On3 Composite ... Listed as the nation's No. 11 prospect at his position and the ninth-best prospect in Louisiana according to the On3 Composite ... Ranked as high as No. 143 overall nationally, and No. 9 at his position by Rivals.com ... Named Most Outstanding Defensive Player in the Baton Rouge Advocate All-Metro Team for Class 5A and 4A in 2022 ... As a senior, recorded 72 tackles, 5 tackles for loss, 3 forced fumbles, 2 blocked kicks and an interception ... LSWA first team 5A All-State in 2021 and named to Baton Rouge Advocate Upper All-Metro Team ... Capped junior season with 74 tackles, 11 pass breakups, an interception and fumble recovery ... Helped lead Zachary to a 15-0 mark and the Louisiana Division I state title in 2021 ... Blocked 2 kicks in Class 5A state title game in 2021 ... Followed that with a 10-3 overall record and a appearance in the Division I semifinals in 2022 ... Three-year starter at Zachary after beginning his prep career at East Feliciana, where he started as a freshman.



Jordan Jefferson
Defensive Tackle
6-3 · 305 · Sr. · Trf.
Navarre, Fla. (Navarre HS/West Virginia)

Transfer from West Virginia ... Appeared in 42 games with 17 starts at nose tackle during his four years with the Mountaineers ... Two-time member of the Academic All-Big 12 Team (2021 and 2022) ... Started all 12 games at defensive tackle in 2022 and led the team in tackles for loss with 9.5 ... Played high school football at Navarre High School in Navarre, Florida ... His dad AJ Jefferson played college football at Alcorn State.

#### SENIOR SEASON (2023 at LSU)

Recorded 1.0 tackle for loss (-1 yard) at Missouri ... Posted one tackle at Ole Miss ... Recorded three tackles, including a 0.5 tackle for loss (-2 yards), vs. Arkansas ... Logged one tackle at Mississippi State ... Recorded three tackles and 1.0 sack (-1 yard) in Week 2 vs. Grambling ... Posted two tackles, incliuding one tackle for loss (-4 yards) vs. Florida State in season opener.

#### JORDAN JEFFERSON'S CAREER HIGHS (at West Virginia)

Tackles: 5, 2x (Last: vs. Kansas State, 2022) Tackles for Loss: 2.5 vs. Kansas State, 2022 Sacks: 1, 4x (Last: vs. Grambling, 2023)

#### JORDAN JEFFERSON'S CAREER STATS (2019-22 at West Virginia; 2023 at LSU)

YEAR	G-GS	UT	ΑT	TT	TFL	Sacks	PBU	QBH	INT	FF	FR	
2019	11-1	3	2	5	1.0-1	0	1	0	0	0	0	
2020	6-0	0	1	1	0	0	0	0	0	0	0	
2021	13-4	7	10	17	4.0-9	0.5-3	1	0	0	0	0	
2022	12-12	13	18	31	9.5-28	3.0-17	5	0	0	0	0	
2023	6-0	3	8	11	3.5-8	1.0-1	0	0	0	0	0	
Totals	48-17	26	39	65	18.0-46	4.5-21	7	0	0	0	0	



JK Johnson Cornerback 6-0 · 179 · So. · Trf. St. Louis, Mo. De Smet High School (Ohio State)

Ohio State transfer who joined the Tigers in January of 2023 ... Appeared in 15 games with 5 starts in 2 years with the Buckeyes ... Tallied 22 tackles, including 20 as a redshirt freshman in 2022 ... Coached in high school by LSU cornerbacks coach Robert Steeples ... Name is Jakailin Johnson but goes by JK.

#### REDSHIRT FRESHMAN SEASON (2022 at Ohio State)

Appeared in 13 games, starting 5 times at cornerback ... Starts came against Wisconsin, Rutgers, Iowa, Penn State, and Northwestern ... Recorded 20 tackles of them being solo ... Had career-best 5 tackles in win over Northwestern ... Had 4 tackles in September win over Wisconsin.

#### JK JOHNSON'S CAREER HIGHS (at Ohio State)

Tackles: 5 vs. Northwestern, 2022 Tackles for loss: 0

Interceptions: 0

#### JK JOHNSON'S CAREER STATISTICS (at Ohio State)

YEAR	G-GS	UT	ΑT	TT	TFL	Sacks	PBU	QBH	INT	FF	FR
2021	2	2	0	2	0	0	0	0	0	0	0
2022	13	16	4	20	0	0	0	0	0	0	0
Total	15	18	4	22	0	0	0	0	0	0	0



Emery Jones
Offensive Line
6-6 · 325 · Fr./HS
Baton Rouge, La. (Catholic High School)

- · 2022 True Freshman All-America (ESPN)
- · 2022 Third Team Freshman All-America (College Football News)
- · 2022 Freshman All-SEC (Coaches)

Baton Rouge product who wasted little time in breaking into the starting lineup for the Tigers as a true freshman in 2022 ... Played in all 14 games, starting 12 times at right tackle ... Named Freshman All-SEC and earned True Freshman All-America honors from ESPN and third team Freshman All-America distinction from College Football News ... Made first collegiate start in week 3 win over Mississispi State and never relinquished the role ... Saw action on 886 offensive snaps and another 89 on special teams protection unit ... Played every offensive snap in LSU's 9 games against SEC foes, which included 75 plays against Georgia in SEC Championship Game ... Another young offensive lineup for the Tigers with a bright future ... One of the most dominant offensive linemen nationally for the Class of 2022 ... Powerful in every aspect of the game with the ability to move defenders against their will ... Has great footwork ... Standout on the basketball court in high school ... Versatile and athletic and has the ability to play any position on the line of scrimmage ... Showed athletic ability when he made an open field tackle on Mississippi State punt return ... Took part in LSU's Study Abroad program in May of 2023 when he traveled to Senegal for 10 days with 10 of his teammates ... Majoring in interdisciplinary studies.

#### **SOPHOMORE SEASON (2023)**

LSU's starter at right tackle in Weeks 1-6 vs. Florida State, Grambling, Mississippi State, Arkansas, Ole Miss and Missouri.



Sai'vion Jones
Defensive End
6-6 · 268 · Jr. · 2L
Vacherie, La. (St. James)

Has positioned himself to be the next great LSU defensive end ... Has only scratched the surface of his potential as a player ... One of LSU's most productive defenders a year ago with 6.0 tackles for loss and 4.5 sacks ... Has the frame of an elite defensive end, standing 6-feet-6 and weighing 268 pounds ... Lengthy wingspan giving him the ability to bat down passes at the line of scrimmage ... Explodes off the ball with a quick first step ... 3-sport standout at St. James High School (football, basketball and track and field) ... Majoring in sports administration.

#### JUNIOR SEASON (2023)

Logged two tackles and one QB hurry at Ole Miss ... Posted four tackles vs. Arkansas ... Recorded 1.0 sack (-7 yards) and one QB hurry at Mississippi State ... Posted three tackles, one tackle for loss (-2 yards) and two quarterback hurries vs. Grambling ... Recorded one tackle and one QB hurry vs. Florida State.

#### **SAI'VION JONES' CAREER HIGHS**

Tackles: 6 vs. Southern, 2022

Tackles for Loss: 1.0, 7x (Last: at Mississippi State, 2023; First: vs. Mississippi State, 2022) Sacks: 1.0, 5x (Last: at Mississippi State, 2023; First: vs. Mississippi State, 2022)

#### SAI'VION JONES' CAREER STATISTICS

YEAR	G-GS	UT	ΑT	TT	TFL	Sacks	PBU	QBH	INT	FF	FF
2021	11-0	1	2	3	0	0	0	1	0	0	0
2022	14-3	11	12	23	6.0-29	4.5-27	1	1	0	1	0
2023	6-6	4	7	11	2.0-9	0	0	5	0	0	0
Total	31-9	16	21	37	8.0-38	4.5-27	0	7	0	1	0

LSU



**Kyren Lacy** 

6-2 · 212 · Sr./1L Thibodaux, La. (Thibodaux High School/Louisiana-Lafayette)

#### · 2022 SEC Academic Honor Roll

Part of LSU's elite wide receiver group ... Coming off an outstanding spring and has positioned himself to be one of LSU's go-to receivers in the fall ... In second season with the Tigers after transferring from Louisiana-Lafayette in the spring of 2022 ... Entered senior season having played in 39 games during his career, starting 9 times ... Entered 2023 season with 74 career receptions for 936 yards and 10 touchdowns ... Native of Thibodaux, Louisiana ... Majoring in sports administration ... Member of the 2022 SEC Academic Honor Roll.

#### SENIOR SEASON (2023 at LSU)

Caught one pass for 20 yards at Missouri ... Logged two receptions for 51 yards, including a 29-yard TD, at Ole Miss ... Caught three passes for 62 yards vs. Grambling, including a 3-yard TD reception ... Recorded 3 receptions for 37 yards in the season opener against Florida State.

#### KYREN LACY'S CAREER HIGHS

Receptions: 5 at ULM, 2020 (at ULL) Receiving Yards: 62 vs. Grambling, 2023 Receiving TDs: 1, 12x (Last: at Ole Miss, 2023) Long Reception: 55 vs. Appalachian State, 2021 (at ULL)

#### **KYREN LACY'S CAREER STATISTICS**

YEAR	G-GS	REC.	YDS.	TD	LONG
2020 (ULL)	11-1	28	364	4	36
2021 (ULL)	14-6	22	304	6	55
2022 (LSU)	14-2	24	268	0	45
2023 (LSU)	6-3	9	170	2	38
TOTAL	45-12	83	1,106	12	55



**Matthew Langlois** 6-0 · 205 · Jr. · 1L New Roads, La. (Catholic of Pointe Coupee)

Enters third season with the Tigers in 2023 ... Missed most of 2022 season with an injury . Local product who signed with the Tigers in 2021 after starring in both football and track at Catholic of Pointe Coupee High School in New Roads ... A rangy safety who can make plays all over the field ... State champion sprinter in high school ... Saw action in the secondary and on coverage units on special teams as aa true freshman in 2021 ... Majoring in sport administration.

#### **SOPHOMORE SEASON (2022)**

Appeared in 1 game before suffering season-ending injury ... Action came in home-opener vs. Southern.

#### **TRUE FRESHMAN SEASON (2021)**

Played in 9 games with no starts ... Saw bulk of his action on LSU's special teams coverage units ... Did not record any statistics ... Made his collegiate debut in win over Mississippi State.

Extremely athletic defensive back that starred on both sides of the ball for Catholic of Pointe Coupee . Listed as the nation's No. 30 ranked safety and the 15th best prospect in Louisiana by 247 Sports ... A three-star prospect by both 247 Sports and Rivals ... Clocked at 4.4 in the 40 ... As a senior scored 24 total touchdowns, rushed for 1,035 yards to go along with 75 tackles and 400 return yards ... Named to the Baton Rouge Advocate Metro Team ... Led his team to an appearance in the Louisiana Division IV state title game in 2019 ... Named the WAFB Sportsline Player of the Week in 2019 for semifinal game performance against Southern Lab... Tallied 1,343 rushing yards and 27 touchdowns in 2019... Had 68 tackles, 12 passes break ups, and four sacks on the defensive side of the ball in 2019 ... Showcased his all-around abilities in a game in 2020 against Sacred Heart of Ville Platte when he rushed for 192 yards and three TDs on 10 carries and added 16 tackles on defense to go along with a 65-yard interception return for a score ... Swept the Louisiana Class 1A state title in the 10 and 200-meter dashes in May of 2021 ... Ran a 10.79 in 100 meter race and clocked a 22.33 in the 200 despite slipping out of the blocks Coached by David Simoneaux

#### **MATTHEW LANGLOIS' CAREER STATISTICS**

YEAR	G-GS	UT	ΑT	TT	TFL	Sacks	PBU	QBH	INT	FF	FR
2021	9-0	0	0	0	0	0	0	0	0	0	0
2022	1-0	0	0	0	0	0	0	0	0	0	0
Total	10-0	0	0	0	0	0	0	0	0	0	0



**Bryce Langston** Defensive Line 6-3 · 290 · So. · Sqd. Ocala, Fla. (Vanguard HS)

Enters third season with the Tigers ... Continues his development as a defensive lineman ... Majoring in sports administration.

#### **SOPHOMORE SEASON (2023)**

Posted two tackles vs. Grambling in Week 2.

#### **BRYCE LANGSTON'S CAREER HIGHS**

Tackles: 2 vs. Grambling, 2023 Tackles for Loss: 0.5 vs. Southern, 2022 Sacks: 0.5 vs. Southern, 2022

#### **BRYCE LANGSTON'S CAREER STATISTICS**

YEAR	G-GS	UT	ΑT	TT	TFL	SACKS	PBU	QBH	INT	FF	FR
2021	1-0	0	0	0	0	0	0	0	0	0	0
2022	2-0	0	1	1	0.5	0.5	0	0	0	0	0
2023	1-0	0	2	2	0	0	0	0	0	0	0
Totals	3-0	0	3	3	0.5	0.5	0	0	0	n	O



Jalen Lee **Defensive Tackle** 6-2 · 299 · Jr. · Trf. Watson, La. (Live Oak HS/Florida)

Louisiana product who joined the Tigers after transferring from Florida ... Spent 3 years with the Gators, appearing in 25 games with 4 starts ... Played nose tackle for the Gators where he recorded 19 tackles, 3.0 tackles for loss and 1.0 sacks during his three years in Gainesville ... One of Louisiana's top defensive line prospects for the Class of 2020 ... Played high school football at Live Oak where he was a 2-time all-district selection and a member of the Baton Rouge Advocate's All-Metro Team in 2019 ... Majoring in anthropology.

#### **JUNIOR SEASON (2023 at LSU)**

Posted one tackle at Mississippi State ... Recorded one tackle and a fumble recovery vs. Grambling.

#### JALEN LEE'S CAREER HIGHS (at Florida)

Tackles: 4 vs. Eastern Washington, 2022 Tackles for Loss: 1.0, 2x (Last: vs. Florida State, 2021) Sacks: 1 vs. Missouri, 2020

#### JALEN LEE'S CAREER STATS (2020-22 at Florida; 2023 at LSU)

TEAR	6-65	UI	ΑI	11	IFL	Sacks	PBU	GDH	IIVI	FF	FH
2020	5-0	1	1	2	1.0-7	1.0-7	0	0	0	1	0
2021	8-1	4	5	9	1.5-6	0	0	0	0	0	0
2022	12-3	0	8	8	0.5-0	0	0	0	0	0	0
2023	3-0	0	2	2	0	0	0	0	0	0	1
Totals	28-4	5	16	21	3.0-13	1.0-7	0	0	0	0	1



Mason Lunsford Offensive Line 6-7 · 305 · Jr./Trf. Knoxville, Iowa (Good Counsel HS/Maryland)

Transfer offensive lineman who joined the Tigers during the summer of 2023 ... Spent 4 years at Maryland, seeing action in 29 games with 26 starts ... Helped Maryland to an 8-5 mark and a win over North Carolina State in the Duke's Mayo Bowl in 2022 ... Joins the Tigers after seeing action on 1,670 offensive snaps during his 4 years with Maryland ... Majoring in general business.

#### JUNIOR SEASON (2023 at LSU)

Made LSU debut in a reserve role at tackle vs. Grambling.



Kimo Makane'ole 6-4 · 310 · So · Sqd. Niceville, Fla. (Niceville HS)

Enters third season with the Tigers in 2023 ... Provides depth on the offensive line ... Has continued to develop under the direction of offensive line coach Brad Davis ... Can play any position on the offensive line ... Standout on both sides of the ball in high school ... Majoring in sport administration ... Nickname is

#### **SOPHOMORE SEASON (2023)**

Played in a reserve role in Week 2 vs. Grambling.



Princeton Malbrue **Defensive End** 6-2 · 220 · So./1L Carencro, La. (Lafayette Christian Academy/ **Northwestern State)** 

- 2022 SEC Academic Honor Roll
- · 2021 Southland Conference Academic Honor Roll
- 2020 Southland Conference Academic Honor Roll

Enters second season with the Tigers ... Transferred to LSU from Northwestern State following the 2021 season ... Lends depth to the defensive line and also sees action on special teams ... Appeared in 5 games in his first season at LSU in 2022 ... Appeared in 7 games at Northwestern State with 3 starts .. Standout in the classroom as well ... SEC Academic Honor Roll in 2022 ... Brother played football at UL-Lafayette ... Cousin Darnell Lazare played basketball at LSU ... Majoring in sport administration.

#### SOPHOMORE SEASON (2023 at LSU)

Recorded one tackle at Ole Miss ... Posted two tackles in Week 2 vs. Grambling.

#### PRINCETON MALBRUE'S CAREER HIGHS

Tackles: 4 vs. Southern, 2022

Tackles for Loss: 2.0 vs. McNeese, Spring 2021 (at Northwestern State) Sacks: 1.0 vs. McNeese, Spring 2021 (at Northwestern State)

#### PRINCETON MALBRUE'S CAREER STATISTICS

YEAR	G-GS	UT	ΑT	TT	TFL	SACKS	PBU	QBH	INT	FF	FR
2021 Spring NW State	5-3	5	3	8	2.0-6	1.0-5	1	0	0	0	0
2021 NW State	2-0	4	1	5	0	0	0	0	0	0	0
2022 LSU	5-0	2	2	4	0	0	0	0	0	0	0
2023 LSU	5-0	0	3	3	0	0	0	0	0	0	0
NW State Totals	7-3	9	4	13	2.0-6	1.0-5	1	0	0	0	0
LSU Totals	10-0	2	5	7	0	0	0	0	0	0	0
College Totals	17-3	11	9	20	2.0-6	1.0-5	1	0	0	0	0



Mac Markwav 6-4 · 242 · Fr. · HS St. Louis, Mo. (De Smet Jesuit)

Early enrollee for the Tigers ... Took part in spring drills and impressed coaches with his ability ... A true tight end - great in the running game and will be an asset in the passing game ... Majoring in sports

#### **TRUE FRESHMAN SEASON (2023)**

Made first career start at Mississippi State and caught one pass for five yards.



**Marlon Martinez** 

6-5 · 330 · Sr. · 3L Fort Lauderdale, Fla. (St. Thomas Aquinas High School)

Senior lineman with the ability to play any position on the line of scrimmage, including center ... Took the majority of the reps with the No. 1s during the spring at center due to returning starter Charles Turner being out ... Established himself as a dependable backup during the 2022 season as well as a contributor in punt protection ... Pressed into action at center early in first half of LSU's Citrus Bowl win over Purdue and had a dominant performance ... Entered 2023 season having appeared in 33 games with 4 starts ... Started at center in LSU's win over UAB in 2022 and had 3 starts at right guard in 2021 ... Entered 2023 with 649 total career snaps, which includes 149 on special teams ... Majoring in marketing.

#### **SENIOR SEASON (2023)**

Has seen playing time in Weeks 1-6 vs. Florida State, Grambling, Mississippi State, Arkansas, Ole Miss and Missouri



Jackson McGohan Tight End 6-3 · 235 · Fr. · HS Miamisburg, Ohio (Miamisburg HS)

Enrolled at LSU in January and took part in spring drills ... Outstanding tight end who will help in both the running and passing games ... Majoring in mass communications.

#### HIGH SCHOOL

One of the nation's top tight end prospects and one of the elite players in the Class of 2023 for the state of Ohio ... Named to the All-Southwest Ohio team in both 2021 and 2022 ... First team Greater Western Ohio Conference in 2022 ... Led the Greater Western Ohio Conference with 52 catches for 941 yards and 11 TDs in 2022 ... Had season-high 11 receptions for 102 yards and a pair of TDs in season finale ... As a junior in 2021, caught 47 passes for 699 yards and 10 TDs ... A consensus 3-star prospect ... Rated as the nation's No. 25 prep tight end for this class by 247Sports and No. 26 by On3.



Paul Mubenga Offensive Line 6-4 · 291 · Fr. · HS Buford, Ga. (Buford)

#### **HIGH SCHOOL**

Outstanding offensive line prospect from Georgia powerhouse Buford High School ... Team won three state championships from 2019-21 ... Rated with 3-stars in the On3 Composite ... Started playing football as a freshman in high school and has shown improvement each season ... Grew up playing soccer ... Moved to the United States from the Democratic Republic of the Congo in 2017 ... Comes from same high school that produced LSU's NFL long snappers in Reid and Blake Ferguson.



**Malik Nabers** 6-0 · 199 · Jr. · 2L Lafayette, La. (Southside HS)

- · 2023 SEC Co-Offensive Player of the Week vs. Mississippi State
- · 2023 Citrus Bowl MVP
- · 2021 Freshman All-SEC (SEC Coaches)

One of the nation's top receivers heading into the 2023 season ... Coming off best year as a Tiger with 72 receptions for 1,017 yards and 3 TDs ... Led the SEC in receptions in 2022 and ranked No. 2 in the league in receiving yards ... Became the 10th 1,000-yard receiver in school history when he went over the mark against Purdue in the Citrus Bowl ... Named MVP of LSU's Citrus Bowl win over Purdue ... In 25 career games, has caught at least 1 pass in 24 times ... Entered 2023 having caught a pass in 18 straight games, a streak that dates back to his 2-catch effort vs. Arkansas on Nov. 13, 2021 ... Only game without a catch came at Alabama on Nov. 6, 2021 ... Electric wide receiver who makes plays all over the field ... Developing into a team leader ... Can play either the slot or on the outside ... Is a natural at the position ... Very fluid, making his play look almost effortless ... Much more than just a pass-catcher ... Can block and is a player who must be accounted for on every down ... Is a threat to score or make a big play every time he gets his hands on the ball ... Reliable receiver with tremendous hands ... Good after the catch ... Elusive runner who is difficult to track down and tackle ... Missed his senior season of high school football after being ruled ineligible after transferring schools between junior and senior seasons ... Over the summer joined 10 teammates in LSU's Study Abroad program that took them on a 10-day trip to Senegal ... Majoring in mass communications.

#### JUNIOR SEASON (2023)

Logged six catches for 146 yards and a 29-yard TD in win at Missouri; the touchdown provided the go-ahead points wtih 2;58 left in the game ... Recorded eight receptions for 102 yards at Ole Miss Caught eight passes for 130 yards and two TDs covering eight and 20 yards vs. Arkansas ... Voted SEC Co-Offensive Player of the Week (with teammate QB Jayden Daniels), as he had 13 receptions for 239 yards and two first-half touchdown covering 26 and 33 yards at Mississippi State; Nabers tied the LSU record for most receptions in a half, as he logged 10 catches for 188 yards in the first half, matching the first-half total of Josh Reed at Alabama in 2001 ... Nabers' total of 239 receiving yards was the fourth-highest single-game mark in LSU history, and his total of 13 receptions was No. 5 in the Tigers' single-game annals ... Recorded five catches for 87 yards, including a 7-yard TD, vs. Grambling ... Started in the season opener against Florida State and recorded 6 receptions for 67 yards... Surpassed 1,500 career receving yards at LSU... Now has 19 consecutive games with a reception... Has caight 5 or more passses in a game 11 times

#### MALIK NABERS' CAREER HIGHS

Receptions: 13 at Mississippi State, 2023

Receiving Yards: 239 at Mississippi State, 2023

Receiving TDs: 2, 2x - vs. Arkansas, 2023; at Mississippi State, 2023

Long Reception: 75 vs. Purdue, 2023 Citrus Bowl

#### MALIK NABERS' CAREER RECEIVING STATISTICS

#### G-GS No. Yards TD Long YEAR 2021 11-6 28 417 4 67 (TD) 1.017 2022 14-11 72 3 75 (TD) 46 771 6-6 TOTALS 31-23 146 2,205 13 75 (TD)




Javen Nicholas Wide Receiver 5-9 · 181 · Fr. · RS New Orleans, La. (St. Augustine High School)

Joined the Tigers as a preferred walk-on in 2022 ... Speedy receiver who can also help in the return game ... Standout at St. Augustine High School in New Orleans ... Attended same high school as former LSU standouts Tyrann Mathieu and Leonard Fournette ... Fournette actually presented Nicholas with the No. 5 jersey in the spring of 2021 ... The No. 5 jersey was the same number Fournette wore during his prep days at St. Aug ... Majoring in finance

#### TRUE FRESHMAN SEASON (2022)

Appeared in four games ... Caught one pass for 2 yards in Citrus Bowl win over Purdue ... Returned two kickoffs for 36 yards ... Had 18-yard kickoff return vs. Southern in LSU debut and followed that with another 18-yard kickoff return in win over Mississippi State ... Also played against New Mexico.



**Garrett Nussmeier** 6-1 · 202 · So. · 2L Lake Charles, La. (Flower Mound (Texas) - Marcus High School)

- · 2022 SEC Academic Honor Roll
- 2021 SEC Academic Honor Roll

Enters third season with the Tigers ... Coming off an outstanding spring and has developed into an elite quarterback ... Continues to push returning starter Jayden Daniels every day in practice . Prepares each day and each game week as if he's the starter ... Takes reps with the 1s each week .. Has the "it" factor ... Vocal player on the field with a big arm and a lot of confidence ... Has the ability to extend plays with his feet ... Can make all the throws necessary to win in the SEC ... Truly a student of the game, learning the position from his dad Doug, who played quarterback in the NFL ... His dad is the quarterbacks coach for the LA Chargers ... Born in Lake Charles, Louisiana, but spent part of his childhood living in Tuscaloosa and Gainesville ... Two-time member of the SEC Academic Honor Roll in 2021 and 2022 ... Majoring in mass communications ... Graduated high school early and enrolled at LSU in the spring of 2021, taking part in spring drills ... Entered 2023 season having appeared in 11 games at LSU, completing 81-of-141 passes for 1,129 yards and 7 touchdowns.

#### SOPHOMORE SEASON (2023)

Completed one of three passes for six yards at Mississippi State ... Completed 4-of-6 passes for 48 yards vs. Grambling; also scored on a 1-yard TD QB sneak

#### **GARRETT NUSSMEIER'S CAREER PASSING HIGHS**

Pass attempts: 31 vs. Arkansas, 2021

Pass completions: 18 vs. Arkansas, 2021

Pass yards: 294 vs, Georgia, 2022 SEC Championship Game
Pass TDs: 2, 2x (Last: vs. Purdue, 2023 Citrus Bowl; First: vs. Georgia, 2022 SEC Championship Game) Had intercepted: 2, 2x (Last: vs. Southern, 2022; First: vs. Arkansas, 2021)

Long pass: 75 vs. Purdue, 2023 Citrus Bowl

#### **GARRETT NUSSMEIER'S CAREER RUSHING HIGHS**

Rush attempts: 2 vs. Arkansas, 2021 Rush yards: 1 vs. Grambling, 2023 Long rush: 1 vs. Grambling, 2023

#### **GARRETT NUSSMEIER'S CAREER STATISTICS**

#### PASSING

YEAR	G-GS	COMP	ATT	INT	YDS	TD	LONG
2021	4-0	29	57	2	329	2	33
2022	7-0	52	84	4	800	5	75 (TD)
2023	3-0	5	11	0	54	0	29
Total	14-0	86	152	6	1,183	7	75 (TD)

#### DUCLING

HUSHII	10			
YEAR	ATT	YDS	TD	LONG
2021	5	-46	0	0
2022	1	-13	0	0
2023	1	1	1	1
Total	7	-58	1	1



**Ovie Oghoufo** 

6-3 · 239 · Sr. · Trf. Lathrup Village, Mich. (Harrison High School/Notre Dame/Texas)

Joined the Tigers in January of 2023 and will play his final season of college football at LSU ... Proven to be a dominant edge rusher with 16.5 career tackles for loss and 13 sacks ... Spent first 3 years of college at Notre Dame playing for Brian Kelly ... Transferred to Texas where he played in 2021 and 2022 ... Came to LSU with 45 games of collegiate experience, starting 20 times (all at Texas) ... Tallied 118 career tackles prior to arriving at LSU ... Joined the Tigers after starting 20 games over the past 2 seasons at Texas, including 12 of the 13 games he appeared in during the 2022 season ... Twice named to the Big 12 Commissioner's Honor Roll at Texas ... Appeared in both the 2020 ACC Championship game and later against Alabama in the CFP National Semifinal at the Rose Bowl while at Notre Dame

#### SIXTH-YEAR SENIOR SEASON (2023 at LSU)

Recorded two tackles and one QB hurry at Missouri ... Logged three tackles at Ole Miss ... Recorded two tackles and one PBU vs. Grambling .. Posted three tackles in season opener vs. Florida State.

#### OVIE OGHOUFO CAREER HIGHS (at Notre Dame and Texas)

Tackles: 8 vs. Oklahoma State, 2021

Tackles for loss: 2.0, 2x (Last: 2.0 vs TCU, 2022; First: at Texas Tech, 2022

Sacks: 1.0, several times (Last: vs. Rice, 2022)

#### **OVIE OGHOUFO CAREER STATISTICS (at Notre Dame, Texas and LSU)**

YEAR	G-GS	UT	ΑT	TT	TFL	Sacks	PBU	QBH	INT	FF	FR
2018 (at ND)	0	Re	dshir	ted -							
2019 (at ND)	9-0	1	11	12	1.0-4	1.0-4	1	3	0	0	0
2020 (at ND)	11-0	7	3	10	1.5-9	1.5-9	2	1	0	0	0
2021 (at UT)	12-8	21	21	42	5.5-13	2.0-7	2	2	0	0	0
2022 (at UT)	13-12	20	34	54	8.5-22	8.5-22	3	4	0	2	0
2023 (at LSU)	5-4	5	5	10	0	0	0	1	0	0	0
Total	50-24	54	74	128	16.5-48	13.0-42	8	11	0	2	0



Kyle Parker 5-11 · 190 · Fr. · HS Allen, Texas (Lovejoy)

Enrolled at LSU in January and took part in spring practice ... Another member of LSU's highly-touted group of receivers for the 2023 class ... Majoring in mass communications.

#### **HIGH SCHOOL**

Consensus 4-star receiver and one of the top players in the state of Texas ... Banked as high as No. 33 at his position by Rivals.com ... Ranked as the nation's No. 37 receiver by ESPN.com ... ... As a senior, caught 72 passes for 1,091 yards and 13 touchdowns as a senior ... Also had 251 return yards on punts and kickoffs, 172 rushing yards on offense with 1,514 all-purpose yards with 19 total touchdowns ... Named first team District 7-5A Division II All-District in both 2021 and 2022 ... As a junior in 2021, caught 47 passes for 790 yards and 11 touchdowns ... Team posted a 12-2 mark in 2021 and reached the Texas 5A D-II regional finals ... In week 3 of senior season, caught 23 passes for 341 yards and 3 TDs vs. Argyle Kyle ... Standout on the track as well ... Clocked at 10.89 in the 100 meters and 23.04 in the 200.



Greg Penn III 6-2 · 235 · Jr. · 2L Baltimore, Md. (DeMatha Catholic)

Returning starter at linebacker for the Tigers ... Started all 14 games at linebacker in 2022, finishing second on the team in tackles with 78 ... Emerged as a potential standout on the LSU defense late in the  $2021\,season\dots Carried\,that\,over\,into\,an\,outstanding\,spring\,and\,then\,reaped\,those\,benefits\,to\,in\,2022\,to$ have his best season to date ... An every-down linebacker with good speed and the ability to make plays sideline-to-sideline ... Development has flourished in his time with defensive coordinator Matt House . Tremendous practice player and was praised as such by former LSU All-America Damone Clark .. Majoring in sport administration.

#### JUNIOR SEASON (2023)

Posted six tackles at Missouri ... Recorded 11 tackles at Ole Miss ... Logged a career-high 12 tackles vs. Arkansas with 1.0 sack (-5 yards) and one PBU ... Recorded three tackles at Mississippi State ... Posted five tackles, 0.5 tackled for loss and his first career interception vs. Grambling ... Logged three tackles in season opener vs. Florida State.

#### **GREG PENN'S CAREER HIGHS**

Tackles: 12 vs. Arkansas, 2023 Tackles for loss: 2.5 at Arkansas, 2022 Sacks: 1.0 vs. Arkansas, 2023

#### **GREG PENN'S CAREER STATISTICS**

YEAR	G-GS	UT	ΑT	TT	TFL	Sacks	PBU	QBH	INT	FF	FR
2021	10-1	5	6	11	0-0	0-0	0	0	0	0	0
2022	14-14	42	36	78	6.0-15	0-0	3	3	0	0	1-0
2023	6-5	15	25	40	1.5-5	1.0-5	1	0	1	0	0
Totals	30-20	62	67	129	7.5-20	1.0-5	4	3	1	0	1-0



Harold Perkins Jr. 6-1 · 220 · Fr. New Orleans, La. (Cypress Park High School)

- · 2022 First Team All-SEC (AP)
- · 2022 Second Team All-SEC (Coaches)
- · 2022 Freshman All-America (Football Writers Association of America, The Athletic, **College Football News)**
- · 2022 True Freshman All-America (ESPN)
- · 2022 Freshman All-SEC (Coaches)
- · 2022 Walter Camp National Defensive Player of the Week vs. Arkansas
- · 2022 SEC Defensive Player of the Week vs. Arkansas
- · 2022 SEC Defensive Player of the Week vs. Alabama
- · 2022 SEC Freshman of the Week vs. Ole Miss
- · 2022 LSU Percy E. Roberts Defensive Player of the Year
- · 2022 First-Year SEC Academic Honor Roll

All-around outstanding linebacker who terrorized opposing quarterbacks during his first year with the Tigers in 2022 ... Will look to bring his game to the next level as a sophomore as an every-down player for the Tigers in 2023 ... Had as big an impact on LSU's 2022 SEC Western Division title as any player on the team ... Proved to be a game-plan wreaker for opposing offenses as a true freshman ... Played in all 14 games in 2022, starting 8 times ... Earned conference honors from the SEC for 3 consecutive weeks - SEC Freshman of the Week vs. Ole Miss; SEC Defensive Player of the Week vs. Alabama and Arkansas ... Named Walter Camp National Defensive Player of the Week vs. Arkansas ... Finished true freshman season with 72 tackles, 13.0 tackles for loss and 7.5 sacks ... A player who does everything really well on defense and yet is still learning to be a college linebacker ... A year ago, made plays with sheer athleticism, tracking down quarterbacks in the backfield ... Used the spring to continue his development as a college linebacker ... Has all of the tools to take his game to the next level ... Possesses tremendous speed, strength and instincts ... Makes plays in the backfield and sideline to sideline ... Difficult to block Established himself both on the field and in the classroom during his first year on campus, earning SEC Academic Honor Roll distinction ... Born in New Orleans, but family was forced to relocate to the Houston-area following Hurricane Katrina in 2005 ... Calls New Orleans his hometown ... Majoring in sports administration ... Will wear No. 4 in 2023 after wearing No. 40 in 2022.

#### **SOPHOMORE SEASON (2023)**

Posted three tackles, including 1.0 tackle for loss (-3 yards), at Missouri while also recording one interception, one PBU and one QB hurry ... Recorded nine tackles, including one tackle for loss (-3 yards), at Ole Miss ... Logged six tackles, 1.0 sack (-9 yards), 1.5 tackles for loss (-11 yards) and two forced fumbles vs. Arkansas ... Recorded four tackles, 1.0 sack (-3 yards), 2.0 tackles for loss (-4 yards) and one PBU at Mississippi State ... Posted one tackle in the Grambling game, along with one PBU and one QB hurry ... Started in the season opener against Florida State and recorded five tackles.

#### **HAROLD PERKINS' CAREER HIGHS**

Tackles: 10 vs. Georgia, 2022 SEC Championship Game Tackles for Loss: 3.0 at Arkansas, 2022 Sacks: 3.0 at Arkansas, 2022 QB hurries: 3, 2x (Last: vs. Alabama, 2022; First: vs. Ole Miss, 2022) Interceptions: 1, 2x - at Missouri, 2023; at Auburn, 2022 Pass Breakups: 1, 5x (Last: at Missouri, 2023; First: vs. Alabama, 2022) Forced Fumble: 2, 2x (vs. Arkansas, 2023; at Arkansas, 2022) Fumble Recovery: 0

#### HAROLD PERKINS' CAREER STATISTICS

YEAR	G-GS	UT	ΑT	TT	TFL	SACKS	PBU	QBH	INT	FF	FR
2022	14-8	39	33	72	13.0-75	7.5-59	2	14	1-3	4	0
2023	6-6	14	14	28	5.5-21	2.0-12	3	2	1-0	2	0
Totals	20-14	53	47	100	18.5-96	9.5-74	5	16	2-3	6	0



**Ka'Morreun Pimpton** 6-6 · 227 · Fr. · HS Fort Worth, Texas (North Crowley)

#### **HIGH SCHOOL**

A consensus 4-star prospect and one of the nation's top tight ends in the Class of 2023 ... Ranked as the nation's No. 6 tight end prospect and No. 55 overall for the state of Texas by On3 ... Had breakout season in 2022, catching 49 passes for 951 yards and 16 TDs at North Crowley ... As a junior, had 277 receiving yards and a pair of TDs ... Finished high school career with 85 receptions for 1,326 yards and 21 TDs ... Excels in track and field as well ... Won District 1-5A meet in the discus in 2021 with a throw of 143-9 and finished third in the shot put at 46-6 ... District champ in the shot put and finished second in the discus in 2022 ... Finished seventh in the 2022 Texas 5A state outdoor meet in the shot put with a toss of 52-09 ... Had a personal record of 54-10 feet in the shot put at the 2022 Texas UIL 5A Region meet, finishing second overall ... Advanced to 5A state meet in 2022 in the discus with a personal record throw of 160-10 in the UIL 5A Regional ... Played at Brewer High School before transferring to North Crowley as a



Khai Prean 6-0 · 193 · Fr. · HS Belle Rose, La. (St. James)

#### HIGH SCHOOL

One of the top players in the state of Louisiana for the Class of 2023 ... Consensus 4-star wide receiver according to On3 ... Ranked as high as the nation's No. 18 wide receiver prospect by 247Sports.com .. Caught 61 passes for 1,097 yards and 14 TDs as a senior at St. James High School ... Averaged 18.0 yards per catch in leading St. James to the Division III non-select semifinals ... Selected to Baton Rouge Advocate All-Metro Team for Class 3A and below following 2022 season ... First team Class 3A All-State in 2022 ... Played at Ascension Catholic before transferring to St. James High School for his senior season ... Ran for 897 yards and 14 TDs as a sophomore at Ascension Catholic ... Clocked at 10.94 in the 100 and 21.7 in the 200 on the track ... At the 2021 LHSAA Outdoor Meet, finished second in the 200 meters (22.50) and second in the 100 (11.14).



Damian Ramos 6-2 · 185 · So. · 1L Baltimore, Md. (St. Paul's High School)

#### · 2022 Freshman All-SEC (Coaches)

Enters third season with the Tigers after joining the team as a walk-on in the fall of 2021 ... Emerged as LSU's starting placekicker during camp last year and converted 10-of-14 field goals and 55-of-57 point-after attempts in the 2022 season ... Earned 2022 Freshman All-SEC honors ... Strong leg with the ability to kick 50-yard field goals ... Outstanding accuracy ... Majoring in entrepreneurship.

#### **SOPHOMORE SEASON (2023)**

Made two field goals at Misssouri, including a career-best 48-varder and a 29-varder ... Booted a 20-yard field goal with five seconds remaining to lift LSU to 34-31 win over Arkansas; also kicked a 24-yard FG in the game ... 2-for-2 in FGs at Mississippi State, covering 22 and 41 yards ... 9-for-9 in PATs in Grambling game ... 1-for-1 in field goal attempts in season opener against Florida State when he connected on a 36-yard field goal to put LSU ahead 17-14 heading into halftime.

#### DAMIAN RAMOS' CAREER HIGHS

Field Goals: 2, 4x (Last: at Missouri, 2023; First: vs. Arkansas, 2022) Field Goals Attempted: 3 at Missouri, 2023 Long Field Goal: 48 at Missouri, 2023 PATs: 9 vs. Grambling, 2023 PATs Attempted: 9 vs. Grambling, 2023 Points Scored: 12 at Missouri, 2023

#### **DAMIAN RAMOS' FIELD GOALS** 6-of-8

In Tiger Stadium: In Road Games: 8-of-10 In Neutral Site Games: 3-of-5 On Natural Grass: 10-of-13 On Turf: 7-of-10

#### **DAMIAN RAMOS' CARFFR STATISTICS**

_	DAMILAN HAMOO CANEELI CIATIOTICO													
ΥI	EAR	G	FGM-FGA	<20	20-29	30-39	40-49	50+	LONG	PAT	POINTS			
20	)22	14	10-14	0-0	2-2	6-9	2-3	0-0	47	55-57	85			
20	23	6	7-9	0-0	4-5	1-1	2-2	0-1	48	34-34	55			
To	tals	20	17-23	0-0	6-7	7-10	4-5	0-1	48	89-91	140			



Slade Rov Long Snapper 6-2 · 220 · Jr. · 1L Charlotte, N.C. (South Mecklenburg HS/East Carolina)

· 2022 SEC Academic Honor Roll

Enters second year at LSU after transferring from East Carolina in the summer of 2022 ... LSU's starting long snapper for punts and placekicks ... Appeared in all 14 games for the SEC Western Division Champion Tigers as a sophomore in 2022 ... Prior to LSU, served as East Carolina's long snapper as he helped the Pirates to a 7-5 mark and a berth in the Military Bowl in 2021 ... Entering 2023 season, college career included 26 games with 239 total special teams snaps (105 punts, 134 placekicks) ... Excellent

student ... Named to the 2022 SEC Academic Honor Roll ... Also earned a spot on the Dean's List at LSU during the summer of 2022 ... Took part in LSU's Study Abroad program in May of 2023 when he joined 10 of his teammates on a 10-day trip to Senegal ... Majoring in management.



Sage Ryan Defensive Back 5-11 · 203 · So · 1L Lafayette, La. (Lafayette Christian Academy)

Enters third season with the Tigers in 2023 ... Has shown steady improvement in each of his 2 previous seasons at LSU ... Versatile defensive back who can play either safety or the nickel position ... Ability to make plays all over the secondary ... Ball hawk with a knack for locating the football ... Can cover and tackle with equal ability ... Also a special teams contributor ... Uncle is former LSU standout linebacker Trev Faulk and is also related (cousin) to former Tiger All-America Kevin Faulk ... Older brother Shakeir was a standout at Northwestern State and played three seasons in the CFL ... Appeared in 4 games with a pair starts at safety as a true freshman in 2021 ... Majoring in sports administration.

#### **SOPHOMORE SEASON (2023)**

Posted three tackles at Missouri ... Recorded career-best seven tackles, including two tackles for loss (-2 yards, at Ole Miss ... Logged one tackle vs. Arkansas ... Posted three tackles and 1.0 tackle for loss (-1 yard) at Mississippi State ... Recorded three tackles in season opener vs. Florida State.

#### **SAGE RYAN'S CAREER HIGHS**

Tackles: 7 at Ole Miss, 2023 Tackles for loss: 2.0 at Ole Miss, 2023 Sacks: 0

Interceptions: 0

Passes Defended: 1, 3x (Last: at Auburn, 2022; First: vs. Florida, 2021)

Fumble Recoveries: 2 vs. Southern, 2022

Forced Fumbles: 1, 2x (Last: vs. Alabama, 2022; First: vs. Tennessee, 2022)

#### **SAGE RYAN'S CAREER STATISTICS**

YEAR	G-GS	UT	ΑT	TT	TFL	Sacks	PBU	QBH	INT	FF	FR
2021	4-2	2	4	6	0-0	0-0	2	0	0	0	0
2022	14-1	13	10	23	0-0	0-0	1	1	0	2	2-0
2023	6-3	9	8	17	3.0-3	0-0	0	0	0	0	0
Totals	24-6	24	22	46	3.0-3	0-0	3	1	0	2	2-0



André Sam Safety 6-1 · 180 · Sr./Trf. Iowa, La. (Iowa High School/McNeese/Marshall)

- · 2021 First Team All-Southland Conference (at McNeese)
- · 2020 First Team All-Southland Conference (at McNeese)

Transfer safety who joined the Tigers following the spring semester in 2023 ... Spent four years at McNeese before transferring to Marshall in the spring of 2022 ... Entered 2023 season with 55 career appearances (43 at McNeese, 12 at Marshall) with 48 starts (38 at McNeese, 10 at Marshall) ... Entered 2023 season with 232 career tackles to go with 7 interceptions and 22 pass breakups ... Played against LSU in Tiger Stadium in 2021 when the Tigers hosted McNeese ... Advocates for children who have speech impediments ... Has had a nearly life-long battle with stuttering.

#### SUPER SENIOR SEASON (2023 at LSU)

Posted six tackles at Missouri ... Recorded career-high 14 tackles at Ole Miss ... Logged seven tackles, 0.5 tackle for loss (-1 yard) and one interception vs. Arkansas ... Posted four tackles and one PBU at Mississippi State ... Recorded five tackles in starting role vs. Grambling ... Started against Florida State in the season opener and recorded five tackes.

#### **ANDRE SAM'S CAREER HIGHS**

Tackles: 14 at Ole Miss, 2023 (at LSU) Tackles for Loss: 2.0 at James Madison, 2022 (at Marshall) Sacks: 0.5 vs. Lamar, Spring 2021 (at McNeese) Interceptions: 2 vs. Sam Houston State, Spring 2021 (at McNeese) Pass Breakups: 3 vs. Sam Houston State, 2019 (at McNeese)

#### ANDRE SAM'S CAREER STATISTICS

YEAR	G-GS	UT	ΑT	TT	TFL	SACKS	PBU	QBH	INT	FF	FR
2018 McNeese	3-0	5	1	6	0	0	0	0	0	0	0
2019 McNeese	12-12	37	14	51	2.0-4	0	7	0	1-0	0	0
2020 McNeese	7-5	30	22	52	1.5-4	0.5-2	5	0	3-51	1	0
2021 McNeese	11-11	48	16	64	1.0-2	0	7	0	1-23	0	0
2022 Marshall	12-10	32	21	53	5.5-11	0	8	1	1-0	0	1-20
2023 LSU	6-6	26	15	41	1.0-2	0	2	0	1-0	0	0
McNeese Totals	33-28	120	53	173	4.5-10	0.5-2	19	0	5-74	1	0
Marshall Totals	12-10	32	21	53	5.5-11	0	8	1	1-0	0	1-20
LSU Totals	6-6	26	15	41	1.5-2	0	2	0	1-0	0	0
College Totals	51-44	178	89	267	11.0-23	0.5-2	29	1	7-74	1	1-20
	2018 McNeese 2019 McNeese 2020 McNeese 2021 McNeese 2021 McNeese 2022 Marshall 2023 LSU McNeese Totals Marshall Totals LSU Totals	2018 McNeese 3-0 2019 McNeese 12-12 2020 McNeese 7-5 2021 McNeese 11-11 2022 Marshall 12-10 2023 LSU 6-6 McNeese Totals 33-28 Marshall Totals 12-10 LSU Totals 6-6	2018 McNeese     3-0     5       2019 McNeese     12-12     37       2020 McNeese     7-5     30       2021 McNeese     11-11     48       2022 Marshall     12-10     32       2023 LSU     6-6     26       McNeese Totals     32-28     120       Marshall Totals     12-10     32       LSU Totals     6-6     26	2018 McNeese     3-0     5     1       2019 McNeese     12-12     37     14       2020 McNeese     7-5     30     22       2021 McNeese     11-11     48     16       2022 Marshall     12-10     32     21       2023 LSU     6-6     26     15       McNeese Totals     33-28     120     53       Marshall Totals     12-10     32     21       LSU Totals     6-6     26     15	2018 McNeese     3-0     5     1     6       2019 McNeese     12-12     37     14     51       2020 McNeese     7-5     30     22     52       2021 McNeese     11-11     48     16     64       2022 Marshall     12-10     32     21     53       2023 LSU     6-6     26     15     41       McNeese Totals     33-28     120     53     173       Marshall Totals     12-10     32     21     53       LSU Totals     6-6     26     15     41	2018 McNeese         3-0         5         1         6         0           2019 McNeese         12-12         37         14         51         20-4           2020 McNeese         7-5         30         22         52         1.5-4           2021 McNeese         11-11         48         16         64         10-2           2022 Marshall         12-10         32         21         53         5.5-11           2023 LSU         6-6         26         15         41         1.0-2           McNeese Totals         33-28         120         53         173         4.5-10           Marshall Totals         12-10         32         21         53         5.5-11           LSU Totals         6-6         26         15         41         1.5-2	2018 McNeese         3-0         5         1         6         0         0           2019 McNeese         12-12         37         14         51         2.0-4         0           2020 McNeese         12-12         37         14         51         2.0-4         0         0.5-2           2021 McNeese         11-11         48         16         64         1.0-2         0           2022 Marshall         12-10         32         21         53         5.5-11         0           2023 LSU         6-6         26         15         41         1.0-2         0           McNeese Totals         33-28         120         53         173         4.5-10         0.5-2           Marshall Totals         12-10         32         21         53         5.5-11         0           LSU Totals         6-6         26         15         41         1.5-2         0	2018 McNeese     3-0     5     1     6     0     0     0       2019 McNeese     12-12     37     14     51     2.0-4     0     7       2020 McNeese     7-5     30     22     52     15-4     0.5-2     5       2021 McNeese     11-11     48     16     64     1.0-2     0     7       2022 Marshall     12-10     32     21     53     5.5-11     0     8       2023 LSU     6-6     26     15     41     10-2     0     2       McNeese Totals     33-28     120     53     173     4.5-10     0.5-2     19       Marshall Totals     12-10     32     21     53     5.5-11     0     8       LSU Totals     6-6     26     15     41     1.5-2     0     2	2018 McNeese     3-0     5     1     6     0     0     0     0       2019 McNeese     12-12     37     14     51     2.0-4     0     7     0       2020 McNeese     7-5     30     22     52     15-4     0.5-2     5     0       2021 McNeese     11-11     48     16     64     1.0-2     0     7     0       2022 Marshall     12-10     32     21     53     5.5-11     0     8     1       2023 LSU     6-6     26     15     41     1.0-2     0     2     0       McNeese Totals     33-28     120     53     173     4.5-10     0.5-2     19     0       Marshall Totals     12-10     32     21     53     5.5-11     0     8     1       LSU Totals     6-6     26     15     41     1.5-2     0     2     0	2018 McNeese         3-0         5         1         6         0         0         0         0         0           2019 McNeese         12-12         37         14         51         2.0-4         0         7         0         1-0           2020 McNeese         7-5         30         22         52         1.5-4         0.5-2         5         0         3-51           2021 McNeese         11-11         48         16         64         1.0-2         0         7         0         1-23           2022 Marshall         12-10         32         21         53         5.5-11         0         8         1         1-0           2023 LSU         6-6         26         15         41         1.0-2         0         2         0         1-0           Marshall Totals 12-10         32         21         53         5.5-11         0         8         1         1-0           Marshall Totals         12-10         32         21         53         5.5-11         0         8         1         1-0           LSU Totals         6-6         26         15         41         1.5-2         0         2         <	2018 McNeese   3-0   5   1   6   0   0   0   0   0   0   0   0   0



Shelton Sampson Jr. 6-3 · 187 · Fr. · HS Baton Rouge, La. (Catholic)

#### **HIGH SCHOOL**

Standout wide receiver at Catholic High School in Baton Rouge where he finished his prep career as the most accomplished player at his position in school history ... One of the top receiver prospects in the Class of 2023 ... Rated with 4-stars and No. 36 overall and No. 6 at his position in the On3 Composite . Ranked as high as No. 23 overall nationally and the No. 4 wide receiver by On3 ... Ranked No. 41 nationally by ESPN.com ... Capped his prep career with 140 receptions for 2,495 yards and 31 touchdowns ... Ranks No. 1 in school history in receptions, receiving yards and TDs ... As a senior, caught 79 passes for 1,152 yards and 18 TDs becoming only the third player in Catholic history to reach 1,000 receiving yards in a season ... First team 5A All-State as both a junior and senior ... Named to 2022 Class 5A/4A All-Metro Football Team for Baton Rouge ... Hauled in 40 passes for 932 yards and 8 TDs as a junior ... Scored 192 points during his high school career, which ranks No. 7 all-time in school history ... In four years at Catholic, team went a combined 44-6 with two Louisiana Division I State Championships, three appearances in the state championship game and a pair of district titles ... High school teammates with LSU offensive lineman Emery Jones Jr ... Invited to participate in Under Armour All-America game ... His dad Shelton Sampson was a standout running back at Northwestern State from 2002-05.



Paris Shand

6-5 · 290 · Jr. · Trf. Toronto, Ontario, Canada (The Loomis Chaffee School/

Tremendous all-around athlete who joins the Tigers after transferring from Arizona ... Spent three years at Arizona, appearing in 24 games with 10 starts ... Standout basketball player as well ... Member of Canada's U16 National Team in 2017, winning a silver medal at the FIBA U16 Americas Championship in Argentina ... Born in Canada ... Played high school football at the Loomis Chaffee School in Windsor, Connecticut ... Dad Kevin Shand played college basketball at Duguesne, was a member of the Canadian National Team and played professionally overseas.

#### JUNIOR SEASON (2023 at LSU)

Logged one tackle and a 0.5 tackle for loss at Ole Miss ... Recorded one tackle vs. Arkansas ... Posted one tackle for loss (-5 yards) at Missisippi State.

#### PARIS SHAND'S CAREER HIGHS (at Arizona)

Tackles: 5 vs. San Diego State, 2022

Tackles for Loss: 1.5, 2x (Last: vs. Mississippi State, 2022)

Sacks: 1.5 vs. Mississippi State, 2022

#### PARIS SHAND'S CAREER STATS (2020-22 at Arizona: 2023 at LSU)

YEAR	G-GS	UT	ΑT	TT	TFL	Sacks	PBU	QBH	INT	FF	FR	
2020	4-0	2	0	2	1.0-2	1.0-2	0	0	0	0	0	
2021	11-3	8	8	16	2.0-7	1.5-6	0	2	0	0	0	
2022	9-7	12	11	23	2.5-15	2.5-15	0	0	0	2	1-0	
2023	6-0	1	3	4	1.5-5	0	0	0	0	0	0	
Totals	30-10	23	22	45	7.0-29	5.0-23	0	2	0	2	1-0	



**Maason Smith Defensive Tackle** 6-5 · 300 · So. · 1L Houma, La. (Terrebonne HS)

- · 2021 Freshman All-America (Football Writers Association of America)
- · 2021 Freshman All-SEC

Enters third season with the Tigers ... One of the nation's top defensive linemen despite missing all but one quarter of the 2022 season ... Fully recovered and enters 2023 with no limitations ... Injured knee in first quarter of 2022 season-opener against Florida State  $\dots$  Used his time off the field to serve as a mentor to the defensive linemen ... Despite injury, was still involved in every aspect of the team and serves as a team leader and an ambassador for the program ... Redshirted in 2022 ... Was in position for a breakout season in 2022 after earning Freshman All-America honors in 2021 ... The most imposing player on the LSU roster ... Extremely hard worker in all areas of the game - practice field, weight room and film room ... Strong, quick off the ball, and difficult to block ... Rarely gets beat 1-on-1 and often requires the attention of more than one offensive lineman ... Brings a great attitude to work each day ... Has the desire to be a great player ... Looked like an NFL veteran from the first time he stepped on

campus ... Rated as the nation's top prep defensive lineman for the Class of 2021 ... Enrolled at LSU early and took part in spring practice prior to his rookie season ... First player in LSU history to wear No. 0 ... Recorded 19 tackles, 5.0 tackles for loss and 4.0 sacks as a true freshman in 2021 ... Majoring in interdisciplinary studies.

#### **SOPHOMORE SEASON (2023)**

Registered four tackles and 1.0 sack at Missouri (-6 yards), along with one PBU and one QB hurry .. Logged two tackles and a 0.5 tackle for loss at Ole Miss ... Recorded two tackles vs. Arkansas ... Posted two tackles, one PBU and one QB hurry at Mississippi State ... Made 2023 season debut vs. Grambling, recording one tackle for loss (-2 yards).

#### **MAASON SMITH'S CAREER HIGHS**

Tackles: 6 vs. McNeese, 2021

Tackles for loss: 3.5 vs. McNeese, 2021 Sacks: 3.0 vs. McNeese, 2021

QB Hurries: 1, 3x (Last: at Missouri, 2023; First: at Ole Miss, 2021)

#### MAASON SMITH'S CAREER STATISTICS

YEAR	G-GS	UT	ΑT	TT	TFL	Sacks	PBU	QBH	INT	FF	FR
2021	9-4	13	6	19	5.0-29	4.0-25	0	1	0	0	0
2022	1-1	0	0	0	0	0	0	0	0	0	0
2023	5-5	5	6	11	2.5-8	1.0-6	2	2	0	0	0
Totals	15-10	18	12	30	7.5-37	5.0-31	2	3	0	0	0



# Omar Speights

6-1 · 235 · Sr./Trf. Philadelphia, Pa. (Crescent Valley HS/Oregon State)

- · 2022 First Team All-Pac 12 (Coaches)
- · 2022 Second Team All-Pac 12 (AP)
- · 2019 Freshman All-America (USA Today, FWAA, The Athletic)
- · 2019 Pac-12 Freshman of the Week vs. Washington

Standout linebacker who will factor heavily into LSU's defensive plans in 2023 ... Joined the Tigers in the spring of 2023 after transferring from Oregon State ... Went through spring drills and gained immediate respect from his teammates ... Emerged from spring as a player who will be a difference-maker for LSU this season as well as one who established himself as a team leader ... Four-year starter at linebacker at Oregon State ... First team All-Pac 12 in 2022 after leading Oregon State to a 10-win season ... Freshman All-America in 2019 ... Appeared in 45 games during his 4 years at Oregon State, starting 39 times ... Racked up 308 tackles, 25.0 tackles for loss and 5 sacks ... Graduated from Oregon State in December of 2022 with a degree in business administration ... Born and raised in Philadelphia, Pennsylvania ... His brother Jeromy also played football at Oregon State.

#### **SENIOR SEASON (2023 at LSU)**

Posted four tackles at Ole Miss ... Logged one tackle vs. Grambling ... Started in the season opener against Florida State and recorded a team-high 8 tackles in his first career game for LSU.

#### **OMAR SPEIGHTS' CAREER HIGHS**

Tackles: 18 vs. Washington, 2019

Tackles for Loss: 2.0, 2x (Last: vs. Florida, 2022 Las Vegas Bowl) Sacks: 1.0, 4x (Last: vs. Utah State, 2021 LA Bowl)

Interceptions: 1, 3x (Last: at Washington State, 2021)

Fumble Recovery: 1, 2x (Last: at USC, 2021)

#### **OMAR SPEIGHTS' CAREER STATISTICS**

YEAR	G-GS	UT	ΑT	TT	TFL	SACKS	PBU	QBH	INT	FF	FR
2019 (OSU)	12-6	43	30	73	7.5-30	3.5-21	3	2	1-3	0	1
2020 (OSU)	7-7	32	31	63	4.5-8	1.0-2	0	0	0	0	0
2021 (OSU)	13-13	33	56	89	5.0-13	0.5-2	1	2	24	0	1
2022 (OSU)	13-13	39	44	83	8.0-21	0-0	1	4	0	0	0
2023 (LSU)	3-3	4	9	13	0-0	0-0	0	0	0	0	0
Totals	48-42	151	170	321	25.0-72	5.0-25	5	8	3-1	0	2

LSU



Ashton Stamps 6-0 · 167 · Fr. · HS Harvey, La. (Archbishop Rummel)

#### TRUE FRESHMAN SEASON (2023)

Made first career LSU start at Ole Miss and logged six tackles ... Recorded two tackles and one PBU vs. Grambling



Bradyn Swinson 6-4 · 233 · Jr. · Trf. Douglasville, Ga. (Chapel Hill HS/Oregon)

Talented edge rusher who joined the Tigers after transferring from Oregon ... Signed with the Tigers in December of 2022 ... Spent 3 years at Oregon, appearing in 30 games with 1 start ... Highly-recruited prospect in the Class of 2020 ... Earned Pac-12 Defensive Lineman of the Week for his performance in Oregon's win over Ohio State in 2021.

#### JUNIOR SEASON (2023 at LSU)

Recorded two tackles, 1.0 sack (-10 yards) and a forced fumble at Missouri; the sack came on a thirdand-six play at the LSU 46 with under two minutes remaining in the game and LSU holding a three-point lead ... Posted three tackles, 0.5 tackle for loss (-1 yard), one PBU and one QB hurry vs. Arkansas ... Started at Mississippi State and recorded three tackles, one PBU and one QB hurry ... Provided one tackles and one QB hurry vs. Grambling ... Played in the season opener against Florida State and recorded 5 tackles, including one for a loss.

#### **BRADYN SWINSON'S CAREER HIGHS**

Tackles: 5, 3x (Last: vs. Florida State, 2023) Sacks: 1, 4x (Last: at Missouri, 2023)

#### **BRADYN SWINSON'S CAREER STATS**

YEAR	G-GS	UT	ΑT	TT	TFL	Sacks	PBU	JQBH	INT	FF	FR
2020 (Oregon	7-0	2	1	3	0	0	1	0	0	0	0
2021 (Oregon)	11-1	14	10	24	4.0-24	3.0-23	2	0	0	1	0
2022 (Oregon)	12-0	5	3	8	1.5-3	0	0	0	0	0	0
2023 (LSU)	6-1	5	9	14	2.5-17	1.0-10	2	5	0	1	0
Totals	36-2	26	23	49	8.0-44	4.0-33	5	5	0	2	0



**Mason Taylor** 6-5 · 245 · So./1L Plantation, Fla. (St. Thomas Aquinas High School)

- · 2022 Freshman All-SEC (Coaches, AP)
- · 2022 SEC Freshman of the Week vs. Alabama
- · 2022 SEC First-Year Academic Honor Roll

Outstanding young talent who made an immediate impact during his first season at LSU ... Goes into sophomore season as one of the nation's top tight ends after earning Freshman All-SEC honors in 2022 ... Entered 2023 season ranked second on LSU's all-time single-season list for receptions (38) and No. 3 in receiving yards (414) by a tight end ... Made Tiger Stadium erupt when he hauled in a 2-point conversion in overtime in LSU's 32-31 win over Alabama ... Does everything well on the football field ... Makes catches with ease, tremendous as a blocker in the running game especially when it comes to providing downfield blocks for a scrambling Jayden Daniels ... Comes from a football family as he dad Jason played 15 years in the NFL and is in the Pro Football Hall of Fame ... His uncle Zach Thomas is also a former NFL standout ... His brother Isaiah plays football at Arizona ... Last year, head coach Brian Kelly said of Mason Taylor, "we hit a home run with Mason Taylor. He's been outstanding, I've been blessed. I've had some great tight ends. I've got seven of them right now who are active in the NFL. And Mason Taylor is as good as any freshman tight end that I've had." ... Named to First-Year SEC Academic Honor Roll for the 2022-23 academic year ... Majoring in general business

Caught four passes for 27 yards at Missouri, including one for a three-yard TD ... Recorded five receptions for 61 yards at Óle Miss ... Caught three passes for 33 yards vs. Arkansas ... Started in the season opener against Florida State and tallied four receptions for 39 yards.

#### **MASON TAYLOR'S CAREER HIGHS**

Receptions: 6 vs. Georgia, 2022 SEC Championship Game Receiving Yards: 88 vs. Purdue, 2023 Citrus Bowl Receiving TDs: 1, 4x (Last: at Missouri, 2023; First: vs. Ole Miss, 2022) Longest Reception: 38 vs. Ole Miss, 2022

# MASON TAYLOR'S CAREER RECEIVING STATISTICS YEAR G-GS REC. YDS. TD LONG

38 (TD) 14-13 38 414 2022 3 5-5 19 160 38 (TD) TOTAL 19-18 55 574 4



**Brian Thomas Jr.** Wide Receiver 6-4 · 201 · Jr. · 2L Walker, La. (Walker HS)

A big-play threat in LSU's passing game ... Big target for the Tigers who possesses tremendous speed and great hands ... Creates mismatches with cornerbacks due to his size ... Outstanding leaping ability and rarely gets beat on a 50-50 ball ... Part of LSU's receiving rotation for past two years and will continue to be a significant contributor on offense ... A natural athlete who also excelled in basketball in high school ... Turned down opportunity to play Division I basketball at a number of schools to attend LSU ... Majoring in sports administration.

#### JUNIOR SEASON (2023)

 $Logged \ four \ receptions \ for \ 66 \ yards, including \ a \ 42-yard \ touchdown \ .... \ Caught \ eight \ passes \ for \ 124$ yards and three TDs at Ole Miss covering 20, 11 and 34 yards ... Recorded five catches for 133 yards and two TDs - each one covering 49 yards - vs. Arkansas ... Logged seven receptions for 60 yards at Mississippi State ... Caught six passes for 78 yards and two TDs (covering 26 and 10 yards) vs. Grambling . Started in the season opener against Florida State and recorded 7 receptions for 142 yards and a touchdown... Both his yards and receptions marked a carrer-high... 142 receiving yards was the fourth most by an LSU player in a season opener; it was also the first 100 yard receiving game of his career.

#### **BRIAN THOMAS' CAREER HIGHS**

Receptions: 8 at Ole Miss. 2023 Receiving Yards: 142 vs. Florida State 2023 Receiving TDs: 3 at Ole Miss, 2023 Longest Reception: 75 vs. Florida State, 2023

#### **BRIAN THOMAS' CAREER RECEIVING STATISTICS**

YEAR	G-GS	REC.	YDS.	TD	LONG
2021	12-9	28	359	2	42 (TD)
2022	13-6	31	361	5	57 (TD)
2023	6-5	37	603	9	75 (TD)
TOTAL	31-20	96	1,323	16	75 (TD)



**Peyton Todd** 6-5 · 240 · So. · Sqd. West Monroe, La. (West Monroe HS)

#### · 2021 SEC Academic Honor Roll

Two-year squad member for the Tigers heading into 2023 ... Redshirted as a true freshman in 2021 and then served as the backup punter to Jay Bramblett in 2022 ... LSU's backup holder on placekicks as well ... Appeared in 1 game during his career (vs. Purdue in the 2023 Citrus Bowl) ... Named to 2021 SEC Academic Honor Roll ... Majoring in Animal Science.

#### **REDSHIRT FRESHMAN SEASON (2022)**

Served as LSU's backup punter and holder for placekicks ... Played in 1 game, holding on a point-after touchdown in the Citrus Bowl win over Purdue.



Javien Toviano 6-1 · 199 · Fr. · HS **Arlington, Texas (Martin)** 

Enrolled at LSU in January and took part in spring drills ... One of the nation's top cornerbacks in the Class of 2023 ... Majoring in mechanical engineering.

#### **TRUE FRESHMAN SEASON (2023)**

Recorded two tackles at Mississippi State ... Posted two tackles vs. Grambling in Week 2.



Charles Turner III
Center
6-4 · 295 · Sr. · 3L
Canton, Ohio (IMG Academy)

#### · LSU Graduate (Interdisciplinary Studies), May 2023

Veteran offensive lineman who has developed tremendously under offensive line coach Brad Davis ... One of the top centers in the SEC going into 2023 ... Versatile player with the ability to play multiple positions on the offensive line if necessary ... Team leader ... Started 12 games at center for the Tigers in 2022 with LSU going 9-3 in those games ... Took over at center in 2022 after serving as a backup at the position in 2021 ... Very athletic player with complete understanding of the center position ... entered 2023 season having appeared in 27 games at LSU, starting 13 times (12 at center, 1 at right tackle) ... Graduated in May of 2023 with a degree in interdisciplinary studies.

#### **SENIOR SEASON (2023)**

LSU's starting center in Weeks 1-6 vs. Florida State, Grambling, Mississippi State, Arkansas, Ole Miss and Missouri.



West Weeks

6-2 · 238 · Jr./1L Watkinsville, Ga. (Oconee County High School/Virginia)

Enters second season at LSU in 2023 after transferring from Virginia ... Is joined on the LSU roster by his brother, Whit ... Whit signed with the Tigers in December of 2022 and enrolled at LSU in January ... Appeared in 14 games in his first year with the Tigers after playing in 11 games as a true freshman at Virginia in 2021 ... His dad, David, was a three-year starter on the offensive line for Georgia from 1991-95 ... Joined 10 of his teammates for LSU's Study Abroad program in May of 2023 that saw the group travel to Senegal for a 10-day trip ... Majoring in entrepreneurship.

#### **JUNIOR SEASON (2023)**

Recorded two tackles at Mississippi State ... Logged a team-high six tackles in win over Grambling.

#### **WEST WEEKS CAREER HIGHS**

Tackles: 8 vs. Pittsburgh, 2021

Tackles for loss: 2.0 vs. New Mexico, 2022

Sacks: 1.0, 2x (Last: vs. New Mexico, 2022; First: vs. Virginia Tech, 2021)

Interceptions: 0

Pass Breakups: 2 vs. Pittsburgh, 2021

#### WEST WEEKS CAREER STATISTICS (2021 at Virginia; 2022-23 at LSU)

YEAR	G-GS	UT	ΑT	TT	TFL	Sacks	PBU	QBH	INT	FF	FR
2021 Virginia	11-1	15	16	31	1.0-14	1.0-14	5	2	0	0	1-0
2022 LSU	14-0	15	13	28	3.0-4	1.5-3	0	0	0	1	0
2023 LSU	6-0	1	7	8	0	0	0	0	0	0	0
Virginia Totals	11-1	15	16	31	1.0-14	1.0-14	5	2	0	1	1-0
LSU Totals	20-0	16	20	36	3.0-4	1.5-3	0	0	0	0	0
College Totals	31-1	31	36	67	4.0-18	2.5-17	5	2	0	0	1-0



Whit Weeks
Linebacker
6-3 - 217 - Fr. - HS
Watkinsville, Ga. (Oconee County)

Enrolled at LSU in January and participated in spring practice ... Older brother West is also a linebacker for the Tigers ... Returned an interception for a touchdown in the spring game ... Dad played football at Georgia ... Majoring in entrepreneurship.

#### TRUE FRESHMAN SEASON (2023)

Recorded five tackles, including one tackle for loss (-2 yards), at Missouri ... Logged nine tackles at Ole Miss with 1.5 tackles for loss and two QB hurries ... Posted nine tackles vs. Arkansas, including 0.5 sack (-4 yards) and one QB hurry ... Made first career start at Mississippi State and led team with eight stops while adding one QB hurry ... Logged four tackles vs. Grambling.



Laterrance Welch

Lafayette, La. (Acadiana High School)

Talented cornerback who saw action in 13 games as a true freshman ... Most of his playing time came on special teams ... Had a great spring and has positioned himself for additional playing time in 2023 ... Tremendous in coverage and a good tackler ... Proven in practice to be difficult to throw on ... Does a good job of reading the ball and reacting on the pass ... Majoring in sport administration.

#### **SOPHOMORE SEASON (2023)**

Logged four tackles, 0.5 tackle for loss (-1 yard) and one PBU at Ole Miss ... Recorded one tackle at Mississippi State ... Posted one tackle in Week 2 vs. Grambling.

#### Laterrance Welch's CAREER HIGHS

Tackles: 2 vs. Southern, 2022 Tackles for loss: 0.5 at Ole Miss, 2023 Sacks: 0

Interceptions: 0

#### **Laterrance Welch's CAREER STATISTICS**

YEAR	G-GS	UT	ΑT	TT	TFL	Sacks	PBU	QBH	INT	FF	FR
2022	13-0	4	0	4	0-0	0-0	0	0	0	0	0
2023	6-0	1	5	6	0.5-1	0-0	1	0	0	0	0
Totals	19-0	5	5	10	0.5-1	0-0	1	0	0	0	0



# 68 Fitzgerald West Jr. Defensive Tackle

6-2 · 300 · Fr./RS Lafayette, La. (Lafayette Christian Academy)

Enters second year with the Tigers after seeing action on both sides of the ball as a true freshman in 2022 ... Goes into redshirt freshman season playing defensive tackle ... Helped fill in where needed when injuries hurt depth on the offensive and defensive lines last season ... Played a total of 5 games ... Saw action on offensive line against Southern and played on defensive line against New Mexico and Purdue ... Other action came on special teams vs. Mississippi State and UAB ... Joined the Tigers after a standout career on both sides of the ball at Lafayette Christian Academy ... Took part in LSU's Study Abroad program in May of 2023 when he joined 10 of his teammates on a 10-day trip to Senegal ... Majoring in management.

#### REDSHIRT FRESHMAN SEASON (2023)

Logged one tackle in Week 2 vs. Grambling.

#### FITZGERALD WEST'S CAREER HIGHS

Tackles: 1 vs. Grambling, 2023; vs. Purdue, 2023 Citrus Bowl Tackles for Loss: 0 Sacks: 0

#### FITZGERALD WEST'S CAREER STATISTICS

YEAR	G-GS	UT	ΑT	TT	TFL	Sacks	PBU	QBH	INT	FF	FR
2022	5-0	1	0	1	0-0	0-0	0	0	0	0	0
2023	1-0	0	1	1	0-0	0-0	0	0	0	0	0
Total	6-0	1	1	2	0-0	0-0	0	0	0	0	0



Quency Wiggins
Defensive End
6-6 · 265 · Fr./RS
Baton Rouge, La. (Madison Prep)

Defensive end prospect with huge upside ... Has all of the measurables and traits necessary to be a dominant defensive end for the Tigers – size, strength, work ethic, and determination to be great ... Showed a glimpse of what his future may hold with an outstanding performance vs. Purdue in the Citrus Bowl ... Had 4 tackles in bowl victory ... As a true freshman learned from some of the best at his position, working alongside the likes of BJ Ojulari and Ali Gaye each day in practice ... Local product who was a standout at Madison Prep in Baton Rouge ... Majoring in general business.

#### **TRUE FRESHMAN SEASON (2022)**

Appeared in 5 games ... Recorded 5 tackles, including a career-best 4 in win over Purdue in the Citrus Bowl ... Made LSU debut in win over Mississippi State ... Had first career tackle the following week in win over New Mexico ... Also played against Auburn and Tennessee ... Enrolled at LSU in January of 2022 and took part in spring practice.

#### **QUENCY WIGGINS' CAREER HIGHS**

Tackles: 4 vs. Purdue, 2023 Citrus Bowl Tackles for loss: 0 Sacks: 0

#### **QUENCY WIGGINS' CAREER STATISTICS**

YEAR	G-GS	UT	ΑT	TT	TFL	Sacks	PBU	QBH	INT	FF	FR
2022	5-0	3	2	5	0-0	0-0	0	0	0	0	0
2023	1-0	0	0	0	0-0	0-0	0	0	0	0	0
Totala	6.0	2	2	_	0.0	0.0	^	^	^	^	



27
Josh Williams
Running Back
5-9 · 200 · Sr. · 3L
Houston, Texas (The Kinkaid School)

- · LSU Graduate (Marketing) December, 2022
- · 2022 SEC Academic Honor Roll
- · 2021 SEC Academic Honor Roll
- · 2020 SEC Academic Honor Roll

Former walk-on to the team that has since earned a scholarship and become one of the top running backs on the LSU roster ... Enters fifth year with the Tigers in 2023 ... Has worked his way up from the scout team when he first arrived on campus to being one of the leading rushers for the Tigers ... Joined the team as a walk-on in 2019 and was awarded a scholarship after preseason camp in 2020 ...Turned down offers to some smaller Division I schools to attend LSU, a team that he was a huge fan of growing up ... Has proven to be a dependable back, both running the ball or in pass protection ... Equally as accomplished in the classroom, earning SEC Academic Honor Roll honors three times ... Graduated in December of 2022 with a marketing degree and with a 3.4 grade point average ... Pursuing an MBA ... Part of a group of LSU players who participated in the school's Study Abroad program in May of 2023, spending 10 days in Senegal ... Delivered the keynote speech at LSU's annual "Tribute", a graduation exercise for student-athletes held the night before graduation, in December of 2022 ... Recipient of the 2022 Percy E. Roberts Offensive Player of the Year Award for LSU.

#### SENIOR SEASON (2023)

Rushed twice for 10 yards at Missouri ... Carried once for 41 yards vs. Arkansas; also caught one pass for seven yards ... Rushed four times for 17 yards, inciuding a 1-yard TD, at Mississippi State ... Carried six times for 43 yards vs. Grambling ... Rushed for 44 yards in the season opener against Florida State.

#### JOSH WILLIAMS' CAREER HIGHS

Rushing attempts: 18 at Arkansas, 2022 Rushing yards: 118 at Arkansas, 2022 Rushing TDs: 1, 7x (Last: at Mississippi State, 2023) Long rush: 50 vs. at Florida, 2022

#### JOSH WILLIAMS' CAREER RUSHING STATISTICS

YEAR	G-GS	No.	Yards	TD	Long
2019	0-0	0	0	0	0
2020	10-0	22	88	0	30
2021	13-0	23	108	0	24
2022	11-6	97	532	6	50
2023	6-0	17	155	1	41
TOTAL	40-6	159	883	7	50



Mekhi Wingo
Defensive Line
6-1 · 295 · Jr./1L
St. Louis, Mo. (De Smet High School/Missouri)

- · 2022 Third Team All-America (AP)
- · 2022 Second Team All-SEC (Coaches, AP)
- $\cdot$  2022 SEC Defensive Lineman of the Week vs. Ole Miss
- · 2021 SEC Freshman All-SEC

Anchor on LSU's defensive line ... Tremendous talent who transferred to LSU after spending one season at Missouri ... Third team All-America and second team All-SEC in his first year at LSU in 2022 ... Joined LSU after a Freshman All-SEC season at Missouri ... Team leader on and off the field... One of five LSU representatives on the SEC Student-Athlete Leadership Councii ... Majoring in mass communications ... Coached in high school by LSU cornerbacks coach Robert Steeples ... Took part in LSU's Study Abroad program in May of 2023 when he joined 10 of his teammates on a 10-day trip to Senegal ... Active in many community service endeavors including Baton Rouge Food Bank, the domestic violence shelter, literacy fest, and the Boys and Girls Club.

#### JUNIOR SEASON (2023 at LSU)

Logged three tackles at Missouri ... Recorded three tackles at Ole Miss ... Posted four tackles and a 0.5 sack (-4 yards) vs. Arkansas ... Logged three tackles, including 1.0 sack (-7 yards) at Mississippi State ... Recorded three tackles, including a 0.5 tackle for loss, vs. Grambling ... Posted four tackles in season opener vs. Florida State.

#### **MEKHI WINGO'S CAREER HIGHS**

Tackles: 7 vs. Ole Miss, 2022

Tackles for Loss: 1.5 vs. Ole Miss, 2022

Sacks: 1.5 vs. Ole Miss, 2022

Interceptions: 1 vs. North Texas, 2021 (at Missouri)

Pass Breakups: 2, 2x (Last: vs. Alabama, 2022; First: vs. Ole Miss, 2022) Fumble Recovery: 1, 2x (Last: at Arkansas, 2022; First: vs. Florida State, 2022)

Forced Fumble: 1 vs. Ole Miss, 2022

#### **MEKHI WINGO'S CAREER STATISTICS**

YEAR	G-GS	UT	ΑT	TT	TFL	SACKS	PBU	QBH	INT	FF	FR
2021 Missouri	12-4	14	13	27	2.0-8	1.0-7	0	2	1-40	0	0
2022 LSU	14-13	25	21	46	6.0-34	3.0-29	4	5	0	1	2-0
2023 LSU	6-6	7	13	20	2.0-11	0-0	0	0	0	0	0
Missouri Totals	12-4	14	13	27	2.0-8	1.0-7	0	2	1-40	0	0
LSU Totals	20-19	32	34	66	8.0-45	3.0-29	4	5	0	1	2-0
College Totals	32-23	46	47	93	10.0-53	4.0-36	4	5	1-40	1	2



Da'Shawn Womack
Defensive End
6-5 · 266 · Fr. · HS
Parkville, Md. (St. Frances Academy)

Early enrollee who participated in spring practice ... One of the nation's top defensive ends for the Class of 2023 ... Majoring in interdisciplinary studies.

#### **TRUE FRESHMAN SEASON (2023)**

Posted two tackles, 1.0 sack (-5 yards) and one QB hurry vs. Arkansas ... Recorded four tackles in Week 2 vs. Grambling



Ryan Yaites Jr.
Safety
6-0 · 193 · Fr. · HS
Denton, Texas (John H. Guyer HS)

Outstanding defensive back who joined the Tigers after a stellar high school career in Texas ... Early enrollee ... Took part in spring drills ... Majoring in management.

#### TRUE FRESHMAN SEASON (2023)

Logged three tackles at Missouri ... Recorded one PBU at Ole Miss ... Logged one tackle vs. Arkansas ... Posted two tackles at Mississippi State.