

FOOTBALL GAME NOTES

2023 SCHEDULE

DATE	OPPONENT/TV	TIME (CT)
Sept. 3	vs. Florida State [^] (ABC)	L, 45-24
Sept. 9	vs. Grambling State (SECN+)	W, 72-10
Sept. 16	at Mississippi State* (ESPN)	W, 41-14
Sept. 23	vs. Arkansas* (ESPN)	W, 34-31
Sept. 30	at Ole Miss* (ESPN)	L, 55-49
Oct. 7	at Missouri* (ESPN)	W, 49-39
Oct. 14	vs. Auburn* (ESPN)	W, 48-18
Oct. 21	vs. Army (SECN)	W, 62-0
Nov. 4	at Alabama* (CBS)	6:45 p.m.
Nov. 11	vs. Florida* (TBA)	TBA
Nov. 18	vs. Georgia State (TBA)	TBA
Nov. 25	vs. Texas A&M* (TBA)	TBA
Dec. 2	SEC Championship (CBS)	3:00 p.m.
* _	Denotes SEC Games ^ - no	ıtral cita

- Denotes SEC Games | ^ - neutral site All dates & times are Central and Subject to Change

COACH LOCATIONS

On The Field

Kerry Cooks, Safeties Coach Brad Davis, Offensive Line Coach Bob Diaco, Special Teams Coordinator/OLB Cortez Hankton, Recievers Coach John Jancek, Defensive Line Coach Brian Kelly, Head Coach Robert Steeples, Cornerbacks Coach Frank Willson III, Running Backs Coach

In The Press Box

Mike Denbrock. Offensive Coordinator Matt House, Defensive Coordinator Joe Sloan, Quarterbacks Coach

BY THE NUMBERS

Games this year Jayden Daniels has topped the 400-yard mark for total offense

5 Games this year Javden Daniels

20 Combined TD receptions for has accounted **Brian Thomas** for 4+ TDs and Malik Nabers, the most of any

duo in the SEC

ON THE AIR



Chris Blair, Play-By-Play Doug Moreau, Analyst Gordy Rush, Reporter



Brad Nessler, Play-by-Play Gary Danielson, Analyst Jenny Dell, Reporter

LSU Media Central

Media can access the current media guide, updated statistics and game notes all in one location at www.LSUsports.net/media.

GAME NINE



November 4, 2023 Bryant-Denny Stadium · Tuscaloosa, Ala. 6:45 p.m. CT · CBS



Record 6-2, 4-1 SEC Ranking 13 - AP | 13 - Coaches Oct. 21, 2023 vs. Army Last Game

W, 62-0

Head Coach Brian Kelly Career Record 300-103-2 LSU Record 16-6 vs. Alabama 1-2 LSU vs. Alabama 27-55-5

Alabama

Record 7-1, 5-0 SEC Ranking 8 - AP | 8 - Coaches Oct. 21. 2023 vs. Tennessee Last Game

W, 34-20

Head Coach Nick Saban Career Record 292-70-1 Record at Alabama 201-28

LSU Travels To Face Alabama in Prime Time on CBS

LSU (6-2, 4-1 SEC) opens the month of November against Alabama (7-1, 5-0 SEC) in a game that has traditionally gone a long way in determining the winner of the SEC Western Division. Last year, LSU beat Alabama, 32-31 in overtime in Tiger Stadium and went on to claim the western division crown. Kickoff is scheduled for 6:45 p.m. and will be televised on CBS with Brad Nessler (pxp), Gary Danielson (analyst) and Jenny Dell (sideline) on the call. Both teams are coming off open dates. LSU is ranked No. 13 in both polls and No. 14 in the CFP, while Alabama is No. 8 in all three polls. It's the 18th time since 2002 (a span of 23 games) that both teams enter the game ranked in the Top 25. The Tigers, behind Heisman Trophy candidate QB Jayden Daniels, continue to have the nation's most prolific offensive attack as LSU leads the country in scoring offense (47.4), total offense (552.9), passing TDs (26), first downs (217) and third-down conversions (57.8 pct.). LSU is No. 3 in pass offense (339.9) and No. 13 in rush offense (213.0). LSU has topped the 500-yard mark for a school-record 7 consecutive games and the Tigers have rushed for 200 or more yards in 4 straight contests. Daniels leads the nation in total offense with 386.8 yards per game as he's topped the 400-yard mark 4 times in 2023. He's also No. 1 in the nation in passing TDs (26) and pass efficiency (204.3 rating) and No. 3 in passing yards per game (321.6). In 8 games, Daniels has connected on 163-of-223 passes for 2,573 yards, 25 TDs, and only 3 interceptions. He's also rushed 91 times for 515 yards and 5 TDs. LSU's offense features the nation's leader in receiving yards (Malik Nabers with 981) and receiving TDs (Brian Thomas with 11). Nabers has 56 receptions for 981 yards and 9 TDs, while Thomas has 42 catches for 732 yards and 11 scores. LSU RB Logan Diggs is No. 5 in the SEC in rushing at 87.3 yards per game (611 yards, 6 TDs in 7 games).

LSU Coach Brian Kelly: Winningest Active Coach In NCAA Football

Brian Kelly, in his second season with the Tigers, has guided LSU to a 16-6 overall mark through 22 games. He's the winningest active coach in NCAA football (no matter division) with an on-field record of 300-102-2. After inheriting a roster with only 39 scholarship players, Kelly quickly turned LSU into a 10-win team in his first season in 2022 as the Tigers went 10-4 overall, beat Top 10 teams in Ole Miss and Alabama and won the SEC Western Division. Kelly, the most accomplished hire in LSU football history when he was named to the position in December of 2021, took over the program after 12 years and 113 wins at Notre Dame. His coaching resume includes 11 10-win seasons at the FBS level (7 at Notre Dame, 3 at Cincinnati, 1 at LSU), along with 14 bowl/CFP playoff appearances and 3 National Coach of the Year honors (2009 at Cincinnati, 2012 and 2018 at Notre Dame). Kelly's record includes a 113-39 mark at Notre Dame, where he's the winningest coach in school history; 34-6 at Cincinnati (4 years), 19-16 at Central Michigan (3 years) and 118-35-2 at Grand Valley State (13 years). He won two Division II National Championships at Grand Valley State. Kelly is 1-2 vs. Alabama.

QUICK NOTES

- LSU wears a No. 3 decal on its helmet to honor senior captain Greg Brooks, who was diagnosed with a brain tumor the week of the Mississippi State game. Brooks is in Memphis at St. Jude's Children's Hospital receiving treatment.
- · LSU has topped the 500-yard mark in total offense in seven consecutive games, the longest streak in school history.
- · LSU has scored 48 or more points in 4 straight games, the longest streak in school history.
- · QB Jayden Daniels has rushed and passed for a TD in the same game 10 times during his 22-game LSU career. The Tigers are 9-1 when Daniels rushes and passes for a TD in same game.
- QB Jayden Daniels leads the nation in total offense (386.8), passing TDs (25), pass efficiency (204.3 rating), and yards per attempt (11.5); he's No. 2 in TDs accounted for (30), and No. 3 in passing yards per game (321.6).
- LSU's offense ranks in the Top 10 nationally in 7 categories: No. 1 in scoring (47.4), total offense (552.9), passing TDs (26), 3rd-down conversions (57.8), and first downs (217), No.2 in pass efficiency (192.6), and No. 3 in passing (339.9). LSU is No. 13 in rushing (213.0).
- · Daniels is 1 of only 2 players (other in Dan LeFevour of Central Michigan) in FBS history with 11,000-passing yards and 2,000-rushng yards in career. In 51 career games, Daniels has thrown for 11,510 yards and rushed for 2.694 vards.
- · LSU has featured a 100-vard receiver in 7 straight games with Brian Thomas (122 yards) and Malik

- Nabers (121 yards) both reaching the mark against
- · Daniels has topped the 400-yard mark for total offense 4 times in 2023, joining Joe Burrow in 2019 as the only players in school history to do it at least 4 times in same season. Daniels has 5 games with 400 yards of total offense in his LSU career, second to only Burrow, who did it 6 times.
- WR Brian Thomas leads the nation in receiving TDs
- · WR Malik Nabers has caught a pass in 26 straight games and leads the nation in receiving yards with 981. He needs only 19 yards to join Josh Reed (2000 and 2001) as the only players in LSU history with two 1,000-yard receiving seasons. Nabers had 1,017 yards on 72 receptions in 2022.
- · With 51 career starts, senior QB Jayden Daniels ranks No. 3 among active FBS quarterbacks in games started. He trails only Bo Nix (Oregon) with 54 and Sam Hartman (Notre Dame) with 54. Daniels has started 22 straight games at LSU (16-6) after starting 29 at Arizona State from 2019-21.
- · All 5 starters on LSU's offensive line have at least 18 career starts to their credit with C Charles Turner leading the way with 22. He's followed by LT Will Campbell (21), RG Miles Frazier (21), RT Emery Jones Jr. (19) and LG Garrett Dellinger (18). The group has combined for 101 career starts
- · Brian Thomas and Malik Nabers stand as the top receiving duo in the SEC as they have combined for 98 catches for 1,731 yards and 20 TDs.

Florida Week

Satdium

MONDAY Brian Kelly Press Conference Noon - Lawton Room in Tiger

TUESDAY Player Interviews 5:45 p.m. - Team Room in Football Ops

WEDNESDAY Teleconference 10:00 a.m. - Kelly on call

THURSDAY Coach Kelly Post-**Practice Press** Conference 4:50 p.m. - Team Room at Football Ops

Brian Kelly Radio Show 7:00 p.m. - TJ Ribs on Acadian Thruway

No Media Availability Gameday 2:30 p.m. on CBS

SATURDAY LSU vs. Florida

6:00 p.m. on ESPN 6:30 p.m. on SECN

No Media Availability

LSU Media Services

Brian Kelly Interviews

Monday Press Conference:

LSU head coach Brian Kelly meets with the media each Monday of game week in the Lawton Room at Tiger Stadium. A link to download the press conference will be emailed to members of the media each Monday afternoon during the season. Email Michael Bonnette at mbonnet@lsu.edu to be placed on the distribution list.

Listen To Brian Kelly's Weekly Press Conference

Members of the media can access the audio portion of Coach Kelly's Weekly Press Conference each Monday starting at 12:00 p.m. CT at www.LSUsports.net/live or over the radio in the Baton Rouge area on 104.5 FM.

SEC Teleconference

The 14 SEC coaches are featured on a weekly teleconference each Wednesday at 10 a.m. CT during the regular season. Coach Kelly speaks for 10 minutes starting at 10 a.m. Contact the LSU Sports Information Department to obtain the phone number to access the call.

Thursday Post-Practice

Coach Kelly meets with the media in the Team Meeting Room of the Football Ops Building at approx. 6:00 p.m. each Thursday during the regular season.

LSU Plaver Interviews

LSU players are available to the media during a typical game week on **Tuesday** at 6:00 p.m. in the Team Room at Football Ops. Members of the media are not permitted to contact players on their cell phones under any circumstance.

LSU Video Newsfeed

LSU will be distributing video interviews via BOX during the 2023 season. A link to download the newsfeed will be emailed to members of the media each Monday afternoon during the season. Email Michael Bonnette at mbonnet@lsu.edu to be placed on the distribution list.

LSU Football on Social Media

facebook.com/LSUfootball twitter.com/LSUfootball instagram.com/LSUfootball twitter.com/CoachBrianKellv twitter.com/LSUMediaAlerts LSUsports.net/connect







Communications Office · (225) 578-8226

Michael Bonnette · Assoc. AD/Communications

Coach Kelly and Player Interview Requests |

E-mail: mbonnet@lsu.edu

Kent Lowe · Sr. Assoc. Communications Director Credentials | E-mail: clowe@lsu.edu

Brandon Berrio · Executive Director of Social Media

and Branding

E-mail: bberri1@lsu.edu

Rece Beaugh · Graduate Assistant

E-mail: rbeaug1@lsu.edu

Kirby Koch · Graduate Assistant

E-mail: kkoch11@lsu.edu

South Stadium Productions

Cody Worsham · Associate AD/Chief Brand Officer

Branding | E-mail: cworsham@lsu.edu

Emily Dixon · Assistant AD/Chief of Creative

Video | E-mail: emily@lsu.edu

Jason Feirman · Executive Director/Creative Design

Logos | E-mail: ifeirman@lsu.edu

Lindsey Thompson · Director of Football Design

Graphics | E-mail: Ithompson1@lsu.edu

Gus Stark · Director of Football Photography

Photos | E-mail: astar18@lsu.edu

LSU Director of Digital Media

Todd Politz - todd@lsusp.com **Network Operations/SEC Network** John Schiebe - jschieb@lsu.edu

LSU Radio

Chris Blair - chris@lsusp.com

LSUsports.net/media

The Official Website of LSU Athletics is home to all the football information you need. Schedules, results, rosters, bios, statistics and game notes can be found and are always up to date. The Media section has SID emails, credential requests and branding information.

CollegePressBox.com

Collegepressbox is the official media website for Division I football. Access and download game notes, quotes, statistics, media guides, headshots, logos and more for all FBS schools, conferences, postseason games, awards and the College Football Playoff. For access, please register for an account at collegepressbox.com/register.



Brian Kelly

Head Coach

@CoachBrianKelly

Overall Record: 300-103-2 LSU Record: 16-6

- · SEC Western Division Champion 2022
- · National Coach of the Year 2009, 2012, 2018
- · College Football Playoff Berths 2018, 2020
- · BCS Championship Finalist 2012
- · All-Time Winningest Coach at Notre Dame (113)
- · NCAA Division II National Champion 2002, 2003

THE KELLY FILE

Year at LSU: Second Birthdate: October 25, 1961 in Everett, Mass. Wife: Pagui Children: Patrick, Grace, and Kenzel High School: St. John's Prepatory School (Danvers, Mass.) College: Assumption College (Mass.), 1983

OVERALL HEAD COACHING RECORD

SCHOOL	YEARS	OVERALL RECORD
Grand Valley State	1991-2003	118-35-2 (.761)
Central Michigan	2004-06	19-16 (.543)
Cincinnati	2006-09	34-6 (.850)
Notre Dame	2010-21	113-39 (.743)
LSU	2022-pres.	16-6 (.727)
Overall	1991-2023	300-103-2

PLAYING EXPERIENCE

1979-83 Assumption College (club) - Linebacker

COACHING EXPERIENCE

1987-89	Grand Valley State (graduate assistant)
1989-90	Grand Valley State (defensive coordinator)
1991-2003	Grand Valley State (head coach)
2004-06	Central Michigan (head coach)
2006-09	Cincinnati (head coach)
2010-21	Notre Dame (head coach)
2022-pres	LSU (head coach)

YEAR-BY-YEAR HEAD COACHING RECORD

YEAR	SCHOOL	OVERALL RECORD
1991	Grand Valley State	9-3
1992	Grand Valley State	8-3
1993	Grand Valley State	6-3-2
1994	Grand Valley State	8-4
1995	Grand Valley State	8-3
1996	Grand Valley State	8-3
1997	Grand Valley State	9-2
1998	Grand Valley State	9-3
1999	Grand Valley State	5-5
2000	Grand Valley State	7-4
2001	Grand Valley State	13-1
2002	Grand Valley State	14-0
2003	Grand Valley State	14-1
2004	Central Michigan	4-7
2005	Central Michigan	6-5
2006	Central Michigan	9-4
2006	Cincinnati	1-0
2007	Cincinnati	10-3
2008	Cincinnati	11-3
2009	Cincinnati	12-0
2010	Notre Dame	8-5
2011	Notre Dame	8-5
2012	Notre Dame	12-1
2013	Notre Dame	9-4
2014	Notre Dame	8-5
2015	Notre Dame	10-3
2016	Notre Dame	4-8
2017	Notre Dame	10-3
2018	Notre Dame	12-1
2019	Notre Dame	11-2
2020	Notre Dame	10-2
2021	Notre Dame	11-1
2022	LSU	10-4
2023	LSU	6-2
TOTAL		300-103-2

When Brian Kelly was hired away from Notre Dame in December of 2021, LSU announced at the time that "the search for LSU Football's next championship head coach

The most accomplished hire in program history, Kelly wasted little time in making his impact felt, leading the Tigers to a 10-win season and the SEC Western Division title. Despite inheriting a roster with only 39 scholarship players remaining from the 2021 season, Kelly guided the Tigers to Top 10 wins over Ole Miss and Alabama along with road victories over Auburn. Florida and Arkansas.

The Tigers capped the season with a resounding 63-7 win over Purdue in the Citrus Bowl completing one of the biggest turnarounds in college football a year ago.

Kelly, who has more victories than any active coach in major college football, was named LSU's 34th head football coach on December 1, taking over a program that has won four national championships.

Kelly's 10 wins at LSU in 2022 ran his career win total to 294 in 32 years as a head coach and it marked the 11th time he led a team to 10 or more wins in a season at the FBS level. Overall, Kelly has had teams reach double-figure wins 17 times with his teams winning nine games on five other occasions. His coaching career includes 13 seasons at Grand Valley State, three at Central Michigan, four at Cincinnati, 12 at Notre Dame and one

His overall mark of 300-103-2 puts him ahead of Alabama's Nick Saban (292) and North Carolina's Mack Brown (274) on the list of most victories by an active FBS head coach. Only twice during Kelly's 32-year coaching career has he had a team finish below 500

Kelly is also one of only five active FBS coaches who have guided their programs to multiple undefeated regular seasons since 2009 and he's led teams to one berth in the BCS National Championship Game and to a pair of College Football Playoff appearances. Overall, his teams have appeared in bowl games 14 times.

Prior to taking over at LSU in 2022, Kelly spent 12 years as the head coach at Notre Dame where he became the school's winningest coach with 113 victories, moving past legendary Knute Rockne for the top spot on the list. Kelly left Notre Dame with a 113-40 overall mark and his teams averaged 10 wins a season over his last five years - 54-9 during that span - with Irish.

During his Notre Dame career, Kelly led the Irish to the 2012 BCS national title game as well as College Football Playoff appearances in 2018 and 2020. He was named National Coach of the Year by numerous outlets in 2012 and 2018. He's the only coach to win the Home Depot Coach of the Year Award more than once, and he's done it three times (2009,

In 12 seasons at Notre Dame, Kelly's teams won at least 10 games seven times, including 2021, as the Irish posted an 11-1 mark and were ranked as high as No. 5 in the nation during his final season in South Bend, Kelly's final five seasons at Notre Dame saw the Irish win at least 10 games each year, including a 12-1 mark in 2018 and 11-2 in 2019.

Individually, Notre Dame players claimed eight consensus All-America honors playing for Kelly, while the Irish had players win nine national awards during that span. Kelly's Notre Dame teams produced 55 NFL Draft picks since 2012, including 10 in the first round.

Academically under Kelly, the Irish had eight players earn the prestigious CoSIDA Academic All-America honor, and three were selected as National Football Foundation Scholar-Athletes. As a team, Notre Dame consistently ranked among the nation's top four in the NCAA's Graduation Success Rate.

Prior to joining the Irish, Kelly transformed Cincinnati into a football powerhouse, winning Big East titles in 2008 and 2009. In three years at Cincinnati, the Bearcats won 34 games and appeared in the Orange and Sugar Bowls. In 2007, Kelly led Cincinnati to the school's first-ever 10-win season with a 10-3 mark and a win in the PapaJohns.com Bowl. In his final season at Cincinnati, Kelly's team posted a 12-0 regular season mark and earned a berth to the Sugar Bowl.

Kelly's first Division I head coaching position came in 2004 when he took over at Central Michigan. In three years with the Chippewas, Kelly's teams won 19 games, claimed the Mid-American Conference title in 2006 and appeared in a bowl game for the first time in 12 years.

Kelly's first head coaching job came at Division II Grand Valley State in 1991, a position he held for 13 years. In 13 years at Grand Valley, Kelly won 118 games, won five straight conference titles and made six Division II playoff appearances. He led the Lakers to back-to-back national titles in 2002 and 2003, going 14-0 and 14-1, respectively. He won 41 games during his final three years in

A native of Everett, Mass., Kelly was a four-year letterwinner at linebacker and twotime team captain at Assumption College in Worcester, Mass. He graduated from Assumption in 1983 with a degree in political science.

Kelly and his wife Paqui have three children - Patrick, Grace and Kenzel. The Kellys are active in community outreach and have established the Kelly Cares Foundation which has donated nearly \$8 million to support causes related to the fight against breast cancer since its founding in 2008.



WINNINGEST ACTIVE FBS HEAD COACHES

RANK	NAME	SCHOOL	YEARS	WINS	
1.	Brian Kelly	LSU	32	300	
2.	Nick Saban	Alabama	28	292	
3.	Mack Brown	North Carolina	34	274	
4.	Kirk Ferentz	lowa	27	204	
5	Willie Fritz	Tulane	24	204	

NOTABLE HONORS

2018

Home Depot National Coach of the Year Stallings National Coach of the Year Bobby Dodd National Coach of the Year AP National National Coach of the Year

2012

AP National Coach of the Year Walter Camp National Coach of the Year Sporting News National Coach of the Year Home Depot National Coach of the Year Liberty Mutual National Coach of the Year AFCA National Coach of the Year

2009

Home Depot National Coach of the Year

BOWL EXPERIENCE

SEASON	BOWL	TEAM	OPPONENT	RESULTS
2006	International	Cincinnati	Western Michigan	W, 27-24
2007	Papajohns.com	Cincinnati	Southern Mississippi	W, 31-21
2008	Orange	Cincinnati	Virginia Tech	L, 20-7
2010	Sun	Notre Dame	Miami	W, 33-17
2011	Champs Sports	Notre Dame	Florida State	L, 18-14
2012	BCS Championship	Notre Dame	Alabama	L, 42-14
2014	Music City	Notre Dame	LSU	W, 31-28
2015	Fiesta	Notre Dame	Ohio State	L, 44-28
2017	Citrus	Notre Dame	LSU	W, 21-17
2018	Cotton (CFP Semi)	Notre Dame	Clemson	L, 30-3
2019	Camping World	Notre Dame	Iowa State	W, 33-9
2020	Rose (CFP Semi)	Notre Dame	Alabama	L, 31-14
2023	Citrus	LSU	Purdue	W, 63-7



LSU President William F. Tate, Coach Brian Kelly and Athletics Director Scott Woodward.



Brian Kelly with (I-r) daughter Grace, wife Paqui, sons Kenzel and Patrick.

TRACKING THE TIGERS

WEEK	AP	COACHES	CFP
Preseason	5	5	
Week 2	14	14	
Week 3	14	14	
Week 4	12	13	
Week 5	13	12	
Week 6	23	23	
Week 7	22	20	
Week 8	19	19	
Week 9	15	15	
Week 10	13	13	14
Week 11			
Week 12			
Week 13			
Week 14			
Week 15			

COACHES POLL

RK.	TEAM	REC.	POINTS	PREV
1	Georgia (58)	8-0	1590	1
2	Michigan (3)	8-0	1520	2
3	Ohio State (3)	8-0	1454	3
4	Florida State	8-0	1439	4
5	Washington	8-0	1344	5
6	Texas	7-1	1212	7
7	Oregon	7-1	1211	9
8	Alabama	7-1	1187	8
9	Penn State	7-1	1072	10
10	Ole Miss	7-1	1021	11
11	Oklahoma	7-1	948	6
12	Notre Dame	7-2	847	14
13	LSU	6-2	809	15
14	Missouri	7-1	741	16
15	Louisville	7-1	701	18
16	Tennessee	6-2	553	20
17	Air Force	8-0	523	19
18	Utah	6-2	509	13
19	Oregon State	6-2	465	12
20	UCLA	6-2	309	24
21	Tulane	7-1	304	23
22	USC	7-2	239	22
23	Kansas	6-2	182	NR
24	James Madison	8-0	169	25
25	North Carolina	6-2	120	17

AP POLL

RK.	TEAM	REC	POINTS	PREV
1	Georgia (48)	8-0	1553	1
2	Michigan (9)	8-0	1494	2
3	Ohio State (3)	8-0	1446	3
4	Florida State (3)	8-0	1421	4
5	Washington	8-0	1327	5
6	Oregon	7-1	1235	8
7	Texas	7-1	1189	7
8	Alabama	7-1	1114	9
9	Penn State	7-1	1044	10
10	Oklahoma	7-1	1010	6
11	Ole Miss	7-1	990	12
12	Notre Dame	7-2	847	14
13	LSU	6-2	816	15
14	Missouri	7-1	714	16
15	Louisville	7-1	666	18
16	Oregon State	6-2	557	11
17	Air Force	8-0	526	19
18	Utah	6-2	510	13
19	Tennessee	6-2	473	21
20	UCLA	6-2	331	23
21	Tulane	7-1	303	22
22	Kansas	6-2	250	NR
23	James Madison	8-0	192	25
24	USC	7-2	139	NR
25	Kansas State	6-2	112	NR

NOTEBOOK

LSU Travels to Alabama for Primetime Matchup on CBS

LSU returns to action on November 4, traveling to face No. 8 Alabama at 6:45 p.m. on CBS. The Tigers enter the game ranked No. 13 and riding a 3-game winning streak following their 62-0 win over Army on October 21. LSU and Alabama both enjoyed open dates last week. Last year, LSU posted a 32-31 overtime win over the Crimson Tide in Tiger Stadium, a win that helped them secure the SEC Western Division title in **Brian Kelly's** first year with the program. LSU last won in Bryant-Denny Stadium in 2019 when Heisman winner Joe Burrow led the Tigers to a 46-41 win over the Crimson Tide in a contest featuring the top 2 teams in college football. LSU entered the game ranked No. 1, while Alabama was No. 2

LSU-Alabama: Another Top 15 Matchup

LSU, winners of three straight, climbed to No. 13 in the AP Poll and the Coaches Poll. It's the second-straight season LSU and Alabama meet in a Top 15 matchup and first back-to-back ranked matchups since the 2018 and 2019 seasons. Saturday's contest also marks the 23rd meeting that at least one team is ranked in the Top 25 and it's the 18th time since 2002 that both LSU and Alabama meet as Top 25 opponents. It's also the 13th time in 14 years LSU and Alabama enter the game coming off an open date with the only exception coming in the 2020 Covid season.

LSU Debuts at No. 14 in CFP Rankings

LSU debuted at No. 14 in the first CFP rankings of the 2023 season when they were released on Tuesday. LSU is the nation's highest-ranked 2-loss team. LSU handed No. 12 Missouri its only loss, while the Tigers' two losses have come to No. 4 Florida State and No. 10 Ole Miss. LSU has been appeared in the initial CFP ranking 8 times (out of 10) since the format was established in 2014. LSU's been ranked No. 2 twice (2015, 2019) in the initial CFP rankings and opened at No. 3 in 2018. LSU has appeared in the CFP rankings 41 out of 54 times.

LSU-Alabama: Must See TV on CBS

LSU and Alabama meet in prime time on CBS for the 10th time since the network first aired the Tigers and Crimson Tide at night in 2011. The teams met every year from 2011-2018 in prime time on CBS. The 2019 contest – featuring Joe Burrow – was a 2:30 start and ESPN televised the 2021 and 2022 games. CBS opted to televise this year's game in prime time in what is the final year of the network's contract with the SEC. The LSU-Alabama game in 2019 remains the most-watched regular-season college football game for CBS drawing a 9.7 rating with 16.64 million viewers. Four of CBS' Top 10 regular-season telecasts have been the LSU-Alabama game.

LSU On CBS

Since CBS joined the SEC as the home of the nation's 2:30 p.m. CT broadcast in 1996, LSU has appeared on the network 90 times. LSU is 47-43 on CBS since 1996. LSU has appeared on CBS 102 times since its first appearance against Georgia Tech on Oct. 6. LSU is 53-48-1 all-time on CBS.

LSU To Face Bama Following An Open Date

LSU has faced Alabama following an open date every year since 2010 with the exception of 2020 when schedules were altered due to Covid. LSU first started scheduling Alabama following an open date in 2003, followed by 2004, and 2007.

BK Following An Open Date

LSU coach **Brian Kelly** has a 20-3 mark in games immediately following an open date. He's 1-0 at LSU as the Tigers knocked off Alabama, 32-31, in overtime the week following an open date. Not including the Covid season of 2020, **Kelly** went 13-2 following an open date at Notre Dame. He was 4-1 at Cincinnati and 3-0 at Central Michigan.

LSU Enters Month of Contenders Ranked In Top 15

It's said September is for pretenders and November is for contenders and LSU has put itself in good position heading into the final month of the regular-season as the Tigers are 6-2 overall, 4-1 in SEC play and ranked No. 14 in the first CFP ranking of the season. LSU has won 3 straight going into the prime time matchup with the Crimson Tide. LSU is coming off a 62-0 win over Army on October 21.

The 2 Winningest Active Coaches in NCAA Football To Meet When Tigers Face Crimson Tide The 2 winningest active coaches in NCAA football meet on Saturday when LSU faces Alabama. LSU

HC Brian Kelly and Alabama HC Nick Saban have combined to win 592 games – Kelly 300 and Saban 292. Kelly picked up career win No. 300 in the victory over Army. Kelly's 300 on-field wins include 118 at Grand Valley State, 113 at Notre Dame, 34 at Cincinnati, 19 at Central Michigan and 16 at LSU.

Kelly and Saban To Meet For Fourth Time

Brian Kelly and Nick Saban meet for the fourth time on Saturday with Saban holding a 2-1 advantage. **Kelly** and the Tigers won last year's meeting in Tiger Stadium, 32-31, in overtime. As head coach at Notre Dame, **Kelly** dropped a 42-14 decision to Saban and Alabama in 2013 BCS National Championship Game and then fell to the Crimson Tide, 31-14, in the 2020 CFP Semifinals.

LSU To Face A Former Head Coach For 19th Time; Tigers Are 7-12 Against Former Coaches

When the Tigers line up against Alabama and Nick Saban on Saturday, it will mark the 20th time in LSU football history that a former LSU head coach will be on the opposing sidelines as head coach. LSU is 7-12 in those games. The only two coaches it has occurred against were Paul Dietzel in 1966 and 1973 when he was head coach at South Carolina and Saban in the last 16 years. LSU is 5-12 vs. Saban, winning 41-34 in Tuscaloosa in 2007, 24-21 in Baton Rouge in 2010, 9-6 in overtime in 2011 and 46-41 in 2019 in Tuscaloosa. LSU won both games against Dietzel, beating South Carolina, 28-12, in Tiger Stadium to open the 1966 season, followed by a 33-29 win over the Gamecocks in Columbia in 1973. Dietzel coached at LSU for seven years before leaving the Tigers for Army after the 1961 season. Dietzel coached at Army for four years before joining South Carolina in 1966. Dietzel's first game as head coach of the Gamecocks came against LSU. Ironically, it was Dietzel, still serving as the Tiger head coach,

suggesting to then LSU AD Jim Corbett in 1959 that LSU schedule a four-game series with South Carolina with games being played in 1960-61 and 1965-66. The 1966 game became an immediate sellout once it was announced that Dietzel was joining South Carolina as its head coach.

Comparing The 2-Most Prolific Offenses in LSU History: 2023 vs. 2019

LSU's 2023 offense – which ranks as the most high-powered unit in college football – is putting up numbers very similar to that of the 2019 offense that featured Heisman Trophy quarterback Joe Burrow and 4 first round NFL Draft picks. Here's a comparison between LSU's 2023 and 2019 offenses along with a look at how **Jayden Daniels** stacks up against Burrow as well as wide receivers **Malik Nabers** and **Brian Thomas** and how they compare to Justin Jefferson and Ja'Marr Chase from that season.

LSU Offense 2023 vs. 2019

(thru 8 games)

Category	2023	2019
Points Per Game	47.4	46.8
Total Offense	552.9	535.9
Passing Offense	339.9	377.6
Rushing Offense	213.0	158.2
Offensive TDs	48	47
Passing TDs	26	30
Rushing TDs	22	17
40+ Games	6	6
500+ Yards of Offense	7	6

2023 Jayden vs. 2019 Joe

Category	Jayden	Joe
Total Yards	3,094	2,930
Passing Yards	2,573	2,805
Rushing Yards	521	125
Completions	163	205
Attempts	223	260
Yards/Attempt	11.5	10.8
Total TDs	30	33
Passing TDs	25	30
Rushing TDs	5	3
400+ Total Offense	4	3
4+ TDs accounted for	7	5

2023 Malik and BT vs. 2019 Justin and Ja'Marr

Category	Malik	BT	Combined	Justin	Ja'Marr	Combined
Receptions	56	42	98	55	43	98
Receiving Yards	981	732	1,713	819	749	1,568
TDs	9	11	20	9	9	18
Games with 2 or more TDs	3	4	7	2	2	4
100+ Yard Games	5	4	9	4	4	8
200+ Yard Games	1	0	1	0	1	1

LSU-Alabama Series: Alabama Leads 55-27-5

In a series that dates back to 1895, Alabama holds a 55-27-5 advantage over LSU. The teams have split the last 4 meetings with LSU winning in 2019 (46-41 in Tuscaloosa) and 2022 (32-31 OT in Baton Rouge). Alabama posted a 20-14 win in LSU's last trip to Bryant-Denny Stadium in 2021. LSU won back-to-back games over Alabama in 2010 (24-21 in Tiger Stadium) and 2011 (9-6 OT in Tuscaloosa). LSU's longest winning streak against Alabama came from 2003-07 when the Tigers won 5 straight games over the Crimson Tide. LSU's 17-13 win over Alabama in 1993 snapped the Crimson Tide's 31-game unbeaten streak. LSU will be looking for its first back-to-back wins over Alabama since 2010-2011 when the Tigers beat the Crimson Tide 24-21 in Tiger Stadium followed by a 9-6 overtime win in Tuscaloosa the following year. The teams didn't start playing in Tuscaloosa on a consistent basis until 1988 when Tommy Hodson led the Tigers to a 19-18 win. Prior to that, LSU and Alabama played in Birmingham on years when the game wasn't held in Tiger Stadium. LSU is 10-13 in games played in Tuscaloosa. Here are some of the top moments on the LSU-Alabama rivalry in games played at Bryant-Denny Stadium:

1988 No. 13 LSU def. No. 18 Alabama, 19-18

David Browndyke kicks 34-yard field goal with 28 seconds to play

1993 LSU def. No. 5 Alabama, 17-13

The 28-point underdog Tigers intercept 4 passes and held Alabama scoreless for three quarters and held on for a 17-13 win. It ended Alabama 31-game unbeaten streak.

1997 No. 14 LSU def. Alabama, 27-0

Kevin Faulk rushed for 168 yards and 2 TDs and the LSU defense held Alabama to 250 total yards as the Tigers shutout the Crimson Tide for the first time since 1957.

2001 LSU def. Alabama, 35-21

Rohan Davey set LSU marks for completion (35) and passing yards (528) while Josh Reed set SEC records for receptions (19) and yards (293) in the win. LSU racked up 611 yards in the victory.

TIGER TRENDS			
	2023	Kelly	Streak
August	0-0	0-0	W1
September	3-2	6-3	L1
October	3-0	6-1	W5
November	0-0	3-1	L1
December-January	0-0	1-1	W1
LSU's Conference Recor	d		
at home	2-0	5-1	W4
on the road	2-1	4-4	W1
LSU's Non-Conference F			
at home	2-0	5-0	W5
on the road	0-0	0-0	L1
neutral	0-1	1-2	L1
LSU vs. Ranked Oppone at home	0-0	2-0	W2
on the road	1-1	1-2	W1
neutral	0-1	0-1	L1
LSU's Record in Games		0 1	
decided by 7 pts or less	1-1	4-2	L1
decided by 3 pts or less	1-0	4-1	W4
Away/neutral during day	2-0	5-1	W3
Away/neutral at night	0-2	1-4	L3
Home during day	0-0	0-1	L1
Home at night	4-0	9-0	W9
LSU's Record When Sco	ring		
less than 20 points	0-0	1-1	W1
20+ points	5-1	12-3	W5
30+ points	5-1	12-2	W2
LSU's Record When Allo	wing		
14 or fewer points	3-0	7-0	W7
24 or fewer points	3-0	10-1	W7
25+ points	2-2	5-5	W1
LSU's Record When			
Leading after the 1st qtr	3-0	7-1	W7
Trailing after the 1st qtr	3-1	8-4	W2
Tied after the 1st qtr	0-1	0-1	L2
Leading at halftime	4-1 2-1	11-1	W4
Trailing at halftime Tied at halftime	0-0	5-5 0-0	W3_ L1
Leading after the 3rd qtr	5-1	12-1	W2
Trailing after the 3rd qtr	1-1	2-5	W1
Tied after the 3rd qtr	0-0	0-0	L1
LSU's Record With	0 0	0 0	
less than 300 yds total of	f. 0-0	2-0	W2
300+ yards total offense	5-2	11-5	W2
400+ yards total offense	5-2	10-2	W2
500+ yards total offense	6-1	12-2	W3
600+ yards total offense	1-1	2-1	L1
less than 100 yards rush	0-0	0-2	L2
100+ yards rushing	5-2		W2
150+ yards rushing	5-2	11-3	
	5-2	11-3	W2
200+ yards rushing			W2 W2
200+ yards rushing 250+ yards rushing	5-1	13-2	
250+ yards rushing less than 200 yards pass	5-1 3-1 2-0 0-0	13-2 7-1 4-0 3-1	W2 W4 L1
250+ yards rushing less than 200 yards pass 200+ yards passing	5-1 3-1 2-0 0-0 6-2	13-2 7-1 4-0 3-1 13-4	W2 W4 L1 W7
250+ yards rushing less than 200 yards pass 200+ yards passing 300+ yards passing	5-1 3-1 2-0 0-0 6-2 5-2	13-2 7-1 4-0 3-1 13-4 9-3	W2 W4 L1 W7 W6
250+ yards rushing less than 200 yards pass 200+ yards passing 300+ yards passing 350+ yards passing	5-1 3-1 2-0 0-0 6-2 5-2 3-1	13-2 7-1 4-0 3-1 13-4 9-3 5-1	W2 W4 L1 W7 W6 W1
250+ yards rushing less than 200 yards pass 200+ yards passing 300+ yards passing 350+ yards passing 400+ yards passing	5-1 3-1 2-0 0-0 6-2 5-2 3-1 0-1	13-2 7-1 4-0 3-1 13-4 9-3 5-1 1-2	W2 W4 L1 W7 W6
250+ yards rushing less than 200 yards pass 200+ yards passing 300+ yards passing 350+ yards passing 400+ yards passing LSU's Record When Allo	5-1 3-1 2-0 0-0 6-2 5-2 3-1 0-1 wing	13-2 7-1 4-0 3-1 13-4 9-3 5-1 1-2	W2 W4 L1 W7 W6 W1
250+ yards rushing less than 200 yards pass 200+ yards passing 300+ yards passing 350+ yards passing 400+ yards passing LSU's Record When Allo less than 200 total yards	5-1 3-1 2-0 0-0 6-2 5-2 3-1 0-1 wing	13-2 7-1 4-0 3-1 13-4 9-3 5-1 1-2	W2 W4 L1 W7 W6 W1 L2
250+ yards rushing less than 200 yards pass 200+ yards passing 300+ yards passing 350+ yards passing 400+ yards passing LSU's Record When Allo less than 200 total yards less than 300 total yards	5-1 3-1 2-0 0-0 6-2 5-2 3-1 0-1 wing 1-0 3-0	13-2 7-1 4-0 3-1 13-4 9-3 5-1 1-2 2-0 8-0	W2 W4 L1 W7 W6 W1 L2
250+ yards rushing less than 200 yards pass 200+ yards passing 300+ yards passing 350+ yards passing 400+ yards passing LSU's Record When Allo less than 200 total yards less than 400 total yards	5-1 3-1 2-0 0-0 6-2 5-2 3-1 0-1 wing 1-0 3-0 4-0	13-2 7-1 4-0 3-1 13-4 9-3 5-1 1-2 2-0 8-0 8-1	W2 W4 L1 W7 W6 W1 L2
250+ yards rushing less than 200 yards pass 200+ yards passing 300+ yards passing 350+ yards passing 400+ yards passing LSU's Record When Allo less than 200 total yards less than 400 total yards less than 400 total yards 400+ yards total offense	5-1 3-1 2-0 0-0 6-2 5-2 3-1 0-1 wing 1-0 3-0 4-0 2-2	13-2 7-1 4-0 3-1 13-4 9-3 5-1 1-2 2-0 8-0 8-1 5-5	W2 W4 L1 W7 W6 W1 L2 W2 W8 W8
250+ yards rushing less than 200 yards pass 200+ yards passing 300+ yards passing 350+ yards passing 400+ yards passing LSU's Record When Allo less than 200 total yards less than 300 total yards less than 400 total yards 400+ yards total offense less than 100 yards rush	5-1 3-1 2-0 0-0 6-2 5-2 3-1 0-1 wing 1-0 3-0 4-0 2-2 1-0	13-2 7-1 4-0 3-1 13-4 9-3 5-1 1-2 2-0 8-0 8-1 5-5 5-0	W2 W4 L1 W7 W6 W1 L2 W2 W8 W8 W1 W5
250+ yards rushing less than 200 yards pass 200+ yards passing 300+ yards passing 350+ yards passing 400+ yards passing LSU's Record When Allo less than 200 total yards less than 300 total yards less than 400 total yards 400+ yards total offense less than 100 yards rush 100+ yards rush	5-1 3-1 2-0 0-0 6-2 5-2 3-1 0-1 wing 1-0 3-0 4-0 2-2 1-0 5-2	13-2 7-1 4-0 3-1 13-4 9-3 5-1 1-2 2-0 8-0 8-1 5-5 5-0 11-5	W2 W4 L1 W7 W6 W1 L2 W2 W8 W8 W1 W5 W3
250+ yards rushing less than 200 yards pass 200+ yards passing 300+ yards passing 350+ yards passing 400+ yards passing LSU's Record When Allo less than 200 total yards less than 400 total yards 400+ yards total offense less than 100 yards rush 100+ yards rush less than 200 yards pass	5-1 3-1 2-0 0-0 6-2 5-2 3-1 0-1 wing 1-0 3-0 4-0 2-2 1-0 5-2 4-0	13-2 7-1 4-0 3-1 13-4 9-3 5-1 1-2 2-0 8-0 8-1 5-5 5-0 11-5	W2 W4 L1 W7 W6 W1 L2 W8 W8 W8 W1 W5
250+ yards rushing less than 200 yards pass 200+ yards passing 300+ yards passing 350+ yards passing 400+ yards passing LSU's Record When Allo less than 200 total yards less than 300 total yards less than 400 total yards 400+ yards total offense less than 100 yards rush 100+ yards rush	5-1 3-1 2-0 0-0 6-2 5-2 3-1 0-1 wing 1-0 3-0 4-0 2-2 1-0 5-2 4-0	13-2 7-1 4-0 3-1 13-4 9-3 5-1 1-2 2-0 8-0 8-1 5-5 5-0 11-5	W2 W4 L1 W7 W6 W1 L2 W2 W8 W8 W1 W5 W3

#NFLSU

Active NEL Rosters

Active NFL Rosters		
Updated as of Oct. 29, 202	23	
Jamal Adams	S	SEA
Kwon Alexander	LB	NYJ
Odell Beckham Jr.	WR	BAL
Kayshon Boutte	WR	NE
Anthony Bradford	OG	SEA
Joe Burrow	QB	CIN
K'Lavon Chaisson	OLB	JAX
DJ Chark	WR	DET
Saahdig Charles	OT	WAS
Ja'Marr Chase	WR	CIN
Will Clapp	С	LAC
Damone Clark	LB	DAL
Lloyd Cushenberry	С	DEN
Ty Davis-Price	RB	SF
Austin Deculus	OT	HOU
Grant Delpit	S	CLE
Clyde Edwards-Helaire	RB	KC
Neil Farrell	DT	KC
Breiden Fehoko	DT	PIT
Blake Ferguson	LS	MIA
Reid Ferguson	BUF	LS
Cordale Flott	DB	NYG
Kristian Fulton	CB	TEN
Davon Godchaux	DT	NE
Danielle Hunter	DE	MIN
Ed Ingram	G	MIN
Donte Jackson	CB	CAR
Deion Jones	LB	CAR
Arden Key	DE	TEN
Damien Lewis	OG	SEA
Terrace Marshall Jr.	WR	CAR
Tyrann Mathieu	DB	NO
Jalen Mills	FS	NE
Foster Moreau	TE	NO
BJ Ojulari	LB	ARI
Patrick Peterson	CB	PIT
Ethan Pocic	C	CLE
Patrick Queen	LB	BAL
Duke Riley	LB	MIA
Jaquelin Roy	DT	MIN
Jay Ward	CB	MIN
Devin White	LB	TAM
Deviii vviiite	LD	IAIVI
Injured Reserve		
Jarrick Bernard-Converse	СВ	NYJ
Russell Gage	WR	TAM
Justin Jefferson		
	WR	MIN
Jacob Phillips	LB	CLE
Derek Stingley Jr.	CB	HOU
Stephen Sullivan	TE	CAR
Trai Turner	G	NO
Tre'Davious White	CB	BUF
Durantina Courad		
Practice Squad	LD	O
Micah Baskerville	LB	CHI
Jabril Cox	LB	WAS
Austin Deculus	OT	HOU
Mekhi Garner	CB	PHI
Ali Gaye	DE	HOU
Chasen Hines	G	MIA
Jontre Kirklin	WR	NO
Rashard Lawrence	DT	MIA
Al Woods	DT	NYJ

Cade York

NOTEBOOK

Matt Mauck threw for 251 yards and 2 TDs and LSU's defense held Alabama to 10 first downs and 219 total yards. LSU led 27-0 late in 4th quarter when Alabama avoided the shutout with a field goal.

2005 No. 5 LSU def. No. 3 Alabama, 16-13 (OT)

JaMarcus Russell connected with Dwayne Bowe on a 11-yard TD pass in overtime as the Tigers knocked Alabama from the ranks of unbeaten. LSU trailed 10-0 at halftime.

2007 No. 4 LSU def. No. 17 Alabama, 41-34

LSU scored 2 TDs in the final 2:39 of the game to rally from a 27-17 second half deficit to win in what was the first game against its former head coach Nick Saban.

2011 No. 1 LSU def. No. 2 Alabama, 9-6 (OT)

In a game that featured no touchdowns and numerous future NFL stars on both sides of the ball, LSU's Drew Alleman kicked a 25-yard field goal in overtime to clinch the victory for the Tigers.

2019 No. 1 LSU 46, No. 2 Alabama 41

Joe Burrow passed for 393 yards and 3 TDs and Clyde Edwards-Helaire scored 4 TDs as top-ranked LSU remained undefeated. The teams combined for 1,100 yards of offense.

LSU To Be Featured on College Gameday for 34th Time

For the 34th time, LSU will be part of the featured game on ESPN's College Gameday as the pregame show will take place on the Alabama campus on Saturday. LSU was last part of the featured game on College Gameday in 2019 for the CFP National Championship. LSU is 21-12 overall heading into Saturday's game when College Gameday features a contest with the Tigers. It will mark the 11th time LSU will make an appearance when College Gameday is in the opponent's city, and LSU holds a record of 6-4 in those instances. Here's a look at LSU's history when featured on College Gameday:

DATE Nov. 9, 1996 Oct. 11, 1997 Sept. 20, 2003 Dec. 6, 2003 Jan. 4, 2004 Sept. 4, 2004 Nov. 12, 2005 Oct. 7, 2006 Sept. 8, 2007 Oct. 6, 2007	LOCATION Baton Rouge (PMAC ramps) Baton Rouge (PMAC ramps) Baton Rouge (PMAC ramps) Atlanta, Ga. New Orleans, La. Baton Rouge (Parade Ground) Tuscaloosa, Ala. Gainesville, Fla. Baton Rouge (Parade Ground) Baton Rouge (Parade Ground)	#11 #14 #11 #3 #2 #4 #5 #9 #2 #1	#10 Alabama #1 Florida #7 Georgia #5 Georgia #3 Oklahoma Oregon State #4 Alabama #5 Florida #9 Virginia Tech #9 Florida	RESULT L, 26-0 W, 28-21 W, 17-10 W, 34-13 W, 21-14 W, 22-21 (OT) W, 16-13 (OT) L, 23-10 W, 48-7 W, 28-24
Jan. 7, 2008	New Orleans, La.	#2 #6	#1 Ohio State	W, 38-24 W, 26-21
Sept. 20, 2008 Nov. 8, 2008 Oct. 10, 2009 Sept. 4, 2010 Sept. 3, 2011 Sept. 24, 2011 Nov. 5, 2011 Dec. 3, 2011 Jan. 9, 2012 Nov. 3, 2012 Sept. 28, 2013 Nov. 9, 2013 Oct. 25, 2014 Nov. 7, 2015 DATE Sept. 3, 2016 Nov. 5, 2016 Nov. 3, 2018	Auburn, Ala. Baton Rouge (Old Front Nine) Baton Rouge (Parade Ground) Atlanta, Ga. Arlington, Texas Morgantown, W. Va. Tuscaloosa, Ala. Atlanta, Ga. New Orleans, La. Baton Rouge (Parade Ground) Athens, Ga. Tuscaloosa, Ala. Baton Rouge (Parade Ground) Tuscaloosa, Ala. LOCATION Green Bay, Wisconsin Baton Rouge (Quad) Baton Rouge (Quad)	#6 #15 #4 #21 #4 #2 #1 #1 #5 #6 #10 #24 #4 LSU #5 #4	#9 Auburn #1 Alabama #1 Florida #18 North Carolina #3 Oregon #16 West Virginia #2 Alabama #12 Georgia #2 Alabama #1 Alabama #3 Georgia #1 Alabama #3 Ole Miss #7 Alabama OPPONENT Wisconsin #1 Alabama #1 Alabama	W, 26-21 L, 27-21 (OT) L, 13-3 W, 30-24 W, 40-27 W, 47-21 W, 9-6 (OT) W, 42-10 L, 21-0 L, 21-17 L, 44-41 L, 38-17 W, 10-7 L, 30-16 RESULT L, 16-14 L, 10-0 L, 29-0
Sept. 7, 2019 Oct. 12, 2019 Nov. 9, 2019 Dec. 7, 2019 Jan. 13, 2019	Austin, Texas Baton Rouge (Quad) Tuscaloosa, Ala. Atlanta, Ga. New Orleans, La.	#6 #5 #1 #1 #1	#9 Texas #7 Florida #2 Alabama #4 Georgia #3 Clemson	W, 45-38 W, 42-28 W, 46-41 W, 37-10 W, 42-25

BK Teams Have Been Good In November

Brian Kelly-coached teams have been outstanding when the calendar turns to November as they have won 19 of their last 20 games during the month dating back to his 2018 Notre Dame team. **Kelly** had won 19 straight November games before falling to Texas A&M in last year's regular-season finale. Prior to last year's loss to Texas A&M, a **Kelly**-coached team hadn't lost a game during the month of November since dropping a 38-20 decision at No. 20 Stanford on November 25, 2017. **Kelly** won 19 straight November games before falling to Texas A&M last year. As a Division I head coach, **Kelly** has a 54-20 record in games played in November. Here's a look at **Kelly's** record in November games dating back to 2018:

At LSU

TEN

2022

Nov. 26 lost at Texas A&M, 38-23 (A)

Nov. 19 def. UAB, 41-10 (H)

Nov. 12 def. Arkansas, 13-10 (A)

Nov. 5 def. No. 6 Alabama, 32-32 (OT) (H)

At Notre Dame

2021

Nov. 27 def. Stanford, 45-14 (A) Nov. 20 def. Georgia Tech, 55-0 (H)

Nov. 13 def. Virginia, 28-3 (A)

Nov. 6 def. Navy, 34-6 (H)

2020

Nov. 27 def. No. 25 North Carolina, 31-17 (A)

Nov. 14 def. Boston College, 45-31 (A)

Nov. 7 def. No. 1 Clemson, 47-40 2OT (H)

2019

Nov. 30 def. Stanford, 45-24 (A)

Nov. 23 def. Boston College, 40-7 (H)

Nov. 16 def. No. 21 Navy, 52-20 (H)

Nov. 9 def. Duke, 38-7 (A)

Nov. 2 def. Virginia Tech, 21-20 (H)

2018

Nov. 24 def. USC, 24-17 (A)

Nov. 17 def. No. 12 Syracuse, 36-3 (Yankee Stadium)

Nov. 10 def. Florida State, 42-13 (H)

Nov. 3 def. Northwestern, 31-21 (A)

You Make the Call: Daniels vs. Penix, McCarthy and Gabriel

LSU's **Jayden Daniels** is clearly putting up numbers worthy of a Heisman Trophy as he leads the nation in total offense (386.8), ranks No. 1 in passing TDs (25) and No.2 in TDs accounted for (30). **Daniels** was nothing short of remarkable in wins over Arkansas, Missouri and Auburn. **Daniels** also ranks sixth nationally in rushing yards by a QB with 521. The following is a look at how **Daniels**' number stack up with other top quarterbacks through 8 games (FBS rank first, followed by statistical average or season total):

Category	Daniels (LSU)	Penix (Wash)	McCarthy (Mich)	Gabriel (OU)
Total Offense	1st 386.8	2nd 367.0	54th 245.9	5th 324.5
Pass Effic.	1st 204.3	6th 175.5	2nd 199.1	9th 169.9
Passing Yards	3rd 321.6	1st 368.1	48th 224.9	13th 287.8
Passing TDs	1st 25	3rd 24	17th 18	10th 19
Pts Resp. For	2nd 182	7th 146	20th 126	3rd 162
QB Rush Yds.	6th 521	Not Ranked	Not Ranked	194th 294

Daniels Looks To Join Russell And Hodson As LSU QBs To Beat Alabama More Than Once

Jayden Daniels will look to join JaMarcus Russell and Tommy Hodson as the only quarterbacks to beat Alabama more than once we he faces the Crimson Tide on Saturday. In his only meeting with Alabama, **Daniels** led the Tigers to a 32-31 overtime win over the Crimson Tide last year in Tiger Stadium. **Daniels** connected with tight end Mason Taylor in the front corner of the endzone on a two-point conversion to clinch LSU's first win over Alabama in Tiger Stadium since a 24-21 victory in 2010. Russell started and beat Alabama 3 times during his career – 2004, 2005 and 2006; while Hodson led the Tigers to wins over the Crimson Tide in 1986 and 1988. Russell and Hodson remain as the only quarterbacks in LSU history to start and lead the Tigers to wins over the Crimson Tide twice during their career.

Daniels Ranks Among National Leaders in Most Passing Categories.

Eight games into the season, **QB Jayden Daniels** has clearly established himself as one of the nation's top quarterbacks. The 3-time SEC Offensive Player of the Week in 2023, Daniels has completed 163-of-223 passes for 2,573 yards, 25 TDs, and only 3 interceptions. He's also rushed for 521 yards and five scores. Here's how he ranks both nationally and in the SEC in offensive categories:

Category	National Rank	SEC Rank	Stats
Total Offense	No. 1	No. 1	386.8 yards per game
Passing TDs	No. 1	No. 1	25
Points Responsible For	No. 2	No. 1	182
Passing	No. 3	No. 1	321.6 yards per game
Pass Efficiency	No. 1	No. 1	204.3 rating
Completion Pct.	No. 7	No. 3	73.1 (163-of-223)

LSU's Bowl-Eligible For 24th Consecutive Season

LSU's win over Army secured bowl-eligibility for the Tigers for the 24th consecutive season, a streak that dates back to 2000. Since 2000, LSU has played in a bowl game or reached the College Football Playoffs 22 times. The only exception came during the 2020 Covid season when LSU opted out of participating in a bowl game. Since appearing in the Peach Bowl in 2000, LSU has claimed three national titles (2003, 2007, and 2019) and reached the national championship game in 2011.

BK Secures 300th Career Victory With 62-0 Win Over Army

LSU HC **Brian Kelly** notched his 300th on-field victory when the Tigers beat Army, 62-0, on October 21 in Tiger Stadium. **Kelly** is the winningest active coach (no matter division) in college football with a 300-102-2 mark. **Kelly** became the 13th coach in college football history to win 300 games joining the likes of Joe Paterno (409 wins), Eddie Robinson (408), Bobby Bowden (377), and Bear Bryant (323). Here's the other coaches who have reached the 300-win mark in college football history: John Gagliardi (489 wins), Ken Sparks (338), Pop Warner (336), Larry Kehres (332), Roy Kidd (314), Amos Alonzo Stagg (314), Frosty Westering (305), and Tubby Raymond (300).

LSU Touting Most Explosive Offense In the Country

Through 8 games, LSU's offense has been the most explosive in college football with 67 plays of 20-yards or more. LSU's 67 plays of 20 or more yards leads the nation and is followed by USC (63), Ole

FUTURE	FOOTBALL
2024	
Sept. 1	vs. USC (Las Vegas)
Sept. 7	NICHOLLS
Sept. 21	UCLA
Sept. 28	SOUTH ALABAMA
TBA	OLE MISS
TBA	VANDERBILT
TBA	OKLAHOMA
TBA	ALABAMA
TBA	at South Carolina
TBA	at Texas A&M
TBA	at Florida
TBA	at Arkansas
2025	
Aug. 30	at Clemson
Sept. 6	LA TECH
Nov. 22	WESTERN KENTUCKY
NOV. ZZ	WESTERN REINTOCKT
2026	
Sept. 5	CLEMSON
2027	
Sept. 18	at Oklahoma
зері. ю	at Oklariottia
2028	
Sept. 9	OKLAHOMA
оерг. э	OKEAHOWA
2029	
Sept. 8	ARIZONA STATE
Sept. 29	RICE
2030	
Sept. 7	at Arizona State
2031	
Sept. 6	at Utah
зерг. о	at Otali
2032	
Sept. 11	UTAH
оері. П	UIAII

Home games in ALL CAPS

STATISTICAL COMPARISON (2023 Season)

			CONF. (FBS)	RANKING
Category	LSU	ALA	LSU	ALA
Record:	6-2	7-1		
Conference:	4-1	5-0		
3rd Down Conversion:	.578	.434	1(1)	4(39)
Opp. 3rd Down Conversion:	.422	.344	11(95)	5(36)
4th Down Conversion	.556	.500	3(48)	5(60)
4th Down Conversion Defense	.500	.350	7(62)	4(19)
Fewest Penalties	47	49	5(80)	7(94)
Fewest Penalty Yards	379	393	7(68)	8(75)
1st Down Defense	158	133	12(100)	7(47)
1st Down Offense	217	149	1(1)	7(68)
Kickoff Return Defense	19.50	16.07	7(64)	3(21)
Kickoff Returns	21.67	23.70	7(47)	4(28)
Net Punting	40.73	42.05	8(34)	5(16)
Passing Offense	340.0	219.5	1(4)	10(78)
Passing Yards Allowed	238.5	197.6	9(82)	4(30)
Punt Returns	10.67	4.92	9(42)	14(100)
Punt Return Defense	3.00	11.14	3(21)	12(99)
Red Zone Offense	.907	.917	8(37)	4(20)
Red Zone Defense	.963	.783	14(126)	1(42)
Rushing Defense	156.5	108.0	12(85)	4(22)
Rushing Offense	212.9	147.1	2(11)	9(76)
Sacks Allowed	2.12	4.38	7(75)	13(126)
Scoring Defense	26.5	16.5	12(79)	2(15)
Scoring Offense	47.4	30.6	1(1)	8(48)
Passing Efficiency	192.57	160.33	1(2)	6(23)
Passing Efficiency Defense	137.08	120.40	9(85)	2(30)
Sacks	1.75	3.62	12(98)	3(4)
Tackles for Loss	5.4	7.2	11(86)	4(17)
Time of Possession	30:46	30:14	4(43)	6(60)
Total Defense	395.0	305.6	12(88)	3(15)
Total Offense	552.9	366.6	1(1)	9(79)
Turnover Margin	.75	.25	2(20)	7(50)
Turnovers Gained	11	10	4(49)	7(62)
Turnovers Lost	5	8	1(5)	5(37)

THE LAST MEETING

Alabama 31 LSU 32

November 5, 2022 · Tiger Stadium · Baton Rouge, La.

Jayden Daniels connected with Mason Taylor just inside the right pylon in front corner of the endzone on a 2-point conversion in overtime to lead No. 15 to a 32-31 win over No. 6 Alabama in Tiger Stadium. Down 31-24 after Alabama scored on its first overtime possession, the Tigers needed only one play - a 25-yard run by Daniels - to pull to within 31-30. Instead of kicking the extra-point to send the game into a second overtime, LSU coach Brian Kelly opted to go for two and the victory. The decision, which Kelly later said was determined on Thursday had the Tigers been in this position, proved to be the right one as Daniels found Taylor in the front corner of the south endzone to secure the victory in front of a sellout crowd in Death Valley. Moments later, a sea of purple and gold fans engulfed the playing surface to celebrate LSU's first win over Alabama in Tiger Stadium since 2010. After a defensive struggle through the first three quarters, offense took over in the fourth guarter as the teams combined for 25 points in the final 15 minutes of the game. LSU held Alabama to three field goals through the first three quarters and led 14-9 after a 2-yard run by Josh Williams at the 3:30 mark in the third quarter. The teams exchanged leads four times in the fourth quarter with the Tigers taking a 24-21 advantage on a Daniels-to-Taylor 7-yard TD with 1:47 remaining. Alabama tied the game with 21 seconds left on a 24-yard field goal, sending the game into overtime.

Series Notes: No. 13 LSU will meet No. 8 Alabama in football for the 88th time when the teams square off in Tuscaloosa on Saturday. Last week, both teams had a their traditional bye prior to facing each other, but LSU last had a 62-0 victory over Army, while Alabama stormed back from a 13-point deficit to defeat No. 20/21 Tennessee 34-20. The last meeting between the two SEC West rivals was an overtime thriller in Death Valley, where No. 15 LSU defeated No. 6 Alabama after Head Coach Brian Kelly called for a two-point conversion to win the game. Mason Taylor's iconic catch resulted in a final score of 32-31. In Tuscaloosa, Alabama leads the series 13-10, and Brian Kelly will be seeking his second career win over Alabama in this year's contest.

NOTEBOOK

Miss (56), Washington (56), and Notre Dame (54). The catalyst has been that of **QB Jayden Daniels**, who leads the nation in total offense (386.8), passing TDs (25), pass efficiency and yards per attempt (11.5). **WR Malik Nabers** leads the nation in most 20-yard plays with 23. Here's a look at LSU's longest plays from scrimmage through 8 games:

Game	Most Explosive Play	Drive Result
FSU	75-yd pass from Jayden Daniels to Brian Thomas Jr.	TD
Grambling	47-yd pass from Jayden Daniels to Chris Hilton Jr.	TD
Miss. St.	45-yd pass from Jayden Daniels to Malik Nabers	TD
Arkansas	49-yd pass from Jayden Daniels to Brian Thomas Jr.	TD
Ole Miss	55-yd rush from Jayden Daniels	TD
Missouri	42-yd pass from Jayden Daniels to Brian Thomas Jr.	TD
Auburn	57-yd pass from Jayden Daniels to Kyren Lacy	TD
Army	86-yd pass from Jayden Daniels to Brian Thomas Jr.	TD

Daniels Has Rushed and Passed For a TD 10 Times At LSU; Ranks No. 2 in LSU History

QB Jayden Daniels has rushed and passed for touchdowns 10 times during his 22-game LSU career, including 4 times in 2023. LSU is 9-1 when **Daniels** rushes and passes for a touchdown in the same game. Last year in the win over Alabama, **Daniels** rushed a TD and passed for 2 scores in the 32-31 overtime win. The only game LSU has lost when **Daniels** rushes and passes for a TD came against Ole Miss earlier this season. The 10 games with a rushing/passing TD ranks second in school history, trailing only Herb Tyler who did it 11 times during his career with the Tigers. The following is a list of games in which Daniels has rushed and passed for touchdowns:

2023

at Mississippi State	2 rush, 2 pass	Won, 41-14
at Ole Miss	1 rush, 4 pass	Lost, 55-49
at Missouri	1 rush, 3 pass	Won, 49-39
Army	1 rush, 3 pass	Won, 62-0

2022

Southern	1 rush, 3 pass	Won, 65-17
Mississippi State	1 rush, 1 pass	Won, 31-16
at Florida	3 rush, 3 pass	Won, 45-35

· First player in LSU history to rush for 3 TDs and pass for 3 TDs in game decided in regulation

Ole Miss	3 rush, 2 pass	Won, 45-20
Alabama	1 rush, 2 pass	Won, 32-31 (OT)
UAB	1 rush, 1 pass	Won, 41-10

Keeping An Eye on Midseason Watchlists

As the season progresses, midseason watchlists start to roll out from national publications, and like any other season, LSU players have been added to many of them. LSU's offensive line first saw recognition from the Joe Moore Award organization by being named to the midseason honor roll. The Joe Moore Award is given out to the most outstanding offensive line. LSU's O-line was one of 23 offensive lines to be recognized halfway through the season. In addition, **RB Josh Williams** was named a Jason Witten "Man of the Year" semifinalist. The Jason Witten Man of the Year Award is the first collegiate football honor to focus primarily on a player's leadership, both on and off the field. **Williams** is among 20 semifinalists for the prestigious award. At the midpoint of the college football season, the AP highlighted the top players on both sides of the ball, as well as special teams, by selecting a first and second-team All-America squad. LSU **QB Jayden Daniels** and **WR Malik Nabers** also received recognition from the organization with **Nabers** earning first-team honors and **Daniels** being named to the second-team. Here's a look at the midseason honors LSU has received thus far:

Watchlist	Recipient	Award's Purpose
Joe Moore	LSU OL	Most outstanding offensive line
Man of the Year	RB Josh Williams	Player's leadership
AP Midseason AA	QB J. Daniels	Highlighting top players midway
	WR Malik Nabers	through season

LSU's Defense Pitches Shutout vs. Army During Span of Continuous Improvement

LSU's defense under defensive coordinator **Matt House** has seen consistent improvement over the course of the season, especially since **Harold Perkin Jr.'s** INT vs. Missouri three weeks ago. Against Army, the LSU defense allowed 193 total yards - the fewest it has allowed in 2023. Additionally, LSU pitched its first shutout with the 62-0 victory over Army since keeping New Mexico scoreless in 2022. Here's a look at the last 3 games LSU has played defensively:

Game	Total Yards Allowed (Pass-Rush)	Drives (TD-FGA-Punt-Turnover)
Missouri	527 (411-116)	13 (5-3-2-3)
Auburn	293 (154-139)	11 (2-1-6-1)
Army	193 (42-151)	12 (0-0-4-7)
TOTALS	1,013 (607-406)	36 (7-4-12-11)

Jayden Daniels Is No. 2 in Rushing TDs by LSU QB

With 1 rushing TD vs. Army, LSU **QB Jayden Daniels** now ranks second in LSU history for rushing TDs by a quarterback with 15. Herb Tyler holds the school-record for rushing TDs by a quarterback with 23 from 1995-98. This year, **Daniels** has 5 rushing TDs, which ranks third among SEC quarterbacks.

LSU Scores 48+ In 4-Straight Games for First Time in School History

With LSU's 62-0 victory over Army on Oct. 21, the 2023 LSU squad became the first team in program history to score 48-plus points in four-straight contests. LSU began the streak against Ole Miss, scoring 49 against the Rebels, then continued it against Missouri in Columbia as it pulled away late for the 49-39 win and put up 48 points vs. Auburn the week after. Before the 3-game span this season of scoring 48-plus points, LSU scored 48-plus in three-straight games during the 2019 season when Heisman Trophy winning QB Joe Burrow led the best offense in CFB history. Burrow and company accomplished the feat in the final three games of the season (58-37 vs. Ole Miss; 56-20 vs. Arkansas; and 50-7 vs. Texas A&M). Here's a look at the last four games LSU has scored more than 48 points:

Game	Result
Ole Miss	L, 49-55
Missouri	W, 49-39
Auburn	W, 48-18
Army	W, 62-0

LSU Amasses 500+ Yards In Seven-Straight Contests - A First in Program History

As LSU closed out a 62-0 win over Army, it finished the contest with 569 total yards (368 passing, 201 rushing) and became the first LSU team to amass 500-plus yards in seven-straight games. The last time LSU nearly achieved it was in 2019 when QB Joe Burrow led the Tigers two different 5-game streaks of 500-plus yards in total offense. Here's a look at LSU's streak of 500+ total yards of offense in the 2023 season:

Game	Number of Yards (Rushing-Passing)
Grambling State	622 (302-320)

 Grainbiling State
 622 (302-320)

 Mississippi State
 530 (166-367

 Arkansas
 509 (189-320)

 Ole Miss
 637 (223-414)

 Missouri
 533 (274-259)

 Auburn
 563 (238-325)

 Army
 569 (368-201)

Up Next: LSU Meets Florida in Tiger Stadium for Start of 3-Game Home Stretch

Following the matchup in Tuscaloosa vs. Alabama, LSU heads home for the final three weeks of the regular season. The Tigers start the home stretch Nov. 11 when LSU and Florida face off in Tiger Stadium. LSU will play Georgia State the week after on Nov. 18 and culminates the regular season with a game against Texas A&M on Nov. 25.

LSU in the Polls

The Tigers remained in the Top 25 for the ninth straight week, moving up in both polls to No. 13 following the open date.

Daniels Becomes First 5,000-Yard Passer, 1,000-Yard Rusher in LSU History

QB Jayden Daniels became the first player in LSU history to record 5,000-passing yards and 1,000-rushing yards in a career with the Tigers. **Daniels** went over the 5,000-yard passing mark in the win over Auburn. **Daniels** enters the Alabama game with 5,486 passing yards and 1,406 rushing yards in his 22-game LSU career. **Daniels** is LSU's all-time leading rusher for yards by a quarterback and he ranks No. 8 on the school's all-time passing yardage list.

LSU Defense: Turnaround Came Since Perkins Interception vs. Missouri

LSU's defense seemed to have found its footing against Missouri as the Tigers limited Mizzou to only 17 points (2 TDs, 1 FG) over its final 10 possessions of the game in week 6. Prior to those final 10 possessions, LSU had given up TDs on 3 consecutive possessions to open the game, falling behind 22-7. However, things changed when **LB Harold Perkins** intercepted a pass on Mizzou's fourth possession of the contest. LSU's defense hasn't looked the same since as the Tigers have played their best football of the season on the defensive side of the ball for the past six quarters. Here's a look at how the LSU defense has fared since that Perkins interception in the second quarter against Missouri in week 6:

- \cdot 30 possessions by opposing offense have yielded only 4 TDs and 1 FG
 - 25 scoreless possessions
 - Forced 6 turnovers
 - Forced 5 turnover-on downs
 - 2 missed field goals

Final 10 possessions vs. Mizzou: 2 TDs, 1 FG, 2 Missed FGs, 2 Punts, 2 Ints, 1 Turnover on downs: 17 points

10 Possessions vs. Auburn: 2 TDs, 1 FG, 6 Punts, 1 Turnover on downs: 18 points 10 Possessions vs. Army: 0 points, 4 punts, 4 turnovers, 3 turnovers on downs

LSU Brings SEC's Top Offense In Matchup vs. Alabama

LSU brings the SEC's top-rated offense into Saturday's game against Alabama as the Tigers lead the league in points per game (47.4) and total offense (552.9). LSU is No. 1 in the SEC in passing offense (340.0) and No. 2 in rushing offense (212.9). LSU leads the nation in total first downs

	IES		

SEF	RIES HIS	TORY	
Year		AP Rankings	Date (Site)
1895	LSU, 12-6	NR/NR	Nov. 18 at Baton Rouge
1902	LSU, 11-0	NR/NR	Nov. 29 at Tuscaloosa
1903	UA, 18-0	NR/NR	Nov. 9 at Tuscaloosa
1904 1907	UA, 11-0	NR/NR	Dec. 1 at Baton Rouge
1907	UA, 6-4 LSU, 12-6	NR/NR NR/NR	Nov. 23 at Mobile Nov. 25 at Birmingham
1919	UA, 23-0	NR/NR NR/NR	Nov. 15 at Baton Rouge
1920	UA, 21-0	NR/NR	Nov. 13 at Tuscaloosa
1921	Tie, 7-7	NR/NR	Oct. 29 at New Orleans
1922	UA, 47-3	NR/NR	Nov. 10 at Tuscaloosa
1923	UA, 30-3	NR/NR	Nov. 16 at Montgomery
1925	UA, 42-0	NR/NR	Oct. 10 at Baton Rouge
1926	UA, 24-0	NR/NR	Oct. 30 at Tuscaloosa
1927	Tie, 0-0	NR/NR	Oct. 8 at Birmingham
1928	UA, 13-0	NR/NR	Dec. 8 at Birmingham
1930	UA, 33-0	NR/NR	Nov. 15 at Montgomery
1944	Tie, 27-27	NR/NR	Sept. 30 at Baton Rouge
1945 1946	UA, 26-7 LSU, 31-21	NR/NR #19/NR	Oct. 6 at Baton Rouge Nov. 9 at Baton Rouge
1947	UA, 41-12	NR/#8	Nov. 22 at Tuscaloosa
1948	LSU, 26-6	NR/NR	Nov. 20 at Baton Rouge
1951	LSU, 13-7	NR/NR	Sept. 29 at Mobile
1952	UA, 21-20	NR/NR	Sept. 27 at Baton Rouge
1953	Tie, 7-7	NR/NR	Sept. 26 at Mobile
1954	UA, 12-0	NR/NR	Sept. 25 at Baton Rouge
1957	LSU, 28-0	NR/NR	Sept. 28 at Baton Rouge
1958	LSU, 13-3	#15/NR	Sept. 27 at Mobile
1964	UA, 17-9	#8/#3	Nov. 7 at Birmingham
1965	UA, 31-7	NR/#5	Nov. 6 at Baton Rouge
1966	UA, 21-0	NR/#4	Nov. 5 at Birmingham
1967 1968	UA, 7-6	NR/NR #20/NR	Nov. 11 at Baton Rouge
1968	UA, 16-7 LSU, 20-15	#20/NR #12/NR	Nov. 9 at Birmingham Nov. 8 at Baton Rouge
1970	LSU, 14-9	#11/#19	Nov. 7 at Birmingham
1971	UA, 14-7	#18/#4	Nov. 6 at Baton Rouge
1972	UA, 35-21	#6/#2	Nov. 11 at Birmingham
1973	UA, 21-7	#7/#2	Nov. 22 at Baton Rouge
1974	UA, 30-0	NR/#3	Nov. 9 at Birmingham
1975	UA, 23-10	NR/#5	Nov. 8 at Baton Rouge
1976	UA, 28-17	NR/#15	Nov. 6 at Birmingham
1977	UA, 24-3	#18/#2	Nov. 5 at Baton Rouge
1978	UA, 31-10	#10/#3	Nov. 11 at Birmingham
1979	UA, 3-0	NR/#1	Nov. 10 at Baton Rouge
1980 1981	UA, 28-7 UA, 24-7	NR/#6 NR/#4	Nov. 8 at Tuscaloosa Sept. 5 at Baton Rouge
1982	LSU, 20-10	#11/#8	Nov. 6 at Birmingham
1983	UA, 32-26	NR/#16	Nov. 10 at Baton Rouge
1984	LSU, 16-14	#12/NR	Nov. 10 at Birmingham
1985	Tie, 14-14	#15/#20	Nov. 9 at Baton Rouge
1986	LSU, 14-10	#18/#6	Nov. 8 at Birmingham
1987	UA, 22-10	#5/#13	Nov. 7 at Baton Rouge
1988	LSU, 19-18	#13/#18	Nov. 5 at Tuscaloosa
1989	UA, 32-16	NR/#4	Nov. 11 at Baton Rouge
1990	UA, 24-3	NR/NR	Nov. 10 at Tuscaloosa
1991	UA, 20-17	NR/#8	Nov. 9 at Baton Rouge
1992	UA, 31-11	NR/#3	Nov. 7 at Baton Rouge
1993 1994	LSU, 17-13 UA, 35-17	NR/#5 NR/#6	Nov. 6 at Tuscaloosa Nov. 5 at Baton Rouge
1995	UA, 10-3	NR/#16	Nov. 4 at Tuscaloosa
1996	UA, 26-0	#11/#10	Nov. 9 at Baton Rouge
1997	LSU, 27-0	#14/NR	Nov. 8 at Tuscaloosa
1998	UA, 22-16	NR/NR	Nov. 7 at Baton Rouge
1999	UA, 23-17	NR/#12	Nov. 6 at Tuscaloosa
2000	LSU 30-28	NR/NR	Nov. 4 at Baton Rouge
2001	LSU 35-21	NR/NR	Nov. 3 at Tuscaloosa
2002	UA, 31-0	#14/#10	Nov. 16 at Baton Rouge
2003	LSU, 27-3	#3/NR	Nov. 15 at Tuscaloosa
2004	LSU, 26-10	#17/NR	Nov. 13 at Baton Rouge
2005	LSU, 16-13(OT)	#5/#4 #12/ND	Nov. 12 at Tuscaloosa
2006	LSU, 28-14 LSU, 41-34	#12/NR #3/#17	Nov. 11 at Baton Rouge Nov. 3 at Tuscaloosa
2007	UA, 27-21	#15/#1	Nov. 8 at Baton Rouge
2009	UA, 24-15	#9/#3	Nov. 7 at Tuscaloosa
2010	LSU, 24-21	#12/#5	Nov. 6 at Baton Rouge
2011	LSU, 9-6 (OT)	#1/#2	Nov. 5 at Tuscaloosa
2012	UA, 21-0	#1/#2	Jan. 9 at New Orleans
		(BCS	S National Championship)
2012	UA, 21-17	#5/#1	Nov. 3 at Baton Rouge
2013	UA, 38-17	#10/#1	Nov. 9 at Tuscaloosa
2014	UA, 20-13(OT)	#14/#4	Nov. 8 at Baton Rouge
2015	UA, 30-16	#4/#7	Nov. 7 at Tuscaloosa
2016	UA, 10-0	#15/#1	Nov. 5 at Baton Rouge
2017 2018	UA, 24-10 UA, 29-0	#19/#1 #4/#1	Nov. 4 at Tuscaloosa Nov. 3 at Baton Rouge
2019	LSU, 46-41	#2/#3	Nov. 9 at Tuscaloosa
2020	UA,55-17	NR#1	Dec. 5 at Baton Rouge
2020	UA, 20-14	NR/3	Nov. 6 at Tuscaloosa
2022	LSU, 32-31 (OT		Nov. 5 at Baton Rouge
			<u> </u>

CFP RANKINGS RK. TEAM REC **PREV** Ohio State 8-0 NR 2 Georgia 8-0 NR 3 Michigan 8-0 NR 4 Florida State 8-0 NR 5 Washington 8-0 NR 6 Oregon 7-1 NR NR Texas 7-1 7-1 8 Alabama NR 9 Oklahoma 7-1 NR 10 Ole Miss 7-1 NR 11 Penn State 7-1 NR 7-1 12 Missouri NR 13 Louisville 7-1 NR 14 LSU 6-2 NR 15 Notre Dame 7-2 NR 6-2 16 Oregon State NR 17 Tennessee 6-2 NR 18 Utah 6-2 NR 19 UCI A 6-2 NR USC NR 20 7-2 21 Kansas 6-2 NR 22 Oklahoma State 6-2 NR Kansas State 23 6-2 NR 24 Tulane 7-2 NR 25 Air Force 8-0 NR

NOTEBOOK

(217) and first downs per game (27.1) and they stand atop the SEC offensive TDs (49) and 3rd-down conversions (52-of-90 for 58 pct.).

Daniels Ranks No. 6 Nationally in Rushing Yards By A QB

Jayden Daniels enters the Alabama game ranked No. 6 in the nation for rushing yards by a quarterback with 521. He's averaging 65.1 yards a game and ranks No. 9 in the SEC in that category. In the win over Missouri in week 5, **Daniels** set a career-best with 130 yards and a TD on 15 carries. **Daniels** ranks behind Boston College's Thomas Castellanos (673 yards), Liberty's Kaidon Salter (614), New Mexico State's Diego Pavia (592), South Florida's Byrum Brown (573), and Air Force's Zac Larrier (533). Last year in his first season at LSU, **Daniels** led the nation in rushing yards by a quarterback with 885.

Nabers and Thomas - The Best 1-2 WR Punch in SEC

Through 8 games, **Malik Nabers** and **Brian Thomas** have established themselves as the top wide receiver combination in the SEC. The duo has combined to catch 98 passes for 1,713 yards and 20 TDs. There's no other pass-catching combination in the league with better numbers. **Nabers** is No. 1 in FBS in receiving yards (981) and receiving yards per game (122.6); No. 2 in the SEC in total receptions (56), receptions per game (7.0), and receiving TDs (9). **Thomas** is leads FBS in receiving TDs (11), and ranks No. 4 in the SEC in receiving yards (732), No. 5 in total receptions (42), and t-No. 8 receptions per game (5.2). The duo has gone over the 100-yard mark in the same game 3 times this year (Arkansas, Ole Miss and Army). Here's how the **Nabers-Thomas** duo ranks both nationally and in the SEC:

Category Brian Thomas	National Rank	SEC Rank	Stats
Receiving TDs	No. 1	No. 1	11
Receiving Yards	No. 16	No. 4	732
Receiving Yards Per Game	No. 15	No. 4	91.5
Receptions Per Game	No. 48	No. 9	5.2
Malik Nabers			
Receiving TDs	No. 5	No. 2	9
Receiving Yards	No. 1	No. 1	981
Receiving Yards Per Game	No. 1	No. 1	122.6
Receptions Per Game	No. 9	No. 2	7.0

Daniels Has 3 SEC Offensive Player of the Week Honors In 2023

QB Jayden Daniels has been tabbed as the SEC Offensive Player of the Week 3 times in 2023, most recently for his performance in the win over Missouri in week 6. Daniels was joined in week 6 by sophomore Emery Jones, who earned SEC Offensive Lineman of the Week recognition. Daniels, who was also named SEC Player of the Week following wins over Mississippi State and Arkansas, turned in a gritty performance against Missouri, shaking off badly bruised ribs to lead the Tigers to the 49-39 victory. Daniels became the first player in LSU history to account for four TDs in a five straight games, throwing for three and rushing for one, as he guided a Tiger offense that racked up 533 total yards, including 274 on the ground. Daniels connected on 15-of-21 passes, including 10-of-12 in the second half, for 259 yards and three scores. He also set a career-best with 130 rushing yards as he accumulated 389 yards of total offense. After leaving game for three plays early in fourth quarter, Daniels returned on LSU's next series, throwing a 35-yard pass to Malik Nabers and then scoring on a 35-yard run to give LSU a 35-32 advantage with 7:54 to play. He then connected with Nabers on a 28-yard TD pass on LSU's next possession, putting the Tigers up for good, 42-39, with 2:58 remaining. Daniels rallied LSU from a 22-7 first half deficit marking the fifth time in his two years with the Tigers he led his team to victory despite trailing by double-digits in first half. Jones, a sophomore from Baton Rouge, played a dominant game, helping the Tigers to 274 rushing yards against a Missouri defense that led the SEC and ranked No. 8 nationally in rush defense at 74.8 yards per game. LSU averaged 6.5 yards per carry and didn't have a negative play on designed runs as the Tigers produced two 100-yard rushers – the first time in 2023 Missouri allowed an opponent to top the 100-yard mark. Jones played all 73 snaps in the win as the Tigers ran their record to 4-2 overall and 3-1 in conference play. It's the first conference player of the week honor for Jones

LSU's 2023 SEC Player of the Week Honors

Game	Player	Award
Mississippi State	QB Jayden Daniels	Co-Offensive Player of the Week
	WR Malik Nabers	Co-Offensive Player of the Week
Arkansas	QB Jayden Daniels	Co-Offensive Player of the Week
Missouri	QB Jayden Daniels	Co-Offensive Player of the Week
	OT Emery Jones	Offensive Lineman of the Week
Army	RB Trey Holly	Freshman of the Week

Daniels Closing In On Burrow For Career 4 TD-Responsible For Games

After his 4 TD performance vs. Army, **QB Jayden Daniels** continues to close in on Joe Burrow's LSU career record of 12 games of being responsible for at least 4 TDs. **Daniels** has 9 games where he's accounted for at least 4 TDs – 3 in 2022 and 6 this year. Burrow did it 3 times in his first year at LSU in 2018 and then followed that with 9 games of 4 or more TDs in 2019.

LSU Has 2 100-Yard Rushers in Win Over Missouri (And SEC's best Run Defense)

RB Logan Diggs and **QB Jayden Daniels** each topped the 100-yard mark in rushing yards in the win over Missouri in week 6 as the Tigers racked up 274 yards on the ground against a Mizzou defense that entered the game allowing only 75 yards a contest – best in the SEC. **Diggs** led the Tigers with a careerbest 134 yards and a TD, while **Daniels** also set a career-high with 130 yards and a score. It marked the first time since the Ole Miss game in 2017 that LSU had 2 players rush for 100 yards in the same game. In that game, Derrius Guice rushed for 276 yards, while Darrel Williams added 103. Against Missouri, LSU averaged 6.4 yards per carry and didn't have any negative plays on designed rushes.

LSU Has 2 100-Yard Rushers and a 100-Yard Receiver vs. Missouri - Only 8th Time in School History

For only the 8th time in school history, LSU's offense featured a pair of 100-yard rushers along with a 100-yard receiver in the win over Missouri. **RB Logan Diggs** (134 yards) and **QB Jayden Daniels** (130 yards) both topped the 100-yard mark for rushing yards, while **WR Malik Nabers** had 146 receiving yards on 6 receptions. It's the first time since the Ole Miss game in 2017 that LSU featured 2 100-yard rushers and a 100-yard receiver in the same game – Derrius Guice, 276 rushing, Darrel Williams, 103 rushing, Darrel Williams 105 receiving. Here's a look at the 8 times LSU's offense has featured 2 100-yard rushers and a 100-yard receiver in the same game:

Year	Game	100-Yard Rushers	100-Yard Receiver
1971	Wisconsin	Paul Lyons (139), Art Cantrelle (101)	Andy Hamilton (129)
1982	Florida State	Dalton Hilliard (183), Garry James (116)	Eric Martin (121)
1986	Georgia	Harvey Williams (133), Sammy Martin (109)	Wendell Davis (108)
2010	Texas A&M	Stevan Ridley (105), Spencer Ware (102)	Terrence Tolliver (113)
2013	Furman	Jeremy Hill (143), Terrence Magee (108)	Odell Beckham Jr. (204)
2015	South Carolina	Derrius Guice (161), Leonard Fournette (158)	Travin Dural (109)
2017	Ole Miss	Derrius Guice (276), Darrel Williams (103)	Darrel Williams (105)
2023	Missouri	Logan Diggs (134), Jayden Daniels (130)	Malik Nabers (146)

Diggs Has 2nd Straight 100-Yard Game; Ranks No. 2 in SEC in Rushing

RB Logan Diggs had his second straight 100-yard game against Missouri, totaling a career-best 134 yards and a TD in the 49-39 victory. Diggs currently ranks No. 3 in the SEC in rushing yards per game with 87.3 a contest. He's the first LSU running back to have back-to-back 100-yard games in SEC play since 2021 when Ty Davis-Price did it against Alabama (104) and Arkansas (106). In 7 games (didn't play in the opener), Diggs has rushed for 611 yards and 6 TDs on 105 carries. He has yet to be tackled for a loss. He's averaging 5.82 yards a carry.

Perkins Settles In At Outside Linebacker/Nickel Position

Sophomore **Harold Perkins** has found his home on the defensive side of the ball for the Tigers, playing the outside linebacker spot in LSU's base defense and then moving to the nickel position in sub-packages. **Perkins** had another great game against Army, recording 7 tackles in the win. **Perkins**, a preseason All-America selection, has 40 tackles, 8.0 tackles for loss, 3 sacks, 5 pass breakups, 4 QB hurries, 2 forced fumbles and an interception through 8 games.

Daniels Tops 500-Yard Total Offense Mark vs. Ole Miss

Jayden Daniels topped the 500-yard mark for total offense for the first time of his career in week 5 vs. Ole Miss when he totaled 513 yards (414 passing, 99 rushing) in the contest. The 513 yards rank as the second-highest total in FBS this year (Byrum Brown of South Florida had 517 vs. Rice). **Daniels** joined only Rohan Davey and Joe Burrow as LSU players with 500-yard games to their credit. Davey did it once (540 vs. Alabama in 2001), while Burrow did it 3 times (all in 2019). **Daniels**' 513 yards vs. Ole Miss rank as the fifth-highest single-game total in LSU history.

Nabers Becomes Fifth-Fastest LSU WR to Reach 2,000 Career Receiving Yards

When LSU **WR Malik Nabers** recorded a catch-and-run of 39 yards on his third reception of the contest against Ole Miss, he became the fifth-fastest WR in program history to surpass 2,000 career receiving yards. By reaching the 2,000-yard mark in his 30th game, he sits behind only Ja'Marr Chase (24 games), Wendell Davis (26 games), Josh Reed (26 games), and Justin Jefferson (29 games) as the fastest to 2,000 yards in school history.

LSU's Won 5 Games Under BK After Trailing By Double-Digits In First Half

For the fifth time under **Brian Kelly**, LSU rallied from a double-digit first half deficit to win a game as the Tigers erased a Missouri 15-point second quarter lead to beat Mizzou, 49-39, in Week 6. LSU trailed Missouri, 22-7, at the 10:47 mark in the second quarter. From there, it was all LSU as the Tigers outscored Missouri, 42-17, the rest of the way to win. A **Harold Perkins** interception at the 5:08 mark in the second quarter ignited LSU's rally as the Tigers got to within 25-22 at halftime and then took their first lead of the game on a 42-yard TD pass from **Jayden Daniels** to **Brian Thomas** at the 6-minute mark in the third quarter. LSU nearly made it a sixth victory despite trailing by double-digits in the first half vs. Ole Miss but the Tigers came up short in that contest, 55-49. LSU trailed Ole Miss 21-7 and 28-14 in the first half only to take the lead at 35-31 early in the third quarter. Ole Miss scored with 39 seconds left to win. The following is a look at games LSU has won under BK despite trailing by double-digits in the first half:

Game	1st Half Deficit	Turning Point	Final
Miss. State	13-0 2Q	LSU scores just before half; opens 3Q with FG	LSU, 31-16
At Auburn	17-0 2Q	Jay Ward returns fumble 23-yards for TD in 2Q	LSU, 21-17
Ole Miss	17-3 2Q	Joe Foucha interception in endzone on 2nd down in 3Q	LSU, 45-20
Arkansas	13-3 2Q	B.Thomas 49-yds TD reception just before half	LSU, 34-31
At Missouri	22-7 2Q	H. Perkins interception at 5:08 mark in 2Q	LSU, 49-39

Defensive First-Timers

Unlike the LSU offense where the Tigers returned 17 players who had at least 1 career start for the Tigers at their position, that's not the case on the other side of the ball where the defense features just 8 players with at least 1 start at LSU. The Tiger defense is starting a transfer at cornerback (**Zy Alexander** from Southeastern Louisiana), a true freshman **Whit Weeks** or transfer **Omar Speights** (Oregon State) at linebacker, a pair of transfers at the JACK position (**Ovie Oghoufo** from Texas or **Bradyn Swinson** from Oregon), and McNeese/Marshall transfer **Andre Sam** at safety.

Nabers and Thomas Jr. Both Eclipse 100 Receiving Yards In 2 Straight Games – Arkansas and Ole Miss

Through 8 contests, LSU **WR Malik Nabers** and **Brian Thomas Jr.** have consistently shown they are the best receiving duo in the country. Against Ole Miss, **Nabers** and **Thomas Jr.** both finished the contest with 100-plus receiving yards for the second game in a row, marking the first time in program history a wide receiver tandem has done so. **Nabers** caught 8 passes for 102 yards against the Rebels, while **Thomas Jr.** hauled in 8 catches for 124 yards. In the matchup vs. Arkansas, **Nabers** (130) and **Thomas Jr.** (133) became the second wide receiver pair at LSU to account for more than 130 receiving yards in the same game since Ja'Marr Chase and Justin Jefferson did so against Texas in 2019.

LSU Pulls A Rarity With 2 100-Yard Receivers, 100-Yard Rusher vs. Ole Miss

With a pair of 100-yard receivers and a 100-yard rusher against Ole Miss, LSU's offensive trio of **Malik Nabers, Brian Thomas** and **Logan Diggs** pulled a rarity in the loss to the Rebels. It marked only the seventh time in school history LSU has had 2 100-yard receivers and a 100-yard rusher in the same game. The last time it happened came against Clemson in the 2019 CFP National Championship Game when Ja'Marr Chase (221 receiving), Justin Jefferson (106 receiving) and Clyde Edwards-Helaire (110 rushing) all hit the mark. Here's a look at the list of players who have accomplished this feat:

Game (Season)	Players (Stats)
Ole Miss (2023)	Brian Thomas (124), Malik Nabers (102), Logan Diggs (101 rush)
Clemson (2019 CFP)	Ja'Marr Chase (221), Justin Jefferson (106), Clyde Edwards-Helaire (110 rush)
Ole Miss (2019)	Ja'Marr Chase (227) Justin Jefferson (112), Clyde Edwards-Helaire (172 rush)
Florida (2019)	Ja'Marr Chase (127) Justin Jefferson (123), Clyde Edwards-Helaire (134 rush)
III::- (0001 C)	In the Daniel (000) Minhard Clauter (100) Demanded Device (100 much)

Illinois (2001 Sugar) Josh Reed (239), Michael Clayton (120), Domanick Davis (122 rush)

Kentucky (2001) Josh Reed (160), Michael Clayton (105), LaBrandon Toefield (129 rush) Miss. State (2000) Josh Reed (113), Reggie Robinson (102), LaBrandon Toefield (119 rush)

Daniels Becomes First LSU QB To Account for 4-Plus TDs in 5 Straight Games During Same Season

With his performance against Missouri, **QB Jayden Daniels** became the first LSU QB to account for 4-plus TD's in 5 straight games in the same season. Prior to accomplishing this feat, **Daniels** was the first LSU QB to account for 4-plus TDs in four-straight games. In the last 5 games, **Daniels** has thrown 18 TD passes and run for 4 scores. Only 1 other player in LSU history has accounted for 4 TDs in 4 straight games – Joe Burrow, who did it in the final 2 games of 2018 and the first 2 games of the 2019 season. Daniels has now accounted for 58 TDs (42 passing, 16 rushing) in his 22-game career with the Tigers. The 58 TDs rank No. 4 in school history for a career. Burrow holds the mark with 88.

Here's a look at Daniels' 5-TD game streak (Note: The streak ended vs. Auburn):

OpponentGrambling

Daniels' TDs
5 passing TDs

Mississippi State 2 rushing TDs, 2 passing TDs

Arkansas 4 passing TDs

Ole Miss 4 passing TDs, 1 rushing TD Missouri 3 passing TDs, 1 rushing TD

Daniels Moves Up Career TD Responsible For List at LSU

By accounting for 4 TDs against Army (3 passing, 1 rushing), **QB Jayden Daniels** ran his career total to 59, which ranks No. 4 in school history. During his 22-game LSU career, Daniels has passed for 42 TDs and rushed for another 16 (**Daniels** also accounted for a receiving TD vs. Purdue in 2022). Joe Burrow holds the LSU mark with 88 TDs responsible for during his 29-game career with the Tigers. Daniels sits behind Herb Tyler at No. 3 with 63 and Tommy Hodson at No. 2 with 71

LSU Starts Same Group On Offensive Line In First 7 Games of Season - A First Since 2013

LSU's starting 5 on the offensive line remained intact against Auburn as the Tigers used the same starting 5 for the first 7 games of the season. It's the first time since 2013 LSU has opened a season with the same starting offensive line in the first 7 games of the year. This year's LSU offensive line has combined for 101 starts and all 5 starters have at least 17 career starts to their credit with **C Charles Turner** leading the way with 22. He's followed by **LT Will Campbell** (21), **RG Miles Frazier** (21), **RT Emery Jones Jr.** (19) and **LG Garrett Dellinger** (18). In 2013, LSU used its same starting 5 on the offensive line for the first 8 games of the season. That starting 5 included: La'el Collins (LT), Vadal Alexander (LG), Elliot Porter (C), Trae Turner (RG), and Jeremy Hawkins (RT). **Note**: The streak ended against Army as freshman **Lance Heard** earned his first start at LSU in the place of injured **RT Emery Jones**.

LSU Is 5-1 After A Loss Under BK

LSU is 5-1 under head coach **Brian Kelly** is games following a loss. The Tigers were 3-1 in those games last year and are 2-0 this year. The Tigers have lost back-to-back games only once under BK, that coming last year when the Tigers dropped a 38-23 decision to Texas A&M in the regular-season finale and then fell to No. 1 Georgia, 50-30, in the SEC Championship Game.

Daniels Joins Elite Group in FBS 10,000-Passing Yard, 2,000-Rushing Yard Club

LSU **QB Jayden Daniels** became only the 6th player in FBS history to pass for 10,000 yards and rush for 2,000 yards in a career when he reached the 10,000-yard passing mark against Arkansas in week 4. **Daniels** went over the 10,000-yard milestone on a 26-yard completion to **Brian Thomas** with 38 seconds remaining in the second quarter. **Daniels**, who spent his first 3 years at Arizona State, accomplished the milestone in the 46th game of his career. The following is a look at the other players in the 10,000-2,000 (passing-rushing) club in FBS history:

Player (Years)	School	Passing Yards	Rushing Yards
Dan LeFevour (2006-09)	Central Michigan	12,905	2,948
Jayden Daniels (2019-23)	Arizona State/LSU	11,510	2,669
Marcus Mariota (2012-14)	Oregon	10,796	2,237
Trevone Boykin (2012-15)	TCU	10,728	2,049
Robert Griffin III (2008-11)	Baylor	10,366	2,254
Colin Kaepernick (2007-10)	Nevada	10,098	4,112

Noteworthy: Brian Kelly coached 2 players on this list - LeFevour at Central Michigan in 2006 and Daniels at LSU in 2022-23.

Daniels Holds LSU Career Mark for Rushing Yards By A QB

Jayden Daniels set the LSU career rushing mark by a quarterback when bettered Jordan Jefferson's previous record of 1,018 against Mississippi State in week 3. **Daniels** needed only 16 games to break the mark. He goes into the Alabama game with 1,406 yards rushing in 22 games at LSU.

Nabers and Thomas Add Names To Jefferson-Chase List

When **Malik Nabers** and **Brian Thomas** each went over 130 receiving yards against Arkansas, they became only the second duo in LSU history to accomplish such a feat. The only other time in school history LSU has had a pair of receivers with 130 yards or more in the same game came against Texas in 2019 when Justin Jefferson (163) and Ja'Marr Chase (147) did it in the win over the Longhorns. LSU actually had a third receiver with 100 yards in the Texas game as Terrace Marshall hauled in 6 passes for 123 yards.

Game Bal

Following each win dating back to the beginning of head coach **Brian Kelly's** tenure in 2022, he and the staff present the "game ball" to a player who had the biggest impact on the win. **RB Noah Cain** received the first game ball of the season in the locker room following LSU's win over Grambling State in week 2. **WR Brian Thomas Jr.** earned the game ball for his performance against Arkansas, catching 5 passes for 133 yards and 2 TDs. **Jayden Daniels** was awarded the game ball for his gutsy performance vs. Missouri where he accounted for 4 TDs and 389 yards of total offense (130 rushing, 259 passing) in the victory. **Harold Perkins Jr.** earned the game ball from BK after his performance against Auburn that included a sack, 2 TFL, a pass breakup and a QB hurry. Most recently, LSU's defense earned the game ball, which was presented to **DC Matt House** after holding Army to 193 total yards - the fewest LSU has allowed in 2023. **OC Mike Denbrock** presented another game ball - this one to **Kelly** for earning his 300th on-field victory in his 32 seasons as a collegiate head coach. **Greg Brooks** earned the game ball following LSU's win over Mississippi State when the team dedicated its performance to its team captain. The following is a look at LSU's game ball recipients this year:

LSU's Game Ball

GameRecipientGrambling StateRB Noah CainMiss. StateS Greg Brooks Jr.ArkansasWR Brian Thomas Jr.MissouriQB Jayden Daniels

Auburn LB Harold Perkins Jr.

Army Defense (Presented to Matt House by BK)

Brian Kelly (Presented to BK by OC Mike Denbrock)

Daniels Keeps Adding to His List of LSU Records

Jayden Daniels, one of the most dynamic quarterbacks in college football, is back for his second season as the starter for the Tigers after leading LSU to a 10-4 mark and the SEC Western Division title in 2022. A first-team preseason All-SEC by both the media and the SEC Coaches, Daniels opened 2023 with 411 yards of total offense (347 passing, 64 rushing) against Florida State. A year ago, Daniels set LSU records for rushing yards (875) and rushing TDs (11) by a quarterback. He also became the first player in LSU history to run for 3 TDs and pass for 3 TDs in game decided in regulation (at Florida in 2022). Daniels was one of only 2 quarterbacks (other was John Rhys Plumlee of UCF) in FBS to rush for 800 yards (885) and throw for at least 2,500 yards (2,913). Here's a look at some of Daniels' notable accomplishments in his 21 games with the Tigers:

2023

- 513 total yards vs. Ole Miss (414 pass, 99 rush) fifth-highest total in LSU history
- · Most total yards of offense in a season-opener in LSU history (411 vs. Florida State)
- · Most passing yards in a season-opener in school history (347 vs. Florida State)
- · Led LSU in rushing for 10th time in his career (64 yards vs. Mississippi State)
- 5 TD passes vs. Grambling, a career-best and ties for third-highest total in LSU history
- · Had his then-LSU best 425 total yards (361 passing, 64 rushing) vs. Mississippi State
- · Rushed (2) and passed (2) for 4 TDs vs. Mississippi State marking 7th time at LSU he's rushed/passed for TDs in same game (LSU is 7-0 in those games)
- · Accounted for 5 TD's against Ole Miss, becoming the first LSU QB to account for 4-plus TD's in four-straight games during the same season
- · Added to his streak of games with 4-plus TDs accounted for by passing for 3 and rushing for 1 against Missouri
- · Led LSU offense to 563 total yards vs. Auburn, the sixth consecutive 500-yard game for the Tigers the longest such streak in school history

2022

- · Single-season record holder for rushing yards by a quarterback (885)
- · Single-season record holder for rushing TDs by a quarterback (11)
- · First player to rush for 3 TDs and pass for 3 TDs in a game decided in regulation (at Florida)
- · First player to rush for 100 yards and pass for 200 yards in a game decided in regulation (vs. Florida State)
- Became only player in school history to rush for 100 yards and pass for 200 yards in a game in same season when he did it a second time vs. Ole Miss (121 rush, 247 pass)
- · Did it a third time vs. UAB with 111 rushing yards and 297 passing yards
- · First quarterback to lead LSU to wins at Auburn and at Florida in same season
- · First quarterback to rush for a TD and pass for a TD in same game six times
- · 32 completions vs. Tennessee ties for No. 3 in single-game LSU history
- · 28 TDs accounted for ties for No. 4 in single-season LSU history
- 3,798 yards of total offense (885 rushing, 2,913 passing) ranks No. 2 in single-season LSU history
- · Led all QBs nationally in rushing yards with 885 yards
- · One of only 2 QBs nationally with 800-plus rushing yards and 2,500-plus passing yards

Daniels Ranks No. 2 to Only Burrow at LSU in Career 400-Yard Total Offense Games

QB Jayden Daniels had 400 yards of total offense for the fifth time of his LSU career vs. Auburn with 418 vs. the visiting Tigers. It's the fourth time this year Daniels has gone over the 400-yard mark for total offense – he opened the season with 411 yards (367 passing, 64 rushing) against Florida State. Only Heisman Trophy winner Joe Burrow has more 400-yard games in LSU history than **Daniels**. Burrow did it 6 times during his career at LSU from 2018-19. Here's a look at Daniels' 400-yards of total offense games:

Game (Season)StatsUAB (2022)408 total yards (297 passing, 111 rushing)Florida State (2023)411 total yards (347 passing, 64 rushing)Miss. State (2023)425 total yards (361 passing, 64 rushing)

Ole Miss (2023) 513 total yards (414 passing, 99 rushing) Auburn (2023) 418 total yards (325, 93 rushing)

Mason Taylor Moves Up Tight End Receiving List

With 1 reception against Army, sophomore **TE Mason Taylor** ran his career numbers to 58 receptions for 603 yards. **Taylor's** 58 receptions rank No. 6 on LSU's all-time list for a player at his position. **Taylor** is one catch shy of tying Robert Royal and needs 14 receptions to move past David LaFleur (71 catches). Richard Dickson holds the LSU record for receptions by a tight end with 90.

Nabers Ties LSU Mark For Receptions in a Half; Fourth-Most Receiving Yards in a Half

WR Malik Nabers tied the LSU mark for receptions in a half when he caught 10 passes for 188 yards in the win over Mississippi State. The 10 receptions tied Josh Reed's previous mark set against Alabama in 2001. In that game, Reed set the SEC record with 19 receptions for 293 yards in the 35-21 LSU victory.

Nabers' 188 receiving yards stand as the fourth-highest total for a half in LSU history trailing only Kayshon Boutte (199 vs. Ole Miss, 2020), Ja'Marr Chase (199 at Vanderbilt, 2019), and Terrace Marshall (195 at Missouri, 2020).

LSU Has Punted Only 15 Times In 2023

The one person who suffers from an efficient offense is that of the punter as senior **Jay Bramblett** has punted only 15 times this year. The 15 punts are the fewest among all FBS teams in 2023. **Bramblett** has made the most of his punts, averaging 42.3 yards on 15 punts. He's had 5 of his punts downed inside the 20-yard line, including one at the goal line vs. Florida State and one at the Missouri 5-yard line on their second-to-last drive of the game.

Diggs Joins Cecil "The Diesel" In Rare LSU Company

When transfer **RB Logan Diggs** rushed for 115 yards in his LSU debut vs. Grambling, he became the first Tiger running back to go over 100 yards in his debut as a Tiger since Cecil "The Diesel" Collins did it in 1997. Collins rushed for 172 yards on 22 carries in a 24-9 win over Mississippi State in week 2 of the 1997 season. Collins didn't play in the season-opener that year against Texas-El Paso. **Diggs** leads the Tigers n rushing with 354 yards and 3 TDs on 57 carries. He's averaging 88.5 yards per game, which ranks No. 3 in the SEC.

LSU's Running Back Room Features 3 Who Have Rushed for 100 Yards In A Game

With the return of **John Emery** to the field in week 3 vs. Mississippi State, LSU's running back room features 3 players who have a 100-yard rushing game to their credit. Notre Dame transfer **Logan Diggs** (134) and **QB Jayden Daniels** (130) are the most recent to reach the 100-yard mark with 264 yards and 2 TD's combined in the win against Missouri. **Emery** and **Josh Williams** both have 100-yard games to their credit. Here's a look at the 100-yard rushers on the LSU roster, which includes **QB Jayden Daniels**:

Player	100-Yd Games	Breakdown
Jayden Danels	4	114 vs. Fla. State, 2022 (L); 121 vs. Ole Miss, 2022 (W); 111 vs. UAB, 2022 (W); 130 vs. Missouri, 2023 (W)
Josh Williams	2	106 at Florida, 2022 (W); 118 at Arkansas, 2022 (W)
Logan Diggs	3	115 vs. Grambling, 2023 (W), 101 vs. Ole Miss, 2023 (L); 134 vs. Missouri, 2023 (W)
John Emery	1	103 at Vanderbilt, 2020 (W)

13 Tigers Have Earned Their First Start in an LSU Uniform

13 players have started for the first time in an LSU uniform this season, a list that includes **OT Lance Heard** and **DT Jordan Jefferson**, who each earned their first start vs. Army. Here's a game-by-game breakdown of first-time starters in an LSU uniform this year:

Game First-Time Starters

Florida State CB Zy Alexander, LB Omar Speights, JACK Ovi Oghoufo, WR Aaron Anderson, S Andre Sam

Grambling RB Logan Diggs, CB Denver Harris

Miss. State TE Mac Markway, LB Whit Weeks, JACK Bradyn Swinson

Arkansas None

Ole Miss CB Ashton Stamps

Missouri None

Army OT Lance Heard, DT Jordan Jefferson

22 True Freshmen Have Seen Action in 2023

LSU has played 22 true freshmen through the first 8 games of the season. Of the 21, 4 have started have started for the Tigers – **LB Whit Weeks** and **TE Mac Markway** vs. Mississippi State; **CB Ashton Stamps** vs. Ole Miss; and **OT Lance Heard** vs. Army. The list includes 20 scholarship players and 2 walk-ons (**Jake Ibieta** and **Ryan Robinson**). Here's the list of true freshmen who have seen action this year:

Player Position	Games Played
Shelton Sampson WR	2
Rickie Collins QB	1
Jaxon Howard JACK	2
Kyle Parker WR	2
Da'Shawn Womack DE	7
Ryan Yaites S	8
Javien Toviano S	8
Ashton Stamps CB	6
Kaleb Jackson RB	8
Jeremiah Hughes CB	8
Whit Weeks LB	8
Lance Heard OT	8
DJ Chester C	5
Jackson McGohan TE	6
Mac Markway TE	7
Ka'Morreun Pimpton TE	6
Jake Ibieta LB	1
Ryan Robinson Jr. CB	3
Christian Brathwaite LB	2
Jalen Brown WR	2
Kylin Jackson S	2
Dylan Carpenter JACK	1

LSU Scores TDs On Modern Day School-Record 10 Straight Possessions Against Grambling

LSU opened the Grambling game by scoring touchdowns on its first 10 possessions, a first in modern day school history. **QB Jayden Daniels** directed LSU on 6 TD drives in the first half before giving way to **Garrett Nussmeier**, who then directed the Tigers on 3 more scores. True freshman **Rickie Collins** guided LSU on the 10th and final scoring drive before the Tigers eventually turned the ball over on downs on their next possession.

LSU Goes Over 300-Yards Both Passing and Rushing vs. Grambling

LSU accomplished another rare feat against Grambling as the Tigers went over the 300-yard mark in both rushing and passing yards in the win over the G-Men. LSU finished the game with 302 yards on the ground and 320 yards through the air. It's the first time since 2013 vs. Furman, and only the fourth time in school history that the Tigers managed to top the 300-yard mark in both categories. Here's a look at LSU's 300-yard rushing and passing games in school history:

Date	Opponent	Rush Yards	Pass Yards
Nov. 18, 1967	def. Mississippi State, 55-0	327	303
Sept. 30, 1989	def. Ohio, 57-6	313	306
Oct. 26, 2013	def. Furman, 48-16	332	340
Sept. 9, 2023	def. Grambling, 72-10	302	320

Daniels Has Fourth Game Accounting For 5 TDs

Jayden Daniels accounted for 5 TDs in a game for the fourth time of his career in week 5 vs. Ole Miss. **Daniels** passed for 4 TDs and rushed for another against the Rebels. It marked the fourth time in his 19-game LSU career **Daniels** has been responsible for 5 touchdowns in a game. Joe Burrow did it 7 times during his career, the most in school history. Last year, **Daniels** became the first player in LSU history to rush for 3 TDs and pass for 3 TDs in a game decided in a regulation when he did it in the win over Florida. The following week against Ole Miss, Daniels rushed for 3 TDs and passed for 2 more in the LSU victory. Here's a look at **Daniels**' 5 TD games at LSU:

Year	Game	Stats
2022	at Florida	3 rush TDs, 3 pass TDs
2022	Ole Miss	2 rush TDs, 3 pass TDs
2023	Grambling	5 pass TDs
2023	at Ole Miss	4 pass TDs, 1 rush TD

Daniels 1 of 4 LSU Quarterbacks With 5 Passing TDs in a Game

With 5 TD passes against Grambling, **QB Jayden Daniels** joined Joe Burrow, Max Johnson and Zach Mettenberger as the only players in school history to reach that total in a single-game. Burrow holds the school-record with 7 against Oklahoma in the CFP Semifinal and he has the most games with at least 5 TD passes

at 6. Johnson did it against Central Michigan in 2021, while Mettenberger was the first Tiger to reach the mark against UAB in 2013. Here's a look at the LSU players with at least 5 TD passes in a game:

Player	Year	Opponent
Joe Burrow	2019	7 vs. Oklahoma, 6 at Vandy, 5 vs. Clemson, at Ole Miss, vs. Utah State, vs.Ga. Southern
Jayden Daniels	2023	5 vs. Grambling
Max Johnson	2021	5 vs. Central Michigan
Zach Mettenberger	2013	5 vs. UAB

Everybody Eats

In LSU's 72-point performance against Grambling, the Tigers had 9 players record either receiving, rushing or passing touchdowns. **Jayden Daniels** led the way with 5 passing touchdowns, becoming the fourth Tiger to do so in a game. Furthermore, all 5 of his touchdowns came through the air as he joined Joe Burrow (7 vs. Oklahoma in the first half of the 2019 Chick-Fil-A Peach Bowl) as the only other LSU QB with at least 5 in one half. **Logan Diggs** (1), **Kaleb Jackson** (2), **Noah Cain** (1) and **Garrett Nussmeier** all had rushing touchdowns. **Brian Thomas Jr.** (2), **Malik Nabers** (1), **Kyren Lacy** (1) and **Mason Taylor** (1) recorded receiving touchdowns. It marked the third time in program history and first time since 1977 where the Tigers had at least five rushing touchdowns and five passing touchdowns in the same contest. The following is a list of games in which LSU has scored 5 TDs rushing and passing in the same contest:

Date	Opponent	Breakdown
Nov. 21, 1936	def. Louisiana-Lafayette, 93-0	9 rush, 5 pass
Sept. 24, 1977	def. Rice, 77-0	5 rush, 5 pass
Sept. 9. 2023	def. Grambling, 72-10	5 rush, 5 pass

BK and Dietzel Only Coaches In LSU History To Lead Tigers to 10 Wins After Dropping Opener

Last year, **Brian Kelly** joined Paul Dietzel as the only coaches in LSU history to lead their teams to a 10-win season after dropping the season-opener. In 2022, **Kelly** and the Tigers fell to Florida State, 24-23, in New Orleans and then went on to win 10 games, including victories over Ole Miss and Alabama, along with a berth in the SEC Championship Game. In 1961, fifth-ranked LSU fell to unranked Rice, 16-3, in Houston and then reeled off 10 straight victories to go 10-1 overall and win the SEC title. LSU won its 10th game that year in the Orange Bowl, beating No. 7 Colorado, 25-7.

Brian Kelly's Won At Least 10 Games For Six Straight Seasons; Nation's Third-Longest Active Streak

LSU coach **Brian Kelly** brings a 6-year streak of winning at least 10 games into the 2023 season. In his first year at LSU, **Kelly** guided the Tigers to a 10-4 mark and the SEC Western Division title. **Kelly's** streak of at least 10 wins goes back to 2017 at Notre Dame when the Irish were 10-3 overall. He followed that with a 12-1 mark in 2018, 11-2 in 2019, 10-2 in 2020, and 11-1 in 2021. His six consecutive seasons of at least 10 wins trails only Nick Saban (15) and Dabo Swinney (12).

Brooks, Campbell, Daniels and Wingo Named LSU Captains for 2023

LSU coach **Brian Kelly** announced Tuesday of Florida State game week that **Jayden Daniels, Will Campbell, Mekhi Wingo** and **Greg Brooks** will serve as team captains for the Tigers in 2023. The four captains were voted to their leadership role by their teammates. All four players are entering their second season with the Tigers and they were all starters on last year's team that won 10 games and claimed the SEC Western Division crown.

Perkins Headlines List of 3 Tigers on AP Preseason All-America Team

LSU sophomore **LB Harold Perkins Jr.** is one of 3 Tigers named to the AP Preseason All-America Team. **Perkins** is a first-team selection, while **DT Mekhi Wingo** and **WR Malik Nabers** were both named second-team. Here's how the three players have fared in LSU's first 8 games of the season:

LB Harold Perkins: 40 tackles, 8.0 TFL, 3 sacks, 5 PBUs, 5 QB hurries, 2 forced fumbles and 1 INT

DT Mekhi Wingo: 22 tackles, 3.0 TFL, 2.5 sacks

WR Malik Nabers: 56 rec., 981 yards, 9 TDs (SEC Off. Player of Week vs. Miss. State)

Wingo To Wear No. 18 In 2023

Junior **DT Mekhi Wingo** will wear No. 18 for the Tigers this year. He was presented the jersey by head coach **Brian Kelly** following practice on the Saturday prior to the season opener in Tiger Stadium. "The number 18 has great historical significance with our program," **Kelly** said. "It's a number that has national championship significance with Matt Mauck wearing it in 2003 and leading LSU to its first national title since 1958. He passed it on to Jacob Hester who won a national championship in 2007. "It's worn by a player who represents the traits and spirit associated with a successful program and that's Mekhi." **Wingo** quickly established himself as a leader for the Tigers on and off the field after transferring to LSU prior to the 2022 season. Last year, he earned third-team AP All-America honors as well as being a member of the SEC Football Leadership Council and a nominee for the AFCA Good Works Team. He also was one of three players to represent LSU at SEC Football Media Days in July. In May, **Wingo** was one of 11 LSU players who traveled to Africa as part of the program's first Study Abroad initiative. "This means a lot to me and I want to thank BJ (Ojulari) for showing me how to properly wear this number," **Wingo** told the team after practice. "I'm going to play my heart out and represent this number and all those who have worn it before me the right way."

Here is a look at the players to wear No. 18:

Years	Player	Position
2003	Matt Mauck	QB
2004-07	Jacob Hester	RB
2008-09	Richard Dickson	TE
2010	Richard Murphy	RB
2011	Brandon Taylor	S
2012	Bennie Logan	DT
2013	Lamin Barrow	LB
2014	Terrence Magee	RB
2015-16	Tre'Davious White	CB
2017	Christian LaCouture	DL
2017	John David Moore	FB/TE
2018	Foster Moreau	TE
2019	Lloyd Cushenberry III	С
2019	K'Lavon Chaisson	LB
2020	Chris Curry	RB
2020-21	Damone Clark	LB
2021	Avery Atkins	PK
2022	BJ Ojulari	LB
2023	Mekhi Wingo	DT

Campbell Awarded No. 7 Jersey; Will Wear Patch On His No. 66 Uniform

Sophomore left tackle **Will Campbell** was awarded the No. 7 jersey for the 2023. **Kelly** presented **Campbell** with his jersey following practice on the Saturday prior to the season-opener in Tiger Stadium. As an offensive lineman, the rules of college football prevent **Campbell** from actually wearing the No. 7 jersey so instead his No. 66 jersey will be accompanied by a No. 7 patch. **Campbell**, a native of Monroe, was a day 1 starter on the offensive line for the Tigers in 2022, becoming the first true freshman in school history to be the everyday starter left tackle. He capped his rookie season earning second-team All-SEC honors as

well as being a Freshman All-America. "The (number) 7 has an interesting history that starts with Patrick Peterson," **Kelly** said when presenting **Campbell** his jersey. "He was an outstanding player. Prolific playmakers have worn (number) 7. I wanted to take a spin and make it about Louisiana. That's my spin. This year we wanted to highlight the group that doesn't get much notoriety. We went with Louisiana bred Will Campbell. I like the significance of the left tackle because he is a playmaker who must protect the quarterback every play." Outside of Billy Cannon's retired No. 20 jersey, the Nos. 18 and 7 are two of the most iconic LSU football numbers and have been worn by some of the all-time greats in school history.

LSU No. 7 (since tradition started in 2008)

Years	Player	Position
2008-10	Patrick Peterson	CB/Return Specialist
2011	Tyrann Mathieu	CB/Return Specialist
2014-16	Leonard Fournette	RB
2017	DJ Chark	WR
2019	Grant Delpit	S
2020	Ja'Marr Chase	WR
2021	Derek Stingley Jr.	CB
2022	Kayshon Boutte	WR
2023	Will Campbell	LT

Wingo Named to Allstate Good Works Team

DT Mekhi Wingo is one of 11 players from the Football Bowl Division (FBS) to be selected for the 2023 Allstate AFCA Good Works Team. The Allstate AFCA Good Works Team was established in 1992 as a way to recognize college football players for their work in communities. This year's Allstate AFCA Good Works Team was selected from 136 student-athletes who were nominated from across the country. **Wingo**, a junior from St. Louis, has been a leader for the Tigers since arriving on campus last year after transferring from Missouri. A member of the SEC Football Leadership Council, **Wingo** is one of four permanent team captains for the Tigers this year. He was also selected to wear No. 18 for the Tigers, a number given to a player who best represents the traits associated with LSU football and its mission to graduate champions.

Wingo's list of community involvement during his time at LSU include:

- Served as a host for the Boys & Girls Club on a recent visit to the LSU Football Operations Center.
- Participated in Literacy Fest at McKinley Senior High School where he addressed the students about the importance of academics as well as being a well-rounded person.
- · Joined LSU teammates at the Baton Rouge Food Bank in August as they packed nearly 8,000 pounds of water, 32,000 pounds of food the equivalent of nearly 27,000 meals for the less fortunate in the Baton Rouge area.
- · Distributed food for victims at the Domestic Violence Shelter.
- At a community service event at the Citrus Bowl, he befriended a young girl and noticed her shoes were too small. He took it upon himself to find out what size shoes she wore and purchased her a new pair.
- · As part of LSU's football leadership, he helps coordinate visits with sick children and the team. Recently he was part of a group of players who hosted a 9-year-old boy with lymphoblastic lymphoma. Mekhi and his teammates presented the child with an LSU jersey, took pictures with the family and gave him a tour of the football facility.
- Serves as LSU's representative on the SEC Football Leadership Council. The council travels to the SEC headquarters to meet with the Commissioner and others around the league to discuss their sport and the student-athlete experience.
- He was one of 11 LSU football players to Study Abroad in May. The group traveled to Senegal where they learned about the culture, participated in community service events, and engaged in activities with the youth of Senegal. The 8-day trip is the first of its kind for LSU football players to participate in.

Josh Williams Nominated for NFF Scholar-Athlete Award

Senior running back **Josh Williams** has been nominated for the prestigious Campbell Trophy, the National Football Foundation Scholar-Athlete Award. **Williams** graduated with a 3.4 grade point average in marketing and is currently pursuing a Master's in business administration. He's a 3-time member of the SEC Academic Honor Roll. A former walk-on, **Williams** led all LSU running backs in rushing yards with 532 to go along with 6 TDs in 2022.

Three Players from 2019 National Championship Still on Roster

This year's LSU roster features 3 players who were part of the 2019 national championship team: **RB John Emery, C Charles Turner** and **RB Josh Williams**. All three were true freshmen on the 2019 team.

LSU Roster Features 9 College Graduates

LSU's roster features 9 players who have already earned their college degree. The following is a look at LSU's college graduates:

P Jay Bramblett (Notre Dame, 2022) RB Noah Cain (Penn State, 2022) QB Jayden Daniels (Arizona State, 2021) OL Mason Lunsford (Maryland, 2023) JACK Ovie Oghoufo (Texas, 2023) DB Andre Sam (McNeese, 2021) LB Omar Speights (Oregon State, 2022) C Charles Turner (LSU, 2023) RB Josh Williams (LSU, 2022)

BK Joined Miles and McElwain As First-Year SEC Coaches To Reach League Title Game

LSU coach **Brian Kelly** joined a small group of only two other SEC coaches to take their team to the league's title game in their first season in the conference last year. **Kelly** joined Les Miles (2005) and Jim McElwain (2015 at Florida) as the only three first-year SEC coaches to reach the championship game.

2022 Tigers: From Cellar to Championship Game In Just One Season Under Brian Kelly

In 2022, LSU joined Arkansas in 1995 and Auburn in 2013 as the only teams to reach the SEC title game a year after finishing last in its division. LSU finished last in the SEC Western Division in 2021 with a 3-5 league mark and advanced to the 2022 SEC Championship Game with a 6-2 conference record. Arkansas was the first to do it, going 2-6 in 1994, followed by a division-winning mark of 6-2 in 1995. Auburn was next to accomplish the feat, going 7-1 in 2013 after finishing last in the SEC West in 2012 with an 0-8 mark.

11 Tigers Studied Abroad in Senegal In May

The mission of LSU's football under **Brian Kelly** is to "Graduate Champions". One area **Kelly** has emphasized for the players is to build and identity outside of football. He wants them to be more than just football players and to create a brand and image that compliments what they are doing on the field. As he did for many years at Notre Dame, **Kelly** has implemented a "Study Abroad" program for LSU football players. In its first year, 11 players traveled to Senegal for 10 days in May to have an educational experience outside of the United States. "One of the things that I have tried to do since coming to LSU is to not yest the standards and the process of building a program that graduates champions, but to help our players establish an identity outside of football," **Kelly** said. "To get the opportunity to study abroad is an experience that student-athletes really don't get the chance to do so for our players to be able to participate in this unique educational program is something that I think will have a lifelong impact on them. I want our players to have the opportunity to see things from a different perspective and to really take ownership in their studies and to understand that there's much more out there than just being a football player. The opportunities

of being an LSU football player go far beyond the field so I want to use the study abroad program to help them understand that. This is one of those pieces that we can continue to build on as we work with their identity outside of football and they are excited about it."

The 11 players who took part in the trip to Senegal include: $\ensuremath{\mathsf{OL}}$ Bo $\ensuremath{\mathsf{Bordelon}}$

OL Bo Bordelon RB Noah Cain WR Chris Hilton OT Emery Jones, Jr. WR Malik Nabers WR Javen Nicholas LS Slade Roy LB West Weeks DL Fitzgerald West RB Josh Williams DT Mekhi Wingo

RECORD BOOK WATCH					
CAREER RUSHING YARDS B	Y A QUARTERBACK	6.	6,654	4 Herb Tyler 1995-98	
1. 1,406Jayden Daniels 2022	-present			(778 rush, 5,876 pass)	
2. 1,018 Jordan Jefferson	2008-11	7.	6,010) Jamie Howard 1992-95 (-148 rush, 6,158 pass)	
3. 938 Lee Hedges4. 890 Fred Haynes	1949-51 1966-68	8	5.751	Jordan Jefferson 2008-11	
5. 829 David Woodley	1976-79		,	(1,018 rush, 4,733 pass)	
6. 821 Nelson Stokley	1965-67	9.	5,470	2011-13 Zach Mettenberger 2011-13	
7. 778 Herb Tyler	1995-98	10) 5 197	(-313 rush, 5,783 pass) Alan Risher 1980-82	
8. 767 Joe Burrow 9. 671 Paul Lyons	2018-19 1970-72	IC). J,IZ1	(542 rush, 4,585 pass)	
	2001-04			(042 1431), 4,000 pass)	
OADEED BUOLING TOO BY	A OUA DTEDD A OV	С	ARE	ER TOUCHDOWN PASSES	
CAREER RUSHING TDS BY A 1. 23 Herb Tyler	1995-98	1.		Joe Burrow 2018-19	
-	-present	2.		Tommy Hodson 1986-89	
3. 15 David Woodley	1977-79	3. 4.		JaMarcus Russell 2004-06 Jayden Daniels 2022-present	
4. 13 Alan Risher	1980-82	5.		Herb Tyler 1995-98	
13 Nelson Stokley 6. 12 Joe Burrow	1965-67 2018-19	6.		Matt Mauck 2001-03	
12 Jordan Jefferson	2008-11	7.		Zach Mettenberger 2011-13	
8. 10 Steve Ensminger	1976-79	8.	34 34	Jamie Howard 1992-95 Jordan Jefferson 2008-11	
9. 9 Jeff Wickersham	1982-85	10). 32	Jarrett Lee 2008-11	
10. 8 Bert Jones 8 Mike Hillman	1970-72 1967-69	10	, OL	Surrent Lee	
o wike minnan	1907-09	С	ARE	ER TD'S RESPONSIBLE FOR	
CAREER PASSING YARDS			88	Joe Burrow (12 rush, 76 pass)	2018-19
1. 9,115 Tommy Hodson (674-1,163)			71	Tommy Hodson (2 rush, 69 pass)	1986-89
 8,565 Joe Burrow (621-906) 6,921 Jeff Wickersham (587-1,00) 	2018-19 05) 1982-85		63	Herb Tyler (23 rush, 40 pass)	1995-98
4. 6,625 JaMarcus Russell (493-797	The state of the s	4. 5.		Jayden Daniels (16 rush, 42 pass, 1 rec.) JaMarcus Russell (4 rush, 52 pass)	2022-present 2004-06
5. 6,158 Jamie Howard (459-934)	1992-95		53	Kevin Faulk (46 rush, 4 rec, 2 PR, 1 KOR)	1995-98
6. 5,876 Herb Tyler (434-715)	1995-98		50		
7. 5,783 Zach Mettenberger (407-6	· ·		46		
 5,492 Jayden Daniels (429-611) 4,733 Jordan Jefferson (397-678) 	-		44	Alan Risher (13 rush, 31 pass)	1980-82
10. 4,586 Danny Etling (325-544)	2016-17	IC). 42	Leonard Fournette (40 rush, 1 rec, 1 KOR)	2014-16
CAREER RECEPTIONS		С	ARE	ER RECEPTIONS BY A TIGHT END	
1. 183 Wendell Davis (2,708 yards	s) 1984-87	1.		Richard Dickson 2006-09	
2. 182 Michael Clayton (2,582 yar			87 75	Mitch Andrews 1982-85 Malcolm Scott 1979-82	
3. 175 Brandon LaFell (2,517 yards)	-		71	David LaFleur 1993-96	
 4. 167 Josh Reed (3,001 yards) 5. 165 Justin Jefferson (2,415 yards) 	1999-2001 ds) 2017-19	5.		Robert Royal 1998-01	
6. 160 Early Doucet (1,943 yards)	2004-07		. 58	Mason Taylor 2022-present	
7. 156 Malik Nabers (2,415 yards			56	Brad Boyd 1971-74	
8. 154 Dwayne Bowe (2,403 yard		8.	52 52	Foster Moreau 2015-18 Chris Hill 1992-95	
 9. 152 Eric Martin (2,625 yards) 10. 149 Jerel Myers (1,843 yards) 	1981-84 1999-2000	10). 48	Brian Kinchen 1984-87	
io. 149 Serei Myers (1,043 yarus)	1999-2000				
CAREER RECEIVING YARDS				MADE IN A SINGLE GAME	1077
 3,001 Josh Reed (167 catches) 2,708 Wendell Davis (183 catches) 	1999-2001 s) 1984-87		10 . 9	Bobby Moreau vs. Rice Damian Ramos, Grambling State	1977 2023
3. 2,625 Eric Martin (152 catches)	1981-84		9	Cade York vs. Oklahoma*	2019
4. 2,582 Michael Clayton (182 catch			9	Cade York at Vanderbilt	2019
5. 2,517 Brandon LaFell (175 catche	es) 2006-09		9	Colby Delahoussaye vs. New Mexico St.	2014
6. 2,415 Malik Nabers (156 catche			9	Wade Richey vs. New Mexico State	1996
2,415 Justin Jefferson (165 catches) 2017- 8. 2,403 Dwayne Bowe (154 catches) 2003		6	9	Drew Alleman vs. Idaho 2012 Cade York vs. Arkansas 2019	
9. 2,340 Odell Beckham Jr. (143 cat		0.	8	Cade York vs. Northwestern State	2019
10. 2,196 Tony Moss (132 catches)	1986-89		8	Trend Domingue vs. Texas Tech*	2015
			8	Colby Delahoussaye at Mississippi St.	2013
CAREER TOTAL YARDS			8 8	Colby Delahoussaye vs. UAB Colt David vs. North Texas	2013 2005
1. 9,332 Joe Burrow	2018-19		8	Pedro Suarez vs. San Jose State	1991
(676 rush, 8,565 pass) 2. 8,938 Tommy Hodson	1986-89		8	David Browndyke vs. Cal State Fullerton	1987
(-177 rush, 9,115 pass)	.555 00		8	Mark Lumpkin vs. Ole Miss	1970
3. 6,898 Jayden Daniels	2022-present		8 Dono	Mike Conway vs. Oregon	1977
(1,406 rush, 5,492 pass)	1982-85	î	- Deno	otes Bowl Game	

(-216 rush, 6,921 pass)

1982-85

2004-06

4. 6,705 Jeff Wickersham

5. 6,704 JaMarcus Russell (79 rush, 6,625 pass)

REC	ORD BOOK WATCH						
	SECUTIVE COMPLETION	ıs			28	vs. Florida (2nd)	2015
1. 17	Joe Burrow (at Ole Miss)		2019		28	vs. New Mexico State (2nd)	2014
2. 14	JaMarcus Russell (vs. Mississi)	opi State)	2006		28	at Mississippi State (4th)	2013
14	Matt Mauck (vs. Louisiana Ted		2003		28 28	vs. Georgia Tech* (2nd) at Arizona State (4th)	2008 2005
14	Chad Loup (vs. Arkansas)		1993		28	vs. Louisiana Tech (1st)	2003
	Jayden Daniels (vs. Mississi)	opi State)	2023		28	vs. New Mexico State (2nd)	1996
13	Joe Burrow (at Alabama)		2019		28	vs. Ole Miss (4th)	1970
	Jayden Daniels (at Ole Miss)		2023		28	vs. Tulane (1st)	1965
12 12	Joe Burrow (vs. Arkansas) Joe Burrow (vs. Florida)		2019 2019		28	vs. Louisiana-Lafayette (3rd)	1936
	Joe Burrow (vs. Horida) Joe Burrow (at Vanderbilt)		2019				
	Zach Mettenberger (at Mississ	sippi State)	2013			PTIONS IN A HALF	0000
	Tommy Hodson (at Tennesse		1988	1.	Ю	Malik Nabers (at Mississippi St.) (1st, 188 yards)	2023
12	Jeff Wickersham (at Tulane)		1985		10	Josh Reed (at Alabama)	2003
12	Alan Risher (vs. Rice)		1981			(1st, 137 yards)	
				3.	9	Justin Jefferson (vs. Oklahoma)	2019
GAMI	ES IN A SEASON WITH	A RUSHING & PA	ASSING TD		9	(1st, 186 yards) Brandon LaFell (vs. Troy)	2008
1. 6	Jayden Daniels	2022			0	(2nd, 110 yards)	2000
2. 5	Joe Burrow	2019			9	Michael Clayton (at Alabama)	2003
5	Herb Tyler	1998				(1st, 103 yards)	
3. 4 4	Herb Tyler Bert Jones	1997 1972			9	Michael Clayton (vs. W. Illinois)	2003
4	Jayden Daniels	2023			9	(1st, 134 yards) Josh Reed (at Alabama)	2001
	•		10 TC		_	(2nd, 156 yards)	**
	ER GAMES WITH A RU		IG ID		9	Wendell Davis (vs. Ole Miss)	1986
1. 11 2. 10	Herb Tyler Jayden Daniels	1995-98 2022-Present				(2nd, 147 yards)	
3. 8	Joe Burrow	2018-19					
4. 7	Bert Jones	1970-72				VING YARDS IN A HALF	
5. 5	Alan Risher	1980-82		1.	199	Kayshon Boutte (vs. Ole Miss)	2020
1400		4 011101 5 0 4 14 5	_		199	(2nd, 8 rec.) Ja'Marr Chase (at Vanderbilt)	2019
	F RECEIVING YARDS IN			3	195	(1st, 7 rec.) Terrace Marshall Jr. (at Missouri)	2020
1. *30 2. 293	08 Kayshon Boutte vs. Ole Misss (1 3 Josh Reed at Alabama (19 c	·	2021 2001	0.	130	(2nd, 8 rec.)	2020
3. 248		,	1991	4.	188	Malik Nabers (at Mississippi St.)	2023
4. 239			2023	_	100	(1st, 10 rec.)	0010
5. 235	Terrace Marshall Jr. at Misson	uri (11 catches)	2021	5.	186	Justin Jefferson (vs. Oklahoma)	2019
6. 229		,	2019	6	165	(1st, 9 rec.) Todd Kinchen (at Mississippi St.)	1991
7. 227		,	2019	0.	100	(2nd, 7 rec.)	1001
227 8. 221	•	•	2019 2019	7.	162	Ja'Marr Chase (vs. Clemson)	2019
10. 209		,	1983	8.	160	(1st, 6 rec.) Josh Reed (vs. Auburn)	2001
	Record	, acc. 1997	.000	0.	100	(1st, 8 rec.)	2001
				9.	156	Josh Reed (at Alabama)	2001
MOST	FPOINTS SCORED IN A	SINGLE GAME		10	152	(2nd, 9 rec.) Ja'Marr Chase (vs. Ole Miss)	2019
	RA, SINCE 1933)			10.	102	(1st, 6 rec.)	2010
1. 93 2. 77	vs. Louisiana-Lafayette		1936		152	Eric Martin (at Alabama)	1983
3. 72	vs. Rice vs. Grambling State		1977 2023			(1st, 5 rec.)	
72	at Texas A&M (70T)		2018				
5. 70	vs. Arkansas State		1991			NG TD'S IN A HALF	
6. 66	at Vanderbilt		2019	1.		Joe Burrow (1st; vs. Oklahoma)	2019
66	vs. Wyoming		1977	2.	ວ 5	Joe Burrow (1st; vs. Georgia Southern) Jayden Daniels (1st; vs. Grambling St.)	2019
8. 65	vs. Northwestern State		2019		4	Max Johnson (1st; vs. Central Michigan)	2021
9. 63 63	vs. Purdue vs. Oklahoma		2022 2019		4	Joe Burrow (1st; at Vanderbilt)	2019
63	vs. New Mexico State		2019		4	Matt Mauck (1st; vs. Louisiana Tech)	2003
63	vs. Idaho		2012		4	Herb Tyler (1st; vs. Akron)	1997
63	at Kentucky		1997		4	Steve Ensminger (1st; vs. Rice)	1977
63	vs. New Mexico State		1996	Not	t a : 2r	nd-half record is 3, 8x (since 1943); Last: N	Max Johnson at Mississinni
63	vs. Baylor				2021		iax somioon at mioolooippi
MOST	Γ POINTS IN A QUARTE	R		т^		JDOWNE IN A LIAL F	
1. 37	vs. Southern (1st)	- -	2022	1.		HDOWNS IN A HALF vs. Oklahoma (1st; 2019)	
35	vs. Rice (3rd)		1977	ı. 2.		vs. Oklahorna (ist, 2019) vs. Grambling St. (1st; 2023)	
35	at Tulane (4th)		1958			vs. Georgia Southern (1st; 2019)	
3. 30	vs. Troy (4th)		2008	4.	4	vs. Central Michigan (1st; 2021)	
4. 28	vs. Grambling State (2nd)		2023			at Vanderbilt (1st; 2019)	
28 28	vs. Oklahoma (2nd) at Vanderbilt (1st)		2019 2019			vs. Louisiana Tech (1st; 2003)	
28	vs. Southern Miss (3rd)		2019			vs. Akron (1st; 1997) vs. Ohio (1st; 1989)	
			- -			vs. Rice (1st; 1977)	
						vs. Fordham (2nd; 1946)	

VERYBODY EATS

Yards of total offense per game for Jayden Daniels, which leads the nation. He's had 4 games of 400+ yards of offense in 2023, the second-highest total in

sing TDs for Jayden Daniels - the most in college

Ds accounted for by Jayden Daniels - the most in the SEC and the second-highest total nationally. The 30 TDs through 8 games is the second-most in school history, trailing only Joe Burrow's 33 in 2019.

Jayden Daniels has earned SEC Offensive Player of

the Week honors three times this year, the most of any

Yards of total offense for Javden Daniels against Ole Miss, the fifth-highest total in LSU history, and the second-most in FBS in 2023.

Games this year Jayden Daniels has accounted for at least 4 TDs in a game.

Number of times Javden Daniels has a rushing and

passing TD in his 22-game LSU career. The Tigers are 9-1 in those games.

school history.

football this season.

player in the league.

513

6

10

25

LSU leads the nation in 5 offensive categories.

LSU has scored 48 or more points in a school-record 4 straight games and leads the nation with 47.5 points

LSU has racked up 500 yards or more of total offense in a school-record 7 consecutive games and leads the nation with 552.9 vards a contest.

LSU has converted the nation's best 57.8 percent (52of-90) of its third-down opportunities.

LSU has churned out 217 first downs, the most in the nation, and an average of 27 a game.

The Tigers have thrown 26 TD passes in 8 games, the most in college football.

LSU has topped the 300-yard mark for passing yards in 7 games and ranks No. 3 nationally with 339.9 passing vards a game.

213.0

The Tigers have rushed for 200 or more yards in 4 straight games and rank No. 13 in the nation with 213



LOGAN DIGGS 105 ATTEMPTS 611 YARDS, 6 TOUCHDOWNS



MALIK NABERS 56 RECEPTIONS 981 YARDS, 9 TOUCHDOWNS



BRIAN THOMAS 42 RECEPTIONS 732 YARDS, 11 TOUCHDOWNS



MASON TAYLOR 20 RECEPTIONS 189 YARDS, 1 TOUCHDOWN

Passing yards per game for Jayden Daniels, best in the SEC and No. 3 in the nation. Daniels has completed 163-of-223 passes for 25 TDs and only 3 interceptions. His 2,573 passing yards through 8 games trails only Joe Burrow (2,805) for the most in school history over that span.

Jayden Daniels is 1 of 2 players in FBS history to pass for 11,000 yards and rush for 2,000 yards in a career. In 51 career games, Daniels has thrown for 11,510 yards and rushed for 2,694 yards.

Brian Thomas leads the nation in TD recentions with 11 He's caught a TD pass in 6 of LSU's 8 games

981

Malik Nabers leads the nation in receiving yards with 981. He's 19 yards away from joining Josh Reed as the only players in LSU history with 2 1,000-yard receiving seasons.

1.713

Combined receiving yards for Malik Nabers and Brian Thomas, making them the nation's top receiver combination. They also have combined for 20 TDs, also the best in the nation.

611

Rushing yards for Logan Diggs since taking over as LSU's primary running back in week 2. Diggs has 3 100-vard games in 2023 and ranks No. 5 in the SEC in yards per game at 87.3.

JAYDEN DANIELS

KING

"Jayden Daniels has been amazing in terms of what he's doing. He leads the nation in total offense and passing efficiency. The offense and what they are doing with six consecutive games of over 500 yards. It's fun to watch an offense like that. I hope our fans are taking it in.

"I know 2019 is still a trendsetter because it led to a national championship, and rightfully so, those were great players. But you should not take this for granted. This is pretty remarkable stuff."

- LSU HEAD COACH BRIAN KELLY

"That (LSU) is a well-coached team. Super talented, Heisman Trophy candidate quarterback (Jayden Daniels), fast, big, I mean, they look like an NFL team out there. They are fantastic."

- ARMY HEAD COACH JEFF MONKEN

"Daniels is at the helm of one of the most potent offenses in the country, and his 3,094 total passing and rushing yards are not only the most in the nation by a QB, it's 515 more yards than the next guy (Michael Penix Jr.). If the season were to end right now, Daniels would garner plenty of Heisman votes.

- TOM FORNELLI. CBS SPORTS

"He's a (Heisman) contender for sure. One of the greatest dual-threat guarterbacks we'll see. One of only six FBS quarterbacks of all time to have 10,000 passing yards and 2,000 rushing yards.

"What I love about Jayden Daniels is he is a pocket-first, a pass-first quarterback with the ability to run. It's really been his development within the pocket that has that has unlocked this offense this year."

- SEC NETWORK'S JORDAN RODGERS

"I just don't know how you defend him. His ability to be accurate on deep throws while on the move, and with the wide receiving core he has, makes that offense incredibly dangerous and unique."

- SEC NETWORK'S TOM HART

"LSU has 2 losses but Jayden Daniels should be in everyone's Heisman Top 5 list."

- FORMER HEISMAN TROPHY WINNER AND ESPN ANALYST ROBERT GRIFFIN III

Tayden Janiels

74.4

Jayden Daniels' completion percentage in the 4th quarter this year. He's connected on 29-of-39 passes for 516 yards and 4 TDs in the 4th quarter of games in 2023.

10

Games with both a rushing and pass TD for Jayden Daniels during his LSU career. LSU is 9-1 in those games.

26

Consecutive games with at least 1 catch for Malik Nabers.

5

Games Jayden Daniels has led LSU to victory despite trailing by double-digits in the first half, including wins over Arkansas and Missouri in 2023.

7

Runs of 25+ yards for Jayden Daniels this year, including a 35-yard TD run vs. Missouri and a 55-yard run against Ole Miss.

27

Completions of 25+ yards, 15 of which have gone for touchdowns.

Cool Under Pressure (Through 8 Games)

CATEGORY	STAT	NATIONAL RANK
2nd Half Passer Rating	148.1	1st
Passer Rating vs. Blitz	144.2	1st
Passer Rating when Hit	145.8	1st
Passer Rating vs. Pressure	133.8	2nd

Going Deep (Throws of 20+ yards)

CATEGORY	STAT	NATIONAL RANK
Big Time Throws	18	4th
Passer Rating	147.8	1st
TDs	15	1st
Adjusted Completion %	73.0%	1st
Yards per attempt	23.5	1st
Yards	938	2nd



ASSISTANT COACHES



Kerry Cooks Safeties

YEAR AT LSU: Second
BIRTHDATE: March 28, 1974
HOMETOWN: Irving, Tx.
WIFE: El

CHILDREN: Kerrington, Kenadee lowa, 2000



Brad DavisOffensive Line

YEAR AT LSU: Third BIRTHDATE: February 17, 1980 HOMETOWN: Baton Rouge, La.

HOMETOWN: Baton Rouge, La. WIFE: Anecia
CHILDREN: Bradley, Brayden
COLLEGE: Oklahoma, 2003



Mike Denbrock
Offensive Coordinator

YEAR AT LSU: BIRTHDATE: HOMETOWN:

Second January 29, 1964 Homer, Mich. Dianne Chance

CHILDREN: Chance
COLLEGE: Grand Valley State, 1987



Bob Diaco Special Teams Coordinator/OLB Coach

YEAR AT LSU: BIRTHDATE: HOMETOWN: COLLEGE:

First Feb. 19, 1973 Cedar Grove, N.J. Iowa, 1995



Cortez HanktonPassing Game Coordinator/Wide Receivers

YEAR AT LSU: BIRTHDATE: HOMETOWN: FIANCEE: CHILDREN:

COLLEGE:

Second Jan 20, 1981 New Orleans, La. Shon Trip, Cruz Texas Southern, 2002



Matt House
Defensive Coordinator

YEAR AT LSU: BIRTHDATE: HOMETOWN: WIFE: CHILDREN:

COLLEGE:

U: Second May 17, 1978 Harrison, Mi. Jessi Jackson, Jak

Jessi Jackson, Jake, Avery, Trent Michigan State, 2000



John Jancek
Defensive Line

YEAR AT LSU: BIRTHDATE: HOMETOWN: WIFE:

SU: Second :: April, 1968 N: Muskegon, Mich. Kelly

KIDS: Zac, Brock, Jack, Brady COLLEGE: Grand Valley State, 1991



Jimmy Lindsey
Defensive Line

YEAR AT LSU: BIRTHDATE: HOMETOWN:

August 22, 1977 Sacramento, Ca. Lauren Kiara

CHILDREN: Kiara
COLLEGE: Chattanooga, 2001



Joe Sloan Quarterbacks

YEAR AT LSU: BIRTHDATE: HOMETOWN: WIFE: CHILDREN:

COLLEGE:

Second December 6, 1986 Chester, Va. Taylor Whitley East Carolina, 2008



Robert Steeples

Cornerbacks

YEAR AT LSU: BIRTHDATE: HOMETOWN: WIFE: CHILDREN: COLLEGE:

Second November 27, 1989 St. Louis, Mo. Evelyn Yara, Rocco Missouri, 2012



Frank Wilson Running Backs

YEAR AT LSU: BIRTHDATE: HOMETOWN: CHILDREN: COLLEGE: Seventh Nov. 5, 1973 New Orleans, La. Alaina, Ormani, Sabree, Quad

Nicholls, 1997

GAME-BY-GAME NOTABLES Coin Kickoff/ LSU Game Game Opponent **Captains** Toss Receive 1st Poss. Time (Local) Length Jerseys Result vs. FSU Brooks, Campbell, Daniels, Wingo Lost Receive Turnover 7:44 p.m. 3:26 White L. 24-45 vs. Grambling State Brooks, Campbell, Daniels, Wingo Lost Receive Touchdown 6:32 p.m. 3:35 White W, 72-10 White Campbell, Daniels, Wingo Field Goal 11:07 a.m. W, 41-14 at Mississippi St. Kickoff 3:17 Lost vs. Arkansas Campbell, Daniels, Wingo Won Kickoff Punt 6:08 p.m. 3:19 White W, 34-31 at Ole Miss Campbell, Daniels, Wingo Won Kickoff Punt 5:01 p.m. 3:50 White L, 49-55 at Missouri Campbell, Daniels, Wingo Punt 11:07 a.m. White W, 49-39 Won Receive 3:44 vs. Auburn Campbell, Daniels, Wingo Lost Receive Touchdown 6:10 p.m. 3:17 White W, 48-18 vs. Army Campbell, Daniels, Wingo Won Receive Touchdown 6:39 p.m. 2:59 White W, 62-0 at Alabama vs. Florida vs. Georgia State Texas A&M

LSU CAF	REER STAR'	TS/PAR1	FICIPATION
---------	------------	---------	-------------------

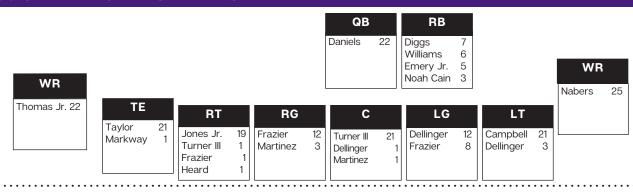
on Diawod/Ctorto

Games Played/Starts							
	2019	2020	2021	2022	2023	Total	Consecutive Starts
Zy Alexander, DB					8/8	8/8	7
Jordan Allen, DB				4/0	2/0	6/0	-
Aaron Anderson, WR					7/2	7/2	-
Lane Blue, DE				8/0	2/0	10/0	-
Bo Bordelon, OL		-	-	3/0	8/0	11/0	-
Tre Bradford, RB		5/1	1/0		1/1	7/2	-
Jay Bramblett, P				14/0	8/0	22/0	-
Christian Brathwaite LB					2/0	2/0	-
Greg Brooks Jr., DB				14/13	2/1	16/14	-
Jalen Brown, WR					1/0	1/0	-
Major Burns, S			5/5	9/5	8/8	22/18	10
Noah Cain, RB				14/3	8/0	22/3	-
Will Campbell, OL			-	13/13	8/8	21/21	16
DJ Chester, OL		_	_	-	4/0	4/0	-
Duce Chestnut, DB		_	_		4/0	4/0	-
Gregory Clayton Jr., WR				12/0	8/0	20/0	-
Rickie Collins, QB				_	1/0	1/0	-
Jayden Daniels, QB				14/14	8/8	22/22	22
Garrett Dellinger, OL			12/4	9/6	8/8	29/18	9
Nathan Dibert, PK			_	11/0	8/0	19/0	-
Logan Diggs, RB				_	7/7	7/7	7
John Emery Jr., RB		10/0	9/3	11/2	5/0	35/5	-
Jonathon Ferguson, LS		_	1/0	1/0	1/0	3/0	-
Miles Frazier, OL			_	14/13	8/8	22/21	8
Connor Gilbreath, TE					8/0	8/0	-
Armoni Goodwin, RB			6/0	7/3		13/3	-
Jacobian Guillory, DL		1/0	11/0	14/2	8/2	34/4	-
Denver Harris, DB					5/3	5/3	-
Lance Heard, OL		_			8/1	8/1	1
Tygee Hill, DT				3/0	3/0	6/0	-
Chris Hilton, WR		_	4/2	4/1	6/2	14/5	-
Trey Holly, RB			-			1/0	-
Jaxon Howard, LB					3/0	3/0	-
Jeremiah Hughes, DB					7/0	7/0	-
Landon Ibieta, WR			_	1/0		1/0	-
Matt Jayne, LB		_	_	2/0	2/0	4/0	_
Kaleb Jackson, RB		_	_		8/0	8/0	-
Kylin Jackson, S		_	_		2/0	2/0	-
Jordan Jefferson, DT		_	_		8/1	8/1	1
Emery Jones, OL		_	_	14/12	7/7	21/19	-
Sai'vion Jones, DE			11/0	14/3	8/8	33/11	9
oai viol i Julies, DL			11/0	14/0	0/0	JJ/ 11	J

Games Played/Starts							
I/v ware I ago.		2020	2021	2022 14/2	2023 8/5		Consecutive Starts
Kyren Lacy	-			14/2	4/0	22/7 4/0	4
Mason Lunsford, OL	-						-
Kimo Makane'ole, OL	-			5/0	3/0	8/0	
Princeton Malbrue, DE	-	-		5/0	8/0	13/0	-
Marlon Martinez, OL	-	-	9/0	12/1	8/0	29/1	-
Mac Markway, TE	-	-	-		7/1	7/1	-
Jackson McGohan, TE		-			6/0	6/0	-
Malik Nabers, WR	-	-	11/6	14/11	8/8	33/25	
Javen Nicholas, WR		-		4/0	5/0	9/0	-
Garrett Nussmeier, QB		-	4/0	7/0	4/0	15/0	-
Ovie Oghoufo, DE		-			8/6	8/6	3
Kyle Parker, WR		-			2/0	2/0	-
Greg Penn III, LB			10/1	14/14	8/6	32/22	7
Harold Perkins, LB			-	14/8	8/8	22/16	14
Givanni Peterson, TE				3/0	4/0	7/0	-
Damian Ramos, K				14/0	8/0	22/0	-
Ryan Robinson, CB					3/0	3/0	-
Ka'Morreun Pimpton, TE					6/0	6/0	-
Slade Roy, LS				14/0	8/0	22/0	-
Sage Ryan, DB			4/2	14/1	8/5	26/8	4
Andre' Sam, DB					8/8	8/8	8
Shelton Sampson, WR					2/0	2/0	-
Paris Shand, DT					8/0	8/0	-
Maason Smith, DT			9/4	1/1	7/7	17/12	7
Omar Speights, LB					5/5	5/5	2
Ashton Stamps, DB					6/1	6/1	-
Bradyn Swinson, DE					8/1	8/1	-
Mason Taylor, TE				14/13	7/7	21/20	5
Brian Thomas Jr., WR			12/9	13/6	8/7	33/22	5
Peyton Todd, P		_		1/0	1/0	2/0	-
Javien Toviano, DB				_	8/0	8/0	-
Charles Turner III, OL	3/0	8/1	4/1	12/12	8/8	35/22	11
West Weeks, LB				14/0	8/0	22/0	-
Whit Weeks, LB	_			-	8/3	8/3	_
Fitzgerald West Jr., OL	_			5/0	2/0	7/0	_
Laterrance Welch, DB				13/0	6/0	19/0	_
Quency Wiggins, DE	_	_	_	5/0	4/0	9/0	-
Josh Williams, RB	_	10/0	13/0	11/6	8/0	42/6	
RJ Willis, WR	_			1/0	1/0	1/0	-
Mekhi Wingo, DL				14/13	7/7	21/20	
Da'Shawn Womack, DE	_				7/0	7/0	
			_		8/0	8/0	
Ryan Yaites, DB					0/0	0/0	

G	AME-BY-GAME P	PARTIC	CIPATIO	NC										
	PLAYER	GP/GS	FSU	GSU	MSU	ARK	ОМ	MIZZ	AUB	ARMY	ВАМА	FLA	GAST	A&M
0	Maason Smith	7/7		START										
1	Aaron Anderson Omar Speights	6/2 5/5	START START	XXX START	START	XXX	START		START	XXX START				
2	Kyren Lacy	8/5	XXX	START	XXX	XXX	START	START	START	START				
2	Ovie Oghoufo	8/6	START	START	XXX	START	XXX	START	START	START				
3	Greg Brooks Jr.	2/1	START	XXX						 OTA DT				
3	Logan Diggs John Emery Jr.	7/7 5/0		START 	START XXX	START XXX	START	START	START XXX	START				
4	Harold Perkins Jr.	8/8	START	START	START	START	START	START	START	START				
5	Jayden Daniels	8/8	START	START	START	START	START	START	START	XXX				
5	Laterrance Welch Shelton Sampson Jr.	6/0 2/0	XXX	XXX	XXX	XXX	XXX	XXX		•••				
6	Jordan Allen	2/0		^^^					XXX	XXX				
8	Major Burns	8/8	START	START	START	START	START	START	START	START				
8	Malik Nabers	8/8	START	START	START	START	START	START	START	START				
10	Denver Harris Rickie Collins	5/3 1/0		START XXX	START	START	XXX		XXX					
11	Jaxon Howard	3/0	XXX	XXX	 XXX									
11	Brian Thomas Jr.	7/6	START	START	XXX	START	START	START	START	START				
12	Kyle Parker	2/0	XXX	XXX										
13	Garrett Nussmeier Bradyn Swinson	4/O 8/1	 XXX	XXX	XXX START	XXX	XXX	XXX	XXX	XXX				
14	Jalen Brown	2/0						XXX		XXX				
14	Andre' Sam	8/8	START	START	START	START	START	START	START	START				
15 16	Sage Ryan	8/5	START	XXX	XXX	XXX	START	START	START	START				
16	Da'Shawn Womack Chris Hilton Jr.	7/O 6/2	XXX	XXX	XXX START	XXX START	XXX	XXX 	XXX	XXX				
18	Mekhi Wingo	7/7	START	START	START	START	START	START	START					
19	Jay Bramblett	8/0	XXX	XXX	XXX	XXX	XXX	XXX	XXX	XXX				
19 21	Javen Nicholas Noah Cain	5/0 8/0	 XXX	XXX	 XXX	 XXX	XXX	XXX	XXX	XXX				
21	Ryan Yaites	8/0	XXX	XXX	XXX	XXX	XXX	XXX	XXX	XXX				
22	Duce Chestnut	4/0	XXX	XXX	XXX	XXX								
23	Kylin Jackson	2/0	 OTA DT						XXX	XXX				
24 25	Zy Alexander Trey Holly	8/8 1/0	START 	START	START	START	START	START	START 	START				
25	Javien Toviano	8/0	XXX	XXX	XXX	XXX	XXX	XXX	XXX	XXX				
26	Ashton Stamps	6/1	XXX	XXX	XXX	XXX	START	XXX						
27 28	Josh Williams Kaleb Jackson	8/0 8/0	XXX	XXX	XXX	XXX	XXX	XXX	XXX	XXX				
29	Jeremiah Hughes	8/0	XXX	XXX	XXX	XXX	XXX	XXX	XXX	XXX				
30	Greg Penn III	8/7	XXX	START										
30	Malachi Lane	2/0		XXX						XXX				
31	Everett Garard Nathan Dibert	1/0 8/0	XXX	XXX	XXX	XXX	XXX	XXX	XXX	XXX				
32	Tre Bradford	1/1	START											
33	West Weeks	8/0	XXX	XXX	XXX	XXX	XXX	XXX	XXX	XXX				
34	Damian Ramos	8/0	XXX	XXX	XXX	XXX	XXX	XXX	XXX	XXX				
34	Ryan Robinson Jr. Sai'vion Jones	3/0 8/8	START	XXX START	START	START	XXX START	XXX START	START	START				
38	Peyton Todd	1/0		XXX										
40	Whit Weeks	8/3	XXX	XXX	START	START	XXX	START	XXX	XXX				
42	Lane Blue	2/0		XXX						XXX				
43	Matt Jayne Christian Brathwaite	2/0		XXX 				XXX	XXX	XXX 				
44	Slade Roy	8/0	XXX	XXX	XXX	XXX	XXX	XXX	XXX	XXX				
45	GiVanni Peterson	4/0				XXX		XXX	XXX	XXX				
48 49	Sloan Wright Jonathan Ferguson	1/0		XXX					<u></u>					
50	Emery Jones	7/7	START	START	START	START	START	START	START					
52	Princeton Malbrue	8/0	XXX	XXX	XXX	XXX	XXX	XXX	XXX	XXX				
53	Lance Heard	8/1	XXX	XXX	XXX	XXX	XXX	XXX	XXX	START				
55 66	Kimo Makane'ole Will Campbell	3/0 8/8	START	START	XXX START	START	START	START	START	XXX START				
67	Bo Bordelon	8/0	XXX	XXX	XXX	XXX	XXX	XXX	XXX	XXX				
68	Fitzgerald West Jr.	2/0		XXX						XXX				
69	Charles Turner III	8/8	START START	START										
70 71	Miles Frazier Tyree Adams	8/8 1/0	JIAKI	START 	START	START	START	START	START 	START XXX				
72	Garrett Dellinger	8/8	START	START	START	START	START	START	START	START				
77	Marlon Martinez	8/0	XXX	XXX	XXX	XXX	XXX	XXX	XXX	XXX				
78 79	Mason Lunsford DJ Chester	4/0 4/0		XXX	XXX		XXX	XXX		XXX				
80	Gregory Clayton Jr.	8/0	XXX	XXX	XXX	XXX	XXX	XXX	XXX	XXX				
81	Bryce Langston	1/0		XXX										
81	RJ Willis	1/0		XXX										
83 84	Jackson McGohan Mac Markway	6/0 7/1	XXX	XXX	XXX START	XXX	XXX	 XXX	 XXX	XXX				
86	Mason Taylor	7/7	START	START	SIARI 	START	START	START	START	START				
88	Ka'Morreun Pimpton	6/0		XXX	XXX		XXX	XXX	XXX	XXX				
89	Connor Gilbreath	8/0	XXX	XXX	XXX	XXX	XXX	XXX	XXX	XXX				
90	Jacobian Guillory Quency Wiggins	8/1 3/0	START 	XXX	XXX 	XXX 	XXX	XXX 	XXX	XXX				
94	Paris Shand	8/0	XXX	XXX	XXX	XXX	XXX	XXX	XXX	XXX				
95	Tygee Hill	3/0		XXX					XXX	XXX				
96	Jalen Lee Droston Hickory	6/0	XXX	XXX	XXX		XXX		XXX	XXX				
98	Preston Hickey Jordan Jefferson	2/0 8/1	XXX	XXX	XXX	XXX	XXX	XXX	XXX	XXX START				
55		5, 1	,,,,,,	,,,,,	/VV\	,,,,,	,,,,,	,,,,,	,,,,,,	O.7 W (1				

LSU GAME-BY-GAME STARTERS

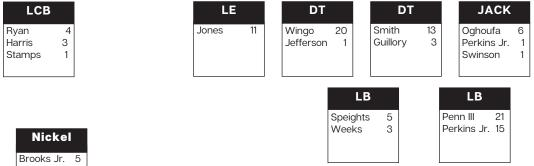


RCB

8

Alexander

Brooks Jr.



Ryan	1			S						S	
			Brod Sam Ryar							Burns 1	8
2023 OFF	ENS	IVE G	AME-E	Y-GAI	ME STAR	TERS					
GAME		LT	LG	С	RG	RT	TE	WR	WR	RB	WR
vs. FSU	(Campbel	I Dellinaer	Turner	Frazier	Jones	Taylor	Nabers	Thomas	Bradford	Anderso

2025 OFFER	JIVL G	AWL-L	II-GA	ML SIAN	ILNO						
GAME	LT	LG	С	RG	RT	TE	WR	WR	RB	WR	QB
vs. FSU	Campbell	Dellinger	Turner	Frazier	Jones	Taylor	Nabers	Thomas	Bradford	Anderson	Daniels
vs. Grambling State	Campbell	Dellinger	Turner	Frazier	Jones	Taylor	Nabers	Thomas	Diggs	Lacy	Daniels
at Mississippi St.	Campbell	Dellinger	Turner	Frazier	Jones	Markway	Nabers	Hilton	Diggs	Anderson	Daniels
vs. Arkansas	Campbell	Dellinger	Turner	Frazier	Jones	Taylor	Nabers	Thomas	Diggs	Hilton	Daniels
at Ole Miss	Campbell	Dellinger	Turner	Frazier	Jones	Taylor	Nabers	Thomas	Diggs	Lacy	Daniels
at Missouri	Campbell	Dellinger	Turner	Frazier	Jones	Taylor	Nabers	Thomas	Diggs	Lacy	Daniels
vs. Auburn	Campbell	Dellinger	Turner	Frazier	Jones	Taylor	Nabers	Thomas	Diggs	Lacy	Daniels
vs. Army	Campbell	Dellinger	Turner	Frazier	Heard	Taylor	Nabers	Thomas	Diggs	Lacy	Daniels
at Alabama											

vs. Florida

vs. Georgia State

vs. Texas A&M

at Texas A&M

2023 DEFENSI	<mark>VE</mark> GAN	ME-BY-G	AME S	TARTE	RS						
GAME	DE	DT	DT	JACK	LB	LB	LB	СВ	S	S	СВ
vs. FSU	Jones	Wingo	Guillory	Oghoufo	Speights	Perkins	Sam (NICK)	Alexander	Burns	Brooks	Ryan
vs. Grambling State	Jones	Wingo	Smith	Oghoufo	Speights	Perkins	Penn	Alexander	Burns	Sam	Harris
at Mississippi St.	Jones	Wingo	Smith	Swinson	Weeks	Perkins	Penn	Alexander	Burns	Sam	Harris
vs. Arkansas	Jones	Wingo	Smith	Oghoufo	Weeks	Perkins	Penn	Alexander	Burns	Sam	Harris
at Ole Miss	Jones	Wingo	Smith	Ryan (NICK	() Speights	Perkins	Penn	Alexander	Burns	Sam	Stamps
at Missouri	Jones	Wingo	Smith	Oghoufo	Weeks	Perkins	Penn	Alexander	Burns	Sam	Ryan
vs. Auburn	Jones	Wingo	Smith	Oghoufo	Speights	Perkins	Penn	Alexander	Burns	Sam	Ryan
vs. Army	Jones	Jefferson	Smith	Oghoufo	Speights	Perkins	Penn	Alexander	Burns	Sam	Ryan
at Alabama											
vs. Florida											
vs. Georgia State											

TEAM STATIST	rics	
TEAM STATISTICS	LSU	OPP
Scoring	379	212
Points per game	47.4	26.5
Points Off Turnovers	45	14
First Downs	217	158
Rushing	86	68
Passing	112	81
Penalty	19	9
Rushing Yardage	1704	1252
Yards gained rushing	1811	1434
Yards lost rushing	107	182
Rushing attempts	295	268
Average per rush	5.8	4.7
Average per game	213.0	156.5
TDs Rushing	22	10
Passing Yardage	2719	1908
Comp-Att-Int	177-252-3	149-251-9
•		7.6
Average per pass Average per catch	10.8	
	15.4	12.8
Average per game	339.9	238.5
TDs Passing	26	16
Total offense	4423	3160
Total plays	547	519
Average per play	8.1	6.1
Average per game	552.9	395.0
Kick returns: #-Yards	12-260	18-351
Punt returns: #-Yards	3-32	1-3
Int returns: #-Yards	9-107	3-18
Kick return average	21.7	19.5
Punt return average	10.7	3.0
Int return average	11.9	6.0
Fumbles-Lost	5-2	8-2
Penalties-Yards	47-379	62-504
Average per game	47.4	63.0
Punts-Yards	15-634	29-1303
Average per punt	42.3	44.9
Net punt average	40.7	43.5
Kickoffs-Yards	66-4040	43-2751
Average per kick	61.2	64.0
Net kick average	39.2	40.2
Time of possession/gar		29:14
3rd-down conversion	52/90	43/102
3rd-down pct	58%	42%
4rd-down conversion	5/9	8/16
4rd-down pct	56%	50%
Sacks by-Yards	14-96	17-80
Misc Yards	0	0
Touchdowns scored	49	26
Field goals - attempts	11-13	9-12
On-Side kicks	0-1	0-0
		(26-27) 96%
Red-zone touchdowns (
		% (21-21) 100%
2-point conversion-att	(1-1) 100%	
Attendance	401480	189408
Games / Avg per game		3/63136
Neutral site games	-	1/65429

Score by Quarters	6					
	1st	2nd	3rd	4th	OT	Total
LSU	76	120	86	97	0	379
Opponents	56	51	26	79	0	212

GAME R	ESULTS					
Date	Opponent	Score	Overall	Conf	Time	Attend
09/03/2023	vs. FSU	24-45	0-1	0-0	3:26	65429
09/09/2023	Grambling State	72-10	1-1	0-0	3:35	97735
09/16/2023	at Mississippi St.	41-14	2-1	1-0	3:17	60084
09/23/2023	Arkansas	34-31	3-1	2-0	3:20	99648
09/30/2023	at Ole Miss	49-55	3-2	2-1	3:51	66703
10/07/2023	at Missouri	49-39	4-2	3-1	3:45	62621
10/14/2023	Auburn	48-18	5-2	4-1	3:17	102321
10/21/2023	Army	62-0	6-2	4-1	2:59	101776
11/04/2023	at Alabama					
11/11/2023	Florida					
11/18/2023	Georgia State					
11/25/2023	Texas A&M					

SCORING									
					PATs				
	TD	FGs	Kick	Rush	Rcv	Pass	DXP	Saf	Point
Damian Ramos	-	11-13	47-47	-	-	-	-	-	80
Brian Thomas	11	-	-	-	-	-	-	-	66
Malik Nabers	9	-	-	-	1	-	-	-	56
Logan Diggs	6	-	-	-	-	-	-	-	36
Jayden Daniels	5	-	-	-	-	1	-	-	30
Kyren Lacy	3	-	-	-	-	-	-	-	18
Josh Williams	3	-	-	-	-	-	-	-	18
Noah Cain	3	-	-	-	-	-	-	-	18
Kaleb Jackson	2	-	-	-	-	-	-	-	12
John Emery	1	-	-	-	-	-	-	-	6
Tre Bradford	1	-	-	-	-	-	-	-	6
Garrett Nussmeier	1	-	-	-	-	-	-	-	6
Chris Hilton	1	-	-	-	-	-	-	-	6
Major Burns	1	-	-	-	-	-	-	-	6
Mason Taylor	1	-	-	-	-	-	-	-	6
Trey Holly	1	-	-	-	-	-	-	-	6
Nathan Dibert	-	-	1-1	-	-	-	-	-	1
Total	49	11-13	48-48	0	1	1	0	1	379
Opponents	26	9-12	21-21	2	2	2	0	0	212

IOTAL OFFENS	E					
	GP	Plays	Rush	Pass	Total	Avg/G
Jayden Daniels	8	314	521	2573	3094	386.8
Logan Diggs	7	105	611	0	611	87.3
Josh Williams	8	19	161	0	161	20.1
Garrett Nussmeier	4	24	1	143	144	36.0
Kaleb Jackson	8	20	107	0	107	13.4
John Emery	5	20	99	0	99	19.8
Noah Cain	8	22	93	0	93	11.6
Trey Holly	1	6	91	0	91	91.0
Rickie Collins	1	5	19	3	22	22.0
Tre Bradford	1	4	1	0	1	1.0
Malik Nabers	8	1	1	0	1	0.1
Malachi Lane	2	1	1	0	1	0.5
Team	8	0	-2	0	-2	-0.3
Total	8	547	1704	2719	4423	552.9
Opponents	8	519	1252	1908	3160	395.0
1						

RUSHING								
_	GP	Att (ain Lo	ss Net	Avg	TD	Long	Avg/G
Logan Diggs	7		611 O	611	5.8	6	35	87.3
Jayden Daniels	8		620 99		5.7	5	55	65.1
Josh Williams	8		61 0	161	8.5	2	41	20.1
Kaleb Jackson	8		07 0	107	5.4	2	21	13.4
John Emery	5		99 0	99	5.0	1	17	19.8
Noah Cain	8		94 1	93	4.2	3	15	11.6
Trey Holly	1		0	91	15.2		67	91.0
Rickie Collins	1		9 0	19	6.3	0	13 4	19.0
Tre Bradford	4	4 6		1 1	0.3 1.0	1 1	1	1.0
Garrett Nussmeier Malik Nabers	8	1 1	_	1	1.0	0	1	0.3 0.1
Malachi Lane	2	1 1	_	1	1.0	0	1	0.5
Team	8	2 (-2	-1.0	0	0	-0.3
Total	8		811 10			22	67	213.0
Opponents	8		434 18			10	52	156.5
PASSING								
	GP	Effic (Cmp-Att-I	nt Pci	t Yaı	ds TE) Long	Avg/G
Jayden Daniels	8		63-223-3	73.	1 257		-	321.6
Garrett Nussmeier	4		2-23-0	52.		1	51	35.8
Rickie Collins	1	112.6	2-2-0	100	0.0 3	0	2	3.0
Team	8		0-4-0	0.0		0	0	0.0
Total	8		77-252-3	70.				339.9
Opponents	8	137.1 1	49-251-9	59.	4 190	8 16	63	238.5
RECEIVING								
	GF		Yards	Avg	TD	Lor	_	g/G
Malik Nabers	8	56	981	17.5	9	51	122	
Brian Thomas	8	42	732	17.4	11	86	91.	
Mason Taylor	7	20	189	9.5	1	22	27.	
Kyren Lacy	8	16	308	19.3	3	57	38.	
Aaron Anderson	6 7	12 8	59 82	4.9	0	14 18	9.8 11.7	
Logan Diggs Chris Hilton	6	o 7	o2 123	10.3 17.6	1	10 47	20	
Josh Williams	8	5	79	15.8	1	38	9.9	
Kaleb Jackson	8	4	39	9.8	0	13	4.9	
John Emery	5	3	58	19.3	0	49	11.6	
Mac Markway	7	2	13	6.5	Ö	8	1.9	,
Tre Bradford	1	1	55	55.0	Ö	55	55	.0
Ka'Morreun Pimptor	-	1	1	1.0	Ö	1	0.2	
Total	8	177	2719	15.4	26	86		9.9
Opponents	8	149	1908	12.8	16	63	23	8.5
ALL-PURPOS	E							
	GP	Rush	Rcv	PR	KR	IR	Total	Avg/G
Malik Nabers	8	1	981	0	0	0	982	122.8
Brian Thomas	8	0	732	0	0	0	732	91.5
Logan Diggs	7	611	82	0	0	0	693	99.0
Jayden Daniels	8	521	0	0	0	0	521	65.1
Kaleb Jackson	8	107	39	0	195	0	341	42.6
Kyren Lacy	8	0	308	0	0	0	308	38.5
Josh Williams	8	161	79 100	0	0	0	240	30.0
Mason Taylor	7	0	189	0	0	0	189	27.0
John Emery	5	99	58	0	0	0	157	31.4
Chris Hilton	6	0	123	0	0	0	123	20.5
Aaron Anderson	6	0	59	-3	39	0	95	15.8
Noah Cain	8	93	0	0	0	0	93	11.6
Trey Holly	1	91	0	0	0	0	91	91.0
Gregory Clayton	8 8	0	0 0	35 0	26 0	0 60	61	7.6
Andre Sam	1	1	55	0	0	0	60 56	7.5 56.0
Tre Bradford Zy Alexander	1 8	0	0	0	0	28	28	3.5
Rickie Collins	o 1	19	0	0	0	20	20 19	19.0
Major Burns	8	0	0	0	0	17	17	2.1
Mac Markway	7	0	13	0	0	0	13	1.9
Duce Cheeteut	1	0	0	0	0	2	2	0.5

-2

Malachi Lane

Opponents

Team Total

Duce Chestnut

Garrett Nussmeier

Ka'Morreun Pimpton

-2

0.5

0.3

0.5

0.2

-0.3

602.8

441.5

PUNT RET	URNS	5			
Gregory Clayton Aaron Anderson Total Opponents	No. 2 1 3 1	Yards 35 -3 32 3	17.5 -3.0 10.7 3.0	TD 0 0 0 0	Long 22 0 22 3
INTERCEP	TION	5			
Andre Sam Zy Alexander Major Burns Greg Penn Duce Chestnut Harold Perkins Total Opponents	No. 3 2 1 1 1 1 9 3	. Yard 60 28 17 0 2 0 107 18	S Avg 20.0 14.0 17.0 0.0 2.0 0.0 11.9 6.0	TD 0 0 1 0 0 0 1 0	Long 33 28 17 0 2 0 33 15
KICK RETU	JRNS				
Kaleb Jackson Aaron Anderson Gregory Clayton Total Opponents	No. 7 3 2 12 18	Yards 195 39 26 260 351	Avg 27.9 13.0 13.0 21.7 19.5	TD 0 0 0 0 0	Long 60 17 14 60 39
FUMBLE R	ETUR	NS			
Ovie Oghoufo Jalen Lee Total Opponents	No. 1 1 2 2	Yards 0 0 0 0	Avg 0.0 0.0 0.0 0.0 0.0	TD 0 0 0 0	Long 0 0 0 0 0
PUNTING					
Jay Bramblett Total Opponents KICKOFFS	No. 15 15 29	634 4 634 4 1303 4	Avg Long 12.3 65 1 2.3 65 1 4.9 73	1 4 5 1 4 5 1 15 9	2 0 2 0 7 0
Nathan Dibert 55 Total 66 Opponents 43	4040 404 0	61.2	TB OB 35 1 35 1 30 0	Retn Net 19 39.2 12 40.2	

FIELD GOALS

FG Pct 01-19 20-29 30-39 40-49 50-99 Lg Blk Damian Ramos 11-13 84.6 0-0 4-5 5-5 2-2 0-1 Opponents 9-12 75.0 0-0 4-5 2-2 2-3 1-2

FG SEQUENCE

	LSU	Opponents
Florida State	(36)	(33)
Grambling State		(23),23
Mississippi State	(22),(41)	
Arkansas	(24),(20)	(23),(23),(40)
Ole Miss	56	(28),(48)
Missouri	(48),(29),29	(50),44,54
Auburn	(30),(35)	(38)
Army	(35),(32)	
Alabama		
Florida		

Georgia State Texas A&M

Numbers in (parentheses) indicate field goal was made.

		TACKI	LES			SACKS	PASS DEF	ENSE	1	FUMBL	.ES	BLKD	
DEFENSIVE LEADERS	GP-GS	SOLO	AST	TOTAL	TFL-YDS	NO-YDS	INT-YDS	BU	QBH	RCV-Y	DS FF	KICK	SAF
30 Greg Penn	8-7	19	33	52	3-13	2-12	1-0	1					
8 Major Burns	8-8	20	31	51	1-3	1-3	1-17	1	2				
14 Andre Sam	8-8	30	19	49	1-2		3-60	3					
24 Zy Alexander	8-8	31	13	44		1.	2-28	7					
4 Harold Perkins	8-8	20	20	40	8-32	3-19	1-0	5	4		2		
40 Whit Weeks	8-3	12	26	38	3-8	0.5-4	į.		4				
1 Omar Speights	5-5	10	20	30			į.						
18 Mekhi Wingo	7-7	9	13	22	3-13	2.5-13	ĺ.		1				
13 Bradyn Swinson	8-1	7	15	22	4.5-47	1-26	į.	3	5		1		
99 Jordan Jefferson	8-1	6	15	21	4.5-9	1-1	i.	1					
15 Sage Ryan	8-5	11	8	19	3-3	1.							
0 Maason Smith	7-7	6	9	15	3-10	1-6		2	3				
90 Jacobian Guillory	8-1	1	13	14					2				
2 Ovie Oghoufo	8-6	7	7	14	1-4	1.		1	3	1-0	1		
35 Sai'vion Jones	8-8	4	10	14	2-9	1-7			6				
94 Paris Shand	80	3	8	11	3-6	1.		1					
33 West Weeks	8-0	1	9	10									
16 Da'Shawn Womack	7-0	4	4	8	1-5	1-5	·		1		· ·	•	•
3 Greg Brooks	2-2	1	7	8	0.5-1	1.		2	1	<u> </u>	· :	<u> </u>	•
26 Ashton Stamps	6-1	5	3	8				1			· ·	· ·	-
21 Ryan Yaites	8-0	4	3	7				1		· ·	· ·	•	•
10 Denver Harris	5-3	6	1	7		· .		2			·	•	•
52 Princeton Malbrue	8-0	1	6	7		· .						•	•
5 Laterrance Welch	6-0	1	5	6	0.5-1	· .		1			· ·	•	·
25 Javien Toviano	8-0	3	3	6					•		•	•	•
22 Duce Chestnut	4-0	4	2	6	1-4		1-2					· .	·
44 Christian Brathwaite	2-0	' '	3	3		· .	1 2			· ·		•	·-
34 Ryan Robinson	3-0	1	2	3			- 		•		•	•	·
29 Jeremiah Hughes	8-0	1	2	3	•			•		•		•	<u>·</u>
96 Jalen Lee	6-0	'	2	2	•	•	-	•	•	1-0	•	•	<u>. </u>
81 Bryce Langston	1-0		2	2	•		•	•			•	•	<u>·</u>
68 Fitzgerald West	2-0		2	2			•	•				•	•
95 Tygee Hill	3-0	1	1	2			•	1				•	•
5 Jayden Daniels	8-8		1	1			-	•		•	•	•	•
			1	1			-			•		•	•
11 Jaxon Howard 42 Lane Blue	3-0 2-0		1	1				•			•	•	•
					•		-	•		•	•	•	•
86 Mason Taylor	7-7	1	. 1	1			-	•		•		•	•
28 Kaleb Jackson	8-0		1	1	•		-	•		•		•	
55 Jake Ibieta	1-0		1	1	•			•		•	•	•	•
31 Nathan Dibert	8-0	1		1	•		<u> -</u>	•				•	•
97 Dylan Carpenter	1-0		1	1			<u> -</u>	•	· .	•			•
93 Quency Wiggins	3-0	1		1						•			
23 Kylin Jackson	2-0	1		1			-			•			
70 Miles Frazier	8-8		1	1									
Totals	8	233	324	557	43-170	14-96	9-107	33	32	2-0	4	0	1
Opponents	8	245	364	609	26-113	17-80	3-18	24	13	2-0	4	0	0

PASSING													
		Comp-At	t-Int	Pct		Yards	TD		Long	Sa	ck-Yds	Ef	fic
#5 Jayden Dan	iels												
Florida St.		22-37-1		59.5		346	1		75	4-2	26	14	1.5
Grambling		18-24-0		75.0		269	5		47	1-3		23	37.9
∕lississippi St.		30-34-0		88.2		361	2		48	2-1	3	19	6.8
Arkansas		20-29-1		69.0		320	4		49	2-9)	20	0.3
Ole Miss		27-36-0		75.0		414	4		42	3-1	5	20	08.3
∕lissouri		15-21-0		71.4		259	3		42	2-4	ļ	22	2.2
Auburn		20-27-1		74.1		325	3		57	2-4		20)4.4
Army		11-15-0		73.3		279	3		86	1-6		29	5.6
Totals		163-223-	3	73.1		2573	25		86	17-	80	20	04.3
#10 Rickie Colli	ns												
Grambling		2-2-0		100.0		3	0		2	0-0		112	
Totals		2-2-0		100.0		3	0		2	0-0)	11:	2.6
#13 Garrett Nu	ssmeier	4.0.0		007		40			00				0.0
Grambling		4-6-0		66.7		48	0		29	0-0			3.9
Mississippi St.		1-3-0		33.3		6	0		6	0-0		50	
Missouri		0-2-0		0.0		0	0		0	0-0		0.0	
Army		7-12-0		58.3		89	1		51	0-0		14	
Totals		12-23-0		52.2		143	1		51	0-0)	118.7	
RUSHING													
PLAYER	NO-YDS/TD		GSU	MSU	ARK	OM	MIZZ	AUB	ARMY	BAMA	FLA	GAST	TA&M
_ogan Diggs	105-611/6	DNP	15-115/1		14-97/0	19-101/2	24-134/1	18-97/1	6-26/1				
Jayden Daniels		15-64/0	5-29/0	15-64/2	10-36/0	15-99/1	15-130/1	11-93/0	5-6/1				
Noah Cain	22-93/3	4-4/1	7-33/1	3-15/0	-	-	-	1-1/0	7-40/1				
	20-107/2	-	11-62/2	5-19/0	2-12/0	-	-	-	2-14/0				
John Emery	20-99/1	DNP	DNP	3-7/0	2-3/0	3-23/0	DNP	6-42/1	6-24/0				
losh Williams	19-161/2	4-44/0	6-43/0	4-17/1	1-41/0	-	2-10/0	2-6/1	-				
Trey Holly	6-91/1	DNP	DNP	DNP	DNP	DNP	DNP	DNP	6-91/1				
Tre Bradford	4-1/1	4-1/1	DNP	DNP	DNP	DNP	DNP	DNP	DNP				
Rickie Collins	3-19/0	DNP	3-19/0	DNP	DNP	DNP	DNP	DNP	DNP				
Malik Nabers	1-1/0	-	-	-	-	-	1-1/0	-	-				
Garrett Nussmeier		DNP	1-1/1	_	DNP	DNP	-	DNP	_				
RECEIVIN		P EC.:	00::		ABI			AUE	ABANA	D.4	E1.4		T
PLAYER	NO-YDS/T		GSU	MSU	ARK	OM	MIZZ	AUB	ARMY	BAMA	FLA	GAS	TA&M
Malik Nabers	56-981/9	6-67/0	5-87/1	13-239/2		8-102/0	6-146/1	6-89/1	4-121/2				
Brian Thomas	42-732/11	7-142/1	6-78/2	7-60/0	5-133/2	8-124/3	4-66/1	2-7/0	3-122/2				
Mason Taylor	20-189/1	4-39/0	1-0/0	DNP	3-33/0	5-61/0	4-27/1	2-18/0	1-11/0				
Kyren Lacy	16-308/3	3-36/0	3-62/1	- 4.40	-	2-51/1	1-20/0	4-111/1	3-28/0				
Aaron Anderso		1-7/0	4-13/0	11/0	2-14/0	DNP	DNP	2-14/0	2-12/0				
Logan Diggs	8-82/0	DNP	1-18/0	3-30/0	1-3/0	2-22/0	-		1-9/0				
Chris Hilton	7-123/1	-	2-53/1	2-9/0	-	1-42/0	DNP	DNP	2-19/0				

Adi off Affact 30ff	12 00/0	1 170	1 10/0	1 1/ 0	L 11/0	DIN	DIN	2 11/0	L 1L/ 0			
Logan Diggs	8-82/0	DNP	1-18/0	3-30/0	1-3/0	2-22/0	-	-	1-9/0			
Chris Hilton	7-123/1	-	2-53/1	2-9/0	-	1-42/0	DNP	DNP	2-19/0			
Josh Williams	5-79/1	-	-	1-13/0	1-7/0	-	-	1-13/1	2-46/0			
Kaleb Jackson	4-39/0	-	-	2-15/0	-	-	-	2-24/0	-			
John Emery	3-58/0	DNP	DNP	13/0	-	1-12/0	DNP	1-49/0	-			
Mac Markway	2-13/0	DNP	1-8/0	1-5/0	-	-	-	-	-			
Tre Bradford	1-55/0	1-55/0	DNP	DNP	DNP	DNP	DNP	DNP	DNP			
Ka'Morreun Pimpton	1-1/0	DNP	1-1/0	-	DNP	-	-	-	-			
TOTAL OFF	ENSE											
PLAYER NO-	YDS/TD	FSU	GSU	MSU	ARK	ОМ	MIZZ	AUB	ARMY BAMA	FLA	GAST	TA&M
J. Daniels 310-	3094/30	52-410/1	29-298/5	49-425/4	39-356/4	4 51-513/5	36-389	/4 38-418	3/3 16-285/4			

OFFENSIVE LIN	E SNA	PS											
PLAYER	FSU	GSU	MSU	ARK	ОМ	MIZZ	AUB	ARMY	ВАМА	FLA	GAST	TA&M	ТОТ
Will Campbell (LT)	65	62	67	59	76	73	67	34					503
Garrett Dellinger (LG)	65	55	69	56	76	73	67	34					495
Miles Frazier (RG)	65	48	61	59	76	73	67	34					483
Emery Jones (RT)	65	55	70	59	76	73	8	0					406
Charles Turner (C)	65	55	69	59	76	36	67	34					461
Lance Heard (RT)	0	54	19	0	0	0	59	58					190
DJ Chester (C)	0	30	8	0	0	16	0	27					81
Bo Bordelon (LT)	0	23	7	0	0	0	0	27					57
Marlon Martinez (C)	0	17	8	3	0	21	0	21					70
Kimo Makane'ole (RG)	0	13	2	0	0	0	0	17					32
Mason Lunsford (G)	0	13	5	0	0	0	0	16					34

LSU CAREER H	IIGHS					
	Attempts (GM)	Yards (GM)	TDs (GM)	Long (GM)	100-Yd Games	
RUNNING BACKS				_		
Logan Diggs	24 (MIZZ, 2023)	134 (MIZZ, 2023)	2 (OM, 2023)	34 (MIZZ, 2023)	3	
John Emery	18 (SC, 2020)	103 (VAN, 2020)	3 (A&M, 2022)	54 (ALA, 2020)	1	
Noah Cain	13 (UAB, 2022)	94 (UNM, 2022)	3 (UAB, 2022)	49 (UNM, 2022)	-	
Armoni Goodwin	12 (SOU, 2022)	85 (SOU, 2022)	2 (UNM, 2022)	47 (MSU, 2022)	-	
Trey Holly	6 (ARMY, 2023)	91 (ARMY, 2023)	1 (ARMY, 2023)	67 (ARMY, 2023)	-	
Josh Williams	18 (ARK, 2022)	118 (ARK, 2022)	1 (AUB, 2023)	50 (FLA, 2022)	2	
Kaleb Jackson	11 (GrSt., 2023)	62 (GrSt., 2023)	2 (GrSt., 2023)	21 (GrSt., 2023)	-	
Tre Bradford	9 (OM, 2020)	53 (OM, 2020)	1 (FSU, 2023)	4 (FSU, 2023)	-	
Other Rushers						
Jayden Daniels	23 (OM, 2022)	130 (MIZZ, 2023)	3 (FLA, OM-2022)	40 (FSU, 2023)	4	
Rickie Collins	3 (GrSt., 2023)	19 (GrSt., 2023)	-	13 (GrSt., 2023)	-	
	Attempts (GM)	Completions (GM)	Yards (GM)	TDs (GM)	Long (GM)	INT (GM)
QUARTERBACKS						
Jayden Daniels	45 (TENN, 2022)	32 (TENN, 2022)	414 (OM, 2023)	5 (GrSt., 2023)	86 (ARMY, 2023)	1 (AUB, 2023)
Garrett Nussmeier	31 (ARK, 2021)	18 (ARK, 2021)	294 (UGA, 2022)	2 (PURD, 2022)	75 (PURD, 2022)	2 (SOU, 2022)
		Receptions (GM)	Yards (GM)	TDs (GM)	Long (GM)	100-Yard Games
WIDE RECEIVERS/TIC	HT ENDS					
Aaron Anderson		4 (ARMY, 2023)	13 (ARMY, 2023)	-	9 (AUB, 2023)	-
Kyren Lacy		4 (ARMY, 2023)	111 (AUB-2023)	1 (AUB, 2023)	57 (AUB, 2023)	1
Shelton Sampson		-	-	-	-	-
Malik Nabers		13 (Miss.St., 2023)	239 (Miss.St., 2023)		75 (PURD, 2022)	6
Brian Thomas		10 (OM, 2023)	142 (FSU, 2023)	3 (OM, 2023)	86 (ARMY, 2023)	3
Chris Hilton		5 (SOU, 2022)	81 (Kan.St., 2021)	1 (Gr.St., 2023)	81 (KanSt, 2021)	-
Mac Markway		2 (Miss.St, 2023)	8 (Gr.St., 2023)	-	8 (GrSt., 2023)	-
Mason Taylor		6 (UGA, 2022)	88 (PURD, 2022)	1 (PURD, 2022)	38 (OM, 2022)	-
Other Receivers						
Noah Cain		3 (TENN, 2022)	31 (TENN, 2022)	-	20 (TENN, 2022)	-
Logan Diggs		3 (OM, 2023)	30 (Miss.St, 2023)	-	18 (GrSt, 2023)	-
John Emery		4 (Utah St., 2019)	39 (AUB, 2022)	1 (FLA, 2022)	39 (AUB, 2022)	-
Josh Williams		4 (MSU, 2022)	31 (UNM, 2022)	-	21 (UNM, 2022)	-
Tre Bradford		1 (FSU, 2023)	55 (FSU, 2023)	1 (FLA, 2020)	55 (FSU, 2023)	-
Kaleb Jackson		2 (Miss.St, 2023)	15 (Miss.St, 2023)	-	9 (Miss.St, 2023)	-

Field Goal History for Damian Ramos

Year I20 20-29 30-39 40-49 50-99 Long 2022 0-0 2-2 6-9 2-3 0-0 47 (UF) 2023 0-0 4-5 5-5 2-2 0-1 48 (MIZZ)

FG Streak: 2

Last Miss: vs. Ole Miss (Missed, 56 yards)

Career PAT for Damian Ramos

 PAT
 Pct.
 FG
 Pct.
 LG

 55-57
 96.5%
 10-14
 71.4%
 47
 Pts. Year PAT Pct. FG 2022 85 2023 47-47 100% 11-13 84.6% 48

PAT Streak: 59

Last PAT Miss: vs. UAB, 3Q (2022)

Career Punting for Jay Bramblett

Year No Yards Avg. 120 50+ FC BL LG

Year	No.	Yards	Avg.	120	50+	FC	RL	LG
2019	63	2485	39.4	18	5	24	0	61
2020	43	1839	42.8	12	10	15	0	59
2021	58	2502	43.1	19	12	24	0	72
2022	49	2181	44.5	18	15	17	0	66
2023	15	634	42.3	5	2	4	0	65

0

Career Kickoffs for Nathan Dibert Year No. Yards TB ОВ 2022 60 3825 38 3 4040 27

2023 66

PLAYER, POS.	SOLO (G)	ASSIST (G)	TOTAL (G)	10+	TFL (G)	SACKS (G)
Maason Smith, DT	5 (MCN, 2021)	3 (KEN, 2021)	6 (MCN, 2021)		3.5 (MCN, 2021)	3 (MCN, 2021)
Omar Speights, LB	3 (ARMY, 2023)	6 (ARMY, 2023)	9 (ARMY, 2023)	9		
Ovie Oghoufo, DE	3 (FSU, 2023)	2 (GrSt, 2023)	3 (GrSt., 2023)		1 (ARMY, 2023)	
Greg Brooks, S	6 (TENN, 2022)	4 (FSU, 2023)	10 (TENN, 2022)	1	1 (PURD, 2022)	1 (UNM, 2022)
Harold Perkins, LB	8 (UGA, 2022)	7 (SOU, 2022)	10 (UGA,2022)	1	3 (ARK, 2022)	3 (ARK, 2022)
Major Burns, S	7 (ARK, 2023)	7 (OM, 2023)	12 (ARK, 2023)	2	2 (FSU, 2022)	1 (Miss.St, 2023)
Denver Harris, CB	5 (ARK, 2023)	1 (OM, 2023)	5 (ARK, 2023)			
Bradyn Swinson, DE	3 (FSU, 2023)	5 (ARMY, 2023)	5 (ARMY, 2023)		1 (AUB, 2023)	1 (ARMY, 2023)
Andre' Sam, S	9 (OM, 2023)	5 (OM, 2023)	14 (OM, 2023)	1	0.5 (FSU, 2023)	
Sage Ryan, S	4 (OM, 2023)	3 (OM, 2023)	4 (TENN, 2022)		1 (Miss.St, 2023)	1 (Miss.St, 2023)
Mekhi Wingo, DE	6 (FSU, 2022)	3 (GrSt, 2023)	6 (FSU, 2022)		2 (PURD, 2022)	1.5 (OM, 2022)
Ryan Yaites, S	2 (MIZZ, 2023)	1 (MIZZ, 2023)	3 (MIZZ, 2023)			
Duce Chestnut, CB	4 (FSU, 2023)	2 (ARK, 2023)	4 (FSU, 2023)		1 (FSU, 2023)	
Zy Alexander, CB	7 (MIZZ, 2023)	3 (ARK, 2023)	8 (AUB, 2023)			
Javien Toviano, S	1 (GrSt, 2023)	2 (Miss.St, 2023)	2 (Miss.St, 2023)			
Greg Penn, LB	6 (ARK, 2022)	9 (ARK, 2023)	12 (ARK, 2023)	3	2.5 (ARK, 2022)	1.0 (ARMY, 2023)
Sai'vion Jones, DE	2 (OM, 2023)	4 (ARK, 2023)	4 (ARK, 2023)		1 (Miss.St, 2023)	1 (Miss.St, 2023)
Whit Weeks, LB	2 (ARK, 2023)	7 (OM, 2023)	9 (OM, 2023)		1.5 (OM, 2023)	0.5 (ARK, 2023)
Jacobian Guillory, DT	2 (PURD, 2022)	5 (FSU, 2023)	5 (FSU, 2023)		1 (KanSt, 2021)	0.5 (CMich, 2021)
Paris Shand, DE	1 (ARMY, 2023)	5 (AUB, 2023)	6 (AUB, 2023)		1.5 (AUB, 2023)	
Jordan Jefferson, DT	3 (ARMY, 2023)	4 (AUB, 2023)	6 (ARMY, 2023)		1 (ARMY, 2023)	1 (GrSt, 2023)

LSU IEA	M STATISTI	US																				
		Rush	ning			Rec	eiving			Passing				Kic	k Ret			Punt Ret				tot
Date	Opponent	no.	yds	td	lg	no.	yds	td	lg	c-a-i	yds	td	lg	no.	yds	td	lg	no	. yds	td	lg	off
09/03/2023	vs. Florida St.	27	113	2	40	22	347	1	75	22-37-1	347	1	75	4	51	0	17	1	-3	0	O	460
09/09/2023	Grambling St.	48	302	5	21	24	320	5	47	24-34-0	320	5	47	4	86	0	27	1	22	0	22	622
09/16/2023	at Mississippi St.	39	163	3	23	31	367	2	48	31-37-0	367	2	48	0	0	0	0	1	13	0	13	530
09/23/2023	Arkansas	29	189	0	41	20	320	4	49	20-29-1	320	4	49	0	0	0	0	0	0	0	0	509
09/30/2023	at Ole Miss	37	223	3	55	27	414	4	42	27-38-0	414	4	42	2	33	0	18	0	0	0	0	637
10/07/2023	at Missouri	43	274	2	35	15	259	3	42	15-23-0	259	3	42	1	30	0	30	0	0	0	0	533
10/14/2023	Auburn	39	238	3	35	20	325	3	57	20-27-1	325	3	57	1	60	0	60	0	0	0	0	563
10/21/2023	Army	33	202	4	67	18	368	4	86	18-27-0	368	4	86	0	0	0	0	0	0	0	0	570
11/04/2023	at Alabama																					
11/11/2023	Florida																					
11/18/2023	Georgia St.																					
11/25/2023	Texas A&M																					
LSU		295	1704	22	67	177	2719	26	86	177-252-3	2719	26	86	12	260	0	60	3	32	0	22	4423
Opponents		268	1252	10	52	149	1908	16	63	149-251-9	1908	16	63	18	351	0	39	1	3	0	3	3160

Games: 8 Avg/rush: 5.8 Avg/catch: 15.4 Pass effic: 192.5 KR avg: 21.7 PR avg: 10.7 All purpose avg/game: 602.8 Total offense avg/gm: 552.9

			Tack	les		Sacks	Fun	nble	Pass D	Defense		blkd	PAT	Atter	mpts	off		
Date	Opponent	solo	ast	total	tfl-yds	no-yds	ff	fr-yds	int-yd:	s qbh	brup	kick	kicks	rush	rcv	saf	t/o	pts
09/03/2023	vs. Florida St.	26	42	68	4.0-16	0-0	0	0-0	1-2	4	2	0	3-3	0	0	0	0	24
09/09/2023	Grambling St.	24	48	72	4.0-5	1-1	0	1-0	1-0	6	7	0	10-10	0	0	1	14	72
09/16/2023	at Mississippi St.	19	28	47	7.0-27	4-20	0	0-0	0-0	4	4	0	5-5	0	0	0	0	41
09/23/2023	Arkansas	32	48	80	6.0-33	4-27	2	0-0	2-0	3	3	0	4-4	0	0	0	0	34
09/30/2023	at Ole Miss	40	54	94	6.0-8	0-0	0	0-0	0-0	4	6	0	7-7	0	0	0	0	49
10/07/2023	at Missouri	35	16	51	5.0-22	2-16	1	0-0	2-17	3	2	0	5-5	0	1	0	14	49
10/14/2023	Auburn	32	40	72	6.0-25	2-9	0	0-0	0-0	2	6	0	6-6	0	0	0	0	48
10/21/2023	Army	27	44	71	5.0-18	1-7	1	1-0	3-88	1	3	0	8-8	0	0	0	17	62
11/04/2023	at Alabama																	
11/11/2023	Florida																	
11/18/2023	Georgia St.																	
11/25/2023	Texas A&M																	
LSU		233	324	557	43.0-170	14-96	4	2-0	9-107	32	33	0	48-48	0	1	1	45	379
Opponents		245	364	609	26.0-113	17-80	4	2-0	3-18	13	24	0	21-21	2	2	0	14	212

			Punting	ı							Field G	oals		K	Cickoffs	6		
Date	Opponent	no.	yds	avg	long	blkd	tb	fc	50+	in20	m-a	long	blkd	no.	yds	avg	tb	ob
09/03/2023	vs Florida St.	3	135	45.0	65	0	Ο	0	1	2	1-1	36	0	4	203	50.8	2	0
09/09/2023	Grambling St.	0	0	0.0	0	0	0	0	0	0	0-0	0	0	11	658	59.8	3	0
09/16/2023	at Mississippi St.	2	77	38.5	40	0	0	1	0	0	2-2	41	0	8	491	61.4	4	0
09/23/2023	Arkansas	2	76	38.0	40	0	1	0	0	0	2-2	24	0	7	403	57.6	4	0
09/30/2023	at Ole Miss	3	130	43.3	49	0	0	1	0	1	0-1	0	0	8	466	58.3	6	0
10/07/2023	at Missouri	3	131	43.7	57	0	0	0	1	2	2-3	48	0	9	540	60.0	3	0
10/14/2023	Auburn	1	44	44.0	44	0	0	1	0	0	2-2	35	0	9	577	64.1	5	0
10/21/2023	Army	1	41	41.0	41	0	0	0	0	0	2-2	35	0	11	705	64.1	8	1
11/04/2023	at Alabama																	
11/11/2023	Florida																	
11/18/2023	Georgia St.																	
11/25/2023	Texas A&M																	
LSU		15	634	42.3	65	0	1	4	2	5	11-13	48	0	66	4040	61.2	35	1
Opponents		29	1303	44.9	73	0	1	15	7	9	9-12	50	0	43	2751	64.0	30	0

OPPON	ENT TEAM ST	ATIS	STIC	S																	
			Rush	ing			Receiv	/ing		Passing				Kic	k Ret			Pu	nt Re	t	tot
Date	Opponent	no.	yds	td	lg	no.	yds	td	lg	c-a-i	yds	td	lg	no.	yds	td	lg	no	. yds	td lg	off
09/03/2023	vs. Florida St.	34	135	2	17	24	359	4	44	24-32-1	359	4	44	1	0	0	0	0	0	0 0	494
09/09/2023	vs. Grambling St.	29	163	0	36	15	157	1	34	15-31-1	157	1	34	7	93	0	18	0	0	0 0	320
09/16/2023	at Mississippi St.	21	94	1	52	12	107	1	22	12-29-0	107	1	22	3	102	0	39	0	0	0 0	201
09/23/2023	Arkansas	37	137	0	25	21	289	3	59	21-31-2	289	3	59	2	19	0	19	0	0	0 0	426
09/30/2023	at Ole Miss	49	317	3	43	26	389	4	63	26-39-0	389	4	63	2	18	0	18	1	3	0 3	706
10/07/2023	at Missouri	21	132	3	52	30	395	2	42	30-47-2	395	2	42	1	20	0	20	0	0	0 0	527
10/14/2023	Auburn	34	139	1	16	15	154	1	39	15-27-0	154	1	39	4	93	0	28	0	0	0 0	293
10/21/2023	Army	43	151	0	18	6	42	0	13	6-15-3	42	0	13	0	0	0	0	0	0	0 0	193
11/04/2023	at Alabama																				
11/11/2023	Florida																				
11/18/2023	Georgia St.																				
11/25/2023	Texas A&M																				
Opponents		268	1252	10	52	149	1908	16	63	149-251-9	1908	16	63	18	351	0	39	1	3	03	3160
LSU		262	1502	18	55	159	2351	22	75	159-225-3	3 2351	22	75	12	260	0	60	3	32	0 22	3853

Games: 8 Avg/rush: 4.7 Avg/catch: 12.8 Pass effic: 137.1 KR avg: 19.5 PR avg: 3.0 All purpose avg/game: 441.5 Total offense avg/gm: 395.0

Florida St. 33 ambling St. 24 Mississippi St. 30 rkansas 25 Ole Miss 33 Missouri 22 Iburn 24	48 7 70 5 34 7 38 7 50	2 6 3 7 0 10 4 5 3	cotal 65 72 00 59 75 77	tfl-yds 5.0-31 4.0-5 6.0-22 2.0-9 4.0-19 3.0-15	no-yds 4-26 1-1 2-13 2-9 3-15 2-4	0 0 0 0	1-0 1-0 0-0	s int- 1-0 1-0 0-0 1-15 0-0	1 6 2 1	6 7 2 2	kick00000	kicks 6-6 10-10 2-2 2-2 5-5	0 0 0 0 0	0 0 0 0 1	0 1 0	7 4 14 7 0 1 0 3	45 72 14 31
ambling St. 2- Mississippi St. 30 rkansas 2- Ole Miss 33 Missouri 2- Iburn 2-	4 48 0 70 5 34 7 38	3 7 D 10 4 5 B	72 00 59 75	4.0-5 6.0-22 2.0-9 4.0-19	1-1 2-13 2-9 3-15	0 0 0	1-0 0-0 0-0	1-0 0-0 1-15	2	7 2 2	0 0	10-10 2-2 2-2	0	0 0 1	1 0 0	14 7 0 1 0 3	72 14 31
Mississippi St. 30 rkansas 2: Ole Miss 3: Missouri 2: uburn 2:	7 38 7 50	0 10 4 5 3	00 59 75	6.0-22 2.0-9 4.0-19	2-13 2-9 3-15	0 0	0-0	0-C	2	2	0	2-2 2-2	0	0	0	0 1	14 31
rkansas 2: Ole Miss 3: Missouri 2: ıburn 2:	5 34 7 38 7 50	4 5 3	59 75	2.0-9 4.0-19	2-9 3-15	0	0-0	1-15	1	2	0	2-2		1	0	0 3	31
Ole Miss 3 Missouri 2 Iburn 29	7 38	3	75	4.0-19	3-15	1							0	1	-		
Missouri 21 Iburn 25	7 50)				1	1-0	0-0	4	5	0	5-5	1	0			
ıburn 2			77	3.0-15	2_1	_				0	0	0 0		U	0	7 5	55
	5 50				2-4	2	0-0	0-0	1	4	0	4-4	1	0	0	0 3	39
0	_	J	75	2.0-4	2-4	0	0-0	1-3	2	3	0	1-1	0	1	0	0 1	8
my 25	5 42	2	67	2.0-7	1-6	0	0-0	0-0	2	1	0	0-0	0	0	0	0 ()
Alabama																	
orida																	
eorgia St.																	
xas A&M																	
2	45 3	64 6	609	26.0-113	17-80	4	2-0	3-1	3 1	3 24	0	21-21	2	2	0	14	212
2	33 3	24 5	557	43.0-170	14-96	4	2-0	9-10	7 3	2 33	0	48-48	0	1	1	45	379
orio eoi	da rgia St. Is A&M	da rgia St. is A&M 245 3 0	da rgia St. is A&M 245 364 (da rgia St. is A&M 245 364 609	da rgia St. is A&M 245 364 609 26.0-113 233 324 557 43.0-170	da rgia St. is A&M 245 364 609 26.0-113 17-80	da rgia St. is A&M 245 364 609 26.0-113 17-80 4 233 324 557 43.0-170 14-96 4	da rgia St. is A&M 245 364 609 26.0-113 17-80 4 2-0 233 324 557 43.0-170 14-96 4 2-0	da rgia St. is A&M 245 364 609 26.0-113 17-80 4 2-0 3-18 233 324 557 43.0-170 14-96 4 2-0 9-10	da rgia St. is A&M 245 364 609 26.0-113 17-80 4 2-0 3-18 13 233 324 557 43.0-170 14-96 4 2-0 9-107 3	da rgia St. is A&M 245 364 609 26.0-113 17-80 4 2-0 3-18 13 24 233 324 557 43.0-170 14-96 4 2-0 9-107 32 33	da rgia St. is A&M 245 364 609 26.0-113 17-80 4 2-0 3-18 13 24 0 233 324 557 43.0-170 14-96 4 2-0 9-107 32 33 0	da rgia St. ss A&M 245 364 609 26.0-113 17-80 4 2-0 3-18 13 24 0 21-21 233 324 557 43.0-170 14-96 4 2-0 9-107 32 33 0 48-48	da rgia St. is A&M 245 364 609 26.0-113 17-80 4 2-0 3-18 13 24 0 21-21 2 233 324 557 43.0-170 14-96 4 2-0 9-107 32 33 0 48-48 0	da rgia St. is A&M 245 364 609 26.0-113 17-80 4 2-0 3-18 13 24 0 21-21 2 2 233 324 557 43.0-170 14-96 4 2-0 9-107 32 33 0 48-48 0 1	da rgia St. is A&M 245 364 609 26.0-113 17-80 4 2-0 3-18 13 24 0 21-21 2 2 0 233 324 557 43.0-170 14-96 4 2-0 9-107 32 33 0 48-48 0 1 1	da rgia St. is A&M 245 364 609 26.0-113 17-80 4 2-0 3-18 13 24 0 21-21 2 2 0 14 2 2 33 324 557 43.0-170 14-96 4 2-0 9-107 32 33 0 48-48 0 1 1 45 3

						Puntin	g				Fi	eld Goa	ls		Kick	offs		
Date	Opponent	no.	yds	avg	long	blkd	tb	fc	50+	in20	m-a	long	blkd	no.	yds	avg	tb	ob
09/03/2023	vs. Florida St.	2	95	47.5	51	0	0	2	1	1	1-1	33	0	8	502	62.8	4	0
09/09/2023	Grambling St.	4	176	44.0	47	0	0	2	0	1	1-2	23	0	4	242	60.5	0	0
09/16/2023	at Mississippi St.	7	302	43.1	50	0	0	5	1	2	0-0	0	0	3	195	65.0	3	0
09/23/2023	Arkansas	1	53	53.0	53	0	0	1	1	1	3-3	40	0	7	455	65.0	7	0
09/30/2023	at Ole Miss	2	83	41.5	42	0	0	2	0	0	2-2	48	0	10	646	64.6	8	0
10/07/2023	at Missouri	2	90	45.0	73	0	0	0	1	1	1-3	50	0	6	387	64.5	4	0
10/14/2023	Auburn	6	273	45.5	58	0	1	2	2	1	1-1	38	0	4	259	64.8	3	0
10/21/2023	Army	4	188	47.0	58	0	0	1	1	2	0-0	0	0	1	65	65.0	1	0
11/04/2023	at Alabama																	
11/11/2023	Florida																	
11/18/2023	Georgia St.																	
11/25/2023	Texas A&M																	
Opponents		29	1303	44.9	73	0	1	15	7	9	9-12	50	0	43	2751	64.0	30	0
LSU		15	634	42.3	65	0	1	4	2	5	11-13	48	0	66	404	061.2	35	1

TACKLES														
	UA-A	TOTAL	FSU	GSU	MSU	ARK	ОМ	MIZZ	AUB	ARMY	ALA	FLA	GAST	TAMU
Greg Penn	19-33	52	0-3	2-3	1-2	2-10	6-5	4-2	2-5	2-3				
Major Burns	20-31	51	1-7	2-3	1-1	6-6	4-7	3-1	2-1	1-5				
Andre Sam	30-19	49	3-2	4-1	4-0	3-4	9-5	3-3	2-3	2-1				
Zy Alexander	31-13	44	4-3	5-1	0-3	2-3	2-0	8-0	6-2	4-1				
Harold Perkins	20-20	40	2-3	1-0	2-2	3-3	4-5	2-1	4-1	2-5				
Whit Weeks	12-26	38	-	1-3	2-6	2-7	2-7	4-0	1-0	0-3				
Omar Speights	10-20	30	3-5	0-1	DNP	DNP	1-3	DNP	3-5	3-6				
Mekhi Wingo	9-13	22	1-3	0-3	2-1	2-2	1-2	1-2	2-0	DNP				
Bradyn Swinson	7-15	22	3-2	0-1	0-3	0-3	-	2-0	2-1	0-5				
Jordan Jefferson	6-15	21	1-1	1-2	0-1	0-3	0-1	1-0	0-4	3-3				
Sage Ryan	11-8	19	0-3	-	2-1	1-0	3-4	3-0	1-0	1-0				
Maason Smith	6-9	15	DNP	1-0	1-1	1-1	0-2	2-2	0-1	1-2				
Ovie Oghoufo	7-7	14	3-0	0-2	-	-	1-2	1-2	0-1	2-0				
Sai'vion Jones	4-10	14	1-0	0-3	1-0	0-4	2-0	-	0-1	0-2				
Jacobian Guillory	1-13	14	0-5	0-1	-	0-1	0-2	-	0-1	1-3				
Paris Shand	3-8	11	0-1	-	1-0	0-1	0-1	-	1-5	1-0				
West Weeks	1-9	10	-	1-5	0-2	-	-	-	0-2	-				
Ashton Stamps	5-3	8	-	1-1	-	-	4-2	-	DNP	DNP				
Da'Shawn Womack	4-4	8	DNP	2-2	-	2-0	-	-	-	0-2				
Greg Brooks	1-7	8	0-4	1-3	DNP	DNP	DNP	DNP	DNP	DNP				
Denver Harris	6-1	7	DNP	-	1-0	5-0	0-1	DNP	-	DNP				
Ryan Yaites	4-3	7	-	-	1-1	1-0	-	2-1	0-1	-				
Princeton Malbrue	1-6	7	-	0-2	-	-	0-1	-	0-2	1-1				
Duce Chestnut	4-2	6	4-0	-	-	0-2	DNP	DNP	DNP	DNP				
Javien Toviano	3-3	6	-	1-1	0-2	-	-	-	1-0	1-0				
Laterrance Welch	1-5	6	-	0-1	0-1	-	1-3	-	DNP	DNP				
Jeremiah Hughes	1-2	3	-	0-1	-	-	-	-	1-1	-				
Ryan Robinson	1-2	3	DNP	1-1	DNP	DNP	0-1	-	DNP	DNP				
Christian Brathwaite	0-3	3	DNP	DNP	DNP	DNP	DNP	0-1	0-2	DNP				
Tygee Hill	1-1	2	DNP	-	DNP	DNP	DNP	DNP	1-1	-				
Fitzgerald West	0-2	2	DNP	0-1	DNP	DNP	DNP	DNP	DNP	0-1				
Bryce Langston	0-2	2	DNP	0-2	DNP	DNP	DNP	DNP	DNP	DNP				
Jalen Lee	0-2	2	-	0-1	0-1	DNP	-	DNP	-	-				
Kylin Jackson	1-0	1	DNP	DNP	DNP	DNP	DNP	DNP	-	1-0				
Nathan Dibert	1-0	1	-	-	-	-	-	-	1-0	-				
Mason Taylor	1-0	1	-	-	DNP	-	-	-	1-0	-				
Quency Wiggins	1-0	1	DNP	-	DNP	DNP	DNP	DNP	-	1-0				
Jayden Daniels	0-1	1	-	-	-	0-1	-	-	-	-				
Jaxon Howard	0-1	1	-	0-1	-	DNP	DNP	DNP	DNP	DNP				
Kaleb Jackson	0-1	1	-	-	-	-	-	0-1	-	-				
Lane Blue	0-1	1	DNP	0-1	DNP	DNP	DNP	DNP	DNP	-				
Jake Ibieta	0-1	1	DNP	0-1	DNP	DNP	DNP	DNP	DNP	DNP				
Miles Frazier	0-1	1	_	_	-	0-1	-	-	-	-				

TACKLES F	OR LO	pss												
	UA-A	TOTAL	FSU	GSU	MSU	ARK	ОМ	MIZZ	AUB	ARMY	ALA	FLA	GAST	TAMU
Harold Perkins	7-2	8.0		-	2.0-4	1.5-11	1.0-3	1.0-3	2.0-9	0.5-2				
Jordan Jefferson	4-1	4.5	1.0-4	1.0-1	-	0.5-2	-	1.0-1	-	1.0-1				
Bradyn Swinson	3-3	4.5	1.0-6	-	-	0.5-1	-	1.0-26	1.0-12	1.0-2				
Maason Smith	2-2	3.0	DNP	1.0-2	-	-	0.5-0	1.0-6	-	0.5-2				
Sage Ryan	2-2	3.0	-	-	1.0-1	-	2.0-2	-	-	-				
Mekhi Wingo	2-2	3.0	-	0.5-0	1.0-7	0.5-4	-	-	1.0-2	DNP				
Greg Penn	2-2	3.0	-	0.5-0	-	1.0-5	-	-	0.5-1	1.0-7				
Whit Weeks	2-2	3.0	-	-	-	0.5-4	1.5-2	1.0-2	-	-				
Paris Shand	2-2	3.0	-	-	1.0-5	-	0.5-0	-	1.5-1	-				
Sai'vion Jones	1-2	2.0	-	1.0-2	1.0-7	-		-	-	-				
Ovie Oghoufo	1-0	1.0	-	-	-	-	-	-	-	1.0-4				
Major Burns	1-0	1.0	-	-	1.0-3	-	-	-	-	-				
Da'Shawn Womack	1-0	1.0	DNP	-	-	1.0-5	-	-	-	-				
Duce Chestnut	1-0	1.0	1.0-4	-	-	-	DNP	DNP	DNP	DNP				
Andre Sam	0-2	1.0	0.5-1	-	-	0.5-1	-	-	-	-				
Greg Brooks	0-1	0.5	0.5-1	-	DNP	DNP	DNP	DNP	DNP	DNP				
Laterrance Welch	0-1	0.5	-	-	-	-	0.5-1	-	DNP	DNP				

LSU'S 20-YARD PLAYS

Play Breakdown									
Pass Rush	49								
TOTAL	65								
By Ga									
vs. FSU vs. GSU	6								
vs. MSU	5								
vs. ARK vs. OM	9								
vs. MIZ	10								
vs. AUB	9								
vs. AWP	8								
By Qu	arter								
1st	19								
2nd 3rd	16								
4th	17								
Overtime	0								
Rushii	ng								
Jayden D	aniels8								
	ggs4 ams2								
	:kson1								
Trey Holly	[,] 1								
Passin	og.								
Javden D	aniels47								
	ussmeier2								
Receiv	vina .								
	pers23								
	mas11								
•	cy8								
	on2 aylor2								
	ord1								
	ery1 ams1								
	More Touchdowns								
	pers9 mas7								
	on1								
,	aniels1								
	cy1 /1								
	,								

20-Plus Vard Plays of 2023

YARDS	TYPE	I Plays of 2023 PLAYER	OPP.	QTR.
86	Pass	Brian Thomas from Jayden Daniels*	AWP	1
'5	Pass	Brian Thomas from Jayden Daniels*	FSU	4
57	Rush	Trey Holly*	AWP	4
57	Pass	Kyren Lacy from Jayden Daniels for a first down	AUB	3
55	Pass	Tre Bradford from Jayden Daniels for a first down	FSU	1
55	Rush	Jayden Daniels for a first down	OM	2
51	Pass	Malik Nabers from Garrett Nussmeier*	AWP	3
19	Pass	Brian Thomas from Jayden Daniels*	ARK	2
19	Pass	Brian Thomas from Jayden Daniels*	ARK	3
49	Pass	John Emery from Jayden Daniels for a first down	AUB	1
17	Pass	Chris Hilton from Jayden Daniels*	GSU	1
15	Pass	Malik Nabers from Jayden Daniels*	MSU	4
12	Pass	Chris Hilton from Jayden Daniels for a first down	OM	4
12	Pass	Brian Thomas from Jayden Daniels*	MIZ	3
ļ1	Rush	Josh Williams for a first down	ARK	2
10	Rush	Jayden Daniels for a first down	FSU	2
39	Pass	Malik Nabers from Jayden Daniels for a first down	OM	2
39	Pass	Malik Nabers from Jayden Daniels for a first down	MIZ	1
38	Pass	Kyren Lacy from Jayden Daniels for a first down	GSU	2
38	Pass	Josh Williams from Jayden Daniels for a first down	AWP	2
36	Pass	Malik Nabers from Jayden Daniels for a first down	ARK	4
35	Rush	Josh Williams for a first down	FSU	2
35 35	Pass	Malik Nabers from Jayden Daniels for a first down	MIZ	4
35 35	Rush	Jayden Daniels*	MIZ	4
35		Logan Diggs for a first down	AUB	1
35 34	Rush Pass	Brian Thomas from Jayden Daniels*	OM	4
34 34		·		2
	Rush	Logan Diggs for a first down	MIZ	
33	Pass	Kyren Lacy from Jayden Daniels for a first down	FSU	1
33	Pass	Malik Nabers from Jayden Daniels*	MSU	2
32	Pass	Malik Nabers from Jayden Daniels for a first down	MSU	1
31	Rush	Jayden Daniels for a first down	MIZ	4
30	Pass	Malik Nabers from Jayden Daniels for a first down	GSU	1
29	Pass	Malik Nabers from Garrett Nussmeier for a first down	GSU	3
29	Pass	Malik Nabers from Jayden Daniels*	OM	2
29	Pass	Malik Nabers from Jayden Daniels*	MIZ	4
29	Pass	Malik Nabers from Jayden Daniels*	AUB	1
28	Pass	Brian Thomas from Jayden Daniels for a first down	AWP	1
27	Rush	Jayden Daniels for a first down	MIZ	3
26	Pass	Brian Thomas from Jayden Daniels for a first down	GSU	1
26	Pass	Malik Nabers from Jayden Daniels*	MSU	1
26	Pass	Brian Thomas from Jayden Daniels for a first down	ARK	2
26	Rush	Jayden Daniels for a first down	AUB	1
26	Pass	Malik Nabers from Jayden Daniels*	AWP	2
25	Pass	Kyren Lacy from Jayden Daniels*	AUB	3
23	Pass	Brian Thomas from Jayden Daniels for a first down	GSU	2
23	Rush	Jayden Daniels for a first down	MSU	3
23	Pass	Malik Nabers from Jayden Daniels for a first down	OM	1
23	Rush	Jayden Daniels for a first down	AUB	4
23	Pass	Malik Nabers from Jayden Daniels for a first down	AWP	2
22	Pass	Malik Nabers from Jayden Daniels for a first down	ARK	1
22	Pass	Kyren Lacy from Jayden Daniels for a first down	OM	3
22	Pass	Mason Taylor from Jayden Daniels for a first down	OM	4
22	Pass	Kyren Lacy from Jayden Daniels for a first down	AUB	2
22	Pass	Malik Nabers from Jayden Daniels	AUB	4
21	Pass	Malik Nabers from Jayden Daniels for a first down	FSU	4
 !1	Pass	Kyren Lacy from Jayden Daniels for a first down	GSU	1
 !1	Rush	Logan Diggs for a first down	GSU	3
. 1 !1	Rush	Kaleb Jackson for a first down	GSU	3
21	Rush	Logan Diggs for a first down	ARK	4
21	Pass	Malik Nabers from Jayden Daniels for a first down	MIZ	3
21	Pass	Malik Nabers from Jayden Daniels for a first down	AWP	
20	Pass	Mason Taylor from Jayden Daniels for a first down	ARK	4
20				4
	Pass	Malik Nabers from Jayden Daniels*	ARK	
20 20	Pass Pass	Brian Thomas from Jayden Daniels*	OM	1
	Pace	Kyren Lacy from Jayden Daniels for a first down	MIZ	3

LSU TEAM	GAME	HIGHS
Rushes	48	vs. Grambling (Sept. 9, 2023)
Yards Rushing	302	vs. Grambling (Sept. 9, 2023)
Yards Per Rush	6.5	vs. Arkansas (Sept. 23, 2023)
TD Rushes	5	vs. Grambling (Sept. 9, 2023)
Pass attempts	38	at Ole Miss (Sept. 30, 2023)
Pass completions	31	at Mississippi State (Sept. 16, 2023)
Yards Passing	414	at Ole Miss (Sept. 30, 2023)
Yards Per Pass	13.6	vs. Army (Oct. 21, 2023)
TD Passes	5	vs. Grambling (Sept. 9, 2023)
Total Plays	82	vs. Grambling (Sept. 9, 2023)
Total Offense	637	at Ole Miss (Sept. 30, 2023)
Yards Per Play	9.5	vs. Army (Oct. 21, 2023)
Points	72	vs. Grambling (Sept. 9, 2023)
Sacks By	4	at Mississippi State (Sept. 16, 2023)
		vs. Arkansas (Sept. 23, 2023)
First Downs	34	vs. Grambling (Sept. 9, 2023)
		at Ole Miss (Sept. 30, 2023)
Penalties	12	vs. Auburn (Oct. 14, 2023)
Penalty Yards	100	vs. Auburn (Oct. 14, 2023)
Turnovers	2	vs. Florida State (Sept. 3, 2023)
Interceptions By	2	vs. Arkansas (Sept. 23, 2023)
Punts	3	vs. Florida State (Sept. 3, 2023)
		at Ole Miss (Sept. 30, 2023)
		at Missouri (Oct. 7, 2023)
Punting Avg	45.0	vs. Florida State (Sept. 3, 2023)
Long Punt	65	vs. Florida State (Sept. 3, 2023)
Punts inside 20	2	vs. Florida State (Sept. 3, 2023)
		at Missouri (Oct. 7, 2023)
Long Punt Return	22	vs. Grambling (Sept. 9, 2023)

20.19 1 4.11 1.10 14.11		vo. Ordinbining (OCPL: 0, EOE0)
LSU INDIVID	UAL	GAME HIGHS
Rushes	24	Logan Diggs at Missouri (Oct. 7, 2023)
Yards Rushing	134	Logan Diggs at Missouri (Oct. 7, 2023)
TD Rushes	2	Kaleb Jackson vs. Grambling (Sept. 9, 2023)
		Jayden Daniels at Mississippi State (Sept. 16, 2023)
		Logan Diggs at Ole Miss (Sept. 30, 2023)
Long Rush	67	Trey Holly vs. Army (Oct. 21, 2023)
Pass attempts	37	Jayden Daniels vs. Florida State (Sept. 3, 2023)
Pass completions	30	Jayden Daniels at Mississippi State (Sept. 16, 2023)
Yards Passing	414	Jayden Daniels at Ole Miss (Sept. 30, 2023)
TD Passes	5	Jayden Daniels vs. Grambling (Sept. 9, 2023)
Long Pass	86	Jayden Daniels vs. Army (Oct. 21, 2023)
Receptions	13	Malik Nabers at Mississippi State (Sept. 16, 2023)
Yards Receiving	239	Malik Nabers at Mississippi State (Sept. 16, 2023)
TD Receptions	3	Brian Thomas at Ole Miss (Sept. 30, 2023)
Long Reception	86	Brian Thomas vs. Army (Oct. 21, 2023)
Field Goals	2	Damian Ramos at Mississippi State (Sept. 16, 2023)
		Damian Ramos vs. Arkansas (Sept. 23, 2023)
		Damian Ramos at Missouri (Oct. 7, 2023)
Long Field Goal	48	Damian Ramos at Missouri (Oct. 7, 2023)
Punts	3	Jay Bramblett vs. Florida State (Sept. 3, 2023)
		Jay Bramblett at Ole Miss (Sept. 30, 2023)
		Jay Bramblett at Missouri (Oct. 7, 2023)
Punting Avg	45.0	Jay Bramblett vs. Florida State (Sept. 3, 2023)
Long Punt	65	Jay Bramblett vs. Florida State (Sept. 3, 2023)
Punts inside 20	2	Jay Bramblett vs. Florida State (Sept. 3, 2023)
		Jay Bramblett at Missouri (Oct. 7, 2023)
Long Punt Return	22	Gregory Clayton vs. Grambling (Sept. 9, 2023)
Long Kickoff Return	60	Kaleb Jackson vs. Auburn (Oct. 14, 2023)
Tackles	14	Andre Sam at Ole Miss (Sept. 30, 2023)
Sacks	1.0	Jordan Jefferson vs. Grambling (Sept. 9, 2023)
		Harold Perkins at Mississippi State (Sept. 16, 2023)
		Mekhi Wingo at Mississippi State (Sept. 16, 2023)
		Major Burns at Mississippi State (Sept. 16, 2023)
		Sai'vion Jones at Mississippi State (Sept. 16, 2023)
		Greg Penn vs. Arkansas (Sept. 23, 2023)
		Harold Perkins vs. Arkansas (Sept. 23, 2023) Da'Shawn Womack vs. Arkansas (Sept. 23, 2023)
		Maason Smith at Missouri (Oct. 7, 2023)
		Bradyn Swinson at Missouri (Oct. 7, 2023)
		Harold Perkins vs. Auburn (Oct. 14, 2023)
		Mekhi Wingo vs. Auburn (Oct. 14, 2023)
		Gren Penn vs. Army (Oct. 21, 2023)
Tackles For Loss	2	Harold Perkins at Mississippi State (Sept. 16, 2023)
TACKICO I OI LOGO	_	Sage Ryan at Ole Miss (Sept. 30, 2023)
Interceptions	1	Duce Chestnut vs. Florida State (Sept. 3, 2023)
		Greg Penn vs. Grambling (Sept. 9, 2023)
		Andre Sam vs. Arkansas (Sept. 23, 2023)
		Zy Alexander vs. Arkansas (Sept. 23, 2023)
		Harold Perkins at Missouri (Oct. 7, 2023)
		Major Burns at Missouri (Oct. 7, 2023)

OPPONENT	TEAM	I GAME HIGHS
Rushes	49	at Ole Miss (Sept. 30, 2023)
Yards Rushing	317	at Ole Miss (Sept. 30, 2023)
Yards Per Rush	6.5	at Ole Miss (Sept. 30, 2023)
TD Rushes	3	at Ole Miss (Sept. 30, 2023)
Pass attempts	47	at Missouri (Oct. 7, 2023)
Pass completions	30	at Missouri (Oct. 7, 2023)
Yards Passing	395	at Missouri (Oct. 7, 2023)
Yards Per Pass	11.2	vs. Florida State (Sept. 3, 2023)
TD Passes	4	vs. Florida State (Sept. 3, 2023)
		at Ole Miss (Sept. 30, 2023)
Total Plays	88	at Ole Miss (Sept. 30, 2023)
Total Offense	706	at Ole Miss (Sept. 30, 2023)
Yards Per Play	8.0	at Ole Miss (Sept. 30, 2023)
Points	55	at Ole Miss (Sept. 30, 2023)
Sacks By	4	vs. Florida State (Sept. 3, 2023)
First Downs	32	at Ole Miss (Sept. 30, 2023)
Penalties	13	vs. Grambling (Sept. 9, 2023)
Penalty Yards	121	at Ole Miss (Sept. 30, 2023)
Turnovers	4	vs. Army (Oct. 21, 2023)
Interceptions By	1	vs. Florida State (Sept. 3, 2023)
Punts	7	at Mississippi State (Sept. 16, 2023)
Punting Avg	53.0	vs. Arkansas (Sept. 23, 2023)
Long Punt	73	at Missouri (Oct. 7, 2023)
Punts inside 20	2	at Mississippi State (Sept. 16, 2023)
		vs. Army (Oct. 21, 2023)
Long Punt Return	3	at Ole Miss (Sept. 30, 2023)

OPPONENT	INDIV	IDUAL GAME HIGHS
Rushes	33	Quinshon Judkins at Ole Miss (Sept. 30, 2023)
Yards Rushing	177	Quinshon Judkins at Ole Miss (Sept. 30, 2023)
TD Rushes	3	Cody Schrader at Missouri (Oct. 7, 2023)
Long Rush	52	Jo'quavious Marks at Mississippi State (Sept. 16, 2023)
		Cody Schrader at Missouri (Oct. 7, 2023)
Pass attempts	47	Brady Cook at Missouri (Oct. 7, 2023)
Pass completions	30	Brady Cook at Missouri (Oct. 7, 2023)
Yards Passing	411	Brady Cook at Missouri (Oct. 7, 2023)
TD Passes	4	Jordan Travis vs. Florida State (Sept. 3, 2023)
		Jaxson Dart at Ole Miss (Sept. 30, 2023)
Long Pass	63	Jaxson Dart at Ole Miss (Sept. 30, 2023)
Receptions	11	Luther Burden at Missouri (Oct. 7, 2023)
Yards Receiving	153	Tre Harris at Ole Miss (Sept. 30, 2023)
TD Receptions	3	Keon Coleman vs. Florida State (Sept. 3, 2023)
Long Reception	63	Jordan Watkins at Ole Miss (Sept. 30, 2023)
Field Goals	3	Cam Little vs. Arkansas (Sept. 23, 2023)
Long Field Goal	50	Harrison Mevis at Missouri (Oct. 7, 2023)
Punts	6	Keelan Crimmins at Mississippi State (Sept. 16, 2023)
	6	Oscar Chapman vs. Auburn (Oct. 14, 2023)
Punting Avg	53.0	Max Fletcher vs. Arkansas (Sept. 23, 2023)
Long Punt	73	Luke Bauer at Missouri (Oct. 7, 2023)
Punts inside 20	2	Keelan Crimmins at Mississippi State (Sept. 16, 2023)
		Cooper Allan vs. Army (Oct. 21, 2023)
Long Punt Return	1	Jordan Watkins at Ole Miss (Sept. 30, 2023)
Long Kickoff Return	39	Lideatrick Griffin at Mississippi State (Sept. 16,
		2023
Tackles	14	Jett Johnson at Mississippi State (Sept. 16, 2023)
Sacks	2.0	Ashanti Cistrunk at Ole Miss (Sept. 30, 2023)
Tackles For Loss	2.0	Ashanti Cistrunk at Ole Miss (Sept. 30, 2023)
Interceptions	1	Renardo Green vs. Florida State (Sept. 3, 2023)
		Dwight McGlothern vs. Arkansas (Sept. 23, 2023)
		DJ James vs. Auburn (Oct. 14, 2023)

			FR		

Longest Drive	LSU	Opponents
No. of Plays	14 at Mississippi State (Sept. 16, 2023) results in a FG	14 at Ole Miss (Sept. 30, 2023) results in a TD
By No. of Yards	92 at Missouri (Oct. 7, 2023) results in a TD	88 at Ole Miss (Sept. 30, 2023) results in a TD
	92 vs. Army (Oct. 21, 2023) results in a TD	
By Time of Possession	8:20 vs. Army (Oct. 21, 2023)results in a TD	8:16 vs. Arkansas (Sept. 23, 2023) results in a FG
Shortest Drive	LSU	Opponents
By No. of Plays	1 vs. Florida State (Sept. 3, 2023) results in a TD	1 vs. Florida State (Sept. 3, 2023) results in INT
	1 at Missouri (Oct. 7, 2023) results in End of Game	1 vs. Arkansas (Sept. 23, 2023) results in INT
	1 vs. Auburn (Oct. 14, 2023) results in End of Half	1 vs. Army (Oct. 21, 2023)results in End of Game
By No. of Yards	-5 at Ole Miss (Sept. 30, 2023) results in Punt	-25 vs. Grambling (Sept. 9, 2023) results in a Safety
By Time of Possession	0:02 at Missouri (Oct. 7, 2023) results in End of Game	0:04 vs. Florida State (Sept. 3, 2023) results in INT
		0:04 vs. Arkansas (Sept. 23, 2023) results in INT

SCORING DRIVE BREAKDOWN							
	LSU		Oppone	ent			
Yardage	TD	FG	TD	FG			
No. Drive	-	-	-	-			
Neg. Yards	-	-	-	-			
0-9	-	-	-	-			
10-19	-	-	-	-			
20-29	2	2	-	-			
30-39	3	-	-	-			
40-49	3	1	-	2			
50-59	4	2	5	3			
60-69	7	4	1	1			
70-79	24	2	14	1			
80-89	3	-	6	1			
90-99	2	-	-	-			
TOTALS	48	11	26	8			

THREE AND OUTS								
THREE	LSU AND OUTS/DRIVES	Opponent THREE AND OUTS/DRIVES						
vs. Florida State	3/11	2/12						
vs. Grambling State	0/11	4/11						
at Mississippi St.	1/11	5/10						
vs. Arkansas	1/9	1/10						
at Ole Miss	1/13	2/12						
at Missouri	3/12	2/13						
vs. Auburn	0/11	4/11						
vs. Army	1/11	3/12						
at Alabama								
vs. Florida								
vs. Georgia State								
at Texas A&M								
TOTALS	10/90	23/91						

GAME OPEN	NG I	DRIVE	S			
	LSU			Орро		
	PTS	1STS	YDS	PTS	1STS	YDS
vs. Florida State	0	2	61	7	3	86
vs. Grambling State	7	4	77	7	4	83
at Mississippi State	3	4	77	0	1	12
vs. Arkansas	0	0	6	0	0	8
at Ole Miss	0	1	15	7	5	75
at Missouri	0	0	5	8	4	87
vs. Auburn	7	2	75	0	0	-10
vs. Army	7	4	75	0	0	7
at Alabama						
vs. Florida						
vs. Georgia State						
vs. Texas A&M						
TOTALS	24	17	391	29	17	348

SECOND-HALF OPENING DRIVES								
	LSU			Oppo	nent			
	PTS	1STS	YDS	PTS	1STS	YDS		
vs. Florida State	0	2	36	3	3	60		
vs. Grambling State	7	2	54	0	1	16		
at Mississippi State	3	3	53	0	2	38		
vs. Arkansas	7	3	75	3	5	53		
at Ole Miss	7	4	85	3	3	45		
at Missouri	3	3	61	0	3	48		
vs. Auburn	7	2	39	3	2	55		
vs. Army	7	3	72	0	2	47		
at Alabama								
vs. Florida								
vs. Georgia State								
vs. Texas A&M								
TOTALS	41	22	475	12	21	362		

LSU	DRIVE C	HARTS			
FSU					
QTR	TIME	START	PL-YDS	TOP	RESULT
1	15:00	LSU 25	8-61	3:06	Downs
1	7:53	LSU 25	9-75	4:05	TD
1	2:21	LSU 15	7-70	3:10	Downs
2	10:38	LSU 26	3-8	1:03	Punt
2	7:49	LSU 49	5-51	1:47	TD
2	0:57	LSU 14	10-67	0:57	FG
3	9:14	LSU 17	6-36	2:47	Punt
3	2:40	LSU 23	6-25	2:50	Int
4	10:18	LSU 25	3-(-4)	2:17	Punt
4	06:56	LSU 15	7-40	2:09	Downs
4	1:26	LSU 25	1-75	0:11	TD
GSU		07477	DI VD0		DE0111 T
QTR	TIME	START	PL-YDS	TOP	RESULT
1	14:56	LSU 23	8-77	2:40	TD
1	9:09	LSU 23	3-76	0:45	TD
1	2:11	LSU 31	7-69	2:54	TD
2	11:39	LSU 20	9-80	4:17	TD
2	5:51	LSU 30	9-70	3:51	TD
2	1:16	LSU 15	10-85	1:15	TD
3	12:29	LSU 46	6-54	2:59	TD
3	8:08	GSU 29	7-29	3:21	TD
3	2:24	LSU 42	10-58	3:54	TD
4	12:38	GSU 20	5-20	1:59	TD
4	9:08	LSU 41	8-38	4:49	Downs
MSU					
QTR	TIME	START	PL-YDS	TOP	RESULT
1	13:48	LSU 17	14-77	7:12	FG
1	5:28	LSU 30	4-70	1:50	TD
1	2:26	LSU 37	8-63	3:15	TD
2	12:54	LSU 20	8-13	5:27	Punt
2	6:09	LSU 34	6-66	2:45	TD
2	0:50	LSU 25	2-16	0:50	End
3	15:00	LSU 25	11-53	4:19	FG
3	5:58	LSU 37	5-63	2:31	TD
3	2:19	LSU 25	12-75	5:08	TD
4	9:41	LSU 15	3-6	0:56	Punt
4	4:26	LSU 25	5-14	4:26	End
ARK	-				
QTR	TIME	START	PL-YDS	TOP	RESULT
1	13:40	LSU 14	3-6	0:51	Punt
1	5:56	LSU 25	6-39	2:50	Int
1	2:59	LSU 31	9-29	4:35	Punt
2	6:33	LSU 25	8-68	2:31	FG
2	0:48	LSU 25	3-75	0:18	TD
3	15:00	LSU 25	3-75	1:00	TD
3	5:44	LSU 25	9-75	4:04	TD
4	14:11	LSU 25	10-75	4:28	TD
4	5:56	LSU 25	9-72	5:21	FG
	5.56	LSU 25	9-12	5.21	г
OM QTR	TIME	CTADT	PL-YDS	TOD	DECINT
Q IK 1	TIME 10:25	START LSU 25	4-15	TOP 1:25	RESULT
					Punt
1	7:43	LSU 41	8-30	2:59	Fumble
1	4:00	LSU 25	6-75	2:35	TD
1	0:07	LSU 22	6-78	2:21	TD
2	8:10	LSU 25	7-75	3:40	TD
2	1:42	LSU 25	5-75	0:44	TD
2	0:35	LSU 37	6-25	0:35	Miss FG
3	14:55	LSU 15	8-85	3:25	TD
3	8:20	LSU 25	9-75	4:39	TD
4	14:13	LSU 25	3-(-5)	1:42	Punt
4	10:27	LSU 45	4-55	1:53	TD
4	5:06	LSU 25	4-30	2:30	Punt
4	0:39	LSU 25	6-49	0:39	End

OPP	ONENT D	PRIVE CH	ARTS		
FSU					
QTR	TIME	START	PL-YDS	TOP	RESULT
1	11:54	FSU 14	9-86	4:01	TD
1	3:48	FSU 25	3-9	1:27	Punt
2	14:11	FSU 15	6-17	3:29	Punt
2	10:42	LSU 22	1-0	0:04	Int
2	9:35	FSU 01	3-6	1:46	Punt
3	6:02 15:00	FSU 25	9-60	5:01 5:41	TD FG
3	6:27	FSU 13	7-87	3:45	TD
4	14:50	FSU 43	8-57	4:32	TD
4	8:01	FSU 43	3-57	1:01	TD
4	4:47	FSU 46	6-54	3:21	TD
4	1:14	LSU 42	2-(-4)	1:14	End
GSU	1.14	L30 42	Z-(- 4)	1.17	LIIG
QTR	TIME	START	PL-YDS	TOP	RESULT
1	12:21	GSU 17	7-83	2:56	TD
1	8:20	GSU 14	12-80	5:59	FG
2	14:17	GSU 25	9-69	2:38	Missed FG
2	7:17	GSU 23	3-4	1:26	Punt
2	2:00	GSU 25	5-13	0:44	Punt
3	15:00	GSU 25	5-16	2:31	Int
3	9:26	GSU 09	3-(-4)	1:18	Punt
3	4:37	GSU 19	3-(-1)	2:13	Punt
4	13:23	GSU 21	3-(-1)	0:45	Fumble
4	10:39	GSU 25	4-(-25)	1:24	Safety
4	4:19	GSU 21	8-51	4:19	End
MSU					
QTR	TIME	START	PL-YDS	TOP	RESULT
1	15:00	MSU 25	4-12	1:12	Punt
1	6:28	MSU 41	3-(-7)	1:00	Punt
1	3:38	MSU 25	3-0	1:12	Punt
2	14:11	MSU 25	3-7	1:17	Punt
2	7:27	MSU 27	3-(-5)	1:18	Punt
2	3:17	MSU 28	6-72	2:27	TD
3	10:41	MSU 25	9-38	4:43	Downs
3	3:19	MSU 37	3-1	1:00	Punt
4	12:11	MSU 25	6-20	2:30	Punt
4	8:45	MSU 42	10-58	4:19	TD
ARK					
QTR	TIME	START	PL-YDS	TOP	RESULT
1	15:00	ARK 25	3-8	1:20	Punt
1	12:49	ARK 44	12-51	6:53	FG
1	3:06	ARK 45	1-0	0:07	Int
2	13:24	ARK 20	12-75	6:51	FG
2	4:02	ARK 25	8-75	3:14	TD
2	0:23	ARK 31	3-6	0:23	End
3	14:00	ARK 25	15-53	8:16	FG
3	1:40	ARK 25	6-75	2:29	TD
4	9:43	ARK 25	10-75	4:37	TD
4	0:04	ARK 24	1-0	0:04	Int
ОМ		07457	DI VD0		DE0111 T
QTR	TIME	START	PL-YDS	TOP	RESULT
1	15:00	OM 25	14-75	4:35	TD
1	9:00	OM 12	3-5	1:17	Punt
1	4:44	OM 25	3-71	0:44	TD
	1:25	OM 25	4-75	1:13	TD
2	12:41	OM 25	10-78	4:31	TD
2	4:30	OM 25	7-65	2:48	FG
2	0:58	OM 25	3-(-3)	0:23	Punt
3	11:30	OM 25	9-45	3:10	FG
	3:41	OM 25	13-75	4:28	TD
4	12:31	OM 34	6-21	2:04	Downs
4	8:24	OM 35	10-65	3:18	TD
4	2:36	OM 12	8-88	1:57	TD

LSU	DRIVE C	HARTS			
MIZ					
QTR	TIME	START	PL-YDS	TOP	RESULT
1	15:00	LSU 25	3-5	1:25	Punt
1	9:50	LSU 25	11-75	6:17	TD
1	0:53	LSU 20	3-7	1:34	Punt
2	10:47	LSU 25	11-44	5:04	FG
2	5:08	MIZ 45	6-45	3:09	TD
3	11:27	LSU 27	8-61	3:15	FG
3	6:26	MIZ 45	2-45	0:46	TD
3	2:22	LSU 25	9-64	4:06	Miss FG
4	11:23	LSU 08	7-92	3:29	TD
4	5:40	LSU 25	5-75	2:42	TD
4	1:06	MIZ 48	3-(-1)	0:21	Punt
4	0:02	LSU 37	1-(-1)	0:02	End
AUB					
QTR	TIME	START	PL-YDS	TOP	RESULT
1	15:00	LSU 25	4-75	1:39	TD
1	12:06	LSU 22	11-66	5:27	FG
1	5:20	LSU 35	6-65	3:05	TD
2	14:22	LSU 25	9-57	4:01	FG
2	8:23	LSU 20	5-16	2:01	Punt
2	4:16	LSU 50	4-16	1:26	Int
2	0:09	LSU 06	1-(-1)	0:09	End
3	11:25	AUB 39	6-39	3:25	TD
3	5:57	LSU 33	4-67	2:04	TD
4	14:56	LSU 25	11-75	6:05	TD
4	7:09	AUB 48	7-48	4:41	TD
AWP					
QTR	TIME	START	PL-YDS	TOP	RESULT
1	15:00	LSU 25	8-75	2:55	TD
1	9:43	LSU 10	3-5	0:42	Punt
1	6:18	LSU 08	2-92	0:52	TD
1	0:35	AWP 33	3-33	1:13	TD
2	11:28	AWP 37	5-37	2:20	TD
2	5:01	AWP 41	7-24	2:42	FG
2	1:24	LSU 28	3-72	0:27	TD
3	10:29	LSU 28	4-72	1:22	TD
3	7:13	AWP 35	11-20	5:25	FG
4	13:00	LSU 40	13-60	8:20	TD
4	2:33	LSU 30	3-70	1:53	TD

OPP	ONENT D	RIVE CH	ARTS		
MIZ QTR	TIME	START	PL-YDS	ТОР	RESULT
1	13:35	MIZ 13	9-87	3:45	TD
1	3:33	MIZ 25	6-75	2:30	TD
2	14:19	MIZ 43	6-57	3:32	TD
2	5:43	MIZ 25	3-5	0:35	Int
2	1:59	MIZ 25	9-42	1:59	FG
3	15:00	MIZ 25	9-48	3:33	Miss FG
3	8:12	MIZ 25	3-3	1:26	Punt
3	6:00	MIZ 25	6-75	3:38	TD
4	13:16	MIZ 20	3-(-1)	1:53	Punt
4	7:54	MIZ 30	5-70	2:14	TD
4	2:58	MIZ 25	5-23	1:52	Downs
4	0:45	MIZ 05	2-0	0:11	Int
4	0:28	MIZ 32	5-31	0:26	Miss FG
AUB					
QTR	TIME	START	PL-YDS	TOP	RESULT
1	13:21	AUB 25	3-(-10)	1:15	Punt
1	6:33	AUB 22	3-2	1:13	Punt
1	2:15	AUB 25	8-75	2:53	TD
2	10:21	AUB 25	5-17	1:58	Punt
2	6:22	AUB 20	3-(-7)	2:06	Punt
2	2:50	AUB 19	8-28	2:41	Punt
3	15:00	AUB 25	8-55	3:25	FG
3	8:00	AUB 25	3-5	2:03	Punt
3	3:47	AUB 16	10-84	3:51	TD
4	8:39	AUB 25	4-23	1:30	Downs
4	2:20	AUB 23	7-44	2:20	End
AWP					
QTR	TIME	START	PL-YDS	TOP	RESULT
1	12:05	AWP 25	3-7	2:22	Punt
1	9:01	AWP 44	5-6	2:43	Punt
1	5:26	AWP 25	8-30	4:51	Int
2	14:22	AWP 25	5-12	2:54	Fumble
2	9:08	AWP 25	7-16	4:07	Downs
2	2:19	AWP 25	3-(-1)	0:55	Punt
2	0:57	AWP 35	3-20	0:57	Int
3	15:00	AWP 25	8-47	4:31	Downs
3	9:07	AWP 25	4-11	1:54	Int
3	1:48	AWP 25	8-35	3:48	Downs
4	4:40	AWP 25	3-5	2:07	Punt
4	0:40	AWP 25	1-5	0:40	End
	0.10	71111 23	. 0	0.10	

	Forced	by LSU				Forced By Opponent				
Opponent	Fum	Int	Tot	Pts Off	Margin	Fum	Int	Tot	Pts Off	
vs. Florida State	0	1	1	0	-1	1	1	2	7	
vs. Grambling State	0	1	1	14	1	1	0	1	0	
at Mississippi St.	0	0	0	0	0	0	0	0	0	
vs. Arkansas	0	2	2	0	1	0	1	1	0	
at Ole Miss	0	0	0	0	-1	1	0	1	7	
at Missouri	0	2	2	14	2	0	0	0	0	
vs. Auburn	0	0	0	0	-1	0	1	1	0	
vs. Army	1	2	3	17	3	0	0	0	0	
at Alabama										
vs. Florida										
vs. Georgia State										
vs. Texas A&M										
TOTALS	1	8	9	45	4	3	3	6	1	

LSU BIG PLAYS

	Rushir	ng			Passing				Special Te	eams
Opponent	10-19	20-29	30-39	40+	20-29	30-39	40-49	50+	Block	Ret. TD
vs. Florida State	2	-	1	1	1	1	-	2	-	-
vs. Grambling State	12	1	-	-	4	2	1	-	-	-
at Mississippi St.	3	1	-	-	1	2	1	-	-	-
vs. Arkansas	4	1	-	1	4	1	2	-	-	-
at Ole Miss	7	-	-	1	6	2	1	-	-	-
at Missouri	5	1	3	-	3	2	1	-	-	-
vs. Auburn	4	2	1	-	4	-	1	1	-	-
vs. Army	4	-	-	1	4	1	-	2	-	-
at Alabama	-	-	-	-	-	-	-	-	-	-
vs. Florida	-	-	-	-	-	-	-	-	-	-
vs. Georgia State	-	-	-	-	-	-	-	-	-	-
vs. Texas A&M	-	-	-	-	-	-	-	-	-	-
TOTALS	41	6	5	4	27	11	7	5	0	0

	Rushin	ıg			Passing				Special Te	Special Teams		
Opponent	10-19	20-29	30-39	40+	20-29	30-39	40-49	50+	Block	Ret. TD		
vs. Florida State	6	-	-	-	2	-	4	-	-	-		
vs. Grambling State	5	2	1	-	1	1	-	-	-	-		
at Mississippi St.	1	-	-	1	2	-	-	-	-	-		
vs. Arkansas	4	1	-	-	2	1	-	1	-	-		
at Ole Miss	9	1	1	1	2	1	-	2	-	-		
at Missouri	4	1	-	1	4	2	1	-	-	-		
vs. Auburn	6	-	-	-	-	2	-	-	-	-		
vs. Army	2	-	-	-	-	-	-	-	-	-		
at Alabama	-	-	-	-	-	-	-	-	-	-		
vs. Florida	-	-	-	-	-	-	-	-	-	-		
vs. Georgia State	-	-	-	-	-	-	-	-	-	-		
vs. Texas A&M	-	-	-	-	-	-	-	-	-	-		
TOTALS	37	5	2	3	13	7	5	3	0	0		

THE LAST TIME...

Games against Ranked Teams

Beat a top 25 team

#21 Missouri, 49-39, in Columbia (10/07/23)

Beat a top 10 team

#6 Alabama, 32-31, in Baton Rouge (11/05/22)

Beat a top 5 team

#3 Clemson, 42-25, in CFP National Championship (01/13/20)

Beat an FBS No. 1 team (AP or Coaches Poll)

#1 Ohio State, 38-24 (01/07/08 - BCS Championship Game)

Beat an FBS No. 1 team (AP or Coaches Poll) at home

#1 Florida, 28-21 (10/11/97)

Beat a ranked opponent at home

#6 Alabama, 32-31, in Baton Rouge (11/05/22)

Beat a ranked opponent on the road

#21 Missouri, 49-39, in Columbia (10/07/23) Beat a ranked opponent at a neutral site

#3 Clemson, 42-25, in CFP National Championship (01/13/20)

Beat back-to-back ranked opponents

#7 Ole Miss, 45-20, in Baton Rouge (10/22/22) & #6 Alabama, 32-31, in Baton Rouge (11/05/22)

Beat a ranked team in three straight games

12/07/19 - 01/13/20 #4 Georgia (SEC CG), #4 Oklahoma (Chick-fil-A Peach Bowl), #3 Clemson (CFP National Championship)

Beat a ranked team in four straight games

11/23/01 - 01/01/02 vs. #22 Arkansas, #24 Auburn, #2 Tennessee (SEC CG), #7 Illinois (Sugar Bowl)

Lost to a ranked opponent at home #22 Auburn, 24-19 (10/02/21)

Lost to a ranked opponent on the road

at #20 Ole Miss, 55-49 (09/30/23)

Lost to a ranked opponent at a neutral site #8 Florida State, 45-24 (09/03/23)

Lost to an unranked opponent at home

vs. Arkansas, 16-13 (11/13/21)

Lost to an unranked opponent on the road

at Texas A&M, 38-23 (11/26/22)

Special Situations

Won on the last play of the game

#6 Alabama, 32-31, in Baton Rouge (11/06/22); 3 yard pass to Mason Taylor by Jayden Daniels as time expired

Lost on the last play of the game

vs. Arkansas (16-13, 11/13/21); In overtime on a field goal

Came back and won from 10 or more down in 4th quarter

vs. #14 Wisconsin, 28-24 (08/30/14); down 24-13 entering 4th quarter

Lost when leading by 10 or more in 4th quarter

#14 Clemson, 25-24 in Chick-fil-A Bowl (12/31/12); led 24-13 entering fourth

Lost when leading by 20 points or more Tennessee, 30-27 OT (09/26/05); led 21-0 at halftime

Scored on the first play from scrimmage

Travin Dural (94-yard pass from QB Anthony Jennings) vs. Sam Houston State (09/06/14)

A QB caught a pass on a designed play

Jayden Daniels (5-yards from WR Malik Nabers) vs Purdue (01/02/23)

A RB threw a TD pass on a designated play

Clyde Edwards-Helaire (11 yards to Tory Carter) at Texas A&M in fifth overtime (11/24/18)

Had two RB rush for at least 100 yards each

Derrius Guice (127 yards) and Darrel Williams (106 yards) vs. Texas A&M

A player gained 100 yards receiving and 100 yards rushing

Darrel Williams (103 yards rushing, 105 yards receiving) vs. Ole Miss (10/21/17)

Had a player be responsible for six touchdowns

Joe Burrow (6) vs. #3 Clemson in CFP National Championship (01/13/20)

Returns/Special Teams/Defense

Returned a KO for a TD

Trey Palmer, 93 yards vs. South Carolina (10/24/20)

Returned a Punt for a TD

Trey Palmer, 54 yards vs. Northwestern State (09/14/19)

Returned an INT for a TD

Major Burns, 17 yards at Missouri (10/07/23)

Returned 2 INTs for TDs

Ronald Martin (45 yards) & Lavar Edwards (23 yards) vs. Idaho (09/15/12)

Returned 3 INTs for TDs

3 vs. Arkansas State (C. Raymond, D. Walkup, C. Buckels) (10/12/91)

Recovered a fumble in endzone for a TD

William Clapp at Ole Miss (11/21/15)

Returned a fumble for a TD

Jay Ward, 23-yard fumble recovery and return vs. Auburn (10/01/22) Scored two defensive TDs in a game

2 vs. UL-Monroe (R. Brooks, INT; L. Edwards, FUM) (11/13/10) Faked a field goal for a touchdown

Trent Domingue (kicker), 16-yard run (10/17/15 vs. Florida)

Faked a punt for a first down

Avery Atkins, 26-yd pass to Jack Mashburn in 1st quarter (11/6/21)

Faked a field goal for a first down

Josh Jasper, 5-yard run in 4th quarter (10/09/10 at Florida)

A player kicked the PAT after scoring the TD

Trent Domingue vs. Florida (10/17/15)

Blocked a FĞ

Jay Ward, 52-yard Anders Carlson attempt in third quarter against Auburn (10/2/21)

Returned a blocked FG for a TD

Patrick Peterson, 53 yards on the block of Ole Miss' 47-yard FG attempt (11/21/09)

Blocked a PAT (kick)

Neil Farrell Jr., kick attempt by Jace Christmann (10/16/21 vs. No. 20 Florida)

Returned a PAT for a Defensive Extra Point

Mark Roman, kick attempt by Seth Hanson (10/17/98 vs. Kentucky)

Blocked a punt

Micah Baskerville at Vanderbilt (09/21/19)

Blocked a punt for a safety

Micha Baskerville, on an Robens Beuplan punt (09/10/22 vs. Southern)

Returned a blocked punt for TD

Micah Baskerville, 23 yards, off Micah Baskerville's block at Vanderbilt (09/21/19)

Recovered an onside kick

vs. Auburn (10/26/19); recovered by Derrick Dillon with 2:32 left in Fourth quarter

Recovered an onside kick to start the game

vs. Auburn (12/01/01)

Recorded a Safety (Team)

vs. Grambling State (09/09/23); snap sailed over punters head and went out the back of the endzone

Recorded a Safety (Individual tackle)

Neil Farrell Jr. vs. Texas A&M (11/30/19

Recorded six interceptions (Team)

6 at Mississippi State (08/30/07)

Had a player record two interceptions

2 by Andre Sam vs. Army (10/24/23)

Had a player record three interceptions 3 by Craig Steltz at Mississippi State (08/30/07)

Had a player record 15 tackles

20 by Damone Clark at Ole Miss (10/23/21)

Had six sacks as a team

8 vs. Louisville (12/31/16-Buffalo Wild Wings Citrus Bowl)

Opponent Returns/Special Teams

Returned a KO for a TD

Jerrion Ealy of Ole Miss, 100 yards in 2nd Quarter (12/19/20 in Baton Rouge)

Returned a Punt for a TD

Antonio Callaway of Florida, 72 yards in 3rd Quarter (10/17/15 in Baton Rouge)

Returned an INT for a TD

Devonni Reed of Central Michigan, 20 yards in 3rd Quarter (09/18/21 in Baton Rouge)

Returned 3 INTs for TDs

Ken Alvis, Fred Smith, and Brian Robinson of Auburn on Jamie Howard (09/17/94 at Auburn)

Recovered a fumble in endzone for a TD

Chris Shelling of Auburn recovered fumble by Jermaine Sharp in 2nd Quarter (09/17/94 at Auburn)

Returned a fumble for a TD

Christian Tutt of Auburn, 20 yards on TJ Finley fumble in 2nd Quarter (10/13/20 at Auburn)

Blocked a FG

Nazir Stackhouse of Georgia on kick by Damian Ramos in 1st Quarter (12/02/22 in Atlanta)

Blocked a punt

Jordan Pouncey of Florida on a punt by Avery Atkins in 1st guarter (10/16/21) in Baton Rouge)

Blocked two punts

Justin Hamilton and Jason Lallis of Virginia Tech on punts by Donnie Jones (09/01/02 at Virginia Tech)

Blocked a punt for a safety

Justin Hamilton of Virginia Tech on punt by Donnie Jones (09/01/02 at Virginia Tech)

Recorded a Safety (Team)

Parris Bennett of Syracuse on rush by Darrel Williams in 3rd Quarter (09/23/17 in Baton Rouge)

Blocked a PAT (kick)

Johnathon Calvin of Mississippi State on PAT attempt by Colby Delahousse in 2nd Quarter (09/17/16 in Baton Rouge) Returned a PAT for a Defensive Extra Point

Eric Kelly of Kentucky off a bad snap in the 2nd Quarter (10/17/98 in Baton Rouge)

Faked a field goal for a TD Damon Duval of Auburn 1 yard run in 1st Quarter (09/18/99 in Baton Rouge)

Recovered an onside kick

THE LAST TIME...

Scoring

Scored 30 or more points

All Games: 62 vs Army (10/21/23) SEC Games: 48 vs Auburn (10/14/23)

Scored 40 or more points

All Games: 62 vs Army (10/21/23) SEC Games: 48 vs Auburn (10/14/23)

Scored 50 or more points

All Games: 62 vs Army (10/21/23) SEC Games: 59 vs. Ole Miss (09/30/23)

Scored 60 or more points

All Games: 62 vs Army (10/21/23) SEC Games: 72 at Texas A&M, 7 OTs (11/24/18)

Scored 70 or more points

All Games: 72 vs Grambling State (09/09/23) SEC Games: 72 at Texas A&M, 7 OTs (11/24/18)

Total Offense

Had more than 400 total yards

All Games: 570 vs Army (10/21/23) SEC Games: 563 vs Auburn (10/14/23)

Had more than 450 total yards

All Games: 570 vs Army (10/21/23) SEC Games: 563 vs Auburn (10/14/23)

Had more than 500 total yards All Games: 570 vs Army (10/21/23) SEC Games: 563 vs Auburn (10/14/23)

Had more than 550 total yards

All Games: 570 vs Army (10/21/23) SEC Games: 563 vs Auburn (10/14/23)

Had more than 600 total yards

All Games: 622 vs. Grambling State (09/09/23) SEC Games: 637 at Ole Miss (09/30/23)

Had More than 625 total yards

All Games: 633 vs. New Mexico (09/24/22) SEC Games: 637 at Ole Miss (09/30/23)

Had more than 650 total yards

All Games: 692 vs. Oklahoma (12/28/19) SEC Games: 637 at Ole Miss (09/30/23)

Had more than 700 total yards

All Games: 714 at Ole Miss (11/16/19) SEC Games: 714 at Ole Miss (11/16/19)

Rushing Offense

Rushed for 150 or more yards

All Games: 201 vs Army (10/21/23) SEC Games: 238 vs Auburn (10/14/23)

Rushed for 200 or more yards

All Games: 201 vs Army (10/21/23) SEC Games: 238 vs Auburn (10/14/23)

Rushed for 250 or more yards

All Games: 302 vs. Grambling State (09/09/23)

SEC Games: 274 at Missouri (10/07/23)

Rushed for 300 or more yards

All Games: 302 vs. Grambling State (09/09/23) SEC Games: 321 vs. Florida (10/16/21)

Rushed for 350 or more yards

All Games: 393 vs Ole Miss (10/21/17) SEC Games: 393 vs Ole Miss (10/21/17)

Rushed for 400 or more yards

All Games: 418 vs. Missouri (10/01/16) SEC Games: 418 vs. Missouri (10/01/16)

Rushed for 425 or more yards

All Games: 433 vs. Houston (09/07/96) SEC Games: 426 vs. Ole Miss (10/30/76)

Rushed for 500 or more yards

All Games: 503 vs. Oregon (10/22/77)

SEC Games: Never

Passing Offense

Passed for 250 or more yards
All Games: 369 vs Army (10/21/23)

SEC Games: 325 vs Auburn (10/14/23)

Passed for 300 or more yardsAll Games: 369 vs Army (10/21/23)
SEC Games: 325 vs Auburn (10/14/23)

SEC Games: 325 vs Auburn (10/1 Passed for 350 or more yards

All Games: 369 vs Army (10/21/23) SEC Games: 414 at Ole Miss (09/30/23)

Passed for 400 or more yards

All Games: 414 vs. New Mexico (09/24/22)

SEC Games: 414 at Ole Miss (09/30/23)

Passed for 450 or more yards

All Games: 463 vs. Clemson (01/13/20) SEC Games: 502 vs. Georgia (12/03/22)

Passed for 500 or more yards

All Games: 532 vs. Oklahoma, (12/28/19) SEC Games: 502 vs. Georgia (12/03/22)

Scoring Defense

Allowed 0 points

All Games: 0 vs Army (10/21/23)

SEC Games: 0 at Mississippi State (08/30/07)

Allowed 3 or fewer points....

All Games: 0 vs Army (10/21/23) SEC Games: 3 vs. Mississippi State (10/20/18)

Allowed 7 or fewer points....

All Games: 0 vs Army (10/21/23)

SEC Games: 7 at Vanderbilt (10/03/20)

Allowed 10 or fewer points..

All Games: 0 vs Army (10/21/23) SEC Games: 7 at Vanderbilt (10/03/20)

Allowed 14 or fewer points

All Games: 0 vs Army (10/21/23)

SEC Games: 14 at Mississippi State (09/16/23)

Total Defense

Allowed fewer than 75 total yards

All Games: 70 vs. Louisiana-Lafayette (10/05/02)

SEC Games: 69 at Kentucky (10/15/66) Allowed fewer than 100 total yards

All Games: 88 vs. New Mexico (09/24/22)

SEC Games: 90 vs. Auburn (10/13/73)

Allowed fewer than 125 total yards

All Games: 88 vs. New Mexico (09/24/22)

SEC Games: 114 vs. Kentucky (10/19/85)

Allowed fewer than 150 total yards

All Games: 88 vs. New Mexico (09/24/22)

SEC Games: 135 vs. Vanderbilt (09/11/10)

Allowed fewer than 175 total yards

All Games: 88 vs. New Mexico (09/24/22)

SEC Games: 169 vs. Texas A&M, (11/30/19)

Allowed fewer than 200 total yards

All Games: 193 vs Army (10/21/23) SEC Games: 169 vs. Texas A&M, (11/30/19)

Allowed fewer than 225 total yards

All Games: 193 vs Army (10/21/23)

SEC Games: 201 at Mississippi State (09/16/23)

Allowed fewer than 250 total yards

All Games: 193 vs Army (10/21/23)

SEC Games: 201 at Mississippi State (09/16/23)

Allowed fewer than 275 total yards

All Games: 193 vs Army (10/21/23)

SEC Games: 201 at Mississippi State (09/16/23)

Allowed fewer than 300 total yards

All Games: 193 vs Army (10/21/23) SEC Games: 293 vs Auburn (10/14/23) **Rushing Defense**

Allowed fewer than 0 yards

All Games: -5 vs. BYU (09/02/17)

SEC Games: 0 at South Carolina (10/18/03)

Allowed fewer than 10 yards All Games: 6 at Alabama (11/6/21)

SEC Games: 6 at Alabama (11/6/21) **Allowed fewer than 20 yards**

All Games: 6 at Alabama (11/6/21) SEC Games: 6 at Alabama (11/6/21)

Allowed fewer than 30 yards

All Games: 6 at Alabama (11/6/21) SEC Games: 6 at Alabama (11/6/21)

Allowed fewer than 40 yards

All Games: 37 vs. New Mexico (09/24/22) SEC Games: 6 at Alabama (11/6/21)

Allowed fewer than 50 yards

All Games: 48 vs. UAB (11/19/22) SEC Games: 6 at Alabama (11/6/21)

Allowed fewer than 60 yards

All Games: 48 vs. UAB (11/19/22) SEC Games: 54 vs. Texas A&M (11/27/21)

Allowed fewer than 70 yards

All Games: 48 vs. UAB (11/19/22) SEC Games: 54 vs. Texas A&M (11/27/21)

Allowed fewer than 80 yards

All Games: 48 vs. UAB (11/19/22)

SEC Games: 75 vs. Mississippi State (09/17/22)

Allowed fewer than 90 yards

All Games: 48 vs. UAB (11/19/22)

SEC Games: 75 vs. Mississippi State (09/17/22)

Allowed fewer than 100 yards

All Games: 94 vs. Purdue (01/02/23)

SEC Games: 94 a5 Mississippi State (09/16/23)

Passing Defense

Allowed 0 passing yards

All Games: 0 vs. Alabama (11/06/71)

SEC Games: 0 vs. Alabama (11/06/71)

Allowed 25 or fewer passing yards

All Games: 24 vs. Georgia Southern (08/31/19)

SEC Games: 23 vs. Arkansas (11/27/93)

Allowed 50 or fewer passing yards

All Games: 42 vs Army (10/21/23)

SEC Games: 47 at Ole Miss (11/19/11)

Allowed 75 or fewer passing yards

All Games: 42 vs Army (10/21/23) SEC Games: 59 vs. Mississippi State (10/20/18)

Allowed 100 or fewer passing yards

All Games: 42 vs Army (10/21/23)

SEC Games: 97 vs. Texas A&M, (11/30/19)

Allowed 125 or fewer passing yards All Games: 42 vs Army (10/21/23)

SEC Games: 107 at Mississippi State (09/16/23)

Allowed 150 or fewer passing yards All Games: 42 vs Army (10/21/23)

SEC Games: 107 at Mississippi State (09/16/23)

Allowed 175 or fewer passing yards All Games: 42 vs Army (10/21/23)

SEC Games: 154 vs Auburn (10/14/23)

Allowed 200 or fewer passing yards All Games: 42 vs Army (10/21/23) SEC Games: 154 vs Auburn (10/14/23)

THE LAST TIME...

Individual Rushing

Had a player rush for 100 or more yards

All Games: 115 by Logan Diggs vs. Grambling State (09/09/23) SEC Games: 134 by Logan Diggs, 130 by Jayden Daniels at Missouri (10/07/23)

Had a player rush for 150 or more yards

All Games: 287 by Tyrion Davis-Price vs. Florida (10/16/21) SEC Games: 287 by Tyrion Davis-Price vs. Florida (10/16/21)

Had a player rush for 200 or more yards

All Games: 287 by Tyrion Davis-Price vs. Florida (10/16/21) SEC Games: 287 by Tyrion Davis-Price vs. Florida (10/16/21)

Had a player rush for 225 or more yards

All Games: 287 by Tyrion Davis-Price vs. Florida (10/16/21) SEC Games: 287 by Tyrion Davis-Price vs. Florida (10/16/21)

Had a player rush for 2 or more TDs

All Games: 2 by Kaleb Jackson vs. Grambling State (09/09/23) SEC Games: 2 by Logan Diggs at Ole Miss (09/30/23)

Had a player rush for 3 or more TDs

All Games: 3 by Noah Cain vs. UAB (11/19/22)

SEC Games: 3 by John Emery Jr. vs. Texas A&M (11/26/22)

Had a player rush for 4 or more TDs

All Games: 4 by Derrius Guice at Texas A&M (11/24/16) SEC Games: 4 by Derrius Guice at Texas A&M (11/24/16)

Had a player rush for 5 or more TDs

All Games: 5 by Kevin Faulk at Kentucky (11/01/97) SEC Games: 5 by Kevin Faulk at Kentucky (11/01/97)

Individual Passing

Had a player pass for 200 or more yards

All Games: 279 by Jayden Daniles vs. Army (10/21/23) SEC Games: 325 by Jayden Daniels vs Aubrun (10/14/23)

Had a player pass for 250 or more yards

All Games: 279 by Jayden Daniles vs. Army (10/21/23) SEC Games: 325 by Jayden Daniels vs Aubrun (10/14/23)

Had a player pass for 300 or more yards.

All Games: 347 by Jayden Daniels vs. Florida State (09/03/23) SEC Games: 325 by Jayden Daniels vs. Aubrun (10/14/23)

Had a player pass for 350 or more yards

All Games: 372 by Max Johnson vs. Central Michigan (09/18/21) SEC Games: 414 by Jayden Daniels at Ole Miss (09/30/23)

Had a player pass for 400 or more yards

All Games: 435 by Max Johnson vs. Ole Miss (12/19/20) SEC Games: 414 by Jayden Daniels at Ole Miss (09/30/23)

Had a player pass for 450 or more yards

All Games: 463 by Joe Burrow vs. Clemson (01/13/20) SEC Games: 489 by Joe Burrow at Ole Miss (11/16/19)

Had a player pass for 500 or more yards

All Games: 528 by Rohan Davey at Alabama (11/03/01) SEC Games: 528 by Rohan Davey at Alabama (11/03/01)

Had a player pass for 2 or more TDs

All Games: 3 by Jayden Daniles vs. Army (10/21/23) SEC Games: 3 by Jayden Daniels vs Auburn (10/14/23)

Had a player pass for 3 or more TDs

All Games: 3 by Jayden Daniles vs. Army (10/21/23) SEC Games: 3 by Jayden Daniels vs Auburn (10/14/23)

Had a player pass for 4 or more TDs

All Games: 5 by Jayden Daniels vs Grambling State (09/09/23) SEC Games: 4 by Jayden Daniels at Ole Miss (09/30/23)

Had a player pass for 5 or more TDs

All Games: 5 by Jayden Daniels vs Grambling State (09/09/23) SEC Games: 5 by Max Johnson at Mississippi State (09/25/21)

Had a player complete 20 or more passes

All Games: 22 Jayden Daniels vs. Florida State (09/03/23) SEC Games: 20 by Jayden Daniels vs Auburn (10/14/23)

Had a player complete 25 or more passes

All Games: 26 Jayden Daniels vs. FSU (09/04/22)

SEC Games: 27 by Jayden Daniels at Ole Miss (09/30/23)

Had a player complete 30 or more passes

All Games: 31 by Joe Burrow vs. Clemson (01/13/20)

SEC Games: 30 by Jayden Daniels at Mississippi State (09/16/21)

Had a player complete 35 or more passes

All Games: 35 by Rohan Davey at Alabama (11/03/01) SEC Games: 35 by Rohan Davey at Alabama (11/03/01)

Had a player complete 15 straight passes

All Games: 17 by Rohan Davey vs. Arkansas-6 (11/26/99), vs. Western Carolina-11 (09/02/00) and 17 by Matt Mauck vs. Arizona-11 (09/06/03), vs. Western Illinois-6 (09/13/03) and 17 by Joe Burrow at Ole Miss (11/16/19)

Had a player throw 30 or more passes

All Games: 37 by Jayden Daniels vs. Florida State (09/03/23) SEC Games: 36 by Jayden Daniels at Ole Miss (09/30/23)

Had a player throw 35 or more passes

All Games: 37 by Jayden Daniels vs. Florida State (09/03/23) SEC Games: 36 by Jayden Daniels at Ole Miss (09/30/23))

Had a player throw 40 or more passes

All Games: 45 by Jayden Daniels vs. Tennessee (10/08/22) SEC Games: 45 by Jayden Daniels vs. Tennessee (10/08/22)

Had a player throw 45 or more passes

All Games: 45 by Jayden Daniels vs. Tennessee (10/08/22) SEC Games: 45 by Jayden Daniels vs. Tennessee (10/08/22)

Had a player throw 50 or more passes

All Games: 51 by Max Johnson vs. Ole Miss (12/19/20) SEC Games: 51 by Max Johnson vs. Ole Miss (12/19/20)

Individual Receiving

Had a player with 9 or more receptions in a game

All Games: 9 by Malik Nabers vs. Purdue (01/02/23) SEC Games: 11 by Malik Nabers vs. Auburn (10/14/23)

Had a player with 10 or more receptions in a game

All Games: 14 by Kayshon Boutte vs. Ole Miss (12/19/20) SEC Games: 11 by Malik Nabers vs. Auburn (10/14/23)

Had a player with 11 or more receptions in a game

All Games: 14 by Kayshon Boutte vs. Ole Miss (12/19/20) SEC Games: 11 by Malik Nabers vs. Auburn (10/14/23)

Had a player with 12 or more receptions in a game

All Games: 14 by Kayshon Boutte vs. Ole Miss (12/19/20) SEC Games: 14 by Malik Nabers vs. Arkansas (09/23/23)

Had a player with 13 or more receptions in a game

All Games: 14 by Kayshon Boutte vs. Ole Miss (12/19/20) SEC Games: 14 by Malik Nabers vs. Arkansas (09/23/23)

Had a player with 14 or more receptions in a game

All Games: 14 by Kayshon Boutte vs. Ole Miss (12/19/20)

SEC Games: 14 by Malik Nabers vs. Arkansas (09/23/23) Had a player with 15 or more receptions in a game

All Games: 19 by Josh Reed at Alabama (11/03/01)

SEC Games: 19 by Josh Reed at Alabama (11/03/01)

Had a player receive 100 or more yards All Games: 122 by Brian Thomas, 121 by Malik Nabers vs. Army

(10/21/23)

SEC Games: 111 by Kyren Lacy vs. Auburn (10/14/23)

Had a player receive 150 or more yards

All Games: 163 by Malik Nabers vs. Purdue (01/02/23

SEC Games: 239 by Malik Nabers at Mississippi State (09/16/23)

Had a player receive 200 or more yards

All Games: 235 by Terrace Marshall Jr. at Missouri (10/10/20) SEC Games: 239 by Malik Nabers at Mississippi State (09/16/23)

Had a player receive 250 or more yards

All Games: 293 by Josh Reed at Alabama (11/03/01) - school record SEC Games: 293 by Josh Reed at Alabama (11/03/01) - school record

Had a player receive for 2 or more TDs

All Games: 2 by Brian Thomas, 2 by Malik Nabers vs. Army (10/21/23)

SEC Games: 3 by Brian Thomas at Ole Miss (09/30/23)

Had a player receive for 3 or more TDs

All Games: 3 by Jaray Jenkins vs. Florida (10/16/21) SEC Games: 3 by Brian Thomas at Ole Miss (09/30/23)

Had a player receive for 4 or more TDs

All Games: 4 by Justin Jefferson vs Oklahoma (12/28/19) SEC Games: 4 by Ja'Marr Chase at Vanderbilt (09/21/19)

Had a player receive for 5 or more TDs

All Games: 5 by Carlos Carson vs. Rice (09/24/77)

SEC Games: Never

	No. 8 Florida State				Cam Orlar	September 3, 2023 Camping World Stadium Orlando, Fla. (65,429)			
RUSHING Jayden Daniels Josh Williams Noah Cain Tre Bradford Nick Demas	Att. 15 4 4 4 1	Gain 90 44 4 6 2	Lost 26 0 0 5 0	Net 64 44 4 1 2	TD 0 0 1 1 0	Long 40 35 2 4 2	Avg. 4.3 11.0 1.0 0.2 2.0		
PASSING Jayden Daniels	Att. 37	Comp 22	olnt 1	Yds 347	TD 1	Long 75	Sacks 4	S	
RECEIVING Brian Thomas Jr. Malik Nabers Mason Taylor Kyren Lacy Tre Bradford Aaron Anderson Josh Williams	No. 7 6 4 3 1 1 0	Yds. 142 67 39 37 55 7	TD 1 0 0 0 0 0 0 0	Long 75 21 15 33 55 7					
PUNTING Jay Bramblett	No. 3	Yds. 135	Avg. 45.0	Long 65	120 2	TB 0			
FIELD GOALS Damian Ramos	Att. 1	Made 1	Long 36						
KICKOFFS Nathan Dilbert	No. 3	Yards 194	64.7	TB 2	OB 0				
ALL RETURNS Aaron Anderson Gregory Clayton Jr. Duce Chestnut	Punt No. 0 0 0	Yds. 0 0 0	Lg. 0 0 0	Kicko No. 3 1	Yds. 39 12 0	Lg. 17 12 0	Interd No. 0 0 1	Yds. 0 0 2	
FSU RUSHING Trey Benson Jordan Travis Rodney Hill Lawrance Toafili Jaheim Bell Deuce Spann TEAM	Att. 12 7 5 6 1 1 2	Gain 55 38 33 20 4 1 0	Lost 8 0 4 0 0 0 0 4	Net 47 38 29 20 4 1	TD 0 1 0 0 1 0 0 1 0 0	Long 14 13 17 8 4 1 0	Avg. 3.9 5.4 5.8 3.3 4.0 1.0 -2.0		
PASSING Jordan Travis Deuce Spann	Att. 31	Comp 23	o int. 1 0	Yds. 342 17	TD 4 0	Long 44 17	Sacks 0 0	s	
RECEIVING Keon Coleman Johnny Wilson Jaheim Bell Lawrance Toafili Kyle Morlock Winston Wright Jr. Trey Benson Destyn Hill	No. 9 7 2 2 1 1 0	Yds. 122 104 49 49 10 18 7	TD 3 0 1 0 0 0 0 0	Long 41 22 44 41 7 18 7					
PUNTING Alex Mastromanno	No. 3	Yds. 138	Avg. 46.0	Long 51	120 1	TB 0			
FIELD GOALS Ryan Fitzgerald	Att. 1	Made 1	Long 33						
KICKOFFS Ryan Fitzgerald	No. 8	Yds. 502	Avg. 62.8	TB 4	OB				
ALL RETURNS Aaron Anderson Azareye'h Thomas Renardo Green	No. 1 0 0	Punts Yds. -3 0	Lg. 0 0 0	Kicko No. 0 1	offs Yds. 0 0	Lg. 0 0 0	Interd No. 0 0 1	Yds. 0 0	

Football Drops Season Opener to Florida State, 45-24 Fifth-ranked LSU held a 17-14 halftime lead over No. 8 Florida State, but the Seminoles scored 31

Fifth-ranked LSU held a 17-14 halftime lead over No. 8 Florida State, but the Seminoles scored 31 unanswered points in the second half to post a 45-24 win over the Tigers. FSU quarterback Jordan Travis threw for 342 yards and four touchdowns to lead the Seminoles to the season-opening victory. Wide receiver Keon Coleman caught nine of Travis' passes for 122 yards and three touchdowns, while wide receiver Jonny Wilson added seven catches for 104 yards. LSU quarterback Jayden Daniels completed 22-of-37 passes for 347 yards and one touchdown, marking his second-highest yardage total in two seasons with the Tigers. Wide receiver Brian Thomas caught seven passes for 142 yards, including a 75-yard TD from Daniels. The Tigers drove to the FSU one-yard line on the opening possession of the game; however, LSU could not convert the 61-yard march into points. Florida State grabbed a 7-0 lead when Travis completed a 40-yard touchdown pass to Coleman midway through the first quarter, but the Tigers quickly answered when running back Tre Bradford capped a 75-yard drive with a one-yard TD plunge. LSU surged ahead with 6:02 remaining in the first half when running back Noah Cain's one-yard dive culminated a 51-yard possession, and the Seminoles tied the contest at 14-14 at the 1:01 mark when Travis connected with Coleman on a 21-yard scoring pass. Daniels led an efficient 67-yard drive over the last minute of the half, and Damian Ramos nailed a 36-yard field goal to give the Tigers a 17-17 with a 33-yard field goal at the 9:19 mark of the third quarter, and the Seminoles followed with four consecutive touchdown drives to seize control of the game.

LSU				7	10	0	7	24
Florida State				7	7	10	21	45
LS ES ES ES	SU SU SU SU SU SU SU SU SU SU	1Q 1Q 2Q 2Q 2Q 3Q 3Q 4Q 4Q 4Q	7:53 3:48 6:02 1:01 0:00 9:19 2:42 10:18 7:00 1:26 1:15	Bradfor Cain 1 y Colema Ramos Fitzgera Travis 1 Colema Bell 4 y Bell 4 y	d 1 yd rush d rush (Ra n 21 yd pa 36 yd FG Ild 33 yd F yd rush (F n 7 yd pas yd pass fro d rush (Fitz	n (Ramos kicl) mos kick) ss from Trav G iitzgerald kicl s from Travis om Travis (Fit gerald kick)	is (Fitzgerald kick	:)

		(,
Team Stats	LSU	Florida State
FIRST DOWNS	23	22
Rushing	6	7
Passing	13	13
Penalty	4	2
NET YARDS RUSHING	113	135
Rushing Attempts	27	34
Average Per Rush	4.2	4.0
Rushing Touchdowns	2	2
Yards Gained Rushing	144	151
Yards Lost Rushing	31	16
NET YARDS PASSING	347	359
Completions-Attempts-Int	22-37-1	24-32-1
Avg. Per Attempt	9.4	11.2
Avg. Per Completion	15.8	15.0
Passing Touchdowns	1	4
TOTAL OFFENSE YARDS	460	494
Total offense plays	64	66
Avg. Gain Per Play	7.2	7.5
Fumbles: Number-Lost	1-1	0-0
Penalties: Number-Yards	2-30	7-64
PUNTS-YARDS	3-135	3-138
Avg. Yard Per Punt	45.0	46.0
Net Yards Per Punt	45	47
Inside 20	2	1
50+ Yards	1	1
Touchbacks	0	0
Fair Catch	1	2
KICKOFF-YARDS	3-194	8-502
Avg. Yard Per Kickoff	64.7	62.8
Net Yards Per Kickoff	40	43.9
Touchbacks	2	4
Fair Catch Yards	24	0
Punt Returns: Number-Yds-TD	0-0-0	1-3-0
Avg. Punt Return	0.0	-3.0
Kick Returns: Number-Yds-TD	4-51-0	1-0-0
Avg. Per Return	12.8	0.0
Interception: Number-Yds-TD	1-2-0	1-0-0
Fumble Returns: Number-Yds-TD	0-0-0	1-0-0
Miscellaneous Yards	0	0
Possession Time	24:37	35:23
1st Quarter	09:32	05:28
2nd Quarter	04:40	10:20
3rd Quarter	05:34	09:26
4th Quarter	04:51	10:09
Third Down Conversions	3-10	9-14
Fourth Down Conversions	0-3	1-1
Red-Zone: Scores-Chances	3-5	4-4
Touchdowns	2-5	3-4
Field Goals	1-5	1-4
Sacks By: Number-Yds	0-0	4-26
PAT Kicks	3-3	6-6
Field Goals	1-1	1-1
Points off Turnover	0	7
	=	•

Grambling Sta		_	0 2	Tiger	ember Stadii n Roug 35)	3			
RUSHING Logan Diggs Kaleb Jackson Josh Williams Noah Cain Jayden Daniels Rickie Collins Garrett Nussmeier	Att. 15 11 6 7 5 3	Gain 115 62 43 33 32 19 1	Lost 0 0 0 0 0 3 0 0 0	Net 115 62 43 33 29 19	TD 1 2 0 1 0 0 1	Long 21 21 12 15 12 13 1	Avg. 7.7 5.6 7.2 4.7 5.8 6.3 1.0		
PASSING Jayden Daniels Garrett Nussmeier TEAM Rickie Collins	Att. 24 6 2 2	Comp 18 4 0 2	0 0 0 0	Yds 269 48 0 3	TD 5 0 0 0	Long 47 29 0 2	Sacks 1 0 0 0	•	
RECEIVING Brian Thomas Malik Nabers Aaron Anderson Kyren Lacy Chris Hilton Logan Diggs Mac Markway Ka'Morreun Pimpton Mason Taylor Shelton Sampson	No. 6 5 4 3 2 1 1 1 1 0 No.	Yds. 78 87 13 62 53 18 8 1 0 7 Yds.	TD 2 1 0 1 1 0 0 0 0 0 0 0 0 0 Avg.	Long 26 30 14 38 47 18 8 1 0 0 Long	120	тв			
FIELD GOALS	Att.	Made	Long						
KICKOFFS Nathan Dilbert	No. 11	Yards 658	Avg. 59.8	TB 3	OB				
ALL RETURNS Gregory Clayton Kaleb Jackson Greg Penn	Punts No. 1 0 0	Yds. 22 0 0	Kicko Lg. 22 0	offs No. 1 3	Yds. 14 72 0	Interc Lg. 14 27 0	eptions No. 0 0	Yds. 0 0 0	Lg. 0 0 0
Grambling Sta RUSHING Chance Williams Jacob Jones Floyd Chalk Dajon Richard Keilon Elder Julian Calvez TEAM	te Att. 7 4 7 5 3 2	Gain 106 47 26 7 2 0 0	Lost 0 0 1 0 1 5 18	Net 106 47 25 7 1 -5	TD 0 0 0 0 0 0 0	Long 36 19 13 3 1 0	Avg. 15.1 11.8 3.6 1.4 0.3 -2.5 -18.0		
PASSING Myles Crawley Julian Calvez Jacob Jones	Att. 25 5	Comp 14 1 0		Yds. 148 9	TD 1 0 0	Long 34 9	Sacks 0 1 0	ì	
RECEIVING Antonio Jones Javon Robinson Nae'Saan Dickerson JR Waters Lyndon Rash Tylon Williams Chance Williams Joshua Quiett Floyd Chalk C.J. Guidry Jaydon Brunson Keilon Elder Nigel Lanier	No. 7 1 1 1 1 1 1 1 1 0 0 0 0 0 0	Yds. 81 25 15 13 12 11 2 0 -2 0 0 0 0	TD 0 0 0 0 1 0 0 0 0 0 0 0 0 0 0 0 0 0 0	Long 34 25 15 13 12 11 2 0 0 0 0 0 0					
PUNTING Jimmy lles	No. 4	Yds. 176	Avg. 44.0	Long 47	120 1	TB 0			
Tanner Rinker KICKOFFS	Att. 2 No.	Made 1 Yds.	23 Avg.		ОВ				
Tanner Rinker	4 Dunt	242	60.5	0	0	ln*c=	onti		
ALL RETURNS Joshua Johnson Marquis Britten	Punts No. 0	Yds. 0 0	Kicko Lg. 0	No. 2 2	Yds. 35 27	Lg. 18 18	eptions No. 0 0	Yds. 0 0	Lg. 0 0

Football Dominates Grambling in Home Opener, 72-10

LSU quarterback Jayden Daniels fired five touchdown passes to lead the 14th-ranked Tigers to a 72-10 win over Grambling State in Tiger Stadium. LSU improved to 1-1 on the season, while Grambling oropped to 0-2 in the historic first meeting between the schools on the gridiron. LSU's 72 points marked its highest scoring total in a four-quarter game since September 24, 1977, when the Tigers blanked Rice, 77-0, in Death Valley. Daniels completed 18 of 24 passes for 269 yards and a career-high five touchdowns, all in the first half, as LSU bolted to a 42-10 halftime advantage. He became the fourth Tiger to throw for at least five TDs in a single game, joining Zach Mettenberger (one time in 2013), Joe Burrow (six times in 2019) and Max Johnson (one time in 2021) as LSU quarterbacks to accomplish the feat. Daniels' outing increased his total number of passing touchdowns at LSU to 23 and to 55 for his entire collegiate career. Brian Thomas Jr. led all of LSU's receivers with six receptions for 78 yards and two touchdowns. Running back Logan Diggs, a transfer from Notre Dame, saw action for the first time in an LSU uniform and led the Tigers with 115 yards rushing and a touchdown on 15 carries. The LSU defense blanked Grambling in the second half and limited the 650 offense to just 61 yards after halftime. Cornerback Zy Alexander and linebacker West Weeks each recorded six tackles to lead the Tigers. Linebacker Greg Penn III intercepted a pass with 12:29 left in the third quarter, marking the junior's first career interception. LSU did not record a punt in the game, marking the eighth time since 1960 the Tigers were not forced to punt for an entire contest.

Scoring			1	2	3	4	F
LSU			10	0	0	O	10
Grambling State			14	28	14	16	72
LSU GSU LSU GSU LSU LSU LSU LSU LSU LSU LSU LSU LSU L	1Q 1Q 1Q 2Q 2Q 2Q 2Q 3Q 3Q 4Q 4Q 4Q	12:16 9:15 8:24 2:21 14:17 7:22 2:00 0:01 9:30 4:47 13:30 10:39 9:15	Waters Hilton 47 Rinker 2 Nabers Diggs 3 Thomas Lacy 3 y Nussme Jackson Jackson	13 yd pass 7 yd pass f 13 yd FG 7 yd pass f yd rush (R 10 yd pas yd pass fro ier 1 yd rush 1 5 yd rush	from Crawl from Daniels from Daniels famos kick) s from Daniels (F sh (Ramos kich (Ramos kich (Ramos kich	ick) k)	

Team Stats	GSU	LSU
FIRST DOWNS	16	34
Rushing	8	18
Passing	7	14
Penalty	1	2
NET YARDS RUSHING	163	302
Rushing Attempts	29	48
Average Per Rush	5.6	6.3
Rushing Touchdowns	0	5
Yards Gained Rushing	188	305
Yards Lost Rushing	25	3
NET YARDS PASSING	157	320
Completions-Attempts-Int	15-31-1	24-34-0
Avg. Per Attempt	5.1	9.4
Avg. Per Completion	10.5	13.3
Passing Touchdowns	1	5
TOTAL OFFENSE YARDS	320	622
Total offense plays	60	82
Avg. Gain Per Play	5.3	7.6
Fumbles: Number-Lost	3-1	1-0
Penalties: Number-Yards	13-104	2-20
PUNTS-YARDS	4-176	0-0
Avg. Yard Per Punt	44.0	0.0
Net Yards Per Punt	38.5	0
Inside 20	1	0
50+ Yards	0	0
Touchbacks	0	0
Fair Catch	2	0
KICKOFF-YARDS	4-242	11-658
Avg. Yard Per Kickoff	60.5	59.8
Net Yards Per Kickoff	39	42.3
Touchbacks	0	3
Fair Catch Yards	0	25
Punt Returns: Number-Yds-TD	0-0-0	1-22-0
Avg. Punt Return	0.0	22.0
Kick Returns: Number-Yds-TD	7-93-0	4-86-0
Avg. Per Return	13.3	21.5
Interception: Number-Yds-TD	0-0-0	1-0-0
Fumble Returns: Number-Yds-TD	0-0-0	0-0-0
Miscellaneous Yards	0	0
Possession Time	26:45	33:11
1st Quarter	09:04	05:56
2nd Quarter	04:54	10:06
3rd Quarter	06:12	08:44
4th Quarter	06:35	08:25
Third Down Conversions	3-12	11-14
Fourth Down Conversions	0-1	2-3
Red-Zone: Scores-Chances	2-3	8-8
Touchdowns	1-3	8-8
Field Goals	1-3 1-3	0-8 1-1
Sacks By: Number-Yds PAT Kicks	1-3 1-1	10-10
Field Goals	1-1 1-2	0-10
Points off Turnover	1-2 0	14
FOILES OIT TUITIONEL	U	14

No. 14 LSU Mississippi Sta		l1 4	Davis Stark	September 16, 2023 Davis Wade Stadium Starkville, Miss. (60,084)			
LSU RUSHING Jayden Daniels Logan Diggs Kaleb Jackson Josh Williams Noah Cain John Emery	Att. 15 9 5 4 3 3	Gain 81 41 19 17 15 7	Lost 17 0 0 0 0 0	Net 64 41 19 17 15 7	TD 2 0 0 1 0 0	Long 23 8 13 13 9 3	Avg. 4.3 4.6 3.8 4.2 5.0 2.3
PASSING Jayden Daniels Garrett Nussmeier	Att. 34	Comp 30	0 0	Yds 361 6	TD 2 0	Long 48 6	Sacks 2 0
RECEIVING Malik Nabers Brian Thomas Logan Diggs Kaleb Jackson Chris Hilton Josh Williams Mac Markway Aaron Anderson John Emery Ka'Morreun Pimpton	No. 13 7 3 2 2 1 1 1 1 0 No.	Yds. 239 60 30 15 9 13 5 -1 -3 0 Yds.	TD 2 0 0 0 0 0 0 0 0 0 0 0 0 0 0 0 0 0 0	Long 48 19 16 9 5 13 5 0 0 Long	120	ТВ	
Jay Bramblett	2	77	38.5	40	0	0	
FIELD GOALS Damian Ramos	Att. 2	Made 2	Long 41				
KICKOFFS Nathan Dilbert	No. 8	Yards 491	61.4	TB 4	OB 0		
ALL RETURNS Gregory Clayton	Punt No.	yds. 13	Lg. 13	Kicko No. O	ffs Yds. O	Lg. 0	Interceptions No. Yds. Lg. 0 0 0
MISSISSIPPI ST RUSHING Joʻquavious Marks Lideatrick Griffin Jeffery Pittman Mike Wright Seth Davis Zavion Thomas Will Rogers	Att. 8 3 2 1 1 1 5		Lost 0 0 0 0 0 0 0 0 25	Net 75 24 10 5 3 2 -25	TD 0 1 0 0 0 0 0 0 0	Long 52 14 6 5 3 2 0	Avg. 9.4 8.0 5.0 5.0 3.0 2.0 -5.0
PASSING Will Rogers Mike Wright	Att. 28	Comp 11 1	0 0	Yds. 103	TD 0	Long 22 4	Sacks 4 0
RECEIVING Lideatrick Griffin Zavion Thomas Justin Robinson Seth Davis Antonio Harmon Jo'quavious Marks Jordan Mosley Freddie Roberson Creed Whittemore	No. 4 3 2 1 1 0 0 0 0	Yds. 16 52 23 13 4 -1 0 0 0	TD 0 0 0 0 1 0 0 0 0 0 0 0 0 0 0 0 0 0 0	Long 8 22 12 13 4 0 0 0 0 0			
PUNTING Keelan Crimmins Andrew Osteen	No. 6	Yds. 264 38	Avg. 44.0 38.0		120 2 0	TB 0 0	
FIELD GOALS	Att.		Long		-	-	
KICKOFFS Nick Barr-Mira	No. 3	Yds. 195	Avg. 65.0		OB		
ALL RETURNS Lideatrick Griffin	Punt No.	s Yds. O	Lg. O	Kicko No. 3	ffs Yds. 102	Lg. 39	Interceptions No. Yds. Lg. 0 0 0

Daniels, Nabers Unstoppable; Football Rolls Past Mississippi State, 41-14

LSU quarterback Jayden Daniels completed 30-of-34 passes for 361 yards and two touchdowns to lead the 14th-ranked Tigers to a 41-14 win over Mississippi State in the Southeastern Conference opener for both teams. LSU improved to 2-1 on the season, 1-0 in the SEC, while Mississippi State dropped to 2-1 overall and 0-1 in league play. LSU, which compiled 530 yards in total offense, improved to 21-3 in its series with Mississippi State since the 2000 season. Daniels, who also rushed 15 times for 64 yards and two touchdowns, completed his first 13 passes of the game and recorded his ninth career 300-yard passing outing. Wide receiver Malik Nabers turned in spectacular performance with 13 receptions for 239 yards and two first-half touchdown connections with Daniels covering 26 and 33 yards, as the Tigers bolited to a 24-0 second-quarter lead. Nabers tied the LSU record for most receptions in a half, as he logged 10 catches for 188 yards in the first half, matching the first-half total of Josh Reed at Alabama in 2001. Nabers' total of 239 receiving yards was the fourth-highest singlegame mark in LSU history, and his total of 13 receptions was No. 5 in the Tigers' single-game annals. LSU's defense was also superb in Starkville, limiting Mississippi State to just 201 yards in total offense. The Bulldogs had only two first downs and 79 total yards in the first half. True freshman linebacker Whit Weeks, making his first career start, led the Tigers with eight total tackles, and he added a quarterback hurry. LSU posted four sacks, one each by linebacker Harold Perkins Jr., defensive tackle Mekhi Wingo, defensive end Sai'vion Jones and safety Major Burns.

Scoring LSU Mississ	j ippi Sta	ite	1 10 0	2 14 7	3 10 0	4 7 7	F 41 14
LSU LSU LSU MSU LSU LSU LSU LSU MSU	1Q 1Q 2Q 2Q 2Q 3Q 3Q 4Q 4Q	6:36 3:38 14:11 3:24 0:50 10:41 3:27 12:11 4:26	Nabers : Nabers : Williams Griffin 9 Ramos 4 Daniels : Daniels :	33 yd pas s 1 yd rush yd rush (l 41 yd FG 5 yd rush 1 yd rush (s from Danie I (Ramos kick Ferrie kick) (Ramos kick) (Ramos kick)		

Team Stats	LSU	MSU
FIRST DOWNS	27	10
Rushing	9	4
Passing	15	6
Penalty	3	0
NET YARDS RUSHING	163	94
Rushing Attempts	39	21
Average Per Rush	4.2	4.5
Rushing Touchdowns	3	1
Yards Gained Rushing	180	119
Yards Lost Rushing	17	25
NET YARDS PASSING	367	107
Completions-Attempts-Int	31-37-0	12-29-0
Avg. Per Attempt	9.9	3.7
Avg. Per Completion	11.8	8.9
Passing Touchdowns	2	1
TOTAL OFFENSE YARDS	530	201
Total offense plays	76	50
Avg. Gain Per Play	7.0	4.0
Fumbles: Number-Lost	0-0	0-0
Penalties: Number-Yards	6-50	4-41
PUNTS-YARDS	2-77	7-302
Avg. Yard Per Punt	38.5	43.1
Net Yards Per Punt	38.5	41.3
Inside 20	0	2
50+ Yards	0	1
Touchbacks	0	0
Fair Catch	1	5
KICKOFF-YARDS	8-491	3-195
Avg. Yard Per Kickoff	61.4	65.0
Net Yards Per Kickoff	36.1	40
Touchbacks	4	3
Fair Catch Yards	0	0
Punt Returns: Number-Yds-TD	1-13-0	0-0-0
Avg. Punt Return	13.0	0.0
Kick Returns: Number-Yds-TD	0-0-0	3-102-0
Avg. Per Return	0.0	34.0
Interception: Number-Yds-TD	0-0-0	0-0-0
Fumble Returns: Number-Yds-TD	0-0-0	0-0-0
Miscellaneous Yards	0	0
Possession Time	38:39	21:21
1st Quarter	11:28	03:32
2nd Quarter	09:51	05:09
3rd Quarter	09:09	05:51
4th Quarter	08:11	06:49
Third Down Conversions	9-16	3-13
Fourth Down Conversions	2-2	2-3
Red-Zone: Scores-Chances	4-4	2-2
Touchdowns	3-4	2-2
Field Goals	1-4	0-2
Sacks By: Number-Yds	4-20	2-13
PAT Kicks	5-5	2-2
Field Goals	2-2	0-0
Points off Turnover	0	0

Arkansas No. 12 LSU			3	31 4	Tiger	Stadiu n Roug		
LSU RUSHING Logan Diggs Josh Williams Jayden Daniels Kaleb Jackson John Emery	Att. 14 1 10 2 2	Gain 97 41 45 12 3	Lost 0 0 9 0	Net 97 41 36 12 3	TD 0 0 0 0 0	Long 21 41 12 8 3	Avg. 6.9 41.0 3.6 6.0 1.5	
PASSING Jayden Daniels	Att. 29	Comp 20	Int 1	Yds 320	TD 4	Long 49	Sacks 2	
RECEIVING Malik Nabers Brian Thomas Mason Taylor Aaron Anderson Josh Williams Logan Diggs	No. 8 5 3 2 1	Yds. 130 133 33 14 7 3	TD 2 2 0 0 0 0	Long 36 49 20 9 7 3				
PUNTING Jay Bramblett	No. 2	Yds. 76	Avg. 38.0	Long 40	I20 0	TB 1		
FIELD GOALS Damian Ramos	Att. 2	Made 2	Long 24					
KICKOFFS Nathan Dilbert	No. 7	Yards 403	5Avg. 57.6	TB 4	OB 0			
ALL RETURNS Andre Sam Zy Alexander	Punt No. 0	Yds. 0 0	Lg. 0 0	Kicko No. 0	offs Yds. O	Lg. 0 0	No. Yds. Lg. 1 0 0 1 0 0	
ARKANSAS RUSHING Rashod Dubinion KJ Jefferson Max Fletcher Dominique Johnson AJ Green	Att. 15 16 1 2 3	Gain 84 75 8 3 0	Lost 6 27 0 0	Net 78 48 8 3 0	TD 0 0 0 0 0 0	Long 15 25 8 2 0	Avg. 5.2 3.0 8.0 1.5 0.0	
PASSING KJ Jefferson	Att. 31	Comp 21	olnt. 2	Yds. 289	TD 3	Long 59	Sacks 4	
RECEIVING Luke Hasz Andrew Armstrong Rashod Dubinion Tyrone Bolden Isaac TeSlaa Jaedon Wilson	No. 6 6 3 3 0	Yds. 116 76 35 31 31 0	TD 2 0 0 1 0 0	Long 59 22 26 19 17 0				
PUNTING Max Fletcher	No. 1	Yds. 53	Avg. 53.0	Long 53	120 1	TB 0		
FIELD GOALS Cam Little	Att. 3	Made 3	Long 40					
KICKOFFS Cam Little	No. 7	Yds. 455	Avg. 65.0		OB O			
ALL RETURNS Isaiah Sategna Landon Jackson Dwight McGlothern	Punt No. 0 0 0	Yds. 0 0 0	Lg. 0 0 0	Kicko No. 1 1 0	offs Yds. 19 0 0	Lg. 19 0	No. Yds. Lg. Co. Co.	

Late Field Goal Powers No. 12 LSU Past Arkansas, 34-31

LSU placekicker Damian Ramos booted a 20-yard field goal with five second remaining in the game to lift the 12th-ranked Tigers to a 34-31 win over Arkansas in the Southeastern Conference opener for both teams. LSU improved to 3-1 on the season, 2-0 in the SEC, while Arkansas dropped to 2-2 overall and 0-1 in league play. The game-winning drive was engineered by quarterback Jayden Daniels, who led the Tigers on a nine-play, 72-yard march to the Razorbacks' three-yard line that ran 5:01 off the clock and set up Ramos' deciding kick. Daniels directed an LSU offense that rolled up 509 total yards, as he completed 20-of-29 passes for 320 yards and four touchdowns. Wide receivers Brian Thomas Jr. and Malik Nabers combined to catch 13 of Daniels' tosses for 263 yards and four touchdowns. Thomas Jr. recorded five receptions for 133 yards and two touchdowns, with each score covering 49 yards. Nabers caught eight passes for 130 yards and two touchdowns that covered eight and 20 yards. The Tigers also netted 189 yards on the ground, with running back Logan Diggs gaining 97 yards on 14 carries. LSU trailed 13-3 with 48 seconds left in the first half when Daniels whisked the Tigers 75 yards in three plays, with the march culminating in a 49-yard TD strike to Thomas Jr. The Tigers grabbed their first lead of the contest in the opening minute of the second half, as Daniels again directed a three-play, 75-yard drive that also ended in a 49-yard scoring connection with Thomas Jr. Daniels' 20-yard TD pass to Nabers in the fourth quarter broke a 24-24 deadlock, and after Arkansas responded to tie the game with 5:06 remaining, the Tigers embarked on their final march to victory.

Scoring Arkans LSU			1 3 0	2 10 10	3 3 14	4 15 10	F 31 34
ARK LSU ARK LSU LSU ARK LSU ARK LSU ARK LSU ARK	1Q 2Q 2Q 2Q 3Q 3Q 3Q 4Q 4Q	5:56 6:33 4:02 0:48 0:30 14:00 5:44 1:40 14:11 9:43 5:06	Broden Thomas Thomas Little 40 Nabers Hasz 59 Nabers Hasz 11	yd FG 24 yd FG 19 yd pass 49 yd pa 5 49 yd pa 0 yd FG 8 yd pass 0 yd pass f 20 yd pass fr	ss from Dan ss from Dan from Daniel from Jeffers s from Danie	rson (Little kick) iels (Ramos kick) iels (Ramos kick) s (Ramos kick) on (Hasz pass fror els (Ramos kick) n (Little kick)	n Jefferson)
LSU	4Q	0:05	Ramos	20 yd FG			

Item Stats ARK LSI FIRST DOWNS 25 26 Rushing 9 9 Passing 13 14 Penalty 3 3 BET YARDS RUSHING 137 18 Rushing Attempts 37 25 Average Per Rush 3.7 6.6 Rushing Touchdowns 0 0 Yards Gained Rushing 170 196 Yards Lost Rushing 33 9 JET YARDS PASSING 289 32 Completions-Attempts-Int 21-31-2 20-2	6 9 4 3
Rushing 9 9 Passing 13 14 Penalty 3 3 JET YARDS RUSHING 137 18 Rushing Attempts 37 25 Average Per Rush 3.7 6.8 Rushing Touchdowns 0 0 Yards Gained Rushing 170 19 Yards Lost Rushing 33 9 MET YARDS PASSING 289 32 Completions-Attempts-Int 21-31-2 20-2	9 4 3
Passing 13 14 Penalty 3 3 JET YARDS RUSHING 137 18 Rushing Attempts 37 25 Average Per Rush 3.7 6.1 Rushing Touchdowns 0 0 Yards Gained Rushing 170 19 Yards Lost Rushing 33 9 JET YARDS PASSING 289 32 Completions-Attempts-Int 21-31-2 20-2	4
Penalty 3 3 NET YARDS RUSHING 137 188 Rushing Attempts 37 25 Average Per Rush 3.7 6.6 Rushing Touchdowns 0 0 Yards Gained Rushing 170 199 Yards Lost Rushing 33 9 NET YARDS PASSING 289 32 Completions-Attempts-Int 21-31-2 20-2	3
NET YANDS RUSHING 137 188 Rushing Attempts 37 25 Average Per Rush 3.7 6.4 Rushing Touchdowns 0 0 Yards Gained Rushing 170 199 Yards Lost Rushing 33 9 NET YARDS PASSING 289 32 Completions-Attempts-Int 21-31-2 20-2	
Rushing Attempts 37 25 Average Per Rush 3.7 6.3 Rushing Touchdowns 0 0 Yards Gained Rushing 170 19 Yards Lost Rushing 33 9 JET YARDS PASSING 289 32 Completions-Attempts-Int 21-31-2 20-2	10
Average Per Rush 3.7 6.8 Rushing Touchdowns 0 0 Yards Gained Rushing 170 19 Yards Lost Rushing 33 9 JET YARDS PASSING 289 32 Completions-Attempts-Int 21-31-2 20-2	39
Rushing Touchdowns 0 0 Yards Gained Rushing 170 19 Yards Lost Rushing 33 9 JET YARDS PASSING 289 32 Completions-Attempts-Int 21-31-2 20-2	9
Yards Gained Rushing 170 19 Yards Lost Rushing 33 9 NET YARDS PASSING 289 32 Completions-Attempts-Int 21-31-2 20-2	.5
Yards Lost Rushing 33 9 NET YARDS PASSING 289 32 Completions-Attempts-Int 21-31-2 20-2)
NET YARDS PASSING 289 32 Completions-Attempts-Int 21-31-2 20-2	8
Completions-Attempts-Int 21-31-2 20-2	9
·	20
A D Attained	29-1
Avg. Per Attempt 9.3 11.0	.0
Avg. Per Completion 13.8 16.	.0
Passing Touchdowns 3 4	1
OTAL OFFENSE YARDS 426 50)9
Total offense plays 68 58	8
Avg. Gain Per Play 6.3 8.8	.8
Fumbles: Number-Lost 2-0 0-	-0
Penalties: Number-Yards 11-69 5-5	-51
PUNTS-YARDS 1-53 2-7	76
Avg. Yard Per Punt 53.0 38.	3.0
Net Yards Per Punt 53 28	8
Inside 20 1 0)
50+ Yards 1 0)
Touchbacks 0 1	1
Fair Catch 1 0)
CICKOFF-YARDS 7-455 7-46	03
Avg. Yard Per Kickoff 65.0 57.	.6
Net Yards Per Kickoff 40 39.	9.3
Touchbacks 7 4	4
Fair Catch Yards 0 9	9
Punt Returns: Number-Yds-TD 0-0-0 0-0	0-0
Avg. Punt Return 0 0.0	.0
(ick Returns: Number-Yds-TD 2-19-0 0-0	0-0
Avg. Per Return 9.5 0)
nterception: Number-Yds-TD 1-15-0 2-0)-0
Fumble Returns: Number-Yds-TD 0-0-0 0-0	0-0
Miscellaneous Yards 0 0)
Possession Time 34:32 25:3	:38
1st Quarter 08:20 06:	:40
2nd Quarter 10:35 04:	:25
3rd Quarter 09:56 05:	:04
4th Quarter 05:31 09:3	:29
Third Down Conversions 8-13 6-1	10
Fourth Down Conversions 1-1 0-	-0
Red-Zone: Scores-Chances 5-5 4-	-4
Touchdowns 2-5 2-	-4
Field Goals 3-5 2-	-4
Sacks By: Number-Yds 2-9 4-2	27
PAT Kicks 2-2 4-	-4
Field Goals 3-3 2-3	-2
Points off Turnover 0 0)

No. 13 LSU No. 20 Ole Miss				.9 5	September 30, 2023 Vaught-Hemingway Stadium Oxford, Miss. (66,703)			
LSU RUSHING Logan Diggs Jayden Daniels John Emery	Att. 19 15 3	Gain 101 118 23	Lost 0 19 0	Net 101 99 23	TD 2 1 0	Long 13 55 14	Avg. 5.3 6.6 7.7	
PASSING Jayden Daniels	Att. 36	Com 27	p int O	Yds 414	TD 4	Long 42	Sacks 3	
RECEIVING Brian Thomas Malik Nabers Mason Taylor Kyren Lacy Logan Diggs Chris Hilton John Emery Kaleb Jackson	No. 8 8 5 2 2 1 1	Yds. 124 102 61 51 22 42 12 0	TD 3 0 0 1 0 0 0 0 0 0 0	Long 34 39 22 29 14 42 12 0				
PUNTING Jay Bramblett	No. 3	Yds. 130	Avg. 43.3	Long 49	I20 1	TB 0		
FIELD GOALS Damian Ramos	Att. 1	Made 0	Long 56	ı				
KICKOFFS Nathan Dilbert	No. 8	Yard 466	sAvg. 58.2		OB 0			
ALL RETURNS Kaleb Jackson	Punt No.	s Yds. O	Lg. 0	Kicko No. 2	offs Yds. 33	Lg. 18	Interceptions No. Yds. Lg. 0 0 0	
OLE MISS RUSHING Quinshon Judkins Ulyssess Bentley Jaxson Dart	Att. 33 9 7	Gain 180 91 53	Lost 3 1 3	Net 177 90 50	TD 1 1 1	Long 37 43 27	Avg. 5.4 10.0 7.1	
PASSING Jaxson Dart	Att. 39	Com ₂₆	plnt. O	Yds. 389	TD 4	Long 63	Sacks 0	
RECEIVING Tre Harris Dayton Wade Jordan Watkins Caden Prieskorn Ulysses Bentley Zakhari Franklin Quinshon Judkins	No. 8 7 5 3 1 1 1	Yds. 153 64 103 41 17 7 4	TD 1 1 1 0 0 1 1 1 1 1 1 1 1 1 1 1 1 1 1	Long 56 15 63 16 17 7				
PUNTING Fraser Masin	No. 2	Yds. 83	Avg. 41.5	Long 42	I20 0	TB 0		
FIELD GOALS Caden Davis	Att. 2	Made 2	Long 48	l				
KICKOFFS Caden Davis	No. 10	Yds. 646	Avg. 64.6		OB 0			
ALL RETURNS Jordan Watkins Ulysses Bentley Ladarius Tennison	Punt No. 1 0 0	Yds. 3 0 0	Lg. 3 0 0	Kicko No. 0 1	offs Yds. 0 18 0	Lg. 0 18 0	No. Yds. Lg.	

Football Falls to No. 20 Ole Miss in Offensive Shootout, 55-49

Ole Miss quarterback Jaxson Dart threw a 13-yard touchdown pass to wide receiver Tre Harris with 39 seconds remaining in the game to give the 20th-ranked Rebels a 55-49 win over No. 12 LSU. The Tigers dropped to 3-2 on the season, 2-1 in the SEC, while Ole Miss improved to 4-1 overall and 1-1 in league play. LSU quarterback Jayden Daniels guided the Tigers to the Ole Miss 26-yard line with a chance to win the game, but his final pass to the end zone fell incomplete, securing the Rebels' victory. Daniels produced a phenomenal performance, completing 27-of-36 passes for 414 yards and four touchdowns. He also rushed 15 times for 99 yards and one TD. LSU accumulated 637 yards in total offense, 414 through the air and 223 on the ground. Wide receiver Brian Thomas Jr. caught eight passes from Daniels for 124 yards and three touchdowns covering 20, 11 and 34 yards. Wide receiver Malik Nabers added eight receptions for 102 yards, including a 39-yard catch. LSU running back Logan Diggs rushed for 101 yards on 19 carries, and he scored twice on TD bursts of one and 12 yards. The Tigers overcame a 14-point first-half deficit and grabbed their first lead of the game at the 11:30 mark of the third quarter when Daniels' one-yard quarterback sneak gave LSU a 35-31 advantage. Daniels' 34-yard TD strike to Thomas Jr. with 8:34 left in the contest gave the Tigers their largest lead at 49-40, but Ole Miss scored touchdowns on its next two offensive possessions to claim the win.

Scoring LSU Ole Mis			1 7 21	2 21 10	3 14 3	4 7 21	F 49 55
OM OM LSU OM OM OM	1Q 1Q 1Q 2Q 2Q 2Q 2Q 2Q 3Q 3Q 3Q 4Q 4Q 4Q	10:25 4:00 1:25 0:12 12:46 8:10 4:30 1:42 0:58 11:30 8:20 3:41 14:13 8:34 5:06 0:39	Bentley Thomas Watkins Diggs 1 y Wade 15 Thomas Davis 28 Lacy 29 Daniels 1 Davis 48 Diggs 12 Judkins Thomas Dart 1 yo	43 yd rusl 20 yd pas 63 yd pas yd rush (Ri 5 yd pass f 11 yd pass 1 yd rush (3 yd FG yd rush (f 11 yd rush (f 11 yd rush (f 11 yd rush (f 11 yd rush (Da'	ss from Dart amos kick) from Dart (Da from Daniels rom Daniels (Ramos kick) (Harris pass from Danie	lels (Ramos kick) (Davis kick) avis kick) Is (Ramos kick) (Ramos kick) from Dart failed) els (Ramos kick)	

OM	4Q 4Q	5:06 0:39	Dart 1 yd rush Harris 13 vd p	ı (Davis kick) ass from Dart (Jud	kins rush)
0		0.00	riairio io ya p	aoo	
Team Sta	ats			LSU	ОМ
FIRST DO	WNS			34	32
Rushing	g			11	16
Passing	3			20	16
Penalty				3	0
NET YAR	DS RUS	SHING		223	317
Rushing	g Atten	npts		37	49
Averag	je Per F	Rush		6.0	6.5
		ndowns		3	3
Yards (Gained	Rushing		242	324
Yards L				19	7
NET YAR	DS PAS	SSING		414	389
Comple	etions- <i>F</i>	Attempts-In	t	27-38-0	26-39-0
Avg. Pe	er Atter	npt		10.9	10.0
Avg. Pe	er Com	pletion		15.3	15.0
Passing	g Touch	ndowns		4	4
TOTAL O	FFENSI	E YARDS		637	706
Total of	ffense	olays		75	88
Avg. G	ain Per	Play		8.5	8.0
Fumble	s: Num	ber-Lost		1-1	0-0
Penaltie	es: Nun	nber-Yards		6-35	11-121
PUNTS-	YARDS			3-130	2-83
Avg. Ya	ard Per	Punt		43.3	41.5
Net Yar	rds Per	Punt		42.3	41.5
Inside 2	20			1	0
50+ Ya	rds			0	0
Touchb	acks			0	0
Fair Ca				1	2
KICKOFF-	-YARDS	6		8-466	10-646
Avg. Ya	ard Per	Kickoff		58.2	64.6
Net Yar	rds Per	Kickoff		37.2	41.3
Touchb	acks			6	8
Fair Ca	tch Yar	ds		0	0
Punt Retu	urns: Ni	umber-Yds	-TD	0-0-0	1-3-0
Avg. Pu	unt Ret	urn		0	3.0
Kick Retu	ırns: Nu	ımber-Yds	-TD	2-33-0	2-18-0
Avg. Pe	er Retu	rn		16.5	9.0
Intercepti	ion: Nu	mber-Yds-	TD	0-0-0	0-0-0
		: Number-\	ds-TD	0-0-0	0-0-0
Miscellan				0	0
Possessio	on Time	9		29:17	30:43
1st Qua	rter			07:11	07:49
2nd Qu				07:13	07:47
3rd Qu	arter			08:09	06:51
4th Qua	arter			06:44	08:16
Third Dov				5-10	9-16
		nversions		0-0	2-3
		es-Chances	5	5-6	6-6
Toucho				5-6	5-6
Field G				0-6	1-6
Sacks By		er-Yds		0-0	3-15
PAT Kick				7-7	5-5
Field Goa				0-1	2-2
Points off	Turno	ver		0	7

No. 23 LSU No. 21 Missouri			39		October 7, 2023 Memorial Stadium Columbia, Mo. (62,621)			1	
LSU RUSHING Logan Diggs Jayden Daniels Josh Williams Malik Nabers TEAM	Att. 24 15 2 1	Gain 134 145 10 1	Lost 0 15 0 0	Net 134 130 10 1 -1	TD 1 1 0 0 0	Long 34 35 7 0	Avg. 5.6 8.7 5.0 1.0 -1.0		
PASSING Jayden Daniels Garrett Nussmeier	Att. 21 2	Com ₁ 15 0	p int 0 0	Yds 259 0	TD 3 0	Long 42 0	Sacks 2 0	s	
RECEIVING Malik Nabers Brian Thomas Mason Taylor Kyren Lacy	No. 6 4 4 1	Yds. 146 66 27 20	TD 1 1 0	Long 39 42 9 20					
PUNTING Jay Bramblett	No. 3	Yds. 131	Avg. 43.7	Long 57	120 2	TB 0			
FIELD GOALS Damian Ramos	Att. 3	Made 2	Long 48						
KICKOFFS Nathan Dilbert	No. 9	Yard 540	sAvg. 60.0		OB O				
ALL RETURNS Kaleb Jackson Harold Perkins Jr. Major Burns	Punt No. 0 0 0	Yds. 0 0 0	Lg. 0 0 0	Kicko No. 1 0	offs Yds. 30 0	Lg. 30 0	Interd No. 0 1	Yds. 0 0 17	
MISSOURI RUSHING Cody Schrader Brady Cook Nathaniel Peat Luther Burden	Att. 13 5 2 1	Gain 114 28 10 0	Lost 0 19 1 0	Net 114 9 9 0	TD 3 0 0 0	Long 52 16 10 0	Avg. 8.8 1.8 4.5 0.0		
PASSING Brady Cook	Att. 47	Com _l	plnt. 2	Yds. 395	TD 2	Long 42	Sacks	s	
RECEIVING Luther Burden Mookie Cooper Theo Wease Marquis Johnson Cody Schrader Daniel Blood Tyler Stephens Brett Norfleet	No. 11 7 4 2 2 1 1	Yds. 149 80 80 42 11 4 20 9	TD 0 0 1 0 0 0 1 1 1 1 1 1 1 1 1 1 1 1 1	Long 42 23 25 31 6 16 20 9					
PUNTING Luke Bauer	No. 2	Yds. 90	Avg. 45.0	Long 73	I20 1	TB 0			
FIELD GOALS Harrison Mevis	Att. 3	Made 1	Long 50						
KICKOFFS Harrison Mevis	No. 6	Yds. 387	Avg. 64.5		OB				
ALL RETURNS Marquis Johnson	Punt No.	s Yds. O	Lg. 0	Kicko No.	offs Yds. 20	Lg. 20	Interd No. O	Yds.	

Defense Holds Late; Football Powers Past No. 21

Missouri, 49-39
LSU quarterback Jayden Daniels fired a 29-yard touchdown pass to wide receiver Malik Nabers with 2:58 remaining in the game to provide the go-ahead score, and safety Major Burns sealed the outcome with a pick-six as No. 23 LSU defeated No. 21 Missouri, 49-39. LSU improved to 4-2 on the season, 3-1 in the SEC, while Missouri dropped to 5-1 overall and 1-1 in league play. The Daniels-toseason, 3-1 in the SEC, while Missouri dropped to 5-1 overall and 1-1 in league play. The Jamies-to-Nabers connection capped a five-play, 75-yard march that erased a 39-35 Missouri lead. The LSU defense followed with two stops of the Mizzou offense, the first on a turnover-on-downs and the second on Burns' interception of quarterback Brady Cook that resulted in a 17-yard touchdown return. LSU, which trailed 22-7 in the second quarter, won its seventh game away from home since 1943 when trailing by 15+ points. The Tigers improved to 33-3 since 2000 when recording a pick-6 in a game. Daniels brilliantly guided the LSU offense to a total of 533 yards, as he rushed 15 times a game. Daniels brilliantly guided the LSU offense to a total of 533 yards, as he rushed is times for 130 yard and a 35-yard touchdown, and he completed 15-of-21 passes for 259 yards and three TDs. Running back Logan Diggs rushed for a career-high 134 yards and one touchdown on 24 carries, averaging 5.6 yards per attempt. Nabers caught six passes for 146 and one TD, and wide receiver Brian Thomas Jr. had four receptions for 66 yards and one score. Burns' late-game interception was the second turnover produced by the LSU defense, as linebacker Harold Perkins Jr.'s second-quarter pick of a Cook pass at the Mizzou 45-yard line led to a three-yard scoring pass from Daniels to tight end Mason Taylor.

Scoring LSU Missour	i		1 7 15	2 10 10	3 10 7	4 22 7	F 49 39
Mizzou LSU Mizzou Mizzou LSU LSU Mizzou LSU Mizzou LSU Mizzou LSU Mizzou LSU Mizzou LSU Mizzou	1Q 1Q 2Q 2Q 2Q 2Q 3Q 3Q 3Q 4Q 4Q 4Q	9:50 3:33 1:03 10:47 5:43 1:59 0:00 8:12 6:00 2:22 7:54 5:40 2:58 0:34	Diggs 1 y Schrade Norfleet Ramos 4 Taylor 3 Mevis 50 Ramos 2 Thomas Schrade Daniels 3 Schrade Nabers 2	rd rush (R r 21 yd ru: 9 yd pass 8 yd FG yd pass f O yd FG 29 yd FG 42 yd pas r 2 yd rus 85 yd rus r 1 yd rusl 29 yd pas	amos kick) sh (Mevis ki from Cook rom Daniels ss from Dan h (Mevis kic n (Nabers pa n (Mevis kic s from Daniel	(Mevis kick) (Ramos kick) iels (Ramos kick) k) iss from Daniels)	
Team St	ats				LSU	MIZZ	

LSU	4Q 4Q	0:34		nterception return (I	
Team S	itats			LSU	MIZZ
FIRST D	OWNS			25	23
Rushi	_			11	6
Passi				10	17
Penal				4	0
	RDS RU			274	132
	ng Atte			43	21
	age Per			6.4	6.3
		chdowns		2 290	3 152
	S Lost R	l Rushing		290 16	20
	RDS PA			259	395
		Attempts-	Int	15-23-0	30-47-2
	Per Atte			11.3	8.4
	Per Con			17.3	13.2
		hdowns		3	2
		SE YARDS		533	527
Total	offense	plays		66	68
Avg.	Gain Pe	r Play		8.1	7.8
Fumb	les: Nur	mber-Lost		2-0	2-0
Penal	ties: Nu	mber-Yard	ls	11-83	11-63
PUNT:	S-YARD	S		3-131	2-90
	Yard Pe			43.7	45.0
	ards Pe	r Punt		43.7	45
Inside				2	1
50+ \				1	1
	nbacks			0	0
Fair C	atcn F-YARD			0 9-540	0 6-387
		r Kickoff		60.0	64.5
		r Kickoff		39.2	40.8
	arus re 1backs	RICKUII		3	40.8
	atch Ya	ards		92	22
		lumber-Yo	ls-TD	0-0-0	0-0-0
	Punt Re			0.0	0.0
		lumber-Yo	s-TD	1-30-0	1-20-0
Avg.	Per Retu	urn		30.0	20.0
Interce	otion: Nu	umber-Yds	-TD	2-17-1	0-0-0
Fumble	Returns	s: Number	-Yds-TD	0-0-0	0-0-0
Miscella	aneous '	Yards		0	0
	sion Tim	ie		32:20	27:40
	uarter			08:45	06:15
	Quarter			08:54	06:06
	uarter			06:23	08:37
	uarter			08:18	06:42
		nversions onversions		6-12	4-11 1-2
		onversions res-Chanc		0-0 3-4	1-2 4-4
Touchd		es-Crianc	25	2-4	4-4 4-4
	Goals			1-4	0-4
		ber-Yds		2-16	2-4
PAT Kid				5-5	4-4
	nversio	ns		1-1	1-1
Field Go				2-3	1-3
	off Turn	over		14	0
Field Go				O-1	2-2
Points of	off Turn	over		0	7

Auburn No. 22 LSU				8 8	Tiger	ber 14, [·] Stadiu n Roug 321)	ım		
LSU RUSHING Logan Diggs Jayden Daniels John Emery Josh Williams Noah Cain	Att. 18 11 6 2 1	Gain 97 97 42 6	Lost 0 4 0 0 0 0	Net 97 93 42 6	TD 1 0 1 1 0	Long 35 26 17 5	Avg. 5.4 8.5 7.0 3.0 1.0		
PASSING Jayden Daniels	Att. 27	Comp 20		Yds 325	TD 3	Long 57	Sacks	6	
RECEIVING Malik Nabers Kyren Lacy Kaleb Jackson Mason Taylor Aaron Anderson Brian Thomas John Emery Josh Williams	No. 6 4 2 2 2 1 1	Yds. 89 111 24 18 14 7 49 13	TD 1 1 0 0 0 0 0 0 1 1	Long 29 57 13 9 4 49 13	100				
Jay Bramblett	No. 1	Yds. 44	44.0		0	TB 0			
FIELD GOALS Damian Ramos	Att. 2	Made 2	Long 35						
KICKOFFS Nathan Dilbert	No. 9	Yard: 577	64.1	TB 5	OB 0				
ALL RETURNS Kaleb Jackson	Punt No.	s Yds. O	Lg. 0	Kicko No. 1	ffs Yds. 60	Lg. 60	No.	eption Yds. 0	ls Lg. O
AUBURN RUSHING Jeremiah Cobb Payton Thorne Brian Battie Robby Ashford Jarquez Hunter TEAM	Att. 10 5 6 7	Gain 69 29 21 26 16 0	Lost 0 2 1 7 0 12	Net 69 27 20 19 16 -12	TD 0 0 0 0 1	Long 13 16 7 10 6	Avg. 6.9 5.4 3.3 3.8 2.3 -12.0		
PASSING Payton Thorne	Att. 23	Comp 12		Yds. 102	TD	Long 32	Sacks	5	
Robby Ashford RECEIVING Brandon Frazier Jay Fair Jarquez Hunter Camden Brown Caleb Burton Malcolm Johnson Rivaldo Fairweather Luke Deal Shane Hooks Nick Mardner	4 No. 3 3 2 2 1 1 0 0 0	3 Yds. 52 36 7 27 11 13 8 0 0	O TD 1 0 0 0 0 0 0 0 0 0 0 0 0 0 0 0 0 0 0	52 Long 39 32 4 15 7 13 8 0 0	1	39	1		
PUNTING Oscar Chapman	No. 6	Yds. 273	Avg. 45.5	Long 58	120 1	TB 1			
FIELD GOALS Alex McPherson	Att. 1	Made 1	Long 38						
KICKOFFS Alex McPherson	No. 4	Yds. 259	Avg. 64.8	TB 3	OB O				
ALL RETURNS Brian Battie Jarquez Hunter DJ James	Punt No. 0 0 0	Yds. 0 0 0	Lg. 0 0 0	Kicko No. 3 1	Yds. 73 20 0	Lg. 28 20 0	No. 0 0 1	ception Yds. 0 0 3	

Football Earns Complete Win Over Auburn, 48-18

Football Earns Complete Win Over Auburn, 48–18

No. 20 LSU seized control from the outset with a 17-point first quarter, and the Tigers posted a decisive 48-18 victory over Auburn in Death Valley. LSU improved to 5-2 on the season, 4-1 in the SEC, while Auburn dropped to 3-3 overall and 0-3 in league play. LSU struck on the opening possession of the game as quarterback Jayden Daniels directed a four-play, 75-yard drive that culminated in a 29-yard TD pass to wide receiver Malik Nabers. Damian Ramos booted a 30-yard field goal, and LSU increased its lead to 17-0 with 2:15 remaining in the opening period on a two-yard scoring rush by running back John Emery Jr. Auburn narrowed the deficit to 20-10 early in the third quarter but Daniels engineered consecutive drives that were capped by a 25-yard TD pass to wide receiver Kyren Lacy and a 13-yard scoring strike to running back Josh Williams, giving LSU a 34-10 advantage. The LSU offense rolled up 563 yards in the contest, marking the first time in program history the Tigers amassed 500+ yards in six straight games. LSU also scored 48+ in three straight games for the second time in the SEC era (since 1933). The 2019 Tigers also accomplished the feat in the final three games of the regular season. Daniels completed 20-of-27 passes for 325 yards and three TDs, and he rushed for 93 yards. Lacy finished with a career-high 111 yards on four receptions, and running back Logan Diggs gained 97 yards on 18 carries with one score. The LSU defense limited Auburn to just 293 yards in total offense, and the Tigers recorded six tackles for loss and two sacks.

Scoring Auburr LSU	,		1 O 17	2 7 3	3 3 14	4 8 14	F 18 48
LSU LSU AUB LSU AUB LSU AUB LSU AUB LSU AUB LSU AUB LSU LSU	1Q 1Q 2Q 2Q 3Q 3Q 3Q 4Q 4Q 4Q	13:21 6:39 2:15 14:22 10:21 11:35 8:00 3:53 14:56 8:51 2:28	Ramos 3 Emery 2 Hunter 2 Ramos 3 McPhers Lacy 25 Williams Frazier 3 Diggs 5	30 yd FG 2 yd rush (2 yd rush 35 yd FG son 38 yd yd pass f 3 yd pass yd rush (F	Ramos kick) (McPherson k FG from Daniels (ss from Danie	Ramos kick) els (Ramos kick) d (Frazier pass fro	om Ashford)

Team Stats	AUB	LSU
FIRST DOWNS	18	25
Rushing	8	12
Passing	7	13
Penalty	3	0
NET YARDS RUSHING	139	238
Rushing Attempts	34	39
Average Per Rush	4.1	6.1
Rushing Touchdowns	1	3
Yards Gained Rushing	161	243
Yards Lost Rushing	22	5
NET YARDS PASSING	154	325
Completions-Attempts-Int	15-27-0	20-27-1
Avg. Per Attempt	5.7	12.0
Avg. Per Completion	10.3	16.2
Passing Touchdowns	1	3
TOTAL OFFENSE YARDS	293	563
Total offense plays	61	66
Avg. Gain Per Play	4.8	8.5
Fumbles: Number-Lost	1-0	0-0
Penalties: Number-Yards	5-42	12-100
PUNTS-YARDS	6-273	1-44
Avg. Yard Per Punt	45.5	44.0
Net Yards Per Punt	43.8	44
Inside 20	1	0
50+ Yards	2	0
Touchbacks	1	0
Fair Catch	2	1
KICKOFF-YARDS	4-259	9-577
Avg. Yard Per Kickoff	64.8	64.1
Net Yards Per Kickoff	31	39.9
Touchbacks	3	5
Fair Catch Yards	0	0
Punt Returns: Number-Yds-TD	0-0-0	0-0-0
Avg. Punt Return	0.0	0.0
Kick Returns: Number-Yds-TD	4-93-0	1-60-0
Avg. Per Return	23.2	60.0
Interception: Number-Yds-TD	1-3-0	0-0-0
Fumble Returns: Number-Yds-TD	0-0-0	0-0-0
Miscellaneous Yards	0	0
Possession Time	25:47	34:13
1st Quarter	04:49	10:11
2nd Quarter	07:23	07:37
3rd Quarter	09:21	05:39
4th Quarter	04:14	10:46
Third Down Conversions	3-12	6-9
Fourth Down Conversions	1-2	0-0
Red-Zone: Scores-Chances	3-3	6-6
Touchdowns	2-3	4-6
Field Goals	1-3	2-6
Sacks By: Number-Yds	2-4	2-9
PAT Kicks	1-1	6-6
2Pts Conversions	1-1	0-0
Field Goals	1-1	2-2
Points off Turnover	0	0

Army No. 19 LSU			6	0 2	Tiger	ber 21, r Stadii n Roug 776)	ım
LSU RUSHING	Att.	Gain	Lost	Net	TD	Long	Avg.
Trey Holly	6	91	0	91	1	67	15.2
Noah Cain	7	41	1	40	1	10	5.7
Logan Diggs	6	26	0	26	1	6	4.3
John Emery	6	24	1	23	0	11	3.8
Kaleb Jackson Jayden Daniels	2 5	14 12	0 6	14 6	0 1	8 10	7.0 1.2
Malachi Lane	1	1	0	1	0	1	1.0
PASSING	Att.	Comp	olnt	Yds	TD	Long	Sacks
Jayden Daniels	15	11	0	279	3	86	1
Garrett Nussmeier	12	7	0	90	1	51	0
RECEIVING	No.	Yds.	TD	Long			
Malik Nabers	4	121	2	51			
Brian Thomas	3 3	122	2	86 15			
Kyren Lacy Josh Williams	2	28 46	0	15 38			
Chris Hilton	2	19	0	17			
Aaron Anderson	2	13	0	9			
Mason Taylor	1	11	0	11			
Logan Diggs	1	9	0	9			
Mac Markway	0	0	0	0			
PUNTING Jay Bramblett	No. 1	Yds. 41	Avg. 41.0	Long 41	I20 0	TB 0	
FIELD GOALS Damian Ramos	Att. 2	Made 2	Long 35				
KICKOFFS Nathan Dilbert	No. 11	Yard : 705	64.1	TB 8	OB 1		
	Punt	s		Kicko	ffs		Interceptions
ALL RETURNS	No.	Yds.	Lg.	No.	Yds.	Lg.	No. Yds. Lg.
Andre Sam	0	0	0	0	0	0	2 60 33
Zy Alexander	0	0	0	0	0	0	1 28 28
ARMY							
RUSHING	Att.	Gain			TD	Long	Avg.
Kanye Udoh	21 2	111 17	3	108	0	18	5.1
Larry Robinson Miles Stewart	4	14	0	17 14	0	9 7	8.5 3.5
Tyrell Robinson	7	11	4	7	0	5	1.0
Dewayne Coleman	2	7	0	7	0	5	1.0
Hayden Reed	1	3	0	3	0	3	3.0
Tobi Olawole	1	2	0	2	0	2	2.0
Jakobi Buchanan	1	2	0	2	0	2	2.0
Champ Harris	4	2	11	-9	0	1	-2.2
PASSING	Att.	Comp		Yds. 22	TD	-	Sacks
Champ Harris Larry Robinson	9 6	2	2 1	20	0	9 13	1 O
RECEIVING	No.	Yds.	TD	Long			
Casey Reynolds	4	26	0	13			
Ay'Jaun Marshall	1	9	0	9			
Liam Fortner Noah Short	1	7 0	0	7 0			
Veshe Daniyan	0	0	0	0			
David Crossan	0	0	0	0			
Tobi Olawole	0	0	0	0			
PUNTING Cooper Allan	No. 4	Yds. 188	Avg. 47.0	Long 58	120 2	TB 0	
FIELD GOALS	Att.	Made	Long				
KICKOFFS Cole Talley	No. 1	Yds. 65	Avg. 65.0		OB 0		
ALL RETURNS Totals	Punt No.	s Yds. O	Lg. 0	Kicko No.	offs Yds.	Lg. 0	Interceptions No. Yds. Lg. 0 0 0

Football Dominates Army, 62-0
LSU extended its winning streak to three games as the 19th-ranked Tigers posted a dominating 62-0 win over Army in Tiger Stadium. LSU improved to 6-2 on the season, while Army dropped to 2-5. The game marked just the second meeting between LSU and Army, and the first since 1931 – a 20-0 Army victory at West Point, N.Y. The LSU offense featured another superb outing, compiling 570 total yards – 369 yards passing and 201 yards rushing. The Tigers exceeded 500 yards in total offense for the seventh straight game, a first in program history. Quarterback Jayden Daniels played in just the first half and directed LSU to a 38-0 halftime lead. He completed 11 of 15 passes for 279 yards and three touchdowns, including an 86-yard connection with wide receiver Brian Thomas Jr. that gave the Tigers a 14-0 lead at the 5:26 mark of the first quarter. Daniels also scored on a one-yard rush in the second period, marking the sixth time this season he has accounted for 4-touchdowns. Thomas Jr. finished with three receptions for 122 yards and two touchdowns, while one-yard rush in the second period, marking the sixth time this season he has accounted for 4+ touchdowns. Thomas Jr. finished with three receptions for 122 yards and two touchdowns, while fellow wide receiver Malik Nabers caught four passes for 121 yards and two scores. True freshman running back Trey Holly made his collegiate debut and rushed for a team-high 91 yards on six carries, highlighted a 67-yard fourth-quarter TD sprint. The LSU defense limited Army to 193 total yards and created four turnovers, including two interceptions by safety Andre' Sam, an interception by cornerback Zy Alexander, and a forced fumble and recovery by defensive end Ovie Oghoufo. The shutout was the Tigers' first since a 38-0 win over New Mexico on September 24, 2022, in Tiger Startium

Scoring Army LSU	ı		1 0 14	2 0 24	3 0 10	4 O 14	F 0 62
LSU	1Q 1Q 2Q 2Q 2Q 2Q 3Q 3Q 4Q 4Q	12:05 5:26 14:22 9:08 2:19 0:57 9:07 1:48 4:40 0:40	Thomas Thomas Daniels Ramos Nabers Nabers Ramos Cain 2 y	s 86 yd pa s 8 yd pas 1 yd rush (35 yd FG 26 yd pas 51 yd pas 32 yd FG /d rush (Ra	s from Danie Ramos kick) s from Danie s from Nussr	iels (Ramos kick) Is (Ramos kick) els (Ramos kick) neier (Ramos kick)	

LSO 4Q 0.40 Holly 67 ye	a rusii (harrios kick)	
Team Stats	AWP	LSU
FIRST DOWNS	12	23
Rushing	10	10
Passing	2	13
Penalty	0	0
NET YARDS RUSHING	151	201
Rushing Attempts	43	33
Average Per Rush	3.5	6.1
Rushing Touchdowns	0	4
Yards Gained Rushing	169	209
Yards Lost Rushing	18	8
NET YARDS PASSING	42	369
Completions-Attempts-Int	6-15-3	18-27-0
Avg. Per Attempt	2.8	13.7
Avg. Per Completion	7.0	20.5
Passing Touchdowns	0	4
TOTAL OFFENSE YARDS	193	570
Total offense plays	58	60
Avg. Gain Per Play	3.3	9.5
Fumbles: Number-Lost	1-1	0-0
Penalties: Number-Yards	0-0	3-10
PUNTS-YARDS	4-188	1-41
Avg. Yard Per Punt	47.0	41.0
Net Yards Per Punt	47	41
Inside 20	2	0
50+ Yards	1	0
Touchbacks	0	0
Fair Catch	1	0
KICKOFF-YARDS	1-65	11-705
Avg. Yard Per Kickoff	65.0	64.1
Net Yards Per Kickoff	40	39.1
Touchbacks	1	8
Fair Catch Yards	0	44
Punt Returns: Number-Yds-TD	0-0-0	0-0-0
Avg. Punt Return	0.0	0.0
Kick Returns: Number-Yds-TD	0-0-0 0.0	0-0-0 0.0
Avg. Per Return Interception: Number-Yds-TD	0.0	3-88-0
Fumble Returns: Number-Yds-TD	0-0-0	0-0-0
Miscellaneous Yards	0-0-0	0
Possession Time	31:49	28:11
1st Quarter	09:56	05:04
2nd Quarter	08:53	06:07
3rd Quarter	08:13	06:47
4th Quarter	04:47	10:13
Third Down Conversions	4-11	6-10
Fourth Down Conversions	0-3	1-1
Red-Zone: Scores-Chances	0-0	6-6
Touchdowns	0-0	4-6
Field Goals	0-0	2-6
Sacks By: Number-Yds	1-6	1-7
PAT Kicks	0-0	8-8
2Pts Conversions	0-0	0-0
Field Goals	0-0	2-2
Points off Turnover	0	17



2023 LSU Fighting Tigers

Numerical Roster

	NAME	POS.		WT.	CLASS-EXP	HOMETOWN (HIGH SCHOOL/PREVIOUS SCHOOL)
0	Maason Smith	DT	6-6	315	SO-1L	Houma, La. (Terrebonne HS)
1 1	Aaron Anderson	WR LB	5-8 6-1	190 235	FR-TR SR-TR	New Orleans, La. (Edna Karr HS/Alabama)
2	Omar Speights Kyren Lacy	WR	6-2	215	SR-1L	Philadelphia, Pa. (Crescent Valley HS/Oregon State) Thibodaux, La. (Thibodaux HS/UL-Lafayette)
2	Ovie Oghoufo	JACK		250	SR-TR	Lathrup Village, Mich. (Harrison HS/Texas)
3	Greg Brooks Jr.	S	5-10	187	GR-1L	Harvey, La. (West Jefferson HS/Arkansas)
3	Logan Diggs	RB	6-1	215	JR-TR	Boutte, La. (Archbishop Rummel HS/Notre Dame)
1	John Emery Jr.	RB	6-0	224	SR-3L	St. Rose, La. (Destrehan HS)
1	Harold Perkins Jr.	LB	6-1	220	SO-1L	New Orleans, La. (Cy Park HS)
5	Jayden Daniels	QB	6-4	210	SR-1L	San Bernardino, Calif. (Cajon HS/Arizona St.)
5	Laterrance Welch	CB	6-1	193	SO-1L	Lafayette, La. (Acadiana HS)
3	Jordan Allen	S	5-11	196	FR-RS	Lafayette, La. (Lafayette Christian Academy)
3	Shelton Sampson Jr.	WR	6-4	190	FR-HS	Baton Rouge, La. (Catholic HS)
3	Major Burns	S	6-2	193	JR-2L	Baton Rouge, La. (Madison Prep Academy/Georgia)
3	Malik Nabers	WR	6-0	200	JR-2L	Lafayette, La. (Southside HS)
0	Rickie Collins	QB	6-2	200	FR-HS	Baton Rouge, La. (Woodlawn HS)
0	Denver Harris	CB	6-0	190	SO-TR	Houston, Texas (North Shore HS/Texas A&M)
1	Jaxon Howard	JACK		240	FR-HS	Crystal, Minn. (Robbinsdale Cooper HS)
1	Brian Thomas Jr.	WR	6-4	205	JR-2L	Walker, La. (Walker HS)
2	JK Johnson	CB	6-0	185	SO-TR	St. Louis, Mo. (De Smet Jesuit HS/Ohio State)
2	Kyle Parker	WR	5-11	194	FR-HS	Allen, Texas (Lovejoy HS)
3	Garrett Nussmeier	QB	6-2	205	SO-2L	Lake Charles, La. (Marcus HS)
3	Bradyn Swinson	JACK		252	JR-TR	Douglasville, Ga. (Chapel Hill HS/Oregon)
4	Jalen Brown	WR S	6-1 6-0	178 190	FR-HS	Miami, Fla. (Gulliver Prep School) lowa, La. (lowa HS/Marshall)
4 5	Andre' Sam	QB	6-1		SR-TR SO-SQ	, , , , , , , , , , , , , , , , , , ,
5 5	Matt O'Dowd	S	5-11	206	SO-3Q SO-2L	Plantation, Fla. (Marjory Stoneman Douglas HS) Lafayette, La. (Lafayette Christian Academy)
6	Sage Ryan George Hamsley	QB	6-5	220	FR-RS	Memphis, Tenn. (Memphis University School)
6	Da'Shawn Womack	DE	6-5	260	FR-HS	Baltimore, Md. (St. Frances Academy)
7	Chris Hilton Jr.	WR	6-0	190	SO-1L	Zachary, La. (Zachary HS)
7	Quad Wilson	S	5-9	160	JR-SQ	New Orleans, La. (Brandeis HS/McNeese)
8	Mekhi Wingo	DT	6-1	295	JR-1L	St. Louis, Mo. (De Smet HS/Missouri)
9	Jay Bramblett	P.	6-2	205	SR-1L	Tuscaloosa, Ala. (Hillcrest HS/Notre Dame)
9	Matthew Langlois	S	6-0	200	SO-1L	New Roads, La. (Catholic HS of Pointe Coupee)
21	Noah Cain	RB	5-11	220	SR-1L	Baton Rouge, La. (IMG Academy/Penn State)
21	Ryan Yaites	S	6-1	203	FR-HS	Denton, Texas (John H. Guyer HS)
22	Duce Chestnut	CB	5-11	205	JR-TR	Camden, N.J. (Camden HS/Syracuse)
22	Armoni Goodwin	RB	5-8	200	JR-2L	Birmingham, Ala. (Hewitt-Trussville HS)
23	Kylin Jackson	S	6-3	196	FR-HS	Clinton, La. (Zachary HS)
24	Zy Alexander	CB	6-2	188	JR-TR	Loreauville, La. (Loreauville HS/Southeastern Louisiana
24	Landon Ibieta	WR	5-11	195	FR-RS	Mandeville, La. (Mandeville HS)
25	Trey Holly	RB	5-7	192	FR-HS	Farmerville, La. (Union Parish HS)
25	Javien Toviano	S	6-1	201	FR-HS	Arlington, Texas (Martin HS)
26	Cowinn Helaire	WR	5-9	156	FR-RS	Lafayette, La. (Lafayette Christian Academy)
26	Ashton Stamps	CB	6-0	188	FR-HS	Harvey, La. (Archbishop Rummel HS)
27	Josh Williams	RB	5-9	203	SR-3L	Houston, Texas (The Kinkaid School)
28	Kaleb Jackson	RB	6-0	225	FR-HS	Baton Rouge, La. (Liberty Magnet HS)
29	Jeremiah Hughes	CB	6-0	187	FR-HS	North Las Vegas, Nev. (Bishop Gorman HS)
30	Malachi Lane	RB	6-0	221	SO-SQ	Spring Branch, Texas (Smithson Valley HS)
30	Greg Penn III	LB	6-2 5-11	235	JR-2L	Baltimore, Md. (DeMatha Catholic HS)
31 31	Nathan Dibert	PK CB		216	SO-1L	Hartland, Mich. (Hartland HS) Atlanta, Ga. (North Gwinnett HS)
31 32	Everett Garard Tre Bradford	CB RB	5-10 6-0	184 208	SO-SQ SO-1L	Atlanta, Ga. (North Gwinnett HS) Dallas, Texas (Lancaster HS)
33	Javen Nicholas	WR	5-9	182	FR-RS	New Orleans, La. (St. Augustine HS)
33 33	West Weeks	LB	6-2	235	JR-1L	Watkinsville, Ga. (Oconee County HS/Virginia)
34	Damian Ramos	PK	6-2	186	SO-1L	Baltimore, Md. (St. Paul's HS)
34	Ryan Robinson Jr.	CB	5-11	180	FR-HS	New Orleans, La. (Edna Karr HS)
35	Sai'vion Jones	DE	6-6	280	JR-2L	Vacherie, La. (St. James HS)
36	Aidan Corbello	PK	5-8	176	FR-HS	New Orleans, La. (Jesuit HS)
38	Darian Blount	CB	6-3	170	FR-HS	New Orleans, La. (Holy Cross HS)
38	Peyton Todd	P	6-5	240	SO-SQ	West Monroe, La. (West Monroe HS)
39	Tyson Short	S	6-2	208	FR-HS	San Antonio, Texas (Brandeis HS)
10	Whit Weeks	LB	6-3	222	FR-HS	Watkinsville, Ga. (Oconee County HS)
41	Welton Spottsville	S	6-0	222	JR-TR	Havelock, N.C. (Havelock HS/Kennesaw St.)
42	Lane Blue	DE	6-0	260	SO-1L	Chatham, La. (Neville HS)
13	Matt Jayne	LB	5-8	200	JR-SQ	Kenner, La. (John Curtis HS/McNeese)
14	Christian Brathwaite	LB	6-1	217	FR-HS	Cypress, Texas (Cypress Ranch HS)
14	Slade Roy	SNP	6-3	225	JR-1L	Charlotte, N.C. (South Mecklenburg HS/East Carolina
45	Jake Davis	SNP	6-1	215	FR-RS	Austin, Texas (Westwood HS)
	Ci\/auai Datauaau	TE	6-5	256	SO-SQ	Highlands Ranch, Colo. (Valor Christian HS)
45 46	GiVanni Peterson Badger Hargett	TE P	5-8	180	FR-HS	Lafayette, La. (Ascension Episcopal HS)

Alphabetical Roster

NO.	NAME	POS.
47	Aristotle Abraham II	S
71	Tyree Adams	OL
24	Zy Alexander	CB
6	Jordan Allen	S
1	Aaron Anderson	WR
75	Braden Augustus	OL
38	Darian Blount	CB
42 67	Lane Blue Bo Bordelon	DE
32	Tre Bradford	OT RB
19	Jay Bramblett	P
44	Christian Brathwaite	LB
3	Greg Brooks Jr.	S
14	Jalen Brown	WR
8	Major Burns	S
21	Noah Cain	RB
66	Will Campbell	OT
97	Dylan Carpenter	JACK
79	DJ Chester	С
22	Duce Chestnut	CB
80	Gregory Clayton Jr.	WR
10	Rickie Collins	QB
36	Aidan Corbello	PK
5 45	Jayden Daniels	QB
72	Jake Davis Garrett Dellinger	SNP OL
31	Nathan Dibert	PK
3	Logan Diggs	RB
4	John Emery Jr.	RB
49	Jonathan Ferguson	SNP
70	Miles Frazier	OG
31	Everett Garard	СВ
89	Connor Gilbreath	TE
22	Armoni Goodwin	RB
90	Jacobian Guillory	DT
16	George Hamsley	QB
46	Badger Hargett	Р
10	Denver Harris	СВ
53	Lance Heard	OL
28 98	Cowinn Helaire	WR DT
95	Preston Hickey Tygee Hill	DT
17	Chris Hilton Jr.	WR
25	Trey Holly	RB
11	Jaxon Howard	LB
29	Jeremiah Hughes	СВ
24	Landon Ibieta	WR
55	Jake Ibieta	DE
23	Kylin Jackson	S
26	Kaleb Jackson	RB
43	Matt Jayne	LB
99	Jordan Jefferson	DT
12	JK Johnson	CB
35	Sai'vion Jones	DE
50 91	Emery Jones Jr.	OT/G DE
2	JC Kwasny Kyren Lacy	WR
30	Malachi Lane	RB
19	Matthew Langlois	S
81	Bryce Langston	DT
46	Shelby Lee Jr.	LB
96	Jalen Lee	DT
85	Gabe Leonards	TE
54	Martin Lunsford	LB
78	Mason Lunsford	OL
55	Kimo Makane'ole	OL
52	Princeton Malbrue	LB
84	Mac Markway	TE
77	Marlon Martinez	OL
83	Jackson McGohan	TE

2023 LSU Fighting Tigers (

Numerical Roster

NO.	NAME	POS.	HT.	WT.	CLASS-EXP	HOMETOWN (HIGH SCHOOL/PREVIOUS SCHOOL)
46	Shelby Lee Jr.	LB	6-0	230	JR-SQ	DeSoto, Texas (DeSoto HS)
47	Aristotle Abraham II	S	5-11	190	SO-SQ	Mansfield, Texas (Lake Ridge HS)
48	Sloan Wright	LB	6-1	235	JR-SQ	Lafayette, La. (St. Thomas More HS)
49	Jonathan Ferguson	SNP	6-2	227	SO-SQ	Sacramento, Calif. (Davis Senior HS)
50	Emery Jones Jr.	OL	6-6	315	SO-1L	Baton Rouge, La. (Catholic HS)
52	Princeton Malbrue	LB	6-2	215	SO-1L	Carencro, La. (Lafayette Christian Academy/Northwestern St.)
52	Kobe Roberts	OL	6-5	287	JR-RS	Buford, Ga. (Mill Creek HS)
53	Lance Heard	OL	6-6	340	FR-HS	Monroe, La. (Neville HS)
54	Martin Lunsford	LB	6-0	196	FR-HS	Knoxville, Iowa (Marriotts Ridge HS)
55	Jake Ibieta	DE	6-1	238	FR-HS	Metairie, La. (Country Day HS)
55	Kimo Makane'ole	OL	6-4	310	SO-SQ	Niceville, Fla. (Niceville HS)
65	Paul Mubenga	OL	6-5	305	FR-HS	Buford, Ga. (Buford HS)
66	Will Campbell	OL	6-6	325	SO-1L	Monroe, La. (Neville HS)
67	Bo Bordelon	OL	6-6	310	FR-RS	Raceland, La. (Isidore Newman School)
68	Fitzgerald West Jr.	DT	6-3	285	FR-RS	Lafayette, La. (Lafayette Christian Academy)
69	Charles Turner III	OL	6-4	300	SR-3L	Canton, Ohio (IMG Academy)
70	Miles Frazier	OL	6-6	335	JR-1L	Chery Hill, N.J. (Milford Academy/Florida International)
71	Tyree Adams	OL	6-7	300	FR-HS	Marrero, La. (St. Augustine HS)
72	Garrett Dellinger	OL	6-5	325	JR-2L	Clarkston, Mich. (Clarkston HS)
75	Braden Augustus	OL	6-2	298	FR-HS	Baton Rouge, La. (The Dunham School)
76	Christian Stamps	OL	6-1	340	FR-HS	Metairie, La. (Archbishop Rummel HS)
77	Marlon Martinez	OL	6-5	330	SR-3L	Fort Lauderdale, Fla. (St. Thomas Aquinas HS)
78	Mason Lunsford	OL	6-7	300	JR-TR	Knoxville, lowa (Our Lady of Good Counsel HS/Maryland)
79	DJ Chester	OL	6-6	320	FR-HS	Conyers, Ga. (Eagle's Landing Christian Academy)
80	Gregory Clayton Jr.	WR	5-11	193	SR-1L	Lutcher, La. (Lutcher HS/UTSA)
81	Bryce Langston	DT	6-3	300	SO-SQ	Ocala, Fla. (Vanguard HS)
81	RJ Willis	WR	6-0	185	SO-SQ	Riverside, Calif. (Centennial HS)
82	Khai Prean	WR	6-0	202	FR-HS	Belle Rose, La. (St. James HS)
83	Jackson McGohan	TE	6-4	235	FR-HS	Miamisburg, Ohio (Miamisburg HS)
84	Mac Markway	TE	6-4	250	FR-HS	St. Louis, Mo. (De Smet Jesuit HS)
85	Gabe Leonards	TE	6-2	226	SO-SQ	Crowley, La. (Notre Dame HS)
86	Mason Taylor	TE	6-6	255	SO-1L	Plantation, Fla. (St. Thomas Aquinas HS)
87	Noah Nash	WR	5-11	182	SO-SQ	Baton Rouge, La. (Catholic HS)
88	Ka'Morreun Pimpton	TE	6-6	242	FR-HS	Fort Worth, Texas (North Crowley HS)
89	Connor Gilbreath	TE	6-5	272	SO-JC	Redding, Calif. (University Prep HS/Butte College)
90	Jacobian Guillory	DT	6-2	320	JR-2L	Alexandria, La. (Alexandria Senior HS)
91	JC Kwasny	DE	6-3	219	FR-HS	Madison, Miss. (Madison-Ridgeland Academy)
93	Quency Wiggins	DE	6-6	265	FR-RS	Napoleonville, La. (Madison Prep Academy)
94	Paris Shand	DE	6-5	280	JR-TR	Toronto, Ontario, Canada (The Loomis Chaffee School/Arizona)
95	Tygee Hill	DT	6-3	288	FR-RS	New Orleans, La. (Edna Karr HS)
96	Jalen Lee	DT	6-3	308	JR-TR	Watson, La. (Live Oak HS/Florida)
97	Dylan Carpenter	JACK		248	FR-HS	St. Amant, La. (St. Amant HS)
98	Preston Hickey	DT	6-1	300	FR-TR	Mandeville, La. (St. Paul's HS/Oklahoma State)
99	Jordan Jefferson	DT	6-4	317	SR-TR	Navarre, Fla. (Navarre HS/West Virginia)

Alphabetical Roster

NO.	NAME	POS.
65	Paul Mubenga	OL
8	Malik Nabers	WR
87	Noah Nash	WR
33	Javen Nicholas	WR
13	Garrett Nussmeier	QB
15	Matt O'Dowd	QB
2	Ovie Oghoufo	JACK
12	Kyle Parker	WR
30	Greg Penn III	LB
4	Harold Perkins Jr.	LB
45	GiVanni Peterson	TE
88	Ka'Morreun Pimpton	TE
82	Khai Prean	WR
34	Damian Ramos	PK
52	Kobe Roberts	OL
34	Ryan Robinson Jr.	CB
44	Slade Roy	SNP
15	Sage Ryan	S
14	Andre' Sam	S
6	Shelton Sampson Jr.	WR
94	Paris Shand	DE
39	Tyson Short	S
0	Maason Smith	DT
1	Omar Speights	LB
41	Welton Spottsville	S
26	Ashton Stamps	CB
76	Christian Stamps	OL
13	Bradyn Swinson	JACK
86	Mason Taylor	TE
11	Brian Thomas Jr.	WR
38	Peyton Todd	Р
25	Javien Toviano	S
69	Charles Turner III	С
33	West Weeks	LB
40	Whit Weeks	LB
5	Laterrance Welch	CB
68	Fitzgerald West Jr.	DT
93	Quency Wiggins	DE
27	Josh Williams	RB
81	RJ Willis	WR
16	Quad Wilson	S
18	Mekhi Wingo	DT
17	Da'Shawn Womack	DE
48	Sloan Wright	LB
21	Ryan Yaites	S

Pronunciation Guide

NO.	NAME	PRONUNCIATION
44	Christian Braithwaite	brath-wait
72	Garrett Dellinger	dell-in-ger
31	Nathan Dibert	die-bert
31	Everett Garard	guh-rard
90	Jacobian Guillory	Juh-cō-bē-an
95	Tygee Hill	tie-gee
24	Landon Ibieta	eye-bee-et-uh
55	Jake Ibieta	eye-bee-et-uh
35	Sai'vion Jones	say-vee-ahn
2	Kyren Lacy	kie-ren
14	Matthew Langlois	lan-wah
55	Kimo Makane'ole	key-moe mack-uh-nay-oh-lay
52	Princeton Malbrue	mahl-brew

NO.	NAME	PRONUNCIATION	
65	Paul Mubenga	moo-bing-uh	
8	Malik Nabers	muh-leek nay-bers	
13	Garrett Nussmeier	nuss-my-er	
2	Ovie Oghoufo	OH-vee uh-GO-fu	
88	Ka'Morreun Pimpton	kuh-more-ee-un	
82	Khai Prean	kie preen	
34	Damian Ramos	RAH-mōs	
0	Maason Smith	may-sun	
1	Omar Speights	spates	
13	Bradyn Swinson	bray-din	
92	Mekhi Wingo	muh-kye	
17	Da'Shawn Womack	duh-shawn	



Tyree Adams 6-6 · 282 · Fr. · HS Marrero, La. (St. Augustine)

HIGH SCHOOL

A four-star offensive lineman from St. Augustine High School in New Orleans ... Ranked No. 14 at his position nationally and as Louisiana's No. 11 overall prospect in the On3 composite ... Listed at No. 7 nationally his position and No. 7 in the state by Rivals.com ... Position coach at St. Augustine was former LSU center Elliott Porter ... First team all-district 9-5A as a senior in 2022 ... Graduate of same high school that produced LSU greats Leonard Fournette and Tyrann Mathieu along with current Tiger coaches Cortez Hankton, Frank Wilson and Carter Sheridan.



Zy Alexander

Cornerback 6-2 · 188 · Jr.-Trf. Loreauville, La. (Loreauville HS/Southeastern Louisiana)

- · 2022 First Team All-Southland Conference
- · 2021 Second Team FCS All-America (Stats Perform)
- · 2021 Third Team FCS All-America (AP)
- · 2021 First Team All-Southland Conference
- · 2021 First Team All-Louisiana

Transfer from Southeastern Louisiana where he was a 3-year starter for the Lions ... Helped the Lions to back-to-back appearances in the FCS Playoffs in 2021 and 2022 ... Lions went 9-4 in both 2021 and 2022, falling in the second round of the FCS Playoffs each year ... Twice named first team All-Southland Conference ... Earned All-America honors in 2021 ... Appeared in 31 games at Southeastern, registering 97 tackles, 12 pass breakups and 9 interceptions ... Enrolled at LSU during the spring and took part in spring practice ... Majoring in sport administration.

JUNIOR SEASON (2023)

Recorded five tackles and one INT vs. Army ... Led Tigers in tackles vs. Auburn with eight stops and two PBUs ... LSU's leading tackler at Missouri with seven total stops ... Posted two tackles and two PBUs at Ole Miss ... Recorded five tackles, one interception and one PBU vs. Arkansas ... Logged three tackles at Mississippi State in starting corner role ... Started at cornerback vs. Grambling, recording a team-best six tackles with two PBUs ... Recorded his first careeer start in the season opener against Florida State and finished with seven tackles.

7Y ALEXANDERS' CAREER HIGHS

Tackles: 9 at Southern Illinois, 2020 (at Southeastern) Interceptions: 1, 11x (Last: vs. Army, 2023) (at LSU) Passes Defended: 2, three times (Last: at Ole Miss, 2023) (at LSU)

ZY ALEXANDER'S CAREER STATS

YEAR	G	UT	ΑT	TT	TFL	Sacks	PBU	QBH	INT	FF	FR
2020 (SLU)	6	22	9	31	0	0	1	0	0	1	0
2021 (SLU)	13	32	7	39	0	0	7	0	6-43	1	0
2022 (SLU)	12	20	7	27	0	0	4	0	3-95	0	0
2023 (LSU)	8	30	13	43	0	0	7	0	2-28	0	0
Totals	39	104	36	140	0	0	19	0	11-166	2	0



Jordan Allen 5-11 · 195 · Fr./RS Lafayette, La. (Lafayette Christian Academy)

Talented defensive back who was part of Brian Kelly's first signing class at LSU ... Redshirted as a true freshman in 2022 after appearing in 4 games ... Can play a variety of positions on the field, but should be a contributor in the secondary for the Tigers in 2023 ... Majoring in sport administration.

TRUE FRESHMAN SEASON (2022)

Appeared in 4 games, seeing action in both the secondary and special teams ... Played against Southern, Mississippi State, New Mexico, and Purdue in the Citrus Bowl ... Recorded 2 tackles.

Standout defensive back at Lafayette Christian Academy ... Ranked as a three-star cornerback by ESPN, Rivals and 247Sports ... Helped LCA to a 10-1 record and a Division III state championship in 2020 where the Knights defeated St. Charles, 12-7 ... Team advanced to Division III state title game in 2021 ...

Ranked No. 20 overall prospect from the state of Louisiana by 247Sports ... Coached by former LSU standout linebacker Trey Faulk

JORDAN ALLEN'S CAREER HIGHS

Tackles: 1, 2x (Last: vs. Purdue, 2023 Citrus Bowl; First: vs. Southern) Tackles for Loss: 0 Sacks: 0 Interceptions: 0

JORDAN ALLEN'S CAREER DEFENSIVE STATS

YEAR	G-GS	UT	ΑT	TT	TFL	Sacks	PBU	QBH	INT	FF	FR
2022	4-0	2	0	2	0-0	0-0	0	0	0	0	0
2023	2-0	0	0	0	0-0	0-0	0	0	0	0	0
Totals	6-0	2	0	2	0-0	0-0	0	0	0	0	0



Aaron Anderson Wide Receiver/Return Specialist

5-8 · 180 · Fr.-Trf. New Orleans, La. (Edna Karr HS/Alabama)

One of the nation's top prep wide receivers for the Class of 2022 ... Native of New Orleans and prepped at Edna Karr High School ... Spent one season at Alabama and redshirted after appearing in one game for the Crimson Tide in 2022 ... Officially transferred to LSU in December of 2022 ... Took part in spring practice ... Tremendous speed and change-of-direction ability ... Will help LSU in the return game ... Majoring in sport administration.

SOPHOMORE SEASON (2023)

Recorded two catches for 12 yards vs. Army ... Caught two passes for 14 yards vs. Auburn ... Logged two catches for 14 yards vs. Arkansas ... Started at wide receiver at Mississippi State and caught one pass for -1 yard ... Caught four passes for 13 yards in Week 2 vs. Grambling ... Started in the season opener against Florida State at receiver and kick returner; recorded the first reception of his collegiate career for 7 yards and added 3 kick returns for 39 yards.

AARON ANDERSON'S CAREER STATS

YEAR	G-GS	REC.	YDS.	TD	LG
2022 (Alabama)	1-0	0	0	0	0
2023 (LSU)	7-2	12	59	0	14
Total	8-2	12	59	0	14



Bo Bordelon 6-6 · 295 · Fr./RS

Raceland, La. (Newman High School)

· 2022 First-Year SEC Academic Honor Roll

Talented offensive lineman who is a second-generation Tiger ... Following in the footsteps of his dad Ben Bordelon, who was a standout offensive lineman for the Tigers in the 1990s ... Versatile player who can lineup at any position on the offensive line ... He called signing with LSU as a "dream come true" ... Redshirted as a true freshman in 2022 after appearing in 3 games ... Played a total of 15 snaps as a true freshman ... Took part in LSU's Study Abroad program in May of 2023 when he joined 10 of his teammates on a 10-day trip to Senegal ... Named to the First-Year SEC Academic Honor Roll ... Majoring in management.

REDSHIRT FRESHMAN SEASON (2023)

Played as a back-up tackle in Week 2 vs. Grambling and in Week 8 vs. Army.

TRUE FRESHMAN SEASON (2022)

 $Redshirted \ as \ a \ true \ freshman \dots Appeared \ in \ 3 \ games - Southern, New \ Mexico \ and \ Purdue \ in \ the \ Citrus$ Bowl ... Logged a total of 15 snaps ... Played season-high 8 snaps vs. Southern in his LSU debut ... Played 3 offensive snaps vs. New Mexico and 4 vs. Purdue.

HIGH SCHOOL

One of the top offensive linemen in the state of Louisiana for the Class of 2022 ... Played final two seasons at Newman in New Orleans after transferring from E.D. White ... Helped Newman to backto-back appearances in the Louisiana Division III state semifinals in 2020 and 2021 ... Team posted a 9-1 mark in 2020 ... Rated a four-star prospect by ESPN and Rivals and three-stars by 247sports... No. 27 prospect state-wide and No. 45 in the nation by 247sports... Named to the 2022 Under Armour All-America game roster... Father, Ben Bordelon, was an All-SEC lineman for the Tigers in the 1990s and played professionally for the San Diego Chargers.



Tre Bradford 6-0 · 190 · So./1L **Dallas, Texas (Lancaster High School)**

Returned the LSU football team in the summer of 2023 after a two-year absence ... Originally signed with the Tigers as part of the class of 2020 ... He played in 5 games in 2020 and then saw action in 1 contest in 2021 before withdrawing from school following the season ... Spent the summer of 2022 on the roster at Oklahoma before returning to school at LSU.

SOPHOMORE SEASON (2023)

Opened season as the starter at running back against Florida State ... Hauled in a 55-yard pass from Jayden Daniels on a wheel route on LSU's first play from scrimmage against Florida State ... Rushed 4 times for 1 yard vs. the Seminoles ... Scored first rushing TD of LSU career late in first quarter against Seminoles on a 1-yard run, tying the game at 7-7.

Tre Bradford's Career Highs

Rushing attempts: 9 vs. Ole Miss, 2020 Rushing yards: 53 vs. Ole Miss, 2020 Rushing TDs: 1 vs. Florida State, 2023

Long rush: 12 vs. Ole Miss, 2023

Receptions: 1, 2x (Last: vs. Florida State, 2023; First: at Florida, 2020)

Receiving Yards: 55 vs. Florida State, 2023 Receiving TDs: 1 at Florida, 2020 Long reception: 55 vs. Florida State, 2023

TRE BRADFORD'S CAREER RUSHING STATISTICS

YEAR	G-GS	No.	Yards	TD	Lo
2020	5-1	10	58	0	12
2021	1-0	2	11	0	6
2022		DI	NP –		
2023	1-1	4	1	0	4
Totals	7-2	16	70	O	12

TRE BRADFORD'S CAREER RECEIVING STATISTICS

Year	No.	Yards	TD	Lon
2020	3	13	1	12
2021	0	0	0	0
2022		DNP -		
2023	1	55	0	55
TOTAL	4	68	1	55



Jay Bramblett 6-2 · 202 · Sr./1L Tuscaloosa, Ala. (Hillcrest High School/ Notre Dame)

- · 2023 Second Team CSC Academic All-America
- · 2023 Hampshire Honor Society (National Football Foundation)

One of the nation's top punters entering the 2023 seasons \dots Will play his fifth season of college football in 2023 \dots Transferred to LSU from Notre Dame for the 2022 season after serving as the punter for the Irish for 3 years ... Entered final season of college football with a 42.2 career average on 213 punts ... 67 of his punts were downed inside the 20-yard line, including 18 last year at LSU ... His 44.51 average last year with the Tigers ranks No. 7 on LSU's single-season Top 10 list ... Earned second team Academic All-America honors in 2022 ... Also serves as LSU's holder on placekicks ... At Notre Dame, averaged 41.6 yards on 164 punts in his 3 seasons with the Irish ... Native of Tuscaloosa, Alabama ... Punted and played quarterback at Hillcrest High School ... Received his undergraduate degree from Notre Dame and is pursuing a Master's degree at LSU in leadership and human resource development ... Has 44 career punts of 50 yards or longer with a long of 72 yards against Wisconsin in 2021

FIFTH-YEAR SENIOR SEASON (2023 at LSU)

Punted once for 41 yards vs. Army ... Punted once for 44 yards vs. Auburn ... Punted three times for a 43.7 yard average at Missouri, including a 57-yarder and two kicks inside the 20-yard line ... Logged three punts for a 43.3 yard average at Ole Miss, with one punt downed inside the 20-yard line ... Punted twice for a 38.0 yard average vs. Arkansas ... Recorded two punts for a 38.5 yard average at Mississippi State ... Punted three times in the season opener against Florida State with two being downed inside the 20, including one on the 1-yard line ... Averaged 45.0 yards with a long kick of 65 yards.

JAY BRAMBLETT'S CAREER HIGHS

Punts: 10 at Michigan, 2019 (at Notre Dame) Punting Yards: 423 at Michigan, 2019 (at Notre Dame) Average: 54.0 vs. Tennessee, 2022 (at LSU) Longest Punt: 72 vs. Wisconsin, 2021 (at Notre Dame) Punts Inside 20: 4, 3x (Last: at Auburn, 2022) (at LSU)

IAV RD	AMRI FTT'S	CARFER	DIINTING	STATISTICS

Year	G	No.	Yds.	Avg.	LG	TB	FC	120	50+
2019 (Notre Dame)	13	63	2,485	39.4	61	2	24	18	5
2020 (Notre Dame)	12	43	1,839	42.8	59	1	15	12	10
2021 (Notre Dame)	13	58	2,502	43.1	72	3	22	19	13
2022 (LSU)	14	49	2,181	44.5	66	4	17	18	15
2023	8	15	634	42.3	65	1	4	5	2
Notre Dame Totals	38	164	6,826	41.6	72	6	61	49	28
LSU Totals	22	64	2,815	44.0	66	5	21	23	17
College Totals	60	228	9,641	42.3	72	11	82	72	45



Christian Brathwaite 6-1 · 213 · Fr. · HS

TRUE FRESHMAN SEASON (2023)

Recorded two tackles vs. Auburn ... Made collegiate debut at Missouri in Week 6 and posted one stop.

Cypress, Texas (Cypress Ranch)

HIGH SCHOOL

Versatile linebacker from Cypress Banch High School Bated with 4-stars from ESPN com and 247Sports ... Ranked as the No. 10 player at his position nationally by ESPN.com and No. 20 by Rivals. com ... Logged 104 tackles, 12 tackles for loss and 9 sacks as a senior in 2022 ... Blocked a kick on special teams to go along with an interception and a pair of forced fumbles ... Junior season was slowed due to injuries ... Had 38 tackles and 2 tackles for loss as a sophomore in 2020.



Greg Brooks Jr.
Defensive Back 5-10 · 187 · Sr./1L Harvey, La. (West Jefferson High School/Arkansas)

All-around outstanding player in the secondary who made an immediate impact in his first year at LSU in 2022 ... Has the ability to make plays all over the field ... Equally as effective defending the pass or the run ... Transferred to LSU after starting for three years in the defensive backfield at Arkansas from 2019-21 ... Native of Harvey, La., and prepped at West Jefferson High School ... Started 13 of 14 games in his first year with the Tigers and entered his final season of college ball with 48 appearances and 44 starts ... Started 31 of the games he appeared in at Arkansas ... Prior to LSU, racked up 112 tackles, 5.5 tackles for loss, broke up 12 passes and hauled in 4 interceptions ... Helped turn around an Arkansas program that didn't win a conference game in 2019 to winning nine games, including a victory over Penn State in the Outback Bowl in 2021 ... Entered 2023 with career totals of 178 tackles, 8.5 tackles for loss, 15 pass breakups and 6 interceptions ... Majoring in sport administration.

SENIOR SEASON (2023)

Posted four tackles in Week 2 vs. Grambling .. Started in the season opener against Florida State; recorded four tackles and broke up two passes.

HIGH SCHOOL

Four-star prospect by Rivals and ESPN at West Jefferson High School ... Rated as the No. 35 cornerback in the nation and 18th overall in the state of Louisiana by ESPN ... Four-year varsity letterwinner at West Jefferson High School in Harvey, Louisiana ... Racked up 55 tackles and five interceptions as a junior in 2017 for the Buccaneers ... Father Greg Brooks Sr. played collegiate football as a defensive back for one year at Michigan and three seasons at Southern Miss before being drafted in the sixth round of the 2004 NFL Draft by the Cincinnati Bengals.

GREG BROOKS JR. CAREER HIGHS

Tackles: 10 vs. Tennessee, 2022 (at LSU) Tackles for loss: 1.5 vs. Ole Miss, 2020 (at Arkansas) Sacks: 1 vs. New Mexico, 2022 (at LSU) Interceptions: 1, 6x (Last: 1 vs. Purdue, 2023 Citrus Bowl) (at LSU)

CDEC ROOMS ID CADEED STATISTICS

GREG BROOKS JR. CAREER STATISTICS											
YEAR	G-GS	UT	ΑT	TT	TFL	Sacks	PBU	QBH	INT	FF	FR
2019 (Arkansas)	12-12	13	12	25	0	0	4	0	1	0	0
2020 (Arkansas)	9-8	22	17	39	3	0	3	0	2	0	0
2021 (Arkansas)	13-11	23	25	48	2.5	0	5	0	1	0	0
2022 (LSU)	14-13	34	32	66	3.0-11	1-3	3	0	2-30	1	0
2023 (LSU)	2-1	1	7	8	0.5-1	0	2	1	0	0	0
Arkansas Totals	34-31	58	54	112	5.5	0	12	0	4	0	0
LSU Totals	16-14	35	39	74	3.5-12	1-3	5	1	2-30	1	0
College Totals	50-45	93	93	186	9.0	1	17	1	6	1	0

8



Jalen Brown Wide Receiver 6-1 · 173 · Fr. · HS Miami, Fla. (Gulliver Prep)

Graduated early from high school and enrolled at LSU in January ... Took part in spring practice ... Majoring in sport administration.

One of the nation's top receiver prospects for the Class of 2023 ... A consensus 4-star receiver who is ranked as high as No. 11 nationally at his position by ESPN.com ... In On3 composite rankings, rated No. 62 overall nationally and the No. 15 wide receiver ... In 6 games in 2022, caught 22 passes for 401 yards and 3 TDs ... Hauled in 111 passes during his prep career for 2,396 yards and 25 TDs Named to MaxPreps Junior All-American second-team offense... Also was a Miami Herald All-Dade 5A-IND selection... Team went 11-2 and made Florida's 4A State playoffs in 2021 after advancing to the semifinals in 2020 ... Also runs track... Regional champion in the 100-meter dash as a sophomore... A state qualifier in the 200-meter dash who has been clocked at 20.98.



Major Burns 6-2 · 190 · Jr. · 2L

Baton Rouge, La. (Madison Prep/University of Georgia)

Veteran team leader who is in his third season with the Tigers ... Played true freshman season at Georgia in 2020 ... Very vocal player who plays with tremendous confidence ... Makes others around him better with his play and leadership ... Flies to the football and is a ball hawk in the secondary ... Tenacious hitter ... Missed time due to injuries in both 2021 and 2022 ... Started first 5 games of the 2021 season before suffering a foot injury that sidelined him for remainder of year ... Started first 3 games in 2022 before an injury sidelined him for 5 games ... entering the 2023 season, he had appeared in 20 games (14 at LSU, 6 at Georgia) with 10 starts, all coming at LSU ... entering 2023, he had posted 68 career tackles, 3.5 tackles for loss and an interception ... Majoring in sport administration.

JUNIOR SEASON (2023)

Recorded six tackles and one QB hurry vs. Army ... Logged three tackles vs. Auburn ... Sealed win at Missouri with a 17-yard interception return for a TD with 34 seconds remaining in the game; also recorded four tackles in the contest ... Recorded 11 tackles and one PBU at Ole Miss ... Logged a careerhigh 12 tackles vs. Arkansas ... Posted two tackles, including 1.0 sack for -3 yards, at Mississippi State ... Recorded five tackles in Week 2 vs. Grambling ... Started in the seaosn opener against Florida State and recorded a team-high eight tackles

MAJOR BURNS' CAREER HIGHS

Tackles: 12 vs. Arkansas, 2023

Tackles for loss: 2 vs. Florida State, 2022

Sacks: 1.0 at Mississippi State, 2023

Interceptions: 1, 2x - at Missouri, 2023; vs. Central Michigan, 2021

MAJOR BURNS! CARFFR STATISTICS

0
0
0
0
0
0
0
0



Noah Cain **Running Back** 5-10 · 220 · Sr./1L Baton Rouge, La. (IMG Academy/Penn State)

- Penn State Graduate (Communications May, 2022)
- · 2021 Academic All-Big Ten
- · 2020 Academic All-Big Ten

Enters second year on LSU roster after transferring from Penn State ... Spent three years at Penn State before joining the Tigers for the 2022 season ... Made an immediate impact in debut season with the Tigers ... Key component in LSU's running game ... Powerful runner who also helps in both pass protection and catching the football out of the backfield ... Led all LSU running backs in touchdowns with 10 and finished third on the team in rushing yards with 409 ... Caught 9 passes for 76 yards ... In college career, has appeared in 38 games (24 at Penn State, 14 at LSU) with 11 starts (8 at Penn State, 3 at LSU) ... Has 1,199 career rushing yards and 22 rushing TDs (790 and 12 TDs at Penn State, 409 yards and 10 TDs at LSU) ... Two-time member of the Academic All-Big Ten team (2020 and 2021) ... Native of Baton Rouge ... Family was forced to relocate after Hurricane Katrina in 2005 ... Moved to Denton, Texas Prepped at Guyer High School in Texas before transferring to IMG Academy for his final two years of high school ... Graduated from Penn State in May of 2022 with a degree in communications ... Pursuing a master's degree at LSU ... Joined 10 of his teammates for LSU's Study Abroad trip in May of 2023 ... The group spent 10 days in Africa.

SENIOR SEASON (2023)

Logged seven carries for 40 yards and a two-yard TD vs. Army ... Rushed three times for 15 yards at Mississippi State ... Carried seven times for 33 yards vs. Grambling, scoring on a one-yard plunge ... Rushed for a touchdown in the season opener against Florida State.

NOAH CAIN'S CAREER RUSHING HIGHS

Rush attempts: 22 at lowa, 2019 (Penn State) Rushing yards: 105 vs. Purdue, 2019 (Penn State) Rushing TDs: 3 vs. Texas &AM, 2022 (LSU) Longest Rush: 49 vs. New Mexico, 2022 (LSU)

NOAH CAIN'S CAREER RECEIVING HIGHS

Receptions: 5 at Wisconsin, 2021 (Penn State) Receiving yards: 31 vs. Tennessee, 2022 (LSU) Touchdowns: 0

Long reception: 27 vs. Tennessee, 2022 (LSU)

NOAH CAIN'S CAREER RUSHING STATISTICS

YEAR	G-GS	Att.	Yards	TD	Long
2019 (Penn State)	10-1	84	443	8	27
2020 (Penn State)	1-1	3	13	0	7
2021 (Penn State)	13-6	106	350	4	34
2022 (LSU)	14-3	76	409	10	49 (TD)
2023 (LSU)	8-0	22	93	3	15
Penn State Totals	24-8	193	806	12	34
LSU Totals	22-3	98	502	13	49 (TD)
TOTAL	46-11	291	1,308	25	49 (TD)

DAN CAIN'S CAREER RECEIVING STATISTICS

NOAH CAIN'S CA	AREE	R REC	EIVIN	G ST	ATIST
YEAR	G	Att.	Yards	TD	Long
2019	10	7	52	0	20
2020	1	0	0	0	0
2021	13	17	102	0	16
2022	14	9	76	0	27
2023	8	0	0	0	0
Penn State Totals	24	24	154	0	20
LSU Totals	22	9	76	0	27
TOTAL	46	33	230	0	27

LSU



Will Campbell 6-6 · 325 · So./1L Monroe, La. (Neville High School)

- 2022 Freshman All-America (Football Writers Association of America)
- · 2022 True Freshman All-America (ESPN)
- · 2022 First Team Freshman All-America (College Football News)
- · 2022 Second Team All-SEC (Coaches)
- · 2022 Freshman All-SEC (Coaches)
- · 2022 SEC Offensive Lineman of the Week vs. Florida
- · 2022 LSU Offensive Lineman of the Year

Had as an impressive true freshman season as any player in LSU history ... Made an immediate impact when he joined the Tigers in January of 2022 as an early enrollee ... Took only a few spring practices before emerging as a player who couldn't be kept out of the lineup ... Joined right tackle Emery Jones and tight end Mason Taylor as 3 true freshman starters on offense for the Tigers in 2022 - the first time in school history an offensive lineup has featured 3 true freshmen as primary starters ... Named Freshman All-America by the Football Writers Association of America and College Football News and True Freshman All-America by ESPN ... Named second team All-SEC as well as being a member of the Freshman All-SEC Team ... Played every offensive snap in the 8 games he played against SEC opponents ... A true leader in every aspect ... Hard worker who never takes a play off, in game or in practice ... Brings toughness, a true understanding of the game, and size and strength to the field necessary to be a dominant offensive lineman in the SEC... Excels in every facet of offensive line play Has quick feet, good hands and displays outstanding technique ... Still improving and used the spring of 2023 to continue his development under the guidance of offensive line coach Brad Davis ... Entered the 2023 season with 13 appearances, all starts, and 882 offensive snaps to his credit ... His dad, Brian, played college football at East Texas State University (now Texas A&M-Commerce) ... Majoring in sport administration

SOPHOMORE SEASON (2023)

Starting left tackle for the Tigers in Weeks 1-8 vs. Florida State, Grambling, Mississippi State, Arkansas, Ole Miss, Missouri, Auburn and Army.



/lan Carpenter 6-4 · 234 · Fr. · HS St. Amant. La. (St. Amant)

TRUE FRESHMAN SEASON (2023)

Recorded one tackle vs. Army.

A consensus 3-star edge rusher from St. Amant High School ... Versatile defender who played linebacker, defensive end and edge rusher in high school ... Listed with 4-stars by On3 and ranked No. 31 at his position nationally ... Ranked No. 44 nationally at his position and No. 21 in the state of Louisiana by 247Sports ... Selected to the 2022 5A/4A All-Metro Football team for Baton Rouge following senior season ... First team All-District 5-5A in 2022 ... District 5-5A defensive most valuable player and Ascension Parish Defensive MVP in 2021 ... As a junior, recorded 29 QB hurries, 17 tackles for loss and 7 sacks



DJ Chester 6-4 · 315 · Fr. · HS Conyers, Ga. (Eagle's Landing Christian Academy)

TRUE FRESHMAN SEASON (2023)

Played significant snaps at center in LSU's win at Missouri after an injury to starting center Charles Turner III ... Made LSU debut as the back-up center in Week 2 vs. Grambling.



Duce Chestnut

6-0 · 198 · Jr. · Trf.

Camden, N.J. (Camden High School/Syracuse)

Joined the Tigers in the spring of 2023, transferring from Syracuse where he was a 2-year starter for the Orange ... Freshman All-America in 2021 as well as being runner-up for ACC Defensive Rookie of the Year ... 2-time All-ACC selection ... Started 24 games for the Orange with 83 tackles, 4 interceptions, 3.0 tackles for loss and 13 pass breakups ... Returned an interception 28 yards for a touchdown in win over Wagner in 2022 ... Name is Darian Chestnut, goes by "Duce" ... Majoring in sociology.

JUNIOR SEASON (2023 at LSU)

Posted two tackles vs. Arkansas ... Recorded 4 tackles and an interception in his LSU debut against Florida State in the season opener.

DUCE CHESTNUT'S CAREER HIGHS

Tackles: 8 vs. Ohio, 2021

Tackles for loss: 10 vs. Boston College, 2021 Interceptions: 1, 5x (Last: vs. Florida State, 2023)

DUCE CHESTNUT'S CAREER STATISTICS

YEAR	G-GS	UT	ΑT	TT	TFL	Sacks	PBU	QBH	INT	FF	FR
2021 (SU)	12-12	32	11	43	1.5-11	0-0	11	0	3-28	0	0
2022 (SU)	12-12	27	13	40	1.5-2	0-0	2	0	1-28	0	0
2023 (LSU) 3-0	4	0	4	1-4	0-0	0	0	1-2	0	0
Total	27-24	63	24	87	4.0-17	0-0	13	0	5-58	0	0



Gregory Clayton, Jr. Wide Receiver/Return Specialist 5-11 · 190 · Sr. · 1L Lutcher, La. (Lutcher High School/UT San Antonio)

Enters second year at LSU after transferring from Texas-San Antonio prior to the 2022 season ... Emerged as LSU's punt return specialist in week 2 and held that position for the remainder of the season Appeared in 12 games in 2022, returning 11 punts for 51 yards ... Also played on kickoff return for the Tigers ... Played in 3 career games at UTSA ... Standout prep career at Lutcher High School ... Played junior college ball at Navarro College (2018) and Trinity Valley Community College (2019) ... Majoring in general business

FIFTH-YEAR SENIOR SEASON (2023 at LSU)

Logged one punt return for 13 yards at Mississippi State ... Returned one punt for 22 yards and one kickoff for 14 yards in Week 2 vs. Grambling.


GREGORY CLAYTON'S CAREER HIGHS

Punt Returns: 3 vs. UAB, 2022

Punt Return Yards: 22 vs. Grambling, 2023 Long Punt Return: 22 vs. Grambling, 2023

GREGORY CLAYTON'S SPECIAL TEAMS STATISTICS

G-GS	Punt Returns	Yards	TD	Long	
3-0	0	0	0	0	
12-0	11	51	0	20	
7-0	2	35	0	22	
22-0	13	86	0	22	
	12-0 7-0	3-0 0 12-0 11 7-0 2	3-0 0 0 12-0 11 51 7-0 2 35	3-0 0 0 0 12-0 11 51 0 7-0 2 35 0	



Rickie Collins 6-2 · 195 · Fr. · HS Baton Rouge, La. (Woodlawn)

Dual threat guarterback who enrolled at LSU in January ... Participated in spring drills with the Tigers .. Rushed for 19 yards and completed 3-of-7 passes for 25 yards in LSU's spring game ... Took advantage of being an early enrollee by learning the playbook and studying under veteran quarterbacks Jayden Daniels and Garrett Nussmeier ... Majoring in mass communications.

TRUE FRESHMAN SEASON (2023)

Made LSU debut in Week 2 vs. Grambling, completing 2-of-2 passes for three yards and rushing three times for 19 yards.

10



Jayden Daniels
Quarterback San Bernadino, Calif. (Cajon HS/Arizona State)

- · 2023 Associated Press Midseason Second-Team All-American
- · 2023 SEC Offensive Player of the Week vs. Missouri
- · 2023 SEC Co-Offensive Player of the Week vs. Arkansas
- · 2023 SEC Co-Offensive Player of the Week vs. Mississippi State
- · 2022 SEC Offensive Player of the Week vs. Alabama
- · 2022 SEC Offensive Player of the Week vs. Ole Miss
- · 2022 Charles McClendon MVP Award Offense
- · 2022 Davey O'Brien Award Semifinalist
- · 2019 Sun Bowl MVP (at Arizona State)

One of the nation's top quarterbacks and was listed as the No. 1 quarterback in the SEC entering the 2023 season by several publications ... Has entered his fifth season as a starting collegiate quarterback – three at Arizona State and twp at LSU ... Tremendous all-around quarterback who can make plays with his arm and feet ... Outstanding at extending the play ... Can make all the throws necessary to win in the SEC ... Much more than just a running quarterback, used the spring to better develop his downfield passing ... Has used the offseason to get bigger and stronger, added nearly 20 pounds of good weight ... Confident player who has a command of the huddle and the offense ... Brings an authority element to the playing field ... Brian Kelly says Daniels has the "CLAP" effect on the offense - clear, loud, as an order, with pauses ... Team leader who makes everyone around him better ... Coming off a historic season for LSU quarterbacks as he set school records for rushing yards by a QB (885) and rushing TDs by a QB (11) ... He also became LSU's record holder for rushing and passing TDs in the same game, doing it six times – breaking Joe Burrow's previous mark of five ... Led all quarterbacks nationally in rushing yards with 885 and was one of only two QBs to rush for 800 yards and pass for 2,500 yards – along with John Rhys Plumlee of UCF ... Has led teams to three bowl appearances ... Passed for more than 6,000 yards and 32 touchdowns in 29 games with the Sun Devils and entered 2023 season at LSU with 8,938 career passing yards and 2,173 rushing yards ... Has accounted for 103 touchdowns during his career (74 passing and 29 rushing) ... Has six career 100-yard rushing games (4 at LSU, 2 at Arizona State) and 12 300-yard passing games (5 at Arizona State, 7 at LSU) ... He has rushed and passed for a touchdown 19 times (10 at LSU, 9 at Arizona State) ... Has a 34-17 mark as a starting quarterback, which includes a 16-6 record at LSU and 18-11 at Arizona State ... Graduated from Arizona State ... Pursuing a master's degree in liberal arts.

FIFTH-YEAR SENIOR SEASON (2023)

Played just the first half vs. Army and completed 11-of-15 passes for 279 yards and three TDs; also rushed for a one-yard score ... Completed 20-of-27 passes for 325 yards and three TDs in win over Auburn; also rushed 11 times for 93 yards ... Named SEC Offensive Player of the Week as he guided the offense to a total of 533 yards at Missouri; rushed 15 times for a career-high 130 yards and a 35-yard touchdown, and he completed 15-of-21 passes for 259 yards and three TDs ... Produced a phenomenal performance at Ole Miss, completing 27-of-36 passes for a career-best 414 yards and four touchdowns; also rushed 15 times for 99 yards and one TD ... Named SEC Co-Offensive Player of the Week (with South Carolina QB Spencer Rattler) for the second week in a row after completing 20-of-29 passes for 320 yards and four touchdowns, and rushingfor 36 yards, vs. Arkansas ... Became in the Arkansas game just the sixth QB in NCAA history to collect 10,000 career passing yards and 2,000 career rushing yards ... Named SEC Co-Offensive Player of the Week (with LSU teammate WR Malik Nabers), as he completed 30-of-34 passes for 361 yards and two touchdowns at Mississippi State; also rushed 15 times for 64 yards and two touchdowns ... completed his first 13 passes of the MSU game and recorded his ninth career 300-yard passing outing ... Fired a career-best five touchdown passes to lead Tigers to Week 2 win over Grambling, completing 18 of 24 passes for 269 yards ... Became the fourth Tiger to throw for at least five TDs in a single game, joining Zach Mettenberger (1x in 2013), Joe Burrow (6x in 2019) and Max Johnson (1x in 2021) as LSU quarterbacks to accomplish the feat ... Daniels passed for 347 yards and touchdown while rushing for 64 yards in season opener against Florida State ... The 411 total yards of offense was his LSU best ... Surpassed 3,000 yards in his LSU career and 9,000 yards for his collegiate career \dots His 347 passing yards was the most by an LSU player in a season opener.

JAYDEN DANIELS' 100-yard rushing games

130 at Missouri, Oct. 7, 2023 (LSU) 125 vs. UNLV, Sept. 11, 2021 (Arizona State) 121 vs. Ole Miss. Oct. 22 (LSU) 114 vs. Florida State, Sept. 4, 2022 (LSU) 111 vs. UAB, Nov. 19, 2022 (LSU) 111 vs. Southern Cal, Nov. 7, 2020 (Arizona State)

JAYDEN DANIELS' 300-YARD PASSING GAMES

414 at Ole Miss, Sept. 30, 2023 (LSU) 408 vs. Oregon, Nov. 23, 2019 (Arizona State) 363 vs. Washington State, Oct. 12, 2019 (Arizona State) 361 at Mississippi State, Sept. 16, 2023 (LSU) 349 at Florida, Oct. 15, 2022 (LSU) 347 vs. Florida State, Sept. 3, 2023 (LSU) 345 vs. Colorado, Sept. 21, 2019 (Arizona State) 334 at Oregon State, Nov. 16, 2019 (Arizona State) 325 vs. Auburn, Oct. 14, 2023 (LSU) 320 vs. Arkansas, Sept. 23, 2023 (LSU) 304 vs. Sacramento State, Sept. 6, 2019 (Arizona State) 300 vs. Tennessee, Oct. 8, 2022 (LSU)

JAYDEN DANIELS' 200-YARD PASSING GAMES/100-YARD RUSHING GAMES

Oct. 7, 2023 at Missouri (259 passing, 130 rushing) Sept. 4, 2022 vs. Florida State (209 passing, 114 rushing) Oct. 22, 2022 vs. Ole Miss (248 passing, 121 rushing) Nov. 19, 2022 vs. UAB (297 passing, 111 rushing)

JAYDEN DANIELS' GAMES WITH RUSHING AND PASSING TD

Oct. 7, 2023 at Missouri (3 pass, 1 rush) Sept. 30, 2023 at Ole Miss (4 pass, 1 rush) Sept. 16, 2023 at Mississippi State (2 pass, 2 rush) Sept. 10, 2022 vs. Southern (1 rush, 3 pass) Sept. 17, 2022 vs. Mississippi State (1 rush, 1 pass) Oct. 15, 2022 at Florida (3 rush, 3 pass) Oct. 22, 2022 vs. Ole Miss (3 rush, 2 pass) Nov. 5, 2022 vs. Alabama (1 rush, 2 pass) Nov. 19, 2022 vs. UAB (1 rush, 1 pass) Oct. 16, 2021 at Utah (1 rush, 2 pass) Nov. 11, 2021 at Washington (1 rush, 1 pass) Nov. 27, 2021 vs. Arizona (1 rush, 2 pass) Dec. 5, 2020 vs. UCLA, (1 rush, 1 pass) Dec. 11, 2020 at Arizona (1 rush, 2 pass) Dec. 19, 2020 at Oregon State (2 rush, 1 pass) Aug. 29, 2019 vs. Kent State (1 rush, 2 pass) Oct. 12, 2019 vs. Washington State (1 rush, 3 pass)

Oct. 21, 2023 vs. Army (3 pass, 1 rush)

Oct. 26, 2019 at UCLA (1 rush, 3 pass)

JAYDEN DANIELS' LSU ACCOMPLISHMENTS OF NOTE

- · One of two players in FBS history to throw for 11,000 yards and rush for 2,000 yards in a career
- First LSU player to pass for 5,000 yards and rush for 1,000 yards in career
 One of four QBs in LSU history to throw at least five TDs in a game (vs. Grambling, 2023)
- Single-season record holder for rushing yards by a quarterback (885 in 2022)
- · Single-season record holder for rushing TDs by a quarterback (11 in 2022)
- · First player to rush for 3 TDs and pass for 3 TDs in a game decided in regulation (at Florida, 2022) First player to rush for 100 yards and pass for 200 yards in a game decided in regulation (vs. Florida State, 2022)
- · Became only player in school history to rush for 100 yards and pass for 200 yards in a game in same season when he did it a second time vs. Ole Miss (121 rush, 247 pass)
- Did it a third time in 2022 vs. UAB with 111 rushing yards and 297 passing yards
- First quarterback to lead LSU to wins at Auburn and at Florida in same season (2022)
- First quarterback to rush for a TD and pass for a TD in same game six times (2022)
 32 completions vs. Tennessee in 2022 ties for No. 3 in single-game LSU history
- · 28 TDs accounted for in 2022 ties for No. 4 in single-season LSU history
- · 3,798 yards of total offense (885 rushing, 2,913 passing) in 2022 ranks No. 2 in single-season LSU history
- · Led all QBs nationally in rushing yards in 2022 with 885 yards
- One of only 2 QBs nationally with 800-plus rushing yards and 2,500-plus passing yards in 2022

JAYDEN DANIELS' CAREER PASSING HIGHS

Pass attempts: 45 vs. Tennessee, 2022 (at LSU) Pass completions: 32 vs. Tennessee, 2022 (at LSU) Pass yards: 414 vs. at Ole Miss, 2023 (at LSU) Pass TDs: 5 vs. Grambling State, 2023 (at LSU) Had intercepted: 2, 4x (Last: vs. Arizona, 2021; First: vs. UNLV, 2021) Long pass: 86, 2x: vs. Army, 2023 (at LSU); vs. Washington State, 2019 (at Arizona State)

JAYDEN DANIELS' CAREER RUSHING HIGHS

Rush attempts: 23 vs. Ole Miss. 2022 (at LSU) Rush yards: 130 at Missouri, 2023 (at LSU)

Rush TDs: 3, 4x (Last: vs. Ole Miss, 2022; First: at Florida, 2022) (at LSU) Long rush: 55 at Ole Miss, 2023 (at LSU)

JAYDEN DANIELS' CAREER STATISTICS

YEAR	G-GS	COMP	ATT	INT	YDS	TD	LONG
2019 (Arizona State)	12-12	205	338	2	2,943	17	86 (TD)
2020 (Arizona State)	4-4	49	84	1	701	5	74
2021 (Arizona State)	13-13	197	301	10	2,380	10	65
2022 (LSU)	14-14	266	388	3	2,913	17	54 (TD)
2023 (LSU)	8-8	163	223	3	2,573	25	86 (TD)
Arizona State Totals	29-29	451	723	13	6,024	32	86 (TD)
LSU Totals	22-22	429	611	6	5,486	42	86 (TD)
College Totals	51-51	880	1,334	19	11,510	74	86 (TD)

RUSHING

YEAR	ATT	YDS	TD	LONG
2019 (Arizona State)	125	355	3	27
2020 (Arizona State)	33	223	4	53
2021 (Arizona State)	138	710	6	51
2022 (LSU)	186	885	11	37
2023 (LSU)	91	521	5	55
Arizona State Totals	296	1,288	13	53
LSU Totals	277	1,406	16	55
College Totals	573	2,694	29	55



Garrett Dellinger Offensive Line 6-5 · 320 · Jr. · 2L Clarkston, Mich. (Clarkston HS)

One of the most versatile offensive linemen on the LSU roster ... Can practically play any position on the line if needed ... Dominant offensive lineman who excels in both the running game and pass protection ... Opened the 2022 season as LSU's starting center ... Shifted to left guard the following week vs. Southern ... Made an immediate impact in 2021 after graduating high school early and enrolling at LSU

during the spring ... Participated in spring practice and used that time to get acclimated to the college game ... Started 4 games as a true freshman (3 at LT and 1 at LG) ... Has a constant motor and plays hard on every down ... Outstanding technique and has shown tremendous improvement under the direction of offensive line coach Brad Davis ... Has appeared in 24 games in his career, starting 13 times ... Starts have come at center (1), left tackle (3) and left guard (9) ... Majoring in finance.

JUNIOR SEASON (2023)

LSU's starting left quard in Weeks 1-6 vs. Florida State, Grambling, Mississippi State, Arkansas, Ole Miss, Missouri, Auburn and Army.



Nathan Dibert Placekicker/Kickoff Specialist 5-11 · 210 · So./1L Hartland, Mich. (Hartland High School)

- · 2022 Freshman All-SEC (Coaches)
- · 2022-23 First-Year SEC Academic Honor Roll

Made an immediate impact as a true freshman for the Tigers, serving as LSU's kickoff specialist for most of the year ... Took over kickoff duties against New Mexico in week 4 and never relinquished the role .. Backup to Damian Ramos on placekicks in 2022 ... Earned Freshman All-SEC honors as well as being named to the First-Year SEC Academic Honor Roll ... Strong leg with pinpoint accuracy ... Outstanding range ... One of the nation's top prep kickers in 2021 ... Majoring in construction management.

SOPHOMORE SEASON (2023)

 $\hbox{Kicked off 11 times for 705 yards (64.1 avg.) vs. Army with eight touchbacks ... Nine kickoffs for a 64.1 avg.) \\$ yard average and five touchbacks vs. Auburn ... Kicked off nine times for a 60.0 yard average with three touchbacks ... Eight kickoffs for a 59.1 yard average and six touchbacks at Ole Miss ... Seven kickoffs for a 57.6 yard average and four touchbacks vs. Arkansas ... Eight kickoffs for a 61.4 yard average at Mississippi State, including four touchbacks ... Kicked off 11 times vs. Grambling for an average of 59.7 yards, including three touchbacks.

NATHAN DIBERT'S CAREER HIGHS

Kickoffs: 11, 2x: vs. Army, 2023; vs. Grambling, 2023

Touchbacks: 8 vs. Army 2023 Kickoff Yards: 705 vs. Army, 2023

NATHAN DIBERT'S SPECIAL TEAMS STATISTICS

YEAR	G	Kickoffs	Yards	Avg.	Touchbacks	Out of Bounds
2022	11	60	3,825	63.8	38	3
2023	8	66	4,041	61.2	35	1
Totals	19	126	7,866	62.4	73	4



Logan DiggsRunning Back
6-0 · 214 · Jr./Trf Boutte, La. (Archbishop Rummel/Notre Dame)

Transferred to LSU from Notre Dame in May and joined the Tigers for the 2023 season ... Versatile running back who brings talent and experience to the position ... Rushed for over 1,000 yards and scored 7 TDs (4 rushing, 3 receiving) in his two years at Notre Dame ... Appeared in 20 games, starting 8 times, with the Irish Played 2021 season for Brian Kelly ... Standout prep running back at Rummel.

JUNIOR SEASON (2023 at LSU)

Six carries for 26 yards vs. Army, including a two-yard TD ... Logged 18 carries for 97 yards and a fiveyard TD vs. Auburn ... Rushed for a career-high 134 yards on 24 carries with a one-yard TD and a long of 34 yards ... Rushed for 101 yards on 19 carries at Ole Miss, and he scored twice on TD bursts of one and 12 yards; also caught two passes for 22 yards ... Led LSU with 97 yards on 14 carries vs. Arkansas ... Started game at Mississippi State and rushed nine times for 41 yards and caught three passes for 30 yards ... Made LSU debut in Week 2 vs. Grambling, rushing 15 times for 115 yards and a three-yard TD ... also caught one pass for 18 yards.

LOGAN DIGGS' CAREER RUSHING HIGHS

Rush attempts: 28 vs. UNLV, 2022 (Notre Dame) Rushing yards: 134 at Missouri, 2023 (LSU) Rushing TDs: 2 at Ole Mlss, 2023 (LSU) Longest Rush: 51 vs. Boston College, 2022 (Notre Dame)

LOGAN DIGGS' CAREER RECEIVING HIGHS

Receptions: 4 vs. Oklahoma State, 2022 Fiesta Bowl Receiving yards: 81 vs. South Carolina, 2022 Gator Bowl Touchdowns: 1, 3x (Last: vs. South Carolina, 2022 Gator Bowl) Long reception: 75 vs. South Carolina, 2022 Gator Bowl

LOGAN DIGGS' CAREER RUSHING STATISTICS

YEAR	G-GS	Att.	Yards	TD	Long
2021 (Notre Dame)	8-0	52	230	3	26
2022 (Notre Dame)	12-8	165	822	4	51
2023 (LSU)	7-7	105	611	6	35
TOTALS	27-15	322	1,663	13	51

LOGAN DIGGS' CAREER RECEIVING STATISTICS

YEAR	G	Rec.	Yards	: TD	Long
2021 (Notre Dame)	8	6	56	1	20
2022 (Notre Dame)	12	10	211	2	75 (TD)
2023 (LSU)	7	8	82	0	18
TOTALS	27	24	349	3	75 (TD)



John Emery Jr. Running Back 5-11 · 220 · Sr. · 3L St. Rose, La. (Destrehan High School)

Senior running back who is expected to be part of LSU's rotation at that position in 2023 ... One of the most talented and all-around gifted runners in the college football in 2023 ... Is an every-down back who can catch the ball out of the backfield and protect the quarterback on passing downs ... Explosive player with breakaway speed ... Won't get caught from behind ... Has the toughness to run between the tackles as well ... Excels when hitting the edge ... Entered 2023 having played in 30 games (5 starts) in his LSU career with 941 rushing yards and 13 touchdowns ... Sat out the 2021 season ... Majoring in

FIFTH-YEAR SENIOR SEASON (2023)

Logged six carries for 24 yards vs. Army ... Carried six times for 42 yards and a two-yard TD vs. Auburn; also caught one pass for 49 yards ... Rushed three times for 23 yards and caught one pass for 12 yards at Ole Miss ... Carried twice for three yards vs. Arkansas ... Rushed three times for seven yards in 2023 season debut at Mississippi State.

JOHN EMERY JR.'S CAREER RUSHING HIGHS

Rushing attempts: 18 vs. South Carolina, 2020 Rushing yards: 103 at Vanderbilt, 2020 Rushing TDs: 3 at Texas A&M, 2022 Long rush: 54 vs. Alabama, 2020

JOHN EMERY JR.'S CAREER RECEIVING HIGHS

Receptions: 4 vs. Utah State, 2019 Receiving yards: 49 vs. Auburn, 2023

Receiving TDs: 1, 2x (Last: vs. Alabama, 2022; First: at Florida, 2022)

Long reception: 49 vs. Auburn, 2023

JOHN EMERY JR.'S CAREER RUSHING STATISTICS

TEAR	6-65	NO.	Yaras	טו	Long
2019	10-0	39	188	4	39 (TD)
2020	9-3	75	378	3	54 (TD)
2021	0-0	0	0	0	0
2022	11-2	76	375	6	32
2023	5-0	20	99	1	17
TOTAL	35-5	210	1.040	14	54 (TD)

JOHN EMERY JR.'S CAREER RECEIVING STATISTICS

YEAR	Rec.	Yards	TD	Lon
2019	6	60	0	17
2020	14	73	0	11
2021	0	0	0	0
2022	13	129	2	39
2023	3	58	0	49
TOTAL	36	320	2	49



Miles Frazier Offensive Guard 6-5 · 325 · Jr. · 1L Cherry Hill, N.J. (Milford Academy/Florida International)

· 2021 Freshman All-America (at Florida International)

Didn't disappoint in his first year at LSU after transferring from Florida International, becoming a force on the offensive in 2022 ... Started all 14 games up front and helped the Tigers set the school mark for rushing TDs with 39 ... Played a key role in Jayden Daniels becoming LSU's single-season record holder for rushing yards and TDs by a quarterback ... Starts came at left guard (10), right guard (3) and right tackle (1) ... Dominant all-around offensive lineman ... Has versatility and excels in both the run and pass game ... Played every offensive snap in LSU's first 7 SEC games ... Entered second season with the Tigers having played 1,596 offensive snaps during his collegiate career (822 at LSU, 774 at Florida

12

International) ... Earned Freshman All-America honors in 2021 at Florida International ... Majoring in sport administration.

JUNIOR SEASON (2023 at LSU)

LSU's starter at right guard in Weeks 1-8 vs. Florida State, Grambing, Mississippi State, Arkansas, Ole Miss, Missouri, Auburn and Army.



Armoni Goodwin
Running Back
5-8 · 200 · Jr. · 2L
Birmingham, Ala. (Hewitt-Trusville HS)

Explosive runner who will be part of LSU's running back rotation in 2023 ... Development slowed due to injuries in each of his first two years ... Still a very elusive runner with tremendous upside ... Runner who makes defenders miss and is difficult to tackle ... Will be at full strength when the 2023 season starts ... Helps LSU in the passing game as well with great hands ... Has appeared in 13 games during his career with 3 starts, all coming in 2022 ... 322 career rushing yards and 5 TDs on 61 carries ... Majoring in interdisciplinary studies.

SOPHOMORE SEASON (2022)

Appeared in seven games with three starts ... Starts came against Southern, Mississippi State and New Mexico – all wins ... Rushed 45 times for 267 yards and 5 TDs ... In first career start, had career-highs for carries (12), yards (85) and TDs (2) in win over Southern ... Followed that with 9 carries for 76 yards, including a 47-yard TD, in win over Mississippi State ... Rushed for 24 yards and a pair of TDs in win over New Mexico ... Missed next 3 games with an injury ... Returned to action vs. Ole Miss with 55 yards on 8 carries ... Rushed 2 times for 6 yards vs. Arkansas but suffered season-ending injury in that game.

ARMONI GOODWIN'S CAREER RUSHING HIGHS

Rushing attempts: 12 vs. Southern, 2022 Rushing yards: 85 vs. Southern, 2022 Rushing TDs: 2, 2x (Last: vs. New Mexico, 2022; First: vs. Southern, 2022) Long rush: 47 vs. Mississippi State, 2022

ARMONI GOODWIN'S CAREER RECEIVING HIGHS

Receptions: 1, 6x (Last: vs. Ole Miss, 2022; First: at Mississippi State, 2021) Receiving yards: 14 vs. Mississippi State, 2022 Receiving TDs: 0

Long reception: 14 vs. Mississippi State, 2022

ARMONI GOODWIN'S CAREER RUSHING Statistics

YEAR	G-GS	No.	Yards	TD	Long
2021	6-0	16	65	0	21
2022	7-3	45	267	5	47 (TD)
TOTAL	13-3	61	322	5	47 (TD)

ARMONI GOODWIN'S CAREER Receiving Statistics

YEAR	Rec.	Yards	TD	Long
2021	2	5	0	3
2022	4	19	0	14
TOTAL	6	24	0	14



Jacobian Guillory
Defensive Tackle
6-2 · 320 · Jr. · 2L
Alexandria, La. (Alexandria High School)

Standout defensive tackle who has put himself in position for his best season as a Tiger in 2023 ... Enters third season at LSU ... Improves with each practice session and has continued to make his mark in the weight room as one of the strongest players on the team ... Has proven to be difficult to block with his low center of gravity and lower body strength ... A former two-time 5A state champion in the shot put in high school, once heaving it 55-feet, 5-inches ... A hard worker, he continues to work on flexibility and his technique ... Nickname is Tank ... Majoring in sport administration.

JUNIOR SEASON (2023)

Recorded four tackles vs. Army ... Posted on tackle vs. Auburn ... Recorded two tackles and one QB hurry at Ole Miss ... Logged one tackle vs. Arkansas ... Recorded one tackle vs. Grambling ... started in the season opener against Florida State and tallied five tackles.

JACOBIAN GUILLORY'S CAREER HIGHS

Tackles: 4 vs. Army, 2023 Tackles for loss: 1.0 vs. Kansas State, 2022 Texas Bowl Sacks: 0.5 vs. Central Michigan, 2021

JACOBIAN GUILLORY'S CAREER STATISTICS

YEAR	G-GS	UT	ΑT	TT	TFL	Sacks	PBU	QBH	INT	FF	FR
2020	1-0	0	0	0	0-0	0-0	0	0	0	0	0
2021	11-0	2	7	9	1.5-4	0.5-3	0	0	0	0	0
2022	14-2	4	10	14	0.5-1	0-0	0	1	0	0	0
2023	8-1	1	13	14	0-0	0-0	0	1	0	0	0
Total	34-3	7	30	37	2.0-5	0.5-3	0	2	0	0	O



Denver Harris
Cornerback
6-1-175-So.-Trf.

Houston, Texas (Northshore HS/Texas A&M)

Transfer cornerback from Texas A&M ... One of the nation's top cornerback prospects for the Class of 2022 ... Former 5-star recruit from Northshore High School in Houston ... Appeared in 5 games as a true freshman in 2022 ... Signed with the Tigers in December of 2022.

SOPHOMORE SEASON (2023 at LSU)

Recorded one tackle and one PBU at Ole Miss ... Logged five tackles vs. Arkansas ... Posted one tackle at Mississippi State ... Made LSU debut as a starting cornerback in Week 2 vs. Grambling, recording one PBU

DENVER HARRIS' CAREER HIGHS

Tackles: 5 vs. Arkansas, 2023 (LSU)

Interceptions: 0

Passes Defended: 2 at Mississippi State, 2022 (Texas A&M)

DENVER HARRIS' CAREER STATS (2022 at Texas A&M; 2023 at LSU)

YEAR	G-GS	UT	ΑT	TT	TFL	Sacks	PBU	QBH	INT	FF	FR	
2022	5-0	10	4	14	0	0	3	0	0	0	0	
2023	5-3	6	1	7	0	0	2	0	0	0	0	
Totals	10-3	16	5	21	0	0	5	0	0	0	0	



Lance Heard
Offensive Line
6-6 · 308 · Fr. · HS
Monroe, La. (Neville)

TRUE FRESHMAN SEASON (2023)

Made first career LSU start vs. Army at right tackle ... Stepped in at right tackle after an injury to Emery Jones Jr. vs. Auburn and played significant snaps in the victory ... Also played significant snaps in win at Mississippi State ... Made LSU debut as a reserve right tackle in Week 2 vs. Grambling.

HIGH SCHOOL

The top-rated player in LSU's Class of 2023 with 5-stars from On3 and 247Sports.com ... Ranked as Louisiana's No. 2 overall prospect in the On3 Composite ... Listed in the On3 Composite as the nation's No. 4 player at his position ... Played opposite of current LSU starting left tackle Will Campbell on Neville's 2021 team ... First team Class 4A All-State in both 2021 and 2022 ... Played both sides of the ball in high school ... Played two years at Neville after transferring from Bastrop High School, earning first team all-district honors as a defensive lineman ... Caught at TD pass in the Army All-American Game in December of 2022.



Tygee Hill
Defensive Tackle
6-2 · 285 · Fr./RS
New Orleans, La. (Edna Karr High School)

Young prospect who lends depth to the defensive line ... Redshirted as a true freshman in 2022 after appearing in 3 games ... Difficult to block and good and stopping the run ... Majoring in textiles/apparel and merchandising.

SOPHOMORE SEASON (2022)

Recorded a PBU vs. Army ... Logged two tackles in win vs. Auburn.

TRUE FRESHMAN SEASON (2022)

Appeared in 3 games, all in a backup role ... Made LSU debut in win over Southern ... Had first career tackle in November win over UAB ... Also played against Purdue in the Citrus Bowl.

LSU

TYGEE HILL'S CAREER HIGHS

Tackles: 2 vs. Auburn, 2023 Tackles for loss: 0

Sacks: 0

TYGEE HILL'S CAREER STATISTICS

YEAR	G-GS	UT	ΑT	TT	TFL	Sacks	PBU	QBH	INT	FF	FR
2022	3-0	1	0	1	0-0	0-0	0	0	0	0	0
2023	3-0	1	1	2	0-0	0-0	1	0	0	0	0
Totals	6-0	2	1	3	0-0	0-0	1	0	0	0	0



Chris Hilton Jr. 6-0 · 183 · So · 1L Zachary, La. (Zachary HS)

One of the most talented all-around athletes on the LSU football team ... One of the fastest players in college football ... Expected to be a key contributor in the passing game in 2023 after having a couple of impressive outings in 2022 ... Missed most of his redshirt freshman season (2022) with an injury ... Back at full strength in the spring and took more steps towards being a player the Tigers can look to for big plays in 2023 ... Joined the Tigers after a stellar high school career in both football and track and field at Zachary High School ... Player with outstanding speed and jumping ability ... Possesses great hands along with being a good route runner ... Tremendous knowledge of the game ... Hauled in an 81-yard TD pass as time expired against Kansas State in the 2022 Texas Bowl ... Joined 10 of his teammates for LSU's Study Abroad program in May of 2023 that saw the group travel to Senegal for a 10-day trip .. Majoring in sport administration.

SOPHOMORE SEASON (2023)

Logged two catches for 19 yards vs. Army ... Caught one pass for 42 yards at Ole Miss ... Started at Mississippi State and had two receptions for nine yards ... Caught two passes for 53 yards, including a 47-yard TD catch, in Week 2 vs. Grambling.

CHRIS HILTON'S CAREER HIGHS

Receptions: 5 vs. Southern, 2022

Receiving Yards: 81 vs. Kansas State, 2022 Texas Bowl Receiving TDs: 1, 2x (last - vs. Grambling, 2023) Longest Reception: 81 vs. Kansas State, 2022 Texas Bowl

CHRIS HILTON'S CAREER RECEIVING STATISTICS

YEAR G-GS REC. YDS. TD LONG

81 81 (TD) 2021 4-1 2022 4-1 109 0 51 2023 5-2 123 2 TOTAL 13-4 16 81 (TD)



Trey Holly Running Back 5-7 · 191 · Fr. · HS Farmerville, La. (Union Parish)

· 2023 SEC Freshman of the Week vs. Army

Enrolled at LSU in January and took part in spring drills ... Joined the Tigers after setting the all-time Louisiana high school rushing record at Union Parish with 10,523 yards ... Rushed for 26 yards in spring game and caught a 15-yard TD pass from Jayden Daniels ... Majoring in sports administration.

Made his LSU debut in the Army game, rushing six times for 91 yards, including a 67-yard TD sprint, to earn SEC Freshman of the Week honors.

HIGH SCHOOL

One of the most accomplished running backs in Louisiana high school history ... Five-year starter at running back at Union Parish High School in Farmerville ... Broke the state's all-time rushing record (all divisions) with 10,523 yards during his high school career ... Shattered the previous mark of 8,704 previously set by Nick Brossette, who is now a member of the LSU football support staff ... Scored 160 touchdowns during his prep career, 146 on the ground ... Capped prep career with 2,694 yards and 38 touchdowns in leading Union Parish to the LSHAA Division III State Championship game as a senior in 2022 ... In first year of high school football, rushed for 849 yards and 10 TDs as an eighthgrader ... Followed that with 1,638 yards and 10 TDs as a freshman and 2,709 yards and 44 scores as a sophomore ... As a junior, rushed for 2,633 yards and 33 touchdowns ... Had 51 100-plus yard rushing games during his prep career, including 13 of 14 games in 2022, all 14 in 2021 and all 12 in 2020 Finished career with 159.4 rushing yards per game ... Selected by the LSWA as the Class 3A Most Outstanding Player and first team 3A All-State as a junior in 2021 ... Rated with four-stars by On3 with a consensus ranking of No. 15 nationally at running back and No. 14 overall in the state of Louisiana Listed as high as the nation's No. 4 running back by Rivals.com



Jaxon Howard 6-4 · 240 · Fr. · HS Crystal, Minn. (Robbinsdale Cooper)

Graduated from high school early and enrolled at LSU in January ... Took part in spring drills ... Will play the JACK linebacker for the Tigers ... Dad was an All-Pac 10 defensive lineman and played in the NFL ... Majoring in management.

TRUE FRESHMAN SEASON (2023)

Recorded one tackle in Week 2 vs. Grambling



Jeremiah Hughes 6-0 · 176 · Fr. · HS North Las Vegas, Nev. (Bishop Gorman)

Early enrollee for the Tigers ... Took part in spring practice ... Standout on both sides of the ball in high school ... Will play cornerback at LSU ... Majoring in sports administration.

TRUE FRESHMAN SEASON (2023)

Logged one tackle vs. Auburn ... Posted one tackle in Week 2 vs. Grambling.



andon Ibieta Wide Receiver 5-11 · 192 · Fr./RS Mandeville, La. (Mandeville High School)

Outstanding all-around athlete who will compete for playing time at wide receiver for the Tigers in 2023 ... An injury during training camp slowed his progress as a true freshman ... Tremendous body control and excels in route running ... Great hands ... Has attended LSU football games since the age of 4, growing up a fan of the Tigers ... Appeared in 1 game in 2022, seeing action in the Citrus Bowl win over Purdue ... Majoring in kinesiology.

TRUE FRESHMAN SEASON (2022)

Appeared in 1 game, seeing action against Purdue in the Citrus Bowl ... Caught 2 passes for 15 yards in

LANDON IBIETA'S CAREER HIGHS

Receptions: 2 vs. Purdue, 2023 Citrus Bowl Receiving Yards: 15 vs. Purdue, 2023 Citrus Bowl Receiving TDs: 0 Longest Reception: 10 vs. Purdue, 2023 Citrus Bowl

LANDON IBIETA'S CAREER RECEIVING STATISTICS

YEAR G-GS REC. YDS. TD LONG 2022 1-0 15 Ω 2 TOTAL 1-0 15 0 10



Kaleb Jackson 5-11 · 222 · Fr. · HS **Baton Rouge, La. (Liberty Magnet)**

TRUE FRESHMAN SEASON (2023)

Rushed twice for 14 yards vs. Army ... Returned one kickoff for 60 yards vs. Auburn; also caught two passes for 24 yards ... Logged one kickoff return for 30 yards at Missouri ... Returned two kickoffs for 33 yards at Ole Miss ... Carried twice for 12 yards vs. Arkansas ... Rushed five times for 19 yards and caught two passes for 15 yards at Mississippi State ... Rushed 11 times for 62 yards and two TDs in Week 2 vs. Grambling.

14



Kylin JacksonSafety
6-2 · 196 · Fr. · HS
Clinton, La. (Zachary)

TRUE FRESHMAN SEASON (2023)
Recorded one unassisted tackle vs. Army.

necorded one unassisted tackle vs. Army

HIGH SCHOOL

All-around outstanding athlete at Zachary High School and one of the nation's top safeties ... Rated with 4-stars in the On3 Composite ... Listed as the nation's No. 11 prospect at his position and the ninth-best prospect in Louisiana according to the On3 Composite ... Ranked as high as No. 143 overall nationally, and No. 9 at his position by Rivals.com ... Named Most Outstanding Defensive Player in the Baton Rouge Advocate All-Metro Team for Class 5A and 4A in 2022 ... As a senior, recorded 72 tackles, 5 tackles for loss, 3 forced fumbles, 2 blocked kicks and an interception ... LSWA first team 5A All-State in 2021 and named to Baton Rouge Advocate Upper All-Metro Team ... Capped junior season with 74 tackles, 11 pass breakups, an interception and fumble recovery ... Helped lead Zachary to a 15-0 mark and the Louisiana Division I state title in 2021 ... Blocked 2 kicks in Class 5A state title game in 2021 ... Followed that with a 10-3 overall record and a appearance in the Division I semifinals in 2022 ... Three-year starter at Zachary after beginning his prep career at East Feliciana, where he started as a freshman.



Jordan Jefferson
Defensive Tackle
6-3 · 305 · Sr. · Trf.
Navarre, Fla. (Navarre HS/West Virginia)

Transfer from West Virginia ... Appeared in 42 games with 17 starts at nose tackle during his four years with the Mountaineers ... Two-time member of the Academic All-Big 12 Team (2021 and 2022) ... Started all 12 games at defensive tackle in 2022 and led the team in tackles for loss with 9.5 ... Played high school football at Navarre High School in Navarre, Florida ... His dad AJ Jefferson played college football at Alcorn State.

SENIOR SEASON (2023 at LSU)

Posted six tackles, including 1.0 tackle for loss (-1 yard), vs. Army ... Logged four tackles and one PBU vs. Auburn ... Recorded 1.0 tackle for loss (-1 yard) at Missouri ... Posted one tackle at Ole Miss ... Recorded three tackles, including a 0.5 tackle for loss (-2 yards), vs. Arkansas ... Logged one tackle at Mississippi State ... Recorded three tackles and 1.0 sack (-1 yard) in Week 2 vs. Grambling ... Posted two tackles, incliuding one tackle for loss (-4 yards) vs. Florida State in season opener.

JORDAN JEFFERSON'S CAREER HIGHS

Tackles: 6 vs. Army, 2023

Tackles for Loss: 2.5 vs. Kansas State, 2022 Sacks: 1, 4x (Last: vs. Grambling, 2023)

JORDAN JEFFERSON'S CAREER STATS (2019-22 at West Virginia; 2023 at LSU)

YEAR	G-GS	UT	AT	TT	TFL	Sacks	PBU	QBH	INT	FF	FR	
2019	11-1	3	2	5	1.0-1	0	1	0	0	0	0	
2020	6-0	0	1	1	0	0	0	0	0	0	0	
2021	13-4	7	10	17	4.0-9	0.5-3	1	0	0	0	0	
2022	12-12	13	18	31	9.5-28	3.0-17	5	0	0	0	0	
2023	8-0	6	15	21	4.5-9	1.0-1	1	0	0	0	0	
Totals	50-17	29	46	75	19.0-47	4.5-21	8	0	0	0	0	



JK Johnson Cornerback 6-0 · 179 · So. · Trf. St. Louis, Mo. De Smet High School (Ohio State)

Ohio State transfer who joined the Tigers in January of 2023 ... Appeared in 15 games with 5 starts in 2 years with the Buckeyes ... Tallied 22 tackles, including 20 as a redshirt freshman in 2022 ... Coached in high school by LSU cornerbacks coach Robert Steeples ... Name is Jakailin Johnson but goes by JK.

REDSHIRT FRESHMAN SEASON (2022 at Ohio State)

Appeared in 13 games, starting 5 times at cornerback ... Starts came against Wisconsin, Rutgers, Iowa, Penn State, and Northwestern ... Recorded 20 tackles of them being solo ... Had career-best 5 tackles in win over Northwestern ... Had 4 tackles in September win over Wisconsin.

JK JOHNSON'S CAREER HIGHS (at Ohio State)

Tackles: 5 vs. Northwestern, 2022 Tackles for loss: 0

Tackles for loss: 0 Interceptions: 0

JK JOHNSON'S CAREER STATISTICS (at Ohio State)

YEAR	G-GS	UT	ΑT	TT	TFL	Sacks	PBU	QBH	INT	FF	FR
2021	2	2	0	2	0	0	0	0	0	0	0
2022	13	16	4	20	0	0	0	0	0	0	0
Total	15	18	4	22	0	0	0	0	0	0	0



Emery Jones Jr.
Offensive Line
6-6-325 · Fr./HS
Baton Rouge, La. (Catholic High School)

- · 2023 SEC Offensive Lineman of the Week vs. Missouri
- 2022 True Freshman All-America (ESPN)
- 2022 Third Team Freshman All-America (College Football News)
- 2022 Freshman All-SEC (Coaches)

Baton Rouge product who wasted little time in breaking into the starting lineup for the Tigers as a true freshman in 2022 ... Played in all 14 games, starting 12 times at right tackle ... Named Freshman All-SEC and earned True Freshman All-America and the freshman All-America and the freshman All-America of starting from College Football News ... Made first collegiate start in week 3 win over Mississippi State and never relinquished the role ... Saw action on 886 offensive snaps and another 89 on special teams protection unit ... Played every offensive snap in LSU's 9 games against SEC foes, which included 75 plays against Georgia in SEC Championship Game ... Another young offensive lineup for the Tigers with a bright future ... One of the most dominant offensive linemen nationally for the Class of 2022 ... Powerful in every aspect of the game with the ability to move defenders against their will ... Has great footwork ... Standout on the basketball court in high school ... Versatile and athletic and has the ability to play any position on the line of scrimmage ... Showed athletic ability when he made an open field tackle on Mississippi State punt return ... Took part in LSU's Study Abroad program in May of 2023 when he traveled to Senegal for 10 days with 10 of his teammates ... Majoring in interdisciplinary studies.

SOPHOMORE SEASON (2023)

Missed a start for the first time this season, as he sat out the Army game with an injury ... LSU's starter at right tackle in Weeks 1-7 vs. Florida State, Grambling, Mississippi State, Arkansas, Ole Miss, Missouri and Auburn ... Named SEC Offensive Lineman of the Week following the Missouri game as helped the Tigers gain 274 rushing yards against a Missouri defense that led the SEC and ranked No. 8 nationally in rush defense.



Sai'vion Jones
Defensive End
6-6 - 268 · Jr. · 2L
Vacherie, La. (St. James)

Has positioned himself to be the next great LSU defensive end ... Has only scratched the surface of his potential as a player ... One of LSU's most productive defenders a year ago with 6.0 tackles for loss and 4.5 sacks ... Has the frame of an elite defensive end, standing 6-feet-6 and weighing 268 pounds ... Lengthy wingspan giving him the ability to bat down passes at the line of scrimmage ... Explodes off the ball with a quick first step ... 3-sport standout at St. James High School (football, basketball and track and field) ... Majoring in sports administration.

JUNIOR SEASON (2023)

Posted two tackles vs. Army ... Recorded one tackle vs. Auburn ... Logged two tackles and one QB hurry at Ole Miss ... Posted four tackles vs. Arkansas ... Recorded 1.0 sack (-7 yards) and one QB hurry at Mississippi State ... Posted three tackles, one tackle for loss (-2 yards) and two quarterback hurries vs. Grambling ... Recorded one tackle and one QB hurry vs. Florida State.

SAI'VION JONES' CAREER HIGHS

Tackles: 6 vs. Southern, 2022

Tackles for Loss: 1.0, 7x (Last: at Mississippi State, 2023; First: vs. Mississippi State, 2022) Sacks: 1.0, 5x (Last: at Mississippi State, 2023; First: vs. Mississippi State, 2022)

SAI'VION JONES' CAREER STATISTICS

YEAR	G-GS	UT	ΑT	TT	TFL	Sacks	PBU	QBH	INT	FF	FR
2021	11-0	1	2	3	0	0	0	1	0	0	0
2022	14-3	11	12	23	6.0-29	4.5-27	1	1	0	1	0
2023	8-8	4	10	14	2.0-9	0	0	5	0	0	0
Total	33-11	16	24	40	8.0-38	4 5-27	0	7	0	1	0

LSU

Thibodaux, La. (Thibodaux High School/Louisiana-



Kyren Lacy 6-2 · 212 · Sr./1L

Lafayette)

Part of LSU's elite wide receiver group ... Coming off an outstanding spring and has positioned himself to be one of LSU's go-to receivers in the fall ... In second season with the Tigers after transferring from Louisiana-Lafayette in the spring of 2022 ... Entered senior season having played in 39 games during his career, starting 9 times ... Entered 2023 season with 74 career receptions for 936 yards and 10 touchdowns ... Native of Thibodaux, Louisiana ... Majoring in sports administration ... Member of the 2022 SEC Academic Honor Roll.

SENIOR SEASON (2023 at LSU)

Logged three catches for 28 yards vs. Army ... Recorded four catches for a career-best 111 yards and a 25-yard TD vs. Auburn ... Caught one pass for 20 yards at Missouri ... Logged two receptions for 51 yards, including a 29-yard TD, at Ole Miss ... Caught three passes for 62 yards vs. Grambling, including a 3-yard TD reception ... Recorded 3 receptions for 37 yards in the season opener against Florida State

KYREN LACY'S CAREER HIGHS

Receptions: 5 at ULM, 2020 (at ULL) Receiving Yards: 111 vs. Auburn, 2023 Receiving TDs: 1, 13x (Last: vs. Auburn, 2023) Long Reception: 57 vs. Auburn, 2023

KYREN LACY'S CAREER STATISTICS

YEAR	G-GS	REC.	YDS.	TD	LON
2020 (ULL)	11-1	28	364	4	36
2021 (ULL)	14-6	22	304	6	55
2022 (LSU)	14-2	24	268	0	45
2023 (LSU)	8-5	16	309	3	57
TOTAL	47-14	90	1.245	13	57



Matthew Langlois 6-0 · 205 · Jr. · 1L New Roads, La. (Catholic of Pointe Coupee)

Enters third season with the Tigers in 2023 ... Missed most of 2022 season with an injury ... Local product who signed with the Tigers in 2021 after starring in both football and track at Catholic of Pointe Coupee High School in New Roads ... A rangy safety who can make plays all over the field ... State champion sprinter in high school ... Saw action in the secondary and on coverage units on special teams as aa true freshman in 2021 ... Majoring in sport administration.

SOPHOMORE SEASON (2022)

Appeared in 1 game before suffering season-ending injury ... Action came in home-opener vs. Southern.

TRUE FRESHMAN SEASON (2021)

Played in 9 games with no starts ... Saw bulk of his action on LSU's special teams coverage units ... Did not record any statistics ... Made his collegiate debut in win over Mississippi State.

HIGH SCHOOL

Extremely athletic defensive back that starred on both sides of the ball for Catholic of Pointe Coupee . Listed as the nation's No. 30 ranked safety and the 15th best prospect in Louisiana by 247 Sports ... A three-star prospect by both 247 Sports and Rivals ... Clocked at 4.4 in the 40 ... As a senior scored 24 total touchdowns, rushed for 1,035 yards to go along with 75 tackles and 400 return yards ... Named to the Baton Rouge Advocate Metro Team ... Led his team to an appearance in the Louisiana Division IV state title game in 2019 ... Named the WAFB Sportsline Player of the Week in 2019 for semifinal game performance against Southern Lab... Tallied 1,343 rushing yards and 27 touchdowns in 2019... Had 68 tackles, 12 passes break ups, and four sacks on the defensive side of the ball in 2019 ... Showcased his all-around abilities in a game in 2020 against Sacred Heart of Ville Platte when he rushed for 192 yards and three TDs on 10 carries and added 16 tackles on defense to go along with a 65-yard interception return for a score ... Swept the Louisiana Class 1A state title in the 10 and 200-meter dashes in May of 2021 ... Ran a 10.79 in 100 meter race and clocked a 22.33 in the 200 despite slipping out of the blocks Coached by David Simoneaux

MATTHEW LANGLOIS' CAREER STATISTICS

YEAR	G-GS	UT	ΑT	TT	TFL	Sacks	PBU	QBH	INT	FF	FR
2021	9-0	0	0	0	0	0	0	0	0	0	0
2022	1-0	0	0	0	0	0	0	0	0	0	0
Total	10-0	0	0	0	0	0	0	0	0	0	0



Bryce Langston Defensive Line 6-3 · 290 · So. · Sqd. Ocala, Fla. (Vanguard HS)

Enters third season with the Tigers ... Continues his development as a defensive lineman ... Majoring in sports administration.

SOPHOMORE SEASON (2023)

Posted two tackles vs. Grambling in Week 2.

BRYCE LANGSTON'S CAREER HIGHS

Tackles: 2 vs. Grambling, 2023 Tackles for Loss: 0.5 vs. Southern, 2022 Sacks: 0.5 vs. Southern, 2022

BRYCE LANGSTON'S CAREER STATISTICS

YEAR	G-GS	UT	ΑT	TT	TFL	SACKS	PBU	QBH	INT	FF	FR
2021	1-0	0	0	0	0	0	0	0	0	0	0
2022	2-0	0	1	1	0.5	0.5	0	0	0	0	0
2023	1-0	0	2	2	0	0	0	0	0	0	0
Totals	3-0	0	3	3	0.5	0.5	0	0	0	n	n



Jalen Lee **Defensive Tackle** 6-2 · 299 · Jr. · Trf. Watson, La. (Live Oak HS/Florida)

Louisiana product who joined the Tigers after transferring from Florida ... Spent 3 years with the Gators, appearing in 25 games with 4 starts ... Played nose tackle for the Gators where he recorded 19 tackles, 3.0 tackles for loss and 1.0 sacks during his three years in Gainesville ... One of Louisiana's top defensive line prospects for the Class of 2020 ... Played high school football at Live Oak where he was a 2-time all-district selection and a member of the Baton Rouge Advocate's All-Metro Team in 2019 ... Majoring in anthropology.

JUNIOR SEASON (2023 at LSU)

Posted one tackle at Mississippi State ... Recorded one tackle and a fumble recovery vs. Grambling.

JALEN LEE'S CAREER HIGHS (at Florida)

Tackles: 4 vs. Eastern Washington, 2022 Tackles for Loss: 1.0, 2x (Last: vs. Florida State, 2021) Sacks: 1 vs. Missouri, 2020

JALEN LEE'S CAREER STATS (2020-22 at Florida; 2023 at LSU)

YEAR	G-GS	UI	ΑI	11	IFL	Sacks	PBU	GRH	INI	FF	FH
2020	5-0	1	1	2	1.0-7	1.0-7	0	0	0	1	0
2021	8-1	4	5	9	1.5-6	0	0	0	0	0	0
2022	12-3	0	8	8	0.5-0	0	0	0	0	0	0
2023	5-0	0	2	2	0	0	0	0	0	0	1
Totals	30-4	5	16	21	3.0-13	1.0-7	0	0	0	0	1



Mason Lunsford Offensive Line 6-7 · 305 · Jr./Trf. Knoxville, Iowa (Good Counsel HS/Maryland)

Transfer offensive lineman who joined the Tigers during the summer of 2023 ... Spent 4 years at Maryland, seeing action in 29 games with 26 starts ... Helped Maryland to an 8-5 mark and a win over North Carolina State in the Duke's Mayo Bowl in 2022 ... Joins the Tigers after seeing action on 1,670 offensive snaps during his 4 years with Maryland ... Majoring in general business.

JUNIOR SEASON (2023 at LSU)

Made LSU debut in a reserve role at tackle vs. Grambling.

16



Kimo Makane'ole 6-4 · 310 · So · Sqd. Niceville, Fla. (Niceville HS)

Enters third season with the Tigers in 2023 ... Provides depth on the offensive line ... Has continued to develop under the direction of offensive line coach Brad Davis ... Can play any position on the offensive line ... Standout on both sides of the ball in high school ... Majoring in sport administration ... Nickname is

SOPHOMORE SEASON (2023)

Played in a reserve role in Week 2 vs. Grambling and in Week 8 vs. Army.



Princeton Malbrue

6-2 · 220 · So./1L Carencro, La. (Lafayette Christian Academy/ Northwestern State)

· 2022 SEC Academic Honor Roll

- · 2021 Southland Conference Academic Honor Roll
- 2020 Southland Conference Academic Honor Roll

Enters second season with the Tigers ... Transferred to LSU from Northwestern State following the 2021 season ... Lends depth to the defensive line and also sees action on special teams ... Appeared in 5 games in his first season at LSU in 2022 ... Appeared in 7 games at Northwestern State with 3 starts ... Standout in the classroom as well ... SEC Academic Honor Roll in 2022 ... Brother played football at UL-Lafayette ... Cousin Darnell Lazare played basketball at LSU ... Majoring in sport administration.

SOPHOMORE SEASON (2023 at LSU)

Posted two tackles vs. Army ... Logged two tackles vs. Auburn ... Recorded one tackle at Ole Miss ... Posted two tackles in Week 2 vs. Grambling.

PRINCETON MALBRUE'S CAREER HIGHS

Tackles: 4 vs. Southern, 2022

Tackles for Loss: 2.0 vs. McNeese, Spring 2021 (at Northwestern State) Sacks: 1.0 vs. McNeese, Spring 2021 (at Northwestern State)

PRINCETON MALBRUE'S CAREER STATISTICS

YEAR	G-GS	UT	ΑT	TT	TFL	SACKS	PBU	QBH	INT	FF	FR
2021 Spring NW State	5-3	5	3	8	2.0-6	1.0-5	1	0	0	0	0
2021 NW State	2-0	4	1	5	0	0	0	0	0	0	0
2022 LSU	5-0	2	2	4	0	0	0	0	0	0	0
2023 LSU	7-0	2	5	7	0	0	0	0	0	0	0
NW State Totals	7-3	9	4	13	2.0-6	1.0-5	1	0	0	0	0
LSU Totals	12-0	4	7	11	0	0	0	0	0	0	0
College Totals	19-3	13	11	24	2.0-6	1.0-5	1	0	0	0	0



Mac Markway 6-4 · 242 · Fr. · HS St. Louis, Mo. (De Smet Jesuit)

Early enrollee for the Tigers ... Took part in spring drills and impressed

coaches with his ability ... A true tight end - great in the running game and will be an asset in the passing game ... Majoring in sports administration.

TRUE FRESHMAN SEASON (2023)

Made first career start at Mississippi State and caught one pass for five yards.



Marlon Martinez

6-5 · 330 · Sr. · 3L

Fort Lauderdale, Fla. (St. Thomas Aquinas High School)

Senior lineman with the ability to play any position on the line of scrimmage, including center ... Took the majority of the reps with the No. 1s during the spring at center due to returning starter Charles Turner being out ... Established himself as a dependable backup during the 2022 season as well as a contributor in punt protection ... Pressed into action at center early in first half of LSU's Citrus Bowl win over Purdue and had a dominant performance ... Entered 2023 season having appeared in 33 games with 4 starts ... Started at center in LSU's win over UAB in 2022 and had 3 starts at right guard in 2021 ... Entered 2023 with 649 total career snaps, which includes 149 on special teams ... Majoring in marketing.

SENIOR SEASON (2023)

Has seen playing time throughout the season in a reserve role.



Jackson McGohan **Tight End**

6-3 · 235 · Fr. · HS Miamisburg, Ohio (Miamisburg HS)

Enrolled at LSU in January and took part in spring drills ... Outstanding tight end who will help in both the running and passing games ... Majoring in mass communications.

One of the nation's top tight end prospects and one of the elite players in the Class of 2023 for the state of Ohio ... Named to the All-Southwest Ohio team in both 2021 and 2022 ... First team Greater Western Ohio Conference in 2022 ... Led the Greater Western Ohio Conference with 52 catches for 941 yards and 11 TDs in 2022 ... Had season-high 11 receptions for 102 yards and a pair of TDs in season finale ... As a junior in 2021, caught 47 passes for 699 yards and 10 TDs ... A consensus 3-star prospect ... Rated as the nation's No. 25 prep tight end for this class by 247Sports and No. 26 by On3.



Paul Mubenga Offensive Line 6-4 · 291 · Fr. · HS **Buford, Ga. (Buford)**

HIGH SCHOOL

Outstanding offensive line prospect from Georgia powerhouse Buford High School ... Team won three state championships from 2019-21 ... Rated with 3-stars in the On3 Composite ... Started playing football as a freshman in high school and has shown improvement each season ... Grew up playing soccer ... Moved to the United States from the Democratic Republic of the Congo in 2017 ... Comes from same high school that produced LSU's NFL long snappers in Reid and Blake Ferguson.



Malik Nabers 6-0 · 199 · Jr. · 2L Lafayette, La. (Southside HS)

- · 2023 Associated Press Midseason First-Team All-American
- · 2023 SEC Co-Offensive Player of the Week vs. Mississippi State
- · 2023 Citrus Bowl MVP
- · 2021 Freshman All-SEC (SEC Coaches)

One of the nation's top receivers heading into the 2023 season ... Coming off best year as a Tiger with 72 receptions for 1,017 yards and 3 TDs ... Led the SEC in receptions in 2022 and ranked No. 2 in the league in receiving yards ... Became the 10th 1,000-yard receiver in school history when he went over the mark against Purdue in the Citrus Bowl ... Named MVP of LSU's Citrus Bowl win over Purdue ... In 25 $\,$ career games, has caught at least 1 pass in 24 times ... Entered 2023 having caught a pass in 18 straight games, a streak that dates back to his 2-catch effort vs. Arkansas on Nov. 13, 2021 ... Only game without a catch came at Alabama on Nov. 6, 2021 ... Electric wide receiver who makes plays all over the field ... Developing into a team leader ... Can play either the slot or on the outside ... Is a natural at the position .. Very fluid, making his play look almost effortless ... Much more than just a pass-catcher ... Can block and is a player who must be accounted for on every down ... Is a threat to score or make a big play every time he gets his hands on the ball ... Reliable receiver with tremendous hands ... Good after the catch ... Elusive runner who is difficult to track down and tackle ... Missed his senior season of high school football after being ruled ineligible after transferring schools between junior and senior seasons ... Over the summer joined 10 teammates in LSU's Study Abroad program that took them on a 10-day trip to Senegal ... Majoring in mass communications.

JUNIOR SEASON (2023)

Logged four catches for 121 yards and two TDs vs. Army ... Caught six passes for 89 yards and a 29-yard TD vs. Auburn ... Logged six catches for 146 yards and a 29-yard TD in win at Missouri; the touchdown provided the go-ahead points wtih 2;58 left in the game ... Recorded eight receptions for 102 yards at Ole Miss ... Caught eight passes for 130 yards and two TDs covering eight and 20 yards vs. Arkansas ... Voted SEC Co-Offensive Player of the Week (with teammate QB Jayden Daniels), as he had 13 receptions for 239 yards and two first-half touchdown covering 26 and 33 yards at Mississippi State; Nabers tied the LSU record for most receptions in a half, as he logged 10 catches for 188 yards in the first half, matching the first-half total of Josh Reed at Alabama in 2001 ... Nabers' total of 239 receiving yards was the fourth-highest single-game mark in LSU history, and his total of 13 receptions was No. 5 in the Tigers' single-game annals ... Recorded five catches for 87 yards, including a 7-yard TD, vs. Grambling ... Started in the season opener against Florida State and recorded 6 receptions for 67 yards... Surpassed 1,500 career receving yards at LSU... Now has 19 consecutive games with a reception... Has caight 5 or more passses in a game 11 times.

MALIK NABERS' CAREER HIGHS

Receptions: 13 at Mississippi State, 2023 Receiving Yards: 239 at Mississippi State, 2023 Receiving TDs: 2, 3x - vs. Army, 2023; vs. Arkansas, 2023; at Mississippi State, 2023 Long Reception: 75 vs. Purdue, 2023 Citrus Bowl

MALIK NARERS' CAREER RECEIVING STATISTICS

YEAR	G-GS	No.	Yards	TD	Long
2021	11-6	28	417	4	67 (TD)
2022	14-11	72	1,017	3	75 (TD)
2023	8-8	56	981	9	48
TOTALS	33-25	156	2,415	16	75 (TD)



Javen Nicholas Wide Receiver 5-9 · 181 · Fr. · RS New Orleans, La. (St. Augustine High School)

Joined the Tigers as a preferred walk-on in 2022 ... Speedy receiver who can also help in the return game ... Standout at St. Augustine High School in New Orleans ... Attended same high school as former LSU standouts Tyrann Mathieu and Leonard Fournette ... Fournette actually presented Nicholas with the No. 5 jersey in the spring of 2021 ... The No. 5 jersey was the same number Fournette wore during his prep days at St. Aug ... Majoring in finance

TRUE FRESHMAN SEASON (2022)

 $Appeared \ in \ four \ games \dots Caught \ one \ pass \ for \ 2 \ yards \ in \ Citrus \ Bowl \ win \ over \ Purdue \dots \ Returned \ two$ kickoffs for 36 yards ... Had 18-yard kickoff return vs. Southern in LSU debut and followed that with another 18-yard kickoff return in win over Mississippi State ... Also played against New Mexico.



Garrett Nussmeier 6-1 · 202 · So. · 2L Lake Charles, La. (Flower Mound (Texas) – Marcus High School)

- · 2022 SEC Academic Honor Roll
- · 2021 SEC Academic Honor Roll

Enters third season with the Tigers ... Coming off an outstanding spring and has developed into an elite quarterback ... Continues to push returning starter Jayden Daniels every day in practice . Prepares each day and each game week as if he's the starter ... Takes reps with the 1s each week .. Has the "it" factor ... Vocal player on the field with a big arm and a lot of confidence ... Has the ability to extend plays with his feet ... Can make all the throws necessary to win in the SEC ... Truly a student of the game, learning the position from his dad Doug, who played quarterback in the NFL ... His dad is the quarterbacks coach for the LA Chargers ... Born in Lake Charles, Louisiana, but spent part of his childhood living in Tuscaloosa and Gainesville ... Two-time member of the SEC Academic Honor Roll in 2021 and 2022 ... Majoring in mass communications ... Graduated high school early and enrolled at LSU in the spring of 2021, taking part in spring drills ... Entered 2023 season having appeared in 11 games at LSU, completing 81-of-141 passes for 1,129 yards and 7 touchdowns.

SOPHOMORE SEASON (2023)

Completed 7-of-12 passes for 89 yards, including a 51-yard TD strike to Malik Nabers, vs. Army Completed one of three passes for six yards at Mississippi State ... Completed 4-of-6 passes for 48 yards vs. Grambling; also scored on a 1-yard TD QB sneak.

GARRETT NUSSMEIER'S CAREER PASSING HIGHS

Pass attempts: 31 vs. Arkansas, 2021 Pass completions: 18 vs. Arkansas, 2021 Pass yards: 294 vs, Georgia, 2022 SEC Championship Game

Pass TDs: 2, 2x (Last: vs. Purdue, 2023 Citrus Bowl; First: vs. Georgia, 2022 SEC Championship Game) Had intercepted: 2, 2x (Last: vs. Southern, 2022; First: vs. Arkansas, 2021)

Long pass: 75 vs. Purdue, 2023 Citrus Bowl

GARRETT NUSSMEIER'S CAREER RUSHING HIGHS Rush attempts: 2 vs. Arkansas, 2021 Rush vards: 1 vs. Grambling, 2023 Long rush: 1 vs. Grambling, 2023

GARRETT NUSSMEIER'S CAREER STATISTICS

PASSING

YEAR	G-GS	COMP	ATT	INT	YDS	TD	LONG
2021	4-0	29	57	2	329	2	33
2022	7-0	52	84	4	800	5	75 (TD)
2023	4-0	12	23	0	143	1	51
Total	15-0	93	164	6	1,272	8	75 (TD)

RUSHING

YEAR	ATT	YDS	TD	LONG
2021	5	-46	0	0
2022	1	-13	0	0
2023	1	1	1	1
Total	7	-58	1	1



Ovie Oghoufo 6-3 · 239 · Sr. · Trf. Lathrup Village, Mich. (Harrison High School/Notre Dame/Texas)

Joined the Tigers in January of 2023 and will play his final season of college football at LSU ... Proven to be a dominant edge rusher with 16.5 career tackles for loss and 13 sacks ... Spent first 3 years of college at Notre Dame playing for Brian Kelly ... Transferred to Texas where he played in 2021 and 2022 ... Came to LSU with 45 games of collegiate experience, starting 20 times (all at Texas) ... Tallied 118 career tackles prior to arriving at LSU ... Joined the Tigers after starting 20 games over the past 2 seasons at Texas, including 12 of the 13 games he appeared in during the 2022 season ... Twice named to the Big 12 Commissioner's Honor Roll at Texas ... Appeared in both the 2020 ACC Championship game and later against Alabama in the CFP National Semifinal at the Rose Bowl while at Notre Dame.

SIXTH-YEAR SENIOR SEASON (2023 at LSU)

Logged two tackles, including 1.0 for loss (-4 yards), a forced fumble and a fumble recovery vs. Army ... Posted one tackle and one QB hurry vs. Auburn ... Recorded two tackles and one QB hurry at Missouri ... Logged three tackles at Ole Miss ... Recorded two tackles and one PBU vs. Grambling .. Posted three tackles in season opener vs. Florida State.

OVIE OGHOUFO CAREER HIGHS

Tackles: 8 vs. Oklahoma State. 2021 Tackles for loss: 2.0, 2x (Last: 2.0 vs TCU, 2022; First: at Texas Tech, 2022 Sacks: 1.0, several times (Last: vs. Rice, 2022)

18

OVIE OGHOUFO CAREER STATISTICS (at Notre Dame, Texas and LSU)

YEAR	G-GS	UT	ΑT	TT	TFL	Sacks	PBU	QBH	INT	FF	FR
2018 (at ND)	0	Re	edshir	ted -							
2019 (at ND)	9-0	1	11	12	1.0-4	1.0-4	1	3	0	0	0
2020 (at ND)	11-0	7	3	10	1.5-9	1.5-9	2	1	0	0	0
2021 (at UT)	12-8	21	21	42	5.5-13	2.0-7	2	2	0	0	0
2022 (at UT)	13-12	20	34	54	8.5-22	8.5-22	3	4	0	2	0
2023 (at LSU)	7-7	7	6	13	1.0-4	0	0	2	0	1	1
Total	52-26	56	75	131	17.5-52	13.0-42	8	12	0	3	1



Kyle Parker 5-11 · 190 · Fr. · HS Allen, Texas (Lovejoy)

Enrolled at LSU in January and took part in spring practice ... Another member of LSU's highly-touted group of receivers for the 2023 class ... Majoring in mass communications.

HIGH SCHOOL

Consensus 4-star receiver and one of the top players in the state of Texas ... Banked as high as No. 33 at his position by Rivals.com ... Ranked as the nation's No. 37 receiver by ESPN.com As a senior, caught 72 passes for 1,091 yards and 13 touchdowns as a senior ... Also had 251 return yards on punts and kickoffs, 172 rushing yards on offense with 1,514 all-purpose yards with 19 total touchdowns ... Named first team District 7-5A Division II All-District in both 2021 and 2022 ... As a junior in 2021, caught 47 passes for 790 yards and 11 touchdowns ... Team posted a 12-2 mark in 2021 and reached the Texas 5A D-II regional finals ... In week 3 of senior season, caught 23 passes for 341 yards and 3 TDs vs. Argyle Kyle ... Standout on the track as well ... Clocked at 10.89 in the 100 meters and 23.04 in the 200.



Greg Penn III 6-2 · 235 · Jr. · 2L Baltimore, Md. (DeMatha Catholic)

Returning starter at linebacker for the Tigers ... Started all 14 games at linebacker in 2022, finishing second on the team in tackles with 78 ... Emerged as a potential standout on the LSU defense late in the $2021\,season\dots Carried\,that\,over\,into\,an\,outstanding\,spring\,and\,then\,reaped\,those\,benefits\,to\,in\,2022\,to$ have his best season to date ... An every-down linebacker with good speed and the ability to make plays sideline-to-sideline ... Development has flourished in his time with defensive coordinator Matt House . Tremendous practice player and was praised as such by former LSU All-America Damone Clark .. Majoring in sport administration.

JUNIOR SEASON (2023)

Recorded five tackles vs. Army, including 1.0 sack for a seven-yard loss ... Logged eight tackles, including 0.5 tackle for loss (-1 yard), vs. Auburn ... Posted six tackles at Missouri ... Recorded 11 tackles at Ole Miss ... Logged a career-high 12 tackles vs. Arkansas with 1.0 sack (-5 yards) and one PBU ... Recorded three tackles at Mississippi State ... Posted five tackles, 0.5 tackled for loss and his first career interception vs. Grambling ... Logged three tackles in season opener vs. Florida State.

GREG PENN'S CAREER HIGHS

Tackles: 12 vs. Arkansas, 2023 Tackles for loss: 2.5 at Arkansas, 2022 Sacks: 1.0, 2x: vs. Army, 2023; vs. Arkansas, 2023

GREG PENN'S CAREER STATISTICS

YEAR	G-GS	UT	ΑT	TT	TFL	Sacks	PBU	QBH	INT	FF	FR
2021	10-1	5	6	11	0-0	0-0	0	0	0	0	0
2022	14-14	42	36	78	6.0-15	0-0	3	3	0	0	1-0
2023	8-8	19	34	53	3.0-13	2.0-12	1	0	1	0	0
Totals	32-22	66	76	142	9.0-28	2.0-12	4	3	1	0	1-0



Harold Perkins Jr. 6-1 · 220 · Fr. New Orleans, La. (Cypress Park High School)

- · 2022 First Team All-SEC (AP)
- · 2022 Second Team All-SEC (Coaches)
- · 2022 Freshman All-America (FWAA, The Athletic, College Football News)
- · 2022 True Freshman All-America (ESPN)
- · 2022 Freshman All-SEC (Coaches)
- · 2022 Walter Camp National Defensive Player of the Week vs. Arkansas
- · 2022 SEC Defensive Player of the Week vs. Arkansas
- · 2022 SEC Defensive Player of the Week vs. Alabama
- · 2022 SEC Freshman of the Week vs. Ole Miss
- · 2022 LSU Percy E. Roberts Defensive Player of the Year
- · 2022 First-Year SEC Academic Honor Roll

All-around outstanding linebacker who terrorized opposing quarterbacks during his first year with the Tigers in 2022 ... Will look to bring his game to the next level as a sophomore as an every-down player for the Tigers in 2023 ... Had as big an impact on LSU's 2022 SEC Western Division title as any player on the team ... Proved to be a game-plan wreaker for opposing offenses as a true freshman ... Played in all 14 games in 2022, starting 8 times ... Earned conference honors from the SEC for 3 consecutive weeks SEC Freshman of the Week vs. Ole Miss: SEC Defensive Player of the Week vs. Alabama and Arkansas . Named Walter Camp National Defensive Player of the Week vs. Arkansas ... Finished true freshman season with 72 tackles, 13.0 tackles for loss and 7.5 sacks ... A player who does everything really well on defense and yet is still learning to be a college linebacker ... A year ago, made plays with sheer athleticism, tracking down quarterbacks in the backfield ... Used the spring to continue his development as a college linebacker ... Has all of the tools to take his game to the next level ... Possesses tremendous speed, strength and instincts ... Makes plays in the backfield and sideline to sideline ... Difficult to block Established himself both on the field and in the classroom during his first year on campus, earning SEC Academic Honor Roll distinction ... Born in New Orleans, but family was forced to relocate to the Houston-area following Hurricane Katrina in 2005 ... Calls New Orleans his hometown ... Majoring in sports administration ... Wears No. 4 in 2023 after wearing No. 40 in 2022.

SOPHOMORE SEASON (2023)

Recorded seven tackles, including 0.5 tackle for loss (-2 yards), vs. Army ... Logged five tackles vs. Auburn, including 1.0 sack (-7 yards), 2.0 tackles for loss (-9 yards), one PBU and one QB hurry ... Posted three tackles, including 1.0 tackle for loss (-3 yards), at Missouri while also recording one interception, one PBU and one QB hurry ... Recorded nine tackles, including one tackle for loss (-3 yards), at Ole Miss ... Logged six tackles, 1.0 sack (-9 yards), 1.5 tackles for loss (-11 yards) and two forced fumbles vs. Arkansas ... Recorded four tackles, 1.0 sack (-3 yards), 2.0 tackles for loss (-4 yards) and one PBU at Mississippi State ... Posted one tackle in the Grambling game, along with one PBU and one QB hurry ... Started in the season opener against Florida State and recorded five tackles.

HAROLD PERKINS' CAREER HIGHS

Tackles: 10 vs. Georgia, 2022 SEC Championship Game Tackles for Loss: 3.0 at Arkansas, 2022 Sacks: 3.0 at Arkansas, 2022

QB hurries: 3, 2x (Last: vs. Alabama, 2022; First: vs. Ole Miss, 2022)

Interceptions: 1, 2x - at Missouri, 2023; at Auburn, 2022 Pass Breakups: 1, 6x (Last: vs. Auburn, 2023; First: vs. Alabama, 2022)

Forced Fumble: 2, 2x (vs. Arkansas, 2023; at Arkansas, 2022)

Fumble Recovery: 0

HAROLD PERKINS' CAREER STATISTICS

YEAR	G-GS	UT	ΑT	TT	TFL	SACKS	PBU	QBH	INT	FF	FR
2022	14-8	39	33	72	13.0-75	7.5-59	2	14	1-3	4	0
2023	8-8	20	20	40	8.0-32	3.0-19	4	3	1-0	2	0
Totals	22-16	59	53	112	21.0-107	10.5-81	6	17	2-3	6	0



Ka'Morreun Pimpton 6-6 · 227 · Fr. · HS Fort Worth, Texas (North Crowley)

HIGH SCHOOL

A consensus 4-star prospect and one of the nation's top tight ends in the Class of 2023 ... Ranked as the nation's No. 6 tight end prospect and No. 55 overall for the state of Texas by On3 ... Had breakout season in 2022, catching 49 passes for 951 yards and 16 TDs at North Crowley ... As a junior, had 277 receiving yards and a pair of TDs ... Finished high school career with 85 receptions for 1,326 yards and 21 TDs .. Excels in track and field as well ... Won District 1-5A meet in the discus in 2021 with a throw of 143-9 and finished third in the shot put at 46-6 ... District champ in the shot put and finished second in the discus in 2022 ... Finished seventh in the 2022 Texas 5A state outdoor meet in the shot put with a toss of 52-09 ... Had a personal record of 54-10 feet in the shot put at the 2022 Texas UIL 5A Region meet, finishing second overall ... Advanced to 5A state meet in 2022 in the discus with a personal record throw of 160-10 in the UIL 5A Regional ... Played at Brewer High School before transferring to North Crowley as a senior.



Khai Prean 6-0 · 193 · Fr. · HS Belle Rose, La. (St. James)

HIGH SCHOOL

One of the top players in the state of Louisiana for the Class of 2023 ... Consensus 4-star wide receiver according to On3 ... Ranked as high as the nation's No. 18 wide receiver prospect by 247Sports.com .. Caught 61 passes for 1,097 yards and 14 TDs as a senior at St. James High School ... Averaged 18.0 yards per catch in leading St. James to the Division III non-select semifinals ... Selected to Baton Rouge Advocate All-Metro Team for Class 3A and below following 2022 season ... First team Class 3A All-State in 2022 ... Played at Ascension Catholic before transferring to St. James High School for his senior season ... Ran for 897 yards and 14 TDs as a sophomore at Ascension Catholic ... Clocked at 10.94 in the 100 and 21.7 in the 200 on the track ... At the 2021 LHSAA Outdoor Meet, finished second in the 200 meters (22.50) and second in the 100 (11.14).



Damian Ramos 6-2 · 185 · So. · 1L Baltimore, Md. (St. Paul's High School)

· 2022 Freshman All-SEC (Coaches)

Enters third season with the Tigers after joining the team as a walk-on in the fall of 2021 ... Emerged as LSU's starting placekicker during camp last year and converted 10-of-14 field goals and 55-of-57 point-after attempts in the 2022 season ... Earned 2022 Freshman All-SEC honors ... Strong leg with the ability to kick 50-yard field goals ... Outstanding accuracy ... Majoring in entrepreneurship.

SOPHOMORE SEASON (2023)

2-for-2 in field goals vs. Army, covering 35 and 32 yards ... 2-for-2 in field goals vs. Auburn, covering 30 and 35 yards ... Made two field goals at Misssouri, including a career-best 48-yarder and a 29-yarder .. Booted a 20-yard field goal with five seconds remaining to lift LSU to 34-31 win over Arkansas; also kicked a 24-yard FG in the game ... 2-for-2 in FGs at Mississippi State, covering 22 and 41 yards ... 9-for-9 in PATs in Grambling game ... 1-for-1 in field goal attempts in season opener against Florida State when he connected on a 36-yard field goal to put LSU ahead 17-14 heading into halftime.

DAMIAN RAMOS' CAREER HIGHS

Field Goals: 2, 6x (Last: vs. Army, 2023; First: vs. Arkansas, 2022) Field Goals Attempted: 3 at Missouri, 2023 Long Field Goal: 48 at Missouri, 2023 PATs: 9 vs. Grambling, 2023 PATs Attempted: 9 vs. Grambling, 2023 Points Scored: 14 vs. Army, 2023

DAMIAN RAMOS' FIELD GOALS

In Tiger Stadium: 10-of-12 In Road Games: 8-of-10 In Neutral Site Games: 3-of-5 On Natural Grass: 13-of-17 On Turf: 7-of-10

DAMIAN RAMOS' CAREER STATISTICS

YEAR	G	FGM-FGA	<20	20-29	30-39	40-49	50+	LONG	PAT	POINTS
2022	14	10-14	0-0	2-2	6-9	2-3	0-0	47	55-57	85
2023	8	11-13	0-0	4-5	5-5	2-2	0-1	48	48-48	81
Totals	22	21-27	0-0	6-7	11-14	4-5	0-1	48	103-10	5 166



Slade Rov **Long Snapper** 6-2 · 220 · Jr. · 1L Charlotte, N.C. (South Mecklenburg HS/East Carolina)

· 2022 SEC Academic Honor Roll

Enters second year at LSU after transferring from East Carolina in the summer of 2022 ... LSU's starting long snapper for punts and placekicks ... Appeared in all 14 games for the SEC Western Division Champion Tigers as a sophomore in 2022 ... Prior to LSU, served as East Carolina's long snapper as he helped the Pirates to a 7-5 mark and a berth in the Military Bowl in 2021 ... Entering 2023 season, college career included 26 games with 239 total special teams snaps (105 punts, 134 placekicks) ... Excellent student ... Named to the 2022 SEC Academic Honor Roll ... Also earned a spot on the Dean's List at LSU during the summer of 2022 ... Took part in LSU's Study Abroad program in May of 2023 when he joined 10 of his teammates on a 10-day trip to Senegal ... Majoring in management.



Sage Ryan 5-11 · 203 · So · 1L Lafayette, La. (Lafayette Christian Academy)

Enters third season with the Tigers in 2023 ... Has shown steady improvement in each of his 2 previous seasons at LSU ... Versatile defensive back who can play either safety or the nickel position ... Ability to make plays all over the secondary ... Ball hawk with a knack for locating the football ... Can cover and tackle with equal ability ... Also a special teams contributor ... Uncle is former LSU standout linebacker Trev Faulk and is also related (cousin) to former Tiger All-America Kevin Faulk ... Older brother Shakeir was a standout at Northwestern State and played three seasons in the CFL ... Appeared in 4 games with a pair starts at safety as a true freshman in 2021 ... Majoring in sports administration.

SOPHOMORE SEASON (2023)

Recorded one tackle vs. Army ... Logged one tackle vs. Auburn ... Posted three tackles at Missouri ... Recorded career-best seven tackles, including two tackles for loss (-2 yards, at Ole Miss ... Logged one tackle vs. Arkansas ... Posted three tackles and 1.0 tackle for loss (-1 vard) at Mississippi State ... Recorded three tackles in season opener vs. Florida State.

SAGE RYAN'S CAREER HIGHS

Tackles: 7 at Ole Miss, 2023 Tackles for loss: 2.0 at Ole Miss, 2023

Sacks: 0

Interceptions: 0

Passes Defended: 1.3x (Last: at Auburn, 2022: First: vs. Florida, 2021)

Fumble Recoveries: 2 vs. Southern, 2022

Forced Fumbles: 1, 2x (Last: vs. Alabama, 2022; First: vs. Tennessee, 2022)

SAGE RYAN'S CAREER STATISTICS

YEAR	G-GS	UT	ΑT	TT	TFL	Sacks	PBU	QBH	INT	FF	FR
2021	4-2	2	4	6	0-0	0-0	2	0	0	0	0
2022	14-1	13	10	23	0-0	0-0	1	1	0	2	2-0
2023	8-5	11	8	19	3.0-3	0-0	0	0	0	0	0
Totals	26-8	26	22	48	3.0-3	0-0	3	1	0	2	2-0



André Sam 6-1 · 180 · Sr./Trf. Iowa, La. (Iowa High School/McNeese/Marshall)

- · 2021 First Team All-Southland Conference (at McNeese)
- · 2020 First Team All-Southland Conference (at McNeese)

Transfer safety who joined the Tigers following the spring semester in 2023 ... Spent four years at McNeese before transferring to Marshall in the spring of 2022 ... Entered 2023 season with 55 career appearances (43 at McNeese, 12 at Marshall) with 48 starts (38 at McNeese, 10 at Marshall) ... Entered 2023 season with 232 career tackles to go with 7 interceptions and 22 pass breakups ... Played against LSU in Tiger Stadium in 2021 when the Tigers hosted McNeese ... Advocates for children who have speech impediments ... Has had a nearly life-long battle with stuttering.

SUPER SENIOR SEASON (2023 at LSU)

Recorded three tackles, two INTs and one PBU vs. Army ... Logged five tackles vs. Auburn ... Posted six tackles at Missouri ... Recorded career-high 14 tackles at Ole Miss ... Logged seven tackles, 0.5 tackle for loss (-1 yard) and one interception vs. Arkansas ... Posted four tackles and one PBU at Mississippi State ... Recorded five tackles in starting role vs. Grambling ... Started against Florida State in the season opener and recorded five tackes

ANDRE SAM'S CAREER HIGHS

Tackles: 14 at Ole Miss, 2023 (at LSU) Tackles for Loss: 2.0 at James Madison, 2022 (at Marshall) Sacks: 0.5 vs. Lamar, Spring 2021 (at McNeese) Interceptions: 2, 2x: vs. Army, 2023; vs. Sam Houston State, Spring 2021 (at McNeese) Pass Breakups: 3 vs. Sam Houston State, 2019 (at McNeese)

ANDRE SAM'S CAREER STATISTICS

YEAR	G-GS	UT	ΑT	TT	TFL	SACKS	PBU	QBH	INT	FF	FR
2018 McNeese	3-0	5	1	6	0	0	0	0	0	0	0
2019 McNeese	12-12	37	14	51	2.0-4	0	7	0	1-0	0	0
2020 McNeese	7-5	30	22	52	1.5-4	0.5-2	5	0	3-51	1	0
2021 McNeese	11-11	48	16	64	1.0-2	0	7	0	1-23	0	0
2022 Marshall	12-10	32	21	53	5.5-11	0	8	1	1-0	0	1-20
2023 LSU	8-8	30	19	49	1.0-2	0	3	0	3-60	0	0
McNeese Totals	33-28	120	53	173	4.5-10	0.5-2	19	0	5-74	1	0
Marshall Totals	12-10	32	21	53	5.5-11	0	8	1	1-0	0	1-20
LSU Totals	8-8	30	19	49	1.5-2	0	3	0	3-60	0	0
College Totals	53-46	182	93	275	11.0-23	0.5-2	30	1	9-134	1	1-20



Shelton Sampson Jr.
Wide Receiver
6-3 - 187 - Fr. - HS

HIGH SCHOOL

Standout wide receiver at Catholic High School in Baton Rouge where he finished his prep career as the most accomplished player at his position in school history ... One of the top receiver prospects in the Class of 2023 ... Rated with 4-stars and No. 36 overall and No. 6 at his position in the On3 Composite ... Ranked as high as No. 23 overall nationally and the No. 4 wide receiver by On3 ... Ranked No. 41 nationally by ESPN.com ... Capped his prep career with 140 receptions for 2,495 yards and 31 touchdowns ... Ranks No. 1 in school history in receptions, receiving yards and TDs ... As a senior, caught 79 passes for 1,152 yards and 18 TDs becoming only the third player in Catholic history to reach 1,000 receiving yards in a season ... First team 5A All-State as both a junior and senior ... Named to 2022 Class 5A/4A All-Metro Football Team for Baton Rouge ... Hauled in 40 passes for 932 yards and 8 TDs as a junior ... Scored 192 points during his high school career, which ranks No. 7 all-time in school history ... In four years at Catholic, team went a combined 44-6 with two Louisiana Division I State Championships, three appearances in the state championship game and a pair of district titles ... High school teammates with LSU offensive lineman Emery Jones Jr ... Invited to participate in Under Armour All-America game ... His dad Shelton Sampson was a standout running back at Northwestern State from 2002-05.

Baton Rouge, La. (Catholic)



94
Paris Shand
Defensive Tackle

6-5 · 290 · Jr. · Trf.

Toronto, Ontario (The Loomis Chaffee School/Arizona)

Tremendous all-around athlete who joins the Tigers after transferring from Arizona ... Spent three years at Arizona, appearing in 24 games with 10 starts ... Standout basketball player as well ... Member of Canada's U16 National Team in 2017, winning a silver medal at the FIBA U16 Americas Championship in Argentina ... Born in Canada ... Played high school football at the Loomis Chaffee School in Windsor, Connecticut ... Dad Kevin Shand played college basketball at Duquesne, was a member of the Canadian National Team and played professionally overseas.

JUNIOR SEASON (2023 at LSU)

Recorded one tackle vs. Army ... Posted six tackles, 1.5 tackles for loss (-1 yard) and a PBU vs. Auburn ... Logged one tackle and a 0.5 tackle for loss at Ole Miss ... Recorded one tackle vs. Arkansas ... Posted one tackle for loss (-5 yards) at Missisippi State.

PARIS SHAND'S CAREER HIGHS (at Arizona)

Tackles: 5 vs. San Diego State, 2022

Tackles for Loss: 1.5, 2x (Last: vs. Mississippi State, 2022)

Sacks: 1.5 vs. Mississippi State, 2022

PARIS SHAND'S (CAREER STATS	(2020-22 at	Arizona; 2023	at LSU)
------------------------	--------------	-------------	---------------	---------

YEAR	G-GS	UT	ΑT	TT	TFL	Sacks	PBU	QBH	INT	FF	FR
2020	4-0	2	0	2	1.0-2	1.0-2	0	0	0	0	0
2021	11-3	8	8	16	2.0-7	1.5-6	0	2	0	0	0
2022	9-7	12	11	23	2.5-15	2.5-15	0	0	0	2	1-0
2023	8-0	3	8	11	3.0-6	0	1	0	0	0	0
Totals	32-10	25	27	52	8.5-30	5.0-23	1	2	0	2	1-0



Maason Smith
Defensive Tackle
6-5 · 300 · So. · 1L

Houma, La. (Terrebonne HS)

- · 2021 Freshman All-America (Football Writers Association of America)
- · 2021 Freshman All-SEC

Enters third season with the Tigers ... One of the nation's top defensive linemen despite missing all but one quarter of the 2022 season ... Fully recovered and enters 2023 with no limitations ... Injured knee in first quarter of 2022 season-opener against Florida State ... Used his time off the field to serve as a mentor to the defensive linemen ... Despite injury, was still involved in every aspect of the team and serves as a team leader and an ambassador for the program ... Redshirted in 2022 ... Was in position for a breakout season in 2022 after earning Freshman All-America honors in 2021 ... The most imposing player on the LSU roster ... Extremely hard worker in all areas of the game – practice field, weight room and film room ... Strong, quick off the ball, and difficult to block ... Rarely gets beat 1-on-1 and often requires the attention of more than one offensive lineman ... Brings a great attitude to work each day ... Has the desire to be a great player ... Looked like an NFL veteran from the first time he stepped on campus ... Rated as the nation's top prep defensive lineman for the Class of 2021 ... Enrolled at LSU early and took part in spring practice prior to his rookie season ... First player in LSU history to wear No. O ... Recorded 19 tackles, 5.0 tackles for loss and 4.0 sacks as a true freshman in 2021 ... Majoring in interdisciplinary studies.

SOPHOMORE SEASON (2023)

Recorded three tackles vs. Army, including 0.5 tackle for loss (-2 yards) ... Posted one tackle vs. Auburn ... Registered four tackles and 1.0 sack at Missouri (-6 yards), along with one PBU and one QB hurry ... Logged two tackles and a 0.5 tackle for loss at Ole Miss ... Recorded two tackles vs. Arkansas ... Posted two tackles, one PBU and one QB hurry at Mississippi State ... Made 2023 season debut vs. Grambling, recording one tackle for loss (-2 yards).

MAASON SMITH'S CAREER HIGHS

Tackles: 6 vs. McNeese, 2021 Tackles for loss: 3.5 vs. McNeese, 2021 Sacks: 3.0 vs. McNeese, 2021

QB Hurries: 1, 3x (Last: at Missouri, 2023; First: at Ole Miss, 2021)

MAASON SMITH'S CAREER STATISTICS

YEAR	G-GS	UT	ΑT	TT	TFL	Sacks	PBU	QBH	INT	FF	FR
2021	9-4	13	6	19	5.0-29	4.0-25	0	1	0	0	0
2022	1-1	0	0	0	0	0	0	0	0	0	0
2023	7-7	6	9	15	3.0-10	1.0-6	2	2	0	0	0
Totals	17-12	19	15	34	8.0-39	5.0-31	2	3	0	0	0



Omar Speights Linebacker 6-1 · 235 · Sr./Trf. Philadelphia, Pa. (Crescent Valley HS/Oregon State)

- · 2022 First Team All-Pac 12 (Coaches)
- · 2022 Second Team All-Pac 12 (AP)
- · 2019 Freshman All-America (USA Today, FWAA, The Athletic)
- · 2019 Pac-12 Freshman of the Week vs. Washington

Standout linebacker who will factor heavily into LSU's defensive plans in 2023 ... Joined the Tigers in the spring of 2023 after transferring from Oregon State ... Went through spring drills and gained immediate respect from his teammates ... Emerged from spring as a player who will be a difference—maker for LSU bits season as well as one who established himself as a team leader ... Four-year starter at linebacker at Oregon State ... First team All-Pac 12 in 2022 after leading Oregon State to a 10-win season ... Freshman All-America in 2019 ... Appeared in 45 games during his 4 years at Oregon State, starting 39 times ... Racked up 308 tackles, 25.0 tackles for loss and 5 sacks ... Graduated from Oregon State in December of 2022 with a degree in business administration ... Born and raised in Philadelphia, Pennsylvania ... His brother Jeromy also played football at Oregon State.

SENIOR SEASON (2023 at LSU)

Led the Tigers with nine tackles vs. Army ... Recorded eight tackles vs. Auburn, tying for the team lead ... Posted four tackles at Ole Miss ... Logged one tackle vs. Grambling ... Started in the season opener against Florida State and recorded a team-high 8 tackles in his first career game for LSU.

OMAR SPEIGHTS' CAREER HIGHS

Tackles: 18 vs. Washington, 2019
Tackles for Loss: 2.0, 2x (Last: vs. Florida, 2022 Las Vegas Bowl)
Sacks: 1.0, 4x (Last: vs. Utah State, 2021 LA Bowl)
Interceptions: 1, 3x (Last: at Washington State, 2021)
Fumble Recovery: 1, 2x (Last: at USC, 2021)

OMAR SPEIGHTS' CAREER STATISTICS

YEAR	G-GS	UT	ΑT	TT	TFL	SACKS	PBU	QBH	INT	FF	FR
2019 (OSU)	12-6	43	30	73	7.5-30	3.5-21	3	2	1-3	0	1
2020 (OSU)	7-7	32	31	63	4.5-8	1.0-2	0	0	0	0	0
2021 (OSU)	13-13	33	56	89	5.0-13	0.5-2	1	2	24	0	1
2022 (OSU)	13-13	39	44	83	8.0-21	0-0	1	4	0	0	0
2023 (LSU)	5-5	10	20	30	0-0	0-0	0	0	0	0	0
Totals	50-44	157	181	338	25.0-72	5.0-25	5	8	3–1	0	2



Ashton Stamps 6-0 · 167 · Fr. · HS Harvey, La. (Archbishop Rummel)

TRUE FRESHMAN SEASON (2023)

Made first career LSU start at Ole Miss and logged six tackles ... Recorded two tackles and one PBU vs. Grambling.



Bradyn Swinson 6-4 · 233 · Jr. · Trf. Douglasville, Ga. (Chapel Hill HS/Oregon)

Talented edge rusher who joined the Tigers after transferring from Oregon ... Signed with the Tigers in December of 2022 .. Spent 3 years at Oregon, appearing in 30 games with 1 start.

Highly-recruited prospect in the Class of 2020 ... Earned Pac-12 Defensive Lineman of the Week for his performance in Oregon's win over Ohio State in 2021.

JUNIOR SEASON (2023 at LSU)

Logged five tackles, one tackle for loss (-2 yards) and one PBU vs. Army ... Posted four tackles, including one for -12 yards, vs. Auburn ... Recorded two tackles, 1.0 sack (-10 yards) and a forced fumble at Missouri; the sack came on a third-and-six play at the LSU 46 with under two minutes remaining in the game and LSU holding a three-point lead ... Posted three tackles, 0.5 tackle for loss (-1 yard), one PBU and one QB hurry vs. Arkansas ... Started at Mississippi State and recorded three tackles, one PBU and one QB hurry ... Provided one tackles and one QB hurry vs. Grambling ... Played in the season opener against Florida State and recorded 5 tackles, including one for a loss.

BRADYN SWINSON'S CAREER HIGHS

Tackles: 5, 4x (Last: vs. Army, 2023) Sacks: 1, 4x (Last: at Missouri, 2023)

RRADVN SWINSON'S CAREER STATS

DIAD IN OWINGON O GAILELII GIAIG													
YEAR	G-GS	UT	ΑT	TT	TFL	Sacks	PBU	J QBH	INT	FF	FR		
2020 (Oregon	7-0	2	1	3	0	0	1	0	0	0	0		
2021 (Oregon)	11-1	14	10	24	4.0-24	3.0-23	2	0	0	1	0		
2022 (Oregon)	12-0	5	3	8	1.5-3	0	0	0	0	0	0		
2023 (LSU)	8-1	7	16	23	4.5-31	1.0-10	3	5	0	1	0		
Totale	28-2	28	20	E0	10 0 E	40 22	6	_	^	2	^		



Mason Taylor Tight End 6-5 · 245 · So./1L Plantation, Fla. (St. Thomas Aquinas High School)

- · 2022 Freshman All-SEC (Coaches, AP)
- · 2022 SEC Freshman of the Week vs. Alabama
- · 2022 SEC First-Year Academic Honor Roll

Outstanding young talent who made an immediate impact during his first season at LSU ... Goes into sophomore season as one of the nation's top tight ends after earning Freshman All-SEC honors in 2022 ... Entered 2023 season ranked second on LSU's all-time single-season list for receptions (38) and No. 3 in receiving yards (414) by a tight end ... Made Tiger Stadium erupt when he hauled in a 2-point conversion in overtime in LSU's 32-31 win over Alabama ... Does everything well on the football field ... Makes catches with ease, tremendous as a blocker in the running game especially when it comes to providing downfield blocks for a scrambling Jayden Daniels ... Comes from a football family as he dad Jason played 15 years in the NFL and is in the Pro Football Hall of Fame ... His uncle Zach Thomas is also

a former NFL standout ... His brother Isaiah plays football at Arizona ... Last year, head coach Brian Kelly said of Mason Taylor, "we hit a home run with Mason Taylor. He's been outstanding. I've been blessed. I've had some great tight ends. I've got seven of them right now who are active in the NFL. And Mason Taylor is as good as any freshman tight end that I've had." ... Named to First-Year SEC Academic Honor Roll for the 2022-23 academic year ... Majoring in general business.

SOPHOMORE SEASON (2023)

Caught one pass for 11 yards vs. Army ... Two receptions for 18 yards vs. Auburn ... Caught four passes for 27 yards at Missouri, including one for a three-yard TD ... Recorded five receptions for 61 yards at Ole Miss ... Caught three passes for 33 yards vs. Arkansas ... Started in the season opener against Florida State and tallied four receptions for 39 yards.

MASON TAYLOR'S CAREER HIGHS

Receptions: 6 vs. Georgia, 2022 SEC Championship Game Receiving Yards: 88 vs. Purdue, 2023 Citrus Bowl Receiving TDs: 1, 4x (Last: at Missouri, 2023; First: vs. Ole Miss, 2022) Longest Reception: 38 vs. Ole Miss. 2022

MASON TAYLOR'S CAREER RECEIVING STATISTICS

YEAR	G-GS	REC.	YDS.	TD	LONG
2022	14-13	38	414	3	38 (TD)
2023	7-7	22	189	1	22
TOTAL	21-20	58	603	4	38 (TD



Brian Thomas Jr. Wide Receiver 6-4 · 201 · Jr. · 2L Walker, La. (Walker HS)

A big-play threat in LSU's passing game ... Big target for the Tigers who possesses tremendous speed and great hands ... Creates mismatches with cornerbacks due to his size ... Outstanding leaping ability and rarely gets beat on a 50-50 ball ... Part of LSU's receiving rotation for past two years and will continue to be a significant contributor on offense ... A natural athlete who also excelled in basketball in high school ... Turned down opportunity to play Division I basketball at a number of schools to attend LSU ... Majoring in sports administration.

JUNIOR SEASON (2023)

Caught three passes for 122 yards vs. Army, including a career-long 86-yard TD reception and an eightyard score ... Recorded two catches for seven yards vs. Auburn ... Logged four receptions for 66 yards, including a 42-yard touchdown Caught eight passes for 124 yards and three TDs at Ole Miss covering 20, 11 and 34 yards ... Recorded five catches for 133 yards and two TDs - each one covering 49 yards - vs. Arkansas ... Logged seven receptions for 60 yards at Mississippi State ... Caught six passes for 78 yards and two TDs (covering 26 and 10 yards) vs. Grambling ... Started in the season opener against Florida State and recorded 7 receptions for 142 yards and a touchdown... Both his yards and receptions marked a carrer-high... 142 receiving yards was the fourth most by an LSU player in a season opener; it was also the first 100 yard receiving game of his career.

BRIAN THOMAS' CAREER HIGHS

Receptions: 8 at Ole Miss, 2023 Receiving Yards: 142 vs. Florida State 2023 Receiving TDs: 3 at Ole Miss, 2023 Longest Reception: 86 vs. Army, 2023

BRIAN THOMAS' CAREER RECEIVING STATISTICS

YEAR	G-GS	REC.	YDS.	TD	LONG
2021	12-9	28	359	2	42 (TD)
2022	13-6	31	361	5	57 (TD)
2023	8-7	42	732	11	86 (TD)
TOTAL	33-22	101	1,452	18	86 (TD)



Peyton Todd 6-5 · 240 · So. · Sqd. West Monroe, La. (West Monroe HS)

· 2021 SEC Academic Honor Roll

Two-year squad member for the Tigers heading into 2023 ... Redshirted as a true freshman in 2021 and then served as the backup punter to Jay Bramblett in 2022 ... LSU's backup holder on placekicks as well ... Appeared in 1 game during his career (vs. Purdue in the 2023 Citrus Bowl) ... Named to 2021 SEC Academic Honor Roll ... Majoring in Animal Science.

REDSHIRT FRESHMAN SEASON (2022)

Served as LSU's backup punter and holder for placekicks ... Played in 1 game, holding on a point-after touchdown in the Citrus Bowl win over Purdue



Javien Toviano
Cornerback
6-1 · 199 · Fr. · HS
Arlington, Texas (Martin)

Enrolled at LSU in January and took part in spring drills ... One of the nation's top cornerbacks in the Class of 2023 ... Majoring in mechanical engineering.

TRUE FRESHMAN SEASON (2023)

Posted one tackle vs. Army ... Logged one tackle vs. Auburn ... Recorded two tackles at Mississippi State ... Posted two tackles vs. Grambling in Week 2.



Charles Turner III
Center
6-4 · 295 · Sr. · 3L
Canton, Ohio (IMG Academy)

- · 2023 Outland Trophy National Player of the Week vs. Auburn
- · LSU Graduate (Interdisciplinary Studies), May 2023

Veteran offensive lineman who has developed tremendously under offensive line coach Brad Davis ... One of the top centers in the SEC going into 2023 ... Versatile player with the ability to play multiple positions on the offensive line if necessary ... Team leader ... Started 12 games at center for the Tigers in 2022 with LSU going 9-3 in those games ... Took over at center in 2022 after serving as a backup at the position in 2021 ... Very athletic player with complete understanding of the center position ... entered 2023 season having appeared in 27 games at LSU, starting 13 times (12 at center, 1 at right tackle) ... Graduated in May of 2023 with a degree in interdisciplinary studies.

SENIOR SEASON (2023)

LSU's starting center in Weeks 1-8 vs. Florida State, Grambling, Mississippi State, Arkansas, Ole Miss, Missouri, Auburn and Army.... Named 2023 Outland Trophy National Player of the Week for the Auburn game, as he was the catalyst on an offensive line that pushed LSU to average 8.5 yards per play and 6.1 yards per rush in the victory.



West Weeks

Linebacker 6-2 · 238 · Jr./1L Watkinsville, Ga. (Oconee County High School/Virginia)

Enters second season at LSU in 2023 after transferring from Virginia ... Is joined on the LSU roster by his brother, Whit ... Whit signed with the Tigers in December of 2022 and enrolled at LSU in January ... Appeared in 14 games in his first year with the Tigers after playing in 11 games as a true freshman at Virginia in 2021 ... His dad, David, was a three-year starter on the offensive line for Georgia from 1991-95 ... Joined 10 of his teammates for LSU's Study Abroad program in May of 2023 that saw the group travel to Senegal for a 10-day trip ... Majoring in entrepreneurship.

JUNIOR SEASON (2023)

Recorded two tackles at Mississippi State ... Logged a team-high six tackles in win over Grambling.

WEST WEEKS CAREER HIGHS

Tackles: 8 vs. Pittsburgh, 2021

Tackles for loss: 2.0 vs. New Mexico, 2022

Sacks: 1.0, 2x (Last: vs. New Mexico, 2022; First: vs. Virginia Tech, 2021)

Interceptions: 0

Pass Breakups: 2 vs. Pittsburgh, 2021

WEST WEEKS CAREER STATISTICS (2021 at Virginia; 2022-23 at LSU)

YEAR	G-GS	UT	ΑT	TT	TFL	Sacks	PBU	QBH	INT	FF	FR
2021 Virginia	11-1	15	16	31	1.0-14	1.0-14	5	2	0	0	1-0
2022 LSU	14-0	15	13	28	3.0-4	1.5-3	0	0	0	1	0
2023 LSU	8-0	1	9	10	0	0	0	0	0	0	0
Virginia Totals	11-1	15	16	31	1.0-14	1.0-14	5	2	0	1	1-0
LSU Totals	22-0	16	22	38	3.0-4	1.5-3	0	0	0	0	0
College Totals	33-1	31	38	69	4.0-18	2.5-17	5	2	0	0	1-0



Whit Weeks
Linebacker
6-3 · 217 · Fr. · HS
Watkinsville, Ga. (Oconee County)

Enrolled at LSU in January and participated in spring practice ... Older brother West is also a linebacker for the Tigers ... Returned an interception for a touchdown in the spring game ... Dad played football at Georgia ... Majoring in entrepreneurship.

TRUE FRESHMAN SEASON (2023)

Logged three tackles vs. Army ... Posted one tackle vs. Auburn ... Recorded five tackles, including one tackle for loss (-2 yards), at Missouri ... Logged nine tackles at Ole Miss with 1.5 tackles for loss and two QB hurries ... Posted nine tackles vs. Arkansas, including 0.5 sack (-4 yards) and one QB hurry ... Made first career start at Mississippi State and led team with eight stops while adding one QB hurry ... Logged four tackles vs. Grambling.



Laterrance Welch
Cornerback
6-1 · 191 · So./1L
Lafayette, La. (Acadiana High School)

Talented cornerback who saw action in 13 games as a true freshman ... Most of his playing time came on special teams ... Had a great spring and has positioned himself for additional playing time in 2023 ... Tremendous in coverage and a good tackler ... Proven in practice to be difficult to throw on ... Does a good job of reading the ball and reacting on the pass ... Majoring in sport administration.

SOPHOMORE SEASON (2023)

Logged four tackles, 0.5 tackle for loss (-1 yard) and one PBU at Ole Miss ... Recorded one tackle at Mississippi State ... Posted one tackle in Week 2 vs. Grambling.

LATERRANCE WELCH'S CAREER HIGHS

Tackles: 2 vs. Southern, 2022
Tackles for loss: 0.5 at Ole Miss, 2023

Sacks: 0 Interceptions: 0

LATERRANCE WELCH'S CAREER STATISTICS

YEAR	G-GS	UT	ΑT	TT	TFL	Sacks	PBU	QBH	INT	FF	FR
2022	13-0	4	0	4	0-0	0-0	0	0	0	0	0
2023	6-0	1	5	6	0.5-1	0-0	1	0	0	0	0
Totals	19-0	5	5	10	0.5-1	0-0	1	0	0	0	0



Fitzgerald West Jr.
Defensive Tackle
6-2 · 300 · Fr./RS
Lafayette, La. (Lafayette Christian Academy)

Enters second year with the Tigers after seeing action on both sides of the ball as a true freshman in 2022 ... Goes into redshirt freshman season playing defensive tackle ... Helped fill in where needed when injuries hurt depth on the offensive and defensive lines last season ... Played a total of 5 games ... Saw action on offensive line against Southern and played on defensive line against New Mexico and Purdue ... Other action came on special teams vs. Mississippi State and UAB ... Joined the Tigers after a standout career on both sides of the ball at Lafayette Christian Academy ... Took part in LSU's Study Abroad program in May of 2023 when he joined 10 of his teammates on a 10-day trip to Senegal ... Majoring in management.

REDSHIRT FRESHMAN SEASON (2023)

Posted one tackle vs. Army ... Logged one tackle vs. Grambling

FITZGERALD WEST'S CAREER HIGHS

Tackles: 1, 3x: vs. Army, 2023; vs. Grambling, 2023; vs. Purdue, 2023 Citrus Bowl Tackles for Loss: 0 Sacks: 0

LSU

FITZGERALD WEST'S CAREER STATISTICS

YEAR	G-GS	UT	ΑT	TT	TFL	Sacks	PBU	QBH	INT	FF	FF
2022	5-0	1	0	1	0-0	0-0	0	0	0	0	0
2023	2-0	0	2	2	0-0	0-0	0	0	0	0	0
Total	7-0	1	2	3	0-0	0-0	0	0	0	0	n



Quency Wiggins 6-6 · 265 · Fr./RS Baton Rouge, La. (Madison Prep)

Defensive end prospect with huge upside ... Has all of the measurables and traits necessary to be a dominant defensive end for the Tigers - size, strength, work ethic, and determination to be great Showed a glimpse of what his future may hold with an outstanding performance vs. Purdue in the Citrus Bowl ... Had 4 tackles in bowl victory ... As a true freshman learned from some of the best at his position, working alongside the likes of BJ Ojulari and Ali Gaye each day in practice ... Local product who was a standout at Madison Prep in Baton Rouge ... Majoring in general business.

SOPHOMORE SEASON (2023)

Posted one tackle vs. Army.

TRUE FRESHMAN SEASON (2022)

Appeared in 5 games ... Recorded 5 tackles, including a career-best 4 in win over Purdue in the Citrus Bowl ... Made LSU debut in win over Mississippi State ... Had first career tackle the following week in win over New Mexico ... Also played against Auburn and Tennessee ... Enrolled at LSU in January of 2022 and took part in spring practice.

QUENCY WIGGINS' CAREER HIGHS

Tackles: 4 vs. Purdue, 2023 Citrus Bowl Tackles for loss: 0 Sacks: 0

QUENCY WIGGINS' CAREER STATISTICS

YEAR	G-GS	UT	ΑT	TT	TFL	Sacks	PBU	QBH	INT	FF	FR
2022	5-0	3	2	5	0-0	0-0	0	0	0	0	0
2023	3-0	1	0	1	0-0	0-0	0	0	0	0	0
Totale	8-0	4	2	6	0-0	0-0	0	0	Λ	0	Λ



Josh Williams **Running Back** 5-9 · 200 · Sr. · 3L Houston, Texas (The Kinkaid School)

- · 2023 Jason Witten Collegiate Man of the Year Award Semifinalist
- · LSU Graduate (Marketing) December, 2022
- · 2022 SEC Academic Honor Roll
- · 2021 SEC Academic Honor Roll
- · 2020 SEC Academic Honor Roll

Former walk-on to the team that has since earned a scholarship and become one of the top running backs on the LSU roster ... Enters fifth year with the Tigers in 2023 ... Has worked his way up from the scout team when he first arrived on campus to being one of the leading rushers for the Tigers ... Joined the team as a walk-on in 2019 and was awarded a scholarship after preseason camp in 2020 ...Turned down offers to some smaller Division I schools to attend LSU, a team that he was a huge fan of growing up ... Has proven to be a dependable back, both running the ball or in pass protection ... Equally as accomplished in the classroom, earning SEC Academic Honor Roll honors three times ... Graduated in December of 2022 with a marketing degree and with a 3.4 grade point average Pursuing an MBA ... Part of a group of LSU players who participated in the school's Study Abroad program in May of 2023, spending 10 days in Senegal ... Delivered the keynote speech at LSU's annual "Tribute", a graduation exercise for student-athletes held the night before graduation, in December of 2022 ... Recipient of the 2022 Percy E. Roberts Offensive Player of the Year Award for LSU.

SENIOR SEASON (2023)

Caught two passes for 46 yards vs. Army ... Caught a 13-yard TD pass vs. Auburn; also carried twice for six yards ... Rushed twice for 10 yards at Missouri ... Carried once for 41 yards vs. Arkansas; also caught one pass for seven yards ... Rushed four times for 17 yards, including a 1-yard TD, at Mississippi State ... Carried six times for 43 yards vs. Grambling ... Rushed for 44 yards against Florida State.

JOSH WILLIAMS' CAREER HIGHS

Rushing attempts: 18 at Arkansas, 2022 Rushing yards: 118 at Arkansas, 2022 Rushing TDs: 1, 7x (Last: at Mississippi State, 2023) Long rush: 50 vs. at Florida, 2022

JOSH WILLIAMS' CAREER RUSHING STATISTICS

YEAR	G-G5	No.	Yaras	טו	Long
2019	0-0	0	0	0	0
2020	10-0	22	88	0	30
2021	13-0	23	108	0	24
2022	11-6	97	532	6	50
2023	8-0	19	161	1	41
TOTAL	42-6	161	889	7	50



Mekhi Wingo Defensive Line 6-1 · 295 · Jr./1L St. Louis, Mo. (De Smet High School/Missouri)

- · 2022 Third Team All-America (AP)
- · 2022 Second Team All-SEC (Coaches, AP)
- · 2022 SEC Defensive Lineman of the Week vs. Ole Miss
- · 2021 SEC Freshman All-SEC

Anchor on LSU's defensive line ... Tremendous talent who transferred to LSU after spending one season at Missouri ... Third team All-America and second team All-SEC in his first year at LSU in 2022 ... Joined LSU after a Freshman All-SEC season at Missouri ... Team leader on and off the field... One of five LSU representatives on the SEC Student-Athlete Leadership Council ... Majoring in mass communications ... Coached in high school by LSU cornerbacks coach Robert Steeples ... Took part in LSU's Study Abroad program in May of 2023 when he joined 10 of his teammates on a 10-day trip to Senegal ... Active in many community service endeavors including Baton Rouge Food Bank, the domestic violence shelter, literacy fest, and the Boys and Girls Club.

JUNIOR SEASON (2023 at LSU)

Posted two tackles, inclinding 1.0 sack (-2 yards), vs. Auburn ... Logged three tackles at Missouri ... Recorded three tackles at Ole Miss ... Posted four tackles and a 0.5 sack (-4 yards) vs. Arkansas ... Logged three tackles, including 1.0 sack (-7 yards) at Mississippi State ... Recorded three tackles, including a 0.5 tackle for loss, vs. Grambling ... Posted four tackles in season opener vs. Florida State

MEKHI WINGO'S CAREER HIGHS

Tackles: 7 vs. Ole Miss, 2022

Tackles for Loss: 1.5 vs. Ole Miss, 2022

Sacks: 1.5 vs. Ole Miss, 2022

Interceptions: 1 vs. North Texas, 2021 (at Missouri)

Pass Breakups: 2, 2x (Last: vs. Alabama, 2022; First: vs. Ole Miss, 2022)

Fumble Recovery: 1, 2x (Last: at Arkansas, 2022; First: vs. Florida State, 2022) Forced Fumble: 1 vs. Ole Miss, 2022

MENUL WINCOLD CAREER STATISTICS

MEKHI WINGU'S CAREER STATISTICS											
YEAR	G-GS	UT	ΑT	TT	TFL	SACKS	PBU	QBH	INT	FF	FR
2021 Missouri	12-4	14	13	27	2.0-8	1.0-7	0	2	1-40	0	0
2022 LSU	14-13	25	21	46	6.0-34	3.0-29	4	5	0	1	2-0
2023 LSU	7-7	9	13	22	3.0-13	1.0-2	0	0	0	0	0
Missouri Totals	12-4	14	13	27	2.0-8	1.0-7	0	2	1-40	0	0
LSU Totals	21-20	34	34	68	9.0-47	4.0-31	4	5	0	1	2-0
College Totals	33-24	48	47	95	11.0-55	5.0-38	4	5	1-40	1	2



Da'Shawn Womack **Defensive End** 6-5 · 266 · Fr. · HS Parkville, Md. (St. Frances Academy)

Early enrollee who participated in spring practice ... One of the nation's top defensive ends for the Class of 2023 ... Majoring in interdisciplinary studies.

TRUE FRESHMAN SEASON (2023)

Logged two tackles vs. Army ... Posted two tackles, 1.0 sack (-5 yards) and one QB hurry vs. Arkansas ... Recorded four tackles in Week 2 vs. Grambling



Ryan Yaites Jr. 6-0 . 193 . Fr. . HS Denton, Texas (John H. Guyer HS)