

FOOTBALL GAME NOTES

2023 SCHEDULE

DATE	OPPONENT/TV	TIME (CT)
Sept. 3	vs. Florida State^ (ABC)	L, 45-24
Sept. 9	vs. Grambling State (SECN+)	W, 72-10
Sept. 16	at Mississippi State* (ESPN)	W, 41-14
Sept. 23	vs. Arkansas* (ESPN)	W, 34-31
Sept. 30	at Ole Miss* (ESPN)	L, 55-49
Oct. 7	at Missouri* (ESPN)	W, 49-39
Oct. 14	vs. Auburn* (ESPN)	W, 48-18
Oct. 21	vs. Army (SECN)	W, 62-0
Nov. 4	at Alabama* (CBS)	L, 42-28
Nov. 11	vs. Florida* (SECN)	W, 52-35
Nov. 18	vs. Georgia State (ESPN2)	7:00 p.m.
Nov. 25	vs. Texas A&M* (ESPN)	11:00 a.m.
Dec. 2	SEC Championship (CBS)	3:00 p.m.
*	Donotos SEC Comos L^ nout	tral cito

* - Denotes SEC Games | ^ - neutral site All dates & times are Central and Subject to Change

COACH LOCATIONS

On The Field

Kerry Cooks. Safeties Coach Brad Davis, Offensive Line Coach Bob Diaco, Special Teams Coordinator/OLB Cortez Hankton, Recievers Coach John Jancek, Defensive Line Coach Brian Kelly, Head Coach Robert Steeples, Cornerbacks Coach Frank Willson III, Running Backs Coach

In The Press Box

Mike Denbrock. Offensive Coordinator Matt House, Defensive Coordinator Joe Sloan, Quarterbacks Coach

11

BY THE NUMBERS

LSU is only team in nation to rank in Top 10 in both rushing and passing yards per dame

Consecutive Combined TD wins at night in receptions for **Brian Thomas** Tiger Stadium and Malik

Nabers, the

most of any

duo in the

nation

ON THE AIR



Chris Blair, Play-By-Play Doug Moreau, Analyst Gordy Rush, Reporter



Rov Philpott, Play-by-Play

Roddy Jones, Analyst Taylor McGregor, Reporter

LSU Media Central

Media can access the current media guide, updated statistics and game notes all in one location at www.LSUsports.net/media.

GAME ELEVEN



I SU Record

Ranking

Last Game

Head Coach

LSU Record

Career Record

LSU vs. Ga. St.

November 18, 2023 Tiger Stadium · Baton Rouge, La. 7:00 p.m. CT · ESPN2

Georgia State

	Georgia Stat	
7-3, 5-2 SEC	Record	6-4, 3-4 SBC
15 - AP 15 - Coaches 15 - CFP	Ranking	NR - AP NR - Coaches NR - CFP
Nov. 11, 2023 vs. Florida	Last Game	Nov. 11, 2023 vs. App St.
W, 52-35		L, 42-14
Brian Kelly	Head Coach	Shawn Elliott
301-103-2	Career Record	41-47
17-7	Record at Ga. St.	40-42
First Mosting		

LSU To Face Georgia State For First Time

17-7 vs. Georgia State First Meeting

0-0

LSU (7-3, 5-2 SEC) will play its final non-conference game of the season - and the last night game in Tiger Stadium in 2023 - hosting Georgia State (6-4, 3-4 Sun Belt) at 7 p.m. The game will be televised on ESPN2 with Roy Philpott (pxp), Roddy Jones (analyst), and Taylor McGregor (sideline) on the call. It's the first-ever football contest between LSU and Georgia State, who is a member of the Sun Belt Conference. LSU is coming off a 52-35 win over Florida, while Georgia State dropped a 42-14 decision to Appalachian State. Current LSU senior offensive analyst Trent Miles is a former head coach at Georgia State, coaching the Panthers from 2013-16. LSU enters the game ranked No. 15 in both national polls. The Tigers - behind the play of Heisman Trophy candidate QB Jayden Daniels - continue to have the nation's most high-powered offense attack as LSU leads the country in total offense (560.2 yards per game) and rank No.2 in scoring (45.9) and No. 4 in both rushing (223.9) and passing (336.3) yards per game. The Tigers are the only team in the FBS to rank in the Top 10 in both passing. LSU has topped the 500-yard mark 8 times this year, which includes 701 last week vs. Florida. LSU has gone over the 200-yard mark in rushing for 6 straight games. Daniels leads the nation in total offense with 408.2 per game and he's coming off an SEC record 606 total yards vs. Florida (234 rush, 372 pass). Daniels is No. 1 in the nation in pass efficiency (202.1 rating), yards per attempt (11.6), passing TDs (30) and rushing yards by a QB (914) and he's No. 2 nationally in TDs responsible for (38) and passing yards per game (316.4). In 10 games, Daniels has connected on 195-of-273 passes for 3,164 yards, 30 TDs, and only 4 interceptions. LSU's offense features the nation's leader in receiving yards (Malik Nabers with 1,284) and receiving TDs (Brian Thomas with 13). Nabers has 72 receptions for 1,284 yards and 10 TDs, while Thomas has 51 catches for 918 yards and 13 scores. LSU RB Logan Diggs is No. 10 in the SEC in rushing at 79.4 yards per game (635 yards, 6 TDs in 8 games).

LSU Coach Brian Kelly: Winningest Active Coach In NCAA Football

Brian Kelly, in his second with the Tigers, has guided LSU to a 17-7 overall mark through 24 games. He's the winningest active coach in NCAA football (no matter division) with an on-field record of 301-103-2. After inheriting a roster with only 39 scholarship players, Kelly quickly turned LSU into a 10-win team in his first season in 2022 as the Tigers went 10-4 overall, beat Top 10 teams in Ole Miss and Alabama and won the SEC Western Division. Kelly, the most accomplished hire in LSU football history when he was named to the position in December of 2021, took over the program after 12 years and 113 wins at Notre Dame. His coaching resume includes 11 10-win seasons at the FBS level (7 at Notre Dame, 3 at Cincinnati, 1 at LSU), along with 14 bowl/CFP playoff appearances and 3 National Coach of the Year honors (2009 at Cincinnati, 2012 and 2018 at Notre Dame). Kelly's record includes a 113-39 mark at Notre Dame, where he's the winningest coach in school history; 34-6 at Cincinnati (4 years), 19-16 at Central Michigan (3 years) and 118-35-2 at Grand Valley State (13 years). He won two Division II National Championships at Grand Valley State.

QUICK NOTES

· LSU wears a No. 3 decal on its helmet to honor senior captain Greg Brooks, who was diagnosed with a brain tumor the week of the Mississippi State game. Brooks is in Memphis at St. Jude's Children's Hospital receiving treatment.

· QB Jayden Daniels earned SEC Offensive Player of the Week for the fourth time this year for his play vs. Florida, while C Charles Turner was named SEC Offensive Lineman of the Week

· LSU has won 11 straight night games in Tiger Stadium and the Tigers are 9-0 under Brian Kelly in Death Valley at night. · LSU leads the nation in plays of 20-yards or more with 87. The Tigers had 10 plays of 20+ yards against Florida with QB Jayden Daniels involved in all 10 of those. Daniels had

rushes of 85, 38, 27, and 51 yards, and completed passes of 38, 41, 45, 52, 44, and 37 yards. · LSU has rushed for 200+ yards in 6 straight games and is

averaging 223.9 yards on the ground per game. The Tigers are the only team in the FBS to rank in the Top 10 in both rushing and passing yards (336.3) as they sit at No. 4 in both categories.

· QB Jayden Daniels has rushed and passed for a TD in the same game 12 times during his 24-game LSU career. The Tigers are 10-2 when Daniels rushes and passes for a TD in same game.

· **QB Jayden Daniels** leads the nation in total offense (408.2), passing TDs (30), pass efficiency (202.1), and rushing yards by a QB (914), and No. 2 in TDs accounted for (38), and passing yards per game (316.2).

· LSU's offense ranks in the Top 10 nationally in 9 categories: No. 1 in total offense (560.2), pass efficiency (189.4), yards

per play (8.4), No. 2 in scoring (45.9), passing TDs (31), first downs (263), and third-down conversions (55.24 pct.), No. 3 in offensive TDs (60), and No.4 passing (336.3), and rushing (223.9).

· Daniels is the only players in FBS history with 12,000 passing yards and 3,000 rushing yards. In his 53-game career, Daniels has thrown for 12,101 yards and rushed for 3,091 yards.

· LSU has featured a 100-yard receiver in 9 straight games with Brian Thomas (150 yards) and Malik Nabers (132 yards) reaching the mark against Florida.

Daniels has topped the 400-yard mark for total offense 5 times in 2023, joining Joe Burrow in 2019 as the only players in school history to do it at least 4 times in same season. Daniels has 6 games with 400 yards of total offense in his LSU career, tying Burrow, who also did it 6 times.

• Thomas leads the nation in receiving TDs with 13, while Nabers is No. 7 with 10. Thomas and Nabers are the nation's top receiving duo in terms of yards (2,202) and receiving TDs (23).

• WR Malik Nabers has caught a pass in 28 straight games and leads the nation in receiving yards with 1,284 on 72 receptions. He's only the second player in LSU history with two 1,000-yard seasons joining Josh Reed, who did it in 2000 and 2001. Nabers had 1,017 yards on 72 receptions in 2022.

 All 5 starters on LSU's offensive line have at least 20 career starts to their credit with C Charles Turner leading the way with 24. He's followed by LT Will Campbell (23), RG Miles Frazier (23), RT Emery Jones Jr. (21) and LG Garrett Dellinger (20). The group has combined for 111 career starts.

Texas A&M Week

20 MONDAY Brian Kelly Press Conference Noon - Lawton Room in Tiger Satdium

TUESDAY Player Interviews 5:45 p.m. - Team Room in Football Ops 22 WEDNESDAY

SEC Teleconference 10:00 a.m. - Kelly

on call

Z3 THURSDAY Coach Kelly Post-Practice Press

Conference 4:50 p.m. - Team Room at Football Ops

Brian Kelly Radio Show 7:00 p.m. - TJ Ribs on Acadian Thruway **24** FRIDAY No Media Availability

ity Gameday LSU vs. Texas A&M 11:00 a.m. on ESPN

25

26 SUNDAY No Media Availability

LSU Media Services

Brian Kelly Interviews

Monday Press Conference:

LSU head coach Brian Kelly meets with the media each **Monday of game week in the Lawton Room at Tiger Stadium**. A link to download the press conference will be emailed to members of the media each Monday afternoon during the season. Email Michael Bonnette at mbonnet@lsu.edu to be placed on the distribution list.

Listen To Brian Kelly's Weekly Press Conference

Members of the media can access the audio portion of Coach Kelly's Weekly Press Conference each Monday starting at 12:00 p.m. CT at www.LSUsports.net/live or over the radio in the Baton Rouge area on 104.5 FM.

SEC Teleconference

The 14 SEC coaches are featured on a weekly teleconference each **Wednesday at 10 a.m. CT** during the regular season. Coach Kelly speaks for 10 minutes starting at 10 a.m. Contact the LSU Sports Information Department to obtain the phone number to access the call.

Thursday Post-Practice

Coach Kelly meets with the media in the **Team Meeting Room of the Football Ops Building at approx. 6:00 p.m. each Thursday** during the regular season.

LSU Player Interviews

LSU players are available to the media during a typical game week on **Tuesday at 6:00 p.m. in the Team Room at Football Ops**. Members of the media are not permitted to contact players on their cell phones under any circumstance.

LSU Video Newsfeed

LSU will be distributing video interviews via BOX during the 2023 season. A link to download the newsfeed will be emailed to members of the media each Monday afternoon during the season. Email Michael Bonnette at mbonnet@lsu.edu to be placed on the distribution list.

LSU Football on Social Media

facebook.com/LSUfootball twitter.com/LSUfootball instagram.com/LSUfootball twitter.com/CoachBrianKelly twitter.com/LSUMediaAlerts LSUsports.net/connect



Communications Office · (225) 578-8226

Michael Bonnette • Assoc. AD/Communications Coach Kelly and Player Interview Requests | E-mail: mbonnet@lsu.edu

Kent Lowe · Sr. Assoc. Communications Director Credentials | E-mail: clowe@lsu.edu

 $\label{eq:Brandon Berrio} \begin{array}{l} \textbf{Brandon Berrio} \cdot \textbf{Executive Director of Social Media} \\ \textbf{and Branding} \end{array}$

E-mail: bberri1@lsu.edu

Rece Beaugh · Graduate Assistant E-mail: rbeaug1@lsu.edu Kirby Koch · Graduate Assistant E-mail: kkoch11@lsu.edu

South Stadium Productions

Cody Worsham · Associate AD/Chief Brand Officer Branding | E-mail: cworsham@lsu.edu Emily Dixon · Assistant AD/Chief of Creative Content Video | E-mail: emily@lsu.edu Jason Feirman · Executive Director/Creative Design Logos | E-mail: jfeirman@lsu.edu Lindsey Thompson · Director of Football Design Graphics | E-mail: Ithompson1@lsu.edu Gus Stark · Director of Football Photography Photos | E-mail: astar18@lsu.edu

LSU Director of Digital Media

Todd Politz - todd@lsusp.com Network Operations/SEC Network John Schiebe - jschieb@lsu.edu LSU Radio Chris Blair - chris@lsusp.com

LSUsports.net/media

The Official Website of LSU Athletics is home to all the football information you need. Schedules, results, rosters, bios, statistics and game notes can be found and are always up to date. The Media section has SID emails, credential requests and branding information.

CollegePressBox.com

Collegepressbox is the official media website for Division I football. Access and download game notes, quotes, statistics, media guides, headshots, logos and more for all FBS schools, conferences, postseason games, awards and the College Football Playoff. For access, please register for an account at collegepressbox.com/register.



Brian Kelly **Head Coach**

🕥 @CoachBrianKelly

Overall Record: 301-103-2 LSU Record: 17-7

THE KELLY FILE

Year at LSU: Second Birthdate: October 25, 1961 in Everett, Mass. Wife: Paqui Children: Patrick, Grace, and Kenzel High School: St. John's Prepatory School (Danvers, Mass.) College: Assumption College (Mass.), 1983

OVERALL HEAD COACHING RECORD

SCHOOL	YEARS	OVERALL RECORD
Grand Valley State	1991-2003	118-35-2 (.761)
Central Michigan	2004-06	19-16 (.543)
Cincinnati	2006-09	34-6 (.850)
Notre Dame	2010-21	113-39 (.743)
LSU	2022-pres.	17-7 (.696)
Overall	1991-2023	301-103-2

PLAYING EXPERIENCE

1979-83 Assumption College (club) - Linebacker

COACHING EXPERIENCE

1987-89	Grand Valley State (graduate assistant)
1989-90	Grand Valley State (defensive coordinator)
1991-2003	Grand Valley State (head coach)
2004-06	Central Michigan (head coach)
2006-09	Cincinnati (head coach)
2010-21	Notre Dame (head coach)
2022-pres.	LSU (head coach)

YEAR-BY-YEAR HEAD COACHING RECORD 0000 RECORD

YEAR	SCHOOL	OVERALL RECORD
1991	Grand Valley State	9-3
1992	Grand Valley State	8-3
1993	Grand Valley State	6-3-2
1994	Grand Valley State	8-4
1995	Grand Valley State	8-3
1996	Grand Valley State	8-3
1997	Grand Valley State	9-2
1998	Grand Valley State	9-3
1999	Grand Valley State	5-5
2000	Grand Valley State	7-4
2001	Grand Valley State	13-1
2002	Grand Valley State	14-0
2003	Grand Valley State	14-1
2004	Central Michigan	4-7
2005	Central Michigan	6-5
2006	Central Michigan	9-4
2006	Cincinnati	1-0
2007	Cincinnati	10-3
2008	Cincinnati	11-3
2009	Cincinnati	12-0
2010	Notre Dame	8-5
2011	Notre Dame	8-5
2012	Notre Dame	12-1
2013	Notre Dame	9-4
2014	Notre Dame	8-5
2015	Notre Dame	10-3
2016	Notre Dame	4-8
2017	Notre Dame	10-3
2018	Notre Dame	12-1
2019	Notre Dame	11-2
2020	Notre Dame	10-2
2021	Notre Dame	11-1
2022	LSU	10-4
2023	LSU	7-3
TOTAL		301-103-2

When Brian Kelly was hired away from Notre Dame in December of 2021, LSU announced at the time that "the search for LSU Football's next championship head coach is over."

The most accomplished hire in program history, Kelly wasted little time in making his impact felt, leading the Tigers to a 10-win season and the SEC Western Division title. Despite inheriting a roster with only 39 scholarship players remaining from the 2021 season, Kelly guided the Tigers to Top 10 wins over Ole Miss and Alabama along with road victories over Auburn. Florida and Arkansas.

The Tigers capped the season with a resounding 63-7 win over Purdue in the Citrus Bowl completing one of the biggest turnarounds in college football a year ago.

Kelly, who has more victories than any active coach in major college football, was named LSU's 34th head football coach on December 1, taking over a program that has won four national championships.

Kelly's 10 wins at LSU in 2022 ran his career win total to 294 in 32 years as a head coach and it marked the 11th time he led a team to 10 or more wins in a season at the FBS level. Overall, Kelly has had teams reach double-figure wins 17 times with his teams winning nine games on five other occasions. His coaching career includes 13 seasons at Grand Valley State, three at Central Michigan, four at Cincinnati, 12 at Notre Dame and one at LSU.

His overall mark of 301-103-2 puts him ahead of Alabama's Nick Saban (292) and North Carolina's Mack Brown (274) on the list of most victories by an active FBS head coach. Only twice during Kelly's 32-year coaching career has he had a team finish below 500

Kelly is also one of only five active FBS coaches who have guided their programs to multiple undefeated regular seasons since 2009 and he's led teams to one berth in the BCS National Championship Game and to a pair of College Football Playoff appearances. Overall, his teams have appeared in bowl games 14 times.

Prior to taking over at LSU in 2022, Kelly spent 12 years as the head coach at Notre Dame where he became the school's winningest coach with 113 victories, moving past legendary Knute Rockne for the top spot on the list. Kelly left Notre Dame with a 113-40 overall mark and his teams averaged 10 wins a season over his last five years - 54-9 during that span - with Irish.

During his Notre Dame career, Kelly led the Irish to the 2012 BCS national title game as well as College Football Playoff appearances in 2018 and 2020. He was named National Coach of the Year by numerous outlets in 2012 and 2018. He's the only coach to win the Home Depot Coach of the Year Award more than once, and he's done it three times (2009,

- SEC Western Division Champion 2022
- National Coach of the Year 2009, 2012, 2018
- · College Football Playoff Berths 2018, 2020
- BCS Championship Finalist 2012
- · All-Time Winningest Coach at Notre Dame (113)
- NCAA Division II National Champion 2002, 2003

2012, and 2018).

In 12 seasons at Notre Dame, Kelly's teams won at least 10 games seven times, including 2021, as the Irish posted an 11-1 mark and were ranked as high as No. 5 in the nation during his final season in South Bend, Kelly's final five seasons at Notre Dame saw the Irish win at least 10 games each year, including a 12-1 mark in 2018 and 11-2 in 2019.

Individually, Notre Dame players claimed eight consensus All-America honors playing for Kelly, while the Irish had players win nine national awards during that span. Kelly's Notre Dame teams produced 55 NFL Draft picks since 2012, including 10 in the first round.

Academically under Kelly, the Irish had eight players earn the prestigious CoSIDA Academic All-America honor, and three were selected as National Football Foundation Scholar-Athletes. As a team, Notre Dame consistently ranked among the nation's top four in the NCAA's Graduation Success Rate.

Prior to joining the Irish, Kelly transformed Cincinnati into a football powerhouse, winning Big East titles in 2008 and 2009. In three years at Cincinnati, the Bearcats won 34 games and appeared in the Orange and Sugar Bowls. In 2007, Kelly led Cincinnati to the school's first-ever 10-win season with a 10-3 mark and a win in the PapaJohns.com Bowl. In his final season at Cincinnati, Kelly's team posted a 12-0 regular season mark and earned a berth to the Sugar Bowl.

Kelly's first Division I head coaching position came in 2004 when he took over at Central Michigan. In three years with the Chippewas, Kelly's teams won 19 games, claimed the Mid-American Conference title in 2006 and appeared in a bowl game for the first time in 12 years.

Kelly's first head coaching job came at Division II Grand Valley State in 1991, a position he held for 13 years. In 13 years at Grand Valley, Kelly won 118 games, won five straight conference titles and made six Division II playoff appearances. He led the Lakers to back-to-back national titles in 2002 and 2003, going 14-0 and 14-1, respectively. He won 41 games during his final three years in Allendale.

A native of Everett, Mass., Kelly was a four-year letterwinner at linebacker and twotime team captain at Assumption College in Worcester, Mass. He graduated from Assumption in 1983 with a degree in political science

Kelly and his wife Paqui have three children - Patrick, Grace and Kenzel. The Kellys are active in community outreach and have established the Kelly Cares Foundation which has donated nearly \$8 million to support causes related to the fight against breast cancer since its founding in 2008.



WINNINGEST ACTIVE FBS HEAD COACHES

RANK	NAME	SCHOOL	YEARS	WINS	
1.	Brian Kelly	LSU	32	301	
2.	Nick Saban	Alabama	28	294	
3.	Mack Brown	North Carolina	34	276	
4.	Kirk Ferentz	lowa	27	206	
5.	Willie Fritz	Tulane	24	206	

NOTABLE HONORS

2018

Home Depot National Coach of the Year Stallings National Coach of the Year Bobby Dodd National Coach of the Year AP National National Coach of the Year

2012

AP National Coach of the Year Walter Camp National Coach of the Year Sporting News National Coach of the Year Home Depot National Coach of the Year Liberty Mutual National Coach of the Year AFCA National Coach of the Year

2009

Home Depot National Coach of the Year

BOWL EXPERIENCE

SEASON	BOWL	TEAM	OPPONENT	RESULTS
2006	International	Cincinnati	Western Michigan	W, 27-24
2007	Papajohns.com	Cincinnati	Southern Mississippi	W, 31-21
2008	Orange	Cincinnati	Virginia Tech	L, 20-7
2010	Sun	Notre Dame	Miami	W, 33-17
2011	Champs Sports	Notre Dame	Florida State	L, 18-14
2012	BCS Championship	Notre Dame	Alabama	L, 42-14
2014	Music City	Notre Dame	LSU	W, 31-28
2015	Fiesta	Notre Dame	Ohio State	L, 44-28
2017	Citrus	Notre Dame	LSU	W, 21-17
2018	Cotton (CFP Semi)	Notre Dame	Clemson	L, 30-3
2019	Camping World	Notre Dame	Iowa State	W, 33-9
2020	Rose (CFP Semi)	Notre Dame	Alabama	L, 31-14
2023	Citrus	LSU	Purdue	W, 63-7



LSU President William F. Tate, Coach Brian Kelly and Athletics Director Scott Woodward.



Brian Kelly with (I-r) daughter Grace, wife Paqui, sons Kenzel and Patrick.

TRACKING THE TIGERS

WEEK	AP	COACHES	CFP
Preseason	5	5	
Week 2	14	14	
Week 3	14	14	
Week 4	12	13	
Week 5	13	12	
Week 6	23	23	
Week 7	22	20	
Week 8	19	19	
Week 9	15	15	
Week 10	13	13	14
Week 11	18	19	19
Week 12	15	15	15
Week 13			
Week 14			
Week 15			

COACHES POLL

RK.	TEAM	REC.	POINTS	PREV
1	Georgia (58)	10-0	1591	1
2	Michigan (3)	10-0	1479	2
3	Ohio State (3)	10-0	1467	3
4	Florida State	10-0	1428	4
5	Washington	10-0	1358	5
6	Oregon	9-1	1256	7
7	Texas	9-1	1207	6
8	Alabama	9-1	1197	8
9	Louisville	9-1	1042	11
10	Oregon State	8-2	945	13
11	Missouri	8-2	937	15
12	Penn State	8-2	890	9
13	Oklahoma	8-2	817	16
14	Ole Miss	8-2	815	10
15	LSU	7-3	667	19
16	Utah	7-3	531	14
17	Tulane	9-1	434	20
18	Notre Dame	7-3	424	22
19	Tennessee	7-3	401	12
20	North Carolina	8-2	387	23
21	James Madison	10-0	343	21
22	Arizona	7-3	295	24
23	lowa	8-2	252	NR
24	Kansas State	7-3	216	NR
25	Oklahoma State	7-3	145	17

AP POLL

RK.	TEAM	REC	POINTS	PREV
1	Georgia (54)	10-0	1540	1
2	Michigan (7)	10-0	1464	2
3	Ohio State (1)	10-0	1433	3
4	Florida State	10-0	1366	4
5	Washington	10-0	1332	5
6	Oregon	9-1	1218	6
7	Texas	9-1	1180	7
8	Alabama	9-1	1141	8
9	Louisville	9-1	1002	11
10	Oregon State	8-2	934	12
11	Missouri	8-2	917	16
12	Penn State	8-2	865	9
13	Ole Miss	8-2	810	10
14	Oklahoma	8-2	733	17
15	LSU	7-3	703	18
16	Utah	7-3	543	13
17	Tulane	9-1	409	20
18	James Madison	10-0	405	21
19	Arizona	7-3	387	23
20	Notre Dame	7-3	359	22
21	Tennessee	7-3	332	14
22	North Carolina	8-2	265	24
23	Kansas State	7-3	239	23
24	Oklahoma State	7-3	177	15
25	Liberty	10-0	133	25

NOTEBOOK

LSU Hosts Georgia State In Final Non-Conference Game of Regular Season

LSU (7-3, 5-2 SEC) hosts Georgia State (6-4, 3-4 SBC) on Saturday at 7 p.m. in Tiger Stadium in the final non-conference matchup of the regular-season for the Tigers. LSU enters the game coming off a 52-35 win over Florida, while Georgia State dropped a 42-14 decision to Appalachian State. It's the firstever meeting between the Tigers and Panthers in football. It's only the third time since 1970 LSU closes out its regular-season with 3 straight home games. In 2001, LSU hosted Middle Tennessee, Alabama and Auburn in its final 3 regular-season games and in 2021, the Tigers welcomed Arkansas, Louisiana-Monroe and Texas A&M to Tiger Stadium for the final 3 games of the year. The 2001 schedule was altered due to 9/11 as the Auburn game was originally scheduled for September 15 and was moved to the final game of the season thus giving LSU 3 consecutive home games to close out the year.

That Kid Jayden is Magnificent with Historic Performance in Win Over Florida

QB Jayden Daniels was magnificent in LSU's win over Florida last week – setting a SEC record with 606 total yards (234 rushing, 372 passing) and becoming the first player in FBS history with 200 rushing yards and 350 passing yards in the same game. **Daniels** accounted for 5 TDs in the win, scoring on runs of 85 and 51 yards and throwing TD passes of 37, 7, and 6 yards. He directed an LSU offense that racked up 701 total yards – the most ever given up by a Florida defense.

Later Gator – In 2 Games Against Florida Daniels Accounts for 999 Yards and 11 TDs

In 2 games against Florida, **QB** Jayden Daniels led an LSU offense that combined to score 97 points and he was single-handedly responsible for 999 total yards and 11 touchdowns. This year in the 52-35 win, **Daniels** set an SEC record with 606 total yards (234 rushing, 372 passing) and accounted for 5 TDs – he had scoring runs of 85 and 51 yards and threw touchdown passes of 37, 7, and 6 yards. Last year in the 45-35 victory in Gainesville, **Daniels** had his LSU breakout game as he accounted for 6 TDs (3 rush, 3 pass) and piled up 393 yards of total offense (349 passing, 44 rushing). **Daniels** became the first player in LSU history to account for 6 TDs in a game decided in regulation as he directed a Tiger offense that rolled up 528 total yards (349 pass, 179 rush). **Daniels** scored on rushing TDs of 1, 9 and 9 yards and then threw TD passes of 7 (to John Emery), 24 (to Brian Thomas) and 54 (to Jaray Jenkins).

LSU's Non-Conference Tiger Stadium Winning Streak Stands at 14 Games

LSU has won 14 straight and 63 of its last 64 games against non-conference opponents in Tiger Stadium. LSU's last loss against a non-conference foe came in 2017 when Troy beat the Tigers, 24-21 on Sept. 30. Prior to that loss, LSU had won 50 straight non-conference games in Tiger Stadium, which ranks as the third-longest streak in college football history, trailing only Harvard (55 from 1890-1895) and Carlisle (54 from 1901-1915). Before the Troy loss in 2017, LSU's last defeat in Tiger Stadium to a non-conference team came in 2000 against UAB. LSU coach **Brian Kelly** is 5-0 in non-conference games in Tiger Stadium since taking over the program in 2022.

LSU Is 90-13 vs. Non-Conference Teams - No Matter Location of Game - Dating Back to 2001

Dating back to the 2001 season when LSU captured its first outright SEC title since ¹986, the Tigers have done quite well against non-conference opponents, going 90-13 against non-SEC foes during that span. Of the 90 wins, 21 have come against top-25 teams. Of the 13 losses, only six have come during the regular season (2002 at Virginia Tech, 2016 vs. Wisconsin at Lambeau Field, 2017 vs. Troy, 2021 at UCLA, 2022 vs. FSU, and 2023 vs. FSU). The other seven losses came in bowl games (2003 Cotton Bowl vs. Texas; 2005 Capital One Bowl vs. Iowa; 2009 Capital One Bowl vs. Penn State; 2012 Chick-Fil-A Bowl vs. Clemson; 2014 Music City Bowl vs. Notre Dame; 2018 Citrus Bowl vs. Notre Dame; 2022 TaxAct Texas Bowl vs. Kansas State).

Nothing Like A Night Game in Tiger Stadium

There's not a better setting for college football than a night game in Tiger Stadium. It's not only the best atmosphere in college football, but it also creates a huge home field advantage for the Tigers. LSU has won 11 straight night games in Death Valley and since the turn of the century (2000-23), LSU is 106-15 in night games in Tiger Stadium. LSU went 49-5 from 2000-09, 43-7 from 2010-19 and is 14-3 in those games since 2020. Of the 15 losses since the start of the 2000 season, 8 have comes to teams ranked in the Top 10 with five of those coming to teams ranked No. 1. LSU has only 2 non-conference losses in night games in Tiger Stadium since 2000 (UAB in 2000; Troy in 2017). Here's at look at LSU's night game record in Tiger Stadium by decade since the first game was played under the lights on Oct. 3, 1931 vs. Spring Hill (won, 35-0).

Decade	Record	Pct.
1930-39	22-5-4	.726
1940-49	34-16-2	.663
1950-59	26-19-3	.552
1960-69	44-9-2	.809
1970-79	51-12-1	.805
1980-89	38-16-1	.700
1990-99	31-19-0	.630
2000-09	49-5	.917
2010-19	43-7	.870
2020-present	14-3	.824
Totals	352-111-13	.740

LSU's Won 11 Straight Night Games in Tiger Stadium; BK 9-0 At Night in Death Valley

LSU enters the Georgia State contest riding a streak of 11-straight night game wins in Tiger Stadium. LSU is 5-0 in night games in Tiger Stadium this year (Grambling, Arkansas, Auburn, Army, Florida) and the Tigers won all 4 of their night games in 2022. LSU's last home night game loss came to Arkansas on Nov. 13, 2021 by a 16-13 count in overtime. LSU coach **Brian Kelly** is 9-0 in night games at Tiger Stadium.

BK Teams Have Been Good In November

Brian Kelly-coached teams have been outstanding when the calendar turns to November as they have won 20 of their last 22 games during the month dating back to his 2018 Notre Dame team. **Kelly** had won 19 straight November games before falling to Texas A&M in last year's regular-season finale. Prior to last year's loss to Texas A&M, a **Kelly**-coached team hadn't lost a game during the month of November since dropping a 38-20 decision at No. 20 Stanford on November 25, 2017. Here's a look at **Kelly's** record in November games dating back to 2018:

At LSU

2023

Nov. 11 def. Florida, 52-35 (H) Nov. 4 lost at Alabama, 42-28 (A)

2022

 Nov. 26
 lost at Texas A&M, 38-23 (A)

 Nov. 19
 def. UAB, 41-10 (H)

 Nov. 12
 def. Arkansas, 13-10 (A)

 Nov. 5
 def. No. 6 Alabama, 32-32 (OT) (H)

At Notre Dame

 2021

 Nov. 27
 def. Stanford, 45-14 (A)

 Nov. 20
 def. Georgia Tech, 55-0 (H)

 Nov. 13
 def. Virginia, 28-3 (A)

 Nov. 6
 def. Navy, 34-6 (H)

2020

 Nov. 27
 def. No. 25 North Carolina, 31-17 (A)

 Nov. 14
 def. Boston College, 45-31 (A)

 Nov. 7
 def. No. 1 Clemson, 47-40 20T (H)

2019

 Nov. 30
 def. Stanford, 45-24 (A)

 Nov. 23
 def. Boston College, 40-7 (H)

 Nov. 16
 def. No. 21 Navy, 52-20 (H)

 Nov. 9
 def. Duke, 38-7 (A)

 Nov. 2
 def. Virginia Tech, 21-20 (H)

2018

Nov. 24 def. USC, 24-17 (A) Nov. 17 def. No. 12 Syracuse, 36-3 (Yankee Stadium) Nov. 10 def. Florida State, 42-13 (H) Nov. 3 def. Northwestern, 31-21 (A)

LSU Is 6-1 After A Loss Under BK

LSU is 6-1 under head coach **Brian Kelly** is games following a loss. The Tigers were 3-1 in those games last year and are 3-0 this year. The Tigers have lost back-to-back games only once under BK, that coming last year when the Tigers dropped a 38-23 decision to Texas A&M in the regular-season finale and then fell to No. 1 Georgia, 50-30, in the SEC Championship Game.

The LSU-Georgia State Series: First Meeting

When LSU and Georgia State meet in Tiger Stadium Saturday night, the Tigers and Panthers will be playing each other in football for the first time.

LSU-Georgia State Ties

LSU senior offensive analyst Trent Miles served as the head coach at Georgia State from 2013-16. During that span, Miles helped transition the Panthers from the FCS to the FBS. He led Georgia State to the school's first bowl game in 2015 (Cure Bowl in Orlando) and earned Sun Belt Conference Coach of the Year honors that season.

LSU Ranked No. 15 in AP Poll & Coaches Poll

LSU moved into the top-15 as the Tigers enter the Georgia State contest ranked in the No. 15 in both the AP and Coaches polls.

Up Next: LSU Completes Regular Season In Tiger Stadium vs. Texas A&M

Following its game against Georgia State, LSU closes the 2023 regular season against the Aggies inside Tiger Stadium to complete the 3-game home slate to end the Tigers regular season. LSU and Texas A&M are set to meet Saturday, Nov. 25, at 11 a.m. on ESPN.

Daniels Became First FBS Player to Account for 350+ Passing Yards and 200+ Rushing Yards in a Game

With LSU **QB Jayden Daniel's** 606 yards in total offense against Florida, he became the first player in FBS history to account for 350-plus passing yards and 200-plus rushing yards. Daniels finished the impressive performance against the Gators by accounting for 86% of the Tigers offense in Tiger Stadium on his way to setting the SEC single-game record for total offense. **Daniels** is the first player in SEC history to top the 600-yard mark for total offense. He broke the previous league record of 585 held by K.J. Costello of Mississippi State (2020 vs. LSU).

TIGER TRENDS

2023 Kelly Streak August 0-0 0-0 W1 September 3-2 6-1 W5 November 1-1 4-2 W1 December-January 0-0 1-1 W1 ESU's Conference Record at home 3-0 6-1 W5 at home 2-0 5-0 W5 on the road 0-0 0-1 1-1 L1 ESU's Non-Conference Record at home 2-0 5-0 W5 on the road 0-1 0-1 1-1 ESU's Non-Conference Record at home 0-0 0-0 L1 neutral 0-1 0-1 L1 ESU vs. Ranked Opponents - at home 0-0 2-0 W2 on the road 1-2 1-3 L1 L1 LSU's Record in Games - decided by 3 pts or less 1-0 4-1 W4 Away/neutral during day 0-0 U1 W4 Away/neutral during day 0-0 1-1		2022	Kally	Ctreek
September 3-2 6-3 L1 October 3-0 6-1 W5 November 1-1 4-2 W1 December-January 0-0 1-1 W1 LSU's Conference Record at home 3-0 6-1 W5 on the road 2-2 4-5 L1 LSU's Non-Conference Record at home 2-0 5-0 W5 on the road 0-1 1-2 L1 LSU's Non-Conference Record at home 0-0 2-0 W2 on the road 1-2 1-3 L1 neutral 0-1 0-1 L1 LSU's Record in Games U 0-1 0-1 L1 LSU's Record Mene Scoring Less than 20 points 0-0 1-1 W4 Away/neutral at night 5-0 0-0 W10 LSU's Record When Scoring Less than 20 points 0-0 1-1 W1 20+ points 3-0 7-0 W7 24+ or fewer p	August			Streak
October 3-0 6-1 W5 November 1-1 4-2 W1 December-January 0-0 1-1 W1 LSU's Conference Record at home 3-0 6-1 W5 on the road 2-2 4-5 L1 LSU's Non-Conference Record at home 2-0 5-0 W5 on the road 0-1 0-1 L1 LSU's Nan-Conference Record at home 0-0 2-0 W2 on the road 0-1 0-1 L1 LSU's Record in Games Using Record in Games Using Record Was Start 1 4-2 L1 decided by 7 pts or less 1-1 4-2 L1 Home during day 0-0 0-1 L1 Home during day 0-0 0-1 L1 Home at night 5-0 10-0 W10 LSU's Record When Scoring Lees than 20 points 0-0 1-1 W1 20+ points 6-2 13-4 W7 30+ points 3-0 10-1 W1 20+ points				
November 1-1 4-2 W1 December-January 0-0 1-1 W1 LSU's Conference Record at home 3-0 6-1 W5 at home 2-0 5-0 W5 on the road 0-0 0-0 L1 neutral 0-1 1-2 L1 LSU's Non-Conference Record at home 0-0 2-0 W2 on the road 0-2 1-2 L1 neutral 0-1 1-1 L1 LSU's Record in Games decided by 7 pts or less 1-1 4-2 L1 decided by 3 pts or less 1-0 4-1 W4 Away/neutral during day 2-0 5-1 W3 Away/neutral at night 0-3 1-5 L4 Home during day 0-0 1-1 W1 20+ points 6-1 13-2 W3 Away/neutral during day 0-0 1-1 W1 20+ points 6-1 13-2 W3 Jot points 6-1 13-2				
December-January 0-0 1-1 W1 LSU's Conference Record at home 3-0 6-1 W5 on the road 2-2 4-5 L1 LSU's Non-Conference Record at home 2-0 5-0 W5 on the road 0-0 0-0 L1 neutral 0-1 1-2 L1 LSU vs. Ranked Opponents at home 0-0 2-0 W2 on the road 1-2 1-3 L1 neutral 0-1 0-1 L1 LSU's Record in Games U2 L1 decided by 7 pts or less 1-1 4-2 L1 decided by 7 pts or less 1-1 4-2 L1 decided by 3 pts or less 1-0 V1 Away/neutral at night 5-0 10-0 W10 LSU's Record When Scoring less than 20 points 0-0 1-1 W1 20+ points 6-2 13-4 W7 30+ points 3-0 0-0 14 or fewer points 3-0 0-0 W10 LSU's Recor				
LSU's Conference Record at home 3-0 6-1 W5 on the road 2-2 4-5 L1 LSU's Non-Conference Record at home 2-0 5-0 W5 on the road 0-0 0-0 L1 neutral 0-1 1-2 L1 LSU vs. Ranked Opponents at home 0-0 2-0 W2 on the road 1-2 1-3 L1 neutral 0-1 0-1 L1 LSU's Record in Games decided by 7 pts or less 1-1 4-2 L1 decided by 7 pts or less 1-1 4-2 L1 decided by 3 pts or less 1-0 4-1 W4 Away/neutral at night 0-3 1-5 L4 Home during day 0-0 0-1 U1 Home at night 5-0 10-0 W10 LSU's Record When Scoring Iess than 20 points 6-1 13-2 W3 LSU's Record When Allowing L4 4 or fewer points 3-0 7-0 W7 24 or fewer				
at home 3-0 6-1 W5 on the road 2-2 4-5 L1 LSU's Non-Conference Record at home 2-0 5-0 W5 on the road 0-0 0-0 L1 neutral 0-1 1-2 L1 LSU vs. Ranked Opponents at home 0-0 2-0 W2 on the road 1-2 1-3 L1 neutral 0-1 0-1 L1 LSU's Record in Games decided by 7 pts or less 1-0 4-1 W4 Away/neutral during day 2-0 5-1 W3 Away/neutral during day 0-0 0-1 L1 Home during day 0-0 0-1 W1 Away/neutral during day 0-0 0-1 W1 Home during day 0-0 0-1 W1 Borns 6-1 13-2 W3 Away/neutral Borns 6-2 13-4 W7 20+ points 3-0 7-0 W7 24 or fewer points 3-0 7-0 W7 25+ points 3-3 6-6				VV1
on the road 2-2 4-5 L1 LSU's Non-Conference Record at home 2-0 5-0 W5 on the road 0-0 0-0 L1 neutral 0-1 1-2 L1 LSU vs. Ranked Opponents at home 0-0 2-0 W2 on the road 1-2 L1 LSU's Record in Games decided by 7 pts or less 1-1 4-2 L1 decided by 7 pts or less 1-0 4-1 W4 Away/neutral during day 2-0 5-1 W3 Away/neutral during day 0-0 0-1 L1 Home during day 0-0 0-1 L1 Home at night 5-0 10-0 W10 LSU's Record When Scoring Iess than 20 points 6-1 13-2 W3 LSU's Record When Allowing Ta 4 or fewer points 3-0 10-1 W1 20+ points 3-0 7-0 W7 75+ points 3-3 6-6 W1 LSU's Record When Lesding after the 1st qtr 3-1 <td></td> <td></td> <td>6-1</td> <td>W5</td>			6-1	W5
LSU's Non-Conference Record at home 2-0 5-0 W5 on the road 0-0 0-0 L1 neutral 0-1 1-2 L1 LSU vs. Ranked Opponents at home 0-0 2-0 W2 on the road 1-2 1-3 L1 neutral 0-1 0-1 L1 LSU's Record in Games decided by 7 pts or less 1-1 4-2 L1 decided by 3 pts or less 1-0 4-1 W4 Away/neutral during day 2-0 5-1 W3 Away/neutral at night 5-0 10-0 W10 LSU's Record When Scoring Iess than 20 points 6-2 13-4 W7 30+ points 6-2 13-4 W7 30+ points 3-0 10-1 W7 24 or fewer points 3-0 10-1 W7 25+ points 3-3 6-6 W1 LSU's Record When Leading after the 1st qtr 1-1 1 W1 Leading after the 3rd qtr 0-1				
at home 2-0 5-0 W5 on the road 0-0 0-0 L1 neutral 0-1 1-2 L1 LSU vs. Ranked Opponents at home 0-0 2-0 W2 on the road 1-2 1-3 L1 neutral 0-1 0-1 L1 LSU's Record in Games decided by 7 pts or less 1-0 4-1 W4 Away/neutral during day 2-0 5-1 W3 Away/neutral at night 0-3 1-5 L4 Home during day 0-0 0-1 L1 Home during day 0-0 0-1 L1 Home during day 0-0 0-1 H1 Home during day 0-0 0-1 H1 Home at night 5-0 10-0 W10 LSU's Record When Scoring Less than 20 points 6-1 13-2 W3 LSU's Record When Leading after the 1st qtr 3-0 7-0 W7 Z6+ points 3-0 7-1 W7 Trailing after the 1st qtr 3-1 12-1				
neutral 0-1 1-2 L1 LSU vs. Ranked Opponents at home 0-0 2-0 W2 on the road 1-2 1-3 L1 neutral 0-1 0-1 L1 LSU's Record in Games decided by 7 pts or less 1-1 4-2 L1 decided by 7 pts or less 1-0 4-1 W4 Away/neutral at night 0-3 1-5 L4 Home during day 0-0 0-1 L1 Home at night 5-0 10-0 W10 LSU's Record When Scoring W7 Bot points 6-1 13-2 W3 LSU's Record When Allowing W7 I4 or fewer points 3-0 7-0 W7 Z5+ points 3-3 6-6 W1 LSU's Record When Leading after the 1st qtr 3-0 7-1 W7 Trailing after the 1st qtr				W5
LSU vs. Ranked Opponents at home 0-0 2-0 W2 on the road 1-2 1-3 L1 neutral 0-1 0-1 L1 LSU's Record in Games	on the road	0-0	0-0	L1
at home 0-0 2-0 W2 on the road 1-2 1-3 L1 neutral 0-1 0-1 L1 LSU's Record in Games	neutral	0-1	1-2	L1
on the road 1-2 1-3 L1 neutral 0-1 0-1 L1 LSU's Record in Games	LSU vs. Ranked Oppone	nts		
neutral 0-1 0-1 L1 LSU's Record in Games				
LSU's Record in Games decided by 7 pts or less 1-1 4-2 L1 decided by 3 pts or less 1-0 4-1 W4 Away/neutral during day 2-0 5-1 W3 Away/neutral at night 0-3 1-5 L4 Home during day 0-0 0-1 L1 Home at night 5-0 10-0 W10 LSU's Record When Scoring Eess than 20 points 0-0 1-1 W1 20+ points 6-2 13-4 W7 30+ points 6-1 13-2 W3 LSU's Record When Allowing I4 or fewer points 3-0 7-0 W7 24 or fewer points 3-0 7-1 W7 25+ points 3-3 6-6 W1 LSU's Record When Leading after the 1st qtr 3-0 7-1 W7 Trailing after the 1st qtr 3-0 7-1 W7 11 Leading after the 3rd qtr 1-2 1 W1 Leading after the 3rd qtr 1-2 2-6 L1				
decided by 7 pts or less 1-1 4-2 L1 decided by 3 pts or less 1-0 4-1 W4 Away/neutral during day 2-0 5-1 W3 Away/neutral at night 0-3 1-5 L4 Home during day 0-0 0-1 L1 Home at night 5-0 10-0 W10 LSU's Record When Scoring Iess than 20 points 0-0 1-1 W1 20+ points 6-2 13-4 W7 30+ points 6-1 13-2 W3 LSU's Record When Allowing 14 or fewer points 3-0 10-1 W7 25+ points 3-3 6-6 W1 LSU's Record When Eeading after the 1st qtr 3-0 7-1 W7 Trailing after the 1st qtr 1-1 1-1 W1 Eeading after the 1st qtr 1-2 W5 Trailing after the 1st qtr 1-1 1-1 W1 Eeading after the 3rd qtr 0-0 0-0 L1 Leading after the 3rd qtr 0-0 0-0 L1 Estan 300 yds total off. 0-0 2-0 W2 300+ yards t			0-1	L1
decided by 3 pts or less1-04-1W4Away/neutral during day2-05-1W3Away/neutral at night0-31-5L4Home during day0-00-1L1Home at night5-010-0W10LSU's Record When ScoringIess than 20 points0-01-1120+ points6-213-4W730+ points6-113-2W3LSU's Record When Allowing14 or fewer points3-07-024 or fewer points3-010-1W725+ points3-36-6W1LSU's Record WhenLeading after the 1st qtr3-07-1Leading after the 1st qtr3-07-1W7Trailing after the 1st qtr3-07-1W7Trailing after the 1st qtr3-28-5L1Tied after the 1st qtr1-11-1W1Leading at halftime0-10-1L2Leading after the 3rd qtr1-22-6L1Tied at halftime0-10-1L2Leading after the 3rd qtr0-00-0L1LSU's Record WithIess than 300 yds total off. 0-02-0W2300+ yards total offense6-311-3W1500+ yards total offense7-113-2W4600+ yards total offense7-113-2W4600+ yards total offense7-113-2W4600+ yards total offense2-13-1W150+ yards r				
Away/neutral during day 2-0 5-1 W3 Away/neutral at night 0-3 1-5 L4 Home during day 0-0 0-1 L1 Home at night 5-0 10-0 W10 LSU's Record When Scoring Iess than 20 points 6-2 13-4 W7 30+ points 6-1 13-2 W3 LSU's Record When Allowing 14 or fewer points 3-0 7-0 W7 24 or fewer points 3-0 10-1 W7 25+ points 3-3 6-6 W1 LSU's Record When Leading after the 1st qtr 3-1 11 Leading after the 1st qtr 1-1 14 W1 Leading after the 1st qtr 1-1 14 W1 Leading at halftime 5-1 12-1 W5 Trailing at halftime 5-1 12-1 W5 Trailing after the 3rd qtr 0-0 0-1 L2 Leading after the 3rd qtr 0-2 W2 300+ yards total offense 6-2 12-5 W3 Trailing after the 3rd qtr 0-2 W2				
Away/neutral at night 0-3 1-5 L4 Home during day 0-0 0-1 L1 Home at night 5-0 10-0 W10 LSU's Record When Scoring less than 20 points 6-2 13-4 W7 30+ points 6-1 13-2 W3 LSU's Record When Allowing 14 or fewer points 3-0 7-0 W7 24 or fewer points 3-0 10-1 W7 25+ points 3-3 6-6 W1 LSU's Record When Leading after the 1st qtr 3-0 7-1 W7 Trailing after the 1st qtr 3-2 8-5 L1 11 Leading athalftime 5-1 12-1 W5 12-1 W5 Trailing at halftime 2-1 5-5 W3 11 11-1 11 12 Leading athalftime 2-1 5-5 W3 11 13-1 W3 17 13-1 W3 17 11 14 14 14 14 14 14 14 14 14 14 14 10 14				
Home during day0-00-1L1Home at night5-010-0W10LSU's Record When Scoringless than 20 points0-01-1W120+ points6-213-4W730+ points6-113-2W3LSU's Record When AllowingI4 or fewer points3-07-0W724 or fewer points3-010-1W725+ points3-36-6W1LSU's Record WhenLeading after the 1st qtr3-28-5L1Leading after the 1st qtr3-28-5L1Trailing after the 1st qtr1-1W1Leading after the 1st qtr1-11-1W1Leading at halftime5-112-1W5Trailing at halftime5-112-1W5Trailing at halftime5-112-1W3Trailing after the 3rd qtr6-113-1W3Trailing after the 3rd qtr6-212-5W310ed after the 3rd qtr0-00-0L1LSU's Record WithLess than 300 yds total off. 0-02-0W2300+ yards total offense6-311-3W1500+ yards total offense6-311-3W1500+ yards total offense7-113-2W4600+ yards rushing6-212-3W3500+ yards total offense7-113-2W4600+ yards rushing6-114-2W3200+ yards rushing6-114-2W3200+ yards rushing6-114-2W3200+				
Home at night5-010-0W10LSU's Record When Scoringless than 20 points0-01-1W120+ points6-213-4W730+ points6-113-2W3LSU's Record When AllowingI4 or fewer points3-07-0W724 or fewer points3-010-1W725+ points3-36-6W1LSU's Record WhenLeading after the 1st qtr3-07-1W7Trailing after the 1st qtr3-07-1W7Trailing after the 1st qtr3-28-5L1Tied after the 1st qtr1-11-1W1Leading at halftime5-112-1W5Trailing at halftime5-112-1W3Trailing at halftime0-10-1L2Leading after the 3rd qtr0-00-0L1LSU's Record WithIess than 300 yds total off. 0-02-0W2Iess than 300 yds total offense6-311-3W1500+ yards total offense7-113-2W4600+ yards total offense2-13-1W1500+ yards total offense7-113-2W4600+ yards total offense7-113-2W4600+ yards total offense7-113-2W4600+ yards rushing6-212-3W3150+ yards rushing6-114-2W3200+ yards rushing6-212-3W3150+ yards rushing6-2 </td <td></td> <td></td> <td></td> <td></td>				
LSU's Record When Scoring less than 20 points 0-0 1-1 W1 20+ points 6-2 13-4 W7 30+ points 6-1 13-2 W3 LSU's Record When Allowing 14 or fewer points 3-0 7-0 W7 24 or fewer points 3-0 10-1 W7 25+ points 3-3 6-6 W1 LSU's Record When Leading after the 1st qtr 3-0 7-1 W7 Trailing after the 1st qtr 3-0 7-1 W7 Trailing after the 1st qtr 3-2 8-5 L1 Tied after the 1st qtr 1-1 1-1 W1 Leading at halftime 0-1 0-1 L2 Leading after the 3rd qtr 6-1 13-1 W3 Trailing after the 3rd qtr 0-0 0-0 L1 LSU's Record With Iess than 300 yds total off. 0-0 2-0 W2 300+ yards total offense 6-3 11-3 W1 Eost than 300 yds total off. 0-0 2-0 W2 300+ yards total offense <t< td=""><td></td><td></td><td></td><td></td></t<>				
less than 20 points 0-0 1-1 W1 20+ points 6-2 13-4 W7 30+ points 6-1 13-2 W3 LSU's Record When Allowing 14 or fewer points 3-0 7-0 W7 24 or fewer points 3-0 10-1 W7 25+ points 3-3 6-6 W1 LSU's Record When Leading after the 1st qtr 3-0 7-1 W7 Trailing after the 1st qtr 3-2 8-5 L1 Tried after the 1st qtr 1-1 1-1 W1 Leading at halftime 5-1 12-1 W5 Trailing at halftime 0-1 0-1 L2 Leading after the 3rd qtr 6-1 13-1 W3 Trailing after the 3rd qtr 0-0 0-0 L1 LSU's Record With Iess than 300 yds total off. 0-0 2-0 W2 300+ yards total offense 6-3 11-3 W1 100 + yards total offense 6-3 11-3 W1 Iess than 100 yards rushing 6-2 12-5 W3 <td></td> <td></td> <td>10-0</td> <td>VVIO</td>			10-0	VVIO
20+ points 6-2 13-4 W7 30+ points 6-1 13-2 W3 LSU's Record When Allowing 14 or fewer points 3-0 7-0 W7 24 or fewer points 3-0 10-1 W7 25+ points 3-3 6-6 W1 LSU's Record When Leading after the 1st qtr 3-0 7-1 W7 Trailing after the 1st qtr 3-2 8-5 L1 Tied after the 1st qtr 1-1 1-1 W1 Leading at halftime 5-1 12-1 W5 Trailing at halftime 0-1 0-1 L2 Leading after the 3rd qtr 1-2 2-6 L1 Tried after the 3rd qtr 0-0 0-0 L1 LSU's Record With Eess than 300 yds total off. 0-0 2-0 W2 300+ yards total offense 6-2 12-5 W3 400+ yards total offense 6-3 11-3 W1 Eess than 300 yds total off. 0-0 2-0 W2 300+ yards total offense 6-1 13-2 W4 600			11	\\\/1
30+ points 6-1 13-2 W3 LSU's Record When Allowing 14 or fewer points 3-0 7-0 W7 24 or fewer points 3-0 10-1 W7 25+ points 3-3 6-6 W1 LSU's Record When Leading after the 1st qtr 3-0 7-1 W7 Trailing after the 1st qtr 3-2 8-5 L1 Tried after the 1st qtr 1-1 1-1 W1 Leading after the 1st qtr 1-1 1-1 1-1 W1 Leading at halftime 5-1 12-1 W5 Trailing at halftime 2-1 5-5 W3 Tied at halftime 0-1 0-1 L2 Leading after the 3rd qtr 0-0 0-0 L1 LSU's Record With Eess than 300 yds total off. 0-0 2-0 W2 300+ yards total offense 6-2 12-5 W3 400+ yards total offense 6-3 11-3 W1 500+ yards total offense 6-2 12-5 W3 300+ yards total offense 2-1 3-1 W4 600+ yards total offense 6-3 11-3 W1 <t< td=""><td>•</td><td></td><td></td><td></td></t<>	•			
LSU's Record When Allowing 14 or fewer points 3-0 7-0 W7 24 or fewer points 3-0 10-1 W7 25+ points 3-3 6-6 W1 LSU's Record When Leading after the 1st qtr 3-0 7-1 W7 Trailing after the 1st qtr 3-2 8-5 L1 Tied after the 1st qtr 1-1 1-1 W1 Leading after the 1st qtr 1-1 1-1 W1 Leading at halftime 5-1 12-1 W5 Trailing at halftime 2-1 5-5 W3 Tied at halftime 0-1 0-1 L2 Leading after the 3rd qtr 0-0 0-0 L1 LSU's Record With Ess than 300 yds total off. 0-0 2-0 W2 300+ yards total offense 6-2 12-5 W3 400+ yards total offense 7-1 13-2 W4 600+ yards total offense 6-2 12-5 W3 150+ yards rushing 6-2 12-5 W3 100+ yards rushing 6-2 12-5 W				
14 or fewer points 3-0 7-0 W7 24 or fewer points 3-0 10-1 W7 25+ points 3-3 6-6 W1 LSU's Record When Leading after the 1st qtr 3-0 7-1 W7 Trailing after the 1st qtr 3-2 8-5 L1 Tied after the 1st qtr 1-1 1-1 W1 Leading at halftime 5-1 12-1 W5 W7 Trailing at halftime 2-1 5-5 W3 Tied ath alftime 0-1 0-1 L2 Leading after the 3rd qtr 1-2 2-6 L1 Tied athalftime 0-1 0-1 L2 Leading after the 3rd qtr 0-0 0-0 L1 LSU's Record With Ess than 300 yds total off. 0-0 2-0 W2 300+ yards total offense 6-2 12-5 W3 400+ yards total offense 6-3 11-3 W1 50+ yards total offense 7-1 13-2 W4 600+ yards rushing 6-2 12-3 W3 150+ yards rushing 6-1 <				005
24 or fewer points 3-0 10-1 W7 25+ points 3-3 6-6 W1 LSU's Record When Leading after the 1st qtr 3-0 7-1 W7 Trailing after the 1st qtr 3-2 8-5 L1 Tied after the 1st qtr 1-1 1-1 W1 Leading at halftime 5-1 12-1 W5 Trailing at halftime 2-1 5-5 W3 Tied at halftime 0-1 0-1 L2 Leading after the 3rd qtr 6-0 0-0 L1 Trailing after the 3rd qtr 0-0 0-0 L1 Ess than 300 yds total off. 0-0 2-0 W2 300+ yards total offense 6-2 12-5 W3 400+ yards total offense 6-3 11-3 W1 500+ yards total offense 7-1 13-2 W4 600+ yards total offense 7-1 13-2 W4 600+ yards rushing 6-1 14-2 W3 150+ yards rushing 6-1 14-2 W3 150+ yards rushing 6-1 14-2 <td< td=""><td></td><td></td><td></td><td>W7</td></td<>				W7
25+ points 3-3 6-6 W1 LSU's Record When Leading after the 1st qtr 3-0 7-1 W7 Trailing after the 1st qtr 3-2 8-5 L1 Tied after the 1st qtr 1-1 1-1 W1 Leading after the 1st qtr 1-1 1-1 W1 Leading at halftime 5-1 12-1 W5 Trailing at halftime 0-1 0-1 L2 Leading after the 3rd qtr 6-1 13-1 W3 Trailing after the 3rd qtr 0-0 0-0 L1 LSU's Record With Iess than 300 yds total offense 6-2 12-5 W3 400+ yards total offense 6-2 12-5 W3 400+ yards total offense 3-1 W1 500+ yards total offense 6-1 13-1 W1 500+ yards total offense 2-1 3-1 W1 600+ yards total offense 7-1 13-2 W4 600+ yards total offense 2-1 3-1 W1 10st yards rushing 6-2 12-3				
LSU's Record When Leading after the 1st qtr $3-0$ $7-1$ W7 Trailing after the 1st qtr $3-2$ $8-5$ L1 Tied after the 1st qtr $1-1$ $1-1$ W1 Leading at halftime $5-1$ $12-1$ W5 Trailing at halftime $0-1$ $0-1$ W3 Tied at halftime $0-1$ $0-1$ L2 Leading after the 3rd qtr $6-1$ $13-1$ W3 Trailing after the 3rd qtr $0-0$ $0-1$ L2 Leading after the 3rd qtr $0-0$ $0-0$ L1 LSU's Record With Iess than 300 yds total off. $0-0$ $2-0$ W2 300+ yards total offense $6-3$ $11-3$ W1 500+ yards total offense $6-3$ $11-3$ W4 600+ yards total offense $2-1$ $3-1$ W1 Iess than 100 yards rushing $6-2$ $12-3$ W3 150+ yards rushing $6-2$ $12-3$ W3 120+ yards rushing $6-2$ <td>•</td> <td></td> <td></td> <td></td>	•			
Leading after the 1st qtr 3-0 7-1 W7 Trailing after the 1st qtr 3-2 8-5 L1 Tied after the 1st qtr 1-1 1-1 W1 Leading at halftime 5-1 12-1 W5 Trailing at halftime 0-1 0-1 L2 Leading after the 3rd qtr 1-2 2-6 L1 Trailing after the 3rd qtr 0-0 0-0 L1 Leading after the 3rd qtr 0-0 0-0 L1 Leading after the 3rd qtr 0-0 0-0 L1 Leading after the 3rd qtr 0-0 0-0 L1 LSU's Record With Ess than 300 yds total off. 0-0 2-0 W2 300+ yards total offense 6-3 11-3 W1 500+ yards total offense 2-1 3-1 W1 120s tyards rushing 6-2 12-3 W3 500+ yards rushing 6-2 12-3 W3 120+ yards rushing 6-1 14-2 W3 200+ yards rushing 6-2				
Trailing after the 1st qtr $3-2$ $8-5$ L1 Tied after the 1st qtr 1-1 1-1 W1 Leading at halftime $5-1$ 12-1 W5 Trailing at halftime $2-1$ $5-5$ W3 Tied at halftime $0-1$ $0-1$ L2 Leading after the 3rd qtr $1-2$ $2-6$ L1 Tried after the 3rd qtr $0-0$ $0-0$ L1 LSU's Record With Ess than 300 yds total off. $0-0$ $2-0$ W2 $300+$ yards total offense $6-2$ $12-5$ W3 $400+$ yards total offense $6-2$ $12-5$ W3 $400+$ yards total offense $6-3$ $11-3$ W1 Eess than 300 yds total offense $2-1$ $3-1$ W1 Eess than 100 yards rush $0-0$ $0-2$ L2 $100+$ yards rushing $6-2$ $12-3$ W3 $150+$ yards rushing $6-2$ $12-3$ W3 $150+$ yards rushing $6-2$ $12-3$ W3 $150+$ yards rushing $6-2$ $12-3$ W3		3-0	7-1	W7
Tied after the 1st qtr 1-1 1-1 W1 Leading at halftime 5-1 12-1 W5 Trailing at halftime 2-1 5-5 W3 Tied at halftime 0-1 0-1 L2 Leading after the 3rd qtr 1-2 2-6 L1 Tried after the 3rd qtr 0-0 0-0 L1 LSU's Record With Iess than 300 yds total off. 0-0 2-0 W2 300+ yards total offense 6-2 12-5 W3 400+ yards total offense 6-3 11-3 W1 500+ yards total offense 6-3 11-3 W1 600+ yards total offense 7-1 13-2 W4 600+ yards total offense 2-1 3-1 W1 less than 100 yards rush 0-0 0-2 L2 100+ yards rushing 6-2 12-3 W3 150+ yards rushing 6-1 14-2 W3 200+ yards rushing 6-2 12-3 W3 150+ yards passing 7-3 14-5 W1 200+ yards passing 6-1 12 <	Trailing after the 1st qtr	3-2	8-5	L1
Trailing at halftime 2-1 5-5 W3 Tied at halftime 0-1 0-1 L2 Leading after the 3rd qtr 6-1 13-1 W3 Trailing after the 3rd qtr 0-0 0-0 L1 Tied after the 3rd qtr 0-0 0-0 L1 LSU's Record With Iess than 300 yds total off. 0-0 2-0 W2 300+ yards total offense 6-2 12-5 W3 400+ yards total offense 6-3 11-3 W1 500+ yards total offense 7-1 13-2 W4 600+ yards total offense 2-1 3-1 W1 500+ yards total offense 2-1 3-1 W1 150+ yards total offense 2-1 3-1 W1 150+ yards rushing 6-2 12-3 W3 150+ yards rushing 6-1 14-2 W3 200+ yards rushing 6-1 14-2 W3 200+ yards rushing 3-0 5-0 W5 less than 200 yards passing 7-3 14-5 W1 300+ yards passing 0-1 1-2 </td <td></td> <td>1-1</td> <td>1-1</td> <td>W1</td>		1-1	1-1	W1
Tied at halftime 0-1 0-1 L2 Leading after the 3rd qtr 6-1 13-1 W3 Trailing after the 3rd qtr 1-2 2-6 L1 Tied after the 3rd qtr 0-0 0-0 L1 LSU's Record With Iess than 300 yds total off. 0-0 2-0 W2 300+ yards total offense 6-2 12-5 W3 400+ yards total offense 6-3 11-3 W1 500+ yards total offense 7-1 13-2 W4 600+ yards total offense 7-1 13-2 W4 600+ yards total offense 2-1 3-1 W1 Iess than 100 yards rush 0-0 0-2 L2 100+ yards rushing 6-2 12-3 W3 150+ yards rushing 6-1 14-2 W3 200+ yards rushing 6-1 14-2 W3 200+ yards rushing 3-0 5-0 W5 Iess than 200 yards passing 7-3 14-5 W1 300+ yards passing 6-1 12 L2 LSU's Record When Allowing Iess than 200 t	Leading at halftime	5-1	12-1	W5
Leading after the 3rd qtr6-113-1W3Trailing after the 3rd qtr1-22-6L1Tied after the 3rd qtr0-00-0L1LSU's Record WithImage: Construct of the structureImage: Constructureless than 300 yds total off.0-02-0W2300+ yards total offense6-212-5W3400+ yards total offense6-311-3W1500+ yards total offense7-113-2W4600+ yards total offense2-13-1W1less than 100 yards rush0-00-2L2100+ yards rushing6-212-3W3150+ yards rushing6-114-2W3200+ yards rushing3-05-0W5less than 200 yards pass0-03-1L1200+ yards rushing3-05-0W5less than 200 yards passing6-210-3W7350+ yards passing6-210-3W7350+ yards passing0-11-2L2LSU's Record When AllowingImage: Constructureless than 200 total yards1-02-0W2less than 200 total yards3-08-0W8less than 100 yards rush1-05-0W5100+ yards total offense3-36-6W1less than 100 yards rush1-05-0W5100+ yards rush6-312-6W1less than 100 yards rush1-05-0W5100+ yards rush	Trailing at halftime		5-5	W3
Trailing after the 3rd qtr 1-2 2-6 L1 Tied after the 3rd qtr 0-0 0-0 L1 LSU's Record With Image: Construct of the structure of the structu				
Tied after the 3rd qtr 0-0 0-0 L1 LSU's Record With Iess than 300 yds total off. 0-0 2-0 W2 300+ yards total offense 6-2 12-5 W3 400+ yards total offense 6-3 11-3 W1 500+ yards total offense 6-3 11-3 W1 600+ yards total offense 2-1 3-1 W1 less than 100 yards rush 0-0 0-2 L2 100+ yards rushing 6-2 12-3 W3 150+ yards rushing 6-1 14-2 W3 200+ yards rushing 6-2 8-2 W1 250+ yards rushing 3-0 5-0 W5 less than 200 yards pass 0-0 3-1 L1 200+ yards passing 7-3 14-5 W1 300+ yards passing 6-2 10-3 W7 350+ yards passing 0-1 1-2 L2 LSU's Record When Allowing Iess than 200 total yards 3-0 8-0 W8 less than 200 total yards 4-0 8-1 <td></td> <td></td> <td></td> <td></td>				
LSU's Record With less than 300 yds total off. 0-0 2-0 W2 300+ yards total offense 6-2 12-5 W3 400+ yards total offense 6-3 11-3 W1 500+ yards total offense 6-3 11-3 W1 600+ yards total offense 2-1 3-1 W1 less than 100 yards rush 0-0 0-2 L2 100+ yards rushing 6-2 12-3 W3 150+ yards rushing 6-1 14-2 W3 200+ yards rushing 6-1 14-2 W3 200+ yards rushing 3-0 5-0 W5 less than 200 yards pass 0-0 3-1 L1 200+ yards passing 7-3 14-5 W1 300+ yards passing 0-1 1-2 L2 400+ yards passing 0-1 1-2 L2 400+ yards passing 0-1 1-2 L2 LSU's Record When Allowing Eess than 200 total yards 3-0 8-0 W8 less than 200 total yards 4-0	Trailing after the 3rd qtr			
less than 300 yds total off. 0-0 2-0 W2 300+ yards total offense 6-2 12-5 W3 400+ yards total offense 6-2 12-5 W3 400+ yards total offense 6-3 11-3 W1 500+ yards total offense 7-1 13-2 W4 600+ yards total offense 2-1 3-1 W1 150+ yards total offense 2-1 3-1 W1 less than 100 yards rush 0-0 0-2 L2 100+ yards rushing 6-1 14-2 W3 200+ yards rushing 6-1 14-2 W3 200+ yards rushing 3-0 5-0 W5 less than 200 yards passing 7-3 14-5 W1 300+ yards passing 6-2 10-3 W7 350+ yards passing 0-1 1-2 L2 LSU's Record When Allowing W2 400+ yards passing 0-1 W2 400+ yards passing 0-1 1-2 L2 L2 LSU's Record When Allowing <td></td> <td>0-0</td> <td>0-0</td> <td>L1</td>		0-0	0-0	L1
300+ yards total offense 6-2 12-5 W3 400+ yards total offense 6-3 11-3 W1 500+ yards total offense 7-1 13-2 W4 600+ yards total offense 2-1 3-1 W1 less than 100 yards rush 0-0 0-2 L2 100+ yards rushing 6-2 12-3 W3 150+ yards rushing 6-1 14-2 W3 200+ yards rushing 6-1 14-2 W3 200+ yards rushing 3-0 5-0 W5 less than 200 yards pass 0-0 3-1 L1 200+ yards passing 7-3 14-5 W1 300+ yards passing 6-2 10-3 W7 350+ yards passing 0-1 1-2 L2 LSU's Record When Allowing L L L Less than 200 total yards 1-0 2-0 W2 less than 200 total yards 1-0 2-0 W2 less than 400 total yards 3-0 8-0 W8 less than 100 yards rush 1-0 5-0 W5 <				
400+ yards total offense 6-3 11-3 W1 500+ yards total offense 7-1 13-2 W4 600+ yards total offense 2-1 3-1 W1 less than 100 yards rush 0-0 0-2 L2 100+ yards rushing 6-1 14-2 W3 150+ yards rushing 6-1 14-2 W3 200+ yards rushing 3-0 5-0 W5 less than 200 yards pass 0-0 3-1 L1 200+ yards rushing 3-0 5-0 W5 less than 200 yards passing 7-3 14-5 W1 300+ yards passing 6-2 10-3 W7 350+ yards passing 6-2 10-3 W7 350+ yards passing 0-1 1-2 L2 LSU's Record When Allowing L L L less than 200 total yards 1-0 2-0 W2 Less than 300 total yards 3-0 8-0 W8 less than 400 total yards 1-0 2-0 W2 L L L L less than 100 yards rush 1-0 5-0 W5				
500+ yards total offense 7-1 13-2 W4 600+ yards total offense 2-1 3-1 W1 less than 100 yards rush 0-0 0-2 L2 100+ yards rushing 6-2 12-3 W3 150+ yards rushing 6-2 12-3 W3 150+ yards rushing 6-1 14-2 W3 200+ yards rushing 4-2 8-2 W1 250+ yards rushing 3-0 5-0 W5 less than 200 yards pass 0-0 3-1 L1 200+ yards passing 7-3 14-5 W1 300+ yards passing 6-2 10-3 W7 350+ yards passing 6-2 10-3 W7 350+ yards passing 0-1 1-2 L2 LSU's Record When Allowing Less than 200 total yards 1-0 2-0 W2 less than 200 total yards 1-0 2-0 W2 Less than 300 total yards 3-0 8-0 W8 less than 400 total yards 4-0 8-1 W8 Less than 100 yards rush				
600+ yards total offense 2-1 3-1 W1 less than 100 yards rush 0-0 0-2 L2 100+ yards rushing 6-2 12-3 W3 150+ yards rushing 6-1 14-2 W3 200+ yards rushing 4-2 8-2 W1 250+ yards rushing 3-0 5-0 W5 less than 200 yards pass 0-0 3-1 L1 200+ yards passing 7-3 14-5 W1 300+ yards passing 6-2 10-3 W7 350+ yards passing 6-2 10-3 W7 350+ yards passing 0-1 1-2 L2 LSU's Record When Allowing L L L less than 200 total yards 1-0 2-0 W2 less than 300 total yards 3-0 8-0 W8 less than 400 total yards 3-0 8-0 W3 less than 100 yards rush 1-0 5-0 W5 100+ yards rush 6-3 12-6 W1				
less than 100 yards rush 0-0 0-2 L2 100+ yards rushing 6-2 12-3 W3 150+ yards rushing 6-1 14-2 W3 200+ yards rushing 4-2 8-2 W1 250+ yards rushing 3-0 5-0 W5 less than 200 yards pass 0-0 3-1 L1 200+ yards passing 7-3 14-5 W1 300+ yards passing 6-2 10-3 W7 350+ yards passing 6-1 1-2 L2 400+ yards passing 0-1 1-2 L2 LSU's Record When Allowing I I I Iess than 200 total yards 1-0 2-0 W2 Iess than 300 total yards 1-0 2-0 W8 Iess than 100 yards rush 1-0 5-0 W5 100+ yards total offense 3-3 6-6 W1 Iess than 100 yards rush 6-3 12-6 W1 Iess than 200 yards pass 4-0 10-1 W5				
100+ yards rushing 6-2 12-3 W3 150+ yards rushing 6-1 14-2 W3 200+ yards rushing 4-2 8-2 W1 250+ yards rushing 3-0 5-0 W5 less than 200 yards pass 0-0 3-1 L1 200+ yards passing 7-3 14-5 W1 300+ yards passing 6-2 10-3 W7 350+ yards passing 6-2 10-3 W7 350+ yards passing 0-1 1-2 L2 LSU's Record When Allowing Less than 200 total yards 1-0 2-0 less than 200 total yards 1-0 2-0 W2 Less than 300 total yards 3-0 8-0 less than 100 yards rush 1-0 5-0 W5 100+ yards rush 6-3 12-6 W1 less than 100 yards rush 1-0 5-0 W5 100+ yards rush 6-3 12-6 W1 less than 200 yards pass 4-0 10-1 W5 Less than 300 yards pass 5-1 11-4 L1<				
150+ yards rushing 6-1 14-2 W3 200+ yards rushing 4-2 8-2 W1 250+ yards rushing 3-0 5-0 W5 less than 200 yards pass 0-0 3-1 L1 200+ yards passing 7-3 14-5 W1 300+ yards passing 6-2 10-3 W7 350+ yards passing 0-1 1-2 L2 400+ yards passing 0-1 1-2 L2 LSU's Record When Allowing Eess than 200 total yards 1-0 2-0 W2 less than 200 total yards 1-0 2-0 W2 Eess than 300 total yards 3-0 8-0 400+ yards total offense 3-3 6-6 W1 Eess than 100 yards rush 1-0 5-0 W5 100+ yards rush 6-3 12-6 W1 Eess than 200 yards pass 4-0 10-1 W5 less than 200 yards pass 5-1 11-4 L1	100+ vards rushing			
200+ yards rushing 4-2 8-2 W1 250+ yards rushing 3-0 5-0 W5 less than 200 yards pass 0-0 3-1 L1 200+ yards passing 7-3 14-5 W1 300+ yards passing 6-2 10-3 W7 350+ yards passing 0-1 6-1 W2 400+ yards passing 0-1 1-2 L2 LSU's Record When Allowing less than 200 total yards 1-0 2-0 W2 less than 300 total yards 3-0 8-0 W8 less than 400 total yards 3-0 8-1 W8 400+ yards total offense 3-3 6-6 W1 less than 100 yards rush 1-0 5-0 W5 100+ yards rush 6-3 12-6 W1 less than 200 yards pass 4-0 10-1 W5 less than 200 yards pass 5-1 10-1 W5	150+ yards rushing			
250+ yards rushing 3-0 5-0 W5 less than 200 yards pass 0-0 3-1 L1 200+ yards passing 7-3 14-5 W1 300+ yards passing 6-2 10-3 W7 350+ yards passing 6-2 10-3 W7 350+ yards passing 0-1 1-2 L2 LSU's Record When Allowing Less than 200 total yards 1-0 2-0 W2 less than 200 total yards 1-0 2-0 W2 Less than 300 total yards 3-0 8-0 W8 less than 400 total yards 3-0 8-1 W8 400+ yards total offense 3-3 6-6 W1 less than 100 yards rush 1-0 5-0 W5 100+ yards rush 6-3 12-6 W1 less than 200 yards pass 4-0 10-1 W5 10s than 300 yards pass 5-1 11-4 L1				
less than 200 yards pass 0-0 3-1 L1 200+ yards passing 7-3 14-5 W1 300+ yards passing 6-2 10-3 W7 350+ yards passing 6-1 6-1 W2 400+ yards passing 0-1 1-2 L2 LSU's Record When Allowing Iess than 200 total yards 1-0 2-0 W2 less than 200 total yards 3-0 8-0 W8 400+ yards total offense 3-3 6-6 W1 less than 100 yards rush 1-0 5-0 W5 100+ yards rush 6-3 12-6 W1 less than 200 yards pass 4-0 5-1 W5 100+ yards rush 6-3 12-6 W1 less than 200 yards pass 5-1 10-1 W5 12-6 W1				
200+ yards passing 7-3 14-5 W1 300+ yards passing 6-2 10-3 W7 350+ yards passing 4-1 6-1 W2 400+ yards passing 0-1 1-2 L2 LSU's Record When Allowing Iess than 200 total yards 1-0 2-0 W2 less than 200 total yards 3-0 8-0 W8 W8 less than 300 total yards 3-0 8-0 W8 less than 400 total yards 4-0 8-1 W8 400+ yards total offense 3-3 6-6 W1 less than 100 yards rush 1-0 5-0 W5 100+ yards rush 6-3 12-6 W1 less than 200 yards pass 4-0 10-1 W5 less than 300 yards pass 5-1 11-4 L1				
300+ yards passing 6-2 10-3 W7 350+ yards passing 4-1 6-1 W2 400+ yards passing 0-1 1-2 L2 LSU's Record When Allowing Iess than 200 total yards 1-0 2-0 W2 less than 200 total yards 3-0 8-0 W8 less than 400 total yards 4-0 8-1 W8 400+ yards total offense 3-3 6-6 W1 less than 100 yards rush 1-0 5-0 W5 100+ yards rush 6-3 12-6 W1 less than 200 yards pass 4-0 10-1 W5				
350+ yards passing 4-1 6-1 W2 400+ yards passing 0-1 1-2 L2 LSU's Record When Allowing Iess than 200 total yards 1-0 2-0 W2 less than 200 total yards 3-0 8-0 W8 less than 300 total yards 4-0 8-1 W8 400+ yards total offense 3-3 6-6 W1 less than 100 yards rush 1-0 5-0 W5 100+ yards rush 6-3 12-6 W1 less than 200 yards pass 4-0 10-1 W5				
LSU's Record When Allowing less than 200 total yards 1-0 2-0 W2 less than 300 total yards 3-0 8-0 W8 less than 400 total yards 4-0 8-1 W8 400+ yards total offense 3-3 6-6 W1 less than 100 yards rush 1-0 5-0 W5 100+ yards rush 6-3 12-6 W1 less than 200 yards pass 4-0 10-1 W5 less than 300 yards pass 5-1 11-4 L1			6-1	
less than 200 total yards 1-0 2-0 W2 less than 300 total yards 3-0 8-0 W8 less than 400 total yards 4-0 8-1 W8 400+ yards total offense 3-3 6-6 W1 less than 100 yards rush 1-0 5-0 W5 100+ yards rush 6-3 12-6 W1 less than 200 yards pass 4-0 10-1 W5 less than 300 yards pass 5-1 11-4 L1				L2
less than 200 total yards 1-0 2-0 W2 less than 300 total yards 3-0 8-0 W8 less than 400 total yards 4-0 8-1 W8 400+ yards total offense 3-3 6-6 W1 less than 100 yards rush 1-0 5-0 W5 100+ yards rush 6-3 12-6 W1 less than 200 yards pass 4-0 10-1 W5 less than 300 yards pass 5-1 11-4 L1		wing		
less than 400 total yards 4-0 8-1 W8 400+ yards total offense 3-3 6-6 W1 less than 100 yards rush 1-0 5-0 W5 100+ yards rush 6-3 12-6 W1 less than 200 yards pass 4-0 10-1 W5 less than 300 yards pass 5-1 11-4 L1	less than 200 total yards			W2
400+ yards total offense 3-3 6-6 W1 less than 100 yards rush 1-0 5-0 W5 100+ yards rush 6-3 12-6 W1 less than 200 yards pass 4-0 10-1 W5 less than 300 yards pass 5-1 11-4 L1			8-0	
less than 100 yards rush 1-0 5-0 W5 100+ yards rush 6-3 12-6 W1 less than 200 yards pass 4-0 10-1 W5 less than 300 yards pass 5-1 11-4 L1	,			
100+ yards rush 6-3 12-6 W1 less than 200 yards pass 4-0 10-1 W5 less than 300 yards pass 5-1 11-4 L1				
less than 200 yards pass 4-0 10-1 W5 less than 300 yards pass 5-1 11-4 L1				
less than 300 yards pass 5-1 11-4 L1				
300+ yards pass 2-2 4-2 W2				
	SUU+ yarus pass	2-2	4-2	VV2

#NFLSU

Active NFL Rosters Updated as of Oct. 29, 202		
Jamal Adams	S	SEA
Kwon Alexander	LB	NYJ
Odell Beckham Jr.	WR	BAL
Kayshon Boutte	WR	NE
Anthony Bradford	OG	SEA
Joe Burrow	QB	CIN
K'Lavon Chaisson	OLB	JAX
DJ Chark	WR	DET
Saahdiq Charles	OT	WAS
Ja'Marr Chase	WR	CIN
Will Clapp	С	LAC
Damone Clark	LB	DAL
Lloyd Cushenberry	С	DEN
Ty Davis-Price	RB	SF
Austin Deculus	OT	HOU
Grant Delpit	S	CLE
Clyde Edwards-Helaire	RB	KC
Neil Farrell	DT	KC
Breiden Fehoko	DT	PIT
Blake Ferguson	LS	MIA
Reid Ferguson	BUF	LS
Cordale Flott	DB	NYG
Kristian Fulton	CB	TEN
Davon Godchaux	DT	NE
Danielle Hunter	DE	MIN
Ed Ingram	G	MIN
Donte Jackson	CB	CAR
Deion Jones	LB	CAR
Arden Key	DE	TEN
Damien Lewis	OG	SEA
Terrace Marshall Jr.	WR	CAR
Tyrann Mathieu	DB	NO
Jalen Mills	FS	NE
Foster Moreau	TE	NO
BJ Ojulari	LB	ARI
Patrick Peterson	CB	PIT
Ethan Pocic	C	CLE
Patrick Queen	LB	BAL
Duke Riley	LB	MIA
Jaquelin Roy	DT	MIN
Jay Ward	CB	MIN
Devin White	LB	TAM
	LD	
Injured Reserve		
Jarrick Bernard-Converse	CB	NYJ
Russell Gage	WR	TAM
Justin Jefferson	WR	MIN
Jacob Phillips	LB	CLE
Derek Stingley Jr.	CB	HOU
Stephen Sullivan	TE	CAR
Trai Turner	G	NO
Tre'Davious White	CB	BUF
Practice Squad		
Micah Baskerville	LB	CHI
Jabril Cox	LB	WAS
Austin Deculus	OT	HOU
Mekhi Garner	CB	PHI
Ali Gaye	DE	HOU
Chasen Hines	G	MIA
Jontre Kirklin	WR	NO
Rashard Lawrence	DT	MIA
Al Woods	DT	NYJ
Cade York	К	TEN

NOTEBOOK

Florida (2023)

Ole Miss (2023)

Ole Miss (2019)

Florida (2019)

Clemson (2019 CFP)

Illinois (2001 Sugar)

Kentucky (2001)

Miss. State (2000)

Daniels Becomes First Player in FBS History to Throw for 12,000 Yards And Rush for 3,000 Yards LSU QB Jayden Daniels became 1st player in FBS history to pass for 12,000 yards and rush for 3,000 yards in a career when he reached the 12,000-yard passing mark against Florida in week 10. Daniels went over the 12,000-yard milestone on a 52-yard completion to Brian Thomas with 4:19 remaining in the third quarter. Daniels, who spent his first 3 years at Arizona State, accomplished the milestone in the 53rd game of his career. The following is a look at the other players in the 10,000-2,000 (passingrushing) club in FBS history with **Daniels** now in a league of his own:

Player (Years) Jayden Daniels (2019-23) -	School Arizona State/LSU	Passing Yards 12,101	Rushing Yards 3,091
Dan LeFevour (2006-09)	Central Michigan	12,905	2,948
Marcus Mariota (2012-14)	Oregon	10,796	2,237
Trevone Boykin (2012-15)	TCU	10,728	2,049
Robert Griffin III (2008-11)	Baylor	10,366	2,254
Colin Kaepernick (2007-10)	Nevada	10,098	4,112

Noteworthy: Brian Kelly coached 2 players on this list - LeFevour at Central Michigan in 2006 and Daniels at LSU in 2022-23.

LSU Pulls A Rarity With 2 100-Yard Receivers, 100-Yard Rusher vs. Florida

With a pair of 100-yard receivers and a 100-yard rusher against Florida, LSU's offensive trio of Malik Nabers, Brian Thomas and Jayden Daniels pulled a rarity in the win against the Gators. It marked only the eighth time in school history LSU has had 2 100-yard receivers and a 100-yard rusher in the same game. The last time it happened came against Ole Miss this season when Thomas, Nabers, and Logan Diggs all hit the mark. Here's a look at the list of players who have accomplished this feat:

Game (Season) Players (Stats)

Brian Thomas (150), Malik Nabers (132), Jayden Daniels (234 rush) Brian Thomas (124), Malik Nabers (102), Logan Diggs (101 rush) Ja'Marr Chase (221), Justin Jefferson (106), Clyde Edwards-Helaire (110 rush) Ja'Marr Chase (227) Justin Jefferson (112), Clyde Edwards-Helaire (172 rush) Ja'Marr Chase (127) Justin Jefferson (123), Clyde Edwards-Helaire (134 rush) Josh Reed (239), Michael Clayton (120), Domanick Davis (122 rush) Josh Reed (160), Michael Clayton (105), LaBrandon Toefield (129 rush) Josh Reed (113), Reggie Robinson (102), LaBrandon Toefield (119 rush)

Jayden Daniels Is No. 2 in Rushing TDs by LSU QB With 19

With 2 rushing TD vs. Florida, QB Jayden Daniels now ranks second in LSU history for rushing TDs by a quarterback with 19. Herb Tyler holds the school-record for rushing TDs by a quarterback with 23 from 1995-98. This year, Daniels has 8 rushing TDs, which ranks second among SEC quarterbacks.

Daniels Ranks No. 1 Nationally in Rushing Yards By A QB

With a career-best 234 yards against Florida, Jayden Daniels moved up to No. 1 nationally in rushing yards by a quarterback with 918 through 10 games. Daniels is averaging 92.9 yards on the ground a game, which ranks No. 3 in the SEC. Daniels has topped the 100-yard mark 3 times this year - 130 vs. Missouri, 163 vs. Alabama and 234 vs. Florida. Last year in his first season at LSU, Daniels led the nation in rushing yards by a quarterback with 885.

LSU Brings SEC's Top Offense Into Matchup vs. Georgia State

LSU brings the SEC's top-rated offense into Saturday's game against the Panthers as the Tigers lead the league in points per game (45.9) and total offense (560.2). Here's a look at how LSU's offense ranks both nationally and in the SEC in the main statistical categories:

Category	LSU Avg.	SEC Rank	National Rank
Points Per Game	45.9	No. 1	No. 2
Total Offense	560.2	No. 1	No. 1
Passing Offense	336.3	No. 1	No. 4
Rushing Offense	223.9	No. 1	No. 4
Offensive TDs	59	No. 1	No. 3
Passing TDs	31	No. 1	No. 2
Rushing TDs	28	No. 1	No. 4
First Downs	263	No. 1	No. 2
Third-Down Conversions	55.2	No. 2	No. 2

Daniels Ranks Among National Leaders in Most Passing Categories.

Ten games into the season, QB Jayden Daniels has clearly established himself as one of the nation's top quarterbacks. The 4-time SEC Offensive Player of the Week in 2023, Daniels has completed 195-of-273 passes for 3,164 yards, 30 TDs, and only 4 interceptions. He's also rushed for 918 yards and 8 scores. Here's how he ranks both nationally and in the SEC in offensive categories:

Category	National Rank	SEC Rank	Stats
Total Offense	No. 1	No. 1	408.2 yards per game
Passing TDs	No. 1	No. 1	30
Rushing Yards by QB	No. 1	No. 1	918
Points Responsible For	No. 2	No. 1	230
Passing	No. 2	No. 1	316.4 yards per game
Pass Efficiency	No. 1	No. 1	202.1 rating
Completion Pct.	No. 7	No. 3	71.4 (195-of-273)
Yards/Attempt	No. 1	No. 1	11.6
Plays of 20+ Yards	No. 1	No. 1	75

Daniels Continues His Knack for Making Big Plays... 75 To Be Exact In 2023

Jayden Daniels continued his big-play way against Florida, accounting for 10 plays of at least 20 yards on his way to a career-best 234 rushing yards – the most ever by an LSU quarterback in a game. Against Florida, Daniels had rushes of 38, 85 (longest TD run by an LSU QB), 27, and 51 yards and had completions of 38, 41, 45, 52, 44, and 37 yards. In 10 games, Daniels has been part of 75 plays that have gone for 20-plus yards. He's accounted for 59 passing plays of 20-plus yards and he has 16 rushes of 20-yards or more. Of the 59 passing plays of 20-plus yards, 22 resulted in a touchdown. Here's a gameby-game look at the 20-plus yard plays Daniels has been part of:

Game	Number of 20+ Plays	Yardage
Florida State	5	Pass: 55, 33, 21, 75 (TD)
		Rush: 40
Grambling	5	Pass: 21, 26 (TD), 47 (TD), 30, 38
		Rush: None
Miss. State	6	Pass: 32, 26 (TD), 33 (TD), 48, 45
		Rush: 23
Arkansas	7	Pass: 22, 26, 49 (TD), 49 (TD), 20, 20 (TD), 36
		Rush: None
Ole Miss	10	Pass: 23, 20 (TD), 39, 29 (TD), 22, 22, 34 (TD), 22, 42
		Rush: 55
Missouri	9	Pass: 39, 21, 42 (TD), 20, 35, 29 (TD)
		Rush: 27, 35 (TD), 31
Auburn	8	Pass: 29, (TD), 49, 22, 25 (TD), 59, 22
		Rush: 26, 23
Army	6	Pass: 28, 86 (TD), 21, 23, 38, 26 (TD)
		Rush: None
Alabama	9	Pass: 46 (TD), 22, 23, 26 (TD), 30
		Rush: 24, 28, 40, 28
Florida	10	Pass: 38, 41, 45, 52, 44, 37 (TD)
		Rush: 38, 85 (TD), 27, 51 (TD)
Total	75	Pass: 59 total
		Rush: 16 total

LSU Leads Nation In Plays of 20-Plus Yards With 85

LSU's 85 plays of 20+ yards are the most in the FBS this year. **Jayden Daniels** has been responsible for 75 of the 85 plays, either with his legs or his arm. LSU matched a season-high with 10 plays of 20+ yards last week vs. Florida. The Tigers also had 10 plays of 20+ yards against Ole Miss and Alabama. Here's a breakdown of LSU's plays of 20+ yards by player:

Player Jayden Daniels Malik Nabers Brian Thomas Kyren Lacy Logan Diggs Josh Williams Mason Taylor Chris Hilton Kaleb Jackson John Emery Trey Holly	No. of 20+ Plays 75 (59 passing, 16 rushing) 29 15 9 4 4 2 2 1 1
Trey Holly Tre Bradford	1

LSU Touting Most Explosive Offense In the Country

Through 10 games, LSU's offense has been the most explosive in college football with 85 plays of 20-yards or more. LSU's 85 plays of 20 or more yards leads the nation and is followed by USC (76), Washington (71), Ole Miss (69), and UCF (69). LSU is also No. 1 nationally in plays of 30+ yards with 45. The catalyst has been that of **OB Jayden Daniels**, who leads the nation in total offense (408.2), passing TDs (30), pass efficiency and yards per attempt (11.6). **WR Malik Nabers** leads the nation in most 20-yard plays with 29. Here's a look at LSU's longest plays from scrimmage through 10 games:

Game	Most Explosive Play
FCU	75 word TD page from

FSU	75-yard TD pass from Jayden Daniels to Brian Thomas Jr.
Grambling	47-yard TD pass from Jayden Daniels to Chris Hilton Jr.
Miss. St.	45-yard pass from Jayden Daniels to Malik Nabers
Arkansas	49-yard TD pass from Jayden Daniels to Brian Thomas Jr. (twice)
Ole Miss	55-yard rush from Jayden Daniels
Missouri	42-yard pass from Jayden Daniels to Brian Thomas Jr.
Auburn	57-yard pass from Jayden Daniels to Kyren Lacy
Army	86-yard TD pass from Jayden Daniels to Brian Thomas Jr.
Alabama	48-yard TD pass Jayden Daniels to Malik Nabers
Florida	85-yard TD rush by Jayden Daniels (longest TD run by an LSU QB)

Daniels Closing In On Burrow For Career 4 TD-Responsible For Games

After his 5 TD performance vs. Florida, **QB Jayden Daniels** continues to close in on Joe Burrow's LSU career record of 12 games of being responsible for at least 4 TDs. **Daniels** has 10 games where he's accounted for at least 4 TDs – 3 in 2022 and 7 this year. Burrow did it 3 times in his first year at LSU in 2018 and then followed that with 9 games of 4 or more TDs in 2019.

FUTURE	FOOTBALL
2024	
Sept. 1	vs. USC (Las Vegas)
Sept. 7	NICHOLLS
Sept. 21	UCLA
Sept. 28	SOUTH ALABAMA
TBA	OLE MISS
ТВА	VANDERBILT
ТВА	OKLAHOMA
ТВА	ALABAMA
ТВА	at South Carolina
ТВА	at Texas A&M
ТВА	at Florida
ТВА	at Arkansas
2025	
Aug. 30	at Clemson
Sept. 6	LA TECH
Nov. 22	WESTERN KENTUCKY
2026 Sept. 5	CLEMSON
0007	
2027	at Oldahamaa
Sept. 18	at Oklahoma
2028	
Sept. 9	OKLAHOMA
2029	
Sept. 8	ARIZONA STATE
Sept. 29	RICE
2030	
Sept. 7	at Arizona State
_ ·	
2031	
Sept. 6	at Utah
2032	

Sept. 11 UTAH

Home games in ALL CAPS

STATISTICAL COMPARISON (2023 Season)

		CONF. (FBS) RANKING		
Category	LSU	GAST	LSU	GAST
Record:	7-3	6-4		
Conference:	5-2	3-4		
3rd Down Conversion:	.552	.465	2(2)	1(19)
Opp. 3rd Down Conversion:	.450	.473	13(113)	11(123)
4th Down Conversion	.385	.500	10(107)	6(67)
4th Down Conversion Defense	.474	.529	8(53)	9(78)
Fewest Penalties	63	57	6(80)	5(53)
Fewest Penalty Yards	502	519	5(62)	7(69)
1st Down Defense	213	215	12(95)	10(100)
1st Down Offense	263	196	1(2)	9(80)
Kickoff Return Defense	19.96	19.89	7(70)	7(68)
Kickoff Returns	20.43	18.75	8(59)	9(85)
Net Punting	40.06	36.08	8(40)	12(112)
Passing Offense	336.3	199.5	1(4)	11(95)
Passing Yards Allowed	243.8	282.4	12(98)	13(125)
Punt Returns	10.67	2.62	8(38)	12(121)
Punt Return Defense	3.00	12.17	3(14)	11(107)
Red Zone Offense	.902	.778	6(27)	8(97)
Red Zone Defense	.944	.744	14(125)	3(17)
Rushing Defense	172.2	146.4	13(102)	3(59)
Rushing Offense	223.9	181.4	1(4)	4(36)
Sacks Allowed	2.00	1.30	5(64)	1(19)
Scoring Defense	28.9	28.8	13(94)	9(93)
Scoring Offense	45.9	27.1	1(2)	8(68)
Passing Efficiency	189.36	138.33	1(1)	7(57)
Passing Efficiency Defense	138.75	150.15	9(88)	11(119)
Sacks	2.00	1.90	11(74)	9(81)
Tackles for Loss	5.1	6.2	12(96)	8(39)
Time of Possession	29:49	27:33	8(70)	10(119)
Total Defense	416.0	428.8	13(106)	11(113)
Total Offense	560.2	380.9	1(1)	8(70)
Turnover Margin	.50	.30	2(26)	2(35)
Turnovers Gained	12	15	10(91)	6(48)
Turnovers Lost	7	12	1(6)	2(38)

THE LAST MEETING

Georgia State LSU

November 18, 2023 · Tiger Stadium · Baton Rouge, La.

Series Notes: No. 15 LSU will meet Georgia State in football for the first time in program history. A member of the Sun Belt Conference, the Panthers are currently 6-4 on the season with a 3-4 confernce record. Brian Kelly will be seeking his first career win over Georgia State as the two teams square off on Saturday in Death Valley.

_

NOTEBOOK

Daniels Has Rushed and Passed For a TD 12 Times At LSU - The Most in LSU History

QB Jayden Daniels has rushed and passed for touchdowns 12 times during his 24-game LSU career, including 6 times in 2023. LSU is 10-2 when **Daniels** rushes and passes for a touchdown in the same game. The 12 games with a rushing/ passing TD broke Herb Tyler's 11 (1995-98) for the most in school history. The following is a list of games in which **Daniels** has rushed and passed for touchdowns:

2023

at Mississippi State	2 rush, 2 pass	Won, 41-14	
at Ole Miss	1 rush, 4 pass	Lost, 55-49	
at Missouri	1 rush, 3 pass	Won, 49-39	
Army	1 rush, 3 pass	Won, 62-0	
at Alabama	1 rush, 2 pass	Lost, 42-28	
Florida	2 rush, 3 pass	Won, 52-35	
2022			
Southern	1 rush, 3 pass	Won, 65-17	
Mississippi State	1 rush, 1 pass	Won, 31-16	
at Florida	3 rush, 3 pass	Won, 45-35	
 First player in LSL 	J history to rush for a	3 TDs and pass for 3 TDs in ga	ame
decided in regulation	on		
Ole Miss	3 rush, 2 pass	Won, 45-20	
Alabama	1 rush, 2 pass	Won, 32-31 (OT)	
UAB	1 rush, 1 pass	Won, 41-10	

Nabers Joins Josh Reed as Only LSU Players With Two 1,000-Yard Seasons Malik Nabers went over 1,000-yards receiving for the second straight season against Alabama, catching 10 passes for 171 yards and a TD against the Crimson Tide. Last year, Nabers finished the year with 72 receptions for 1,017 yards. He currently has 72 receptions for 1,284 yards. He joins Josh Reed in 2000 and 2001 as the only players in LSU history with two 1,000-yard seasons. Reed had 1,127 yards on 65 catches in 2000 and followed that with 1,740 yards on 94 receptions in 2001. Nabers currently ranks No. 4 for receiving yards in a season and he's tied at No. 7 for receptions in a season in LSU's single-season record book.

You Make the Call: Daniels vs. Penix, McCarthy and Nix

LSU's **Jayden Daniels** is clearly putting up numbers worthy of a Heisman Trophy as he leads the nation in total offense (408.2), passing TDs (30) and No. 2 in TDs accounted for (38). **Daniels** was nothing short of remarkable in wins over Arkansas, Missouri, Auburn and Florida. **Daniels** also ranks first nationally in rushing yards by a QB with 918. The following is a look at how **Daniels**' number stack up with other top quarterbacks through 10 games (FBS rank first, followed by statistical average or season total):

Category	Daniels (LSU)	Penix (Wash)	McCarthy (Mich)	Bo Nix (Oregon)
Total Offense	1st 408.2	2nd 350.6	53rd 236.5	5th 325.6
Pass Effic.	1st 202.1	8th 170.5	2nd 187.2	3rd 184.7
Passing Yards	2nd 316.4	1st 353.3	47th 219.4	5th 313.5
Passing TDs	1st 30	4th 28	32nd 18	2nd 29
Pts Resp. For	2nd 230	7th 182	38th 126	5th 208
QB Rush Yds.	1st 918	Not Ranked	Not Ranked	Not Ranked

LSU's Bowl-Eligible For 24th Consecutive Season

LSU's win over Army secured bowl-eligibility for the Tigers for the 24th consecutive season, a streak that dates back to 2000. Since 2000, LSU has played in a bowl game or reached the College Football Playoffs 22 times. The only exception came during the 2020 Covid season when LSU opted out of participating in a bowl game. Since appearing in the Peach Bowl in 2000, LSU has claimed three national titles (2003, 2007, and 2019) and reached the national championship game in 2011.

BK Secures 300th Career Victory With 62-0 Win Over Army

LSU **HC Brian Kelly** notched his 300th on-field victory when the Tigers beat Army, 62-0, on October 21 in Tiger Stadium. **Kelly** is the winningest active coach (no matter division) in NCAA football with a 300-103-2 mark. **Kelly** became the 13th coach in college football history to win 300 games joining the likes of Joe Paterno (409 wins), Eddie Robinson (408), Bobby Bowden (377), and Bear Bryant (323). Here's the other coaches who have reached the 300-win mark in college football history: John Gagliardi (489 wins), Ken Sparks (338), Pop Warner (336), Larry Kehres (332), Roy Kidd (314), Amos Alonzo Stagg (314), Frosty Westering (305), and Tubby Raymond (300).

Daniels Is First 5,000-Yard Passer, 1,000-Yard Rusher in LSU History

Earlier this year, **QB Jayden Daniels** became the first player in LSU history to record 5,000-passing yards and 1,000-rushing yards in a career with the Tigers. Now, he's topped the 6,000-yard mark for passing and is nearing the 2,000-yard mark for rushing. **Daniels** went over the 5,000-yard passing mark in the win over Auburn. **Daniels** enters the Georgia State game with 6,077 passing yards and 1,803 rushing yards in his 24-game LSU career. **Daniels** is LSU's all-time leading rusher by a quarterback and he ranks No. 6 on the school's all-time passing yardage list.

Comparing The 2-Most Prolific Offenses in LSU History: 2023 vs. 2019

LSU's 2023 offense - which ranks as the most high-powered unit in college football - is putting up numbers very similar to that of the 2019 offense that featured Heisman Trophy quarterback Joe Burrow and 4 first round NFL Draft picks. Here's a comparison between LSU's 2023 and 2019 offenses along with a look at how Jayden Daniels stacks up against Burrow as well as wide receivers Malik Nabers and Brian Thomas and how they compare to Justin Jefferson and Ja'Marr Chase from that season.

LSU Offense 2023 vs. 2019						
(thru 10 games)						
Category		2023		2	2019	
Points Per Game		45.9		4	7.8	
Total Offense		560.2		5	56.0	
Passing Offense		336.3		З	390.3	
Rushing Offense		223.9		1	65.7	
Offensive TDs		59		6	60	
Passing TDs		31		З	88	
Rushing TDs		28		2	2	
40+ Games		7		8	3	
500+ Yards of Offense		8		8	3	
2023 Jayden vs. 2019 Joe						
Category		Jayde	n	J	loe	
Total Yards		4,082		З	3,902	
Passing Yards		3,164		З	3,687	
Rushing Yards		918		2	215	
Completions		195		2	68	
Attempts		273		З	341	
Yards/Attempt		11.6		1	0.8	
Total TDs		38		4	1	
Passing TDs		30		З	88	
Rushing TDs		8		З	3	
400+ Total Offense		5		5	5	
4+ TDs accounted for		8		6	6	
2023 Malik and BT vs. 2019 Ju						
Category	Malik	BT	Combined		Ja'Marr	Combined
Receptions	72	51	123	71	57	128
Receiving Yards	1,284	918	2,202	1,010	1,116	2,126
TDs	10	13	23	11	13	24
Games with 2 or more TDs	3	5	8	3	3	6
100+ Yard Games	8	5	13	5	6	11
200+ Yard Games	1	0	1	0	2	2

LSU Scores 48+ In 4-Straight Games for First Time in School History

With LSU's 62-0 victory over Army on Oct. 21, the 2023 LSU squad became the first team in program history to score 48-plus points in four-straight contests. LSU began the streak against Ole Miss, scoring 49 against the Rebels, then continued it against Missouri in Columbia as it pulled away late for the 49-39 win and put up 48 points vs. Auburn the week after. Before the 3-game span this season of scoring 48-plus points, LSU scored 48-plus in three-straight games during the 2019 season when Heisman Trophy winning QB Joe Burrow led the best offense in CFB history. Burrow and company accomplished the feat in the final three games of the season (58-37 vs. Ole Miss; 56-20 vs. Arkansas; and 50-7 vs. Texas A&M). Here's a look at the last four games LSU has scored more than 48 points:

Game	Result
Ole Miss	L, 49-55
Missouri	W, 49-39
Auburn	W, 48-18
Army	W, 62-0

LSU Amasses 500+ Yards In Seven-Straight Contests - A First in Program History

As LSU closed out a 62-0 win over Army, it finished the contest with 569 total yards (368 passing, 201 rushing) and became the first LSU team to amass 500-plus yards in seven-straight games. The last time LSU nearly achieved it was in 2019 when QB Joe Burrow led the Tigers two different 5-game streaks of 500-plus yards in total offense. Here's a look at LSU's streak of 500+ total yards of offense in the 2023 season:

Game	Number of Yards (Rushing-Passing)
Grambling State	622 (302-320)
Mississippi State	530 (166-367
Arkansas	509 (189-320)
Ole Miss	637 (223-414)
Missouri	533 (274-259)
Auburn	563 (238-325)
Army	569 (368-201)
-	

ERIES HISTORY

Rankings

15/NR

Results 2023 N/A

Date (Site)

Nov. 18 at Baton Rouge

CFP RANKINGS

RK.	TEAM	REC	PREV
1	Georgia	10-0	2
2 3	Ohio State	10-0	1
	Michigan	10-0	3
4	Florida State	10-0	4
5	Washington	10-0	5
6	Oregon	9-1	6
7	Texas	9-1	7
8	Alabama	9-1	8
9	Missouri	8-2	14
10	Louisville	9-1	11
11	Oregon State	8-2	12
12	Penn State	8-2	10
13	Ole Miss	8-2	9
14	Oklahoma	8-2	17
15	LSU	7-3	19
16	lowa	8-2	22
17	Arizona	7-3	21
18	Tennessee	7-3	13
19	Notre Dame	7-3	20
20	North Carolina	8-2	24
21	Kansas State	7-3	25
22	Utah	7-3	18
23	Oklahoma State	7-3	15
24	Tulane	9-1	23
25	Kansas	7-3	16

NOTEBOOK

Nabers and Thomas – The Best 1-2 WR Punch in SEC

Through 10 games, **Malik Nabers** and **Brian Thomas** have established themselves as the top wide receiver combination in the SEC. The duo has combined to catch 123 passes for 2,202 yards and 23 TDs. There's no other pass-catching combination in the league with better numbers. **Nabers** is No. 1 in FBS in receiving yards (1,284) and receiving yards per game (128.4). **Nabers** leads the SEC in receptions with 72 and his 10 TDs stand as the second most in the league, trailing teammate the nation's leader **Brian Thomas** who has 13.

Category Malik Nabers	Stat	National Rank	SEC Rank
Receiving TDs	10	No. 7	No. 2
Receiving Yards Receiving Yards Per Game	1,284 128.4	No. 1 No. 1	No. 1 No. 1
Receptions	72	No. 7	No. 1
Receptions Per Game	7.2	No. 6	No. 1
Brian Thomas			
Receiving TDs	13	No. 1	No. 1
Receiving Yards	918	No. 12	No. 4
Receiving Yards Per Game	91.8	No. 13	No. 4
Receptions Per Game	5.1	No. 50	No. 7

Daniels Has 4 SEC Offensive Player of the Week Honors In 2023

QB Jayden Daniels has been tabbed as the SEC Offensive Player of the Week 4 times in 2023, most recently for his record-breaking performance in the win over Florida in week 10. Here's a look at LSU's SEC Player of the Week honors in 2023:

LSU's 2023 SEC Player of the Week Honors

Game	Player	Award
Mississippi State	QB Jayden Daniels	Co-Offensive Player of the Week
	WR Malik Nabers	Co-Offensive Player of the Week
Arkansas	QB Jayden Daniels	Co-Offensive Player of the Week
Missouri	QB Jayden Daniels	Co-Offensive Player of the Week
	OT Emery Jones	Offensive Lineman of the Week
Army	RB Trey Holly	Freshman of the Week
Florida	QB Jayden Daniels	Offensive Player of the Week
	C Charles Turner	Offensive Lineman of the Week

LSU Has 2 100-Yard Rushers and a 100-Yard Receiver vs. Missouri - Only 8th Time in School History

For only the 8th time in school history, LSU's offense featured a pair of 100-yard rushers along with a 100yard receiver in the win over Missouri. **RB Logan Diggs** (134 yards) and **QB Jayden Daniels** (130 yards) both topped the 100-yard mark for rushing yards, while **WR Malik Nabers** had 146 receiving yards on 6 receptions. It's the first time since the Ole Miss game in 2017 that LSU featured 2 100-yard rushers and a 100yard receiver in the same game – Derrius Guice, 276 rushing, Darrel Williams, 103 rushing, Darrel Williams 105 receiving. Here's a look at the 8 times LSU's offense has featured 2 100-yard rushers and a 100-yard receiver in the same game.

Year	Game	100-Yard Rushers	100-Yard Receiver
1971	Wisconsin	Paul Lyons (139), Art Cantrelle (101)	Andy Hamilton (129)
1982	Florida State	Dalton Hilliard (183), Garry James (116)	Eric Martin (121)
1986	Georgia	Harvey Williams (133), Sammy Martin (109)	Wendell Davis (108)
2010	Texas A&M	Stevan Ridley (105), Spencer Ware (102)	Terrence Tolliver (113)
2013	Furman	Jeremy Hill (143), Terrence Magee (108)	Odell Beckham Jr. (204)
2015	South Carolina	Derrius Guice (161), Leonard Fournette (158)	Travin Dural (109)
2017	Ole Miss	Derrius Guice (276), Darrel Williams (103)	Darrel Williams (105)
2023	Missouri	Logan Diggs (134), Jayden Daniels (130)	Malik Nabers (146)

Nabers Becomes Fifth-Fastest LSU WR to Reach 2,000 Career Receiving Yards

When LSU **WR Malik Nabers** recorded a catch-and-run of 39 yards on his third reception of the contest against Ole Miss, he became the fifth-fastest WR in program history to surpass 2,000 career receiving yards. By reaching the 2,000-yard mark in his 30th game, he sits behind only Ja'Marr Chase (24 games), Wendell Davis (26 games), Josh Reed (26 games), and Justin Jefferson (29 games) as the fastest to 2,000 yards in school history.

LSU's Won 5 Games Under BK After Trailing By Double-Digits In First Half

For the fifth time under **Brian Kelly**, LSU rallied from a double-digit first half deficit to win a game as the Tigers erased a Missouri 15-point second quarter lead to beat Mizzou, 49-39, in Week 6. LSU trailed Missouri, 22-7, at the 10:47 mark in the second quarter. From there, it was all LSU as the Tigers outscored Missouri, 42-17, the rest of the way to win. A **Harold Perkins** interception at the 5:08 mark in the second quarter ignited LSU's rally as the Tigers got to within 25-22 at halftime and then took their first lead of the game on a 42-yard TD pass from **Jayden Daniels** to **Brian Thomas** at the 6-minute mark in the third quarter. LSU nearly made it a sixth victory despite trailing by double-digits in the first half vs. Ole Miss but the Tigers came up short in that contest, 55-49. LSU trailed Ole Miss 21-7 and 28-14 in the first half only to take the lead at 35-31 early in the third quarter. Ole Miss scored with 39 seconds left to win. The following is a look at games LSU has won under BK despite trailing by double-digits in the first half:

Game	1st Half Deficit	Turning Point	Final
Miss. State	e 13-0 2Q	LSU scores just before half; opens 3Q with FG	LSU, 31-16
At Auburr	n 17-0 2Q	Jay Ward returns fumble 23-yards for TD in 2Q	LSU, 21-17
Ole Miss	17-3 2Q	Joe Foucha interception in endzone on 2nd down in 3Q	LSU, 45-20
Arkansas	13-3 2Q	B.Thomas 49-yds TD reception just before half	LSU, 34-31
At Missou	ri 22-7 2Q	H. Perkins interception at 5:08 mark in 2Q	LSU, 49-39

Defensive First-Timers

Unlike the LSU offense where the Tigers returned 17 players who had at least 1 career start for the Tigers at their position, that's not the case on the other side of the ball where the defense features just 8 players who entered the season with at least 1 start at LSU. Against Alabama, the Tiger defense started a true freshman at cornerback (**Javien Toviano**), a transfer at linebacker (**Omar Speights** – Oregon State), a pair of transfers at the JACK position (**Ovie Oghoufo** from Texas or **Bradyn Swinson** from Oregon), a transfer at defensive tackle (**Jordan Jefferson** – West Virginia) and McNeese/Marshall transfer **Andre Sam** at safety.

Daniels Becomes First LSU QB To Account for 4-Plus TDs in 5 Straight Games During Same Season

With his performance against Missouri, **QB Jayden Daniels** became the first LSU QB to account for 4-plus TD's in 5 straight games in the same season. Prior to accomplishing this feat, **Daniels** was the first LSU QB to account for 4-plus TDs in four-straight games. Only 1 other player in LSU history has accounted for 4 TDs in 4 straight games – Joe Burrow, who did it in the final 2 games of 2018 and the first 2 games of the 2019 season. Daniels has now accounted for 62 TDs (44 passing, 17 rushing, 1 receiving) in his 23-game career with the Tigers. The 62 TDs rank No. 4 in school history for a career. Burrow holds the mark with 88. Here's a look at **Daniels**' 5-TD game streak (Note: The streak ended vs. Auburn):

Opponent	Daniels' TDs
Grambling	5 passing TDs
Mississippi State	2 rushing TDs, 2 passing TDs
Arkansas	4 passing TDs
Ole Miss	4 passing TDs, 1 rushing TD
Missouri	3 passing TDs, 1 rushing TD

Daniels Moves Up Career TD Responsible For List at LSU

By accounting for 5 TDs against Florida (3 passing, 2 rushing), **QB Jayden Daniels** ran his career total to 67, which ranks No. 3 in school history. During his 24-game LSU career, **Daniels** has passed for 47 TDs and rushed for another 19 (**Daniels** also accounted for a receiving TD vs. Purdue in 2022). Joe Burrow holds the LSU mark with 88 TDs responsible for during his 29-game career with the Tigers. **Daniels** sits behind Tommy Hodson at No. 2 with 71.

LSU Has Started Same Combo On O-Line In 9 of 10 Games

LSU's starting 5 on the offensive line was back at full strength against Alabama with the return of **RT Emery Jones Jr.** to the lineup. **Jones** missed the Army game with an injury, snapping a 7-game streak with the same starting offensive line combination. LSU has used the same combination on the offensive line for 9 of its 10 games this year. This year's LSU offensive line has combined for 111 starts and all 5 starters have at least 20 career starts to their credit with **C Charles Turner** leading the way with 24. He's followed by **LT Will Campbell** (23), **RG Miles Frazier** (23), **RT Emery Jones Jr.** (21) and **LG Garrett Dellinger** (20).

Daniels Holds LSU Career Mark for Rushing Yards By A QB

Jayden Daniels set the LSU career rushing mark by a quarterback when bettered Jordan Jefferson's previous record of 1,018 against Mississippi State in week 3. Daniels needed only 16 games to break the mark. He goes into the Georgia State game with 1,803 yards rushing in 24 games at LSU.

Nabers and Thomas Add Second Game With 130+ Receiving Yards

When **Malik Nabers** and **Brian Thomas** each went over 130 receiving yards against Florida and the second time this season, they became the only duo in LSU history to accomplish the feat twice. The only other time in school history LSU has had a pair of receivers with 130 yards or more in the same game came against Texas in 2019 when Justin Jefferson (163) and Ja'Marr Chase (147) did it in the win over the Longhorns. LSU actually had a third receiver with 100 yards in the Texas game as Terrace Marshall hauled in 6 passes for 123 yards.

Game Ball

Following each win dating back to the beginning of head coach **Brian Kelly's** tenure in 2022, he and the staff present the "game ball" to a player who had the biggest impact on the win. **RB Noah Cain** received the first game ball of the season in the locker room following LSU's win over Grambling State in week 2. **WR Brian Thomas Jr.** earned the game ball for his performance against Arkansas, catching 5 passes for 133 yards and 2 TDs. **Jayden Daniels** was awarded the game ball for his gutsy performance vs. Missouri where he accounted for 4 TDs and 389 yards of total offense (130 rushing, 259 passing) in the victory. **Harold Perkins Jr.** earned the game ball from BK after his performance against Auburn that included a sack, 2 TFL, a pass breakup and a QB hurry. LSU's defense earned the game ball, which was presented to **DC Matt House** after holding Army to 193 total yards - the fewest LSU has allowed in 2023. **CC Mike Denbrock** presented another game ball of the season after delivering one of the best performances in history that included the most yards of total offense in SEC history, plus accounting for 350-plus passing yards and 200-plus rushing yards for the first time in FBS history. **Greg Brooks** earned the game ball following LSU's win over Mississippi State when the team dedicated its performance to its team captain. The following is a look at LSU's game ball recipients this year:

LSU's Game Ball	
Game	Recipient
Grambling State	RB Noah Cain
Miss. State	S Greg Brooks Jr.
Arkansas	WR Brian Thomas Jr.
Missouri	QB Jayden Daniels
Auburn	LB Harold Perkins Jr.
Army	Defense (Presented to Matt House by BK)
	Brian Kelly (Presented to BK by OC Mike Denbrock)
Florida	QB Jayden Daniels

Daniels Ties Burrow at LSU in Career 400-Yard Total Offense Games

QB Jayden Daniels had 400 yards of total offense for the sixth time of his LSU career vs. Florida with 606 yards against the Gators. It's the fifth time this year Daniels has gone over the 400-yard mark for total offense – he opened the season with 411 yards (367 passing, 64 rushing) against Florida State. Daniels tied Heisman Trophy winner Joe Burrow with six 400-yard game at LSU. Burrow did it 6 times during his career at LSU from 2018-19. Here's a look at Daniels' 400-yards of total offense games:

Game (Season)	Stats
UAB (2022)	408 total yards (297 passing, 111 rushing)
Florida State (2023)	411 total yards (347 passing, 64 rushing)
Miss. State (2023)	425 total yards (361 passing, 64 rushing)
Ole Miss (2023)	513 total yards (414 passing, 99 rushing)
Auburn (2023)	418 total yards (325 passing, 93 rushing)
Florida (2023)	606 total yards (372 passing, 234 rushing)

Daniels Keeps Adding to His List of LSU Records

Jayden Daniels, one of the most dynamic quarterbacks in college football, is back for his second season as the starter for the Tigers after leading LSU to a 10-4 mark and the SEC Western Division title in 2022. A first-team preseason All-SEC by both the media and the SEC Coaches, **Daniels** opened 2023 with 411 yards of total offense (347 passing, 64 rushing) against Florida State. A year ago, **Daniels** set LSU records for rushing yards (875) and rushing TDs (11) by a quarterback. He also became the first player in LSU history to run for 3 TDs and pass for 3 TDs in game decided in regulation (at Florida in 2022). **Daniels** was one of only 2 quarterbacks (other was John Rhys Plumlee of UCF) in FBS to rush for 800 yards (885) and throw for at least 2,500 yards (2,913). Here's a look at some of **Daniels**' notable accomplishments in his 24 games with the Tigers:

2023

- 513 total yards vs. Ole Miss (414 pass, 99 rush) fifth-highest total in LSU history
- · Most total yards of offense in a season-opener in LSU history (411 vs. Florida State)
- Most passing yards in a season-opener in school history (347 vs. Florida State)
- \cdot 5 TD passes vs. Grambling, a career-best and ties for third-highest total in LSU history
- Had his then-LSU best 425 total yards (361 passing, 64 rushing) vs. Mississippi State
- Rushed (2) and passed (2) for 4 TDs vs. Mississippi State marking 7th time at LSU he's rushed/passed for TDs in same game (LSU is 7-0 in those games)
- Accounted for 5 TD's against Ole Miss, becoming the first LSU QB to account for 4-plus TD's in four-straight games during the same season
- Added to his streak of games with 4-plus TDs accounted for by passing for 3 and rushing for 1 against Missouri
- · Led LSU offense to 563 total yards vs. Auburn, the sixth consecutive 500-yard game for the Tigers the longest such streak in school history
- \cdot Set LSU mark for rushing yards by a QB with a career-high 163 vs. Alabama
- Reset LSU mark for yards by a QB with a career-high 234 vs. Florida
- Set the SEC record and now holds LSU mark in total offense in a single game with 606 total yards (234 rushing, 372 passing)
- Became the first player in FBS history to throw for 12,000 yards and rush for 3,000 yards in a career vs. Florida
- \cdot Led LSU to 700-plus yards of offense for the third time in school history

2022

- · Single-season record holder for rushing yards by a quarterback (885)
- · Single-season record holder for rushing TDs by a quarterback (11)
- First player to rush for 3 TDs and pass for 3 TDs in a game decided in regulation (at Florida)
- · First player to rush for 100 yards and pass for 200 yards in a game decided in regulation (vs. Florida State)
- Became only player in school history to rush for 100 yards and pass for 200 yards in a game in same season when he did it a second time vs. Ole Miss (121 rush, 247 pass)
- Did it a third time vs. UAB with 111 rushing yards and 297 passing yards
- · First quarterback to lead LSU to wins at Auburn and at Florida in same season
- · First quarterback to rush for a TD and pass for a TD in same game six times
- 32 completions vs. Tennessee ties for No. 3 in single-game LSU history
- 28 TDs accounted for ties for No. 4 in single-season LSU history
- + 3,798 yards of total offense (885 rushing, 2,913 passing) ranks No. 2 in single-season LSU history
- Led all QBs nationally in rushing yards with 885 yards
- One of only 2 QBs nationally with 800-plus rushing yards and 2,500-plus passing yards

Mason Taylor Moves Up Tight End Receiving List

With 1 reception against Florida, sophomore **TE Mason Taylor** ran his career numbers to 62 receptions for 640 yards. **Taylor's** 62 receptions rank No. 5 on LSU's all-time list for a player at his position. Richard Dickson holds the LSU record for receptions by a tight end with 90.

Nabers Ties LSU Mark For Receptions in a Half; Fourth-Most Receiving Yards in a Half

WR Malik Nabers tied the LSU mark for receptions in a half when he caught 10 passes for 188 yards in the win over Mississippi State. The 10 receptions tied Josh Reed's previous mark set against Alabama in 2001. In that game, Reed set the SEC record with 19 receptions for 293 yards in the 35-21 LSU victory. Nabers' 188 receiving yards stand as the fourth-highest total for a half in LSU history trailing only Kayshon Boutte (199 vs. Ole Miss, 2020), Ja'Marr Chase (199 at Vanderbilt, 2019), and Terrace Marshall (195 at Missouri, 2020).

LSU Has Punted Only 18 Times In 2023 – Fewest In Nation

The one person who suffers from an efficient offense is that of the punter as senior **Jay Bramblett** has punted only 18 times this year. The 18 punts are the fewest among all FBS teams in 2023. **Bramblett** has made the most of his punts, averaging 41.3 yards on 18 punts. He's had 6 of his punts downed inside the 20-yard line, including one at the goal line vs. Florida State and one at the Missouri 5-yard line on their second-to-last drive of the game.

Diggs Joins Cecil "The Diesel" In Rare LSU Company

When transfer **RB Logan Diggs** rushed for 115 yards in his LSU debut vs. Grambling, he became the first Tiger running back to go over 100 yards in his debut as a Tiger since Cecil "The Diesel" Collins did it in 1997. Collins rushed for 172 yards on 22 carries in a 24-9 win over Mississippi State in week 2 of the 1997 season. Collins didn't play in the season-opener that year against Texas-El Paso. **Diggs** leads the Tigers n rushing with 354 yards and 3 TDs on 57 carries. He's averaging 88.5 yards per game, which ranks No. 3 in the SEC.

LSU's Running Back Room Features 3 Who Have Rushed for 100 Yards In A Game

With the return of John Emery to the field in week 3 vs. Mississippi State, LSU's running back room features 3 players who have a 100-yard rushing game to their credit. Emery and Josh Williams both have 100-yard games to their credit. Here's a look at the 100-yard rushers on the LSU roster, which includes QB Jayden Daniels:

Player	100-Yd Games	Breakdown
Jayden Daniels	6	114 vs. Fla. State, 2022 (L); 121 vs. Ole Miss, 2022 (W); 111 vs. UAB, 2022 (W); 130 vs. Missouri, 2023 (W), 163 vs.
		Alabama (L); 234 vs. Florida (W)
Josh Williams	2	106 at Florida, 2022 (W); 118 at Arkansas, 2022 (W)
Logan Diggs	3	115 vs. Grambling, 2023 (W), 101 vs. Ole Miss, 2023 (L); 134 vs. Missouri, 2023 (W)
John Emery	1	103 at Vanderbilt, 2020 (W)

LSU Scores TDs On Modern Day School-Record 10 Straight Possessions Against Grambling

LSU opened the Grambling game by scoring touchdowns on its first 10 possessions, a first in modern day school history. **QB Jayden Daniels** directed LSU on 6 TD drives in the first half before giving way to **Garrett Nussmeier**, who then directed the Tigers on 3 more scores. True freshman **Rickie Collins** guided LSU on the 10th and final scoring drive before the Tigers eventually turned the ball over on downs on their next possession.

14 Tigers Have Earned Their First Start in an LSU Uniform

14 players have started for the first time in an LSU uniform this season, a list that added **CB Javien Toviano**, who got his first career start against Alabama last week. Here's a game-by-game breakdown of first-time starters in an LSU uniform this year:

Game First-Time Starters

CB Zy Alexander, LB Omar Speights, JACK Ovi Oghoufo, WR Aaron Anderson, S Andre Sam Florida State Grambling RB Logan Diggs, CB Denver Harris Miss. State TE Mac Markway, LB Whit Weeks, JACK Bradyn Swinson Arkansas None CB Ashton Stamps Ole Miss Missouri None OT Lance Heard, DT Jordan Jefferson Army Alabama CB Javien Toviano Florida None

22 True Freshmen Have Seen Action in 2023

LSU has played 22 true freshmen through the first 10 games of the season. Of the 22, 4 have started have started for the Tigers – LB Whit Weeks and TE Mac Markway vs. Mississippi State; CB Ashton Stamps vs. Ole Miss; and OT Lance Heard vs. Army. The list includes 20 scholarship players and 2 walk-ons (Jake Ibieta and Ryan Robinson). Here's the list of true freshmen who have seen action this year:

Player	Position	Games Played
Shelton Sampson	WR	2
Rickie Collins	QB	1
Jaxon Howard	JACK	2
Kyle Parker	WR	2
Da'Shawn Womack	DE	9
Ryan Yaites	S	10
Javien Toviano	S	10
Ashton Stamps	CB	8
Kaleb Jackson	RB	10
Jeremiah Hughes	CB	10
Whit Weeks	LB	9
Lance Heard	ОТ	9
DJ Chester	С	9
Jackson McGohan	TE	6
Mac Markway	TE	9
Ka'Morreun Pimpton	TE	7
Jake Ibieta	LB	1
Ryan Robinson Jr.	CB	3
Christian Brathwaite	LB	3
Jalen Brown	WR	2
Kylin Jackson	S	4
Dylan Carpenter	JACK	2

LSU Goes Over 300-Yards Both Passing and Rushing vs. Florida

LSU accomplished another rare feat against Florida as the Tigers went over the 300-yard mark in both rushing and passing yards in the win over the Gators. LSU finished the game with 329 yards on the ground and 372 yards through the air. It's the first time since this season's matchup vs. Grambling State, and only the fifth time in school history that the Tigers managed to top the 300-yard mark in both categories. Here's a look at LSU's 300-yard rushing and passing games in school history:

Date	Opponent	Rush Yards	Pass Yards
Nov. 18, 1967	def. Mississippi State, 55-0	327	303
Sept. 30, 1989	def. Ohio, 57-6	313	306
Oct. 26, 2013	def. Furman, 48-16	332	340
Sept. 9, 2023	def. Grambling, 72-10	302	320
Nov. 11, 2023	def. Florida, 52-35	329	372

Daniels Has Fifth Game Accounting For 5 TDs

Jayden Daniels accounted for 5 TDs in a game for the fifth time of his career in week 10 vs. Florida. Daniels passed for 3 TDs and rushed for 2 TDs against the Gators. It marked the fifth time in his 24-game LSU career Daniels has been responsible for 5 touchdowns in a game. Joe Burrow did it 7 times during his career, the most in school history. Last year, Daniels became the first player in LSU history to rush for 3 TDs and pass for 3 TDs in a game decided in a regulation when he did it in the win over Florida. The following week against Ole Miss, Daniels rushed for 3 TDs and passed for 2 more in the LSU victory. Here's a look at Daniels' 5 TD games at LSU:

Year	Game	Stats
2022	at Florida	3 rush TDs, 3 pass TDs
2022	Ole Miss	2 rush TDs, 3 pass TDs
2023	Grambling	5 pass TDs
2023	at Ole Miss	4 pass TDs, 1 rush TD
2023	Florida	3 pass TDs, 2 rush TDs

BK and Dietzel Only Coaches In LSU History To Lead Tigers to 10 Wins After Dropping Opener

Last year, **Brian Kelly** joined Paul Dietzel as the only coaches in LSU history to lead their teams to a 10-win season after dropping the season-opener. In 2022, **Kelly** and the Tigers fell to Florida State, 24-23, in New Orleans and then went on to win 10 games, including victories over Ole Miss and Alabama, along with a berth in the SEC Championship Game. In 1961, fifth-ranked LSU fell to unranked Rice, 16-3, in Houston and then reeled off 10 straight victories to go 10-1 overall and win the SEC title. LSU won its 10th game that year in the Orange Bowl, beating No. 7 Colorado, 25-7.

Brian Kelly's Won At Least 10 Games For Six Straight Seasons; Nation's Third-Longest Active Streak

LSU coach **Brian Kelly** brings a 6-year streak of winning at least 10 games into the 2023 season. In his first year at LSU, **Kelly** guided the Tigers to a 10-4 mark and the SEC Western Division title. **Kelly's** streak of at least 10 wins goes back to 2017 at Notre Dame when the Irish were 10-3 overall. He followed that with a 12-1 mark in 2018, 11-2 in 2019, 10-2 in 2020, and 11-1 in 2021. His six consecutive seasons of at least 10 wins trails only Nick Saban (15) and Dabo Swinney (12).

Daniels 1 of 4 LSU Quarterbacks With 5 Passing TDs in a Game

With 5 TD passes against Grambling, **QB Jayden Daniels** joined Joe Burrow, Max Johnson and Zach Mettenberger as the only players in school history to reach that total in a single-game. Burrow holds the school-record with 7 against Oklahoma in the CFP Semifinal and he has the most games with at least 5 TD passes at 6. Johnson did it against Central Michigan in 2021, while Mettenberger was the first Tiger to reach the mark against UAB in 2013. Here's a look at the LSU players with at least 5 TD passes in a game:

Player	Year	Opponent
--------	------	----------

Joe Burrow	2019	7 vs. Oklahoma, 6 at Vandy, 5 vs. Clemson, at Ole Miss, vs. Utah State, vs.Ga. Southern
Jayden Daniels	2023	5 vs. Grambling
Max Johnson	2021	5 vs. Central Michigan
Zach Mettenberger	2013	5 vs. UAB

Everybody Eats

In LSU's 72-point performance against Grambling, the Tigers had 9 players record either receiving, rushing or passing touchdowns. **Jayden Daniels** led the way with 5 passing touchdowns, becoming the fourth Tiger to do so in a game. Furthermore, all 5 of his touchdowns came through the air as he joined Joe Burrow (7 vs. Oklahoma in the first half of the 2019 Chick-Fil-A Peach Bowl) as the only other LSU QB with at least 5 in one half. **Logan Diggs** (1), **Kaleb Jackson** (2), **Noah Cain** (1) and **Garrett Nussmeier** all had rushing touchdowns. **Brian Thomas Jr.** (2), **Malik Nabers** (1), **Kyren Lacy** (1) and **Mason Taylor** (1) recorded receiving touchdowns and first time since 1977 where the Tigers had at least five rushing touchdowns and rive passing touchdowns and five passing touchdowns in the same contest. The following is a list of games in which LSU has scored 5 TDs rushing and passing in the same contest:

Date	Opponent	Breakdown
Nov. 21, 1936	def. Louisiana-Lafayette, 93-0	9 rush, 5 pass
Sept. 24, 1977	def. Rice, 77-0	5 rush, 5 pass
Sept. 9, 2023	def. Grambling, 72-10	5 rush, 5 pass

Brooks, Campbell, Daniels and Wingo Named LSU Captains for 2023

LSU coach **Brian Kelly** announced Tuesday of Florida State game week that **Jayden Daniels**, **Will Campbell**, **Mekhi Wingo** and **Greg Brooks** will serve as team captains for the Tigers in 2023. The four captains were voted to their leadership role by their teammates. All four players are entering their second season with the Tigers and they were all starters on last year's team that won 10 games and claimed the SEC Western Division crown.

Josh Williams Nominated for NFF Scholar-Athlete Award

Senior running back **Josh Williams** has been nominated for the prestigious Campbell Trophy, the National Football Foundation Scholar-Athlete Award. **Williams** graduated with a 3.4 grade point average in marketing and is currently pursuing a Master's in business administration. He's a 3-time member of the SEC Academic Honor Roll. A former walk-on, **Williams** led all LSU running backs in rushing yards with 532 to go along with 6 TDs in 2022.

Three Players from 2019 National Championship Still on Roster

This year's LSU roster features 3 players who were part of the 2019 national championship team: **RB John Emery, C Charles Turner** and **RB Josh Williams**. All three were true freshmen on the 2019 team.

LSU Roster Features 9 College Graduates

LSU's roster features 9 players who have already earned their college degree. The following is a look at LSU's college graduates: P Jay Bramblett (Notre Dame, 2022) RB Noah Cain (Penn State, 2022) QB Jayden Daniels (Arizona State, 2021) OL Mason Lunsford (Maryland, 2023) JACK Ovie Oghoufo (Texas, 2023) DB Andre Sam (McNeese, 2021) LB Omar Speights (Oregon State, 2022) C Charles Turner (LSU, 2023) RB Josh Williams (LSU, 2022)

Wingo To Wear No. 18 In 2023

Junior **DT Mekhi Wingo** will wear No. 18 for the Tigers this year. He was presented the jersey by head coach **Brian Kelly** following practice on the Saturday prior to the season opener in Tiger Stadium. "The number 18 has great historical significance with our program," **Kelly** said. "It's a number that has national championship significance with Matt Mauck wearing it in 2003 and leading LSU to its first national title since 1958. He passed it on to Jacob Hester who won a national championship in 2007. "It's worn by a player who represents the traits and spirit associated with a successful program and that's Mekhi." **Wingo** quickly established himself as a leader for the Tigers on and off the field after transferring to LSU prior to the 2022 season. Last year, he earned third-team AP All-America honors as well as being a member of the SEC Football Leadership Council and a nominee for the AFCA Good Works Team. He also was one of three players to represent LSU at SEC Football Media Days in July. In May, **Wingo** was one of 11 LSU players who traveled to Africa as part of the program's first Study Abroad initiative. "This means a lot to me and I want to thank BJ (Ojulari) for showing me how to properly wear this number," **Wingo** told the team after practice. "I'm going to play my heart out and represent this number and all those who have worn it before me the right way."

Here is a look at the players to wear No. 18:			
Years	Player	Position	
2003	Matt Mauck	QB	
2004-07	Jacob Hester	RB	
2008-09	Richard Dickson	TE	
2010	Richard Murphy	RB	
2011	Brandon Taylor	S	
2012	Bennie Logan	DT	
2013	Lamin Barrow	LB	
2014	Terrence Magee	RB	
2015-16	Tre'Davious White	CB	
2017	Christian LaCouture	DL	
2017	John David Moore	FB/TE	
2018	Foster Moreau	TE	
2019	Lloyd Cushenberry III	С	
2019	K'Lavon Chaisson	LB	
2020	Chris Curry	RB	
2020-21	Damone Clark	LB	
2021	Avery Atkins	PK	
2022	BJ Ojulari	LB	
2023	Mekhi Wingo	DT	

Campbell Awarded No. 7 Jersey; Will Wear Patch On His No. 66 Uniform

Sophomore left tackle **Will Campbell** was awarded the No. 7 jersey for the 2023. **Kelly** presented **Campbell** with his jersey following practice on the Saturday prior to the season-opener in Tiger Stadium. As an offensive lineman, the rules of college football prevent **Campbell** from actually wearing the No. 7 jersey so instead his No. 66 jersey will be accompanied by a No. 7 patch. **Campbell**, a native of Monroe, was a day 1 starter on the offensive line for the Tigers in 2022, becoming the first true freshman in school history to be the everyday starter left tackle. He capped his rookie season earning second-team All-SEC honors as well as being a Freshman All-America. "The (number) 7 has an interesting history that starts with Patrick Peterson," **Kelly** said when presenting Campbell his jersey. "He was an outstanding player. Prolific playmakers have worn (number) 7. I wanted to take a spin and make it about Louisiana. That's my spin. This year we wanted to highlight the group that doesn't get much notoriety. We went with Louisiana bred Will Campbell. I like the significance of the left tackle because he is a playmaker who must protect the quarterback every play." Outside of Billy Cannon's retired No. 20 jersey, the Nos. 18 and 7 are two of the most iconic LSU football numbers and have been worn by some of the all-time greats in school history.

LSU No. 7 (since tradition started in 2008)			
Years	Player	Position	
2008-10	Patrick Peterson	CB/Return Specialist	
2011	Tyrann Mathieu	CB/Return Specialist	
2014-16	Leonard Fournette	RB	
2017	DJ Chark	WR	
2019	Grant Delpit	S	
2020	Ja'Marr Chase	WR	
2021	Derek Stingley Jr.	CB	
2022	Kayshon Boutte	WR	
2023	Will Campbell	LT	

Wingo Named to Allstate Good Works Team

DT Mekhi Wingo is one of 11 players from the Football Bowl Division (FBS) to be selected for the 2023 Allstate AFCA Good Works Team. The Allstate AFCA Good Works Team was established in 1992 as a way to recognize college football players for their work in communities. This year's Allstate AFCA Good Works Team was selected from 136 student-athletes who were nominated from across the country. **Wingo**, a junior from St. Louis, has been a leader for the Tigers since arriving on campus last year after transferring from Missouri. A member of the SEC Football Leadership Council, **Wingo** is one of four permanent team captains for the Tigers this year. He was also selected to wear No. 18 for the Tigers, a number given to a player who best represents the traits associated with LSU football and its mission to graduate champions.

Wingo's list of community involvement during his time at LSU include:

• Served as a host for the Boys & Girls Club on a recent visit to the LSU Football Operations Center.

Participated in Literacy Fest at McKinley Senior High School where he addressed the students about the importance of academics as well as being a wellrounded person.

• Joined LSU teammates at the Baton Rouge Food Bank in August as they packed nearly 8,000 pounds of water, 32,000 pounds of food – the equivalent of nearly 27,000 meals for the less fortunate in the Baton Rouge area.

Distributed food for victims at the Domestic Violence Shelter.

• At a community service event at the Citrus Bowl, he befriended a young girl and noticed her shoes were too small. He took it upon himself to find out what size shoes she wore and purchased her a new pair.

• As part of LSU's football leadership, he helps coordinate visits with sick children and the team. Recently he was part of a group of players who hosted a 9-yearold boy with lymphoblastic lymphoma. Mekhi and his teammates presented the child with an LSU jersey, took pictures with the family and gave him a tour of the football facility.

• Serves as LSU's representative on the SEC Football Leadership Council. The council travels to the SEC headquarters to meet with the Commissioner and others around the league to discuss their sport and the student-athlete experience.

• He was one of 11 LSU football players to Study Abroad in May. The group traveled to Senegal where they learned about the culture, participated in community service events, and engaged in activities with the youth of Senegal. The 8-day trip is the first of its kind for LSU football players to participate in.

BK Joined Miles and McElwain As First-Year SEC Coaches To Reach League Title Game

LSU coach **Brian Kelly** joined a small group of only two other SEC coaches to take their team to the league's title game in their first season in the conference last year. **Kelly** joined Les Miles (2005) and Jim McElwain (2015 at Florida) as the only three first-year SEC coaches to reach the championship game.

2022 Tigers: From Cellar to Championship Game In Just One Season Under Brian Kelly

In 2022, LSU joined Arkansas in 1995 and Auburn in 2013 as the only teams to reach the SEC title game a year after finishing last in its division. LSU finished last in the SEC Western Division in 2021 with a 3-5 league mark and advanced to the 2022 SEC Championship Game with a 6-2 conference record. Arkansas was the first to do it, going 2-6 in 1994, followed by a division-winning mark of 6-2 in 1995. Auburn was next to accomplish the feat, going 7-1 in 2013 after finishing last in the SEC West in 2012 with an 0-8 mark.

11 Tigers Studied Abroad in Senegal In May

The mission of LSU's football under **Brian Kelly** is to "Graduate Champions". One area **Kelly** has emphasized for the players is to build and identity outside of football. He wants them to be more than just football players and to create a brand and image that compliments what they are doing on the field. As he did for many years at Notre Dame, **Kelly** has implemented a "Study Abroad" program for LSU football players. In its first year, 11 players traveled to Senegal for 10 days in May to have an educational experience outside of the United States. "One of the things that I have tried to do since coming to LSU is to not only set the standards and the process of building a program that graduates champions, but to help our players establish an identity outside of football," **Kelly** said. "To get the opportunity to study abroad is an experience that student-athletes really don't get the chance to do so for our players to be able to participate in this unique educational program is something that I think will have a lifelong impact on them. I want our players to have the opportunity to see things from a different perspective and to really take ownership in their studies and to understand that there's much more out there than just being a football player. The opportunities of being an LSU football player go far beyond the field so I want to use the study abroad program to help them understand that. This is one of those pieces that we can continue to build on as we work with their identity outside of football and they are excited about it."

The 11 players who took part in the trip to Senegal include:

OL Bo Bordelon RB Noah Cain WR Chris Hilton OT Emery Jones, Jr. WR Malik Nabers WR Javen Nicholas LS Slade Roy LB West Weeks DL Fitzgerald West RB Josh Williams DT Mekhi Wingo

RECORD BOOK WATCH

CAREER RUSHING YARDS BY A QUARTERBACK

1.	1,803	3Jayden Daniels	2022-present	
2.	1,018	Jordan Jefferson	2008-11	
З.	938	Lee Hedges	1949-51	
4.	890	Fred Haynes	1966-68	
5.	829	David Woodley	1976-79	
6.	821	Nelson Stokley	1965-67	
7.	778	Herb Tyler	1995-98	
8.	767	Joe Burrow	2018-19	
9.	671	Paul Lyons	1970-72	
10.	617	Marcus Randall	2001-04	

CAREER RUSHING TDS BY A QUARTERBACK

1.	23	Herb Tyler	1995-98
2.	19	Jayden Daniels	2022-present
З.	15	David Woodley	1977-79
4.	13	Alan Risher	1980-82
	13	Nelson Stokley	1965-67
6.	12	Joe Burrow	2018-19
	12	Jordan Jefferson	2008-11
8.	10	Steve Ensminger	1976-79
9.	9	Jeff Wickersham	1982-85
10.	8	Bert Jones	1970-72
	8	Mike Hillman	1967-69

CAREER PASSING YARDS

1.	9,115 Tommy Hodson (674-1,163)	1986-89
2.	8,565 Joe Burrow (621-906)	2018-19
З.	6,921 Jeff Wickersham (587-1,005)	1982-85
4.	6,625 JaMarcus Russell (493-797)	2004-06
5.	6,158 Jamie Howard (459-934)	1992-95
6.	6,077Jayden Daniels (461-661)	2022-present
	6,077 Jayden Daniels (461-661) 5,876 Herb Tyler (434-715)	2022-present 1995-98
7.		
7. 8.	5,876 Herb Tyler (434-715)	1995-98
7. 8. 9.	5,876 Herb Tyler (434-715) 5,783 Zach Mettenberger (407-659)	1995-98 2011-13

CAREER RECEPTIONS

1.	183	Wendell Davis (2,708 yards)	1984-87
2.	182	Michael Clayton (2,582 yards)	2001-03
З.	175	Brandon LaFell (2,517 yards)	2006-09
4.	172	Malik Nabers (2,718 yards)	2021-present
5.	167	Josh Reed (3,001 yards)	1999-2001
6.	165	Justin Jefferson (2,415 yards)	2017-19
7.	160	Early Doucet (1,943 yards)	2004-07
8.	154	Dwayne Bowe (2,403 yards)	2003-06
9.	152	Eric Martin (2,625 yards)	1981-84
10.	149	Jerel Myers (1,843 yards)	1999-2000

1999-2001 2021-present 1984-87 1981-84 2001-03 2006-09 2017-19 2003-06 2011-13 1986-89

2003-06

2006-09 2017-19 2018-20 2018-19 2001-03 2021-present

2004-07 2000-03 1984-87 1969-71 2021-present

C	CAREER RECEIVING YARDS				
1.	3,001	Josh Reed (167 catches)			
2.	2,718	Malik Nabers (172 catches)			
З.	2,708	Wendell Davis (183 catches)			
4.	2,625	Eric Martin (152 catches)			
5.	2,582	Michael Clayton (182 catches)			
6.	2,517	Brandon LaFell (175 catches)			
7.	2,415	Justin Jefferson (165 catches)			
8.	2,403	Dwayne Bowe (154 catches)			
9.	2,340	Odell Beckham Jr. (143 catches)			
10.	2,196	Tony Moss (132 catches)			
-					
C/		R RECEIVING TDs			
1.	26	Dwayne Bowe			
	25	Brandon LaFell			
		Justin Jefferson			
4.		Terrace Marshall Jr.			
	23	Ja'Marr Chase			
	21	Michael Clayton			
	20	Brian Thomas Jr.			
	20	Early Doucet			
9.	19	Devery Henderson			
	19	Wendell Davis			
	18	Andy Hamilton			
-	17	Malik Nabers			

CAREER TOTAL YARDS

1.	0 332	Joe Burrow	2018-19
1.	5,002		2010 10
0	0 0 0 0	(676 rush, 8,565 pass)	1000.00
۷.	8,938	Tommy Hodson	1986-89
		(-177 rush, 9,115 pass)	
з.	7,880	Jayden Daniels	2022-present
		(1,803 rush, 6,077 pass)	
4.	6,705	Jeff Wickersham	1982-85
		(-216 rush, 6,921 pass)	
5	6.704	JaMarcus Russell	2004-06
	-,	(79 rush, 6,625 pass)	
6	6 6 5 4	Herb Tyler	1995-98
0.	0,004	(778 rush, 5,876 pass)	1000 00
7	6 010		1000.05
1.	6,010	Jamie Howard	1992-95
_		(-148 rush, 6,158 pass)	
8	5,751	Jordan Jefferson	2008-11
		(1,018 rush, 4,733 pass)	
9.	5,470	Zach Mettenberger	2011-13
		(-313 rush, 5,783 pass)	
10.	5.127	Alan Risher	1980-82
	-,		
		(542 rush, 4,585 pass)	

CAREER TOUCHDOWN PASSES

1.	76	Joe Burrow	2018-19
2.	69	Tommy Hodson	1986-89
З.	52	JaMarcus Russell	2004-06
4.	47	Jayden Daniels	2022-present
5.	40	Herb Tyler	1995-98
6.	37	Matt Mauck	2001-03
7.	35	Zach Mettenberger	2011-13
8.	34	Jamie Howard	1992-95
	34	Jordan Jefferson	2008-11
10.	32	Jarrett Lee	2008-11

CAREER TD'S RESPONSIBLE FOR

1.	88	Joe Burrow (12 rush, 76 pass)	2018-19
2.	71	Tommy Hodson (2 rush, 69 pass)	1986-89
3.	67	Jayden Daniels (19 rush, 47 pass, 1 rec.)	2022-present
4.	63	Herb Tyler (23 rush, 40 pass)	1995-98
5.	56	JaMarcus Russell (4 rush, 52 pass)	2004-06
6.	53	Kevin Faulk (46 rush, 4 rec, 2 PR, 1 KOR)	1995-98
7.	50	Dalton Hilliard (44 rush, 6 rec)	1982-85
8.	46	Jordan Jefferson (12 rush, 34 pass)	2008-11
9.	44	Alan Risher (13 rush, 31 pass)	1980-82
10.	42	Leonard Fournette (40 rush, 1 rec, 1 KOR)	2014-16

CAREER RECEPTIONS BY A TIGHT END

1.	90	Richard Dickson	2006-09
2.	87	Mitch Andrews	1982-85
З.	75	Malcolm Scott	1979-82
4.	71	David LaFleur	1993-96
5.	62	Mason Taylor	2022-present
6.	59	Robert Royal	1998-01
7.	56	Brad Boyd	1971-74
8.	52	Foster Moreau	2015-18
	52	Chris Hill	1992-95
10.	48	Brian Kinchen	1984-87

PAT'S MADE IN A SINGLE GAME

1.	10	Bobby Moreau vs. Rice	1977		
2.	9	Damian Ramos, Grambling State	2023		
	9	Cade York vs. Oklahoma*	2019		
	9	Cade York at Vanderbilt	2019		
	9	Colby Delahoussaye vs. New Mexico St.	2014		
	9	Wade Richey vs. New Mexico State	1996		
	9	Drew Alleman vs. Idaho	2012		
6.	8	Cade York vs. Arkansas	2019		
	8	Cade York vs. Northwestern State	2019		
	8	Trend Domingue vs. Texas Tech*	2015		
	8	Colby Delahoussaye at Mississippi St.	2013		
	8	Colby Delahoussaye vs. UAB	2013		
	8	Colt David vs. North Texas	2005		

RECORD BOOK WATCH

* .	8 8 8 - Der	Pedro Suarez vs. San Jose State David Browndyke vs. Cal State Fullerton Mark Lumpkin vs. Ole Miss Mike Conway vs. Oregon notes Bowl Game	1991 1987 1970 1977
С	ON	SECUTIVE COMPLETIONS	
1.	17	Joe Burrow (at Ole Miss)	2019
2.	14	JaMarcus Russell (vs. Mississippi State)	2006
	14	Matt Mauck (vs. Louisiana Tech)	2003
	14	Chad Loup (vs. Arkansas)	1993
5.	13	Jayden Daniels (vs. Mississippi State)	2023
	13	Joe Burrow (at Alabama)	2019
7.	12	Jayden Daniels (at Ole Miss)	2023
	12	Joe Burrow (vs. Arkansas)	2019
	12	Joe Burrow (vs. Florida)	2019
	12	Joe Burrow (at Vanderbilt)	2019
	12	Zach Mettenberger (at Mississippi State)	2013
	12	Tommy Hodson (at Tennessee)	1988
	12	Jeff Wickersham (at Tulane)	1985
	12	Alan Risher (vs. Rice)	1981

GAMES IN A SEASON WITH A RUSHING & PASSING TD

1.	6	Jayden Daniels	2022
2.	6	Jayden Daniels	2023
	5	Joe Burrow	2019
	5	Herb Tyler	1998
З.	4	Herb Tyler	1997
	4	Bert Jones	1972

CAREER GAMES WITH A RUSHING & PASSING TD

1.	12	Jayden Daniels	2022-Present
2.	11	Herb Tyler	1995-98
З.	8	Joe Burrow	2018-19
4.	7	Bert Jones	1970-72
5.	5	Alan Risher	1980-82

MOST RECEIVING YARDS IN A SINGLE GAME

1.	*308	Kayshon Boutte vs. Ole Misss (14 catches)	2021	
2.	293	Josh Reed at Alabama (19 catches)	2001	
З.	248	Todd Kinchen vs. Mississippi St. (9 catches)	1991	
4.	239	Malik Nabers at Mississippi St. (13 catces)	2023	
5.	235	Terrace Marshall Jr. at Missouri (11 catches)	2021	
6.	229	Ja'Marr Chase at Vanderbilt (10 catches)	2019	
7.	227	Justin Jefferson vs. Oklahoma (14 catches)	2019	
	227	Ja'Marr Chase at Ole Miss (8 catches)	2019	
8.	221	Ja'Marr Chase vs. Clemson (9 catches)	2019	
10.	209	Eric Martin vs. Alabama (8 catches)	1983	
* -	* - SEC Record			

MOST POINTS SCORED IN A SINGLE GAME (SEC ERA, SINCE 1933)

(36	C ENA	, SINCE 1955)	
1.	93	vs. Louisiana-Lafayette	1936
2.	77	vs. Rice	1977
З.	72	vs. Grambling State	2023
	72	at Texas A&M (70T)	2018
5.	70	vs. Arkansas State	1991
6.	66	at Vanderbilt	2019
	66	vs. Wyoming	1977
8.	65	vs. Northwestern State	2019
9.	63	vs. Purdue	2022
	63	vs. Oklahoma	2019
	63	vs. New Mexico State	2014
	63	vs. Idaho	2012
	63	at Kentucky	1997
	63	vs. New Mexico State	1996
	63	vs. Baylor	

RECEIVING TDs IN A SINGLE GAME

1.	*5	Carlos Carson vs. Rice	1977
2.	4	Justin Jefferson vs. Oklahoma	2019
	4	Ja'Marr Chase at Vanderbilt	2019

	4	Tony Moss vs. Ohio	1989
5.	3	Brian Thomas Jr. at Ole Miss	2023
	3	Jaray Jenkins vs. Florida	2021
	3	Kayshon Boutte vs. UCLA	2021
	3	Kayshon Boutte vs. Ole Miss	2020
	3	Terrace Marshall Jr. at Missouri	2020
	3	Ja'Marr Chase at Ole Miss	2019
	3	Terrace Marshall Jr. vs. Ga. Southern	2019
	3	Travin Dural vs. Sam Houston State	2014
	3	Odell Beckham Jr. vs. UAB	2013
	3	Terrence Toliver vs. Texas A&M	2010
	3	Dwayne Bowe vs. Kentucky	2006
	3	Devery Henderson at Kentucky	2002
	3	Josh Reed vs. Tennessee	2000
	3	Sheddrick Wilson vs. Rice	1995
	3	Wendell Davis at Ole Miss	1987
	3	Wendell Davis vs. South Carolina	1987
	3	Wendell Davis vs. Tulane	1986
	3	Gerald Keigley vs. Auburn	1972
	3	Andy Hamilton vs. Notre Dame	1971
	3	Tommy Morel vs. Mississippi State	1967
	3	Ken Kavanaugh Sr. at Holy Cross	1939
*)ocord	

* - SEC Record

MOST POINTS IN A QUARTER

1.	37	vs. Southern (1st)	2022
	35	vs. Rice (3rd)	1977
	35	at Tulane (4th)	1958
З.	30	vs. Troy (4th)	2008
4.	28	vs. Grambling State (2nd)	2023
	28	vs. Oklahoma (2nd)	2019
	28	at Vanderbilt (1st)	2019
	28	vs. Southern Miss (3rd)	2016
	28	vs. Florida (2nd)	2015
	28	vs. New Mexico State (2nd)	2014
	28	at Mississippi State (4th)	2013
	28	vs. Georgia Tech* (2nd)	2008
	28	at Arizona State (4th)	2005
	28	vs. Louisiana Tech (1st)	2003
	28	vs. New Mexico State (2nd)	1996
	28	vs. Ole Miss (4th)	1970
	28	vs. Tulane (1st)	1965
	28	vs. Louisiana-Lafayette (3rd)	1936

RECEPTIONS IN A HALF

1.	10	Malik Nabers (at Mississippi St.)	2023
	10	(1st, 188 yards) Josh Reed (at Alabama)	2003
З.	9	(1st, 137 yards) Justin Jefferson (vs. Oklahoma) (1st, 186 yarda)	2019
	9	(1st, 186 yards) Brandon LaFell (vs. Troy) (2nd, 110 yards)	2008
	9	Michael Clayton (at Alabama)	2003
	9	(1st, 103 yards) Michael Clayton (vs. W. Illinois) (1st, 134 yards)	2003
	9	Josh Reed (at Alabama)	2001
	9	(2nd, 156 yards) Wendell Davis (vs. Ole Miss)	1986
		(2nd, 147 yards)	

RECEIVING YARDS IN A HALF

п			
1.	199	Kayshon Boutte (vs. Ole Miss)	2020
		(2nd, 8 rec.)	
	199	Ja'Marr Chase (at Vanderbilt)	2019
		(1st, 7 rec.)	
З.	195	Terrace Marshall Jr. (at Missouri)	2020
		(2nd, 8 rec.)	
4.	188	Malik Nabers (at Mississippi St.)	2023
		(1st, 10 rec.)	
5	186	Justin Jefferson (vs. Oklahoma)	2019
	100	JUSTITI JETTELSOT (VS. OKIATOTTA)	2019
0.	100	· · · · · ·	2019
6		(1st, 9 rec.)	
6.	165	· · · · · ·	1991

RECORD BOOK WATCH

7.	162	Ja'Marr Chase (vs. Clemson)	2019
0	100	(1st, 6 rec.)	0001
8.	160	Josh Reed (vs. Auburn) (1st. 8 rec.)	2001
9	156	Josh Reed (at Alabama)	2001
0.	.00	(2nd, 9 rec.)	2001
10.	152	Ja'Marr Chase (vs. Ole Miss)	2019
		(1st, 6 rec.)	
	152	Eric Martin (at Alabama)	1983
		(1st, 5 rec.)	

PASSING TD'S IN A HALF

- Joe Burrow (1st; vs. Oklahoma) 2019 1 7
- Joe Burrow (1st; vs. Georgia Southern) 2019 2.5
 - Jayden Daniels (1st; vs. Grambling St.) 2023 5
- Max Johnson (1st; vs. Central Michigan) 2021 4. 4 4 2019
 - Joe Burrow (1st; at Vanderbilt) 2003 4
 - Matt Mauck (1st; vs. Louisiana Tech) 4 1997
 - Herb Tyler (1st; vs. Akron) Steve Ensminger (1st; vs. Rice) 1977 4

Note: 2nd-half record is 3, 8x (since 1943); Last: Max Johnson at Mississippi St., 2021

TOUCHDOWNS IN A HALF

- 7 vs. Oklahoma (1st; 2019) 1
- 2. 5 vs. Grambling St. (1st; 2023)
- 5 vs. Georgia Southern (1st; 2019) 4.
- 4 vs. Central Michigan (1st; 2021) 4 at Vanderbilt (1st; 2019)
 - 4 vs. Louisiana Tech (1st; 2003)
 - 4 vs. Akron (1st; 1997)
 - 4 vs. Ohio (1st; 1989)
 - 4 vs. Rice (1st; 1977)
 - 4 vs. Fordham (2nd; 1946)

TDs RESPONSIBLE FOR IN A SEASON

1.	^65	Joe Burrow (5 rush, 60 pass)	2019			
2.	38	Jayden Daniels (8 rush, 30 pass)	2023			
З.	29	Jayden Daniels (11 rush, 17 pass, 1 rec.)	2022			
4.	29	JaMarcus Russell (1 rush, 28 pass)	2006			
	29	Matt Mauck (1 rush, 28 pass)	2003			
6.	28	Max Johnson (1 rush, 27 pass)	2021			
7.	25	Matt Flynn (4 rush, 21 pass)	2007			
	25	Herb Tyler (7 rush, 18 pass)	1998			
9.	24	Tommy Hodson (2 rush, 22 pass)	1989			
10.	23	Joe Burrow (7 rush, 16 pass)	2018			
	23	Leonard Fournette (22 rush, 1 rec)	2015			
^ -	^ - NCAA Record					
ΤГ	TD PASSES IN A SEASON					

ID PASSES IN A SEASON

1.	^60	Joe Burrow	2019
2.	30	Jayden Daniels	2023
З.	28	JaMarcus Russell	2006
	28	Matt Mauck	2003
5.	27	Max Johnson	2021
6.	22	Zach Mettenberger	2013
	22	Tommy Hodson	1989
8.	21	Matt Flynn	2007
9.	19	Tommy Hodson	1986
10.	18	Rohan Davey	2001
	18	Herb Tyler	1998
^ -	NCAA	Record	

PASSING YARDS IN A SEASON

1.	*5,671	Joe Burrow (402-527)	2019
2.	3,347	Rohan Davey (217-367)	2001
з.	3,164	Jayden Daniels (195-273)	2023
4.	3,129	JaMarcus Russell (232-343)	2006
5.	3,082	Zach Mettenberger (192-296)	2013
6.	2,913	Jayden Daniels (266-387)	2022
7.	2,894	Joe Burrow (219-379)	2018
8.	2,825	Matt Mauck (229-358)	2003
9.	2,815	Max Johnson (225-373)	2021
10.	2,655	Tommy Hodson (183-317)	1989
* -	SEC Re	ecord	

RUSHING YARDS IN A SEASON BY A QUARTERBACK

		Jayden Daniels Jayden Daniels	2023 2022
З.	450	Jordan Jefferson	2010
4.	449	Nelson Stokley	1965
5.	433	Alvin Dark	1942
6.	412	Fred Haynes	1966
7.	399	Joe Burrow	2018
8.	398	David Woodley	1978
9.	394	Paul Lyons	1971
10.	368	Joe Burrow	2019

CATCHES IN A SEASON

1.	111	Justin Jefferson (1,540 yards)	2019
2.	94	Josh Reed (1,740 yards)	2001
З.	84	Ja'Marr Chase (1,780 yards)	2019
4.	80	Wendell Davis (1,244 yards)	1986
5.	78	Michael Clayton (1,079 yards)	2003
6.	77	Jarvis Landry (1,193 yards)	2013
7.	72	Malik Nabers (1,017 yards)	2022
ni	72	Wendell Davis (993 yards)	1987
	72	Malik Nabers (1,284 yards)	2023
10.	65	Josh Reed (1,127 yards)	2000
	65	Dwayne Bowe (990 yards)	2006
RF	CEI	/ING YARDS IN A SEASON	
1			0010

1.	*1,780	Ja'Marr Chase (84 catches)	2019			
2.	1,740	Josh Reed (94 catches)	2001			
З.	1,540	Justin Jefferson (111 catches)	2019			
4.	1,284	Malik Nabers (72 catches)	2023			
5.	1,244	Wendell Davis (80 catches)	1986			
6.	1,193	Jarvis Landry (77 catches)	2013			
7.	1,152	Odell Beckham Jr. (59 catches)	2013			
8.	1,127	Josh Reed (65 catches)	2000			
9.	1,079	Michael Clayton (78 catches)	2003			
10.	1,064	Eric Martin (52 catches)	1983			
-	1,017	Malik Nabers (72 catches)	2022			
* - \$	* - SEC Record					

TD CATCHES IN A SEASON

1.	*20	Ja'Marr Chase	2019
2.	18	Justin Jefferson	2019
з.	13	Brian Thomas Jr.	2023
	13	Terrace Marshall Jr.	2019
5.	12	Dwayne Bowe	2006
6.	11	Brandon LaFell	2009
	11	Devery Henderson	2003
	11	Wendell Davis	1986
9.	10	Malik Nabers	2023
	10	Terrace Marshall Jr.	2020
	10	Jarvis Landry	2013
	10	Michael Clayton	2003
	10	Josh Reed	2000
	10	Carlos Carson	1977
-			

* - SEC Record



THEONLYONE

Jayden Daniels is the only player in FBS history to pass for 12,000 yards and rush for 3,000 yards in a career. In 53 career games, Daniels has passed for 12,101 yards and rushed for 3,091 yards.

RND ANDTHER FIRST FOR THAT KID (350+, 200+ CLUB) Against Florida, Daniels became the first player in FBS history to rush for 200+ yards (234) and pass for 350+ yards (372) in the same game.

606

SEC record yards of total offense for Jayden Daniels vs. Florida.

408.2

Yards of total offense per game for Jayden Daniels, which leads the nation. He's had 5 games of 400+ yards of offense in 2023, the second-highest total in school history.

75 Plays of 20+ yards for Jayden Daniels, the most in the FBS. He's had 59 passing plays of 20+ yards and 16 runs of 20 yards or more, including TD runs of 85 and 51 yards vs. Florida.

30 Passing TDs for That Kid Javden, the most in the FBS.

Total TDs for Jayden, ranking No. 2 in the FBS.

316.4 Passing yards per game for Jayden Daniels, best in the SEC and No. 2 in the nation. Daniels has completed 195of-273 passes with 30 TDs and only 4 interceptions. His 3,164 passing yards through 10 games trails only









Joe Burrow (3,687) for the most in school history ove that span.

7 Games this year Jayden Daniels has accounted for at least 4 TDs in a game.

Number of times Jayden Daniels has a rushing and passing TD in his 24-game LSU career. The Tigers are 10-2 in those games.

A Jayden Daniels has earned SEC Offensive Player of the Week honors 4 times this year, the most of any player in the league.

LSU is the only team in the nation to rank in the Top 10 in both rushing (No. 4 at 212.2) and passing yards (No.3 at 332.3) per game.

45.9 LSU has scored 40 or more points 7 times and ranks No. 2 nationally in scoring with 45.9 points a contest.

560.2 LSU has racked up 500 yards or more of total offense 8 times this year and leads the nation with 560.2 yards a contest.

The Tigers have 85 plays of 20-yards or more, the most of any team in the country.

LOGAN DIGGS 113 ATTEMPTS 635 YARDS, 6 TDS



BRIAN THOMAS 51 RECEPTIONS 918 YARDS, 13 TDS

KYREN LACY 18 RECEPTIONS

347 YARDS, 4 TD

31 LSU's 31 TD passes rank No. 2 in the FBS.

336.3 LSU has topped the 300-yard mark for passing yards in 8 games and ranks No. 4 nationally with 336.3 passing yards a game.

2223.9 The Tigers have rushed for 200 or more yards in 6 straight games and rank No. 4 in the nation with 223.9 rushing yards a contest.

Alik and Brian Thomas have combined for 2,202 yards, that's more than Justin Jefferson and Ja'Marr Chase (2,216) through 10 games.

BT leads the nation in receiving TDs with 13. He's caught a TD in 7 of LSU's 10 games.

1,284 Malik is first in the country in receiving yards with 1,284. He's had 7 100-yard games this year.

Combined TDs for Malik and BT – the most of any WR due in the FBS.



TALKING TIGERS

"He's the best quarterback in the country. He's the best playmaker in the country. I've watched them all. We're 7-3. That doesn't mean anything. It matters who the best player is and he's the best player."

"If he didn't win (the Heisman) tonight, then he's got to be the leading candidate. He did something tonight that nobody has ever done. If that doesn't make you the leading candidate, then maybe the Heisman isn't for the best player."

- LSU HEAD COACH BRIAN KELLY

"Jayden Daniels only leads the nation in total offense by 57 YPG at 408.2, which is more than 80 teams average this season. He's accounted for 38 TD, which is more than 81 teams have scored. I mean, what are we doing if he doesn't win the Heisman?"

- CHRIS FALLICA, FOX SPORTS

"Jayden Daniels belongs in New York on Dec. 9. He is indisputably one of the four best players in college football."

- MARTY SMITH, ESPN

"If you don't have Jayden Daniels in you're top 2-3 on your Heisman Ballot, you shouldn't have a vote. That guy is unreal."

- GREG MCELROY, ESPN

"2 weeks of the regular season left in CFB & the best player is Jayden Daniels and to be honest it's really not close if the Heisman goes to the best player: Eye test, stats, wow factor. He is unreal. And precedent has been set Lamar won the Heisman on a non-CFP team."

- BODGER MCFARLAND, ESPN

"The best player in College Football is Jayden Daniels. I've seen enough. Dude is a flat-out Balla!"

- DAVID POLLACK

"Seen a lot of football on 20+ years in sports media, what Jayden Daniels did tonight vs Florida was a Top 5 game without a doubt. 600+ total offense and 5 TD's. NYC Heisman invite. Check."

- PETER BURNS, SEC NETWORK

"LSU had 701 yards yesterday, he accounted for over 600 of them and five touchdowns. Translation: that's a Heisman frontrunner. Frontrunner, not contender. That's my Heisman frontrunner."

- JOSH PATE, CBS SPORTS



74.4

Jayden Daniels' completion percentage in the 4th quarter this year. He's connected on 32-of-43 passes for 604 yards and 6 TDs in the 4th quarter of games in 2023.



Games with both a rushing and pass TD for Jayden Daniels during his LSU career. LSU is 10-2 in those games.



Consecutive games with at least 1 catch for Malik Nabers.



er

Games Jayden Daniels has led LSU to victory despite trailing by double-digits in the first half, including wins over Arkansas and Missouri in 2023.

	5
Dur	

Runs of 25+ yards for Jayden Daniels this year, including two TD rushes vs. Florida - one for 85 yards (longest TD rush by an LSU QB) and the other for a 51 yard score; a 35-yard TD run vs. Missouri, and a 55-yard run against Ole Miss.



Completions of 25+ yards, 18 of which have gone for touchdowns.

Cool Under Pressure

CATEGORY	STAT	NATIONAL RANK
2nd Half Passer Rating	147.0	1st
Passer Rating vs. Blitz	145.5	1st
Passer Rating when Hit	133.1	2nd
Passer Rating vs. Pressure	123.5	1st

Going Deep (Throws of 20+ yards)

CATEGORY	STAT	NATIONAL RANK
Big Time Throws	25	2nd
Passer Rating	145.8	1st
TDs	17	2nd
Adjusted Completion %	68.8%	1st
Yards per attempt	24.3	1st
Yards	1,166	5th

ASSISTANT COACHES



Kerry Cooks Safeties

Second

Irving, Tx.

lowa, 2000

El

March 28, 1974

Kerrington, Kenadee

YEAR AT LSU: BIRTHDATE: HOMETOWN: WIFE: CHILDREN: COLLEGE:



Brad Davis Offensive Line

YEAR AT LSU: Third BIRTHDATE: February 17, 1980 HOMETOWN: Baton Rouge, La. WIFE: Anecia CHILDREN: Bradley, Brayden COLLEGE: Oklahoma, 2003

Mike Denbrock Offensive Coordinator YEAR AT LSU: Second

BIRTHDATE: HOMETOWN: WIFE: CHILDREN: COLLEGE:



Bob Diaco Special Teams Coordinator/OLB Coach

January 29, 1964 Homer, Mich.

Grand Valley State, 1987

Dianne

Chance

YEAR AT LSU: First BIRTHDATE: Feb. 19, 1973 Cedar Grove, N.J. Iowa, 1995 HOMETOWN: COLLEGE:



COLLEGE:



Matt House **Defensive Coordinator**

YEAR AT LSU: BIRTHDATE: HOMETOWN: WIFE: CHILDREN: COLLEGE:

Cortez Hankton Passing Game Coordinator/Wide Receivers

YEAR AT LSU: Second BIRTHDATE: Jan 20, 1981 HOMETOWN: New Orleans, La. FIANCEE: Shon CHILDREN: Trip, Cruz Texas Southern, 2002

Second

Jessi

May 17, 1978

Harrison, Mi.

Jackson, Jake, Avery, Trent

Michigan State, 2000











John Jancek **Defensive Line**

YEAR AT LSU: BIRTHDATE: HOMETOWN: WIFE: KIDS: COLLEGE:

Second April, 1968 Muskegon, Mich. Kelly Zac, Brock, Jack, Brady Grand Valley State, 1991

Jimmy Lindsey Defensive Line

YEAR AT LSU: First August 22, 1977 BIRTHDATE: HOMETOWN: Sacramento, Ca. WIFE: Lauren CHILDREN: Kiara Chattanooga, 2001 COLLEGE:



YEAR AT LSU: Second December 6, 1986 BIRTHDATE: HOMETOWN: Chester, Va. WIFE: Taylor CHILDREN: Whitley COLLEGE: East Carolina, 2008

Robert Steeples Cornerbacks

YEAR AT LSU: BIRTHDATE: HOMETOWN: WIFE: CHILDREN: COLLEGE:

Second November 27, 1989 St. Louis, Mo. Evelyn Yara, Rocco Missouri, 2012

Frank Wilson Running Backs

YEAR AT LSU: BIRTHDATE: HOMETOWN: CHILDREN: COLLEGE:

Seventh Nov. 5, 1973 New Orleans, La. Alaina, Ormani, Sabree, Quad Nicholls, 1997





GAME-BY-GAME NOTABLES

		Coin	Kickoff/	LSU	Game	Game		
Opponent	Captains	Toss	Receive	1st Poss.	Time (Local)	Length	Jerseys	Result
vs. FSU	Brooks, Campbell, Daniels, Wingo	Lost	Receive	Turnover	7:44 p.m.	3:26	White	L, 24-45
vs. Grambling State	Brooks, Campbell, Daniels, Wingo	Lost	Receive	Touchdown	6:32 p.m.	3:35	White	W, 72-10
at Mississippi St.	Campbell, Daniels, Wingo	Lost	Kickoff	Field Goal	11:07 a.m.	3:17	White	W, 41-14
vs. Arkansas	Campbell, Daniels, Wingo	Won	Kickoff	Punt	6:08 p.m.	3:19	White	W, 34-31
at Ole Miss	Campbell, Daniels, Wingo	Won	Kickoff	Punt	5:01 p.m.	3:50	White	L, 49-55
at Missouri	Campbell, Daniels, Wingo	Won	Receive	Punt	11:07 a.m.	3:44	White	W, 49-39
vs. Auburn	Campbell, Daniels, Wingo	Lost	Receive	Touchdown	6:10 p.m.	3:17	White	W, 48-18
vs. Army	Campbell, Daniels, Wingo	Won	Receive	Touchdown	6:39 p.m.	2:59	White	W, 62-0
at Alabama	Campbell, Daniels	Won	Kick	Touchdown	6:45 p.m.	3:12	White	L, 28-42
vs. Florida	Campbell, Daniels, Wingo	Lost	Recieve	Touchdown	6:39 p.m.	3:38	White	W, 52-35
vs. Georgia State								
Texas A&M								

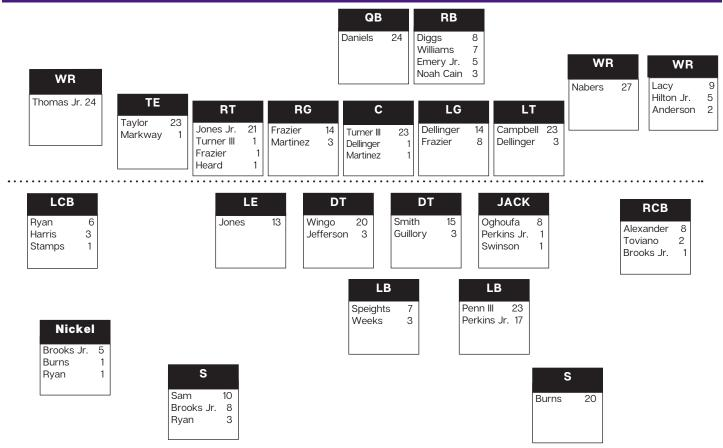
LSU CAREER STARTS/PARTICIPATION

Games Played/Starts							
-	2019	2020	2021	2022	2023	Total	Consecutive Starts
Zy Alexander, DB					8/8	8/8	-
Jordan Allen, DB				4/0	3/0	7/0	-
Aaron Anderson, WR					9/2	9/2	-
Lane Blue, DE				8/0	2/0	10/0	-
Bo Bordelon, OL				3/0	10/0	13/0	-
Tre Bradford, RB		5/1	1/0		1/1	7/2	-
Jay Bramblett, P				14/0	10/0	24/0	-
Christian Brathwaite LB					4/0	4/0	-
Greg Brooks Jr., DB				14/13	2/1	16/14	-
Jalen Brown, WR					1/0	1/0	-
Major Burns, S			5/5	9/5	10/10	24/20	12
Noah Cain, RB				14/3	10/0	24/3	-
Will Campbell, OL				13/13	10/10	23/23	18
DJ Chester, OL					4/0	4/0	-
Duce Chestnut, DB					4/0	4/0	-
Gregory Clayton Jr., WR				12/0	10/0	22/0	-
Rickie Collins, QB					1/0	1/0	-
Jayden Daniels, QB				14/14	10/10	24/24	24
Garrett Dellinger, OL			12/4	9/6	10/10	31/20	11
Nathan Dibert, PK				11/0	10/0	21/0	-
Logan Diggs, RB					8/8	8/8	-
John Emery Jr., RB		10/0	9/3	11/2	7/0	37/5	-
Jonathon Ferguson, LS			1/0	1/0	1/0	3/0	-
Miles Frazier, OL				14/13	10/10	24/23	10
Connor Gilbreath, TE					10/0	10/0	-
Armoni Goodwin, RB			6/0	7/3		13/3	-
Jacobian Guillory, DL		1/0	11/0	14/2	10/2	36/4	-
Denver Harris, DB					5/3	5/3	-
Lance Heard, OL					10/1	10/1	-
Tygee Hill, DT				3/0	4/0	7/0	-
Chris Hilton, WR			4/2	4/1	8/2	16/5	-
Trey Holly, RB					1/0	1/0	-
Jaxon Howard, LB					3/0	3/0	-
Jeremiah Hughes, DB					10/0	10/0	-
Landon Ibieta, WR				1/0		1/0	-
Matt Jayne, LB				2/0	2/0	4/0	-
Kaleb Jackson, RB					10/0	10/0	-
Kylin Jackson, S					4/0	4/0	-
Jordan Jefferson, DT					10/3	10/3	3
Emery Jones, OL				14/12	9/9	23/21	2
Sai'vion Jones, DE			11/0	14/3	10/10	35/13	11
00						50,10	

Games Played/Starts 2019 2020 2021 2022 2023 **Total Consecutive Starts** Kyren Lacy 14/2 10/7 24/9 6 Mason Lunsford, OL 4/0 4/0 Kimo Makane'ole, OL 5/0 3/0 8/0 ---Princeton Malbrue, DE ---5/0 10/0 15/0 ---Marlon Martinez, OL 9/0 12/1 10/0 31/1 ---Mac Markway, TE 9/1 ------9/1 ---Jackson McGohan, TE 6/0 ____ ___ 6/0 Malik Nabers, WR ------11/6 14/11 10/10 35/27 12 Javen Nicholas, WR ___ 4/0 7/0 11/0 Garrett Nussmeier, QB ------4/0 7/0 5/0 16/0 Ovie Oghoufo, DE 10/8 10/8 5 ------Kyle Parker, WR 2/0 2/0 9 Greg Penn III, LB 10/1 14/14 10/8 34/24 ------Harold Perkins, LB 14/8 24/18 ___ ---10/10 16 Givanni Peterson, TE 3/0 9/0 ---6/0 ---___ Damian Ramos, K ____ ------14/0 10/0 24/0 Ryan Robinson, CB ___ 3/0 3/0 ___ Ka'Morreun Pimpton, TE -----6/0 6/0 Slade Roy, LS 14/0 10/0 24/0 Sage Ryan, DB 4/2 28/10 6 14/1 10/7 Andre' Sam, DB 10/10 10/10 10 ___ ---Shelton Sampson, WR ---------2/0 2/0 Paris Shand, DT 10/0 10/0 Maason Smith, DT ---9/4 1/1 9/9 19/14 9 Omar Speights, LB 7/7 7/7 4 Ashton Stamps, DB 8/1 8/1 Bradyn Swinson, DE 10/1 10/1 Mason Taylor, TE 14/13 9/9 23/22 7 12/9 Brian Thomas Jr., WR 13/6 10/935/24 ------7 Peyton Todd, P 1/0 1/0 2/0 Javien Toviano, DB 10/2 10/2 2 Charles Turner III, OL 3/0 8/1 4/1 12/12 10/10 37/24 13 West Weeks, LB 14/0 10/0 24/0 Whit Weeks, LB 9/3 9/3 Fitzgerald West Jr., OL 5/0 2/0 7/0 Laterrance Welch, DB 13/0 20/0 7/0 ---___ ___ Quency Wiggins, DE 5/0 4/0 9/0 Josh Williams, RB 10/0 13/0 11/6 10/1 44/7 1 RJ Willis, WR 1/0 1/0 1/0 Mekhi Wingo, DL ___ 14/13 7/7 21/20 Da'Shawn Womack, DE 9/0 9/0 Ryan Yaites, DB 8/0 8/0

	AME-BY-GAME	PANIK		<u>л</u>									
0.	PLAYER	GP/GS	FSU	GSU	MSU	ARK	ОМ	MIZZ	AUB	ARMY	BAMA	FLA GAST	A&M
	Maason Smith	9/9		START	START	START	START	START	START	START	START	START	
	Aaron Anderson	8/2	START	XXX	START	XXX			XXX	XXX	XXX	XXX	
	Omar Speights	7/7	START	START			START		START	START	START	START	
	Kyren Lacy	10/7 10/8	XXX START	START	XXX XXX	XXX START	START	START START	START	START START	START START	START START	
	Ovie Oghoufo Greg Brooks Jr.	2/1	START	XXX			XXX		START	START	START		
	Logan Diggs	8/8		START	 START	 START	 START	 START	START	START	START		
	John Emery Jr.	7/0			XXX	XXX	XXX		XXX	XXX	XXX	XXX	
	Harold Perkins Jr.	10/10	START	START	START	START	START	START	START	START	START	START	
	Jayden Daniels	10/10	START	START	START	START	START	START	START	START	START	START	
	Laterrance Welch	7/0	XXX	XXX	XXX	XXX	XXX	XXX				XXX	
	Shelton Sampson Jr.	2/0	XXX	XXX									
	Jordan Allen	4/0							XXX	XXX	XXX	XXX	
	Major Burns	10/10	START	START	START	START	START	START	START	START	START	START	
	Malik Nabers	10/10	START	START	START	START	START	START	START	START	START	START	
	Denver Harris Rickie Collins	5/3 1/0		START XXX	START	START	XXX		XXX				
	Jaxon Howard	3/0	 XXX	XXX	 XXX								
	Brian Thomas Jr.	10/9	START	START	XXX	START	START	START	START	START	START	START	
	Kyle Parker	2/0	XXX	XXX							017411		
	Garrett Nussmeier	5/0		XXX	XXX			XXX		XXX	XXX		
_	Bradyn Swinson	10/1	XXX	XXX	START	XXX	XXX	XXX	XXX	XXX	XXX	XXX	
	Jalen Brown	2/0						XXX		XXX			
	Andre' Sam	10/10	START	START	START	START	START	START	START	START	START	START	
	Sage Ryan	10/7	START	XXX	XXX	XXX	START	START	START	START	START	START	
	Da'Shawn Womack	9/0		XXX	XXX	XXX	XXX	XXX	XXX	XXX	XXX	XXX	
	Chris Hilton Jr.	8/2	XXX	XXX	START	START	XXX			XXX	XXX	XXX	
	Mekhi Wingo	7/7	START	START	START	START	START	START	START				
	Jay Bramblett	10/0	XXX	XXX	XXX	XXX	XXX	XXX	XXX	XXX	XXX	XXX	
	Javen Nicholas	7/0		XXX			XXX	XXX	XXX	XXX	XXX	XXX	
	Noah Cain	10/0	XXX	XXX	XXX	XXX	XXX	XXX	XXX	XXX	XXX	XXX	
,	Ryan Yaites Duce Chestnut	10/0 4/0	XXX XXX	XXX XXX	XXX XXX	XXX XXX	XXX	XXX	XXX	XXX	XXX	XXX	
2	Kylin Jackson	4/0	~~~	~~~	~~~	~~~			 XXX	 XXX	 XXX	 XXX	
, 1	Zy Alexander	8/8	START	START	START	START	START	START	START	START			
,	Trev Holly	1/0		UIAIII					UNAIT	XXX			
	Javien Toviano	10/2	XXX	XXX	XXX	XXX	XXX	XXX	XXX	XXX	START	START	
;	Ashton Stamps	8/1	XXX	XXX	XXX	XXX	START	XXX			XXX	XXX	
	Josh Williams	10/1	XXX	XXX	XXX	XXX	XXX	XXX	XXX	XXX	XXX	START	
	Kaleb Jackson	10/0	XXX	XXX	XXX	XXX	XXX	XXX	XXX	XXX	XXX	XXX	
)	Jeremiah Hughes	10/0	XXX	XXX	XXX	XXX	XXX	XXX	XXX	XXX	XXX	XXX	
)	Greg Penn III	10/9	XXX	START	START	START	START	START	START	START	START	START	
C	Malachi Lane	3/0		XXX						XXX		XXX	
	Everett Garard	1/0		XXX									
	Nathan Dibert	10/0	XXX	XXX	XXX	XXX	XXX	XXX	XXX	XXX	XXX		
2	Tre Bradford	1/1	START									XXX	
3 4	West Weeks	10/0	XXX	XXX	XXX	XXX	XXX	XXX	XXX	XXX	XXX	XXX	
	Damian Ramos Ryan Robinson Jr.	10/0 3/0	XXX	XXX XXX	XXX	XXX	XXX XXX	XXX XXX	XXX	XXX	XXX	XXX	
4 5	Sai'vion Jones	10/10	START	START	 START	 START	START	START	START	START	START	 START	
3	Peyton Todd	1/0	SIANI	XXX	JIANI	JIANI	JIANI	JIANI	SIANI	JIANI	SIANI		
)	Whit Weeks	9/3	XXX	XXX	START	START	XXX	START	XXX	XXX	XXX		
2	Lane Blue	2/0		XXX						XXX			
3	Matt Jayne	2/0		XXX						XXX			
ŀ	Christian Brathwaite	4/0						XXX	XXX		XXX	XXX	
	Slade Roy	10/0	XXX	XXX	XXX	XXX	XXX	XXX	XXX	XXX	XXX	XXX	
	GiVanni Peterson	6/0				XXX		XXX	XXX	XXX	XXX	XXX	
5	Sloan Wright	1/0		XXX									
)	Jonathan Ferguson	1/0		XXX									
)	Emery Jones	9/9	START	START	START	START	START	START	START		START	START	
-	Princeton Malbrue	10/0	XXX	XXX	XXX	XXX	XXX	XXX	XXX	XXX	XXX	XXX	
3	Lance Heard	10/1	XXX	XXX	XXX	XXX	XXX	XXX	XXX	START	XXX	XXX	
j S	Kimo Makane'ole Will Campbell	3/0 10/10	 START	XXX START	XXX START	 START	 START	 START	START	XXX START	 START	 START	
ò	Bo Bordelon	10/10	XXX	XXX	XXX	XXX	XXX	XXX	XXX	XXX	XXX	XXX	
3	Fitzgerald West Jr.	2/0		XXX					~~~~	XXX	~~~		
))	Charles Turner III	10/10	START	START	START	START	START	START	START	START	START	START	
)	Miles Frazier	10/10	START	START	START	START	START	START	START	START	START	START	
	Tyree Adams	1/0								XXX			
2	Garrett Dellinger	10/10	START	START	START	START	START	START	START	START	START	START	
7	Marlon Martinez	10/0	XXX	XXX	XXX	XXX	XXX	XXX	XXX	XXX	XXX	XXX	
	Mason Lunsford	4/0		XXX	XXX		XXX			XXX			
	DJ Chester	4/0		XXX	XXX			XXX		XXX			
)	Gregory Clayton Jr.	10/0	XXX	XXX	XXX	XXX	XXX	XXX	XXX	XXX	XXX	XXX	
	Bryce Langston	1/0		XXX									
,	RJ Willis	1/0		XXX									
3	Jackson McGohan	6/0	XXX	XXX	XXX	XXX	XXX			XXX			
4	Mac Markway	9/1	 CTA DT	XXX	START	XXX	XXX	XXX	XXX	XXX	XXX	XXX	
6 3	Mason Taylor	9/9 6/0	START	START	 XXX	START	START	START XXX	START XXX	START XXX	START	START	
5)	Ka'Morreun Pimpton Connor Gilbreath	10/0	 XXX	XXX XXX	XXX	 XXX	XXX XXX	XXX	XXX	XXX	 XXX	 XXX	
,)	Jacobian Guillory	10/0	START	XXX	XXX	XXX	XXX	XXX	XXX	XXX	XXX	XXX	
3	Quency Wiggins	3/0	51AR1 	XXX					XXX	XXX			
) 	Paris Shand	10/0	XXX	XXX	XXX	XXX	XXX	XXX	XXX	XXX	XXX	XXX	
, ;	Tygee Hill	4/0		XXX					XXX	XXX	XXX		
5 6	Jalen Lee	6/0	XXX	XXX	XXX		XXX		XXX	XXX			
) }	Preston Hickey	2/0		XXX						XXX			
/	i i colui i iiuney	10/3	 XXX	XXX	 XXX	XXX	XXX	XXX	 XXX	START	 START	 START	

LSU GAME-BY-GAME STARTERS



2023 OFFENSIVE GAME-BY-GAME STARTERS

GAME	LT	LG	С	RG	RT	TE	WR	WR	RB	WR	QB
vs. FSU	Campbell	Dellinger	Turner	Frazier	Jones	Taylor	Nabers	Thomas	Bradford	Anderson	Daniels
vs. Grambling State	Campbell	Dellinger	Turner	Frazier	Jones	Taylor	Nabers	Thomas	Diggs	Lacy	Daniels
at Mississippi St.	Campbell	Dellinger	Turner	Frazier	Jones	Markway	Nabers	Hilton	Diggs	Anderson	Daniels
vs. Arkansas	Campbell	Dellinger	Turner	Frazier	Jones	Taylor	Nabers	Thomas	Diggs	Hilton	Daniels
at Ole Miss	Campbell	Dellinger	Turner	Frazier	Jones	Taylor	Nabers	Thomas	Diggs	Lacy	Daniels
at Missouri	Campbell	Dellinger	Turner	Frazier	Jones	Taylor	Nabers	Thomas	Diggs	Lacy	Daniels
vs. Auburn	Campbell	Dellinger	Turner	Frazier	Jones	Taylor	Nabers	Thomas	Diggs	Lacy	Daniels
vs. Army	Campbell	Dellinger	Turner	Frazier	Heard	Taylor	Nabers	Thomas	Diggs	Lacy	Daniels
at Alabama	Campbell	Dellinger	Turner	Frazier	Jones	Taylor	Nabers	Thomas	Diggs	Lacy	Daniels
vs. Florida	Campbell	Dellinger	Turner	Frazier	Jones	Taylor	Nabers	Thomas	Williams	Lacy	Daniels
vs. Georgia State											

vs. Texas A&M

2023 DEFENSIVE GAME-BY-GAME STARTERS

GAME	DE	DT	DT	JACK	LB	LB	LB	СВ	S	S	CB
vs. FSU	Jones	Wingo	Guillory	Oghoufo	Speights	Perkins	Sam (NICK)	Alexander	Burns	Brooks	Ryan
vs. Grambling State	Jones	Wingo	Smith	Oghoufo	Speights	Perkins	Penn	Alexander	Burns	Sam	Harris
at Mississippi St.	Jones	Wingo	Smith	Swinson	Weeks	Perkins	Penn	Alexander	Burns	Sam	Harris
vs. Arkansas	Jones	Wingo	Smith	Oghoufo	Weeks	Perkins	Penn	Alexander	Burns	Sam	Harris
at Ole Miss	Jones	Wingo	Smith	Ryan (NICK	() Speights	Perkins	Penn	Alexander	Burns	Sam	Stamps
at Missouri	Jones	Wingo	Smith	Oghoufo	Weeks	Perkins	Penn	Alexander	Burns	Sam	Ryan
vs. Auburn	Jones	Wingo	Smith	Oghoufo	Speights	Perkins	Penn	Alexander	Burns	Sam	Ryan
vs. Army	Jones	Jefferson	Smith	Oghoufo	Speights	Perkins	Penn	Alexander	Burns	Sam	Ryan
at Alabama	Jones	Jefferson	Smith	Oghoufo	Speights	Perkins	Penn	Toviano	Burns	Sam	Ryan
vs. Florida	Jones	Jefferson	Smith	Oghoufo	Speights	Perkins	Penn	Toviano	Burns	Sam	Ryan
vs. Georgia State											
at Texas A&M											

TEAM STATISTICS

TEAM STATISTICS	LSU	OPP
Scoring	459	289
Points per game	45.9	28.9
Points Off Turnovers	45	28
First Downs	263	213
Rushing	105	94
Passing	137	107
Penalty	21	12
Rushing Yardage	2239	1721
Yards gained rushing	2358	1930
Yards lost rushing	119	209
Rushing attempts	354	356
Average per rush	6.3	4.8
Average per game	223.9	172.1
TDs Rushing	28	20
Passing Yardage	3363	2438
Comp-Att-Int	214-312-4	190-312-9
Average per pass	10.8	7.8
Average per catch	15.7	12.8
Average per game	336.3	243.8
TDs Passing	31	17
Total offense	5602	4159
Total plays	666	668
Average per play	8.4	6.2
Average per game	560.2	415.9
Kick returns: #-Yards	14-286	23-459
Punt returns: #-Yards		
Int returns: #-Yards	3-32 9-107	1-3 4-28
Kick return average	20.4	20.0
Punt return average	10.7	3.0
Int return average	11.9	7.0
Fumbles-Lost	6-3	10-3
Penalties-Yards	63-502	74-604
Average per game	50.2	60.4
Punts-Yards	18-744	34-1535
Average per punt	41.3	45.1
Net punt average	40.1	43.9
Kickoffs-Yards	81-4918	56-3580
Average per kick	60.7	63.9
Net kick average	38.6	40.3
Time of possession/gar		30:11
3rd-down conversion	58/105	58/129
3rd-down pct	55%	45%
4rd-down conversion	5/13	9/19
4rd-down pct	38%	47%
Sacks by-Yards	20-120	20-88
Misc Yards	0	0
Touchdowns scored	60	37
Field goals - attempts	12-15	9-14
On-Side kicks	0-1	0-0
		(34-36) 94%
Red-zone touchdowns	. ,	. ,
		6 (32-32) 100%
2-point conversion-att		(4-5) 80%
Attendance	503801	289485
Games / Avg per game	5/100760	4/72371
Neutral site games	-	1/65429
• • •		
Score by Quarters	• 0md 0-	

1st	2nd	3rd	4th	ΟΤ	Total
90	144	114	111	0	459
77	65	54	93	0	289
	90	90 144	90 144 114	90 144 114 111	1st 2nd 3rd 4th OT 90 144 114 111 0 77 65 54 93 0

GAME RESULTS

Date	Opponent	Score	Overall	Conf	Time	Attend
09/03/2023	vs. FSU	24-45	0-1	0-0	3:26	65429
09/09/2023	Grambling State	72-10	1-1	0-0	3:35	97735
09/16/2023	at Mississippi St.	41-14	2-1	1-0	3:17	60084
09/23/2023	Arkansas	34-31	3-1	2-0	3:20	99648
09/30/2023	at Ole Miss	49-55	3-2	2-1	3:51	66703
10/07/2023	at Missouri	49-39	4-2	3-1	3:45	62621
10/14/2023	Auburn	48-18	5-2	4-1	3:17	102321
10/21/2023	Army	62-0	6-2	4-1	2:59	101776
11/04/2023	at Alabama	28-42	6-3	4-2	3:13	100077
11/11/2023	Florida	52-35	7-3	5-2	3:38	102321
11/18/2023	Georgia State					
11/25/2023	Texas A&M					

SCORING

					PATs				
	TD	FGs	Kick	Rush	Rcv	Pass	DXP	Saf	Points
Damian Ramos	-	12-15	58-58	-	-	-	-	-	94
Brian Thomas	13	-	-	-	-	-	-	-	78
Malik Nabers	10	-	-	-	1	-	-	-	62
Jayden Daniels	8	-	-	-	-	1	-	-	48
Logan Diggs	6	-	-	-	-	-	-	-	36
Josh Williams	5	-	-	-	-	-	-	-	30
Kyren Lacy	4	-	-	-	-	-	-	-	24
Noah Cain	4	-	-	-	-	-	-	-	24
Kaleb Jackson	3	-	-	-	-	-	-	-	18
John Emery	1	-	-	-	-	-	-	-	6
Tre Bradford	1	-	-	-	-	-	-	-	6
Garrett Nussmeier	1	-	-	-	-	-	-	-	6
Chris Hilton	1	-	-	-	-	-	-	-	6
Major Burns	1	-	-	-	-	-	-	-	6
Mason Taylor	1	-	-	-	-	-	-	-	6
Trey Holly	1	-	-	-	-	-	-	-	6
Nathan Dibert	-	-	1-1	-	-	-	-	-	1
Total	60	12-15	59-59	0	1	1	0	1	459
Opponents	37	9-14	32-32	2	2	2	0	0	289
TOTAL OFFE	NSE								
		GP	Plays	Rush	Pa	SS	Total		Avg/G
Jayden Daniels		10	387	918	316	54	4082		408.2
Logan Diggs		8	113	635	0		635		79.4
loob Williama		10	04	010	0		010		010

Jayden Daniels	10	387	918	3164	4082	408.2	
Logan Diggs	8	113	635	0	635	79.4	
Josh Williams	10	34	210	0	210	21.0	
Garrett Nussmeier	5	34	1	196	197	39.4	
Kaleb Jackson	10	24	126	0	126	12.6	
John Emery	7	23	121	0	121	17.3	
Noah Cain	10	27	118	0	118	11.8	
Trey Holly	1	6	91	0	91	91.0	
Rickie Collins	1	5	19	3	22	22.0	
Tre Bradford	1	4	1	0	1	1.0	
Malik Nabers	10	1	1	0	1	0.1	
Malachi Lane	3	1	1	0	1	0.3	
Team	10	0	-3	0	-3	-0.3	
Total	10	666	2239	3363	5602	560.2	
Opponents	10	668	1721	2438	4159	415.9	

RUSHING									
nooning	GP	Att	Gain	Loss	Net	Avg	TD	Long	Avg/G
Jayden Daniels	10	114	1028	110	918	8.1	8	85	91.8
Logan Diggs	8	113	635	0	635	5.6	6	35	79.4
Josh Williams	10	34	210	0	210	6.2	4	41	21.0
Kaleb Jackson	10	24	126	0	126	5.3	3	21	12.6
John Emery	7	23	121	0	121	5.3	1	17	17.3
Noah Cain	10	27	119	1	118	4.4	3	15	11.8
Trey Holly	1	6	91	0	91	15.2	1	67	91.0
Rickie Collins	1	3	19	0	19	6.3	0	13	19.0
Tre Bradford	1	4 1	6 1	5	1	0.3	1	4	1.0
Garrett Nussmeier Malik Nabers	5 10	1	1	0 0	1 1	1.0 1.0	1 0	1 1	0.2 0.1
Malachi Lane	3	1	1	0	1	1.0	0	1	0.3
Team	10	3	0	3	-3	-1.0	õ	0	-0.3
Total	10	354	2358	119	2239		28	85	223.9
Opponents	10	356	1930	209	1721	4.8	20	52	172.1
PASSING									
	GP	Effic	Cmp-A	tt_Int	Pct	Yar	ds TD	Long	Avg/G
Jayden Daniels	10	202.1	195-273		71.4	3164		5	316.4
Garrett Nussmeier	5	111.4	17-33-0		51.5	196	1	51	39.2
Rickie Collins	1	112.6	2-2-0	•	100.0		0	2	3.0
Team	10	0.0	0-4-0		0.0	0	Õ	0	0.0
Total	10	189.4	214-31	2-4	68.6	336	3 31	86	336.3
Opponents	10	138.7	190-31	2-9	60.9	243	8 17	63	243.8
RECEIVING									
	GP		Yar		Avg	TD	Lon		g/G
Malik Nabers	10	72	1284	ļ	17.8	10	51	128	
Brian Thomas	10	51	918		18.0	13	86	91.	
Mason Taylor	9	24	226		9.4	1	22	25	
Kyren Lacy	10	18	347		19.3	4	57	34	
Aaron Anderson Chris Hilton	8 8	12 9	59 144		4.9 16.0	0 1	14 47	7.4 18.0	
Logan Diggs	8	8	82		10.0	0	18	10.	
Josh Williams	10	7	130		18.6	1	45	13.0	
Kaleb Jackson	10	5	40		8.0	0	13	4.0	
John Emery	7	3	58		19.3	0	49	8.3	
Mac Markway	9	2	13		6.5	0	8	1.4	
Noah Cain	10	1	6		6.0	1	6	0.6	6
Tre Bradford	1	1	55		55.0	0	55	55	.0
Ka'Morreun Pimptor		1	1		1.0	0	1	0.2	
Total	10	214			15.7	31	86		6.3
Opponents	10	190	243	8	12.8	17	63	24	3.8
ALL-PURPOS		Due	h Dei		PR	KR	IB	Total	Avg/G
Malik Nabers	GP 10	• Rus 1	sh Rcv 128		РК 0	кн 0	ін 0	Total 1285	128.5
Jayden Daniels	10	918	0		0	0	0	918	91.8
Brian Thomas	10	0	918		0	0	0	918	91.8
Logan Diggs	8	635	6 82		0	0	0	717	89.6
Kaleb Jackson	10	126	40		0	221	0	387	38.7
Kyren Lacy	10	0	347		0	0	0	347	34.7
Josh Williams	10	210	130		0	0	0	340	34.0
Mason Taylor	9	0	226		0	0	0	226	25.1
John Emery Chris Hilton	7 8	121 0	58 144		0 0	0 0	0 0	179 144	25.6 18.0
Noah Cain	0 10	118	6		0	0	0	124	12.4
Aaron Anderson	8	0	59		-3	39	0	95	12.4
Trey Holly	1	91	0		0	0	0	91	91.0
Gregory Clayton	10	0	0		35	26	0	61	6.1
Andre Sam	10	Õ	0		0	0	60	60	6.0
Tre Bradford	1	1	55		0	0	0	56	56.0
Zy Alexander	8	0	0		0	0	28	28	3.5
Rickie Collins	1	19	0		0	0	0	19	19.0
Major Burns	10	0	0		0	0	17	17	1.7
Mac Markway	9	0	13		0	0	0	13	1.4
Duce Chestnut	4	0	0		0	0	2	2	0.5
Garrett Nussmeier Malachi Lane	5 3	1 1	0 0		0 0	0 0	0 0	1 1	0.2
Ka'Morreun Pimpton		0	1		0	0	0	1	0.3 0.2
Total	0 10	223			32	286	107	6027	602.7
Opponents	10	172			3	459	28	4649	464.9

PUNT RET	URN	S						
Gregory Clayton Aaron Anderson Total Opponents	No. 2 1 3 1	Yar 35 -3 32 3	ds	Avg 17.5 -3.0 10.7 3.0	(TD 0 0 0 0	Lo 22 0 23 3	
INTERCEP	TION	S						
Andre Sam Zy Alexander Major Burns Greg Penn Duce Chestnut Harold Perkins Total Opponents	No 3 2 1 1 1 1 9 4	. Ya 60 28 17 0 2 0 10 2 8	7	Avg 20.0 14.0 17.0 0.0 2.0 0.0 11.9 7.0		TD 0 1 0 0 0 1 1 0	Lo 33 28 17 0 2 0 3 3 15	3
KICK RETU	JRNS							
Kaleb Jackson Aaron Anderson Gregory Clayton Total Opponents	No. 9 3 2 13 22	Yaro 221 39 26 273 439	ls	Avg 24.6 13.0 13.0 21.0 20.0		TD 0 0 0 0 0 0	6 1 ⁻ 14 6	
FUMBLE R	ETUR	NS						
Ovie Oghoufo Jalen Lee Javien Toviano Total Opponents	No. 1 1 3 3 3	Yard 0 0 0 0 0 0	S	Avg 0.0 0.0 0.0 0.0 0.0 0.0		TD 0 0 0 0 0		Long 0 0 0 0 0 0
PUNTING								
Jay Bramblett Total Opponents	No. 18 18 34	Yards 744 744 1535	Avg 41.3 41.3 45.1	Long 65 65 73	TB F 1 7 1 7 1 1	6 6	50+ 2 2 9	Bikd 0 0 0
KICKOFFS								
KICKOFFS Nathan Dibert 71 Total 71 Opponents 50	4332 4332	2 61.0 2 61.0	36 36	OB 1 1 0	Retr 23 13	39 40.3	YdL 26 24	n
Nathan Dibert 71 Total 71	4332 4332 0 3200	2 61.0 2 61.0	36 36	1 1	23	39	26	n

	FG Pct	01-19	20-29	30-39	40-49	50-99	Lg	Blk
Damian Ramos	12-15 80.0	0-0	5-6	5-5	2-3	0-1	48	0
Opponents	9-14 64.3	3 0-0	4-5	2-2	2-5	1-2	50	0

FG SEQUENCE

	LSU	Opponents
Florida State	(36)	(33)
Grambling State		(23),23
Mississippi State	(22),(41)	
Arkansas	(24),(20)	(23),(23),(40)
Ole Miss	56	(28),(48)
Missouri	(48),(29),29	(50),44,54
Auburn	(30),(35)	(38)
Army	(35),(32)	
Alabama	46	47,43
Florida	(28)	
Georgia State		
Texas A&M		
Numbers in (par	entheses) indic	ate field goal was made.
		-

DEFENSIVE LEAD	ERS												
		TACKL	ES			SACKS	PASS DEF	ENSE		FUMBL	ES	BLKD	
DEFENSIVE LEADERS	GP-GS	SOLO	AST	TOTAL	TFL-YDS	NO-YDS	INT-YDS	BU	QBH	RCV-YI	DS FF	KICK	SAF
8 Major Burns	10-10	29	39	68	1.5-8	1-3	1-17	3	2				
30 Greg Penn	10-9	27	41	68	4-18	2-12	1-0	1		· .			
14 Andre Sam	10-10	35	27	62	1-2		3-60	3		· .			
4 Harold Perkins	10-10	32	24	56	10-47	5-34	1-0	5	5	· .	3		
1 Omar Speights	7-7	15	33	48					1	· .			
24 Zy Alexander	8-8	31	13	44			2-28	7					
40 Whit Weeks	9-3	12	26	38	3-8	0.5-4	İ.		4	· .			
15 Sage Ryan	10-7	16	13	29	3.5-8	1.	i.	2					
99 Jordan Jefferson	10-3	8	20	28	5-10	1.5-2		1					
13 Bradyn Swinson	10-1	11	17	28	5.5-50	2-29		5	8		2		
35 Sai'vion Jones	10-10	6	18	24	2.5-10	1.5-8		2	6				
25 Javien Toviano	10-2	13	11	24				1		1-0			
2 Ovie Oghoufo	10-8	10	13	23	1-4			1	3	1-0	1		
90 Jacobian Guillory	10-1	2	20	22					2				
18 Mekhi Wingo	7-7	9	13	22	3-13	2.5-13		·	1	· ·		· ·	•
0 Maason Smith	9-9	6	11	17	3-10	1-6		. 2	3				•
94 Paris Shand	10-0	5	9	14	5-10	2-4	•	2		1			•
33 West Weeks	10-0	1	10	11						· ·	•	· ·	•
21 Ryan Yaites	10-0	5	6	11				. 1	•	1	•	•	•
52 Princeton Malbrue	10-0	2	7	9	•	. 	·	-	•	· ·	•	·	•
16 Da'Shawn Womack	9-0	4	5	9	1-5	1-5	ŀ		. 1	· ·	•	•	•
		6	3	9	1-5	G-1-0		. 1	I	· ·	•		•
26 Ashton Stamps	8-1	-		-				-	•	· ·	•	· ·	•
3 Greg Brooks	2-2	1	7	8	0.5-1			2	1	· ·	•	· ·	•
10 Denver Harris	5-3	6	1	7				2	•	· ·	•	· ·	•
5 Laterrance Welch	7-0	-	5	7	0.5-1			1	•	· ·	•	· ·	•
22 Duce Chestnut	4-0	4	2	6	1-4		1-2	•	•	· ·	•	·	•
29 Jeremiah Hughes	10-0	1	4	5	•			•	•	· ·	•	·	•
34 Ryan Robinson	3-0	1	2	3	•			•	•	· ·	•	· ·	•
44 Christian Brathwaite	4-0		3	3	•			•	•	· ·			•
5 Jayden Daniels	10-10		2	2	•			•	•	· ·	•		
96 Jalen Lee	6-0		2	2	•			•	•	1-0	•		•
81 Bryce Langston	1-0		2	2					•				
6 Jordan Allen	4-0	1	1	2				•					
95 Tygee Hill	4-0	1	1	2				1					
68 Fitzgerald West	2-0		2	2				•					•
70 Miles Frazier	10-10		1	1									
11 Brian Thomas	10-10		1	1									
42 Lane Blue	2-0		1	1						· .		İ.	
31 Nathan Dibert	10-0	1		1					•	· .			
86 Mason Taylor	9-9	1		1						· .			
93 Quency Wiggins	3-0	1		1			İ.						
11 Jaxon Howard	3-0		1	1		1.	i.						
97 Dylan Carpenter	2-0		1	1			 .			· ·			
23 Kylin Jackson	4-0	. 1		1	· ·								
28 Kaleb Jackson	10-0		. 1	1	•	· .			· ·	· ·		· ·	
55 Jake Ibieta	1-0	•	1	1	•				•	· ·		· ·	•
Totals	10 10	306	420	726	51-209	20-120	9-107	43	37	3-0	. 6	0	. 1
Opponents	10	301	420		30-124	20-120	4-28	32	16	3-0	4	0	0
	10	301	720	161	50-124	20-00	7-20	32	10	5-0	-1		•

PASSING		Comp At	t_lot	Pct		Yards	TD		Long	6-	ck-Yds	Eff	ie
#5 Javden Dan	iels	Comp-At	t-int	PCt		Yards	ID		Long	5a	CK-YOS	ETT	IC
lorida St.		22-37-1		59.5		346	1		75	4-2	26	141	.5
Grambling		18-24-0		75.0		269	5		47	1-3		23	
Vississippi St.		30-34-0		88.2		361	2		48	2-1		196	
Arkansas		20-29-1		69.0		320	4		49	2-9	9	20	
Die Miss		27-36-0		75.0		414	4		42	3-1		20	
Missouri		15-21-0		71.4		259	3		42	2-4		222	
Auburn		20-27-1		74.1		325	3		57	2-4		20	
		11-15-0		73.3		279	3		86	1-6		29	
Army													
Alabama		15-24-1		62.5		219	2		46	1-4		158	
lorida		17-26-0		65.4		372	3		52	2-4		223	
otals		195-273-4	4	71.4		3164	30		86	20	-88	20	2.1
10 Rickie Colli	ns												
Grambling		2-2-0		100.0		3	0		2	0-0		112	
otals		2-2-0		100.0		3	0		2	0-	0	112	2.6
13 Garrett Nu	smeier												
Grambling		4-6-0		66.7		48	0		29	0-0	0	133	3.9
Aississippi St.		1-3-0		33.3		6	0		6	0-0	0	50	.1
Missouri		0-2-0		0.0		0	0		0	0-0	0	0.0)
Army		7-12-0		58.3		89	1		51	0-0		148	
Jabama		5-10-0		50.0		53	0		27	0-0		94.	
otals		17-33-0		51.5		196	1		51	0-		111	
RUSHING													
PLAYER	NO-YDS/TD	FSU	GSU	MSU	ARK	ОМ	MIZZ	AUB	ARMY	BAMA	FLA	GAST	TA&M
Jayden Daniels	114-918/8	15-64/0	5-29/0	15-64/2	10-36/0	15-99/1	15-130/1	11-93/0	5-6/1	11-163/1	12-234/2		
ogan Diggs	113-635/6	DNP	15-115/1	9-41/0	14-97/0	19-101/2	24-134/1	18-97/1	6-26/1	8-24/0	DNP		
Josh Williams	34-210/4	4-44/0	6-43/0	4-17/1	1-41/0	-	2-10/0	2-6/1	-	4-19/1	11-30/1		
Joah Cain	27-118/3	4-4/1	7-33/1	3-15/0	-	_	-	1-1/0	7-40/1	-	5-25/0		
aleb Jackson		-	11-62/2	5-19/0	2-12/0	-	-	-	2-14/0	-	4-19/1		
lohn Emery	23-121/1	DNP	DNP	3-7/0	2-3/0	3-23/0	DNP	6-42/1	6-24/0	1-0/0	2-22/0		
rey Holly	6-91/1	DNP	DNP	DNP	DNP	DNP	DNP	DNP	6-91/1	DNP	DNP		
re Bradford	4-1/1	4-1/1	DNP	DNP	DNP	DNP	DNP	DNP	DNP	DNP	DNP		
Rickie Collins	3-19/0	DNP	3-19/0	DNP	DNP	DNP	DNP	DNP	DNP	DNP	DNP		
Aalik Nabers	1-1/0	_	_	_	_	-	1-1/0	_	_	_	_		
arrett Nussmeier		DNP	1-1/1	_	DNP	DNP	-	DNP	_	_	DNP		
	1-1/0	DNP	-	DNP	DNP	DNP	DNP	DNP	1-1/0	DNP	-		
RECEIVIN		5011	0011	MOU	ADK	014		A110		BANA	E 1 A		74.014
LAYER	NO-YDS/TI		GSU	MSU	ARK	OM	MIZZ	AUB	ARMY	BAMA	FLA	GAS	TA&M
Aalik Nabers	72-1284/10	6-67/0	5-87/1	13-239/2		8-102/0	6-146/1	6-89/1	4-121/2	10-171/1	6-132/0		
Brian Thomas	51-918/13	7-142/1	6-78/2	7-60/0	5-133/2	8-124/3	4-66/1	2-7/0	3-122/2	3-36/0	6-150/2		
1ason Taylor	24-226/1	4-39/0	1-0/0	DNP	3-33/0	5-61/0	4-27/1	2-18/0	1-11/0	3-19/0	1-18/0		
yren Lacy	18-347/4	3-36/0	3-62/1	-	-	2-51/1	1-20/0	4-111/1	3-28/0	2-39/1	-		
aron Andersor		1-7/0	4-13/0	11/0	2-14/0	DNP	DNP	2-14/0	2-12/0	-	-		
Chris Hilton	9-144/1	-	2-53/1	2-9/0	-	1-42/0	DNP	DNP	2-19/0	_	2-21/0		
					1_3/0			-		-			
ogan Diggs	8-82/0	DNP	1-18/0	3-30/0	1-3/0	2-22/0	-		1-9/0				
losh Williams	7-130/1	-	-	1-13/0	1-7/0	-	-	1-13/1	2-46/0	1-6/0	1-45/0		
aleb Jackson	5-40/0	-	-	2-15/0	-	-	-	2-24/0	-	1-1/0	-		
ohn Emery	3-58/0	DNP	DNP	13/0	-	1-12/0	DNP	1-49/0	-	-	-		
lac Markway	2-13/0	DNP	1-8/0	1-5/0	-	-	_	-	_	-	-		
re Bradford	1-55/0	1-55/0	DNP	DNP	DNP	DNP	DNP	DNP	DNP	DNP	DNP		
Ioah Cain	1-6/1	-	-	-	-	-	-	-	-	-	1-6/1		
a'Morreun P.	1-1/0	DNP	1-1/0	-	DNP	_	-	-	-	DNP	DNP		
		DNP	1-1/0	-		-	-	-	-	DINP	UNP		
TOTAL OF	FENSE												
PLAYER NO	-YDS/TD F	SU	GSU	MSU	ARK	ОМ	MIZZ	Z AU	B AF	MY	ВАМА	FLA	GAST

OFFENSIVE LIN	E SNA	PS											
PLAYER	FSU	GSU	MSU	ARK	ОМ	MIZZ	AUB	ARMY	BAMA	FLA	GAST	TA&M	тот
Will Campbell (LT)	65	62	67	59	76	73	67	34	61	61			625
Garrett Dellinger (LG)	65	55	69	56	76	73	67	34	61	61			556
Miles Frazier (RG)	65	48	61	59	76	73	67	34	61	63			605
Emery Jones (RT)	65	55	70	59	76	73	8	0	61	61			528
Charles Turner (C)	65	55	69	59	76	36	67	34	61	61			583
Lance Heard (RT)	0	54	19	0	0	0	59	58	0	0			190
DJ Chester (C)	0	30	8	0	0	16	0	27	0	0			81
Bo Bordelon (LT)	0	23	7	0	0	0	0	27	0	0			57
Marlon Martinez (C)	0	17	8	3	0	21	0	21	0	0			70
Kimo Makane'ole (RG)	0	13	2	0	0	0	0	17	0	0			32
Mason Lunsford (G)	0	13	5	0	0	0	0	16	0	0			34

	Attempts (GM)	Yards (GM)	TDs (GM)	Long (GM)	100-Yd Games	
RUNNING BACKS	• • •			•		
.ogan Diggs	24 (MIZZ, 2023)	134 (MIZZ, 2023)	2 (OM, 2023)	34 (MIZZ, 2023)	3	
John Emery	18 (SC, 2020)	103 (VAN, 2020)	3 (A&M, 2022)	54 (ALA, 2020)	1	
Noah Cain	13 (UAB, 2022)	94 (UNM, 2022)	3 (UAB, 2022)	49 (UNM, 2022)	-	
Armoni Goodwin	12 (SOU, 2022)	85 (SOU, 2022)	2 (UNM, 2022)	47 (MSU, 2022)	-	
Frey Holly	6 (ARMY, 2023)	91 (ARMY, 2023)	1 (ARMY, 2023)	67 (ARMY, 2023)	-	
Josh Williams	18 (ARK, 2022)	118 (ARK, 2022)	1 (UF, 2023)	50 (UF, 2022)	2	
Kaleb Jackson	11 (GrSt., 2023)	62 (GrSt., 2023)	2 (GrSt., 2023)	21 (GrSt., 2023)	-	
Fre Bradford	9 (OM, 2020)	53 (OM, 2020)	1 (FSU, 2023)	4 (FSU, 2023)	-	
Other Rushers						
Jayden Daniels	23 (OM, 2022)	234 (UF, 2023)	3 (FLA, OM-2022)	85 (FL, 2023)	6	
Rickie Collins	3 (GrSt., 2023)	19 (GrSt., 2023)	-	13 (GrSt., 2023)	-	
	Attempts (GM)	Completions (GM)	Yards (GM)	TDs (GM)	Long (GM)	INT (GM)
QUARTERBACKS Jayden Daniels	45 (TENN, 2022)	32 (TENN, 2022)	414 (OM, 2023)	5 (GrSt., 2023)	86 (ARMY, 2023)	1 (1 1 2023)
Garrett Nussmeier	31 (ARK, 2022)	18 (ARK, 2021)	294 (UGA, 2022)	2 (PURD, 2022)	75 (PURD, 2022)	
Jarrell Nussineier	31 (ARK, 2021)	10 (ARK, 2021)	294 (UGA, 2022)	2 (PURD, 2022)	73 (PURD, 2022)	2 (300, 2022)
		Receptions (GM)	Yards (GM)	TDs (GM)	Long (GM)	100-Yard Games
NIDE RECEIVERS/TIG Aaron Anderson	HI ENDS				9 (AUB, 2023)	
Kyren Lacy		4 (ARMY, 2023) 4 (ARMY, 2023)	13 (ARMY, 2023) 111 (AUB-2023)	- 1 (AUB, 2023)	9 (AUB, 2023) 57 (AUB, 2023)	- 1
Shelton Sampson		4 (ARIVIT, 2023)		- I (AUB, 2023)	- -	-
Malik Nabers		- 13 (Miss.St., 2023)	- 239 (Miss.St., 2023)		- 75 (PURD, 2022)	
Brian Thomas		10 (OM, 2023)	150 (UF, 2023)	3 (OM, 2023)	86 (ARMY, 2023)	
		5 (SOU, 2023)	81 (Kan.St., 2023)	1 (Gr.St., 2023)		-
Chris Hilton		, , ,			01 (1101104) 2021)	-
Mac Markway		2 (Miss.St, 2023)	8 (Gr.St., 2023)	- 1 (PURD, 2022)	8 (GrSt., 2023)	-
Mason Taylor		6 (UGA, 2022)	88 (PURD, 2022)	T (PURD, 2022)	38 (OM, 2022)	-
Other Receivers Noah Cain		3 (TENN, 2022)	31 (TENN, 2022)	1 (UF, 2023)	20 (TENN, 2022)	-
		3 (OM, 2023)	30 (Miss.St, 2023)		18 (GrSt, 2023)	-
Logan Diggs					39 (AUB, 2023)	-
John Emery Josh Williams		4 (Utah St., 2019) 4 (MSU, 2022)	39 (AUB, 2022) 45 (UF, 2023)	1 (FLA, 2022) -	45 (UF, 2023)	-
Tre Bradford		1 (FSU, 2023)	55 (FSU, 2023)	- 1 (FLA, 2020)	55 (FSU, 2023)	-
Kaleb Jackson		2 (Miss.St, 2023)	15 (Miss.St, 2023)	- I (FLA, 2020)	9 (Miss.St, 2023)	
		2 (101155.51, 2023)	13 (191155.51, 2023)	-	9 (101155.51, 2023)	-
Field Goal History for		1		Career Punting fo		
/ear 120 20-29 3		•		Year No. Yards		+ FC BL LG
	-9 2-3 0-0	47 (UF)		2019 63 2485	39.4 18 5	24 0 61
	-5 2-3 0-1	48 (MIZZ)		2020 43 1839	42.8 12 10	15 0 59
FG Streak: 1				2021 58 2502		24 0 72
	Nuccod (Gyarda)			2022 49 2181	44.5 18 15	17 0 66
Last Miss: vs. Alabama	a (Misseu, 40 yarus)			2022 49 2101	41.3 6 2	7 0 65

Career PAT for Damian Ramos

Year	PAT	Pct.	FG	Pct.	LG	Pts.
2022	55-57	96.5%	10-14	71.4%	47	85
2023	58-58	100%	12-15	80%	48	94
PAT Str	eak: 70					
			/	- 1		

Last PAT Miss: vs. UAB, 3Q (2022)

TACKLERS

PLAYER, POS.	SOLO (G)	ASSIST (G)	TOTAL (G)	10+	TFL (G)	SACKS (G)
Maason Smith, DT	5 (MCN, 2021)	3 (KEN, 2021)	6 (MCN, 2021)		3.5 (MCN, 2021)	3 (MCN, 2021)
Omar Speights, LB	4 (UF, 2023)	9 (UF, 2023)	13 (UF, 2023)	10		
Ovie Oghoufo, DE	3 (FSU, 2023)	2 (UF, 2023)	4 (UF, 2023)		1 (ARMY, 2023)	
Greg Brooks, S	6 (TENN, 2022)	4 (FSU, 2023)	10 (TENN, 2022)	1	1 (PURD, 2022)	1 (UNM, 2022)
Harold Perkins, LB	8 (UGA, 2022)	7 (SOU, 2022)	10 (UGA,2022)	1	3 (ARK, 2022)	3 (ARK, 2022)
Major Burns, S	7 (ARK, 2023)	7 (OM, 2023)	12 (ARK, 2023)	2	2 (FSU, 2022)	1 (Miss.St, 2023)
Denver Harris, CB	5 (ARK, 2023)	1 (OM, 2023)	5 (ARK, 2023)			
Bradyn Swinson, DE	3 (FSU, 2023)	5 (ARMY, 2023)	5 (ARMY, 2023)		1 (UF, 2023)	1 (UF, 2023)
Andre' Sam, S	9 (OM, 2023)	5 (ALA, 2023)	14 (OM, 2023)	1	0.5 (FSU, 2023)	
Sage Ryan, S	4 (OM, 2023)	3 (ALA, 2023)	6 (ALA, 2023)		1 (Miss.St, 2023)	1 (Miss.St, 2023)
Mekhi Wingo, DE	6 (FSU, 2022)	3 (GrSt, 2023)	6 (FSU, 2022)		2 (PURD, 2022)	1.5 (OM, 2022)
Ryan Yaites, S	2 (MIZZ, 2023)	1 (MIZZ, 2023)	3 (MIZZ, 2023)			
Duce Chestnut, CB	4 (FSU, 2023)	2 (ARK, 2023)	4 (FSU, 2023)		1 (FSU, 2023)	
Zy Alexander, CB	7 (MIZZ, 2023)	3 (ARK, 2023)	8 (AUB, 2023)			
Javien Toviano, S	5 (UF, 2023)	6 (UF, 2023)	11 (UF, 2023)	1		
Greg Penn, LB	6 (ALA, 2023)	9 (ARK, 2023)	12 (ARK, 2023)	4	2.5 (ARK, 2022)	1.0 (ARMY, 2023)
Sai'vion Jones, DE	2 (OM, 2023)	5 (UF, 2023)	6 (UF, 2023)		1 (Miss.St, 2023)	1 (Miss.St, 2023)
Whit Weeks, LB	2 (ARK, 2023)	7 (OM, 2023)	9 (OM, 2023)		1.5 (OM, 2023)	0.5 (ARK, 2023)
Jacobian Guillory, DT	2 (PURD, 2022)	5 (FSU, 2023)	5 (UF, 2023)		1 (KanSt, 2021)	0.5 (CMich, 2021)
Paris Shand, DE	1 (ALA, 2023)	5 (AUB, 2023)	6 (AUB, 2023)		1.5 (AUB, 2023)	
Jordan Jefferson, DT	3 (ARMY, 2023)	4 (UF, 2023)	6 (UF, 2023)		1 (ARMY, 2023)	1 (GrSt, 2023)

Career Kickoffs for Nathan Dibert

43

ОВ

3

2

Year No. Yards TB

2022 60 3825 38

4918

2023 81

LSU TEAM STATISTICS Receiving Rushing Passing Kick Ret Punt Ret tot Date Opponent yds td yds td Ig c-a-i yds td Ig no. yds td Ig no. yds td lg off no. lg no. 09/03/2023 vs. Florida St. 22-37-1 0 0 -3 09/09/2023 Grambling St. 24-34-0 09/16/2023 at Mississippi St. З 31-37-0 09/23/2023 Arkansas 20-29-1 09/30/2023 at Ole Miss 27-38-0 10/07/2023 at Missouri 15-23-0 0 0 З 0 0 10/14/2023 20-27-1 Auburn 10/21/2023 18-27-0 Army 11/04/2023 at Alabama 20-34-1 11/11/2023 Florida 17-26-0 З 11/18/2023 Georgia St. 11/25/2023 Texas A&M LSU 354 2239 28 85 214 3363 31 86 214-312-4 3363 31 86 14 286 0 3 32 0 22 Opponents 356 1721 20 52 190 2438 17 63 190-312-9 2438 17 63 23 459 0 1 3

Games: 10 Avg/rush: 6.3 Avg/catch: 15.7 Pass effic: 189.4 KR avg: 20.4 PR avg: 10.7 All purpose avg/game: 602.7 Total offense avg/gm: 560.2

			Tack	les		Sacks	Fun	nble	Pass D)efense		blkd	PAT	Atte	mpts	off		
Date	Opponent	solo	ast	total	tfl-yds	no-yds	ff	fr-yds	int-yd	s qbh	brup	kick	kicks	rush	rcv	saf	t/o	pts
09/03/2023	vs. Florida St.	26	42	68	4.0-16	0-0	0	0-0	1-2	4	2	0	3-3	0	0	0	0	24
09/09/2023	Grambling St.	24	48	72	4.0-5	1-1	0	1-0	1-0	6	7	0	10-10	0	0	1	14	72
09/16/2023	at Mississippi St.	19	28	47	7.0-27	4-20	0	0-0	0-0	4	4	0	5-5	0	0	0	0	41
09/23/2023	Arkansas	32	48	80	6.0-33	4-27	2	0-0	2-0	3	3	0	4-4	0	0	0	0	34
09/30/2023	at Ole Miss	40	54	94	6.0-8	0-0	0	0-0	0-0	4	6	0	7-7	0	0	0	0	49
10/07/2023	at Missouri	35	16	51	5.0-22	2-16	1	0-0	2-17	3	2	0	5-5	0	1	0	14	49
10/14/2023	Auburn	32	40	72	6.0-25	2-9	0	0-0	0-0	2	6	0	6-6	0	0	0	0	48
10/21/2023	Army	27	44	71	5.0-18	1-7	1	1-0	3-88	1	3	0	8-8	0	0	0	17	62
11/04/2023	at Alabama	39	36	75	3.0-17	2-12	0	0-0	0-0	2	3	0	4-4	0	0	0	0	28
11/11/2023	Florida	37	54	91	5.0-22	4-12	2	1-0	0-0	3	6	0	7-7	0	0	0	0	52
11/18/2023	Georgia St.																	
11/25/2023	Texas A&M															1		
LSU		306	420	726	51.0-209	20-120	6	3-0	9-107	37	43	0	59-59	0	1	1	45	459
Opponents		301	420	721	30.0-124	20-88	4	3-0	4-28	16	32	0	32-32	2	2	0	28	289

Punting									Field Goals Kickoffs									
Date	Opponent	no.	yds	avg	long	blkd	tb	fc	50+	in20	m-a	long	blkd	no.	yds	avg	tb	ob
09/03/2023	vs Florida St.	3	135	45.0	65	0	0	0	1	2	1-1	36	0	4	203	50.8	2	0
09/09/2023	Grambling St.	0	0	0.0	0	0	0	0	0	0	0-0	0	0	11	658	59.8	3	0
09/16/2023	at Mississippi St.	2	77	38.5	40	0	0	1	0	0	2-2	41	0	8	491	61.4	4	0
09/23/2023	Arkansas	2	76	38.0	40	0	1	0	0	0	2-2	24	0	7	403	57.6	4	0
09/30/2023	at Ole Miss	3	130	43.3	49	0	0	1	0	1	0-1	0	0	8	466	58.3	6	0
10/07/2023	at Missouri	3	131	43.7	57	0	0	0	1	2	2-3	48	0	9	540	60.0	3	0
10/14/2023	Auburn	1	44	44.0	44	0	0	1	0	0	2-2	35	0	9	577	64.1	5	0
10/21/2023	Army	1	41	41.0	41	0	0	0	0	0	2-2	35	0	11	705	64.1	8	1
11/04/2023	at Alabama	2	73	36.5	40	0	0	2	0	0	0-1	0	0	5	292	58.4	1	0
11/11/2023	Florida	1	37	37.0	37	0	0	1	0	1	1-1	28	0	10	586	58.6	7	1
11/18/2023	Georgia St.																	
11/25/2023	Texas A&M																	
LSU		18	744	41.3	65	0	1	7	2	6	12-15	48	0	81	4918	60.7	43	2
Opponents		34	1535	45.1	73	0	1	19	9	13	9-14	50	0	56	3580	63.9	37	0

OPPONENT TEAM STATISTICS

			Rush	ing			Receiv	ving		Passing				Kic	k Ret			Pu	nt Re	et	tot
Date	Opponent	no.	yds	tď	lg	no.	yds	tď	lg	c-a-i	yds	td	lg	no.	yds	td	lg	no	. yds	td lg	off
09/03/2023	vs. Florida St.	34	135	2	17	24	359	4	44	24-32-1	359	4	44	1	0	0	0	0	0	ΟŌ	494
09/09/2023	vs. Grambling St.	29	163	0	36	15	157	1	34	15-31-1	157	1	34	7	93	0	18	0	0	0 0	320
09/16/2023	at Mississippi St.	21	94	1	52	12	107	1	22	12-29-0	107	1	22	3	102	0	39	0	0	0 0	201
09/23/2023	Arkansas	37	137	0	25	21	289	3	59	21-31-2	289	3	59	2	19	0	19	0	0	0 0	426
09/30/2023	at Ole Miss	49	317	3	43	26	389	4	63	26-39-0	389	4	63	2	18	0	18	1	3	03	706
10/07/2023	at Missouri	21	132	3	52	30	395	2	42	30-47-2	395	2	42	1	20	0	20	0	0	0 0	527
10/14/2023	Auburn	34	139	1	16	15	154	1	39	15-27-0	154	1	39	4	93	0	28	0	0	0 0	293
10/21/2023	Army	43	151	0	18	6	42	0	13	6-15-3	42	0	13	0	0	0	0	0	0	0 0	193
11/04/2023	at Alabama	46	288	6	23	15	219	0	42	15-23-0	219	0	42	4	88	0	30	0	0	0 0	507
11/11/2023	Florida	42	181	4	21	26	311	1	33	26-38-0	311	1	33	1	20	0	20	0	0	0 0	492
11/18/2023	Georgia St.																				
11/25/2023	Texas A&M																				
Opponents		356	1721	20	52	190	2438	5 17	63	190-312-9	2438	17	63	23	459	0	39	1	3	03	4159
LSU		354	2239	28	85	214	3363	31	86	214-312-4	3363	31	86	14	286	0	60	3	32	0 22	5602

Games: 10 Avg/rush: 4.8 Avg/catch: 12.8 Pass effic: 138.7 KR avg: 20.0 PR avg: 3.0 All purpose avg/game: 464.9 Total offense avg/gm: 415.9

			Tack	les		Sacks	Fu	mble	Pass De	fense		blkd	PAT	Atte	mpts	off		
Date	Opponent	solo	ast	total	tfl-yds	no-yds	ff	fr-yds	int-yds	qbh	brup	kick	kicks	rush	rcv	saf	t/o pts	
09/03/2023	vs Florida St.	33	32	65	5.0-31	4-26	0	1-0	1-0	1	6	0	6-6	0	0	0	7 45	
09/09/2023	Grambling St.	24	48	72	4.0-5	1-1	0	1-0	1-0	6	7	0	10-10	0	0	1	14 72	
09/16/2023	at Mississippi St.	30	70	100	6.0-22	2-13	0	0-0	0-0	2	2	0	2-2	0	0	0	0 14	
09/23/2023	Arkansas	25	34	59	2.0-9	2-9	0	0-0	1-15	1	2	0	2-2	0	1	0	0 31	
09/30/2023	at Ole Miss	37	38	75	4.0-19	3-15	1	1-0	0-0	4	5	0	5-5	1	0	0	7 55	
10/07/2023	at Missouri	27	50	77	3.0-15	2-4	2	0-0	0-0	1	4	0	4-4	1	0	0	0 39	
10/14/2023	Auburn	25	50	75	2.0-4	2-4	0	0-0	1-3	2	3	0	1-1	0	1	0	0 18	
10/21/2023	Army	25	42	67	2.0-7	1-6	0	0-0	0-0	2	1	0	0-0	0	0	0	0 0	
11/04/2023	at Alabama	29	24	53	1.0-4	1-4	0	0-0	1-10	2	6	0	6-6	0	0	0	7 42	
11/11/2023	Florida	27	32	59	3.0-7	2-4	0	1-0	0-0	1	2	0	5-5	0	0	0	7 35	
11/18/2023	Georgia St.																	
11/25/2023	Texas A&M																	
Opponents		301	420	721	30.0-124	20-88	4	3-0	4-28	16	32	0	32-32	2	2	0	28 289	
LSU		306	420	726	51.0-209	20-120	6	3-0	9-107	37	43	0	59-59	0	1	1	45	459

						Puntin	g				F	ield Goa	ls		Kick	offs		
Date	Opponent	no.	yds	avg	long	blkd	tb	fc	50+	in20	m-a	long	blkd	no.	yds	avg	tb	ob
09/03/2023	vs. Florida St.	2	95	47.5	51	0	0	2	1	1	1-1	33	0	8	502	62.8	4	0
09/09/2023	Grambling St.	4	176	44.0	47	0	0	2	0	1	1-2	23	0	4	242	60.5	0	0
09/16/2023	at Mississippi St.	7	302	43.1	50	0	0	5	1	2	0-0	0	0	3	195	65.0	3	0
09/23/2023	Arkansas	1	53	53.0	53	0	0	1	1	1	3-3	40	0	7	455	65.0	7	0
09/30/2023	at Ole Miss	2	83	41.5	42	0	0	2	0	0	2-2	48	0	10	646	64.6	8	0
10/07/2023	at Missouri	2	90	45.0	73	0	0	0	1	1	1-3	50	0	6	387	64.5	4	0
10/14/2023	Auburn	6	273	45.5	58	0	1	2	2	1	1-1	38	0	4	259	64.8	3	0
10/21/2023	Army	4	188	47.0	58	0	0	1	1	2	0-0	0	0	1	65	65.0	1	0
11/04/2023	at Alabama	1	50	50.0	50	0	0	1	1	1	0-2	0	0	7	449	64.1	2	0
11/11/2023	Florida	4	182	45.5	53	0	0	3	1	3	0-0	0	0	6	380	63.3	5	0
11/18/2023	Georgia St.																	
11/25/2023	Texas A&M																	
Opponents		34	1535	45.1	73	0	1	19	9	13	9-14	50	0	56	358	0 63.9	37	0
LSU		18	744	41.3	65	0	1	7	2	6	12-15	48	0	81	4918	60.7	43	2

UA-A TOTA FSU OSU MSU ARU MU ZAU RAW FLA GAL TAMU Greg Penn 27-41 68 0.3 2.3 1.2 2.10 6.5 4.2 2.3 2.4 2.4 2.5 2.3 2.4 2.4 2.5 2.4 <td< th=""><th>TACKLES</th><th></th><th></th><th></th><th></th><th></th><th></th><th></th><th></th><th></th><th></th><th></th><th></th><th></th><th></th></td<>	TACKLES														
Grég Penn 27-41 68 0-3 2-3 1-2 2-10 6-5 4-2 2-5 2-3 2-1 3-5 2-3 Harold Perkins 32-24 66 2-3 1-0 3-4 3-5 3-3 3-5 3-1 3-5 6-2 6-2 6-2 Omar Speights 15-33 48 3-5 0-3 2-3 2-0 8-0 6-2 4-1 DNP DNP Whit Weeks 12-26 38 - 1-3 2-6 2-7 2-7 4-0 1-0 0-3 2-1 DNP <														GAST	TAMU
Andre Sam 35-27 62 3-2 4-1 4-0 3-4 9-5 3-3 2-3 2-1 2-5 6-2 Harold Parkins 35-34 46 6-3 1-0 2-2 3-3 4-6 2-5 6-2 6-2 Ormar Speights 15-33 44 4-3 5-1 0-3 2-3 2-0 6-0 6-2 4-1 0-9 3-5 3-6 1-4 4-9 Zy Alexander 31-13 44 4-3 5-1 0-3 2-7 4-0 1-0 0-3 3-2 2 1-1 0-1 0-3 0-1 0-0 0-3 3-2 2 1-1 1-1 0-1 0-3 0-1 0-1 0-1 2-1 2-1 1-1 0-1 0-1 2-1 2-1 1-3 1-5 Jarcabian Jufferson 8-13 2-2 1-2 1-1 1-1 1-0 1-2 1-1 1-0 1-1 1-1 1-0 1-2 1-1												• •			
Harold Perkins 32-24 56 2-3 1-4 5 1-4 1-4 1-2 6-2 Omars Speights 15-33 44 4-3 5-1 0.73 2-0 8-0 6-2 4-1 DNP Whit Weeks 12-26 38 - 1-3 2-6 2-7 2-7 4-0 1-0 1-0 3-3 2-2 Bradyn Swinson 11-17 28 3-2 0-1 0-3 - 2-0 2-1 1-0 3-3 2-2 2-1 2-1 2-1 2-1 2-1 2-1 2-0 2-1 2-2 2-5 5-6 5-6 5-6 5-6 5-6 5-6 5-6 5-6 5-6 5-6 5-7 5-7 2-7 2-0 1-0 1-1					-		-			-	-				
Omar Speights 15-33 48 3-5 0.1 DNP DNP 1-3 DNP 3-5 3-6 1-4 4-9 Zy Alexander 31-13 44 4-3 5-1 0.3 2.3 2.0 8-0 6-2 4-11 DNP DNP Sage Ryan 16-13 2.9 0.3 - 2.1 1-0 3-4 3-0 1-0 1-3 2.2 2.1 0.10 1-0 3-3 2.2 2.1 0.10 3-3 2.2 2.1 0.4 3-3 0.1 2.2 2.1 0.5 2.1 2.1 2.1 0.4 2.2 2.5 5 5 Saivino Jones 6-18 2.4 1-0 0.3 2.1 2.2 1-2 1-2 0.1 1.4 2.2 2.6 5 6 1 1.4 2.2 2.0 1.1 1.1 1.2 2.1 2.0 1.4 2.2 1.4 2.1 2.0 1.1 1.1															
Zy Alexander 31-3 44 4-3 5.1 0.3 2.3 2.0 8-0 6-2 4-1 DNP DNP Sage Ryan 16-13 29 0.3 - 2.1 1-0 3-4 3.0 1-0 3.3 2.2 Bradyn Swinson 11-17 28 3.2 0.1 0.3 - 2.0 2.1 0.5 2.1 2.1 2.1 Javien Toviano 13-11 24 - 1-1 0.03 - 2.0 1-0 4.3 0.1 2.4 2.5 5-5 Salvion Jones 6-18 24 1.0 0.2 - - 1-2 1-2 0.4 3.3 0.3 1-4 Jacobian Guillory 2-20 22 1.3 0.3 2.1 2.2 2.0 DNP DNP <td></td> <td></td> <td></td> <td></td> <td></td> <td></td> <td></td> <td></td> <td></td> <td></td> <td></td> <td></td> <td></td> <td></td> <td></td>															
White Weeks 12-26 38 - 1-3 2-6 2-7 2-7 4-0 1-0 3-3 - DNP Sage Ryan 16-13 29 0-3 - 2-0 2-1 0-5 2-2 2-1 0-5 2-1 2-1 0-5 2-1 2-1 0-5 2-1 2-2 2-1 2-1 2-2 2-1 2-2 2-1 2-2 2-1 2-2 2-1 2-2 2-1 2-2 2-1 2-2 2-1 2-2 2-1 2-2 2-1 2-2 2-1 2-2 2-1 2-2 2-1 2-2 2-1 2-1 2-1 2-1 2-1 2-1 2-1 2-1 2-1 2-1 <td< td=""><td>Omar Speights</td><td>15-33</td><td>48</td><td>3-5</td><td>0-1</td><td>DNP</td><td>DNP</td><td>1-3</td><td>DNP</td><td></td><td>3-6</td><td>1-4</td><td>-</td><td></td><td></td></td<>	Omar Speights	15-33	48	3-5	0-1	DNP	DNP	1-3	DNP		3-6	1-4	-		
Sage Ryan 16.13 29 0.3 2.1 10 3.4 3.0 10 3.3 2.2 Bradyn Swinson 11-17 28 3.2 0.1 0.3 0.3 - 2.0 2.1 0.5 2.1 2.1 Javien Toviano 13-11 24 - 1.1 0.2 - - 1.0 0.4 3.3 0.1 2.4 Javien Toviano 13-11 24 - 1.1 0.2 - - 1.0 1.0 5.2 5.6 Salvion Jones 6-18 24 1.0 0.3 1.0 0.4 2.0 - 1.4 2.2 0.1 1.4 2.2 1.4 2.2 1.4 2.2 1.4 2.2 1.4 1.4 0.1 1.4 0.1 0.1 0.1 0.1 0.1 0.1 1.4 0.1 0.1 0.1 1.4 0.2 2.0 0.1 1.1 1.4 2.2 0.1 1				4-3	5-1	0-3		2-0	8-0	6-2		DNP	DNP		
Bradyn Swinson 11-17 28 3-2 0-1 0-3 0-1 0-0 0-1 0-0 0-1 100 0-4 3-3 0-1 2-1 Jordan Jefferson 13-11 24 1-1 0-2 - - 1-0 1-0 5-2 5-6 Saivion Jones 6-18 24 1-0 0-3 1-0 0-4 2-0 - 1-0 0-2 1-3 1-5 Oxie Oghouf 10-13 23 3-0 0-2 1-2 1-2 0-1 0-2 1-4 2-2 Mekhi Wingo 9-13 22 1-3 0-3 2-1 2-2 0-1 1-2 0-1 0-1 1-1 1-0 0-2 0-1 1-1 1-0 2-2 0-1 1-2 0-1 0-1 1-1 1-0 2-2 0-1 1-1 1-0 1-1 1-1 0-1 1-2 0-1 1-0 1-1 1-0 1-1 1-1 1-0 1-1	Whit Weeks	12-26	38	-	1-3		2-7	2-7	4-0	1-0	0-3	-	DNP		
Jordán Jefferson 8-20 28 1-1 1-2 0-1 0-3 0-1 1-0 0-4 3-3 0-1 2-4 Javien Toviano 13-11 24 - 1-1 0-2 - - 1-0 1-0 5-5 Saivion Jones 6-18 24 1-0 0-3 1-0 0-4 2-0 0-1 1-5 0-0 Ovie Oghoufo 10-13 22 3-0 0-2 - - 1-2 2-0 1-4 2-2 Mekhi Wingo 9-13 22 0-5 0-1 - 0-1 1-3 0-3 1-4 Mason Smith 6-11 17 DNP 1-1 1-1 0-2 2-2 0-1 1-1 1-2 0-1 1-1 1-2 0-1 1-1 1-2 0-1 1-1 1-2 0-1 1-1 1-2 0-1 1-1 1-2 0-1 1-1 1-2 0-1 1-1 1-2 0-1 1-1 1-2 0-1 0-1 1-1 1-2 0-1 0-1 1-1 1-2	Sage Ryan	16-13	29	0-3	-	2-1	1-0	3-4	3-0	1-0	1-0	3-3	2-2		
Javien Toviano 13-11 24 - 1-1 0-2 - - 1-0 1-0 5-2 5-6 Saivion Jones 6-18 24 1-0 0-3 1-0 0-4 2-0 - 0-1 0-2 1-3 1-5 Mekhi Wingo 9-13 22 1-3 0-3 2-1 2-2 1-2 0-1 0-2 0-1 1-4 2-2 Mekhi Wingo 9-13 22 1-3 0-3 2-1 1-0 0-2 - 0-1 1-5 0-3 1-4 Mason Smith 6-11 17 DNP 1-0 - 2-1 0-1 1-0 1-1 1-0 - 0-1 1-2 0-1 1-1 1-0 - 0-1 1-2 0-1 1-1 1-0 - 0-1 1-2 0-1 1-0 1-1 1-0 0-1 - 0-1 1-0 0-1 1-0 1-1 1-0 0-1 1-0 0-1	Bradyn Swinson	11-17	28	3-2	0-1	0-3	0-3	-	2-0	2-1	0-5	2-1	2-1		
Saivan Jones 6-18 24 1-0 0-3 1-0 0-4 2-0 - 0-1 0-2 1-3 1-5 Ovie Oghoufo 10-13 23 3-0 0-2 - - 1-2 1-2 0-1 2-0 DNP DNP DNP Machi Wingo 9-13 22 0-5 0-1 -2 1-1 1-0 2-0 DNP DNP DNP Jacobian Guillory 2-20 22 0-5 0-1 - 1-1 1-2 2-0 0-1 1-1 1-1 Paris Shand 5-9 14 0-1 - 1-1 1-0 - 2-1 0-1 - 0-1 1-1 Ryan Yates 5-6 11 - 1-1 1-0 - 2-1 0-1 - 1-1 2-2 - 0-1 1-1 1-1 2-2 - 0-1 - 1-3 0-1 1-1 1-1 - 0-1 1-1 1-1 - 0-1 0-1 - 1-3 0-1 N N N </td <td>Jordan Jefferson</td> <td>8-20</td> <td>28</td> <td>1-1</td> <td>1-2</td> <td>0-1</td> <td>0-3</td> <td>0-1</td> <td>1-0</td> <td>0-4</td> <td>3-3</td> <td>0-1</td> <td>2-4</td> <td></td> <td></td>	Jordan Jefferson	8-20	28	1-1	1-2	0-1	0-3	0-1	1-0	0-4	3-3	0-1	2-4		
Ovie Oghoufo 10-13 23 3-0 0-2 - - 1-2 1-2 1-2 0-1 1-4 2-2 Mekhi Wingo 9-13 22 1-3 0-3 2-1 2-2 1-2 0-1 1-2 0-0 DNP DNP DNP Jacobian Guillory 2-20 22 0-5 0-1 1-1 1-0 0-2 2-0 0-1 1-3 0-3 1-4 Mason Smith 6-11 17 DNP 1-1 1-0 - 0-1 1-1 1-0 1-1 0-1 - 0-1 1-1 1-1 1-1 0-1 - 0-1 1-1 1-1 1-1 0-1 - 0-1 1-1 1-1 1-1 0-1 1-1 1-1 0-1 1-1 1-1 0-1 1-1 1-1 1-1 1-1 1-1 1-1 1-1 1-1 1-1 1-1 1-1 1-1 1-1 1-1 1-1 1-1 1-1 <td>Javien Toviano</td> <td>13-11</td> <td>24</td> <td>-</td> <td>1-1</td> <td>0-2</td> <td>-</td> <td>-</td> <td>-</td> <td>1-0</td> <td>1-0</td> <td>5-2</td> <td>5-6</td> <td></td> <td></td>	Javien Toviano	13-11	24	-	1-1	0-2	-	-	-	1-0	1-0	5-2	5-6		
Mekhi Wingo 9-13 22 1-3 0-3 2-1 2-2 1-2 1-0 DNP DNP DNP Jacobian Guilloy 2-20 22 0-5 0-1 -0 0-1 1-3 0-3 1-4 Maason Smith 6-11 17 DNP 1-0 1-1 0-2 2-2 0-1 1-3 0-3 1-4 Maason Smith 6-11 7 DNP 1-0 1-1 0-2 2-2 0-1 1-2 0-1 1-1 Paris Shand 5-9 14 0-1 - 1-1 - 2-1 0-2 - 0-1 1-1 Ashton Stamps 6-3 9 - 1-1 - - 4-2 - 0-1 1-1 0-2 1-1 1-1 - 0-1 0-2 1-1 1-1 - 0-1 0-2 1-1 1-1 - 0-1 0-1 0-2 1-1 0-1 0-2 1-1	Sai'vion Jones	6-18	24	1-0	0-3	1-0	0-4	2-0	-	0-1	0-2	1-3	1-5		
Jacobian Guillory 2-20 22 0-5 0-1 - 0-1 0-2 - 0-1 1-3 0-3 1-4 Maason Smith 6-11 17 DNP 1-0 1-1 1-1 0-2 2-2 0-1 1-2 0-1 0-1 Paris Shand 5-9 14 0-1 - 1-5 10 1-0 1-1 Ryan Yaites 5-6 11 - - 1-1 10 - 2-1 0-1 - 1-1 West Weeks 1-10 11 - - 1-1 1-0 - 2-2 - 0-2 - 0-1 1-1 Ashton Stamps 6-3 9 DNP 2-2 - 2-0 - - 0-2 1-1 1-1 - 0-2 1-1 1-1 - 0-1 1-1 1-1 - 0-1 0-1 - 0-2 1-1 1-1 1-1 1-1 0-1 0-1 1-1 1-1 0-1 0-1 1-1 1-1 0-1 0-1 0-1	Ovie Oghoufo	10-13	23	3-0	0-2	-	-	1-2	1-2	0-1	2-0	1-4	2-2		
Maason Smith 6-11 17 DNP 1-0 1-1 1-1 0-2 2-2 0-1 1-2 0-1 0-1 Paris Shand 5-9 14 0-1 - 1-0 0-1 0-1 - 1-0 1-1 Paris Shand 5-6 11 - - 1-1 1-0 - 1-5 1-0 1-0 1-1 - 0-1 1-1 West Weeks 1-10 11 - 1-5 0-2 - - 0-1 1-1 Ashton Stamps 6-3 9 DNP 2-2 - - 0-2 - 0-1 0-1 Derishard Momack 4-5 9 DNP 2-2 - 0-0 - 0-2 1-1 1-1 1-1 - Greg Brooks 1-7 8 0-4 1-3 DNP	Mekhi Wingo	9-13	22	1-3	0-3	2-1	2-2	1-2	1-2	2-0	DNP	DNP	DNP		
Maason Smith 6-11 17 DNP 1-0 1-1 1-1 0-2 2-2 0-1 1-2 0-1 0-1 Paris Shand 5-9 14 0-1 - 1-0 0-1 0-1 - 1-0 1-1 Paris Shand 5-6 11 - - 1-1 1-0 - 1-5 1-0 1-0 1-1 - 0-1 1-1 West Weeks 1-10 11 - 1-5 0-2 - - 0-1 1-1 Ashton Stamps 6-3 9 DNP 2-2 - - 0-2 - 0-1 0-1 Derishard Momack 4-5 9 DNP 2-2 - 0-0 - 0-2 1-1 1-1 1-1 - Greg Brooks 1-7 8 0-4 1-3 DNP	Jacobian Guillory	2-20	22	0-5	0-1	-	0-1	0-2	-	0-1	1-3	0-3	1-4		
Paris Shand 5-9 14 0-1 - 1-0 0-1 0-1 - 1-5 1-0 1-0 1-1 Ryan Yaites 5-6 11 - - 1-1 1-0 - 2-1 0-1 - 0-1 1-2 West Weeks 1-10 11 - 1-5 0-2 - - 0-1 - 0-1 1-2 Ashton Stamps 6-3 9 - 1-1 - - 4-2 0.NP DNP DNP 0-1 - 0-2 - 0-1 DarShawn Womack 4-5 9 DNP 2-2 - 2-0 - - 0-2 1-1 1-1 - - 0-2 1-1 1-1 - - 0-2 1-1 1-1 - - 0-2 1-1 1-1 - 0-1 - 1-3 - DNP				DNP	1-0	1-1	1-1	0-2	2-2	0-1			0-1		
West Weeks 1-10 11 - 1-5 0-2 - - 0-2 - - 0-1 Ashton Stamps 6-3 9 - 1-1 - - 4-2 - DNP DNP - 1-0 Da'Shawn Womack 4-5 9 DNP 2-2 - - 0-2 - 0-1 - 0-2 - 0-1 Princeton Malbrue 2-7 9 - 0-2 - 0-1 - 0-2 1 1-1 - Greg Brooks 1-7 8 0-4 1-3 DNP DNP <t< td=""><td>Paris Shand</td><td>5-9</td><td>14</td><td>0-1</td><td>-</td><td>1-0</td><td>0-1</td><td>0-1</td><td>-</td><td>1-5</td><td></td><td>1-0</td><td>1-1</td><td></td><td></td></t<>	Paris Shand	5-9	14	0-1	-	1-0	0-1	0-1	-	1-5		1-0	1-1		
Ashton Stamps 6-3 9 - 1-1 - - 4-2 - DNP DNP - 1-0 Da'Shawn Womack 4-5 9 DNP 2-2 - 2-0 - - 0-2 - 0-1 Frinceton Malbrue 2-7 9 - 0-2 - 0-1 - 0-2 - DNP <	Rvan Yaites	5-6	11	-	-	1-1	1-0	-	2-1	0-1	-	0-1	1-2		
Ashton Stamps 6-3 9 - 1-1 - - 4-2 - DNP DNP - 1-0 Da'Shawn Womack 4-5 9 DNP 2-2 - 2-0 - - 0-2 - 0-1 Frinceton Malbrue 2-7 9 - 0-2 - 0-1 - 0-2 - DNP <	,		11	-	1-5			-			-	-			
Da'Shawn Womack 4-5 9 DNP 2-2 - 2-0 - - 0-2 - 0-1 Princeton Malbrue 2-7 9 - 0-2 - - 0-1 - 0-2 1-1 1-1 - Greg Brooks 1-7 8 0-4 1-3 DNP				-			-	4-2	-		DNP	-			
Princeton Malbrue 2-7 9 - 0-2 - - 0-1 - 0-2 1-1 1-1 - Greg Brooks 1-7 8 0-4 1.3 DNP	•		9	DNP	2-2	-	2-0	-	-		0-2	-	0-1		
Greg Brooks 1-7 8 0-4 1-3 DNP						-		0-1	-	0-2		1-1			
Deriver Harris 6-1 7 DNP - 1-0 5-0 0-1 DNP - DNP DNP DNP DNP DNP Laterrance Welch 2-5 7 - 0-1 -1 - 1-3 - DNP DNP DNP DNP DNP Jeremiah Hughes 1-4 5 - 0-1 - - - 1.1 0-1 0-1 0-1 Agen Robinson 1-2 3 DNP			-	0-4	-	DNP	DNP	DNP	DNP	-			DNP		
Laterrance Welch 2-5 7 - 0-1 - 1-3 - DNP DNP DNP DNP DNP Duce Chestnut 4-2 6 4-0 - - 0-2 DNP DNP DNP DNP DNP DNP Jeremiah Hughes 1-4 5 - 0-1 - - - 1-1 - 0-1 0-1 Ryan Robinson 1-2 3 DNP 1.1 DNP			7	DNP		1-0		0-1					DNP		
Duce Chestnut4-264-00-2DNPDNPDNPDNPDNPDNPDNPJeremiah Hughes1-45-0-11-0-10-1Ryan Robinson1-23DNPDNPDNPDNPDNPDNPDNPDNPDNPDNPDNPChristian Brathwaite0-33DNPDNPDNPDNPDNPDNP0-10-2DNPJordan Allen1-12DNPDNPDNPDNPDNP1-1DNP0-1Jayden Daniels0-220-10-1DNPJayden Daniels0-22DNP0-1DNPDNPDNPDNPDNPDNPDNPDNPDNPJayden Daniels0-22DNP0-1DNPDNPDNPDNPDNPDNPDNPJayden Daniels0-22DNP0-1DNPDNPDNPDNPDNPDNPDNPJalen Lee0-22DNP0-1DNPDNPDNPDNPDNPDNPDNPDNPJalen Lee0-22-0-10-1DNPDNPDNP-1-0Mason Taylor1-01DNPDNPDNPDNPDNPDNPDNPDNP <t< td=""><td></td><td></td><td>7</td><td></td><td>0-1</td><td></td><td></td><td>1-3</td><td></td><td>DNP</td><td>DNP</td><td></td><td></td><td></td><td></td></t<>			7		0-1			1-3		DNP	DNP				
Jeremiah Hughes 1-4 5 - 0-1 - - - - 1-1 - 0-1 0-1 0-1 Ryan Robinson 1-2 3 DNP 1-1 DNP				4-0	-		0-2		DNP						
Ryan Robinson1-23DNP1-1DNPDNPO-1-DNPDNPDNPDNPDNPChristian Brathwaite0-33DNPDNPDNPDNPDNPDNPDNPDNPJordan Allen1-12DNPDNPDNPDNPDNPDNPDNP1-00-1Tygee Hill1-12DNP-DNPDNPDNPDNP1-1DNPJayden Daniels0-220-10-1-Fitzgerald West0-22DNP0-1DNPDNPDNPDNPDNPDNPDNPJalen Lee0-22DNP0-1DNPDNPDNPDNPDNPDNPDNPJalen Lee0-22-0-10-1DNPDNPDNPDNPDNPDNPAthan Dibert1-011-0Mason Taylor1-011-0Jaxon Howard0-11PNPDNPDNPDNPDNPDNPDNPDNPDNPJaxon Taylor1-11Jaxon Howard0-11					0-1	-									
Christian Brathwaite 0-3 3 DNP DNP DNP DNP DNP DNP DNP O-1 0-2 DNP - - Jordan Allen 1-1 2 DNP DNP DNP DNP DNP DNP DNP DNP - - 1-0 0-1 Tygee Hill 1-1 2 DNP - DNP DNP DNP DNP 1-1 - - DNP Jayden Daniels 0-2 2 - - - 0-1 - - 0-1 DNP Fitzgerald West 0-2 2 DNP 0-1 DNP DNP <t< td=""><td>3</td><td></td><td>-</td><td></td><td></td><td>DNP</td><td>DNP</td><td>0-1</td><td>-</td><td></td><td>DNP</td><td>-</td><td>-</td><td></td><td></td></t<>	3		-			DNP	DNP	0-1	-		DNP	-	-		
Jordan Allen1-12DNP <td></td> <td></td> <td></td> <td></td> <td></td> <td></td> <td></td> <td></td> <td></td> <td></td> <td></td> <td></td> <td></td> <td></td> <td></td>															
Tygee Hill 1-1 2 DNP - DNP DNP DNP DNP 1-1 - - DNP Jayden Daniels 0-2 2 - - 0-1 - - 0-1 - Fitzgerald West 0-2 2 DNP 0-1 DNP													0-1		
Jayden Daniels 0-2 2 - - 0-1 - - 0-1 - 0-1 - - 0-1 - - 0-1 - - 0-1 - - 0-1 - - 0-1 - - 0-1 - - 0-1 - - 0-1 - - 0-1 - - 0-1 DNP DNP<															
Fitzgerald West0-22DNP0-1DNP<	75														
Bryce Langston0-22DNP0-2DNPDNPDNPDNPDNPDNPDNPDNPJalen Lee0-22-0-10-1DNP-DNPDNPDNPDNPKylin Jackson1-01DNPDNPDNPDNPDNPDNPNathan Dibert1-011-0Mason Taylor1-01DNPDNPDNPDNP-1-0Quency Wiggins1-01DNPDNPDNPDNP-1-0Brian Thomas0-110-1-Jaxon Howard0-110-1Kaleb Jackson0-110-1Lane Blue0-11DNPONPDNPDNPDNPDNPDNPDNPDNPJake Ibieta0-11DNP0-1DNPDNPDNPDNPDNPDNPDNPMiles Frazier0-110-1							-								
Jalen Lee 0-2 2 - 0-1 0-1 DNP - DNP DNP <td></td> <td></td> <td></td> <td></td> <td></td> <td></td> <td></td> <td></td> <td></td> <td></td> <td></td> <td></td> <td></td> <td></td> <td></td>															
Kylin Jackson1-01DNPDNPDNPDNPDNPDNP-1-0Nathan Dibert1-011-0Mason Taylor1-01DNP1-0Quency Wiggins1-01DNP-DNPDNPDNPDNPDNPDNPDNPBrian Thomas0-110-1-Jaxon Howard0-110-1Kaleb Jackson0-110-1Jake Ibieta0-11DNPONPDNPDNPDNPDNPDNPDNPMiles Frazier0-110-1	, ,														
Nathan Dibert 1-0 1 - - - - 1-0 1-0 - - - 1-0 - - - - 1-0 - 0-1 - <td></td> <td></td> <td></td> <td></td> <td>-</td> <td></td>					-										
Mason Taylor1-01DNP1-0Quency Wiggins1-01DNP-DNPDNPDNPDNPDNPDNPDNPDNPBrian Thomas0-110-1-Jaxon Howard0-11-0-10-1-Kaleb Jackson0-110-1Lane Blue0-11DNP0NPDNPDNPDNPDNPDNPJake Ibieta0-11DNP0-1DNPDNPDNPDNPDNPMiles Frazier0-110-1	,														
Quency Wiggins1-01DNP-DNPDNPDNPDNP-1-0DNPDNPDNPBrian Thomas0-110-1-Jaxon Howard0-11-0-1-DNPDNPDNPDNPDNPDNPKaleb Jackson0-110-1Lane Blue0-11DNP0-1DNPDNPDNPDNPDNPDNPJake Ibieta0-11DNP0-1DNPDNPDNPDNPDNPDNPMiles Frazier0-110-1															
Brian Thomas0-110-1-Jaxon Howard0-11-0-1-DNPDNPDNPDNPDNPDNPKaleb Jackson0-110-1Lane Blue0-11DNP0-1DNPDNPDNPDNPDNPDNPJake Ibieta0-11DNP0-1DNPDNPDNPDNPDNPDNPMiles Frazier0-110-1	,														
Jaxon HowardO-11-O-1-DNPDNPDNPDNPDNPDNPKaleb JacksonO-11Lane BlueO-11DNPO-1DNPDNPDNPDNPDNPDNPDNPJake IbietaO-11DNPO-1DNPDNPDNPDNPDNPDNPMiles FrazierO-110-1	,														
Kaleb Jackson 0-1 1 - - - 0-1 -			-												
Lane Blue0-11DNP0-1DNPDNPDNPDNPDNPDNPDNPJake Ibieta0-11DNP0-1DNPDNPDNPDNPDNPDNPMiles Frazier0-110-1															
Jake Ibieta 0-1 1 DNP 0-1 DNP DNP DNP DNP DNP DNP DNP DNP Miles Frazier 0-1 1 0-1									-						
Miles Frazier 0-1 1 0-1															
			-									DNP			
Dylan Carpenter 0-1 1 DNP DNP DNP DNP DNP DNP O-1 DNP -		-					-					-			
	Dylan Carpenter	0-1	1	DNP	DNP	DNP	DNP	DNP	DNP	DNP	0-1	DNP	-		

TACKLES FOR LOSS

	UA-A	TOTAL	FSU	GSU	MSU	ARK	ОМ	MIZZ	AUB	ARMY	ALA	FLA	GAST	TAMU
Harold Perkins	9-2	10.0	-	-	2.0-4	1.5-11	1.0-3	1.0-3	2.0-9	0.5-2	1.0-9	1.0-6		
Bradyn Swinson	4-3	5.5	1.0-6	-	-	0.5-1	-	1.0-26	1.0-12	1.0-2	-	1.0-3		
Paris Shand	4-2	5.0	-	-	1.0-5	-	0.5-0	-	1.5-1	-	1.0-3	1.0-1		
Jordan Jefferson	4-2	5.0	1.0-4	1.0-1	-	0.5-2	-	1.0-1	-	1.0-1	-	0.5-1		
Greg Penn	3-2	4.0	-	0.5-0	-	1.0-5	-	-	0.5-1	1.0-7	1.0-5	-		
Sage Ryan	2-3	3.5	-	-	1.0-1	-	2.0-2	-	-	-	-	0.5-5		
Maason Smith	2-2	3.0	DNP	1.0-2	-	-	0.5-0	1.0-6	-	0.5-2	-	-		
Mekhi Wingo	2-2	3.0	-	0.5-0	1.0-7	0.5-4	-	-	1.0-2	DNP	DNP	DNP		
Whit Weeks	2-2	3.0	-	-	-	0.5-4	1.5-2	1.0-2	-	-	-	DNP		
Sai'vion Jones	1-3	2.5	-	1.0-2	1.0-7	-	-	-	-	-	-	0.5-1		
Major Burns	1-1	1.5	-	-	1.0-3	-	-	-	-	-	-	0.5-5		
Ovie Oghoufo	1-0	1.0	-	-	-	-	-	-	-	1.0-4	-	-		
Da'Shawn Womack	1-0	1.0	DNP	-	-	1.0-5	-	-	-	-	-	-		
Duce Chestnut	1-0	1.0	1.0-4	-	-	-	DNP	DNP	DNP	DNP	DNP	DNP		
Andre Sam	0-2	1.0	0.5-1	-	-	0.5-1	-	-	-	-	-	-		
Greg Brooks	0-1	0.5	0.5-1	-	DNP	DNP	DNP	DNP	DNP	DNP	DNP	DNP		
Laterrance Welch	0-1	0.5	-	-	-	-	0.5-1	-	DNP	DNP	DNP	-		

LSU'S 20-YARD PLAYS

Play Breakdown

Pass	
Rush	
TOTAL	

By Game

FSU	vs. FSU
. GSU9	vs. GSU
. MSU	vs. MSU
. ARK	vs. ARK
. OM	vs. OM
. MIZ	vs. MIZ
. AUB	vs. AUB
. AWP8	vs. AWP
. ALA	vs. ALA
5. FLA	vs. FLA

By Quarter

1st	
2nd	
3rd	
4th	
Overtime	0

Rushing

Jayden Daniels	16
Logan Diggs	4
Josh Williams	2
Kaleb Jackson	1
Trey Holly	1

Passing

Jayden Daniels	Э
Garrett Nussmeier	3

Receiving

Malik Nabers	30
Brian Thomas	15
Kyren Lacy	9
Chris Hilton	2
Mason Taylor	2
Josh Williams	
Tre Bradford	1
John Emery	1

20 or More Touchdowns

8
3
2
1
1

20-Plus Yard Plays of 2023

		Plays of 2023		
YARDS	TYPE	PLAYER	OPP.	QTR.
86	Pass	Brian Thomas from Jayden Daniels*	AWP	1
85	Rush	Jayden Daniels*	FLA	2
75	Pass	Brian Thomas from Jayden Daniels*	FSU	4
67	Rush	Trey Holly*	AWP	4
57	Pass	Kyren Lacy from Jayden Daniels for a first down	AUB	3
55	Pass	Tre Bradford from Jayden Daniels for a first down	FSU	1
55	Rush	Jayden Daniels for a first down	OM	2
52	Pass	Brian Thomas from Jayden Daniels for a first down	FLA	3
51	Pass	Malik Nabers from Garrett Nussmeier*	AWP	3
51	Rush	Jayden Daniels*	FLA	3
49	Pass	Brian Thomas from Jayden Daniels*	ARK	2
49	Pass	Brian Thomas from Jayden Daniels*	ARK	3
49	Pass	John Emery from Jayden Daniels for a first down	AUB	1
48	Pass	Malik nabers from Jayden Daniels for a first down	MSU	2
47	Pass	Chris Hilton from Jayden Daniels*	GSU	1
46	Pass	Malik Nabers from Jayden Daniels*	ALA	1
45	Pass	Malik Nabers from Jayden Daniels*	MSU	4
45	Pass	Josh Williams from Jayden Daniels for a first down	FLA	3
44	Pass	Malik Nabers from Jayden Daniels for a first down	FLA	4
42	Pass	Chris Hilton from Jayden Daniels for a first down	OM	4
42	Pass	Brian Thomas from Jayden Daniels*	MIZ	3
41	Rush	Josh Williams for a first down	ARK	2
41	Pass	Brian Thomas from Jayden Daniels for a first down	FLA	2
40	Rush	Jayden Daniels for a first down	FSU	2
40	Rush	Jayden Daniels for a first down	ALA	2
40 39	Pass	Malik Nabers from Jayden Daniels for a first down	OM	2
				1
39	Pass	Malik Nabers from Jayden Daniels for a first down	MIZ	
38	Pass	Kyren Lacy from Jayden Daniels for a first down	GSU	2
38	Pass	Josh Williams from Jayden Daniels for a first down	AWP	2
38	Pass	Malik Nabers from Jayden Daniels for a first down	FLA	1
38	Rush	Jayden Daniels for a first down	FLA	2
37	Pass	Brian Thomas from Jayden Daniels*	FLA	4
36	Pass	Malik Nabers from Jayden Daniels for a first down	ARK	4
35	Rush	Josh Williams for a first down	FSU	2
35	Pass	Malik Nabers from Jayden Daniels for a first down	MIZ	4
35	Rush	Jayden Daniels*	MIZ	4
35	Rush	Logan Diggs for a first down	AUB	1
34	Pass	Brian Thomas from Jayden Daniels*	OM	4
34	Rush	Logan Diggs for a first down	MIZ	2
33	Pass	Kyren Lacy from Jayden Daniels for a first down	FSU	1
33	Pass	Malik Nabers from Jayden Daniels*	MSU	2
32	Pass	Malik Nabers from Jayden Daniels for a first down	MSU	1
31	Rush	Jayden Daniels for a first down	MIZ	4
30	Pass	Malik Nabers from Jayden Daniels for a first down	GSU	1
				3
30	Pass	Malik Nabers from Jayden Daniels for a first down	ALA	
29	Pass	Malik Nabers from Garrett Nussmeier for a first down		3
29	Pass	Malik Nabers from Jayden Daniels*	OM	2
29	Pass	Malik Nabers from Jayden Daniels*	MIZ	4
29	Pass	Malik Nabers from Jayden Daniels*	AUB	1
28	Pass	Brian Thomas from Jayden Daniels for a first down	AWP	1
28	Rush	Jayden Daniels for a first down	ALA	2
28	Rush	Jayden Daniels for a first down	ALA	2
27	Rush	Jayden Daniels for a first down	MIZ	3
27	Pass	Malik Nabers from Garrett Nussmeier for a first down	ALA	4
27	Rush	Jayden Daniels for a first down	FLA	3
26	Pass	Brian Thomas from Jayden Daniels for a first down	GSU	1
26	Pass	Malik Nabers from Jayden Daniels*	MSU	1
26	Pass	Brian Thomas from Jayden Daniels for a first down	ARK	2
26	Rush	Jayden Daniels for a first down	AUB	1
26	Pass	Malik Nabers from Jayden Daniels*	AWP	2
26	Pass	Kyren Lacy from Jayden Daniels*	ALA	2
20 25		Kyren Lacy from Jayden Daniels*		3
	Pass		AUB	
24	Rush	Jayden Daniels for a first down	ALA	1
23	Pass	Brian Thomas from Jayden Daniels for a first down	GSU	2
23	Rush	Jayden Daniels for a first down	MSU	3
23	Pass	Malik Nabers from Jayden Daniels for a first down	OM	1
23	Rush	Jayden Daniels for a first down	AUB	4
23	Pass	Malik Nabers from Jayden Daniels for a first down	AWP	2
23	Pass	Brian Thomas from Jayden Daniels for a first down	ALA	2
22	Pass	Malik Nabers from Jayden Daniels for a first down	ARK	1
22	Pass	Kyren Lacy from Jayden Daniels for a first down	OM	3
22	Pass	Mason Taylor from Jayden Daniels for a first down	OM	4
22	Pass	Kyren Lacy from Jayden Daniels for a first down	AUB	2
22	Pass	Malik Nabers from Jayden Daniels	AUB	4

LSU'S 20-YARD PLAYS

Play Breakdown

Pass	
Rush	
TOTAL	

By Game

vs. FSU	6
vs. GSU	9
vs. MSU	6
vs. ARK	9
vs. OM	9
vs. MIZ	
vs. AUB	9
vs. AWP	8
vs. ALA	10
vs. FLA	

By Quarter

1st	
2nd	
3rd	
4th	
Overtime	0

Rushing

16
4
2
1
1

Passing

Jayden Daniels	59
Garrett Nussmeier	3

Receiving

Malik Nabers	
Brian Thomas	15
Kyren Lacy	9
Chris Hilton	2
Mason Taylor	2
Josh Williams	2
Tre Bradford	1
John Emery	1

20 or More Touchdowns

10
8
3
2
1
1

22	Pass	Malik Nabers from Jayden Daniels for a first down	ALA	2	
21	Pass	Malik Nabers from Jayden Daniels for a first down	FSU	4	
21	Pass	Kyren Lacy from Jayden Daniels for a first down	GSU	1	
21	Rush	Logan Diggs for a first down	GSU	3	
21	Rush	Kaleb Jackson for a first down	GSU	3	
21	Rush	Logan Diggs for a first down	ARK	4	
21	Pass	Malik Nabers from Jayden Daniels for a first down	MIZ	3	
21	Pass	Malik Nabers from Jayden Daniels for a first down	AWP	1	
20	Pass	Mason Taylor from Jayden Daniels for a first down	ARK	4	
20	Pass	Malik Nabers from Jayden Daniels*	ARK	4	
20	Pass	Brian Thomas from Jayden Daniels*	OM	1	
20	Pass	Kyren Lacy from Jayden Daniels for a first down MIZ 3			
* 0		and the set for the second second			

* - Denotes play resulted in touchdown

LSU TEAM GAME HIGHS

Rushes	48	vs. Grambling (Sept. 9, 2023)
Yards Rushing	329	vs. Florida (Nov. 11, 2023)
Yards Per Rush	9.4	vs. Florida (Nov. 11, 2023)
TD Rushes	5	vs. Grambling (Sept. 9, 2023)
Pass attempts	38	at Ole Miss (Sept. 30, 2023)
Pass completions	31	at Mississippi State (Sept. 16, 2023)
Yards Passing	414	at Ole Miss (Sept. 30, 2023)
Yards Per Pass	14.3	vs. Florida (Nov. 11, 2023)
TD Passes	5	vs. Grambling (Sept. 9, 2023)
Total Plays	82	vs. Grambling (Sept. 9, 2023)
Total Offense	701	vs. Florida (Nov. 11, 2023)
Yards Per Play	11.5	vs. Florida (Nov. 11, 2023)
Points	72	vs. Grambling (Sept. 9, 2023)
Sacks By	4	at Mississippi State (Sept. 16, 2023)
		vs. Arkansas (Sept. 23, 2023)
		vs. Florida (Nov. 11, 2023)
First Downs	34	vs. Grambling (Sept. 9, 2023)
		at Ole Miss (Sept. 30, 2023)
Penalties	12	vs. Auburn (Oct. 14, 2023)
Penalty Yards	100	vs. Auburn (Oct. 14, 2023)
Turnovers	2	vs. Florida State (Sept. 3, 2023)
Interceptions By	2	vs. Arkansas (Sept. 23, 2023)
Punts	3	vs. Florida State (Sept. 3, 2023)
		at Ole Miss (Sept. 30, 2023)
		at Missouri (Oct. 7, 2023)
Punting Avg	45.0	vs. Florida State (Sept. 3, 2023)
Long Punt	65	vs. Florida State (Sept. 3, 2023)
Punts inside 20	2	vs. Florida State (Sept. 3, 2023)
		at Missouri (Oct. 7, 2023)
Long Punt Return	22	vs. Grambling (Sept. 9, 2023)

LSU INDIVIDUAL GAME HIGHS

Rushes	24	Logan Diggs at Missouri (Oct. 7, 2023)
Yards Rushing	234	Jayden Daniels vs. Florida (Nov. 11, 2023)
TD Rushes	2	Kaleb Jackson vs. Grambling (Sept. 9, 2023)
		Jayden Daniels at Mississippi State (Sept. 16, 2023)
		Logan Diggs at Ole Miss (Sept. 30, 2023)
		Jayden Daniels vs. Florida (Nov. 11, 2023)
Long Rush	85	Jayden Daniels vs. Florida (Nov. 11, 2023)
Pass attempts	37	Jayden Daniels vs. Florida State (Sept. 3, 2023)
Pass completions	30	Jayden Daniels at Mississippi State (Sept. 16, 2023)
Yards Passing	414	Jayden Daniels at Ole Miss (Sept. 30, 2023)
TD Passes	5	Jayden Daniels vs. Grambling (Sept. 9, 2023)
Long Pass	86	Jayden Daniels vs. Army (Oct. 21, 2023)
Receptions	13	Malik Nabers at Mississippi State (Sept. 16, 2023)
Yards Receiving	239	Malik Nabers at Mississippi State (Sept. 16, 2023)
TD Receptions	3	Brian Thomas at Ole Miss (Sept. 30, 2023)
Long Reception	86	Brian Thomas vs. Army (Oct. 21, 2023)
Field Goals	2	Damian Ramos at Mississippi State (Sept. 16, 2023)
		Damian Ramos vs. Arkansas (Sept. 23, 2023)
		Damian Ramos at Missouri (Oct. 7, 2023)
Long Field Goal	48	Damian Ramos at Missouri (Oct. 7, 2023)
Punts	3	Jay Bramblett vs. Florida State (Sept. 3, 2023)
		Jay Bramblett at Ole Miss (Sept. 30, 2023)
		Jay Bramblett at Missouri (Oct. 7, 2023)
Punting Avg	45.0	Jay Bramblett vs. Florida State (Sept. 3, 2023)
Long Punt	65	Jay Bramblett vs. Florida State (Sept. 3, 2023)
Punts inside 20	2	Jay Bramblett vs. Florida State (Sept. 3, 2023)
		Jay Bramblett at Missouri (Oct. 7, 2023)
Long Punt Return	22	Gregory Clayton vs. Grambling (Sept. 9, 2023)
Long Kickoff Return	60	Kaleb Jackson vs. Auburn (Oct. 14, 2023)
Tackles	14	Andre Sam at Ole Miss (Sept. 30, 2023)
Sacks	1.0	Jordan Jefferson vs. Grambling (Sept. 9, 2023)
		Harold Perkins at Mississippi State (Sept. 16, 2023)
		Mekhi Wingo at Mississippi State (Sept. 16, 2023)
		Major Burns at Mississippi State (Sept. 16, 2023)
		Sai'vion Jones at Mississippi State (Sept. 16, 2023)
		Greg Penn vs. Arkansas (Sept. 23, 2023)
		Harold Perkins vs. Arkansas (Sept. 23, 2023)
		Da'Shawn Womack vs. Arkansas (Sept. 23, 2023)

Maason Smith at Missouri (Oct. 7, 2023) Bradyn Swinson at Missouri (Oct. 7, 2023) Harold Perkins vs. Auburn (Oct. 14, 2023) Mekhi Wingo vs. Auburn (Oct. 14, 2023) Gren Penn vs. Army (Oct. 21, 2023) Harold Perkins at Alabama (Nov. 4, 2023) Paris Shand at Alabama (Nov. 4, 2023) Harold Perkins vs. Florida (Nov. 11, 2023) Paris Shand vs. Florida (Nov. 11, 2023)

		Bradyn Swinson vs. Florida (Nov. 11, 2023)
Tackles For Loss 2023)	2	Harold Perkins at Mississippi State (Sept. 16,
		Sage Ryan at Ole Miss (Sept. 30, 2023)
		Harold Perkins vs. Auburn (Oct. 14, 2023)
Interceptions	1	Duce Chestnut vs. Florida State (Sept. 3, 2023)
		Greg Penn vs. Grambling (Sept. 9, 2023)
		Andre Sam vs. Arkansas (Sept. 23, 2023)
		Zy Alexander vs. Arkansas (Sept. 23, 2023)
		Harold Perkins at Missouri (Oct. 7, 2023)
		Major Burns at Missouri (Oct. 7, 2023)
OPPONENT	TEAM	GAME HIGHS
Rushes	49	at Ole Miss (Sept. 30, 2023)
V I D I	0.47	

Yards Rushing317at Ole Miss (Sept. 30, 2023)Yards Per Rush6.5at Ole Miss (Sept. 30, 2023)TD Rushes6at Alabama (Nov. 4, 2023)Pass attempts47at Missouri (Oct. 7, 2023)Pass completions30at Missouri (Oct. 7, 2023)Yards Passing395at Missouri (Oct. 7, 2023)Yards Passing395at Missouri (Oct. 7, 2023)Yards Per Pass11.2vs. Florida State (Sept. 3, 2023)TD Passes4vs. Florida State (Sept. 3, 2023)Total Plays88at Ole Miss (Sept. 30, 2023)Total Offense706at Ole Miss (Sept. 30, 2023)Yards Per Play8.0at Ole Miss (Sept. 30, 2023)Yards Per Play8.0at Ole Miss (Sept. 30, 2023)Points55at Ole Miss (Sept. 30, 2023)Sacks By4vs. Florida State (Sept. 3, 2023)Penalties13vs. Grambling (Sept. 3, 2023)Penalties13vs. Grambling (Sept. 3, 2023)Penalties121at Ole Miss (Sept. 30, 2023)Puntovers4vs. Florida State (Sept. 3, 2023)Punts7at Missouri (Oct. 7, 2023)Punts7at Missouri (Oct. 7, 2023)Punting Avg53.0vs. Arkansas (Sept. 23, 2023)Long Punt73at Ole Miss (Sept. 30, 2023)Long Punt Return3at Ole Miss (Sept. 30, 2023)	Rushes	49	at Ole Miss (Sept. 30, 2023)
TD Rushes6at Alabama (Nov. 4, 2023)Pass attempts47at Missouri (Oct. 7, 2023)Pass completions30at Missouri (Oct. 7, 2023)Yards Passing395at Missouri (Oct. 7, 2023)Yards Per Pass11.2vs. Florida State (Sept. 3, 2023)TD Passes4vs. Florida State (Sept. 3, 2023)TD Passes4vs. Florida State (Sept. 3, 2023)Total Plays88at Ole Miss (Sept. 30, 2023)Total Offense706at Ole Miss (Sept. 30, 2023)Points55at Ole Miss (Sept. 30, 2023)Sacks By4vs. Florida State (Sept. 3, 2023)Points55at Ole Miss (Sept. 30, 2023)Sacks By4vs. Florida State (Sept. 3, 2023)Penalties13vs. Grambling (Sept. 3, 2023)Penalties13vs. Grambling (Sept. 3, 2023)Penalty Yards121at Ole Miss (Sept. 30, 2023)Turnovers4vs. Army (Oct. 21, 2023)Punts7at Missispipi State (Sept. 3, 2023)Punts7at Missispipi State (Sept. 16, 2023)Punting Avg53.0vs. Arkansas (Sept. 23, 2023)Long Punt73at Missouri (Oct. 7, 2023)Punts inside 203vs. Florida (Nov. 11, 2023)	Yards Rushing	317	at Ole Miss (Sept. 30, 2023)
Pass attempts47at Missouri (Oct. 7, 2023)Pass completions30at Missouri (Oct. 7, 2023)Yards Passing395at Missouri (Oct. 7, 2023)Yards Per Pass11.2vs. Florida State (Sept. 3, 2023)TD Passes4vs. Florida State (Sept. 3, 2023)Total Plays88at Ole Miss (Sept. 30, 2023)Total Plays88at Ole Miss (Sept. 30, 2023)Total Plays88at Ole Miss (Sept. 30, 2023)Total Plays80.at Ole Miss (Sept. 30, 2023)Points55at Ole Miss (Sept. 30, 2023)Points51at Ole Miss (Sept. 30, 2023)Points52at Ole Miss (Sept. 30, 2023)Pirst Downs32at Ole Miss (Sept. 30, 2023)Penalties13vs. Grambling (Sept. 9, 2023)Penalty Yards121at Ole Miss (Sept. 30, 2023)Interceptions By1vs. Florida State (Sept. 3, 2023)Punts7at Mississippi State (Sept. 16, 2023)Punting Avg53.0vs. Arkansas (Sept. 23, 2023)Long Punt73at Missouri (Oct. 7, 2023)Punts inside 203vs. Florida (Nov. 11, 2023)	Yards Per Rush	6.5	at Ole Miss (Sept. 30, 2023)
Pass completions30at Missouri (Oct. 7, 2023)Yards Passing395at Missouri (Oct. 7, 2023)Yards Per Pass11.2vs. Florida State (Sept. 3, 2023)TD Passes4vs. Florida State (Sept. 3, 2023)Total Plays88at Ole Miss (Sept. 30, 2023)Total Offense706at Ole Miss (Sept. 30, 2023)Yards Per Play8.0at Ole Miss (Sept. 30, 2023)Points55at Ole Miss (Sept. 30, 2023)Sacks By4vs. Florida State (Sept. 30, 2023)Penalties13vs. Florida State (Sept. 3, 2023)Penalties13vs. Grambling (Sept. 30, 2023)Penalties13vs. Grambling (Sept. 9, 2023)Penalty Yards121at Ole Miss (Sept. 30, 2023)Interceptions By1vs. Florida State (Sept. 3, 2023)Punts7at Mississippi State (Sept. 3, 2023)Punting Avg53.0vs. Arkansas (Sept. 23, 2023)Long Punt73at Missouri (Oct. 7, 2023)Punts inside 203vs. Florida (Nov. 11, 2023)	TD Rushes	6	at Alabama (Nov. 4, 2023)
Yards Passing395at Missouri (Oct. 7, 2023)Yards Per Pass11.2vs. Florida State (Sept. 3, 2023)TD Passes4vs. Florida State (Sept. 3, 2023)at Ole Miss (Sept. 30, 2023)at Ole Miss (Sept. 30, 2023)Total Plays88at Ole Miss (Sept. 30, 2023)Total Offense706at Ole Miss (Sept. 30, 2023)Yards Per Play8.0at Ole Miss (Sept. 30, 2023)Points55at Ole Miss (Sept. 30, 2023)Sacks By4vs. Florida State (Sept. 3, 2023)First Downs32at Ole Miss (Sept. 30, 2023)Penalties13vs. Grambling (Sept. 3, 2023)Penalties13vs. Grambling (Sept. 9, 2023)Penalty Yards121at Ole Miss (Sept. 30, 2023)Interceptions By1vs. Florida State (Sept. 3, 2023)Punts7at Mississippi State (Sept. 3, 2023)Punting Avg53.0vs. Arkansas (Sept. 23, 2023)Long Punt73at Missouri (Oct. 7, 2023)Punts inside 203vs. Florida (Nov. 11, 2023)	Pass attempts	47	at Missouri (Oct. 7, 2023)
Yards Per Pass11.2vs. Florida State (Sept. 3, 2023)TD Passes4vs. Florida State (Sept. 3, 2023) at Ole Miss (Sept. 30, 2023)Total Plays88at Ole Miss (Sept. 30, 2023)Total Offense706at Ole Miss (Sept. 30, 2023)Total Offense706at Ole Miss (Sept. 30, 2023)Points55at Ole Miss (Sept. 30, 2023)Sacks By4vs. Florida State (Sept. 30, 2023)First Downs32at Ole Miss (Sept. 30, 2023)Penalties13vs. Florida State (Sept. 3, 2023)Penalties13vs. Grambling (Sept. 9, 2023)Penalty Yards121at Ole Miss (Sept. 30, 2023)Interceptions By1vs. Florida State (Sept. 3, 2023)Punts7at Missispipi State (Sept. 3, 2023)Punting Avg53.0vs. Arkansas (Sept. 3, 2023)Long Punt73at Missouri (Oct. 7, 2023)Punts inside 203vs. Florida (Nov. 11, 2023)	Pass completions	30	at Missouri (Oct. 7, 2023)
TD Passes4vs. Florida State (Sept. 3, 2023) at Ole Miss (Sept. 30, 2023)Total Plays88at Ole Miss (Sept. 30, 2023)Total Offense706at Ole Miss (Sept. 30, 2023)Yards Per Play8.0at Ole Miss (Sept. 30, 2023)Points55at Ole Miss (Sept. 30, 2023)Sacks By4vs. Florida State (Sept. 3, 2023)First Downs32at Ole Miss (Sept. 30, 2023)Penalties13vs. Grambling (Sept. 9, 2023)Penalty Yards121at Ole Miss (Sept. 30, 2023)Turnovers4vs. Army (Oct. 21, 2023)Punts7at Missispipi State (Sept. 16, 2023)Punts7at Missouri (Oct. 7, 2023)Dunts73at Missouri (Oct. 7, 2023)Punts inside 203vs. Florida (Nov. 11, 2023)	Yards Passing	395	at Missouri (Oct. 7, 2023)
at Ole Miss (Sept. 30, 2023) Total Plays 88 at Ole Miss (Sept. 30, 2023) Total Offense 706 at Ole Miss (Sept. 30, 2023) Yards Per Play 8.0 at Ole Miss (Sept. 30, 2023) Points 55 at Ole Miss (Sept. 30, 2023) Sacks By 4 vs. Florida State (Sept. 30, 2023) First Downs 32 at Ole Miss (Sept. 30, 2023) Penalties 13 vs. Grambling (Sept. 30, 2023) Penalty Yards 121 at Ole Miss (Sept. 30, 2023) Penalty Yards 121 at Ole Miss (Sept. 30, 2023) Turnovers 4 vs. Florida State (Sept. 3, 2023) Puntors 7 at Mississippi State (Sept. 3, 2023) Punting Avg 53.0 vs. Arkansas (Sept. 23, 2023) Punting Avg 53.0 vs. Arkansas (Sept. 23, 2023) Long Punt 73 at Missouri (Oct. 7, 2023) Punts inside 20 3 vs. Florida (Nov. 11, 2023)	Yards Per Pass	11.2	vs. Florida State (Sept. 3, 2023)
Total Plays 88 at Ole Miss (Sept. 30, 2023) Total Offense 706 at Ole Miss (Sept. 30, 2023) Yards Per Play 8.0 at Ole Miss (Sept. 30, 2023) Points 55 at Ole Miss (Sept. 30, 2023) Sacks By 4 vs. Florida State (Sept. 30, 2023) First Downs 32 at Ole Miss (Sept. 30, 2023) Penalties 13 vs. Florida State (Sept. 3, 2023) Penalties 13 vs. Grambling (Sept. 9, 2023) Penalties 121 at Ole Miss (Sept. 30, 2023) Turnovers 4 vs. Army (Oct. 21, 2023) Interceptions By 1 vs. Florida State (Sept. 3, 2023) Punts 7 at Mississippi State (Sept. 16, 2023) Punting Avg 53.0 vs. Arkansas (Sept. 23, 2023) Long Punt 73 at Missouri (Oct. 7, 2023) Punts inside 20 3 vs. Florida (Nov. 11, 2023)	TD Passes	4	vs. Florida State (Sept. 3, 2023)
Total Offense 706 at Ole Miss (Sept. 30, 2023) Yards Per Play 8.0 at Ole Miss (Sept. 30, 2023) Points 55 at Ole Miss (Sept. 30, 2023) Sacks By 4 vs. Florida State (Sept. 3, 2023) First Downs 32 at Ole Miss (Sept. 30, 2023) Penalties 13 vs. Florida State (Sept. 3, 2023) Penalties 13 vs. Grambling (Sept. 9, 2023) Penalty Yards 121 at Ole Miss (Sept. 30, 2023) Turnovers 4 vs. Army (Oct. 21, 2023) Interceptions By 1 vs. Florida State (Sept. 3, 2023) Punts 7 at Mississippi State (Sept. 3, 2023) Punting Avg 53.0 vs. Arkansas (Sept. 23, 2023) Long Punt 73 at Missouri (Oct. 7, 2023) Punts inside 20 3 vs. Florida (Nov. 11, 2023)			at Ole Miss (Sept. 30, 2023)
Yards Per Play 8.0 at Ole Miss (Sept. 30, 2023) Points 55 at Ole Miss (Sept. 30, 2023) Sacks By 4 vs. Florida State (Sept. 3, 2023) First Downs 32 at Ole Miss (Sept. 30, 2023) Penalties 13 vs. Florida State (Sept. 30, 2023) Penalties 13 vs. Grambling (Sept. 9, 2023) Penalty Yards 121 at Ole Miss (Sept. 30, 2023) Turnovers 4 vs. Army (Oct. 21, 2023) Interceptions By 1 vs. Florida State (Sept. 3, 2023) Punts 7 at Mississippi State (Sept. 3, 2023) Punting Avg 53.0 vs. Arkansas (Sept. 23, 2023) Long Punt 73 at Missouri (Oct. 7, 2023) Punts inside 20 3 vs. Florida (Nov. 11, 2023)	Total Plays	88	at Ole Miss (Sept. 30, 2023)
Points 55 at Ole Miss (Sept. 30, 2023) Sacks By 4 vs. Florida State (Sept. 3, 2023) First Downs 32 at Ole Miss (Sept. 30, 2023) Penalties 13 vs. Grambling (Sept. 9, 2023) Penalty Yards 121 at Ole Miss (Sept. 30, 2023) Turnovers 4 vs. Army (Oct. 21, 2023) Interceptions By 1 vs. Florida State (Sept. 3, 2023) Punts 7 at Mississippi State (Sept. 16, 2023) Punting Avg 53.0 vs. Arkansas (Sept. 23, 2023) Long Punt 73 at Missouri (Oct. 7, 2023) Punts inside 20 3 vs. Florida (Nov. 11, 2023)	Total Offense	706	at Ole Miss (Sept. 30, 2023)
Sacks By4vs. Florida State (Sept. 3, 2023)First Downs32at Ole Miss (Sept. 30, 2023)Penalties13vs. Grambling (Sept. 9, 2023)Penalty Yards121at Ole Miss (Sept. 30, 2023)Turnovers4vs. Army (Oct. 21, 2023)Interceptions By1vs. Florida State (Sept. 3, 2023)Punts7at Mississippi State (Sept. 16, 2023)Punting Avg53.0vs. Arkansas (Sept. 23, 2023)Long Punt73at Missouri (Oct. 7, 2023)Punts inside 203vs. Florida (Nov. 11, 2023)	Yards Per Play	8.0	at Ole Miss (Sept. 30, 2023)
First Downs32at Ole Miss (Sept. 30, 2023)Penalties13vs. Grambling (Sept. 9, 2023)Penalty Yards121at Ole Miss (Sept. 30, 2023)Turnovers4vs. Army (Oct. 21, 2023)Interceptions By1vs. Florida State (Sept. 3, 2023)Punts7at Mississippi State (Sept. 16, 2023)Punting Avg53.0vs. Arkansas (Sept. 23, 2023)Long Punt73at Missouri (Oct. 7, 2023)Punts inside 203vs. Florida (Nov. 11, 2023)	Points	55	at Ole Miss (Sept. 30, 2023)
Penalties13vs. Grambling (Sept. 9, 2023)Penalty Yards121at Ole Miss (Sept. 30, 2023)Turnovers4vs. Army (Oct. 21, 2023)Interceptions By1vs. Florida State (Sept. 3, 2023)Punts7at Mississippi State (Sept. 16, 2023)Punting Avg53.0vs. Arkansas (Sept. 23, 2023)Long Punt73at Missouri (Oct. 7, 2023)Punts inside 203vs. Florida (Nov. 11, 2023)	Sacks By	4	vs. Florida State (Sept. 3, 2023)
Penalty Yards 121 at Ole Miss (Sept. 30, 2023) Turnovers 4 vs. Army (Oct. 21, 2023) Interceptions By 1 vs. Florida State (Sept. 3, 2023) Punts 7 at Mississippi State (Sept. 16, 2023) Punting Avg 53.0 vs. Arkansas (Sept. 23, 2023) Long Punt 73 at Missouri (Oct. 7, 2023) Punts inside 20 3 vs. Florida (Nov. 11, 2023)	First Downs	32	at Ole Miss (Sept. 30, 2023)
Turnovers4vs. Army (Oct. 21, 2023)Interceptions By1vs. Florida State (Sept. 3, 2023)Punts7at Mississippi State (Sept. 16, 2023)Punting Avg53.0vs. Arkansas (Sept. 23, 2023)Long Punt73at Missouri (Oct. 7, 2023)Punts inside 203vs. Florida (Nov. 11, 2023)	Penalties	13	vs. Grambling (Sept. 9, 2023)
Interceptions By1vs. Florida State (Sept. 3, 2023)Punts7at Mississippi State (Sept. 16, 2023)Punting Avg53.0vs. Arkansas (Sept. 23, 2023)Long Punt73at Missouri (Oct. 7, 2023)Punts inside 203vs. Florida (Nov. 11, 2023)	Penalty Yards	121	at Ole Miss (Sept. 30, 2023)
Punts7at Mississippi State (Sept. 16, 2023)Punting Avg53.0vs. Arkansas (Sept. 23, 2023)Long Punt73at Missouri (Oct. 7, 2023)Punts inside 203vs. Florida (Nov. 11, 2023)	Turnovers	4	vs. Army (Oct. 21, 2023)
Punting Avg 53.0 vs. Arkansas (Sept. 23, 2023) Long Punt 73 at Missouri (Oct. 7, 2023) Punts inside 20 3 vs. Florida (Nov. 11, 2023)	Interceptions By	1	vs. Florida State (Sept. 3, 2023)
Long Punt 73 at Missouri (Oct. 7, 2023) Punts inside 20 3 vs. Florida (Nov. 11, 2023)	Punts	7	at Mississippi State (Sept. 16, 2023)
Punts inside 20 3 vs. Florida (Nov. 11, 2023)	Punting Avg	53.0	vs. Arkansas (Sept. 23, 2023)
		73	at Missouri (Oct. 7, 2023)
Long Punt Return 3 at Ole Miss (Sept. 30, 2023)	Punts inside 20	3	vs. Florida (Nov. 11, 2023)
	Long Punt Return	3	at Ole Miss (Sept. 30, 2023)

OPPONENT INDIVIDUAL GAME HIGHS

Rushes	33	Quinshon Judkins at Ole Miss (Sept. 30, 2023)
Yards Rushing	177	Quinshon Judkins at Ole Miss (Sept. 30, 2023)
TD Rushes	4	Jalen Milroe at Alabama (Nov. 4, 2023)
Long Rush	52	Jo'quavious Marks at Mississippi State (Sept. 16, 2023)
		Cody Schrader at Missouri (Oct. 7, 2023)
Pass attempts	47	Brady Cook at Missouri (Oct. 7, 2023)
Pass completions	30	Brady Cook at Missouri (Oct. 7, 2023)
Yards Passing	411	Brady Cook at Missouri (Oct. 7, 2023)
TD Passes	4	Jordan Travis vs. Florida State (Sept. 3, 2023)
		Jaxson Dart at Ole Miss (Sept. 30, 2023)
Long Pass	63	Jaxson Dart at Ole Miss (Sept. 30, 2023)
Receptions	11	Luther Burden at Missouri (Oct. 7, 2023)
Yards Receiving	153	Tre Harris at Ole Miss (Sept. 30, 2023)
TD Receptions	3	Keon Coleman vs. Florida State (Sept. 3, 2023)
Long Reception	63	Jordan Watkins at Ole Miss (Sept. 30, 2023)
Field Goals	3	Cam Little vs. Arkansas (Sept. 23, 2023)
Long Field Goal	50	Harrison Mevis at Missouri (Oct. 7, 2023)
Punts	6	Keelan Crimmins at Mississippi State (Sept. 16,
2023)		
	6	Oscar Chapman vs. Auburn (Oct. 14, 2023)
Punting Avg	53.0	Max Fletcher vs. Arkansas (Sept. 23, 2023)
Long Punt	73	Luke Bauer at Missouri (Oct. 7, 2023)
Punts inside 20	3	Jeremy Crawshaw vs. Florida (Nov. 11, 2023)
Long Punt Return	1	Jordan Watkins at Ole Miss (Sept. 30, 2023)
Long Kickoff Return	39	Lideatrick Griffin at Mississippi State (Sept. 16,
2023		
Tackles	14	Jett Johnson at Mississippi State (Sept. 16, 2023)
Sacks	2.0	Ashanti Cistrunk at Ole Miss (Sept. 30, 2023)
Tackles For Loss	2.0	Ashanti Cistrunk at Ole Miss (Sept. 30, 2023)
Interceptions	1	Renardo Green vs. Florida State (Sept. 3, 2023)
		Dwight McGlothern vs. Arkansas (Sept. 23, 2023)
		DJ James vs. Auburn (Oct. 14, 2023)
		Terrion Arnold at Alabama (Nov. 4, 2023)

DRIVE SUPERLATIVES

Longest Drive	LSU	Opponents
No. of Plays	14 at Mississippi State (Sept. 16, 2023) results in a FG	14 at Ole Miss (Sept. 30, 2023) results in a TD
By No. of Yards	92 at Missouri (Oct. 7, 2023) results in a TD	88 at Ole Miss (Sept. 30, 2023) results in a TD
	92 vs. Army (Oct. 21, 2023) results in a TD	
By Time of Possession	8:20 vs. Army (Oct. 21, 2023) results in a TD	8:16 vs. Arkansas (Sept. 23, 2023) results in a FG
Shortest Drive	LSU	Opponents
By No. of Plays	1 vs. Florida State (Sept. 3, 2023) results in a TD	1 vs. Florida State (Sept. 3, 2023) results in INT
	1 at Missouri (Oct. 7, 2023) results in End of Game	1 vs. Arkansas (Sept. 23, 2023) results in INT
	1 vs. Auburn (Oct. 14, 2023) results in End of Half	1 vs. Army (Oct. 21, 2023) results in End of Game
	1 vs. Florida (Nov. 11, 2023) results in a TD	1 at Alabama (Nov. 4, 2023) results in End of Half
	1 vs. Florida (Nov. 11, 2023) results in End of Game	
By No. of Yards	-5 at Ole Miss (Sept. 30, 2023) results in Punt	-25 vs. Grambling (Sept. 9, 2023) results in a Safety
By Time of Possession	0:02 at Missouri (Oct. 7, 2023) results in End of Game	0:02 at Alabama (Nov. 4, 2023) results in End of Half

SCORING DRIV	SCORING DRIVE BREAKDOWN									
	nt									
Yardage	TD	FG	TD	FG						
No. Drive	-	-	-	-						
Neg. Yards	-	-	-	-						
0-9	-	-	-	-						
10-19	-	-	-	-						
20-29	2	2	2	-						
30-39	3	-	-	-						
40-49	5	1	-	2						
50-59	4	2	6	3						
60-69	7	4	2	1						
70-79	35	3	21	1						
80-89	8	-	6	1						
90-99	2	-	-	-						
TOTALS	66	12	37	8						

THREE AND OUTS									
THREE	LSU AND OUTS/DRIVES	Opponent THREE AND OUTS/DRIVES							
vs. Florida State	3/11	2/12							
vs. Grambling State	0/11	4/11							
at Mississippi St.	1/11	5/10							
vs. Arkansas	1/9	1/10							
at Ole Miss	1/13	2/12							
at Missouri	3/12	2/13							
vs. Auburn	0/11	4/11							
vs. Army	1/11	3/12							
at Alabama	1/10	0/11							
vs. Florida	0/12	3/13							
vs. Georgia State									
at Texas A&M									
TOTALS	11/112	26/115							

GAME OPENING DRIVES

	LSU			Орро	nent	
	PTS	1STS	YDS	PTS	1STS	YDS
vs. Florida State	0	2	61	7	3	86
vs. Grambling State	7	4	77	7	4	83
at Mississippi State	3	4	77	0	1	12
vs. Arkansas	0	0	6	0	0	8
at Ole Miss	0	1	15	7	5	75
at Missouri	0	0	5	8	4	87
vs. Auburn	7	2	75	0	0	-10
vs. Army	7	4	75	0	0	7
at Alabama	7	4	85	0	1	10
vs. Florida	7	3	75	7	4	75
vs. Georgia State						
vs. Texas A&M						
TOTALS	38	24	551	36	22	433

SECOND-HALF OPENING DRIVES									
	LSU			Оррон	nent				
	PTS	1STS	YDS	PTS	1STS	YDS			
vs. Florida State	0	2	36	3	3	60			
vs. Grambling State	7	2	54	0	1	16			
at Mississippi State	3	3	53	0	2	38			
vs. Arkansas	7	3	75	3	5	53			
at Ole Miss	7	4	85	3	3	45			
at Missouri	3	3	61	0	3	48			
vs. Auburn	7	2	39	3	2	55			
vs. Army	7	3	72	0	2	47			
at Alabama	7	4	75	7	4	70			
vs. Florida	3	2	81	0	0	5			
vs. Georgia State	vs. Georgia State								
vs. Texas A&M									
TOTALS	51	28	631	19	25	437			

LSU I		HARTS			
FSU					
QTR	TIME	START	PL-YDS	ТОР	RESULT
1	15:00	LSU 25	8-61	3:06	Downs
1	7:53	LSU 25	9-75	4:05	TD
1	2:21	LSU 15	7-70	3:10	Downs
2	10:38	LSU 26	3-8	1:03	Punt
2	7:49	LSU 49	5-51	1:47	TD
2	0:57	LSU 14	10-67	0:57	FG
3	9:14	LSU 17	6-36	2:47	Punt
3	2:40	LSU 23	6-25	2:50	Int
4	10:18	LSU 25	3-(-4)	2:17	Punt
4	06:56	LSU 15	7-40	2:09	Downs
4	1:26	LSU 25	1-75	0:11	TD
GSU	TIME	CTADT		TOD	
QTR 1	TIME 14:56	START LSU 23	PL-YDS 8-77	TOP 2:40	RESULT TD
1	9:09	LSU 23	3-76	0:45	TD
1	2:11	LSU 31	7-69	2:54	TD
2	11:39	LSU 31	9-80	4:17	TD
2	5:51	LSU 20	9-80	3:51	TD
2	1:16	LSU 30	10-85	1:15	TD
3	12:29	LSU 46	6-54	2:59	TD
3	8:08	GSU 29	7-29	3:21	TD
3	2:24	LSU 42	10-58	3:54	TD
4	12:38	GSU 20	5-20	1:59	TD
4	9:08	LSU 41	8-38	4:49	Downs
MSU					
QTR	TIME	START	PL-YDS	TOP	RESULT
1	13:48	LSU 17	14-77	7:12	FG
1	5:28	LSU 30	4-70	1:50	TD
1	2:26	LSU 37	8-63	3:15	TD
2	12:54	LSU 20	8-13	5:27	Punt
2	6:09	LSU 34	6-66	2:45	TD
2	0:50	LSU 25	2-16	0:50	End
3	15:00	LSU 25	11-53	4:19	FG
3	5:58	LSU 37	5-63	2:31	TD
3	2:19	LSU 25	12-75	5:08	TD
4	9:41	LSU 15	3-6	0:56	Punt
4	4:26	LSU 25	5-14	4:26	End
ARK					
QTR	TIME	START	PL-YDS	TOP	RESULT
1	13:40	LSU 14	3-6	0:51	Punt
1	5:56	LSU 25	6-39	2:50	Int
1	2:59	LSU 31	9-29	4:35	Punt
2	6:33	LSU 25	8-68	2:31	FG
2	0:48	LSU 25	3-75	0:18	TD
3	15:00	LSU 25	3-75	1:00	TD
3	5:44	LSU 25	9-75	4:04	TD
4	14:11	LSU 25	10-75	4:28	TD
4	5:56	LSU 25	9-72	5:21	FG
OM	TIME	START		TOD	DECINT
QTR 1	TIME 10:25	LSU 25	PL-YDS 4-15	TOP 1:25	RESULT Punt
1	7:43	LSU 25	8-30	2:59	Fumble
1	4:00	LSU 41 LSU 25	6-30	2:39	TD
1	0:07	LSU 25	6-75	2:35	TD
	8:10	LSU 22 LSU 25	7-75	3:40	TD
	0.10		5-75	0:44	TD
2	1.42	151125			
2 2	1:42	LSU 25			
2 2 2	0:35	LSU 37	6-25	0:35	Miss FG
2 2 2 3	0:35 14:55	LSU 37 LSU 15	6-25 8-85	0:35 3:25	Miss FG TD
2 2 2 3 3	0:35 14:55 8:20	LSU 37 LSU 15 LSU 25	6-25 8-85 9-75	0:35 3:25 4:39	Miss FG TD TD
2 2 3 3 4	0:35 14:55 8:20 14:13	LSU 37 LSU 15 LSU 25 LSU 25	6-25 8-85 9-75 3-(-5)	0:35 3:25 4:39 1:42	Miss FG TD TD Punt
2 2 2 3 3	0:35 14:55 8:20	LSU 37 LSU 15 LSU 25	6-25 8-85 9-75	0:35 3:25 4:39	Miss FG TD TD

FSU					
QTR		START	PL-YDS	TOP	
	11:54 3:48	FSU 14 FSU 25	9-86 3-9	4:01 1:27	TD Punt
2	14:11	FSU 15	6-17	3:29	Punt
2	10:42	LSU 22	1-0	0:04	Int
2	9:35	FSU 01	3-6	1:46	Punt
2	6:02	FSU 25	10-75	5:01	TD
- 3	15:00	FSU 25	9-60	5:41	FG
3	6:27	FSU 13	7-87	3:45	TD
1	14:50	FSU 43	8-57	4:32	TD
1	8:01	FSU 43	3-57	1:01	TD
1	4:47	FSU 46	6-54	3:21	TD
1	1:14	LSU 42	2-(-4)	1:14	End
SSU		200 12	- (1)		LIIG
TR	TIME	START	PL-YDS	ТОР	RESUL 1
	12:21	GSU 17	7-83	2:56	TD
	8:20	GSU 14	12-80	5:59	FG
2	14:17	GSU 25	9-69	2:38	Missed I
2	7:17	GSU 23	3-4	1:26	Punt
2	2:00	GSU 25	5-13	0:44	Punt
- 3	15:00	GSU 25	5-16	2:31	Int
3	9:26	GSU 09	3-(-4)	1:18	Punt
3	4:37	GSU 19	3-(-1)	2:13	Punt
1	13:23	GSU 21	3-(-1)	0:45	Fumble
1	10:39	GSU 25	4-(-25)	1:24	Safety
1	4:19	GSU 21	8-51	4:19	End
ISU	1.10	000 21	0.01	1.10	End
TR	TIME	START	PL-YDS	ТОР	RESUL 1
	15:00	MSU 25	4-12	1:12	Punt
	6:28	MSU 41	3-(-7)	1:00	Punt
	3:38	MSU 25	3-0	1:12	Punt
2	14:11	MSU 25	3-7	1:17	Punt
	7:27	MSU 27	3-(-5)	1:18	Punt
2	3:17	MSU 28	6-72	2:27	TD
- 3	10:41	MSU 25	9-38	4:43	Downs
3	3:19	MSU 37	3-1	1:00	Punt
, 1	12:11	MSU 25	6-20	2:30	Punt
	8:45	MSU 42	10-58	4:19	TD
ARK	0.40	10100 42	10 00	1.15	
TR	TIME	START	PL-YDS	ТОР	RESUL
****	15:00	ARK 25	3-8	1:20	Punt
	12:49	ARK 44	12-51	6:53	FG
	3:06	ARK 45	1-0	0:07	Int
2	13:24	ARK 20	12-75	6:51	FG
2	4:02	ARK 25	8-75	3:14	TD
- 2 -	0:23	ARK 31	3-6	0:23	End
- }	14:00	ARK 25	15-53	8:16	FG
3	1:40	ARK 25	6-75	2:29	TD
1	9:43	ARK 25	10-75	4:37	TD
1	0:04	ARK 24	1-0	0:04	Int
) M	0.01			0.01	
TR	TIME	START	PL-YDS	ТОР	RESUL 1
	15:00	OM 25	14-75	4:35	TD
	9:00	OM 12	3-5	1:17	Punt
	4:44	OM 29	3-71	0:44	TD
	1:25	OM 25	4-75	1:13	TD
2	12:41	OM 22	10-78	4:31	TD
2	4:30	OM 25	7-65	2:48	FG
2	0:58	OM 25	3-(-3)	0:23	Punt
3	11:30	OM 25	9-45		FG
	3:41		9-45 13-75	3:10 4:28	TD
3	12:31	OM 25			
1	12.51	OM 34	6-21	2:04	Downs
1 1	8:24	OM 35	10-65	3:18	TD

LSU DRIVE CHARTS

MIZ TIME START PL-YDS TOP RESULT 1 15:00 LSU 25 3-5 1:25 Punt 1 0:53 LSU 25 11-75 6:17 TD 1 0:53 LSU 25 11-44 5:04 FG 2 5:08 MIZ 45 6-45 3:09 TD 3 6:26 MIZ 45 2-45 0:46 TD 3 6:26 MIZ 45 2-45 0:46 TD 4 11:23 LSU 08 7-92 3:29 TD 4 1:06 MIZ 48 3-(-1) 0:21 Punt 4 0:02 LSU 37 1-(-1) 0:22 End AUB TIME START PL-YDS TOP RESULT 1 15:00 LSU 25 4-75 1:39 TD 1 15:00 LSU 25 4-75 1:39 TD 1 120:6 LSU 25 4-75 <th>OTR TIME START PL-YDS TOP RESULT 1 15:00 LSU 25 3-5 1:25 Punt 1 0:50 LSU 25 11-75 6:17 TD 2 0:47 LSU 25 11-44 5:04 FG 2 5:08 MIZ 45 6-45 3:09 TD 3 6:26 MIZ 45 6-45 3:09 TD 3 6:26 MIZ 45 2-45 0:46 Miss FG 4 1:23 LSU 08 7-92 3:29 TD 4 0:02 LSU 25 5-75 2:42 TD 4 0:02 LSU 37 1-(1) 0:02 End 4 0:02 LSU 37 1-(7) 0:02 End 4 1:06 LSU 25 4-75 1:39 TD 1 15:00 LSU 25 4-75 1:39 TD 2 4:16 LSU 25 4-75</th> <th></th> <th></th> <th></th> <th></th> <th></th> <th></th>	OTR TIME START PL-YDS TOP RESULT 1 15:00 LSU 25 3-5 1:25 Punt 1 0:50 LSU 25 11-75 6:17 TD 2 0:47 LSU 25 11-44 5:04 FG 2 5:08 MIZ 45 6-45 3:09 TD 3 6:26 MIZ 45 6-45 3:09 TD 3 6:26 MIZ 45 2-45 0:46 Miss FG 4 1:23 LSU 08 7-92 3:29 TD 4 0:02 LSU 25 5-75 2:42 TD 4 0:02 LSU 37 1-(1) 0:02 End 4 0:02 LSU 37 1-(7) 0:02 End 4 1:06 LSU 25 4-75 1:39 TD 1 15:00 LSU 25 4-75 1:39 TD 2 4:16 LSU 25 4-75						
1 15:00 LSU 25 3-5 1:25 Punt 1 9:50 LSU 25 11-75 6:17 TD 2 10:47 LSU 25 11-44 5:04 FG 2 5:08 MIZ 45 6-45 3:09 TD 3 11:27 LSU 27 8-61 3:15 FG 3 2:22 LSU 25 9-64 4:06 Miss FG 4 1:06 MIZ 48 3-(-1) 0:21 Punt 4 1:06 MIZ 48 3-(-1) 0:21 Punt 4 0:02 LSU 37 1-(-1) 0:02 ENG 4 0:02 LSU 35 6-65 3:05 TD 1 15:00 LSU 25 4-75 1:39 TD 1 15:00 LSU 25 4-75 1:39 TD 1 12:06 LSU 22 11-66 5:27 FG 2 4:122 LSU 25 4-75 <th>1 15:00 LSU 25 3-5 1:25 Punt 1 0:53 LSU 25 11-75 6:17 TD 2 10:47 LSU 20 3-7 13:4 Punt 2 10:47 LSU 25 11-44 5:04 FG 3 11:27 LSU 25 6-64 3:15 FG 3 11:27 LSU 25 9-64 4:06 Miss FG 4 11:23 LSU 08 7-92 3:29 TD 4 1:06 MIZ 45 2-45 0:46 TD 4 1:06 MIZ 48 3-(-1) 0:21 Punt 4 1:06 MIZ 48 3-(-1) 0:22 End 4 1:06 LSU 25 4-75 1:39 TD 1 5:20 LSU 25 4-75 1:39 TD 1 15:00 LSU 25 1-65 10 Punt 2 1:020 LSU 26 1-61</th> <th>MIZ</th> <th></th> <th></th> <th></th> <th></th> <th></th>	1 15:00 LSU 25 3-5 1:25 Punt 1 0:53 LSU 25 11-75 6:17 TD 2 10:47 LSU 20 3-7 13:4 Punt 2 10:47 LSU 25 11-44 5:04 FG 3 11:27 LSU 25 6-64 3:15 FG 3 11:27 LSU 25 9-64 4:06 Miss FG 4 11:23 LSU 08 7-92 3:29 TD 4 1:06 MIZ 45 2-45 0:46 TD 4 1:06 MIZ 48 3-(-1) 0:21 Punt 4 1:06 MIZ 48 3-(-1) 0:22 End 4 1:06 LSU 25 4-75 1:39 TD 1 5:20 LSU 25 4-75 1:39 TD 1 15:00 LSU 25 1-65 10 Punt 2 1:020 LSU 26 1-61	MIZ					
9:50 LSU 25 11-75 6:17 TD 1 0:53 LSU 20 3-7 1:34 Punt 2 10:47 LSU 25 11-44 5:04 FG 2 5:08 MIZ 45 6:45 3:09 TD 3 6:26 MIZ 45 2:45 0:46 TD 3 2:22 LSU 25 9:64 4:06 Miss FG 4 11:23 LSU 08 7:92 3:29 TD 4 5:40 LSU 25 5:75 2:42 TD 4 0:02 LSU 37 1-(1) 0:02 End 4 0:02 LSU 35 6:65 3:05 TD 1 12:06 LSU 25 9:57 4:01 FG 2 4:16 LSU 25 9:57 4:01 FG 2 4:16 LSU 25 9:57 4:01 FG 2 4:16 LSU 25 9:57 10:1	1 9:50 LSU 25 11-75 6:17 TD 1 0:53 LSU 25 11-44 5:04 FG 2 10:47 LSU 25 11-44 5:04 FG 3 6:26 MIZ 45 6-45 3:09 TD 3 6:26 MIZ 45 6-45 3:09 TD 3 6:26 MIZ 45 2-45 0:46 TD 3 6:26 MIZ 45 2-45 0:46 MISs FG 4 1:23 LSU 25 5-75 2:42 TD 4 0:02 LSU 37 1-(1) 0:02 End 4 0:02 LSU 25 4-75 1:39 TD 1 12:06 LSU 25 9-57 4:01 FG 2 8:23 LSU 26 5-16 2:01 Punt 2 8:23 LSU 26 4-16 1:26 Int 2 0:09 LSU 66 -11-1	QTR	TIME	START	PL-YDS	TOP	RESULT
1 0:53 LSU 20 3-7 1:34 Punt 2 10:47 LSU 25 11-44 5:04 FG 3 11:27 LSU 27 8-61 3:15 FG 3 6:26 MIZ 45 2-45 0:46 TD 3 2:22 LSU 25 5-75 2:42 TD 4 1:06 MIZ 45 3-47 0:02 End 4 1:06 MIZ 45 3-47 1.22 TD 4 1:06 MIZ 45 3-47 1.242 TD 4 1:06 MIZ 45 3-47 1.242 TD 4 1:06 LSU 25 5-75 2:42 TD 4 1:06 LSU 26 4-75 1:39 TD 1 15:00 LSU 25 9-57 4:01 FG 2 4:16 LSU 26 4-16 126 Int 2 4:16 LSU 26 4-16 126<	1 0:53 LSU 20 3-7 1:34 Punt 2 10:47 LSU 25 11-44 5:04 FG 3 11:27 LSU 27 8-61 3:15 FG 3 6:26 MIZ 45 2-45 0:46 TD 3 2:22 LSU 25 9-64 4:06 Miss FG 4 1:06 MIZ 45 3-(-1) 0:02 End 4 1:06 MIZ 45 3-(-1) 0:02 End 4 1:06 MIZ 45 3-(-1) 0:02 End AUB OTP RESULT Punt 0:02 ESU 37 1-(-1) 0:02 End 4 0:06 LSU 25 4-75 1:39 TD 1 12:06 LSU 25 9-57 4:01 FG 2 4:16 LSU 50 4-16 1:26 Int 2 2 1:03 4-67 2:04 TD 2 4:16 LSU 26 <td>1</td> <td>15:00</td> <td>LSU 25</td> <td>3-5</td> <td>1:25</td> <td>Punt</td>	1	15:00	LSU 25	3-5	1:25	Punt
2 10:47 LSU 25 11-44 5:04 FG 2 5:08 MIZ 45 6-45 3:09 TD 3 11:27 LSU 27 8-61 3:15 FG 3 6:26 MIZ 45 2-45 0:46 TD 3 2:22 LSU 25 9-64 4:06 Miss FG 4 1:23 LSU 08 7-92 3:29 TD 4 5:40 LSU 25 5-75 2:42 TD 4 0:02 LSU 37 1-(-1) 0:02 Endution 4 0:02 LSU 35 6-65 3:05 TD 1 15:00 LSU 25 4-75 1:39 TD 1 12:06 LSU 25 4-75 1:39 TD 2 4:22 LSU 25 4-75 1:39 TD 2 1:20 LSU 26 4-16 1:26 Int 2 0:20 LSU 33 4-67	2 10:47 LSU 25 11-44 5:04 FG 2 5:08 MIZ 45 6-45 3:09 TD 3 11:27 LSU 27 8-61 3:15 FG 3 2:22 LSU 25 9-64 4:06 Miss FG 4 1:23 LSU 25 5-75 2:42 TD 4 1:06 MIZ 48 3-(-1) 0:21 Punt 4 0:02 LSU 37 1-(-1) 0:02 End AUB	1	9:50	LSU 25	11-75	6:17	TD
2 5:08 MIZ 45 6:45 3:09 TD 3 11:27 LSU 27 8:61 3:16 FG 3 6:26 MIZ 45 2:45 9:64 4:06 Miss FG 4 11:23 LSU 08 7:92 3:29 TD 4 1:06 MIZ 48 3:(-1) 0:02 End AUB 0:02 LSU 37 1:(-1) 0:02 End AUB 0:02 LSU 37 1:(-1) 0:02 End AUB 0:02 LSU 25 4:75 1:39 TD 1 15:00 LSU 25 9:57 4:01 FG 2 4:16 LSU 50 4:16 1:26 Int 2 0:09 LSU 06 1:(-1) 0:09 End 3 5:57 LSU 33 4:67 2:04 TD 4 1:26 LSU 25 1:75 6:05 TD 4 7:09 AUB 47 <td>2 5:08 MIZ 45 6:45 3:09 TD 3 11:27 LSU 27 8:61 3:15 FG 3 6:26 MIZ 45 2:45 0:46 TD 3 2:22 LSU 25 9:64 4:06 Miss FG 4 1:23 LSU 08 7:92 3:29 TD 4 0:02 LSU 37 1-(1) 0:02 End 4 0:02 LSU 37 1-(1) 0:02 End 4 0:02 LSU 37 1-(1) 0:02 End 4 0:02 LSU 32 4:75 1:39 TD 1 15:00 LSU 25 9:57 4:01 FG 2 4:16 LSU 50 4:16 1:26 Int 2 4:16 LSU 50 4:16 1:26 Int 2 4:16 LSU 25 1:175 6:05 TD 3 5:57 LSU 33 4:67</td> <td></td> <td>0:53</td> <td>LSU 20</td> <td>3-7</td> <td>1:34</td> <td>Punt</td>	2 5:08 MIZ 45 6:45 3:09 TD 3 11:27 LSU 27 8:61 3:15 FG 3 6:26 MIZ 45 2:45 0:46 TD 3 2:22 LSU 25 9:64 4:06 Miss FG 4 1:23 LSU 08 7:92 3:29 TD 4 0:02 LSU 37 1-(1) 0:02 End 4 0:02 LSU 37 1-(1) 0:02 End 4 0:02 LSU 37 1-(1) 0:02 End 4 0:02 LSU 32 4:75 1:39 TD 1 15:00 LSU 25 9:57 4:01 FG 2 4:16 LSU 50 4:16 1:26 Int 2 4:16 LSU 50 4:16 1:26 Int 2 4:16 LSU 25 1:175 6:05 TD 3 5:57 LSU 33 4:67		0:53	LSU 20	3-7	1:34	Punt
3 11:27 LSU 27 8-61 3:15 FG 3 6:26 MIZ 45 2-45 0:46 Miss FG 4 11:23 LSU 08 7-92 3:29 TD 4 1:06 MIZ 48 3:(-1) 0:21 Punt 4 0:02 LSU 37 1-(-1) 0:02 End AUB	3 11:27 LSU 27 8-61 3:15 FG 3 6:26 MIZ 45 2-45 0.46 TD 3 2:22 LSU 25 9-64 4:06 Miss FG 4 1:23 LSU 25 5-75 2:42 TD 4 1:06 MIZ 43 3-(-1) 0:02 End AUB	2	10:47	LSU 25	11-44	5:04	FG
3 6:26 MIZ 45 2:45 0:46 TD 3 2:22 LSU 25 9-64 4:06 Miss F6 4 11:23 LSU 08 7-92 3:29 TD 4 5:40 LSU 25 5-75 2:42 TD 4 0:02 LSU 37 1-(1) 0:02 End 4 0:02 LSU 37 1-(1) 0:02 End 4 0:02 LSU 25 4-75 1:39 TD 1 12:06 LSU 22 11-66 5:27 FG 1 5:20 LSU 35 6-65 3:05 TD 2 4:16 LSU 50 4-16 1:26 Int 2 0:09 LSU 06 1-(-1) 0:09 End 3 5:57 LSU 33 4-67 2:04 TD 4 14:56 LSU 25 175 6:05 TD 4 14:56 LSU 25 8-75	3 6:26 MIZ 45 2:45 0:46 TD 3 2:22 LSU 25 9-64 4:06 Miss FG 4 1:23 LSU 25 5-75 2:42 TD 4 1:06 MIZ 48 3-(-1) 0:21 Punt 4 0:02 LSU 37 1-(1) 0:02 End AUB TIME START PL-YDS TOP RESULT 1 15:00 LSU 25 4-75 1:39 TD 1 12:06 LSU 25 4-75 1:39 TD 2 4:22 LSU 26 4-16 1:26 Int 2 0:09 LSU 06 1-(-1) 0:09 End 3 1:25 AUB 39 6-39 3:25 TD 3 1:25 AUB 33 4-67 2:04 TD 4 1:4:56 LSU 25 8-75 2:55 TD 3 1:25 AUB 48 7-44	2	5:08	MIZ 45	6-45	3:09	TD
3 2:22 LSU 25 9-64 4:06 Miss FG 4 11:23 LSU 08 7-92 3:29 TD 4 1:06 MIZ 48 3-(-1) 0:21 Punt 4 0:02 LSU 37 1-(-1) 0:02 End AUB	3 2:22 LSU 25 9-64 4:06 Miss FG 4 11:23 LSU 08 7-92 3:29 TD 4 5:40 LSU 25 5-75 2:42 TD 4 0:02 LSU 37 1-(1) 0:02 End AUB GTR TIME START PL-YDS TOP RESULT 1 15:00 LSU 25 4-75 1:39 TD 1 5:20 LSU 35 6-65 3:05 TD 2 8:23 LSU 20 5-16 2:01 Punt 2 4:16 LSU 50 4-16 1:26 Int 2 0:09 LSU 06 1-(-1) 0:09 End 3 5:57 LSU 33 4-67 2:04 TD 4 7:09 AUB 48 7-48 4:4:1 TD 4 7:00 LSU 25 8-75 2:55 TD 4 7:00 LSU 26	3	11:27	LSU 27	8-61	3:15	FG
4 11:23 LSU 08 7-92 3:29 TD 4 1:06 MZ 48 3:(-1) 0:21 Punt 4 0:02 LSU 37 1:(-1) 0:02 End AUB	4 11:23 LSU 08 7-92 3:29 TD 4 1:06 MIZ 48 3:(-1) 0:21 Punt 4 0:02 LSU 37 1:(-1) 0:02 End AUB	3	6:26	MIZ 45	2-45	0:46	TD
4 11:23 LSU 08 7-92 3:29 TD 4 1:06 MZ 48 3:(-1) 0:21 Punt 4 0:02 LSU 37 1:(-1) 0:02 End AUB	4 11:23 LSU 08 7-92 3:29 TD 4 1:06 MIZ 48 3:(-1) 0:21 Punt 4 0:02 LSU 37 1:(-1) 0:02 End AUB	3	2:22	LSU 25	9-64	4:06	Miss FG
4 1:06 MIZ 48 3-(-1) 0:21 Punt 4 0:02 LSU 37 1-(-1) 0:02 End AUB TIME START PL-YDS TOP RESULT 1 15:00 LSU 25 4-75 1:39 TD 1 12:06 LSU 25 4-75 1:39 TD 2 14:22 LSU 25 9-67 4:01 FG 2 8:23 LSU 20 5-16 2:01 Punt 2 4:16 LSU 50 4-16 1:26 Int 2 0:09 LSU 06 1-(-1) 0:09 End 3 11:25 AUB 39 6-39 3:25 TD 3 5:57 LSU 33 4-67 2:04 TD 4 14:56 LSU 25 8-75 2:55 TD AWP 7:09 AUB 48 7-48 4:41 TD AWP 1 5-225 TD	4 1:06 MIZ 48 3-(-1) 0:21 Punt 4 0:02 LSU 37 1-(-1) 0:02 End GTR TIME START PL-YDS TOP RESULT 1 15:00 LSU 25 4-75 1:39 TD 1 5:20 LSU 35 6-65 3:05 TD 2 14:22 LSU 25 9-57 4:01 FG 2 8:23 LSU 20 5-16 2:01 Punt 2 4:16 LSU 50 4-16 1:26 Int 2 0:09 LSU 06 1-(-1) 0:09 End 3 5:57 LSU 33 4-67 2:04 TD 4 14:56 LSU 25 1-75 6:05 TD 4 7:09 AUB 48 7-48 4:41 TD AWP 7 5-37 2:55 TD 1 1 15:00 LSU 25 8-75		11:23	LSU 08	7-92	3:29	TD
4 1:06 MIZ 48 3-(-1) 0:21 Punt 4 0:02 LSU 37 1-(-1) 0:02 End AUB TIME START PL-YDS TOP RESULT 1 15:00 LSU 25 4-75 1:39 TD 1 12:06 LSU 25 4-75 1:39 TD 2 14:22 LSU 25 9-67 4:01 FG 2 8:23 LSU 20 5-16 2:01 Punt 2 4:16 LSU 50 4-16 1:26 Int 2 0:09 LSU 06 1-(-1) 0:09 End 3 11:25 AUB 39 6-39 3:25 TD 3 5:57 LSU 33 4-67 2:04 TD 4 14:56 LSU 25 8-75 2:55 TD AWP 7:09 AUB 48 7-48 4:41 TD AWP 1 5-225 TD	4 1:06 MIZ 48 3-(-1) 0:21 Punt 4 0:02 LSU 37 1-(-1) 0:02 End GTR TIME START PL-YDS TOP RESULT 1 15:00 LSU 25 4-75 1:39 TD 1 5:20 LSU 35 6-65 3:05 TD 2 14:22 LSU 25 9-57 4:01 FG 2 8:23 LSU 20 5-16 2:01 Punt 2 4:16 LSU 50 4-16 1:26 Int 2 0:09 LSU 06 1-(-1) 0:09 End 3 5:57 LSU 33 4-67 2:04 TD 4 14:56 LSU 25 1-75 6:05 TD 4 7:09 AUB 48 7-48 4:41 TD AWP 7 5-37 2:55 TD 1 1 15:00 LSU 25 8-75	4	5:40	LSU 25	5-75	2:42	TD
AUB TIME START PL-YDS TOP RESULT 1 15:00 LSU 25 4-75 1:39 TD 1 12:06 LSU 22 11-66 5:27 FG 1 5:20 LSU 35 6-65 3:05 TD 2 14:22 LSU 25 9-57 4:01 FG 2 8:23 LSU 20 5-16 2:01 Punt 2 4:16 LSU 50 4-16 1:26 Int 2 0:09 LSU 06 1-(-1) 0:09 End 3 5:57 LSU 33 4-67 2:04 TD 4 7:09 AUB 48 7-48 4:41 TD AWP 0 Start PL-YDS TOP RESULT 1 15:00 LSU 25 8-75 2:55 TD 4 7:09 AUB 48 7-48 4:41 TD 2 116 6:18 LSU 08	AUB OTR TIME START PL-VDS TOP RESULT 1 15:00 LSU 25 4-75 1:39 TD 1 12:06 LSU 22 11-66 5:27 FG 1 5:20 LSU 35 6-65 3:05 TD 2 4:22 LSU 25 9-57 4:01 FG 2 4:16 LSU 50 4-16 1:26 Int 2 4:16 LSU 50 4-16 1:26 Int 2 0:09 LSU 06 1-(-1) 0:09 End 3 5:57 LSU 33 4-67 2:04 TD 4 7:09 AUB 48 7-48 4:41 TD AWP		1:06	MIZ 48	3-(-1)	0:21	Punt
AUB TIME START PL-YDS TOP RESULT 1 15:00 LSU 25 4-75 1:39 TD 1 12:06 LSU 22 11-66 5:27 FG 1 5:20 LSU 35 6-65 3:05 TD 2 8:23 LSU 20 5-16 2:01 Punt 2 4:16 LSU 50 4-16 1:26 Int 2 0:09 LSU 06 1-(-1) 0:09 End 3 5:57 LSU 33 4-67 2:04 TD 4 14:56 LSU 25 11-75 6:05 TD 4 7:09 AUB 48 7-48 4:41 TD AWP 0 S-5 0:42 Punt 1 1 15:00 LSU 25 8-75 2:55 TD 1 9:43 LSU 10 3-5 0:42 Punt 1 0:35 AWP 37 5-37 <t< td=""><td>AUB OTR TIME START I PL-YDS TOP RESULT 1 15:00 LSU 25 4-75 1:39 TD 1 12:06 LSU 22 11-66 5:27 FG 1 5:20 LSU 25 9-57 4:01 FG 2 8:23 LSU 20 5-16 2:01 Punt 2 4:16 LSU 50 4-16 1:26 Int 2 0:09 LSU 06 1-(-1) 0:09 End 3 5:57 LSU 33 4-67 2:04 TD 4 14:56 LSU 25 11-75 6:05 TD 4 7:09 AUB 48 7-48 4:41 TD AWP </td><td>4</td><td>0:02</td><td>LSU 37</td><td>1-(-1)</td><td>0:02</td><td>End</td></t<>	AUB OTR TIME START I PL-YDS TOP RESULT 1 15:00 LSU 25 4-75 1:39 TD 1 12:06 LSU 22 11-66 5:27 FG 1 5:20 LSU 25 9-57 4:01 FG 2 8:23 LSU 20 5-16 2:01 Punt 2 4:16 LSU 50 4-16 1:26 Int 2 0:09 LSU 06 1-(-1) 0:09 End 3 5:57 LSU 33 4-67 2:04 TD 4 14:56 LSU 25 11-75 6:05 TD 4 7:09 AUB 48 7-48 4:41 TD AWP	4	0:02	LSU 37	1-(-1)	0:02	End
1 15:00 LSU 25 4-75 1:39 TD 1 12:06 LSU 22 11-66 5:27 FG 1 5:20 LSU 35 6-65 3:05 TD 2 14:22 LSU 25 9-57 4:01 FG 2 8:23 LSU 20 5-16 2:01 Punt 2 4:16 LSU 60 1-(-1) 0:09 End 3 1:25 AUB 39 6-39 3:25 TD 3 5:57 LSU 33 4-67 2:04 TD 4 14:56 LSU 25 11-75 6:05 TD 4 7:09 AUB 48 7-48 4:41 TD AWP COR RESULT 1 15:00 LSU 25 8-75 2:55 TD 1 9:43 LSU 10 3-53 1:13 TD 2 1:24 Punt 1 0:35 AWP 33 3-33 1:13 <	1 15:00 LSU 25 4-75 1:39 TD 1 12:06 LSU 22 11-66 5:27 FG 1 5:20 LSU 35 6-65 3:05 TD 2 14:22 LSU 25 9-57 4:01 FG 2 8:23 LSU 20 5-16 2:01 Punt 2 4:16 LSU 60 1-(-1) 0:09 End 3 11:25 AUB 39 6-33 3:25 TD 4 14:56 LSU 25 11-75 6:05 TD 4 7:09 AUB 48 7-48 4:41 TD AWP 7 5-37 2:55 TD 1 1 15:00 LSU 25 8-75 2:55 TD 1 9:43 LSU 10 3-5 0:42 Punt 1 6:18 LSU 08 2-92 0:52 TD 2 5:01 AWP 37 5-37 2:20	AUB					
1 12:06 LSU 22 11-66 5:27 FG 1 5:20 LSU 35 6-65 3:05 TD 2 14:22 LSU 25 9-57 4:01 FG 2 8:23 LSU 20 5-16 2:01 Punt 2 4:16 LSU 50 4-16 1:26 Int 2 0:09 LSU 06 1-(-1) 0:09 End 3 5:57 LSU 33 4-67 2:04 TD 4 7:09 AUB 48 7-48 4:41 TD AWP	1 12:06 LSU 22 11-66 5:27 FG 1 5:20 LSU 35 6-65 3:05 TD 2 14:22 LSU 20 5-16 2:01 Punt 2 8:23 LSU 20 5-16 2:01 Punt 2 4:16 LSU 50 4-16 1:26 Int 2 0:09 LSU 06 1-(-1) 0:09 End 3 1:25 AUB 39 6-39 3:25 TD 4 14:56 LSU 25 11-75 6:05 TD 4 7:09 AUB 48 7-48 4:41 TD AWP 0 LSU 25 8-75 2:55 TD 1 15:00 LSU 25 8-75 2:55 TD 1 9:43 LSU 10 3-33 1:13 TD 2 1:24 LSU 28 3-72 0:27 TD 3 10:29 LSU 28 4-72 <t< th=""><th>QTR</th><th>TIME</th><th>START</th><th>PL-YDS</th><th>TOP</th><th>RESULT</th></t<>	QTR	TIME	START	PL-YDS	TOP	RESULT
1 5:20 LSU 35 6-65 3:05 TD 2 14:22 LSU 25 9-57 4:01 FG 2 8:23 LSU 20 5-16 2:01 Punt 2 4:16 LSU 50 4-16 1:26 Int 2 0:09 LSU 06 1-(-1) 0:09 End 3 11:25 AUB 39 6-39 3:25 TD 3 5:57 LSU 33 4-67 2:04 TD 4 14:56 LSU 25 11-75 6:05 TD 4 7:09 AUB 48 7-48 4:41 TD AWP 0 LSU 05 8-75 2:55 TD 1 15:00 LSU 26 8-75 2:52 TD 1 6:18 LSU 08 2-92 0:52 TD 1 0:35 AWP 33 3-33 1:13 TD 2 1:24 LSU 28 3-72 0:27 TD 3 10:29 LSU 40 13-60 8:20	1 5:20 LSU 35 6-65 3:05 TD 2 14:22 LSU 25 9-57 4:01 FG 2 4:16 LSU 20 5-16 2:01 Punt 2 4:16 LSU 50 4-16 1:26 Int 2 0:09 LSU 06 1-(-1) 0:09 End 3 11:25 AUB 39 6-39 3:25 TD 3 5:57 LSU 33 4-67 2:04 TD 4 14:56 LSU 25 11-75 6:05 TD 4 7:09 AUB 48 7-48 4:41 TD AWP 0 LSU 25 8-75 2:55 TD 1 15:00 LSU 25 8-75 2:20 TD 2 11:28 AWP 33 3-33 1:13 TD 2 1:24 LSU 28 3-72 0:27 TD 3 7:13 AWP 35 11-20 5:25 FG 4 13:00 LSU 40 13-60 8:20 <t< td=""><td>1</td><td>15:00</td><td>LSU 25</td><td>4-75</td><td>1:39</td><td>TD</td></t<>	1	15:00	LSU 25	4-75	1:39	TD
1 5:20 LSU 35 6-65 3:05 TD 2 14:22 LSU 25 9-57 4:01 FG 2 8:23 LSU 20 5-16 2:01 Punt 2 4:16 LSU 50 4-16 1:26 Int 2 0:09 LSU 06 1-(-1) 0:09 End 3 11:25 AUB 39 6-39 3:25 TD 3 5:57 LSU 33 4-67 2:04 TD 4 14:56 LSU 25 11-75 6:05 TD 4 7:09 AUB 48 7-48 4:41 TD AWP 0 LSU 25 8-75 2:55 TD 1 15:00 LSU 26 8-72 0:52 TD 1 6:18 LSU 08 2-92 0:52 TD 1 0:35 AWP 37 5-37 2:20 TD 2 1:24 LSU 28 3-72 0:	1 5:20 LSU 35 6-65 3:05 TD 2 4:22 LSU 25 9-57 4:01 FG 2 4:23 LSU 20 5-16 2:01 Punt 2 4:16 LSU 50 4-16 1:26 Int 2 0:09 LSU 06 1-(-1) 0:09 End 3 11:25 AUB 39 6-39 3:25 TD 3 5:57 LSU 33 4-67 2:04 TD 4 14:56 LSU 25 11-75 6:05 TD 4 7:09 AUB 48 7-48 4:41 TD AWP 0 LSU 25 8-75 2:55 TD 1 15:00 LSU 25 8-75 2:20 TD 2 1:28 AWP 33 3-33 1:13 TD 2 1:24 LSU 28 3-72 0:27 TD 3 10:29 LSU 28 3-72 0:27 TD 3 10:29 LSU 78 5-75 5:56 F						
2 14:22 LSU 25 9-57 4:01 FG 2 8:23 LSU 20 5-16 2:01 Punt 2 4:16 LSU 50 4-16 1:26 Int 2 0:09 LSU 06 1-(-1) 0:09 End 3 5:57 LSU 33 4-67 2:04 TD 4 14:56 LSU 25 11-75 6:05 TD 4 7:09 AUB 48 7-48 4:41 TD AWP	2 14:22 LSU 25 9-57 4:01 FG 2 8:23 LSU 20 5-16 2:01 Punt 2 4:16 LSU 50 4-16 1:26 Int 2 0:09 LSU 66 1-(-1) 0:09 End 3 11:25 AUB 39 6-39 3:25 TD 3 5:57 LSU 33 4-67 2:04 TD 4 14:56 LSU 25 11-75 6:05 TD 4 7:09 AUB 48 7-48 4:41 TD AWP 7 5.37 2:55 TD 1 15:00 LSU 25 8-75 2:55 TD 1 6:18 LSU 08 2-92 0:52 TD 1 6:18 LSU 28 3-72 0:27 TD 2 1:24 LSU 28 3-72 0:27 TD 3 7:13 AWP 35 11-20 5:25 FG<	1					
2 8:23 LSU 20 5-16 2:01 Punt 2 4:16 LSU 50 4-16 1:26 Int 2 0:09 LSU 06 1-(-1) 0:09 End 3 11:25 AUB 39 6-39 3:25 TD 3 5:57 LSU 33 4-67 2:04 TD 4 14:56 LSU 25 11-75 6:05 TD 4 7:09 AUB 48 7-48 4:41 TD AWP	2 8:23 LSU 20 5-16 2:01 Punt 2 4:16 LSU 50 4-16 1:26 Int 2 0:09 LSU 06 1-(-1) 0:09 End 3 5:57 LSU 33 4-67 2:04 TD 4 14:56 LSU 25 11-75 6:05 TD 4 7:09 AUB 48 7-48 4:41 TD AWP	2					
2 4:16 LSU 50 4-16 1:26 Int 2 0:09 LSU 06 1-(-1) 0:09 End 3 11:25 AUB 39 6-39 3:25 TD 3 5:57 LSU 33 4-67 2:04 TD 4 14:56 LSU 25 11-75 6:05 TD 4 7:09 AUB 48 7-48 4:41 TD AWP	2 4:16 LSU 50 4-16 1:26 Int 2 0:09 LSU 06 1-(-1) 0:09 End 3 11:25 AUB 39 6-39 3:25 TD 3 5:57 LSU 33 4-67 2:04 TD 4 14:56 LSU 25 11-75 6:05 TD 4 7:09 AUB 48 7-48 4:41 TD AWP 707 RESULT TOP RESULT 1 15:00 LSU 25 8-75 2:55 TD 1 9:43 LSU 08 2-92 0:52 TD 1 0:35 AWP 33 3-33 1:13 TD 2 1:24 LSU 28 3-72 0:27 TD 3 10:29 LSU 28 4-72 1:22 TD 3 7:13 AWP 35 11-20 5:25 FG 4 13:00 LSU 40 13-60 8:20 TD 4 2:33 LSU 15 5-85 2:42 TD <td></td> <td></td> <td></td> <td></td> <td></td> <td></td>						
2 0:09 LSU 06 1-(-1) 0:09 End 3 11:25 AUB 39 6-39 3:25 TD 3 5:57 LSU 33 4-67 2:04 TD 4 14:56 LSU 25 11-75 6:05 TD 4 14:56 LSU 25 11-75 6:05 TD AWP	2 0:09 LSU 06 1-(1) 0:09 End 3 11:25 AUB 39 6-39 3:25 TD 3 5:57 LSU 33 4-67 2:04 TD 4 14:56 LSU 25 11-75 6:05 TD 4 7:09 AUB 48 7-48 4:41 TD AWP TIME START PL-YDS TOP RESUT 1 15:00 LSU 25 8-75 2:55 TD 1 6:18 LSU 10 3-5 0:42 Punt 1 6:18 LSU 08 2-92 0:52 TD 1 0:35 AWP 37 5-37 2:20 TD 2 1:24 LSU 28 3-72 0:27 TD 3 10:29 LSU 40 13-60 8:20 TD 4 13:00 LSU 40 13-60 8:20 TD 4 13:00 LSU 40 13-60						
3 11:25 AUB 39 6-39 3:25 TD 3 5:57 LSU 33 4-67 2:04 TD 4 14:56 LSU 25 11-75 6:05 TD 4 7:09 AUB 48 7-48 4:41 TD AWP	3 11:25 AUB 39 6-39 3:25 TD 3 5:57 LSU 33 4-67 2:04 TD 4 14:56 LSU 25 11-75 6:05 TD 4 7:09 AUB 48 7-48 4:41 TD AWP						
3 5:57 LSU 33 4-67 2:04 TD 4 14:56 LSU 25 11-75 6:05 TD 4 7:09 AUB 48 7-48 4:41 TD AWP	3 5:57 LSU 33 4-67 2:04 TD 4 14:56 LSU 25 11-75 6:05 TD 4 7:09 AUB 48 7-48 4:41 TD AWP TIME START PL-YDS TOP RESULT 1 15:00 LSU 25 8-75 2:55 TD 1 6:18 LSU 08 2-92 0:52 TD 1 6:18 LSU 08 2-92 0:52 TD 1 0:35 AWP 33 3-33 1:13 TD 2 1:24 LSU 28 3-72 0:27 TD 3 10:29 LSU 28 4-72 1:22 TD 3 71:3 AWP 35 11-20 5:25 FG 4 13:00 LSU 40 13-60 8:20 TD 4 2:33 LSU 30 3-70 1:53 TD ALA OTR TIME START <td< td=""><td></td><td></td><td></td><td> ,</td><td></td><td></td></td<>				,		
4 14:56 LSU 25 11-75 6:05 TD 4 7:09 AUB 48 7-48 4:41 TD AWP TIME START PL-YDS TOP RESULT 1 15:00 LSU 25 8-75 2:55 TD 1 9:43 LSU 10 3-5 0:42 Punt 1 6:18 LSU 08 2-92 0:52 TD 1 0:35 AWP 33 3-33 1:13 TD 2 11:28 AWP 37 5-37 2:20 TD 2 10:29 LSU 28 3-72 0:27 TD 3 10:29 LSU 28 4-72 1:22 TD 3 7:13 AWP 35 11-20 5:25 FG 4 13:00 LSU 40 13-60 8:20 TD 4 2:33 LSU 30 3-70 1:53 TD ALA OTR TIME START	4 14:56 LSU 25 11-75 6:05 TD 4 7:09 AUB 48 7-48 4:41 TD AWP TIME START PL-YDS TOP RESULT 1 15:00 LSU 25 8-75 2:55 TD 1 6:18 LSU 08 2-92 0:52 TD 1 6:18 LSU 08 2-92 0:52 TD 2 11:28 AWP 37 5-37 2:20 TD 2 5:01 AWP 41 7-24 2:42 FG 2 1:24 LSU 28 3-72 0:27 TD 3 10:29 LSU 28 4-72 1:22 TD 3 10:29 LSU 40 13-60 8:20 TD 4 2:33 LSU 30 3-70 1:53 TD 4L 2:33 LSU 15 5-85 2:42 TD 1 12:28 LSU 15 5-85 <						
4 7:09 AUB 48 7-48 4:41 TD AWP OTR TIME START PL-YDS TOP RESULT 1 15:00 LSU 25 8-75 2:55 TD 1 9:43 LSU 10 3-5 0:42 Punt 1 6:18 LSU 08 2-92 0:52 TD 1 0:35 AWP 33 3-33 113 TD 2 1:28 AWP 37 5-37 2:20 TD 2 5:01 AWP 41 7-24 2:42 FG 2 1:24 LSU 28 3-72 0:27 TD 3 10:29 LSU 28 4-72 1:22 TD 3 7:13 AWP 35 11-20 5:25 FG 4 13:00 LSU 40 13-60 8:20 TD 4 2:33 LSU 30 3-70 1:53 TD ALA OTR TIME START PL-YDS TOP RESULT 1 7:14 LSU 25 <	4 7:09 AUB 48 7-48 4:41 TD AWP OTR TIME START PL-YDS TOP RESULT 1 15:00 LSU 25 8-75 2:55 TD 1 9:43 LSU 10 3-5 0:42 Punt 1 6:18 LSU 08 2-92 0:52 TD 1 0:35 AWP 33 3-33 1:13 TD 2 11:28 AWP 37 5-37 2:20 TD 2 5:01 AWP 41 7-24 2:42 FG 2 1:24 LSU 28 3-72 0:27 TD 3 7:13 AWP 35 11-20 5:25 FG 4 13:00 LSU 40 13-60 8:20 TD 4 2:33 LSU 30 3-70 1:53 TD ALA OTR TIME START PL-YDS TOP RESULT 1 12:28 LSU 15 5-85 2:42 TD 1 1 12:28 <td< td=""><td></td><td></td><td></td><td></td><td></td><td></td></td<>						
AWP OTR TIME START PL-YDS TOP RESULT 1 15:00 LSU 25 8-75 2:55 TD 1 9:43 LSU 10 3-5 0:42 Punt 1 6:18 LSU 08 2-92 0:52 TD 1 0:35 AWP 33 3-33 1:13 TD 2 11:28 AWP 41 7-24 2:42 FG 2 1:24 LSU 28 3-72 0:27 TD 3 10:29 LSU 28 4-72 1:22 TD 3 10:29 LSU 28 4-72 1:22 TD 3 7:13 AWP 35 11-20 5:25 FG 4 2:33 LSU 30 3-70 1:53 TD ALA OTR TIME START PL-YDS TOP RESULT 1 7:14 LSU 25 6-33 2:31 Downs 1 0:19	AWP TIME START PL-YDS TOP RESULT 1 15:00 LSU 25 8-75 2:55 TD 1 9:43 LSU 10 3-5 0:42 Punt 1 6:18 LSU 08 2-92 0:52 TD 1 0:35 AWP 33 3-33 1:13 TD 2 11:28 AWP 33 3-33 1:13 TD 2 1:24 LSU 28 3-72 0:27 TD 3 10:29 LSU 28 4-72 1:22 TD 3 7:13 AWP 35 11-20 5:25 FG 4 13:00 LSU 40 13-60 8:20 TD 4 2:33 LSU 30 3-70 1:53 TD ALA OTR TIME START PL-YDS TOP RESULT 1 12:28 LSU 15 5-85 2:42 TD 1 7:14 LSU 25						
OTR TIME START PL-YDS TOP RESULT 1 15:00 LSU 25 8-75 2:55 TD 1 9:43 LSU 10 3-5 0:42 Punt 1 6:18 LSU 08 2-92 0:52 TD 1 0:35 AWP 33 3-33 1:13 TD 2 11:28 AWP 37 5-37 2:20 TD 2 5:01 AWP 41 7-24 2:42 FG 2 1:24 LSU 28 3-72 0:27 TD 3 10:29 LSU 28 4-72 1:22 TD 3 7:13 AWP 35 11-20 5:25 FG 4 13:00 LSU 40 13-60 8:20 TD 4 2:33 LSU 30 3-70 1:53 TD ALA 0 12 Fd 5-85 2:42 TD 1 7:14 LSU 25 6-33 </td <td>OTR TIME START PL-YDS TOP RESULT 1 15:00 LSU 25 8-75 2:55 TD 1 9:43 LSU 10 3-5 0:42 Punt 1 6:18 LSU 08 2-92 0:52 TD 1 0:35 AWP 33 3-33 1:13 TD 2 11:28 AWP 37 5-37 2:20 TD 2 5:01 AWP 411 7-24 2:42 FG 2 1:24 LSU 28 3-72 0:27 TD 3 10:29 LSU 28 4-72 1:22 TD 3 10:29 LSU 40 13-60 8:20 TD 4 2:33 LSU 30 3-70 1:53 TD ALA OTR TIME START PL-YDS TOP RESULT 1 12:28 LSU 15 5-85 2:42 TD 1 714 LSU 25</td> <td></td> <td>1.00</td> <td>AOD 10</td> <td>7 10</td> <td>1. 11</td> <td></td>	OTR TIME START PL-YDS TOP RESULT 1 15:00 LSU 25 8-75 2:55 TD 1 9:43 LSU 10 3-5 0:42 Punt 1 6:18 LSU 08 2-92 0:52 TD 1 0:35 AWP 33 3-33 1:13 TD 2 11:28 AWP 37 5-37 2:20 TD 2 5:01 AWP 411 7-24 2:42 FG 2 1:24 LSU 28 3-72 0:27 TD 3 10:29 LSU 28 4-72 1:22 TD 3 10:29 LSU 40 13-60 8:20 TD 4 2:33 LSU 30 3-70 1:53 TD ALA OTR TIME START PL-YDS TOP RESULT 1 12:28 LSU 15 5-85 2:42 TD 1 714 LSU 25		1.00	AOD 10	7 10	1. 11	
1 15:00 LSU 25 8-75 2:55 TD 1 9:43 LSU 10 3-5 0:42 Punt 1 6:18 LSU 08 2-92 0:52 TD 1 0:35 AWP 33 3-33 1:13 TD 2 11:28 AWP 37 5-37 2:20 TD 2 5:01 AWP 41 7-24 2:42 FG 2 1:24 LSU 28 3-72 0:27 TD 3 10:29 LSU 28 4-72 1:22 TD 3 7:13 AWP 35 11-20 5:25 FG 4 13:00 LSU 40 13-60 8:20 TD 4 2:33 LSU 30 3-70 1:53 TD ALA OTR TIME START PL-YDS TOP RESULT 1 7:14 LSU 25 6-33 2:31 Downs 1 0:19 LSU 25 <	1 15:00 LSU 25 8-75 2:55 TD 1 9:43 LSU 10 3-5 0:42 Punt 1 6:18 LSU 08 2-92 0:52 TD 1 0:35 AWP 33 3-33 1:13 TD 2 11:28 AWP 37 5-37 2:20 TD 2 5:01 AWP 41 7-24 2:42 FG 2 1:24 LSU 28 3-72 0:27 TD 3 10:29 LSU 28 4-72 1:22 TD 3 7:13 AWP 35 11-20 5:25 FG 4 2:33 LSU 30 3-70 1:53 TD ALA OTR TIME START PL-YDS TOP RESULT 1 12:28 LSU 15 5-85 2:42 TD 1 7:14 LSU 25 5-75 0:56 TD 2 1:01 LSU 25 5		TIME	START		TOP	RESULT
1 9:43 LSU 10 3-5 0:42 Punt 1 6:18 LSU 08 2-92 0:52 TD 1 0:35 AWP 33 3-33 1:13 TD 2 11:28 AWP 37 5-37 2:20 TD 2 11:28 AWP 37 5-37 2:20 TD 2 5:01 AWP 41 7-24 2:42 FG 2 1:24 LSU 28 3-72 0:27 TD 3 10:29 LSU 28 4-72 1:22 TD 3 7:13 AWP 35 11-20 5:25 FG 4 13:00 LSU 40 13-60 8:20 TD 4 2:33 LSU 30 3-70 1:53 TD ALA OTR TIME START PL-YDS TOP RESULT 1 12:28 LSU 15 5-85 2:42 TD 1 7:14 LSU 25 5-75 0:56 TD 2 1:01 LSU 25 5-75 <td< th=""><th>9:43 LSU 10 3-5 0:42 Punt 1 6:18 LSU 08 2-92 0:52 TD 1 0:35 AWP 33 3-33 1:13 TD 2 11:28 AWP 37 5-37 2:20 TD 2 5:01 AWP 41 7-24 2:42 FG 2 1:24 LSU 28 3-72 0:27 TD 3 10:29 LSU 28 4-72 1:22 TD 3 7:13 AWP 35 11-20 5:25 FG 4 13:00 LSU 40 13-60 8:20 TD 4 2:33 LSU 30 3-70 1:53 TD ALA OTR TIME START PL-YDS TOP RESULT 1 7:14 LSU 25 6-33 2:31 Downs 1 0:19 LSU 17 8-54 3:58 Miss FG 2 1:01 LSU 25 5-75</th><th></th><th></th><th></th><th></th><th></th><th></th></td<>	9:43 LSU 10 3-5 0:42 Punt 1 6:18 LSU 08 2-92 0:52 TD 1 0:35 AWP 33 3-33 1:13 TD 2 11:28 AWP 37 5-37 2:20 TD 2 5:01 AWP 41 7-24 2:42 FG 2 1:24 LSU 28 3-72 0:27 TD 3 10:29 LSU 28 4-72 1:22 TD 3 7:13 AWP 35 11-20 5:25 FG 4 13:00 LSU 40 13-60 8:20 TD 4 2:33 LSU 30 3-70 1:53 TD ALA OTR TIME START PL-YDS TOP RESULT 1 7:14 LSU 25 6-33 2:31 Downs 1 0:19 LSU 17 8-54 3:58 Miss FG 2 1:01 LSU 25 5-75						
1 6:18 LSU 08 2-92 0:52 TD 1 0:35 AWP 33 3-33 1:13 TD 2 11:28 AWP 37 5-37 2:20 TD 2 5:01 AWP 41 7-24 2:42 FG 2 1:24 LSU 28 3-72 0:27 TD 3 10:29 LSU 28 4-72 1:22 TD 3 7:13 AWP 35 11-20 5:25 FG 4 13:00 LSU 40 13-60 8:20 TD 4 2:33 LSU 30 3-70 1:53 TD ALA OTR TIME START PL-YDS TOP RESULT 1 12:28 LSU 15 5-85 2:42 TD 1 7:14 LSU 25 6-33 2:31 Downs 1 0:19 LSU 17 8-54 3:58 Miss FG 2 7:14 LSU 25 5-75 0:56 TD 3 15:00 LSU 25 5-75	1 6:18 LSU 08 2-92 0:52 TD 1 0:35 AWP 33 3-33 1:13 TD 2 11:28 AWP 37 5-37 2:20 TD 2 5:01 AWP 41 7-24 2:42 FG 2 1:24 LSU 28 3-72 0:27 TD 3 10:29 LSU 28 4-72 1:22 TD 3 7:13 AWP 35 11-20 5:25 FG 4 13:00 LSU 40 13-60 8:20 TD 4 2:33 LSU 30 3-70 1:53 TD ALA OTR TIME START PL-YDS TOP RESULT 1 12:28 LSU 15 5-85 2:42 TD 1 7:14 LSU 25 6-33 2:31 Downs 1 0:19 LSU 17 8-54 3:58 Miss FG 2 7:14 LSU 25 5-75 0:56 TD 3 15:00 LSU 25 7-75						
1 0:35 AWP 33 3-33 1:13 TD 2 11:28 AWP 37 5-37 2:20 TD 2 5:01 AWP 41 7-24 2:42 FG 2 1:24 LSU 28 3-72 0:27 TD 3 10:29 LSU 28 4-72 1:22 TD 3 7:13 AWP 35 11-20 5:25 FG 4 13:00 LSU 40 13-60 8:20 TD 4 2:33 LSU 30 3-70 1:53 TD ALA OTR TIME START PL-YDS TOP RESULT 1 12:28 LSU 15 5-85 2:42 TD 1 7:14 LSU 25 6-33 2:31 Downs 1 0:19 LSU 17 8-54 3:58 Miss FG 2 7:14 LSU 25 5-75 0:56 TD 3 15:00 LSU 25	1 0:35 AWP 33 3-33 1:13 TD 2 11:28 AWP 37 5-37 2:20 TD 2 5:01 AWP 41 7-24 2:42 FG 2 1:24 LSU 28 3-72 0:27 TD 3 10:29 LSU 28 4-72 1:22 TD 3 7:13 AWP 35 11-20 5:25 FG 4 13:00 LSU 40 13-60 8:20 TD 4 2:33 LSU 30 3-70 1:53 TD ALA						
2 11:28 AWP 37 5-37 2:20 TD 2 5:01 AWP 41 7-24 2:42 FG 2 1:24 LSU 28 3-72 0:27 TD 3 10:29 LSU 28 4-72 1:22 TD 3 7:13 AWP 35 11-20 5:25 FG 4 13:00 LSU 40 13-60 8:20 TD 4 2:33 LSU 30 3-70 1:53 TD ALA OTR TIME START PL-YDS TOP RESULT 1 12:28 LSU 15 5-85 2:42 TD 1 7:14 LSU 25 6-33 2:31 Downs 1 0:19 LSU 17 8-54 3:58 Miss FG 2 7:14 LSU 25 5-75 0:56 TD 3 15:00 LSU 25 5-75 0:56 TD 3 101 LSU 25 3-10 1:21 Punt 3 1:01 LSU 25 7-78	2 11:28 AWP 37 5-37 2:20 TD 2 5:01 AWP 41 7-24 2:42 FG 2 1:24 LSU 28 3-72 0:27 TD 3 10:29 LSU 28 4-72 1:22 TD 3 7:13 AWP 35 11-20 5:25 FG 4 13:00 LSU 40 13-60 8:20 TD 4 2:33 LSU 30 3-70 1:53 TD ALA OTR TIME START PL-YDS TOP RESULT 1 12:28 LSU 15 5-85 2:42 TD 1 7:14 LSU 25 6-33 2:31 Downs 1 0:19 LSU 17 8-54 3:58 Miss FG 2 1:01 LSU 25 5-75 0:56 TD 3 15:00 LSU 25 9-75 3:46 TD 3 1:01 LSU 25 2-2 1:24 Int 4 13:01 LSU 25 7-48						
2 5:01 AWP 41 7-24 2:42 FG 2 1:24 LSU 28 3-72 0:27 TD 3 10:29 LSU 28 4-72 1:22 TD 3 7:13 AWP 35 11-20 5:25 FG 4 13:00 LSU 40 13-60 8:20 TD 4 2:33 LSU 30 3-70 1:53 TD ALA OTR TIME START PL-YDS TOP RESULT 1 12:28 LSU 15 5-85 2:42 TD 1 7:14 LSU 25 6-33 2:31 Downs 1 0:19 LSU 17 8-54 3:58 Miss FG 2 7:14 LSU 25 5-75 0:56 TD 3 15:00 LSU 25 5-75 0:56 TD 3 101 LSU 25 2-2 1:24 Int 4 13:01 LSU 25	25:01AWP 417-242:42FG21:24LSU 283-720:27TD310:29LSU 284-721:22TD37:13AWP 3511-205:25FG413:00LSU 4013-608:20TD42:33LSU 303-701:53TDALAOTPOTRTIMESTARTPL-YDSTOPRESULT112:28LSU 155-852:42TD17:14LSU 256-332:31Downs10:19LSU 178-543:58Miss FG27:14LSU 255-750:56TD315:00LSU 259-753:46TD31:01LSU 252-21:24Int413:01LSU 253-101:21Punt44:30LSU 257-482:02DownsFLAOTRTIMESTARTPL-YDSTOPRESULT115:00LSU 257-753:01TD18:58LSU 257-753:01TD18:58LSU 257-753:01TD18:58LSU 257-753:01TD214:38LSU 107-792:46FG28:34LSU 151-85						
2 1:24 LSU 28 3-72 0:27 TD 3 10:29 LSU 28 4-72 1:22 TD 3 7:13 AWP 35 11-20 5:25 FG 4 13:00 LSU 40 13-60 8:20 TD 4 2:33 LSU 30 3-70 1:53 TD ALA OTR TIME START PL-YDS TOP RESULT 1 12:28 LSU 15 5-85 2:42 TD 1 7:14 LSU 25 6-33 2:31 Downs 1 0:19 LSU 17 8-54 3:58 Miss FG 2 7:14 LSU 25 5-75 0:56 TD 3 15:00 LSU 25 5-75 0:56 TD 3 101 LSU 25 2-2 1:24 Int 4 13:01 LSU 25 3-10 1:21 Punt 4 4:30 LSU 25	2 1:24 LSU 28 3-72 0:27 TD 3 10:29 LSU 28 4-72 1:22 TD 3 7:13 AWP 35 11-20 5:25 FG 4 13:00 LSU 40 13-60 8:20 TD 4 2:33 LSU 30 3-70 1:53 TD ALA OTR TIME START PL-YDS TOP RESULT 1 12:28 LSU 15 5-85 2:42 TD 1 7:14 LSU 25 6-33 2:31 Downs 1 0:19 LSU 17 8-54 3:58 Miss FG 2 7:14 LSU 25 5-75 0:56 TD 3 15:00 LSU 25 9-75 3:46 TD 3 1:01 LSU 25 3-10 1:21 Punt 4 13:01 LSU 25 7-75 3:01 TD 1 15:00 LSU 25						
3 10:29 LSU 28 4-72 1:22 TD 3 7:13 AWP 35 11-20 5:25 FG 4 13:00 LSU 40 13-60 8:20 TD 4 2:33 LSU 30 3-70 1:53 TD ALA COTR TIME START PL-YDS TOP RESULT 1 12:28 LSU 15 5-85 2:42 TD 1 7:14 LSU 25 6-33 2:31 Downs 1 0:19 LSU 17 8-54 3:58 Miss FG 2 7:14 LSU 29 8-71 4:05 TD 2 101 LSU 25 5-75 0:56 TD 3 15:00 LSU 25 9-75 3:46 TD 3 1:01 LSU 25 3-10 1:21 Punt 4 13:01 LSU 25 7-75 3:01 TD 1 15:00 LSU 25	3 10:29 LSU 28 4-72 1:22 TD 3 7:13 AWP 35 11-20 5:25 FG 4 13:00 LSU 40 13-60 8:20 TD 4 2:33 LSU 30 3-70 1:53 TD ALA COTR TIME START PL-YDS TOP RESULT 1 12:28 LSU 15 5-85 2:42 TD 1 7:14 LSU 25 6-33 2:31 Downs 1 0:19 LSU 17 8-54 3:58 Miss FG 2 7:14 LSU 29 8-71 4:05 TD 3 15:00 LSU 25 9-75 3:46 TD 3 7:30 LSU 25 2-2 1:24 Int 4 13:01 LSU 25 7-48 2:02 Downs FLA 0 LSU 25 7-75 3:01 TD 1 15:00 LSU 25	2					
3 7:13 AWP 35 11-20 5:25 FG 4 13:00 LSU 40 13-60 8:20 TD 4 2:33 LSU 30 3-70 1:53 TD ALA	3 7:13 AWP 35 11-20 5:25 FG 4 13:00 LSU 40 13-60 8:20 TD 4 2:33 LSU 30 3-70 1:53 TD ALA						
4 13:00 LSU 40 13-60 8:20 TD 4 2:33 LSU 30 3-70 1:53 TD ALA	4 13:00 LSU 40 13-60 8:20 TD 4 2:33 LSU 30 3-70 1:53 TD ALA OTR TIME START PL-YDS TOP RESULT 1 12:28 LSU 15 5-85 2:42 TD 1 7:14 LSU 25 6-33 2:31 Downs 1 0:19 LSU 17 8-54 3:58 Miss FG 2 7:14 LSU 25 5-75 0:56 TD 3 15:00 LSU 25 9-75 3:46 TD 3 15:00 LSU 25 6-10 3:36 Punt 3 1:01 LSU 25 2-2 1:24 Int 4 13:01 LSU 25 7-48 2:02 Downs FLA OTR TIME START PL-YDS TOP RESULT 1 15:00 LSU 25 7-75 3:01 TD 1 8:58 LSU 25 7-75 3:01 TD 1 15:00 LSU						
4 2:33 LSU 30 3-70 1:53 TD ALA	4 2:33 LSU 30 3-70 1:53 TD ALA OTR TIME START PL-YDS TOP RESULT 1 12:28 LSU 15 5-85 2:42 TD 1 7:14 LSU 25 6-33 2:31 Downs 1 0:19 LSU 17 8-54 3:58 Miss FG 2 7:14 LSU 29 8-71 4:05 TD 2 1:01 LSU 25 5-75 0:56 TD 3 15:00 LSU 25 9-75 3:46 TD 3 1:01 LSU 25 2-2 1:24 Int 4 13:01 LSU 25 3-10 1:21 Punt 3 1:01 LSU 25 7-48 2:02 Downs FLA OTR TIME START PL-YDS TOP RESULT 1 15:00 LSU 25 7-75 3:01 TD 1 8:58 LSU 25 1-74 4:30 Downs 1 2:05 FLA						-
ALA OTR TIME START PL-YDS TOP RESULT 1 12:28 LSU 15 5-85 2:42 TD 1 7:14 LSU 25 6-33 2:31 Downs 1 0:19 LSU 17 8-54 3:58 Miss FG 2 7:14 LSU 29 8-71 4:05 TD 2 1:01 LSU 25 5-75 0:56 TD 3 15:00 LSU 25 9-75 3:46 TD 3 1:01 LSU 25 2-2 1:24 Int 3 1:01 LSU 25 2-2 1:24 Int 4 13:01 LSU 25 7-48 2:02 Downs FLA OTR TIME START PL-YDS TOP RESULT 1 15:00 LSU 25 7-75 3:01 TD 1 8:58 LSU 25 11-74 4:30 Downs 1 2:05 <td>ALA TIME START PL-YDS TOP RESULT 1 12:28 LSU 15 5-85 2:42 TD 1 7:14 LSU 25 6-33 2:31 Downs 1 0:19 LSU 17 8-54 3:58 Miss FG 2 7:14 LSU 29 8-71 4:05 TD 2 1:01 LSU 25 5-75 0:56 TD 3 15:00 LSU 25 9-75 3:46 TD 3 7:30 LSU 25 2-2 1:24 Int 4 13:01 LSU 25 3-10 1:21 Punt 4 4:30 LSU 25 7-48 2:02 Downs FLA OTR TIME START PL-YDS TOP RESULT 1 15:00 LSU 25 7-75 3:01 TD 1 15:00 LSU 25 7-75 3:01 TD 1 8:58 LSU 25<</td> <td></td> <td></td> <td></td> <td></td> <td></td> <td></td>	ALA TIME START PL-YDS TOP RESULT 1 12:28 LSU 15 5-85 2:42 TD 1 7:14 LSU 25 6-33 2:31 Downs 1 0:19 LSU 17 8-54 3:58 Miss FG 2 7:14 LSU 29 8-71 4:05 TD 2 1:01 LSU 25 5-75 0:56 TD 3 15:00 LSU 25 9-75 3:46 TD 3 7:30 LSU 25 2-2 1:24 Int 4 13:01 LSU 25 3-10 1:21 Punt 4 4:30 LSU 25 7-48 2:02 Downs FLA OTR TIME START PL-YDS TOP RESULT 1 15:00 LSU 25 7-75 3:01 TD 1 15:00 LSU 25 7-75 3:01 TD 1 8:58 LSU 25<						
OTR TIME START PL-YDS TOP RESULT 1 12:28 LSU 15 5-85 2:42 TD 1 7:14 LSU 25 6-33 2:31 Downs 1 0:19 LSU 17 8-54 3:58 Miss FG 2 7:14 LSU 29 8-71 4:05 TD 2 1:01 LSU 25 5-75 0:56 TD 3 15:00 LSU 25 9-75 3:46 TD 3 7:30 LSU 25 2-2 1:24 Int 4 13:01 LSU 25 2-2 1:24 Int 4 4:30 LSU 25 7-48 2:02 Downs FLA TIME START PL-YDS TOP RESULT 1 15:00 LSU 25 7-75 3:01 TD 1 15:00 LSU 25 11-74 4:30 Downs 1 2:05 FLA 42 4-	OTR TIME START PL-YDS TOP RESULT 1 12:28 LSU 15 5-85 2:42 TD 1 7:14 LSU 25 6-33 2:31 Downs 1 0:19 LSU 17 8-54 3:58 Miss FG 2 7:14 LSU 29 8-71 4:05 TD 2 1:01 LSU 25 5-75 0:56 TD 3 15:00 LSU 25 9-75 3:46 TD 3 7:30 LSU 25 2-2 1:24 Int 4 13:01 LSU 25 3-10 1:21 Punt 4 4:30 LSU 25 7-48 2:02 Downs FLA OTR TIME START PL-YDS TOP RESULT 1 15:00 LSU 25 7-75 3:01 TD 1 15:00 LSU 25 7-75 3:01 TD 1 15:00 LSU 25		2.00	L30 30	3-70	1.00	
1 12:28 LSU 15 5-85 2:42 TD 1 7:14 LSU 25 6-33 2:31 Downs 1 0:19 LSU 17 8-54 3:58 Miss FG 2 7:14 LSU 29 8-71 4:05 TD 2 1:01 LSU 25 5-75 0:56 TD 3 15:00 LSU 25 9-75 3:46 TD 3 7:30 LSU 25 6-10 3:36 Punt 3 1:01 LSU 25 2-2 1:24 Int 4 13:01 LSU 25 7-48 2:02 Downs FLA OTR TIME START PL-YDS TOP RESULT 1 15:00 LSU 25 7-75 3:01 TD 1 8:58 LSU 25 11-74 4:30 Downs 1 2:05 FLA 42 4-1 1:12 Downs 2 4:38 LSU 15 </th <th>1 12:28 LSU 15 5-85 2:42 TD 1 7:14 LSU 25 6-33 2:31 Downs 1 0:19 LSU 17 8-54 3:58 Miss FG 2 7:14 LSU 29 8-71 4:05 TD 2 1:01 LSU 25 5-75 0:56 TD 3 15:00 LSU 25 9-75 3:46 TD 3 7:30 LSU 25 6-10 3:36 Punt 3 1:01 LSU 25 3-10 1:21 Punt 4 4:30 LSU 25 7-48 2:02 Downs FLA OTR TIME START PL-YDS TOP RESULT 1 15:00 LSU 25 7-75 3:01 TD 1 8:58 LSU 25 11-74 4:30 Downs 1 2:05 FLA 42 4-1 1:12 Downs 2 14:38 LSU 15</th> <th></th> <th>TIME</th> <th>STADT</th> <th></th> <th>TOD</th> <th>DECULT</th>	1 12:28 LSU 15 5-85 2:42 TD 1 7:14 LSU 25 6-33 2:31 Downs 1 0:19 LSU 17 8-54 3:58 Miss FG 2 7:14 LSU 29 8-71 4:05 TD 2 1:01 LSU 25 5-75 0:56 TD 3 15:00 LSU 25 9-75 3:46 TD 3 7:30 LSU 25 6-10 3:36 Punt 3 1:01 LSU 25 3-10 1:21 Punt 4 4:30 LSU 25 7-48 2:02 Downs FLA OTR TIME START PL-YDS TOP RESULT 1 15:00 LSU 25 7-75 3:01 TD 1 8:58 LSU 25 11-74 4:30 Downs 1 2:05 FLA 42 4-1 1:12 Downs 2 14:38 LSU 15		TIME	STADT		TOD	DECULT
1 7:14 LSU 25 6-33 2:31 Downs 1 0:19 LSU 17 8-54 3:58 Miss FG 2 7:14 LSU 29 8-71 4:05 TD 2 1:01 LSU 25 5-75 0:56 TD 3 15:00 LSU 25 9-75 3:46 TD 3 7:30 LSU 25 6-10 3:36 Punt 3 1:01 LSU 25 2-2 1:24 Int 4 13:01 LSU 25 3-10 1:21 Punt 4 4:30 LSU 25 7-48 2:02 Downs FLA 0 LSU 25 7-75 3:01 TD 1 15:00 LSU 25 7-75 3:01 TD 1 8:58 LSU 25 11-74 4:30 Downs 1 2:05 FLA 42 4-1 1:12 Downs 1 2:05 FLA 42 4-1	1 7:14 LSU 25 6-33 2:31 Downs 1 0:19 LSU 17 8-54 3:58 Miss FG 2 7:14 LSU 29 8-71 4:05 TD 2 1:01 LSU 25 5-75 0:56 TD 3 15:00 LSU 25 9-75 3:46 TD 3 7:30 LSU 25 9-75 3:46 TD 3 7:30 LSU 25 2-2 1:24 Int 4 13:01 LSU 25 3-10 1:21 Punt 4 4:30 LSU 25 7-48 2:02 Downs FLA Corr TIME START PL-YDS TOP RESULT 1 15:00 LSU 25 7-75 3:01 TD 1 8:58 LSU 25 11-74 4:30 Downs 1 2:05 FLA 42 4-1 1:12 Downs 2 14:38 LSU 10<						
1 0:19 LSU 17 8-54 3:58 Miss FG 2 7:14 LSU 29 8-71 4:05 TD 2 1:01 LSU 25 5-75 0:56 TD 3 15:00 LSU 25 9-75 3:46 TD 3 7:30 LSU 25 6-10 3:36 Punt 3 1:01 LSU 25 2-2 1:24 Int 4 13:01 LSU 25 3-10 1:21 Punt 4 4:30 LSU 25 7-48 2:02 Downs FLA OTR TIME START PL-YDS TOP RESULT 1 15:00 LSU 25 7-75 3:01 TD 1 8:58 LSU 25 11-74 4:30 Downs 1 2:05 FLA 42 4-1 1:12 Downs 1 2:05 FLA 42 4-1 1:12 Downs 2 4:38 LSU 15 </td <td>1 0:19 LSU 17 8-54 3:58 Miss FG 2 7:14 LSU 29 8-71 4:05 TD 2 1:01 LSU 25 5-75 0:56 TD 3 15:00 LSU 25 9-75 3:46 TD 3 7:30 LSU 25 6-10 3:36 Punt 3 1:01 LSU 25 2-2 1:24 Int 4 13:01 LSU 25 3-10 1:21 Punt 4 4:30 LSU 25 7-48 2:02 Downs FLA 0 TIME START PL-YDS TOP RESULT 1 15:00 LSU 25 7-75 3:01 TD 1 8:58 LSU 25 7-75 3:01 TD 1 8:50 LSU 25 7-79 2:46 FG 2 14:38 LSU 10 7-79 2:46 FG 2 8:34 LSU 15</td> <td></td> <td>-</td> <td></td> <td></td> <td></td> <td></td>	1 0:19 LSU 17 8-54 3:58 Miss FG 2 7:14 LSU 29 8-71 4:05 TD 2 1:01 LSU 25 5-75 0:56 TD 3 15:00 LSU 25 9-75 3:46 TD 3 7:30 LSU 25 6-10 3:36 Punt 3 1:01 LSU 25 2-2 1:24 Int 4 13:01 LSU 25 3-10 1:21 Punt 4 4:30 LSU 25 7-48 2:02 Downs FLA 0 TIME START PL-YDS TOP RESULT 1 15:00 LSU 25 7-75 3:01 TD 1 8:58 LSU 25 7-75 3:01 TD 1 8:50 LSU 25 7-79 2:46 FG 2 14:38 LSU 10 7-79 2:46 FG 2 8:34 LSU 15		-				
2 7:14 LSU 29 8-71 4:05 TD 2 1:01 LSU 25 5-75 0:56 TD 3 15:00 LSU 25 9-75 3:46 TD 3 7:30 LSU 25 6-10 3:36 Punt 3 1:01 LSU 25 2-2 1:24 Int 4 13:01 LSU 25 3-10 1:21 Punt 4 4:30 LSU 25 7-48 2:02 Downs FLA OTR TIME START PL-YDS TOP RESULT 1 15:00 LSU 25 7-75 3:01 TD 1 8:58 LSU 25 11-74 4:30 Downs 1 2:05 FLA 42 4-1 1:12 Downs 2 14:38 LSU 10 7-79 2:46 FG 2 8:34 LSU 15 1-85 0:13 TD 2 4:30 LSU 25	2 7:14 LSU 29 8-71 4:05 TD 2 1:01 LSU 25 5-75 0:56 TD 3 15:00 LSU 25 9-75 3:46 TD 3 7:30 LSU 25 6-10 3:36 Punt 3 1:01 LSU 25 2-2 1:24 Int 4 13:01 LSU 25 3-10 1:21 Punt 4 4:30 LSU 25 7-48 2:02 Downs FLA OTR TIME START PL-YDS TOP RESULT 1 15:00 LSU 25 7-75 3:01 TD 1 8:58 LSU 25 7-75 3:01 TD 1 8:58 LSU 25 11-74 4:30 Downs 1 2:05 FLA 42 4-1 1:12 Downs 2 14:38 LSU 10 7-79 2:46 FG 2 8:34 LSU 15						
2 1:01 LSU 25 5-75 0:56 TD 3 15:00 LSU 25 9-75 3:46 TD 3 7:30 LSU 25 6-10 3:36 Punt 3 1:01 LSU 25 2-2 1:24 Int 4 13:01 LSU 25 3-10 1:21 Punt 4 4:30 LSU 25 7-48 2:02 Downs FLA TIME START PL-YDS TOP RESULT 1 15:00 LSU 25 7-75 3:01 TD 1 8:58 LSU 25 7-75 3:01 TD 1 8:58 LSU 25 71-74 4:30 Downs 1 2:05 FLA 42 4-1 1:12 Downs 2 14:38 LSU 10 7-79 2:46 FG 2 8:34 LSU 15 1-85 0:13 TD 2 4:30 LSU 25 6-28	2 1:01 LSU 25 5-75 0:56 TD 3 15:00 LSU 25 9-75 3:46 TD 3 7:30 LSU 25 6-10 3:36 Punt 3 1:01 LSU 25 2-2 1:24 Int 4 13:01 LSU 25 3-10 1:21 Punt 4 4:30 LSU 25 7-48 2:02 Downs FLA OTR TIME START PL-YDS TOP RESULT 1 15:00 LSU 25 7-75 3:01 TD 1 8:58 LSU 25 7-75 3:01 TD 1 8:58 LSU 25 11-74 4:30 Downs 1 2:05 FLA 42 4-1 1:12 Downs 2 14:38 LSU 10 7-79 2:46 FG 2 8:34 LSU 15 1-85 0:13 TD 2						
3 15:00 LSU 25 9-75 3:46 TD 3 7:30 LSU 25 6-10 3:36 Punt 3 1:01 LSU 25 2-2 1:24 Int 4 13:01 LSU 25 3-10 1:21 Punt 4 4:30 LSU 25 7-48 2:02 Downs FLA OTR TIME START PL-YDS TOP RESULT 1 15:00 LSU 25 7-75 3:01 TD 1 8:58 LSU 25 7-75 3:01 TD 1 8:58 LSU 25 11-74 4:30 Downs 1 2:05 FLA 42 4-1 1:12 Downs 2 14:38 LSU 10 7-79 2:46 FG 2 8:34 LSU 15 1-85 0:13 TD 2 4:30 LSU 25 6-28 2:19 Punt 3 13:37 LSU 19	3 15:00 LSU 25 9-75 3:46 TD 3 7:30 LSU 25 6-10 3:36 Punt 3 1:01 LSU 25 2-2 1:24 Int 4 13:01 LSU 25 3-10 1:21 Punt 4 4:30 LSU 25 7-48 2:02 Downs FLA OTR TIME START PL-YDS TOP RESULT 1 15:00 LSU 25 7-75 3:01 TD 1 8:58 LSU 25 7-75 3:01 TD 1 8:58 LSU 25 11-74 4:30 Downs 1 2:05 FLA 42 4-1 1:12 Downs 1 2:05 FLA 42 4-1 1:12 Downs 2 14:38 LSU 10 7-79 2:46 FG 2 8:34 LSU 15 1-85 0:13 TD 2 4:30 LSU 25						
3 7:30 LSU 25 6-10 3:36 Punt 3 1:01 LSU 25 2-2 1:24 Int 4 13:01 LSU 25 3-10 1:21 Punt 4 4:30 LSU 25 7-48 2:02 Downs FLA TOP RESULT 0TR TIME START PL-YDS TOP RESULT 1 15:00 LSU 25 7-75 3:01 TD 1 8:58 LSU 25 11-74 4:30 Downs 1 2:05 FLA 42 4-1 1:12 Downs 2 14:38 LSU 10 7-79 2:46 FG 2 8:34 LSU 15 1-85 0:13 TD 2 4:30 LSU 25 6-28 2:19 Punt 3 13:37 LSU 19 6-81 2:32 TD	3 7:30 LSU 25 6-10 3:36 Punt 3 1:01 LSU 25 2-2 1:24 Int 4 13:01 LSU 25 3-10 1:21 Punt 4 4:30 LSU 25 7-48 2:02 Downs FLA OTR TIME START PL-YDS TOP RESULT 1 15:00 LSU 25 7-75 3:01 TD 1 8:58 LSU 25 11-74 4:30 Downs 1 2:05 FLA 42 4-1 1:12 Downs 2 14:38 LSU 10 7-79 2:46 FG 2 8:34 LSU 15 1-85 0:13 TD 2 4:30 LSU 25 6-28 2:19 Punt 3 13:37 LSU 19 6-81 2:32 TD 3 7:16 LSU 25 4-75 1:07 TD 3 4:19 LSU 30 5-70 2:01 TD 4 10:27 </td <td></td> <td></td> <td></td> <td></td> <td></td> <td></td>						
3 1:01 LSU 25 2-2 1:24 Int 4 13:01 LSU 25 3-10 1:21 Punt 4 4:30 LSU 25 7-48 2:02 Downs FLA OTR TIME START PL-YDS TOP RESULT 1 15:00 LSU 25 7-75 3:01 TD 1 8:58 LSU 25 11-74 4:30 Downs 1 2:05 FLA 42 4-1 1:12 Downs 1 2:05 FLA 42 4-1 1:12 Downs 2 14:38 LSU 10 7-79 2:46 FG 2 8:34 LSU 15 1-85 0:13 TD 2 4:30 LSU 25 6-28 2:19 Punt 3 13:37 LSU 19 6-81 2:32 TD	3 1:01 LSU 25 2-2 1:24 Int 4 13:01 LSU 25 3-10 1:21 Punt 4 4:30 LSU 25 7-48 2:02 Downs FLA TIME START PL-YDS TOP RESULT 1 15:00 LSU 25 7-75 3:01 TD 1 8:58 LSU 25 17-74 4:30 Downs 1 2:05 FLA 42 4-1 1:12 Downs 1 2:05 FLA 42 4-1 1:12 Downs 2 14:38 LSU 10 7-79 2:46 FG 2 8:34 LSU 15 1-85 0:13 TD 2 4:30 LSU 25 6-28 2:19 Punt 3 13:37 LSU 19 6-81 2:32 TD 3 7:16 LSU 25 4-75 1:07 TD 3 4:19 LSU 30 5-70						
4 13:01 LSU 25 3-10 1:21 Punt 4 4:30 LSU 25 7-48 2:02 Downs FLA OTR TIME START PL-YDS TOP RESULT 1 15:00 LSU 25 7-75 3:01 TD 1 8:58 LSU 25 11-74 4:30 Downs 1 2:05 FLA 42 4-1 1:12 Downs 2 14:38 LSU 10 7-79 2:46 FG 2 8:34 LSU 15 1-85 0:13 TD 2 4:30 LSU 25 6-28 2:19 Punt 3 13:37 LSU 19 6-81 2:32 TD	4 13:01 LSU 25 3-10 1:21 Punt 4 4:30 LSU 25 7-48 2:02 Downs FLA OTR TIME START PL-YDS TOP RESULT 1 15:00 LSU 25 7-75 3:01 TD 1 8:58 LSU 25 7-75 3:01 TD 1 8:58 LSU 25 11-74 4:30 Downs 1 2:05 FLA 42 4-1 1:12 Downs 2 14:38 LSU 10 7-79 2:46 FG 2 8:34 LSU 15 1-85 0:13 TD 2 4:30 LSU 25 6-28 2:19 Punt 3 13:37 LSU 19 6-81 2:32 TD 3 7:16 LSU 25 4-75 1:07 TD 3 4:19 LSU 30 5-70 2:01 TD 4 10:27 LSU 25						
4 4:30 LSU 25 7-48 2:02 Downs FLA OTR TIME START PL-YDS TOP RESULT 1 15:00 LSU 25 7-75 3:01 TD 1 8:58 LSU 25 11-74 4:30 Downs 1 2:05 FLA 42 4-1 1:12 Downs 2 14:38 LSU 10 7-79 2:46 FG 2 8:34 LSU 15 1-85 0:13 TD 2 4:30 LSU 25 6-28 2:19 Punt 3 13:37 LSU 19 6-81 2:32 TD	4 4:30 LSU 25 7-48 2:02 Downs FLA OTR TIME START PL-YDS TOP RESULT 1 15:00 LSU 25 7-75 3:01 TD 1 8:58 LSU 25 11-74 4:30 Downs 1 2:05 FLA 42 4-1 1:12 Downs 2 14:38 LSU 10 7-79 2:46 FG 2 8:34 LSU 15 1-85 0:13 TD 2 4:30 LSU 25 6-28 2:19 Punt 3 13:37 LSU 19 6-81 2:32 TD 3 7:16 LSU 25 4-75 1:07 TD 3 4:19 LSU 30 5-70 2:01 TD 4 10:27 LSU 25 3-75 1:13 TD						
FLA OTR TIME START PL-YDS TOP RESULT 1 15:00 LSU 25 7-75 3:01 TD 1 8:58 LSU 25 11-74 4:30 Downs 1 2:05 FLA 42 4-1 1:12 Downs 2 14:38 LSU 10 7-79 2:46 FG 2 8:34 LSU 15 1-85 0:13 TD 2 4:30 LSU 25 6-28 2:19 Punt 3 13:37 LSU 19 6-81 2:32 TD	FLA OTR TIME START PL-YDS TOP RESULT 1 15:00 LSU 25 7-75 3:01 TD 1 8:58 LSU 25 11-74 4:30 Downs 1 2:05 FLA 42 4-1 1:12 Downs 2 14:38 LSU 10 7-79 2:46 FG 2 8:34 LSU 15 1-85 0:13 TD 2 4:30 LSU 25 6-28 2:19 Punt 3 13:37 LSU 19 6-81 2:32 TD 3 7:16 LSU 25 4-75 1:07 TD 3 4:19 LSU 30 5-70 2:01 TD 4 10:27 LSU 25 3-75 1:13 TD						
OTRTIMESTARTPL-YDSTOPRESULT115:00LSU 257-753:01TD18:58LSU 2511-744:30Downs12:05FLA 424-11:12Downs214:38LSU 107-792:46FG28:34LSU 151-850:13TD24:30LSU 256-282:19Punt313:37LSU 196-812:32TD	OTRTIMESTARTPL-YDSTOPRESULT115:00LSU 257-753:01TD18:58LSU 2511-744:30Downs12:05FLA 424-11:12Downs214:38LSU 107-792:46FG28:34LSU 151-850:13TD24:30LSU 256-282:19Punt313:37LSU 196-812:32TD37:16LSU 254-751:07TD34:19LSU 305-702:01TD410:27LSU 253-751:13TD		4:30	LSU 25	7-48	2:02	Downs
1 15:00 LSU 25 7-75 3:01 TD 1 8:58 LSU 25 11-74 4:30 Downs 1 2:05 FLA 42 4-1 1:12 Downs 2 14:38 LSU 10 7-79 2:46 FG 2 8:34 LSU 15 1-85 0:13 TD 2 4:30 LSU 25 6-28 2:19 Punt 3 13:37 LSU 19 6-81 2:32 TD	1 15:00 LSU 25 7-75 3:01 TD 1 8:58 LSU 25 11-74 4:30 Downs 1 2:05 FLA 42 4-1 1:12 Downs 2 14:38 LSU 10 7-79 2:46 FG 2 8:34 LSU 15 1-85 0:13 TD 2 4:30 LSU 25 6-28 2:19 Punt 3 13:37 LSU 19 6-81 2:32 TD 3 7:16 LSU 25 4-75 1:07 TD 3 4:19 LSU 30 5-70 2:01 TD 4 10:27 LSU 25 3-75 1:13 TD		T18 45	OTADT		TOP	DECUNZ
1 8:58 LSU 25 11-74 4:30 Downs 1 2:05 FLA 42 4-1 1:12 Downs 2 14:38 LSU 10 7-79 2:46 FG 2 8:34 LSU 15 1-85 0:13 TD 2 4:30 LSU 25 6-28 2:19 Punt 3 13:37 LSU 19 6-81 2:32 TD	1 8:58 LSU 25 11-74 4:30 Downs 1 2:05 FLA 42 4-1 1:12 Downs 2 14:38 LSU 10 7-79 2:46 FG 2 8:34 LSU 15 1-85 0:13 TD 2 4:30 LSU 25 6-28 2:19 Punt 3 13:37 LSU 19 6-81 2:32 TD 3 7:16 LSU 25 4-75 1:07 TD 3 4:19 LSU 30 5-70 2:01 TD 4 10:27 LSU 25 3-75 1:13 TD						
1 2:05 FLA 42 4-1 1:12 Downs 2 14:38 LSU 10 7-79 2:46 FG 2 8:34 LSU 15 1-85 0:13 TD 2 4:30 LSU 25 6-28 2:19 Punt 3 13:37 LSU 19 6-81 2:32 TD	1 2:05 FLA 42 4-1 1:12 Downs 2 14:38 LSU 10 7-79 2:46 FG 2 8:34 LSU 15 1-85 0:13 TD 2 4:30 LSU 25 6-28 2:19 Punt 3 13:37 LSU 19 6-81 2:32 TD 3 7:16 LSU 25 4-75 1:07 TD 3 4:19 LSU 30 5-70 2:01 TD 4 10:27 LSU 25 3-75 1:13 TD						
2 14:38 LSU 10 7-79 2:46 FG 2 8:34 LSU 15 1-85 0:13 TD 2 4:30 LSU 25 6-28 2:19 Punt 3 13:37 LSU 19 6-81 2:32 TD	2 14:38 LSU 10 7-79 2:46 FG 2 8:34 LSU 15 1-85 0:13 TD 2 4:30 LSU 25 6-28 2:19 Punt 3 13:37 LSU 19 6-81 2:32 TD 3 7:16 LSU 25 4-75 1:07 TD 3 4:19 LSU 30 5-70 2:01 TD 4 10:27 LSU 25 3-75 1:13 TD						
2 8:34 LSU 15 1-85 0:13 TD 2 4:30 LSU 25 6-28 2:19 Punt 3 13:37 LSU 19 6-81 2:32 TD	2 8:34 LSU 15 1-85 0:13 TD 2 4:30 LSU 25 6-28 2:19 Punt 3 13:37 LSU 19 6-81 2:32 TD 3 7:16 LSU 25 4-75 1:07 TD 3 4:19 LSU 30 5-70 2:01 TD 4 10:27 LSU 25 3-75 1:13 TD						
2 4:30 LSU 25 6-28 2:19 Punt 3 13:37 LSU 19 6-81 2:32 TD	2 4:30 LSU 25 6-28 2:19 Punt 3 13:37 LSU 19 6-81 2:32 TD 3 7:16 LSU 25 4-75 1:07 TD 3 4:19 LSU 30 5-70 2:01 TD 4 10:27 LSU 25 3-75 1:13 TD						
3 13:37 LSU 19 6-81 2:32 TD	3 13:37 LSU 19 6-81 2:32 TD 3 7:16 LSU 25 4-75 1:07 TD 3 4:19 LSU 30 5-70 2:01 TD 4 10:27 LSU 25 3-75 1:13 TD						
	3 7:16 LSU 25 4-75 1:07 TD 3 4:19 LSU 30 5-70 2:01 TD 4 10:27 LSU 25 3-75 1:13 TD	2					
	3 4:19 LSU 30 5-70 2:01 TD 4 10:27 LSU 25 3-75 1:13 TD						
	4 10:27 LSU 25 3-75 1:13 TD						
	4 6:34 FLA 49 7-49 4:09 TD						
			6:34	FLA 49	7-49	4:09	
	4 0:28 LSU 05 1-(-1) 0:28 End	4	0:28	LSU 05	1-(-1)	0:28	End
4 6:34 FLA 49 7-49 4:09 TD 4 0:28 LSU 05 1-(-1) 0:28 End							

OPP	DNENT D	ORIVE CH	ARTS		
MIZ QTR	ТІМЕ	START	PL-YDS	ТОР	RESULT
1	13:35	MIZ 13	9-87	3:45	TD
1	3:33	MIZ 25	6-75	2:30	TD
2	14:19	MIZ 43	6-57	3:32	TD
2	5:43	MIZ 25	3-5	0:35	Int
2	1:59	MIZ 25	9-42	1:59	FG
3	15:00	MIZ 25	9-48	3:33	Miss FG
3	8:12	MIZ 25	3-3	1:26	Punt
3	6:00	MIZ 25	6-75	3:38	TD
4	13:16	MIZ 20	3-(-1)	1:53	Punt
4	7:54	MIZ 30	5-70	2:14	TD
4	2:58	MIZ 25	5-23	1:52	Downs
4	0:45	MIZ 05	2-0	0:11	Int
4 4	0:45	MIZ 32	5-31	0:26	Miss FG
	0.20	IVIIZ JZ	0-01	0.20	IVIISS FG
AUB QTR	TIME	START	PL-YDS	тор	RESULT
1	13:21	AUB 25	3-(-10)	1:15	Punt
1	6:33	AUB 22	3-2	1:13	Punt
1	2:15	AUB 22	8-75	2:53	TD
	-				
2	10:21	AUB 25	5-17	1:58	Punt
2	6:22	AUB 20	3-(-7)	2:06	Punt
2	2:50	AUB 19	8-28	2:41	Punt
3	15:00	AUB 25	8-55	3:25	FG
3	8:00	AUB 25	3-5	2:03	Punt
3	3:47	AUB 16	10-84	3:51	TD
4	8:39	AUB 25	4-23	1:30	Downs
4	2:20	AUB 23	7-44	2:20	End
AWP					
QTR	TIME	START	PL-YDS	TOP	RESULT
1	12:05	AWP 25	3-7	2:22	Punt
1	9:01	AWP 44	5-6	2:43	Punt
1	5:26	AWP 25	8-30	4:51	Int
2	14:22	AWP 25	5-12	2:54	Fumble
2	9:08	AWP 25	7-16	4:07	Downs
2	2:19	AWP 25	3-(-1)	0:55	Punt
2	0:57	AWP 35	3-20	0:57	Int
3	15:00	AWP 25	8-47	4:31	Downs
3	9:07	AWP 25	4-11	1:54	Int
3	1:48	AWP 25	8-35	3:48	Downs
4	4:40	AWP 25	3-5	2:07	Punt
4	0:40	AWP 25	1-5	0:40	End
ALA	0.40	AWI 20	10	0.40	LIIG
QTR	TIME	START	PL-YDS	тор	RESULT
1			6-10		
1	15:00	ALA 25	5-76	2:32	Punt
	9:42	ALA 24		2:28	TD
1	4:43	ALA 42	9-58	4:18	TD
2	11:21	ALA 29	7-42	4:07	Miss FG
2	3:03	ALA 26	9-74	2:02	TD
2	0:02	ALA 41	1-20	0:02	End
3	11:08	ALA 30	9-70	3:38	TD
3	3:54	ALA 32	6-68	2:53	TD
4	14:37	LSU 25	3-25	1:36	TD
4	11:40	ALA 25	12-50	7:10	Miss FG
4	2:28	ALA 27	4-9	2:28	End
FLA					
QTR	TIME	START	PL-YDS	TOP	RESULT
1	11:59	FLA 25	8-75	3:01	TD
1	4:28	FLA 01	6-41	2:23	Fumble
1	0:53	FLA 41	3-3	1:15	Punt
2	11:52	FLA 35	6-7	3:18	Punt
2	8:21	FLA 25	8-75	3:51	TD
2	2:11	FLA 10	3-8	2:11	End
3	14:48	FLA 23	3-5	1:11	Punt
3	14.40	FLA 25	4-75	1:28	TD
2	9:32	LSU 23	5-23 3-5	2:16 1:50	TD Punt
	6.00		3-3	1.50	PUNT
3	6:09	FLA 25			
3 3	2:18	FLA 25	13-75	6:51	TD
3 3 3 4 4					

TURNOVERS

F	orced by	LSU				Forced	By Opponent	
Fum	Int	Tot	Pts Off	Margin	Fum	Int	Tot	Pts Off
0	1	1	0	-1	1	1	2	7
0	1	1	14	1	1	0	1	0
0	0	0	0	0	0	0	0	0
0	2	2	0	1	0	1	1	0
0	0	0	0	-1	1	0	1	7
0	2	2	14	2	0	0	0	0
0	0	0	0	-1	0	1	1	0
1	2	3	17	3	0	0	0	0
0	0	0	0	-1	0	1	0	7
1	0	1	0	0	1	0	1	7
2	8	10	45	3	4	4	7	28
	Fum 0 0 0 0 0 0 0 1 0 1 0 1	Fum Int 0 1 0 1 0 0 0 2 0 0 0 2 0 0 0 2 0 0 1 2 0 0 1 0	$\begin{array}{c ccccccccccccccccccccccccccccccccccc$	Fum Int Tot Pts Off 0 1 1 0 0 1 1 14 0 0 0 0 0 2 2 0 0 0 0 0 0 2 2 14 0 0 0 0 1 2 3 17 0 0 0 0 1 0 1 0	Fum Int Tot Pts Off Margin 0 1 1 0 -1 0 1 1 14 1 0 0 0 0 0 0 2 2 0 1 0 0 0 0 -1 0 0 0 0 -1 0 2 2 0 1 0 0 0 -1 -1 0 2 2 14 2 0 0 0 -1 -1 1 2 3 17 3 0 0 0 -1 -1 1 0 1 0 0 -1	Fum Int Tot Pts Off Margin Fum 0 1 1 0 -1 1 0 1 1 14 1 1 0 1 1 14 1 1 0 0 0 0 0 0 0 2 2 0 1 0 0 0 0 -1 1 0 0 2 2 0 1 0 0 0 0 -1 1 0 0 2 2 14 2 0 0 0 0 -1 0 1 1 2 3 17 3 0 0 0 0 -1 0 1	Fum Int Tot Pts Off Margin Fum Int 0 1 1 0 -1 1 1 0 1 1 14 1 1 0 0 0 0 0 0 0 0 0 2 2 0 1 0 1 0 0 0 0 -1 0 1 0 2 2 0 1 0 1 0 0 0 -1 1 0 1 0 2 2 0 1 0 1 0 0 0 -1 0 1 0 0 0 0 -1 0 1 0 1 1 2 3 17 3 0 0 0 0 0 -1 0 1 0	FumIntTotPts OffMarginFumIntTot0110-11120111411010000000002201011000-11011022142000000-1011123173000000-10101123173000000-10101

LSU BIG PLAYS

	Rushin	g			Passing				Special Team	S
Opponent	10-19	20-29	30-39	40+	20-29	30-39	40-49	50+	Block	Ret. TD
vs. Florida State	2	-	1	1	1	1	-	2	-	-
vs. Grambling State	11	2	-	-	4	2	1	-	-	-
at Mississippi St.	3	1	-	-	1	2	2	-	-	-
vs. Arkansas	4	1	-	1	4	1	2	-	-	-
at Ole Miss	7	-	-	1	6	2	1	-	-	-
at Missouri	5	1	3	-	3	2	1	-	-	-
vs. Auburn	4	2	1	-	4	-	1	1	-	-
vs. Army	4	-	-	1	4	1	-	2	-	-
at Alabama	1	3	-	1	4	1	1	-	-	-
vs. Florida	4	1	1	2	-	2	3	1	-	-
vs. Georgia State	-	-	-	-	-	-	-	-	-	-
vs. Texas A&M	-	-	-	-	-	-	-	-	-	-
TOTALS	45	11	6	7	31	14	12	6	0	0

OPPONENT BIG PLAYS										
	Rushin	g			Passing				Special Te	ams
Opponent	10-19	20-29	30-39	40+	20-29	30-39	40-49	50+	Block	Ret. TD
vs. Florida State	6	-	-	-	2	-	4	-	-	-
vs. Grambling State	5	2	1	-	1	1	-	-	-	-
at Mississippi St.	1	-	-	1	2	-	-	-	-	-
vs. Arkansas	4	1	-	-	2	1	-	1	-	-
at Ole Miss	9	1	1	1	2	1	-	2	-	-
at Missouri	4	1	-	1	4	2	1	-	-	-
vs. Auburn	6	-	-	-	-	2	-	-	-	-
vs. Army	2	-	-	-	-	-	-	-	-	-
at Alabama	8	3	-	-	2	1	1	-	-	-
/s. Florida	2	1	-	-	3	1	-	-	-	-
/s. Georgia State	-	-	-	-	-	-	-	-	-	-
/s. Texas A&M	-	-	-	-	-	-	-	-	-	-
TOTALS	47	9	2	3	18	9	6	3	0	0

THE LAST TIME...

Games against Ranked Teams

Beat a top 25 team #21 Missouri, 49-39, in Columbia (10/07/23) Beat a top 10 team #6 Alabama, 32-31, in Baton Rouge (11/05/22) Beat a top 5 team #3 Clemson, 42-25, in CFP National Championship (01/13/20) Beat an FBS No. 1 team (AP or Coaches Poll) #1 Ohio State, 38-24 (01/07/08 - BCS Championship Game)

Beat an FBS No. 1 team (AP or Coaches Poll) at home #1 Florida, 28-21 (10/11/97)

Beat a ranked opponent at home

#6 Alabama, 32-31, in Baton Rouge (11/05/22)

Beat a ranked opponent on the road #21 Missouri, 49-39, in Columbia (10/07/23)

Beat a ranked opponent at a neutral site

#3 Clemson, 42-25, in CFP National Championship (01/13/20)

Beat back-to-back ranked opponents

#7 Ole Miss, 45-20, in Baton Rouge (10/22/22) & #6 Alabama, 32-31, in Baton Rouge (11/05/22)

Beat a ranked team in three straight games 12/07/19 - 01/13/20 #4 Georgia (SEC CG), #4 Oklahoma (Chick-fil-A Peach Bowl), #3 Clemson (CFP National Championship)

Beat a ranked team in four straight games

11/23/01 - 01/01/02 vs. #22 Arkansas, #24 Auburn, #2 Tennessee (SEC CG), #7 Illinois (Sugar Bowl)

Lost to a ranked opponent at home #22 Auburn, 24-19 (10/02/21)

Lost to a ranked opponent on the road

at #8 Alabama, 42-28 (11/04/23) Lost to a ranked opponent at a neutral site

#8 Florida State, 45-24 (09/03/23) Lost to an unranked opponent at home

vs. Arkansas, 16-13 (11/13/21)

Lost to an unranked opponent on the road at Texas A&M, 38-23 (11/26/22)

Special Situations

Won on the last play of the game #6 Alabama, 32-31, in Baton Rouge (11/06/22); 3 yard pass to Mason Taylor by Jayden Daniels as time expired Lost on the last play of the game vs. Arkansas (16-13, 11/13/21); In overtime on a field goal Came back and won from 10 or more down in 4th quarter vs. #14 Wisconsin, 28-24 (08/30/14); down 24-13 entering 4th quarter Lost when leading by 10 or more in 4th guarter #14 Clemson, 25-24 in Chick-fil-A Bowl (12/31/12); led 24-13 entering fourth quarter Lost when leading by 20 points or more Tennessee, 30-27 OT (09/26/05); led 21-0 at halftime Scored on the first play from scrimmage Travin Dural (94-yard pass from QB Anthony Jennings) vs. Sam Houston State (09/06/14) A QB caught a pass on a designed play

Jayden Daniels (5-yards from WR Malik Nabers) vs Purdue (01/02/23) A RB threw a TD pass on a designated play

Clyde Edwards-Helaire (11 yards to Tory Carter) at Texas A&M in fifth overtime (11/24/18) Had two RB rush for at least 100 yards each

Derrius Guice (127 yards) and Darrel Williams (106 yards) vs. Texas A&M (11/25/17)

A player gained 100 yards receiving and 100 yards rushing Darrel Williams (103 yards rushing, 105 yards receiving) vs. Ole Miss (10/21/17) Had a player be responsible for six touchdowns Joe Burrow (6) vs. #3 Clemson in CFP National Championship (01/13/20)

Returns/Special Teams/Defense

Returned a KO for a TD Trey Palmer, 93 yards vs. South Carolina (10/24/20) Returned a Punt for a TD Trey Palmer, 54 yards vs. Northwestern State (09/14/19) Returned an INT for a TD Major Burns, 17 yards at Missouri (10/07/23) Returned 2 INTs for TDs Ronald Martin (45 yards) & Lavar Edwards (23 yards) vs. Idaho (09/15/12) **Returned 3 INTs for TDs** 3 vs. Arkansas State (C. Raymond, D. Walkup, C. Buckels) (10/12/91) Recovered a fumble in endzone for a TD William Clapp at Ole Miss (11/21/15) Returned a fumble for a TD Jay Ward, 23-yard fumble recovery and return vs. Auburn (10/01/22) Scored two defensive TDs in a game 2 vs. UL-Monroe (R. Brooks, INT; L. Edwards, FUM) (11/13/10) Faked a field goal for a touchdown Trent Domingue (kicker), 16-yard run (10/17/15 vs. Florida)

Faked a punt for a first down Avery Atkins, 26-yd pass to Jack Mashburn in 1st quarter (11/6/21) Faked a field goal for a first down Josh Jasper, 5-yard run in 4th quarter (10/09/10 at Florida) A player kicked the PAT after scoring the TD Trent Domingue vs. Florida (10/17/15) Blocked a FG Jay Ward, 52-yard Anders Carlson attempt in third guarter against Auburn (10/2/21) Returned a blocked FG for a TD Patrick Peterson, 53 yards on the block of Ole Miss' 47-yard FG attempt (11/21/09)Blocked a PAT (kick) Neil Farrell Jr., kick attempt by Jace Christmann (10/16/21 vs. No. 20 Florida) **Returned a PAT for a Defensive Extra Point** Mark Roman, kick attempt by Seth Hanson (10/17/98 vs. Kentucky) Blocked a punt Micah Baskerville at Vanderbilt (09/21/19) Blocked a punt for a safety Micha Baskerville, on an Robens Beuplan punt (09/10/22 vs. Southern) Returned a blocked punt for TD Micah Baskerville, 23 yards, off Micah Baskerville's block at Vanderbilt (09/21/19)Recovered an onside kick vs. Auburn (10/26/19); recovered by Derrick Dillon with 2:32 left in Fourth quarter Recovered an onside kick to start the game vs. Auburn (12/01/01) **Recorded a Safety (Team)** vs. Grambling State (09/09/23); snap sailed over punters head and went out the back of the endzone Recorded a Safety (Individual tackle) Neil Farrell Jr. vs. Texas A&M (11/30/19) **Recorded six interceptions (Team)** 6 at Mississippi State (08/30/07) **Had a player record two interceptions** 2 by Andre Sam vs. Army (10/21/23) Had a player record three interceptions 3 by Craig Steltz at Mississippi State (08/30/07) Had a player record 15 tackles 20 by Damone Clark at Ole Miss (10/23/21) Had six sacks as a team 8 vs. Louisville (12/31/16-Buffalo Wild Wings Citrus Bowl) Opponent Returns/Special Teams Returned a KO for a TD Jerrion Ealy of Ole Miss, 100 yards in 2nd Quarter (12/19/20 in Baton Rouge) Returned a Punt for a TD Antonio Callaway of Florida, 72 yards in 3rd Quarter (10/17/15 in Baton Rouge) Returned an INT for a TD Devonni Reed of Central Michigan, 20 yards in 3rd Quarter (09/18/21 in Baton

Rouge) **Returned 3 INTs for TDs** Ken Alvis, Fred Smith, and Brian Robinson of Auburn on Jamie Howard (09/17/94 at Auburn) Recovered a fumble in endzone for a TD Chris Shelling of Auburn recovered fumble by Jermaine Sharp in 2nd Quarter (09/17/94 at Auburn) Returned a fumble for a TD

Christian Tutt of Auburn, 20 yards on TJ Finley fumble in 2nd Quarter (10/13/20 at Auburn)

Blocked a FG

Nazir Stackhouse of Georgia on kick by Damian Ramos in 1st Quarter (12/02/22 in Atlanta) Blocked a punt

Jordan Pouncey of Florida on a punt by Avery Atkins in 1st quarter (10/16/21)

in Baton Rouge) Blocked two punts

Justin Hamilton and Jason Lallis of Virginia Tech on punts by Donnie Jones

(09/01/02 at Virginia Tech) Blocked a punt for a safety

Justin Hamilton of Virginia Tech on punt by Donnie Jones (09/01/02 at Virginia Tech)

Recorded a Safety (Team) Parris Bennett of Syracuse on rush by Darrel Williams in 3rd Quarter (09/23/17 in Baton Rouge)

Blocked a PAT (kick)

Johnathon Calvin of Mississippi State on PAT attempt by Colby Delahousse in 2nd Quarter (09/17/16 in Baton Rouge)

Returned a PAT for a Defensive Extra Point Eric Kelly of Kentucky off a bad snap in the 2nd Quarter (10/17/98 in Baton Rouge)

Faked a field goal for a TD

Damon Duval of Auburn 1 yard run in 1st Quarter (09/18/99 in Baton Rouge) Recovered an onside kick

Dez Harris of Mississippi State in 4th Quarter (09/17/16 in Baton Rouge)

THE LAST TIME...

Scoring

Scored 30 or more points All Games: 62 vs Army (10/21/23) SEC Games: 52 vs. Florida (11/12/23) Scored 40 or more points

All Games: 62 vs Army (10/21/23) SEC Games: 52 vs. Florida (11/12/23)

Scored 50 or more points All Games: 62 vs Army (10/21/23) SEC Games: 52 vs. Florida (11/12/23)

Scored 60 or more points All Games: 62 vs Army (10/21/23) SEC Games: 72 at Texas A&M, 7 OTs (11/24/18) Scored 70 or more points All Games: 72 vs Grambling State (09/09/23) SEC Games: 72 at Texas A&M, 7 OTs (11/24/18)

Total Offense

Had more than 400 total yards All Games: 570 vs Army (10/21/23) SEC Games: 701 vs. Florida (11/12/23) Had more than 450 total yards All Games: 570 vs Army (10/21/23) SEC Games: 701 vs. Florida (11/12/23) Had more than 500 total yards All Games: 570 vs Army (10/21/23) SEC Games: 701 vs. Florida (11/12/23) Had more than 550 total yards All Games: 570 vs Army (10/21/23) SEC Games: 701 vs. Florida (11/12/23) Had more than 600 total yards All Games: 622 vs. Grambling State (09/09/23) SEC Games: 701 vs. Florida (11/12/23) Had More than 625 total yards All Games: 633 vs. New Mexico (09/24/22) SEC Games: 701 vs. Florida (11/12/23) Had more than 650 total yards All Games: 692 vs. Oklahoma (12/28/19) SEC Games: 701 vs. Florida (11/12/23) Had more than 700 total yards All Games: 714 at Ole Miss (11/16/19) SEC Games: 701 vs. Florida (11/12/23)

Rushing Offense

Rushed for 150 or more yards All Games: 201 vs Army (10/21/23) SEC Games: 329 vs. Florida (11/12/23) Rushed for 200 or more yards All Games: 201 vs Army (10/21/23) SEC Games: 329 vs. Florida (11/12/23) Rushed for 250 or more yards All Games: 302 vs. Grambling State (09/09/23) SEC Games: 329 vs. Florida (11/12/23) Rushed for 300 or more yards All Games: 302 vs. Grambling State (09/09/23) SEC Games: 329 vs. Florida (11/12/23) Rushed for 350 or more yards All Games: 393 vs Ole Miss (10/21/17) SEC Games: 393 vs Ole Miss (10/21/17) Rushed for 400 or more yards All Games: 418 vs. Missouri (10/01/16) SEC Games: 418 vs. Missouri (10/01/16) Rushed for 425 or more yards All Games: 433 vs. Houston (09/07/96) SEC Games: 426 vs. Ole Miss (10/30/76) Rushed for 500 or more yards All Games: 503 vs. Oregon (10/22/77) SEC Games: Never

Passing Offense

Passed for 250 or more yards All Games: 369 vs Army (10/21/23) SEC Games: 372 vs. Florida (11/12/23) Passed for 300 or more yards All Games: 369 vs Army (10/21/23) SEC Games: 372 vs. Florida (11/12/23) Passed for 350 or more yards All Games: 369 vs Army (10/21/23) SEC Games: 372 vs. Florida (11/12/23) Passed for 400 or more yards All Games: 414 vs. New Mexico (09/24/22) SEC Games: 414 at Ole Miss (09/30/23) Passed for 450 or more yards All Games: 463 vs. Clemson (01/13/20) SEC Games: 502 vs. Georgia (12/03/22) Passed for 500 or more yards All Games: 532 vs. Oklahoma, (12/28/19) SEC Games: 502 vs. Georgia (12/03/22)

Scoring Defense

Allowed 0 points All Games: 0 vs Army (10/21/23) SEC Games: 0 at Mississippi State (08/30/07) Allowed 3 or fewer points.... All Games: 0 vs Army (10/21/23) SEC Games: 3 vs. Mississippi State (10/20/18) Allowed 7 or fewer points.... All Games: 0 vs Army (10/21/23) SEC Games: 7 at Vanderbilt (10/03/20) Allowed 10 or fewer points... All Games: 0 vs Army (10/21/23) SEC Games: 7 at Vanderbilt (10/03/20) Allowed 14 or fewer points All Games: 0 vs Army (10/21/23) SEC Games: 7 at Vanderbilt (10/03/20) Allowed 14 or fewer points All Games: 0 vs Army (10/21/23) SEC Games: 14 at Mississippi State (09/16/23)

Total Defense

Allowed fewer than 75 total yards All Games: 70 vs. Louisiana-Lafayette (10/05/02) SEC Games: 69 at Kentucky (10/15/66) Allowed fewer than 100 total yards All Games: 88 vs. New Mexico (09/24/22) SEC Games: 90 vs. Auburn (10/13/73) Allowed fewer than 125 total yards All Games: 88 vs. New Mexico (09/24/22) SEC Games: 114 vs. Kentucky (10/19/85) Allowed fewer than 150 total yards All Games: 88 vs. New Mexico (09/24/22) SEC Games: 135 vs. Vanderbilt (09/11/10) Allowed fewer than 175 total yards All Games: 88 vs. New Mexico (09/24/22) SEC Games: 169 vs. Texas A&M, (11/30/19) Allowed fewer than 200 total yards All Games: 193 vs Army (10/21/23) SEC Games: 169 vs. Texas A&M, (11/30/19) Allowed fewer than 225 total yards All Games: 193 vs Army (10/21/23) SEC Games: 201 at Mississippi State (09/16/23) Allowed fewer than 250 total yards All Games: 193 vs Army (10/21/23) SEC Games: 201 at Mississippi State (09/16/23) Allowed fewer than 275 total yards All Games: 193 vs Army (10/21/23) SEC Games: 201 at Mississippi State (09/16/23) Allowed fewer than 300 total yards All Games: 193 vs Army (10/21/23) SEC Games: 293 vs Auburn (10/14/23)

Rushing Defense

Allowed fewer than 0 yards All Games: -5 vs. BYU (09/02/17) SEC Games: 0 at South Carolina (10/18/03) Allowed fewer than 10 yards All Games: 6 at Alabama (11/6/21) SEC Games: 6 at Alabama (11/6/21) Allowed fewer than 20 yards All Games: 6 at Alabama (11/6/21) SEC Games: 6 at Alabama (11/6/21) Allowed fewer than 30 yards All Games: 6 at Alabama (11/6/21) SEC Games: 6 at Alabama (11/6/21) Allowed fewer than 40 yards All Games: 37 vs. New Mexico (09/24/22) SEC Games: 6 at Alabama (11/6/21) Allowed fewer than 50 yards All Games: 48 vs. UAB (11/19/22) SEC Games: 6 at Alabama (11/6/21) Allowed fewer than 60 yards All Games: 48 vs. UAB (11/19/22) SEC Games: 54 vs. Texas A&M (11/27/21) Allowed fewer than 70 yards All Games: 48 vs. UAB (11/19/22) SEC Games: 54 vs. Texas A&M (11/27/21) Allowed fewer than 80 yards All Games: 48 vs. UAB (11/19/22) SEC Games: 75 vs. Mississippi State (09/17/22) Allowed fewer than 90 yards All Games: 48 vs. UAB (11/19/22) SEC Games: 75 vs. Mississippi State (09/17/22) Allowed fewer than 100 yards All Games: 94 vs. Purdue (01/02/23) SEC Games: 94 a5 Mississippi State (09/16/23) **Passing Defense**

Allowed 0 passing yards All Games: 0 vs. Alabama (11/06/71) SEC Games: 0 vs. Alabama (11/06/71) Allowed 25 or fewer passing yards All Games: 24 vs. Georgia Southern (08/31/19) SEC Games: 23 vs. Arkansas (11/27/93) Allowed 50 or fewer passing yards All Games: 42 vs Army (10/21/23) SEC Games: 47 at Ole Miss (11/19/11) Allowed 75 or fewer passing yards All Games: 42 vs Army (10/21/23) SEC Games: 59 vs. Mississippi State (10/20/18) Allowed 100 or fewer passing yards All Games: 42 vs Army (10/21/23) SEC Games: 97 vs. Texas A&M, (11/30/19) Allowed 125 or fewer passing yards All Games: 42 vs Army (10/21/23) SEC Games: 107 at Mississippi State (09/16/23) Allowed 150 or fewer passing yards All Games: 42 vs Army (10/21/23) SEC Games: 107 at Mississippi State (09/16/23) Allowed 175 or fewer passing yards All Games: 42 vs Army (10/21/23) SEC Games: 154 vs Auburn (10/14/23) Allowed 200 or fewer passing yards All Games: 42 vs Army (10/21/23) SEC Games: 154 vs Auburn (10/14/23)

THE LAST TIME...

Individual Rushing Had a player rush for 100 or more yards All Games: 115 by Logan Diggs vs. Grambling State (09/09/23) SEC Games: 234 by Jayden Daniels vs. Florida (11/12/23) Had a player rush for 150 or more yards All Games: 287 by Tyrion Davis-Price vs. Florida (10/16/21) SEC Games: 234 by Jayden Daniels vs. Florida (11/12/23) Had a player rush for 200 or more yards All Games: 287 by Tyrion Davis-Price vs. Florida (10/16/21) SEC Games: 234 by Jayden Daniels vs. Florida (11/12/23) Had a player rush for 225 or more yards All Games: 287 by Tyrion Davis-Price vs. Florida (10/16/21) SEC Games: 234 by Jayden Daniels vs. Florida (11/12/23) Had a player rush for 2 or more TDs All Games: 2 by Kaleb Jackson vs. Grambling State (09/09/23) SEC Games: 2 by Jayden Daniels vs. Florida (11/12/23) Had a player rush for 3 or more TDs All Games: 3 by Noah Cain vs. UAB (11/19/22) SEC Games: 3 by John Emery Jr. vs. Texas A&M (11/26/22) Had a player rush for 4 or more TDs All Games: 4 by Derrius Guice at Texas A&M (11/24/16) SEC Games: 4 by Derrius Guice at Texas A&M (11/24/16)

Had a player rush for 5 or more TDs All Games: 5 by Kevin Faulk at Kentucky (11/01/97) SEC Games: 5 by Kevin Faulk at Kentucky (11/01/97)

Individual Passing

Had a player pass for 200 or more yards All Games: 279 by Jayden Daniles vs. Army (10/21/23) SEC Games: 372 by Jayden Daniels vs. Florida (11/12/23) Had a player pass for 250 or more yards All Games: 279 by Jayden Daniles vs. Army (10/21/23) SEC Games: 372 by Jayden Daniels vs. Florida (11/12/23) Had a player pass for 300 or more vards. All Games: 347 by Jayden Daniles vs. Florida State (09/03/23) SEC Games: 372 by Jayden Daniels vs. Florida (11/12/23) Had a player pass for 350 or more yards All Games: 372 by Max Johnson vs. Central Michigan (09/18/21) SEC Games: 372 by Jayden Daniels vs. Florida (11/12/23) Had a player pass for 400 or more yards All Games: 435 by Max Johnson vs. Ole Miss (12/19/20) SEC Games: 414 by Jayden Daniels at Ole Miss (09/30/23) Had a player pass for 450 or more yards All Games: 463 by Joe Burrow vs. Clemson (01/13/20) SEC Games: 489 by Joe Burrow at Ole Miss (11/16/19) Had a player pass for 500 or more yards All Games: 528 by Rohan Davey at Alabama (11/03/01) SEC Games: 528 by Rohan Davey at Alabama (11/03/01) Had a player pass for 2 or more TDs All Games: 3 by Jayden Daniles vs. Army (10/21/23) SEC Games: 3 by Jayden Daniels vs. Florida (11/12/23) Had a player pass for 3 or more TDs All Games: 3 by Jayden Daniles vs. Army (10/21/23) SEC Games: 3 by Jayden Daniels vs. Florida (11/12/23) Had a player pass for 4 or more TDs All Games: 5 by Jayden Daniels vs Grambling State (09/09/23) SEC Games: 4 by Jayden Daniels at Ole Miss (09/30/23) Had a player pass for 5 or more TDs All Games: 5 by Jayden Daniels vs Grambling State (09/09/23) SEC Games: 5 by Max Johnson at Mississippi State (09/25/21) Had a player complete 20 or more passes All Games: 22 Jayden Daniels vs. Florida State (09/03/23) SEC Games: 20 by Jayden Daniels vs Auburn (10/14/23) Had a player complete 25 or more passes All Games: 26 Jayden Daniels vs. FSU (09/04/22) SEC Games: 27 by Jayden Daniels at Ole Miss (09/30/23) Had a player complete 30 or more passes All Games: 31 by Joe Burrow vs. Clemson (01/13/20) SEC Games: 30 by Jayden Daniels at Mississippi State (09/16/21) Had a player complete 35 or more passes All Games: 35 by Rohan Davey at Alabama (11/03/01) SEC Games: 35 by Rohan Davey at Alabama (11/03/01)

Had a player complete 15 straight passes

All Games: 17 by Rohan Davey vs. Arkansas-6 (11/26/99), vs. Western Carolina-11 (09/02/00) and 17 by Matt Mauck vs. Arizona-11 (09/06/03), vs. Western Illinois-6 (09/13/03) and 17 by Joe Burrow at Ole Miss (11/16/19)

Had a player throw 30 or more passes

All Games: 37 by Jayden Daniels vs. Florida State (09/03/23) SEC Games: 36 by Jayden Daniels at Ole Miss (09/30/23) **Had a player throw 35 or more passes**

All Games: 37 by Jayden Daniels vs. Florida State (09/03/23) SEC Games: 36 by Jayden Daniels at Ole Miss (09/30/23))

Had a player throw 40 or more passes

All Games: 45 by Jayden Daniels vs. Tennessee (10/08/22) SEC Games: 45 by Jayden Daniels vs. Tennessee (10/08/22) **Had a player throw 45 or more passes**

All Games: 45 by Jayden Daniels vs. Tennessee (10/08/22) SEC Games: 45 by Jayden Daniels vs. Tennessee (10/08/22) **Had a player throw 50 or more passes**

All Games: 51 by Max Johnson vs. Ole Miss (12/19/20)

SEC Games: 51 by Max Johnson vs. Ole Miss (12/19/20)

Individual Receiving

Had a player with 9 or more receptions in a game All Games: 9 by Malik Nabers vs. Purdue (01/02/23) SEC Games: 9 by Malik Nabers vs. Florida (11/12/23) Had a player with 10 or more receptions in a game All Games: 14 by Kayshon Boutte vs. Ole Miss (12/19/20)

SEC Games: 17 by Malik Nabers vs. Alabama (11/04/23)

Had a player with 11 or more receptions in a game All Games: 14 by Kayshon Boutte vs. Ole Miss (12/19/20) SEC Games: 17 by Malik Nabers vs. Alabama (11/04/23)

Had a player with 12 or more receptions in a game

All Games: 14 by Kayshon Boutte vs. Ole Miss (12/19/20) SEC Games: 17 by Malik Nabers vs. Alabama (11/04/23) **Had a player with 13 or more receptions in a game**

All Games: 14 by Kayshon Boutte vs. Ole Miss (12/19/20) SEC Games: 17 by Malik Nabers vs. Alabama (11/04/23)

Had a player with 14 or more receptions in a game

All Games: 14 by Kayshon Boutte vs. Ole Miss (12/19/20) SEC Games: 17 by Malik Nabers vs. Alabama (11/04/23)

Had a player with 15 or more receptions in a game All Games: 19 by Josh Reed at Alabama (11/03/01)

SEC Games: 17 by Malik Nabers vs. Alabama (11/04/23)

Had a player receive 100 or more yards

All Games: 122 by Brian Thomas, 121 by Malik Nabers vs. Army (10/21/23)

SEC Games: 150 by Brian Thomas, 132 by Malik Nabers vs. Florida (11/04/23)

Had a player receive 150 or more yards

All Games: 163 by Malik Nabers vs. Purdue (01/02/23 SEC Games: 150 by Brian Thomas vs. Florida (11/12/23) **Had a player receive 200 or more yards**

All Games: 235 by Terrace Marshall Jr. at Missouri (10/10/20) SEC Games: 239 by Malik Nabers at Mississippi State (09/16/23)

Had a player receive 250 or more yards

All Games: 293 by Josh Reed at Alabama (11/03/01) - school record SEC Games: 293 by Josh Reed at Alabama (11/03/01) - school record **Had a player receive for 2 or more TDs**

All Games: 2 by Brian Thomas, 2 by Malik Nabers vs. Army (10/21/23) SEC Games: 2 by Brian Thomas vs. Florida (11/12/23)

Had a player receive for 3 or more TDs

All Games: 3 by Jaray Jenkins vs. Florida (10/16/21) SEC Games: 3 by Brian Thomas at Ole Miss (09/30/23)

Had a player receive for 4 or more TDs All Games: 4 by Justin Jefferson vs Oklahoma (12/28/19) SEC Games: 4 by Ja'Marr Chase at Vanderbilt (09/21/19)

Had a player receive for 5 or more TDs

All Games: 5 by Carlos Carson vs. Rice (09/24/77) SEC Games: Never

No. 5 LSU No. 8 Florida S	•	_	4 5	Cam Orlar	September 3, 2023 Camping World Stadium Orlando, Fla. (65,429)				
LSU RUSHING Jayden Daniels Josh Williams Noah Cain Tre Bradford Nick Demas	Att. 15 4 4 4 1	Gain 90 44 4 6 2	Lost 26 0 0 5 0	Net 64 44 4 1 2	TD 0 1 1 0	Long 40 35 2 4 2	Avg. 4.3 11.0 1.0 0.2 2.0		
PASSING Jayden Daniels	Att. 37	Comp 22	olnt 1	Yds 347	TD 1	Long 75	Sack 4	S	
RECEIVING Brian Thomas Jr. Malik Nabers Mason Taylor Kyren Lacy Tre Bradford Aaron Anderson Josh Williams	No. 7 6 4 3 1 1 0	Yds. 142 67 39 37 55 7 0	TD 1 0 0 0 0 0 0	Long 75 21 15 33 55 7 0					
PUNTING Jay Bramblett	No. 3	Yds. 135	Avg. 45.0	Long 65	120 2	TB 0			
FIELD GOALS Damian Ramos	Att. 1	Made 1	Long 36						
KICKOFFS Nathan Dilbert	No. 3	Yards 194	64.7	TB 2	OB O				
ALL RETURNS Aaron Anderson Gregory Clayton Jr. Duce Chestnut	Punt No. 0 0 0	s Yds. 0 0 0	Lg. 0 0 0	Kicko No. 3 1 0	ffs Yds. 39 12 0	Lg. 17 12 0	Intere No. 0 0 1	Yds. 0 2	
FSU RUSHING Trey Benson Jordan Travis Rodney Hill Lawrance Toafili Jaheim Bell Deuce Spann TEAM	Att. 12 7 5 6 1 1 2	Gain 55 38 33 20 4 1 0	Lost 8 0 4 0 0 0 4	Net 47 38 29 20 4 1 -4	TD 0 1 0 0 1 0 0	Long 14 13 17 8 4 1 0	Avg. 3.9 5.4 5.8 3.3 4.0 1.0 -2.0		
PASSING Jordan Travis Deuce Spann	Att. 31 1	Com 23 1	0 Int. 1 0	Yds. 342 17	TD 4 0	Long 44 17	Sack 0 0	S	
RECEIVING Keon Coleman Johnny Wilson Jaheim Bell Lawrance Toafili Kyle Morlock Winston Wright Jr. Trey Benson Destyn Hill	No. 9 7 2 2 2 1 1 0	Yds. 122 104 49 10 18 7 0	TD 3 0 1 0 0 0 0 0	Long 41 22 44 41 7 18 7 0					
PUNTING Alex Mastromanno	No. 3	Yds. 138	Avg. 46.0	Long 51	120 1	TB 0			
FIELD GOALS Ryan Fitzgerald	Att. 1	Made 1	Long 33						
KICKOFFS Ryan Fitzgerald	No. 8	Yds. 502	Avg. 62.8		OB 0				
ALL RETURNS Aaron Anderson Azareye'h Thomas Renardo Green	No. 1 0 0	Punts Yds. -3 0 0		Kicko No. 0 1 0	ffs Yds. 0 0 0	Lg. 0 0 0	Interd No. 0 0 1	Yds. 0 0 0	

Football Drops Season Opener to Florida State, 45-24 Fifth-ranked LSU held a 17-14 halftime lead over No. 8 Florida State, but the Seminoles scored 31

Fifth-ranked LSU held a 17-14 halftime lead over No. 8 Florida State, but the Seminoles scored 31 unanswered points in the second half to post a 45-24 win over the Tigers. FSU quarterback Jordan Travis threw for 342 yards and four touchdowns to lead the Seminoles to the season-opening victory. Wide receiver Keon Coleman caught nine of Travis' passes for 122 yards and three touchdowns, while wide receiver Jonny Wilson added seven catches for 104 yards. LSU quarterback Jayden Daniels completed 22-of-37 passes for 347 yards and one touchdown, marking his second-highest yardage total in two seasons with the Tigers. Wide receiver Brian Thomas caught seven passes for 142 yards, including a 75-yard TD from Daniels. The Tigers drove to the FSU one-yard line on the opening possession of the game; however, LSU could not convert the 61-yard march into points. Florida State grabbed a 7-0 lead when Travis completed a 40-yard touchdown pas to Coleman midway through the first quarter, but the Tigers quickly answered when running back Tre Bradford capped a 75-yard drive with a one-yard TD plunge. LSU surged ahead with 6:02 remaining in the first half when running back Noah Cain's one-yard dive culminated a 51-yard possession, and the Seminoles tied the contest at 14-14 at the 1:01 mark when Travis connected with Coleman on a 21-yard scoring pass. Daniels led an efficient 67-yard drive over the last minute of the half, and Damian Ramos nailed a 36-yard field goal to give the Tigers a 17-14 advantage at intermission. Florida State placekicker Ryan Fitzgerald tied the game at 17-17 with a 33-yard field goal at the 9:19 mark of the third quarter, and the Seminoles followed with four consecutive touchdown drives to seize control of the game.

	with ite					-	_				
Scoring LSU			1 7	2 10	3 0	4 7	F 24				
Florida	State		7	7	10	21	45				
FSU LSU FSU FSU FSU FSU FSU FSU FSU LSU	1Q 1Q 2Q 2Q 3Q 3Q 4Q 4Q 4Q	7:53 3:48 6:02 1:01 0:00 9:19 2:42 10:18 7:00 1:26 1:15	Bradfor Cain 1 y Colema Ramos Fitzgera Travis 1 Colema Bell 44 Bell 4 y	Coleman 40 yd pass from Travis (Fitzgerald kick) Bradford 1 yd rush (Ramos kick) Cain 1 yd rush (Ramos kick) Coleman 21 yd pass from Travis (Fitzgerald kick) Ramos 36 yd FG Fitzgerald 33 yd FG Travis 1 yd rush (Fitzgerald kick) Coleman 7 yd pass from Travis (Fitzgerald kick) Bell 44 yd pass from Travis (Fitzgerald kick) Bell 4y drush (Fitzgerald kick) Thomas 75 yd pass from Daniels (Ramos kick)							
Team St	tats				LSU	Florida State					
FIRST DU Rushir Penalt NET YAH Rushir Avera Rushir Yards NET YAH Comp Avg. F Passin TOTAL (TOTAL (TOTAL (TOTAL (Avg. C Fumbl Penalt PUNTS Avg. Y Net YA	DWNS 19 19 19 20 20 20 20 20 20 20 20 20 20	mpts Rush Rushing I Rushing ssling SSING Attempts- mpt opletion hdowns E YARDS plays Play mber-Lost mber-Yarc S r Punt			23 6 13 4 113 27 4.2 2 144 31 347 22-37-1 9.4 15.8 1 460 64 7.2 1-1 2-30 3-135 45.0 45 2	22 7 13 2 135 34 4.0 2 151 16 359 24-32-1 11.2 15.0 4 494 66 7.5 0-0 7-64 3-138 46.0 47 1					
50+ Ya Touch					1 0	1 0					
Net Ya Touch	-YARD 'ard Pe ards Pe	r Kickoff r Kickoff			1 3-194 64.7 40 2 24	2 8-502 62.8 43.9 4 0					
Avg. F Kick Ret Avg. F Intercep Fumble Miscellar Possess 1st Qu 2nd Q 3rd Qu	Punt Ref urns: N Per Retu tion: Nu Returns neous N ion Tim arter uarter uarter	umber-Yo Irn Imber-Yds S: Number Yards	ls-TD S-TD		0-0-0 0.0 4-51-0 12.8 1-2-0 0-0-0 0 24:37 09:32 04:40 05:34 04:51	1-3-0 -3.0 1-0-0 0.0 1-0-0 1-0-0 0 35:23 05:28 10:20 09:26 10:20					
Fourth D Red-Zor	own Cor oown Co downs Goals y: Num ks als				04:51 3-10 0-3 3-5 2-5 1-5 0-0 3-3 1-1 0	10:09 9-14 1-1 4-4 3-4 1-4 4-26 6-6 1-1 7					

Grambling Sta No. 14 LSU	ate			0 2	Tige	ember r Stadiu n Roug 35)	um	3	
LSU RUSHING Logan Diggs Kaleb Jackson Josh Williams Noah Cain Jayden Daniels Rickie Collins Garrett Nussmeier	Att. 15 11 6 7 5 3 1	Gain 115 62 43 33 32 19 1	Lost 0 0 0 0 3 0 0	Net 115 62 43 33 29 19 1	TD 1 2 0 1 0 0 1	Long 21 21 12 15 12 13 1 1	Avg. 7.7 5.6 7.2 4.7 5.8 6.3 1.0		
PASSING Jayden Daniels Garrett Nussmeier TEAM Rickie Collins	Att. 24 6 2 2	Comp 18 4 0 2	0 0 0 0	Yds 269 48 0 3	TD 5 0 0 0	Long 47 29 0 2	Sacks 1 0 0 0	i	
RECEIVING Brian Thomas Malik Nabers Aaron Anderson Kyren Lacy Chris Hilton Logan Diggs Mac Markway Ka'Morreun Pimpton Mason Taylor Shelton Sampson	No. 6 5 4 3 2 1 1 1 1 0 No.	Yds. 78 87 13 62 53 18 8 1 0 0 7 Yds.	TD 2 1 0 1 1 0 0 0 0 0 0 8 Avg.	Long 26 30 14 38 47 18 8 1 0 0 0 Long	120	тв			
FIELD GOALS	Att.	Made	Long	-					
KICKOFFS Nathan Dilbert	No. 11	Yards 658	Avg. 59.8	тв З	OB 0				
ALL RETURNS Gregory Clayton Kaleb Jackson Greg Penn	Punt: No. 1 0 0	Yds. 22 0 0	Kicko Lg. 22 0 0	No. 1 3 0	Yds. 14 72 0	Interc Lg. 14 27 0	eptions No. 0 1	Yds. 0 0 0	Lg. 0 0 0
Grambling Sta RUSHING Chance Williams Jacob Jones Floyd Chalk Dajon Richard Keilon Elder Julian Calvez TEAM	te Att. 7 4 7 5 3 2 1	Gain 106 47 26 7 2 0 0	Lost 0 1 0 1 5 18	Net 106 47 25 7 1 -5 -18	TD 0 0 0 0 0 0 0	Long 36 19 13 3 1 0 0	Avg. 15.1 11.8 3.6 1.4 0.3 -2.5 -18.0		
PASSING Myles Crawley Julian Calvez Jacob Jones	Att. 25 5 1	Comp 14 1 0	1 0 0	Yds. 148 9 0	TD 1 0 0	Long 34 9 0	Sacks 0 1 0	;	
RECEIVING Antonio Jones Javon Robinson Nae'Saan Dickerson JR Waters Lyndon Rash Tylon Williams Chance Williams Joshua Quiett Floyd Chalk C.J. Guidry Jaydon Brunson Keilon Elder Nigel Lanier	No. 7 1 1 1 1 1 1 1 1 0 0 0 0	Yds. 81 25 15 13 12 11 2 0 -2 0 0 0 0 0	TD 0 0 1 0 0 0 0 0 0 0 0 0 0 0	Long 34 25 15 13 12 11 2 0 0 0 0 0 0 0 0 0					
PUNTING Jimmy Iles	No. 4	Yds. 176	Avg. 44.0	Long 47	120 1	TB 0			
FIELD GOALS Tanner Rinker	Att. 2	Made 1	Long 23						
KICKOFFS Tanner Rinker	No. 4	Yds. 242	Avg. 60.5	TB 0	OB 0				
ALL RETURNS Joshua Johnson Marquis Britten	Punt No. 0	Yds. 0	Kicko Lg. 0	offs No. 2 2	Yds. 35 27	Interc Lg. 18 18	eptions No. 0	Yds. 0	Lg. 0

Football Dominates Grambling in Home Opener, 72-10

LSU quarterback Jayden Daniels fired five touchdown passes to lead the 14th-ranked Tigers to a 72-10 win over Grambling State in Tiger Stadium. LSU improved to 1-1 on the season, while Grambling dropped to 0-2 in the historic first meeting between the schools on the gridiron. LSU's 72 points marked its highest scoring total in a four-quarter game since September 24, 1977, when the Tigers blanked Rice, 77-0, in Death Valley. Daniels completed 18 of 24 passes for 269 yards and a career-high five touchdowns, all in the first half, as LSU bolted to a 42-10 halftime advantage. He became the fourth Tiger to throw for at least five TDs in a single game, joining Zach Mettenberger (one time in 2013), Joe Burrow (six times in 2019) and Max Johnson (one time in 2021) as LSU quarterbacks to accomplish the feat. Daniels' outing increased his total number of passing touchdowns at LSU to 23 and to 55 for time in an LSU uniform and led the Tigers with 115 yards rushing and a touchdown on 16 carries. The LSU defense blanked Grambling in the second half and limited the GSU offense to just 61 yards after halftime. Cornerback Zy Alexander and linebacker West Weeks each recorded six tackles to lead the Tigers. Linebacker Greg Penn III intercepted a pass with 12:29 left in the third quarter, marking the junior's first career interception. LSU did not record a punt in the game, marking the eighth time since 1960 the Tigers were not forced to punt for an entire contest.

LSU	Grambling State		1 10 14	2 0 28	3 0 14	4 0 16	F 10 72				
LSU GSU LSU LSU LSU LSU LSU LSU LSU LSU LSU	1Q 1Q 2Q 2Q 2Q 3Q 3Q 4Q 4Q	12:16 9:15 8:24 2:21 14:17 7:22 2:00 0:01 9:30 4:47 13:30 10:39 9:15	Waters Hilton 4 Rinker 2 Nabers Diggs 3 Thomas Lacy 3 Nussme Jacksor Jacksor								
Rushi Avera Rushi Yarda Yarda NET YA Comp Avg. I Avg. I Passii TOTAL Total Avg. I Fumb Penal PUNTS Avg. ' Net Y Inside 50+ Y Touch	NOWNS ng ng ty RDS RU ng Atter age Per I ng Touc a Gained a Gained a Cost RU Per Atte Per Com ng Touc OFFENS offense Gain Per Jes: Nun ties: Nun S-YARDS Yard Pei ards Pei 20 'ards	mpts Rush hdowns Rushing ssling SSING Attempts-I mpt upletion hdowns E YARDS plays Play nber-Lost mber-Yard S			GSU 16 8 7 1 163 29 5.6 0 188 25 157 15-31-1 5.1 10.5 1 320 60 5.3 320 60 5.3 1 320 60 5.3 3-1 13-104 4-176 44.0 38.5 1 0 0 0 0 0 0 0 0 0 0 0 0 0	LSU 34 18 14 2 302 48 6.3 5 305 3 320 24-34-0 9.4 13.3 5 622 82 7.6 1-0 2-20 0-0 0.0 0 0 0 0 0 0 0 0 0 0 0 0 0					
Avg. 7 Net Y Touch Fair C Punt Re Avg. 1 Kick Re Avg. 1 Intercep Fumble Miscella Possess 1st Qu 2nd C 3rd Q 4th Q Third D Fourth 1 Red-Zoi Touch Field 1 Sacks E PAT Kic	F-YARD Yard Per ards Per abacks atch Ya turns: N Punt Ret turns: N Per Retu- btion: Nu Returns ineous Y sion Tim uarter uarter uarter own Con ne: Scor ndowns Goals 3y: Numicks	r Kickoff r Kickoff umber-Yd umber-Yd umber-Yd mber-Yds s: Number- 'ards e nversions onversions es-Chance ber-Yds	s-TD -TD Yds-TD		$\begin{array}{c} 2\\ 4-242\\ 60.5\\ 39\\ 0\\ 0\\ 0\\ 0\\ 0\\ 0\\ 0\\ 0\\ 0\\ 0\\ 0\\ 0\\ 0\\$	0 11-658 59.8 42.3 3 25 1-22-0 22.0 4-86-0 21.5 1-0-0 0-0-0 0 33:11 05:56 10:06 08:44 08:25 11-14 2-3 8-8 8-8 0-8 1-1 10-10 0-0 14					

No. 14 LSU			41 September 16, 2023						
Mississippi Sta	ate		_	4	Davis	s Wade cville, N	Stadiu		
LSU RUSHING Jayden Daniels Logan Diggs Kaleb Jackson Josh Williams Noah Cain John Emery	Att. 15 9 5 4 3 3	Gain 81 41 19 17 15 7	Lost 17 0 0 0 0 0	Net 64 41 19 17 15 7	TD 2 0 0 1 0 0	Long 23 8 13 13 9 3	Avg. 4.3 4.6 3.8 4.2 5.0 2.3		
PASSING Jayden Daniels Garrett Nussmeier	Att. 34 3	Comp 30 1	0 0 0	Yds 361 6	TD 2 0	Long 48 6	Sacks 2 0		
RECEIVING Malik Nabers Brian Thomas Logan Diggs Kaleb Jackson Chris Hilton Josh Williams Mac Markway Aaron Anderson John Emery Ka'Morreun Pimpton	No. 13 7 3 2 2 1 1 1 1 0	Yds. 239 60 30 15 9 13 5 -1 -3 0	TD 2 0 0 0 0 0 0 0 0 0 0 0 0 0 0 0 0 0 0	Long 48 19 16 9 5 13 5 0 0 0					
PUNTING Jay Bramblett FIELD GOALS	No. 2 Att.	Yds. 77 Made	Avg. 38.5		120 0	тв 0			
Damian Ramos	2	2 Vard	41	тр	0.0				
KICKOFFS Nathan Dilbert	No. 8	4 91	61.4	1В 4	OB 0				
ALL RETURNS Gregory Clayton	Punt No. 1	s Yds. 13	Lg. 13	Kicko No. O	Yds. 0	Lg. 0	Interc No. O	eptior Yds. 0	
MISSISSIPPI S	TATI Att.	_	Lost	Not	TD	Long	Ava		
Jo'quavious Marks Lideatrick Griffin Jeffery Pittman Mike Wright Seth Davis Zavion Thomas Will Rogers	8 3 2 1 1 1 5	75 24 10 5 3 2 0	0 0 0 0 0 0 25	75 24 10 5 3 2 -25	0 1 0 0 0 0 0	Long 52 14 6 5 3 2 0	Avg. 9.4 8.0 5.0 5.0 3.0 2.0 -5.0		
PASSING Will Rogers Mike Wright	Att. 28 1	Comp 11 1	0 0 0	Yds. 103 4	TD 0 1	Long 22 4	Sacks 4 0		
RECEIVING Lideatrick Griffin Zavion Thomas Justin Robinson Seth Davis Antonio Harmon Jo'quavious Marks Jordan Mosley Freddie Roberson Creed Whittemore	No. 4 3 2 1 1 1 0 0 0	Yds. 16 52 23 13 4 -1 0 0 0	TD 0 0 0 0 1 0 0 0 0	Long 8 22 12 13 4 0 0 0 0 0					
PUNTING Keelan Crimmins Andrew Osteen	No. 6 1	Yds. 264 38	Avg. 44.0 38.0		120 2 0	TB 0 0			
FIELD GOALS	Att.	Made	Long						
KICKOFFS Nick Barr-Mira	No. 3	Yds. 195	Avg. 65.0		OB 0				
ALL RETURNS Lideatrick Griffin	Punt No. 0		Lg. 0	Kicko No. 3	ffs Yds. 102	Lg. 39	Interc No. O	eptior Yds. 0	

Daniels, Nabers Unstoppable; Football Rolls Past Mississippi State, 41-14

LSU quarterback Jayden Daniels completed 30-of-34 passes for 361 yards and two touchdowns to lead the 14th-ranked Tigers to a 41-14 win over Mississippi State in the Southeastern Conference opener for both teams. LSU improved to 2-1 on the season, 1-0 in the SEC, while Mississippi State dropped to 2-1 overall and 0-1 in league play. LSU, which compiled 530 yards in total offense, improved to 2-3 in its series with Mississippi State since the 2000 season. Daniels, who also rushed 15 times for 64 yards and two touchdowns, completed his first 13 passes of the game and recorded his ninth career 300-yard passing outing. Wide receiver Malik Nabers turned in spectacular performance with 13 receptions for 239 yards and two first-half touchdown connections with Daniels covering 26 and 33 yards, as the Tigers bolted to a 24-0 second-quarter lead. Nabers tied the LSU record for most receptions in a half, as he logged 10 catches for 188 yards in the first half, matching the first-half total of Josh Reed at Alabama in 2001. Nabers' total of 239 receiving yards was the fourth-highest single-game mark in LSU history, and his total of 13 receptions was No. 5 in the Tigers' single-game annals. LSU's defense was also superb in Starkville, limiting Mississipi State to just 201 yards in total offense. The Bulldogs had only two first downs and 79 total yards in the first half. True freshman linebacker Whit Weeks, making his first career start, led the Tigers with eight total tackles, and he added a quarterback hurry. LSU posted four sacks, one each by linebacker Harold Perkins Jr., defensive tackle Mekhi Wing, defensive end Sa'vion Jones and safety Major Burrs.

F 41 14

Scoring LSU Mississip	opi Sta	te	1 10 0	2 14 7	3 10 0	4 7 7
LSU LSU LSU LSU MSU LSU LSU LSU MSU	1Q 1Q 2Q 2Q 3Q 3Q 4Q 4Q	6:36 3:38 14:11 3:24 0:50 10:41 3:27 12:11 4:26	Nabers 3 Williams Griffin 9 Ramos 4 Daniels 5 Daniels 1	6 yd pass 3 yd pass 1 yd rush yd rush (F 1 yd FG yd rush yd rush (s from Danie (Ramos kick Ferrie kick) (Ramos kick) Ramos kick)	.)
	OWNS g / RDS RU g Atter ge Per I g Touc	npts			LSU 27 9 15 3 163 39 4.2 3 180	MSU 10 4 6 0 94 21 4.5 1 119
Yards NET YAF Comple Avg. Pe Avg. Pe Passing	Lost Ru RDS PA etions-, er Atte er Com g Touc DFFENS	ushing SSING Attempts- mpt npletion hdowns E YARDS	Int		17 367 31-37-0 9.9 11.8 2 530 76	25 107 12-29-0 3.7 8.9 1 201 50
	es: Nun es: Nur YARD: ard Pei rds Pei 20	nber-Lost mber-Yaro S r Punt	sb		7.0 0-0 6-50 2-77 38.5 38.5 0 0	4.0 0-0 4-41 7-302 43.1 41.3 2 1
Net Ya Toucht Fair Ca	itch -YARD ard Pei rds Pei backs itch Ya	r Kickoff r Kickoff	ds-TD		0 1 8-491 61.4 36.1 4 0 1-13-0	0 5 3-195 65.0 40 3 0 0-0-0
Avg. Pe Kick Retu Avg. Pe Intercept Fumble F Miscellan Possessie	unt Ref urns: N er Retu ion: Nu Returns ieous Y on Tim	:urn umber-Yo Irn Imber-Yds 5: Number Yards	ds-TD s-TD		13.0 0-0-0 0.0 0-0-0 0-0-0 0 38:39	0.0 3-102-0 34.0 0-0-0 0-0-0 0 21:21
Fourth D	uarter larter arter wn Cor own Co e: Scor	nversions onversion es-Chanc	-		11:28 09:51 09:09 08:11 9-16 2-2 4-4 3-4	03:32 05:09 05:51 06:49 3-13 2-3 2-2 2-2
Field G Sacks By PAT Kick Field Goa Points of	oals /: Numi :s als				3-4 1-4 4-20 5-5 2-2 0	0-2 2-13 2-2 0-0 0

Arkansas No. 12 LSU				81 4	Tiger	23, 20 ım e, La.	23		
LSU RUSHING Logan Diggs Josh Williams Jayden Daniels Kaleb Jackson John Emery	Att. 14 10 2 2	Gain 97 41 45 12 3	Lost 0 9 0 0	Net 97 41 36 12 3	TD 0 0 0 0	Long 21 41 12 8 3	Avg. 6.9 41.0 3.6 6.0 1.5		
PASSING Jayden Daniels	Att. 29	Com 20	olnt 1	Yds 320	TD 4	Long 49	Sacks 2	5	
RECEIVING Malik Nabers Brian Thomas Mason Taylor Aaron Anderson Josh Williams Logan Diggs	No. 8 5 3 2 1 1	Yds. 130 133 33 14 7 3	TD 2 2 0 0 0 0	Long 36 49 20 9 7 3					
PUNTING Jay Bramblett	No. 2	Yds. 76	Avg. 38.0	Long 40	120 0	TB 1			
FIELD GOALS Damian Ramos	Att. 2	Made 2	Long 24						
KICKOFFS Nathan Dilbert	No. 7	Yard 403	sAvg. 57.6	TB 4	OB 0				
ALL RETURNS Andre Sam Zy Alexander	Punt No. 0 0	s Yds. 0 0	Lg. 0 0	Kicko No. O O	offs Yds. 0 0	Lg. 0 0	Interd No. 1 1	Yds. 0 0	
ARKANSAS RUSHING Rashod Dubinion KJ Jefferson Max Fletcher Dominique Johnson AJ Green	Att. 15 16 1 2 3	Gain 84 75 8 3 0	Lost 6 27 0 0 0	Net 78 48 8 3 0	TD 0 0 0 0	Long 15 25 8 2 0	Avg. 5.2 3.0 8.0 1.5 0.0		
PASSING KJ Jefferson	Att. 31	Com 21	olnt. 2	Yds. 289	TD 3	Long 59	Sacks 4	5	
RECEIVING Luke Hasz Andrew Armstrong Rashod Dubinion Tyrone Bolden Isaac TeSlaa Jaedon Wilson	No. 6 3 3 3 0	Yds. 116 76 35 31 31 0	TD 2 0 1 0 0	Long 59 22 26 19 17 0					
PUNTING Max Fletcher	No. 1	Yds. 53	Avg. 53.0	Long 53	120 1	TB 0			
FIELD GOALS Cam Little	Att. 3	Made З	Long 40						
KICKOFFS Cam Little	No. 7	Yds. 455	Avg. 65.0		OB 0				
ALL RETURNS Isaiah Sategna Landon Jackson Dwight McGlothern	Punt No. 0 0	s Yds. 0 0	Lg. 0 0	Kicko No. 1 1 0	ffs Yds. 19 0 0	Lg. 19 0 0	Interd No. 0 1	Yds. 0 15	

Late Field Goal Powers No. 12 LSU Past Arkansas, 34-31

LSU placekicker Damian Ramos booted a 20-yard field goal with five second remaining in the game to lift the 12th-ranked Tigers to a 34-31 win over Arkansas in the Southeastern Conference opener for both teams. LSU improved to 3-1 on the season, 2-0 in the SEC, while Arkansas dropped to 2-2 overall and 0-1 in league play. The game-winning drive was engineered by quarterback Jayden Daniels, who led the Tigers on a nine-play, 72-yard march to the Razorbacks' three-yard line that ran 5:01 off the clock and set up Ramos' deciding kick. Daniels directed an LSU offense that rolled up 509 total yards, as he completed 20-of-29 passes for 320 yards and four touchdowns. Wide receivers Brian Thomas Jr. and Malik Nabers combined to catch 13 of Daniels' tosses for 263 yards and four touchdowns. Thomas Jr. recorded five receptions for 133 yards and two touchdowns, with each score covering 49 yards. Nabers caught eight passes for 130 yards and two touchdowns that covered eight and 20 yards. The Tigers also netted 189 yards on the ground, with running back Logan Diggs gaining 97 yards on 14 carries. LSU trailed 13-3 with 48 seconds left in the first half when Daniels whisked the Tigers 75 yards in three plays, with the march culminating in a 49-yard TD strike to Thomas Jr. The Tigers grabbed their first lead of the contest in the opening minute of the second half, as Daniels again directed a three-play, 75-yard drive that also ended in a 49-yard scoring connection with Thomas Jr. Daniels' 20-yard TD pass to Nabers in the fourth quarter broke a 24-24 deadlock, and after Arkansas responded to tie the game with 5:06 remaining, the Tigers embarked on their final march to victory.

Scoring Arkans LSU			1 3 0	2 10 10	3 3 14	4 15 10	F 31 34
ARK ARK LSU ARK LSU LSU ARK LSU ARK LSU ARK LSU	1Q 2Q 2Q 2Q 3Q 3Q 4Q 4Q 4Q	5:56 6:33 4:02 0:48 0:30 14:00 5:44 1:40 14:11 9:43 5:06 0:05	Broden Thomas Thomas Little 40 Nabers 8 Hasz 59 Nabers 2 Hasz 11	yd FG 24 yd FG 19 yd pas 49 yd pa 49 yd pa yd FG 8 yd pass yd pass 20 yd pas	ass from Dar ass from Dar from Danie from Jeffers as from Dani	erson (Little kick) niels (Ramos kick) niels (Ramos kick) ls (Ramos kick) son (Hasz pass from els (Ramos kick) on (Little kick)	Jefferson)
Team S	Stats				ARK	LSU	
FIRST D	OWNS				25	26	
Rush					9	9	
Passi Pena	-				13 3	14 3	
	RDS RU	ISHING			137	189	
Rush	ing Attei	mpts			37	29	
	age Per				3.7	6.5	
		hdowns I Rushing			0 170	0 198	
	s Lost Ri	-			33	9	
	RDS PA	-			289	320	
		Attempts-	Int		21-31-2	20-29-1	
-	Per Atte Per Con				9.3 13.8	11.0 16.0	
-	ng Touc				3	4	
	-	E YARDS			426	509	
	offense				68	58	
-	Gain Pei	r Play nber-Lost			6.3 2-0	8.8 0-0	
		mber-Lost	ls		11-69	5-51	
	S-YARD				1-53	2-76	
-	Yard Pe				53.0	38.0	
Net Y Inside	ards Pe	r Punt			53 1	28 0	
50+ 1					1	0	
	hbacks				0	1	
Fair C					1	0	
	F-YARD				7-455	7-403 57.6	
-		r Kickoff r Kickoff			65.0 40	39.3	
	hbacks				7	4	
	Catch Ya				0	9	
	eturns: N Punt Re	lumber-Yo turn	is-ID		0-0-0 0	0-0-0 0.0	
9		lumber-Yd	ls-TD		2-19-0	0-0-0	
Avg.	Per Retu	urn			9.5	0	
		Imber-Yds			1-15-0	2-0-0	
	aneous \	s: Number (ards	-Yas-ID		0-0-0 0	0-0-0 0	
	sion Tim				34:32	25:38	
	Jarter				08:20	06:40	
	Quarter				10:35	04:25	
	luarter luarter				09:56 05:31	05:04 09:29	
		nversions			8-13	6-10	
		onversions			1-1	0-0	
		es-Chanc	es		5-5 2-5	4-4	
Field G	hdowns bals				2-5 3-5	2-4 2-4	
	3y: Num	ber-Yds			2-9	4-27	
PAT Kie	cks				2-2	4-4	
Field Go					3-3	2-2	
Points (off Turno	over			0	0	

No. 13 LSU No. 20 Ole Mis	S		4 5	9 5	Vaug	ember ht-Hen rd, Mis '03)	ningwa		dium
LSU RUSHING Logan Diggs Jayden Daniels John Emery	Att. 19 15 3	Gain 101 118 23	Lost 0 19 0	Net 101 99 23	TD 2 1 0	Long 13 55 14	Avg. 5.3 6.6 7.7		
PASSING Jayden Daniels	Att. 36	Comp 27	olnt 0	Yds 414	TD 4	Long 42	Sacks 3	5	
RECEIVING Brian Thomas Malik Nabers Mason Taylor Kyren Lacy Logan Diggs Chris Hilton John Emery Kaleb Jackson	No. 8 5 2 1 1 0	Yds. 124 102 61 51 22 42 12 0	TD 3 0 1 0 0 0 0	Long 34 39 22 29 14 42 12 0					
PUNTING Jay Bramblett	No. 3	Yds. 130	Avg. 43.3	Long 49	120 1	TB 0			
FIELD GOALS Damian Ramos	Att. 1	Made 0	Long 56						
KICKOFFS Nathan Dilbert	No. 8	Yard 466	58.2		OB 0				
ALL RETURNS Kaleb Jackson	Punt No. O	s Yds. 0	Lg. 0	Kicko No. 2	ffs Yds. 33	Lg. 18	Intero No. O	Yds. 0	
OLE MISS RUSHING Quinshon Judkins Ulyssess Bentley Jaxson Dart	Att. 33 9 7	Gain 180 91 53	Lost 3 1 3	Net 177 90 50	TD 1 1 1	Long 37 43 27	Avg. 5.4 10.0 7.1		
PASSING Jaxson Dart	Att. 39	Com 26	o int. 0	Yds. 389	TD 4	Long 63	Sack: 0	5	
RECEIVING Tre Harris Dayton Wade Jordan Watkins Caden Prieskorn Ulysses Bentley Zakhari Franklin Quinshon Judkins	No. 8 7 5 3 1 1 1	Yds. 153 64 103 41 17 7 4	TD 1 1 0 0 1	Long 56 15 63 16 17 7 4					
PUNTING Fraser Masin	No. 2	Yds. 83	Avg. 41.5	Long 42	120 0	ΤΒ Ο			
FIELD GOALS Caden Davis	Att. 2	Made 2	48						
KICKOFFS Caden Davis	No. 10	Yds. 646	Avg. 64.6		OB 0				
ALL RETURNS Jordan Watkins Ulysses Bentley Ladarius Tennison	Punt No. 1 0 0	s Yds. 3 0 0	Lg. 3 0 0	Kicko No. 0 1 1	ffs Yds. 0 18 0	Lg. 0 18 0	Intero No. 0 0 0	Yds. 0 0 0	

Football Falls to No. 20 Ole Miss in Offensive Shootout, 55-49

Ole Miss quarterback Jaxson Dart threw a 13-yard touchdown pass to wide receiver Tre Harris with 39 seconds remaining in the game to give the 20th-ranked Rebels a 55-49 win over No. 12 LSU. The Tigers dropped to 3-2 on the season, 2-1 in the SEC, while Ole Miss improved to 4-1 overall and 1-1 in league play. LSU quarterback Jayden Daniels guided the Tigers to the Ole Miss 26-yard line with a chance to win the game, but his final pass to the end zone fell incomplete, securing the Rebels' victory. Daniels produced a phenomenal performance, completing 27-of-36 passes for 414 yards and four touchdowns. He also rushed 15 times for 99 yards and one TD. LSU accumulated 637 yards in total offense, 414 through the air and 223 on the ground. Wide receiver Brian Thomas Jr. caught eight passes from Daniels for 124 yards and three touchdowns covering 20, 11 and 34 yards. Wide receiver Malik Nabers added eight receptions for 102 yards, including a 39-yard catch. LSU running back Logan Diggs rushed for 101 yards on 19 carries, and he scored twice on TD bursts of one and 12 yards. The Tigers overcame a 14-point first-half deficit and grabbed their first lead of the game at the 11:30 mark of the third quarter when Daniels' one-yard quarterback sneak gave LSU a 35-31 advantage. Daniels' 34-yard TD strike to Thomas Jr. with 8:34 left in the contest gave the Tigers their largest lead at 49-40, but Ole Miss scored touchdowns on its next two offensive possessions to claim the win.

Scoring LSU Ole Miss			1 7 21	2 21 10	3 14 3	4 7 21	F 49 55
OM LSU OM LSU OM LSU OM LSU USU USU USU	1Q 1Q 1Q 2Q 2Q 2Q 2Q 2Q 3Q 3Q 3Q 4Q	10:25 4:00 1:25 0:12 12:46 8:10 4:30 1:42 0:58 11:30 8:20 3:41 14:13	Bentley Thomas Watkins Diggs 1 y Wade 15 Thomas Davis 28 Lacy 29 Daniels Davis 48 Diggs 12 Judkins	43 yd rush 5 20 yd pas 5 63 yd pas 5 yd rush (Ra 5 yd pass f 11 yd pass 3 yd FG yd pass fr 1 yd rush (R 3 yd FG 2 yd FG 1 yd rush (R 11 yd rush (R 11 yd rush (R 11 yd rush)	n (Davis kic ss from Dar amos kick) irom Dart (I s from Daniels Ramos kick Ramos kick (Harris pas	hiels (Ramos kick) t (Davis kick) Davis kick) els (Ramos kick) s (Ramos kick) () s from Dart failed)	
OM OM	4Q 4Q	8:34 5:06 0:39	Dart 1 yo	d rush (Dav	vis kick)	niels (Ramos kick) Judkins rush)	
Avg. Pe Avg. Pe Passing TOTAL Of Total of Avg. Ga Penaltie PUNTS-N Avg. Ya Net Yar Touchb. Fair Cat KICKOFF- Avg. Ya Net Yar Touchb. Fair Cat Punt Retu Avg. Pe Intercepti Fumble R Miscellanc Possessio 1st Quar 2nd Qua 3rd Qua	WNS J Atterm e Per R J Touch Dost Rus J Touch Dost Rus J Touch Dost Rus J Touch S PAS tions-A r Atten r Comp r FENSE fense p tions-A r Atten r Comp r FENSE fense p tions-A r Atten r Comp r FENSE fense p tions-A r Atten r Comp r Comp r FENSE fense p tions-A r Atten r Comp r mp r Comp r Comp r Comp r Com	pts ush kdowns Rushing SING ttempts-li opt oletion downs : YARDS lays Play ber-Lost lober-Yard Punt Punt Punt Kickoff Kickoff Kickoff ds mber-Yds n mber-Yds Number- ards	s-TD s-TD -TD		LSU 34 11 20 3 223 37 6.0 3 242 19 414 27-360 10.9 15.3 4 6.37 75 8.5 1-1 6.35 3-130 43.3 42.3 10 0 0 1 8-56 58.2 37.2 6 0 0 0 2-33-0 16.5 0 0 0 2-33-0 16.5 0 0 0 2-9.3 0 16.5 0 0 0 2-9.3 0 16.5 0 0 0 2-9.3 0 10.9 11.5 11	OM 32 16 16 0 317 49 6.5 3 324 7 389 26-39-0 10.0 15.0 4 706 88 8.0 0-0 11-121 2-83 41.5 0 0 0 2 10-646 64.6 41.3 8 0 1-3-0 3.0 2-18-0 9.0 0-0-0 0 -0 0 -0 0 -0 0 -0 0 -0 -	
Third Dow Fourth Do Red-Zone Touchd Field Go Sacks By: PAT Kicks	vn Conv own Col : Score owns oals : Numb s	nversions s-Chance			5-10 0-0 5-6 5-6 0-6 0-0 7-7	9-16 2-3 6-6 5-6 1-6 3-15 5-5	
Field Goal Points off		/er			0-1 0	2-2 7	

No. 23 LSU No. 21 Missouri LSU				 49 October 7, 2023 Memorial Stadium 39 Columbia, Mo. (62,621) 				ı	
LSU RUSHING Logan Diggs Jayden Daniels Josh Williams Malik Nabers TEAM	Att. 24 15 2 1 1	Gain 134 145 10 1 0	Lost 0 15 0 0 1	Net 134 130 10 1 -1	TD 1 0 0 0	Long 34 35 7 1 0	Avg. 5.6 8.7 5.0 1.0 -1.0		
PASSING Jayden Daniels Garrett Nussmeier	Att. 21 2	Comj 15 0	olnt 0 0	Yds 259 0	TD 3 0	Long 42 0	Sack 2 0	S	
RECEIVING Malik Nabers Brian Thomas Mason Taylor Kyren Lacy	No. 6 4 4 1	Yds. 146 66 27 20	TD 1 1 1 0	Long 39 42 9 20					
PUNTING Jay Bramblett	No. 3	Yds. 131	Avg. 43.7	Long 57	120 2	TB 0			
FIELD GOALS Damian Ramos	Att. 3	Made 2	Long 48	I					
KICKOFFS Nathan Dilbert	No. 9	Yard 540	sAvg. 60.0		OB 0				
ALL RETURNS Kaleb Jackson Harold Perkins Jr. Major Burns	Punt No. 0 0 0		Lg. 0 0 0	Kicko No. 1 0 0	Yds. 30 0 0	Lg. 30 0 0	Intere No. 0 1 1	Yds. 0 0 17	
MISSOURI RUSHING Cody Schrader Brady Cook Nathaniel Peat Luther Burden	Att. 13 5 2 1	Gain 114 28 10 0	Lost 0 19 1 0	Net 114 9 9 0	TD 3 0 0 0	Long 52 16 10 0	Avg. 8.8 1.8 4.5 0.0		
PASSING Brady Cook	Att. 47	Com 30	o lnt. 2	Yds. 395	TD 2	Long 42	Sack 2	S	
RECEIVING Luther Burden Mookie Cooper Theo Wease Marquis Johnson Cody Schrader Daniel Blood Tyler Stephens Brett Norfleet	No. 11 7 4 2 2 2 1 1	Yds. 149 80 80 42 11 4 20 9	TD 0 1 0 0 0 0 1	Long 42 23 25 31 6 16 20 9					
PUNTING Luke Bauer	No. 2	Yds. 90	Avg. 45.0	Long 73	120 1	TB 0			
FIELD GOALS Harrison Mevis	Att. 3	Made 1	Long 50	I					
KICKOFFS Harrison Mevis	No. 6	Yds. 387	Avg. 64.5		OB 0				
ALL RETURNS Marquis Johnson	Punt No. 0	s Yds. 0	Lg. 0	Kicko No. 1	offs Yds. 20	Lg. 20	Inter No. 0	Yds. 0	

Defense Holds Late; Football Powers Past No. 21

Missouri, 49-39 LSU quarterback Jayden Daniels fired a 29-yard touchdown pass to wide receiver Malik Nabers with 2:58 remaining in the game to provide the go-ahead score, and safety Major Burns sealed the outcome with a pick-six as No. 23 LSU defeated No. 21 Missouri, 49-39. LSU improved to 4-2 on the season, 3-1 in the SEC, while Missouri dropped to 5-1 overall and 1-1 in league play. The Daniels-to-black method and the season of the VEN and the to crased a 39-35 Missouri lead. The LSU Season, s-i in the SEC, while Missoln dropped to S-i overall and i-i in league pay. The Dames-to-Nabers connection capped a five-play, 75-yard march that erased a 39-35 Missouri lead. The LSU defense followed with two stops of the Mizzou offense, the first on a turnover-on-downs and the second on Burns' interception of quarterback Brady Cook that resulted in a 17-yard touchdown return. LSU, which trailed 22-7 in the second quarter, won its seventh game away from home since 1943 LSU, which trailed 22-7 in the second quarter, won its seventh game away from home since 1943 when trailing by 15+ points. The Tigers improved to 33-3 since 2000 when recording a pick-6 in a game. Daniels brilliantly guided the LSU offense to a total of 533 yards, as he rushed 15 times for 130 yard and a 35-yard touchdown, and he completed 15-of-21 passes for 259 yards and three TDs. Running back Logan Diggs rushed for a career-high 134 yards and one touchdown on 24 carries, averaging 5.6 yards per attempt. Nabers caught six passes for 146 and one TD, and wide receiver Brian Thomas Jr. had four receptions for 66 yards and one score. Burns' late-game interception was the second turnover produced by the LSU defense, as linebacker Harold Perkins Jr.'s second-quarter pick of a Cook pass at the Mizzou 45-yard line led to a three-yard scoring pass from Daniels to tight and Mason Tavlor. end Mason Taylor.

Scoring LSU			1 7	2 10	3 10	4 22	F 49						
Missour	i		15	10	7	7	39						
Mizzou LSU	1Q 1Q	9:50	Wease	18 yd pass	from Cook		00						
LSU Mizzou	1Q 1Q	3:33 1:03			amos kick) sh (Mevis kio	ck)							
Mizzou	2Q	10:47	Norfleet	9 yd pass		(Mevis kick)							
LSU LSU	2Q 2Q	5:43 1:59		48 yd FG 8 yd pass f	rom Daniels	(Ramos kick)							
Mizzou	2Q	0:00	Mevis 5	/levis 50 yd FG									
LSU LSU	3Q 3Q	8:12 6:00		29 yd FG 3 42 yd pas	s from Dan	iels (Ramos kick)							
Mizzou	3Q	2:22	Schrade	er 2 yd rus	h (Mevis kic	k)							
LSU Mizzou	4Q 4Q	7:54 5:40			ı (Nabers pa ı (Mevis kicł	ss from Daniels)							
LSU	4Q 4Q	2:58				els (Ramos kick)							
LSU	4Q	0:34				n (Ramos kick)							
Team St	tats				LSU	MIZZ							
FIRST D					25	23							
Rushir	-				11 10	6 17							
Passin Penalt	-				4	0							
NET YAF		ISHING			274	132							
Rushir	ng Atter	mpts			43	21							
	ge Per				6.4	6.3							
	-	hdowns			2	3							
	Gainec Lost Ri	l Rushing Ishina			290 16	152 20							
NET YAF					259	395							
Comp	letions-	Attempts-	Int		15-23-0	30-47-2							
-	Per Atte				11.3	8.4							
		npletion			17.3	13.2							
	0	hdowns SE YARDS			3 533	2 527							
	offense				66	68							
	Gain Pei				8.1	7.8							
		nber-Lost			2-0	2-0							
		mber-Yaro	ls		11-83	11-63							
	-YARD: /ard Pe				3-131 43.7	2-90 45.0							
-	ards Pe				43.7	45							
Inside	20				2	1							
50+ Y					1	1							
Touch Fair Ca					0	0							
KICKOFF		S			9-540	6-387							
Avg. Y	′ard Pe	r Kickoff			60.0	64.5							
		r Kickoff			39.2	40.8							
Touch					3 92	4 22							
	atch Ya turns: N	iras Iumber-Yo	ds-TD		92	0-0-0							
	Punt Re				0.0	0.0							
Kick Ret	urns: N	lumber-Yo	ls-TD		1-30-0	1-20-0							
-	Per Retu				30.0	20.0							
		umber-Yd: s: Number			2-17-1 0-0-0	0-0-0 0-0-0							
Miscellar			-rus-rD		0-0-0	0-0-0							
Possess					32:20	27:40							
1st Qu	arter				08:45	06:15							
2nd Q					08:54	06:06							
3rd Qu					06:23	08:37							
4th Qu Third Do		nversions			08:18 6-12	06:42 4-11							
		onversion	s		0-0	1-2							
		res-Chanc			3-4	4-4							
Touchdo					2-4	4-4							
Field C		han M I			1-4	0-4							
Sacks B PAT Kicl	-	per-Yds			2-16 5-5	2-4 4-4							
2Pts Cor		ns			5-5 1-1	4-4 1-1							
Field Go					2-3	1-3							
Points of	ff Turno	over			14	0							
Field Go					0-1	2-2							
Points of	rr Turno	over			0	7							

Auburn No. 22 LSU			1 4	8 8	Tiger	ber 14, [.] Stadiu n Roug 321)	ım		
LSU RUSHING Logan Diggs Jayden Daniels John Emery Josh Williams Noah Cain	Att. 18 11 6 2 1	Gain 97 97 42 6 1	Lost 0 4 0 0 0	Net 97 93 42 6 1	TD 1 0 1 1 0	Long 35 26 17 5 1	Avg. 5.4 8.5 7.0 3.0 1.0		
PASSING Jayden Daniels	Att. 27	Comp 20	olnt 1	Yds 325	TD 3	Long 57	Sacks 2	3	
RECEIVING Malik Nabers Kyren Lacy Kaleb Jackson Mason Taylor Aaron Anderson Brian Thomas John Emery Josh Williams	No. 6 4 2 2 2 2 1 1	Yds. 89 111 24 18 14 7 49 13	TD 1 0 0 0 0 0 1	Long 29 57 13 9 9 4 49 13					
PUNTING Jay Bramblett	No. 1	Yds. 44	Avg. 44.0	Long 44	120 0	TB 0			
FIELD GOALS Damian Ramos	Att. 2	Made 2	Long 35						
KICKOFFS Nathan Dilbert	No. 9	Yards 577	64 .1	TB 5	OB 0				
ALL RETURNS Kaleb Jackson	Punt No. 0	s Yds. 0	Lg. 0	Kicko No. 1	ffs Yds. 60	Lg. 60	Intero No. O	Yds. 0	
AUBURN RUSHING Jeremiah Cobb Payton Thorne Brian Battie Robby Ashford Jarquez Hunter TEAM	Att. 10 5 6 5 7 1	Gain 69 29 21 26 16 0	Lost 0 2 1 7 0 12	Net 69 27 20 19 16 -12	TD 0 0 0 1 0	Long 13 16 7 10 6 0	Avg. 6.9 5.4 3.3 3.8 2.3 -12.0		
PASSING Payton Thorne Robby Ashford	Att. 23 4	Comp 12 3	0 0 0	Yds. 102 52	TD 0 1	Long 32 39	Sack 1 1	3	
RECEIVING Brandon Frazier Jay Fair Jarquez Hunter Camden Brown Caleb Burton Malcolm Johnson Rivaldo Fairweather Luke Deal Shane Hooks Nick Mardner	No. 3 3 2 2 1 1 0 0	Yds. 52 36 7 27 11 13 8 0 0 0	TD 1 0 0 0 0 0 0 0 0 0 0	Long 39 32 4 15 7 13 8 0 0 0					
PUNTING Oscar Chapman	No. 6	Yds. 273	Avg. 45.5	Long 58	120 1	TB 1			
FIELD GOALS Alex McPherson	Att. 1	Made 1	Long 38						
KICKOFFS Alex McPherson	No. 4	Yds. 259	-	тв З	OB 0				
ALL RETURNS Brian Battie Jarquez Hunter DJ James	Punt No. 0 0 0	s Yds. 0 0 0	Lg. 0 0 0	Kicko No. 3 1 0	ffs Yds. 73 20 0	Lg. 28 20 0	Interd No. 0 0 1	Yds. 0 3	

Football Earns Complete Win Over Auburn, 48-18 No. 20 LSU seized control from the outset with a 17-point first quarter, and the Tigers posted a decisive 48-18 victory over Auburn in Death Valley. LSU improved to 5-2 on the season, 4-1 in the SEC, while Auburn dropped to 3-3 overall and 0-3 in league play. LSU struck on the opening possession of the game as quarterback Jayden Daniels directed a four-play, 75-yard drive that culminated in a 29-yard TD pass to wide receiver Malik Nabers. Damian Ramos booted a 30-yard field goal, and LSU increased its lead to 17-0 with 2:15 remaining in the opening period on a two-yard scoring rush by running back John Emery Jr. Auburn narrowed the deficit to 20-10 early in the third quarter but Daniels engineered consecutive drives that were capped by a 25-yard TD pass to wide receiver Kyren Lacy and a 13-yard scoring strike to running back Josh Williams, giving LSU a 34-10 advantage. The LSU offense rolled up 963 yards in the contest, marking the first time in program history the Tigers amased 500+ yards in six straight games. LSU also scored 48+ in three straight games for the second time in the SEC era (since 1933). The 2019 Tigers also accomplished the feat in the final three games of the regular season. Daniels completed 20-of-27 passes for 325 yards and three TDs, and he rushed for 93 yards. Lacy Conception of the test of the test of the test of the test in the time time time test of the test of test

Scoring Auburn	5		1 0	2 7	3 3	4 8	F 18
LSU			17	3	14	14	48
LSU LSU AUB LSU AUB LSU LSU AUB LSU LSU	1Q 1Q 2Q 2Q 3Q 3Q 3Q 4Q 4Q 4Q	13:21 6:39 2:15 14:22 10:21 11:35 8:00 3:53 14:56 8:51 2:28	Ramos Emery 2 Hunter 2 Ramos McPher Lacy 25 Williams Frazier 3 Diggs 5	30 yd FG 2 yd rush 35 yd FG son 38 yd yd pass f s 13 yd pas 3 yd pass yd rush (f	(Ramos kick (McPhersor I FG irom Daniek ss from Dar	n kick) s (Ramos kick) niels (Ramos kick) rd (Frazier pass from /	Ashford)
Team St	ats				AUB	LSU	
FIRST DO	OWNS				18	25	
Rushin	ıg				8	12	
Passin	~				7	13	
Penalt NET YAF	-	SHING			3 139	0 238	
	ng Atter				34	39	
	ge Per I				4.1	6.1	
Rushin	ig Touc	hdowns			1	3	
		Rushing			161	243	
	Lost Ru	•			22	5	
NET YAF		Attempts-I	Int		154 15-27-0	325 20-27-1	
	er Atte				5.7	12.0	
	er Com				10.3	16.2	
	~	ndowns			1	3	
		E YARDS			293	563	
	offense Gain Per				61 4.8	66 8.5	
		hber-Lost			1-0	0-0	
Penalti	ies: Nur	nber-Yard	ls		5-42	12-100	
	-YARDS				6-273	1-44	
-	ard Per				45.5	44.0	
Net Ya Inside	ards Per 20	Punt			43.8 1	44 0	
50+ Ya					2	0	
Touch					1	0	
Fair Ca					2	1	
KICKOFF					4-259	9-577	
		· Kickoff · Kickoff			64.8 31	64.1 39.9	
Touch		Nickon			3	5	
Fair Ca	atch Ya	rds			0	0	
		umber-Yo	ls-TD		0-0-0	0-0-0	
	unt Ret				0.0	0.0	
	urns: Ni 'er Retu	umber-Yd rn	S-TD		4-93-0 23.2	1-60-0 60.0	
		mber-Yds	-TD		1-3-0	0-0-0	
Fumble I	Returns	: Number-	-Yds-TD		0-0-0	0-0-0	
Miscellar					0	0	
Possessi		9			25:47	34:13	
1st Qua 2nd Qi					04:49 07:23	10:11 07:37	
3rd Qu					09:21	05:39	
4th Qu	larter				04:14	10:46	
		versions			3-12	6-9	
		onversions			1-2	0-0	
	ie: Scori downs	es-Chance	35		3-3 2-3	6-6 4-6	
Field G					1-3	2-6	
Sacks B		oer-Yds			2-4	2-9	
PAT Kick					1-1	6-6	
2Pts Cor		IS			1-1	0-0	
Field Goa		vor			1-1	2-2	
Points of	i i urric	vei			0	0	

Army No. 19 LSU			6	0 2	Tiger	ber 21, [.] Stadiu n Roug 776)	ım		
LSU RUSHING Trey Holly Noah Cain Logan Diggs John Emery Kaleb Jackson Jayden Daniels Malachi Lane	Att. 6 7 6 2 5 1	Gain 91 41 26 24 14 12 1	Lost 0 1 0 1 0 6 0	Net 91 40 26 23 14 6 1	TD 1 1 0 0 1 0	Long 67 10 6 11 8 10 1	Avg. 15.2 5.7 4.3 3.8 7.0 1.2 1.0		
PASSING Jayden Daniels Garrett Nussmeier	Att. 15 12	Comp 11 7	0 0 0	Yds 279 90	TD 3 1	Long 86 51	Sack 1 0	\$	
RECEIVING Malik Nabers Brian Thomas Kyren Lacy Josh Williams Chris Hilton Aaron Anderson Mason Taylor Logan Diggs Mac Markway	No. 4 3 2 2 2 1 1 0	Yds. 121 122 28 46 19 13 11 9 0	TD 2 2 0 0 0 0 0 0 0 0 0 0 0 0 0 0 0 0 0	Long 51 86 15 38 17 9 11 9 0					
PUNTING Jay Bramblett FIELD GOALS	No. 1 Att.	Yds. 41 Made	Avg. 41.0	Long 41	0	тв 0			
Damian Ramos KICKOFFS	2 No.	2 Varde	35 SAvg.	тв	ОВ				
Nathan Dilbert	11	705	64.1	8	1				
ALL RETURNS Andre Sam Zy Alexander	Punt No. 0 0	s Yds. 0 0	Lg. 0 0	Kicko No. 0 0	offs Yds. 0 0	Lg. 0 0	Intero No. 2 1	Yds. 60 28	Lg. 33 28
ARMY RUSHING Kanye Udoh Larry Robinson Miles Stewart Tyrell Robinson Dewayne Coleman Hayden Reed Tobi Olawole Jakobi Buchanan Champ Harris	Att. 21 2 4 7 2 1 1 1 4	Gain 111 17 14 11 7 3 2 2 2 2	Lost 3 0 4 0 0 0 0 11	Net 108 17 14 7 3 2 2 -9	TD 0 0 0 0 0 0 0 0 0	Long 18 9 7 5 5 3 2 2 2 1	Avg. 5.1 8.5 3.5 1.0 1.0 3.0 2.0 2.0 -2.2		
PASSING Champ Harris Larry Robinson	Att. 9 6	Comp 4 2	2 1	Yds. 22 20	TD 0 0	Long 9 13	Sack 1 0	3	
RECEIVING Casey Reynolds Ay'Jaun Marshall Liam Fortner Noah Short Veshe Daniyan David Crossan Tobi Olawole	No. 4 1 1 0 0 0 0	Yds. 26 9 7 0 0 0 0	TD 0 0 0 0 0 0 0	Long 13 9 7 0 0 0 0					
PUNTING Cooper Allan	No. 4	Yds. 188	Avg. 47.0	Long 58	120 2	TB 0			
FIELD GOALS	Att.	Made	Long						
KICKOFFS Cole Talley	No. 1	Yds. 65	Avg. 65.0		OB 0				
ALL RETURNS Totals	Punt No. 0	s Yds. 0	Lg. 0	Kicko No. O	Yds. 0	Lg. 0	Interd No. O	Yds. 0	ns Lg. 0

Football Dominates Army, 62-0 LSU extended its winning streak to three games as the 19th-ranked Tigers posted a dominating 62-0 win over Army in Tiger Stadium. LSU improved to 6-2 on the season, while Army dropped to 2-5. The game marked just the second meeting between LSU and Army, and the first since 1931 – a 20-0 Army victory at West Point, N.Y. The LSU offense featured another superb outing, compiling 570 total yards – 369 yards passing and 201 yards rushing. The Tigers exceeded 500 yards in total offense for the seventh straight game, a first in program history. Quarterback Jayden Daniels played in just the first half and directed LSU to a 38-0 halftime lead. He completed 11 of 15 passes for 279 yards and three touchdowns, including an 86-yard connection with wide receiver Brian Thomas Jr. that gave the Tigers a 14-0 lead at the 5:26 mark of the first quarter. Daniels also scored on a one-yard rush in the second period, marking the sixth time this season he has accounted for 4+ touchdowns. Thomas Jr. finished with three receptions for 122 yards and two touchdowns, while one-yard rush in the second period, marking the sixth time this season he has accounted for 4+ touchdowns. Thomas Jr. finished with three receptions for 122 yards and two touchdowns, while fellow wide receiver Malik Nabers caught four passes for 121 yards and two scores. True freshman running back Trey Holly made his collegiate debut and rushed for a team-high 91 yards on six carries, highlighted a 67-yard fourth-quarter TD sprint. The LSU defense limited Army to 193 total yards and created four turnovers, including two interceptions by safety Andre' Sam, an interception by cornerback Zy Alexander, and a forced fumble and recovery by defensive end Ovie Oghoufo. The shutout was the Tigers' first since a 38-0 win over New Mexico on September 24, 2022, in Tiger Stardium Stadium.

Scoring Army LSU			1 0 14	2 0 24	3 0 10	4 O 14	F 0 62
LSU LSU LSU LSU LSU LSU LSU	1Q 1Q 2Q 2Q 2Q 3Q 3Q	12:05 5:26 14:22 9:08 2:19 0:57 9:07 1:48	Thomas Thomas Daniels Ramos Nabers Nabers	8 86 yd pa 8 8 yd pas 1 yd rush 35 yd FG 26 yd pas	s from Daniel (Ramos kick) s from Daniel	els (Ramos kick) s (Ramos kick) s (Ramos kick) neier (Ramos kick)	
LSU LSU	4Q 4Q	4:40 0:40	Cain 2 y	/d rush (Ra	amos kick) Ramos kick)		
Team S f					AWP 12	LSU 23	
Rushir					10	10	
Passir	~				2	13	
Penalt	ÿ				0	0	
NET YAI	RDS RU	ISHING			151	201	
	ng Attei				43	33	
	ge Per				3.5	6.1	
	~	hdowns			0	4	
		Rushing			169 18	209 8	
NET YA	Lost Ri	-			42	o 369	
		Attempts-	Int		6-15-3	18-27-0	
	Per Atte				2.8	13.7	
-		npletion			7.0	20.5	
		hdowns			0	4	
TOTAL (OFFENS	SE YARDS			193	570	
	offense				58	60	
	Gain Pei				3.3	9.5	
		nber-Lost	1.		1-1	0-0	
	:ies: inui S-YARD:	mber-Yaro	ls		0-0 4-188	3-10 1-41	
	ard Pe				4-100	41.0	
•	ards Pe				47	41	
Inside					2	0	
50+ Y	ards				1	0	
Touch	backs				0	0	
Fair C					1	0	
KICKOFI					1-65	11-705	
9		r Kickoff			65.0	64.1	
	ards Pe Ibacks	r Kickoff			40	39.1 8	
	atch Ya	rde			1 0	o 44	
		lumber-Yo	ds-TD		0-0-0	0-0-0	
	Punt Re				0.0	0.0	
•		lumber-Yo	ls-TD		0-0-0	0-0-0	
Avg. F	Per Retu	urn			0.0	0.0	
		umber-Yds			0-0-0	3-88-0	
		s: Number	-Yds-TD		0-0-0	0-0-0	
Miscella					0 31:49	0	
Possess		ie				28:11	
1st Qu 2nd Q					09:56 08:53	05:04 06:07	
3rd Q					08:13	06:47	
4th Qu					04:47	10:13	
		nversions			4-11	6-10	
Fourth D	Down C	onversion	S		0-3	1-1	
		res-Chanc	es		0-0	6-6	
Touchdo					0-0	4-6	
Field C					0-0	2-6	
Sacks B	·	ber-Yds			1-6	1-7	
PAT Kic 2Pts Co		00			0-0 0-0	8-8 0-0	
Field Go		13			0-0	2-2	
Points o		over			0	17	

No. 13 LSU No. 8 Alabama			8 2	Brya Tusc	November 4, 2023 Bryant-Denny Stadium Tuscaloosa, Ala. (100,077)			
LSU RUSHING Jayden Daniels Logan Diggs Josh Williams John Emery	Att. 11 8 4 1	Gain 167 24 19 0	Lost 4 0 0	Net 163 24 19 0	TD 1 0 1 0	Long 40 5 7 0	Avg. 14.8 3.0 4.8 0.0	
PASSING Jayden Daniels Garrett Nussmeier	Att. 24 10	Com 15 5	p int 1 0	Yds 219 53	TD 2 0	Long 46 27	Sacks 1 0	
RECEIVING Malik Nabers Brian Thomas Mason Taylor Kyren Lacy Josh Williams Kaleb Jackson John Emery Logan Diggs	No. 10 3 2 1 1 0 0	Yds. 171 36 19 39 6 1 0 0	TD 1 0 1 0 0 0 0	Long 46 23 11 26 6 1 0 0				
PUNTING Jay Bramblett	No. 2	Yds. 73	Avg. 36.5	Long 40	120 0	TB 0		
FIELD GOALS Damian Ramos	Att. 1	Made 0	e Long O	I				
KICKOFFS Nathan Dilbert	No. 5	Yard 292	sAvg. 58.4	TB 1	OB 0			
ALL RETURNS Kaleb Jackson	Punt No. 0	rs Yds. 0	Lg. 0	Kicko No. 1	offs Yds. 13	Lg. 13	Interceptic No. Yds 0 0	ons . Lg. 0
ALABAMA RUSHING Jalen Milroe Jase McClellan Roydell Williams Jamarion Miller TEAM	Att. 20 14 6 4 2	Gain 167 63 56 17 0	Lost 12 0 0 0 3	Net 155 63 56 17 -3	TD 4 1 0 0	Long 23 10 16 10 0	Avg. 7.8 4.5 9.3 4.2 -1.5	
PASSING Jalen Milroe	Att. 23	Com 15	olnt. O	Yds. 219	TD 0	Long 42	Sacks 2	
RECEIVING Isaiah Bond Jermaine Burton Kendrick Law Jase McClellan Jamarion Miller Kobe Prentice CJ Dippre Roydell Williams Amari Niblack	No. 5 2 1 1 1 1 1 0	Yds. 60 29 25 42 35 22 11 -5 0	TD 0 0 0 0 0 0 0 0 0 0 0 0 0 0 0 0 0 0 0	Long 21 12 16 42 35 22 11 0 0				
PUNTING James Burnip	No. 1	Yds. 50	Avg. 50.0	Long 50	120 1	TB 0		
FIELD GOALS Will Reichard	Att. 2	Made 0	e Long O	l				
KICKOFFS Will Reichard	No. 7	Yds. 449	Avg. 64.1	TB 2	OB 0			
ALL RETURNS Kendrick Law Robbie Ouzts Terrion Arnold Totals	Punt No. 0 0 0		Lg. 0 0 0	Kicko No. 3 1 0 4	Yds. 77 11 0 88	Lg. 30 11 0 30	Interceptic No. Yds. 0 0 0 0 1 10 1 10	ons Lg. 0 10 10

Football Falls to No. 8 Alabama, 42–28 No. 14 LSU held a 28-21 lead at the 11:14 mark of the third quarter before eighth-ranked Alabama scored 21 unanswered points as the Crimson Tide posted a 42-28 win. Alabama improved to 8-1 on the season, 6-0 in the SEC, while LSU dropped to 6-3 overall and 4-2 in conference play. The first half ended in a 21-21 tie and featured offensive fireworks created by LSU quarterback Jayden Daniels and Alabama quarterback Jalen Milroe. Daniels in the first half rushed for 137 yards and a TD, and he threw for 164 yards and two touchdowns, while Milroe rushed for 102 yards and three scores, and he added 155 yards thereing the air. Daniels fired a 26-yard touchdown pass to wide receiver (verp Lacv. with for 164 yards and two touchdowns, while Milroe rushed for 102 yards and three scores, and he added 165 yards through the air. Daniels fired a 26-yard touchdown pass to wide receiver Kyren Lacy with five seconds remaining in the second period to tie the contest at 21-21, and he engineered a nine-play, 75-yard TD drive to start the third quarter. The march ended with a two-yard scoring burst by running back Josh Williams, giving the Tigers a 28-21 advantage. Alabama responded with a nine-play, 70-yard drive culminated by Roydell Williams' 16-yard TD run, and the Crimson Tide secured with win with two more scoring marches. Daniels, who was forced to leave the game with a concussion early in the fourth quarter, finished with 163 rushing yards and 219 passing yards. LSU wide receiver Malik Nabers caught 10 passes for 171 yards and one touchdown, and he became just the second player in school history the record the receiving seapene. history to record two 1,000-yard receiving seasons.

> E . 28 42

Scoring _SU Alabam			1 7 14	2 14 7	3 7 14	4 0 7
_SU ALA	1Q 1Q	9:46 7:14			s from Daniels (Reichard kicl	s (Ramos kick)
ALA ALA	1Q	0:25			Reichard kick	
SU	2Q	3:09			(Ramos kick)	
ALA 🛛	2Q	1:01			Reichard kick	
SU	2Q	0:05			rom Daniels (F	
LSU ALA	3Q 3Q	11:14 7:30			ı (Ramos kick h (Reichard ki	
ALA	3Q	1:01			Reichard kick	
ALA	4Q	13:01	McClellar	n 10 yd ru	sh (Reichard	kick)
Team S					LSU	ALA
IRST D					21	28
Rushir	5				8	17
Passir	~				11	10
Penalt	-				2	1
	RDS RU				206	288
	ng Attei				24 8.6	46
	ige Per				8.6 2	6.3 6
		hdowns			210	303
	Lost R	l Rushing Ishina			4	15
	RDS PA	-			272	219
		Attempts	-Int		20-34-1	15-23-0
	Per Atte				8.0	9.5
-		npletion			13.6	14.6
		hdowns			2	0
	~	E YARDS	5		478	507
	offense				58	69
	Gain Pei				8.2	7.3
9		nber-Lost	t		0-0	0-0
		mber-Yar			8-60	6-50
	-YARD				2-73	1-50
	Yard Pe				36.5	50.0
Net Ya	ards Pe	r Punt			36.5	50
Inside	20				0	1
50+ Y	ards				0	1
Touch	backs				0	0
Fair C					2	1
	F-YARD				5-292	7-449
9		r Kickoff			58.4	64.1
		r Kickoff			35.8	41.1
	backs				1	2
	atch Ya				0	98
		lumber-Y	ds-TD		0-0-0	0-0-0
	Punt Re				0.0	0.0
		lumber-Y	ds-TD		1-13-0	4-88-0
9	Per Retu				13.0	22.0
		Imber-Yd			0-0-0	1-10-0
	Returns	s: Numbei (ards	r-rus-ID		0-0-0 0	0-0-0 0
	neous 1 sion Tim				26;27	33:33
		le				
1st Qu 2nd Q	larter luarter				05:38 08:40	09:22 06:20
3rd Q					08:23	06:20
4th Q					03:46	11:14
		nversions			03:46 4-9	11:14 11-14
		onversions			4-9 0-2	0-0
		es-Chanc			2-2	4-4
rouchd					2-2	4-4
Field (0-2	0-4
		ber-Yds			2-12	1-4
Sacks B					4-4	6-6
Sacks B PAT Kic	ks					
PAT Kic	ks nversio	ns				
PAT Kic	nversio	ns			0-0 0-1	0-0 0-2

Florida No. 18 LSU			-	5 2	Tige	ember 1 r Stadiu n Roug 321)	ım	3	
LSU RUSHING Jayden Daniels Josh Williams Noah Cain John Emery Kaleb Jackson TEAM	Att. 12 11 5 2 4 1	Gain 241 30 25 22 19 0	Lost 7 0 0 0 0 1	Net 234 30 25 22 19 -1	TD 2 1 0 1 0	Long 85 11 8 14 8 0	Avg. 19.5 2.7 5.0 11.0 4.8 -1.0		
PASSING Jayden Daniels	Att. 26	Com 17	pInt O	Yds 372	TD 3	Long 52	Sack 2	S	
RECEIVING Brian Thomas Malik Nabers Chris Hilton Josh Williams Mason Taylor Noah Cain Kyren Lacy	No. 6 2 1 1 1 0	Yds. 150 132 21 45 18 6 0	TD 2 0 0 0 0 1 0	Long 52 44 12 45 18 6 0					
PUNTING Jay Bramblett	No. 1	Yds. 37	Avg. 37.0	Long 37	120 1	TB 0			
FIELD GOALS Damian Ramos	Att. 1	Made 1	Long 28						
KICKOFFS Nathan Dilbert	No. 9	Yard 586	sAvg. 65.1	TB 7	OB 1				
ALL RETURNS Kaleb Jackson	Punt No. 0	s Yds. 0	Lg. 0	Kicko No. 1	offs Yds. 13	Lg. 13	Inter No. 0	Yds. 0	
FLORIDA RUSHING Trevor Etienne Montrell Johnson Graham Mertz Eugene Wilson Austin Barber Arlis Boardingham	Att. 18 16 7 1 0 0	Gain 99 70 18 6 0	Lost 0 0 12 0 2 2	Net 99 70 6 6 -2 -2	TD 3 0 1 0 0 0	Long 21 9 11 6 0	Avg. 5.5 4.4 0.9 6.0 0.0 0.0		
PASSING Graham Mertz	Att. 38	Com 26	p int. O	Yds. 311	TD 1	Long 33	Sack 4	S	
RECEIVING Ricky Pearsall Montrell Johnson Eugene Wilson Arlis Boardingham Hayden Hansen Marcus Burke Trevor Etienne Kahleil Jackson	No. 7 6 3 2 1 1 0	Yds. 103 65 63 21 34 20 5 0		Long 33 18 24 10 24 20 5 0					
PUNTING Jeremy Crawshaw	No. 4	Yds. 182	Avg. 45.5	Long 53	120 3	TB 0			
FIELD GOALS	Att.	Made	e Long						
KICKOFFS Trey Smack	No. 6	Yds. 380	Avg. 63.3		OB 0				
ALL RETURNS Trevor Etienne	Punt No. 0		Lg. 0	Kicko No. 1	offs Yds. 20	Lg. 20	Inter No. O	Yds. 0	

Daniels Adds to Heisman Campaign; Football Beats Florida, 52-35

LSU quarterback Jayden Daniels delivered a historic performance in directing the 19th-ranked Tigers to a 52-35 win over Florida. LSU improved to 7-3 on the season, 5-2 in the SEC, while Florida dropped to a 52-35 Win over Florida. LSD improved to 7-3 on the season, 5-2 in the SEC, while Florida dropped to 5-5 overall and 3-4 in conference play. Daniels, who accounted for 606 yards in total offense, became the first player in FBS history to throw for 350 yards and rush for 200 yards in a single game. He completed 17-of-26 passes for 372 yards and three touchdowns, and he rushed 12 times for 234 yards and two scores. LSU finished the contest with 701 yards in total offense, the third-highest output in school history. Daniels' incredible outing was highlighted by an 85-yard touchdown dash in the second quarter, marking the longest touchdown run by a quarterback in LSU annals. He also scored on a 51-yard TD run with 6:09 remaining in the third quarter that erased a 28-24 deficit and gave the Tigers a lead they would not relinquish. Wide receiver Brian Thomas Jr. caught six of Daniels' gave the rigers a lead they would not reiniquist, while receiver brian mores just caught six of Daniels passes for 150 yards and two touchdowns, and wide receiver Malik Nabers had six receptions for 132 yards. With the Tigers holding a 45-35 lead with 10:27 left in the game, the LSU defense posted a crucial fourth-down stop at the Florida 49-yard line. Daniels engineered a seven-play drive capped by a seven-yard TD pass to Thomas Jr., sealing the victory for the Tigers. LSU linebacker Omar Speights recorded a team-high 12 tackles, and freshman cornerback Javien Toviano contributed 10 tackles and a fumble recovery.

Scoring Florida LSU	1 7 7	2 7 10	3 14 21	4 7 14	F 35 52
LSU 1Q 11:59 FLA 1Q 8:58 LSU 2Q 11:52 LSU 2Q 8:21 FLA 2Q 4:30 LSU 3Q 11:05 FLA 3Q 9:37 FLA 3Q 7:16 LSU 3Q 6:09 LSU 3Q 2:18 FLA 4Q 10:27 LSU 4Q 9:14 LSU Q 2:25	Wilson 9 Ramos 2 Daniels 8 Etienne 9 Jackson Etienne 9 Daniels 9 Cain 6 y Etienne 9 Thomas	9 yd pass f 28 yd FG 35 yd rush 7 yd rush (5 yd rush 21 yd rush 7 yd rush 61 yd rush 6 pass fro 5 yd rush 37 yd pas	(Ramos ki Smack kic (Ramos ki (Smack kick) (Ramos kic m Daniels ((Smack kic s from Dar	(Smack kick) ck) ck) ck) sk) Ramos kick)	
Team Stats			FLA	LSU	
FIRST DOWNS			27	25	
Rushing			9	11	
Passing			16	14	
Penalty			2	0	
NET YARDS RUSHING			177	329	
Rushing Attempts			42 4.2	35 9.4	
Average Per Rush Rushing Touchdowns			4.2	9.4 4	
Yards Gained Rushing			193	337	
Yards Lost Rushing			16	8	
NET YARDS PASSING			311	372	
Completions-Attempts-Ir	nt		26-38-0	17-26-0	
Avg. Per Attempt			8.2	14.3	
Avg. Per Completion			12.0	21.9	
Passing Touchdowns			1	3	
TOTAL OFFENSE YARDS			488	701	
Total offense plays			80	61	
Avg. Gain Per Play Fumbles: Number-Lost			6.1 2-1	11.5 1-1	
Penalties: Number-Yards	-		6-50	8-63	
PUNTS-YARDS	5		4-182	1-37	
Avg. Yard Per Punt			45.5	37.0	
Net Yards Per Punt			45.5	37	
Inside 20			3	1	
50+ Yards			1	0	
Touchbacks			0	0	
Fair Catch			3	1	
KICKOFF-YARDS Avg. Yard Per Kickoff			6-380 63.3	9-586 65.1	
Net Yards Per Kickoff			40.3	39.7	
Touchbacks			5	7	
Fair Catch Yards			0	0	
Punt Returns: Number-Yds	s-TD		0-0-0	0-0-0	
Avg. Punt Return			0.0	0.0	
Kick Returns: Number-Yds	s-TD		1-20-0	1-13-0	
Avg. Per Return	TD		20.0	13.0	
Interception: Number-Yds- Fumble Returns: Number-'			0-0-0 0-0-0	0-0-0 0-0-0	
Miscellaneous Yards	Tus TD		000	0	
Possession Time			34:24	25:36	
1st Quarter			06:17	08:43	
2nd Quarter			09:42	05:18	
3rd Quarter			09:15	05:45	
4th Quarter			09:10	05:50	
Third Down Conversions			4-13	2-6	
Fourth Down Conversions	-		1-3	0-2	
Red-Zone: Scores-Chance Touchdowns	s		4-5 4-5	5-6 4-6	
Field Goals			4-5 0-5	4-6 1-6	
Sacks By: Number-Yds			2-4	4-12	
PAT Kicks			5-5	7-7	
2Pts Conversions			0-0	0-0	
Field Goals			0-0	1-1	
Points off Turnover			7	0	



2023 LSU Fighting Tigers

Numerical Roster

	imerical Roste					
	NAME	POS.		WT.		
0 1	Maason Smith Aaron Anderson	DT	6-6 5-8	315 190	SO-1L FR-TR	Houma, La. (Terrebonne HS) New Orleans, La. (Edna Karr HS/Alabama)
1	Omar Speights	LB	6-1	235	SR-TR	Philadelphia, Pa. (Crescent Valley HS/Oregon State)
2	Kyren Lacy	WR	6-2	215	SR-1L	Thibodaux, La. (Thibodaux HS/UL-Lafayette)
2	Ovie Oghoufo	JACk		250	SR-TR	Lathrup Village, Mich. (Harrison HS/Texas)
3	Greg Brooks Jr.	S	5-10	187	GR-1L	Harvey, La. (West Jefferson HS/Arkansas)
3	Logan Diggs	RB	6-1	215	JR-TR	Boutte, La. (Archbishop Rummel HS/Notre Dame)
4	John Emery Jr.	RB	6-0	224	SR-3L	St. Rose, La. (Destrehan HS)
4	Harold Perkins Jr.	LB	6-1	220	SO-1L	New Orleans, La. (Cy Park HS)
5	Jayden Daniels	QB	6-4	210	SR-1L	San Bernardino, Calif. (Cajon HS/Arizona St.)
5	Laterrance Welch	CB	6-1	193	SO-1L	Lafayette, La. (Acadiana HS)
6	Jordan Allen	S	5-11	196	FR-RS	Lafayette, La. (Lafayette Christian Academy)
6 8	Shelton Sampson Jr.	WR S	6-4 6-2	190 193	FR-HS JR-2L	Baton Rouge, La. (Catholic HS) Baton Rouge, La. (Madison Prep Academy/Georgia)
8	Major Burns Malik Nabers	WR	6-0	200	JR-2L JR-2L	Lafayette, La. (Southside HS)
10	Rickie Collins	QB	6-2	200	FR-HS	Baton Rouge, La. (Woodlawn HS)
10	Denver Harris	CB	6-0	190	SO-TR	Houston, Texas (North Shore HS/Texas A&M)
11	Jaxon Howard	JACK		240	FR-HS	Crystal, Minn. (Robbinsdale Cooper HS)
11	Brian Thomas Jr.	WR	6-4	205	JR-2L	Walker, La. (Walker HS)
12	JK Johnson	CB	6-0	185	SO-TR	St. Louis, Mo. (De Smet Jesuit HS/Ohio State)
12	Kyle Parker	WR	5-11	194	FR-HS	Allen, Texas (Lovejoy HS)
13	Garrett Nussmeier	QB	6-2	205	SO-2L	Lake Charles, La. (Marcus HS)
13	Bradyn Swinson	JACK		252	JR-TR	Douglasville, Ga. (Chapel Hill HS/Oregon)
14	Jalen Brown	WR	6-1	178	FR-HS	Miami, Fla. (Gulliver Prep School)
14	Andre' Sam	S	6-0	190	SR-TR	lowa, La. (Iowa HS/Marshall)
15 15	Matt O'Dowd	QB S	6-1 5-11	206 202	SO-SQ SO-2L	Plantation, Fla. (Marjory Stoneman Douglas HS) Lafayette, La. (Lafayette Christian Academy)
16	Sage Ryan George Hamsley	QB	6-5	202	FR-RS	Memphis, Tenn. (Memphis University School)
16	Da'Shawn Womack	DE	6-5	260	FR-HS	Baltimore, Md. (St. Frances Academy)
17	Chris Hilton Jr.	WR	6-0	190	SO-1L	Zachary, La. (Zachary HS)
17	Quad Wilson	S	5-9	160	JR-SQ	New Orleans, La. (Brandeis HS/McNeese)
18	Mekhi Wingo	DT	6-1	295	JR-1L	St. Louis, Mo. (De Smet HS/Missouri)
19	Jay Bramblett	Р	6-2	205	SR-1L	Tuscaloosa, Ala. (Hillcrest HS/Notre Dame)
19	Matthew Langlois	S	6-0	200	SO-1L	New Roads, La. (Catholic HS of Pointe Coupee)
21	Noah Cain	RB	5-11	220	SR-1L	Baton Rouge, La. (IMG Academy/Penn State)
21	Ryan Yaites	S	6-1	203	FR-HS	Denton, Texas (John H. Guyer HS)
22	Duce Chestnut	CB	5-11	205	JR-TR	Camden, N.J. (Camden HS/Syracuse)
22	Armoni Goodwin	RB S	5-8	200	JR-2L	Birmingham, Ala. (Hewitt-Trussville HS)
23 24	Kylin Jackson Zy Alexander	CB	6-3 6-2	196 188	FR-HS JR-TR	Clinton, La. (Zachary HS) Loreauville, La. (Loreauville HS/Southeastern Louisiana)
24	Landon Ibieta	WR	5-11	195	FR-RS	Mandeville, La. (Mandeville HS)
25	Trey Holly	RB	5-7	192	FR-HS	Farmerville, La. (Union Parish HS)
25	Javien Toviano	S	6-1	201	FR-HS	Arlington, Texas (Martin HS)
26	Cowinn Helaire	WR	5-9	156	FR-RS	Lafayette, La. (Lafayette Christian Academy)
26	Ashton Stamps	CB	6-0	188	FR-HS	Harvey, La. (Archbishop Rummel HS)
27	Josh Williams	RB	5-9	203	SR-3L	Houston, Texas (The Kinkaid School)
28	Kaleb Jackson	RB	6-0	225	FR-HS	Baton Rouge, La. (Liberty Magnet HS)
29	Jeremiah Hughes	CB	6-0	187	FR-HS	North Las Vegas, Nev. (Bishop Gorman HS)
30	Malachi Lane	RB	6-0	221	SO-SQ	Spring Branch, Texas (Smithson Valley HS)
30	Greg Penn III	LB	6-2	235	JR-2L	Baltimore, Md. (DeMatha Catholic HS)
31	Nathan Dibert	PK	5-11	216	SO-1L	Hartland, Mich. (Hartland HS)
31	Everett Garard	CB	5-10	184	SO-SQ	Atlanta, Ga. (North Gwinnett HS)
32 33	Tre Bradford Javen Nicholas	RB WR	6-0 5-9	208 182	SO-1L FR-RS	Dallas, Texas (Lancaster HS) New Orleans, La. (St. Augustine HS)
33	West Weeks	LB	6-2	235	JR-1L	Watkinsville, Ga. (Oconee County HS/Virginia)
		PK	6-2	186	SO-1L	Baltimore, Md. (St. Paul's HS)
34	Damian Kamos		· -			
34 34	Damian Ramos Ryan Robinson Jr.	CB	5-11	180	FR-HS	New Orleans, La. (Edna Karr HS)
			5-11 6-6	180 280	FR-HS JR-2L	New Orleans, La. (Edna Karr HS) Vacherie, La. (St. James HS)
34	Ryan Robinson Jr.	CB			FR-HS JR-2L FR-HS	
34 35	Ryan Robinson Jr. Sai'vion Jones	CB DE	6-6	280	JR-2L FR-HS FR-HS	Vacherie, La. (St. James HS)
34 35 36 38 38	Ryan Robinson Jr. Sai'vion Jones Aidan Corbello Darian Blount Peyton Todd	CB DE PK CB P	6-6 5-8 6-3 6-5	280 176 170 240	JR-2L FR-HS FR-HS SO-SQ	Vacherie, La. (St. James HS) New Orleans, La. (Jesuit HS) New Orleans, La. (Holy Cross HS) West Monroe, La. (West Monroe HS)
34 35 36 38 38 39	Ryan Robinson Jr. Sai'vion Jones Aidan Corbello Darian Blount Peyton Todd Tyson Short	CB DE PK CB P S	6-6 5-8 6-3 6-5 6-2	280 176 170 240 208	JR-2L FR-HS FR-HS SO-SQ FR-HS	Vacherie, La. (St. James HS) New Orleans, La. (Jesuit HS) New Orleans, La. (Holy Cross HS) West Monroe, La. (West Monroe HS) San Antonio, Texas (Brandeis HS)
34 35 36 38 38 39 40	Ryan Robinson Jr. Sai'vion Jones Aidan Corbello Darian Blount Peyton Todd Tyson Short Whit Weeks	CB DE PK CB P S LB	6-6 5-8 6-3 6-5 6-2 6-3	280 176 170 240 208 222	JR-2L FR-HS FR-HS SO-SQ FR-HS FR-HS	Vacherie, La. (St. James HS) New Orleans, La. (Jesuit HS) New Orleans, La. (Holy Cross HS) West Monroe, La. (West Monroe HS) San Antonio, Texas (Brandeis HS) Watkinsville, Ga. (Oconee County HS)
34 35 36 38 38 39 40 41	Ryan Robinson Jr. Saïvion Jones Aidan Corbello Darian Blount Peyton Todd Tyson Short Whit Weeks Welton Spottsville	CB DE PK CB P S LB S	6-6 5-8 6-3 6-5 6-2 6-3 6-0	280 176 170 240 208 222 222	JR-2L FR-HS FR-HS SO-SQ FR-HS FR-HS JR-TR	Vacherie, La. (St. James HS) New Orleans, La. (Jesuit HS) New Orleans, La. (Holy Cross HS) West Monroe, La. (West Monroe HS) San Antonio, Texas (Brandeis HS) Watkinsville, Ga. (Oconee County HS) Havelock, N.C. (Havelock HS/Kennesaw St.)
34 35 36 38 38 39 40 41 42	Ryan Robinson Jr. Saïvion Jones Aidan Corbello Darian Blount Peyton Todd Tyson Short Whit Weeks Welton Spottsville Lane Blue	CB DE PK CB S LB S DE	6-6 5-8 6-3 6-5 6-2 6-3 6-0 6-0	280 176 170 240 208 222 222 222 260	JR-2L FR-HS FR-HS SO-SQ FR-HS FR-HS JR-TR SO-1L	Vacherie, La. (St. James HS) New Orleans, La. (Jesuit HS) New Orleans, La. (Holy Cross HS) West Monroe, La. (West Monroe HS) San Antonio, Texas (Brandeis HS) Watkinsville, Ga. (Oconee County HS) Havelock, N.C. (Havelock HS/Kennesaw St.) Chatham, La. (Neville HS)
34 35 36 38 38 39 40 41 42 43	Ryan Robinson Jr. Sai'vion Jones Aidan Corbello Darian Blount Peyton Todd Tyson Short Whit Weeks Welton Spottsville Lane Blue Matt Jayne	CB DE PK CB P S LB S LB S DE LB	6-6 5-8 6-3 6-5 6-2 6-3 6-0 6-0 5-8	280 176 170 240 208 222 222 260 200	JR-2L FR-HS SO-SQ FR-HS FR-HS JR-TR SO-1L JR-SQ	Vacherie, La. (St. James HS) New Orleans, La. (Jesuit HS) New Orleans, La. (Holy Cross HS) West Monroe, La. (West Monroe HS) San Antonio, Texas (Brandeis HS) Watkinsville, Ga. (Oconee County HS) Havelock, N.C. (Havelock HS/Kennesaw St.) Chatham, La. (Neville HS) Kenner, La. (John Curtis HS/McNeese)
34 35 36 38 39 40 41 42 43 44	Ryan Robinson Jr. Sai'vion Jones Aidan Corbello Darian Blount Peyton Todd Tyson Short Whit Weeks Welton Spottsville Lane Blue Matt Jayne Christian Brathwaite	CB DE PK CB P S LB S DE LB LB LB	6-6 5-8 6-3 6-5 6-2 6-3 6-0 6-0 5-8 6-1	280 176 240 208 222 222 260 200 217	JR-2L FR-HS SO-SQ FR-HS FR-HS JR-TR SO-1L JR-SQ FR-HS	Vacherie, La. (St. James HS) New Orleans, La. (Jesuit HS) New Orleans, La. (Holy Cross HS) West Monroe, La. (West Monroe HS) San Antonio, Texas (Brandeis HS) Watkinsville, Ga. (Oconee County HS) Havelock, N.C. (Havelock HS/Kennesaw St.) Chatham, La. (Neville HS) Kenner, La. (John Curtis HS/McNeese) Cypress, Texas (Cypress Ranch HS)
34 35 36 38 39 40 41 42 43 44 44	Ryan Robinson Jr. Sai'vion Jones Aidan Corbello Darian Blount Peyton Todd Tyson Short Whit Weeks Welton Spottsville Lane Blue Matt Jayne Christian Brathwaite Slade Roy	CB DE PK CB S LB S DE LB LB LB SNP	6-6 5-8 6-3 6-2 6-3 6-0 6-0 5-8 6-1 6-3	280 176 170 240 208 222 222 260 200 217 225	JR-2L FR-HS FR-HS SO-SQ FR-HS JR-TR SO-1L JR-SQ FR-HS JR-1L	Vacherie, La. (St. James HS) New Orleans, La. (Jesuit HS) New Orleans, La. (Holy Cross HS) West Monroe, La. (West Monroe HS) San Antonio, Texas (Brandeis HS) Watkinsville, Ga. (Oconee County HS) Havelock, N.C. (Havelock HS/Kennesaw St.) Chatham, La. (Neville HS) Kenner, La. (John Curtis HS/McNeese) Cypress, Texas (Cypress Ranch HS) Charlotte, N.C. (South Mecklenburg HS/East Carolina)
34 35 36 38 39 40 41 42 43 44	Ryan Robinson Jr. Sai'vion Jones Aidan Corbello Darian Blount Peyton Todd Tyson Short Whit Weeks Welton Spottsville Lane Blue Matt Jayne Christian Brathwaite	CB DE PK CB P S LB S DE LB LB LB	6-6 5-8 6-3 6-2 6-3 6-0 6-0 5-8 6-1 6-3	280 176 240 208 222 222 260 200 217	JR-2L FR-HS SO-SQ FR-HS FR-HS JR-TR SO-1L JR-SQ FR-HS	Vacherie, La. (St. James HS) New Orleans, La. (Jesuit HS) New Orleans, La. (Holy Cross HS) West Monroe, La. (West Monroe HS) San Antonio, Texas (Brandeis HS) Watkinsville, Ga. (Oconee County HS) Havelock, N.C. (Havelock HS/Kennesaw St.) Chatham, La. (Neville HS) Kenner, La. (John Curtis HS/McNeese) Cypress, Texas (Cypress Ranch HS)

Alphabetical Roster

		3101
NO. 47	NAME Aristotle Abraham II	POS. S
71	Tyree Adams	OL
24	Zy Alexander	CB
6	Jordan Allen	S
1	Aaron Anderson	WR
75	Braden Augustus	OL
38	Darian Blount	CB
42	Lane Blue	DE
67	Bo Bordelon	OT
32	Tre Bradford	RB
19	Jay Bramblett	Р
44	Christian Brathwaite	LB
3	Greg Brooks Jr.	S
14	Jalen Brown	WR
8	Major Burns	S
21	Noah Cain	RB
66 97	Will Campbell Dylan Carpenter	OT JACK
97 79	Dylan Carpenter	C
22	Duce Chestnut	CB
22 80	Gregory Clayton Jr.	WR
10	Rickie Collins	QB
36	Aidan Corbello	PK
5	Jayden Daniels	QB
45	Jake Davis	SNP
72	Garrett Dellinger	OL
31	Nathan Dibert	PK
3	Logan Diggs	RB
4	John Emery Jr.	RB
49	Jonathan Ferguson	SNP
70	Miles Frazier	OG
31	Everett Garard	CB
89 22	Connor Gilbreath	TE
22 90	Armoni Goodwin Jacobian Guillory	RB DT
90 16	George Hamsley	QB
46	Badger Hargett	P
10	Denver Harris	CB
53	Lance Heard	OL
28	Cowinn Helaire	WR
98	Preston Hickey	DT
95	Tygee Hill	DT
17	Chris Hilton Jr.	WR
25	Trey Holly	RB
11	Jaxon Howard	LB
29	Jeremiah Hughes	CB
24	Landon Ibieta	WR
55	Jake Ibieta	DE
23 26	Kylin Jackson	S
20 43	Kaleb Jackson Matt Jayne	RB LB
99	Jordan Jefferson	DT
12	JK Johnson	CB
35	Sai'vion Jones	DE
50	Emery Jones Jr.	OT/G
91	JC Kwasny	DE
2	Kyren Lacy	WR
30	Malachi Lane	RB
19	Matthew Langlois	S
81	Bryce Langston	DT
46	Shelby Lee Jr.	LB
96	Jalen Lee	DT
85	Gabe Leonards	TE
54	Martin Lunsford	LB
78	Mason Lunsford	OL
55	Kimo Makane'ole	OL
52	Princeton Malbrue	LB
84 77	Mac Markway	TE
// 83	Marlon Martinez Jackson McGohan	OL TE
00	Jackson WicGondin	ΙC

2023 LSU Fighting Tigers



Numerical Roster

	NAME	POS.		WT.		HOMETOWN (HIGH SCHOOL/PREVIOUS SCHOOL)
46	Shelby Lee Jr.	LB	6-0	230	JR-SQ	DeSoto, Texas (DeSoto HS)
47	Aristotle Abraham II	S	5-11	190	SO-SQ	Mansfield, Texas (Lake Ridge HS)
48	Sloan Wright	LB	6-1	235	JR-SQ	Lafayette, La. (St. Thomas More HS)
49	Jonathan Ferguson	SNP		227	SO-SQ	Sacramento, Calif. (Davis Senior HS)
50	Emery Jones Jr.	OL	6-6	315	SO-1L	Baton Rouge, La. (Catholic HS)
52	Princeton Malbrue	LB	6-2	215	SO-1L	Carencro, La. (Lafayette Christian Academy/Northwestern St.)
52	Kobe Roberts	OL	6-5	287	JR-RS	Buford, Ga. (Mill Creek HS)
53	Lance Heard	OL	6-6	340	FR-HS	Monroe, La. (Neville HS)
54	Martin Lunsford	LB	6-0	196	FR-HS	Knoxville, Iowa (Marriotts Ridge HS)
55	Jake Ibieta	DE	6-1	238	FR-HS	Metairie, La. (Country Day HS)
55	Kimo Makane'ole	OL	6-4	310	SO-SQ	Niceville, Fla. (Niceville HS)
65	Paul Mubenga	OL	6-5	305	FR-HS	Buford, Ga. (Buford HS)
66	Will Campbell	OL	6-6	325	SO-1L	Monroe, La. (Neville HS)
67	Bo Bordelon	OL	6-6	310	FR-RS	Raceland, La. (Isidore Newman School)
68	Fitzgerald West Jr.	DT	6-3	285	FR-RS	Lafayette, La. (Lafayette Christian Academy)
69	Charles Turner III	OL	6-4	300	SR-3L	Canton, Ohio (IMG Academy)
70	Miles Frazier	OL	6-6	335	JR-1L	Chery Hill, N.J. (Milford Academy/Florida International)
71	Tyree Adams	OL	6-7	300	FR-HS	Marrero, La. (St. Augustine HS)
72	Garrett Dellinger	OL	6-5	325	JR-2L	Clarkston, Mich. (Clarkston HS)
75	Braden Augustus	OL	6-2	298	FR-HS	Baton Rouge, La. (The Dunham School)
76	Christian Stamps	OL	6-1	340	FR-HS	Metairie, La. (Archbishop Rummel HS)
77	Marlon Martinez	OL	6-5	330	SR-3L	Fort Lauderdale, Fla. (St. Thomas Aquinas HS)
78	Mason Lunsford	OL	6-7	300	JR-TR	Knoxville, Iowa (Our Lady of Good Counsel HS/Maryland)
79	DJ Chester	OL	6-6	320	FR-HS	Conyers, Ga. (Eagle's Landing Christian Academy)
80	Gregory Clayton Jr.	WR	5-11	193	SR-1L	Lutcher, La. (Lutcher HS/UTSA)
81	Bryce Langston	DT	6-3	300	SO-SQ	Ocala, Fla. (Vanguard HS)
81	RJ Willis	WR	6-0	185	SO-SQ	Riverside, Calif. (Centennial HS)
82	Khai Prean	WR	6-0	202	FR-HS	Belle Rose, La. (St. James HS)
83	Jackson McGohan	TE	6-4	235	FR-HS	Miamisburg, Ohio (Miamisburg HS)
84	Mac Markway	TE	6-4	250	FR-HS	St. Louis, Mo. (De Smet Jesuit HS)
85	Gabe Leonards	TE	6-2	226	SO-SQ	Crowley, La. (Notre Dame HS)
86	Mason Taylor	TE	6-6	255	SO-1L	Plantation, Fla. (St. Thomas Aquinas HS)
87	Noah Nash	WR	5-11	182	SO-SQ	Baton Rouge, La. (Catholic HS)
88	Ka'Morreun Pimpton	TE	6-6	242	FR-HS	Fort Worth, Texas (North Crowley HS)
89	Connor Gilbreath	TE	6-5	272	SO-JC	Redding, Calif. (University Prep HS/Butte College)
90	Jacobian Guillory	DT	6-2	320	JR-2L	Alexandria, La. (Alexandria Senior HS)
91	JC Kwasny	DE	6-3	219	FR-HS	Madison, Miss. (Madison-Ridgeland Academy)
93	Quency Wiggins	DE	6-6	265	FR-RS	Napoleonville, La. (Madison Prep Academy)
94	Paris Shand	DE	6-5	280	JR-TR	Toronto, Ontario, Canada (The Loomis Chaffee School/Arizona)
95	Tygee Hill	DT	6-3	288	FR-RS	New Orleans, La. (Edna Karr HS)
96	Jalen Lee	DT	6-3	308	JR-TR	Watson, La. (Live Oak HS/Florida)
97	Dylan Carpenter	JACK		248	FR-HS	St. Amant, La. (St. Amant HS)
98	Preston Hickey	DT	6-1	300	FR-TR	Mandeville, La. (St. Paul's HS/Oklahoma State)
99	Jordan Jefferson	DT	6-4	317	SR-TR	Navarre, Fla. (Navarre HS/West Virginia)
				0		

Alphabetical Roster

NO.	NAME	POS.
65	Paul Mubenga	OL
8	Malik Nabers	WR
87	Noah Nash	WR
33	Javen Nicholas	WR
13	Garrett Nussmeier	QB
15	Matt O'Dowd	QB
2	Ovie Oghoufo	JACK
12	Kyle Parker	WR
30	Greg Penn III	LB
4	Harold Perkins Jr.	LB
45	GiVanni Peterson	TE
88	Ka'Morreun Pimpton	TE
82	Khai Prean	WR
34	Damian Ramos	PK
52	Kobe Roberts	OL
34	Ryan Robinson Jr.	CB
44	Slade Roy	SNP
15	Sage Ryan	S
14	Andre' Sam	S
6	Shelton Sampson Jr.	WR
94	Paris Shand	DE
39	Tyson Short	S
0	Maason Smith	DT
1	Omar Speights	LB
41	Welton Spottsville	S
26	Ashton Stamps	CB
76	Christian Stamps	OL
13	Bradyn Swinson	JACK
86	Mason Taylor	TE
11	Brian Thomas Jr.	WR
38	Peyton Todd	Р
25	Javien Toviano	S
69	Charles Turner III	С
33	West Weeks	LB
40	Whit Weeks	LB
5	Laterrance Welch	CB
68	Fitzgerald West Jr.	DT
93	Quency Wiggins	DE
27	Josh Williams	RB
81	RJ Willis	WR
16	Quad Wilson	S
18	Mekhi Wingo	DT
17	Da'Shawn Womack	DE
48	Sloan Wright	LB
21	Ryan Yaites	S

Pronunciation Guide

NO.	NAME	PRONUNCIATION
44	Christian Braithwaite	brath-wait
72	Garrett Dellinger	dell-in-ger
31	Nathan Dibert	die-bert
31	Everett Garard	guh-rard
90	Jacobian Guillory	Juh-cō-bē-an
95	Tygee Hill	tie-gee
24	Landon Ibieta	eye-bee-et-uh
55	Jake Ibieta	eye-bee-et-uh
35	Sai'vion Jones	say-vee-ahn
2	Kyren Lacy	kie-ren
14	Matthew Langlois	lan-wah
55	Kimo Makane'ole	key-moe mack-uh-nay-oh-lay
52	Princeton Malbrue	mahl-brew

NO.	NAME	PRONUNCIATION	
65	Paul Mubenga	moo-bing-uh	
8	Malik Nabers	muh-leek nay-bers	
13	Garrett Nussmeier	nuss-my-er	
2	Ovie Oghoufo	OH-vee uh-GO-fu	
88	Ka'Morreun Pimpton	kuh-more-ee-un	
82	Khai Prean	kie preen	
34	Damian Ramos	RAH-mōs	
0	Maason Smith	may-sun	
1	Omar Speights	spates	
13	Bradyn Swinson	bray-din	
92	Mekhi Wingo	muh-kye	
17	Da'Shawn Womack	duh-shawn	



/1
Tyree Adams
offensive Line
-6 · 282 · Fr. · HS
arrero, I.a. (St. Augustine)

HIGH SCHOOL

A four-star offensive lineman from St. Augustine High School in New Orleans ... Ranked No. 14 at his position nationally and as Louisiana's No. 11 overall prospect in the On3 composite ... Listed at No. 7 nationally his position and No. 7 in the state by Rivals.com ... Position coach at St. Augustine was former LSU center Elliott Porter ... First team all-district 9-5A as a senior in 2022 ... Graduate of same high school that produced LSU greats Leonard Fournette and Tyrann Mathieu along with current Tiger coaches Cortez Hankton, Frank Wilson and Carter Sheridan.



24 Zy Alexander

Cornerback 6-2 · 188 · Jr.-Trf. Loreauville, La. (Loreauville HS/Southeastern Louisiana)

- · 2022 First Team All-Southland Conference
- · 2021 Second Team FCS All-America (Stats Perform)
- · 2021 Third Team FCS All-America (AP)
- · 2021 First Team All-Southland Conference
- · 2021 First Team All-Louisiana

Transfer from Southeastern Louisiana where he was a 3-year starter for the Lions ... Helped the Lions to back-to-back appearances in the FCS Playoffs in 2021 and 2022 ... Lions went 9-4 in both 2021 and 2022, falling in the second round of the FCS Playoffs each year ... Twice named first team All-Southland Conference ... Earned All-America honors in 2021 ... Appeared in 31 games at Southeastern, registering 97 tackles, 12 pass breakups and 9 interceptions ... Enrolled at LSU during the spring and took part in spring practice ... Majoring in sport administration.

JUNIOR SEASON (2023)

Recorded five tackles and one INT vs. Army ... Led Tigers in tackles vs. Auburn with eight stops and two PBUs ... LSU's leading tackler at Missouri with seven total stops ... Posted two tackles and two PBUs at Ole Miss ... Recorded five tackles, one interception and one PBU vs. Arkansas ... Logged three tackles at Mississippi State in starting corner role ... Started at cornerback vs. Grambling, recording a team-best six tackles with two PBUs ... Recorded his first careeer start in the season opener against Florida State and finished with seven tackles.

ZY ALEXANDERS' CAREER HIGHS

Tackles: 9 at Southern Illinois, 2020 (at Southeastern) Interceptions: 1, 11x (Last: vs. Army, 2023) (at LSU) Passes Defended: 2, three times (Last: at Ole Miss, 2023) (at LSU)

ZY ALEXANDER'S CAREER STATS

YEAR	G	UT	AT	TT	TFL	Sacks	PBU	QBH	INT	FF	FR
2020 (SLU)	6	22	9	31	0	0	1	0	0	1	0
2021 (SLU)	13	32	7	39	0	0	7	0	6-43	1	0
2022 (SLU)	12	20	7	27	0	0	4	0	3-95	0	0
2023 (LSU)	8	30	13	43	0	0	7	0	2-28	0	0
Totals	39	104	36	140	0	0	19	0	11-166	2	0



Jordan Allen Defensive Back 5-11 · 195 · Fr./RS

Lafayette, La. (Lafayette Christian Academy)

Talented defensive back who was part of Brian Kelly's first signing class at LSU ... Redshirted as a true freshman in 2022 after appearing in 4 games ... Can play a variety of positions on the field, but should be a contributor in the secondary for the Tigers in 2023 ... Majoring in sport administration.

REDSHIRT FRESHMAN SEASON (2023)

Posted one tackle as a reserve safety versus Florida.

TRUE FRESHMAN SEASON (2022)

Appeared in 4 games, seeing action in both the secondary and special teams ... Played against Southern, Mississippi State, New Mexico, and Purdue in the Citrus Bowl ... Recorded 2 tackles.

HIGH SCHOOL

Standout defensive back at Lafayette Christian Academy ... Ranked as a three-star cornerback by ESPN, Rivals and 247Sports ... Helped LCA to a 10-1 record and a Division III state championship in 2020 where the Knights defeated St. Charles, 12-7 ... Team advanced to Division III state title game in 2021 ... Ranked No. 20 overall prospect from the state of Louisiana by 247Sports ... Coached by former LSU standout linebacker Trev Faulk.

JORDAN ALLEN'S CAREER HIGHS

Tackles: 1, 3x (Last: at Alabama, 2023; First: vs. Southern, 2022) Tackles for Loss: 0 Sacks: 0 Interceptions: 0

JORDAN ALLEN'S CAREER DEFENSIVE STATS

YEAR	G-GS	UT	AT	TT	TFL	Sacks	PBU	QBH	INT	FF	FR
2022	4-0	2	0	2	0-0	0-0	0	0	0	0	0
2023	4-0	1	1	2	0-0	0-0	0	0	0	0	0
Totals	8-0	3	1	4	0-0	0-0	0	0	0	0	0



Aaron Anderson

Wide Receiver/Return Specialist 5-8 · 180 · Fr.-Trf. New Orleans, La. (Edna Karr HS/Alabama)

One of the nation's top prep wide receivers for the Class of 2022 ... Native of New Orleans and prepped at Edna Karr High School ... Spent one season at Alabama and redshirted after appearing in one game for the Crimson Tide in 2022 ... Officially transferred to LSU in December of 2022 ... Took part in spring practice ... Tremendous speed and change-of-direction ability ... Will help LSU in the return game ... Majoring in sport administration.

SOPHOMORE SEASON (2023)

Recorded two catches for 12 yards vs. Army ... Caught two passes for 14 yards vs. Auburn ... Logged two catches for 14 yards vs. Arkansas ... Started at wide receiver at Mississippi State and caught one pass for -1 yard ... Caught four passes for 13 yards in Week 2 vs. Grambling ... Started in the season opener against Florida State at receiver and kick returner; recorded the first reception of his collegiate career for 7 yards and added 3 kick returns for 39 yards.

AARON ANDERSON'S CAREER STATS

YEAR	G-GS	REC.	YDS.	TD	LG
2022 (Alabama)	1-0	0	0	0	0
2023 (LSU)	9-2	12	59	0	14
Total	10-2	12	59	0	14



· 2022 First-Year SEC Academic Honor Roll

Talented offensive lineman who is a second-generation Tiger ... Following in the footsteps of his dad Ben Bordelon, who was a standout offensive lineman for the Tigers in the 1990s ... Versatile player who can lineup at any position on the offensive line... He called signing with LSU as a "dream come true" ... Redshirted as a true freshman in 2022 after appearing in 3 games ... Played a total of 15 snaps as a true freshman ... Took part in LSU's Study Abroad program in May of 2023 when he joined 10 of his teammates on a 10-day trip to Senegal ... Named to the First-Year SEC Academic Honor Roll ... Majoring in management.

REDSHIRT FRESHMAN SEASON (2023)

Played as a back-up tackle in Week 2 vs. Grambling and in Week 8 vs. Army.

TRUE FRESHMAN SEASON (2022)

Redshirted as a true freshman ... Appeared in 3 games – Southern, New Mexico and Purdue in the Citrus Bowl ... Logged a total of 15 snaps ... Played season-high 8 snaps vs. Southern in his LSU debut ... Played 3 offensive snaps vs. New Mexico and 4 vs. Purdue.

HIGH SCHOOL

One of the top offensive linemen in the state of Louisiana for the Class of 2022 ... Played final two seasons at Newman in New Orleans after transferring from E.D. White ... Helped Newman to back-to-back appearances in the Louisiana Division III state semifinals in 2020 and 2021 ... Team posted a 9-1 mark in 2020 ... Rated a four-star prospect by ESPN and Rivals and three-stars by 247sports... No. 27 prospect state-wide and No. 45 in the nation by 247sports... Named to the 2022 Under Armour All-America game roster.... Father, Ben Bordelon, was an All-SEC lineman for the Tigers in the 1990s and played professionally for the San Diego Chargers.

. . . .

FIGHTING TIGERS Player Profiles



Tre Bradford **Running Back** 6-0 · 190 · So./1L

Dallas, Texas (Lancaster High School)

Returned the LSU football team in the summer of 2023 after a two-year absence ... Originally signed with the Tigers as part of the class of 2020 ... He played in 5 games in 2020 and then saw action in 1 contest in 2021 before withdrawing from school following the season ... Spent the summer of 2022 on the roster at Oklahoma before returning to school at LSU.

SOPHOMORE SEASON (2023)

Opened season as the starter at running back against Florida State ... Hauled in a 55-vard pass from Jayden Daniels on a wheel route on LSU's first play from scrimmage against Florida State ... Rushed 4 times for 1 yard vs. the Seminoles ... Scored first rushing TD of LSU career late in first quarter against Seminoles on a 1-yard run, tying the game at 7-7.

Tre Bradford's Career Highs

Rushing attempts: 9 vs. Ole Miss, 2020 Rushing yards: 53 vs. Ole Miss, 2020 Rushing TDs: 1 vs. Florida State, 2023 Long rush: 12 vs. Ole Miss, 2023 Receptions: 1, 2x (Last: vs. Florida State, 2023; First: at Florida, 2020) Receiving Yards: 55 vs. Florida State, 2023 Receiving TDs: 1 at Florida, 2020 Long reception: 55 vs. Florida State, 2023

TRE BRADFORD'S CAREER RUSHING STATISTICS

YEAR	G-GS	No.	Yards	TD	Long
2020	5-1	10	58	0	12
2021	1-0	-	11	0	6
2022		DI	VP –		
2023	1-1	4	1	0	4
Totals	7-2	16	70	0	12

TRE BRADFORD'S CAREER RECEIVING STATISTICS

Year	No.	Yards	TD	Long
2020	3	13	1	12
2021	0	0	0	0
2022		DNP		
2023	1	55	0	55
TOTAL	4	68	1	55



Jay Bramblett

6-2 · 202 · Sr./1L Tuscaloosa, Ala. (Hillcrest High School/ Notre Dame)

· 2023 Second Team CSC Academic All-America · 2023 Hampshire Honor Society (National Football Foundation)

One of the nation's top punters entering the 2023 seasons ... Will play his fifth season of college football in 2023 ... Transferred to LSU from Notre Dame for the 2022 season after serving as the punter for the Irish for 3 years ... Entered final season of college football with a 42.2 career average on 213 punts ... 67 of his puts were downed inside the 20-yard line, including 18 last year at LSU ... His 44.51 average last year with the Tigers ranks No. 7 on LSU's single-season Top 10 list ... Earned second team Academic All-America honors in 2022 ... Also serves as LSU's holder on placekicks ... At Notre Dame, averaged 41.6 yards on 164 punts in his three seasons with the Irish ... Native of Tuscaloosa, Alabama ... Punted and played quarterback at Hillcrest High School ... Received his undergraduate degree from Notre Dame and is pursuing a Master's degree at LSU in leadership and human resource development ... Has 44 career punts of 50 yards or longer with a long of 72 yards against Wisconsin in 2021

FIFTH-YEAR SENIOR SEASON (2023 at LSU)

Punted once for 37 yards vs. Florida ... Recorded two punts for a 36.5 yard average at Alabama Punted once for 41 yards vs. Army ... Punted once for 44 yards vs. Auburn ... Punted three times for a 43.7 yard average at Missouri, including a 57-yarder and two kicks inside the 20-yard line ... Logged three punts for a 43.3 yard average at Ole Miss, with one punt downed inside the 20-yard line ... Punted twice for a 38.0 yard average vs. Arkansas ... Recorded two punts for a 38.5 yard average at Mississippi State ... Punted three times in the season opener against Florida State with two being downed inside the 20, including one on the 1-yard line ... Averaged 45.0 yards with a long kick of 65 yards.

JAY BRAMBLETT'S CAREER HIGHS

Punts: 10 at Michigan, 2019 (at Notre Dame) Punting Yards: 423 at Michigan, 2019 (at Notre Dame) Average: 54.0 vs. Tennessee, 2022 (at LSU) Longest Punt: 72 vs. Wisconsin, 2021 (at Notre Dame) Punts Inside 20: 4, 3x (Last: at Auburn, 2022) (at LSU)

JAY BRAMBLETT'S CAREER PUNTING STATISTICS Yds. Avg. FC 120 50+ Year G No. LG ΤВ 2019 (Notre Dame) 13 63 2.485 39.4 61 2 24 18 5 12 2020 (Notre Dame) 12 1,839 42.8 15 10 43 59 1 22 19 2021 (Notre Dame) 13 58 2.502 43.1 72 3 13 2022 (LSU) 14 10 49 2,181 44.5 66 4 17 7 18 15 41.3 18 6 2023 744 65 1 2 Notre Dame Totals 38 164 6,826 41.6 72 6 61 49 28 LSU Totals 24 67 2,925 43.7 66 5 24 24 17 **College Totals** 62 231 9,751 42.2 11 85 45 72 73



Christian Brathwaite

Cypress, Texas (Cypress Ranch)

TRUE FRESHMAN SEASON (2023)

Recorded two tackles vs. Auburn ... Made collegiate debut at Missouri in Week 6 and posted one stop.

HIGH SCHOOL

Versatile linebacker from Cypress Ranch High School ... Rated with 4-stars from ESPN.com and 247Sports ... Ranked as the No. 10 player at his position nationally by ESPN.com and No. 20 by Rivals. com ... Logged 104 tackles, 12 tackles for loss and 9 sacks as a senior in 2022 ... Blocked a kick on special teams to go along with an interception and a pair of forced fumbles ... Junior season was slowed due to injuries ... Had 38 tackles and 2 tackles for loss as a sophomore in 2020.



Greg Brooks Jr. Defensive Back

5-10 · 187 · Sr./1L

Harvey, La. (West Jefferson High School/Arkansas)

All-around outstanding player in the secondary who made an immediate impact in his first year at LSU in 2022 ... Has the ability to

make plays all over the field ... Equally as effective defending the pass or the run ... Transferred to LSU after starting for three years in the defensive backfield at Arkansas from 2019-21 ... Native of Harvey, La., and prepped at West Jefferson High School ... Started 13 of 14 games in his first year with the Tigers and entered his final season of college ball with 48 appearances and 44 starts ... Started 31 of the games he appeared in at Arkansas ... Prior to LSU, racked up 112 tackles, 5.5 tackles for loss, broke up 12 passes and hauled in 4 interceptions ... Helped turn around an Arkansas program that didn't win a conference game in 2019 to winning nine games, including a victory over Penn State in the Outback Bowl in 2021 ... Entered 2023 with career totals of 178 tackles, 8.5 tackles for loss, 15 pass breakups and 6 interceptions ... Majoring in sport administration.

SENIOR SEASON (2023)

Posted four tackles in Week 2 vs. Grambling .. Started in the season opener against Florida State; recorded four tackles and broke up two passes.

HIGH SCHOOL

Four-star prospect by Rivals and ESPN at West Jefferson High School ... Rated as the No. 35 cornerback in the nation and 18th overall in the state of Louisiana by ESPN ... Four-year varsity letterwinner at West Jefferson High School in Harvey, Louisiana ... Racked up 55 tackles and five interceptions as a junior in 2017 for the Buccaneers ... Father Greg Brooks Sr. played collegiate football as a defensive back for one year at Michigan and three seasons at Southern Miss before being drafted in the sixth round of the 2004 NFL Draft by the Cincinnati Bengals.

GREG BROOKS JR. CAREER HIGHS

Tackles: 10 vs. Tennessee, 2022 (at LSU) Tackles for loss: 1.5 vs. Ole Miss, 2020 (at Arkansas) Sacks: 1 vs. New Mexico, 2022 (at LSU) Interceptions: 1, 6x (Last: 1 vs. Purdue, 2023 Citrus Bowl) (at LSU)

GREG BROOKS JR. CAREER STATISTICS

YEAR	G-GS	UT	AT	TT	TFL	Sacks	PBU	QBH	INT	FF	FR
2019 (Arkansas)	12-12	13	12	25	0	0	4	0	1	0	0
2020 (Arkansas)	9-8	22	17	39	3	0	3	0	2	0	0
2021 (Arkansas)	13-11	23	25	48	2.5	0	5	0	1	0	0
2022 (LSU)	14-13	34	32	66	3.0-11	1-3	3	0	2-30	1	0
2023 (LSU)	2-1	1	7	8	0.5-1	0	2	1	0	0	0
Arkansas Totals	34-31	58	54	112	5.5	0	12	0	4	0	0
LSU Totals	16-14	35	39	74	3.5-12	1-3	5	1	2-30	1	0
College Totals	50-45	93	93	186	9.0	1	17	1	6	1	0

Player Profiles **FIGHTING TIGERS**



Jalen Brown Wide Receiver 6-1 · 173 · Fr. · HS

Miami, Fla. (Gulliver Prep)

Graduated early from high school and enrolled at LSU in January ... Took part in spring practice ... Majoring in sport administration.

HIGH SCHOOL

One of the nation's top receiver prospects for the Class of 2023 ... A consensus 4-star receiver who is ranked as high as No. 11 nationally at his position by ESPN.com ... In On3 composite rankings, rated No. 62 overall nationally and the No. 15 wide receiver ... In 6 games in 2022, caught 22 passes for 401 yards and 3 TDs ... Hauled in 111 passes during his prep career for 2,396 yards and 25 TDs ... Named to MaxPreps Junior All-American second-team offense... Also was a Miami Herald All-Dade 5A-IND selection... Team went 11-2 and made Florida's 4A State playoffs in 2021 after advancing to the semifinals in 2020 ... Also runs track... Regional champion in the 100-meter dash as a sophomore... A state qualifier in the 200-meter dash who has been clocked at 20.98.



Veteran team leader who is in his third season with the Tigers ... Played true freshman season at Georgia in 2020 ... Very vocal player who plays with tremendous confidence ... Makes others around him better with his play and leadership ... Flies to the football and is a ball hawk in the secondary ... Tenacious hitter ... Missed time due to injuries in both 2021 and 2022 ... Started first 5 games of the 2021 season before suffering a foot injury that sidelined him for remainder of year ... Started first 3 games in 2022 before an injury sidelined him for 5 games ... entering the 2023 season, he had appeared in 20 games [14 at LSU, 6 at Georgia) with 10 starts, all coming at LSU ... entering 2023, he had posted 68 career tackles, 3.5 tackles for loss and an interception ... Majoring in sport administration.

JUNIOR SEASON (2023)

Recorded eight tackles, 0.5 tackle for loss (-5 yards) and a PBU vs. Florida ... Posted eight tackles and one PBU at Alabama ... Recorded six tackles and one QB hurry vs. Army ... Logged three tackles vs. Auburn ... Sealed win at Missouri with a 17-yard interception return for a TD with 34 seconds remaining in the game; also recorded four tackles in the contest ... Recorded 11 tackles and one PBU at Ole Miss ... Logged a career-high 12 tackles vs. Arkansas ... Posted two tackles, including 10 sack for -3 yards, at Mississippi State ... Recorded five tackles in Week 2 vs. Grambling ... Started in the seaosn opener against Florida State and recorded a team-high eight tackles.

MAJOR BURNS' CAREER HIGHS

Tackles: 12 vs. Arkansas, 2023 Tackles for loss: 2 vs. Florida State, 2022 Sacks: 1.0 at Mississippi State, 2023 Interceptions: 1, 2x - at Missouri, 2023; vs. Central Michigan, 2021

MAJOR BURNS' CAREER STATISTICS

YEAR	G-GS	UT	AT	TT	TFL	Sacks	PBU	QBH	INT	FF	FR
2020 (Georgia)	6-0	3	2	5	0-0	0-0	0	0	0	0	0
2021 (LSU)	5-5	16	9	25	0-0	0-0	2	0	1-18	0	0
2022 (LSU)	9-5	22	16	38	3.5-6	0-0	3	1	0	0	0
2023 (LSU)	10-10	29	38	67	1.5-8	1.0-3	3	2	1-17	0	0
Georgia Totals	6-0	3	2	5	0-0	0-0	0	0	0	0	0
LSU Totals	24-20	67	63	130	5.0-14	¥ 1.0-3	8	3	2-35	0	0
Colleges Totals	30-20	70	65	135	5.0-14	1.0-3	8	3	2-35	0	0



LI Noah Cain

Running Back 5-10 · 220 · Sr./1L Baton Rouge, La. (IMG Academy/Penn State)

Penn State Graduate (Communications - May, 2022)
 2021 Academic All-Big Ten
 2020 Academic All-Big Ten

Enters second year on LSU roster after transferring from Penn State ... Spent three years at Penn State before joining the Tigers for the 2022 season ... Made an immediate impact in debut season with the Tigers ... Key component in LSU's running game ... Powerful runner who also helps in both pass protection and catching the fotball out of the backfield ... Led all LSU running backs in touchdowns with 10 and finished third on the team in rushing yards with 409 ... Caught 9 passes for 76 yards ... In college career, has appeared in 38 games (24 at Penn State, 14 at LSU) with 11 starts (8 at Penn State, 3 at LSU) ... Has 1,199 career rushing yards and 22 rushing TDs (790 and 12 TDs at Penn State, 409 yards and 10 TDs at LSU) ... Two-time member of the Academic All-Big Ten team (2020 and 2021) ... Native of Baton Rouge ... Family was forced to relocate after Hurricane Katrina in 2005 ... Moved to Denton, Texas Prepped at Guyer High School in Texas before transferring to IMG Academy for his final two years of high school ... Graduated from Penn State in May of 2022 with a degree in communications ... Pursuing a master's degree at LSU ... Joined 10 of his teammates for LSU's Study Abroad trip in May of 2023 ... The groups pent 10 days in Africa.

SENIOR SEASON (2023)

Rushed five times for 25 yards and caught a six-yard TD pass vs. Florida ... Logged seven carries for 40 yards and a two-yard TD vs. Army ... Rushed three times for 15 yards at Mississippi State ... Carried seven times for 33 yards vs. Grambling, scoring on a one-yard plunge ... Rushed for a touchdown in the season opener against Florida State.

NOAH CAIN'S CAREER RUSHING HIGHS

Rush attempts: 22 at Iowa, 2019 (Penn State) Rushing yards: 105 vs. Purdue, 2019 (Penn State) Rushing TDs: 3 vs. Texas &AM, 2022 (LSU) Longest Rush: 49 vs. New Mexico, 2022 (LSU)

NOAH CAIN'S CAREER RECEIVING HIGHS

Receptions: 5 at Wisconsin, 2021 (Penn State) Receiving yards: 31 vs. Tennessee, 2022 (LSU) Touchdowns: 1 vs. Florida, 2023 (LSU) Long reception: 27 vs. Tennessee, 2022 (LSU)

NOAH CAIN'S CAREER RUSHING STATISTICS

YEAR	G-GS	Att.	Yards	TD	Long
2019 (Penn State)	10-1	84	443	8	27
2020 (Penn State)	1-1	3	13	0	7
2021 (Penn State)	13-6	106	350	4	34
2022 (LSU)	14-3	76	409	10	49 (TD)
2023 (LSU)	10-0	27	118	3	15
Penn State Totals	24-8	193	806	12	34
LSU Totals	24-3	103	527	13	49 (TD)
TOTAL	48-11	296	1,333	25	49 (TD)

NOAH CAIN'S CAREER RECEIVING STATISTICS

YEAR	G	Rec.	Yards	TD	Long
2019	10	7	52	0	20
2020	1	0	0	0	0
2021	13	17	102	0	16
2022	14	9	76	0	27
2023	10	1	6	1	6
Penn State Totals	24	24	154	0	20
LSU Totals	24	10	82	1	27
TOTAL	48	34	236	1	27

FIGHTING TIGERS Player Profiles



Will Campbell **Offensive Tackle** 6-6 · 325 · So./1L


Monroe, La. (Neville High School)

- 2022 Freshman All-America (Football Writers Association of America) 2022 True Freshman All-America (ESPN)
- · 2022 First Team Freshman All-America (College Football News)
- · 2022 Second Team All-SEC (Coaches)
- · 2022 Freshman All-SEC (Coaches)
- 2022 SEC Offensive Lineman of the Week vs. Florida
- · 2022 LSU Offensive Lineman of the Year

Had as an impressive true freshman season as any player in LSU history ... Made an immediate impact when he joined the Tigers in January of 2022 as an early enrollee ... Took only a few spring practices before emerging as a player who couldn't be kept out of the lineup ... Joined right tackle Emery Jones and tight end Mason Taylor as 3 true freshman starters on offense for the Tigers in 2022 - the first time in school history an offensive lineup has featured 3 true freshmen as primary starters ... Named Freshman All-America by the Football Writers Association of America and College Football News and True Freshman All-America by ESPN ... Named second team All-SEC as well as being a member of the Freshman All-SEC Team ... Played every offensive snap in the 8 games he played against SEC opponents ... A true leader in every aspect ... Hard worker who never takes a play off, in game or in practice ... Brings toughness, a true understanding of the game, and size and strength to the field necessary to be a dominant offensive lineman in the SEC ... Excels in every facet of offensive line play Has quick feet, good hands and displays outstanding technique ... Still improving and used the spring of 2023 to continue his development under the guidance of offensive line coach Brad Davis ... Entered the 2023 season with 13 appearances, all starts, and 882 offensive snaps to his credit ... His dad, Brian, played college football at East Texas State University (now Texas A&M-Commerce) ... Majoring in sport administration

SOPHOMORE SEASON (2023)

Starting left tackle for the Tigers in Weeks 1-10 vs. Florida State, Grambling, Mississippi State, Arkansas, Ole Miss, Missouri, Auburn, Army, Alabama and Florida.



TRUE FRESHMAN SEASON (2023) Recorded one tackle vs. Army

HIGH SCHOOL

A consensus 3-star edge rusher from St. Amant High School ... Versatile defender who played linebacker, defensive end and edge rusher in high school ... Listed with 4-stars by On3 and ranked No. 31 at his position nationally ... Ranked No. 44 nationally at his position and No. 21 in the state of Louisiana by 247Sports ... Selected to the 2022 5A/4A All-Metro Football team for Baton Rouge following senior season First team All-District 5-5A in 2022 District 5-5A defensive most valuable player and Ascension Parish Defensive MVP in 2021 ... As a junior, recorded 29 QB hurries, 17 tackles for loss and 7 sacks.



TRUE FRESHMAN SEASON (2023)

Played significant snaps at center in LSU's win at Missouri after an injury to starting center Charles Turner III ... Made LSU debut as the back-up center in Week 2 vs. Grambling.



Duce Chestnut

6-0 · 198 · Jr. · Trf. Camden, N.J. (Camden High School/Syracuse)

Joined the Tigers in the spring of 2023, transferring from Syracuse where he was a 2-year starter for the Orange ... Freshman All-America in 2021 as well as being runner-up for ACC Defensive Rookie of the Year ... 2-time All-ACC selection ... Started 24 games for the Orange with 83 tackles, 4 interceptions, 3.0 tackles for loss and 13 pass breakups ... Returned an interception 28 yards for a touchdown in win over Wagner in 2022 ... Name is Darian Chestnut, goes by "Duce" ... Majoring in sociology.

JUNIOR SEASON (2023 at LSU)

Posted two tackles vs. Arkansas ... Recorded 4 tackles and an interception in his LSU debut against Florida State in the season opener.

DUCE CHESTNUT'S CAREER HIGHS

Tackles: 8 vs. Ohio, 2021 Tackles for loss: 1.0 vs. Boston College. 2021 Interceptions: 1, 5x (Last: vs. Florida State, 2023)

DUCE CHESTNUT'S CADEED STATISTICS

DOOLOI	DODE ONEOWNOT O OANEEN OTATIOTIOO											
YEAR	G-GS	UT	AT	TT	TFL	Sacks	PBU	QBH	INT	FF	FR	
2021 (SU)	12-12	32	11	43	1.5-11	0-0	11	0	3-28	0	0	
2022 (SU)	12-12	27	13	40	1.5-2	0-0	2	0	1-28	0	0	
2023 (LSL	J) 3-0	4	0	4	1-4	0-0	0	0	1-2	0	0	
Total	27-24	63	24	87	4.0-17	0-0	13	0	5-58	0	0	



Gregory Clayton Jr.

Wide Receiver/Return Specialist 5-11 · 190 · Sr. · 1L

Lutcher, La. (Lutcher High School/UT San Antonio)

Enters second year at LSU after transferring from Texas-San Antonio prior to the 2022 season ... Emerged as LSU's punt return specialist in week 2 and held that position for the remainder of the season Appeared in 12 games in 2022, returning 11 punts for 51 yards ... Also played on kickoff return for the Tigers ... Played in 3 career games at UTSA ... Standout prep career at Lutcher High School ... Played junior college ball at Navarro College (2018) and Trinity Valley Community College (2019) ... Majoring in general business

FIFTH-YEAR SENIOR SEASON (2023 at LSU)

Logged one punt return for 13 yards at Mississippi State ... Returned one punt for 22 yards and one kickoff for 14 yards in Week 2 vs. Grambling.

GREGORY CLAYTON'S CAREER HIGHS

Punt Returns: 3 vs. UAB, 2022 Punt Return Yards: 22 vs. Grambling, 2023 Long Punt Return: 22 vs. Grambling, 2023

GREGORY CLAYTON'S SPECIAL TEAMS STATISTICS

YEAR	G-GS	Punt Returns	Yards	TD	Long
2020 UTSA	3-0	0	0	0	0
2022 LSU	12-0	11	51	0	20
2023 LSU	9-0	2	35	0	22
College Totals	24-0	13	86	0	22



Dual threat guarterback who enrolled at LSU in January ... Participated in spring drills with the Tigers .. Rushed for 19 yards and completed 3-of-7 passes for 25 yards in LSU's spring game ... Took advantage of being an early enrollee by learning the playbook and studying under veteran quarterbacks Jayden Daniels and Garrett Nussmeier ... Majoring in mass communications.

TRUE FRESHMAN SEASON (2023)

Made LSU debut in Week 2 vs. Grambling, completing 2-of-2 passes for three yards and rushing three times for 19 yards.

LSU



Jayden Daniels Ouarterback

6-4 · 205 · Sr. · 1L San Bernadino, Calif. (Cajon HS/Arizona State)

- · 2023 SEC Offensive Player of the Week vs. Florida
- · 2023 Associated Press Midseason Second-Team All-American
- · 2023 SEC Offensive Player of the Week vs. Missouri
- · 2023 SEC Co-Offensive Player of the Week vs. Arkansas
- · 2023 SEC Co-Offensive Player of the Week vs. Mississippi State · 2022 SEC Offensive Player of the Week vs. Alabama
- · 2022 SEC Offensive Player of the Week vs. Ole Miss
- · 2022 Charles McClendon MVP Award Offense
- · 2022 Davey O'Brien Award Semifinalist
- · 2019 Sun Bowl MVP (at Arizona State)

One of the nation's top quarterbacks and was listed as the No. 1 quarterback in the SEC entering the 2023 season by several publications ... Has entered his fifth season as a starting collegiate quarterback – three at Arizona State and twp at LSU ... Tremendous all-around quarterback who can make plays with his arm and feet ... Outstanding at extending the play ... Can make all the throws necessary to win in the SEC ... Much more than just a running quarterback, used the spring to better develop his downfield passing ... Has used the offseason to get bigger and stronger, added nearly 20 pounds of good weight ... Confident player who has a command of the huddle and the offense ... Brings an authority element to the playing field ... Brian Kelly says Daniels has the "CLAP" effect on the offense - clear, loud, as an order, with pauses ... Team leader who makes everyone around him better ... Coming off a historic season for LSU quarterbacks as he set school records for rushing yards by a QB (885) and rushing TDs by a QB (11) ... He also became LSU's record holder for rushing and passing TDs in the same game, doing it six times - breaking Joe Burrow's previous mark of five ... Led all quarterbacks nationally in rushing yards with 885 and was one of only two QBs to rush for 800 yards and pass for 2,500 yards – along with John Rhys Plumlee of UCF ... Has led teams to three bowl appearances ... Passed for more than 6,000 yards and 32 touchdowns in 29 games with the Sun Devils and entered 2023 season at LSU with 8,938 career passing yards and 2,173 rushing yards ... Has accounted for 111 touchdowns during his career (79 passing and 32 rushing) ... Has eight career 100-yard rushing games (6 at LSU, 2 at Arizona State) and 13 300-yard passing games (5 at Arizona State, 8 at LSU) ... He has rushed and passed for a touchdown 21 times (12 at LSU, 9 at Arizona State) ... Has a 35-18 mark as a starting quarterback, which includes a 17-7 record at LSU and 18-11 at Arizona State ... Graduated from Arizona State ... Pursuing a master's degree in liberal arts.

FIFTH-YEAR SENIOR SEASON (2023)

Named SEC Offensive Player of the Week on Nov. 13, as on Nov. 11, he became the first player in FBS history to throw for 350 yards and rush for 200 yards in a single game vs. Florida on November 11, as he completed 17-of-26 passes for 372 yards and three touchdowns, and he rushed 12 times for 234 yards and two scores ... Rushed for a career-high 163 yards and one TD vs. Alabama while completing 15-of-24 passes for 219 yards and two TDs ... Played just the first half vs. Army and completed 11-of-15 passes for 279 yards and three TDs; also rushed for a one-yard score ... Completed 20-of-27 passes for 325 yards and three TDs in win over Auburn; also rushed 11 times for 93 yards ... Named SEC Offensive Player of the Week as he guided the offense to a total of 533 yards at Missouri; rushed 15 times for a career-high 130 yards and a 35-yard touchdown, and he completed 15-of-21 passes for 259 yards and three TDs ... Produced a phenomenal performance at Ole Miss, completing 27-of-36 passes for a career-best 414 yards and four touchdowns; also rushed 15 times for 99 yards and one TD ... Named SEC Co-Offensive Player of the Week (with South Carolina QB Spencer Rattler) for the second week in a row after completing 20-of-29 passes for 320 yards and four touchdowns, and rushingfor 36 yards, vs. Arkansas ... Became in the Arkansas game just the sixth QB in NCAA history to collect 10,000 career passing yards and 2,000 career rushing yards ... Named SEC Co-Offensive Player of the Week (with LSU teammate WR Malik Nabers), as he completed 30-of-34 passes for 361 yards and two touchdowns at Mississippi State; also rushed 15 times for 64 yards and two touchdowns ... completed his first 13 passes of the MSU game and recorded his ninth career 300-yard passing outing ... Fired a careerbest five touchdown passes to lead Tigers to Week 2 win over Grambling, completing 18 of 24 passes for 269 yards ... Became the fourth Tiger to throw for at least five TDs in a single game, joining Zach Mettenberger (1x in 2013), Joe Burrow (6x in 2019) and Max Johnson (1x in 2021) as LSU guarterbacks to accomplish the feat ... Daniels passed for 347 yards and touchdown while rushing for 64 yards in season opener against Florida State ... The 411 total yards of offense was his LSU best ... Surpassed 3,000 yards in his LSU career and 9,000 yards for his collegiate career ... His 347 passing yards was the most by an LSU player in a season opener.

JAYDEN DANIELS' 100-yard rushing games

234 vs. Florida, Nov. 11, 2023 (LSU) 163 at Alabama, Nov. 4, 2023 (LSU) 130 at Missouri, Oct. 7, 2023 (LSU) 125 vs. UNLV, Sept. 11, 2021 (Arizona State) 121 vs. Ole Miss, Oct. 22 (LSU) 114 vs. Florida State, Sept. 4, 2022 (LSU) 111 vs. UAB, Nov. 19, 2022 (LSU) 111 vs. Southern Cal, Nov. 7, 2020 (Arizona State)

JAYDEN DANIELS' 300-YARD PASSING GAMES

414 at Ole Miss, Sept. 30, 2023 (LSU) 408 vs. Oregon, Nov. 23, 2019 (Arizona State) 372 vs. Florida, Nov. 11, 2023 (LSU) 363 vs. Washington State, Oct. 12, 2019 (Arizona State) 361 at Mississippi State, Sept. 16, 2023 (LSU) 349 at Florida, Oct. 15, 2022 (LSU) 347 vs. Florida State, Sept. 3, 2023 (LSU) 345 vs. Colorado, Sept. 21, 2019 (Arizona State) 334 at Oregon State, Nov. 16, 2019 (Arizona State) 325 vs. Auburn, Oct. 14, 2023 (LSU) 320 vs. Arkansas, Sept. 23, 2023 (LSU)

304 vs. Sacramento State, Sept. 6, 2019 (Arizona State) 300 vs. Tennessee, Oct. 8, 2022 (LSU)

JAYDEN DANIELS' 200-YARD PASSING GAMES/100-YARD RUSHING GAMES

Nov. 11, 2023 vs. Florida (372 passing, 234 rushing) Nov. 4, 2023 at Alabama (219 passing, 163 rushing) Oct. 7, 2023 at Missouri (259 passing, 130 rushing) Sept. 4, 2022 vs. Florida State (209 passing, 114 rushing) Oct. 22, 2022 vs. Ole Miss (248 passing, 121 rushing) Nov. 19, 2022 vs. UAB (297 passing, 111 rushing)

JAYDEN DANIELS' GAMES WITH RUSHING AND PASSING TD

Nov. 22, 2023 vs. Florida (3 pass, 2 rush) Nov. 4, 2023 at Alabama (2 pass, 1 rush) Oct. 21, 2023 vs. Army (3 pass, 1 rush) Oct. 7, 2023 at Missouri (3 pass, 1 rush) Sept. 30, 2023 at Ole Miss (4 pass, 1 rush) Sept. 16, 2023 at Mississippi State (2 pass, 2 rush) Sept. 10, 2022 vs. Southern (1 rush, 3 pass) Sept. 17, 2022 vs. Mississippi State (1 rush, 1 pass) Oct. 15, 2022 at Florida (3 rush, 3 pass) Oct. 22, 2022 vs. Ole Miss (3 rush, 2 pass) Nov. 5, 2022 vs. Alabama (1 rush, 2 pass) Nov. 19, 2022 vs. UAB (1 rush, 1 pass) Oct. 16, 2021 at Utah (1 rush, 2 pass) Nov. 11, 2021 at Washington (1 rush, 1 pass) Nov. 27, 2021 vs. Arizona (1 rush, 2 pass) Dec. 5, 2020 vs. UCLA, (1 rush, 1 pass) Dec. 11, 2020 at Arizona (1 rush, 2 pass) Dec. 19, 2020 at Oregon State (2 rush, 1 pass) Aug. 29, 2019 vs. Kent State (1 rush, 2 pass) Oct. 12, 2019 vs. Washington State (1 rush, 3 pass) Oct. 26, 2019 at UCLA (1 rush, 3 pass)

JAYDEN DANIELS' LSU ACCOMPLISHMENTS OF NOTE

Only player in FBS history to throw for over 350 yards and rush for over 200 yards in a single game
 Only player in FBS history to throw for over 12,000 yards and rush for over 3,000 yards in a career
 First LSU player to pass for 5,000 yards and rush for 1,000 yards in career

- One of four QBs in LSU history to throw at least five TDs in a game (vs. Grambling, 2023)
- Single-season record holder for rushing yards by a quarterback (885 in 2022)

 Single-season record holder for rushing TDs by a quarterback (11 in 2022)
 First player to rush for 3 TDs and pass for 3 TDs in a game decided in regulation (at Florida, 2022) First player to rush for 100 yards and pass for 200 yards in a game decided in regulation (vs. Florida State, 2022)

Became only player in school history to rush for 100 yards and pass for 200 yards in a game in same season when he did it a second time vs. Ole Miss (121 rush, 247 pass)

- Did it a third time in 2022 vs. UAB with 111 rushing yards and 297 passing yards
- First quarterback to lead LSU to wins at Auburn and at Florida in same season (2022)
 First quarterback to rush for a TD and pass for a TD in same game six times (2022)
 32 completions vs. Tennessee in 2022 ties for No. 3 in single-game LSU history

- 28 TDs accounted for in 2022 ties for No. 4 in single-season LSU history
 3,798 yards of total offense (885 rushing, 2,913 passing) in 2022 ranks No. 2 in single-season LSU history
- Led all QBs nationally in rushing yards in 2022 with 885 yards
- One of only 2 QBs nationally with 800-plus rushing yards and 2,500-plus passing yards in 2022

JAYDEN DANIELS' CAREER PASSING HIGHS

Pass attempts: 45 vs. Tennessee, 2022 (at LSU) Pass completions: 32 vs. Tennessee, 2022 (at LSU) Pass vards: 414 vs. at Ole Miss. 2023 (at LSU) Pass TDs: 5 vs. Grambling State, 2023 (at LSU) Had intercepted: 2, 4x (Last: vs. Arizona, 2021; First: vs. UNLV, 2021) Long pass: 86, 2x: vs. Army, 2023 (at LSU); vs. Washington State, 2019 (at Arizona State)

JAYDEN DANIELS' CAREER RUSHING HIGHS

Rush attempts: 23 vs. Ole Miss, 2022 (at LSU) Rush yards: 234 vs. Florida, 2023 (at LSU) Rush TDs: 3, 4x (Last: vs. Ole Miss, 2022; First: at Florida, 2022) (at LSU) Long rush: 85 vs. Florida, 2023 (at LSU)

JAYDEN DANIELS' CAREER STATISTICS DASSING

PASSING							
YEAR	G-GS	COMP	ATT	INT	YDS	TD	LONG
2019 (Arizona State)	12-12	205	338	2	2,943	17	86 (TD)
2020 (Arizona State)	4-4	49	84	1	701	5	74
2021 (Arizona State)	13-13	197	301	10	2,380	10	65
2022 (LSU)	14-14	266	388	3	2,913	17	54 (TD)
2023 (LSU)	10-10	195	273	4	3,164	30	86 (TD)
Arizona State Totals	29-29	451	723	13	6,024	32	86 (TD)
LSU Totals	24-24	461	661	7	6,077	47	86 (TD)
College Totals	53-53	912	1,384	20	12,101	79	86 (TD)
RUSHING							
YEAR	ATT	YDS TI	D LON	NG			

TEAN	ALL	103	שו	LO
2019 (Arizona State)	125	355	3	27
2020 (Arizona State)	33	223	4	53
2021 (Arizona State)	138	710	6	51
2022 (LSU)	186	885	11	37
2023 (LSU)	114	918	8	85
Arizona State Totals	296	1,288	13	53
LSU Totals	300	1,803	19	85
College Totals	596	3,091	32	85

FIGHTING TIGERS Player Profiles



Garrett Dellinger Offensive Line 6-5 · 320 · Jr. · 2L Clarkston, Mich. (Clarkston HS)

One of the most versatile offensive linemen on the LSU roster ... Can practically play any position on the line if needed ... Dominant offensive lineman who excels in both the running game and pass protection ... Opened the 2022 season as LSU's starting center ... Shifted to left guard the following week vs. Southern ... Made an immediate impact in 2021 after graduating high school early and enrolling at LSU during the spring ... Participated in spring practice and used that time to get acclimated to the college game ... Started 4 games as a true freshman (3 at LT and 1 at LG) ... Has a constant motor and plays hard on every down ... Outstanding technique and has shown tremendous improvement under the direction of offensive line coach Brad Davis ... Has appeared in 24 games in his career, starting 13 times ... Starts have come at center (1), left tackle (3) and left guard (9) ... Majoring in finance.

JUNIOR SEASON (2023)

LSU's starting left guard in Weeks 1-10 vs. Florida State, Grambling, Mississippi State, Arkansas, Ole Miss, Missouri, Auburn, Army, Alabama and Florida.



]] Nathan Dibert

Placekicker/Kickoff Specialist 5-11 · 210 · So./1L Hartland, Mich. (Hartland High School)

· 2022 Freshman All-SEC (Coaches)

· 2022-23 First-Year SEC Academic Honor Roll

Made an immediate impact as a true freshman for the Tigers, serving as LSU's kickoff specialist for most of the year ... Took over kickoff duties against New Mexico in week 4 and never relinquished the role ... Backup to Damian Ramos on placekicks in 2022 ... Earned Freshman All-SEC honors as well as being named to the First-Year SEC Academic Honor Roll ... Strong leg with pinpoint accuracy ... Outstanding range ... One of the nation's top prep kickers in 2021 ... Majoring in construction management.

SOPHOMORE SEASON (2023)

Nine kickoffs for a 65.1 yard average and seven touchbacks vs. Florida ... Five kickoffs at Alabama for a 58.4 yard average ... Kicked off 11 times for 705 yards (64.1 avg.) vs. Army with eight touchbacks ... Nine kickoffs for a 64.1 yard average and five touchbacks vs. Auburn ... Kicked off nine times for a 60.0 yard average with three touchbacks ... Eight kickoffs for a 59.1 yard average and six touchbacks ... Eight kickoffs for a 59.1 yard average and six touchbacks ... Eight kickoffs for a 51.4 yard average and six touchbacks ... Eight kickoffs for a 51.4 yard average and six touchbacks and Eight kickoffs for a 51.4 yard average and six touchbacks are found average at Mississippi State, including four touchbacks ... Kicked off 11 times vs. Grambling for an average of 59.7 yards, including three touchbacks.

NATHAN DIBERT'S CAREER HIGHS

Kickoffs: 11, 2x: vs. Army, 2023; vs. Grambling, 2023 Touchbacks: 8 vs. Army, 2023 Kickoff Yards: 705 vs. Army, 2023

NATHAN DIBERT'S SPECIAL TEAMS STATISTICS

YEAR	G	Kickoffs	Yards	Avg.	Touchbacks	Out of Bounds
2022	11	60	3,825	63.8	38	3
2023	10	80	4,919	61.5	43	2
Totals	21	140	8,744	62.5	81	5



Transferred to LSU from Notre Dame in May and joined the Tigers for the 2023 season ... Versatile running back who brings talent and experience to the position ... Rushed for over 1,000 yards and scored 7 TDs (4 rushing, 3 receiving) in his two years at Notre Dame ... Appeared in 20 games, starting 8 times, with the Irish Played 2021 season for Brian Kelly ... Standout prep running back at Rummel.

JUNIOR SEASON (2023 at LSU)

Carried eight times for 24 yards at Alabama ... Six carries for 26 yards vs. Army, including a two-yard TD ... Logged 18 carries for 97 yards and a five-yard TD vs. Auburn ... Rushed for a career-high 134 yards on

24 carries with a one-yard TD and a long of 34 yards ... Rushed for 101 yards on 19 carries at Ole Miss, and he scored twice on TD bursts of one and 12 yards; also caught two passes for 22 yards ... Led LSU with 97 yards on 14 carries vs. Arkansas ... Started game at Mississippi State and rushed nine times for 41 yards and caught three passes for 30 yards ... Made LSU debut in Week 2 vs. Grambling, rushing 15 times for 115 yards and a three-yard TD ... also caught one pass for 18 yards.

LOGAN DIGGS' CAREER RUSHING HIGHS

Rush attempts: 28 vs. UNLV, 2022 (Notre Dame) Rushing yards: 134 at Missouri, 2023 (LSU) Rushing TDs: 2 at Ole Miss, 2023 (LSU) Longest Rush: 51 vs. Boston College, 2022 (Notre Dame)

LOGAN DIGGS' CAREER RECEIVING HIGHS

Receptions: 4 vs. Oklahoma State, 2022 Fiesta Bowl Receiving yards: 81 vs. South Carolina, 2022 Gator Bowl Touchdowns: 1, 3x (Last: vs. South Carolina, 2022 Gator Bowl) Long reception: 75 vs. South Carolina, 2022 Gator Bowl LOGAN DIGGS? CAPEER BUSHING STATISTICS

LUGAN DIGGS' CA	51163				
YEAR	G-GS	Att.	Yards	TD	Long
2021 (Notre Dame)	8-0	52	230	3	26
2022 (Notre Dame)	12-8	165	822	4	51
2023 (LSU)	8-8	113	635	6	35
TOTALS	28-16	330	1,687	13	51

LOGAN DIGGS' CAREER RECEIVING STATISTICS

YEAR	G	Rec.	Yards	TD	Long
2021 (Notre Dame)	8	6	56	1	20
2022 (Notre Dame)	12	10	211	2	75 (TD)
2023 (LSU)	7	8	82	0	18
TOTALS	27	24	349	3	75 (TD)



John Emery Jr.

5-11 · 220 · Sr. · 3L St. Rose, La. (Destrehan High School)

Senior running back who is expected to be part of LSU's rotation at that position in 2023 ... One of the most talented and all-around gifted runners in the college football in 2023 ... Is an every-down back who can catch the ball out of the backfield and protect the quarterback on passing downs ... Explosive player with breakaway speed ... Won't get caught from behind ... Has the toughness to run between the tackles as well ... Excels when hitting the edge ... Entered 2023 having played in 30 games (5 starts) in his LSU career with 941 rushing yards and 13 touchdowns ... Sat out the 2021 season ... Majoring in interdisciplicary studies.

FIFTH-YEAR SENIOR SEASON (2023)

Rushed twice for 22 yards vs. Florida ... Logged six carries for 24 yards vs. Army ... Carried six times for 42 yards and a two-yard TD vs. Auburn; also caught one pass for 49 yards ... Rushed three times for 23 yards and caught one pass for 12 yards at Ole Miss ... Carried twice for three yards vs. Arkansas ... Rushed three times for seven yards in 2023 season debut at Mississippi State.

JOHN EMERY JR.'S CAREER RUSHING HIGHS

Rushing attempts: 18 vs. South Carolina, 2020 Rushing yards: 103 at Vanderbilt, 2020 Rushing TDs: 3 at Texas A&M, 2022 Long rush: 54 vs. Alabama, 2020

JOHN EMERY JR.'S CAREER RECEIVING HIGHS

Receptions: 4 vs. Utah State, 2019 Receiving yards: 49 vs. Auburn, 2023 Receiving TDs: 1, 2x (Last: vs. Alabama, 2022; First: at Florida, 2022) Long reception: 49 vs. Auburn, 2023

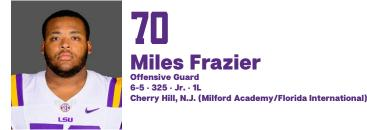
JOHN EMERY JR.'S CAREER RUSHING STATISTICS

YEAR	G-GS	No.	Yards	TD	Long
2019	10-0	39	188	4	39 (TD)
2020	9-3	75	378	3	54 (TD)
2021	0-0	0	0	0	0
2022	11-2	76	375	6	32
2023	7-0	23	121	1	17
TOTAL	37-5	213	1,062	14	54 (TD)

JOHN EMERY JR.'S CAREER RECEIVING STATISTICS

YEAR	Rec.	Yards	TD	Long
2019	6	60	0	17
2020	14	73	0	11
2021	0	0	0	0
2022	13	129	2	39
2023	3	58	0	49
TOTAL	36	320	2	49

Player Profiles FIGHTING TIGERS



· 2021 Freshman All-America (at Florida International)

Didn't disappoint in his first year at LSU after transferring from Florida International, becoming a force on the offensive in 2022 ... Started all 14 games up front and helped the Tigers set the school mark for rushing TDs with 39 ... Played a key role in Jayden Daniels becoming LSU's single-season record holder for rushing yards and TDs by a quarterback ... Starts came at left guard (10), right guard (3) and right tackle (1) ... Dominant all-around offensive lineman ...Has versatility and excels in both the run and pass game ... Played every offensive snaps in LSU's first 7 SEC games ... Entered second season with the Tigers having played 1,596 offensive snaps during his collegiate career (822 at LSU, 774 at Florida International) ... Earned Freshman All-America honors in 2021 at FIU ... Majoring in sport administration.

JUNIOR SEASON (2023 at LSU)

LSU's starter at right guard in Weeks 1-10 vs. Florida State, Grambing, Mississippi State, Arkansas, Ole Miss, Missouri, Auburn, Army, Alabama and Florida.



GG Armoni Goodwin Running Back 5-8 · 200 · Jr. · 2L

Birmingham, Ala. (Hewitt-Trusville HS)

Explosive runner who will be part of LSU's running back rotation in 2023 ... Development slowed due to injuries in each of his first two years ... Still a very elusive runner with tremendous upside ... Runner who makes defenders miss and is difficult to tackle ... Will be at full strength when the 2023 season starts ... Helps LSU in the passing game as well with great hands ... Has appeared in 13 games during his career with 3 starts, all coming in 2022 ... 322 career rushing yards and 5 TDs on 61 carries ... Majoring in interdisciplinary studies.

SOPHOMORE SEASON (2022)

Appeared in seven games with three starts ... Starts came against Southern, Mississippi State and New Mexico – all wins ... Rushed 45 times for 267 yards and 5 TDs ... In first career start, had career-highs for carries (12), yards (85) and TDs (2) in win over Southern ... Followed that with 9 carries for 76 yards, including a 47-yard TD, in win over Mississippi State ... Rushed for 24 yards and a pair of TDs in win over New Mexico ... Missed next 3 games with an injury ... Returned to action vs. Ole Miss with 55 yards on 8 carries ... Rushed 2 times for 6 yards vs. Arkansas but suffered season-ending injury in that game.

ARMONI GOODWIN'S CAREER RUSHING HIGHS

Rushing attempts: 12 vs. Southern, 2022 Rushing yards: 85 vs. Southern, 2022 Rushing TDs: 2, 2x (Last: vs. New Mexico, 2022; First: vs. Southern, 2022) Long rush: 47 vs. Mississippi State, 2022

ARMONI GOODWIN'S CAREER RECEIVING HIGHS

Receptions: 1, 6x (Last: vs. Ole Miss, 2022; First: at Mississippi State, 2021) Receiving yards: 14 vs. Mississippi State, 2022 Receiving TDs: 0 Long reception: 14 vs. Mississippi State, 2022

ARMONI GOODWIN'S CAREER RUSHING Statistics

YEAR	G-GS	No.	Yards	TD	Long
2021	6-0	16	65	0	21
2022	7-3	45	267	5	47 (TD)
TOTAL	13-3	61	322	5	47 (TD)

ARMONI GOODWIN'S CAREER Receiving Statistics

YEAR	Rec.	Yards	TD	Long
2021	2	5	0	3
2022	4	19	0	14
TOTAL	6	24	0	14



___ Jacobian Guillory

Defensive Tackle 6-2 · 320 · Jr. · 2L Alexandria, La. (Alexandria High School)

Standout defensive tackle who has put himself in position for his best season as a Tiger in 2023 ... Enters third season at LSU ... Improves with each practice session and has continued to make his mark in the weight room as one of the strongest players on the team ... Has proven to be difficult to block with his low center of gravity and lower body strength ... A former two-time 5A state champion in the shot put in high school, once heaving it 55-feet, 5-inches. ... A hard worker, he continues to work on flexibility and his technique ... Nickname is Tank ... Majoring in sport administration.

JUNIOR SEASON (2023)

Posted a career-high five tackles vs. Florida ... Logged three tackles at Alabama ... Recorded four tackles vs. Army ... Posted on tackle vs. Auburn ... Recorded two tackles and one QB hurry at Ole Miss ... Logged one tackle vs. Arkansas ... Recorded one tackle vs. Grambling ... started in the season opener against Florida State and tallied five tackles.

JACOBIAN GUILLORY'S CAREER HIGHS

Tackles: 5 vs. Florida, 2023 Tackles for loss: 1.0 vs. Kansas State, 2022 Texas Bowl Sacks: 0.5 vs. Central Michigan, 2021

JACOBIAN GUILLORY'S CAREER STATISTICS

YEAR	G-GS	UT	AT	тт	TFL	Sacks	PBU	QBH	INT	FF	FR
2020	1-0	0	0	0	0-0	0-0	0	0	0	0	0
2021	11-0	2	7	9	1.5-4	0.5-3	0	0	0	0	0
2022	14-2	4	10	14	0.5-1	0-0	0	1	0	0	0
2023	10-1	3	19	22	0-0	0-0	0	1	0	0	0
Total	36-3	9	36	45	2.0-5	0.5-3	0	2	0	0	0



Denver Harris

Cornerback 6-1 · 175 · So. · Trf. Houston, Texas (Northshore HS/Texas A&M)

Transfer cornerback from Texas A&M ... One of the nation's top cornerback prospects for the Class of 2022 ... Former 5-star recruit from Northshore High School in Houston ... Appeared in 5 games as a true freshman in 2022 ... Signed with the Tigers in December of 2022.

SOPHOMORE SEASON (2023 at LSU)

Recorded one tackle and one PBU at Ole Miss ... Logged five tackles vs. Arkansas ... Posted one tackle at Mississippi State ... Made LSU debut as a starting cornerback in Week 2 vs. Grambling, recording one PBU.

DENVER HARRIS' CAREER HIGHS Tackles: 5 vs. Arkansas, 2023 (LSU) Interceptions: 0 Passes Defended: 2 at Mississiopi State, 2022 (Texas A&M)

DENV	ER HAF	RIS	CAR	EER	STAT	S (202	2 at Te	xas A	&M 2	2023	at LSU)
YEAR	G-GS	UT	AT	TΤ	TFL	Sacks	PBU	QBH	INT	FF	FR
2022	5-0	10	4	14	0	0	3	0	0	0	0
2023	5-3	6	1	7	0	0	2	0	0	0	0
Totals	10-3	16	5	21	0	0	5	0	0	0	0





TRUE FRESHMAN SEASON (2023)

Made first career LSU start vs. Army at right tackle ... Stepped in at right tackle after an injury to Emery Jones Jr. vs. Auburn and played significant snaps in the victory ... Also played significant snaps in win at Mississippi State ... Made LSU debut as a reserve right tackle in Week 2 vs. Grambling.

Monroe, La. (Neville)

HIGH SCHOOL

The top-rated player in LSU's Class of 2023 with 5-stars from On3 and 247Sports.com ... Ranked as Louisiana's No. 2 overall prospect in the On3 Composite ... Listed in the On3 Composite as the nation's No. 4 player at his position ... Played opposite of current LSU starting left tackle Will Campbell on Neville's 2021 team ... First team Class 4A All-State in both 2021 and 2022 ... Played both sides of the ball in high school ... Played two years at Neville after transferring from Bastrop High School, earning first team all-district honors as a defensive lineman ... Caught at TD pass in the Army All-American Game in December of 2022.



Young prospect who lends depth to the defensive line ... Redshirted as a true freshman in 2022 after appearing in 3 games ... Difficult to block and good and stopping the run ... Majoring in textiles/apparel and merchandising.

SOPHOMORE SEASON (2022)

Recorded a PBU vs. Army ... Logged two tackles in win vs. Auburn.

TRUE FRESHMAN SEASON (2022)

Appeared in 3 games, all in a backup role ... Made LSU debut in win over Southern ... Had first career tackle in November win over UAB ... Also played against Purdue in the Citrus Bowl.

TYGEE HILL'S CAREER HIGHS

Tackles: 2 vs. Auburn, 2023 Tackles for loss: 0 Sacks: 0

TYGEE HILL'S CAREER STATISTICS

TIGEL	THEE BEAREA STATISTICS														
YEAR	G-GS	UT	AT	TT	TFL	Sacks	PBU	QBH	INT	FF	FR				
2022	3-0	1	0	1	0-0	0-0	0	0	0	0	0				
2023	4-0	1	1	2	0-0	0-0	1	0	0	0	0				
Totals	7-0	2	1	3	0-0	0-0	1	0	0	0	0				



One of the most talented all-around athletes on the LSU football team ... One of the fastest players in college football ... Expected to be a key contributor in the passing game in 2023 after having a couple of impressive outings in 2022 ... Missed most of his redshirt freshman season (2022) with an injury ... Back at full strength in the spring and took more steps towards being a player the Tigers can look to for big plays in 2023 ... Joined the Tigers after a stellar high school career in both football and track and field at Zachary High School ... Player with outstanding speed and jumping ability ... Possesses great hands along with being a good route runner ... Tremendous knowledge of the game ... Hauled in an 81-yard TD pass as time expired against Kansas State in the 2022 Texas Bowl ... Joined 10 of his teammates for LSU's Study Abroad program in May of 2023 that saw the group travel to Senegal for a 10-day trip ... Majoring in sport administration.

SOPHOMORE SEASON (2023)

Caught two passes for 21 yards vs. Florida ... Logged two catches for 19 yards vs. Army ... Caught one pass for 42 yards at Ole Miss ... Started at Mississippi State and had two receptions for nine yards ... Caught two passes for 53 yards, including a 47-yard TD catch, in Week 2 vs. Grambling.

CHRIS HILTON'S CAREER HIGHS

Receptions: 5 vs. Southern, 2022 Receiving Yards: 81 vs. Kansas State, 2022 Texas Bowl Receiving TDs: 1, 2x (last - vs. Grambling, 2023) Longest Reception: 81 vs. Kansas State, 2022 Texas Bowl

CHRIS HILTON'S CAREER RECEIVING STATISTICS

YEAR	G-GS	REC.	YDS.	TD	LONG
2021	4-1	2	81	1	81 (TD)
2022	4-1	7	109	0	51
2023	7-2	9	144	1	47
TOTAL	15-4	18	334	2	81 (TD)



· 2023 SEC Freshman of the Week vs. Army

Enrolled at LSU in January and took part in spring drills ... Joined the Tigers after setting the all-time Louisiana high school rushing record at Union Parish with 10,523 yards ... Rushed for 26 yards in spring game and caught a 15-yard TD pass from Jayden Daniels ... Majoring in sports administration.

HIGH SCHOOL

Made his LSU debut in the Army game, rushing six times for 91 yards, including a 67-yard TD sprint, to earn SEC Freshman of the Week honors.

HIGH SCHOOL

One of the most accomplished running backs in Louisiana high school history ... Five-year starter at running back at Union Parish High School in Farmerville ... Broke the state's all-time rushing record (all divisions) with 10,522 yards during his high school career ... Shattered the previous mark of 8,704 previously set by Nick Brossette, who is now a member of the LSU football support staff ... Scored 160 touchdowns during his prep career, 146 on the ground ... Capped prep career with 2,694 yards and 38 touchdowns in leading Union Parish to the LSHAA Division III State Championship game as a senior in 2022 ... In first year of high school football, rushed for 849 yards and 10 TDs as an eighth-grader ... Followed that with 1,638 yards and 10 TDs as a freshman and 2,709 yards and 44 scores as a sophomore ... As a junior, rushed for 2,633 yards and 33 touchdowns ... Had 51 100-plus yard rushing games during his prep career, including 13 of 14 games in 2022, all 14 in 2021 and all 12 in 2020 ... Finshed career with 159.4 rushing yards per game ... Selected by the LSWA as the Class 3A Most Outstanding Player and first team 3A All-State as a junior in 2021 ... Rated with four-stars by On3 with a consensus ranking of No. 15 nationally at running back and No. 14 overall in the state of Louisiana Listed as high as the nation's No. 4 running back by Rivals.com



Jaxon Howard

6-4 · 240 · Fr. · HS Crystal, Minn. (Robbinsdale Cooper)

Graduated from high school early and enrolled at LSU in January ... Took part in spring drills ... Will play the JACK linebacker for the Tigers ... Dad was an All-Pac 10 defensive lineman and played in the NFL ... Majoring in management.

TRUE FRESHMAN SEASON (2023)

Recorded one tackle in Week 2 vs. Grambling.



____ Jeremiah Hughes

6-0 • 176 • Fr. • HS North Las Vegas, Nev. (Bishop Gorman)

Early enrollee for the Tigers ... Took part in spring practice ... Standout on both sides of the ball in high school ... Will play cornerback at LSU ... Majoring in sports administration.

TRUE FRESHMAN SEASON (2023)

Posted one tackle vs. Florida ... Recorded one tackle at Alabama ... Logged one tackle vs. Auburn ... Posted one tackle in Week 2 vs. Grambling.



Outstanding all-around athlete who will compete for playing time at wide receiver for the Tigers in

2023 ... An injury during training camp slowed his progress as a true freshman ... Tremendous body control and excels in route running ... Great hands ... Has attended LSU football games since the age of 4, growing up a fan of the Tigers ... Appeared in 1 game in 2022, seeing action in the Citrus Bowl win over Purdue ... Majoring in kinesiology

TRUE FRESHMAN SEASON (2022)

Appeared in 1 game, seeing action against Purdue in the Citrus Bowl ... Caught 2 passes for 15 yards in the win.

LANDON IBIETA'S CAREER HIGHS Receptions: 2 vs. Purdue, 2023 Citrus Bowl Receiving Yards: 15 vs. Purdue, 2023 Citrus Bowl Receiving TDs: 0 Longest Reception: 10 vs. Purdue, 2023 Citrus Bowl

LANDON IBIETA'S CAREER RECEIVING STATISTICS

YEAR	G-GS	REC.	YDS.	TD	LONG
2022	1-0	2	15	0	10
TOTAL	1-0	2	15	0	10



Kaleb Jackson **Running Back**

5-11 · 222 · Fr. · HS Baton Rouge, La. (Liberty Magnet)

TRUE FRESHMAN SEASON (2023)

Rushed four times for 19 yards and a five-yard TD vs. Florida ... Returned one kickoff for 13 yards at Alabama ... Rushed twice for 14 yards vs. Army ... Returned one kickoff for 60 yards vs. Auburn; also caught two passes for 24 yards ... Logged one kickoff return for 30 yards at Missouri ... Returned two kickoffs for 33 yards at Ole Miss ... Carried twice for 12 yards vs. Arkansas ... Rushed five times for 19 yards and caught two passes for 15 yards at Mississippi State ... Rushed 11 times for 62 yards and two TDs in Week 2 vs. Grambling.



Kylin Jackson 6-2 . 196 . Fr. . HS Clinton, La. (Zachary)

TRUE FRESHMAN SEASON (2023) Recorded one unassisted tackle vs. Army.

HIGH SCHOOL

All-around outstanding athlete at Zachary High School and one of the nation's top safeties ... Bated with 4-stars in the On3 Composite ... Listed as the nation's No. 11 prospect at his position and the ninth-best prospect in Louisiana according to the On3 Composite Ranked as high as No. 143 overall nationally, and No. 9 at his position by Rivals.com ... Named Most Outstanding Defensive Player in the Baton Rouge Advocate All-Metro Team for Class 5A and 4A in 2022 ... As a senior, recorded 72 tackles, 5 tackles for loss, 3 forced fumbles, 2 blocked kicks and an interception ... LSWA first team 5A All-State in 2021 and named to Baton Rouge Advocate Upper All-Metro Team ... Capped junior season with 74 tackles, 11 pass breakups, an interception and fumble recovery ... Helped lead Zachary to a 15-0 mark and the Louisiana Division I state title in 2021 ... Blocked 2 kicks in Class 5A state title game in 2021 ... Followed that with a 10-3 overall record and a appearance in the Division I semifinals in 2022 ... Three-year starter at Zachary after beginning his prep career at East Feliciana, where he started as a freshman.



lordan Jefferson **Defensive Tackle** 6-3 · 305 · Sr. · Trf.

Navarre, Fla. (Navarre HS/West Virginia)

Transfer from West Virginia ... Appeared in 42 games with 17 starts at nose tackle during his four years with the Mountaineers ... Two-time member of the Academic All-Big 12 Team (2021 and 2022) ... Started all 12 games at defensive tackle in 2022 and led the team in tackles for loss with 9.5 ... Played high school football at Navarre High School in Navarre, Florida ... His dad AJ Jefferson played college football at Alcorn State.

SENIOR SEASON (2023 at LSU)

Logged six tackles, including a 0.5 sack (-1 yard) vs. Florida ... Recorded one tackle in starting role at Alabama ... Posted six tackles, including 1.0 tackle for loss (-1 yard), vs. Army ... Logged four tackles and one PBU vs. Auburn ... Recorded 1.0 tackle for loss (-1 yard) at Missouri ... Posted one tackle at Ole Miss ... Recorded three tackles, including a 0.5 tackle for loss (-2 yards), vs. Arkansas ... Logged one tackle at Mississippi State ... Recorded three tackles and 1.0 sack (-1 yard) in Week 2 vs. Grambling ... Posted two tackles, incliuding one tackle for loss (-4 yards) vs. Florida State in season opener.

JORDAN JEFFERSON'S CAREER HIGHS

Tackles: 6, 2x - vs. Florida, 2023; vs. Army, 2023 Tackles for Loss: 2.5 vs. Kansas State, 2022 Sacks: 1, 4x (Last: vs. Grambling, 2023)

JORDAN JEFFERSON'S CAREER STATS (2019-22 at West Virginia; 2023 at LSU)

YEAR	G-GS	UT	AT	TT	TFL	Sacks	PBU	QBH	INT	FF	FR
2019	11-1	3	2	5	1.0-1	0	1	0	0	0	0
2020	6-0	0	1	1	0	0	0	0	0	0	0
2021	13-4	7	10	17	4.0-9	0.5-3	1	0	0	0	0
2022	12-12	13	18	31	9.5-28	3.0-17	5	0	0	0	0
2023	10-3	8	20	28	5.0-10	1.5-2	1	0	0	0	0
Totals	52-20	31	51	82	19.5-48	5.0-22	8	0	0	0	0

12



JK Johnson Cornerback 6-0 . 179 . So. . Trf. St. Louis. Mo. De Smet High School (Ohio State)

Ohio State transfer who joined the Tigers in January of 2023 ... Appeared in 15 games with 5 starts in 2 years with the Buckeyes ... Tallied 22 tackles, including 20 as a redshirt freshman in 2022 ... Coached in high school by LSU cornerbacks coach Robert Steeples ... Name is Jakailin Johnson but goes by JK.

REDSHIRT FRESHMAN SEASON (2022 at Ohio State)

Appeared in 13 games, starting 5 times at cornerback ... Starts came against Wisconsin, Rutgers, Iowa, Penn State, and Northwestern ... Had career-best 5 tackles in win over Northwestern.

JK JOHNSON'S CAREER HIGHS (at Ohio State) Tackles: 5 vs. Northwestern, 2022

Tackles for loss: 0 Interceptions: 0

JK JOHNSON'S CAREER STATISTICS (at Ohio State)

YEAR	G-GS	UT	AT	ΤТ	TFL	Sacks	PBU	QBH	INT	FF	FR
2021	2	2	0	2	0	0	0	0	0	0	0
2022	13	16	4	20	0	0	0	0	0	0	0
Total	15	18	4	22	0	0	0	0	0	0	0



Emery Jones Jr. Offensive Line

6-6 · 325 · Fr./HS Baton Rouge, La. (Catholic High School)

LSU

 \cdot 2023 SEC Offensive Lineman of the Week vs. Missouri · 2022 True Freshman All-America (ESPN) · 2022 Third Team Freshman All-America (College Football News) · 2022 Freshman All-SEC (Coaches)

Baton Rouge product who wasted little time in breaking into the starting lineup for the Tigers as a true freshman in 2022 ... Played in all 14 games, starting 12 times at right tackle ... Named Freshman All-SEC and earned True Freshman All-America honors from ESPN and third team Freshman All-America distinction from College Football News ... Made first collegiate start in week 3 win over Mississippi State and never relinquished the role ... Saw action on 886 offensive snaps and another 89 on special teams protection unit ... Played every offensive snap in LSU's 9 games against SEC foes, which included 75 plays against Georgia in SEC Championship Game ... One of the most dominant offensive linemen nationally for the Class of 2022 ... Powerful in every aspect of the game with the ability to move defenders against their will ... Has great footwork ... Standout on the basketball court in high school .. Showed athletic ability when he made an open field tackle on Mississippi State punt return ... Took part in LSU's Study Abroad program in May of 2023 when he traveled to Senegal for 10 days with 10 of his teammates ... Majoring in interdisciplinary studies.

SOPHOMORE SEASON (2023)

Missed a start on Oct. 21 for the first time this season, as he sat out the Army game with an injury ... LSU's starter at right tackle in Weeks 1-7 vs. Florida State, Grambling, Mississippi State, Arkansas, Ole Miss, Missouri and Auburn, and in Weeks 9-10 vs. Alabama and Florida ... Named SEC Offensive Lineman of the Week following the Missouri game as helped the Tigers gain 274 rushing vards against a Missouri defense that led the SEC and ranked No. 8 nationally in rush defense.

LSU

FIGHTING TIGERS Player Profiles



Sai'vion Jones Defensive End 6-6 · 268 · Jr. · 2L

Vacherie, La. (St. James)

Has positioned himself to be the next great LSU defensive end ... Has only scratched the surface of his potential as a player ... One of LSU's most productive defenders a year ago with 6.0 tackles for loss and 4.5 sacks ... Has the frame of an elite defensive end, standing 6-feet-6 and weighing 268 pounds ... Lengthy wingspan giving him the ability to bat down passes at the line of scrimmage ... Explodes off the ball with a quick first step ... 3-sport standout at St. James High School (football, basketball and track and field) ... Majoring in sports administration.

JUNIOR SEASON (2023)

Recorded six tackles, 0.5 sack (-1 yard) and one PBU vs. Florida ... Logged three tackles and one PBU at Alabama ... Posted two tackles vs. Army ... Recorded one tackle vs. Auburn ... Logged two tackles and one QB hurry at Ole Miss ... Posted four tackles vs. Arkansas ... Recorded 1.0 sack (-7 yards) and one QB hurry at Mississippi State ... Posted three tackles, one tackle for loss (-2 yards) and two quarterback hurries vs. Grambling ... Recorded one tackle and one QB hurry vs. Florida State.

SAI'VION JONES' CAREER HIGHS

Tackles: 6, 2x - vs. Florida, 2023; vs. Southern, 2022

Tackles for Loss: 10, 7 k (Last: at Mississippi State, 2023; First: vs. Mississippi State, 2022) Sacks: 10, 5x (Last: at Mississippi State, 2023; First: vs. Mississippi State, 2022)

SAI'VION JONES' CAREER STATISTICS

YEAR	G-GS	UT	AT	TΤ	TFL	Sacks	PBU	QBH	INT	FF	FR	
2021	11-0	1	2	3	0	0	0	1	0	0	0	
2022	14-3	11	12	23	6.0-29	4.5-27	1	1	0	1	0	
2023	10-10	6	17	23	2.5-10	0.5-1	2	5	0	0	0	
Total	35-13	18	31	49	8.5-39	5.0-28	3	7	0	1	0	



Wide Receiver 6-2 · 212 · Sr./1L Thibodaux, La. (Thibodaux High School/Louisiana-Lafayette)

· 2022 SEC Academic Honor Roll

Part of LSU's elite wide receiver group ... Coming off an outstanding spring and has positioned himself to be one of LSU's go-to receivers in the fall ... In second season with the Tigers after transferring from Louisiana-Lafayette in the spring of 2022 ... Entered senior season having played in 39 games during his career, starting 9 times ... Entered 2023 season with 74 career receptions for 936 yards and 10 touchdowns ... Native of Thibodaux, Louisiana ... Majoring in sports administration ... Member of the 2022 SEC Academic Honor Roll.

SENIOR SEASON (2023 at LSU)

Caught two passes for 39 yards and a 26-yard TD at Alabama ... Logged three catches for 28 yards vs. Army ... Recorded four catches for a career-best 111 yards and a 25-yard TD vs. Auburn ... Caught one pass for 20 yards at Missouri ... Logged two receptions for 51 yards, including a 29-yard TD, at Ole Miss... Caught three passes for 62 yards vs. Grambling, including a 3-yard TD reception ... Recorded 3 receptions for 37 yards in the season opener against Florida State.

KYREN LACY'S CAREER HIGHS

Receptions: 5 at ULM, 2020 (at ULL)

Receiving Yards: 111 vs. Auburn, 2023 Receiving TDs: 1, 14x (Last: at Alabama, 2023) Long Reception: 57 vs. Auburn, 2023

KYREN LACY'S CAREER STATISTICS

YEAR	G-GS	REC.	YDS.	TD	LONG
2020 (ULL)	11-1	28	364	4	36
2021 (ULL)	14-6	22	304	6	55
2022 (LSU)	14-2	24	268	0	45
2023 (LSU)	10-7	18	348	4	57
TOTAL	49-16	92	1,284	14	57



LU Matthew Langlois

6-0 · 205 · Jr. · 1L New Roads, La. (Catholic of Pointe Coupee)

Enters third season with the Tigers in 2023 ... Missed most of 2022 season with an injury ... Local product who signed with the Tigers in 2021 after starring in both football and track at Catholic of Pointe Coupee High School in New Roads ... A rangy safety who can make plays all over the field ...State champion sprinter in high school ... Saw action in the secondary and on coverage units on special teams as a true freshman in 2021 ... Majoring in sport administration.

SOPHOMORE SEASON (2022) Appeared in 1 game before suffering season-ending injury ... Action came in home-opener vs. Southern.

TRUE FRESHMAN SEASON (2021)

Played in 9 games with no starts ... Saw bulk of his action on LSU's special teams coverage units ... Did not record any statistics ... Made his collegiate debut in win over Mississippi State.

HIGH SCHOOL

Extremely athletic defensive back that starred on both sides of the ball for Catholic of Pointe Coupee ... Listed as the nation's No. 30 ranked safety and the 15th best prospect in Louisiana by 247 Sports ... A three-star prospect by both 247 Sports and Rivals ... Clocked at 4.4 in the 40 ... As a senior scored 24 total touchdowns, rushed for 1,035 yards to go along with 75 tackles and 400 return yards ... Named to the Baton Rouge Advocate Metro Team ... Led his team to an appearance in the Louisiana Division IV state title game in 2019 ... Named the WAFB Sportsline Player of the Week in 2019 for semifinal game performance against Southern Lab... Tallied 1,343 rushing yards and 27 touchdowns in 2019... Had 68 tackles, 12 passes break ups, and four sacks on the defensive side of the ball in 2019 ... Showcased his all-around abilities in a game in 2020 against Sacred Heart of Ville Platte when he rushed for 192 yards and three TDs on 10 carries and added 16 tackles on defense to go along with a 65-yard interception return for a score ... Swept the Louisiana Class 1A state title in the 10 and 200-meter dashes in May of 2021 ... Ran a 10.79 in 100 meter race and clocked a 22.33 in the 200 despite slipping out of the blocks ... Coached by David Simoneaux.

MATTHEW LANGLOIS' CAREER STATISTICS

				-		UIAIIU						
	YEAR	G-GS	UT	AT	TT	TFL	Sacks	PBU	QBH	INT	FF	FR
	2021	9-0	0	0	0	0	0	0	0	0	0	0
	2022	1-0	0	0	0	0	0	0	0	0	0	0
	Total	10-0	0	0	0	0	0	0	0	0	0	0



Bryce Langston

6-3 · 290 · So. · Sqd. Ocala, Fla. (Vanguard HS)

Enters third season with the Tigers ... Continues his development as a defensive lineman ... Majoring in sports administration.

SOPHOMORE SEASON (2023)

Posted two tackles vs. Grambling in Week 2.

BRYCE LANGSTON'S CAREER HIGHS

Tackles: 2 vs. Grambling, 2023 Tackles for Loss: 0.5 vs. Southern, 2022 Sacks: 0.5 vs. Southern, 2022

BRYCE LANGSTON'S CAREER STATISTICS

DILLOF	LAILO	0.0		UA:	10.0.01	O A HO					
YEAR	G-GS	UT	AT	ΤТ	TFL	SACKS	PBU	QBH	INT	FF	FR
2021	1-0	0	0	0	0	0	0	0	0	0	0
2022	2-0	0	1	1	0.5	0.5	0	0	0	0	0
2023	1-0	0	2	2	0	0	0	0	0	0	0
Totals	3-0	0	3	3	0.5	0.5	0	0	0	0	0
2023	1-0	0	2	2	0	0	0	0	0		0



Louisiana product who joined the Tigers after transferring from Florida ... Spent 3 years with the Gators,

FIGHTING TIGERS

appearing in 25 games with 4 starts ... Played nose tackle for the Gators where he recorded 19 tackles, 3.0 tackles for loss and 1.0 sacks during his three years in Gainesville ... One of Louisiana's top defensive line prospects for the Class of 2020 ... Played high school football at Live Oak where he was a 2-time all-district selection and a member of the Baton Rouge Advocate's All-Metro Team in 2019 ... Majoring in anthropology.

JUNIOR SEASON (2023 at LSU)

Posted one tackle at Mississippi State ... Recorded one tackle and a fumble recovery vs. Grambling.

JALEN LEE'S CAREER HIGHS (at Florida)

Tackles: 4 vs. Eastern Washington, 2022 Tackles for Loss: 1.0, 2x (Last: vs. Florida State, 2021) Sacks: 1 vs. Missouri, 2020

JALEN LEE'S CAREER STATS (2020-22 at Florida; 2023 at LSU)

YEAR	G-GS	UT	AT	TT	TFL	Sacks	PBU	QBH	INT	FF	FR
2020	5-0	1	1	2	1.0-7	1.0-7	0	0	0	1	0
2021	8-1	4	5	9	1.5-6	0	0	0	0	0	0
2022	12-3	0	8	8	0.5-0	0	0	0	0	0	0
2023	5-0	0	2	2	0	0	0	0	0	0	1
Totals	30-4	5	16	21	3.0-13	1.0-7	0	0	0	0	1



/ Mason Lunsford

6-7 · 305 · Jr./Trf. Knoxville, Iowa (Good Counsel HS/Maryland)

Transfer offensive lineman who joined the Tigers during the summer of 2023 ... Spent 4 years at Maryland, seeing action in 29 games with 26 starts ... Helped Maryland to an 8-5 mark and a win over North Carolina State in the Duke's Mayo Bowl in 2022 ... Joins the Tigers after seeing action on 1,670 offensive snaps during his 4 years with Maryland ... Majoring in general business.

JUNIOR SEASON (2023 at LSU)

Made LSU debut in a reserve role at tackle vs. Grambling.



55 Kimo Makane'ole

6-4 · 310· So · Sqd. Niceville, Fla. (Niceville HS)

Enters third season with the Tigers in 2023 ...Provides depth on the offensive line ... Has continued to develop under the direction of offensive line coach Brad Davis ... Can play any position on the offensive line ... Standout on both sides of the ball in high school ... Majoring in sport administration ... Nickname is "Toa".

SOPHOMORE SEASON (2023)

Played in a reserve role in Week 2 vs. Grambling and in Week 8 vs. Army.





Princeton Malbrue

6-2 · 220 · So./1L Carencro, La. (Lafayette Christian Academy/ Northwestern State)

· 2022 SEC Academic Honor Roll

- · 2021 Southland Conference Academic Honor Roll
- · 2020 Southland Conference Academic Honor Roll

Enters second season with the Tigers ... Transferred to LSU from Northwestern State following the 2021 season ... Lends depth to the defensive line and also sees action on special teams ... Appeared in 5 games in his first season at LSU in 2022 ... Appeared in 7 games at Northwestern State with 3 starts ... Standout in the classroom as well ... SEC Academic Honor Roll in 2022 ... Brother played football at UL-Lafayette ... Cousin Darnell Lazare played basketball at LSU ... Majoring in sport administration.

SOPHOMORE SEASON (2023 at LSU)

Logged one tackle at Alabama ... Posted two tackles vs. Army ... Logged two tackles vs. Auburn ... Recorded one tackle at Ole Miss ... Posted two tackles in Week 2 vs. Grambling.

PRINCETON MALBRUE'S CAREER HIGHS

Tackles: 4 vs. Southern, 2022 Tackles for Loss: 2.0 vs. McNeese, Spring 2021 (at Northwestern State) Sacks: 1.0 vs. McNeese, Spring 2021 (at Northwestern State)

PRINCETON MALBRUE'S CAREER STATISTICS

YEAR	G-GS	UT	AT	TΤ	TFL	SACKS	PBU	QBH	INT	FF	FR
2021 Spring NW State	5-3	5	3	8	2.0-6	1.0-5	1	0	0	0	0
2021 NW State	2-0	4	1	5	0	0	0	0	0	0	0
2022 LSU	5-0	2	2	4	0	0	0	0	0	0	0
2023 LSU	9-0	3	5	8	0	0	0	0	0	0	0
NW State Totals	7-3	9	4	13	2.0-6	1.0-5	1	0	0	0	0
LSU Totals	14-0	5	7	12	0	0	0	0	0	0	0
College Totals	21-3	14	11	25	2.0-6	1.0-5	1	0	0	0	0



— – Mac Markway

6-4 · 242 · Fr. · HS St. Louis, Mo. (De Smet Jesuit)

Early enrollee for the Tigers ... Took part in spring drills and impressed coaches with his ability ... A true tight end – great in the running game and will be an asset in the passing game ... Majoring in sports administration.

TRUE FRESHMAN SEASON (2023)

Made first career start at Mississippi State and caught one pass for five yards.

Tight End



77 Marlon Martinez Offensive Line 6-5 - 330 - Sr. - 3L

Fort Lauderdale, Fla. (St. Thomas Aquinas High School)

Senior lineman with the ability to play any position on the line of scrimmage, including center ... Took the majority of the reps with the No. 1s during the spring at center due to returning starter Charles Turner being out ... Established himself as a dependable backup during the 2022 season as well as a contributor in punt protection ... Pressed into action at center early in first half of LSU's Citrus Bowl win over Purdue and had a dominant performance ... Entered 2023 season having appeared in 33 games with 4 starts ... Started at center in LSU's win over UAB in 2022 and had 3 starts at right guard in 2021 ... Entered 2023 with 649 total career snaps, which includes 149 on special teams ... Majoring in marketing.

SENIOR SEASON (2023)

Has seen playing time throughout the season in a reserve role.



Enrolled at LSU in January and took part in spring drills ... Outstanding tight end who will help in both the running and passing games ... Majoring in mass communications.

HIGH SCHOOL

One of the nation's top tight end prospects and one of the elite players in the Class of 2023 for the state of Ohio ... Named to the All-Southwest Ohio team in both 2021 and 2022 ... First team Greater Western Ohio Conference in 2022 ... Led the Greater Western Ohio Conference with 52 catches for 941 yards and 11 TDs in 2022 ... Had season-high 11 receptions for 102 yards and a pair of TDs in season finale ... As a junior in 2021, caught 47 passes for 699 yards and 10 TDs ... A consensus 3-star prospect ... Rated as the nation's No. 25 prep tight end for this class by 247Sports and No. 26 by On3.

FIGHTING TIGERS Player Profiles





HIGH SCHOOL

Outstanding offensive line prospect from Georgia powerhouse Buford High School ... Team won three state championships from 2019-21 ... Rated with 3-stars in the On3 Composite ... Started playing football as a freshman in high school and has shown improvement each season ... Grew up playing soccer ... Moved to the United States from the Democratic Republic of the Congo in 2017 ... Comes from same high school that produced LSU's NFL long snappers in Reid and Blake Ferguson.



Malik Nabers Wide Receiver 6-0 - 199 - Jr. - 2L

Lafayette, La. (Southside HS)

- 2023 Associated Press Midseason First-Team All-American
- 2023 SEC Co-Offensive Player of the Week vs. Mississippi State
 2023 Citrus Bowl MVP
- · 2021 Freshman All-SEC (SEC Coaches)

One of the nation's top receivers heading into the 2023 season ... Coming off best year as a Tiger with 72 receptions for 1,017 yards and 3 TDs ... Led the SEC in receptions in 2022 and ranked No. 2 in the league in receiving yards ... Became the 10th 1,000-yard receiver in school history when he went over the mark against Purdue in the Citrus Bowl ... Named MVP of LSU's Citrus Bowl win over Purdue ... In 25 career games, has caught at least 1 pass in 24 times ... Entered 2023 having caught a pass in 18 straight games, a streak that dates back to his 2-catch effort vs. Arkansas on Nov. 13, 2021 ... Only game without a catch came at Alabama on Nov. 6, 2021 ... Electric wide receiver who makes plays all over the field ... Very fluid, making his play look almost effortless ... Much more than just a pass-catcher ... Can block and is a player who must be accounted for on every down ... Is a threat to score or make a big play every time he gets his hands on the ball ... Reliable receiver with tremendous hands ... Good after the catch ... Elusive runner who is difficult to track down and tackle ... Missed his senior season of high school football after being ruled ineligible after transferring schools between junior and senior seasons ... Over the summer joined 10 teammates in LSU's Study Abroad program that took them on a 10-day trip to Senegal ... Majoring in mass communications ... One of only two players in LSU history - along with Josh Reed in 2000 and 2001 - to post two 1,000-yard receiving seasons (2022 and 2023).

JUNIOR SEASON (2023)

Caught six passes for 132 yards vs. Florida ... Recorded 10 receptions for 171 yards and a 46-yard TD at Alabama ... Logged four catches for 121 yards and two TDs vs. Army ... Caught six passes for 89 yards and a 29-yard TD vs. Auburn ... Logged six catches for 146 yards and a 29-yard TD vs. Auburn ... Logged six catches for 146 yards and a 29-yard TD vs. Auburn ... Logged six catches for 146 yards and a 29-yard TD vs. Auburn ... Logged six catches for 130 yards and two TDs covering eight and 20 yards to to to to vorting sight and 20 yards vs. Arkansas ... Voted SEC Co-Offensive Player of the Week (with teammate QB Jayden Daniels), as he had 13 receptions for 239 yards and two first-half touchdown covering 26 and 33 yards at Missispip State; Nabers tied the LSU record for most receptions in a half, as he logged 10 catches for 188 yards in the first half, matching the first-half total of Josh Reed at Alabama in 2001... Nabers' total of 13 receptions was No. 5 in the Tigers' single-game annals ... Recorded five catches for 87 yards, including a 7-yard TD, vs. Grambling ... Started in the season opener against Florida State and recorded 6 receptions for 67 yards... Surpassed 1,500 career receving yards at LSU... Now has 19 consecutive games with a reception... Has caight 5 or more passes in a game 11 times.

MALIK NABERS' CAREER HIGHS

Receptions: 13 at Mississippi State, 2023 Receiving Yards: 239 at Mississippi State, 2023

Heceiving Yards: 239 at Mississippi State, 2023 Receiving TDs: 2, 3x - vs. Army, 2023; vs. Arkansas, 2023; at Mississippi State, 2023 Long Reception: 75 vs. Purdue, 2023 Citrus Bowl

MALIK NABERS' CAREER RECEIVING STATISTICS

TEAN	0-03	NO.	rarus	טו	Long
2021	11-6	28	417	4	67 (TD)
2022	14-11	72	1,017	3	75 (TD)
2023	10-10	72	1,284	10	48
TOTALS	35-27	172	2,718	17	75 (TD)



Javen Nicholas

Wide Receiver 5-9 · 181 · Fr. · RS New Orleans, La. (St. Augustine High School)

Joined the Tigers as a preferred walk-on in 2022 ... Speedy receiver who can also help in the return game ... Standout at St. Augustine High School in New Orleans ...Attended same high school as former LSU standouts Tyrann Mathieu and Leonard Fournette ... Fournette actually presented Nicholas with the No. 5 jersey in the spring of 2021 ... The No. 5 jersey was the same number Fournette wore during his prep days at St. Aug ... Majoring in finance

TRUE FRESHMAN SEASON (2022)

Appeared in four games ... Caught one pass for 2 yards in Citrus Bowl win over Purdue ... Returned two kickoffs for 36 yards ... Had 18-yard kickoff return vs. Southern in LSU debut and followed that with another 18-yard kickoff return in win over Mississippi State ... Also played against New Mexico.



Garrett Nussmeier

Quarterback 6-1 · 202 · So. · 2L Lake Charles, La. (Flower Mound (Texas) – Marcus High School)



• 2022 SEC Academic Honor Roll • 2021 SEC Academic Honor Roll

Enters third season with the Tigers ... Coming off an outstanding spring and has developed into an elite quarterback ... Continues to push returning starter Jayden Daniels every day in practice ... Prepares each day and each game week as if he's the starter ... Takes reps with the Is each week ... Has the "it" factor ... Vocal player on the field with a big arm and a lot of confidence ... Has the ability to extend plays with his feet ... Can make all the throws necessary to win in the SEC ... Truly a student of the game, learning the position from his dad Doug, who played quarterback in the NFL ... His dad is the quarterbacks coach for the LA Chargers ... Born in Lake Charles, Louisiana, but spent part of his childhood living in Tuscaloosa and Gainesville ... Two-time member of the SEC Academic Honor Roll in 2021 and 2022 ... Majoring in mass communications ... Graduated high school early and enrolled at LSU in the spring of 2021, taking part in spring drills ... Entered 2023 season having appeared in 11 games at LSU, completing 81-of-141 passes for 1,129 yards and 7 touchdowns.

SOPHOMORE SEASON (2023)

Entered Alabama game in fourth quarter after injury to Jayden Daniels and completed 5-of-10 passes for 53 yards ... Completed 7-of-12 passes for 89 yards, including a 51-yard TD strike to Malik Nabers, vs. Army ... Completed one of three passes for six yards at Mississippi State ... Completed 4-of-6 passes for 48 yards vs. Grambling; also scored on a 1-yard TD QB sneak.

GARRETT NUSSMEIER'S CAREER PASSING HIGHS

Pass attempts: 31 vs. Arkansas, 2021 Pass completions: 18 vs. Arkansas, 2021 Pass yards: 294 vs, Georgia, 2022 SEC Championship Game Pass TDs: 2, 2x (Last: vs. Purdue, 2023 Citrus Bowl; First: vs. Georgia, 2022 SEC Championship Game) Had intercepted: 2, 2x (Last: vs. Southern, 2022; First: vs. Arkansas, 2021) Long pass: 75 vs. Purdue, 2023 Citrus Bowl

GARRETT NUSSMEIER'S CAREER RUSHING HIGHS

Rush attempts: 2 vs. Arkansas, 2021 Rush yards: 1 vs. Grambling, 2023 Long rush: 1 vs. Grambling, 2023

GARRETT NUSSMEIER'S CAREER STATISTICS

PASSIN	G						
YEAR	G-GS	COMP	ATT	INT	YDS	TD	LONG
2021	4-0	29	57	2	329	2	33
2022	7-0	52	84	4	800	5	75 (TD)
2023	5-0	17	33	0	196	1	51
Total	16-0	98	174	6	1,325	8	75 (TD)
					-		

RUSHIN	١G			
YFAR	ΔΤΤ	VDS	тр	LONG

	~			
2021	5	-46	0	0
2022	1	-13	0	0
2023	1	1	1	1
Total	7	-58	1	1

Player Profiles

FIGHTING TIGERS



Ovie Oghoufo JACK 6-3 · 239 · Sr. · Trf.

Lathrup Village, Mich. (Harrison High School/Notre Dame/Texas)

Joined the Tigers in January of 2023 and will play his final season of college football at LSU ... Proven to be a dominant edge rusher

with 16.5 career tackles for loss and 13 sacks ... Spent first 3 years of college at Notre Dame playing for Brian Kelly ... Transferred to Texas where he played in 2021 and 2022 ... Carne to LSU with 45 games of collegiate experience, starting 20 times (all at Texas) ... Tallied 118 career tackles prior to arriving at LSU ... Joined the Tigers after starting 20 games over the past 2 seasons at Texas, including 12 of the 13 games he appeared in during the 2022 season ... Twice named to the Big 12 Commissioner's Honor Roll at Texas ... Appeared in both the 2020 ACC Championship game and later against Alabama in the CFP National Semifinal at the Rose Bowl while at Notre Dame.

SIXTH-YEAR SENIOR SEASON (2023 at LSU)

Recorded four tackles vs. Florida ... Posted five tackles at Alabama ... Logged two tackles, including 1.0 for loss (-4 yards), a forced fumble and a fumble recovery vs. Army ... Posted one tackle and one QB hurry vs. Auburn ... Recorded two tackles and one QB hurry at Missouri ... Logged three tackles at Ole Miss ... Recorded two tackles and one PBU vs. Grambling .. Posted three tackles in season opener vs. Florida State.

OVIE OGHOUFO CAREER HIGHS

Tackles: 8 vs. Oklahoma State, 2021 Tackles for loss: 2.0, 2x (Last: 2.0 vs TCU, 2022; First: at Texas Tech, 2022 Sacks: 1.0, several times (Last: vs. Rice, 2022)

OVIE OGHOUFO CAREER STATISTICS (at Notre Dame, Texas and LSU) YEAR G-GS UT AT TT TFL Sacks PBU QBH INT FF FR

2018 (at ND)	0	Re	dshir	ted –								
2019 (at ND)	9-0	1	11	12	1.0-4	1.0-4	1	3	0	0	0	
2020 (at ND)	11-0	7	3	10	1.5-9	1.5-9	2	1	0	0	0	
2021 (at UT)	12-8	21	21	42	5.5-13	2.0-7	2	2	0	0	0	
2022 (at UT)	13-12	20	34	54	8.5-22	8.5-22	3	4	0	2	0	
2023 (at LSU)	9-9	10	12	22	1.0-4	0	0	2	0	1	1	
Total	54-28	59	81	140	17.5-52	13.0-42	8	12	0	3	1	



Enrolled at LSU in January and took part in spring practice ... Another member of LSU's highly-touted group of receivers for the 2023 class ... Majoring in mass communications.

HIGH SCHOOL

Consensus 4-star receiver and one of the top players in the state of Texas ... Ranked as high as No. 33 at his position by Rivals.com ... Ranked as the nation's No. 37 receiver by ESPN.com ... As a senior, caught 72 passes for 1,091 yards and 13 touchdowns as a senior ... Also had 251 return yards on punts and kickoffs, 172 rushing yards on offense with 1,514 all-purpose yards with 19 total touchdowns ... Named first team District 7-5A Division II All-District in both 2021 and 2022 ... As a junior in 2021, caught 47 passes for 790 yards and 11 touchdowns ... Team posted a 12-2 mark in 2021 and reached the Texas 5A D-II regional finals ... In week 3 of senior season, caught 23 passes for 341 yards and 3 TDs vs. Argyle Kyle ... Standout on the track as well ... Clocked at 10.89 in the 100 meters and 23.04 in the 200.



Returning starter at linebacker for the Tigers ... Started all 14 games at linebacker in 2022, finishing second on the team in tackles with 78 ... Emerged as a potential standout on the LSU defense late in the 2021 season ... Carried that over into an outstanding spring and then reaped those benefits to in 2022 to have his best season to date ... An every-down linebacker with good speed and the ability to make plays sideline-to-sideline ... Development has flourished in his time with defensive coordinator Matt House ... Tremendous practice player and was praised as such by former LSU All-America Damone Clark ... Majoring in sport administration.

JUNIOR SEASON (2023) Posted six tackles vs. Florida ... Led LSU with 10 tackles at Alabama, including 1.0 tackle for loss (-5 yards) ... Recorded five tackles vs. Army, including 1.0 sack for a seven-yard loss ... Logged eight tackles, including 0.5 tackle for loss (-1 yard), vs. Auburn ... Posted six tackles at Missouri ... Recorded 11 tackles at Ole Miss ... Logged a career-high 12 tackles vs. Arkansas with 1.0 sack (-5 yards) and one PBU ... Recorded three tackles at Mississippi State ... Posted five tackles, 0.5 tackled for loss and his first career interception vs. Grambling ... Logged three tackles in season opener vs. Florida State.

GREG PENN'S CAREER HIGHS

Tackles: 12 vs. Arkansas, 2023 Tackles for loss: 2.5 at Arkansas, 2022 Sacks: 1.0, 2x: vs. Army, 2023; vs. Arkansas, 2023

GREG PENN'S CAREER STATISTICS

YEAR	G-GS	UT	AT	TΤ	TFL	Sacks	PBU	QBH	INT	FF	FR
2021	10-1	5	6	11	0-0	0-0	0	0	0	0	0
2022	14-14	42	36	78	6.0-15	0-0	3	3	0	0	1-0
2023	10-10	27	42	69	4.0-18	2.0-12	1	0	1	0	0
Totals	34-24	74	84	158	10.0-33	2.0-12	4	3	1	0	1-0



Harold Perkins Jr.

6-1 · 220 · Fr. New Orleans, La. (Cypress Park High School)

- · 2022 First Team All-SEC (AP)
- · 2022 Second Team All-SEC (Coaches)
- 2022 Freshman All-America (FWAA, The Athletic, College Football News)
- · 2022 True Freshman All-America (ESPN)
- · 2022 Freshman All-SEC (Coaches)
- 2022 Walter Camp National Defensive Player of the Week vs. Arkansas
- · 2022 SEC Defensive Player of the Week vs. Arkansas
- · 2022 SEC Defensive Player of the Week vs. Alabama
- 2022 SEC Freshman of the Week vs. Ole Miss
- 2022 LSU Percy E. Roberts Defensive Player of the Year
- 2022 First-Year SEC Academic Honor Roll

All-around outstanding linebacker who terrorized opposing quarterbacks during his first year with the Tigers in 2022 ... Will look to bring his game to the next level as a sophomore as an every-down player for the Tigers in 2023... Had as big an impact on LSU's 2022 SEC Western Division title as any player on the team ... Proved to be a game-plan wreaker for opposing offenses as a true freshman ... Played in all 14 games in 2022, starting 8 times ... Earned conference honors from the SEC for 3 consecutive weeks – SEC Freshman of the Week vs. Ole Miss; SEC Defensive Player of the Week vs. Alabama and Arkansas

... Named Walter Camp National Defensive Player of the Week vs. Arkansas ... Finished true freshman season with 72 tackles, 13.0 tackles for loss and 7.5 sacks ... A player who does everything really well on defense and yet is still learning to be a college linebacker ... A year ago, made plays with sheer athleticism, tracking down quarterbacks in the backfield ... Used the spring to continue his development as a college linebacker ... Has all of the tools to take his game to the next level ... Possesses tremendous speed, strength and instincts ... Makes plays in the backfield and sideline to sideline ... Difficult to block ... Established himself both on the field and in the classroom during his first year on campus, earning SEC Academic Honor Roll distinction ... Born in New Orleans, but family was forced to relocate to the Houston-area following Hurricane Katrina in 2005 ... Calls New Orleans his hometown ... Majoring in sports administration ... Wears No. 4 in 2023 after wearing No. 40 in 2022.

SOPHOMORE SEASON (2023)

Logged eight tackles, one sack (-8 yards), a forced fumble and a QB hurrry vs. Florida ... Posted eight tackles at Alabama, including a nine-yard sack ... Recorded seven tackles, including 0.5 tackle for loss (-2 yards), vs. Arny ... Logged five tackles vs. Auburn, including 10 sack (-7 yards), 2.0 tackles for loss (-9 yards), one PBU and one QB hurry ... Posted three tackles, including 1.0 tackle for loss (-3 yards), at Missouri while also recording one interception, one PBU and one QB hurry ... Recorded nine tackles, including one tackle for loss (-3 yards), at Ole Miss ... Logged five tackles vs. Including 1.0 sack (-9 yards), 1.5 tackles for loss (-11 yards) and two forced fumbles vs. Arkansas ... Recorded four tackles, 1.0 sack (-3 yards), 2.0 tackles for loss (-4 yards) and one PBU at Mississippi State ... Posted one tackle in the Grambling game, along with one PBU and one QB hurry ... Started in the season opener against Florida State and recorded five tackles.

HAROLD PERKINS' CAREER HIGHS

Tackles: 10 vs. Georgia, 2022 SEC Championship Game Tackles for Loss: 3.0 at Arkansas, 2022 Sacks: 3.0 at Arkansas, 2022 OB hurries: 3, 2x (Last: vs. Alabama, 2022; First: vs. Ole Miss, 2022) Interceptions: 1, 2x - at Missouri, 2023; at Auburn, 2022 Pass Breakups: 1, 6x (Last: vs. Auburn, 2023; First: vs. Alabama, 2022) Forced Fumble: 2, 2x (vs. Arkansas, 2023; at Arkansas, 2022) Fumble Recovery: 0

HAROLD PERKINS' CAREER STATISTICS

YEAR	G-GS	UT	AT	TT	TFL	SACKS	PBU	QBH	INT	FF	FR
2022	14-8	39	33	72	13.0-75	7.5-59	2	14	1–3	4	0
2023	10-10	32	24	56	10.0-49	5.0-36	4	4	1-0	3	0
Totals	24-18	71	57	128	23.0-124	12.5-95	6	18	2-3	7	0

FIGHTING TIGERS Player Profiles



6-6 · 227 · Fr. · HS Fort Worth, Texas (North Crowley)

HIGH SCHOOL

A consensus 4-star prospect and one of the nation's top tight ends in the Class of 2023 ... Ranked as the nation's No. 6 tight end prospect and No. 55 overall for the state of Texas by On5... Had breakout season in 2022, catching 49 passes for 951 yards and 16 Tbs at North Crowley ... As a junior, had 277 receiving yards and a pair of TDs ... Finished high school career with 85 receptions for 1,326 yards and 21 TDs ... Excels in track and field as well ... Won District 1-5A meet in the discus in 2021 with a throw of 143-9 and finished third in the shot put at 46-6... District champ in the shot put and finished second in the discus in 2022. ... Finished seventh in the 2022 Texas 5A state outdoor meet in the shot put with a toss of 52-09 ... Had a personal record of 54-10 feet in the shot put at the 2022 Texas UIL 5A Region meet, finishing second overall ... Advanced to 5A state meet in 2022 in the discus with a personal record throw of 160-10 ... Played at Brewer High School before transferring to North Crowley as a senior.



HIGH SCHOOL

One of the top players in the state of Louisiana for the Class of 2023 ... Consensus 4-star wide receiver according to On3 ... Ranked as high as the nation's No. 18 wide receiver prospect by 247Sports.com ... Caught 61 passes for 1,097 yards and 14 TDs as a senior at St. James High School ... Averaged 18.0 yards per catch in leading St. James to the Division III non-select semifinals ... Selected to Baton Rouge Advocate All-Metro Team for Class 3A and below following 2022 season ... First team Class 3A All-State in 2022 ... Played at Ascension Catholic before transferring to St. James High School for his senior season ... Ran for 897 yards and 14 TDs as a sophomore at Ascension Catholic ... Clocked at 10.94 in the 100 and 21.7 in the 200 on the track ... At the 2021 LHSAA Outdoor Meet, finished second in the 200 meters (22.50) and second in the 100 (11.14).



· 2022 Freshman All-SEC (Coaches)

Enters third season with the Tigers after joining the team as a walk-on in the fall of 2021... Emerged as LSU's starting placekicker during camp last year and converted 10-of-14 field goals and 55-of-57 pointafter attempts in the 2022 season ... Earned 2022 Freshman All-SEC honors ... Strong leg with the ability to kick 50-yard field goals ... Outstanding accuracy ... Majoring in entrepreneurship.

SOPHOMORE SEASON (2023)

Booted a 28-yard field goal vs. Florida ... 2-for-2 in field goals vs. Army, covering 35 and 32 yards ... 2-for-2 in field goals vs. Auburn, covering 30 and 35 yards ... Made two field goals at Mississouri, including a career-best 48-yarder and a 29-yardf eld goal with five seconds remaining to lift LSU to 34-31 win over Arkansas; also kicked a 24-yard FG in the game ... 2-for-2 in FGs at Mississippi State, covering 22 and 41 yards ... 9-for-9 in PATs in Grambling game ... 1-for-1 in field goal attempts in season opener against Florida State when he connected on a 36-yard field goal to put LSU ahead 17-14 heading into halftime.

DAMIAN RAMOS' CAREER HIGHS

Field Goals: 2, 6x (Last: vs. Army, 2023; First: vs. Arkansas, 2022) Field Goals Attempted: 3 at Missouri, 2023 Long Field Goal: 48 at Missouri, 2023 PATs: 9 vs. Grambling, 2023 PATs Attempted: 9 vs. Grambling, 2023 Points Scored: 14 vs. Army, 2023

DAMIAN RAMOS' FIELD GOALS

In Tiger Stadium: 11-of-13 In Road Games: 8-of-11 In Neutral Site Games: 3-of-5 On Natural Grass: 14-of-19 On Turf: 7-of-10

2

1

DAMIAN RAMOS' CAREER STATISTICS

YEAR	G	FGM-FGA	<20	20-29	30-39	40-49	50+	LONG	PAT	POINTS
2022	14	10-14	0-0	2-2	6-9	2-3	0-0	47	55-57	85
2023	10	12-15	0-0	5-6	5-5	2-3	0-1	48	59-59	95
Totals	24	22-29	0-0	7-8	11-14	4-6	0-1	48	114-116	180



· 2022 SEC Academic Honor Roll

Enters second year at LSU after transferring from East Carolina in the summer of 2022 ... LSU's starting long snapper for punts and placekicks ... Appeared in all 14 games for the SEC Western Division Champion Tigers as a sophomore in 2022 ... Prior to LSU, served as East Carolina's long snapper as he helped the Pirates to a 7-5 mark and a berth in the Military Bowl in 2021 ... Entering 2023 season, college career included 26 games with 239 total special teams snaps (105 punts, 134 placekicks) ... Excellent student ... Named to the 2022 SEC Academic Honor Roll ... Also earned a spot on the Dean's List at LSU during the summer of 2022 ... Took part in LSU's Study Abroad program in May of 2023 when he joined 10 of his teammates on a 10-day trip to Senegal ... Majoring in management.



Enters third season with the Tigers in 2023 ... Has shown steady improvement in each of his 2 previous seasons at LSU ... Versatile defensive back who can play either safety or the nickel position ... Ability to make plays all over the secondary ... Ball hawk with a knack for locating the football ... Can cover and tackle with equal ability ... Also a special teams contributor ... Uncle is former LSU standout linebacker Trev Faulk and is also related (cousin) to former Tiger All-America Kevin Faulk ... Older brother Shakeir was a standout at Northwestern State and played three seasons in the CFL ... Appeared in 4 games with a pair starts at safety as a true freshman in 2021 ... Majoring in sports administration.

SOPHOMORE SEASON (2023)

Logged four tackles, 0.5 tackle for loss (-5 yards) and a PBU vs. Florida ... Posted six tackles and one PBU at Alabama ... Recorded one tackle vs. Army ... Logged one tackle vs. Auburn ... Posted three tackles at Missouri ... Recorded career-best seven tackles, including two tackles for loss (-2 yards, at Ole Miss ... Logged one tackle vs. Arkansas ... Posted three tackles and 1.0 tackle for loss (-1 yard) at Mississippi State ... Recorded three tackles in season opener vs. Florida State.

SAGE RYAN'S CAREER HIGHS

Tackles: 7 at Ole Miss, 2023 Tackles for Ioss: 2.0 at Ole Miss, 2023 Sacks: 0 Interceptions: 0 Passes Defended: 1, 5x (Last: vs. Florida, 2023; First: vs. Florida, 2021) Fumble Recoveries: 2 vs. Southern, 2022 Forced Fumbles: 1, 2x (Last: vs. Alabama, 2022; First: vs. Tennessee, 2022)

SAGE RYAN'S CAREER STATISTICS

YEAR	G-GS	UT	AT	TT	TFL	Sacks	PBU	QBH	INT	FF	FR
2021	4-2	2	4	6	0-0	0-0	2	0	0	0	0
2022	14-1	13	10	23	0-0	0-0	1	1	0	2	2-0
2023	10-7	16	13	29	3.5-8	0-0	2	0	0	0	0
Totals	28-10	31	27	58	3.5-8	0-0	5	1	0	2	2-0



FIGHTING TIGERS

2021 First Team All-Southland Conference (at McNeese) 2020 First Team All-Southland Conference (at McNeese)

Transfer safety who joined the Tigers following the spring semester in 2023 ... Spent four years at McNeese before transferring to Marshall in the spring of 2022 ... Entered 2023 season with 55 career appearances (43 at McNeese, 12 at Marshall) with 48 starts (38 at McNeese, 10 at Marshall) ... Entered 2023 season with 232 career tackles to go with 7 interceptions and 22 pass breakups ... Played against LSU in Tiger Stadium in 2021 when the Tigers hosted McNeese. ... Advocates for children who have speech impediments ... Has had a nearly life-long battle with stuttering.

SUPER SENIOR SEASON (2023 at LSU)

Logged five tackles vs. Florida ... Posted eight tackles at Alabama ... Recorded three tackles, two INTs and one PBU vs. Army ... Logged five tackles vs. Auburn ... Posted six tackles at Missouri ... Recorded career-high 14 tackles at Ole Miss ... Logged seven tackles, 0.5 tackle for loss (-1 yard) and one interception vs. Arkansas ... Posted four tackles and one PBU at Mississippi State ... Recorded five tackles in starting role vs. Gramblng ... Started against Florida State in the season opener and recorded five tackes.

ANDRE SAM'S CAREER HIGHS

Tackles: 14 at Ole Miss, 2023 (at LSU) Tackles for Loss: 2.0 at James Madison, 2022 (at Marshall) Sacks: 0.5 vs. Lamar, Spring 2021 (at McNeese) Interceptions: 2, 2x: vs. Army, 2023; vs. Sam Houston State, Spring 2021 (at McNeese) Pass Breakups: 3 vs. Sam Houston State, 2019 (at McNeese)

ANDRE SAM'S CAREER STATISTICS

YEAR	G-GS	UT	AT	TT	TFL	SACKS	PBU	QBH	INT	FF	FR
2018 McNeese	3-0	5	1	6	0	0	0	0	0	0	0
2019 McNeese	12-12	37	14	51	2.0-4	0	7	0	1-0	0	0
2020 McNeese	7-5	30	22	52	1.5-4	0.5-2	5	0	3-51	1	0
2021 McNeese	11-11	48	16	64	1.0-2	0	7	0	1-23	0	0
2022 Marshall	12-10	32	21	53	5.5-11	0	8	1	1-0	0	1-20
2023 LSU	10-10	35	27	62	1.0-2	0	3	0	3-60	0	0
McNeese Totals	33-28	120	53	173	4.5-10	0.5-2	19	0	5-74	1	0
Marshall Totals	12-10	32	21	53	5.5-11	0	8	1	1-0	0	1-20
LSU Totals	10-10	35	27	62	1.5-2	0	3	0	3-60	0	0
College Totals	55-48	187	101	288	11.0-23	0.5-2	30	1	9-134	1	1-20

6



Shelton Sampson Jr.

Wide Receiver 6-3 · 187 · Fr. · HS Baton Rouge, La. (Catholic)

HIGH SCHOOL

Standout wide receiver at Catholic High School in Baton Rouge where he finished his prep career as the most accomplished player at his position in school history ... One of the top receiver prospects in the Class of 2023 ... Rated with 4-stars and No. 36 overall and No. 6 at his position in the On3 Composite ... Ranked as high as No. 23 overall nationally and the No. 4 wide receiver by On3 ... Ranked No. 41 nationally by ESPN.com ... Capped his prep career with 140 receptions for 2,495 yards and 31 touchdowns ... Ranks No. 1 in school history in receptions, receiving yards and TDs ... As a senior, caught 79 passes for 1,152 yards and 18 TDs becoming only the third player in Catholic history to reach 1,000 receiving yards in a season ... First team 5A All-State as both a junior and senior ... Named to 2022 Class 5A/4A. All-Metro Football Team for Baton Rouge ... Hauled in 40 passes for 932 yards and 8 TDs as a junior ... Scored 192 points during his high school career, which ranks No. 7 all t-time in school history ... for years at Catholic, team went a combined 44-6 with two Louisiana Division I State Championships, three appearances in the state championship game and a pair of district titles ... High school teammates with LSU offensive lineman Emery Jones Jr ... Invited to participate in Under Armour All-America game ... His dad Shelton Sampson was a standout running back at Northwestern State from 2002-05.





6-5 · 290 · Jr. · Trf. Toronto, Ontario (The Loomis Chaffee School/Arizona)

Tremendous all-around athlete who joins the Tigers after transferring from Arizona ... Spent three years at Arizona, appearing in 24 games with 10 starts ... Standout basketball player as well ... Member of Canada's UI6 National Team in 2017, winning a silver medal at the FIBA UI6 Americas Championship in Argentina ... Born in Canada ... Played high school football at the Loomis Chaffee School in Windsor, Connecticut ... Dad Kevin Shand played college basketball at Duquesne, was a member of the Canadian National Team and played professionally overseas.

JUNIOR SEASON (2023 at LSU)

Posted two tackles, 1.0 sack (-1 yard) and a PBU vs. Florida ... Logged 1.0 sack (-3 yards) at Alabama ... Recorded one tackle vs. Army ... Posted six tackles, 1.5 tackles for loss (-1 yard) and a PBU vs. Auburn ... Logged one tackle and a 0.5 tackle for loss at Ole Miss ... Recorded one tackle vs. Arkansas ... Posted one tackle for loss (-5 yards) at Missisippi State.

PARIS SHAND'S CAREER HIGHS (at Arizona)

Tackles: 5 vs. San Diego State, 2022 Tackles for Loss: 1.5, 2x (Last: vs. Mississippi State, 2022) Sacks: 1.5 vs. Mississippi State, 2022

PARIS SHAND'S CAREER STATS (2020-22 at Arizona; 2023 at LSU)

YEAR	G-GS	UT	AT	TΤ	TFL	Sacks	PBU	QBH	INT	FF	FR
2020	4-0	2	0	2	1.0-2	1.0-2	0	0	0	0	0
2021	11-3	8	8	16	2.0-7	1.5-6	0	2	0	0	0
2022	9-7	12	11	23	2.5-15	2.5-15	0	0	0	2	1-0
2023	10-0	5	9	14	5.0-10	2.0-4	2	0	0	0	0
Totals	34-10	27	28	55	10.5-34	4 7.0-27	2	2	0	2	1-0



• 2021 Freshman All-America (Football Writers Association of America) • 2021 Freshman All-SEC

Enters third season with the Tigers ... One of the nation's top defensive linemen despite missing all but one quarter of the 2022 season ... Fully recovered and enters 2023 with no limitations ... Injured knee in first quarter of 2022 season-opener against Florida State ... Used his time off the field to serve as a mentor to the defensive linemen ... Despite injury, was still involved in every aspect of the team and serves as a team leader and an ambassador for the program ... Redshirted in 2022 ... Was in position for a breakout season in 2022 after earning Freshman All-America honors in 2021 ... The most imposing player on the LSU roster ... Extremely hard worker in all areas of the game – practice field, weight room and film room ... Strong, quick off the ball, and difficult to block ... Rarely gets beat 1-on-1 and often requires the attention of more than one offensive lineman ... Brings a great attlude to work each day ... Has the desire to be a great player ... Looked like an NFL veteran from the first time he stepped on campus ... Rated as the nation's top prep defensive lineman for the Class of 2021 ... Enrolled at LSU early and took part in spring practice prior to his rookie season ... First player in LSU history to wear No. 0 ... Recorded 19 tackles, 5.0 tackles for loss and 4.0 sacks as a true freshman in 2021 ... Majoring in interdisciplinary studies.

SOPHOMORE SEASON (2023)

Posted one tackle vs. Florida ... Logged one tackle at Alabama ... Recorded three tackles vs. Army, including 0.5 tackle for loss (-2 yards) ... Posted one tackle vs. Auburn ... Registered four tackles and 1.0 sack at Missouri (-6 yards), along with one PBU and one QB hurry ... Logged two tackles and a 0.5 tackle for loss at Ole Miss ... Recorded two tackles vs. Arkansas ... Posted two tackles, one PBU and one QB hurry at Mississippi State ... Made 2023 season debut vs. Grambling, recording one tackle for loss (-2 yards).

MAASON SMITH'S CAREER HIGHS

Tackles: 6 vs. McNeese, 2021 Tackles for loss: 3.5 vs. McNeese, 2021 Sacks: 3.0 vs. McNeese, 2021 QB Hurries: 1, 3x (Last: at Missouri, 2023; First: at Ole Miss, 2021)

MAASON SMITH'S CAREER STATISTICS

YEAR	G-GS	UT	AT	TT	TFL	Sacks	PBU	QBH	INT	FF	FR
2021	9-4	13	6	19	5.0-29	4.0-25	0	1	0	0	0
2022	1-1	0	0	0	0	0	0	0	0	0	0
2023	9-9	6	11	17	3.0-10	1.0-6	2	2	0	0	0
Totals	19-14	19	17	36	8.0-39	5.0-31	2	3	0	0	0



Omar Speights

6-1 · 235 · Sr./Trf. Philadelphia, Pa. (Crescent Valley HS/Oregon State)

· 2022 First Team All-Pac 12 (Coaches)

- · 2022 Second Team All-Pac 12 (AP)
- · 2019 Freshman All-America (USA Today, FWAA, The Athletic)
- · 2019 Pac-12 Freshman of the Week vs. Washington

Standout linebacker who will factor heavily into LSU's defensive plans in 2023 ... Joined the Tigers in the spring of 2023 after transferring from Oregon State ... Went through spring drills and gained immediate respect from his teammates ... Emerged from spring as a player who will be a difference-maker for LSU this season as well as one who established himself as a team leader ... Four-year starter at linebacker at Oregon State ... First team All-Pac 12 in 2022 after leading Oregon State to a 10-win season ... Freshman All-America in 2019 ... Appeared in 45 games during his 4 years at Oregon State, starting 39 times ... Racked up 308 tackles, 25.0 tackles for loss and 5 sacks ... Graduated from Oregon State in December of 2022 with a degree in business administration ... Born and raised in Philadelphia, Pennsylvania ... His brother Jeromy also played football at Oregon State.

LSU

FIGHTING TIGERS Player Profiles

SENIOR SEASON (2023 at LSU)

Posted team-high 13 tackles and a QB hurry vs. Florida ... Logged five tackles at Alabama ... Led the Tigers with nine tackles vs. Army ... Recorded eight tackles vs. Auburn, tying for the team lead ... Posted four tackles at Ole Miss ... Logged one tackle vs. Grambling ... Started in the season opener against Florida State and recorded a team-high 8 tackles in his first career game for LSU.

OMAR SPEIGHTS' CAREER HIGHS

Tackles: 18 vs. Washington, 2019 Tackles for Loss: 2.0, 2x (Last: vs. Florida, 2022 Las Vegas Bowl) Sacks: 1.0, 4x (Last: vs. Utah State, 2021 LA Bowl) Interceptions: 1, 3x (Last: at Washington State, 2021) Fumble Recovery: 1, 2x (Last: at USC, 2021)

OMAR SPEIGHTS' CAREER STATISTICS

YEAR	G-GS	UT	AT	TT	TFL	SACKS	PBU	QBH	INT	FF	FR
2019 (OSU)	12-6	43	30	73	7.5-30	3.5-21	3	2	1-3	0	1
2020 (OSU)	7-7	32	31	63	4.5-8	1.0-2	0	0	0	0	0
2021 (OSU)	13-13	33	56	89	5.0-13	0.5-2	1	2	24	0	1
2022 (OSU)	13-13	39	44	83	8.0-21	0-0	1	4	0	0	0
2023 (LSU)	7-7	15	33	48	0-0	0-0	0	1	0	0	0
Totals	52-46	162	194	356	25.0-72	5.0-25	5	9	3–1	0	2



—— Ashton Stamps

Cornerback 6-0 · 167 · Fr. · HS Harvey, La. (Archbishop Rummel)

TRUE FRESHMAN SEASON (2023)

Posted one tackle vs. Florida ... Made first career LSU start at Ole Miss and logged six tackles ... Recorded two tackles and one PBU vs. Grambling.



LJ Bradyn Swinson Edge/Jack 6-4 · 233 · Jr. · Trf. Douglasville, Ga. (Chapel Hill HS/Oregon)

Talented edge rusher who joined the Tigers after transferring from Oregon ... Signed with the Tigers in December of 2022 ... Spent 3 years at Oregon, appearing in 30 games with 1 start ... Highly-recruited prospect in the Class of 2020 ... Earned Pac-12 Defensive Lineman of the Week for his performance in Oregon's win over Ohio State in 2021.

JUNIOR SEASON (2023 at LSU)

Recorded three tackles vs. Florida, along with 1.0 sack (-3 yards), one forced fumble, one PBU and one QB hurry ... Posted three tackles and two QB hurries at Alabama ... Logged five tackles, one tackle for loss (-2 yards) and one PBU vs. Army ... Posted four tackles, including one for -12 yards, vs. Auburn ... Recorded two tackles, 1.0 sack (-10 yards) and a forced fumble at Missouri; the sack came on a thirdand-six play at the LSU 46 with under two minutes remaining in the game and LSU holding a threepoint lead ... Posted three tackles, 0.5 tackle for loss (-1 yard), one PBU and one QB hurry vs. Arkansas ... Started at Mississippi State and recorded three tackles, one PBU and one QB hurry ... Provided one tackles and one QB hurry vs. Grambling ... Played in the season opener against Florida State and recorded 5 tackles, including one for a loss.

BRADYN SWINSON'S CAREER HIGHS

Tackles: 5, 4x (Last: vs. Army, 2023) Sacks: 1, 5x (Last: vs. Florida, 2023)

BRADYN SWINSON'S CAREER STATS

YEAR	G-GS	UT	AT	ΤТ	TFL	Sacks	PBI	U QBH	INT	FF	FR
2020 (Oregon	7-0	2	1	3	0	0	1	0	0	0	0
2021 (Oregon)	11-1	14	10	24	4.0-24	3.0-23	2	0	0	1	0
2022 (Oregon)	12-0	5	З	8	1.5-3	0	0	0	0	0	0
2023 (LSU)	10-1	11	18	29	5.5-34	2.0-13	4	8	0	2	0
Totals	40-2	32	32	64	11.0-61	5.0-36	7	8	0	3	0



—— Mason Tavlor

Tight End 6-5 · 245 · So./1L Plantation, Fla. (St. Thomas Aquinas High School)

2022 Freshman All-SEC (Coaches, AP)
 2022 SEC Freshman of the Week vs. Alabama
 2022 SEC First-Year Academic Honor Roll

Outstanding young talent who made an immediate impact during his first season at LSU ... Goes into sophomore season as one of the nation's top tight ends after earning Freshman All-SEC honors in 2022 ... Entered 2023 season ranked second on LSU's all-time single-season list for receptions (38) and No. 3 in receiving yards (414) by a tight end ... Made Tiger Stadium erupt when he hauled in a 2-point conversion in overtime in LSU's 32-31 win over Alabama ... Does everything well on the football field ... Makes catches with ease, tremendous as a blocker in the running game especially when it comes to providing downfield blocks for a scrambling Jayden Daniels ... Comes from a football family as he dad Jason played 15 years in the NFL and is in the Pro Football Hall of Fame ... His uncle Zach Thomas is also a former NFL standout ... His brother Isaiah plays football at Arizona ... Last year, head coach Brian Kelly said of Mason Taylor, "we hit a home run with Mason Taylor. He's been outstanding. I've been blessed. I've had some great tight ends. I've got seven of them right now who are active in the NFL And Mason Taylor is as good as any freshman tight end that I've had."... Named to First-Year SEC Academic Honor Roll for the 2022-23 academic year ... Majoring in general business.

SOPHOMORE SEASON (2023)

Caught one pass for 18 yards vs. Florida ... Three catches for 19 yards at Alabama ... Caught one pass for 11 yards vs. Army ... Two receptions for 18 yards vs. Auburn ... Caught four passes for 27 yards at Missouri, including one for a three-yard TD ... Recorded five receptions for 61 yards at Ole Miss ... Caught three passes for 33 yards vs. Arkansas ... Started in the season opener against Florida State and tallied four receptions for 39 yards.

MASON TAYLOR'S CAREER HIGHS

Receptions: 6 vs. Georgia, 2022 SEC Championship Game Receiving Yards: 88 vs. Purdue, 2023 Citrus Bowl Receiving TDs: 1, 4x (Last: at Missouri, 2023; First: vs. Ole Miss, 2022) Longest Reception: 38 vs. Ole Miss, 2022

MASON TAYLOR'S CAREER RECEIVING STATISTICS

YEAR	G-GS	REC.	YDS.	TD	LONG
2022	14-13	38	414	3	38 (TD)
2023	9-9	26	236	1	22
TOTAL	23-22	62	640	4	38 (TD)



A big-play threat in LSU's passing game ... Big target for the Tigers who possesses tremendous speed and great hands ... Creates mismatches with cornerbacks due to his size ... Outstanding leaping ability and rarely gets beat on a 50-50 ball ... A natural athlete who also excelled in basketball in high school ... Turned down opportunity to play Division I basketball at a number of schools to attend LSU ... Majoring in sport administration.

JUNIOR SEASON (2023)

Caught six passes vs. Florida for a career-best 150 yards and two TDs covering 37 and seven yards ... Three catches for 36 yards at Alabama ... Caught three passes for 122 yards vs. Army, including a career-long 86-yard TD reception and an eight-yard score ... Recorded two catches for seven yards vs. Auburn ... Logged four receptions for 66 yards, including a 42-yard touchdown Caught eight passes for 124 yards and three TDs at Ole Miss covering 20, 11 and 34 yards ... Recorded five catches for 133 yards and two TDs - each one covering 49 yards - vs. Arkansas ... Logged seven receptions for 60 yards at Mississippi State ... Caught six passes for 78 yards and two TDs (covering 26 and 10 yards) vs. Grambling ... Started in the season opener against Florida State and recorded 7 receptions for 142 yards and a touchdown... Both his yards and receptions marked a carrer-high... 142 receiving yards was the fourth most by an LSU player in a season opener; it was also the first 100-yard game of his career.

BRIAN THOMAS' CAREER HIGHS

Receptions: 8 at Ole Miss, 2023 Receiving Yards: 150 vs. Florida, 2023 Receiving TDs: 3 at Ole Miss, 2023 Longest Reception: 86 vs. Army, 2023

BRIAN THOMAS' CAREER RECEIVING STATISTICS

YEAR	G-GS	REC.	YDS.	TD	LONG
2021	12-9	28	359	2	42 (TD)
2022	13-6	31	361	5	57 (TD)
2023	10-9	51	918	13	86 (TD)
TOTAL	35-24	110	1.638	20	86 (TD)

Player Profiles FIGHTING TIGERS



Peyton Todd

6-5 · 240 · So. · Sqd. West Monroe, La. (West Monroe HS)

2021 SEC Academic Honor Roll

Two-year squad member for the Tigers heading into 2023 ... Redshirted as a true freshman in 2021 and then served as the backup punter to Jay Bramblett in 2022 ... LSU's backup holder on placekicks as well ... Appeared in 1 game during his career (vs. Purdue in the 2023 Citrus Bowl) ... Named to 2021 SEC Academic Honor Roll ... Majoring in Animal Science.

REDSHIRT FRESHMAN SEASON (2022)

Served as LSU's backup punter and holder for placekicks ... Played in 1 game, holding on a point-after touchdown in the Citrus Bowl win over Purdue.



25 Javien Toviano ^{Cornerback} 6-1 · 19 · Fr. · HS Arlington, Texas (Martin)

Enrolled at LSU in January and took part in spring drills ... One of the nation's top cornerbacks in the Class of 2023 ... Majoring in mechanical engineering.

TRUE FRESHMAN SEASON (2023)

Posted 11 tackles, one fumble recovery and one PBU vs. Florida ... Made first career LSU start at Alabama and recorded seven tackles ... Posted one tackle vs. Army ... Logged one tackle vs. Auburn ... Recorded two tackles at Mississippi State ... Posted two tackles vs. Grambling in Week 2.



DJ Charles Turner III

6-4 · 295 · Sr. · 3L Canton, Ohio (IMG Academy)

• 2023 SEC Offensive Lineman of the Week vs. Florida

- 2023 Outland Trophy National Player of the Week vs. Auburn
- · LSU Graduate (Interdisciplinary Studies), May 2023

Veteran offensive lineman who has developed tremendously under offensive line coach Brad Davis ... One of the top centers in the SEC going into 2023 ... Versatile player with the ability to play multiple positions on the offensive line if necessary ... Team leader ... Started 12 games at center for the Tigers in 2022 with LSU going 9-3 in those games ... Took over at center in 2022 after serving as a backup at the position in 2021... Very athletic player with complete understanding of the center position ... entered 2023 season having appeared in 27 games at LSU, starting 13 times (12 at center, 1 at right tackle) ... Graduated in May of 2023 with a degree in interdisciplinary studies.

SENIOR SEASON (2023)

LSU's starting center in Weeks 1-10 vs. Florida State, Grambling, Mississippi State, Arkansas, Ole Miss, Missouri, Auburn, Army, Alabama and Florida ... Named SEC Offensive Lineman of the Week after the Florida game, as he helped pave the way for a 329-yard, four-touchdown rushing attack; the Tigers averaged 9.4 yards on 35 carries ... Named 2023 Outland Trophy National Player of the Week for the Auburn game, as he was the catalyst on an offensive line that pushed LSU to average 8.5 yards per play and 6.1 yards per rush in the victory.



uu West Weeks

Linebacker 6-2 · 238 · Jr./1L Watkinsville, Ga. (Oconee County High School/Virginia)

Enters second season at LSU in 2023 after transferring from Virginia ... Is joined on the LSU roster by his brother, Whit ... Whit signed with the Tigers in December of 2022 and enrolled at LSU in January ... Appeared in 14 games in his first year with the Tigers after playing in 11 games as a true freshman at

... Appeared in 14 games in his first year with the Tigers after playing in 11 games as a true freshman at Virginia in 2021... His dad, David, was a three-year starter on the offensive line for Georgia from 1991-95

... Joined 10 of his teammates for LSU's Study Abroad program in May of 2023 that saw the group travel to Senegal for a 10-day trip ... Majoring in entrepreneurship.

JUNIOR SEASON (2023)

Posted one tackle vs. Florida ... Recorded two tackles at Mississippi State ... Logged a team-high six tackles in win over Grambling.

WEST WEEKS CAREER HIGHS

Tackles: 8 vs. Pittsburgh, 2021 Tackles for loss: 2.0 vs. New Mexico, 2022 Sacks: 1.0, 2x (Last: vs. New Mexico, 2022; First: vs. Virginia Tech, 2021) Interceptions: 0 Pass Breakups: 2 vs. Pittsburgh, 2021

WEST WEEKS CAREER STATISTICS (2021 at Virginia: 2022-23 at LSU)

YEAR	G-GS	UT	AT	ΤТ	TFL	Sacks	PBU	QBH	INT	FF	FR
2021 Virginia	11-1	15	16	31	1.0-14	1.0-14	5	2	0	0	1-0
2022 LSU	14-0	15	13	28	3.0-4	1.5-3	0	0	0	1	0
2023 LSU	10-0	1	10	11	0	0	0	0	0	0	0
Virginia Totals	11-1	15	16	31	1.0-14	1.0-14	5	2	0	1	1-0
LSU Totals	24-0	16	23	39	3.0-4	1.5-3	0	0	0	0	0
College Totals	35-1	31	39	70	4.0-18	2.5-17	5	2	0	0	1-0



Whit Weeks Linebacker 6-3 · 217 · Fr. · HS Watkinsville, Ga. (Oconee County)

Enrolled at LSU in January and participated in spring practice ... Older brother West is also a linebacker for the Tigers ... Returned an interception for a touchdown in the spring game ... Dad played football at Georgia ... Majoring in entrepreneurship.

TRUE FRESHMAN SEASON (2023)

Logged three tackles vs. Army ... Posted one tackle vs. Auburn ... Recorded five tackles, including one tackle for loss (-2 yards), at Missouri ... Logged nine tackles at Ole Miss with 1.5 tackles for loss and two QB hurries ... Posted nine tackles vs. Arkansas, including 0.5 sack (-4 yards) and one QB hurry ... Made first career start at Mississippi State and led team with eight stops while adding one QB hurry ... Logged four tackles vs. Grambling.



Laterrance Welch

6-1 · 191 · So./1L Lafayette, La. (Acadiana High School)

Talented cornerback who saw action in 13 games as a true freshman ... Most of his playing time came on special teams ... Had a great spring and has positioned himself for additional playing time in 2023 ... Tremendous in coverage and a good tackler ... Proven in practice to be difficult to throw on ... Does a good job of reading the ball and reacting on the pass ... Majoring in sport administration.

SOPHOMORE SEASON (2023)

Posted one tackle vs. Florida ... Logged four tackles, 0.5 tackle for loss (-1 yard) and one PBU at Ole Miss ... Recorded one tackle at Mississippi State ... Posted one tackle in Week 2 vs. Grambling.

LATERRANCE WELCH'S CAREER HIGHS

Tackles: 2 vs. Southern, 2022 Tackles for loss: 0.5 at Ole Miss, 2023 Sacks: 0 Interceptions: 0

LATEF	LATERRANCE WELCH'S CAREER STATISTICS											
YEAR	G-GS	UT	AT	TΤ	TFL	Sacks	PBU	QBH	INT	FF	FR	
2022	13-0	4	0	4	0-0	0-0	0	0	0	0	0	
2023	7-0	2	5	7	0.5-1	0-0	1	0	0	0	0	
Totals	20-0	6	5	11	0.5-1	0-0	1	0	0	0	0	



58 Fitzgerald West Jr. Defensive Tackle 6-2 · 300 · Fr./RS Lafayette, La. (Lafayette Christian Academy)

Enters second year with the Tigers after seeing action on both sides of the ball as a true freshman in 2022 ... Goes into redshirt freshman season playing defensive tackle ... Helped fill in where needed when injuries hurt depth on the offensive and defensive lines last season ... Played a total of 5 games ... Saw action on offensive line against Southern and played on defensive line against New Mexico and Purdue ... Other action came on special teams vs. Mississippi State and UAB ... Joined the Tigers after a standout career on both sides of the ball at Lafayette Christian Academy ... Took part in LSU's Study Abroad program in May of 2023 when he joined 10 of his teammates on a 10-day trip to Senegal ... Majoring in management.

REDSHIRT FRESHMAN SEASON (2023)

Posted one tackle vs. Army ... Logged one tackle vs. Grambling.

FITZGERALD WEST'S CAREER HIGHS

Tackles: 1, 3x: vs. Army, 2023; vs. Grambling, 2023; vs. Purdue, 2023 Citrus Bowl Tackles for Loss: 0 Sarks: 0

FITZGERALD WEST'S CAREER STATISTICS

YEAR	G-GS	UT	AT	TT	TFL	Sacks	PBU	QBH	INT	FF	FR
2022	5-0	1	0	1	0-0	0-0	0	0	0	0	0
2023	2-0	0	2	2	0-0	0-0	0	0	0	0	0
Total	7-0	1	2	3	0-0	0-0	0	0	0	0	0



Quency Wiggins Defensive End 6-6 · 265 · Fr./RS

Baton Rouge, La. (Madison Prep)

Defensive end prospect with huge upside ... Has all of the measurables and traits necessary to be a dominant defensive end for the Tigers – size, strength, work ethic, and determination to be great ... Showed a glimpse of what his future may hold with an outstanding performance vs. Purdue in the Citrus Bowl ... Had 4 tackles in bowl victory ... As a true freshman learned from some of the best at his position, working alongside the likes of BJ Ojulari and Ali Gaye each day in practice ... Local product who was a standout at Madison Prep in Baton Rouge ... Majoring in general business.

SOPHOMORE SEASON (2023)

Posted one tackle vs. Army.

TRUE FRESHMAN SEASON (2022)

Appeared in 5 games ... Recorded 5 tackles, including a career-best 4 in win over Purdue in the Citrus Bowl ... Made LSU debut in win over Mississippi State ... Had first career tackle the following week in win over New Mexico ... Also played against Auburn and Tennessee ... Enrolled at LSU in January of 2022 and took part in spring practice.

QUENCY WIGGINS' CAREER HIGHS

Tackles: 4 vs. Purdue, 2023 Citrus Bowl Tackles for loss: 0 Sacks: 0

QUENCY WIGGINS' CAREER STATISTICS

YEAR	G-GS	UT	AT	TΤ	TFL	Sacks	PBU	QBH	INT	FF	FR
2022	5-0	3	2	5	0-0	0-0	0	0	0	0	0
2023	3-0	1	0	1	0-0	0-0	0	0	0	0	0
Totals	8-0	4	2	6	0-0	0-0	0	0	0	0	0



L Josh Williams Running Back

5-9 · 200 · Sr. · 3L Houston, Texas (The Kinkaid School)

2023 Jason Witten Collegiate Man of the Year Award Semifinalist
 LSU Graduate (Marketing) – December, 2022
 2022 SEC Academic Honor Roll
 2021 SEC Academic Honor Roll
 2020 SEC Academic Honor Roll

Former walk-on to the team that has since earned a scholarship and become one of the top running backs on the LSU roster ... Enters fifth year with the Tigers in 2023 ... Has worked his way up from the scout team when he first arrived on campus to being one of the leading rushers for the Tigers ... Joined the team as a walk-on in 2019 and was awarded a scholarship after preseason camp in 2020 ...Turned down offers to some smaller Division I schools to attend LSU, a team that he was a huge fan of growing up ... Has proven to be a dependable back, both running the ball or in pass protection ... Equally as accomplished in the classroom, earning SEC Academic Honor Roll honors three times ... Graduated in December of 2022 with a marketing degree and with a 3.4 grade point average Pursuing an MBA ... Part of a group of LSU players who participated in the school's Study Abroad program in May of 2023, spending 10 days in Senegal ... Delivered the keynote speech at LSU's annual "Tribute", a graduation exercise for student-athletes held the night before graduation, in December of 2022 ... Recipient of the 2022 Percy E. Roberts Offensive Player of the Year Award for LSU.

SENIOR SEASON (2023)

Carried 11 times for 30 yards and a one-yard TD in a starting role vs. Florida; also caught a 45-yard pass in the game ... Rushed four times for 19 yards and a two-yard TD at Alabama; also caught one pass for six yards ... Caught two passes for 46 yards vs. Army ... Caught a 13-yard TD pass vs. Auburn; also carried twice for six yards ... Rushed twice for 10 yards at Missouri ... Carried once for 41 yards vs. Arkansas; also caught one pass for seven yards ... Rushed four times for 17 yards, including a 1-yard TD, at Mississippi State ... Carried six times for 43 yards vs. Grambling ... Rushed for 44 yards against Florida State.

JOSH WILLIAMS' CAREER HIGHS

Rushing attempts: 18 at Arkansas, 2022 Rushing yards: 118 at Arkansas, 2022 Rushing TDs: 1, 9x (Last: vs. Florida, 2023) Long rush: 50 vs. at Florida, 2022

JOSH WILLIAMS' CAREER RUSHING STATISTICS

YEAR	G-GS	No.	Yards	TD	Long
2019	0-0	0	0	0	0
2020	10-0	22	88	0	30
2021	13-0	23	108	0	24
2022	11-6	97	532	6	50
2023	10-1	34	210	4	41
TOTAL	44-7	176	938	10	50



Mekhi Wingo Defensive Line 6-1 · 295 · Jr./1L St. Louis, Mo. (De Smet High School/Missouri)

2022 Third Team All-America (AP) 2022 Second Team All-SEC (Coaches, AP)

2022 SEC Defensive Lineman of the Week vs. Ole Miss 2021 SEC Freshman All-SEC

Anchor on LSU's defensive line ... Tremendous talent who transferred to LSU after spending one season at Missouri ... Third team All-America and second team All-SEC in his first year at LSU in 2022 ... Joined LSU after a Freshman All-SEC season at Missouri ... Team leader on and off the field... One of five LSU representatives on the SEC Student-Athlete Leadership Council ... Majoring in mass communications ... Coached in high school by LSU cornerbacks coach Robert Steeples ... Took part in LSU's Study Abroad program in May of 2023 when he joined 10 of his teammates on a 10-day trip to Senegal ... Active in many community service endeavors including Baton Rouge Food Bank, the domestic violence shelter, literacy fest, and the Boys and Girls Club.

JUNIOR SEASON (2023 at LSU)

Posted two tackles, incliuding 1.0 sack (-2 yards), vs. Auburn ... Logged three tackles at Missouri ... Recorded three tackles at Ole Miss ... Posted four tackles and a 0.5 sack (-4 yards) vs. Arkansas ... Logged three tackles, including 1.0 sack (-7 yards) at Mississippi State ... Recorded three tackles, including a 0.5 tackle for loss, vs. Grambling ... Posted four tackles in season opener vs. Florida State

FIGHTING TIGERS

MEKHI WINGO'S CAREER HIGHS

Tackles: 7 vs. Ole Miss, 2022 Tackles for Loss: 1.5 vs. Ole Miss, 2022 Sacks: 1.5 vs. Ole Miss, 2022 Interceptions: 1 vs. North Texas, 2021 (at Missouri) Pass Breakups: 2, 2x (Last: vs. Alabama, 2022; First: vs. Ole Miss, 2022) Fumble Recovery: 1, 2x (Last: at Arkansas, 2022; First: vs. Florida State, 2022) Forced Fumble: 1 vs. Ole Miss, 2022

MEKHI WINGO'S CAREER STATISTICS

YEAR	G-GS	UT	AT	TT	TFL	SACKS	PBU	QBH	INT	FF	FR
2021 Missouri	12-4	14	13	27	2.0-8	1.0-7	0	2	1-40	0	0
2022 LSU	14-13	25	21	46	6.0-34	3.0-29	4	5	0	1	2-0
2023 LSU	7-7	9	13	22	3.0-13	1.0-2	0	0	0	0	0
Missouri Totals	12-4	14	13	27	2.0-8	1.0-7	0	2	1-40	0	0
LSU Totals	21-20	34	34	68	9.0-47	4.0-31	4	5	0	1	2-0
College Totals	33-24	48	47	95	11.0-55	5.0-38	4	5	1-40	1	2



Early enrollee who participated in spring practice ... One of the nation's top defensive ends for the Class of 2023 ... Majoring in interdisciplinary studies.

TRUE FRESHMAN SEASON (2023)

Recorded one tackle vs. Florida ... Logged two tackles vs. Army ... Posted two tackles, 1.0 sack (-5 yards) and one QB hurry vs. Arkansas ... Recorded four tackles in Week 2 vs. Grambling



Outstanding defensive back who joined the Tigers after a stellar high school career in Texas ... Early enrollee ... Took part in spring drills ... Majoring in management.

TRUE FRESHMAN SEASON (2023)

Posted three tackles vs. Florida ... Recorded one tackle vs. Auburn ... Logged three tackles at Missouri ... Recorded one PBU at Ole Miss ... Logged one tackle vs. Arkansas ... Posted two tackles at Mississippi State.