#### #LSU

#### X @LSUsoftball

X @BethTorina

@LSUsoftball

#### **2024 SCHEDULE/RESULTS** TV/Stream Time/Result Date Opponent

#### No. 2/3 LSU (25-4, 5-4) at NICHOLLS (17-14, 4-2)

Date Opponent TV/Stream Time/Result FEBRUARY (13-0)				
8	Nicholls	SECN+	W, 8-0 (5)	
9	Memphis!		N, 19-0 (5)	
9	Pittsburgh!	SECN+	W, 5-0	
10	Pittsburgh!	SECN+	W, 7-0	
10	Memphis!	SECN+	W, 8-0 (5)	
15	vs. Georgia Tech\$	ACCN	W, 12-8	
16	vs. #22 Northwestern\$	SECN	W, 13-12	
17	vs. #6/8 Oklahoma St.\$	SECN	W, 7-6	
17	vs. #5/6 Washington\$	ESPN+	Canceled	
18 <b>22</b>	vs. Minnesota\$ Boise State%	SECN SECN+ \	Canceled <b>N, 3-2 (10)</b>	
23	Boise State%	SECN+	W, 8-5	
23	Houston%	SECN+	W, 10-3	
24	Houston%	SECN+	W, 5-0	
24	Austin Peay%		W, 11-0 (5)	
	2			
MAR	RCH (12-4)			
1	Illinois^	SECN+	W, 3-2	
1	San Diego State <sup>^</sup>	SECN+	W, 9-1 (6)	
2	San Diego State <sup>^</sup>	SECN+	W, 3-1	
2	McNeese <sup>^</sup>	SECN+	W, 2-1	
3 3	McNeese <sup>^</sup> Louisiana Tech <sup>^</sup>	SECN+ SECN+	W, 2-1 W, 2-0	
8	at #21/23 Kentucky*	SECN+	W, 6-2	
9	at #21/23 Kentucky*	SECN	W, 4-3	
10	at #21/23 Kentucky*	SECN	W, 8-3	
12	#3 Texas	SECN	W, 7-4	
16	Ole Miss*	SECN+	W, 3-0	
17	Ole Miss*	ESPN2	L, 5-2	
18	Ole Miss*	SECN	L, 9-2	
22	at Missouri*	SECN+	L, 10-9	
23	at Missouri*	SECN+	L, 3-2	
24	at Missouri*	SECN+	W, 4-3	
26	at Nicholls	ESPN+	6 p.m.	
28 29	Texas A&M*	SECN+	6 p.m.	
30	Texas A&M* Texas A&M*	SECN+ SECN+	5 p.m. 2 p.m.	
00	Texas Adm	OLONI	2 p.m.	
APR	IL (0-0)			
2	UĽM	SECN+	6 p.m.	
6	at Florida*	ESPN	5 p.m.	
7	at Florida*	ESPNU	1 p.m.	
8	at Florida*	SECN	6 p.m.	
10	Southeastern LA*	SECN+	6 p.m.	
12 13	Auburn* Auburn*	SECN+ SECN+	6 p.m.	
14	Auburn*	SECN+	4 p.m. 1 p.m.	
16	UL-Lafayette	SECN+	6 p.m.	
19	at Tennessee*	SECN	5 p.m.	
20	at Tennessee*	ESPN2	11 a.m.	
21	at Tennessee*	ESPN2	1 p.m.	
23	at UL-Lafayette	ESPN+	6 p.m.	
26	Arkansas*	SECN+	6 p.m.	
27	Arkansas*	SECN+	4 p.m.	
28	Arkansas*	SECN+	1 p.m.	
MAV	<sup>′</sup> (0-0)			
3	Liberty	SECN+	6 p.m.	
4	Liberty	SECN+	6 p.m.	
5	Liberty	SECN+	5 p.m.	
	SEC Tournament~	SECN	TBA	
17-19	NCAA Regional.		TBA	
23-2	6 NCAA Super Regiona	al•	TBA	
	F (0, 0)			
	E (0-0) 30-7 Women's College			
	es TBA			
iviay	SO-7 Women's College			

All times are central and subject to change. Home games are bolded and played at Tiger Park; ! - LSU Invitational [Baton Rouge, La,]; \$ - Clearwater Invitational [Clearwater, Fla,]; \$ - Tiger Classic [Baton Rouge, La,]; ^ - Purple& Gold Challenge [Baton Rouge, La,]; ~ - SEC Tournament; - NCAA Tournament \* - SEC Contest; SECN -SEC Network; SECN+ - SEC Network+; ACCN - ACC Network;

BREAKDOWN	
LSU	→N-
No. 2/3 LSU	Nicholls
<b>2024 Record</b> 25-4, 5-4 SEC	<b>2024 Record</b> 17-14, 4-2 Southland
Head Coach Beth Torina	Head Coach Justin Lewis
LSU Record 517-224 (13th Season)	NSU Record 58-76 (3rd Season)
Overall Record 646-335 (17th Season)	Overall Record Same
FAST FACTS	
<ul> <li>The Tigers are ranked No. 2 in the USA Today/ NFCA Division I Softball Poll and No. 3 in the ESPN/USA Softball Poll.</li> </ul>	<ul> <li>Two-time Gold Glove winner Ciara</li> <li>Briggs has a .337 batting average with 33 hits and leads the team with 27 runs scored.</li> </ul>
<ul> <li>Torina is in her 13th season at the helm of LSU softball and has coached the Tigers to four Women's College World Series appearances, including three-straight, one of two teams (UCLA) in the nation to accomplish that feat from 2015-17.</li> </ul>	home runs. Newland has a .375 average with 27 RBIs and leads the team with 12 multi-hit games.
<ul> <li>Coach Torina has 517 career wins at LSU, making her the second head coach in program history to reach 500 wins.</li> </ul>	14 RBIš and niñe runs in 18 games played.
<ul> <li>Assistant Coach Bryce Neal joins the LSU Softball staff after helping lead Louisville to a NCAA Tournament appearance in 2023.</li> </ul>	<ul> <li>Raeleen Gutierrez has a team-best 14 extra-base hits and is on a 15-game reached base streak. She has a .366 average behind 30 hits, including five home runs.</li> </ul>
<ul> <li>LSU returns 18 players from the 2023 roster, and features two All- Americans, a two-time Gold Glove winner, five 2023 NFCA South All- Region First Team selections and six</li> </ul>	
<ul> <li>All-SEC honorees.</li> <li>LSU was the last remaining undefeated team in NCAA Division I Softball and has a No. 5 RPI ranking.</li> </ul>	<ul> <li>True freshman Sierra Daniel has a .373 batting average and has 17 hits since entering the starting lineup on I Feb. 23</li> </ul>
<ul> <li>LSU comes off a 1-2 series at No. 15/16 Missouri last weekend.</li> </ul>	<ul> <li>Third baseman Danieca Coffey has been loss for the season with a torn ACL last weekend at the Purple &amp; Gold Challenge. She is eligible to</li> </ul>
<ul> <li>The Tigers are 7-2 against nationally ranked opponents this season.</li> </ul>	y return in 2025.
<ul> <li>This will be the 40th meeting between LSU and Nicholls. The Tigers lead the all-time series 38-1 and is on a 34-game winning streak</li> </ul>	<ul> <li>LSU welcomes eight newcomers, including two transfers in uitlity pitcher Kelley Lynch (Washington) and pitcher Tatum Clopton</li> <li>(Oklahoma State). Lynch was a 2023 NFCA Pacific All-Region selection.</li> </ul>
<ul> <li>Sydney Berzon was named a NFCA All-American last season, becoming LSU's first freshman All-American pitcher since Carley Hoover in 2015. She has 88 strikeouts in 82.1 innings and is 10-1 in the circle this season.</li> </ul>	<ul> <li>The 2024 roster includes six graduate students, including three LSU graduates in Briggs, Raeleen Gutierrez and Pleasants.</li> </ul>
<ul> <li>Taylor Pleasants - a 2021 NFCA All- American - earned a spot on the 2023 NFCA South All-Region Team despite battling injury throughout the 2023 season. Pleasants leads the team and ranks No. 9 in the SEC with 31 RBIs behind a .329 batting average.</li> </ul>	Tournament and reached the dance for the 17th consecutive season.

#### 2024 QUICK FACTS

SOFTBALL STAFF	Dath Tarina
Head Coach	Beth Torina
Alma Mater, Year	Florida, 2000
Record at LSU (Seasons)	500-220 (13)
Career Record (Seasons)	629-331 (17)
Year at LSU	13th Season
Year in Career	17th Season
Assistant Coach	Howard Dobson
Alma Mater, Year	McNeese State, 1997
Year at LSU	13th Season
Assistant Coach	Bryce Neal
Alma Mater, Year Arka	nsas-Fort Smith, 2015
Year at LSU	1st Season
Volunteer Coach	Sandra Simmons
Alma Mater, Year	LSU, 2016
Year at LSU	6th Season
Video Coordinator	Matt Karin
Alma Mater, Year	Alabama, 2016
Year at LSU	8th Season
Director of Operations	Quinlan Duhon
Alma Mater, Year	LSU, 2008
Year at LSU	15th Season

#### **TEAM INFORMATION**

2023 Overall Record		42-17
2023 SEC Record (Finish)	13-1	l1 (6th)
2023 SEC Tournament Finish	First	Round
2023 Postseason	Reg	gionals
2023 Final Ranking (NFCA/USA So	ftball)	16/20
Starters Returning/Lost		8/2
Pitchers Returning/Lost		4/2
Newcomers		8

#### **PROGRAM HISTORY**

All-Time Record		1329	9-514-1 (.72	20)
AIAW Record (197	'9-1982)		69-68 (.50	03)
NCAA Record (19	97-2023)	1260	-446-1 (.73	38)
All-Time SEC Reco	rd	469	-233-1 (.66	67)
SEC Western Divis	ion Titles			9
Seasons	1997-200	2, 200	4, 2007, 20	013
SEC Regular Seaso	on Titles			5
Seasons	1999, 200	0, 200 <sup>-</sup>	1, 2002, 20	04
All-Time SEC Tourn	ament Red	cord	45-26 (.63	33)
SEC Tournament T	itles			5
Seasons	1999, 200	1-2002	2, 2004, 20	07
NCAA Tournament	Record		83-56 (.59	97)
NCAA Tournament	Appearan	ces		24
Seasons 1998	8-2004, 200	06-201	9, 2021-20	23
Women's College \	Norld Serie	es Appo	earances	6
Seasons 200	1, 2004, 20	12, 201	5, 2016, 20	017

#### UNIVERSITY

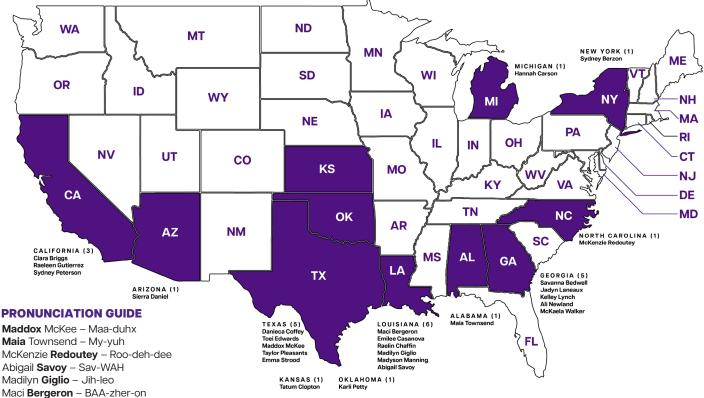
Location		Baton Rouge, La.
Founded		1860
Enrollment		35,633
Nickname	Tigers	or Fighting Tigers
Colors	Purple (PMS 268	) & Gold (PMS 123)
Mascot	1	Mike (Bengal tiger)
Conference		Southeastern
President		William F. Tate IV
NCAA Faculty	y Representative	Dr. Lori Martin



#### **2024 ROSTER**

#### NUMERICAL NO. NAME POS. H-T B-T CL.-EXP.-LETTERSHOMETOWN (PREVIOUS SCHOOL) 1 Svdnev Peterson INF 5-5 R-R R-So.-1L Stockton, Calif, (Franklin HS) 2 Maddox McKee UTL 5-4 L-R Fr.-HS Montgomery, Texas (Lake Creek HS) Morris, Ala. (Mortimer Jordan HS) 3 Maia Townsend OF 5-9 L-R So.-1L OF Jr.-2L 5-6 McKenzie Redoutey | -| Franklin, N.C. (Franklin HS) 4 5 Emma Strood P/UTL 6-0 R-R So.-1L League City, Texas (Clear Springs HS) 6 Abigail Savoy INF 5-8 L-L So.-1L Branch, La. (Notre Dame HS) 9 Madilvn Giglio OF 5-3 L-R Jr.-2L Metairie, La (Mount Carmel Academy) 10 Emilee Casanova Ρ 6-2 R-R R-Jr.-2L Amite, La. (Oak Forest Academy) С 5-4 R-R So.-1L 12 Maci Bergeron Rayne, La. (Notre Dame HS) Danieca Coffey INF 5-6 I-R Sr.-3L Richwood, Texas (Angelton HS) 13 14 Karli Petty INF 5-6 L-R Gr.-1L Moore, Okla. (Oklahoma State) 15 Jadyn Laneaux OF 5-10 L-R Fr.-HS Marietta, Ga. (Pope HS) 16 Savanna Bedell UTL 5-8 L-L Fr.-HS Columbus, Ga. (Northside HS) 17 Taylor Pleasants INF 6-0 L-R Gr.-3L Houston, Texas (J. Frank Dobie HS) 18 Ρ 5-10 R-So.-TR Tatum Clopton I-R Lawrence, Kan. (Oklahoma State) 5-6 С 20 Hannah Carson L-R Gr.-1L Weidman, Mich. (Michigan) 22 Madyson Manning INF 5-9 R-R Fr.-HS West Monroe, La. (West Monroe HS) 23 Sierra Daniel UTL 5-4 L-R Fr.-HS Chandler, Ariz. (Seton Catholic Preparatory HS) 27 McKaela Walker INF 5-3 R-R So.-1L Marietta, Ga. (Marietta HS) 29 Ρ 6-0 R-R So.-1L Buffalo, N.Y. (Baylor HS) Sydney Berzon Ρ 5-6 34 **Raelin Chaffin** R-R Jr-21 Bossier City, La. (Airline HS) 37 P/UTL 5-9 R-R Gr.-TR Newnan, Ga. (Washington) Kelley Lynch 42 Tori Edwards UTL 5-11 R-R Fr.-HS Flower Mound, Texas (Edward S. Marcus HS) 44 Ali Newland OF/C 5-4 L-R Sr.-3L Bremen, Ga. (Bremen HS) 55 **Raeleen Gutierrez** UTL 5-10 L-L Gr.-3L Upland, Calif. (St. Lucv's Priorv HS) 88 Ciara Briggs OF 5-5 L-R Gr.-3L Yorba Linda, Calif. (Orange Lutheran HS)

#### TIGERS BY STATE



Danieca Coffey – Dan-eh-kuh Jadyn Laneaux - Leh-no Savanna Bedell - Beh-dell McKaela Walker - Muh-KAY-luh Raelin Chaffin - Chay-fin Raeleen Gutierrez – Goo-tee-eh-rez

## Beth Torina - tohr-REE-na

### THE TORINA FILE



Career Record: Record at LSU: Record at FIU:	646-335 517-224 129-111	<b>Y</b> 2 2
<b>Head Coach – LSU Year</b> 2012	<b>Record</b> 40-25	2 2 2 2 2 2 2 2 2 2 2 2 2 2 2 2 2 2 2
2013 2014	42-16 38-24	— н
2015 2016	52-14 52-18	2
2017 2018	48-22 45-17	22 22

Jackson State

Year	Record
2019	43-19
2020	21-3
2021	35-22
2022	34-23
2023	42-17
2024	25-4

#### Head Coach – FIU Year Record 2011 2010 2009 2008 31-27 38-21 31-29 29-34

YEARS	SCHOOL	NOTES
2012-Present	LSU Head Coach	Nine NCAA Regionals, 2012, 2015, 2016, 2017 Women's College World Series
2008-11	Florida International University Head Coach	2010 NCAA Regionals
2003-07	University of Houston Assistant Coach	Two NCAA Regionals, 2007 Conference USA Champions
2000-02	Stetson University Assistant Coach	2001 Atlantic Sun Regular Season Champions
1997-2000	University of Florida pitcher	1998 SEC Championship Team

1-0

0-0

1-0

#### **TORINA VS. OPPONENTS**

Opponent	LSU	FIU	Totals
Alabama	12-16	0-2	12-18
Alcorn State	1-0	0-0	1-0
Arizona	4-3	0-0	4-3
Arizona State	3-2	0-1	3-3
Arkansas	17-7	1-1	18-8
Austin Peay	1-0	0-0	1-0
	12-11	0-0	12-12
Auburn			
Ball State	1-0	0-1	1-1
Baylor	3-1	0-2	3-3
Belmont	2-0	0-0	2-0
Bethune-Cookman	2-0	3-0	5-0
Bradley	0-0	0-1	0-1
Boise Śtate	2-0	0-0	2-0
Boston College	0-0	1-0	1-0
Boston University	1-0	1-1	2-1
Bucknell	2-0	0-0	2-0
Buffalo	1-0	0-0	1-0
BYU	5-0	0-0	5-0
	2-0	0-0	2-0
Campbell			
California	1-2	0-0	1-2
Cal Poly	1-0	0-0	1-0
Cal State Fullerton	2-1	0-1	2-2
Cal State Northridge	2-0	0-0	2-0
Central Arkansas	11-1	0-0	11-1
Central Connecticut Sta	te3-0	0-0	3-0
Colorado State	1-0	0-0	1-0
Columbia	0-0	1-0	1-0
Connecticut	1-0	2-0	3-0
Creighton	0-0	0-1	0-1
DePaul	0-1	0-1	0-2
Drake	2-0	0-1	2-1
Duke	0-1	0-0	0-1
East Tennessee State	0-0	0-1	0-1
Eastern Illinois	1-0	2-0	3-0
Eastern Michigan	0-0	1-0	1-0
Fairfield	1-0	0-0	1-0
Florida	8-19	1-4	9-23
Florida A&M	2-0	0-0	2-0
Florida Atlantic	5-0	7-5	12-5
Florida Gulf Coast	0-0	7-3	7-3
Florida State	5-6	0-2	5-8
Fordham	1-0	0-2	1-2
Fresno State	1-0	0-0	1-0
	2-0	3-0	5-0
George Washington			
Georgetown	0-0	1-0	1-0
Georgia	16-9	0-1	16-10
Georgia Southern	4-0	0-0	4-0
Georgia Tech	2-0	2-0	4-0
Hampton	1-0	0-0	1-0
Harvard	0-1	1-2	1-3
Hofstra	3-1	0-0	3-1
Houston	3-0	0-0	3-0
Illinois	3-1	0-3	3-4
Illinois-Chicago	1-0	1-0	2-0
Illinois State	7-0	1-1	8-1
Indiana	0-1	2-0	2-1
lowa	2-0	0-1	2-1
lowa State	1-0	0-0	1-0
Jacksonville	0-0	1-0	1-0

	Odekson otate	10	00	10
	James Madison	2-1	0-0	2-1
	Kansas	2-0	0-0	2-0
	Kentucky	12-16	0-1	12-17
	Kent St.	1-0	0-0	1-0
	Lamar	2-0	0-0	2-0
	Liberty	2-0	0-0	2-0
	Longwood	2-0	0-0	2-0
	Long Beach State	2-0	1-0	3-0
	Long Island	1-0	3-0	4-0
	Louisiana-Lafayette	12-9	4-11	16-20
	Louisiana-Monroe	8-0	10-4	18-4
	Louisiana Tech	12-0	0-0	12-0
	Louisville	1-1	0-1	1-2
	Loyola Marymount	1-1	1-0	2-1
	Magaachupatta	1-0	0-2	1-2
	Massachusetts			10.0
	McNeese State	19-2	0-0	19-2
	Memphis	6-0	1-0	7-0
	Michigan	4-4	0-0	4-4
	Michigan State	0-0	2-1	2-1
	Middle Tennessee	0-0	12-2	12-2
	Minnesota	1-4	0-0	1-4
	Mississippi State	19-7	0-0	19-7
	Mississippi Valley State	2-0	0-0	2-0
	Missouri	15-12	0-3	15-15
	Monmouth	1-0	0-0	1-0
	Monimoutin			
	Murray State	1-0	0-0	1-0
	Nebraska	2-0	0-0	2-0
	Nevada	1-0	0-1	1-1
	New Mexico	2-0	0-2	2-2
	New Mexico State	1-0	0-0	1-0
		12-0		12-0
	Nicholls		0-0	
	Northwestern	3-0	0-0	3-0
	Northwestern State	7-0	0-0	7-0
	North Carolina	1-1	0-2	1-3
	North Carolina State	6-0	1-0	7-0
	North Dakota	2-0	0-0	2-0
				1-1
	North Dakota State	1-1	0-0	
	North Florida	1-0	4-0	5-0
	North Texas	0-0	8-6	8-6
	Notre Dame	2-1	0-0	2-1
	Ohio	1-0	0-0	1-0
			1-2	
	Ohio State	3-0	1-2	4-2
	Oklahoma	2-6	0-0	2-6
	Oklahoma State	9-3	0-0	9-3
	Ole Miss	17-11	0-0	17-11
	Omaha	1-0	0-0	1-0
		0-5	0-0	
	Oregon			0-5
	Oregon State	4-0	1-1	5-1
	Pacific	2-1	0-0	2-1
	Pittsburgh	2-0	0-3	2-3
	Penn State	4-3	2-1	6-4
I	Purdue		0-0	4-0
l		4-0		
I	Prairie View A&M	1-0	0-0	1-0
I	Providence	0-0	3-0	3-0
I	Quinnipiac	0-0	2-1	2-1
l	Radford	0-0	1-0	1-0
1	Robert Morris	0-0	1-0	1-0
1				
I	Rutgers	0-0	0-1	0-1
I	Samford	3-0	0-0	3-0
ſ				

Sam Houston State	2-0	0-0	2-0
San Diego State	3-1	0-0	3-1
San Jose State	2-0	0-1	2-1
Stephen F. Austin	6-0	0-0	6-0
St. John's	0-0	0-1	0-1
St. Joseph's	0-0	0-1	0-1
South Alabama	10-2	6-7	16-9
South Carolina	19-6	0-0	19-6
South Florida	1-0	0-0	1-0
Southeast Missouri	1-0	0-0	1-0
Southeastern Louisiana		0-0	8-0
Southern Illinois	0-0	1-0	1-0
Southern Utah	1-0	0-0	1-0
SIUE	1-0	0-0	1-0
Southern Miss	5-0	0-0	5-0
Stanford	1-1	0-0	1-1
Stetson	0-0	4-1	4-1
Syracuse	1-0	1-0	2-0
Temple	0-0	1-0	1-0
Tennessee	9-16	0-0	9-16
Tennessee State	1-0	0-0	1-0
Tennessee Tech	2-0	2-0	2-0
Texas	4-5	0-0	4-5
Texas-Arlington	1-0	1-1	2-1
Texas A&M-CC	2-0	1-0	3-0
Texas A&M	16-8	0-0	16-8
Texas State	1-0	0-0	1-0
Texas Southern	1-0	0-0	1-0
Texas Tech	6-1	0-0	6-1
Troy	5-1	6-7	11-8
Tulsa	3-1	0-0	3-1
UCF	1-0	2-2	3-2
UCLA	2-3	0-1	2-4
UC Santa Barbara	1-0	0-0	1-0
UNLV	1-0		
		0-0	1-0
USC Upstate	1-0	0-0	1-0
Utah	2-1	0-0	2-1
Utah State	1-0	0-0	1-0
Virginia	2-0	0-0	2-0
Virginia Tech	0-0	0-1	0-1
Washington	3-3	0-0	3-3
Western Kentucky	1-0	7-5	8-5
Western Michigan	0-0	1-0	1-0
Wichita State	1-0	0-0	1-0
Wisconsin	0-0	0-1	0-1

#### **TIGERS IN THE POLLS**

#### USA Today/NFCA Coaches Poll (3/19/24)

USA IOUAY/NECA COACHES FOIL [3/ 19				<u> 3/24</u> ]
Rank	Team (1st Votes)	Record	Points	Previous
1	Oklahoma (26)	27-1	794	1
2	LSU (6)	24-1	771	2
3	Texas	24-3	727	3
4	Oklahoma State	24-3	692	4
5	Georgia	23-4	666	5
6	Duke	22-2	637	6
7	Tennessee	22-4	610	8
8	Washington	20-4	584	7
9	Stanford	22-5	545	9
10	Florida	25-4	512	10
11	Clemson	21-6	461	12
12	Texas A&M	25-3	432	13
13	Alabama	22-5	392	14
14	UCLA	17-6	371	15
15	Missouri	22-6	369	11
16	Virginia Tech	21-4-1	306	18
17	Florida State	18-8	280	16
18	Arkansas	22-6	245	20
19	California	21-7	193	17
20	Mississippi State	21-6	190	21
21	Arizona	20-7-1	130	22
22	Baylor	16-8	101	19
23	South Carolina	21-7	78	23
24	Boston University	20-3	66	24
25	Auburn	14-6-1	59	25

Receiving Votes: Oregon (55), UL Lafayette (43), Kansas (40), Kentucky (25), Texas State (19), Miami (6), Grand Canyon (1).

#### ESPN.com/USA Softball Poll (3/19/24)

ESPI	<u>N.COM/USA 50</u>	<u>ortpair Poir</u>	13/ 13/1	<u>24)</u>	
Rank	Team (1st Votes)	Conference	Record	Points	Previous
1	Oklahoma (25)	Big 12 (6-0)	27-1	625	1
2	Texas	Big 12 (5-1)	24-3	579	3
3	LSU	SEC (4-1)	24-1	566	2
4	Duke	ACC (5-1)	22-2	542	4
5	Georgia	SEC (2-1)	23-4	525	5
6	Oklahoma State	Big 12 (5-1)	24-3	482	7
7	Tennessee	SEC (3-0)	22-4	471	9
8	Stanford	Pac-12 (3-0)	22-5	456	6
9	Washington	Pac-12 (4-2)	20-4	447	8
10	Florida	SEC (2-1)	25-4	395	10
11	Clemson	ACC (5-1)	21-6	363	14
12	Virginia Tech	ACC (9-0)	21-4-1	338	12
13	UCLA	Pac-12 (3-0)	17-6	297	16
14	Texas A&M	SEC (5-1)	25-3	290	17
15	Alabama	SEC (2-4)	22-5	283	15
16	Missouri	SEC (2-4)	22-6	281	11
17	Arkansas	SEC (2-1)	22-6	212	20
18	Florida State	ACC (1-2)	18-8	192	18
19	Baylor	Big 12 (1-5)	16-8	185	13
20	Mississippi State	SEC (3-3)	21-6	133	21
21	California	Pac-12 (1-5)	21-7	84	19
22	Oregon	Pac-12 (4-2)	16-10	80	24
23	Kentucky	SEC (0-3)	19-8	55	23
24	Arizona	Pac-12 (3-3)	20-7-1	44	25
25	South Carolina	SEC (0-3)	21-7	38	22

Receiving Votes: Auburn (36), UL Lafayette (31), Kansas (26), Texas State (19), Ole Miss (14), Boston U (13), UNC-Charlotte (13), Florida Atlantic (3), Miami-OH (1)

11 - SEC, 4 - ACC, 4 - Big 12, 6 - Pac-12

D1Softball Top 25 Poll (3/19/24)				
Rank	Team	Record	Last Week	Previous
1	Oklahoma	27-1	5-0	1
2	Texas	24-3	3-1	3
3	Oklahoma State	24-3	4-0	4
4	Stanford	22-5	4-1	5
5	LSU	24-2	2-1	2
6	Duke	22-2	3-1	6
7	Georgia	23-4	3-1	7
8	Tennessee	22-4	4-0	9
9	Washington	20-4	2-1	8
10	Florida	25-4	4-1	11
11	Clemson	21-6	4-0	13
12	Texas A&M	25-3	2-1	17
13	Virginia Tech	21-4-1	3-1	14
14	UCLA	17-6	3-0	16
15	Alabama	22-5	3-2	15
16	Missouri	22-6	2-3	12
17	Arkansas	23-6	2-1	19
18	Mississippi State	21-6	2-2	18
19	Baylor	16-8	2-3	10
20	Arizona	20-7-1	1-2	20
21	Charlotte	16-9	4-0	NR
22	California	21-7	0-3	21
23	Florida State	18-8	3-3	24
24	Boston University	20-3	3-2	22
25	Texas State	21-7	2-1	25

Soft	ball America F	Poll (3/18/	24)	
Rank	Team	Record	Last Week	Previous
1	Oklahoma	27-1	5-0	1
2	LSU	24-1	2-1	2
3	Duke	22-2	3-1	3
4	Texas	24-3	3-1	4
5	Georgia	23-4	3-1	6
6	Stanford	22-5	4-1	5
7	Oklahoma State	24-3	4-0	7
8	Tennessee	22-4	4-0	9
9	Washington	20-4	2-1	8
10	Virgina Tech	21-4-1	3-1	10
11	Florida	25-4	4-1	12
12	Texas A&M	25-3	2-1	13
13	Clemson	21-6	4-0	16
14	UCLA	17-6	3-0	15
15	Alabama	22-5	3-2	17
16	Missouri	22-6	2-3	11
17	Arkansas	22-6	2-1	20
18	Mississippi State	21-6	2-2	18
19	Texas State	22-7	2-1	24
20	Kansas	19-7-1	5-0	NR
21	California	21-7	0-3	19
22	Baylor	16-8	2-3	14
23	Louisiana	18-12	4-0	NR
24	Arizona	20-7-1	1-2	21
25	South Carolina	21-7	3-2	22

Receiving Votes: Boston, Florida State

#### LSU's RECORD WHEN.

LOU'S RECORD WHE	
WIN-LOSS SUMMARY	OVERALL
Overall	25-4
Non-Conference	20-0
SEC	5-4
SEC Tournament	0-0
NCAA Tournament	0-0
Home	18-2
Away	4-2
Neutral	3-0
<u>vs. Top 10</u>	2-0
vs. Top 25	7-2
Louisiana Teams	4-0
Day Games	14-2
Night Games	11-2
rught cames	
<b>F</b> -1	10.0
February	13-0
March	12-4
April	0-0
Мау	0-0
Sunday	4-1
Monday	0-1
Tuesday	1-0
Wednesday	0-0
Thursday	3-0
Friday	8-1
Saturday	9-1
RHP Starter	20-4
LHP Starter	5-0
Shutouts	9-0
Run-rule Games	5-0
Extra-inning Games	1-0
	0.0
One-run Games	8-2
Two-run Games	2-0
Five-run + Games	10-1
Scored 0-2 Runs	3-3
Scored 3-5 Runs	8-0
Scored 6-9 Runs	9-1
Scored 10 + Runs	5-0
Opp. Scored 0-2 Runs	16-0
Opp. Scored 3-5 Runs	6-2
Opp. Scored 6-9 Runs	2-1
Opp. Scored 10 + Runs	1-1
Scored in 1st Inning	12-2
Opp. Scored in 1st Inning	6-1
Scored First	19-3
Opp. Scored First	6-1
Leading after 5 Innings	15-1
Trailing after 5 Innings	3-2
Tied after 5 Innings	3-1
	40.0
Leading after 6 Innings	16-0
Trailing after 6 Innings	1-3
Tied after 6 Innings	3-1
Out-hit Opp.	21-2
Out-hit by Opp.	4-2
Hits are Tied	0-0

#### **NEWS AND NOTES**

#### The Series

LSU leads the all-time series versus Nicholls 38-1, including an 8-0 victory in the season opener on Feb. 8, 2024. LSU is on a 34-game winning streak aagainst NSU with the lone loss in the series dating back to 1998. The Tigers and Colonels will play in Thibodaux for the first time since 2014.

In the game between the two clubs earlier this season, Sydney Berzon tossed her fifth career save with eight strikeouts, and Raeleen Gutierrez went 2-for-2 at the plate and hit LSU's first home run of the season.

#### **Tigers in the Polls**

LSU remains at No. 2 in the USA Today/NFCA Division I Softball Poll and Softball America Poll, is No. 3 in the ESPN. com/USA Softball Top 25 Poll, and No. 5 in the DISoftball Poll. The Tigers also have a No. 3 RPI ranking. The Tigers received six first-place votes in the NFCA poll.

#### Strength of Schedule

The Tigers have played a Top 10 strength of schedule every year under Coach Torina. LSU had the nation's second toughest schedule in 2021 and 2014. The Tigers had a No. 5 strength of schedule in 2023.

LSU Strength of Schedule Rankings

023 -	No.	5
		-

2022 - No. 3 2021 - No. 2 2020 - N/A (Covid-19) 2019 - No. 7 2018 - No. 10 2017 - No. 5 2016 - No. 9 2015 - No. 3 2014 - No. 2 2013 - No. 6 2012 - No. 7

#### SEC - Softball Elite Conference

The SEC has 11 of its 13 members schools ranked in the top 25, which is the most of any conference in the Power Five.

#### A Living Legend

Head Coach Beth Torina won game No. 500 at LSU in the 7-6 walk-off victory against then No. 6/8 Oklahoma State (Feb. 17, 2024). Torina is the second LSU Softball Head Coach to reach 500 wins. Torina is now 10 wins away from becoming the program's most winningest coach. She currently trails LSU Hall of Famer Yvette Girouard who has 526 wins at LSU in 11 seasons (2001-2011).

#### Four WCWS Trips Under Torina

The LSU softball program has advanced to the Women's College World Series (WCWS) four times under Torina. LSU and UCLA were the only programs that advanced to Oklahoma City during three-consecutive seasons (2015-2017). LSU last appeared in the WCWS in 2017.

#### Staff Additions for the Tigers

The LSU coaching staff has promoted former LSU standout player Sandra [Simmons] Moton to Assistant Coach after serving as the volunteer coach since 2019.

LSU also adds Bryce Neal to the family who comes to Baton Rouge after spending the 2022 and 2023 seasons at Louisville as an Assitant Coach

Coach Torina and Assistant Coach Howard Dobson are both in their 13th season with the Tigers

#### Tigers Off to a Hot Start

LSU was the last undefeated team in Division I softball for the 2024 season at 24-0. It was the Tigers best start since 2015 when they opened the season 25-0 which is the program's best start in program history and LSU Athletics history. The 1980-81 men's basketball program has the longest winning streak in LSU athletics history with 26 consecutive wins

#### Last Time Out

LSU dropped its second consecutive SEC series with a 1-2 loss at No. 15/16 Missouri despite out-hitting the opposition 24-9, had the better batting average (.279-.247), and had a 3.32 ERA compared to Mizzou's 3.67 ERA. LSU also recorded 17 strikeouts to Missouri's nine. Both teams committed five errors on the weekend. LSU did win the final game of the series, 4-3. Each game in the series was decided by one run.

#### Top Tier Offense

LSU ranks No. 3 in the SEC with a .335 batting average and a .425 on-base percentage. The Tigers also rank No. 4 in the league with 255 hits, No. 6 with 118 walks and No. 7 with 172 RBIs. The Tigers have registered 10 or more hits in 11 games this season, including four in SEC play.

#### **Clutch Bats**

LSU has a .395 average with bases loaded (No. 4 in SEC), a .342 average with runners in scoring position (No. 3 in SEC) and has 67 two-out RBIs this season.

Maci Bergeron leads the team with 10 two-out RBIs and is followed by Kelley Lynch, Ali Newland and Taylor Pleasants who all have nine two-out RBIs this season.

#### The LSU Pitching Staff

The LSU Tigers pitching staff has a 2.41 ERA behind 189 strikeouts (No. 6 in SEC) in 195.0 innings pitched. The Tigers have a .215 opposing batting average and has nine shutouts.

During the 2024 opening weekend, LSU tossed five consecutive shutouts, marking the first time the program has done that to begin a season since 2000.

Five different pitchers threw complete game shutouts to open the season, including Sydney Berzon, Emma Strood, Kelley Lynch, Raelin Chaffin and Emilee Casanova.

#### Tigers on the Defense

LSU ranks No. 7 in the SEC with a .973 fielding percentage and has turned 16 double plays this season which is the second most in the SEC behind Arkansas (17).

Last season, the Tigers ranked No. 3 in the SEC and No. 25 in the NCAA with a .975 fielding percentage and tied for a program season-low 41 errors.

#### All-American Hurler

Pitcher Sydney Berzon became LSU's second freshman pitcher to be named an All-American, joining Carley Hoover in 2015. She also ads to a legacy of five All-American pitchers under Coach Torina. Berzon went 14-8 in the circle in 2023 with a 1.91 ERA behind 127 strikeouts. Her strikeouts 127 punchouts ranked No.

10 in the SEC last season, led all SEC freshmen pitchers and are the 6th most in program history from a freshman in a single season.

The Buffalo, N. Y. native also held opposing batters to a .209 batting average, threw 11 complete games, including four shutouts, had three saves and totaled 143.0 innings on the rubber in 2023.

#### **NEWS AND NOTES**

Torina's All-American Aces As mentioned earlier, Coach Torina has developed five All-American pitchers during her time in the Bayou.

Rachel Fico	2012, 2013
Allie Walljasper	2015, 2017, 2019
Carley Hoover	2015, 2018
Shelbi Sunseri	2019
Sydney Berzon	2023

#### Syd Brrr

Berzon is 10-1 this season and has 88 strikeouts (No. 7 in SEC) in 82.1 innings pitched this season with a 2.30 ERA. She has appeared in 18 games with eight complete games, three saves and one shutout. Berzon is now in a tie at No. 7 all-time in program history with six career saves and threw a careerhigh 13 strikeouts against Boise State this season (Feb. 22).

#### In Taylor We Trust

Infielder Taylor Pleasants ranks No. 9 in the SEC with 31 RBIs and has a .329 batting average behind 28 hits, five home runs and a .565 slugging percentage. Pleasants hit her third career walk-off home run against

Boise State (Feb. 22) and was her first extra-inning walk-off home run. Pleasants also hit her second career grand slam versus Memphis (Feb. 9) during opening weekend

Pleasants currently ranks in the program's top 10 all-time records in a number of categories, including No. 3 with 202 RBIs, No. 4 with 42 career home runs and 451 career assists, No. 5 with a .592 slugging percentage, No. and No. 10 with a .427 on-base percentage.

#### A Solid Resume

Despite battling injury throughout the 2023 season, Pleasants was listed on the NFCA South All-Region First Team for the second consecutive season, became a threetime All-SEC selection and made the SEC All-Defensive Team in 2023.

#### Golden Girl

Outfielder Ciara Briggs became the first to win back-to-back Gold Glove award winner in softball history - collegiate or professionally. In 2022 and 2023 combined, Briggs had no errors in 176 chances. In LSU history, Briggs joins LSU baseball's Zach Watson (2018, 2019) as the only two-time, back-to-back Gold Glove award winners. and is the second representative of LSU softball to win a Gold Glove with A J Andrews being the first. Andrews won the award in 2016 as a member of the Akron Racers.

#### 88 At The Plate

Briggs has a .337 batting average and team-high 27 runs scored which also ranks No. 10 in the SEC. She is also tied for a team-best 33 hits and adds 12 RBIs.

Briggs currently ranks No. 7 all-time in LSU history with a .988 fielding percentage.

Three Tigers Named to USA Softball Top 50 Watch List Sophomore pitcher Sydney Berzon, graduate outfielder Ciara Briggs and graaduate infielder Taylor Pleasants were named to the 2024 USA Softball Collegiate Player of the Year Top 50 "Watch List", announced by USA Softball prior to the start of the season. The USA Softball Collegiate Player of the Year Award is recognized as the most distinguished individual honor in NCAA Division I Softball.

Represented on the Top 50 Watch List are 28 different universities across six conferences. The SEC leads the athletic conferences with 21 athletes.

The Top 25 Finalists for the 2024 USA Softball Collegiate Player of the Year award will be announced on May 1. While an athlete does not have to be on the Watch List

to be considered for the Top 25, the eventual USA Softball Collegiate Player of the Year will come from the Top 25 Finalists. The Top 10 Finalists will be revealed on May 15 and the Top 3 released on May 20. The 2024 USA Softball Collegiate Player of the Year will be announced prior to the NCAA Women's College World Series.

#### **Nobody Better Than Newland**

Outfielder Ali Newland has been a clutch player throughout her career and has only amplified that fact in 2024. Newland is batting .375 with a team-high 33 hits, and has 11 extra-base hits, including tying for a team-high five home runs. She also has 27 RBIs and 21 runs scored this season, and leads the team with 12 multi-hit games.

Newland has a .614 slugging percentage and has drawn 14 walks leading to a .452 on-base percentaage. Of Newland's five home runs this season, three of them

are game-tying or go-ahead home runs. Three of them are also leadoff home runs to begin an inning. Newland hit a grand slam against No. 22 Northwestern - her third career grand slam - to tie the game.

#### 44 Is A Gamer

Newland has batting averages of .531 with runners in scoring position behind a team-high 17 hits, has 12 hits and a .400 average with two outs, and has nine two-out RBIs this season.

Led LSU in the series clinching game at Kentucky with the game-winning two-out RBI single in the seventh inning. Hit the eventual game-winning home run in a 2-1 victory over McNeese It was Newland's fourth home run of the

season, 20th in her career and team's 20th of the season In SEC games in 2023, Newland led the Tigers with a

.419 batting average 31 hits, 18 runs, 16 RBIs, a .627 slugging percentage and a .458 on-bsse percentage. She was placed on the 2023 All-SEC First Team and 2023 NFCA South All-Region First Team.

#### Newland Tabbed SEC Player of the Week

Ali Newland won her second career SEC Player of the Week award and first of the 2024 season on Feb. 26.

Newland paced the LSU with 10 hits, including four extra-base hits in a 5-0 weekend at the 2024 Tiger Classic Newland also tallied eight RBIs, two home runs, a 1.000 slugging percentage, .556 on-base percentage and logged five putouts on five chances. Newland had multi-hit games and four RBIs in four of the five games played lastweekend, including a season-high three hits against Houston (Feb. 23) where she hit her second home run of the season. She went 4-for-6 in the final two games of the weekend.

#### One Last Geaux for Petty

Infielder Karli Petty took over the leadoff batting role in the sereis finale at Missouri as she has a .481 batting average on 16 hits with 14 RBIs and has scored nine runs in 18 games played.

After nursing a minor injury since Feb. 23 against Boise State, Petty returned for a couple innings at Kentucky (March 9, 10) and logged a two-run single in her lone at-bat of the weekend on March 10.

Petty started all 59 games last season and had a .287 batting average, 51 hits, 35 RBIs, 26 runs and four home runs. She also had 105 putouts and 96 assists.

Petty is in her final season of eligibility after transfering to LSU last season from Oklahoma State.

#### GUTI'S GOT IT!

Utility player Raeleen Gutierrez has 30 hits, including a team-high 14 extra-base hits and 55 total bases. She has five home runs and a .366 batting average and .671 slugging percentage. She is currently on a 15-game reach streak. In the series opener at No. 15/16 Missouri, Gutierrez went

3-for-4 at the plate comprised of a season-high two doubles and one home run.

At the Clearwater Invitational, Gutierrez was a single shy of hitting for the cycle, hit the sacrifice fly to walk-off versus Northwestern, and hit a go-ahead home run against Oklahoma State.

Breakout Season for Redoutey Outfielder McKenzie Redoutey looks to build from last season that placed her on the 2023 All-SEC Second Team and SEC All-Defensive Team. Redoutey has 25 hits this season that includes 10 extra-

base hits. She also has 13 RBIs and has drawn a team-high 15 walks

#### Portal Pickups

For the second consecutive season, LSU picked up two players in the transfer portal. The Tigers took Oklahoma State pitcher Tatum Clopton and Washington's utility pitcher Kelley Lynch.

#### Two-Way Lynch

Lynch tossed her third complete game shutout of the season against Ole Miss (March 16). Lynch's first shutout as

an LSU Tiger was in her debut against Pittsburgh (Feb. 9). I ynch is 4-1 this season and threw a season-high eight

strikeouts at Kentucky on March 9. She has held opposing batters to a staff-low .159 average which ranks No. 5 in the SEC

At the dish, Lynch has a .308 average with 16 hits, including five doubles and has 13 RBIs.

Lynch lined a game-winning two RBI double to win the final game of the series at No. 15/16 Missouri (March 24). She also hit a criticle three-RBI double in the 7-4 win over No. 3 Texas (March 12).

In the series against Ole Miss, Lynch led the Tigers with a .500 batting average (4-for-8) and four RBIs in addition to pitching a two-hit shutout.

More Experience for the Tigers Lynch, the most experienced of the two transfers, was a 2023 NFCA Pacific All-Region selection and helped aid Washington to its 15th Women's College World Series appearance last season. In 2023, she was 9-3 in the circle with a 2.43 ERA, 101 strikeouts and a staff-low .178 opposing batting average in 77.2 innings pitched. She also had a .276 batting average with 29 hits, 20 RBIs and three home runs.

#### Louisiana's Own

Sophomore catcher Maci Bergeron had a career-best 3-for-3 performance with one run and an RBI to secure the sweep over Kentucky on March 10.

Bergeron has a .271 batting average and has 16 hits, two home runs, 12 RBIs and seven runs scored this season. She also leads the team with 10 two-out RBIs.

Bergeron hit .500 (5-for-10) with two RBIs at Kentucky March 8-10.

Season highlights for the sophomore include a gamewinning two-run single vs. Louisiana Tech (March 3).

#### Make The Most Of It

Freshmen infielders Sierra Daniel and Maddox McKee have picked up a few starts, filling in for injured Tigers. Since taking over second base on Feb. 23 vs. Houston,

Daniel has a .362 batting average with 17 hits. Daniel is batting .373 this season and recorded six hits in 10 at-bats with three runs scored in her first SEC series at then No. 21/23 Kentucky March 8-10.

In her SEC debut, McKee went 3-for-9 at the plate and had two runs and one RBI. Mckee's best performance was in the first game at Kentucky (March 8) when she went 2-for-3 and scored two runs. She also recorded four assists and three putouts in that game. McKee also had one hit in her lone start of the weekend at Missouri on March 23.

#### Welcome Back Hannah

This season, catcher Hannah Carson has a .281 batting average, and has nine hits and eight RBIs. Carson hit the two-RBI single to walk-off No. 6/8

Oklahoma State at the Clearwater Invitational. She also totaled four hits, three RBIs and a team-high .667 batting average at the Clearwater Invitational.

Carson was 2-for-3 with three RBIs in her debut as an LSU Tiger in 2023, and had four RBIs in last season's opening weekeng before going down with a knee injury.

#### More About the LSU Pitching Staff

Raelin Chaffin (7-2) has 43 strikeouts in 46.1 innings with a 2.27 ERA. Chaffin has thrown two complete game shutouts and one save in 11 appearances

Emilee Casanova (2-0) boasts a 1.02 ERA with 13 strikeouts in 13.2 innings pitched. She also has two complete game shutouts this season.

Emma Strood (2-0) received her first career decision with a complete game shutout where she struck out three batters and gave up two hits and three walks against Memphis (Feb. 9). Strood has five strikeouts in 9.0 innings this season

#### Danieca Coffey Lost for the Season

Infielder Danieca Coffey sustained a season-ending injury at the Purple & Gold Challenge. The senior has the oppotunity to return next season.

Coffey ends the season with a .404 batting average with 19 hits, 16 runs and 11 RBIs. She also drew 11 walks and stole

five bases. Coffey is currently on a 10-game hitting streak. Coffey ranks No. 5 all-time in the LSU record book with a 437 career on-base percentage and No. 7 with a .358 career

batting average. Coffey's .482 on-base percentage and .392 batting average in 2023 ranks No. 8 and No. 9, respectively in the program's single-season record book.

#### A Fresh Start

Clopton was part of two WCWS teams at Oklahoma State. As a freshman in 2022, Clopton held 44 batters to a .237 batting average. She logged five strikeouts and no earned runs on two hits in her lone career start, capturing her first win against Cal Baptist (Feb. 12, 2022).

Clopton, a two-time Kansas Gatorade Player of the Year and 2021 All-Sunflower League Player of the Year, will have three years of eligibility remaining after taking a medical redshirt for the 2023 season.

#### True Freshmen

LSU welcomes six true freshmen to the 2024 roster. The Tigers signed Savanna Bedell (Columbus, La.), Sierra Daniel (Chandler, Ariz.), Tori Edwards (Argyle, Texas), Jadyn Laneaux (Marietta, Ga.), Madyson Manning (Monroe, La.), Maddie McKee (Montgomery, Texas) and McKaela Walker (Marietta, Ga.) in November 2022.

After signing in November, Walker was cleared to join the team for the 2023 season on Jan. 9, becoming the first true freshman mid-year enrollee for the Tigers since Leigh Ann Danos in 2002

The remaining members of the 2027 class features four utility players (Bedell, Daniel, Edwards, McKee), an infielder (Manning) and an outfielder (Laneaux).

#### SEC STANDINGS (as of March 25)

		(40 01 1-14			
TEAM	CONF	CONF %	OVERALL	OVERALL %	STRK
Tennessee	5-0	1.000	25-4	.862	W17
Texas A&M	8-1	.889	28-4	.875	W3
Florida	5-1	.833	29-4	.879	W8
Georgia	5-1	.833	27-4	.871	W4
LSU	5-4	.556	25-4	.862	W1
Mississippi St.	5-4	.556	24-7	.774	W1
Arkansas	3-3	.500	24-8	.750	L1
Missouri	4-5	.444	25-7	.781	L1
Ole Miss	3-6	.333	20-11	.645	L3
Alabama	2-4	.333	25-6	.806	L1
Auburn	2-7	.222	15-9-1	.620	L3
South Carolina	0-5	.000	22-9	.710	L2
Kentucky	0-6	.000	20-11	.645	L3

#### **RECORD WATCH**

#### Individual Career

#### HOME RUNS

42	Georgia Clark	2019-2023	
42	Taylor Pleasants	2020-Present	
48	Shelbi Sunseri	2018-2022	
56	Sahvanna Jaquish	2014-2017	
58	Bianka Bell	2013-2016	

#### RUNS BATTED IN

268	Sahvanna Jaquish	2014-2017	
236	Bianka Bell	2013-2016	
202	Taylor Pleasants	2020-Present	
192	Leslie Klein	2004-2007	
174	Rachel Mitchell	2007-2010	
174	Tara ∆shill	1997-2000	

#### SLUGGING PERCENTAGE (MIN. 250 AT-BATS)

.592	Taylor Pleasants	2020-Present	
.607	Leslie Klein	2004-2007	
.609	Shelbi Sunseri	2018-2022	
.632	Sahvanna Jaquish	2014-2017	
.679	Bianka Bell	2013-2016	

#### BATTING AVERAGE (MIN. 250 AT-BATS)

Kirsten Shortridge	2009-2010	
Bailey Landry	2014-2017	
Bianka Bell	2013-2016	
Ashlee Ducote	1997-2000	
Lauren Castle	2004-2006	
Leslie Klein	2004-2006	
Danieca Coffey	2021-Present	
Jodi Otten	1997-1998	
	Bailey Landry Bianka Bell Ashlee Ducote Lauren Castle Leslie Klein Danieca Coffey	Bailey Landry         2014-2017           Bianka Bell         2013-2016           Ashlee Ducote         1997-2000           Lauren Castle         2004-2006           Leslie Klein         2004-2006           Danieca Coffey         2021-Present

#### .353 Ciara Briggs 2020-Present

#### ON-BASE PERCENTAGE (MIN. 250 AT-BATS)

.487	Bianka Bell	2013-2016	
.457	Sahvanna Jaquish	2014-2017	
.453	Kirsten Shortridge	2009-2010	
.440	Bailey Landry	2014-2017	
.437	Danieca Coffey	2021-Present	
.436	Rachel Mitchell	2007-2010	
.430	Simone Heyward	2011-2014	
.430	Camille Harris	2003-2006	
.430	Ashlee Ducote	1997-2000	
.427	Taylor Pleasants	2020-Present	
.427	Lauren Castle	2004-2006	

#### ASSISTS

451	Taylor Pleasants	2020-Present	
482	Amber Serrett	2016-2019	
502	Ashlee Ducote	1997-2000	
568	Tara Asbill	1997-2000	

#### FIELDING PERCENTAGE

#### SAVES

1999-2002
2015-2018
2019-2023
2010-2013
2015-2018
2002-2004
2023-Present
2018-2022

#### **NEWS AND NOTES**

#### The 2024 Schedule

LSU's 54-game schedule features 17 opponents who played in the 2023 NCAA Tournament, including three teams in Oklahoma State, Tennessee and Washington who reached the 2023 Women's College World Series.

The Tigers will participate in four tournaments, three hosted at Tiger Park, seven midweek games, including the seaons opener versus Nicholls (Feb. 8), and one three-game series to make up a 30-game non-conference schedule.

After opening the season against Nicholls, LSU will host the LSU Invitational Feb. 9-11 at Tiger Park featuring Memphis and Pittsburgh. The Tigers will play five games at the 2024 Shriners: Children's Clearwater Invitational in Clearwater, Fla., featuring four 2023 NCAA Tournament particpants and two WCWS teams (Oklahoma State and Washington). LSU will then host the Tiger Classic (Feb. 22-25) and the Purple & Gold Challenge (March 1-3). Austin Peay, Boise State and Houston will play in the Tiger Classic, and Illinois, Louisiana Tech, McNeese and San Diego State will play in the Purple & Gold Challenge. LSU will have 24 SEC contests, beginning with a three-game series at Kentucky on March

LSU will have 24 SEC contests, beginning with a three-game series at Kentucky on March 8-10. The Tigers' SEC home opening series is slated for March 16-18 against Ole Miss. LSU will also host Texas A&M (March 28-30), Auburn (April 12-14) and Arkansas (April 26-28). LSU will travel for series at Missouri (March 22-24), Florida (April 6-8) and Tennessee (April 19-21). The SEC Tournament will be May 7-11 in Auburn, Ala.

#### **Tigers On TV**

LSU was scheduled to have 15 televised games during the 2024 season. Eight games will be in SEC play and seven will be in the non-conference portion of the schedule. Nine of the Tigers TV matchups will air on SEC Network, three on ESPN2 and one on ACC

Nine of the Tigers TV matchups will air on SEC Network, three on ESPN2 and one on ACC Network, ESPN and ESPNU. Three contest will air from Tiger Park, eight will be SEC road games for LSU and four will be played at a neutral site.

games for LSU and four will be played at a neutral site. Highlighted on the TV schedule is LSU's ESPN game at Florida at 5 p.m. CT on Saturday, April 6.

#### SEC Preseason Coaches' Poll, All-SEC Preseason Team

The LSU Tigers have been picked to finish third in the 2024 SEC Softball Preseason Coaches' Poll and has four players in Sydney Berzon, Ciara Briggs, Danieca Coffey and Taylor Pleasants listed on the 2024 Preseason All-SEC Softball Team.

Tennessee, the reigning SEC Champions, are the favorites to repeat with 137 points, but followed closely by Georgia with 136 points. Both Tennessee and Georgia received six first place votes, while Florida picked up one vote.

Place	Team	Points
1.	Tennessee (6)	137
1. 2. <b>3.</b>	Georgia (6)	136
3.	LSU	106
4. 5.	Arkansas	103
5.	Auburn	100
6. 7. 8.	Alabama	<u>88</u> 77
7.	Florida (1)	77
	Texas A&M	75
9.	South Carolina	68
10.	Kentucky	53
11.	MIssouri	28
12. 13.	Ole Miss	68 53 28 24 19
13.	Mississippi State	19

#### A Quick 2023 Recap

LSU finished the 2023 season with a 42-17 record, marking the eighth time the program has reached 40 or more wins under Coach Torina, and the first time since 2019. The Tigers earned the No. 10 overall seed in the 2023 NCAA Tournament, marking the program's 17th consecutive tournament appearance and 24th overall. LSU fell in the Baton Rouge Regional to UL-Lafayette, but led the SEC with 489 hits with a .312 batting average that ranked No. 3 in the conference. LSU's batting average and .393 on-base percentage both ranked No. 5 in the LSU single-season record book.

In the circle, the Tigers' pitching staff had a 2.09 ERA which wa No. 3 in the SEC and the defense featured a .975 fielding percentage ranking. No. 2 in the record book, and had the fewest errors at 41 in the program's record book.

#### **Tigers With Degrees**

LSU has a total of six graduats on the 2024 roster. Ciara Briggs, Raleen Gutierrez and Taylor Pleasants are all LSU graduates, while transfers Hannah Carson, Kelley Lynch and Karli Petty graduated from Michigan, Washington and Oklahoma State, respectively.

#### Summer Fun USA

For the second consecutive summer, Pleasants was listed on a Team USA roster. This pass summer, Pleasants was named to the 2023 Japan All-Star Series roster. In 2022, Pleasants helped the Eagles win a gold medal at the 2022 World Games.

Former Tigers Aliyah Andrews and Sahvanna Jaquish made the 2023 WBSC World Cup Group A roster and the 2023 Pan American Games roster. The duo helped the Red, White and Blue punch their ticket to the 2024 World Cup, and won another gold medal at the PanAm Games.

#### Softball Signed Six for 2025 Season

Head coach Beth Torina announced in the fall the signing of six players during 2023 Signing Day. The signing class ranks No. 3 by Extra Inning Softball and has five signees in the Extra Elite 100.

The Tigers signed Zoe Calvez (Orlando, Fla.), Alix Franklin (St. Amant, La.), Destiny Harris (Norfolk, Va.), Jayden Heavener (Pace, Fla.), Sa'Mya Jones (Pearland, Texas) and Jada Philips (Bradenton, Fla.).

"From speed to power and everything in between elite pitching, catching, and defense all over the field - this class has it," says Coach Torina. "This is one of the strongest classes to sign with LSU and one of the strongest in the country in the 2024 class."

#### LAST TIME A TIGER....

LAST TIME A TIGER	
Scored three runs in a game:	Raeleen Gutierrez, at No. 15/16 Missouri, 03/22/24
Scored four runs in a game:	Aliyah Andrews & Morgan Smith, North Dakota 02/17/21
Had four hits in a game:	Aliyah Andrews, Missouri, 04/11/21
Had five hits in a game:	Sahvanna Jaquish, at South Carolina, 04/19/14
Had five RBIs in a game:	Taylor Pleasants, Memphis, 02/09/24
Had six RBIs in a game:	Taylor Pleasants, at Texas A&M, 04/09/22
Had seven RBIs in a game:	Amanda Doyle, North Dakota, 02/17/21
Had nine RBIs in a game:	Bianka Bell, at Louisiana Tech, 03/15/16
Had two doubles in a game:	Raeleen Gutierrez, at No. 15/16 Missouri, 03/22/24
Had three doubles in a game:	
· · · · · · · · · · · · · · · · · · ·	Taylor Pleasants, at Texas A&M, 04/09/22
Had two triples in a game:	Constance Quinn, vs. Bethune-Cookman, 02/23/17
Had two home runs in a game:	McKenzie Redoutey, at Louisiana Teh, 02/21/23
Had three home runs in a game:	Bianka Bell, Kellsi Kloss, at Louisiana Tech, 03/15/16
Hit a grand slam:	Ali Newland, vs. No. 22 Northwestern, 02/16/24
Lead off game with home run:	Danieca Coffey, Houston, 02/23/24
Lead off inning with home run:	Ali Newland, McNeese, 03/07/24
Hit an inside-the-park home run:	Raeleen Gutierrez, at Southeastern Louisiana, 03/16/21
Hit a walk-off home run to win regulation g	ame: Taylor Pleasants, Utah, 02/17/23
Hit a walk-off home run to win an extra inni	ng game: Taylor Pleasants, Boise State, 02/22/24
Had eight total bases in a game:	Raeleen Gutierrez, at No. 15/16 Missouri, 03/22/24
Had nine total bases in a game:	Raeleen Gutierrez, vs. Georgia Tech, 02/15/24
Had 10 total bases in a game:	Taylor Pleasants, Liberty, 02/21/21
Had 13 total bases in a game:	Bianka Bell, at Louisiana Tech, 03/15/16
Had 14 total bases in a game:	
	Kellsi Kloss, at Louisiana Tech, 03/15/16
Drew three walks in a game:	Taylor Pleasants, at No. 21/23 Kentucky, 03/10/24
Drew four walks in a game:	Sahvanna Jaquish, Missouri, 04/29/17
Drew five walks in a game:	Taylor Pleasants, Sam Houston St., 02/22/20
Drew two intentional walks in a game:	Amanda Doyle, Auburn, 03/11/18
Drew three intentional walks in a game:	Shelbi Sunseri, USC Upstate, 03/01/19
Hit by pitch twice in a game:	Ali Newland, New Mexico, 02/11/23
Hit by pitch three times in a game:	Taylor Pleasants, vs. UL-Lafayette, 05/22/21
Had two sacrifice hits in a game:	Taylor Pleasants, BYU, 03/30/23
Had three sacrifice hits in a game:	Tara Asbill, at Alabama [Gm 1], 05/05/00
Had two sacrifice flies in a game:	Morgan Cummins, Sam Hosuton St., 02/22/20
Had two stolen bases in a game:	Sierra Daniel, Austin Peay, 02/24/24
Had three stolen bases in a game:	Ciara Briggs, Illinois State, 03/08/20
Had four stolen bases in a game:	Aliyah Andrews, Oregon State, 02/17/18
Seven-inning complete-game shutout:	Kelley Lynch, Ole Miss, 03/16/24
Extra-inning complete-game shutout:	Shelbi Suneri, Ole Miss [8 IP], 04/01/21
Tossed a perfect game:	Maribeth Gorsuch, Belmont [7 IP], 02/22/20
Tossed a no-hitter:	Ali Kilponen, Nicholls [5 IP], 03/23/22
Tossed a combined no-hitter:	Kilponen, Edwards, Abrams, Florida A&M, 02/09/20
Seven-inning no-hitter:	Maribeth Gorsuch, Belmont, 02/22/20
Seven-inning complete-game one-hitter:	Ali Kilponen, Stephen F. Austin, 02/27/22
Recorded 13 strikeouts in a game:	Sydney Berzon, Boise State, 02/22/24
Recorded 14 strikeouts in a game:	Ali Kilponen, Central Arkansas, 02/23/21
Recorded 15 strikeouts in a game:	Ali Kilponen, Campbell, 03/07/20
Recorded 16 strikeouts in a game:	Maribeth Gorsuch, Belmont, 02/22/20
Recorded 17 strikeouts in a game:	Brittany Mack, at No. 10 Missouri [Gm 1], 05/27/11
Recorded 18 strikeouts in a game:	Rachele Fico, vs. Syracuse, 05/20/11
Recorded 19 strikeouts in a game:	Britni Sneed, vs. Oklahoma, 05/26/01
Recorded 22 strikeouts in a game:	Rachele Fico, at Mississippi State, 03/08/13
Pitched 10+ innings:	Sydney Berzon, Boise State, 02/22/24
Pitched 11+ innings:	Ashley Czechner, vs. Harvard, 02/28/14
Pitched 13+ innings:	Rachele Fico, at Mississippi State [14 IP], 03/08/13
Pitched 19+ innings:	Allie Walljasper, Ole Miss, 04/06/18
Had 18 putouts:	Morgan Russell, vs. Syracuse, 05/20/11
Had 19 putouts:	Jennifer Schuelke, vs. Oklahoma, 05/26/01
Had 23 putouts:	Lauren Houston, at Mississippi State, 03/08/13
Had 26 putouts:	Amanda Doyle, Ole Miss, 04/11/18
Had six assists:	Taylor Pleasants, No. 3 Texas 03/12/24
Had seven assists:	Taylor Pleasants, at No. 21/24 Auburn, 04/15/23
Had eight assists:	Taylor Tidwell, vs. UL-Lafayette, 05/23/21
Had 10 assists:	Becca Schulte, Ole Miss, 04/06/18

Inning-by-Inning											
SCORE BY INNI	NGS 1	2	3	4	5	6	7	8	9	10 + T	OTALS
LSU	28	26	45	26	22	30	6	0	0	1	184
Opponents	12	11	16	11	10	17	7	0	0	0	84

#### **HONORS & AWARDS**

#### Sydney Berzon

- USA Softball Top 50 Watch List
- Preseason All-SEC Selection

#### **Ciara Briggs**

- USA Softball Top 50 Watch List
- Preseason All-SEC Selection

#### **Danieca Coffey**

Preseason All-SEC Selection

#### Ali Newland

• SEC Player of the Week (Feb. 27)

#### **Taylor Pleasants**

- USA Softball Top 50 Watch List
- Preseason All-SEC Selection

#### Multi Hit Games, Multi RBI Games, Streaks

#### **Multiple-Hit Games**

(Career # in parentheses)

	2	3	4	5+	Total
Newland	11 (29)	1(7)	-	-	12 (36)
Briggs	11 (60)	- (11)	-	-	11 (71)
Pleasants	7 (36)	1 (20)	-	-	8 (56)
Gutierrez	5 (17)	2 (7)	-	-	7 (24)
Redoutey	7 (20)	- (2)	-	-	7 (22)
Daniel	5 (5)	1 (1)	-	-	6 (6)
Coffey	3 (42)	1 (12)	-	-	4 (54)
Lynch*	3 (3)	-	-	-	3 (3)
Petty*	1 (14)	1(2)	-	-	2 (16)
Bergeron	1(5)	1 (1)	-	-	2 (6)
Carson*	2 (3)	-	-	-	2 (3)
McKee	1 (1)	-	-	-	1 (1)
Peterson	- (1)	-	-	-	- (1)

#### **Multiple-RBI Games**

#### (Career # in parentheses) 2 3 4 5+ Total

	2	3	4	5+	Iotal
Pleasants	3 (32)	2 (14)	2 (8)	1(3)	8 (57)
Newland	6 (17)	- (6)	1(6)	-	7 (29)
Gutierrez	4 (10)	1(5)	1(2)	-	6 (17)
Redoutey	4 (15)	- (3)	- (1)	-	4 (19)
Petty*	3 (8)	1 (1)	- (3)	-	4 (12)
Lynch*	3 (3)	1 (1)	-	-	4 (4)
Coffey	1 (10)	2 (4)	- (2)	-	3 (16)
Bergeron	2 (3)	1 (1)	-	-	3 (4)
Briggs	1 (12)	1(5)	- (2)	-	2 (19)
Carson*	1 (1)	1(2)	-	-	2 (3)
Savoy	1 (1)	-	-	-	1 (1)
Walker	- (1)	-	-	-	- (1)

\* = During LSU Career Only

#### Longest Hitting Streak Current 2024 Career Coffey 10 10 14 (2022) Briggs 3 6 14 (2023) Petty\* 2 7 10 (2023) Gutierrez 1 5 6 (2023) Pleasants 1 4 9 (2023-24) Bergeron 1 4 4 (2023-24, 2024) Daniel 1 4 4 (2024) Lynch\* 1 З 3 (2024) Bedell 1 1 1 (2024) Giglio 1 1 1 (2023, 2024) Savoy 1 1 1(2024) 8 8 (2024) Redoutey -Newland 6 10 (2023) -5 Carson\* 5 (2024) \_ McKee 2 2 (2024) -Edwards 1 1(2024) -Laneaux -1 1 (2024) 3 (2022) Peterson \_ \_ Walker 2 (2023) --Strood --1 (2023) Townsend -\_ 1 (2023)

#### Longest Reached Based Streak

•	Current	2024	Career
Gutierrez	15	15	15 (2024)
Coffey	10	10	32 (2022-23)
Lynch*	9	9	9 (2024)
Briggs	3	11	24 (2022)
Edwards	3	3	3 (2024)
Petty*	2	14	16 (2023-24)
Pleasants	1	11	16 (2022)
Bergeron	1	7	7 (2024)
Carson*	1	7	9 (2023-24)
Daniel	1	4	4 (2024)
Bedell	1	1	1 (2024)
Giglio	1	1	1 (2023, 2024)
Savoy	1	1	1 (2023, 2024)
Newland	-	14	15 (2023-24)
Redoutey	-	8	8 (2023-24, 2024)
McKee	-	3	3 (2024)
Peterson	-	2	5 (2022)
Walker	-	1	7 (2023)
Laneaux	-	1	1 (2024
Strood	-	-	1 (2023)
Townsend	-	-	1 (2023)

\* = During LSU Career Only

#### 2024 NCAA Individual

Statistic	Player	National Rank	Conference Rank	Value	National Leader	Value	Conference Leader	Value
Batting Average (149 ranked)					Alex Coleman, North Carolina	0.526	Skylar Wallace, Florida	0.488
Caught Stealing By (121 ranked)					Abby Warner, Monmouth	15	Jocelyn Erickson, Florida	10
Doubles (117 ranked)	Raeleen Gutierrez	117	5	8	Emma Jackson, East Carolina	20	Alex Honnold, Missouri	15
Doubles Per Game (148 ranked)			İ		Emma Jackson, East Carolina	0.63	Alex Honnold, Missouri	0.47
Earned Run Average (149 ranked)	Raelin Chaffin	147	21	2.27	Desirae Spearman, New Mexico St.	0.23	Karlyn Pickens, Tennessee	0.57
Hit Batters (144 ranked)	Sydney Berzon	135	10	8	11 players tied	1	Alana Vawter, South Carolina	2
Hit by Pitch per Game (147 ranked)	Taylor Pleasants	138	16	0.17	Sage Scarmardo, Purdue	0.56	Jen Cummings, South Carolina	0.44
Hits (135 ranked)			İ		Sophia Knight, Boise St.	55	Kendra Falby, Florida	49
Hits Allowed Per Seven Innings (150 ranked)	Kelley Lynch Raelin Chaffin	16 150			Kate Powers, UAlbany	2.72	Keagan Rothrock, Florida	3.09
Home Runs (205 ranked)	Raeleen Gutierrez Ali Newland Taylor Pleasants	205 205 205	26	5	Karli SPAID, Miami (OH)	19	Jayda Kearney, Georgia Madisyn Kennedy, Mississippi St. Reagan Walsh, Florida	12 12 12
Home Runs Per Game (149 ranked)					Karli SPAID, Miami (OH)	0.68	Madisyn Kennedy, Mississippi St.	0.41
Innings Pitched (250 ranked)	Sydney Berzon	88	6	82.1	Jessica Mullins, Texas St.	118.1	Keagan Rothrock, Florida	104.1
On Base Percentage (150 ranked)					Skylar Wallace, Florida	0.630	Skylar Wallace, Florida	0.630
RBIs (134 ranked)	Taylor Pleasants Ali Newland	54 105			Reese Atwood, Texas	52	Sara Mosley, Georgia	44
Runs Batted In Per Game (149 ranked)	Taylor Pleasants Ali Newland	56 106			Jenna Golembiewski, Miami (OH)	1.74	Sara Mosley, Georgia	1.42
Runs per Game (143 ranked)	Ciara Briggs	87	9	0.93	Skylar Wallace, Florida	1.55	Skylar Wallace, Florida	1.55
Sacrifice Bunts per game (146 ranked)					Maddie Bejarano, BYU	0.45	Jaden Pone, Ole Miss	0.23
Sacrifice Flies (131 ranked)	Taylor Pleasants Ali Newland	39 131	5 13		Andie Edwards, ULM	9	Jocelyn Erickson, Florida	5
Saves (139 ranked)	Sydney Berzon Raelin Chaffin	22 139			Taylor Pannell, Missouri Zaylie Calderon, UTEP Angelina Bonilla, FGCU	6 Taylor Pannell, Missouri 6 6		6
Shutouts (77 ranked)	Kelley Lynch Emilee Casanova Raelin Chaffin	31 77 77	8 11 11	2	Karlyn Pickens, Tennessee Kasey Ricard, Boston U.	6 6 8 Karlyn Pickens, Tennessee 8		8
Slugging Percentage (300 ranked)	Raeleen Gutierrez Ali Newland	141 245	19 28		Jenna Golembiewski, Miami (OH)	1.256	Madisyn Kennedy, Mississippi St.	1.077
Stolen Bases (227 ranked)					Madisyn Federico, North Florida Chelie Senini, Nevada	24 24	Skylar Wallace, Florida	23
Stolen Bases Per Game (144 ranked)					Eli Enriquez, Toledo	0.88	Skylar Wallace, Florida	0.70
Strikeout-to-Walk Ratio (150 ranked)	Sydney Berzon	11	1	7.33	Kayla Adams , ArkPine Bluff	31.00	Sydney Berzon, LSU	7.33
Strikeouts (145 ranked)	Sydney Berzon	47	7	88	NiJaree Canady, Stanford	152	Maddie Penta, Auburn	126
Strikeouts Per Seven Innings (150 ranked)	Sydney Berzon Raelin Chaffin	72 143			Sydney Langdon, Kentucky	11.2	Sydney Langdon, Kentucky	11.2
Total Bases (147 ranked)					Jenna Golembiewski, Miami (OH)	108	Skylar Wallace, Florida	82
Toughest to Strike Out (150 ranked)	Ali Newland Taylor Pleasants Raeleen Gutierrez	35 43 49	4	28.3		91.0	Nia Carter, Arkansas	88.0
Triples (11 ranked)					Sam Buckley, Saint Mary's (CA) Angel Jasso, Syracuse Bella Wiggins, UAB	6 6 6		4
Triples Per Game (141 ranked)					MaKayla Rice, Drake	0.25	Rylea Smtih, Kentucky	0.14
Victories (135 ranked)	Sydney Berzon Raelin Chaffin	40 135			Jessica Mullins, Texas St.	16	Emiley Kennedy, Texas A&M Keagan Rothrock, Florida	14 14
Walks Allowed Per Seven Innings (149 ranked	) Sydney Berzon	27	1	1.02	Kayla Adams , ArkPine Bluff	0.32	Sydney Berzon, LSU	1.02
Walks Per Game (150 ranked)					Karina Gaskins, Notre Dame	1.20	Korbe Otis, Florida	1.00

#### 2024 NCAA Team Rankings

Statistic	National Rank	Conference Rank	Value	National Leader	Value	Conference Leader	Value
Batting Average (296 ranked)	14	3	0.335	Oklahoma		Florida	0.378
Double Plays per Game (295 ranked)	12	1		George Mason UAlbany	0.67 0.67	LSU	0.55
Doubles (296 ranked)	61	7	43	Florida	66	Florida	66
Doubles per Game (296 ranked)	58	7	1.48	Holy Cross	2.11	Florida	2.00
Earned Run Average (296 ranked)	35	9	2.41	Tennessee	1.09	Tennessee	1.09
Fielding Percentage (296 ranked)	35	6	0.973	Florida	0.985	Florida	0.985
Hit Batters (296 ranked)	258	12	22	Eastern Ky.	1	Auburn South Carolina	10 10
Home Runs per game (294 ranked)	61	10	0.83	Miami (OH)	2.75	Georgia	1.71
On Base Percentage (296 ranked)	11	3	0.425	Oklahoma	0.493	Florida	0.490
Scoring (296 ranked)	21	6	6.34	Miami (OH)	9.21	Florida	9.00
Shutouts (221 ranked)	16	6	9	Florida	17	Florida	17
Slugging Percentage (296 ranked)	26	8	0.507	Miami (OH)	0.737	Florida	0.659
Stolen Bases per Game (296 ranked)	199	11	0.83	Jackson St.	3.42	Florida	2.21
Strikeout-to-Walk Ratio (296 ranked)	25	6	2.86	ArkPine Bluff	5.88	Auburn	5.32
Total Stolen Bases (296 ranked)	186	11	24	Jackson St.	89	Florida	73
Triple Plays (1 ranked)				Ball St. DePaul Penn St.	1 1 1		
Triples per Game (287 ranked)	49	2	0.28	Tulsa	0.53	Florida	0.30
WL Percentage (296 ranked)	8	4	0.862	Oklahoma	0.969	Florida	0.879
Walks (296 ranked)	19	6	118	Oklahoma	163	Florida	156

Player	avg	gp-gs	ab	r	h	2b	3b	hr	rbi	tb	slg%	bb	hp	so	gdp	ob%	sf	sh	sb-att	ро	а	е	fld%
16 Savanna Bedell	1.000	6-0	1	1	1	0	0	0	0	1	1.000	0	0	0	0	1.000	0	0	0-0	0	0	0	.000
9 Madilyn Giglio	1.000	20-0	1	8	1	0	0	0	0	1	1.000	0	0	0	0	1.000	0	0	1-3	0	0	0	.000
6 Abigail Savoy	.500	2-0	2	1	1	0	0	1	2	4	2.000	0	0	0	0	.500	0	0	0-0	0	0	0	.000
13 Danieca Coffey	.404	16-16	47	16	19	3	2	2	11	32	.681	11	0	5	0	.500	2	0	5-7	12	28	2	.952
14 Karli Petty	.381	18-16	42	9	16	4	0	0	14	20	.476	6	1	4	0	.451	2	0	1-2	26	26	2	.963
44 Ali Newland	.375	29-29	88	21	33	6	0	5	27	54	.614	14	0	3	0	.452	2	0	2-3	39	2	0	1.000
23 Sierra Daniel	.373	22-19	51	15	19	1	1	0	3	22	.431	5	0	5	0	.429	0	3	4-4	17	28	5	.900
55 Raeleen Gutierrez	.366	29-29	82	18	30	8	1	5	24	55	.671	14	0	3	1	.454	1	1	0-1	174	5	1	.994
88 Ciara Briggs	.337	29-29	98	27	33	3	2	1	12	43	.439	12	0	12	0	.405	1	3	7-8	38	1	1	.975
17 Taylor Pleasants	.329	29-29	85	18	28	3	1	5	31	48	.565	15	5	3	1	.444	3	0	0-0	55	62	6	.951
4 McKenzie Redoutey	.329	29-29	76	19	25	6	1	3	13	42	.553	15	2	12	1	.447	1	1	1-1	22	2	0	1.000
37 Kelley Lynch	.308	22-22	52	4	16	5	0	0	13	21	.404	9	1	6	1	.413	1	1	0-0	1	7	0	1.000
20 Hannah Carson	.281	15-14	32	3	9	2	0	0	8	11	.344	4	4	3	1	.415	1	0	0-0	57	1	1	.983
12 Maci Bergeron	.271	24-21	59	7	16	1	0	2	12	23	.390	6	0	7	0	.333	1	0	0-0	135	12	0	1.000
15 Jadyn Laneaux	.250	3-0	4	1	1	0	0	0	0	1	.250	0	0	1	0	.250	0	0	1-1	1	0	0	1.000
2 Maddox McKee	.222	17-7	27	5	6	1	0	0	1	7	.259	1	1	4	0	.267	1	0	0-1	6	9	2	.882
42 Tori Edwards	.167	3-2	6	2	1	0	0	0	0	1	.167	3	0	2	0	.444	0	0	0-0	0	0	0	.000
27 McKaela Walker	.000	6-2	7	2	0	0	0	0	0	0	.000	1	0	4	0	.125	0	0	0-0	0	0	0	.000
1 Sydney Peterson	.000	3-0	1	1	0	0	0	0	1	0	.000	2	0	0	0	.667	0	0	0-0	0	0	0	.000
3 Maia Townsend	.000	14-0	1	6	0	0	0	0	0	0	.000	0	0	1	0	.000	0	0	2-2	0	0	0	.000
5 Emma Strood	.000	2-2	0	0	0	0	0	0	0	0	.000	0	0	0	0	.000	0	0	0-0	0	0	0	.000
10 Emilee Casanova	.000	3-3	0	0	0	0	0	0	0	0	.000	0	0	0	0	.000	0	0	0-0	0	1	0	1.000
34 Raelin Chaffin	.000	11-8	0	0	0	0	0	0	0	0	.000	0	0	0	0	.000	0	0	0-0	1	5	1	.857
29 Sydney Berzon	.000	18-9	0	0	0	0	0	0	0	0	.000	0	0	0	0	.000	0	0	0-0	1	12	1	.929
Totals	.335	29	762	184	255	43	8	24	172	386	.507	118	14	75	5	.425	16	9	24-33	585	201	22	.973
Opponents	.215	29	722	84	155	30	0	14	78	227	.314	66	22	189	11	.299	4	7	2-6	535	194	36	.953

Record: 25-4 Home: 18-2 Away: 4-2 Neutral: 3-0 SEC: 5-4

LOB - Team (200), Opp (152). DPs turned - Team (16), Opp (12). IBB - Team (0), Opp (1).

#### (All games Sorted by Earned run avg)

Player	era	w-l	арр	gs	cg	sho	sv	ip	h	r	er	bb	so	2b	3b	hr	b/avg	wp	hp	bk :	sfa	sha
10 Emilee Casanova	1.02	2-0	3	3	2	2/0	0	13.2	9	2	2	4	13	1	0	0	.188	0	1	0	0	1
34 Raelin Chaffin	2.27	7-2	11	8	2	2/0	1	46.1	38	20	15	21	43	7	0	З	.221	2	7	0	1	2
29 Sydney Berzon	2.30	10-1	18	9	8	1/0	3	82.1	76	38	27	12	88	18	0	3	.241	2	8	0	1	2
37 Kelley Lynch	2.89	4-1	9	7	3	3/0	0	43.2	24	19	18	23	40	4	0	6	.159	2	6	0	2	2
5 Emma Strood	3.89	2-0	2	2	1	1/0	0	9.0	8	5	5	6	5	0	0	2	.229	0	0	0	0	0
Totals	2.41	25-4	29	29	16	9/0	4	195.0	155	84	67	66	189	30	0	14	.215	6	22	0	4	7
Opponents	5.85	4-25	29	29	3	0/0	3	178.1	255	184	149	118	75	43	8	24	.335	18	14	0	16	9

PB - Team (6), Carson 4, Bergeron 2, Opp (4). SBA/ATT - Bergeron (2-6), Berzon (0-4), Lynch (2-2).

Record: 5-4	Home: 1-2	Away: 4-2	SEC: 5-4
-------------	-----------	-----------	----------

Player	avg	gp-gs	ab	r	h	2b	3b	hr	rbi	tb	slg%	bb	hp	so	gdp	ob%	sf	sh	sb-att	ро	а	е	fld%
37 Kelley Lynch	.381	9-9	21	1	8	3	0	0	6	11	.524	4	0	2	1	.462	1	1	0-0	1	4	0	1.000
44 Ali Newland	.371	9-9	35	7	13	1	0	1	6	17	.486	1	0	0	0	.378	1	0	0-0	12	2	0	1.000
12 Maci Bergeron	.346	9-8	26	1	9	1	0	0	4	10	.385	2	0	7	0	.393	0	0	0-0	47	3	0	1.000
88 Ciara Briggs	.333	9-9	36	6	12	1	1	0	2	15	.417	2	0	5	0	.368	0	1	2-3	17	0	1	.944
23 Sierra Daniel	.318	8-8	22	4	7	0	0	0	1	7	.318	1	0	3	0	.348	0	1	1-1	2	7	4	.692
4 McKenzie Redoutey	.308	9-9	26	5	8	1	0	1	3	12	.462	3	0	4	0	.367	1	0	0-0	7	1	0	1.000
2 Maddox McKee	.308	5-4	13	2	4	0	0	0	1	4	.308	0	0	2	0	.286	1	0	0-0	3	7	1	.909
55 Raeleen Gutierrez	.304	9-9	23	5	7	З	0	1	7	13	.565	7	0	1	0	.467	0	0	0-0	48	0	1	.980
14 Karli Petty	.278	8-6	18	2	5	1	0	0	3	6	.333	2	0	1	0	.333	1	0	0-0	10	13	2	.920
17 Taylor Pleasants	.207	9-9	29	5	6	0	0	1	1	9	.310	6	1	2	1	.361	0	0	0-0	20	19	1	.975
20 Hannah Carson	.000	3-2	5	0	0	0	0	0	0	0	.000	0	1	2	0	.167	0	0	0-0	15	0	0	1.000
27 McKaela Walker	.000	2-0	1	0	0	0	0	0	0	0	.000	0	0	1	0	.000	0	0	0-0	0	0	0	.000
16 Savanna Bedell	.000	1-0	0	0	0	0	0	0	0	0	.000	0	0	0	0	.000	0	0	0-0	0	0	0	.000
3 Maia Townsend	.000	5-0	0	1	0	0	0	0	0	0	.000	0	0	0	0	.000	0	0	1-1	0	0	0	.000
34 Raelin Chaffin	.000	4-3	0	0	0	0	0	0	0	0	.000	0	0	0	0	.000	0	0	0-0	0	0	0	.000
9 Madilyn Giglio	.000	7-0	0	1	0	0	0	0	0	0	.000	0	0	0	0	.000	0	0	1-3	0	0	0	.000
29 Sydney Berzon	.000	7-3	0	0	0	0	0	0	0	0	.000	0	0	0	0	.000	0	0	0-0	1	3	1	.800
Totals	.310	9	255	40	79	11	1	4	34	104	.408	28	2	30	2	.376	5	3	5-8	183	59	11	.957
Opponents	.253	9	241	38	61	15	0	5	36	91	.378	25	12	59	4	.349	3	2	1-1	186	64	16	.940

LOB - Team (67), Opp (62). DPs turned - Team (7), Opp (4). IBB - Team (0), Opp (1).

#### (SEC games only Sorted by Earned run avg)

Player	era	w-I	app	gs	cg	sho	sv	ip	h	r	er	bb	so	2b	3b	hr	b/avg	wp	hp	bk s	sfa	sha
29 Sydney Berzon	2.39	3-1	7	3	2	0/0	0	29.1	31	17	10	6	31	9	0	1	.261	0	5	0	0	1
34 Raelin Chaffin	3.75	1-2	4	3	0	0/0	0	9.1	13	8	5	4	8	2	0	0	.333	1	3	0	1	1
37 Kelley Lynch	3.76	1-1	5	3	1	1/0	0	22.1	17	13	12	15	20	4	0	4	.205	1	4	0	2	0
Totals	3.10	5-4	9	9	3	1/0	0	61.0	61	38	27	25	59	15	0	5	.253	2	12	0	3	2
Opponents	3.05	4-5	9	9	1	0/0	з	62.0	79	40	27	28	30	11	1	4	.310	7	2	0	5	3

PB - Team (3), Bergeron 2, Carson 1, Opp (3). SBA/ATT - Bergeron (1-1), Lynch (1-1).

DATE OPPONENT	RESULT	INN	LSU R-H-E	OPP. R-H-E	RECORD [SEC]	PITCHER OF RECORD	ATT	
Feb. 8, 2024 Nicholls	W, 8-0	5	8-8-1	0-2-2	1-0 [0-0]	Berzon [1-0]	1850	
Feb. 9, 2024 Memphis!	W, 19-0	5	19-13-0	0-2-1	2-0 [0-0]	Strood [1-0]	1850	
Feb. 9, 2024 Pittsburgh!	W, 5-0	7	5-5-1	0-2-3	3-0 [0-0]	Lynch [1-0]	1850	
Feb. 10, 2024 Pittsburgh!	W, 7-0	7	7-9-0	0-3-0	4-0 [0-0]	Chaffin [1-0]	2084	
Feb. 10, 2024 Memphis!	W, 8-0	5	8-5-0	0-2-0	5-0 [0-0]	Casanova [1-0]	2084	
Feb. 15, 2024 vs. Georgia Tech\$	W, 12-8	7	12-12-1	8-10-0	6-0 [0-0]	Chaffin [2-0]	2399	
Feb. 16, 2024 vs. #22 Northwestern\$	W, 13-12	7	13-9-2	12-11-5	7-0 [0-0]	Berzon [2-0]	5325	
Feb. 17, 2024 vs. #6/8 Oklahoma State\$	W, 7-6	7	7-10-0	6-11-0	8-0 [0-0]	Berzon [3-0]	3282	
Feb. 22, 2024 Boise State%	W, 3-2	10	3-9-1	2-5-1	9-0 [0-0]	Berzon [4-0]	1751	
Feb. 23, 2024 Boise State%	W, 8-5	7	8-11-1	5-7-2	10-0 [0-0]	Strood [2-0]	2103	
Feb. 23, 2024 Houston%	W, 10-3	7	10-16-0	3-6-1	11-0 [0-0]	Chaffin [3-0]	2103	
Feb. 24. 2024 Houston%	W, 5-0	7	5-7-1	0-2-0	12-0 [0-0]	Chaffin [4-0]	2739	
Feb. 24, 2024 Austin Peay%	W, 11-0	5	11-13-1	0-3-1	13-0 [0-0]	Casanova [2-0]	2739	
March 1, 2024 Illinois^	W, 3-2	7	3-5-0	2-6-1	14-0 [0-0]	Chaffin [5-0]	1872	
March 1, 2024 San Diego State <sup>^</sup>	W, 9-1	6	9-12-0	1-2-0	15-0 [0-0]	Berzon [5-0]	1872	
March 2, 2024 San Diego State <sup>^</sup>	W, 3-1	7	3-7-0	1-3-1	16-0 [0-0]	Chaffin [6-0]	2576	
March 2, 2024 McNeese <sup>^</sup>	W, 2-1	7	2-7-0	1-2-0	17-0 [0-0]	Lynch [2-0]	2576	
March 3, 2024 McNeese <sup>^</sup>	W, 2-1	7	2-5-1	1-4-2	18-0 [0-0]	Berzon [6-0]	2321	
March 3, 2024 LA Tech <sup>^</sup>	W, 2-0	7	2-6-0	0-2-0	19-0 [0-0]	Lynch [3-0]	2321	
March 8, 2024 at #21/23 Kentucky	W, 6-2	7	6-13-1	2-7-3	20-0 [1-0]	Berzon [7-0]	371	
March 9, 2024 at #21/23 Kentucky	W, 4-3	7	4-10-2	3-5-5	21-0 [2-0]	Chaffin [7-0]	1217	
March 10, 2024 at #21/23 Kentucky	W, 8-3	7	8-12-0	3-9-0	22-0 [3-0]	Berzon [8-0]	1187	
March 12, 2024 #3 Texas	W, 7-4	7	7-7-1	4-9-0	23-0 [3-0]	Berzon [9-0]	2844	
March 16, 2024 Ole Miss	W, 3-0	7	3-6-0	0-2-2	24-0 [4-0]	Lynch [4-0]	2880	
March 17, 2024 Ole Miss	L, 5-2	7	2-7-3	5-6-0	24-1 [4-1]	Berzeron [9-1]	2300	
March 18, 2024 Ole Miss	L, 9-2	7	2-7-0	9-13-1	24-2 [4-2]	Chaffin [7-1]	2011	
March 22, 2024 at #15/16 Missouri	L, 10-9	7	9-10-1	10-11-2	24-3 [4-3]	Lynch [4-1]	2529	
March 23, 2024 at #15/16 Missouri	L, 3-2	7	2-6-1	3-5-1	24-4 [4-4]	Chaffin [7-2]	3370	
March 24, 2024 at #15/16 Missouri	W, 4-3	7	4-8-3	3-3-2	25-4 [5-4]	Berzon [10-1]	2378	

Rankings reflect NFCA and USA Softball Top 25 on day of competition; Home games are bolded and played at Tiger Park; !-LSU Invitational; \$-Clearwater Invitational; %-Tiger Classic; ^-Purple & Gold Classic; ~ - NCAA Tournament; [SEC]-SEC contest; \*-SEC Tournament

NO.	PLAYER	OPPONENT (DATE)	PITCHER	<b>ON-BASE</b>	INNING	OUTS	COUNT	SCORE	FINAL
1	Raeleen Gutierrez [1]	Nicholls (Feb. 8)	McNeill	0	2	2	1-0	0-0	W, 8-0
2	Danieca Coffey [1]	Memphis (Feb. 9)	Dugar	2	2	2	2-1	1-0	W, 19-0
3	Raeleen Gutierrez [2]	Memphis (Feb. 9)	Morgan	1	3	0	0-0	5-0	W, 19-0
4	Taylor Pleasants [1]	Memphis (Feb. 9)	Thomas	3	3	0	2-1	8-0	W, 19-0
5	Taylor Pleasants [2]	Pittsburgh (Feb. 9)	Brown	1	1	1	3-1	0-0	W, 5-0
6	McKenzie Redoutey [1]	vs. Georgia Tech (Feb. 15)	Neleman	1	5	0	2-1	5-2	W, 12-8
7	Raeleen Gutierrez [3]	vs. Georgia Tech (Feb. 15)	Coffield	0	7	2	1-0	11-4	W, 12-8
3	Maci Bergeron [1]	vs. No. 22 Northwestern (Feb. 16)	Miller	2	2	2	2-0	0-5	W, 13-12
9	Ali Newland [1]	vs. No. 22 Northwestern (Feb. 16)	Cunningham	3	6	0	0-0	8-12	W, 13-12
10	Raeleen Gutierrez [4]	vs. No. 6/8 Oklahoma St. (Feb. 17)	Aycock	1	1	2	3-2	0-1	W, 7-6
11	McKenzie Redoutey [2]&	Boise State (Feb. 22)	Caudill	0	2	0	1-1	0-0	W, 3-2
12	Taylor Pleasants [3]&	Boise State (Feb. 22)	Dowell	0	10	0	1-0	2-2	W, 3-2
13	Danieca Coffey [2]&	Houston (Feb. 23)	Smith	0	1	0	3-1	0-0	W, 10-3
14	Ali Newland [2]&	Houston (Feb. 23)	Leham	0	6	0	2-0	9-3	W, 10-3
15	Ali Newland [3]&	Austin Peay (Feb. 24)	Benefiel	0	3	0	3-0	2-0	W, 11-0
16	Taylor Pleasants [4]	Austin Peay (Feb. 24)	Benefiel	2	3	1	2-2	6-0	W, 11-0
17	Abigail Savoy [1]	Austin Peay (Feb. 24)	Miener	1	4	1	1-2	9-0	W, 11-0
18	Maci Bergeron [2]	San Diego State (March 1)	Light	0	3	1	0-0	0-1	W, 9-1
19	Ciara Briggs [1]	San Diego State (March 1)	Light	1	3	1	3-2	2-1	W, 9-1
20	Ali Newland [4]&	McNeese (March 2)	Sanders	0	3	0	1-2	1-1	W, 2-1
21	Taylor Pleasants [5]	Ole Miss (March 18)	Furbush	0	3	1	3-2	0-4	L, 9-2
22	Raeleen Gutierrez [5]	at No. 15/16 Missouri (March 22)	Krings	1	4	1	3-2	7-7	L, 10-9
23	Ali Newland [5]	at No. 15/16 Missouri (March 23)	Harrison	0	1	2	2-2	0-0	L, 3-2
24	McKenzie Redoutey [3]	at No. 15/16 Missouri (March 23)	Harrison	0	2	1	1-0	1-0	L, 3-2

Bold represents game tying or go-ahead home run \*Back-to-Back Home Runs

& Leadoff Home Run

#### 2024 TEAM GAME-BY-GAME BATTING

Date	Opponent	ab	r	h	rbi	2b	3b	hr	tb	bb	ibb	sb	CS	hbp	sac	sf	gdp	k	ро	а	е	lob	avg
Feb 08	NICHOLLS	19	8	8	7	0	2	1	15	5	0	1	1	0	0	0	0	2	15	7	1	4	.421
Feb 09	MEMPHIS	27	19	13	19	3	0	3	25	10	0	3	0	1	0	0	0	1	15	4	0	7	.457
Feb 09	PITTSBURGH	23	5	5	3	0	0	1	8	2	0	2	1	1	0	0	0	0	21	6	1	3	.377
Feb 10	PITTSBURGH	22	7	9	7	1	0	0	10	5	0	2	2	2	0	3	0	1	21	6	0	7	.385
Feb 10	MEMPHIS	17	8	5	8	0	0	0	5	9	0	0	0	1	0	0	0	1	15	6	0	7	.370
Feb 15	vs Georgia Tech	31	12	12	12	1	2	2	23	8	0	2	0	2	0	1	1	3	21	11	1	9	.374
Feb 16	vs Northwestern	29	13	9	12	4	0	2	19	7	0	0	0	1	1	2	0	2	21	7	2	7	.363
Feb 17	vs Oklahoma St.	26	7	10	7	3	0	1	16	6	0	0	1	1	0	1	0	4	21	7	0	8	.366
Feb 22	BOISE STATE	36	3	9	3	1	1	2	18	3	0	1	0	0	0	0	0	5	30	8	1	9	.348
Feb 23	BOISE STATE	29	8	11	8	2	0	0	13	6	0	1	1	0	0	1	0	3	21	7	1	10	.351
Feb 23	HOUSTON	31	10	16	9	4	0	2	26	6	0	1	0	0	0	1	0	0	21	8	0	10	.369
Feb 24	HOUSTON	25	5	7	5	5	0	0	12	3	0	0	0	0	1	0	0	0	21	4	1	6	.362
Feb 24	AUSTIN PEAY	25	11	13	11	2	0	3	24	6	0	2	0	0	0	0	0	4	15	5	1	8	.374
Mar 01	ILLINOIS	20	3	5	2	0	0	0	5	2	0	2	0	1	3	0	0	5	21	9	0	5	.367
Mar 01	SAN DIEGO STATE	29	9	12	9	1	1	2	21	1	0	0	0	0	0	0	0	4	18	6	0	5	.370
Mar 02	SAN DIEGO STATE	26	3	7	3	2	0	0	9	1	0	0	0	0	0	0	0	2	21	4	0	6	.364
Mar 02	MCNEESE	22	2	7	2	1	0	1	11	4	0	1	0	0	0	1	1	2	21	6	0	7	.362
Mar 03	MCNEESE	24	2	5	2	0	0	0	5	3	0	1	0	0	0	0	0	0	21	11	1	7	.354
Mar 03	LOUISIANA TECH	23	2	6	2	0	0	0	6	1	0	0	0	0	1	0	0	4	21	7	0	5	.349
*Mar 08	at Kentucky	32	6	13	3	1	0	0	14	4	0	0	1	1	0	1	0	2	21	8	1	11	.353
*Mar 09	at Kentucky	30	4	10	4	1	0	0	11	0	0	1	0	0	0	0	0	4	21	4	2	5	.352
*Mar 10	at Kentucky	30	8	12	8	1	0	0	13	7	0	1	0	0	1	1	0	5	21	4	0	10	.354
Mar 12	TEXAS	23	7	7	7	2	1	0	11	2	0	0	0	2	0	1	1	2	21	13	1	3	.352
*Mar 16	OLE MISS	24	3	6	2	0	0	0	6	4	0	0	0	0	1	0	0	1	21	6	0	8	.348
*Mar 17	OLE MISS	24	2	7	2	1	0	0	8	3	0	2	1	0	1	2	0	4	21	7	3	7	.346
*Mar 18	OLE MISS	29	2	7	1	2	0	1	12	1	0	0	0	0	0	0	0	5	21	8	0	7	.342
*Mar 22	at Mizzou	32	9	10	9	5	0	1	18	6	0	1	0	0	0	1	0	5	18	7	1	9	.340
*Mar 23	at Mizzou	26	2	6	2	0	0	2	12	2	0	0	1	1	0	0	0	1	18	5	1	6	.337
*Mar 24	at Mizzou	28	4	8	3	0	1	0	10	1	0	0	0	0	0	0	2	3	21	10	3	4	.335
Totals		762	184	255	172	43	8	24	386	118	0	24	9	14	9	16	5	75	585	201	22	200	.335

### 2024 TEAM GAME-BY-GAME PITCHING

Date	Opponent		h	r	er	bb	SO	2b	3b	hr	wp	bk	hbp	dp	ibb	score	w-l	SV	
Feb 08	NICHOLLS	ip 5.0	2	0	0	0	8	20	0	0	<u>wp</u> 0	0	<u>qun</u> 0	<u>up</u> 0	0	8-0	<u>w-i</u> 1-0	0	era 0.00
Feb 00	MEMPHIS	5.0	2	0	0	3	3	0	0	0	0	0	0	0	0	19-0	2-0	0	0.00
Feb 09	PITTSBURGH	7.0	2	0	0	3	6	0	0	0	1	0	1	1	0	5-0	3-0	0	0.00
Feb 10	PITTSBURGH	7.0	3	0	0	2	7	0	0	0	0	0	3	0	0	7-0	4-0	0	0.00
Feb 10	MEMPHIS	5.0	2	0	0	3	5	0	0	0	0	0	0	0	0	8-0	+=0 5-0	0	0.00
Feb 15	vs Georgia Tech	7.0	10	8	6	5	5	4	0	2	0	0	0	1	0	12-8	6-0	0	1.17
Feb 16	vs Northwestern	7.0	11	12	10	3	9	3	0	2	1	0	1	0	0	13-12	7-0	0	2.60
Feb 17	vs Oklahoma St.	7.0	11	6	6	3	5	4	0	1	1	0	0	1	0	7-6	8-0	0	3.08
Feb 22	BOISE STATE	10.0	5	2	0	1	13	1	0	0	0	0	1	0	0	3-2	9-0	0	2.57
Feb 23	BOISE STATE	7.0	7	5	5	4	5	0	0	2	0	0	0	0	0	8-5	10-0	1	2.82
Feb 23	HOUSTON	7.0	6	3	3	2	9	1	0	0	0	0	2	0	0	10-3	11-0	2	2.84
Feb 24	HOUSTON	7.0	2	0	0	1	5	0	0	0	0	0	0	0	0	5-0	12-0	2	2.59
Feb 24	AUSTIN PEAY	5.0	3	0	0	0	5	0	0	0	0	0	0	0	0	11-0	13-0	2	2.44
Mar 01	ILLINOIS	7.0	6	2	2	3	8	1	0	0	1	0	1	2	0	3-2	14-0	2	2.41
Mar 01	SAN DIEGO STATE	6.0	2	1	1	0	9	0	0	1	0	0	1	1	0	9-1	15-0	2	2.33
Mar 02	SAN DIEGO STATE	7.0	3	1	1	4	4	0	0	1	0	0	0	0	0	3-1	16-0	3	2.25
Mar 02	MCNEESE	7.0	2	1	1	2	5	0	0	0	0	0	0	0	0	2-1	17-0	4	2.17
Mar 03	MCNEESE	7.0	4	1	1	0	8	1	0	0	0	0	0	1	0	2-1	18-0	4	2.10
Mar 03	LOUISIANA TECH	7.0	2	0	0	1	7	0	0	0	0	0	0	1	0	2-0	19-0	4	1.98
*Mar 08	at Kentucky	7.0	7	2	2	3	5	2	0	0	0	0	1	0	0	6-2	20-0	4	1.99
*Mar 09	at Kentucky	7.0	5	3	2	5	8	2	0	1	1	0	1	1	1	4-3	21-0	4	1.99
*Mar 10	at Kentucky	7.0	9	3	3	2	8	3	0	1	0	0	1	1	0	8-3	22-0	4	2.03
Mar 12	TEXAS	7.0	9	4	4	1	4	0	0	0	0	0	0	1	0	7-4	23-0	4	2.12
*Mar 16	OLE MISS	7.0	2	0	0	4	4	0	0	0	0	0	0	2	0	3-0	24-0	4	2.03
*Mar 17	OLE MISS	7.0	6	5	2	2	8	2	0	0	0	0	0	1	0	2-5	24-1	4	2.03
*Mar 18	OLE MISS	7.0	13	9	9	3	9	2	0	1	1	0	4	0	0	2-9	24-2	4	2.31
*Mar 22	at Mizzou	6.0	11	10	7	4	6	4	0	1	0	0	1	0	0	9-10	24-3	4	2.50
*Mar 23	at Mizzou	6.0	5	3	0	0	8	0	0	0	0	0	2	1	0	2-3	24-4	4	2.42
*Mar 24	at Mizzou	7.0	3	3	2	2	3	0	0	1	0	0	2	1	0	4-3	25-4	4	2.41
Totals		195.0	155	84	67	66	189	30	0	14	6	0	22	16	1	184-84	25-4	4	2.41

2024	STARTING	LINEUP	S								
DATE	OPPONENT	1	2	3	4	5	6	7	8	9	# (RECORD)
FEB. 8	NICHOLLS	COFFEY	BRIGGS	PLEASANTS	NEWLAND	LYNCH	REDOUTEY	PETTY	BERGERON	GUTIERREZ	1-0
FEB. 9	MEMPHIS	COFFEY	BRIGGS	PLEASANTS	NEWLAND	LYNCH	REDOUTEY	GUTIERREZ	CARSON	PETTY	2-0
FEB. 9	PITTSBURGH	COFFEY	BRIGGS	PLEASANTS	NEWLAND	GUTIERREZ	WALKER	REDOUTEY	LYNCH	PETTY	3-0
FEB. 10	PITTSBURGH	COFFEY	BRIGGS	PLEASANTS	NEWLAND	GUTIERREZ	REDOUTEY	CARSON	LYNCH	PETTY	4-0
FEB. 10	MEMPHIS	COFFEY	BRIGGS	PLEASANTS	NEWLAND	GUTIERREZ	REDOUTEY	EDWARDS	BERGERON	DANIEL	5-0
FEB. 15	VS. GEORGIA TECH	COFFEY	BRIGGS	PLEASANTS	NEWLAND	GUTIERREZ	REDOUTEY	LYNCH	CARSON	PETTY	6-0
FEB. 16	VS. #22 NORTHWESTERN	COFFEEY	BRIGGS	PLEASANTS	GUTIERREZ	NEWLAND	REDOUTEY	LYNCH	BERGERON	PETTY	7-0
FEB. 17	VS. #6/8 OKLAHOMA ST.	COFFEY	BRIGGS	PLEASANTS	GUTIERREZ	NEWLAND	REDOUTEY	CARSON	BERGERON	PETTY	8-0
FEB. 22	BOISE STATE	COFFEY	BRIGGS	PLEASANTS	GUTIERREZ	NEWLAND	REDOUTEY	CARSON	BERGERON	PETTY	9-0
FEB. 23	BOISE STATE	COFFEY	BRIGGS	PLEASANTS	GUTIERREZ	NEWLAND	REDOUTEY	CARSON	EDWARDS	PETTY	10-0
FEB. 23	HOUSTON	COFFEY	BRIGGS	PLEASANTS	GUTIERREZ	NEWLAND	REDOUTEY	CARSON	BERGERON	DANIEL	11-0
FEB. 24	HOUSTON	COFFEY	BRIGGS	PLEASANTS	GUTIERREZ	NEWLAND	REDOUTEY	CARSON	BERGERON	DANIEL	12-0
FEB. 24	AUSTIN PEAY	COFFEY	BRIGGS	PLEASANTS	GUTIERREZ	NEWLAND	REDOUTEY	CARSON	WALKER	DANIEL	13-0
MARCH 1	ILLINOIS	COFFEY	BRIGGS	PLEASANTS	GUTIERREZ	NEWLAND	REDOUTEY	CARSON	LYNCH	DANIEL	14-0
MARCH 1	SAN DIEGO ST.	COFFEY	BRIGGS	PLEASANTS	GUTIERREZ	NEWLAND	REDOUTEY	LYNCH	BERGERON	DANIEL	15-0
MARCH 2	SAN DIEGO ST.	COFFEY	BRIGGS	PLEASANTS	GUTIERREZ	NEWLAND	REDOUTEY	CARSON	LYNCH	DANIEL	16-0
MARCH 2	MCNEESE	BRIGGS	NEWLAND	PLEASANNTS	GUTIERREZ	REDOUTEY	LYNCH	MCKEE	BERGERON	DANIEL	17-0
MARCH 3	MCNEESE	BRIGGS	NEWLAND	PLEASANTS	GUTIERREZ	REDOUTEY	BERGERON	MCKEE	LYNCH	DANIEL	18-0
MARCH 3	LA TECH	BRIGGS	NEWLAND	PLEASANTS	GUTIERREZ	REDOUTEY	BERGERON	MCKEE	CARSON	DANIEL	19-0
MARCH 8	AT #21/23 KENTUCKY	BRIGGS	NEWLAND	PLEASANTS	GUTIERREZ	REDOUTEY	BERGERON	MCKEE	LYNCH	DANIEL	20-0, 1-0
MARCH 9	AT #21/23 KENTUCKY	BRIGGS	NEWLAND	PLEASANTS	GUTIERREZ	REDOUTEY	BERGERON	MCKEE	LYNCH	DANIEL	21-0, 2-0
MARCH 10	AT #21/23 KENTUCKY	BRIGGS	NEWLAND	PLEASANTS	GUTIERREZ	REDOUTEY	BERGERON	MCKEE	CARSON	DANIEL	22-0, 3-0
MARCH 12	#3 TEXAS	BRIGGS	NEWLAND	PLEASANTS	GUTIERREZ	REDOUTEY	BERGERON	PETTY	LYNCH	DANIEL	23-0, 3-0
MARCH 16	OLE MISS	BRIGGS	NEWLAND	PLEASANTS	GUTIERREZ	REDOUTEY	BERGERON	PETTY	LYNCH	DANIEL	24-0, 4-0
MARCH 17	OLE MISS	BRIGGS	NEWLAND	PLEASANTS	GUTIERREZ	REDOUTEY	BERGERON	PETTY	LYNCH	DANIEL	24-1, 4-1
MARCH 18	OLE MISS	BRIGGS	PLEASANTS	NEWLAND	GUTIERREZ	PETTY	BERGERON	REDOUTEY	LYNCH	DANIEL	24-2, 4-2
MARCH 22	2 AT #15/16 MISSOURI	BRIGGS	PLEASANTS	NEWLAND	GUTIERREZ	PETTY	LYNCH	REDOUTEY	BERGERON	DANIEL	24-3, 4-3
MARCH 23	AT #15/16 MISSOURI	BRIGGS	PLEASANTS	NEWLAND	GUTIERREZ	PETTY	LYNCH	REDOUTEY	CARSON	MCKEE	24-4, 4-4
MARCH 24	AT #15/16 MISSOURI	PETTY	BRIGGS	NEWLAND	GUTIERREZ	PLEASANTS	LYNCH	REDOUTEY	BERGERON	DANIEL	25-4, 5-4

2024 STARTERS BY POSITION         DATE OPPONENT C       1B       2B       3B       SS       LF       CF         FEB. 8       NICHOLLS       BERGERON       GUTIERREZ       PETTY       COFFEY       PLEASANTS       NEWLAND       BRIGGS	RF	DP	
			SP
	REDOUTEY	LYNCH	BERZON
FEB. 9 MEMPHIS CARSON GUTIERREZ PETTY COFFEY PLEASANTS NEWLAND BRIGGS	REDOUTEY	LYNCH	STROOD
FEB. 9 PITTSBURGH BERGERON GUTIERREZ PETTY COFFEY PLEASANTS NEWLAND BRIGGS	REDOUTEY	WALKER	LYNCH
FEB. 10 PITTSBURGH CARSON GUTIERREZ PETTY COFFEY PLEASANTS NEWLAND BRIGGS	REDOUTEY	LYNCH	CHAFFIN
FEB. 10 MEMPHIS BERGERON GUTIERREZ DANIEL COFFEY PLEASANTS NEWLAND BRIGGS	REDOUTEY		CASANOVA
FEB. 15 VS. GEORGIA TECH CARSON GUTIERREZ PETTY COFFEY PLEASANTS NEWLAND BRIGGS	REDOUTEY	LYNCH	CHAFFIN
FEB. 16 VS. #22 NORTHWESTERN BERGERON GUTIERREZ PETTY COFFEY PLEASANTS NEWLAND BRIGGS	REDOUTEY		LYNCH
FEB. 17 VS. #6/8 OKLAHOMA ST. BERGERON GUTIERREZ PETTY COFFEY PLEASANTS NEWLAND BRIGGS	REDOUTEY	CARSON	BERZON
FEB. 22 BOISE STATE BERGERON GUTIERREZ PETTY COFFEY PLEASANTS NEWLAND BRIGGS	REDOUTEY	CARSON	BERZON
FEB. 23 BOISE STATE CARSON GUTIERREZ PETTY COFFEY PLEASANTS NEWLAND BRIGGS	REDOUTEY	EDWARDS	CHAFFIN
FEB. 23 HOUSTON BERGERON GUTIERREZ DANIEL COFFEY PLEASANTS NEWLAND BRIGGS	REDOUTEY	CARSON	CHAFFIN
FEB. 24 HOUSTON BERGERON GUTIERREZ DANIEL COFFEY PLEASANTS NEWLAND BRIGGS	REDOUTEY	CARSON	CHAFFIN
FEB. 24 AUSTIN PEAY CARSON GUTIERREZ DANIEL COFFEY PLEASANTS NEWLAND BRIGGS	REDOUTEY	WALKER	CASANOVA
MARCH1 ILLINOIS CARSON GUTIERREZ DANIEL COFFEY PLEASANTS NEWLAND BRIGGS	REDOUTEY	LYNCH	CASANOVA
MARCH 1 SAN DIEGO ST. BERGERON GUTIERREZ DANIEL COFFEY PLEASANTS NEWLAND BRIGGS	REDOUTEY	LYNCH	BERZON
MARCH 2 SAN DIEGO ST. CARSON GUTIERREZ DANIEL COFFEY PLEASANTS NEWLAND BRIGGS	REDOUTEY	LYNCH	CHAFFIN
MARCH 2 MCNEESE BERGERON GUTIERREZ DANIEL MCKEE PLEASANTS NEWLAND BRIGGS	REDOUTEY		LYNCH
MARCH 3 MCNEESE BERGERON GUTIERREZ DANIEL MCKEE PLEASANTS NEWLAND BRIGGS	REDOUTEY	LYNCH	BERZON
MARCH 3 LA TECH CARSON GUTIERREZ DANIEL MCKEE PLEASANTS NEWLAND BRIGGS	REDOUTEY	BERGERO	N LYNCH
MARCH 8 AT #21/23 KENTUCKY BERGERON GUTIERREZ DANIEL MCKEE PLEASANTS NEWLAND BRIGGS	REDOUTEY	LYNCH	BERZON
MARCH 9 AT #21/23 KENTUCKY CARSON GUTIERREZ DANIEL MCKEE PLEASANTS NEWLAND BRIGGS	REDOUTEY	BERGERO	N LYNCH
MARCH 10 AT #21/23 KENTUCKY BERGERON GUTIERREZ DANIEL MCKEE PLEASANTS NEWLAND BRIGGS	REDOUTEY	LYNCH	CHAFFIN
MARCH 12 #3 TEXAS BERGERON GUTIERREZ PETTY DANIEL PLEASANTS NEWLAND BRIGGS	REDOUTEY	LYNCH	BERZON
MARCH 16 OLE MISS BERGERON GUTIERREZ PETTY DANIEL PLEASANTS NEWLAND BRIGGS	REDOUTEY		LYNCH
MARCH 17 OLE MISS BERGERON GUTIERREZ PETTY DANIEL PLEASANTS NEWLAND BRIGGS	REDOUTEY	LYNCH	BERZERON
MARCH 18 OLE MISS BERGERON GUTIERREZ PETTY DANIEL PLEASANTS NEWLAND BRIGGS	REDOUTEY	LYNCH	CHAFFIN
MARCH 22 AT #15/16 MISSOURI BERGERON GUTIERREZ PETTY DANIEL PLEASANTS NEWLAND BRIGGS	REDOUTEY	LYNCH	BERZON
MARCH 23 AT #15/16 MISSOURI CARSON GUTIERREZ PETTY MCKEE PLEASANTS NEWLAND BRIGGS	REDOUTEY	LYNCH	CHAFFIN
MARCH 24 AT #15/16 MISSOURI BERGERON GUTIERREZ PETTY DANIEL PLEASANTS NEWLAND BRIGGS	REDOUTEY		LYNCH

## **TIGER FINDINGS: PLAYER FACTS**

#### **NO. 1 SYDNEY PETERSON**

Aspires to be a Dermatologist...majoring in biological sciences...her top superstition is not stepping on the chalk lines before games...a couple items on her bucket lise are learning to play the piano and speaking French fluently...her favorite animal is an elephant... her favorite sport outside of softball is baseball...if she could pick a mentor it would be Shohei Ohtani...if she could be any fictional character she would be Harry Potter's Hermine Granger.

#### NO. 2 MADDOX MCKEE

A sports administration major...must have her hair done the same way for every game...some items on her bucket list include skydiving and touring Europe...if she could pick anyone to be her mentor, it would be Kobe Bryant...fun fact, she has an extra vertebrae in her back...favorite sport outside of softball is volleyball...loves pandas...if she could be a fictional character she would be Peter Pan.

#### **NO. 3 MAIA TOWNSEND**

Wants a career as a Sports Lawyer...majoring in mass communications with a concentration in political communications... wants to go to Australia...would like Kobe Bryant as a mentor...can do a backhand spring...favorite sport outside of softball is college football...if she could learn any skill, it would be to speak a different language...if she could be a fictional character it would be Tiana from Princess and the Frog.

#### NO. 4 MCKENZIE REDOUTEY

Would love to live in Hawaii...when asked about superstitions she said, "No, I just ball."...knows how to juggle...favorite sport outside of softball is gymnastics...her favorite type of animals are monkeys... wants to learn how to sing.

#### NO. 5 EMMA STROOD

Wants to be a Nurse or Aesthetic Nurse...desires to live somewhere tropical like Costa Rica...for superstitions, she has to put her evo batting gloves and helmet on in a certain order...one item on her bucket list is to learn how to surf...would like to be mentored by Josh Hamilton...loves to have and make plans. it makes life outside of softball easier...in awe of the skills gymnastics athletes have...wants to learn how to play the guitar...if she could be a fictional character, it would be Cruella de Vil so she can have 101 Dalmatians which is her favorite animal.

#### NO. 6 ABIGAIL SAVOY

Wants to be a Doctor but not sure which specialty yet...majoring in biological engineering pre-med... visiting a tulip field and going on a mission trip are a couple of items on her bucket list...would love to have Mother Teresa as a mentor...likes to go frogging over the summer...outside of softball, her favorite sport to play is volleyball and favorite sport to watch is gymnastics...her favorrite type of animal is a goose.

#### NO. 9 MADILYN GIGLIO

Wants to be a Physician Assistant...majoring in kinesiology...as a superstition, if she plays good in a certain hairstyle, she wears it again...known to be a sleepwalker...favorite sport outside of softball is gymnastics.

#### **NO. 10 EMILEE CASANOVA**

Aspires to be a Dentist...majoring in biological science, pre-dental... would love to live in Hawaii...an item on her bucket list is to go to the Super Bowl...would loike to have Hannah Rogers as a mento who was her favorite player growing up...was a dancer for 14 years...favorite sport outside of softball is basketball...favorite type of animal is a giraffe...wants to learn how to juggle.

#### **NO. 12 MACI BERGERON**

Majoring in finance...a superstitous of hers is putting all gear the left side of her body first...she writes and eats with her left hand, but plays sports right handed...wants to visit Italy and Hawaii...her favorite sport outside of softball is volleyball...if she could learn any skill, it would be how to fly a plane.

#### NO. 13 DANIECA COFFEY

Wants to be a Licensed Clinical Social Worker at a hospital... majoring in social work...currently interns with LSU's Integrative Community Studies which promotes independent living for individuals with moderate disabilities...laser hair and laser tattoo removal are items on her bucket list...would like to be mentored by Kobe Bryant to learn about his mentality...favorite sport outside of softball is basketball...favorite type of animal is a peacock...if she could be a fictional character it would be SpongeBob.

#### **NO. 14 KARLI PETTY**

Wants to be a Nurse...pursuing her MBA...items on her bucket list is going skiing and going on a safari...would like to be mentored by Michael Jordan...likes to go hunting...favorite sport outside of softball is football...favorite type of animal is a giraffe...wants to learn how to paint...a fictional character she would be is Feyer from the Court of Thorns and Roses Series.

#### NO. 15 JADYN LANEAUX

Wants to be a Sports Nutritionist or a Physical Theraapist... majoring in kinesiology...superstition pet peeve is when people split poles...wants to visit Greece and wants to go scuba diving... would love Serena Williams to be her mentor...took two years of American sign language in high school...outside of softball, her favorite sport to play is volleyball and likes to watch football... favorite type of animal is beluga whales...wants to learn how to speak spanish...if she could be a fictional character it would be Bonnie Bennet from TVD.

#### **NO. 16 SAVANNA BEDELL**

Would like to become a College Coach and Entrepreneur...majoring in general business...eating foreign foods are on her bucket list... wants to become a billionaire...would like Jackie Robinson to be her mentor...she can cook...outside of softball, she likes volleyball...if she could learn a skill, it would be drawing and being artistic...as a fictional character, she would like to be either The Flash or Wonder Woman.

#### **NO. 17 TAYLOR PLEASANTS**

Aspires to be a College Softball Coach...getting her master's degree in kinesiology, motor behavior...not superstitious...wants to do a summer cruise one day...if she could pick any mentor, it would be David Goggins - he knows what it means to struggle and get through is...highly obseessed with dogs...likes volleyball outside of softball...if she could learn any skill it would be how to play the guitar or piano...if she could be a fictional character, she would be Olaf from Frozen.

#### NO. 18 TATUM CLOPTON

Wants to be a Lawyer and eventually a Judge...majoring in philosophy pre-law...is not suspersitious, but is ritualistic...items on her bucket list include running a marathon, visit all 50 states and visit every National Paek...If she could pick anyone to be her mentor, it would be Queen Ester from the Bible and ask her advice on trust and faithfulness while honoring God's plan and timing... wears No. 18 because it was her mom's high school number that is retired. Her mom was a pitcher at Kansas...favorite sport outside of softball is beach volleyball...favorite type of animal is an elphant. would like to learn how to wirte with both hands...if she could be a fictional character it would be Elle Woods.

#### NO. 20 HANNAH CARSON

Desires to be a Sport Psychologist...pursing her master's in kinesiology with a concentration in pedagogy and psychological sciences...an item on her bucket lis is to visit the Gossip Girls steps in New York...would like to have Muhammad Ali as a mentor... use to play ice hockey in elementary school and took ice skating lessons...favorite sport outside of softball is gymnasitcs...favorite type of animals are monkeys...if she could learn a skill it would be Karate...if she could be a fictional character it would be Elastigirl from Incredibles.

## **TIGER FINDINGS: PLAYER FACTS**

#### **NO. 22 MADYSON MANNING**

Majoring in sports administration with a minor in business...always wears the same ribbon for games...has skydiving on her bucket list...she loves to do other people's hair and makeup...favorite sport outside of softball is basketball...if she could learn a skill it would be singing...if she could be a fictional charater, it would be Merida from the movie Brave.

#### **NO. 23 SIERRA DANIEL**

Wants to be a Event Coordinator for a big sports program... majoring in sports administration...would like to be mentored by Kobe Bryant...favorite sport outside of softball is basketball...if she could be a fictional character Anabeth from Percy Jackson.

#### NO. 27 MCKAELA WALKER

Wants to work in finance, specifically for a sports team...majoring in business...one item on her bucket list is to buy her mom a car...if she could choose anyone, Jackie Robinson would be her mentor...very good at math...favorite sport outside of softball is flag football...if she could be a fictional character it would be SpongeBob.

#### **NO. 29 SYDNEY BERZON**

Majoring in geography...a list of places she wants to visit include Switzerland, Japan and South Africa...a very artistic person as she is a skilled painter (clearly), drawer and enjoys pottery...her favorite sport outside of softball is basketball...favorite type of animal is a polar bear...would love to learn how to play the piano...if she could be a fictional character, it would be Nacho Libre.

#### **NO. 34 RAELIN CHAFFIN**

Aspires to work in medical or IT sales...majoring in marketing...as a superstition, her rosin bag always has to be face down...her dad was her pitching coach before college...favorite type of animal is a cat but a daily chore she hates the most is sweeping cat litter off the floor...if she could learn any skill it would be how to fly a plane...a fictional character she would be is Elle Woods.

#### NO. 37 KELLEY LYNCH

Wants to work in marketing or sports development...pursing a master's degree in sports management...if she could live anywhere , it would be the French Alps...an item on her bucket list is winning a national championship...if she could pick anyone to mentor her, it would be Ken Ravizza...was in Sports Illustrated her senior year of high school. Believed to be the only softball player to get a cover!... outside of softball, her favorite sport to watch is baseball and to play is pickleball...wants to learn different languages...if she could be any fictional character, it would be Serena Vanderwoodson.

#### NO. 42 TORI EDWARDS

Desires to be a Sports Analyst on ESPN...majoring in mass communications with a concentration in journalism...not superstitious, has a few routines but nothing crazy...if she could have any mentor, it would be Kobe Bryant...played AAU basketball until her junior year of high school...deadlifted 405 pounds last fall... favorite loves dolphins...wants to learn how to tumble...if she could be a fictional character, it would be Tip from Home.

#### NO. 44 ALI NEWLAND

Wants to have a communications role or be an analyst for the MLB...majoring in mas communications...biggest superstition is that noone can put their hand in her glove...visiting every MLB ballpark is on her bucket list...her dad is her mentor...was a pretty good tennis player throughout high school...likes dinosaurs...would like to learn how to juggle and how to play the guitar...if she could be a fictional chaaracter it would be Percy Jackson.

#### **NO. 55 RAELEEN GUTIERREZ**

Wants to be a Director of Operations for a college sports team... completing a master's in sports management...winning the World Series and shark cage diving are a couple items on her bucket list...would love to be mentored by Derek Jeter...currently drives a stick shift...favorite sport outside of softball is gymnastics...loves cheetahs...if she could learn a skill it would be learning how to braid...if she could be a fictional character it would be Moana.

#### NO. 88 CIARA BRIGGS

Wants to work in sports and most likely coaching...is an LSU graduate with a degree in sports administration leadership...by far the most superstitious person on the team. From her Starbucks order to the order she gets dressed is planned and consistent...her most interesting superstitions are having to chew the same piece of gum for the entire day and using the same Powerade paper cup the whole day...confesses that until you meet her, most people don't know how superstitious she really is...would pick Kobe Bryant to be her mentor...enjoys watching baseball and football...favorite animals are giraffes...a skill she would like to learn more is painting... if she could be a fictional character she would be Hermione Granger from Harry Potter.

#### **TEAM TAKEAWAYS**

This team are huge fans of Kobe Bryant...doing laundry was the most popular chore they hate. Washing dishes is a close second... making it to the WCWS is a big bucket list item for many.



# **SYDNEY** PETERSON

Infield · 5-5 · Sophomore · R/R · 1L · Stockton, Calif. (Franklin HS)

#### SINGLE-GAME SEASON HIGHS

Hits	N/A
Doubles	N/A
Triples	N/A
Home Runs	N/A
Total Bases	N/A
RBIs	1, Memphis (02/09/24)
Runs Scored	1, Memphis (02/09/24)
Walks	1, Austin Peay (02/24/24)
	Memphis (02/09/24)
Hit By Pitch	N/A
Sacrifice Flies	N/A
Sac Hits	N/A
At Bats	1, Louisiana Tech (03/03/24)
Stolen Bases	N/A
Putouts	N/A
Assists	N/A

#### SINGLE-GAME CAREER HIGHS

SINGLE-	OAIVIL CARLER HIGHS
Hits	2 at #14 Georgia (04/22/22)
Doubles	1, Four Times
Triples	N/A
Home Runs	1 at #14 Georgia (04/22/22)
Total Bases	6 at #14 Georgia (04/22/22)
RBIs	1, Four Times
Runs Scored	2, Louisiana Tech (03/06/22)
	Drake (02/25/22)
Walks	3 at #14 Georgia (04/22/22)
Hit By Pitch	2, South Alabama (02/12/22)
Sacrifice Flies	N/A
Sac Hits	1, Four Times
At Bats	4 at #14 Georgia (04/22/22)
Stolen Bases	1, Three Times
Putouts	5, Three Times
Assists	6, #8 Kentucky (04/02/22)
	· · · · · · · · · · · · · · · · · · ·

#### Complete bio

#### **Redshirt Sophomore Season (2024)**

- Returned after missing 2023 season due to a labrum tear.
- Drew an RBI walk as a pinch hitter vs. Memphis (Feb. 9).
- Played in 54 of 57 games in 2022, including 50 starts at the second base position.

· Had a .410 on-base percentage as a freshman and registered a .958 fielding percentage with 92 putouts and 91 assists.

#### 2024 SEASON GAME-BY-GAME

Date Feb 09	Opponent MEMPHIS	Pos ph	<b>AB</b> 0	<b>R</b> 1	н 0	rbi 1	<b>2B</b> 0	3B 0	hr 0	<b>вв</b> 1	<b>SB</b> 0	<b>cs</b> 0	HBP 0	sac 0	SF 0	GDP 0	<b>к</b> 0	<b>РО</b> 0	<b>A</b> 0	Е 0	<b>Avg</b> .000
Feb 24	AUSTIN PEAY	ph	0	0	0	0	0	0	0	1	0	0	0	0	0	0	0	0	0	0	.000
Mar 03	LOUISIANA TECH	pr/ph	1	0	0	0	0	0	0	0	0	0	0	0	0	0	0	0	0	0	.000
Totals		0as	1	1	0	1	0	0	0	2	0	0	0	0	0	0	0	0	0	0	.000

On base pct. .667 • Slugging pct. .000

					PE.	TER	SOI	1'S	CAI	REE	R ST	AT	S										
Year	avg	gp-gs	ab	r	h	2b	3b	hr	rbi	tb	slg%	bb	hbp	so	gdp	ob%	sf	sh	sb-att	ро	а	е	fld%
2022	.213	54-50	75	15	16	4	0	1	3	23	.307	17	8	14	1	.410	0	4	3-4	92	91	8	.958
2024	.000	3-0	1	1	0	0	0	0	1	0	.000	2	0	0	0	.667	0	0	0-0	0	0	0	.000
TOTAL	.211	57-50	76	16	16	4	0	1	4	23	.303	19	8	14	1	.417	0	4	3-4	92	91	8	.958



## MADDOX MCKEE



Utility · 5-4 · Freshman · L/R · HS · Montgomery, Texas (Lake Creek HS)

#### **SINGLE-GAME SEASON HIGHS**

Hits	2, at #21/23 Kentucky (03/08/24)
Doubles	1, McNeese (03/02/24)
Triples	N/A
Home Run	s N/A
Total Base	s 2, at #21/23 Kentucky (03/08/24)
	McNeese (03/02/24)
RBIs	1, at #21/23 Kentucky (03/08/24)
Runs Scor	ed 2, at #21/23 Kentucky (03/08/24)
Walks	1, Houston (02/23/24)
Hit By Pitc	h 1, Memphis (02/09/24)
Sacrifice F	lies 1, at #21/23 Kentucky (03/08/24)
Sac Hits	N/A
At Bats	3, Six Times
Stolen Bas	ies N/A
Putouts	3, at #21/23 Kentucky (03/08/24)
Assists	4, at #21/23 Kentucky (03/08/24)
SING	LE-GAME CAREER HIGHS
Hits	2, at #21/23 Kentucky (03/08/24)
Doubles	1, McNeese (03/02/24)
Triples	N/A
Home Run	s N/A
Total Base	s 2, at #21/23 Kentucky (03/08/24)
	McNeese (03/02/24)
RBIs	1, at #21/23 Kentucky (03/08/24)
Runs Scor	ed 2, at #21/23 Kentucky (03/08/24)
Walks	1, Houston (02/23/24)

Sacrifice Flies 1, at #21/23 Kentucky (03/08/24)

 Putouts
 3, at #21/23 Kentucky (03/08/24)

 Assists
 4, at #21/23 Kentucky (03/08/24)

1, Memphis (02/09/24)

N/A

N/A

3, Six Times

Hit By Pitch

Stolen Bases

Sac Hits

At Bats

#### Complete bio

#### Freshman Season (2024)

- Had season-highs in SEC opener with two hits, two runs, an RBI, four assists and three putouts.
- Logged first career hit as a pinch hitter vs. Boise State (Feb. 23), first extra-base hit vs. McNeese (March 2).
- · Is a two-time Texas State Champion (2022-2023).
- Tabbed All-State First Team and Offensive MVP for the district and county her senior season.
- Played club for the Hotshots and helped win three different championship titles in 2020.

												-									
Date Feb 09	Opponent MEMPHIS	Pos ph/3b	<b>АВ</b> 1	<b>R</b> 1	н 0	<b>RBI</b> 0	<b>2B</b> 0	<b>3В</b> 0	hr 0	<b>вв</b> 0	<b>SB</b> 0	cs 0	нвр 1	sac 0	SF 0	GDP 0	<b>к</b> 0	<b>РО</b> 0	<b>A</b> 0	Е 0	<b>Avg</b> .000
Feb 10	PITTSBURGH	pr	0	1	0	0	0	0	0	0	0	0	0	0	0	0	0	0	0	0	.000
Feb 15	vs Georgia Tech	pr	0	1	0	0	0	0	0	0	0	0	0	0	0	0	0	0	0	0	.000
Feb 23	BOISE ŠTATE	ph	1	Q	1	0	Q	Q	Q	Q	Q	1	Q	0	Q	0	Q	Q	Q	Q	.500
Feb 23	HOUSTON	ph	Q	Q	Q	Q	Q	Q	Q	1	Q	Q	Q	0	0	Q	Q	Q	Q	Q	.500
Feb 24	HOUSTON	ph	1	0	0	0	0	0	0	0	0	0	0	0	0	0	0	0	0	0	.333
Feb 24	AUSTIN PEAY	ph/ss	1	0	0	0	Q	0	0	0	0	Q	0	0	0	0	0	0	0	0	.250
Mar 02	SAN DIEGO STATE	3b	1	0	0	0	0	0	0	0	0	0	0	0	0	0	0	0	0	0	.200
Mar 02	MCNEESE	*3b	3	Q	1	0	1	0	0	0	0	Q	0	0	0	0	1	2	1	Q	.250
Mar 03	MCNEESE	*3b	3	0	0	0	0	0	0	0	0	0	0	0	0	Q	0	Q	0	1	.182
Mar 03	LOUISIANA TECH	*3b	2	0	0	Q	0	0	0	0	0	0	0	0	Q	0	1	1	1	0	.154
Mar 08	at Kentucky	*3b	3	2	2	1	0	0	0	0	0	0	0	0	1	Q	0	3	4	Q	.250
Mar 09	at Kentucky	*3b	3	0	1	0	0	0	0	0	0	0	0	0	0	0	1	0	1	1	.263
Mar 10	at Kentucky	*3b	3	0	0	0	0	0	0	0	0	0	0	0	0	0	0	0	0	0	.227
Mar 12	TEXAS	ph *3b	1	Q	Q	Ŭ,	Q	Q	Q	Ŭ,	Q	0	Q	Q	Q	Ŭ	Q	Ŭ	Q	Q	.217
Mar 23	at Mizzou	^3b	3	0	1	0	0	0	0	0	0	0	0	0	0	0	0	0	1	0	.231
<u>Mar 24</u>	at Mizzou	_3b		<u> </u>	0	<u> </u>	0	0	0	0	0	0	0	0	0	0	_1_	0	1	0	.222
Totals		7gs	27	5	6	1	1	0	0	1	0	1	1	0	1	0	4	6	9	2	.222

On base pct. .267 • Slugging pct. .259

#### MCKEE'S CAREER STATS

Year	avg	gp-gs	ab	r	h	2b	3b	hr	rbi	tb	slg%	bb	hbp	so	gdp	ob%	sf	sh	sb-att	ро	а	е	fld%
2024	.222	17-7	27	5	6	1	0	0	1	7	.259	1	1	4	0	.267	1	0	0-1	6	9	2	.882
TOTAL	.222	17-7	27	5	6	1	0	0	1	7	.259	1	1	4	0	.267	1	0	0-1	6	9	2	.882

#### 2024 SEASON GAME-BY-GAME



# MAIA TOWNSEND

Outfield • 5-9 • Sophomore • L/R • 1L • Morris, Ala. (Mortimer Jordan HS)

#### SINGLE-GAME SEASON HIGHS

Hits	N/A
Doubles	N/A
Triples	N/A
Home Runs	N/A
Total Bases	N/A
RBIs	N/A
Runs Scored	1, Six Times
Walks	N/A
Hit By Pitch	N/A
Sacrifice Flies	N/A
Sac Hits	N/A
At Bats	1, Austin Peay (02/24/24)
Stolen Bases	1, Ole Miss (03/17/24)
	Illinois (03/01/24)
Putouts	N/A
Assists	N/A

#### SINGLE-GAME CAREER HIGHS

Hits	1, A&M-Co	rpus Christi (02/24/23)
Doubles		N/A
Triples		N/A
Home Rur	าร	N/A
Total Base	es 1, A&M-C	orpus Christi (02/24/23)
RBIs		1, NC State (03/31/23)
Runs Scor	red	1, 13 Times
Walks		1, NC State (03/31/23)
Hit By Pitc	h	N/A
Sacrifice F	lies	N/A
Sac Hits		N/A
At Bats	2, A&M-Co	rpus Christi (02/25/23)
	A&M-Co	rpus Christi (02/24/23)
Stolen Bas	ses	1, Five Times
Putouts	1, A&M-0	Corpus Christi (02/25/23)
Assists		N/A

#### Complete bio

Date Feb 09 Feb 10 Feb 15

Feb 16 Feb 17 Feb 24

Mar 23 Totals PITTSBU vs Geora

vs Northy

#### Sophomore Season (2024)

- Scored two runs as a pinch runner during opening weekend.
- Scored first career run against New Mexico as a pinch runner (Feb. 11). Finished with seven runs in 2023.
- Daughter of Marla Townsend who was a college softball coach at UAB for 18 seasons from 1998-2017.

#### 2024 SEASON GAME-BY-GAME

IS JRGH Jia Tech westem joma St. PEAY SE SE SE KA TECH cky SS	Pos pr pr pr pr pr pr pr pr pr pr	<b>AB</b> 0 0 0 0 1 0 0 0 0	<b>R</b> 111010001010	H0000000000000000000000000000000000000	<b>RBI</b> 0 0 0 0 0 0 0 0 0 0 0	2B 0 0 0 0 0 0 0 0 0 0 0 0 0	3B 0 0 0 0 0 0 0 0 0 0 0	HR 0 0 0 0 0 0 0 0 0 0 0 0	BB 0 0 0 0 0 0 0 0 0 0 0 0	SB 0 0 0 0 0 0 0 0 0 0 0 0	<b>CS</b> 0 0 0 0 0 0 0 0 0 0 0 0	HBP 0 0 0 0 0 0 0 0 0 0 0 0	SAC 0 0 0 0 0 0 0 0 0 0 0 0 0	SF 0 0 0 0 0 0 0 0 0 0 0 0 0	GDP 0 0 0 0 0 0 0 0 0 0 0 0	<b>K</b> 0000010000000000000000000000000000000	PO 0 0 0 0 0 0 0 0 0 0 0 0 0		E 0 0 0 0 0 0 0 0 0 0 0 0 0	Avg .000 .000 .000 .000 .000 .000 .000 .0
cky SS	pr	0	0	0	0	0	0	0	0	0	0	0	0	0	0	0	0	0	0	.000
SS u	pr pr	0	0	0	0	0	0	0	0	1	0	0	0	0	0	0	0	0	0	.000 .000 .000
u	ogs	1	6	0	Ö	Ö	Ö	Ö	Ö	2	Ö	Ö	Ö	Ŏ	Ŏ	1	Ö	Ö	Ö	.000

On base pct. .000 • Slugging pct. .000

OLE MISS at Mizzou

at Mizzou

				I		VING		<b>D</b> 3	CA	REI	ER J		3										
Year	avg	gp-gs	ab	r	h	2b	3b	hr	rbi	tb	slg%	bb	hbp	so	gdp	ob%	sf	sh	sb-att	ро	а	е	fld%
2023	.200	25-0	5	7	1	0	0	0	1	1	.200	1	0	2	0	.333	0	0	3-3	1	0	0	1.000
2024	.000	14-0	1	6	0	0	0	0	0	0	.000	0	0	1	0	.000	0	0	2-2	0	0	0	.000
TOTAL	.167	39-0	6	13	1	0	0	0	1	1	.167	1	0	3	0	.286	0	0	5-5	1	0	0	1.000

#### **TOWNSEND'S CAREER STATS**



# MCKENZIE REDOUTEY

Outfield • 5-6 • Junior • L/L • 2L • Franklin, N.C. (Franklin HS)

#### SINGLE-GAME SEASON HIGHS

Hits	2, Seven Times
Doubles	2, Houston (02/24/24)
Triples	1, Nicholls (02/08/24)
Home Runs	1, Three Times
Total Bases	5, at #15/16 Missouri (03/23/24)
	Boise State (02/22/24)
RBIs	2, Four Times
Runs Scored	2, Three Times
Walks	2, Three Times
Hit By Pitch	1, vs. #22 Northwestern (02/16/24)
	Pittsburgh (02/09/24)
Sacrifice Flies	s 1, at #21/23 Kentucky (03/10/24)
Sac Hits	1, Illinois (03/01/24)
At Bats	4, vs. Georgia Tech (02/15/24)
Stolen Bases	1, vs. Georgia Tech (02/15/24)
Putouts	4, Houston (02/24/24)
Assists	1, at #15/16 Missouri (03/23/24)
	McNeese (03/03/24)

#### **SINGLE-GAME CAREER HIGHS**

ONICE	
Hits	3, at #16 Alabama (04/29/23)
	at Texas (03/19/22)
Doubles	2, Houston (02/24/24)
Triples	1, Four Times
Home Runs	2, at Louisiana Tech (02/21/23)
Total Bases	8, at Louisiana Tech (02/21/23)
RBIs	4, at #16 Alabama (04/29/23)
<b>Runs Scored</b>	3, vs. San Jose St. (03/04/23)
	Stephen F. Austin (02/25/22)
Walks	2, Eight Times
Hit By Pitch	1, Seven Times
Sacrifice Flies	s 1, Four Times
Sac Hits	1, Four Times
At Bats	5, vs. San Jose St. (03/04/23)
Stolen Bases	1, Five Times
Putouts	6 vs. Oklahoma St. (02/18/22)
Assists	2, Mississippi St. (04/22/23)

#### **Complete bio**

#### Junior Season (2024)

- First hit of 2024 was a two-RBI triple versus Nicholls (Feb. 8).
- Ten of her 25 hits this season has been extra-base hits, including three home runs.
- Named to 2023 All-SEC First Team and 2023 SEC All-Defensive Team.
- · Led the team with 20 extra-base hits in 2023 behind 11 doubles, three triples and six home runs.
- Hit a career high two home runs at Louisiana Tech on Feb. 22, 2023.

#### 2024 SEASON GAME-BY-GAME

												_									
Date Feb 08	Opponent NICHOLLS	Pos *of	AB 3	<b>R</b> 1	н 1	RBI 2	2B	3B 1	HR 0	BB	<b>SB</b> 0	cs 0	HBP S	SAC 0	SF 0	GDP 0	<b>K</b> 0	<b>PO</b>	<b>A</b> 0	E O	Avg .333
Feb 09 Feb 09	MEMPHIS PITTSBURGH	*of *of	2	2	0	0	0	0	0	0	0	0	1	0	0	0	0	0	0	0	.500 .333
Feb 10	PITTSBÜRGH	*of	ī	Ĭ	Ŏ	Ŏ	Ŏ	Ŏ	Ŏ	Ž	Ŏ	Ŏ	Ó	Ŏ	Ŏ	Ŏ	Ŏ	Ĭ	Ŏ	Ŏ	.286
Feb 10	MEMPHIS	*of	3	1	Q	1	0	0	Q	Q	Q	0	0	0	0	0	Q	1	0	0	.200
Feb 15	vs Georgia Tech	*of	4	2	1	2	0	0	1	1	1	0	0	0	0	0	1	2	0	0	.214
Feb 16 Feb 17	vs Northwestern vs Oklahoma St.	*of *of	3	2	1	0		0	0	0	0	0		0	0	0	0	1	0	0	.235 .250
Feb 17 Feb 22	BOISE STATE	*of	3	1	2	1	ő	0	1	1	ő	0	0	ő	0	ŏ	6	1	0	ő	.250
Feb 23	BOISE STATE	*of	3	Ó	1	Ó	Ő	Ŏ	Ó	1	Ŏ	Ŏ	Ŏ	Ŏ	Ŏ	Ŏ	Ĭ	1	Ŏ	Ŏ	.308
Feb 23	HOUSTON	*of	2	1	2	Q	1	0	0	2	0	0	0	0	0	0	0	Q	0	0	.357
Feb 24	HOUSTON	*of	3	0	2	1	2	0	0	0	0	0	0	0	0	0	0	4	0	0	.387
Feb 24	AUSTIN PEAY	*of	1	1	1	0	0	0	0	1	0	0	Ŭ,	0	0	0	0	1	0	0	.406
Mar 01 Mar 01	ILLINOIS SAN DIEGO STATE	*of *of	2	0	2	2	0	0	0	0	0	0	0		0	0		0	0	0	.382
Mar 02	SAN DIEGO STATE	*of	3	1	1	Ó	ŏ	ő	ŏ	ŏ	ŏ	ŏ	ŏ	Ő	ő	ŏ	ŏ	ő	ŏ	ŏ	.400
Mar 02	MCNEESE	*of	3	1	1	Õ	Õ	Õ	Õ	Õ	Õ	Õ	Õ	Õ	Õ	1	Õ	1	Õ	Õ	.395
Mar 03	MCNEESE	*of	2	0	0	0	0	Q	0	1	0	0	0	0	Q	0	0	0	1	0	.378
Mar 03	LOUISIANA TECH	*of	2	0	0	0	0	0	0	1	0	0	0	0	0	0	2	0	0	0	.362
Mar 08	at Kentucky	*of	3	1	2	0	0	0	0	1	0	0	Ŭ,	0	0	0	0	0	0	0	.380
Mar 09 Mar 10	at Kentucký at Kentucky	*of *of	3		2	2		0	0	0	0	0	0	0	1	0	0	0	0	0	.396 .393
Mar 12	TEXAS	*of	2	ň	6	6	ň	ň	ő	Ň	Ň	Ň	ň	Ň	6	ő	2	1	ň	ň	.373
Mar 16	OLE MISS	*of	3	ŏ	ŏ	ŏ	ŏ	ŏ	ŏ	ŏ	ŏ	ŏ	ŏ	ŏ	ŏ	ŏ	ō	1	ŏ	ŏ	.355
Mar 17	OLE MISS	*of	3	Ĭ.	Ĭ	ŏ	ŏ	ŏ	ŏ	ŏ	ŏ	ŏ	ŏ	ŏ	ŏ	ŏ	ž	Ó	ŏ	ŏ	.354
Mar 18	ÓLE MISS	*of	3	1	0	0	0	0	0	0	0	0	0	0	0	0	0	2	0	0	.338
Mar 22	at Mizzou	*of	2	Q	0	Q	0	0	Q	2	0	0	0	0	0	0	1	0	Q	Q	.329
Mar 23	at Mizzou	*of	3	1	2	1	0	0	1	0	0	0	0	Q	0	0	0	3	1	Q	.342
Mar 24	at Mizzou	*of	- 3	U	0	0	0	0	0	0	0	0	0	υ	0	0	1	1	0	U	.329

29gs 76 19 25 13 6 1 3 15 1 0 2 1 1 1 12 22 2 0 .329

On base pct. .447 • Slugging pct. .553

Totals

#### **REDOUTEY'S CAREER STATS**

Year	avg	gp-gs	ab	r	h	2b	3b	hr	rbi	tb	slg%	bb	hbp	so	gdp	ob%	sf	sh	sb-att	ро	а	е	fld%
2022	.242	48-35	91	22	22	11	0	3	19	42	.462	26	2	21	0	.417	1	2	1-1	32	1	3	.917
2023	.306	59-59	157	31	48	11	3	6	35	83	.529	16	3	33	1	.376	2	1	3-3	56	4	1	.984
2024	.329	29-29	76	19	25	6	1	3	13	42	.553	15	2	12	1	.447	1	1	1-1	22	2	0	1.000
TOTAL	.293	136-123	324	72	95	28	4	12	67	167	.515	57	7	66	2	.406	4	4	5-5	110	7	4	.967



## EMMA STROOD



Pitcher/Utility · 6-0 · Sophomore · R/R · 1L · League City, Texas (Clear Springs HS)

#### SINGLE-GAME SEASON HIGHS

Hits	N/A
Doubles	N/A
Triples	N/A
Home Runs	N/A
Total Bases	N/A
RBIs	N/A
Runs Scored	N/A
Walks	N/A
Hit By Pitch	N/A
Sacrifice Flies	N/A
Sac Hits	N/A
At Bats	N/A
Stolen Bases	N/A
Innings Pitched	5.0, Memphis (02/09/24)
Strikeouts	3, Memphis (02/09/24)
Batters Faced	21, Boise State (02/23/24)
Putouts	N/A
Assists	N/A
Runners CS	N/A

#### SINGLE-GAME CAREER HIGHS

Hits	1, NC State (04/02/23)
Doubles	1, NC State (04/02/23)
Triples	N/A
Home Runs	N/A
Total Bases	2, NC State (04/02/23)
RBIs	N/A
Runs Scored	N/A
Walks	N/A
Hit By Pitch	N/A
Sacrifice Flies	N/A
Sac Hits	N/A
At Bats	1, Five Times
Stolen Bases	N/A
Innings Pitched	5.0, Memphis (02/09/24)
Strikeouts	3, Memphis (02/09/24)
Batters Faced	21, Boise State (02/23/24)
Putouts	N/A
Assists	1, vs. San Jose St. (03/04/23)
Runners CS	N/A

#### Complete bio

#### Sophomore Season (2024)

- · Logged her first complete-game shutout vs. Memphis (Feb. 9) with three strikeouts.
- Recorded two combined shutouts in three appearances in the circle in 2023.
- Had combined shutout in her first collegiate appearance versus A&M-Corpus Christi on Feb. 24, 2023.
- First collegiate hit was a double against NC State on April 2, 2023.

#### 2024 SEASON GAME-BY-GAME

Date Feb 09	Opponent MEMPHIS	GŞ	IР 5.0	н 2	<b>R</b> 0	ER 0	<b>BB</b> 3	so 3	<b>2B</b>	3B 0	HR 0	WP 0	<b>вк</b> н 0	BP 0	<b>IBB</b> 0	Score 19-0	<b>W-L</b> 1-0	Sv 0	<b>ERA</b> 0.00	NP 74
Feb 23	BOISE STATE	*	4.0	6	Š	Š	3	Ž	Ŏ	Ŏ	Ž	Ŏ	Ŏ	Ŏ	Ŏ	8-5	2-Ŏ	Ŏ	3.89	93
Totals		2	9.0	8	5	5	6	5	0	0	2	0	0	0	0	27-5	2-0	0	3.89	-

STROOD'S CAREER STATS																								
Year	avg	gp-gs	ab	r	h	2b	3b	hr	rbi	tb	slg%	bb	hbp	<b>S</b> 0	gdp	ob%	sf	sh	sb-att		ро	а	e	fld%
2023	.200	5-0	5	0	1	1	0	0	0	2	.400	0	0	3	0	.200	0	0	0-0		0	1	0	1.000
2024	.000	2-2	0	0	0	0	0	0	0	0	.000	0	0	0	0	.000	0	0	0-0		0	0	0	.000
TOTAL	.200	7-2	5	0	1	1	0	0	0	2	.400	0	0	3	0	.200	0	0	0-0		0	1	0	1.000
Year	era	w-l	арр	gs	cg	sho	sv	ip	h		r er	· bł	) so	2b	) 3b	hr		bf	bavg	wp	hbp	bk	sfa	a sha
2023	7.00	0-0	3	0	0	0/2	0	3.0	4		4 3	2	2 2	C	) ()	0		17	.286	2	0	0	C	) 1
2024	3.89	2-0	2	2	1	1/0	0	9.0	8		5 5	6	5 5	C	) 0	2		41	.229	0	0	0	С	) ()
TOTAL	4.67	2-0	5	2	1	1/2	0	12.0	12		9 8	6	37	C	) ()	2		58	.245	2	0	0	C	) 1







Infield · 5-8 · Sophomore · L/L · 1L · Branch, La. (Notre Dame HS)

#### SINGLE-GAME SEASON HIGHS

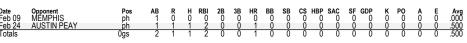
SINGLE-G	
Hits	1, Austin Peay (02/24/24)
Doubles	N/A
Triples	N/A
Home Runs	1, Austin Peay (02/24/24)
Total Bases	4, Austin Peay (02/24/24)
RBIs	2, Austin Peay (02/24/24)
Runs Scored	1, Austin Peay (02/24/24)
Walks	N/A
Hit By Pitch	N/A
Sacrifice Flies	N/A
Sac Hits	N/A
At Bats	1, Austin Peay (02/24/24)
	Memphis (02/09/24)
Stolen Bases	N/A
Putouts	N/A
Assists	N/A
SINGLE-G	AME CAREER HIGHS
Hits	1, Austin Peay (02/24/24)
Doubles	N/A
Triples	N/A
Home Runs	1, Austin Peay (02/24/24)
Total Bases	4, Austin Peay (02/24/24)
RBIs	2, Austin Peay (02/24/24)
Runs Scored	1, Three Times
Walks	1, NC State (03/31/23)
	San Jose St. (03/04/23)
Hit By Pitch	N/A
Sacrifice Flies	N/A
Sac Hits	N/A
At Bats	1, Seven Times
Stolen Bases	N/A
Putouts	N/A
Assists	N/A

#### **Complete bio**

#### Sophomore Season (2024)

- First collegiate hit was a pinch-hit two-run home run va. Austin Peay on Feb. 24, 2024.
- Scored two runs and drew two walks in five at bats as a freshman in 2023.
- Played at Notre Dame High School where she helped the program win three State Championship Titles.
- Was high school teammates with current LSU teammate Maci Bergeron.

#### 2024 SEASON GAME-BY-GAME



On base pct. .500 • Slugging pct. 2.000

Year	avg	gp-gs	ab	r	h	2b	3b	hr	rbi	tb	slg%	bb	hbp	SO	gdp	ob%	sf	sh	sb-att	ро	а	e	fld%
2023	.000	7-0	5	2	0	0	0	0	0	0	.000	2	0	1	0	.286	0	0	0-0	0	0	0	.000
2024	.500	2-0	2	1	1	0	0	1	2	4	2.000	0	0	0	0	.500	0	0	0-0	0	0	0	.000
TOTAL	.143	9-0	7	3	1	0	0	1	2	4	.571	2	0	1	0	.333	0	0	0-0	0	0	0	.000



# MADILYN GIGLIO



Outfield · 5-3 · Junior · L/R · 2L · Metairie, La. (Mount Carmel Academy)

#### SINGLE-GAME SEASON HIGHS

Hits	1, Memphis (02/09/24)
Doubles	N/A
Triples	N/A
Home Runs	N/A
Total Bases	1, Memphis (02/09/24)
RBIs	N/A
Runs Scored	1, Eight Times
Walks	N/A
Hit By Pitch	N/A
Sacrifice Flies	N/A
Sac Hits	N/A
At Bats	1, Memphis (02/09/24)
Stolen Bases	1, Ole Miss (03/17/24)
Putouts	N/A
Assists	N/A

#### SINGLE-GAME CAREER HIGHS

ONICE	
Hits	1, Memphis (02/09/24)
	A&M-Corpus Christi (02/24/23)
Doubles	N/A
Triples	N/A
Home Runs	N/A
Total Bases	1, Memphis (02/09/24)
	A&M-Corpus Christi (02/24/23)
RBIs	N/A
<b>Runs Scored</b>	1, 21 Times
Walks	N/A
Hit By Pitch	N/A
Sacrifice Flies	s N/A
Sac Hits	N/A
At Bats	1, Four Times
Stolen Bases	1, Five Times
Putouts	1, #10/11 Georgia (05/07/23)
Assists	N/A

#### Complete bio

#### Junior Season (2024)

- Went 1-for-1 and had one run against Memphis (Feb.9).
- · Logged first career hit against A&M-Corpus Christi (Feb. 24).
- Concluded 2023 season with nine runs scored as a pinch runner.
- First collegiate putout was against No. 10/11 Georgia on May 7, 2023.

Date Feb 08	Opponent NICHOLLS	Pos pr	<b>AB</b> 0	<b>R</b> 1	н 0	<b>RBI</b> 0	<b>2B</b> 0	<b>3В</b> 0	hr 0	<b>вв</b> 0	<b>SB</b> 0	cs 0	нвр з	SAC 0	SF 0	<b>GDP</b> 0	<b>к</b> 0	<b>РО</b> 0	<b>A</b> 0	Е 0	<b>Avg</b> .000
Feb 09 Feb 10	MEMPHIS PITTSBURGH	pr/of pr	1	1	1	0	0	0	0	0	0	0	0	0	0	0	0	0	0	0	1.000
Feb 15 Feb 16	vs Georgia Tech vs Northwestern	pr pr	0	0	0	0	0	0	0	0	0	0	0	0	0	0	0	0	0	0	1.000
Feb 23 Feb 23	BOISE STATE HOUSTON	pr	Ŏ	1	Ŏ	Ŏ	Ŏ	Ŏ	Ŏ	Ŏ	Ŏ	Ŏ	Ŏ	Ŏ	Ŏ	Ŏ	Ŏ	Ŏ	Ŏ	Ŏ	1.000
Feb 24	HÖÜSTÖN	pr	Ő	Ó	Ő	Ő	Ő	Ő	Ő	Ő	Ő	Ő	Ő	Ő	Ő	Ő	Ő	Ő	Ő	Ő	1.000
Feb 24 Mar 01	AUSTIN PEAY	of pr	0	1	0	0	0	0	0	0	0	0	0	0	0	0	0	0	0	0	1.000
Mar 02 Mar 03	SAN DIEGO STATE MCNEESE	pr pr	0	1	0	0	0	0	0	0	0	0	0	0	0	0	0	0	0	0	1.000
Mar 03 Mar 08	LOUISIANA TECH at Kentucky	pr pr	0	0	0	0	0	0	0	0	0	0	0	0	0	0	0	0	0	0	1.000
Mar 09 Mar 10	at Kentucky at Kentucky	pr	ŏ	Ŏ	Ŏ	Ŏ	Ŏ	Ŏ	Ŏ	Ŏ	Ŏ	Ö	Ŏ	Ŏ	Ŏ	Ŏ	Ŏ	Ŏ	Ŏ	Ŏ	1.000
Mar 17	OLE MISS	pr	ŏ	ŏ	Ŏ	ŏ	Ŏ	ŏ	ŏ	Ŏ	1	ŏ	Ő	ŏ	ŏ	Ő	ŏ	Ŏ	ŏ	ŏ	1.000
Mar 18 Mar 22	OLE MISS at Mizzou	pr pr	0	1	0	0	0	0	0	0	0	0 0	0	0	0	0	0	0	0	0	1.000
Mar 23 Totals	at Mizzou	pr Ogs	0	0 8	0	0	0	0	0	0	0	1	0	0	0	0	0	0	0	0	<u>1.000</u> 1.000

2024 SEASON GAME-BY-GAME

On base pct. 1.000 • Slugging pct. 1.000

#### **GIGLIO'S CAREER STATS**

Year	avg	gp-gs	ab	r	h	2b	3b	hr	rbi	tb	slg%	bb	hbp	so	gdp	ob%	sf	sh	sb-att	ро	а	е	fld%
2022	.000	15-0	1	4	0	0	0	0	0	0	.000	0	0	0	0	.000	0	0	2-2	0	0	0	.000
2023	.500	26-0	2	9	1	0	0	0	0	1	.500	0	0	0	0	.500	0	0	2-2	1	0	0	1.000
2024	1.000	20-0	1	8	1	0	0	0	0	1	1.000	0	0	0	0	1.000	0	0	1-3	0	0	0	.000
TOTAL	.500	61-0	4	21	2	0	0	0	0	2	.500	0	0	0	0	.500	0	0	5-7	1	0	0	1.000



# EMILEE CASANOVA

Pitcher · 6-2 · Redshirt Junior · R/R · 2L · Amite, La. (Oak Forest Academy)

#### SINGLE-GAME SEASON HIGHS

Innings Pitched	5.0, Austin Peay (02/24/23)
	Memphis (02/10/24)
Strikeouts	5, Austin Peay (02/24/24)
	Memphis (02/10/24)
Batters Faced	20, Memphis (02/10/24)
Putouts	N/A
Assists	1, Austin Peay (02/24/24)
Runners CS	N/A

#### CINCLE CAME CADEED LICUS

SINGLE-G	AME CAREER HIGHS
Innings Pitched	5.0, Three Times
Strikeouts	5, Three Times
Batters Faced	20, Memphis (02/10/24)
Putouts	1, #10/11 Georgia (05/07/23)
Assists	1, Austin Peays (02/24/24)
Runners CS	N/A

#### **Complete bio**

#### **Redshirt Junior Season (2024)**

- Threw third career shutout vs. Austin Peay (Feb. 24), matching a career-high five strikeouts.
- Tossed shutout against A&M-Corpus Christi on Feb. 25, 2023 in first career start.

• Threw a career-high five strikeouts in both shutouts vs. Memphis (Feb. 10) and vs. A&M-Corpus Christi (Feb. 25, 2023).

• Ended 2023 with a 2-0 record, 1.34 ERA and 14 strikeouts in 15.2 innings pitched.

#### 2024 SEASON GAME-BY-GAME

Date	Opponent	Pos	<b>AB</b>	<b>R</b>	н	<b>RBI</b>	<b>2B</b>	<b>3В</b>	HR	<b>BB</b>	<b>SB</b>	<b>cs</b>	<b>нвр</b>	sac	SF	GDP	<b>к</b>	<b>РО</b>	<b>A</b>	E	<b>Avg</b>
Feb 24	AUSTIN PEAY	*p	0	0	0	0	0	0	0	0	0	0	0	0	0	0	0	0	1	O	.000
Totals		1gs	0	0	0	0	0	0	0	0	0	0	0	0	0	0	0	0	1	0	.000

On base pct. .000 • Slugging pct. .000

			#1	0 En	nilee	Casa	anova	a - 3 a	ppear	ance	s (All	game	s)							
Date Feb 10 Feb 24 <u>Mar 01</u> Totals	Opponent MEMPHIS AUSTIN PEAY ILLINOIS	G\$ * * 3	1 <b>P</b> 5.0 5.0 <u>3.2</u> 13.2	H 2 3 4 9	<b>R</b> 0 2 2	<b>ER</b> 0 2 2	<b>BB</b> 3 0 1	<b>SO</b> 5 3 13	2B 0 1	3B 0 0 0	HR 0 0 0	WP 0 0 0	вк 0 0 0	нвр 0 0 1	IBB 0 0 0	Score 8-0 11-0 3-2 22-2	W-L 1-0 2-0 2-0 2-0	Sv 0 0 0	ERA 0.00 0.00 1.02 1.02	NP 69 72 50

CASANOVA'S CAREER STATS																								
Year	avg	gp-gs	ab	r	h	2b	3b	hr	rbi	tb	slg%	bb	hbp	SO	gdp	ob%	sf	sh	sb-att		ро	а	е	fld%
2023	.000	1-0	0	0	0	0	0	0	0	0	.000	0	0	0	0	.000	0	0	0-0		1	0	0	1.000
2024	.000	3-3	0	0	0	0	0	0	0	0	.000	0	0	0	0	.000	0	0	0-0		0	1	0	1.000
TOTAL	.000	4-3	0	0	C	0	0	0	0	0	.000	0	0	0	0	.000	0	0	0-0		1	1	0	1.000
Year	era	w-l	арр	gs	cg	sho	sv	ip		h	r er	· bł	) SO	2b	3b	hr	ł	of	bavg	wp	hbp	bk	sfa	a sha
2022	0.00	0-0	1	0	0	0/1	0	1.0	(	0	0 0	2	2 1	0	0	0		6	.000	0	1	0	0	0 0
2023	1.34	2-0	6	2	1	1/1	0	15.2	1(	0	5 3	1 3	3 14	2	0	1	6	2	.182	1	3	0	0	) 1
2024	1.02	2-0	3	3	2	2/0	0	13.2	ę	9	2 2	2	13	1	0	0	5	4	.188	0	1	0	0	) 1
TOTAL	1.15	4-0	10	5	3	3/2	0	30.1	19	9	7 5	; 9	28	3	0	1	12	2	.179	1	5	0	0	) 2



# MACI BERGERON

Catcher · 5-4 · Sophomore · R/R · 1L · Rayne, La. (Notre Dame HS)

#### SINGLE-GAME SEASON HIGHS

Hits 3,	at #21/23 Kentucky (03/10/24)
Doubles	1, at #15/16 Missouri (03/22/24)
Triples	N/A
Home Runs	1, San Diego St. (03/01/24)
	vs. #22 Northwestern (02/16/24)
Total Bases	5, San Diego St. (03/01/24)
RBIs 3, v	s. #22 Northwestern (02/16/24)
Runs Scored	2, vs. #22 Northwestern (02/16/24)
Walks	1, Six Times
Hit By Pitch	N/A
Sacrifice Flies	1, McNeese (03/02/24)
Sac Hits	N/A
At Bats	4, Three Times
Stolen Bases	N/A
Putouts	13, Boise State (02/22/24)
Assists	1, 12 Times
Runners CS	1, Three Times

#### SINGLE-GAME CAREER HIGHS

ONTOLL	
Hits 3,	at #21/23 Kentucky (03/10/24)
Doubles	1, Four Times
Triples	N/A
Home Runs	1, Three Times
Total Bases	5, San Diego St. (03/01/24)
RBIs 3, vs	s. #22 Northwestern (02/16/24)
Runs Scored	2, vs. #22 Northwestern (02/16/24)
	at South Carolina (03/11/23)
Walks	2, Missouri (04/06/23)
Hit By Pitch	1, Three Times
Sacrifice Flies	1, McNeese (03/02/24)
	NC State (03/31/23)
Sac Hits	N/A
At Bats	4, Eight Times
Stolen Bases	N/A
Putouts	10, Three Times
Assists 2,	at Southeastern La. (03/15/23)
	Utah (02/18/23)
Runners CS	1, Nine Times

#### **Complete bio**

#### Sophomore Season (2024)

- · Logged a career-high three hits at then No. 21/23 Kentucky on March 10.
- Hit game-winning two-run single vs. Louisiana Tech (March 3).
- First HR of 2024 season was a three-run shot against No. 22 Northwestern (Feb. 16).

Hit her first collegiate home run in the 2023 NCAA Tournament vs. Prairie View A&M on May 19, 2023.
Is a two-time Louisiana Gatorade Player of the Year and member of the USA Junior Women's National Team.

#### 2024 SEASON GAME-BY-GAME

12

Date Feb 08 Feb 09	Opponent NICHOLLS PITTSBURGH	Pos *C *C	<b>AB</b> 2 0	<b>R</b> 0	н 1 0	<b>RBI</b> 0	2B 0 0	3B 0 0	HR 0 0	<b>BB</b> 0	<b>SB</b> 0	<b>cs</b> 0	н <b>вр</b> 0	<b>SAC</b> 0	<b>SF</b> 0	GDP 0	<b>K</b> 0	PO 8 6	<b>A</b> 0	Е 0	Avg .500 .500
Feb 10 Feb 16	MEMPHIS vs Northwestern	*c *c	3	2	1	3	0	0	1	1	0	0	0	0	0	0	0	5 9	1	0	.400
Feb 17	vs Oklahoma St.	*c	ž	1	ò	ŏ	ŏ	ŏ	ò	1	ŏ	ŏ	ŏ	ŏ	ŏ	ŏ	ŏ	4	1	ŏ	.300
Feb 22	BOISE STATE	*c	4	0	0	0	0	0	0	0	0	0	0	0	0	0	0	13	0	0	.214
Feb 23	HOUSTON	*c	3	0	0	0	0	0	0	Q	0	0	0	0	0	0	0	9	1	0	.176
Feb 24	HOUSTON	*c	1	0	0	0	0	0	0	1	0	0	0	0	0	0	0	5	0	0	.167
Mar 01	ILLINOIS SAN DIEGO STATE	с *с	1	0	0	0	0	0	0	0	0	0	0	0	0	0	0	4	0	0	.158
Mar 01 Mar 02	SAN DIEGO STATE	ph/c	3	6	2		Ň	0		0	Ň	0	0	Ň	Ŭ	0	0	9 0	1	0	.227
Mar 02	MCNEESE	*C	2	ő	1	1	ŏ	ő	Ő	ő	ŏ	ő	ő	ő	1	ő	ő		1	ő	.240
Mar 03	MCNEESE	*č	3	ŏ	ò	Ó	ŏ	ŏ	ŏ	ŏ	ŏ	ŏ	ŏ	ŏ	ò	ŏ	ŏ	5	1	ŏ	.214
Mar 03	LOUISIANA TECH	*dh	3	Ō	1	2	Õ	Ō	Ō	Ō	Õ	Ō	Õ	Õ	Õ	Ō	Ō	Ō	Ó	Ō	.226
Mar 08	at Kentucky	*c	4	0	1	0	0	0	0	0	0	0	0	0	0	Q	1	6	0	0	.229
Mar 09	at Kentucky	*c/dh	3	Q	1	1	0	0	0	Q	0	0	0	0	0	0	1	0	0	0	.237
Mar 10	at Kentucky	*c	3	1	3	1	0	0	0	1	0	0	0	0	0	0	0	8	0	0	.293
Mar 12 Mar 16	TEXAS OLE MISS	*c *c	2	1	0	0	0	0	0	1	0	0	0	0	0	0	0	3	1	0	.279 .289
Mar 17	OLE MISS OLE MISS	*C	4	0	1	0	Ň	0	ŏ	6	Ň	0	0	0	Ň	0	1	8	1	0	.209
Mar 18	OLE MISS	*c	3	ŏ	ó	ŏ	ŏ	ŏ	ŏ	ŏ	ŏ	ő	ŏ	ŏ	ŏ	ŏ	2	10	ó	ŏ	.275
Mar 22	at Mizzou	*c	4	ŏ	ĭ	2	ĭ	ŏ	ŏ	ŏ	ŏ	ŏ	ŏ	ŏ	ŏ	ŏ	1	5	ĭ	ŏ	.273
Mar 23	at Mizzou	č	1	Ŏ	Ó	ō	Ò	Ŏ	Ŏ	Ŏ	Ŏ	Ŏ	Ŏ	Ŏ	Ŏ	Ŏ	Ó	2	1	Ő	.268
Mar 24	at Mizzou	*c	3	0	1	0	0	0	0	0	0	0	0	0	0	0	1	3	0	0	.271
Totals		21gs	59	7	16	12	1	0	2	6	0	0	0	0	1	0	7	135	12	0	.271

On base pct. .333 • Slugging pct. .390

#### BERGERON'S CAREER STATS

Year	avg	gp-gs	ab	r	h	2b	3b	hr	rbi	tb	slg%	bb	hbp	so	gdp	ob%	sf	sh	sb-att	ро	а	е	fld%
2023	.214	37-32	84	7	18	3	0	1	8	24	.286	11	3	22	1	.323	1	0	0-0	189	11	1	.995
2024	.271	24-21	59	7	16	1	0	2	12	23	.390	6	0	7	0	.333	1	0	0-0	135	12	0	1.000
TOTAL	.238	61-53	143	14	34	4	0	3	20	47	.329	17	3	29	1	.327	2	0	0-0	324	23	1	.997



## **DANIECA** COFFEY



#### Infield · 5-6 · Senior · L/R · 3L · Richwood, Texas (Angleton HS)

#### SINGLE-GAME SEASON HIGHS

Hits	3, Houston (02/23/24)
Doubles	1, Three Times
Triples	1, Boise State (02/22/24)
Home Runs	1, Houston (02/23/24)
	Memphis (02/09/24)
Total Bases	6, Houston (02/23/24)
RBIs	3, Austin Peay (02/24/24)
	Memphis (02/09/24)
Runs Scored	3, Boise State (02/23/24)
	Memphis (02/09/24)
Walks	2, Three Times
Hit By Pitch	N/A
Sacrifice Flies	1, vs. #6/8 Oklahoma St. (02/17/24)
VS	s. #22 Northwestern (02/16/24)
Sac Hits	N/A
At Bats	5, Three Times
Stolen Bases	1, Four Times
Putouts 2, vs	. #6/8 Oklahoma St. (02/17/24)
Assists	4, vs. Georgia Tech (02/15/24)

#### **SINGLE-GAME CAREER HIGHS**

Hits	3, 12 Times
Doubles	1, 21 Times
Triples	1, Eight Times
Home Runs	1, Five Times
Total Bases	6, Houston (02/23/24)
	at ULM (02/22/23)
RBIs	4, vs. San Jose St. (03/04/23)
	at Mississippi St. (05/08/22)
Runs Scored	3, Six Times
Walks	3, NC State (03/31/23)
	Troy (03/04/22)
Hit By Pitch	1, vs. LMU (03/03/23)
	at #14 Georgia (04/23/22)
Sacrifice Flies	1, Five Times
Sac Hits	1, Three Times
At Bats	5, Seven Times
Stolen Bases	2, Three Times
Putouts	5, Louisiana Tech (04/06/21)
Assists	6, UL-Lafayette (02/25/23)

#### **Complete bio**

#### Senior Season (2024)

- Sustained season-ending ACL injury on March 2.
- · Hit her fifth career home run in the game vs. Houston (Feb. 23).

Went 4-of-11 at the plate with five runs scored and hit her fourth career home run on opening weekend.
 Currently ranks No. 5 all-time at LSU with a .437 career on-base percentage and No. 7 with .358 batting average.

Date Feb 08	Opponent NICHOLLS	
Feb 09	MEMPHIS	
Feb 09	PITTSBURGH	
Feb 10	PITTSBÜRGH	
Feb 10	MEMPHIS	
Feb 15	vs Georgia Tech vs Northwestern	
Feb 16	vs Northwestern	
Feb 17	vs Oklahoma St.	
Feb 22	BOISE STATE	
Feb 23	BOISE STATE	,
Feb 23	HOUSTON	
Feb 24	HOUSTON	,
Feb 24	AUSTIN PEAY	,
Mar 01	ILLINOIS	,
Mar 01	SAN DIEGO STATE	,
Mar 02	SAN DIEGO STATE	,
Totals		16

#### 2024 SEASON GAME-BY-GAME

nent IOLLS	Pos *3b	<b>АВ</b> 3	<b>R</b> 0	н 1	RBI 0	<b>2B</b> 0	3B 0	HR 0	<b>BB</b> 0	<b>SB</b>	cs 0	HBP 0	SAC 0	SF 0	GDP 0	<b>к</b> 1	<b>РО</b> 0	<b>A</b> 2	Е 1	Avg .333
PHIS	*3b	1	3	1	3	0	0	1	2	1	0	0	0	0	0	0	0	1	0	.500
SBURGH	*3b	3	0	0	0	0	0	0	0	0	0	0	0	0	0	0	1	2	0	.286
SBURGH	*3b	3	1	1	0	0	0	0	1	1	1	0	0	0	0	1	1	2	0	.300
PHIS	*3b	1	1	1	0	0	0	0	2	0	0	0	0	0	0	0	1	1	0	.364
eorgia Tech	*3b	5	0	0	0	0	0	0	0	0	0	0	0	0	0	0	0	4	0	.250
orthwestern	*3b	3	1	1	1	1	0	0	1	0	0	0	0	1	0	0	1	2	0	.263
dahoma St.	*3b	2	0	1	1	1	0	0	1	0	1	0	0	1	0	1	2	3	0	.286
E STATE	*3b	5	0	2	0	0	1	0	0	0	0	0	0	0	0	1	1	2	1	.308
E STATE	*3b	2	3	1	0	0	0	0	2	0	0	0	0	0	0	0	1	1	0	.321
STON	*3b	5	2	3	2	0	0	1	0	1	0	0	0	0	0	0	0	1	0	.364
STON	*3b	3	1	1	0	0	0	0	1	0	0	0	0	0	0	0	0	3	0	.361
TIN PEAY	*3b	3	1	1	3	1	0	0	0	0	0	0	0	0	0	1	1	2	0	.359
OIS	*3b	3	0	2	0	0	0	0	0	1	0	0	0	0	0	0	0	2	0	.381
DIEGO STATE	*3b	3	3	2	1	Q	1	0	1	0	0	Q	Q	0	Q	0	0	Q	0	.400
DIEGO STATE	*3b	2	0	1	0	0	0	0	0	0	0	0	0	0	0	0	3	0	0	.404
	16gs	47	16	19	11	3	2	2	11	5	2	0	0	2	0	5	12	28	2	.404

On base pct. .500 • Slugging pct. .681

	COFFEY'S CAREER STATS																						
Year	avg	gp-gs	ab	r	h	2b	3b	hr	rbi	tb	slg%	bb	hbp	so	gdp	ob%	sf	sh	sb-att	ро	а	е	fld%
2021	.226	41-31	93	11	21	3	1	0	6	26	.280	3	0	13	0	.247	1	0	6-6	29	34	8	.887
2022	.379	57-57	190	44	72	9	3	1	26	90	.474	27	1	26	0	.457	1	1	10-12	35	89	15	.892
2023	.392	59-59	189	44	74	6	3	2	24	92	.487	33	1	24	0	.482	1	2	12-14	45	99	4	.973
2024	.404	16-16	47	16	19	3	2	2	11	32	.681	11	0	5	0	.500	2	0	5-7	12	28	2	.952
TOTAL	.358	173-163	519	115	186	21	9	5	67	240	.462	74	2	68	0	.437	5	3	33-39	121	250	29	.928



## **KARLI** PETTY



Infield · 5-6 · Graduate Student · L/R · 1L · Moore, Okla. (Oklahoma St.)

#### SINGLE-GAME SEASON HIGHS

Hits	3, vs. Georgia Tech (02/15/24)
Doubles 2, vs	s. #22 Northwestern (02/16/24)
Triples	N/A
Home Runs	N/A
Total Bases	4, vs. #22 Northwestern (02/16/24)
RBIs 3, vs	s. #22 Northwestern (02/16/24)
Runs Scored	2, Boise State (02/23/24)
Walks	1, Six Times
Hit By Pitch	1, #3 Texas (03/12/24)
Sacrifice Flies	1, Ole Miss (03/17/24)
	Pittsburgh (02/10/24)
Sac Hits	N/A
At Bats	4, Four Times
Stolen Bases	1, vs. Georgia Tech (02/15/24)
Putouts	4, Pittsburgh (02/09/24)
Assists 5	5, at #15/16 Missouri (03/24/24)

#### SINGLE-GAME CAREER HIGHS

ONICE	
Hits	3, vs. Georgia Tech (02/15/24)
	Mississippi St. (04/22/23)
Doubles 2, v	s. #22 Northwestern (02/16/24)
	vs. North Texas (05/22/22)*
Triples	1, Three Times
Home Runs	1, 17 Times*
Total Bases	8, Mississippi St. (04/22/23)
RBIs	4, Three Times
Runs Scored	2, 14 Times*
Walks	2, UIC (02/28/20)*
Hit By Pitch	1, 15 Times*
Sacrifice Flies	1, Eight Times*
Sac Hits	1, Six Times*
At Bats	4, 28 Times*
Stolen Bases	1, 11 Times*
Putouts	7 at Baylor (04/02/22)*
Assists	5, Five Times
* Includes gar	mes played at Oklahoma St.

#### Complete bio

#### Graduate Season (2024)

- · Leads current active roster with a .381 batting average.
- Finished opening weekend with a .571 batting average with four hits, four RBIs and two runs.
- Concluded 2023 with LSU with a .287 average, 51 hits, 35 RBIs and four homers.
- Hit a grand slam for her first career home run as an LSU Tiger against Cal Poly on March 5, 2023.
- Transfered from Oklahoma St. where she has been to two WCWS.

		202	24	SE	A	SO	N (	GA	M	E-I	BY	-G/	<b>AME</b>							
Date Feb 08	Opponent NICHOLLS	Pos *2b	<b>АВ</b> 2	<b>R</b> 0	н 1	RBI 1	<b>2B</b> 0	3B 0	hr 0	<b>BB</b> 0	<b>SB</b> 0	сс н 1	BP SAC 0 0	SF 0	GDP 0	<b>к</b> 0	<b>РО</b> 0	<b>A</b> 1	Е 0	Avg .500
Feb 09 Feb 09	MEMPHIS PITTSBURGH	*2b *2b	1	1	1	0	0	0	0	1	0	0	0 0	0	0	0	2	0	0	.667 .600
Feb 10 Feb 15	PITTSBURGH vs Georgia Tech	*2b *2b	2	1	1	2	ŏ	Ő	Ő	Ő	Ő	Ő	0 0	1	ŏ	Ő	2	1	Ő	.571
Feb 16	vs Northwestern	*2b	4	Ó	2	3	2	Ő	0	0	Ó	Ö	0 0	Ő	Ő	Ŏ	2	0	0	.600
Feb 17 Feb 22	vs Oklahoma St. BOISE STATE	*2b *2b	3	1	1	1	1	0	0	0	0	0	0 0	0	0	1	1	2	0	.556 .476
Feb 23 Mar 09	BOISE STATE at Kentucky	*2b 2b	2	2	1	0	0	0	0	1	0	0	0 0	0	0	0	2	1	0	.478
Mar 10 Mar 12	at Kentucky TEXAS	2b *2b	1	Ŏ	1	Ž	ŏ	ŏ	Ŏ	Ŏ	Ŏ	ŏ	0 0	ŏ	ŏ	ŏ	Ŏ	ŏ	Ŏ	.500
Mar 16	OLE MISS	*2b	2	1	1	Ó	Ŏ	Ő	Ő	1	Ő	Ŏ	0 0	Ŏ	Ő	Ő	3	3	0	.481
Mar 17 Mar 18	OLE MISS OLE MISS	*2b *2b	2	1 0	1 0	1 0	1	0	0	0	0	0	0 0	1	0	0	1	1	0	.483 .452
Mar 22 Mar 23	at Mizzou at Mizzou	*2b *2b	4	0	0	0	0	0	0	0	0	0	0 0	0	0	1	2	1	0	.400
Mar 24 Totals	at Mizzou	*2b	4	Ö	1	<u>0</u> 14	Ŏ	Ŏ	Ŏ	<u>0</u>	0	Ŭ 1	<u>ŏ ŏ</u>	Ŏ	Ŏ	Ŏ	26	5 26	1	.381
rotals		16gs	42	J	10	14	4	0	U	0		1	1 0	2	U	4	20	20	2	.501


On base pct. .451 • Slugging pct. .476

### PETTY'S CAREER STATS (2020-22 AT OKLAHOMA STATE)

Year	avg	gp-gs	ab	r	h	2b	3b	hr	rbi	tb	slg%	bb	hbp	<b>S</b> 0	gdp	ob%	sf	sh	sb-att	ро	а	е	fld%
2020	.214	24-24	56	17	12	3	0	1	9	18	.321	6	5	18	0	.338	1	4	5-5	34	35	3	.958
2021	.292	60-59	144	31	42	6	1	8	32	74	.514	18	6	32	1	.386	3	2	1-2	84	124	5	.977
2022	.276	49-34	105	21	29	3	0	6	17	50	.476	11	1	19	0	.350	0	2	2-2	72	33	4	.963
TOTAL	.272	133-117	305	69	83	12	1	15	58	142	.466	35	12	69	1	.365	4	8	8-9	190	192	12	.970

#### PETTY'S CAREER STATS (AT LSU)

Year	avg	gp-gs	ab	r	h	2b	3b	hr	rbi	tb	slg%	bb	hbp	SO	gdp	ob%	sf	sh	sb-att	ро	а	е	fld%
2023	.287	59-59	178	26	51	8	3	4	35	77	.433	11	2	43	0	.332	2	0	2-2	105	96	9	.957
2024	.381	18-16	42	9	16	4	0	0	14	20	.476	6	1	4	0	.451	2	0	1-2	26	26	2	.963
TOTAL	.305	77-75	220	35	67	12	3	4	49	97	.441	17	3	47	0	.357	4	0	3-4	131	122	11	.958



#### SINGLE-GAME SEASON HIGHS

Hits	1, Houston (02/23/24)
Doubles	N/A
Triples	N/A
Home Runs	N/A
Total Bases	1, Houston (02/23/24)
RBIs	N/A
Runs Scored	1, Memphis (02/09/24)
Walks	N/A
Hit By Pitch	N/A
Sacrifice Flies	N/A
Sac Hits	N/A
At Bats	2, Memphis (02/09/24)
Stolen Bases	1, Memphis (02/09/24)
Putouts	1, Memphis (02/09/24)
Assists	N/A

#### SINGLE-GAME CAREER HIGHS

Hits	1, Houston (02/23/24)
Doubles	N/A
Triples	N/A
Home Runs	N/A
Total Bases	1, Houston (02/23/24)
RBIs	N/A
Runs Scored	1, Memphis (02/09/24)
Walks	N/A
Hit By Pitch	N/A
Sacrifice Flies	N/A
Sac Hits	N/A
At Bats	2, Memphis (02/09/24)
Stolen Bases	1, Memphis (02/09/24)
Putouts	1, Memphis (02/09/24)
Assists	N/A

## JADYN LANEAUX



#### Complete bio

#### Freshman Season (2024)

- Recorded first collegiate hit as a pinch hitter vs. Houston (Feb. 23).
- Helped lead high school team to two Georgia State Championship titles.
- A 2022 NFCA All-American, three-time Region Player of the Year and a 6A All-State Player of the Year.

15

- · Logged a .624 batting average behind 68 hits, including 13 home euns her senior season.
- $\cdot$  Won the 2023 TC National GA Tournament as a member of the Texas Bombers.

#### 2024 SEASON GAME-BY-GAME

Date Feb 09	Opponent MEMPHIS	Pos ph/of	<b>АВ</b> 2	<b>R</b> 1	н 0	<b>RBI</b> 0	<b>2B</b> 0	<b>зв</b> 0	HR 0	<b>вв</b> 0	<b>SB</b> 1	<b>cs</b> 0	нвр О	sac 0	SF 0	GDP 0	<b>к</b> 1	<b>РО</b> 1	<b>A</b> 0	Е 0	<b>Avg</b> .000
Feb 23	HOUSTON	ph	1	0	1	0	0	0	0	0	0	0	0	0	0	0	0	0	0	0	.333
Feb 24	AUSTIN PEAY	ph	1	0	0	0	0	0	0	0	0	0	0	0	0	0	0	0	0	0	.250
Totals		0as	4	1	1	0	0	0	0	0	1	0	0	0	0	0	1	1	0	0	.250

On base pct. .250 • Slugging pct. .250

	LANEAUX 5 CAREER STATS																						
Year	avg	gp-gs	ab	r	h	2b	3b	hr	rbi	tb	slg%	bb	hbp	so	gdp	ob%	sf	sh	sb-att	ро	а	е	fld%
2024	.250	3-0	4	1	1	0	0	0	0	1	.250	0	0	1	0	.250	0	0	1-1	1	0	0	1.000
TOTAL	.250	3-0	4	1	1	0	0	0	0	1	.250	0	0	1	0	.250	0	0	1-1	1	0	0	1.000

#### LANEAUX'S CAREER STATS



## SAVANNA BEDELL



Utility · 5-8 · Freshman · L/L · HS · Columbus, Ga. (Northside HS)

#### SINGLE-GAME SEASON HIGHS

Hits	1, Austin Peay (02/24/24)
Doubles	N/A
Triples	N/A
Home Runs	N/A
Total Bases	1, Austin Peay (02/24/24)
RBIs	N/A
Runs Scored	1, Louisiana Tech (03/04/24)
Walks	N/A
Hit By Pitch	N/A
Sacrifice Flies	N/A
Sac Hits	N/A
At Bats	1, Austin Peay (02/24/24)
Stolen Bases	N/A
Putouts	N/A
Assists	N/A

#### **Complete bio**

#### Freshman Season (2023)

- Registered a hit on her first collegiate career at-bat vs. Austin Peay (Feb. 24).
- A 2023 Georgia 5A Player of the Year and 2022 Georgia High School 5A State Champion.
  - Logged a career-best .495 batting average with 52 hits, 49 runs, 36 RBIs and 10 home runs as a senior.
- Played club for the Texas Bombers and was named to the 2023 PGF All-American Futures Team.

• Father Sidney and brother Sydney Jr. played basketball at Kentucky State, and older sister Kennedi played softball at Hampton State.

#### 2024 SEASON GAME-BY-GAME

Date Feb 23	Opponent HOUSTON	Pos Dr	<b>AB</b> 0	<b>R</b> 0	н 0	<b>RBI</b> 0	<b>2B</b> 0	3B 0	HR 0	<b>BB</b> 0	<b>SB</b> 0	cs 0	нвр 0	sac 0	SF 0	GDP 0	<b>к</b> 0	<b>PO</b> 0	<b>A</b> 0	E 0	Avg .000
Feb 24	AUSTIN PEAY	ph	1	Ó	1	Ó	Ó	Ó	Ó	Ó	Ó	Ó	Ó	Ó	Ó	Ó	Ó	Ó	Ó	Ó	1.000
Mar 02	SAN DIEGO STATE	pr	0	0	0	0	0	0	0	0	0	0	0	0	0	0	0	0	0	0	1.000
Mar 02	MCNEESE	pr	0	0	0	0	0	0	0	0	0	0	0	0	0	0	0	0	0	0	1.000
Mar 03	LOUISIANA TECH	pr	0	1	0	0	0	0	0	0	0	0	0	0	0	0	0	0	0	0	1.000
Mar 24	at Mizzou	pr	0	0	0	0	0	0	0	0	0	0	0	0	0	0	0	0	0	0	1.000
Totals		0ġs	1	1	1	0	0	0	0	0	0	0	0	0	0	0	0	0	0	0	1.000

On base pct. 1.000 • Slugging pct. 1.000

#### **SINGLE-GAME CAREER HIGHS**

Hits	1, Austin Peay (02/24/24)
Doubles	N/A
Triples	N/A
Home Runs	N/A
Total Bases	1, Austin Peay (02/24/24)
RBIs	N/A
Runs Scored	1, Louisiana Tech (03/04/24)
Walks	N/A
Hit By Pitch	N/A
Sacrifice Flies	N/A
Sac Hits	N/A
At Bats	1, Austin Peay (02/24/24)
Stolen Bases	N/A
Putouts	N/A
Assists	N/A

	BEDELL'S CAREER STATS																							
Year	avg	gp-gs	ab	r	h	2b	3b	hr	rbi	tb	slg%	bb	hbp	so	gdp	ob%	sf	sh	sb-att	ро	а	е	fld%	
2024	1.000	6-0	1	1	1	0	0	0	0	1	1.000	0	0	0	0	1.000	0	0	0-0	0	0	0	.000	
TOTAL	1.000	6-0	1	1	1	0	0	0	0	1	1.000	0	0	0	0	1.000	0	0	0-0	0	0	0	.000	



# TAYLOR PLEASANTS<sup>17</sup>

Infield · 6-0 · Graduate Student · L/R · 3L · Houston, Texas (J. Frank Dobie HS)

#### SINGLE-GAME SEASON HIGHS

Hits	3, Austin Peay (02/24/24)
Doubles	1, Three Times
Triples	1, Nicholls (02/08/24)
Home Run:	1, Five Times
Total Base	6, Austin Peay (02/24/24)
RBIs	5, Memphis (02/09/24)
Runs Score	d 2, Three Times
Walks	3, at #21/23 Kentucky (03/10/24)
	vs. #22 Northwestern (02/16/24)
Hit By Pitch	1, Five Times
Sacrifice F	es 1, Three Times
Sac Hits	N/A
At Bats	5, Boise State (02/22/24)
Stolen Bas	es N/A
Putouts	5, at #21/23 Kentucky (03/09/24)
	Houston (02/23//24)
Assists	6, #3 Texas (03/12/24)

#### SINGLE-GAME CAREER HIGHS

Hits	3, 21 Times
Doubles	3 at Texas A&M (04/09/22)
Triples	1, Three Times
Home Runs	2 at McNeese St. (04/19/22)
	vs. Liberty (02/21/21)
Total Bases	10 vs. Liberty (02/21/21)
RBIs	6 at Texas A&M (04/09/22)
	vs. Liberty (02/21/21)
<b>Runs Scored</b>	4, Sam Houston St. (02/22/20)
Walks	5, Sam Houston St. (02/22/20)
Hit By Pitch	3, #15 ULL (05/22/21)
Sacrifice Flies	2, Illinois St. (03/08/20)
Sac Hits	2, BYU (03/30/23)
At Bats	5, Five Times
Stolen Bases	1, Six Times
Putouts	6, Stephen F. Austin (02/25/22)
Assists	7, Three Times

#### **Complete bio**

#### Graduate Season (2024)

• Hit a season-high three hits vs. Austin Peay (Feb. 24) to match a single-game career-high.

• Ranks No. 9 in SEC with 31 RBIs. Hit second career grand slam vs. Memphis (Feb. 9).

• A 2021 NFCA All-America, two-time NFCA South All-Region selection and three-time All-SEC selection and All-SEC Defensive Team honoree.

• Currently ranks No. 3 with 202 career RBIs, tied at No. 4 with 42 career home runs, ranks No. 4 with 451 career assists, No. 5 with a .592 slugging percentage, and tied at No. 10 with a .427 on-base percentage.

2024 SEASON GAME-BY-GAME																					
Date	Opponent	Pos	AB	R	н	RBI	2B	3B	HR	BB	SB	CS I	HBP S/	AC.	SF (	GDP	к	PO	Α	Е	Avg
Feb 08	NICHOLLS	*ss	2	2	1	3	0	1	0	1	Õ	0.	0	õ	0	0	ö	Ō	4	ō	.500
Feb 09	MEMPHIS	*ss	4	1	2	5	Õ	Ó	1	Ó	Õ	Õ	Õ	Õ	Õ	Õ	Õ	1	3	Õ	.500
Feb 09	PITTSBURGH	*ss	3	1	1	2	0	0	1	0	0	0	0	0	0	0	0	4	3	1	.444
Feb 10	PITTSBURGH	*ss	1	0	0	2	Ó	Ó	0	1	Ó	0	1	Ó	1	Ó	Ó	1	2	0	.400
Feb 10	MEMPHIS	*ss	1	1	0	1	0	0	0	1	0	0	1	0	0	0	0	2	1	0	.364
Feb 15	vs Georgia Tech	*ss	3	1	2	4	0	0	0	0	0	0	1	0	1	0	0	0	2	0	.429
Feb 16	vs Northwestern	*ss	Ž	1	0	0	0		Õ	3	0	0	0	0	0	Õ	0	1	3	2	.375
Feb 17	vs Oklahoma St.	*ss	3	1	2	0	0	0	0	1	0	0	0	0	0	0	0	1	1	0	.421
Feb 22	BOISE STATE	*ss	5	1	1	1	0	0	1	0	0	0	0	0	0	0	0	0	2	0	.375
Feb 23	BOISE STATE	*ss	3	0	2	3	1	0	0	0	0	0	0	0	1	0	0	2	3	1	.407
Feb 23	HOUSTON	*ss	3	1	2	1	1	0	0	1	0	0	0	0	0	0	0	5	1	0	.433
Feb 24	HOUSTON	*SS	3	0	0	1	0	0	0	0	0	0	0	0	0	0	0	1	1	0	.394
Feb 24	AUSTIN PEAY	*ss	3	2	3	4	0	0	1	Q	0	0	0	0	0	0	0	3	0	0	.444
Mar 01	ILLINOIS	*ss	2	0	Q	0	0	0	0	1	0	0	0	0	0	0	0	1	2	0	.421
Mar 01	SAN DIEGO STATE	*ss	4	0	1	2	1	0	0	0	0	0	0	0	0	0	1	1	1	0	.405
Mar 02	SAN DIEGO STATE	*ss	3	0	Q	0	0	0	0	0	0	0	0	0	0	0	0	2	2	0	.378
Mar 02	MCNEESE	*ss	3	0	1	Ŭ,	0	0	0	0	0	0	0	0	0	0	0	4	2	0	.375
Mar 03	MCNEESE	*ss	3	0	1	1	0	0	0	0	0	0	0	0	0	0	0	2	1	0	.373
Mar 03	LOUISIANA TECH	*ss	3	0	2	0	0	Õ	0	0	Ó	Ŭ,	Q	Ŏ	0	0	Ó	1	3	0	.389
Mar 08	at Kentucky	*ss	3	0	1	0	0	0	0	0	0	0	1	0	0	0	0	1	3	0	.386
Mar 09	at Kentucky	*ss	4	0	0 0	0	0	0	Q	Q	Q	0 0	0	0	Q	Q	0	5	1	0	.361
Mar 10	at Kentucky	*ss	2	1	0	0	0	0	0	3	0	0	0	0	0	0	1	2	2	0	.349
Mar 12	TEXAS	*ss	2	1	1	0	0	0	0	0	Q	Ŭ	1	0	Q	0	0	3	6	1	.354
Mar 16	OLE MISS	*ss	3	0	U I	0	0	0	0	0	Ŭ	Ŭ,	0	0	0	0	0	2	3	0	.338
Mar 17	OLE MISS	*ss	3	0		0			0		0	U U			U			2	4		.338
Mar 18 Mar 22	OLE MISS	*ss	4	2	4		0	0	0	U I	v v	Ŭ,	0	0	0	0	0	4	3	0	.347
	at Mizzou	*ss	4	2		0					0	U U			•		U	4			.342
Mar 23 Mar 24	at Mizzou	*ss	4	0	0	0	0	0	0	0	0	0	0	0	0	0	0	1	0	0	.325
Totals	at Mizzou	*SS	85	18	28	31	3	1	5	15	- 0	0	0	0	3	-	3	55	62	0	.329
TUIAIS		29gs	05	10	20	51	3		5	10	0	U	5	U	3	1	3	05	02	0	.529

On base pct. .444 • Slugging pct. .565

PLEASANTS' CAREER STATS																							
Year	avg	gp-gs	ab	r	h	2b	3b	hr	rbi	tb	slg%	bb	hbp	so	gdp	ob%	sf	sh	sb-att	ро	а	е	fld%
2020	.383	24-24	60	23	23	3	1	4	21	40	.667	19	2	9	0	.530	2	0	0-0	21	45	6	.917
2021	.316	57-57	177	37	56	12	0	13	49	107	.605	27	4	14	0	.416	1	2	3-3	88	120	14	.937
2022	.295	57-57	176	39	52	15	1	12	48	105	.597	23	6	21	0	.391	2	4	3-3	107	106	14	.938
2023	.346	55-55	162	35	56	11	0	8	53	91	.562	18	4	17	0	.422	1	3	0-0	61	118	6	.968
2024	.329	29-29	85	18	28	3	1	5	31	48	.565	15	5	3	1	.444	3	0	0-0	55	62	6	.951
TOTAL	.326	222-222	660	152	215	44	3	42	202	391	.592	102	21	64	1	.427	9	9	6-6	332	451	46	.945



# TATUM CLOPTON



Pitcher · 5-10 · Redshirt Sophomore · L/R · TR · Lawrence, Kan. (Oklahoma State)

### SINGLE-GAME SEASON HIGHS

Hits	N/A
Doubles	N/A
Triples	N/A
Home Runs	N/A
Total Bases	N/A
RBIs	N/A
Runs Scored	N/A
Walks	N/A
Hit By Pitch	N/A
Sacrifice Flies	N/A
Sac Hits	N/A
At Bats	N/A
Stolen Bases	N/A
Innings Pitched	N/A
Strikeouts	N/A
Batters Faced	N/A
Putouts	N/A
Assists	N/A
Runners CS	N/A

#### SINGLE-GAME CAREER HIGHS Hits N/A Doubles N/A N/A Triples Home Runs N/A Total Bases N/A RBIs N/A **Runs Scored** N/A Walks N/A Hit By Pitch N/A Sacrifice Flies N/A Sac Hits N/A At Bats 1, Texas Tech (03/27/22)\* at Memphis (03/10/22)\* Stolen Bases N/A Innings Pitched 5.0, vs. Cal Baptist (02/12/22)\* 5 vs. Cal Baptist (02/12/22)\* Strikeouts Batters Faced 22 vs. Cal Baptist (02/12/22)\* Putouts N/A Assists 1, Three Times\* Runners CS N/A

\* Includes games played at Oklahoma St.

#### CLOPTON'S CAREER STATS (2022 AT OKLAHOMA STATE) ab h 2b 3b hr rbi tb slg% bb hbp so gdp ob% sf sh sb-att e fld% Year avg gp-gs ро 2022 0 1.000 .000. 2-0 2 0 0 0 0 0 0 0 .000 0 0 2 0 .000 0 0 0-0 0 3 TOTAL .000. 2-0 2 0 0 0 0 0 0 0 .000 0 0 2 0.000 0 0 0-0 0 3 0 1.000 Year era w-I sho ip bb 2b 3b hr bf bavg wp hbp bk sfa sha app gs cg sv h er so 2022 3.89 1-0 5 1 0 0/1 0 9.0 9 6 5 5 8 1 0 1 44 .237 2 1 0 0 0 TOTAL 3.89 1-0 9 44 .237 2 0 5 0 0/1 0 9.0 6 5 5 8 1 0 1 1 0 0 1

**CLOPTON'S CAREER STATS (AT LSU)** 

# Complete bio

#### **Redshirt Sophomore Season (2024)**

- A two-time WCWS participant at Oklahoma State.
- Held 44 batters to a .237 average and had eight strikeouts and one combined shutout in 2022.
- Is 1-0 in the circle after striking out five batters in a two-hit shutout versus Cal Baptisr (Feb. 2022).
  - Redshirt last season and will have three years of eligibility remaining.

# 2022 SEASON GAME-BY-GAME (AT OKLAHOMA STATE)

Date	Opponent	Pos	AB	R	н	RBI	2B	3B	HR	вв	SB	CS H	BPSA	١C	SF G	DP	к	PO	Α	Е	Ava
Feb 19	vs South Florida	р	0	0	0	0	0	0	0	0	0	0	0	0	0	0	0	Ó	1	0	.00Ŭ
Mar 10	at Memphis	ph/p	1	0	0	0	0	0	0	0	0	0	0	0	0	0	1	0	1	0	.000
Mar 19	KANSA'S CITY	p '	0	0	0	0	0	0	0	0	0	0	0	0	0	0	0	0	1	0	.000
Mar 27	TEXAS TECH	ph	1	0	0	0	0	0	0	0	0	0	0	0	0	0	1	0	0	0	.000
Totals		Ogs	2	0	0	0	0	0	0	0	0	0	0	0	0	0	2	0	3	0	.000

On base pct. .000 • Slugging pct. .000

#### #16 Clopton, Tatum - 5 appearances (All games)

Date Feb 12	Opponent vs California Baptis	GŞ	<b>IР</b> 5.0	н 2	<b>R</b> 1	er 0	вв 2	<b>so</b> 5	2B 1	<b>зв</b> 0	hr 0	<b>WР</b> 1	<b>вк нвр</b> 0 1	<b>ів в</b> 0	Score 3-1	<b>w-L</b> 1-0	Sv 0	<b>ERA</b> 0.00	NP 87
Feb 18 Feb 19 Mar 10	vs LSU vs South Florida at Memphis		1.0	3	3	3	020	1	0	0	1	0	0 0	0	2-10 1-7 10-0	1-0 1-0 1-0	0	3.50 5.00 4.38	17 43 15
Mar 19 Totals	KANSAS CITY	1	<u>1.0</u> 9.0	1 9	0 6	0 5	1 5	0	0 1	0 0	0 1	1	0 0 0 1	0	8-2 24-20	<u>1-0</u> 1-0	0	3.89	21



# HANNAH CARSON

• Hit two-RBI single to walk-off then No. 6/8 Oklahoma St. (Feb. 17).

• Went 2-for-3 at plate with three RBIs in debut as an LSU Tiger.

Transfered from Michigan and was a 2022 All-Big Ten selection.



Catcher/Infield · 5-6 · Graduate Student · L/R · 1L · Weidman, Mich. (Michigan)

# SINGLE-GAME SEASON HIGHS

Hits	2, vs.	#6/8 Oklahoma St. (02/17/24)
		vs. Georgia Tech (02/15/24)
Doubles		1, Boise State (02/22/24)
		Memphis (02/09/24)
Triples		N/A
Home Ru	ins	N/A
Total Bas	ses	2, Four Times
RBIs		3, Memphis (02/09/24)
Runs Sco	ored	1, Three Times
Walks		1, Four Times
Hit By Pit	ch	1, Four Times
Sacrifice	Flies	1, Houston (02/23/24)
Sac Hits		N/A
At Bats		3, Six Times
Stolen Ba	ases	N/A
Putouts	9, a	t #21/23 Kentucky (03/09/24)
Assists		1, vs. Georgia Tech (02/15/24)
Runner C	S	N/A

### **SINGLE-GAME CAREER HIGHS**

Hits	3, Six Times*
Doubles	2 at Wisconsin (05/06/22)*
	vs. Wisconsin (03/13/21)*
Triples	1 vs. Wisconsin (03/13/21)*
vs. C	Cal State Northridge (02/21/19)*
Home Runs	1, 10 Times*
Total Bases	6, Toledo (04/03/19)*
RBIs	6 vs. Toledo (04/03/19)*
Runs Scored	4 at Wisconsin (05/08/22)*
Walks	2 vs. Lehigh (03/08/19)*
Hit By Pitch	1, 12 Times*
Sacrifice Flies	1, Six Times*
Sac Hits	2 vs. Nebraska (03/12/21)*
At Bats	5, Six Times*
Stolen Bases	2 at Michigan St. (05/05/21)*
Putouts	22 at Michigan St. (05/05/21)*
Assists	2, Nine Times*
Runner CS	2, Three Times*

\* Includes games played at Michigan

# 2024 SEASON GAME-BY-GAME

• Returned to the lineup and totaled three RBIs behind a double, scored one run in 2024 opening weekend.

• Finished 2023 opening weekend with four RBIs after two games before going down with a knee injury.

Date Feb 09 Feb 10	Opponent MEMPHIS PITTSBURGH	Pos *C *C	<b>АВ</b> 3 2	<b>R</b> 0	н 1 1	<b>RBI</b> 3 0	<b>2B</b> 1	3B 0 0	HR 0 0	<b>ВВ</b> 1 0	<b>SB</b> 0	<b>cs</b>	н <b>вр</b> 0	SAC 0	<b>SF</b> 0	GDP 0	к 0	<b>PO</b> 3 7	<b>A</b> 0 0	E 0 0	Avg .333 .400
Feb 15 Feb 17	vs Georgia Tech vs Oklahoma St.	*c *dh	3	0	2	1	0	0	0	1	0	0	0	0	0	1	0	5	1	0	.500 .545
Feb 22	BOISE STATE	*dh	3	Ó	1	1	ľ	Ŏ	Ŏ	Ŏ	Ŏ	Ŏ	Ó	Ŏ	Ŏ	Ŏ	Ŏ	Ŏ	Ŏ	Ŏ	.500
Feb 23 Feb 23	BOISE STATE HOUSTON	*c *dh	2	0	0	0	0	0	0	1	0	0	0	0	0	0	0	6	0	0	.438
Feb 24 Feb 24	HOUSTON AUSTIN PEAY	*dh	3	Õ	Ó	Ó	Ő	Ő	Ő	Ő	Ő	Ő	Ő	Ő	Ó	Ő	Ő	Õ	Ő	0	.381 .364
Mar 01	ILLINOIS	*c *c	1	Ó	Ő	0	Ő	Ő	Ő	Ó	Ő	Ő	1	Ő	0	0	1	4	0	Ó	.348
Mar 02 Mar 03	SAN DIEGO STATE LOUISIANA TECH	*c *c	2	0	0	0	0	0	0	0	0	0	0	0	0	0	0	4	0	0	.320 .333
Mar 09	at Kentucky	*dh/c	3	0	Ó	Ő	Ő	0	Ő	0	0	ŏ	Ő	ő	0	Ő	1	9	Ő	Ő	.300
Mar 22 Mar 23	at Mizzou at Mizzou	ph *c	1	0	0	0	0	0	0	0	0	0	0	0	0	0	1	0	0	0	.290 .281
Totals		14gs	32	3	9	8	2	Ő	Ő	4	Ő	Ő	4	Ŏ	1	Ĭ	3	57	1	1	.281

On base pct. .415 • Slugging pct. .344

**Complete bio** 

Graduate Season (2024)

### **CARSON'S CAREER STATS (AT MICHIGAN)**

Year	avg	gp-gs	ab	r	h	2b	3b	hr	rbi	tb	slg%	bb	hbp	so	gdp	ob%	sf	sh	sb-att	ро	а	е	fld%
2019	.296	34-12	54	3	16	5	1	1	10	26	.481	6	2	8	0	.381	1	1	0-0	74	5	0	1.000
2020	.284	23-23	67	3	19	1	0	1	10	23	.343	4	1	5	0	.333	0	3	0-0	239	10	2	.992
2021	.296	45-45	142	16	42	10	1	2	19	60	.423	4	2	9	0	.324	0	3	2-2	461	17	3	.994
2022	.329	50-49	155	28	51	12	0	5	37	78	.503	8	3	12	0	.367	3	3	0-0	405	18	3	.993
TOTAL	.306	152-129	418	50	128	28	2	9	76	187	.447	22	8	34	0	.350	4	10	2-2	1179	50	8	.994
				CA	RSC	<b>DN'S</b>	S CA	RE	ER	STA	ATS (	AT	LSL	J)									
Year avg gp-gs ab r h 2b 3b hr rbi tb slg% bb hbp so gdp ob% sf sh sb-att po a e fld%																							
2023	.500	2-2	4	0	2	1	0	0	4	3	.750	1	0	0	0	.500	1	0	0-0	3	0	0	1.000
2024	.281	15-14	32	3	9	2	0	0	8	11	.344	4	4	3	1	.415	1	0	0-0	57	1	1	.983
TOTAL	.306	17-16	36	3	11	3	0	0	12	14	.389	5	4	3	1	.426	2	0	0-0	60	1	1	.984



# MADYSON MANNING



Infield · 5-9 · Freshman · R/R · HS · West Monroe, La. (West Monroe HS)

#### SINGLE-GAME SEASON HIGHS Hits N/A Doubles N/A Triples N/A

Triples	N/A
Home Runs	N/A
Total Bases	N/A
RBIs	N/A
Runs Scored	N/A
Walks	N/A
Hit By Pitch	N/A
Sacrifice Flies	N/A
Sac Hits	N/A
At Bats	N/A
Stolen Bases	N/A
Putouts	N/A
Assists	N/A

# Complete bio

# Freshman Season (2024)

- Was an All-State, All-Northeast and All-Disrict MVP as a senior.
- · Helped high school team finish as 2022 Class 5A LHSAA Softball runner-up.

• Played club for the Bombers/Albert after three summers with the Birmingham Thunderbolts.

# 2024 SEASON GAME-BY-GAME

# SINGLE-GAME CAREER HIGHS

Hits	N/A
Doubles	N/A
Triples	N/A
Home Runs	N/A
Total Bases	N/A
RBIs	N/A
Runs Scored	N/A
Walks	N/A
Hit By Pitch	N/A
Sacrifice Flies	N/A
Sac Hits	N/A
At Bats	N/A
Stolen Bases	N/A
Putouts	N/A
Assists	N/A

### MANNING'S CAREER STATS



# SIERRA DANIEL



Utility • 5-4 • Freshman • L/R • HS • Chandler, Ariz. (Seton Catholic Prep HS)

### SINGLE-GAME SEASON HIGHS

Hits		3, Austin Peay (02/24/24)
Doubles		1, Houston (02/23/24)
Triples		1, #3 Texas (03/12/24)
Home Rur	IS	N/A
Total Base	es	3, Three Times
RBIs		1, Three Times
Runs Scor	ed	3, Austin Peay (02/24/24)
Walks		1, Five Times
Hit By Pitc	h	N/A
Sacrifice F	lies	N/A
Sac Hits		1,Three Times
At Bats	4, at	: #21/23 Kentucky (03/10/24)
		Houston (02/23/24)
Stolen Bas	ses	2, Austin Peay (02/24/24)
Putouts		5, Houston (02/24/24)
Assists		5, McNeese (03/03/24)

#### **SINGLE-GAME CAREER HIGHS**

Hits	3, Austin Peay (02/24/24)
Doubles	1, Houston (02/23/24)
Triples	1, #3 Texas (03/12/24)
Home Runs	N/A
Total Bases	3, Three Times
RBIs	1, Three Times
Runs Scored	3, Austin Peay (02/24/24)
Walks	1, Five Times
Hit By Pitch	N/A
Sacrifice Flies	N/A
Sac Hits	1,Three Times
At Bats 4, a	t #21/23 Kentucky (03/10/24)
	Houston (02/23/24)
Stolen Bases	2, Austin Peay (02/24/24)
Putouts	5, Houston (02/24/24)
Assists	5, McNeese (03/03/24)

# **Complete bio**

#### Freshman Season (2024)

- Batting .373 on the season and has 17 hits since taking a starting roll on Feb. 23.
- A two-time Arizona Conference Offensive Player of the Year and 2021 Region Player of the Year.
- As a senior, she batted .615, had a .684 on-base percentage and stole 22 basess.
- Played club for the Arizona Storm who won the 2023 So Cal Athletics Invitational.

# 2024 SEASON GAME-BY-GAME

Date Feb 08 Feb 10 Feb 23 Feb 24 Feb 24 Feb 24 Mar 01 Mar 02 Mar 02 Mar 03 Mar 08 Mar 09 Mar 09 Mar 12 Mar 12 Mar 17 Mar 17 Mar 18 Mar 22	Opponent NICHOLLS MEMPHIS MEMPHIS BOISE STATE HOUSTON HOUSTON AUSTIN PEAY ILLINOIS SAN DIEGO STATE SAN DIEGO STATE SAN DIEGO STATE MCNEESE LOUISIANA TECH at Kentucky at Kentu	Pos 3b pr/2b *2b/2b *2b *2b *2b *2b *2b *2b *2b *2b *2b *	AB 0121423133321333433223	<b>R</b> 02 1 0 1 1 3 0 2 0 0 0 0 0 0 1 1 1 1 0 0 0 0 0 0 0 0	H011021302010022210000	<b>RBI</b> 0 1 0 1 0 0 0 0 0 0 0 0 0 0 0 0 0 0 0	28 0 0 0 0 0 0 0 0 0 0 0 0 0 0 0 0 0 0 0	3B 0 0 0 0 0 0 0 0 0 0 0 0 0 0 0 0 0 0 0	HR 000000000000000000000000000000000000	BB 0 1 1 0 0 0 0 0 0 0 0 0 0 0 0 0 0 0 0	<b>SB</b> 000000000000000000000000000000000000	<b>CS</b> 000000000000000000000000000000000000	HBP 0 0 0 0 0 0 0 0 0 0 0 0 0 0 0 0 0 0 0	SAC 0 0 0 0 0 0 0 0 0 0 0 0 0 0 0 0 0 0 0	SF 000000000000000000000000000000000000	GDP 0 0 0 0 0 0 0 0 0 0 0 0 0 0 0 0 0 0 0	<b>K</b> 000000101000001001100	PO 0100155130001020010010010000000000000000	A 0 0 2 0 3 0 2 3 2 1 1 5 0 1 1 2 0 1 2 1	E 0 0 0 0 0 0 0 0 0 0 0 0 0 0 0 0 0 0 0	Avg 000 1.000 500 500 500 500 571 571 578 558 5500 478 440 423 448 449 442 449 442 442 442 442 442 409 3367
		*3b *3b <u>*3b</u> 19gs	2 3 2 51	0 0 1 15	0 0 1 19	0 0 0 3	0 0 0	0 0 0	0000	0 0 0 5		00000	0000	0 0 0 3	0000	00000	1 0 0 5	0 0 0 17	2 1 0 28	0 0 1 5	

On base pct. .429 • Slugging pct. .431

					D	AN	IEL'	S C	ARE	ER	STA	TS											
Year	avg	gp-gs	ab	r	h	2b	3b	hr	rbi	tb	slg%	bb	hbp	so	gdp	ob%	sf	sh	sb-att	ро	а	е	fld%
2024	.373	22-19	51	15	19	1	1	0	3	22	.431	5	0	5	0	.429	0	3	4-4	17	28	5	.900
TOTAL	.373	22-19	51	15	19	1	1	0	3	22	.431	5	0	5	0	.429	0	3	4-4	17	28	5	.900







Infield · 5-3 · Sophomore · R/R · 1L · Marietta, Ga. (Marietta HS)

# **Complete bio**

#### Sophomore Season (2024)

• Finished freshman season with a .267 batting average on four hits, scored four runs and drove in three RBIs.

• Recorded first career hit, a two-RBI single against No. 4/5 Tennessee on March 19, 2023.

• Initially signed with LSU in November to join 2024 roster but became the first true freshman mid-year enrollee since 2002 for the Tigers.

# 2024 SEASON GAME-BY-GAME

Date Feb 09	Opponent PITTSBURGH	Pos *dh	<b>АВ</b> 2	<b>R</b> 1	н 0	RBI 0	<b>2B</b> 0	3B 0	HR 0	<b>ВВ</b> 1	<b>SB</b> 0	<b>cs</b> 0	HBP 0	SAC	SF 0	GDP 0	<b>к</b> 0	<b>PO</b> 0	<b>A</b> 0	Е 0	Avg .000
Feb 22	BOISE STATE	ph	1	Ó	Õ	Õ	Õ	Õ	Õ	Ó	Õ	Õ	Õ	Õ	Õ	Ō	1	Õ	Õ	Õ	.000
Feb 24	AUSTIN PEAY	*ḋh	3	0	0	0	0	0	0	0	0	0	0	0	0	0	2	0	0	0	.000
Mar 01	ILLINOIS	pr	0	1	0	0	0	0	0	0	0	0	0	0	0	0	0	0	0	0	.000
Mar 17	OLE MISS	pr	0	0	0	Q	0	0	0	Q	Q	0	0	0	0	0	0	Q	Q	0	.000
Mar 18	OLE MISS	ph	1	0	0	0	0	0	0	0	0	0	0	0	0	0		0	0	0	.000
Totals		2gs	7	2	0	0	0	0	0	1	0	0	0	0	0	0	4	0	0	0	.000

On base pct. .125 • Slugging pct. .000

					W	AL	KER	'S C	CAR	EEF	ST/	ATS	5										
Year	avg	gp-gs	ab	r	h	2b	3b	hr	rbi	tb	slg%	bb	hbp	so	gdp	ob%	sf	sh	sb-att	ро	а	e	fld%
2023	.267	16-6	15	4	4	0	1	0	3	6	.400	5	1	4	1	.476	0	0	0-0	8	7	4	.789
2024	.000	6-2	7	2	0	0	0	0	0	0	.000	1	0	4	0	.125	0	0	0-0	0	0	0	.000
TOTAL	.182	22-8	22	6	4	0	1	0	3	6	.273	6	1	8	1	.379	0	0	0-0	8	7	4	.789

# SINGLE-GAME SEASON HIGHS

Hits	N/A
Doubles	N/A
Triples	N/A
Home Runs	N/A
Total Bases	N/A
RBIs	N/A
Runs Scored	1, Illinois (03/01/24)
	Pittsburgh (02/09/24)
Walks	1, Pittsburgh (02/09/24)
Hit By Pitch	N/A
Sacrifice Flies	N/A
Sac Hits	N/A
At Bats	3, Austin Peay (02/24/24)
Stolen Bases	N/A
Putouts	N/A
Assists	N/A

#### **SINGLE-GAME CAREER HIGHS**

Hits	1, Four Times
Doubles	N/A
Triples	1, Prairie View A&M (05/19/23)
Home Runs	N/A
Total Bases	3, Prairie View A&M (05/19/23)
RBIs	2, #4/5 Tennessee (03/19/23)
Runs Scored	1, Six Times
Walks	1, Six Times
Hit By Pitch 1	, A&M-Corpus Christi (02/24/23)
Sacrifice Flies	N/A
Sac Hits	N/A
At Bats	3, Austin Peay (02/24/24)
	#4/5 Tennessee (03/19/23)
Stolen Bases	N/A
Putouts	3, McNeese (03/21/23)
Assists	3, #4/5 Tennessee (03/19/23)



# SYDNEY BERZON



Pitcher · 6-0 · Sophomore · R/R · 1L · Buffalo, N.Y. (Baylor HS)

## SINGLE-GAME SEASON HIGHS

Innings Pitched	10.0, Boise State (02/22/24)
Strikeouts	13, Boise State (02/22/24)
Batters Faced	38, Boise State (02/22/24)
Putouts 1, at	#21/23 Kentucky (03/08/24)
Assists	3, McNeese (03/03/24)
Runners CS	N/A

#### **SINGLE-GAME CAREER HIGHS**

Innings Pitched	10.0, Boise State (02/22/24)
Strikeouts	13, Boise State (02/22/24)
Batters Faced	38, Boise State (02/22/24)
Putouts	1, Four Times
Assists	3, Three Times
Runners CS	1, Four Times

### **Complete bio**

#### Sophomore Season (2024)

- Threw career-highs 13 strikeouts in 10.0 innings vs. Boise St. (Feb. 22).
- Ranks No. 7 in the SEC with 88 strikeouts and No. 6 with 82.1 innings pitched.
- Tossed fifth career shutout vs. Nicholls (Feb. 8) with eight strikeouts and no walks on 2024 opening day.
  - Tied No. 7 all-time at LSU with six career saves and has three in 2024.
  - · Became first freshman All-American pitcher since 2023 and is 2024 All-SEC Preseason selection.

# 2024 SEASON GAME-BY-GAME

Date Feb 16 Feb 22 Mar 01 Mar 03 Mar 08 Mar 10 Mar 12	Opponent vs Northwestern BOISE STATE SAN DIEGO STATE MCNEESE at Kentucky at Kentucky TEXAS	Pos p *p *p *p *p p *p	<b>AB</b> 0 0 0 0 0 0	R 0 0 0 0 0	H 0 0 0 0 0 0 0 0 0 0 0 0 0 0 0 0 0 0 0	<b>RBI</b> 0 0 0 0 0	2B 0 0 0 0 0 0	3B 0 0 0 0 0 0	HR 0 0 0 0 0	BB 0 0 0 0 0 0	SB 0 0 0 0 0 0	<b>CS</b> 0 0 0 0 0 0	HBP 0 0 0 0 0 0	SAC 0 0 0 0 0 0 0	SF 0 0 0 0 0 0	GDP 0 0 0 0 0 0	<b>K</b> 000000000000000000000000000000000000	<b>PO</b> 0 0 0 0 1	A 12230 11	E 0 0 0 1 0	Avg .000 .000 .000 .000 .000 .000	
Mar 24 Totals	at Mizzou	p 5qs	0	0	0	0	0	0	0	0	0	0	0	0	0	0	0	0	2	0	<u>.000</u> .000	

On base pct. .000 • Slugging pct. .000

#### #29 Sydney Berzon - 18 appearances (All games)

Date Feb 08	Opponent NICHOLLS	GS	<b>IР</b> 5.0	н 2	<b>R</b> 0	er 0	<b>вв</b> 0	<b>so</b> 8	<b>2B</b> 0	<b>3B</b> 0	HR 0	<b>WP</b> 0	<b>вк</b> 0	<b>нвр</b> 0	IBB 0	Score 8-0	<b>W-L</b> 1-0	Sv 0	<b>ERA</b> 0.00	NP 66
Feb 15	vs Georgia Tech		0.1	0	0	0	0	0	0	0	0	Q	0	0	0	12-8	1-0	0	0.00	. 5
Feb 16	vs Northwestern		5.2	9	- 7	5	1	7	3	0	0	1	0	0	0	13-12	2-0	0	3.18	113
Feb 17	vs Oklahoma St.	*	7.0	11	6	6	3	5	4	0	1	1	0	0	0	7-6	3-0	0	4.28	132
Feb 22	BOISE STATE	*	10.0	5	2	0	1	13	1	0	0	0	0	1	0	3-2	4-0	0	2.75	154
Feb 23	HOUSTON		3.0	2	0	0	0	3	0	0	0	0	0	1	0	10-3	4-0	1	2.48	36
Mar 01	SAN DIEGO STATE	*	6.0	2	1	1	0	9	0	0	1	0	0	1	0	9-1	5-0	1	2.27	81
Mar 02	SAN DIEGO STATE		1.0	0	0	0	0	0	0	0	0	0	0	0	0	3-1	5-0	2	2.21	7
Mar 02	MCNEESE		1.0	1	0	0	0	0	0	0	0	0	0	0	0	2-1	5-0	3	2.15	11
Mar 03	MCNEESE	*	7.0	4	1	1	0	8	1	0	0	0	0	0	0	2-1	6-0	3	1.98	75
Mar 08	at Kentucky	*	7.0	7	2	2	3	5	2	0	0	0	0	1	0	6-2	7-0	3	1.98	130
Mar 10	at Kentucky		3.1	5	1	1	0	4	1	0	1	0	0	1	0	8-3	8-0	3	1.99	53
Mar 12	TEXAS	*	7.0	9	4	4	1	4	0	0	0	0	0	0	0	7-4	9-0	3	2.21	109
Mar 17	OLE MISS	*	7.0	6	5	2	2	8	2	0	0	0	0	0	0	2-5	9-1	3	2.19	128
Mar 18	OLE MISS		2.1	4	1	1	0	2	1	0	0	0	0	1	0	2-9	9-1	3	2.22	33
Mar 22	at Mizzou	*	1.0	6	7	4	0	3	3	0	0	0	0	1	0	9-10	9-1	3	2.57	41
Mar 23	at Mizzou		3.1	1	0	0	0	6	0	0	0	0	0	0	0	2-3	9-1	3	2.45	42
Mar 24	at Mizzou		5.1	2	1	0	1	3	0	0	0	0	0	1	0	4-3	10-1	3	2.30	76
Totals		9	82.1	76	38	27	12	88	18	0	3	2	0	8	0	109-74	10-1	3	2.30	-

						SERZ	ON	SCA	<b>AKE</b>	EK	SIA	15													
Year	avg	gp-gs	ab	r	h	2b	3b	hr	rbi	tb	slg%	bb	hbp	so	gdp	ob%	sf	sh	sb-att		ро	а	е	fld%	
2023	.000	0-0	0	0	0	0	0	0	0	0	.000	0	0	0	0	.000	0	0	0-0		3	30	2	.943	
2024	.000	18-9	0	0	0	0	0	0	0	0	.000	0	0	0	0	.000	0	0	0-0		1	12	1	.929	
TOTAL	.000	18-9	0	0	0	0	0	0	0	0	.000	0	0	0	0	.000	0	0	0-0		4	42	3	.939	
Year	era	w-l	app	gs	cg	sho	sv	ip	h		r er	bb	) SO	2b	o 3b	hr		bf	bavg	wp	hbp	bk	sfa	sha	
2023	1.91	14-8	30	17	11	4/0	3	143.0	112	5	1 39	40	127	10	) 2	10	59	97	.209	10	13	0	1	7	
2024	2.30	10-1	18	9	8	1/0	3	82.1	76	3	8 27	12	88	18	3 0	3	33	39	.241	2	8	0	1	2	
TOTAL	2.05	24-9	48	26	19	5/0	6	225.1	188	8	9 66	52	215	28	3 2	13	93	36	.221	12	21	0	2	9	

# **BERZON'S CAREER STATS**



# RAELIN CHAFFIN



Pitcher · 5-6 · Junior · R/R · 2L · Bossier (Fairhope HS)

#### SINGLE-GAME SEASON HIGHS

Innings Pitched	d 7.0, Houston (02/24/24)
	Pittsburgh (02/10/24)
Strikeouts	7, Pittsburgh (02/10/24)
Batters Faced	33, vs. Georgia Tech (02/15/24)
Putouts	1, Pittsburgh (02/10/24)
Assists	2, Boise State (02/23/24)
Runner CS	N/A
Batters Faced Putouts Assists	33, vs. Georgia Tech (02/15/24) 1, Pittsburgh (02/10/24) 2, Boise State (02/23/24)

#### **SINGLE-GAME CAREER HIGHS**

7.0, Six Times
, Central, Conn. St. (03/06/22)
33, vs. Georgia Tech (02/15/24)
1, Six Times
3, New Mexico (02/11/23)
at McNeese (04/19/22)
1, at #21 Auburn (04/16/23)

# Complete bio

#### Junior Season (2024)

- Threw her third career shutout and second overall this season vs. Houston (Feb. 24).
- · Had season-high seven strikeouts in shutout game vs. Pittsburgh (Feb. 10) during opening weekend.
- Went 6-1 in the circle in 2023 and had 33 strikeouts in 53.2 innings pitched.

• Earned first career SEC win against No. 2 Alabama (March 12, 2022) where she was one batter shy of a perfect game.

# 2024 SEASON GAME-BY-GAME

Date	Opponent	Pos	AB	R	н	RBI	2B	3B	HR	BB	SB	cs	HBP	SAC	SF	GDP	к	PO	Α	Е	Avg
Feb 10	PITTSBURGH	*р	0	0	0	0	0	0	0	0	0	0	0	0	0	0	0	1	1	0	.000
Feb 15	vs Georgia Tech	*p	0	0	0	0	0	0	0	0	0	0	0	0	0	0	0	0	0	1	.000
Feb 23	BOISE ŠTATE	p	0	0	0	0	0	0	0	0	0	0	0	0	0	0	0	0	2	0	.000
Feb 23	HOUSTON	*p	0	0	0	0	0	0	0	0	0	0	0	0	0	0	0	0	1	0	.000
Mar 01	ILLINOIS	p	0	0	0	0	0	0	0	0	0	0	0	0	0	0	0	0	1	0	.000
Totals		3gs	0	0	0	0	0	0	0	0	0	0	0	0	0	0	0	1	5	1	.000

On base pct. .000 • Slugging pct. .000

				• • •					poura		(, ŝ	Ja	'							
Date Feb 10	Opponent PITTSBURGH	GS *	<b>іР</b> 7.0	н 3	<b>R</b> 0	er 0	<b>вв</b> 2	<b>so</b> 7	<b>2B</b> 0	<b>зв</b> 0	hr 0	<b>WP</b> 0	<b>вк</b> 0	нвр З	<b>івв</b> 0	Score 7-0	<b>W-L</b> 1-0	Sv 0	<b>ERA</b> 0.00	<b>NP</b> 115
Feb 15 Feb 23	vs Georgia Tech BOISE STATE	*	6.2 3.0	10 1	8 0	6 0	5 1	5 3	4	0	2 0	0	0	0	0	12-8 8-5	2-0 2-0	0 1	3.07 2.52	142 50
Feb 23 Feb 24	HOUSTON HOUSTON	*	4.0 7.0	4	3	3	2	6	1	0	0	0	0	1	0	10-3 5-0	3-0 4-0	1	3.05	85 109
Mar 01 Mar 02	ILLINOIS SAN DIEGO STATE		3.1	2	Ŏ	Ŏ	2	5	ŏ	Ŏ	Ŏ	1	ŏ	Ŏ	Ŏ	3-2 3-1	5-0 6-0	1	2.03	59 97
Mar 09	at Kentucky		6.0 1.1	0	Ó	Ó	1	0	Ő	Ő	Ó	ŏ	Ő	Ő	Ő	4-3	7-0	1	1.83	17
Mar 10 Mar 18	at Kentucky OLE MISS	*	3.2 1.2	4	2	2	2	4	2	0	0	0	0	0	0	8-3 2-9	7-0 7-1	1	2.00 2.40	65 57
Mar 23 Totals	at Mizzou	*	2.2	4	3	0	0	43	0	0	0	0	0	2	0	2-3	7-2	1	2.27	48

#34 Raelin Chaffin - 11 appearances (All games)

					С	HAF	FIN	'S C/	<b>RE</b>	ER	STA	<b>\TS</b>												
Year	avg	gp-gs	ab	r	h	2b	3b	hr	rbi	tb	slg%	bb	hbp	so	gdp	ob%	sf	sh	sb-att		ро	а	е	fld%
2022	.000	1-1	0	0	0	0	0	0	0	0	.000	0	0	0	0	.000	0	0	0-0		3	6	1	.900
2023	.000	0-0	0	0	0	0	0	0	0	0	.000	0	0	0	0	.000	0	0	0-0		2	10	0	1.000
2024	.000	11-8	0	0	0	0	0	0	0	0	.000	0	0	0	0	.000	0	0	0-0		1	5	1	.857
TOTAL	.000	12-9	0	0	0	0	0	0	0	0	.000	0	0	0	0	.000	0	0	0-0		6	21	2	.931
Year	era	w-l	арр	gs	cg	sho	sv	ip	h		r er	bb	SO	2b	) 3b	hr		bf	bavg	wp	hbp	bk	sfa	a sha
2022	3.23	6-2	14	10	2	1/0	0	56.1	64	3	0 26	9	48	5	0	12	25	50	.269	2	2	0	C	) 1
2023	2.74	6-1	16	11	4	0/0	0	53.2	56	2	4 21	23	33	5	i 1	10	24	15	.272	7	12	0	C	) 4
2024	2.27	7-2	11	8	2	2/0	1	46.1	38	2	0 15	21	43	7	0	3	20	)3	.221	2	7	0	1	12
TOTAL	2.78	19-5	41	29	8	3/0	1	156.1	158	7	4 62	53	124	17	' 1	25	69	98	.256	11	21	0	1	7







#### $Pitcher/Utility \cdot 5 - 9 \cdot Graduate \ Student \cdot R/R \cdot TR \cdot Newnan, \ Ga. \ (Washington)$

#### SINGLE-GAME SEASON HIGHS

ONICLE	
Hits	2, Three Times
Doubles	1, Five Times
Triples	N/A
Home Runs	N/A
Total Bases	3, Three Times
RBIs	3, #3 Texas (03/12/24)
Runs Scored	2, vs. #22 Northwestern (02/16/24)
Walks	2, vs. Georgia Tech (02/15/24)
Hit By Pitch	1, vs. Georgia Tech (02/15/24)
Sacrifice Flies	1, Ole Miss (03/17/24)
Sac Hits	1, Ole Miss (03/16/24)
At Bats 4,	at #21/23 Kentucky (03/08/24)
Stolen Bases	N/A
Putouts	1, at #15/16 Missouri (03/22/24)
Assists 3	3, at #15/16 Missouri (03/22/24)
	Louisiana Tech (03/03/24)

### SINGLE-GAME CAREER HIGHS

SINGL	
Hits	4 at #6 Stanford (05/07/23)*
	vs. Utah Valley (02/21/21)*
Doubles	2, vs. UC San Diego (02/24/24)*
	vs. Utah Tech (02/19/21)*
Triples	1 vs. Lehigh (05/21/22)*
	at San Diego State (02/27/21)*
Home Runs	1, 20 Times*
<b>Total Bases</b>	8, vs. Utah Valley (02/21/21)*
RBIs	4, Five Times*
Runs Score	d 4, vs. Utah Valley (02/21/21)*
Walks	3, vs. Utah Tech (02/12/21)*
Hit By Pitch	1, Six Times*
Sacrifice Flie	es 1, Seven Times*
Sac Hits	1, 15 Times*
At Bats	5, #18 Utah (04/22/23)*
	at #14 Arizona State (03/27/21)*
Stolen Base	s 1, at #2 UCLA (04/24/21)*
Putouts	12, #3 UCLA (03/25/22)*
Assists	3, at #15/16 Missouri (03/22/24)
	Louisiana Tech (03/03/24)

\* Includes games played at Washington

# **Complete bio**

#### Graduate Season (2024)

- Lined two-run go-ahead double in win at No. 15/16 Missouri (March 24).
- · Drove in a season-high three runs with a double vs. No. 3 Texas (March 12).
- · Hit game-winning two-RBI single in 3-1 win over San Diego St. (March 2).

• A 2023 NFCA Pacific All-Region selecton and four-year letter at Washington and aided Washingto to 15th WCWS appearance.

### 2024 SEASON BATTING GAME-BY-GAME

#37 Kelley Lynch - 22 games (All games)

Date	Opponent	Pos	AB	R	н	RBI	2B	3B	HR	BB	SB	cs	HBP S	AC	SF	GDP	к	РО	Α	F	Avg
Feb 08	NICHOLLS	*dh	2	ö	ö	0	0	Õ	0	1	Õ	Õ	0	Õ	0	0	1	Ō	Ö	ō	.000
Feb 09	MEMPHIS	*dh	3	0	1	1	0	0	0	0	0	0	0	Ó	0	0	0	Q	0	0	.200
Feb 09	PITTSBURGH	*p	3	0	1	0	0	0	0	0	0	0	0	0	0	0	0	0	0	0	.250
Feb 10	PITTSBURGH	*dh	3	Q	2	Q	1	Q	Q	Q	0	Q	Q	0	Q	Q	0	Q	Q	0	.364
Feb 15	vs Georgia Tech	*dh	1	1	0	1	0	0	0	2	0	0	1	0	0	0	0	0	0	0	.333
Feb 16	vs Northwestern	*p/dh	3	2	1	0	0	0	0	1	0	0	0	0	0	0	0	0	0	0	.333
Mar 01	ILLINOIS	*dh	2	0	0	0	0	0	0 0	1	0	0	0	0	0	0	1	Q	0	Q	.294
Mar 01	SAN DIEGO STATE	*dh	3	0	0	0	0	0	0	0	0	0	0 0	0	0	0	2	0	0	0	.250
Mar 02 Mar 02	SAN DIEGO STATE MCNEESE	*dh *p/dh	3	U U		2	Ŭ 0	U V	U 0	U 0	U 0	U U	U 0	U U	Ŭ	Ŭ	U U	0	Ŭ	Ŭ	.261 .269
Mar 02	MCNEESE	*dh	2	0		0	0	0	0	0	0	0	0	0	0	0	0	0	0	0	.209
Mar 03	LOUISIANA TECH	*n	3	0	0	0	0	Ň	0	0	Ö	0	Ň	0	0	0	0	0	2	0	.241
Mar 08	at Kentucky	*p *dh	4	1	1	0	1	0	0	0	0	0	0	Ő	0	0	1	0	0	0	.241
Mar 09	at Kentucky	*n	4	6	6	Ň	6	Ň	Ň	Ň	ŏ	Ň	Ň	Ň	Ň	Ň	6	Ň	1	Ň	.242
Mar 10	at Kentucky	*p *dh	3	ň	1	1	ň	ŏ	ň	1	ň	ň	ň	ň	ň	ň	1	ň	6	ň	.250
Mar 12	TEXAS	*dh	2	ŏ	1	3	1	ő	ŏ	ó	ŏ	ŏ	ŏ	ň	ő	ő	Ó	ő	ŏ	ŏ	.263
Mar 16	OLE MISS	*p	1	ŏ	ò	ŏ	ó	ŏ	ŏ	ĭ	ŏ	ŏ	ŏ	ĭ	ŏ	ŏ	ŏ	ŏ	ŏ	ŏ	.256
Mar 17	OLE MISS	*dh	ż	ŏ	Ĭ	Ĭ	ŏ	ŏ	Ő	Ó	Ŏ	ŏ	ŏ	Ó	1	ŏ	Ŏ	Ő	Ő	Ő	.268
Mar 18	ÕLE MISS	*dh/p	3	Õ	Ż	Ó	1	Õ	Õ	Õ	Õ	Õ	Õ	Õ	Ó	Õ	Õ	Õ	Õ	Õ	.295
Mar 22	at Mizzou	*dh/p	3	0	2	2	1	0	0	1	0	0	0	0	0	0	0	1	3	0	.319
Mar 23	at Mizzou	*dh '	2	0	0	0	0	0	0	1	0	0	0	0	0	0	0	0	0	0	.306
Mar 24	at Mizzou	*p/dh	3	0	1	2	0	0	0	0	0	0	0	0	0	1	0	0	0	0	.308
Totals		22gs	52	4	16	13	5	0	0	9	0	0	1	1	1	1	6	1	7	0	.308

On base pct. .413 • Slugging pct. .404

#### LYNCH'S CAREER BATTING STATS (AT WASHINGTON)

YEAR	AVG	GS-GP	AB	R	н	2B	3B	HR	RBI	тв	SLG%	BB	HBP	SO	GDP	OB%	SF	SH	SB-ATT	PO	Α	Е	FLD%
2020	.288	24-24	66	14	19	5	0	8	28	48	.727	9	1	15	0	.377	1	2	0-0	103	4	2	.982
2021	.271	58-59	155	27	42	9	1	6	32	71	.458	25	2	26	1	.375	2	7	1-1	299	17	2	.994
2022	.243	47-50	111	15	27	6	1	3	16	44	.396	13	1	19	1	.325	1	3	0-1	188	14	3	.985
2023	.276	40-51	105	14	29	6	0	3	20	44	.419	5	1	11	0	.310	2	2	0-0	106	11	0	1.000
Total	.268	169-184	437	70	117	26	2	20	96	207	.474	52	5	71	2	.348	6	14	1-2	696	46	7	.991

#### LYNCH'S CAREER BATTING STATS (AT LSU)

Year	avg	gp-gs	ab	r	h	2b	3b	hr	rbi	tb	slg%	bb	hbp	so	gdp	ob%	sf	sh	sb-att	ро	а	е	fld%
2024	.308	22-22	52	4	16	5	0	0	13	21	.404	9	1	6	1	.413	1	1	0-0	1	7	0	1.000
TOTAL	.308	22-22	52	4	16	5	0	0	13	21	.404	9	1	6	1	.413	1	1	0-0	1	7	0	1.000



# SINGLE-GAME SEASON HIGHS

Innings Pitched 7.0, Three Times Strikeouts 8, at #21/23 Kentucky (03/09/24) Batters Faced 28, at #21/23 Kentucky (03/09/24) Runner CS N/A

# SINGLE-GAME CAREER HIGHS

Innings Pitched	7.0, Six Times*
Strikeouts	16, Utah Valley (05/02/22)*
Batters Faced 2	9, vs. UC San Diego (02/24/23)*
Runner CS	2, vs. Houston (03/04/22)*

\* Includes games played at Washington





Pitcher/Utility · 5-9 · Graduate Student · R/R · TR · Newnan, Ga. (Washington)

# Complete bio

### Graduate Season (2024)

- Threw a season-high eight strikeouts at No. 21/23 Kentucky on March 9.
- Ranks No. 5 in SEC with .159 opposing batting average.
- Threw her fifth career shutout and first as an LSU Tigers with six strikeouts vs. Pitt (Feb. 9).
- Tallied third complete game shutout this season vs. Ole Miss (March 16).

 A 2023 NFCA Pacific All-Region selecton and four-year letter at Washington and aided Washingto to 15th WCWS appearance.

# **2024 SEASON PITCHING GAME-BY-GAME**

22 4 סטנ. ט ט ט ט ט ט ט ט ט ט ט ט ט ט ג ט ט ג ט ט ג ט ג ט ג ט ג ט ג ט ט ג ט ט ג ט ט ט ט ט ט ט ט ט ט ט ט ט ט ט ט Iotais zzgs On base pct. .413 • Slugging pct. .404 #37 Kelley Lynch - 9 appearances (All games) Date Feb Mar ( Mar ( Mar ( Mar ( Mar ( Mar ( Mar (

09 16 02 03 09	Opponent PITTSBURGH vs Northwestern MCNEESE LOUISIANA TECH at Kentucky	GS * *	1P 7.0 1.1 6.0 7.0	H 2 1 2	R 0 5 1 0	ER 0 5 1 0	BB 3 2 2	<b>SO</b> 6 2 5 7	2B 0 0 0	3B 0 0 0	HR 0 2 0	WP 1 0 0	вк 0 0 0	HBP 1 1 0 0	IBB 0 0 0	Score 5-0 13-12 2-1 2-0 4-3	W-L 1-0 2-0 3-0 3-0	Sv 0 0 0	ERA 0.00 4.20 2.93 1.97 2.07	NP 115 45 91 82 121
16 18 22	OLE MISS OLE MISS at Mizzou		3.0 5.0	4	5	5	2	5	1	Ŏ	1	Ŏ	Ŏ	Ž	Ŏ	3-0 2-9 9-10	4-0 4-0 4-1	Ŏ	1.65 2.46 2.67	102 65 96
<u>24</u> als	at Mizzou	*	<u>1.2</u> 43.2	24	<u>2</u> 19	2 18	23	0 40	0	Ŏ	1	<u>0</u>	<u>0</u>	1	Ŭ 1	<u>4-3</u> 44-38	4-1	<u>0</u>	2.89	49
										•	•	-	•	•				•		

# LYNCH'S CAREER PITCHING STATS (AT WASHINGTON)

YEAR	ERA	W-L	APP	GS	CG	SHO	sv	IP	н	R	ER	BB	SO	2B	3B	HR	BF	BAVG	WP	HBP	BK	SFA	SHA
2020	3.03	4-0	10	10	1	0	0	37.0	26	16	16	25	41	6	0	4	168	.194	1	7	0	0	2
2021	4.50	5-7	14	12	4	0	0	51.1	44	35	33	37	69	9	1	11	238	.230	6	5	0	2	3
2022	3.55	7-4	21	16	4	1	0	75.0	54	38	38	41	97	10	1	10	340	.201	9	23	0	0	7
2023	2.43	9-3	26	16	3	3	2	77.2	50	30	27	40	101	6	1	7	332	.178	2	7	0	1	3
Total	3.31	25-14	71	54	12	4	2	241.0	174	119	114	143	308	31	3	32	1078	.199	18	42	0	3	15

#### LYNCH'S CAREER PITCHING STATS (AT LSU)

Year	era	w-l	app	gs	cg	sho	sv	ip	h	r	er	bb	so	2b	3b	hr	bf	bavg	wp	hbp	bk	sfa	sha
2024	2.89	4-1	9	7	3	3/0	0	43.2	24	19	18	23	40	4	0	6	184	.159	2	6	0	2	2
TOTAL	2.89	4-1	9	7	3	3/0	0	43.2	24	19	18	23	40	4	0	6	184	.159	2	6	0	2	2



# TORI EDWARDS



Utility · 5-11 · Freshman · R/R · HS · Flower Mound, Texas (Edward S. Marcus HS)

### SINGLE-GAME SEASON HIGHS

Hits	1, Memphis (02/10/24)
Doubles	N/A
Triples	N/A
Home Runs	N/A
Total Bases	1, Memphis (02/10/24)
RBIs	N/A
Runs Scored	1, Memphis (02/10/24)
	Memphis (02/09/24)
Walks	1, Three Times
Hit By Pitch	N/A
Sacrifice Flies	N/A
Sac Hits	N/A
At Bats	3, Boise State (02/23/24)
Stolen Bases	N/A
Putouts	N/A
Assists	N/A

# Complete bio

#### Freshman Season (2024)

- A three-time District 6-6A Offensive Player of the Year.
- · Helped HS team reach the 2022 TSWAA 6A All-State tournament.
- Placed on 2023 DFW FP All-Metroplex Team and the 2023 Softball Live's Texas All-State team.

Played club for Texas Glory and won multiple tournament, including the 2023 18U TFL Summer Championship.

# 2024 SEASON GAME-BY-GAME

Date Feb 09	Opponent MEMPHIS	Pos ph	<b>AB</b> 1	<b>R</b> 1	н 0	<b>RBI</b> 0	<b>2B</b> 0	3B 0	hr 0	<b>вв</b> 1	<b>SB</b> 0	cs 0	нвр з	SAC 0	SF 0	GDP 0	<b>к</b> 0	<b>РО</b> 0	<b>A</b> 0	Е 0	Avg .000
Feb 10	MEMPHIS	*ḋh	2	1	1	0	0	0	0	1	0	0	0	0	0	0	0	0	0	0	.333
Feb 23	BOISE STATE	*dh	3	0	0	0	0	0	0	1	0	0	0	0	0	0	2	0	0	0	.167
Totals		2as	6	2	1	0	0	0	0	3	0	0	0	0	0	0	2	0	0	0	.167

On base pct. .444 • Slugging pct. .167

					ED	)WA	٩RD	S' (	CAR	EEF	ST/	ATS	;										
Year	avg	gp-gs	ab	r	h	2b	3b	hr	rbi	tb	slg%	bb	hbp	so	gdp	ob%	sf	sh	sb-att	ро	а	e	fld%
2024	.167	3-2	6	2	1	0	0	0	0	1	.167	3	0	2	0	.444	0	0	0-0	0	0	0	.000
TOTAL	.167	3-2	6	2	1	0	0	0	0	1	.167	3	0	2	0	.444	0	0	0-0	0	0	0	.000

## SINGLE-GAME CAREER HIGHS

Hits	1, Memphis (02/10/24)
Doubles	N/A
Triples	N/A
Home Runs	N/A
Total Bases	1, Memphis (02/10/24)
RBIs	N/A
Runs Scored	1, Memphis (02/10/24)
	Memphis (02/09/24)
Walks	1, Three Times
Hit By Pitch	N/A
Sacrifice Flies	N/A
Sac Hits	N/A
At Bats	3, Boise State (02/23/24)
Stolen Bases	N/A
Putouts	N/A
Assists	N/A



# **ALI** NEWLAND

#### Outfield/Catcher · 5-4 · Senior · L/R · 3L · Bremen, Ga. (Bremen HS)

#### SINGLE-GAME SEASON HIGHS

Hits		3, Houston (02/23/24)
Doubles		2, Houston (02/24/24)
Triples		N/A
Home Ru	ns	1, Five Times
Total Bas	es	6, Austin Peay (02/24/24)
		Houston (02/23/24)
RBIs	4, vs.	#22 Northwestern (02/16/24)
Runs Sco	ored 2	, at #15/16 Missouri (03/22/24)
		Houston (02/23/24)
Walks		3, Nicholls (02/08/24)
Hit By Pit	ch	N/A
Sacrifice	Flies	1, at #15/16 Missouri (03/22/24)
		Pittsburgh (02/10/24)
Sac Hits		N/A
At Bats	5, a	t #21/23 Kentucky (03/10/24)
	at	: #21/23 Kentucky (03/08/24)
Stolen Ba	ases	1, Boise State (02/23/24)
		Pittsburgh (02/09/24)
Putouts	5	5, vs. Georgia Tech (02/15/24)
Assists		2, Ole Miss (03/18/24)
Runners	CS	N/A

#### **SINGLE-GAME CAREER HIGHS**

Hits	3, Seven Times
Doubles	2, Houston (02/24/24)
	#8 Kentucky (04/02/22)
Triples	1, Purdue (02/27/22)
	vs. #15 Missouri (05/13/21)
Home Runs	1, 21 Times
Total Bases	6, Six Times
RBIs	4, Six Times
Runs Scored	3, at South Carolina (03/11/23)
Walks	3, Nicholls (02/08/24)
Hit By Pitch	2, New Mexico (02/11/23)
Sacrifice Flies	a 1, Four Times
Sac Hits	1, Four Times
At Bats	5, Four Times
Stolen Bases	1, 15 Times
Putouts	11, Three Times
Assists	3, at #21/24 Auburn (04/16/23)
	Illinois (02/13/22)
Runners CS	2, at #21 Auburn (04/16/23)

### **Complete bio**

#### Senior Season (2024)

Named SEC Player of the Week (Feb. 26) after batting .556 with a team-high 10 hits in the Tiger Classic.
 Leads the team with 33 hits, five home runs and 12 multi-hit games this season. Also has 27 RBIs.

44

- Leads the team with 33 hits, five nome runs and 12 multi-hit gam
   Hit her third career grand slam vs. No. 22 Northwestern (Feb. 17).
- Was a 2023 NFCA South All-Region First Team selection and 2023 All-SEC First Team selection.

#### 2024 SEASON GAME-BY-GAME

Date	Opponent	Pos	AB	R	н	RBI	2B	3B	HR	BB	SB	CS H	IBP SAC	SF	GDP	к	PO	А	Е	Avg
Feb 08	NICHOLLS	*of	0	1	0	0	0	0	0	3	0	0	0 0	0	0	0	0	0	0	.00Ŭ
Feb 09	MEMPHIS	*of	2	0	2	1	0	0	0	0	0	0	0 0	0	0	0	0	0	0	1.000
Feb 09	PITTSBURGH	*of	2	1	0	0	0	0	0	1	1	0	0 0	0	0	0	2	0	0	.500
Feb 10	PITTSBURGH	*of	3	0	2	2	0	0	0	0	0	1	0 0	1	0	0	2	0	0	.571
Feb 10	MEMPHIS	*of	1	1	0	1	0	0	0	2	0	0	0 0	0	0	0	0	0	0	.500
Feb 15	vs Georgia Tech	*of	3	1	0	0	0	0	0	2	0	0	0 0	0	0	0	5	0	0	.364
Feb 16	vs Northwestern	*of	4	1	1	4	0	0	1	0	0	0	0 0	0	0	2	1	0	0	.333
Feb 17	vs Oklahoma St.	*of	2	1	0	0	0	0	0	2	0	0	0 0	0	0	0	1	0	0	.294
Feb 22	BOISE STATE	*of	4	1	1	0	0	0	0	0	0	0	0 0	0	0	0	1	0	0	.286
Feb 23	BOISE STATE	*of	4	0	2	2	1	0	0	0	1	0	0 0	0	0	0	1	0	0	.320
Feb 23	HOUSTON	*of	4	2	3	2	0	0	1	0	0	0	0 0	0	0	0	0	0	0	.379
Feb 24	HOUSTON	*of	3	1	2	2	2	0	0	0	0	0	0 0	0	0	0	2	0	0	.406
Feb 24	AUSTIN PEAY	*of	3	1	2	2	1	0	1	0	0	0	0 0	0	0	0	1	0	0	.429
Mar 01	ILLINOIS	*of	3	0	1	1	0	0	0	0	0	0	0 0	0	0	0	1	0	0	.421
Mar 01	SAN DIEGO STATE	*of	3	0	0	1	0	0	0	0	0	0	0 0	0	0	0	0	0	0	.390
Mar 02	SAN DIEGO STATE	*of	2	1	1	1	1	0	0	1	0	0	0 0	0	0	0	4	0	0	.395
Mar 02	MCNEESE	*of	2	1	1	1	0	0	1	1	0	0	0 0	0	0	0	2	0	0	.400
Mar 03	MCNEESE	*of	2	1	1	0	0	0	0	1	0	0	0 0	0	0	0	0	0	0	.404
Mar 03	LOUISIANA TECH	*of	3	0	0	0	0	0	0	0	0	0	0 0	0	0	1	2	0	0	.380
Mar 08	at Kentucky	*of	5	0	2	1	0	0	0	0	0	0	0 0	0	0	0	0	0	0	.382
Mar 09	at Kentucký	*of	4	1	2	2	0	0	0	0	0	0	0 0	0	0	0	0	0	0	.390
Mar 10	at Kentucky	*of	5	1	2	1	1	0	0	0	0	Q	0 0	0	0	0	2	0	0	.391
Mar 12	TEXAS	*of	3	0	1	1	0	0	0	0	0	0	0 0	0	0	0	2	0	0	.388
Mar 16	OLE MISS	*of	4	1	2	0	0	0	0	0	0	0	0 0	0	0	0	4	0	0	.394
Mar 17	OLE MISS	*of	4	0	0	0	0	0	0	0	0	0	0 0	0	0	0	0	0	0	.373
Mar 18	OLE MISS	*of	4	0	2	0	0	0	0	0	0	0	0 0	0	0	0	3	2	0	.380
Mar 22	at Mizzou	*of	3	2	2	1	0	0	0	1	0	0	0 0	1	0	0	1	0	0	.390
Mar 23	at Mizzou	*of	3	1	1	1	0	0	1	0	0	Q	0 0	0	0	0	0	0	0	.388
Mar 24	at Mizzou	*of	3	1	0	0	0	0	0	0	0	0	0 0	0	0	0	2	0	0	.375
Totals		29gs	88	21	33	27	6	0	5	14	2	1	0 0	2	0	3	39	2	0	.375

On base pct. .452 • Slugging pct. .614

					NE	WL	ANE	)'S	CA	REE	R ST	AT	S										
Year	avg	gp-gs	ab	r	h	2b	3b	hr	rbi	tb	slg%	bb	hbp	so	gdp	ob%	sf	sh	sb-att	ро	а	e	fld%
2021	.200	25-14	40	6	8	1	1	3	8	20	.500	7	1	10	0	.333	0	0	0-0	9	0	0	1.000
2022	.284	55-55	169	26	48	12	1	7	35	83	.491	11	4	12	2	.342	0	1	5-6	135	11	5	.967
2023	.329	59-57	164	37	54	9	0	6	38	81	.494	19	7	24	1	.417	2	3	8-8	177	12	5	.974
2024	.375	29-29	88	21	33	6	0	5	27	54	.614	14	0	3	0	.452	2	0	2-3	39	2	0	1.000
TOTAL	.310	168-155	461	90	143	28	2	21	108	238	.516	51	12	49	3	.390	4	4	15-17	360	25	10	.975



# RAELEEN GUTIERREZ 55

Utility · 5-10 · Graduate Student · L/L · 3L · Upland, Calif. (St. Lucy's Priory HS)

#### SINGLE-GAME SEASON HIGHS

Hits	3, at #15/16 Missouri (03/22/24)
	vs. Georgia Tech (02/15/24)
Doubles	2, at #15/16 Missouri (03/22/24)
Triples	1, vs. Georgia Tech (02/15/24)
Home Runs	1, Five Times
Total Bases	9, vs. Georgia Tech (02/15/24)
RBIs	4, at #15/16 Missouri (03/22/24)
Runs Scorec	3, at #15/16 Missouri (03/22/24)
	vs. Georgia Tech (02/15/24)
Walks	2, Three Times
Hit By Pitch	N/A
Sacrifice Flie	s 1, vs. #22 Northwestern (02/16/24)
Sac Hits	1, Illinois (03/01/24)
At Bats	4, Six Times
Stolen Bases	s N/A
Putouts	11, Boise State (02/22/24)
Assists	1, Five Times

#### SINGLE-GAME CAREER HIGHS

SINGLE	
Hits	3, Seven Times
Doubles	3, Ole Miss (04/03/21)
Triples	1, Three Times
Home Runs	1, Eight Times
Total Bases	9, vs. Georgia Tech (02/15/24)
RBIs	4 at #15/16 Missouri (03/22/24)
	at Southeastern La. (03/16/21)
Runs Scored	3, Five Times
Walks	2, Four Times
Hit By Pitch	1, Four Times
Sacrifice Flies	1, Seven Times
Sac Hits	1, Illinois (03/01/24)
	Georgia (05/07/23)
At Bats	5 at #19 Missouri (04/11/21)
Stolen Bases	1, 10 Times
Putouts	13, UL-Lafayette (02/25/23)
Assists	2, BYU (03/31/23)
	vs. Cal Poly (03/05/23)

### Complete bio

# Graduate Season (2024)

- Leads the team with 14 extra-base hits, including four home runs.
- Hit three extra-base hits in the game at No. 15/16 Missouri (March 22), including fifth homer of season.
- Hit sac fly to walk-off No. 22 Northwestern (Feb. 16).
- Had a team-high five hits and two home runs during the 2024 opening weekend. Also added five RBIs.
- Named to 2023 SEC All-Defensive Team.

# 2024 SEASON GAME-BY-GAME

Mar 03         LOUISIANA TECH         *1b         3         0         2         0	Date Feb 08 Feb 09 Feb 10 Feb 10 Feb 16 Feb 16 Feb 17 Feb 23 Feb 23 Feb 23 Feb 24 Mar 01 Mar 02 Mar 02 Mar 02	Opponent NICHOLLS MEMPHIS PITTSBURGH PITTSBURGH MEMPHIS vs Georgia Tech vs Northwestern vs Northwestern vs Northwestern solSE STATE BOISE STATE BOISE STATE BOISE STATE BOISE STATE HOUSTON HOUSTON AUSTIN PEAY ILLINOIS SAN DIEGO STATE SAN DIEGO STATE MCNEESE	Pos *1b *1b *1b *1b *1b *1b *1b *1b *1b *1b	<b>AB</b> 2 3 3 4 2 4 3 4 3 4 4 3 2 2 3 3 1 3	<b>R</b> 21000311100120001000	H2101131102221101201	<b>RBI</b> 2002221203110000001	2B 0 0 0 0 0 0 0 0 0 0 0 0 0 0 0 0 0 0 0	3B 0 0 0 0 0 0 0 0 0 0 0 0 0 0 0 0 0 0 0	HR 1 1 0 0 0 0 1 0 0 0 0 0 0 0 0 0 0 0 0	BB 0 0 1 1 1 0 0 0 0 0 0 0 0 0 0 0 0 0 0	SB 0 0 0 0 0 0 0 0 0 0 0 0 0 0 0 0 0 0 0	CS 0 1 0 0 0 0 0 0 0 0 0 0 0 0 0 0 0 0 0	HBP         SAC           0         0         0           0         0         0         0           0         0         0         0         0           0         0         0         0         0         0           0 <th></th> <th></th> <th><b>K</b>0000100100000000000000000000000000000</th> <th><b>PO</b>75466857115533785550</th> <th>A 0 0 0 1 0 0 0 0 0 0 0 0 0 0 1 0 0 0 0</th> <th></th> <th>Avg 1.000 .375 .333 .444 .429 .400 .357 .375 .389 .385 .390 .372 .370 .378 .388 .380 .372 .370 .378 .388 .380 .377</th>			<b>K</b> 0000100100000000000000000000000000000	<b>PO</b> 75466857115533785550	A 0 0 0 1 0 0 0 0 0 0 0 0 0 0 1 0 0 0 0		Avg 1.000 .375 .333 .444 .429 .400 .357 .375 .389 .385 .390 .372 .370 .378 .388 .380 .372 .370 .378 .388 .380 .377
Feb 24       HOUSTON       Tb       4       1       2       1       1       0       <				3	0	0	0	0		0	1	0	0		0	0	1			0	
Feb 24       HOUSTON       Tb       4       1       2       1       1       0       <	Feb 23			4	Q	2	3	Q	Q	Q	Q	Q	Q		0	0	Q	5	Q	Q	
Feb 24         AUSTIN PEAY         *1b         2         0         1         0				4	1	2	1	1	0	0	0	0	0				0		1	0	
Mar 01         ILLINO(S         **16         2         0				3	2	1	1	1	0	Ŭ,	0	Q	0	0 0	U U	Ŭ,	Q	3		0 0	
Mar 01         SAN DIEGO STATE         *1b         3         1         1         0				2	0	1	0	Ŭ		0	1	0	0		0	0	0	3	0	Ŭ	
Mar 02         SAN DIEGO STATE         *15         3         0         2         0         1         0			*1D	4	0	0	Ŭ	U U	U U		Ŭ	Ŭ	U U				U U				
Mar 02         MCNEESE         **b         1         0				3	6	2	0	1			0	0	0				Ň				
Mar 03         MCNEESE         *16         3         0         1         0				1	0	6	0	6		0		ő	0			0	0		1	0	
Mar 03         LÓUISIANA TECH         **1b         3         0         2         0			*1h	3	ő	1	1			ň		ŏ	ŏ		ŏ	ŏ	ŏ	10	ó	ŏ	377
Mar 08         at Kentucky         *1b         3         0         1         1         0				3		2	ò			ŏ			ŏ				ŏ			ŏ	
Mar 09         at Kentucký         *1b         3         0         1         1         0				3		1	Ĭ		ŏ		Ĭ	ŏ	ŏ				ŏ			ŏ	
$ \begin{array}{cccccccccccccccccccccccccccccccccccc$		at Kentucky	*1b	- 3		1	1		Õ		Ó	Õ	Õ				Õ			1	
Mar 16         OLE MISS         *1b         2         0	Mar 10	at Kentucký		2	2	0	1	0	0	0	2	0	0	0 (	0 0	0	1	5	0	0	
Mar 17         OLE MISS         *1b         1         0				3	1	1	1	1	•	0	0	0	0		0 (	1	0		1	0	
Mar 18         OLE MISS         **b         3         0         1         0         1         0				2		0	0				1	0	0				0	4			
Mar 22         at Mizzou         *1b         4         3         3         4         2         0         1         0         0         0         0         0         3         0         3         377           Mar 22         at Mizzou         *1b         2         0         0         0         0         0         0         0         0         0         0         3         0         377           Mar 23         at Mizzou         *1b         2         0 <t< td=""><td></td><td></td><td></td><td>1</td><td>0</td><td>Q</td><td>0</td><td>Q</td><td></td><td>0</td><td></td><td>0</td><td>0</td><td></td><td></td><td></td><td>0</td><td>7</td><td></td><td></td><td></td></t<>				1	0	Q	0	Q		0		0	0				0	7			
Mar 23 at Mizzou *1b 2 0 0 0 0 0 0 1 0 0 0 0 0 0 4 0 0 367 Mar 24 at Mizzou *1b 3 0 1 0 0 0 0 0 0 0 0 0 0 0 9 0 0 366	Mar 18		*1b	3	0	1	Q	1	0	Q	0	0	0				Q	3			.356
Mar 24 at Mizzou *1b 3 0 1 0 0 0 0 0 0 0 0 0 0 0 9 0 0 .366	Mar 22		1b	4	3	3	4			1	Q	Q	0 0			Ŭ	0	3			
				2	0	0	Ŭ	Ŭ	0	0	1	Ű	0	0 0		0	Ŭ	4	Ŭ	Ŭ	
	Totals	al IVIIZZOU	29gs	82	18	30	24	8	1	5	14	0	1		1	1	3	174	5	1	.366

On base pct. .454 • Slugging pct. .671

#### **GUTIERREZ'S CAREER STATS**

Year	avg	gp-gs	ab	r	h	2b	3b	hr	rbi	tb	slg%	bb	hbp	so	gdp	ob%	sf	sh	sb-att	ро	а	е	fld%
2020	.400	22-5	15	8	6	2	0	0	4	8	.533	1	0	1	0	.438	0	0	0-1	49	0	0	1.000
2021	.250	52-37	104	16	26	7	0	3	18	42	.404	15	1	12	1	.341	3	0	4-4	195	10	3	.986
2022	.192	42-20	52	12	10	3	0	0	7	13	.250	1	2	11	0	.236	0	0	2-2	112	4	0	1.000
2023	.285	57-54	151	23	43	8	2	1	18	58	.384	11	1	14	2	.331	3	1	4-4	361	13	7	.982
2024	.366	29-29	82	18	30	8	1	5	24	55	.671	14	0	3	1	.454	1	1	0-1	174	5	1	.994
TOTAL	.285	202-145	404	77	115	28	3	9	71	176	.436	42	4	41	4	.352	7	2	10-12	891	32	11	.988



# **CIARA** BRIGGS



Outfield • 5-5 • Graduate Student • L/R • 3L • Yorba Linda, Calif. (Orange Lutheran HS)

#### SINGLE-GAME SEASON HIGHS

Hits	2, 10 Times
Doubles 1, vs.	. #6/8 Oklahoma St. (02/17/24)
	Memphis (02/09/24)
Triples	1, vs. Georgia Tech (02/15/24)
Home Runs	1, San Diego St. (03/01/24)
Total Bases	5, San Diego St. (03/01/24)
RBIs	3, Memphis (02/09/24)
Runs Scored	3, Memphis (02/09/24)
Walks	2, Three Times
Hit By Pitch	N/A
Sacrifice Flies	1, #3 Texas (03/12/24)
Sac Hits	1, Three Times
At Bats	5, Boise State (02/22/24)
Stolen Bases	1, Six Times
Putouts 4, vs.	. #6/8 Oklahoma St. (02/17/24)
Assists	1, vs. Georgia Tech (02/15/24)

# SINGLE-GAME CAREER HIGHS

	`	
Hits		3, 11 Times
Doubles		1, 25 Times
Triples		1, Eight Times
Home Run	s	1, Nine Times
Total Base	S	5, Seven Times
RBIs		4, BYU (03/31/23)
	A	&M-Corpus Christi (02/25/23)
Runs Score	ed	3, Seven Times
Walks	З, а	t Southeastern La. (03/15/23)
		#10 Oklahoma St. (02/26/21)
Hit By Pitch	า	1, Belmont (02/22/20)
Sacrifice F	lies	1, Three Times
Sac Hits		1, 20 Times
At Bats		5, Eight Times
Stolen Bas	es	3, Illinois State (03/08/20)
Putouts		5, Missouri (04/07/23)
		at Mississippi St. (05/06/22)
Assists		2, at #20 Texas (03/19/22)
		at Alabama (02/20/21)

# Complete bio

#### Graduate Season (2024)

- Ranks No. 10 in SEC and leads LSU with 27 runs scored and ties for team-high 33 hits.
- · Led the team with five hits, eight runs and three stolen bases in the 2024 opening weekend.
- Is a two-time back-to-back Rawlings Gold Glove Award winner (2022, 2023).
- Selected 2023 NFCA South All-Region First Team, All-SEC Second Team and SEC All-Defensive Team.

• Currently ranks No. 7 all-time with a .988 career fielding percentage.

		20	24	SE	A	SO	<b>N</b> (	GΑ	۱M	E-I	BY	-G	A٨	ΛE							
Date Feb 08	Opponent NICHOLLS	Pos *of	<b>АВ</b> 3	<b>R</b> 1	н 1	rbi 0	<b>2B</b> 0	<b>3В</b> 0	hr 0	<b>вв</b> 0	<b>SB</b> 0	0	нвр s 0	SAC 0	0	GDP 0	<b>к</b> 0	<b>РО</b> 0	<b>A</b> 0	Е 0	Avg .333
Feb 09	MEMPHIS	*of	2	3	1	3	1	0	0	2	1	0	0	0	0	0	0	2	0	0	.400
Feb 09	PITTSBURGH	*of	3	2	2	Q	0	Q	0	Q	1	0	0	Q	0	0	0	Q	0	0	.500
Feb 10	PITTSBURGH	*of	3	1	1	1	0	0	0	1	1	0	0	0	0	0	0	0	0	0	.455
Feb 10	MEMPHIS	*of	2	1	Q	1	0	0	0	1	0	0	0	0	0	0	1	0	Q	0	.385
Feb 15	vs Georgia Tech	*of	4	1	1	Ŭ,	0	1	0 0	1	Q	0	Q	0	0 0	Ŭ,	1	0	1	0	.353
Feb 16	vs Northwestern	*of	4	2	1	Ų	Ų	Ŭ	0	Ŭ	0	Ŭ	Ŭ	1	0	0	Ų	1	0	0	.333
Feb 17	vs Oklahoma St.	*of	4	0 0	2	1	1	Q	0 0	Ŭ,	Q	0	Q	Ŭ,	0 0	Ŭ,	1	4	Q	0	.360
Feb 22	BOISE STATE	*of	5	Ŭ,	2	Ŭ	Ŭ	0	Ŭ,	0	1	0	Ŭ	Ŭ	0	U U	0	2	0	Ŭ,	.367
Feb 23	BOISE STATE	*of	4	2	1	0	Ŭ	Ŭ	Ŭ,	Ŭ	0	Ŭ	Ŭ	Ŭ	U U	Ŭ,	Ŭ	3	0	Ŭ	.353
Feb 23 Feb 24	HOUSTON HOUSTON	*of *of	3		ő		0	U 0	U 0	2	0	U U	Ŭ	0	U U	Ŭ 0	Ŭ		ő	0	.324 .300
Feb 24 Feb 24	AUSTIN PEAY	*of	3	1	0	0	0	0	0	0	0	0	0		0	0	0		0	0	.293
Mar 01	ILLINOIS	*of	2	-	2	Ň	0	0	0	2	ő	0	0	0	ő	Ň	1	1	0	0	.293
Mar 01	SAN DIEGO STATE	*of	3	2	2	2	0	0	1	0	ő	0	0	0	0	0	- 1	6	0	0	.333
Mar 02	SAN DIEGO STATE	*of	3	6	4	6	Ň	Ň	6	Ň	ő	Ň	Ň	Ň	Ň	Ň	1	3	Ň	Ň	.333
Mar 02	MCNEESE	*of	2	ň	6	ň	0	ň	ň	1	ň	0	0	ň	ň	ŏ	- 1	1	0	ň	.321
Mar 03	MCNEESE	*of	2	1	2	ň	ň	ň	ň	6	1	ň	ň	ň	ň	ŏ	6	1	ň	ň	.339
Mar 03	LOUISIANA TECH	*of	3	ó	ō	ŏ	ŏ	ŏ	ŏ	ŏ	ó	ŏ	ŏ	ŏ	ŏ	ŏ	ŏ	1	ŏ	ŏ	.322
Mar 08	at Kentucky	*of	ă	ĭ	ĭ	ŏ	ŏ	ŏ	ŏ	ĭ	ŏ	ŏ	ŏ	ŏ	ŏ	ŏ	ŏ	2	ň	ŏ	.317
Mar 09	at Kentucky	*of	4	1	1	ŏ	ŏ	ŏ	ŏ	ó	ŏ	ŏ	ŏ	ŏ	ŏ	ŏ	ĭ	2	ŏ	ŏ	.313
Mar 10	at Kentucky	*of	4	2	2	Ő	ŏ	Ő	Ő	Ő	Ĭ	ŏ	ŏ	Ĭ	ŏ	ŏ	1	3	Ő	Ő	.324
Mar 12	TEXAS	*of	ż	2	2	Ĭ	ŏ	ŏ	ŏ	ŏ	Ó	ŏ	ŏ	Ó	Ĭ	ŏ	Ó	ŏ	ŏ	ŏ	.338
Mar 16	OLE MISS	*of	4	ō	2	1	Õ	Õ	Õ	Õ	Õ	Ō	Õ	Õ	Ó	Õ	1	3	Õ	Õ	.346
Mar 17	OLE MISS	*of	4	0	2	0	0	0	0	0	0	1	0	0	0	0	0	2	0	0	.354
Mar 18	OLE MISS	*of	4	0	0	0	0	0	0	0	0	0	0	0	0	0	1	0	0	0	.337
Mar 22	at Mizzou	*of	4	1	1	0	1	0	0	1	1	0	0	0	0	0	1	2	0	0	.333
Mar 23	at Mizzou	*of	4	0	1	0	0	0	0	0	0	0	0	0	0	0	0	0	0	0	.330
Mar 24	at Mizzou	*of	4	1	2	1	0	1	0	0	0	0	0	0	0	0	0	3	0	1	.337
Totals		29gs	98	27	33	12	3	2	1	12	7	1	0	3	1	0	12	38	1	1	.337

On base pct. .405 • Slugging pct. .439

	BRIGGS' CAREER STATS																						
Year	avg	gp-gs	ab	r	h	2b	3b	hr	rbi	tb	slg%	bb	hbp	so	gdp	ob%	sf	sh	sb-att	ро	а	е	fld%
2020	.393	24-22	56	19	22	2	1	0	8	26	.464	9	1	6	0	.485	0	5	9-9	19	0	1	.950
2021	.339	57-57	171	32	58	7	3	4	17	83	.485	15	0	23	0	.392	0	1	11-12	89	4	2	.979
2022	.368	57-57	190	53	70	7	3	2	32	89	.468	24	0	26	0	.435	2	4	8-8	82	7	0	1.000
2023	.347	59-59	196	46	68	7	0	2	24	81	.413	21	0	23	0	.410	0	7	11-16	83	4	0	1.000
2024	.337	29-29	98	27	33	3	2	1	12	43	.439	12	0	12	0	.405	1	3	7-8	38	1	1	.975
TOTAL	.353	226-224	711	177	251	26	9	9	93	322	.453	81	1	90	0	.418	3	20	46-53	311	16	4	.988

# 2024 TV/Radio Chart



**Sydney Peterson** Infielder 5-5 · R-So.-1L · R/R Stockton, Calif.



**Maddox McKee** Utility 5-4 · Fr.-HS · L/R Montgomery, Texas



Maia Townsend Outfielder 5-9 · So.-1L · L/R Morris, Ala.



**McKenzie Redoutey Emma Strood** Outfielder 5-6 · Jr.-2L · L/L Franklin, N.C.



Pitcher/Utility 6-0 · So.-1L · R/R League City, Texas



**Abigail Savoy** Infielder 5-8 · So.-1L · L/L Branch, La.



**Madilyn Giglio** Outfielder 5-3 · Jr.-2L · L/R Metairie, La.



**Emilee Casanova** Pitcher 6-2 · R-Jr.-2L · R/R Amite, La.



Maci Bergeron Catcher 5-4 · So.-1L · R/R Rayne, La.



**Danieca Coffey** Infielder 5-6 · Sr.-3L · L/R **Richwood**, Texas



**Karli Petty** Infielder  $5-6 \cdot Gr.-1L \cdot L/R$ Moore, Okla.



**Jadyn Laneaux** Outfielder 5-10 · Fr.-HS · L/R Marietta, Ga.



Savanna Bedell Utility 5-8 · Fr.-HS · L/L Columbus, Ga.



**Taylor Pleasants** Infielder 6-0 · Gr.-3L · L/R Houston, Texas.



**Tatum Clopton** Pitcher 5-10 · R-So.-TR · L/R Lawrence, Kan.



Hannah Carson Catcher/Infielder 5-6 · Gr.-1L · L/R Weidman, Mich.



**Madyson Manning** Infielder 5-9 · Fr.-HS · R/R West Monroe, La.



**Sierra Daniel** Utility 5-4 · Fr.-HS · L/R Chandler, Ariz.



**McKaela Walker** Infielder 5-3 · So.-1L · R/R Marietta, Ga.



**Sydney Berzon** Pitcher 6-0 · So.-1L · R/R Buffalo, N.Y.



**Raelin Chaffin** Pitcher 5-10 · Jr.-2L · R/R Bossier City, La.



**Kelley Lynch** Pitcher/Utility 5-9 · Gr.-TR · R/R Newnan, Ga.



**Tori Edwards** Utility 5-11 · Fr.-HS · R/R Flower Mound, Texas



Ali Newland Outfielder/Catcher 5-4 · Sr.-3L · L/R Bremen, Ga.



**Raeleen Gutierrez** Infielder 5-10 · Gr.-3L · L/L Upland, Calif.



**Ciara Briggs** Outfielder 5-5 · Gr.-3L · L/R Yorba Linda, Calif.



**Beth Torina** Head Coach 13th Season



**Howard Dobson** Assistant Coach 13th Season



**Bryce Neal** Assistant Coach 1st Season



Sandra Moton Assistant Coach 6th Season