#### #LSU

#### X @LSUsoftball

@BethTorina  $\mathbb{X}$ 

f /LSUsoftball

**SEC CHAMPIONS**  $1999 \cdot 2000 \cdot 2001 \cdot 2002 \cdot 2004$ SEC TOURNAMENT CHAMPIONS 1999 · 2001 · 2002 · 2004 · 2007 WCWS APPEARANCES 2001 · 2004 · 2012 2015 · 2016 · 2017

# **2024 SCHEDULE/RESULTS**

Data	Opponent	TV/Stream	Time/Result
	RUARY (13-0)	I V/Stream	Time/Result
8	Nicholls	SECN+	W, 8-0 (5)
9	Memphis!	SECN+	W, 19-0 (5)
9	Pittsburgh!	SECN+	W, 5-0
10	Pittsburgh!	SECN+	W, 7-0
10	Memphis!	SECN+	W, 8-0 (5)
15	vs. Georgia Tech\$	ACCN	W, 12-8
16	vs. #22 Northwestern\$	SECN	W, 13-12
17	vs. #6/8 Oklahoma St.\$	SECN	W, 7-6
17	vs. #5/6 Washington\$	ESPN+	Canceled
18	vs. Minnesota\$	SECN	Canceled
22	Boise State%	SECN+	W, 3-2 (10)
23	Boise State%	SECN+	W, 8-5
23 24	Houston% Houston%	SECN+ SECN+	W, 10-3 W, 5-0
24	Austin Peav%	SECN+	W, 11-0 (5)
27	Austill Feay/6	SLOWF	w, II-0 (5)
ΜΔΒ	RCH (16-4)		
1	Illinois^	SECN+	W, 3-2
1	San Diego State <sup>^</sup>	SECN+	W, 9-1 (6)
2	San Diego State^	SECN+	W, 3-1
2	McNeese <sup>^</sup>	SECN+	W, 2-1
3	McNeese <sup>^</sup>	SECN+	W. 2-1
3	Louisiana Tech^	SECN+	W, 2-0
8	at #21/23 Kentucky*	SECN+	W, 6-2
9	at #21/23 Kentucky*	SECN	W, 4-3
10	at #21/23 Kentucky*	SECN	W, 8-3
12	#3 Texas	SECN	W, 7-4
16	Ole Miss*	SECN+	W, 3-0
17	Ole Miss*	ESPN2	L, 5-2
18	Ole Miss*	SECN	L, 9-2
22 23	at #15/16 Missouri* at #15/16 Missouri*	SECN+ SECN+	L, 10-9
23 24	at #15/16 Missouri*	SECN+	Ĺ, 3-2 W, 4-3
24	at Nicholls	ESPN+	
28	#11/12 Texas A&M*	SECN+	W, 10-2 <b>W, 2-1 (8)</b>
29	#11/12 Texas A&M*	SECN+	W, 5-1
30	#11/12 Texas A&M*	SECN+	W, 9-3
			,
APR	IL (3-2)		
2	ULM	SECN+	W, 7-4
6	at #10 Florida*	ESPN	L, 4-2
7	at #10 Florida*	ESPN2	W, 4-3 (8)
8	at #10 Florida*	SECN	L, 6-5 (8)
10 12	Southeastern LA* Auburn*	SECN+ SECN+	W, 7-5 (8)
13	Auburn*	SECN+	6 p.m. 6 p.m.
14	Auburn*	SECN+	1 p.m.
16	UL-Lafayette	SECN+	6 p.m.
19	at Tennessee*	SECN	5 p.m.
20	at Tennessee*	ESPN2	11 a.m.
21	at Tennessee*	ESPN2	1 p.m.
23	at UL-Lafayette	ESPN+	6 p.m.
26	Arkansas*	SECN+	6 p.m.
27	Arkansas*	SECN+	4 p.m.
28	Arkansas*	SECN+	1 p.m.
MAV	(0,0)		
мат 3	′ (0-0) Liberty	SECN+	6
4	Liberty	SECN+	6 p.m. 6 p.m.
5	Liberty	SECN+	5 p.m.
	SEC Tournament~	SECN	TBA
	NCAA Regional	220.1	TBA
	6 NCAA Super Regiona	al•	TBA
	E (0-0)		
May	30-7 Women's College	e World Se	ries TBA

All times are central and subject to change. Home games are bolded and played at Tiger Park; ! - LSU Invitational [Baton Rouge, La.]; \$ - Clearwater Invitational [Clearwater, Fia.]; \$ - Tiger Classic [Baton Rouge, La.]; ^ - Purple& Gold Challenge [Baton Rouge, La.]; ~ - SEC Tournament; - NCAA Tournament \* - SEC Contest; SECN -SEC Network; SECN+ - SEC Network+; ACCN - ACC Network;

### No. 6 LSU (32-6, 9-6) vs. AUBURN (21-12-1, 3-9)

**2024 SOFTBALL** 

BRE	AKDOWI	N				
LS	5U.			X		
No.	6 LSU			Auburn		
2024	Record	32-6, 9-6 SEC		2024 Record	21-12-1, 3-9 SEC	
Head	Coach	Beth Torina		Head Coach	Mickey Dean	
LSU F	Record	524-226 (13th Season)		AU Record	227-121-1 (7th Season)	
Overa	all Record	653-337 (17th Season)		<b>Overall Record</b>	705-293-1 (18th Season)	
FAS	T FACTS	i				
• Ti L: to	oday/ NFCA SPN/USA Sol orina is in her SU softball ar o four Womer	ranked No. 6 in the USA Division I Softball Poll and the ftball Poll. 13th season at the helm of nd has coached the Tigers n's College World Series including three-straight,	•	American - earne NFCA South All-R battling injury thro Pleasants ranks N RBIs behind a 29	- a 2021 NFCA All- d a spot on the 2023 egion Team despite oughout the 2023 season. Jo. 7 in the SEC with 35 7 batting average. ove winner Ciara Briggs	
• C	complish the complish the coach Torina I SU, making h program his	ms (UCLA) in the nation to at feat from 2015-17. Thas 524 career wins at er the second head coach tory to reach 500 wins. ins shy from becoming the	•	has a .383 batting of 49 hits 37 runs No. 8 in the SEC, r 12-game hitting st Ali Newland leads runs and a .367 b	g average with team-highs scored, ranking No. 3 and respectively. Also is on a treak. the team with eight home atting average. Newland	
• A S a	ssistant Coad oftball staff a NCAA Tourn	ningest coach. ch Bryce Neal joins the LSU fter helping lead Louisville to ament appearance in 2023.	•	<ul> <li>Bachard A. 300 he team with 34 RBIs an 44 hits. Newland was mentioned by th MLB on X due to her diving catch agai Southeastern.</li> <li>Raeleen Gutierrez has a team-best 18 (</li> </ul>		
a G A S	nd features to Gold Glove wir III-Region Firs EC honorees	players from the 2023 roster, wo All-Americans, a two-time oner, five 2023 NFCA South t Team selections and six All-	•	streak. She has a hits, including five Karli Petty hit a th against Southeas	n a 24-game reached base .339 average behind 38 home runs. ree-run walk off home run tern for her first homer of has a .333 batting average	
a so • Lt	No. 4 RPI ran chedule. SU has won e igers last thre	Division I Softball and has king and No. 7 strength of eight of its last 10 games. The e games have been extra- making that the longest	•	games played. McKenzie Redout average on 37 hit	2 RBIs and 12 runs in 27 rey has a .359 batting s and has 12 extra-base ren doubles and four	
• Li Fi	onsecutive st rogram histor SU comes off lorida April 6-	reak of extra-inning games in ry. f a 1-2 series loss at No. 10 8, and a 7-5 walk off victory eatern. It was LSU's fifth walk	•	loss for the seaso weekend at the P She is eligible to r	anieca Coffey has been in with a torn ACL last urple & Gold Challenge. eturn in 2025. ght newcomers, including	
• L: in	SU is 55-23 a	II-time against Auburn, 8 mark when playing in		two transfers in u (Washington) and	itlity pitcher Kelley Lynch I pitcher Tatum Clopton . Lynch was a 2023 NFCA	
w b sl	vith 329 hits, N atting averag	ngals rank No. 2 in the SEC No. 3 in the SEC with a .324 Je They also have nine eason and ranks No. 2 in the puble plays.	•	students, includin Briggs, Raeleen G The Tigers were t	ncludes six graduate g three LSU graduates in utierrez and Pleasants. the No. 10 overall season in ournament and reached	
A fr H 11	merican last reshman All-A loover in 2015	n was named a NFCA All- season, becoming LSU's first smerican pitcher since Carley 5. She has 116 strikeouts in d is 14-3 in the circle this 2.09 ERA.			17th consecutive season.	

# 2024 QUICK FACTS

SOFTBALL STAFF	
Head Coach	Beth Torina
Alma Mater, Year	Florida, 2000
Record at LSU (Seasons)	500-220 (13)
Career Record (Seasons)	629-331 (17)
Year at LSU	13th Season
Year in Career	17th Season
Assistant Coach	Howard Dobson
Alma Mater, Year	McNeese State, 1997
Year at LSU	13th Season
Assistant Coach	Bryce Neal
Alma Mater, Year Arka	nsas-Fort Smith, 2015
Year at LSU	1st Season
Volunteer Coach	Sandra Simmons
Alma Mater, Year	LSU, 2016
Year at LSU	6th Season
Video Coordinator	Matt Karin
Alma Mater, Year	Alabama, 2016
Year at LSU	8th Season
Director of Operations	Quinlan Duhon
Alma Mater, Year	LSU, 2008
Year at LSU	15th Season

# **TEAM INFORMATION**

2023 Overall Record		42-17
2023 SEC Record (Finish)	13-1	l1 (6th)
2023 SEC Tournament Finish	First	Round
2023 Postseason	Reg	gionals
2023 Final Ranking (NFCA/USA So	ftball)	16/20
Starters Returning/Lost		8/2
Pitchers Returning/Lost		4/2
Newcomers		8

### **PROGRAM HISTORY**

All-Time Record		1336	6-516-1 (.72	21)
AIAW Record (	1979-1982)		69-68 (.50	)3)
NCAA Record (	(1997-2023)	1267-	448-1 (.73	38)
All-Time SEC Re	cord	473	-235-1 (.66	67)
SEC Western Div	vision Titles			9
Seasons	1997-200	2, 2004	4, 2007, 20	)13
SEC Regular Sea	ason Titles			5
Seasons	1999, 200	0, 2001	, 2002, 20	04
All-Time SEC Tou	urnament Rec	cord	45-26 (.63	33)
SEC Tournamen	t Titles			5
Seasons	1999, 200	1-2002	, 2004, 20	07
NCAA Tourname	ent Record		83-56 (.59	97)
NCAA Tourname	ent Appearance	ces		24
Seasons 19	98-2004, 200	06-2019	9, 2021-20	23
Women's Colleg	e World Serie	s Appe	arances	6
Seasons 2	001, 2004, 20 <sup>-</sup>	12, 201	5, 2016, 20	)17

# UNIVERSITY

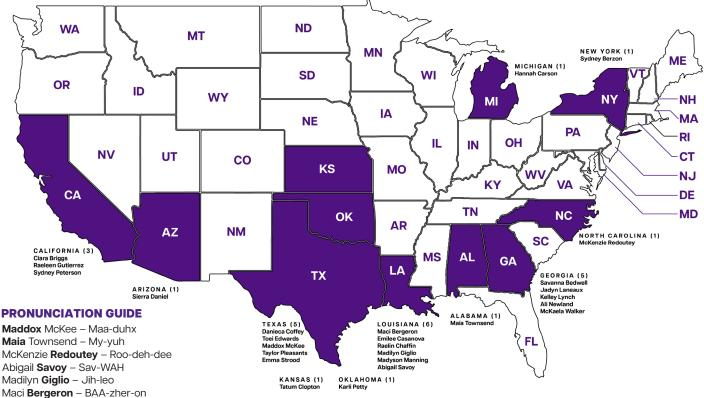
Location		Baton Rouge, La.
Founded		1860
Enrollment		35,633
Nickname	Tigers	or Fighting Tigers
Colors	Purple (PMS 268	) & Gold (PMS 123)
Mascot	N	Mike (Bengal tiger)
Conference		Southeastern
President		William F. Tate IV
NCAA Faculty Representative		Dr. Lori Martin



#### **2024 ROSTER**

#### NUMERICAL NO. NAME POS. H-T B-T CL.-EXP.-LETTERSHOMETOWN (PREVIOUS SCHOOL) 1 Svdnev Peterson INF 5-5 R-R R-So.-1L Stockton, Calif, (Franklin HS) 2 Maddox McKee UTL 5-4 L-R Fr.-HS Montgomery, Texas (Lake Creek HS) Morris, Ala. (Mortimer Jordan HS) 3 Maia Townsend OF 5-9 L-R So.-1L OF Jr.-2L 5-6 McKenzie Redoutey | -| Franklin, N.C. (Franklin HS) 4 5 Emma Strood P/UTL 6-0 R-R So.-1L League City, Texas (Clear Springs HS) 6 Abigail Savoy INF 5-8 L-L So.-1L Branch, La. (Notre Dame HS) 9 Madilvn Giglio OF 5-3 L-R Jr.-2L Metairie, La (Mount Carmel Academy) 10 Emilee Casanova Ρ 6-2 R-R R-Jr.-2L Amite, La. (Oak Forest Academy) С 5-4 R-R So.-1L 12 Maci Bergeron Rayne, La. (Notre Dame HS) Danieca Coffey INF 5-6 I-R Sr.-3L Richwood, Texas (Angelton HS) 13 14 Karli Petty INF 5-6 L-R Gr.-1L Moore, Okla. (Oklahoma State) 15 Jadyn Laneaux OF 5-10 L-R Fr.-HS Marietta, Ga. (Pope HS) 16 Savanna Bedell UTL 5-8 L-L Fr.-HS Columbus, Ga. (Northside HS) 17 Taylor Pleasants INF 6-0 L-R Gr.-3L Houston, Texas (J. Frank Dobie HS) 18 Ρ 5-10 R-So.-TR Tatum Clopton I-R Lawrence, Kan. (Oklahoma State) 5-6 С 20 Hannah Carson L-R Gr.-1L Weidman, Mich. (Michigan) 22 Madyson Manning INF 5-9 R-R Fr.-HS West Monroe, La. (West Monroe HS) 23 Sierra Daniel UTL 5-4 L-R Fr.-HS Chandler, Ariz. (Seton Catholic Preparatory HS) 27 McKaela Walker INF 5-3 R-R So.-1L Marietta, Ga. (Marietta HS) 29 Ρ 6-0 R-R So.-1L Buffalo, N.Y. (Baylor HS) Sydney Berzon Ρ 5-6 34 **Raelin Chaffin** R-R Jr-21 Bossier City, La. (Airline HS) 37 P/UTL 5-9 R-R Gr.-TR Newnan, Ga. (Washington) Kelley Lynch 42 Tori Edwards UTL 5-11 R-R Fr.-HS Flower Mound, Texas (Edward S. Marcus HS) 44 Ali Newland OF/C 5-4 L-R Sr.-3L Bremen, Ga. (Bremen HS) 55 **Raeleen Gutierrez** UTL 5-10 L-L Gr.-3L Upland, Calif. (St. Lucv's Priorv HS) 88 Ciara Briggs OF 5-5 L-R Gr.-3L Yorba Linda, Calif. (Orange Lutheran HS)

# TIGERS BY STATE



Danieca Coffey – Dan-eh-kuh Jadyn Laneaux - Leh-no Savanna Bedell - Beh-dell McKaela Walker - Muh-KAY-luh Raelin Chaffin - Chay-fin Raeleen Gutierrez – Goo-tee-eh-rez

# Beth Torina - tohr-REE-na

# THE TORINA FILE



Career Record: Record at LSU: Record at FIU:	653-337 524-226 129-111	Yea 201 202 202
Head Coach – LSU		202
Year	Record	202
2012	40-25	202
2013	42-16	
2014	38-24	Hea
2015	52-14	Yea
2016	52-18	201
2017	48-22	201
2018	45-17	200
		200

Year	Record
2019	43-19
2020	21-3
2021	35-22
2022	34-23
2023	42-17
2024	32-6

# Head Coach – FIU **Year** 2011 2010 2009 2008 Record 31-27 38-21 31-29 29-34

YEARS	SCHOOL	NOTES
2012-Present	LSU Head Coach	Nine NCAA Regionals, 2012, 2015, 2016, 2017 Women's College World Series
2008-11	Florida International University Head Coach	2010 NCAA Regionals
2003-07	University of Houston Assistant Coach	Two NCAA Regionals, 2007 Conference USA Champions
2000-02	Stetson University Assistant Coach	2001 Atlantic Sun Regular Season Champions
1997-2000	University of Florida pitcher	1998 SEC Championship Team

1-0

0-0

1-0

# **TORINA VS. OPPONENTS**

Jackson State

Opponent	LSU	FIU	Totals
Alabama	12-16	0-2	12-18
Alcorn State	1-0	0-0	1-0
Arizona	4-3	0-0	4-3
Arizona State	3-2	0-1	3-3
Arkansas	17-7	1-1	18-8
Austin Peay	1-0	0-0	1-0
Auburn	12-11	0-1	12-12
Ball State	1-0	0-1	1-1
Baylor	3-1	0-2	3-3
Belmont	2-0	0-0	2-0
Bethune-Cookman	2-0	3-0	5-0
Bradley	0-0	0-1	0-1
Boise State	2-0	0-0	2-0
Boston College	0-0	1-0	1-0
	1-0	1-0	2-1
Boston University			
Bucknell	2-0	0-0	2-0
Buffalo	1-0	0-0	1-0
BYU	5-0	0-0	5-0
Campbell	2-0	0-0	2-0
California	1-2	0-0	1-2
Cal Poly	1-0	0-0	1-0
Cal State Fullerton	2-1	0-1	2-2
Cal State Northridge	2-0	0-0	2-0
Central Arkansas	11-1	0-0	11-1
Central Connecticut Sta	te3-0	0-0	3-0
Colorado State	1-0	0-0	1-0
Columbia	0-0	1-0	1-0
Connecticut	1-0	2-0	3-0
Creighton	0-0	0-1	0-1
DePaul	0-1	0-1	0-2
Drake	2-0	0-1	2-1
Duke	0-1	0-0	0-1
East Tennessee State	0-0	0-1	0-1
Eastern Illinois	1-0	2-0	3-0
Eastern Michigan	0-0	1-0	1-0
Fairfield	1-0	0-0	1-0
Florida	9-21	1-4	10-24
Florida A&M	2-0	0-0	2-0
Florida Atlantic	5-0	7-5	12-5
Florida Gulf Coast	0-0	7-3	7-3
Florida State	5-6	0-2	5-8
Fordham	1-0	0-2	1-2
Fresno State	1-0	0-0	1-0
George Washington	2-0	3-0	5-0
	0-0	1-0	1-0
Georgetown	16-9	0-1	16-10
Georgia			
Georgia Southern	4-0	0-0	4-0
Georgia Tech	2-0	2-0	4-0
Hampton	1-0	0-0	1-0
Harvard	0-1	1-2	1-3
Hofstra	3-1	0-0	3-1
Houston	3-0	0-0	3-0
Illinois	3-1	0-3	3-4
Illinois-Chicago	1-0	1-0	2-0
Illinois State	7-0	1-1	8-1
Indiana	0-1	2-0	2-1
lowa	2-0	0-1	2-1
lowa State	1-0	0-0	1-0
Jacksonville	0-0	1-0	1-0

I		0 1	00	2-1
	James Madison	2-1	0-0	
	Kansas	2-0	0-0	2-0
	Kentucky	12-16	0-1	12-17
	Kent St.	1-0	0-0	1-0
	Lamar	2-0	0-0	2-0
	Liberty	2-0	0-0	2-0
	Longwood	2-0	0-0	2-0
	Long Beach State	2-0	1-0	3-0
		1-0	3-0	4-0
	Long Island			
	Louisiana-Lafayette	12-9	4-11	16-20
	Louisiana-Monroe	9-0	10-4	19-4
	Louisiana Tech	12-0	0-0	12-0
	Louisville	1-1	0-1	1-2
	Loyola Marymount	1-1	1-0	2-1
	Massachusetts	1-0	0-2	1-2
	McNeese State	19-2	0-0	19-2
	Memphis	6-0	1-0	7-0
		4-4		4-4
	Michigan		0-0	
	Michigan State	0-0	2-1	2-1
	Middle Tennessee	0-0	12-2	12-2
	Minnesota	1-4	0-0	1-4
	Mississippi State	19-7	0-0	19-7
	Mississippi Valley State	2-0	0-0	2-0
	Missouri	15-12	0-3	15-15
	Monmouth	1-0	0-0	1-0
	Murray State	1-0	0-0	1-0
	Nebraska	2-0	0-0	2-0
	Nevada	1-0	0-1	1-1
	New Mexico	2-0	0-2	2-2
	New Mexico State	1-0	0-0	1-0
	Nicholls	13-0	0-0	13-0
	Northwestern	3-0	0-0	3-0
	Northwestern State	7-0	0-0	7-0
	North Carolina	1-1	0-2	1-3
	North Carolina State	6-0	1-0	7-0
	North Dakota	2-0	0-0	2-0
	North Dakota State	1-1	0-0	1-1
	North Florida	1-0	4-0	5-0
	North Texas	0-0	8-6	8-6
	Notre Dame	2-1	0-0	2-1
	Ohio	1-0	0-0	1-0
	Ohio State	3-0	1-2	4-2
		2-6	0-0	2-6
	Oklahoma			
	Oklahoma State	9-3	0-0	9-3
	Ole Miss	17-11	0-0	17-11
	Omaha	1-0	0-0	1-0
	Oregon	0-5	0-0	0-5
	Oregon State	4-0	1-1	5-1
	Pacific	2-1	0-0	2-1
	Pittsburgh	2-0	0-3	2-3
l	Penn State	4-3	2-1	6-4
I	Purdue	4-0	0-0	4-0
I	Prairie View A&M	1-0	0-0	1-0
l	Providence	0-0	3-0	3-0
l	Quinnipiac	0-0	2-1	2-1
I	Radford	0-0	1-0	1-0
l	Robert Morris	0-0	1-0	1-0
I	Rutgers	0-0	0-1	0-1
I		3-0		
I	Samford	3-0	0-0	3-0

Sam Houston State	2-0	0-0	2-0
San Diego State	3-1	0-0	3-1
San Jose State	2-0	0-1	2-1
Stephen F. Austin	6-0	0-0	6-0
St. John's	0-0	0-1	0-1
St. Joseph's	0-0	0-1	0-1
South Alabama	10-2	6-7	16-9
South Carolina	19-6	0-0	19-6
South Florida	1-0	0-0	1-0
Southeast Missouri	1-0	0-0	1-0
Southeastern Louisiana	9-0	0-0	9-0
Southern Illinois	0-0	1-0	1-0
Southern Utah	1-0	0-0	1-0
SIUE	1-0	0-0	1-0
Southern Miss	5-0	0-0	5-0
Stanford	1-1	0-0	1-1
Stetson	0-0	4-1	4-1
Syracuse	1-0	1-0	2-0
Temple	0-0	1-0	1-0
Tennessee	9-16	0-0	9-16
Tennessee State	1-0	0-0	1-0
Tennessee Tech	2-0	2-0	2-0
Texas	4-5	0-0	4-5
Texas-Arlington	1-0	1-1	2-1
Texas A&M-CC	2-0	1-0	3-0
Texas A&M	19-8	0-0	19-8
Texas State	1-0	0-0	1-0
Texas Southern	1-0	0-0	1-0
Texas Tech	6-1	0-0	6-1
Troy	5-1	6-7	11-8
Tulsa	3-1	0-0	3-1
UCF	1-0	2-2	3-2
UCLA	2-3	0-1	2-4
UC Santa Barbara	1-0	0-0	1-0
UNLV	1-0	0-0	1-0
USC Upstate	1-0	0-0	1-0
Utah	2-1	0-0	2-1
Utah State	1-0	0-0	1-0
Virginia	2-0	0-0	2-0
Virginia Tech	0-0	0-1	0-1
Washington	3-3	0-0	3-3
Western Kentucky	1-0	7-5	8-5
Western Michigan	0-0	1-0	1-0
Wichita State	1-0	0-0	1-0
Wisconsin	0-0	0-1	0-1
	5.5	01	0 1

### **TIGERS IN THE POLLS**

#### USA Today/NFCA Coaches Poll (4/9/24)

USA	TOUAY/NECA C	vaches r	<u>'Uli (4/ 3</u>	/ 24 ]
Rank	Team (1st Votes)	Record	Points	Previous
1	Oklahoma (12)	35-3	770	1
2	Texas (9)	31-6	766	4
3	Duke (10)	33-3	760	2
4	Tennessee	30-6	666	6
5	Oklahoma State (1)	33-6	647	7
6	LSU	31-5	643	5
7	Georgia	31-8	620	3
8	Stanford	31-6	604	8
9	Florida	33-6	550	10
10	Washington	26-7	486	9
11	Texas A&M	31-8	443	13
12	Alabama	29-8	409	14
	UCLA	22-9	409	12
14	Missouri	30-10	373	11
15	Virginia Tech	28-9-1	358	15
16	Mississippi State	28-10	337	16
17	Arkansas	28-10	316	19
18	Florida State	28-10	250	18
19	Clemson	27-11	238	17
20	California	29-11	156	20
21	Arizona	24-12-1	128	21
22	Oregon	22-13	113	24
23	South Carolina	28-12	105	22
24	Boston University	29-4	82	23
25	Texas State	32-9	68	NR

**Receiving Votes:** UL Lafayette (25), Baylor (19), Kentucky (17), Miami (17), Kansas (8), FAU (5), Virginia (5), Nevada (3), Northwestern (2), Auburn (1), Grand Canyon (1)

#### ESPN.com/USA Softball Poll (4/9/24)

LUPI								
Rank	Team (1st Votes)	Conference	Record	Points	Previous			
1	Texas (12)	Big 12 (11-4)	31-6	605	5			
2	Oklahoma (5)	Big 12 (13-2)	35-3	590	1			
3	Duke (6)	ACC (13-2)	33-3	589	2			
4	Tennessee (1)	SEC (10-2)	30-6	547	4			
5	Oklahoma State (1)	Big 12 (12-3)	33-6	537	6			
6	LSU	SEC (9-5)	31-5	469	7			
7	Stanford	Pac-12 (11-1)	31-6	466	8			
8	Georgia	SEC (7-5)	31-8	454	3			
9	Florida	SEC (8-3)	33-6	439	10			
10	Washington	Pac-12 (10-5)	26-7	366	9			
11	UCLA	Pac-12 (8-3)	22-9	364	12			
12	Texas A&M	SEC (10-5)	31-8	302	14			
13	Alabama	SEC (6-6)	29-8	299	15			
14	Arkansas	SEC (7-5)	28-10	289	19			
15	Missouri	SEC (5-7)	30-10	282	11			
16	Virginia Tech	ACC (11-4)	28-9-1	277	13			
17	Mississippi State	SEC (8-7)	28-10	261	16			
18	Florida State	ACC (9-3)	18-10	194	18			
19	Clemson	ACC (11-4)	27-11	182	17			
20	Oregon	Pac-12 (9-5)	22-13	148	22			
21	UL Lafayette	Sun Belt (12-0)	27-13	93	24			
22	Texas State	Sun Belt (9-3)	32-9	87	23			
23	California	Pac-12 (4-8)	19-11	60	20			
24	Baylor	Big 12 (5-10)	21-14	51	21			
T25	Arizona	Pac-12 (7-8)	24-12-1	33	RV			
T25	South Carolina	SEC (4-8)	28-12	33	25			

Receiving Votes: Northwestern (30), Kansas (26), Boston U (16), Kentucky (11), Miami-OH (9), Penn State (7), Virginia (3), Wichita State (1), Auburn (1), Louisville (1), UCF (1)

10 - SEC, 6 - Pac-12, 4 - Big 12, 4 - ACC, 2 - Sun Belt

D1Softball Top 25 Poll (4/9/24)						
Rank	Team	Record	Last Week	Previous		
1	Texas	31-6	2-1	4		
2	Oklahoma	35-3	1-2	1		
3	Stanford	31-6	4-0	2		
4	Oklahoma State	33-6	4-0	3		
5	Duke	33-3	4-0	5		
6	Tennessee	30-6	2-1	7		
7	Florida	34-6	2-1	10		
8	LSU	31-6	2-1	6		
9	Georgia	31-8	2-3	9		
10	Washington	27-7	1-2	8		
11	Arkansas	28-10	3-1	14		
12	UCLA	22-9	2-1	12		
13	Texas A&M	31-8	3-1	17		
14	Virginia Tech	28-9-1	3-1	13		
15	Mississippi State	28-10	3-1	16		
16	Missouri	30-10	1-3	11		
17	Alabama	29-8	3-0	18		
18	Florida State	28-10	4-1	19		
19	Clemson	27-11	3-1	15		
20	Texas State	31-9	3-1	20		
21	Boston University	30-4	2-1	21		
22	Northwestern	22-8	3-0	24		
23	Arizona	24-12-1	2-1	22		
24	UL Lafayette	27-13	3-0	NR		
25	Oregon	22-13	2-1	NR		
	-					

Softball America Poll (4/8/24)						
Rank	Team	Record	Last Week	Previous		
1	Duke	33-3	4-0	2		
2	Oklahoma	35-3	1-2	1		
3	Oklahoma State	33-6	4-0	4		
4	Texas	31-6	2-1	6		
5	Tennessee	30-6	2-1	5		
6	Stanford	31-6	4-0	7		
7	LSU	31-5	2-1	8		
8	Florida	33-6	2-1	10		
9	Georgia	31-8	2-3	3		
10	Texas A&M	31-8	3-1	14		
11	Mississippi State	28-10	3-1	15		
12	Washington	26-7	1-2	9		
13	Arkansas	28-10	3-1	17		
14	UCLA	22-9	2-1	12		
15	Alabama	29-8	3-0	16		
16	Virginia Tech	28-9-1	3-1	13		
17	UL Lafayette	27-13	3-0	19		
18	Missouri	30-10	1-3	11		
19	Texas State	32-9	3-1	18		
20	Florida State	28-10	4-1	21		
21	Northwestern	22-8	3-0	24		
22	Penn State	28-8	2-1	22		
23	Kansas	25-12-1	3-1	NR		
24	Virginia	26-11	2-1	NR		
25	Clemson	27-11	3-1	20		

Receiving Votes: Cal, Arizona, Oregon, FAU

#### LSU's RECORD WHEN..

LOUS RECORD WHEN	1
WIN-LOSS SUMMARY	OVERALL
Overall	32-6
Non-Conference	23-0
SEC	9-6
SEC Tournament	0-0
NCAA Tournament	0-0
Home	23-2
Away	6-4
Neutral	3-0
vs. Top 10	3-2
vs. Top 25	11-4
Louisiana Teams	7-0
Day Games	16-3
Night Games	16-3
February	13-0
March	16-4
April	3-2
May	0-0
way	0-0
Gundov	<b>5</b> 1
<u>Sunday</u> Monday	5-1
	0-2
Tuesday Wedneeday	3-0
Wednesday	1-0
Thursday	4-0
Friday	9-1
Saturday	10-2
RHP Starter	24-6
LHP Starter	8-0
Shutouts	9-0
Run-rule Games	5-0
Extra-inning Games	4-1
One-run Games	10-3
Two-run Games	3-1
Five-run + Games	12-1
Scored 0-2 Runs	4-4
Scored 3-5 Runs	10-1
Scored 6-9 Runs	12-1
Scored 10 + Runs	6-0
Opp. Scored 0-2 Runs	19-0
Opp. Scored 3-5 Runs	10-3
Opp. Scored 6-9 Runs	2-2
Opp. Scored 10 + Runs	1-1
Scored in 1st Inning	13-2
Opp. Scored in 1st Inning	9-2
Scored First	21-4
Opp. Scored First	11-2
Leading after 5 Innings	17-2
Trailing after 5 Innings	5-2
Tied after 5 Innings	6-2
Leading after 6 Innings	20-0
Trailing after 6 Innings	3-4
Tied after 6 Innings	4-2
new arter o minings	4-2
Out-bit Opp	25-3
Out-hit Opp.	
Out-hit by Opp. Hits are Tied	<u> </u>
Hits are Tied	I-U

#### **NEWS AND NOTES**

#### The Series

LSU leads Auburn in the all-time series 55-23 and are 25-8 when playing Auburn in Baton Rouge. The Bayou Bengals are 7-3 in the last 10 meetings against AU and have won five of the last six at Tiger Park.

#### **Tigers in the Polls**

In the week nine rankings, LSU comes in at No. 6 in the USA Today/NFCA Division I Softball Poll and the the ESPN.com/USA Softball Top 25 Poll. Softball America's poll has LSU at No. 7, and the D1Softball Poll ranks the Tigers No. 8. The Tigers currently have a No. 4 RPI ranking and No. 7 strength of schedule.

#### Strength of Schedule

The Tigers have played a Top 10 strength of schedule every year under Coach Torina. LSU had the nation's second toughest schedule in 2021 and 2014. The Tigers had a No. 5 strength of schedule in 2023.

#### LSU Strength of Schedule Rankings

2023 - No. 5
2022 - No. 3
2021 - No. 2
2020 - N/A (Covid-19)
2019 - No. 7
2018 - No. 10
2017 - No. 5
2016 - No. 9
2015 - No. 3
2014 - No. 2
2013 - No. 6
2012 - No. 7

#### SEC - Softball Elite Conference

The SEC has 10 of its 13 members schools ranked in the top 25, which is the most of any conference in the Power Five. The SEC has four program's in the top 10, including No. 4 Tennessee, No. 6 LSU, No. 7/8 Georgia, and No. 9 Florida (rankings: NFCA/USA Softball).

#### A Living Legend

Head Coach Beth Torina won game No. 500 at LSU in the 7-6 walk-off victory against then No. 6/8 Oklahoma State (Feb. 17, 2024). Torina is the second LSU Softball Head Coach to reach 500 wins. Torina is now three wins away from becoming the program's winningest coach. She currently trails LSU Hall of Famer Yvette Girouard who has 526 wins at LSU in 11 seasons (2001-2011).

Torina joins five other coaches in LSU history who have reached 500 career wins and is the only active coach at LSU with 500 wins.

Coach	Record
Skip Bertman	870-330-3
DD Breaux	868-467-7
Paul Mainieri	641-285-3
Harry Rabenhorst (2 sports)	569-505-7 (Men's Baskeball - 340-264; Baseball - 229-241-7)
Yvette Girouard	526-171-1
Beth Torina	524-224

#### \* Sports such as golf, cross country and track & field were not listed.

#### Four WCWS Trips Under Torina

The LSU softball program has advanced to the Women's College World Series (WCWS) four times under Torina. LSU and UCLA were the only programs that advanced to Oklahoma City during three-consecutive seasons (2015-2017). LSU last appeared in the WCWS in 2017.

#### Staff Additions for the Tigers

The LSU coaching staff has promoted former LSU standout player Sandra [Simmons] Moton to Assistant Coach after serving as the volunteer coach since 2019.

LSU also adds Bryce Neal to the family who comes to Baton Rouge after spending the 2022 and 2023 seasons at Louisville as an Assitant Coach.

Coach Torina and Assistant Coach Howard Dobson are both in their 13th season with the Tigers.

#### Tigers Off to a Hot Start

LSU was the last undefeated team in Division I softball for the 2024 season at 24-0. It was the Tigers best start since 2015 when they opened the season 25-0, which the program's best start in program history and LSU Athletics history.

The 1980-81 men's basketball program has the longest winning streak in LSU athletics history with 26 consecutive wins.

#### Last Time Out

After a 1-2 series loss at No. 10 Florida which fetatured two extra inning games, LSU walked off Southeastern 7-5 in eight innings on Wednesday night at Tiger Park. It marks the first time in program history that LSU has played three consecutive extra-inning games and was the fifth walkoff this season. Second baseman Karli Petty hit her first home run of the season, a three-run shot to walk it off in the eighth. It was Petty's fifth career home run as an LSU Tiger, and she tallied career-highs of three hits and five RBIs in the game.

#### **NEWS AND NOTES**

#### Top Tier Offense

LSU ranks No. 2 in the SEC with 329 hits and No. 3 in the SEC with a .324 batting average and .422 onbase percentage. The Tigers are No. 5 with 235 runs and 219 RBIs. The Tigers have registered 10 or more hits in 14 games this season, including five in SEC play.

LSU has drawn 168 walks and has the least amount of strikeouts in the SEC at 99.

#### **Clutch Bats**

LSU has a .327 average with bases loaded (No. 7 in SEC), a .312 average with runners in scoring position (No. 6 in SEC) and has 90 two-out RBIs this season.

Raeleen Gutierrez leads the team with 12 two-out RBIs, followed by Maci Bergeron and Karli Petty's 11. Kelley Lynch and Ali Newland both have 10.

#### **Cardiac Cats**

LSU has a total of five walk-off home runs this season. The Tigers are 5-2 when trailing after five innings and 3-4 when trailing after six innings. LSU boasts a record of 4-1 in extra-inning games.

#### Longball Superlatives

Seventeen of LSU's 33 home runs this season have been game-tying or go-ahead home runs. Five of these have happened in the sixth inning or later.

#### **Tigers on the Defense**

LSU ranks No. 5 in the SEC with a .975 fielding percentage and has turned 20 double plays, ranking No. 2 in the SEC

Last season, the Tigers ranked No. 3 in the SEC and No. 25 in the NCAA with a .975 fielding percentage and tied for a program season-low 41 errors.

#### The LSU Pitching Staff

The LSU Tigers pitching staff has a 2.44 ERA behind 254 strikeouts in 260.2 innings pitched. The Tigers have a .219 opposing batting average and has nine shutouts.

During the 2024 opening weekend, LSU tossed five consecutive shutouts, marking the first time the program has done that to begin a season since 2000.

Five different pitchers threw complete game shutouts to open the season, including Sydney Berzon, Emma Strood, Kelley Lynch, Raelin Chaffin and Emilee Casanova.

#### **SEC Numberss**

In SEC games alone, LSU ranks No. 2 with a .286 batting average and 120 hits, including 21 doubles. With the most at bats in the league at 420, the Tigers have 67 runs (No. 4) and 57 RBIs (No. 5).

In the circle, LSU has the most strikeouts at 105 behind a 2.68 ERA and ranks No. 2 with 314 putouts and 10 double plays, and No. 3 with 103 assists.

#### **Nobody Better Than Newland**

Outfielder Ali Newland has been a clutch player throughout her career and has only amplified that fact in 2024. Newland is batting .367 behind 44 hits, and has 16 extra-base hits, including a team-high eight home runs. She also is second on the team with 34 RBIs and has 28 runs this season.

Newland has a .633 slugging percentage and has drawn 22 walks leading to a .458 on-base percentage.

Newland leads LSU in SEC games with a .389 batting average, 12 RBIs and a .611 slugging percentage. She's second with 21 hits.

Newland, a 2023 All-SEC and NFCA South All-Region First Team selection, led LSU last season in SEC games with a .419 batting average 31 hits, 18 runs, 16 RBIs, a .627 slugging percentage and a .458 on-bsse percentage.

#### 44 Is A Gamer

Of Newland's eight home runs this season, five of them are game-tying or go-ahead home runs, including two grand slams (No. 22 Northwestern, No. 11/12 Texas A&M). Newland has four career grand slams, including her collegiate at-bat. Four of her homers in 2024 are also leadoff home runs to begin an inning.

Newland has batting averages of .452 with runners in scoring position behind a team-high 19 hits, has 13 hits and a .342 average with two outs, and has 10 two-out RBIs this season.

Led LSU in the series clinching game at Kentucky with the game-winning two-out RBI single in the seventh inning.

Hit the eventual game-winning home run in a 2-1 victory over McNeese.

#### Newland Tabbed SEC Player of the Week

Ali Newland won her second career SEC Player of the Week award and first of the 2024 season on Feb. 26.

Newland paced the LSU with 10 hits, including four extra-base hits in a 5-0 weekend at the 2024 Tiger Classic Newland also tallied eight RBIs, two home runs, a 1.000 slugging percentage, .556 onbase percentage and logged five putouts on five chances. Newland had multi-hit games and four RBIs in four of the five games played lastweekend, including a season-high three hits against Houston (Feb. 23) where she hit her second home run of the season. She went 4-for-6 in the final two games of the weekend.

#### All-American Hurler

Pitcher Sydney Berzon became LSU's second freshman pitcher to be named an All-American, joining Carley Hoover in 2015. She also adds to a legacy of five All-American pitchers under Coach Torina.

Berzon went 14-8 in the circle in 2023 with a 1.91 ERA behind 127 strikeouts. Her strikeouts 127 punchouts ranked No. 10 in the SEC last season, led all SEC freshmen pitchers and are the 6th most in program history from a freshman in a single season.

The Buffalo, N. Y. native also held opposing batters to a .209 batting average, threw 11 complete games, including four shutouts, had three saves and totaled 143.0 innings on the rubber in 2023.

#### **Torina's All-American Aces**

As mentioned earlier, Coach Torina has developed five All-American pitchers during her time in the Bayou.

Rachel Fico	2012, 2013
Allie Walljasper	2015, 2017, 2019
Carley Hoover	2015, 2018
Shelbi Sunseri	2019
Sydney Berzon	2023

#### Syd Brrr

Berzon is 14-3 this season and has 116 strikeouts (No. 7 in SEC) in 110.1 innings pitched this season with a 2.09 ERA. She has appeared in 24 games with 10 complete games, three saves and one shutout.

Berzon is tied at No. 7 all-time in program history with six career saves and threw a career-high 13 strikeouts against Boise State this season (Feb. 22).

#### Leading The Way

In SEC games alone, Berzon leads the conference with 59 strikeouts and seven wins. Her 1.95 ERA ranks No. 3 in the league.

Berzon won all three games in the series against Texas A&M, making her the first LSU Tiger hurler to win all three games in an SEC series since Brittany Mack in 2011 at Mississippi State. She finished the series with a 0.48 ERA with 11 strikeouts in 14.2 innings.

#### In Taylor We Trust

Infielder Taylor Pleasants is tied at No. 7 in the SEC with 35 RBIs and has a .297 batting average behind 33 hits, seven home runs and a .541 slugging percentage. Pleasants ranks No. 3 in the SEC with four sac flies and has a team-high 24 walks.

Pleasants hit her second extra-inning walk-off homer this season in the series opener against Texas A&M (March 28). It was her fourth career walk-off. Her third career walk-off came against Boise State this seasaon (Feb. 22), and was her first extra-inning walk-off home run.

Pleasants hit her second career grand slam versus Memphis (Feb. 9) during opening weekend.

Pleasants currently ranks in the program's top 10 all-time records in a number of categories, including No. 3 with 206 RBIs, No. 4 with 44 career home runs and 470 career assists, No. 5 with a .587 slugging percentage, and No. 10 with a .427 on-base percentage.

#### A Solid Resume

Despite battling injury throughout the 2023 season, Pleasants was listed on the NFCA South All-Region First Team for the second consecutive season, became a three-time All-SEC selection and made the SEC All-Defensive Team in 2023.

#### Golden Girl

Outfielder Ciara Briggs became the first to win back-to-back Gold Glove award winner in softball history - collegiate or professionally. In 2022 and 2023 combined, Briggs had no errors in 176 chances. In LSU history, Briggs joins LSU baseball's Zach Watson (2018, 2019) as the only two-time, back-toback Gold Glove award winners. and is the second representative of LSU softball to win a Gold Glove with A.J. Andrews being the first. Andrews won the award in 2016 as a member of the Akron Racers.

#### 88 At The Plate

Briggs has a .383 batting average and leads LSU with 49 hits and 37 runs, ranking No. 3 and No. 8 in the SEC, respectively. Has two home runs and 17 RBIs. Also paces the team with 17 multi-hit games this season and a 12-game hitting streak.

Briggs currently ranks No. 7 all-time at LSU with a .360 batting percentage.

#### A New Pair of Table Setters in the SEC

With the injury to Danieca Coffey, Newland has gotten comfortable in the leadoff spot and Briggs is back to her duties as the "second" leadoff hitter.

The duo ranks No. 1 (Briggs) and No. 2 (Newland) in the SEC with 22 and 21 hits, respectively, and are tied at No. 4 with 12 runs scored in conference games alone.

In SEC play, Briggs ranks No. 9 with a .386 average and leads the confernce with five sac hits, while Newland ranks No. 6 with 12 RBIs , No. 10 with a .611 slugging percentage and No. 12 with a .460 on-base percentage.

#### SEC STANDINGS (as of April 10)

TEANA	00115				OTDI
TEAM	CONF	CONF %	OVERALL	OVERALL %	STRK
Tennessee	10-2	.833	30-6	.833	W1
Florida	9-3	.750	34-7	.829	L1
Texas A&M	10-5	.667	31-8	.795	L1
LSU	9-6	.600	32-6	.842	W1
Georgia	7-5	.583	32-8	.800	W1
Arkansas	7-5	.583	28-10	.737	W1
Mississippi St.	8-7	.533	28-10	.737	L1
Alabama	6-6	.500	29-8	.784	W3
Missouri	5-7	.417	31-10	.756	W1
South Carolina	4-8	.333	28-13	.683	L1
Kentucky	3-9	.250	24-14	.632	W1
Auburn	3-9	.250	21-12-1	.632	W1
Ole Miss	3-12	.200	21-18	.538	L3

#### **RECORD WATCH**

#### Individual Career

58	Bianka Bell	2013-2016	
56	Sahvanna Jaquish	2014-2017	
48	Shelbi Sunseri	2018-2022	
44	Taylor Pleasants	2020-Present	
42	Georgia Clark	2019-2023	

#### RUNS BATTED IN

268	Sahvanna Jaquish	2014-2017	
236	Bianka Bell	2013-2016	
206	Taylor Pleasants	2020-Present	
192	Leslie Klein	2004-2007	
174	Rachel Mitchell	2007-2010	
174	Tara Asbill	1997-2000	

#### SLUGGING PERCENTAGE (MIN. 250 AT-BATS)

.679	Bianka Bell	2013-2016	
.632	Sahvanna Jaquish	2014-2017	
.609	Shelbi Sunseri	2018-2022	
.607	Leslie Klein	2004-2007	
.587	Taylor Pleasants	2020-Present	
.585	Ashlee Ducote	1997-2000	

#### BATTING AVERAGE (MIN. 250 AT-BATS)

.417	Kirsten Shortridge	2009-2010	
.382	Bailey Landry	2014-2017	
.372	Bianka Bell	2013-2016	
.368	Ashlee Ducote	1997-2000	
.364	Lauren Castle	2004-2006	
.363	Leslie Klein	2004-2006	
.360	Ciara Briggs	2020-Present	
.358	Danieca Coffey	2021-Present	
.356	Jodi Otten	1997-1998	

#### ON-BASE PERCENTAGE (MIN. 250 AT-BATS)

.487	Bianka Bell	2013-2016	
.457	Sahvanna Jaquish	2014-2017	
.453	Kirsten Shortridge	2009-2010	
.440	Bailey Landry	2014-2017	
.437	Danieca Coffey	2021-Present	
.436	Rachel Mitchell	2007-2010	
.430	Simone Heyward	2011-2014	
.430	Camille Harris	2003-2006	
.430	Ashlee Ducote	1997-2000	
.427	Taylor Pleasants	2020-Present	
.427	Lauren Castle	2004-2006	

ASSISTS

470	Taylor Pleasants	2020-Present	
482	Amber Serrett	2016-2019	
502	Ashlee Ducote	1997-2000	
568	Tara Asbill	1997-2000	

#### FIELDING PERCENTAGE

	O I EROENTAGE		
.996	Cait Calland (266 chances)	2020-2022	
.9923	Kristen Hobbs (647 chances)	2004-2007	
.9920	Sydney Springfield (251 chances)	2017-2018	
.9917	Killian Roessner (1,678 chances)	2005-2008	
.9911	Jennie Reeves (1,239 chances)	2000-2003	
.9908	Leigh Ann Danos (759 chances)	2002-2004	
.9885	Kellsi Kloss (1,046 chances)	2013-2016	
.9885	Jennifer Schuelke (1,300 chances)	1998-2001	
.9884	Shaunte' Fremin (1,726 chances)	1997-2000	

.986	Ciara Briggs (346 chances)	2020-Present

#### SAVES

12	Britni Sneed	1999-2002	
10	Carley Hoover	2015-2018	
8	Ali Kilponen	2019-2023	
8	Rachele Fico	2010-2013	
7	Allie Walljasper	2015-2018	
7	Kristin Schmidt	2002-2004	
6	Sydney Berzon	2023-Present	
6	Shelbi Sunseri	2018-2022	

#### **NEWS AND NOTES**

#### Three Tigers Named to USA Softball Top 50 Watch List

Pitcher Sydney Berzon, outfielder Ciara Briggs and shortstop Taylor Pleasants were named to the 2024 USA Softball Collegiate Player of the Year Top 50 "Watch List", announced by USA Softball prior to the start of the season. The USA Softball Collegiate Player of the Year Award is recognized as the most distinguished individual honor in NCAA Division I Softball.

Represented on the Top 50 Watch List are 28 different universities across six conferences. The SEC leads the athletic conferences with 21 athletes.

The Top 25 Finalists for the 2024 USA Softball Collegiate Player of the Year award will be announced on May 1.

While an athlete does not have to be on the Watch List to be considered for the Top 25, the eventual USA Softball Collegiate Player of the Year will come from the Top 25 Finalists. The Top 10 Finalists will be revealed on May 15 and the Top 3 released on May 20. The 2024 USA Softball Collegiate Player of the Year will be announced prior to the NCAA Women's College World Series.

#### GUTI'S GOT IT!

Utility player Raeleen Gutierrez has 38 hits, including a team-high 18 extra-base hits. She has five home runs, 11 doubles and two triples for a .339 batting average and .607 slugging percentage. She is currently has a team-high 24-game reach streak.

Gutierrez drove in the game-tying RBI with a two-out double in the 4-3 win at No. 10 Florida (April 7) it was her second two-out RBI double in the game.

In the series opener at No. 15/16 Missouri, Gutierrez went 3-for-4 at the plate comprised of a season-high two doubles and one home run.

At the Clearwater Invitational, Gutierrez was a single shy of hitting for the cycle, hit the sacrifice fly to walk-off versus Northwestern, and hit a go-ahead home run against Oklahoma State.

#### **Breakout Season for Redoutey**

Outfielder McKenzie Redoutey looks to build from last season that placed her on the 2023 All-SEC Second Team and SEC All-Defensive Team.

Redoutey has 37 hits this season that includes 12 extra-base hits, four of which are home runs. She also has 16 RBIs and has drawn 19 walks.

Redoutey set a season-high and matched a career-high three hits in the series finale at No. 10 Florida (April 8).

Hit a go-ahead three-run shot against ULM for the 7-4 win on April 2.

#### **One Last Geaux for Petty**

Infielder Karli Petty is batting .333 and has 23 hits with 22 RBIs and 12 runs in 27 games played. She has one home run this season and five as an LSU Tiger.

Petty is coming off career-highs of three hits and five RBIs against Southeastern (April 10), highlighted a three-run walk-off home run. Petty's first HR as an LSU Tiger was a grand slam against Cal Poly on March 5, 2023.

After nursing a minor injury since Feb. 23 against Boise State, Petty returned for a couple innings at Kentucky (March 9, 10) and logged a two-run single in her lone at-bat of the weekend on March 10.

Petty is in her final season of eligibility after transfering to LSU last season from Oklahoma State.

#### **Portal Pickups**

For the second consecutive season, LSU picked up two players in the transfer portal. The Tigers took Oklahoma State pitcher Tatum Clopton and Washington's utility pitcher Kelley Lynch.

#### **Two-Way Lynch**

Lynch tossed her third complete game shutout of the season against Ole Miss (March 16). Lynch's first shutout as an LSU Tiger was in her debut against Pittsburgh (Feb. 9).

Lynch is 4-1 this season and threw a season-high eight strikeouts at Kentucky on March 9. She has 58 strikeouts in 57.1 innings, and has held opposing batters to a staff-low 184 average.

At the dish, Lynch has a .230 average with 17 hits, including five doubles and has 14 RBIs.

Lynch lined a game-winning two RBI double to win the final game of the series at No. 15/16 Missouri (March 24). She also hit a criticle three-RBI double in the 7-4 win over No. 3 Texas (March 12).

In the series against Ole Miss, Lynch led the Tigers with a .500 batting average (4-for-8) and four RBIs in addition to pitching a two-hit shutout.

#### More Experience for the Tigers

Lynch, the most experienced of the two transfers, was a 2023 NFCA Pacific All-Region selection and helped aid Washington to its 15th Women's College World Series appearance last season. In 2023, she was 9-3 in the circle with a 2.43 ERA, 101 strikeouts and a staff-low .178 opposing batting average in 77.2 innings pitched. She also had a .276 batting average with 29 hits, 20 RBIs and three home runs.

#### **NEWS AND NOTES**

#### Louisiana's Own

Sophomore catcher Maci Bergeron has a .275 batting average and has 22 hits, two home runs, 15 RBIs and seven runs scored this season. She also is second on the team with 11 two-out RBIs.

Bergeron drove in they tying run with a sacrifice fly against Southeastern (April 10) to send the game to extra innings. LSU won the game 7-5 in eight innings.

Bergeron matched a career-high with three hits, including two doubles in the 4-3 win at No. 10 Florida on April 7.

Bergeron went 3-for-3 with one run and an RBI to secure the sweep over Kentucky on March 10. Bergeron hit .500 (5-for-10) with two RBIs in the series at Kentucky March 8-10.

Hit the game-winning two-run single vs. Louisiana Tech (March 3).

#### Make The Most Of It

Freshmen infielders Sierra Daniel and Maddox McKee have picked up a few starts, filling in for injured Tigers.

Daniel has a .373 batting average with 19 hits and three RBIs.Daniel recorded six hits in 10 at-bats with three runs scored in her first SEC series at then No. 21/23 Kentucky March 8-10.

McKee drove in the game-winning run on a sac fly at No. 10 Florida on April 7.

McKee logged a career-high three hits and drove in a career-high two RBIs with two runs scored at Nicholls (March 26), and then drove in the go-ahead run against Texas A&M on March 29, to secure the series victory.

In her SEC debut, McKee went 3-for-9 at the plate and had two runs and one RBI. Mckee's best performance was in the first game at Kentucky (March 8) when she went 2-for-3 and scored two runs. She also recorded four assists and three putouts in that game.

#### More About the LSU Pitching Staff

Raelin Chaffin (10-2) has 62 strikeouts in 68.2 innings with a 2.34 ERA. Chaffin has thrown two complete game shutouts and one save in 15 appearances.

Emilee Casanova (2-0) has a 2.28 ERA with 13 strikeouts in 15.1 innings pitched. She also has two complete game shutouts this season.

Emma Strood (2-0) received her first career decision with a complete game shutout where she struck out three batters and gave up two hits and three walks against Memphis (Feb. 9). Strood has five strikeouts in 9.0 innings this season.

#### Welcome Back Hannah

This season, catcher Hannah Carson has a .231 batting average, and has nine hits and eight RBIs.

Carson hit the two-RBI single to walk-off No. 6/8 Oklahoma State at the Clearwater Invitational. She also totaled four hits, three RBIs and a team-high .667 batting average at the Clearwater Invitational.

Carson was 2-for-3 with three RBIs in her debut as an LSU Tiger in 2023, and had four RBIs in last season's opening weekeng before going down with a knee injury.

#### **Danieca Coffey Lost for the Season**

Infielder Danieca Coffey sustained a seasonending injury at the Purple & Gold Challenge. The senior has the oppotunity to return next season.

Coffey ends the season with a .404 batting average with 19 hits, 16 runs and 11 RBIs. She also drew 11 walks and stole five bases. Coffey is currently on a 10-game hitting streak.

Coffey ranks No. 5 all-time in the LSU record book with a .437 career on-base percentage and No. 8 with a .358 career batting average.

#### A Fresh Start

Clopton was part of two WCWS teams at Oklahoma State. As a freshman in 2022, Clopton held 44 batters to a .237 batting average. She logged five strikeouts and no earned runs on two hits in her lone career start, capturing her first win against Cal Baptist (Feb. 12, 2022).

Clopton, a two-time Kansas Gatorade Player of the Year and 2021 All-Sunflower League Player of the Year, will have three years of eligibility remaining after taking a medical redshirt for the 2023 season.

#### **True Freshmen**

LSU welcomes six true freshmen to the 2024 roster. The Tigers signed Savanna Bedell (Columbus, La.), Sierra Daniel (Chandler, Ariz.), Tori Edwards (Argyle, Texas), Jadyn Laneaux (Marietta, Ga.), Madyson Manning (Monroe, La.), Maddie McKee (Montgomery, Texas) and McKaela Walker (Marietta, Ga.) in November 2022.

After signing in November, Walker was cleared to join the team for the 2023 season on Jan. 9, becoming the first true freshman mid-year enrollee for the Tigers since Leigh Ann Danos in 2002.

The remaining members of the 2027 class features four utility players (Bedell, Daniel, Edwards,McKee), an infielder (Manning) and an outfielder (Laneaux).

#### The 2024 Schedule

LSU's 54-game schedule features 17 opponents who played in the 2023 NCAA Tournament, including three teams in Oklahoma State, Tennessee and Washington who reached the 2023 Women's College World Series.

The Tigers will participate in four tournaments, three hosted at Tiger Park, seven midweek games, including the seaons opener versus Nicholls (Feb. 8), and one three-game series to make up a 30-game non-conference schedule.

After opening the season against Nicholls, LSU will host the LSU Invitational Feb. 9-11 at Tiger Park featuring Memphis and Pittsburgh. The Tigers will play five games at the 2024 Shriners Children's Clearwater Invitational in Clearwater, Fla., featuring four 2023 NCAA Tournament particpants and two WCWS teams (Oklahoma State and Washington). LSU will then host the Tiger Classic (Feb. 22-25) and the Purple & Gold Challenge (March 1-3). Austin Peay, Boise State and Houston will play in the Tiger Classic, and Illinois, Louisiana Tech, McNeese and San Diego State will play in the Purple & Gold Challenge.

LSU will have 24 SEC contests, beginning with a three-game series at Kentucky on March 8-10. The Tigers' SEC home opening series is slated for March 16-18 against Ole Miss. LSU will also host Texas A&M (March 28-30), Auburn (April 12-14) and Arkansas (April 26-28). LSU will travel for series at Missouri (March 22-24), Florida (April 6-8) and Tennessee (April 19-21).

The SEC Tournament will be May 7-11 in Auburn, Ala.

#### **Tigers On TV**

LSU was scheduled to have 15 televised games during the 2024 season. Eight games will be in SEC play and seven will be in the non-conference portion of the schedule.

Nine of the Tigers TV matchups will air on SEC Network, three on ESPN2 and one on ACC Network, ESPN and ESPNU. Three contest will air from Tiger Park, eight will be SEC road games for LSU and four will be played at a neutral site.

Highlighted on the TV schedule is LSU's ESPN game at Florida at 5 p.m. CT on Saturday, April 6.

# SEC Preseason Coaches' Poll, All-SEC Preseason Team

The LSU Tigers have been picked to finish third in the 2024 SEC Softball Preseason Coaches' Poll and has four players in Sydney Berzon, Ciara Briggs, Danieca Coffey and Taylor Pleasants listed on the 2024 Preseason All-SEC Softball Team.

#### SEC Preseason Coaches' Poll Results

Place	Team	Points
1.	Tennessee (6)	137
2.	Georgia (6)	136
2. <b>3.</b>	LSU	106
4.	Arkansas	103
5.	Auburn	100
6.	Alabama	88
7.	Florida (1)	77
8.	Texas A&M	75
9.	South Carolina	68
10.	Kentucky	53
11.	Mlssouri	28
12.	Ole Miss	24
13.	Mississippi State	19

#### A Quick 2023 Recap

LSU finished the 2023 season with a 42-17 record, marking the eighth time the program has reached 40 or more wins under Coach Torina, and the first time since 2019. The Tigers earned the No. 10 overall seed in the 2023 NCAA Tournament, marking the program's 17th consecutive tournament appearance and 24th overall. LSU fell in the Baton Rouge Regional to UL-Lafayette, but led the SEC with 489 hits with a .312 batting average that ranked No. 3 in the conference. LSU's batting average and .393 on-base percentage both ranked No. 5 in the LSU singleseason record book.

In the circle, the Tigers' pitching staff had a 2.09 ERA which wa No. 3 in the SEC and the defense featured a .975 fielding percentage ranking. No. 2 in the record book, and had the fewest errors at 41 in the program's record book.

#### Tigers With Degrees

LSU has a total of six graduats on the 2024 roster. Ciara Briggs, Raleen Gutierrez and Taylor Pleasants are all LSU graduates, while transfers Hannah Carson, Kelley Lynch and Karli Petty graduated from Michigan, Washington and Oklahoma State, respectively.

#### Summer Fun USA

For the second consecutive summer, Pleasants was listed on a Team USA roster. This pass summer, Pleasants was named to the 2023 Japan All-Star Series roster. In 2022, Pleasants helped the Eagles win a gold medal at the 2022 World Games.

Former Tigers Aliyah Andrews and Sahvanna Jaquish made the 2023 WBSC World Cup Group A roster and the 2023 Pan American Games roster. The duo helped the Red, White and Blue punch their ticket to the 2024 World Cup, and won another gold medal at the PanAm Games.

#### Softball Signed Six for 2025 Season

Head coach Beth Torina announced in the fall the signing of six players during 2023 Signing Day. The signing class ranks No. 3 by Extra Inning Softball and has five signees in the Extra Elite 100.

The Tigers signed Zoe Calvez (Orlando, Fla.), Alix Franklin (St. Amant, La.), Destiny Harris (Norfolk, Va.), Jayden Heavener (Pace, Fla.), Sa'Mya Jones (Pearland, Texas) and Jada Phillps (Bradenton, Fla.).

"From speed to power and everything in between elite pitching, catching, and defense all over the field - this class has it," says Coach Torina. "This is one of the strongest classes to sign with LSU and one of the strongest in the country in the 2024 class."

#### LAST TIME A TIGER....

LAST TIME A TIGER	
Scored three runs in a game:	Raeleen Gutierrez, at No. 15/16 Missouri, 03/22/24
Scored four runs in a game:	Aliyah Andrews & Morgan Smith, North Dakota 02/17/21
Had four hits in a game:	Aliyah Andrews, Missouri, 04/11/21
Had five hits in a game:	Sahvanna Jaquish, at South Carolina, 04/19/14
Had five RBIs in a game:	Karli Petty, Southeastern Louisiana, 04/10/24
Had six RBIs in a game:	Taylor Pleasants, at Texas A&M, 04/09/22
Had seven RBIs in a game:	Amanda Doyle, North Dakota, 02/17/21
Had nine RBIs in a game:	Bianka Bell, at Louisiana Tech, 03/15/16
Had two doubles in a game:	Maci Bergeron, Raeleen Gutierrez, at No. 10 Florida, 04/07/24
Had three doubles in a game:	
	Taylor Pleasants, at Texas A&M, 04/09/22
Had two triples in a game:	Constance Quinn, vs. Bethune-Cookman, 02/23/17
Had two home runs in a game:	McKenzie Redoutey, at Louisiana Teh, 02/21/23
Had three home runs in a game:	Bianka Bell, Kellsi Kloss, at Louisiana Tech, 03/15/16
Hit a grand slam:	Ali Newland, No. 11/12 Texas A&M, 03/30/24
Lead off game with home run:	Ali Newland, ULM, 04/02/24
Lead off inning with home run:	Ali Newland, ULM, 04/02/24
Hit an inside-the-park home run:	Raeleen Gutierrez, at Southeastern Louisiana, 03/16/21
Hit a walk-off home run to win regulatio	n game: Taylor Pleasants, Utah, 02/17/23
Hit a walk-off home run to win an extra i	nning game: Karli Petty, Southeastern Louisiana, 04/10/24
Had eight total bases in a game:	Raeleen Gutierrez, at No. 15/16 Missouri, 03/22/24
Had nine total bases in a game:	Raeleen Gutierrez, vs. Georgia Tech, 02/15/24
Had 10 total bases in a game:	Taylor Pleasants, Liberty, 02/21/21
Had 13 total bases in a game:	Bianka Bell, at Louisiana Tech, 03/15/16
Had 14 total bases in a game:	Kellsi Kloss, at Louisiana Tech, 03/15/16
Drew three walks in a game:	Taylor Pleasants, No. 11/12 Texas A&M, 03/30/24
Drew four walks in a game:	Sahvanna Jaquish, Missouri, 04/29/17
Drew five walks in a game:	Taylor Pleasants, Sam Houston St., 02/22/20
Drew two intentional walks in a game:	Amanda Doyle, Auburn, 03/11/18
Drew three intentional walks in a game:	· · · · · · · · · · · · · · · · · · ·
Hit by pitch twice in a game:	Ali Newland, New Mexico, 02/11/23
Hit by pitch three times in a game:	Taylor Pleasants, vs. UL-Lafayette, 05/22/21
Had two sacrifice hits in a game:	Ciara Briggs, at No. 10 Florida, 04/07/24
Had three sacrifice hits in a game:	Tara Asbill, at Alabama [Gm 1], 05/05/00
Had two sacrifice flies in a game:	Morgan Cummins, Sam Hosuton St., 02/22/20
Had two stolen bases in a game:	Ciara Briggs, ULM, 04/02/24
Had three stolen bases in a game:	Ciara Briggs, Illinois State, 03/08/20
Had four stolen bases in a game:	Aliyah Andrews, Oregon State, 02/17/18
Seven-inning complete-game shutout:	Kelley Lynch, Ole Miss, 03/16/24
Extra-inning complete-game shutout:	Shelbi Suneri, Ole Miss [8 IP], 04/01/21
Tossed a perfect game:	Maribeth Gorsuch, Belmont [7 IP], 02/22/20
Tossed a no-hitter:	Ali Kilponen, Nicholls [5 IP], 03/23/22
Tossed a combined no-hitter:	Kilponen, Edwards, Abrams, Florida A&M, 02/09/20
Seven-inning no-hitter:	Maribeth Gorsuch, Belmont, 02/22/20
Seven-inning complete-game one-hitte	, , , , , ,
Recorded 13 strikeouts in a game:	Sydney Berzon, Boise State, 02/22/24
Recorded 14 strikeouts in a game:	Ali Kilponen, Central Arkansas, 02/23/21
Recorded 15 strikeouts in a game:	Ali Kilponen, Campbell, 03/07/20
Recorded 16 strikeouts in a game:	Maribeth Gorsuch, Belmont, 02/22/20
Recorded 17 strikeouts in a game:	Brittany Mack, at No. 10 Missouri [Gm 1], 05/27/11
Recorded 18 strikeouts in a game:	Rachele Fico, vs. Syracuse, 05/20/11
Recorded 19 strikeouts in a game:	Britni Sneed, vs. Oklahoma, 05/26/01
Recorded 22 strikeouts in a game:	Rachele Fico, at Mississippi State, 03/08/13
Pitched 10+ innings:	Sydney Berzon, Boise State, 02/22/24
Pitched 11+ innings:	Ashley Czechner, vs. Harvard, 02/28/14
Pitched 13+ innings:	Rachele Fico, at Mississippi State [14 IP], 03/08/13
Pitched 19+ innings:	Allie Walljasper, Ole Miss, 04/06/18
Had 18 putouts:	Morgan Russell, vs. Syracuse, 05/20/11
Had 19 putouts:	Jennifer Schuelke, vs. Oklahoma, 05/26/01
Had 23 putouts:	Lauren Houston, at Mississippi State, 03/08/13
Had 26 putouts:	Amanda Doyle, Ole Miss, 04/11/18
Had 20 putouts: Had six assists:	
	Taylor Pleasants, No. 3 Texas 03/12/24
Had seven assists:	Taylor Pleasants, at No. 21/24 Auburn, 04/15/23
Had eight assists:	Taylor Tidwell, vs. UL-Lafayette, 05/23/21
Had 10 assists:	Becca Schulte, Ole Miss, 04/06/18

			In	ning	-by-	Inni	ng				
SCORE BY INNI	NGS 1	2	3	4	5	6	7	8	9	10 + 1	OTALS
LSU	30	31	53	26	29	47	13	5	0	1	235
Opponents	17	15	20	13	11	28	7	2	0	0	113

### **HONORS & AWARDS**

#### Sydney Berzon

- USA Softball Top 50 Watch List
- Preseason All-SEC Selection

#### **Ciara Briggs**

- USA Softball Top 50 Watch List
- Preseason All-SEC Selection

#### **Danieca Coffey**

Preseason All-SEC Selection

#### Ali Newland

• SEC Player of the Week (Feb. 27)

#### **Taylor Pleasants**

- USA Softball Top 50 Watch List
- Preseason All-SEC Selection

# Multi Hit Games, Multi RBI Games, Streaks

# Multiple-Hit Games (Career # in parentheses)

	2	3	4	5+	Total
Briggs	_	) 1 (12)	-	-	17 (77)
Newland		2 (8)		-	15 (39)
Gutierrez	8 (20)	2 (7)	-	-	10 (27)
Redoutey	9 (22)	1(3)	-	-	10 (25)
Pleasants	7 (36)	1 (20)	) -	-	8 (56)
Daniel	5 (5)	1 (1)	-	-	6 (6)
Coffey	3 (42)	1 (12)	-	-	4 (54)
Petty*	1 (14)	3 (4)	-	-	4 (18)
Lynch*	3 (3)	-	-	-	3 (3)
Bergeron	1(5)	2 (2)	-	-	3 (7)
Carson*	2 (3)	-	-	-	2 (3)
McKee	1 (1)	1 (1)	-	-	2 (2)
Peterson	- (1)	-	-	-	- (1)

# Multiple-RBI Games (Career # in parentheses)

	2	3	4	5+	Total
Pleasants	3 (32)	2 (14)	2 (8)	1(3)	8 (57)
Newland	6 (17)	- (6)	2 (7)	-	8 (30)
Gutierrez	6 (12)	1(5)	1(2)	-	8 (19)
Redoutey	4 (15)	1(4)	- (1)	-	5 (20)
Petty*	3 (8)	1 (1)	- (3)	1 (1)	5 (13)
Briggs	3 (14)	1(5)	- (2)	-	4 (21)
Lynch*	3 (3)	1 (1)	-	-	4 (4)
Coffey	1 (10)	2 (4)	- (2)	-	3 (16)
Bergeron	2 (3)	1 (1)	-	-	3 (4)
Carson*	1 (1)	1(2)	-	-	2 (3)
Walker	- (1)	1 (1)	-	-	1 (2)
McKee	1 (1)	-	-	-	1 (1)
Savoy	1 (1)	-	-	-	1 (1)

\* = During LSU Career Only

Longest	Hitting S <sup>.</sup>	treak	
	Current	2024	Career
Briggs	12	12	14 (2023)
Coffey	10	10	14 (2022)
Redoutey	3	8	8 (2024)
McKee	2	2	2 (2024)
Petty*	1	7	10 (2023)
Gutierrez	1	5	6 (2023)
Pleasants	1	4	9 (2023-24)
Daniel	1	4	4 (2024)
Walker	1	1	2 (2023)
Bedell	1	1	1 (2024)
Giglio	1	1	1 (2023, 2024)
Savoy	1	1	1 (2024)
Newland	-	6	10 (2023)
Carson*	-	5	5 (2024)
Bergeron	-	4	4 (2023-24, 2024)
Lynch*	-	3	3 (2024)
Edwards	-	1	1 (2024)
Laneaux	-	1	1 (2024)
Peterson	-	-	3 (2022)
Strood	-	-	1 (2023)
Townsend	-	-	1 (2023)

# **Longest Reached Based Streak**

•	Current	2024	Career
Gutierrez	24	24	24 (2024)
Briggs	12	12	24 (2022)
Coffey	10	10	32 (2022-23)
Newland	9	14	15 (2023-24)
Redoutey	3	8	8 (2023-24, 2024)
Edwards	3	3	3 (2024)
Petty*	2	14	16 (2023-24)
Pleasants	2	11	16 (2022)
McKee	2	3	3 (2024)
Lynch*	1	12	12 (2024)
Bergeron	1	7	7 (2024)
Daniel	1	4	4 (2024)
Bedell	1	1	1 (2024)
Giglio	1	1	1 (2023, 2024)
Savoy	1	1	1 (2023, 2024)
Walker	1	1	7 (2023)
Carson*	-	7	9 (2023-24)
Peterson	-	2	5 (2022)
Laneaux	-	1	1 (2024)
Strood	-	-	1 (2023)
Townsend	-	-	1 (2023)

\* = During LSU Career Only

# 2024 NCAA Individual

Statistic	Player	National Rank	Conference Rank	Value	National Leader	Value	Conference Leader	Value
Batting Average (150 ranked)					Jessica Clements, Cal Poly	0.510	Korbe Otis, Florida	0.437
Caught Stealing By (127 ranked)					Abby Warner, Monmouth	18	Lexie Brady, Ole Miss	12
Complete Games (236 ranked)	Sydney Berzon	54	5	10	Sophie Howell, Youngstown St.	18	Emiley Kennedy, Texas A&M	16
Doubles (105 ranked)	Raeleen Gutierrez	73	3	11	Emma Jackson, East Carolina	22	Alex Honnold, Missouri	17
Doubles Per Game (143 ranked)	Raeleen Gutierrez	118	3	0.29	Emma Jackson, East Carolina	0.54	Alex Honnold, Missouri	0.41
Earned Run Average (149 ranked)	Sydney Berzon Raelin Chaffin	96 137	13 18	2.09	NiJaree Canady, Stanford	0.48	Karlyn Pickens, Tennessee	0.81
Games Started (246 ranked)					Jessica Mullins, Texas St.	25	Maddie Penta, Auburn Keagan Rothrock, Florida	22
Hit Batters (107 ranked)					13 players tied	1	Alana Vawter, South Carolina	4
Hit By Pitch (274 ranked)	Taylor Pleasants Hannah Carson	50 274	9 32	8	Kiley Goff, Louisville	19	Jen Cummings, South Carolina	14
Hit by Pitch per Game (144 ranked)	Taylor Pleasants	86	11	0.21	Sage Scarmardo, Purdue	0.51	Jen Cummings, South Carolina	0.38
Hits (145 ranked)	Ciara Briggs Ali Newland	49 125	3		Sophia Knight, Boise St.		Kendra Falby, Florida	60
Hits Allowed Per Seven Innings (150 ranked)	Kelley Lynch Raelin Chaffin	32 87	10 20	4.52 5.30	NiJaree Canady, Stanford	3.10	Karlyn Pickens, Tennessee	3.55
Home Runs (238 ranked)	Ali Newland Taylor Pleasants	108 163			Jenna Golembiewski, Miami (OH)	24	Madisyn Kennedy, Mississippi St.	. 15
Home Runs Per Game (149 ranked)					Jenna Golembiewski, Miami (OH)	0.71	Madisyn Kennedy, Mississippi St.	0.42
Innings Pitched (246 ranked)	Sydney Berzon	74	7	110.1	Jessica Mullins, Texas St.	166.0	Keagan Rothrock, Florida	135.1
On Base Percentage (150 ranked)	McKenzie Redoutev	/ 150	21		Skylar Wallace, Florida		Skylar Wallace, Florida	0.589
Pitching Appearances (276 ranked)	Sydney Berzon	86	6		McKenna Guest, New Mexico		Emiley Kennedy, Texas A&M Keagan Rothrock, Florida	27
RBIs (137 ranked)	Taylor Pleasants Ali Newland	72	9	35 34	Jenna Golembiewski, Miami (OH)	63	Jocelyn Erickson, Florida	51
Runs Batted In Per Game (149 ranked)	Raeleen Gutierrez Taylor Pleasants	137 96	17		Jenna Golembiewski, Miami (OH)	1.85	Madisyn Kennedy, Mississippi St.	. 1.39
	Ali Newland	108	9	0.89				
Runs per Game (150 ranked)	Ciara Briggs	50	8		Jess Oakland, Minnesota		Skylar Wallace, Florida	1.44
Sacrifice Bunts per game (145 ranked)	Ciara Briggs	21	1		Maddie Bejarano, BYU		Ciara Briggs, LSU	0.24
Sacrifice Flies (66 ranked)	Taylor Pleasants	19	3	4	Andie Edwards, ULM	9	Paige Cook, Mississippi St. Jocelyn Erickson, Florida	5
Saves (80 ranked)	Sydney Berzon	43	4		Taylor Pannell, Missouri Zaylie Calderon, UTEP	7	Taylor Pannell, Missouri	7
Shutouts (113 ranked)	Kelley Lynch Emilee Casanova Raelin Chaffin	51 113 113			Karlyn Pickens, Tennessee Kasey Ricard, Boston U.	9	Karlyn Pickens, Tennessee	9
Slugging Percentage (299 ranked)	Ali Newland Raeleen Gutierrez	189 242	21 28	0.633 0.607	Jenna Golembiewski, Miami (OH)	1.216	Madisyn Kennedy, Mississippi St.	1.036
Stolen Bases (264 ranked)	Ciara Briggs	167	9	11	Megan Delgadillo, Cal St. Fullerton	32	Skylar Wallace, Florida	26
Stolen Bases Per Game (148 ranked)					Mackenzie Fitzgerald, Tennessee Tech	0.84	Skylar Wallace, Florida	0.63
Strikeout-to-Walk Ratio (150 ranked)	Sydney Berzon	26	5	5.04	Kayla Adams , ArkPine Bluff	19.14	Shelby Lowe, Auburn	6.71
Strikeouts (141 ranked)	Sydney Berzon	40	7	116	NiJaree Canady, Stanford	185	Maddie Penta, Auburn	172
Strikeouts Per Seven Innings (150 ranked)	Sydney Berzon Kelley Lynch	74 91	15 17	7.4 7.1	Jensin Hall, Dartmouth	11.3	Sydney Langdon, Kentucky	10.2
Total Bases (148 ranked)	Ali Newland	108	12	76	Jenna Golembiewski, Miami (OH)	135	Jayda Kearney, Georgia	94
Toughest to Strike Out (149 ranked)	Ali Newland Raeleen Gutierrez	47 57	2	22.4		102.0	Nia Carter, Arkansas	48.5
Triples (22 ranked)	Taylor Pleasants	96	5	18.5	7 players tied	6	Makayla Packer, Auburn Rylea Smtih, Kentucky Skylar Wallace, Florida	
Triples Per Game (146 ranked)	1				MaKayla Rice, Drake	0.21	Makayla Packer, Auburn	0.12
Victories (123 ranked)	Sydney Berzon	22	4	14	Jessica Mullins, Texas St.		Keagan Rothrock, Florida	17
Walks Allowed Per Seven Innings (150 ranked	Raelin Chaffin	97	13	10			Shelby Lowe, Auburn	1.24
Walks Per Game (145 ranked)	Tavlor Pleasants	71	9		Karina Gaskins, Notre Dame		Sierra Sacco, Mississippi St.	0.92
	Ali Newland	118				1.19	oiona daddu, inississippi ol.	0.92

# 2024 NCAA Team Rankings

Statistic	National Rank	Conference Rank	Value	National Leader	Value	Conference Leader	Value
Batting Average (296 ranked)	21	3	0.324	Oklahoma	0.380	Florida	0.355
Double Plays per Game (295 ranked)	18	1	0.53	Louisiana	0.80	LSU	0.53
Doubles (296 ranked)	40	5	56	Nevada	77	Florida	76
Doubles per Game (296 ranked)	61	5	1.47	Abilene Christian Montana	2.00 2.00	) Florida )	1.85
Earned Run Average (296 ranked)	32	9	2.44	Duke	1.25	Tennessee	1.26
Fielding Percentage (296 ranked)	22	5	0.975	Oklahoma	0.987	/ Florida	0.978
Hit Batters (296 ranked)	255	12	28	Bucknell Fairfield		Auburn	13
Home Runs per game (295 ranked)	57	10	0.87	Miami (OH)	2.86	Tennessee	1.64
On Base Percentage (296 ranked)	11	3	0.422	Oklahoma	0.480	Florida	0.465
Scoring (296 ranked)	26	6	6.18	Miami (OH)	9.17	/ Florida	8.51
Shutouts (242 ranked)	22	9	9	Florida	18	Florida	18
Slugging Percentage (296 ranked)	38	8	0.494	Miami (OH)	0.744	Florida	0.627
Stolen Bases per Game (296 ranked)	172	8	0.89	Jackson St.	3.32	2 Florida	1.90
Strikeout-to-Walk Ratio (296 ranked)	31	6	2.65	ArkPine Bluff	5.08	Auburn	4.98
Total Stolen Bases (295 ranked)	150	8	34	Southeastern La.	118	Florida	78
Triple Plays (1 ranked)				6 teams tied	1	South Carolina	a 1
Triples per Game (294 ranked)	66	2	0.24	Alabama St.	0.56	Florida	0.37
WL Percentage (296 ranked)	6	1	0.842	Oklahoma	0.923	LSU	0.842
Walks (296 ranked)	6	3	168	Oklahoma	198	B Florida	181

Player	avg	gp-gs	ab	r	h	2b	3b	hr	rbi	tb	slg%	bb	hp	SO	gdp	ob%	sf	sh	sb-att	ро	а	е	fld%
16 Savanna Bedell	1.000	13-0	1	5	1	0	0	0	0	1	1.000	0	0	0	0	1.000	0	0	1-1	0	0	0	.000
9 Madilyn Giglio	1.000	26-0	1	9	1	0	0	0	0	1	1.000	0	0	0	0	1.000	0	0	2-4	0	0	0	.000
6 Abigail Savoy	.500	2-0	2	1	1	0	0	1	2	4	2.000	0	0	0	0	.500	0	0	0-0	0	0	0	.000
13 Danieca Coffey	.404	16-16	47	16	19	3	2	2	11	32	.681	11	0	5	0	.500	2	0	5-7	12	28	2	.952
88 Ciara Briggs	.383	38-38	128	37	49	4	2	2	17	63	.492	16	0	16	0	.448	1	9	11-12	54	1	2	.965
23 Sierra Daniel	.373	22-19	51	15	19	1	1	0	3	22	.431	5	0	5	0	.429	0	3	4-4	17	28	5	.900
44 Ali Newland	.367	38-38	120	28	44	8	0	8	34	76	.633	22	0	5	1	.458	2	0	3-5	55	2	0	1.000
4 McKenzie Redoutey	.359	38-38	103	29	37	7	1	4	16	58	.563	19	3	13	1	.468	1	2	1-1	27	2	0	1.000
55 Raeleen Gutierrez	.339	38-38	112	23	38	11	2	5	31	68	.607	20	0	5	1	.436	1	1	1-2	235	8	1	.996
14 Karli Petty	.333	27-25	69	12	23	4	0	1	22	30	.435	11	3	5	0	.430	3	0	2-4	41	45	3	.966
17 Taylor Pleasants	.297	38-38	111	21	33	4	1	7	35	60	.541	24	8	6	1	.442	4	0	0-0	65	81	6	.961
12 Maci Bergeron	.275	31-27	80	7	22	4	0	2	15	32	.400	8	0	12	1	.333	2	0	0-0	186	14	1	.995
2 Maddox McKee	.235	26-16	51	10	12	2	0	0	7	14	.275	5	1	5	0	.305	2	0	1-2	11	18	4	.879
20 Hannah Carson	.231	18-17	39	3	9	2	0	0	8	11	.282	4	4	3	1	.354	1	0	0-0	73	2	1	.987
37 Kelley Lynch	.230	31-31	74	4	17	5	0	0	14	22	.297	13	1	8	1	.348	1	2	0-0	1	9	0	1.000
15 Jadyn Laneaux	.200	5-0	5	1	1	0	0	0	0	1	.200	0	0	1	0	.200	0	0	1-1	1	0	0	1.000
42 Tori Edwards	.167	3-2	6	2	1	0	0	0	0	1	.167	3	0	2	0	.444	0	0	0-0	0	0	0	.000
27 McKaela Walker	.143	12-3	14	3	2	1	0	1	3	6	.429	5	0	7	0	.368	0	0	0-0	0	0	0	.000
1 Sydney Peterson	.000	3-0	1	1	0	0	0	0	1	0	.000	2	0	0	0	.667	0	0	0-0	0	0	0	.000
3 Maia Townsend	.000	18-0	1	8	0	0	0	0	0	0	.000	0	0	1	0	.000	0	0	2-2	0	0	0	.000
5 Emma Strood	.000	2-2	0	0	0	0	0	0	0	0	.000	0	0	0	0	.000	0	0	0-0	0	0	0	.000
34 Raelin Chaffin	.000	16-11	0	0	0	0	0	0	0	0	.000	0	0	0	0	.000	0	0	0-0	2	7	1	.900
10 Emilee Casanova	.000	4-4	0	0	0	0	0	0	0	0	.000	0	0	0	0	.000	0	0	0-0	1	4	0	1.000
29 Sydney Berzon	.000	24-12	0	0	0	0	0	0	0	0	.000	0	0	0	0	.000	0	0	0-0	1	20	1	.955
Totals	.324	38	1016	235	329	56	9	33	219	502	.494	168	20	99	7	.422	20	17	34-45	782	269	27	.975
Opponents	.219	38	964	113	211	37	2	17	105	303	.314	96	28	254	14	.306	5	13	12-17	724	262	45	.956

Record: 32-6 Home: 23-2 Away: 6-4 Neutral: 3-0 SEC: 9-6

LOB - Team (282), Opp (211). DPs turned - Team (20), Opp (14). IBB - Team (0), Opp (1).

#### (All games Sorted by Earned run avg)

Player	era	w-l	app gs	cg	sho	sv	ip	h	r	er	bb	so	2b	3b	hr	b/avg	wp	hp	bk	sfa	sha
29 Sydney Berzon	2.09	14-3	24 11	10	1/0	3	110.1	101	49	33	23	116	21	1	4	.239	4	8	0	1	4
10 Emilee Casanova	2.28	2-0	4 4	2	2/0	0	15.1	13	5	5	5	13	2	0	0	.228	1	1	0	0	1
34 Raelin Chaffin	2.34	10-2	16 11	3	2/0	1	68.2	52	28	23	29	62	9	1	3	.209	2	11	0	1	4
37 Kelley Lynch	3.05	4-1	12 10	3	3/0	0	57.1	37	26	25	33	58	5	0	8	.184	2	8	0	3	4
5 Emma Strood	3.89	2-0	2 2	1	1/0	0	9.0	8	5	5	6	5	0	0	2	.229	0	0	0	0	0
Totals	2.44	32-6	38 38	19	9/0	4	260.2	211	113	91	96	254	37	2	17	.219	9	28	0	5	13
Opponents	5.77	6-32	38 38	5	0/0	3	241.1	329	235	199	168	99	56	9	33	.324	23	20	0	20	17

PB - Team (6), Carson 4, Bergeron 2, Opp (5). SBA/ATT - Bergeron (6-11), Berzon (4-8), Carson (6-6), Lynch (4-5), Chaffin (3-3), Casanova (1-1).

1			ı								1									ı			
Player	avg	gp-gs	ab	r	h	2b	3b	hr	rbi	tb	slg%	bb	hp	SO	gdp	ob%	sf	sh	sb-att	ро	а	е	fld%
44 Ali Newland	.389	15-15	54	12	21	3	0	3	12	33	.611	8	0	0	1	.460	1	0	1-1	22	2	0	1.000
88 Ciara Briggs	.386	15-15	57	12	22	2	1	0	5	26	.456	3	0	9	0	.417	0	5	3-4	26	0	2	.929
4 McKenzie Redoutey	.349	15-15	43	10	15	2	0	1	3	20	.465	6	0	5	0	.420	1	1	0-0	12	1	0	1.000
12 Maci Bergeron	.326	15-14	46	1	15	4	0	0	6	19	.413	3	0	11	1	.367	0	0	0-0	93	4	1	.990
23 Sierra Daniel	.318	8-8	22	4	7	0	0	0	1	7	.318	1	0	3	0	.348	0	1	1-1	2	7	4	.692
55 Raeleen Gutierrez	.268	15-15	41	5	11	5	0	1	12	19	.463	11	0	3	0	.423	0	0	0-0	90	3	1	.989
37 Kelley Lynch	.225	15-15	40	1	9	3	0	0	7	12	.300	6	0	3	1	.319	1	2	0-0	1	5	0	1.000
17 Taylor Pleasants	.191	15-15	47	7	9	1	0	2	3	16	.340	12	2	3	1	.377	0	0	0-0	28	33	1	.984
14 Karli Petty	.182	14-12	33	3	6	1	0	0	4	7	.212	7	2	2	0	.349	1	0	0-0	18	26	3	.936
2 Maddox McKee	.179	11-10	28	5	5	0	0	0	4	5	.179	2	0	2	0	.219	2	0	1-1	6	11	2	.895
20 Hannah Carson	.000	3-2	5	0	0	0	0	0	0	0	.000	0	1	2	0	.167	0	0	0-0	15	0	0	1.000
27 McKaela Walker	.000	5-0	4	0	0	0	0	0	0	0	.000	0	0	3	0	.000	0	0	0-0	0	0	0	.000
3 Maia Townsend	.000	9-0	0	3	0	0	0	0	0	0	.000	0	0	0	0	.000	0	0	1-1	0	0	0	.000
16 Savanna Bedell	.000	6-0	0	2	0	0	0	0	0	0	.000	0	0	0	0	.000	0	0	0-0	0	0	0	.000
15 Jadyn Laneaux	.000	1-0	0	0	0	0	0	0	0	0	.000	0	0	0	0	.000	0	0	0-0	0	0	0	.000
9 Madilyn Giglio	.000	12-0	0	2	0	0	0	0	0	0	.000	0	0	0	0	.000	0	0	1-3	0	0	0	.000
29 Sydney Berzon	.000	13-6	0	0	0	0	0	0	0	0	.000	0	0	0	0	.000	0	0	0-0	1	11	1	.923
34 Raelin Chaffin	.000	6-5	0	0	0	0	0	0	0	0	.000	0	0	0	0	.000	0	0	0-0	0	0	0	.000
Totals	.286	15	420	67	120	21	1	7	57	164	.390	59	5	46	4	.376	6	9	8-11	314	103	15	.965
Opponents	.245	15	404	56	99	19	2	6	53	140	.347	48	16	105	6	.345	4	5	5-6	313	103	23	.948

Record: 9-6 Home: 4-2 Away: 5-4 SEC: 9-6

LOB - Team (119), Opp (107). DPs turned - Team (10), Opp (6). IBB - Team (0), Opp (1).

#### (SEC games only Sorted by Earned run avg)

Player	era	w-l	app gs	cg	sho	sv	ip	h	r	er	bb	so	2b	3b	hr	b/avg	wp	hp	bk :	sfa	sha
29 Sydney Berzon	1.95	7-3	13 5	4	0/0	0	57.1	56	28	16	17	59	12	1	2	.249	2	5	0	0	3
37 Kelley Lynch	3.25	1-1	75	1	1/0	0	32.1	26	16	15	22	33	5	0	4	.218	1	6	0	3	1
34 Raelin Chaffin	4.20	1-2	65	0	0/0	0	15.0	17	12	9	9	13	2	1	0	.283	1	5	0	1	1
Totals	2.68	9-6	15 15	5	1/0	0	104.2	99	56	40	48	105	19	2	6	.245	4	16	0	4	5
Opponents	3.56	6-9	15 15	3	0/0	3	104.1	120	67	53	59	46	21	1	7	.286	11	5	0	6	9

PB - Team (3), Bergeron 2, Carson 1, Opp (4). SBA/ATT - Bergeron (5-6), Berzon (4-4), Lynch (1-2).

DATE	OPPONENT	RESULT	INN	LSU R-H-E	OPP. R-H-E	RECORD [SEC]	PITCHER OF RECORD	ATT	
Feb. 8, 2024	Nicholls	W, 8-0	5	8-8-1	0-2-2	1-0 [0-0]	Berzon [1-0]	1850	
Feb. 9, 2024	Memphis!	W, 19-0	5	19-13-0	0-2-1	2-0 [0-0]	Strood [1-0]	1850	
Feb. 9, 2024	Pittsburgh!	W, 5-0	7	5-5-1	0-2-3	3-0[0-0]	Lynch [1-0]	1850	
Feb. 10, 2024	Pittsburgh!	W, 7-0	7	7-9-0	0-3-0	4-0[0-0]	Chaffin [1-0]	2084	
Feb. 10, 2024	Memphis!	W, 8-0	5	8-5-0	0-2-0	5-0 [0-0]	Casanova [1-0]	2084	
Feb. 15, 2024	vs. Georgia Tech\$	W, 12-8	7	12-12-1	8-10-0	6-0 [0-0]	Chaffin [2-0]	2399	
	#22 Northwestern\$	W, 13-12	7	13-9-2	12-11-5	7-0 [0-0]	Berzon [2-0]	5325	
Feb. 17, 2024 vs. #	#6/8 Oklahoma State\$	W, 7-6	7	7-10-0	6-11-0	8-0 [0-0]	Berzon [3-0]	3282	
Feb. 22, 2024	Boise State%	W, 3-2	10	3-9-1	2-5-1	9-0 [0-0]	Berzon [4-0]	1751	
Feb. 23, 2024	Boise State%	W, 8-5	7	8-11-1	5-7-2	10-0 [0-0]	Strood [2-0]	2103	
Feb. 23, 2024	Houston%	W, 10-3	7	10-16-0	3-6-1	11-0 [0-0]	Chaffin [3-0]	2103	
Feb. 24. 2024	Houston%	W, 5-0	7	5-7-1	0-2-0	12-0 [0-0]	Chaffin [4-0]	2739	
Feb. 24, 2024	Austin Peay%	W, 11-0	5	11-13-1	0-3-1	13-0 [0-0]	Casanova [2-0]	2739	
March 1, 2024	Illinois^	W, 3-2	7	3-5-0	2-6-1	14-0 [0-0]	Chaffin [5-0]	1872	
March 1, 2024	San Diego State^	W, 9-1	6	9-12-0	1-2-0	15-0 [0-0]	Berzon [5-0]	1872	
March 2, 2024	San Diego State <sup>^</sup>	W, 3-1	7	3-7-0	1-3-1	16-0 [0-0]	Chaffin [6-0]	2576	
March 2, 2024	McNeese <sup>^</sup>	W, 2-1	7	2-7-0	1-2-0	17-0 [0-0]	Lynch [2-0]	2576	
March 3, 2024	McNeese <sup>^</sup>	W, 2-1	7	2-5-1	1-4-2	18-0 [0-0]	Berzon [6-0]	2321	
March 3, 2024	LA Tech <sup>^</sup>	W, 2-0	7	2-6-0	0-2-0	19-0 [0-0]	Lynch [3-0]	2321	
	it #21/23 Kentucky	W, 6-2	7	6-13-1	2-7-3	20-0 [1-0]	Berzon [7-0]	371	
	it #21/23 Kentucky	W, 4-3	7	4-10-2	3-5-5	21-0 [2-0]	Chaffin [7-0]	1217	
	it #21/23 Kentucky	W, 8-3	7	8-12-0	3-9-0	22-0 [3-0]	Berzon [8-0]	1187	
March 12, 2024	#3 Texas	W, 7-4	7	7-7-1	4-9-0	23-0 [3-0]	Berzon [9-0]	2844	
March 16, 2024	Ole Miss	W, 3-0	7	3-6-0	0-2-2	24-0 [4-0]	Lynch [4-0]	2880	
March 17, 2024	Ole Miss	L, 5-2	7	2-7-3	5-6-0	24-1 [4-1]	Berzeron [9-1]	2300	
March 18, 2024	Ole Miss	L, 9-2	7	2-7-0	9-13-1	24-2 [4-2]	Chaffin [7-1]	2011	
	at #15/16 Missouri	L, 10-9	7	9-10-1	10-11-2	24-3 [4-3]	Lynch [4-1]	2529	
	at #15/16 Missouri	L, 3-2	7	2-6-1	3-5-1	24-4 [4-4]	Chaffin [7-2]	3370	
	at #15/16 Missouri	W, 4-3	7	4-8-3	3-3-2	25-4 [5-4]	Berzon [10-1]	2378	
March 26, 2024	at Nicholls	W, 10-2	7	10-13-0	2-2-2	26-4 [5-4]	Chaffin [8-2]	703	
	#11/12 Texas A&M	W, 2-1	8	2-5-0	1-7-1	27-4 [6-4]	Berzon [11-1]	2514	
	#11/12 Texas A&M	W, 5-1	7	5-5-0	1-6-0	28-4 [7-4]	Berzon [12-1]	2885	
	#11/12 Texas A&M	W, 9-3	7	9-8-1	3-5-2	29-4 [8-4]	Berzon [13-1]	3056	
April 2, 2024	ULM	W, 7-4	7	7-8-0	4-8-0	30-4 [8-4]	Chaffin [9-2]	2558	
April 6, 2024	at #10 Florida	L, 4-2	7	2-4-1	4-6-1	30-5 [8-5]	Berzon [13-2]	2161	
April 7, 2024	at #10 Florida	W, 4-3	8	4-10-0	3-8-1	31-5 [9-5]	Berzon [14-2]	2453	
April 8, 2024	at #10 Florida	L, 6-5	8	5-9-2	6-6-2	31-6 [9-6]	Beron [14-3]	1647	
April 10, 2024	Southeastern La.	W. 7-5	8	7-12-1	5-8-0	32-6 [9-6]	Chaffin [10-2]	2093	

Rankings reflect NFCA and USA Softball Top 25 on day of competition; Home games are bolded and played at Tiger Park; !-LSU Invitational; \$-Clearwater Invitational; %-Tiger Classic; ^-Purple & Gold Classic; ~ - NCAA Tournament; [SEC]-SEC contest; \*-SEC Tournament

NO.	PLAYER	OPPONENT (DATE)	PITCHER	ON-BASE	INNING	OUTS	COUNT	SCORE	FINAL
1	Raeleen Gutierrez [1]	Nicholls (Feb. 8)	McNeill	0	2	2	1-0	0-0	W, 8-0
2	Danieca Coffey [1]	Memphis (Feb. 9)	Dugar	2	2	2	2-1	1-0	W, 19-0
3	Raeleen Gutierrez [2]	Memphis (Feb. 9)	Morgan	1	3	0	0-0	5-0	W, 19-0
4	Taylor Pleasants [1]	Memphis (Feb. 9)	Thomas	3	3	0	2-1	8-0	W, 19-0
5	Taylor Pleasants [2]	Pittsburgh (Feb. 9)	Brown	1	1	1	3-1	0-0	W, 5-0
6	McKenzie Redoutey [1]	vs. Georgia Tech (Feb. 15)	Neleman	1	5	0	2-1	5-2	W, 12-8
7	Raeleen Gutierrez [3]	vs. Georgia Tech (Feb. 15)	Coffield	0	7	2	1-0	11-4	W, 12-8
8	Maci Bergeron [1]	vs. No. 22 Northwestern (Feb. 16)	Miller	2	2	2	2-0	0-5	W, 13-12
9	Ali Newland [1]	vs. No. 22 Northwestern (Feb. 16)	Cunningham	3	6	0	0-0	8-12	W, 13-12
10	Raeleen Gutierrez [4]	vs. No. 6/8 Oklahoma St. (Feb. 17)	Aycock	1	1	2	3-2	0-1	W, 7-6
11	McKenzie Redoutey [2]&	Boise State (Feb. 22)	Caudill	0	2	0	1-1	0-0	W, 3-2
12	Taylor Pleasants [3]&	Boise State (Feb. 22)	Dowell	0	10	0	1-0	2-2	W, 3-2
13	Danieca Coffey [2]&	Houston (Feb. 23)	Smith	0	1	0	3-1	0-0	W, 10-3
14	Ali Newland [2]&	Houston (Feb. 23)	Leham	0	6	0	2-0	9-3	W, 10-3
15	Ali Newland [3]&	Austin Peay (Feb. 24)	Benefiel	0	3	0	3-0	2-0	W, 11-0
16	Taylor Pleasants [4]	Austin Peay (Feb. 24)	Benefiel	2	3	1	2-2	6-0	W, 11-C
17	Abigail Savoy [1]	Austin Peay (Feb. 24)	Miener	1	4	1	1-2	9-0	W, 11-C
18	Maci Bergeron [2]	San Diego State (March 1)	Light	0	3	1	0-0	0-1	W, 9-1
19	Ciara Briggs [1]	San Diego State (March 1)	Light	1	3	1	3-2	2-1	W, 9-1
20	Ali Newland [4]&	McNeese (March 2)	Sanders	0	3	0	1-2	1-1	W, 2-1
21	Taylor Pleasants [5]	Ole Miss (March 18)	Furbush	0	3	1	3-2	0-4	L, 9-2
22	Raeleen Gutierrez [5]	at No. 15/16 Missouri (March 22)	Krings	1	4	1	3-2	7-7	L, 10-9
23	Ali Newland [5]	at No. 15/16 Missouri (March 23)	Harrison	0	1	2	2-2	0-0	L, 3-2
24	McKenzie Redoutey [3]	at No. 15/16 Missouri (March 23)	Harrison	0	2	1	1-0	1-0	L, 3-2
25	Ciara Briggs [2]	at Nicholls (March 26)	Yoo	1	2	2	3-1	1-0	W, 10-2
26	McKaela Walker [1]	at Nicholls (March 26)	Paden	2	6	1	1-0	4-0	W, 10-2
27	Taylor Pleasants [6]	No. 11/12 Texas A&M (March 28)	Kennedy	0	8	1	0-0	1-1	<b>W</b> , 2-1
28	Ali Newland [6]	No. 11/12 Texas A&M (March 30)	Ackerman	3	6	0	1-1	3-3	W, 9-3
29	Ali Newland [7]&	ULM (April 2)	Abrams	0	1	0	3-2	0-2	W, 7-4
30	McKenzie Redoutey [4]	ULM (April 2)	Nichols	2	3	2	1-0	4-4	W, 7-4
31	Ali Newland [8]	at No. 10 Florida (April 8)	Rothrock	1	5	1	2-1	1-1	L, 6-5
32	Taylor Pleasants [7]	Southeastern La. (April 10)	DuBois	0	5	1	1-1	0-4	W, 7-5
33	Karli Petty [1]	Southeastern La. (April 10)	Blanchard	2	8	2	2-1	4-5	W, 7-5

Bold represents game tying or go-ahead home run

\*Back-to-Back Home Runs & Leadoff Home Run

# 2024 TEAM GAME-BY-GAME BATTING

Feb 08       NICHOLS       19       8       8       7       0       2       1       15       5       0       1       1       0       0       0       1       15       4       421         Feb 09       PITTSBURGH       23       5       3       0       1       8       2       0       2       2       2       0       0       0       0       0       0       1       15       4       0       7       45         Feb 10       PITTSBURGH       22       7       9       7       1       0       0       0       0       0       1       1       3       1       1       2       2       23       8       0       2       0       1       1       3       21       1       1       9       3.4       1       1       2       0       0       1       1       1       1       3       1       1       2       18       3       0       1       0       0       1       1       1       1       1       1       1       1       1       1       1       1       1       1       1       1       1 </th <th>Date</th> <th>Opponent</th> <th>ab</th> <th>r</th> <th>h</th> <th>rbi</th> <th>2b</th> <th>3b</th> <th>hr</th> <th>tb</th> <th>bb</th> <th>ibb</th> <th>sb</th> <th>CS</th> <th>hbp</th> <th>sac</th> <th>sf</th> <th>gdp</th> <th>k</th> <th>ро</th> <th>а</th> <th>е</th> <th>lob</th> <th>avg</th>	Date	Opponent	ab	r	h	rbi	2b	3b	hr	tb	bb	ibb	sb	CS	hbp	sac	sf	gdp	k	ро	а	е	lob	avg
Feb 09         PITTSBURGH         23         5         5         3         0         0         1         8         2         0         2         1         1         0         0         0         1         1         0         0         0         1         1         0         0         0         1         0         0         1         1         0         0         1         1         0         0         1         1         0         0         1         1         0         1         1         0         1 <th1< th=""> <th1< th="">         1</th1<></th1<>	Feb 08	NICHOLLS	19	8	8	7	0	2	1	15	5	0	1	1	0	0	0	0	2	15	7	1	4	.421
Feb 10         PITTSBURGH         22         7         9         7         1         0         0         10         5         0         2         2         2         0         3         0         1         21         6         0         7         385           Feb 10         MEMPHIS         17         8         5         8         0         0         0         1         <	Feb 09	MEMPHIS	27	19	13	19	3	0	3	25	10	0	3	0	1	0	0	0	1	15	4	0	7	.457
Feb 10       MEMPHIS       17       8       5       8       0       0       0       5       9       0       0       0       1       15       6       0       7       370         Feb 15       vs Georgia Tech       31       12       12       12       12       12       12       12       12       12       12       12       12       12       12       12       12       12       12       13       9       33       1       1       16       6       0       0       1       1       0       1       1       0       1       0       1       0       1       0       1       0       1       0       1       0       1       0       0       1       0       0       1       0       0       1       0       0       1       0       0       1       0       0       1       0       0       1       0       0       1       0       0       0       1       0       0       0       0       1       0       0       0       0       1       0       0       0       0       1       0       1       0<	Feb 09	PITTSBURGH	23	5	5	3	0	0	1	8	2	0	2	1	1	0	0	0	0	21	6	1	3	.377
Feb 15         vs Georgia Tech         31         12         12         12         12         12         2         23         8         0         2         0         1         1         3         21         11         1         9         374           Feb 17         vs Northwestern         29         13         9         12         4         0         2         19         7         0         0         1         1         2         2         2         7         2         7         363           Feb 22         BOISE STATE         29         8         11         8         2         0         13         6         0         1         0         0         1         0         3         2         1         10         3         2         1         10         3         2         1         10         3         2         1         10         0         0         1         0         0         0         1         0         0         0         0         2         1         1         0         0         0         0         0         0         1         0         0         0         0	Feb 10	PITTSBURGH	22	7	9	7	1	0	0	10	5	0	2	2	2	0	3	0	1	21	6	0	7	.385
Feb         16         vs Northwestern         29         13         9         12         4         0         2         1         7         0         0         0         1         1         2         0         2         2         1         7         2         7         363           Feb         28         BOISE STATE         29         8         11         8         2         0         1         1         0         0         0         5         30         8         1         9         34         1         1         2         0         0         0         1         0         0         0         0         1         0         0         0         1         0         0         0         1         0         0         0         0         1         0	Feb 10	MEMPHIS	17	8	5	8	0	0	0	5	9	0	0	0	1	0	0	0	1	15	6	0	7	.370
Feb 17       vs Oklahoma St.       26       7       10       7       3       0       1       16       6       0       0       1       1       0       4       21       7       0       8       366         Feb 22       BOISE STATE       36       3       9       3       1       1       2       18       3       0       1       0       0       0       5       30       8       1       9       34         Feb 23       BOISE STATE       29       8       11       8       2       0       1       0       0       1       0       0       21       4       1       6       362         Feb 24       HOUSTON       25       5       7       5       5       0       0       2       0       0       0       0       0       0       0       0       21       4       1       6       362       362       37       3       2       0	Feb 15	vs Georgia Tech	31	12	12	12	1	2	2	23	8	0	2	0	2	0	1	1	3	21	11	1	9	.374
Feb 22         BOISE STATE         36         3         9         3         1         1         2         18         3         0         1         0         0         0         0         5         30         8         1         9         348           Feb 23         BOISE STATE         29         8         11         8         2         0         13         6         0         1         0         0         1         0         3         21         7         1         10         .369           Feb 24         HOUSTON         25         5         7         5         2         0         2         0         2         0	Feb 16	vs Northwestern	29	13	9	12	4	0	2	19	7	0	0	0	1	1	2	0	2	21	7	2	7	.363
Feb 23       BOISE STATE       29       8       11       8       2       0       0       13       6       0       1       1       0       3       21       7       1       10       351         Feb 23       HOUSTON       31       10       16       9       4       0       2       6       0       1       0       0       21       8       0       10       362         Feb 24       HOUSTON       25       5       7       5       5       0       0       2       0       0       0       0       4       15       5       1       8       374         Mar01       ILLINOIS       20       3       5       2       0 <td>Feb 17</td> <td>vs Oklahoma St.</td> <td>26</td> <td>7</td> <td>10</td> <td>7</td> <td>3</td> <td>0</td> <td>1</td> <td>16</td> <td>6</td> <td>0</td> <td>0</td> <td>1</td> <td>1</td> <td>0</td> <td>1</td> <td>0</td> <td>4</td> <td>21</td> <td>7</td> <td>0</td> <td>8</td> <td>.366</td>	Feb 17	vs Oklahoma St.	26	7	10	7	3	0	1	16	6	0	0	1	1	0	1	0	4	21	7	0	8	.366
Feb 23       HOUSTON       31       10       16       9       4       0       2       26       6       0       1       0       0       21       8       0       10       369         Feb 24       HOUSTON       25       5       7       5       5       0       0       12       3       0       0       0       0       1       0       0       21       8       0       10       369         Feb 24       AUSTIN PEAY       25       11       13       11       2       0       3       24       6       0       2       0	Feb 22	BOISE STATE	36	3	9	3	1	1	2	18	3	0	1	0	0	0	0	0	5	30	8	1	9	.348
Feb 24         HOUSTON         25         5         7         5         5         0         0         12         3         0         0         0         1         0         0         21         4         1         6         362           Feb 24         AUSTIN PEAY         25         11         13         11         2         0         3         24         6         0         2         0	Feb 23	BOISE STATE	29	8	11	8	2	0	0	13	6	0	1	1	0	0	1	0	3	21	7	1	10	.351
Feb 24       AUSTIN PEAY       25       11       13       11       2       0       3       24       6       0       2       0       0       0       4       15       5       1       8       374         Mar 01       ILLINOIS       20       3       5       2       0       0       5       2       0 <td>Feb 23</td> <td>HOUSTON</td> <td>31</td> <td>10</td> <td>16</td> <td>9</td> <td>4</td> <td>0</td> <td>2</td> <td>26</td> <td>6</td> <td>0</td> <td>1</td> <td>0</td> <td>0</td> <td>0</td> <td>1</td> <td>0</td> <td>0</td> <td>21</td> <td>8</td> <td>0</td> <td>10</td> <td>.369</td>	Feb 23	HOUSTON	31	10	16	9	4	0	2	26	6	0	1	0	0	0	1	0	0	21	8	0	10	.369
Mar 01       ILLINOIS       20       3       5       2       0       0       5       2       0       1       3       0       0       5       21       9       0       5       3.67         Mar 01       SAN DIEGO STATE       29       9       12       9       1       1       2       21       1       0       0       0       0       0       4       18       6       0       5       3.70         Mar 02       SAN DIEGO STATE       26       3       7       3       2       0       0       1       0       1	Feb 24	HOUSTON	25	5	7	5	5	0	0	12	3	0	0	0	0	1	0	0	0	21	4	1	6	.362
Mar 01         SAN DIEGO STATE         29         9         12         9         1         1         2         21         1         0	Feb 24	AUSTIN PEAY	25	11	13	11	2	0	3	24	6	0	2	0	0	0	0	0	4	15	5	1	8	.374
Mar 02       SAN DIEGO STATE       26       3       7       3       2       0       0       9       1       0       0       0       0       2       21       4       0       6       .364         Mar 02       MCNEESE       22       2       7       2       1       0       1       1       1       1       2       21       6       0       7       .362         Mar 03       LOUISIANA TECH       23       2       6       2       0       0       1       0       0       0       0       0       0       21       11       1       7       .354         Mar 03       LOUISIANA TECH       23       2       6       13       3       1       0       1       0       0       1       0       0       4       21       7       0       5       349         'Mar 08       at Kentucky       30       8       12       8       1       0       0       1       0       0       0       0       0       0       0       0       0       0       0       0       0       0       0       0       0       0 <t< td=""><td>Mar 01</td><td>ILLINOIS</td><td>20</td><td>3</td><td>5</td><td>2</td><td>0</td><td>0</td><td>0</td><td>5</td><td>2</td><td>0</td><td>2</td><td>0</td><td>1</td><td>3</td><td>0</td><td>0</td><td>5</td><td>21</td><td>9</td><td>0</td><td>5</td><td>.367</td></t<>	Mar 01	ILLINOIS	20	3	5	2	0	0	0	5	2	0	2	0	1	3	0	0	5	21	9	0	5	.367
Mar 02       MCNEESE       22       2       7       2       1       0       1       11       4       0       1       0       0       0       1       1       2       21       6       0       7       .362         Mar 03       LOUISIANA TECH       23       2       6       2       0       0       6       1       0       0       0       0       0       0       1       1       0       21       11       1       1       7       .354         Mar 03       LOUISIANA TECH       23       2       6       1       0       0       1       1       0       0       1       1       0       0       1       1       0       0       1       1       0       0       1       1       0       0       1       1       0       0       1       1       0       0       1       1       0       0       1       1       0       0       1	Mar 01	SAN DIEGO STATE	29	9	12	9	1	1	2	21	1	0	0	0	0	0	0	0	4	18	6	0	5	.370
Mar 02       MCNEESE       22       2       7       2       1       0       1       11       4       0       1       0       0       0       1       1       2       21       6       0       7       .362         Mar 03       LOUISIANA TECH       23       2       6       2       0       0       6       1       0       0       0       0       0       0       1       1       0       21       11       1       1       7       .354         Mar 03       LOUISIANA TECH       23       2       6       1       0       0       1       1       0       0       1       1       0       0       1       1       0       0       1       1       0       0       1       1       0       0       1       1       0       0       1       1       0       0       1       1       0       0       1       1       0       0       1	Mar 02	SAN DIEGO STATE	26	3	7	3	2	0	0	9	1	0	0	0	0	0	0	0	2	21	4	0	6	.364
Mar 03       LOUISIANA TECH       23       2       6       2       0       0       6       1       0       0       1       0       0       4       21       7       0       5       349         *Mar 08       at Kentucky       32       6       13       3       1       0       0       1       1       0       1       0       2       21       8       1       11       353         *Mar 09       at Kentucky       30       4       10       4       1       0       0       11       0       0       0       0       4       21       4       2       5       .352         *Mar 10       at Kentucky       30       8       12       8       1       0       0       11       2       0       0       1       1       0       5       .314         Mar 12       TEXAS       23       7       7       7       2       1       0       11       2       0       1       1       0       0       1       1       1       0       1       1       3       .352       ************************************		MCNEESE	22	2	7	2	1	0	1	11	4	0	1	0	0	0	1	1	2	21	6	0	7	.362
*Mar 08       at Kentucky       32       6       13       3       1       0       0       1       1       0       1       0       2       21       8       1       11       .353         *Mar 09       at Kentucky       30       4       10       4       1       0       0       1       0       0       0       0       0       4       21       4       2       5       .352         *Mar 10       at Kentucky       30       8       12       8       1       0       0       1       0       0       1       1       0       5       21       4       0       10       .354         *Mar 12       TEXAS       23       7       7       7       2       1       0       11       2       0       1       1       0       0       1       3       3.52         *Mar 16       OLE MISS       24       2       7       2       1       0       0       0       0       1       2       0       1       1       0       0       0       0       0       0       0       0       0       0       0       0	Mar 03	MCNEESE	24	2	5	2	0	0	0	5	3	0	1	0	0	0	0	0	0	21	11	1	7	.354
*Mar 08       at Kentucky       32       6       13       3       1       0       0       1       1       0       1       0       2       21       8       1       11       .353         *Mar 09       at Kentucky       30       4       10       4       1       0       0       1       0       0       0       0       0       4       21       4       2       5       .352         *Mar 10       at Kentucky       30       8       12       8       1       0       0       1       0       0       1       1       0       5       21       4       0       10       .354         *Mar 12       TEXAS       23       7       7       7       2       1       0       11       2       0       1       1       0       0       1       3       3.52         *Mar 16       OLE MISS       24       2       7       2       1       0       0       0       0       1       2       0       1       1       0       0       0       0       0       0       0       0       0       0       0       0	Mar 03	LOUISIANA TECH	23	2	6	2	0	0	0	6	1	0	0	0	0	1	0	0	4	21	7	0	5	.349
*Mar 10       at Kentucky       30       8       12       8       1       0       0       1       1       0       5       21       4       0       10       .354         Mar 12       TEXAS       23       7       7       7       2       1       0       11       2       0       0       0       2       0       1       1       2       21       13       1       3       .352         *Mar 16       OLE MISS       24       3       6       2       0       0       6       4       0       0       0       1       0       0       1       2       21       13       1       3       .352         *Mar 17       OLE MISS       24       2       7       2       1       0       0       0       1       0       0       0       1       2       0       1       21       0       0       0       1       2       0       1       1       0       0       1       1       0       1       1       1       1       1       1       1       1       1       1       3       3       3       3 <t< td=""><td></td><td>at Kentucky</td><td>32</td><td>6</td><td>13</td><td>3</td><td>1</td><td>0</td><td>0</td><td>14</td><td>4</td><td>0</td><td>0</td><td>1</td><td>1</td><td>0</td><td>1</td><td>0</td><td>2</td><td>21</td><td>8</td><td>1</td><td>11</td><td>.353</td></t<>		at Kentucky	32	6	13	3	1	0	0	14	4	0	0	1	1	0	1	0	2	21	8	1	11	.353
Mar 12       TEXAS       23       7       7       7       2       1       0       11       2       0       0       2       0       1       1       2       21       13       1       3       .352         *Mar 16       OLE MISS       24       3       6       2       0       0       6       4       0       0       0       1       1       2       21       13       1       3       .352         *Mar 16       OLE MISS       24       2       7       2       1       0       0       6       4       0       0       0       1       2       0       4       21       7       3       7       .346         *Mar 17       OLE MISS       29       2       7       1       2       0       1       12       1       0       0       0       0       5       21       8       0       7       .342         *Mar 23       at Mizzou       26       2       6       2       0       1       0       0       0       1       0       0       1       18       5       1       6       .337       *     <	*Mar 09	at Kentucky	30	4	10	4	1	0	0	11	0	0	1	0	0	0	0	0	4	21	4	2	5	.352
*Mar 16       OLE MISS       24       3       6       2       0       0       6       4       0       0       0       1       0       0       1       21       6       0       8       .348         *Mar 17       OLE MISS       24       2       7       2       1       0       8       3       0       2       1       0       1       2       0       4       21       7       3       7       .346         *Mar 18       OLE MISS       29       2       7       1       2       0       1       12       1       0       0       0       0       5       21       8       0       7       .342         *Mar 22       at Mizzou       32       9       10       9       5       0       1       18       6       0       1       0       0       0       1       18       5       1       6       .337         *Mar 23       at Mizzou       28       4       8       3       0       1       1       0       1       1       0       1       18       5       1       6       .337         *Mar 2	*Mar 10	at Kentucky	30	8	12	8	1	0	0	13	7	0	1	0	0	1	1	0	5	21	4	0	10	.354
*Mar 17       OLE MISS       24       2       7       2       1       0       8       3       0       2       1       0       1       2       0       4       21       7       3       7       .346         *Mar 18       OLE MISS       29       2       7       1       2       0       1       12       1       0       0       0       0       0       5       21       8       0       7       .346         *Mar 12       at Mizzou       32       9       10       9       5       0       1       18       6       0       1       0       0       0       1       0       5       18       7       1       9       .340         *Mar 23       at Mizzou       26       2       6       2       10       1       1       0       0       0       1       18       5       1       6       .337         *Mar 24       at Nicholls       32       10       13       10       1       1       0       1       1       0       1       4       24       9       0       6       .333       *Mar 29       TEXAS A&M <td>Mar 12</td> <td>TEXAS</td> <td>23</td> <td>7</td> <td>7</td> <td>7</td> <td>2</td> <td>1</td> <td>0</td> <td>11</td> <td>2</td> <td>0</td> <td>0</td> <td>0</td> <td>2</td> <td>0</td> <td>1</td> <td>1</td> <td>2</td> <td>21</td> <td>13</td> <td>1</td> <td>3</td> <td>.352</td>	Mar 12	TEXAS	23	7	7	7	2	1	0	11	2	0	0	0	2	0	1	1	2	21	13	1	3	.352
*Mar 18       OLE MISS       29       2       7       1       2       0       1       12       1       0       0       0       0       0       0       5       21       8       0       7       .342         *Mar 22       at Mizzou       32       9       10       9       5       0       1       18       6       0       1       0       0       0       1       0       5       18       7       1       9       .340         *Mar 23       at Mizzou       26       2       6       2       0       0       1       1       0       0       0       1       18       5       1       6       .337         *Mar 24       at Mizzou       28       4       8       3       0       1       1       0       0       0       0       0       1       18       5       1       6       .337         *Mar 26       at Nicholls       32       10       13       10       1       1       2       2       0       0       0       1       4       24       9       0       6       .333       *Mar 29       TEXAS A&M <td>*Mar 16</td> <td>OLE MISS</td> <td>24</td> <td>3</td> <td>6</td> <td>2</td> <td>0</td> <td>0</td> <td>0</td> <td>6</td> <td>4</td> <td>0</td> <td>0</td> <td>0</td> <td>0</td> <td>1</td> <td>0</td> <td>0</td> <td>1</td> <td>21</td> <td>6</td> <td>0</td> <td>8</td> <td>.348</td>	*Mar 16	OLE MISS	24	3	6	2	0	0	0	6	4	0	0	0	0	1	0	0	1	21	6	0	8	.348
*Mar 22       at Mizzou       32       9       10       9       5       0       1       18       6       0       1       0       0       0       1       0       5       18       7       1       9       .340         *Mar 23       at Mizzou       26       2       6       2       0       0       1       1       0       0       0       1       18       5       1       6       .337         *Mar 24       at Mizzou       28       4       8       3       0       1       0       0       0       0       0       0       2       3       21       10       3       4       .335         Mar 26       at Nicholls       32       10       13       10       1       1       2       22       6       0       2       0       0       0       1       4       24       9       0       6       .333         *Mar 28       TEXAS A&M       26       2       5       2       1       0       1       9       1       0       0       0       1       1       0       1       333       333 <t< td=""><td>*Mar 17</td><td>OLE MISS</td><td>24</td><td>2</td><td>7</td><td>2</td><td>1</td><td>0</td><td>0</td><td>8</td><td>3</td><td>0</td><td>2</td><td>1</td><td>0</td><td>1</td><td>2</td><td>0</td><td>4</td><td>21</td><td>7</td><td>3</td><td>7</td><td>.346</td></t<>	*Mar 17	OLE MISS	24	2	7	2	1	0	0	8	3	0	2	1	0	1	2	0	4	21	7	3	7	.346
*Mar 23       at Mizzou       26       2       6       2       0       0       2       1       1       0       0       0       1       18       5       1       6       .337         *Mar 24       at Mizzou       28       4       8       3       0       1       0       10       0       0       0       0       2       3       21       10       3       4       .335         Mar 26       at Nicholls       32       10       13       10       1       1       2       22       6       0       2       2       1       0       1       1       0       0       0       0       0       0       0       0       1       1       0       1       1       0       1       1       0       1       1       0       1       1       0       1       1       0       1       1       0       1       1       0       1       1       0       1       1       0       1       1       0       1       1       0       1       1       1       0       1       1       1       10       1       10	*Mar 18	OLE MISS	29	2	7	1	2	0	1	12	1	0	0	0	0	0	0	0	5	21	8	0	7	.342
*Mar 24       at Mizzou       28       4       8       3       0       1       0       10       1       0       0       0       0       0       2       3       21       10       3       4       .335         Mar 26       at Nicholls       32       10       13       10       1       1       2       22       6       0       2       0       2       2       1       0       3       21       6       0       12       .338         *Mar 28       TEXAS A&M       26       2       5       2       1       0       1       9       2       0       0       0       1       4       24       9       0       6       .333         *Mar 29       TEXAS A&M       23       5       5       4       1       0       0       6       9       0       1       1       0       0       2       21       6       0       10       3.33         *Mar 29       TEXAS A&M       27       9       8       8       1       0       1       12       7       0       2       0       1       1       0       1       3.	*Mar 22	at Mizzou	32	9	10	9	5	0	1	18	6	0	1	0	0	0	1	0	5	18	7	1	9	.340
Mar 26       at Nicholls       32       10       13       10       1       1       2       22       6       0       2       0       2       2       1       0       3       21       6       0       12       .338         *Mar 28       TEXAS A&M       26       2       5       2       1       0       1       9       2       0       0       1       1       0       1       4       24       9       0       6       .333         *Mar 29       TEXAS A&M       23       5       5       4       1       0       0       6       9       0       1       0       1       4       24       9       0       6       .333         *Mar 29       TEXAS A&M       23       5       5       4       1       0       0       6       9       0       1       0       0       0       2       21       6       0       10       .333         *Mar 30       TEXAS A&M       27       9       8       8       1       0       1       12       7       0       2       0       1       1       0       1       1 <td>*Mar 23</td> <td>at Mizzou</td> <td>26</td> <td>2</td> <td>6</td> <td>2</td> <td>0</td> <td>0</td> <td>2</td> <td>12</td> <td>2</td> <td>0</td> <td>0</td> <td>1</td> <td>1</td> <td>0</td> <td>0</td> <td>0</td> <td>1</td> <td>18</td> <td>5</td> <td>1</td> <td>6</td> <td>.337</td>	*Mar 23	at Mizzou	26	2	6	2	0	0	2	12	2	0	0	1	1	0	0	0	1	18	5	1	6	.337
*Mar 28       TEXAS A&M       26       2       5       2       1       0       1       9       2       0       0       0       1       1       0       1       4       24       9       0       6       .333         *Mar 29       TEXAS A&M       23       5       5       4       1       0       0       6       9       0       1       0       0       2       21       6       0       10       .333         *Mar 30       TEXAS A&M       27       9       8       8       1       0       1       12       7       0       2       0       1       1       0       0       4       21       9       1       9       .329         Apr 02       ULM       24       7       8       7       0       0       1       1       0       0       4       21       9       1       9       .329         *Apr 06       at Florida       24       2       4       1       0       0       0       1       4       0       0       1       0       1       18       9       1       6       .325       *Apr 07	*Mar 24	at Mizzou	28	4	8	3	0	1	0	10	1	0	0	0	0	0	0	2	3	21	10	3	4	.335
*Mar 29       TEXAS A&M       23       5       5       4       1       0       0       6       9       0       1       0       0       0       2       21       6       0       10       .330         *Mar 30       TEXAS A&M       27       9       8       8       1       0       1       12       7       0       2       0       1       1       0       0       4       21       9       1       9       .329         Apr 02       ULM       24       7       8       7       0       0       2       0       1       0       0       1       21       9       1       9       .329         *Apr 06       at Florida       24       2       4       1       0       0       0       1       0       0       1       10       1       18       9       1       6       .329         *Apr 07       at Florida       32       4       10       4       4       0       0       0       1       0       1       18       9       1       6       .329         *Apr 08       at Florida       33       5	Mar 26	at Nicholls	32	10	13	10	1	1	2	22	6	0	2	0	2	2	1	0	3	21	6	0	12	.338
*Mar 30       TEXAS A&M       27       9       8       8       1       0       1       12       7       0       2       0       1       1       0       0       4       21       9       1       9       .329         Apr 02       ULM       24       7       8       7       0       0       2       1       1       0       0       4       21       9       1       9       .329         *Apr 02       ULM       24       7       8       7       0       0       2       14       6       0       4       1       0       0       1       21       11       0       6       .329         *Apr 06       at Florida       24       2       4       1       0       0       0       1       0       0       1       18       9       1       6       .325         *Apr 07       at Florida       32       4       10       4       4       0       0       0       1       0       1       18       9       1       6       .325         *Apr 08       at Florida       33       5       9       4       <	*Mar 28	TEXAS A&M	26	2	5	2	1	0	1	9	2	0	0	0	1	1	0	1	4	24	9	0	6	.333
Apr 02       ULM       24       7       8       7       0       0       2       14       6       0       4       1       0       0       1       21       11       0       6       .329         *Apr 06       at Florida       24       2       4       1       0       0       4       4       0       0       0       1       0       1       21       11       0       6       .329         *Apr 06       at Florida       24       2       4       1       0       0       4       4       0       0       0       1       0       0       1       18       9       1       6       .329         *Apr 07       at Florida       32       4       10       4       4       0       0       0       2       1       0       3       24       5       0       11       .324         *Apr 08       at Florida       33       5       9       4       3       0       1       15       5       0       0       0       1       0       1       2       23       6       2       10       .322         Ap	*Mar 29	TEXAS A&M	23	5	5	4	1	0	0	6	9	0	1	0	1	0	0	0	2	21	6	0	10	.330
*Apr 06       at Florida       24       2       4       1       0       0       4       4       0       0       0       1       0       0       1       18       9       1       6       .325         *Apr 07       at Florida       32       4       10       4       4       0       0       0       0       1       18       9       1       6       .325         *Apr 07       at Florida       32       4       10       4       4       0       0       0       0       2       1       0       3       24       5       0       11       .324         *Apr 08       at Florida       33       5       9       4       3       0       1       15       5       0       0       0       1       0       1       2       23       6       2       10       .322         Apr 10       SOUTHEASTERN       33       7       12       7       2       0       2       0       1       1       1       0       1       0       1       2       3       2       1       1       2       2       3       2 <th1< td=""><td>*Mar 30</td><td>TEXAS A&amp;M</td><td>27</td><td>9</td><td>8</td><td>8</td><td>1</td><td>0</td><td>1</td><td>12</td><td>7</td><td>0</td><td>2</td><td>0</td><td>1</td><td>1</td><td>0</td><td>0</td><td>4</td><td>21</td><td>9</td><td>1</td><td>9</td><td>.329</td></th1<>	*Mar 30	TEXAS A&M	27	9	8	8	1	0	1	12	7	0	2	0	1	1	0	0	4	21	9	1	9	.329
*Apr 06       at Florida       24       2       4       1       0       0       4       4       0       0       0       1       0       0       1       18       9       1       6       .325         *Apr 07       at Florida       32       4       10       4       4       0       0       0       0       1       18       9       1       6       .325         *Apr 07       at Florida       32       4       10       4       4       0       0       0       0       2       1       0       3       24       5       0       11       .324         *Apr 08       at Florida       33       5       9       4       3       0       1       15       5       0       0       0       1       0       1       2       23       6       2       10       .322         Apr 10       SOUTHEASTERN       33       7       12       7       2       0       2       0       1       1       1       0       1       0       1       2       3       2       1       1       2       2       3       2 <th1< td=""><td>Apr 02</td><td>ULM</td><td>24</td><td>7</td><td>8</td><td>7</td><td>0</td><td>0</td><td>2</td><td>14</td><td>6</td><td>0</td><td>4</td><td>1</td><td>0</td><td>0</td><td>1</td><td>0</td><td>1</td><td>21</td><td>11</td><td>0</td><td>6</td><td>.329</td></th1<>	Apr 02	ULM	24	7	8	7	0	0	2	14	6	0	4	1	0	0	1	0	1	21	11	0	6	.329
*Apr 07       at Florida       32       4       10       4       4       0       0       14       4       0       0       0       2       1       0       3       24       5       0       11       .324         *Apr 08       at Florida       33       5       9       4       3       0       1       15       5       0       0       0       1       0       1       2       23       6       2       10       .322         Apr 10       SOUTHEASTERN       33       7       12       7       2       0       2       0       1       0       1       0       4       24       7       1       12       .324		at Florida	24	2	4	1	0	0	0	4	4	0	0	0	0	1	0	0	1	18	9	1	6	.325
*Apr 08       at Florida       33       5       9       4       3       0       1       15       5       0       0       0       1       0       1       2       23       6       2       10       .322         Apr 10       SOUTHEASTERN       33       7       12       7       2       0       2       0       1       1       1       0       1       2       23       6       2       10       .322		at Florida	32	4	10	4	4	0	0	14	4	0	0	0	0	2	1	0	3	24	5	0	11	.324
Apr 10 SOUTHEASTERN 33 7 12 7 2 0 2 20 7 0 1 1 1 0 1 0 4 24 7 1 12 .324		at Florida		5		4	3	0	1	15	5	0	0	0	0	1	0	1		23	6	2	10	
						7		0	2			0	1	1	1	0	1	0				1		
				235		219		9				0	34	11	20	17	20		99			27		

# 2024 TEAM GAME-BY-GAME PITCHING

Prior         Diraction         Dira <thdira< th="">         Diraction<th>Date</th><th>Opponent</th><th>ip</th><th>h</th><th>r</th><th>er</th><th>bb</th><th>SO</th><th>2b</th><th>3b</th><th>hr</th><th>wp</th><th>bk</th><th>hbp</th><th>dp</th><th>ibb</th><th>score</th><th>w-l</th><th>sv</th><th>era</th></thdira<>	Date	Opponent	ip	h	r	er	bb	SO	2b	3b	hr	wp	bk	hbp	dp	ibb	score	w-l	sv	era
Feb 09         MEMPHIS         5.0         2         0         0         3         3         0	-														-					
Feb 09         PITTSBURGH         7.0         2         0         0         3         6         0         0         1         1         0         5-0         3-0         0         0.00           Feb 10         PITTSBURGH         7.0         3         0         2         7         0													-		-					
Feb 10         PITTSBURGH         7.0         3         0         0         2         7         0         0         0         0         3         0         0         7.0         4.0         0         0.00           Feb 10         MEMPHIS         5.0         2         0         0         3         5         0																				
Feb 10         MEMPHIS         5.0         2         0         0         3         5         0					-	-			-		-		-			-				
Feb 15         vs Georgia Tech         7.0         10         8         6         5         5         4         0         2         0         0         1         0         12-8         6-0         0         1.17           Feb 16         vs Northwestem         7.0         11         12         10         3         9         3         0         2         1         0         1         0         1         12         7.0         0         2.60           Feb 28         BOISE STATE         7.0         7         5         5         4         5         0								-												
Feb 16         vs Northwesterm         7.0         11         12         10         3         9         3         0         2         1         0         1         10         0         13-12         7.0         0         2.60           Feb 17         vs Oklahoma St.         7.0         11         6         6         3         5         4         0         1         0         0         1         0         7.6         8.0         0         3.08           Feb 23         BOISE STATE         7.0         7         5         5         4         5         0         0         0         0         0         0         0         0         0         0         0         0         0         0         0         0         0         0         0         1         0         2         0         0         1         0         0         1         0         0         0         0         0         0         0         0         0         0         0         0         0         0         0         0         0         0         0         1         1         2         2         1         0         0 <td></td> <td>-</td> <td></td>																			-	
Feb 17         vs Oklahoma St.         7.0         11         6         6         3         5         4         0         1         1         0         7.6         8.0         0         3.08           Feb 22         BOISE STATE         10.0         5         2         0         1         13         1         0         0         0         1         0         0         3.2         9.0         0         2.57           Feb 23         BOISE STATE         7.0         6         3         3         2         9         1         0		0		11					3			1		1	0	0			0	
Feb 22         BOISE STATE         10.0         5         2         0         1         13         1         0         0         0         13.2         9.0         0         2.57           Feb 23         BOISE STATE         7.0         7         5         5         4         5         0 </td <td></td> <td>1</td> <td></td> <td>0</td> <td></td> <td></td> <td></td> <td></td> <td></td> <td></td>												1		0						
Feb 23       HOUSTON       7.0       6       3       3       2       9       1       0       0       0       2       0       0       10.2       2       2.84         Feb 24       HOUSTON       7.0       2       0       0       1       5       0	Feb 22	BOISE STATE		5	2	0	1	13	1	0	0	0	0	1	0	0	3-2	9-0	0	
Feb 23       HOUSTON       7.0       6       3       3       2       9       1       0       0       0       2       0       0       10.2       2       2.84         Feb 24       HOUSTON       7.0       2       0       0       1       5       0	Feb 23	BOISE STATE	7.0	7	5	5	4	5	0	0	2	0	0	0	0	0	8-5	10-0	1	2.82
Feb 24         AUSTIN PEAY         5.0         3         0         0         5         0         1         10         1         0         9         0         0         1         0         9         0         0         1         1         0         9         1         1         0         9         0         0         1         0         9         1         1         0         9         1         1         0         9         0         0         1         0         0         1         0         9         1         1         0         1         1         0         1         1         0         1				6	3	3	2	9	1	0	0	0	0	2	0	0	10-3	11-0	2	
Mar 01         ILLINOIS         7.0         6         2         2         3         8         1         0         1         2         0         3.2         14-0         2         2.41           Mar 01         SAN DIEGO STATE         6.0         2         1         1         0         9         0         0         1         0         0         1         1         0         9.1         15.0         2         2.33           Mar 02         SAN DIEGO STATE         7.0         3         1         1         4         4         0         0         1         0         0         3.1         16.0         3         2.2         3.3           Mar 02         SAN DIEGO STATE         7.0         2         0         0         1         0         0         0         0         0         2.1         18.0         4         2.10           Mar 03         LOUISIANA TECH         7.0         2         0         0         1         0         1         1         1         4         3.20         4         1.99           *Mar 04         at Kentucky         7.0         5         3         2         8         3	Feb 24	HOUSTON	7.0	2	0	0	1	5	0	0	0	0	0	0	0	0	5-0	12-0	2	2.59
Mar 01       SAN DIEGO STATE       6.0       2       1       1       0       9       0       0       1       0       0       1       1       0       9-1       15-0       2       2.33         Mar 02       SAN DIEGO STATE       7.0       3       1       1       4       4       0       0       1       0       0       0       0       0       3.1       16-0       3       2.25         Mar 02       MCNEESE       7.0       2       1       1       0       8       1       0<	Feb 24	AUSTIN PEAY	5.0	3	0	0	0	5	0	0	0	0	0	0	0	0	11-0	13-0	2	2.44
Mar 02       SAN DIEGO STATE       7.0       3       1       1       4       4       0       0       1       0       0       0       3.1       16-0       3       2.25         Mar 02       MCNEESE       7.0       2       1       1       2       5       0       0       0       0       0       2.1       17-0       4       2.17         Mar 03       MCNEESE       7.0       4       1       1       0       8       1       0       0       0       0       0       1       0       2.11       18-0       4       2.10         Mar 03       LOUISIANA TECH       7.0       2       0       0       1       7       0       1       1       4       1.39       1       1       0       4       1       1       0       0       0	Mar 01	ILLINOIS	7.0	6	2	2	3	8	1	0	0	1	0	1	2	0	3-2	14-0	2	2.41
Mar 02       MCNEESE       7.0       2       1       1       2       5       0       0       0       0       0       0       2       1       7.0       4       2       1       1       0       1       1       1       1       1       1       1       0       1       0       1 <th1< th="">       1       1</th1<>	Mar 01	SAN DIEGO STATE	6.0	2	1	1	0	9	0	0	1	0	0	1	1	0	9-1	15-0	2	2.33
Mar 03       MCNEESE       7.0       4       1       1       0       8       1       0       0       0       0       1       0       2.1       18.0       4       2.10         Mar 03       LOUISIANA TECH       7.0       2       0       0       1       7       0       0       0       0       0       1       0       2.0       19.0       4       1.98         *Mar 08       at Kentucky       7.0       7       2       2       3       5       2       0       0       0       1       1       0       2.0       14       1.99         *Mar 09       at Kentucky       7.0       9       3       2       8       3       0       1       0       1       1       4.33       22.0       4       2.03         Mar 16       OLE MISS       7.0       9       4       4       0       0       0       0       0       1       0       7.4       23.0       4       2.03         *Mar 17       OLE MISS       7.0       6       5       2       2       8       2       0       0       0       0       2.9       2.4.1	Mar 02	SAN DIEGO STATE	7.0	3	1	1	4	4	0	0	1	0	0	0	0	0	3-1	16-0	3	2.25
Mar 03       LOUISIANA TECH       7.0       2       0       0       1       7       0       0       0       0       1       0       2-0       19-0       4       1.98         *Mar 08       at Kentucky       7.0       7       2       2       3       5       2       0       0       0       1       0       0       6-2       20-0       4       1.99         *Mar 09       at Kentucky       7.0       5       3       2       5       8       2       0       1       1       0       6-2       20-0       4       1.99         *Mar 10       at Kentucky       7.0       9       3       3       2       8       3       0       1       0       0       6-2       0       4       1.99         *Mar 12       TEXAS       7.0       9       4       4       1       4       0       0       0       0       0       0       7.4       23.0       4       2.12         *Mar 16       OLE MISS       7.0       13       9       9       3       9       2       0       1       0       2.4       2.4       2.4       2.4 <td>Mar 02</td> <td>MCNEESE</td> <td>7.0</td> <td>2</td> <td>1</td> <td>1</td> <td>2</td> <td>5</td> <td>0</td> <td>0</td> <td>0</td> <td>0</td> <td>0</td> <td>0</td> <td>0</td> <td>0</td> <td>2-1</td> <td>17-0</td> <td>4</td> <td>2.17</td>	Mar 02	MCNEESE	7.0	2	1	1	2	5	0	0	0	0	0	0	0	0	2-1	17-0	4	2.17
Mar 03       LOUISIANA TECH       7.0       2       0       0       1       7       0       0       0       0       1       0       2-0       19-0       4       1.98         *Mar 08       at Kentucky       7.0       7       2       2       3       5       2       0       0       0       1       0       0       6-2       20-0       4       1.99         *Mar 09       at Kentucky       7.0       5       3       2       5       8       2       0       1       1       0       6-2       20-0       4       1.99         *Mar 10       at Kentucky       7.0       9       3       3       2       8       3       0       1       0       0       6-2       20-0       4       1.99         *Mar 12       TEXAS       7.0       9       4       4       1       4       0       0       0       0       0       0       0       1       0       7.4       23.0       4       212         *Mar 16       OLE MISS       7.0       13       9       9       3       9       2       0       1       0       0	Mar 03	MCNEESE	7.0	4	1	1	0	8	1	0	0	0	0	0	1	0	2-1	18-0	4	2.10
*Mar 09       at Kentucky       7.0       5       3       2       5       8       2       0       1       1       1       1       4.3       21-0       4       1.99         *Mar 10       at Kentucky       7.0       9       3       3       2       8       3       0       1       0       1       1       0       8.3       22-0       4       2.03         Mar 12       TEXAS       7.0       9       4       4       1       4       0       0       0       1       0       7.4       23-0       4       2.12         *Mar 16       OLE MISS       7.0       6       5       2       2       8       2       0       0       0       0       1       0       7.4       23-0       4       2.12         *Mar 17       OLE MISS       7.0       13       9       9       3       9       2       0       1       1       0       0       2.9       2.4-2       4       2.03         *Mar 18       OLE MISS       7.0       13       9       9       3       9       2       0       1       0       0       2.1 <t< td=""><td>Mar 03</td><td>LOUISIANA TECH</td><td></td><td>2</td><td>0</td><td>0</td><td>1</td><td>7</td><td>0</td><td>0</td><td>0</td><td>0</td><td>0</td><td>0</td><td>1</td><td>0</td><td>2-0</td><td>19-0</td><td>4</td><td>1.98</td></t<>	Mar 03	LOUISIANA TECH		2	0	0	1	7	0	0	0	0	0	0	1	0	2-0	19-0	4	1.98
*Mar 10       at Kentucky       7.0       9       3       3       2       8       3       0       1       0       0       1       1       0       8-3       22-0       4       2.03         Mar 12       TEXAS       7.0       9       4       4       1       4       0       0       0       0       1       0       7.4       23-0       4       2.12         *Mar 16       OLE MISS       7.0       2       0       0       4       4       0       0       0       0       0       0       7.4       23-0       4       2.12         *Mar 16       OLE MISS       7.0       6       5       2       2       8       2       0       0       0       0       2       0       3.0       24-0       4       2.03         *Mar 17       OLE MISS       7.0       13       9       9       3       9       2       0       1       1       0       2.5       24-1       4       2.03         *Mar 23       at Mizzou       6.0       5       3       0       0       8       0       0       0       2       1       0 <td>*Mar 08</td> <td>at Kentucky</td> <td>7.0</td> <td>7</td> <td>2</td> <td>2</td> <td>3</td> <td>5</td> <td>2</td> <td>0</td> <td>0</td> <td>0</td> <td>0</td> <td>1</td> <td>0</td> <td>0</td> <td>6-2</td> <td>20-0</td> <td>4</td> <td>1.99</td>	*Mar 08	at Kentucky	7.0	7	2	2	3	5	2	0	0	0	0	1	0	0	6-2	20-0	4	1.99
Mar 12       TEXAS       7.0       9       4       4       1       4       0       0       0       0       1       0       7.4       23.0       4       2.12         *Mar 16       OLE MISS       7.0       2       0       0       4       4       0       0       0       0       0       0       0       2       0       3.0       24.0       4       2.12         *Mar 16       OLE MISS       7.0       6       5       2       2       8       2       0       0       0       0       1       0       2.5       2.4.1       4       2.03         *Mar 17       OLE MISS       7.0       13       9       9       3       9       2       0       1       1       0       4       0       2.5       2.4.1       4       2.03         *Mar 22       at Mizzou       6.0       1       10       7       4       6       4       0       10       0       2.5       2.4.1       4       2.50         *Mar 23       at Mizzou       7.0       3       3       2       2       3       0       0       0       0       1	*Mar 09	at Kentucky	7.0	5	3	2	5	8	2	0	1	1	0	1	1	1	4-3	21-0	4	1.99
*Mar 16       OLE MISS       7.0       2       0       0       4       4       0       0       0       0       0       2       0       3-0       24-0       4       2.03         *Mar 17       OLE MISS       7.0       6       5       2       2       8       2       0       0       0       0       0       2.5       2.4-1       4       2.03         *Mar 18       OLE MISS       7.0       13       9       9       3       9       2       0       1       1       0       4       0       0       2.9       24-2       4       2.03         *Mar 18       OLE MISS       7.0       13       9       9       3       9       2       0       1       1       0       4       0       0       0       1       0       2.9       24-2       4       2.33         *Mar 22       at Mizzou       6.0       1       10       7       4       6       4       0       1       0       0       2.3       24-4       4       2.42         *Mar 23       at Mizzou       7.0       2       2       2       2       0 <th< td=""><td>*Mar 10</td><td>at Kentucky</td><td>7.0</td><td>9</td><td>3</td><td>3</td><td>2</td><td>8</td><td>3</td><td>0</td><td>1</td><td>0</td><td>0</td><td>1</td><td>1</td><td>0</td><td>8-3</td><td>22-0</td><td>4</td><td>2.03</td></th<>	*Mar 10	at Kentucky	7.0	9	3	3	2	8	3	0	1	0	0	1	1	0	8-3	22-0	4	2.03
*Mar 17       OLE MISS       7.0       6       5       2       2       8       2       0       0       0       0       1       0       2-5       24-1       4       2.03         *Mar 18       OLE MISS       7.0       13       9       9       3       9       2       0       1       1       0       4       0       0       2-9       24-2       4       2.31         *Mar 22       at Mizzou       6.0       11       10       7       4       6       4       0       1       0       0       9-10       24-3       4       2.50         *Mar 23       at Mizzou       6.0       5       3       0       0       8       0       0       0       2       1       0       2-3       24-4       4       2.42         *Mar 24       at Mizzou       7.0       3       3       2       2       3       0       0       0       0       2       1       0       4-3       25-4       4       2.42         *Mar 26       at Nicholls       7.0       2       2       2       2       5       0       0       0       0	Mar 12	TEXAS	7.0	9	4	4	1	4	0	0	0	0	0	0	1	0	7-4	23-0	4	2.12
*Mar 18       OLE MISS       7.0       13       9       9       3       9       2       0       1       1       0       4       0       0       2-9       24-2       4       2.31         *Mar 22       at Mizzou       6.0       11       10       7       4       6       4       0       1       0       0       9-10       24-3       4       2.50         *Mar 23       at Mizzou       6.0       5       3       0       0       8       0       0       0       2       1       0       2-3       24-4       4       2.42         *Mar 24       at Mizzou       7.0       3       3       2       2       3       0       0       1       0       0       2       1       0       4-3       25-4       4       2.42         *Mar 26       at Nicholls       7.0       2       2       2       2       5       0       0       0       0       10       2-1       27-4       4       2.33         *Mar 28       TEXAS A&M       8.0       7       1       1       3       5       0       0       0       0       0	*Mar 16	OLE MISS	7.0	2	0	0	4	4	0	0	0	0	0	0	2	0	3-0	24-0	4	2.03
*Mar 22       at Mizzou       6.0       11       10       7       4       6       4       0       1       0       0       9-10       24-3       4       2.50         *Mar 23       at Mizzou       6.0       5       3       0       0       8       0       0       0       0       2       1       0       2-3       24-4       4       2.42         *Mar 24       at Mizzou       7.0       3       3       2       2       3       0       0       1       0       0       2       1       0       4-3       25-4       4       2.42         *Mar 26       at Nicholls       7.0       2       2       2       2       5       0       0       0       0       1       0       0-2       1       0       10-2       26-4       4       2.39         *Mar 28       TEXAS A&M       8.0       7       1       1       3       5       0       0       0       0       1       0       2-1       27-4       4       2.33         *Mar 29       TEXAS A&M       7.0       6       1       1       7       8       0       0	*Mar 17	OLE MISS	7.0	6	5	2	2	8	2	0	0	0	0	0	1	0	2-5	24-1	4	2.03
*Mar 23       at Mizzou       6.0       5       3       0       0       8       0       0       0       2       1       0       2-3       24-4       4       2.42         *Mar 24       at Mizzou       7.0       3       3       2       2       3       0       0       1       0       0       2       1       0       4-3       25-4       4       2.41         Mar 26       at Nicholls       7.0       2       2       2       2       5       0       0       0       0       2       1       0       4-3       25-4       4       2.41         Mar 26       at Nicholls       7.0       2       2       2       2       5       0       0       0       0       10       2-1       27-4       4       2.33         *Mar 29       TEXAS A&M       7.0       6       1       1       7       8       0       0       0       0       0       5-1       28-4       4       2.29         *Mar 30       TEXAS A&M       7.0       6       1       1       7       8       0       0       0       0       0       9-3	*Mar 18	OLE MISS	7.0	13	9	9	3	9	2	0	1	1	0	4	0	0	2-9	24-2	4	2.31
*Mar 24       at Mizzou       7.0       3       3       2       2       3       0       0       1       0       0       2       1       0       4-3       25-4       4       2.41         Mar 26       at Nicholls       7.0       2       2       2       2       5       0       0       0       0       2       1       0       10-2       26-4       4       2.39         *Mar 28       TEXAS A&M       8.0       7       1       1       3       5       0       0       0       0       1       0       2-1       27-4       4       2.33         *Mar 29       TEXAS A&M       7.0       6       1       1       7       8       0       0       0       0       1       0       5-1       28-4       4       2.33         *Mar 29       TEXAS A&M       7.0       6       1       1       7       8       0       0       0       0       1       0       5-1       28-4       4       2.29         *Mar 30       TEXAS A&M       7.0       5       3       3       4       7       0       1       0       1       <	*Mar 22	at Mizzou	6.0	11	10	7	4	6	4	0	1	0	0	1	0	0	9-10	24-3	4	2.50
Mar 26       at Nicholls       7.0       2       2       2       2       5       0       0       0       2       1       0       10-2       26-4       4       2.39         *Mar 28       TEXAS A&M       8.0       7       1       1       3       5       0       0       0       0       0       1       0       2-1       27-4       4       2.33         *Mar 29       TEXAS A&M       7.0       6       1       1       7       8       0       0       0       0       1       0       2-1       27-4       4       2.33         *Mar 29       TEXAS A&M       7.0       6       1       1       7       8       0       0       0       0       1       0       5-1       28-4       4       2.33         *Mar 30       TEXAS A&M       7.0       5       3       3       4       7       0       1       0       1       0       9-3       29-4       4       2.31         Apr 02       ULM       7.0       8       4       4       2       5       2       0       0       1       0       0       0       7-4<	*Mar 23	at Mizzou	6.0	5	3	0	0	8	0	0	0	0	0	2	1	0	2-3	24-4	4	2.42
*Mar 28       TEXAS A&M       8.0       7       1       1       3       5       0       0       0       0       0       1       0       2-1       27-4       4       2.33         *Mar 29       TEXAS A&M       7.0       6       1       1       7       8       0       0       0       0       1       0       2-1       27-4       4       2.33         *Mar 29       TEXAS A&M       7.0       6       1       1       7       8       0       0       0       0       1       0       5-1       28-4       4       2.29         *Mar 30       TEXAS A&M       7.0       5       3       3       4       7       0       1       0       1       0       9-3       29-4       4       2.31         Apr 02       ULM       7.0       8       4       4       2       5       2       0       0       1       0       0       9-3       29-4       4       2.36         *Apr 02       ULM       7.0       8       4       4       1       5       1       0       1       0       0       0       0       2.4	*Mar 24	at Mizzou	7.0	3	3	2	2	3	0	0	1	0	0	2	1	0	4-3	25-4	4	2.41
*Mar 29       TEXAS A&M       7.0       6       1       1       7       8       0       0       0       0       1       0       5-1       28-4       4       2.29         *Mar 30       TEXAS A&M       7.0       5       3       3       4       7       0       1       0       1       0       9-3       29-4       4       2.31         Apr 02       ULM       7.0       8       4       4       2       5       2       0       0       1       0       0       9-3       29-4       4       2.31         Apr 02       ULM       7.0       8       4       4       2       5       2       0       0       1       0       0       9-3       29-4       4       2.31         *Apr 06       at Florida       6.0       6       4       4       1       5       1       0       1       0       0       0       0       2-4       30-5       4       2.42         *Apr 07       at Florida       8.0       8       3       3       2       14       2       0       0       1       0       0       4-3       31-5 <td>Mar 26</td> <td>at Nicholls</td> <td>7.0</td> <td>2</td> <td>2</td> <td>2</td> <td>2</td> <td>5</td> <td>0</td> <td>0</td> <td>0</td> <td>0</td> <td>0</td> <td>2</td> <td>1</td> <td>0</td> <td>10-2</td> <td>26-4</td> <td>4</td> <td>2.39</td>	Mar 26	at Nicholls	7.0	2	2	2	2	5	0	0	0	0	0	2	1	0	10-2	26-4	4	2.39
*Mar 30       TEXAS A&M       7.0       5       3       3       4       7       0       1       0       1       0       9-3       29-4       4       2.31         Apr 02       ULM       7.0       8       4       4       2       5       2       0       0       1       0       0       9-3       29-4       4       2.31         *Apr 02       ULM       7.0       8       4       4       2       5       2       0       0       1       0       0       0       7-4       30-4       4       2.36         *Apr 06       at Florida       6.0       6       4       4       1       5       1       0       1       0       0       0       0       2-4       30-5       4       2.42         *Apr 07       at Florida       8.0       8       3       3       2       14       2       0       0       1       0       4-3       31-5       4       2.43         *Apr 08       at Florida       7.2       6       6       1       6       7       1       1       0       0       0       5-6       31-6       4 </td <td>*Mar 28</td> <td>TEXAS A&amp;M</td> <td>8.0</td> <td>7</td> <td>1</td> <td>1</td> <td>3</td> <td>5</td> <td>0</td> <td>0</td> <td>0</td> <td>0</td> <td>0</td> <td>0</td> <td>1</td> <td>0</td> <td>2-1</td> <td>27-4</td> <td>4</td> <td>2.33</td>	*Mar 28	TEXAS A&M	8.0	7	1	1	3	5	0	0	0	0	0	0	1	0	2-1	27-4	4	2.33
Apr 02       ULM       7.0       8       4       4       2       5       2       0       0       1       0       0       0       7.4       30-4       4       2.36         *Apr 06       at Florida       6.0       6       4       4       1       5       1       0       1       0       0       0       7.4       30-4       4       2.36         *Apr 06       at Florida       8.0       8       3       3       2       14       2       0       0       1       0       0       0       0       2-4       30-5       4       2.42         *Apr 07       at Florida       8.0       8       3       3       2       14       2       0       0       1       0       2       1       0       4-3       31-5       4       2.43         *Apr 08       at Florida       7.2       6       6       1       6       7       1       1       0       0       0       5-6       31-6       4       2.38         Apr 10       SOUTHEASTERN       8.0       8       5       5       3       9       1       0       2 <t< td=""><td>*Mar 29</td><td>TEXAS A&amp;M</td><td>7.0</td><td>6</td><td>1</td><td>1</td><td>7</td><td>8</td><td>0</td><td>0</td><td>0</td><td>0</td><td>0</td><td>0</td><td>1</td><td>0</td><td>5-1</td><td>28-4</td><td>4</td><td>2.29</td></t<>	*Mar 29	TEXAS A&M	7.0	6	1	1	7	8	0	0	0	0	0	0	1	0	5-1	28-4	4	2.29
*Apr 06       at Florida       6.0       6       4       4       1       5       1       0       1       0       0       0       0       2-4       30-5       4       2.42         *Apr 07       at Florida       8.0       8       3       3       2       14       2       0       0       1       0       2       1       0       4-3       31-5       4       2.42         *Apr 08       at Florida       7.2       6       6       1       6       7       1       1       0       0       1       0       5-6       31-6       4       2.38         Apr 10       SOUTHEASTERN       8.0       8       5       5       3       9       1       0       2       0       0       7-5       32-6       4       2.44	*Mar 30	TEXAS A&M	7.0	5	3	3	4	7	0	1	0	1	0	1	0	0	9-3	29-4	4	2.31
*Apr 07       at Florida       8.0       8       3       3       2       14       2       0       0       1       0       2       1       0       4-3       31-5       4       2.43         *Apr 08       at Florida       7.2       6       6       1       6       7       1       1       0       0       1       0       5-6       31-6       4       2.38         Apr 10       SOUTHEASTERN       8.0       8       5       5       3       9       1       0       2       0       0       0       7-5       32-6       4       2.44	Apr 02	ULM	7.0	8	4	4	2	5	2	0	0	1	0	0	0	0	7-4	30-4	4	2.36
*Apr 08         at Florida         7.2         6         6         1         6         7         1         1         0         0         1         0         5-6         31-6         4         2.38           Apr 10         SOUTHEASTERN         8.0         8         5         3         9         1         0         2         0         0         0         7-5         32-6         4         2.44	*Apr 06	at Florida	6.0	6	4	4	1	5	1	0	1	0	0	0	0	0	2-4	30-5	4	2.42
Apr 10 SOUTHEASTERN 8.0 8 5 5 3 9 1 0 2 0 0 0 0 7-5 32-6 4 2.44	*Apr 07	at Florida	8.0	8	3	3	2	14	2	0	0	1	0	2	1	0	4-3	31-5	4	2.43
	*Apr 08	at Florida	7.2	6	6	1	6	7	1	1	0	0	0	1	0	0	5-6	31-6	4	2.38
Totals 260.2 211 113 91 96 254 37 2 17 9 0 28 20 1 235-113 32-6 4 2.44	Apr 10	SOUTHEASTERN	8.0	8	5	5	3	9	1	0	2	0	0	0	0	0	7-5	32-6	4	2.44
	Totals		260.2	211	113	91	96	254	37	2	17	9	0	28	20	1	235-113	32-6	4	

DATE	OPPONENT	1	2	3	4	5	6	7	8	9	# (RECORD)
EB. 8	NICHOLLS	COFFEY	BRIGGS	PLEASANTS	NEWLAND	LYNCH	REDOUTEY	PETTY	BERGERON	GUTIERREZ	1-0
EB. 9	MEMPHIS	COFFEY	BRIGGS	PLEASANTS	NEWLAND	LYNCH	REDOUTEY	GUTIERREZ	CARSON	PETTY	2-0
EB. 9	PITTSBURGH	COFFEY	BRIGGS	PLEASANTS	NEWLAND	GUTIERREZ	WALKER	REDOUTEY	LYNCH	PETTY	3-0
EB. 10	PITTSBURGH	COFFEY	BRIGGS	PLEASANTS	NEWLAND	GUTIERREZ	REDOUTEY	CARSON	LYNCH	PETTY	4-0
EB. 10	MEMPHIS	COFFEY	BRIGGS	PLEASANTS	NEWLAND	GUTIERREZ	REDOUTEY	EDWARDS	BERGERON	DANIEL	5-0
EB. 15	VS. GEORGIA TECH	COFFEY	BRIGGS	PLEASANTS	NEWLAND	GUTIERREZ	REDOUTEY	LYNCH	CARSON	PETTY	6-0
EB. 16	VS. #22 NORTHWESTERN	COFFEEY	BRIGGS	PLEASANTS	GUTIERREZ	NEWLAND	REDOUTEY	LYNCH	BERGERON	PETTY	7-0
EB. 17	VS. #6/8 OKLAHOMA ST.	COFFEY	BRIGGS	PLEASANTS	GUTIERREZ	NEWLAND	REDOUTEY	CARSON	BERGERON	PETTY	8-0
EB. 22	BOISE STATE	COFFEY	BRIGGS	PLEASANTS	GUTIERREZ	NEWLAND	REDOUTEY	CARSON	BERGERON	PETTY	9-0
EB. 23	BOISE STATE	COFFEY	BRIGGS	PLEASANTS	GUTIERREZ	NEWLAND	REDOUTEY	CARSON	EDWARDS	PETTY	10-0
EB. 23	HOUSTON	COFFEY	BRIGGS	PLEASANTS	GUTIERREZ	NEWLAND	REDOUTEY	CARSON	BERGERON	DANIEL	11-0
EB. 24	HOUSTON	COFFEY	BRIGGS	PLEASANTS	GUTIERREZ	NEWLAND	REDOUTEY	CARSON	BERGERON	DANIEL	12-0
EB. 24	AUSTIN PEAY	COFFEY	BRIGGS	PLEASANTS	GUTIERREZ	NEWLAND	REDOUTEY	CARSON	WALKER	DANIEL	13-0
MARCH 1	ILLINOIS	COFFEY	BRIGGS	PLEASANTS	GUTIERREZ	NEWLAND	REDOUTEY	CARSON	LYNCH	DANIEL	14-0
MARCH 1	SAN DIEGO ST.	COFFEY	BRIGGS	PLEASANTS	GUTIERREZ	NEWLAND	REDOUTEY	LYNCH	BERGERON	DANIEL	15-0
MARCH 2	SAN DIEGO ST.	COFFEY	BRIGGS	PLEASANTS	GUTIERREZ	NEWLAND	REDOUTEY	CARSON	LYNCH	DANIEL	16-0
MARCH 2	MCNEESE	BRIGGS	NEWLAND	PLEASANNTS	GUTIERREZ	REDOUTEY	LYNCH	MCKEE	BERGERON	DANIEL	17-0
/ARCH 3	MCNEESE	BRIGGS	NEWLAND	PLEASANTS	GUTIERREZ	REDOUTEY	BERGERON	MCKEE	LYNCH	DANIEL	18-0
MARCH 3	LA TECH	BRIGGS	NEWLAND	PLEASANTS	GUTIERREZ	REDOUTEY	BERGERON	MCKEE	CARSON	DANIEL	19-0
MARCH 8	AT #21/23 KENTUCKY	BRIGGS	NEWLAND	PLEASANTS	GUTIERREZ	REDOUTEY	BERGERON	MCKEE	LYNCH	DANIEL	20-0, 1-0
MARCH 9	AT #21/23 KENTUCKY	BRIGGS	NEWLAND	PLEASANTS	GUTIERREZ	REDOUTEY	BERGERON	MCKEE	LYNCH	DANIEL	21-0, 2-0
MARCH 10	AT #21/23 KENTUCKY	BRIGGS	NEWLAND	PLEASANTS	GUTIERREZ	REDOUTEY	BERGERON	MCKEE	CARSON	DANIEL	22-0, 3-0
MARCH 12	#3 TEXAS	BRIGGS	NEWLAND	PLEASANTS	GUTIERREZ	REDOUTEY	BERGERON	PETTY	LYNCH	DANIEL	23-0, 3-0
MARCH 16	OLE MISS	BRIGGS	NEWLAND	PLEASANTS	GUTIERREZ	REDOUTEY	BERGERON	PETTY	LYNCH	DANIEL	24-0, 4-0
MARCH 17	OLE MISS	BRIGGS	NEWLAND	PLEASANTS	GUTIERREZ	REDOUTEY	BERGERON	PETTY	LYNCH	DANIEL	24-1, 4-1
MARCH 18	OLE MISS	BRIGGS	PLEASANTS	NEWLAND	GUTIERREZ	PETTY	BERGERON	REDOUTEY	LYNCH	DANIEL	24-2, 4-2
MARCH 22	AT #15/16 MISSOURI	BRIGGS	PLEASANTS	NEWLAND	GUTIERREZ	PETTY	LYNCH	REDOUTEY	BERGERON	DANIEL	24-3, 4-3
MARCH 23	AT #15/16 MISSOURI	BRIGGS	PLEASANTS	NEWLAND	GUTIERREZ	PETTY	LYNCH	REDOUTEY	CARSON	MCKEE	24-4, 4-4
MARCH 24	AT #15/16 MISSOURI	PETTY	BRIGGS	NEWLAND	GUTIERREZ	PLEASANTS	LYNCH	REDOUTEY	BERGERON	DANIEL	25-4, 5-4
MARCH 26	AT NICHOLLS	NEWLAND	BRIGGS	PLEASANTS	GUTIERREZ	LYNCH	PETTY	REDOUTEY	CARSON	MCKEE	26-4, 5-4
MARCH 28	#11/12 TEXAS A&M	NEWLAND	BRIGGS	PLEASANTS	GUTIERREZ	LYNCH	PETTY	REDOUTEY	BERGERON	MCKEE	27-4, 6-4
/ARCH 29	#11/12 TEXAS A&M	NEWLAND	BRIGGS	PLEASANTS	GUTIERREZ	LYNCH	PETTY	REDOUTEY	BERGERON	MCKEE	28-4, 7-4
MARCH 30	#11/12 TEXAS A&M	NEWLAND	BRIGGS	PLEASANTS	GUTIERREZ	LYNCH	PETTY	REDOUTEY	BERGERON	MCKEE	29-4, 8-4
APRIL 2	ULM	NEWLAND	BRIGGS	PLEASANTS	GUTIERREZ	LYNCH	PETTY	REDOUTEY	CARSON	MCKEE	30-4, 8-4
APRIL 6	AT #10 FLORIDA	NEWLAND	BRIGGS	PLEASANTS	GUTIERREZ	LYNCH	PETTY	REDOUTEY	BERGERON	MCKEE	30-5, 8-5
APRIL 7	AT #10 FLORIDA	NEWLAND	BRIGGS	PLEASANTS	GUTIERREZ	LYNCH	PETTY	REDOUTEY	BERGERON	MCKEE	31-5, 9-5
APRIL 8	AT #10 FLORIDA	NEWLAND	BRIGGS	PLEASANTS	GUTIERREZ	LYNCH	PETTY	REDOUTEY	BERGERON	MCKEE	31-6, 9-6
APRIL 10	SOUTHEASTERN LA.	NEWLAND	BRIGGS	PLEASANTS	GUTIERREZ	REDOUTEY	PETTY	WALKER	CARSON	MCKEE	32-6, 9-6

DATE	OPPONENT	С	1B	2B	3B	SS	LF	CF	RF	DP	SP
	NICHOLLS	BERGERON	GUTIERREZ	PETTY	COFFEY	PLEASANTS	NEWLAND	BRIGGS	REDOUTEY	LYNCH	BERZON
FEB. 9	MEMPHIS	CARSON	GUTIERREZ	PETTY	COFFEY	PLEASANTS	NEWLAND	BRIGGS	REDOUTEY	LYNCH	STROOD
FEB. 9	PITTSBURGH	BERGERON	GUTIERREZ	PETTY	COFFEY	PLEASANTS	NEWLAND	BRIGGS	REDOUTEY	WALKER	LYNCH
FEB. 10	PITTSBURGH	CARSON	GUTIERREZ	PETTY	COFFEY	PLEASANTS	NEWLAND	BRIGGS	REDOUTEY	LYNCH	CHAFFIN
FEB. 10	MEMPHIS	BERGERON	GUTIERREZ	DANIEL	COFFEY	PLEASANTS	NEWLAND	BRIGGS	REDOUTEY	EDWARDS	CASANO
FEB. 15	VS, GEORGIA TECH	CARSON	GUTIERREZ	PETTY	COFFEY	PLEASANTS	NEWLAND	BRIGGS	REDOUTEY	LYNCH	CHAFFIN
FEB. 16	VS. #22 NORTHWESTERN	BERGERON	GUTIERREZ	PETTY	COFFEY	PLEASANTS	NEWLAND	BRIGGS	REDOUTEY		LYNCH
FEB. 17	VS. #6/8 OKLAHOMA ST.	BERGERON	GUTIERREZ	PETTY	COFFEY	PLEASANTS	NEWLAND	BRIGGS	REDOUTEY	CARSON	BERZON
FEB. 22	BOISE STATE	BERGERON	GUTIERREZ	PETTY	COFFEY	PLEASANTS	NEWLAND	BRIGGS	REDOUTEY	CARSON	BERZON
FEB. 23	BOISE STATE	CARSON	GUTIERREZ	PETTY	COFFEY	PLEASANTS	NEWLAND	BRIGGS	REDOUTEY	EDWARDS	CHAFFIN
FEB. 23	HOUSTON	BERGERON	GUTIERREZ	DANIEL	COFFEY	PLEASANTS	NEWLAND	BRIGGS	REDOUTEY	CARSON	CHAFFIN
FEB. 24	HOUSTON	BERGERON	GUTIERREZ	DANIEL	COFFEY	PLEASANTS	NEWLAND	BRIGGS	REDOUTEY	CARSON	CHAFFIN
FEB. 24	AUSTIN PEAY	CARSON	GUTIERREZ	DANIEL	COFFEY	PLEASANTS	NEWLAND	BRIGGS	REDOUTEY	WALKER	CASANO
MARCH 1	ILLINOIS	CARSON	GUTIERREZ	DANIEL	COFFEY	PLEASANTS	NEWLAND	BRIGGS	REDOUTEY	LYNCH	CASANO\
MARCH1	SAN DIEGO ST.	BERGERON	GUTIERREZ	DANIEL	COFFEY	PLEASANTS	NEWLAND	BRIGGS	REDOUTEY	LYNCH	BERZON
MARCH 2	SAN DIEGO ST.	CARSON	GUTIERREZ	DANIEL	COFFEY	PLEASANTS	NEWLAND	BRIGGS	REDOUTEY	LYNCH	CHAFFIN
MARCH 2	MCNEESE	BERGERON	GUTIERREZ	DANIEL	MCKEE	PLEASANTS	NEWLAND	BRIGGS	REDOUTEY		LYNCH
MARCH 3	MCNEESE	BERGERON	GUTIERREZ	DANIEL	MCKEE	PLEASANTS	NEWLAND	BRIGGS	REDOUTEY	LYNCH	BERZON
MARCH 3	LA TECH	CARSON	GUTIERREZ	DANIEL	MCKEE	PLEASANTS	NEWLAND	BRIGGS	REDOUTEY	BERGERON	I LYNCH
MARCH 8	AT #21/23 KENTUCKY	BERGERON	GUTIERREZ	DANIEL	MCKEE	PLEASANTS	NEWLAND	BRIGGS	REDOUTEY	LYNCH	BERZON
MARCH 9	AT #21/23 KENTUCKY	CARSON	GUTIERREZ	DANIEL	MCKEE	PLEASANTS	NEWLAND	BRIGGS	REDOUTEY	BERGERON	I LYNCH
MARCH 10	AT #21/23 KENTUCKY	BERGERON	GUTIERREZ	DANIEL	MCKEE	PLEASANTS	NEWLAND	BRIGGS	REDOUTEY	LYNCH	CHAFFIN
MARCH 12	#3 TEXAS	BERGERON	GUTIERREZ	PETTY	DANIEL	PLEASANTS	NEWLAND	BRIGGS	REDOUTEY	LYNCH	BERZON
MARCH 16	OLE MISS	BERGERON	GUTIERREZ	PETTY	DANIEL	PLEASANTS	NEWLAND	BRIGGS	REDOUTEY		LYNCH
MARCH 17	OLE MISS	BERGERON	GUTIERREZ	PETTY	DANIEL	PLEASANTS	NEWLAND	BRIGGS	REDOUTEY	LYNCH	BERZERO
MARCH 18	OLE MISS	BERGERON	GUTIERREZ	PETTY	DANIEL	PLEASANTS	NEWLAND	BRIGGS	REDOUTEY	LYNCH	CHAFFIN
MARCH 22	AT #15/16 MISSOURI	BERGERON	GUTIERREZ	PETTY	DANIEL	PLEASANTS	NEWLAND	BRIGGS	REDOUTEY	LYNCH	BERZON
MARCH 23	AT #15/16 MISSOURI	CARSON	GUTIERREZ	PETTY	MCKEE	PLEASANTS	NEWLAND	BRIGGS	REDOUTEY	LYNCH	CHAFFIN
MARCH 24	AT #15/16 MISSOURI	BERGERON	GUTIERREZ	PETTY	DANIEL	PLEASANTS	NEWLAND	BRIGGS	REDOUTEY		LYNCH
MARCH 26	AT NICHOLLS	CARSON	GUTIERREZ	PETTY	MCKEE	PLEASANTS	NEWLAND	BRIGGS	REDOUTEY	LYNCH	CHAFFIN
MARCH 28	# 11/12 TEXAS A&M	BERGERON	GUTIERREZ	PETTY	MCKEE	PLEASANTS	NEWLAND	BRIGGS	REDOUTEY	LYNCH	BERZON
MARCH 29	#11/12 TEXAS A&M	BERGERON	GUTIERREZ	PETTY	MCKEE	PLEASANTS	NEWLAND	BRIGGS	REDOUTEY		LYNCH
MARCH 30	#11/12 TEXAS A&M	BERGERON	GUTIERREZ	PETTY	MCKEE	PLEASANTS	NEWLAND	BRIGGS	REDOUTEY	LYNCH	CHAFFIN
APRIL 2	ULM	CARSON	GUTIERREZ	PETTY	MCKEE	PLEASANTS	NEWLAND	BRIGGS	REDOUTEY	LYNCH	CASANO
APRIL 6	AT #10 FLORIDA	BERGERON	GUTIERREZ	PETTY	MCKEE	PLEASANTS	NEWLAND	BRIGGS	REDOUTEY	LYNCH	BERZON
APRIL 7	AT #10 FLORIDA	BERGERON	GUTIERREZ	PETTY	MCKEE	PLEASANTS	NEWLAND	BRIGGS	REDOUTEY		LYNCH
APRIL 8	AT #10 FLORIDA	BERGERON	GUTIERREZ	PETTY	MCKEE	PLEASANTS	NEWLAND	BRIGGS	REDOUTEY	LYNCH	CHAFFIN
APRIL 10	SOUTHEASTERN LA.	CARSON	GUTIERREZ	PETTY	MCKEE	PLEASANTS	NEWLAND	BRIGGS	REDOUTEY	WALKER	LYNCH

# **TIGER FINDINGS: PLAYER FACTS**

#### **NO. 1 SYDNEY PETERSON**

Aspires to be a Dermatologist...majoring in biological sciences...her top superstition is not stepping on the chalk lines before games...a couple items on her bucket lise are learning to play the piano and speaking French fluently...her favorite animal is an elephant... her favorite sport outside of softball is baseball...if she could pick a mentor it would be Shohei Ohtani...if she could be any fictional character she would be Harry Potter's Hermine Granger.

#### NO. 2 MADDOX MCKEE

A sports administration major...must have her hair done the same way for every game...some items on her bucket list include skydiving and touring Europe...if she could pick anyone to be her mentor, it would be Kobe Bryant...fun fact, she has an extra vertebrae in her back...favorite sport outside of softball is volleyball...loves pandas...if she could be a fictional character she would be Peter Pan.

#### **NO. 3 MAIA TOWNSEND**

Wants a career as a Sports Lawyer...majoring in mass communications with a concentration in political communications... wants to go to Australia...would like Kobe Bryant as a mentor...can do a backhand spring...favorite sport outside of softball is college football...if she could learn any skill, it would be to speak a different language...if she could be a fictional character it would be Tiana from Princess and the Frog.

#### NO. 4 MCKENZIE REDOUTEY

Would love to live in Hawaii...when asked about superstitions she said, "No, I just ball."...knows how to juggle...favorite sport outside of softball is gymnastics...her favorite type of animals are monkeys... wants to learn how to sing.

#### NO. 5 EMMA STROOD

Wants to be a Nurse or Aesthetic Nurse...desires to live somewhere tropical like Costa Rica...for superstitions, she has to put her evo batting gloves and helmet on in a certain order...one item on her bucket list is to learn how to surf...would like to be mentored by Josh Hamilton...loves to have and make plans. it makes life outside of softball easier...in awe of the skills gymnastics athletes have...wants to learn how to play the guitar...if she could be a fictional character, it would be Cruella de Vil so she can have 101 Dalmatians which is her favorite animal.

#### NO. 6 ABIGAIL SAVOY

Wants to be a Doctor but not sure which specialty yet...majoring in biological engineering pre-med... visiting a tulip field and going on a mission trip are a couple of items on her bucket list...would love to have Mother Teresa as a mentor...likes to go frogging over the summer...outside of softball, her favorite sport to play is volleyball and favorite sport to watch is gymnastics...her favorrite type of animal is a goose.

#### NO. 9 MADILYN GIGLIO

Wants to be a Physician Assistant...majoring in kinesiology...as a superstition, if she plays good in a certain hairstyle, she wears it again...known to be a sleepwalker...favorite sport outside of softball is gymnastics.

#### **NO. 10 EMILEE CASANOVA**

Aspires to be a Dentist...majoring in biological science, pre-dental... would love to live in Hawaii...an item on her bucket list is to go to the Super Bowl...would loike to have Hannah Rogers as a mento who was her favorite player growing up...was a dancer for 14 years...favorite sport outside of softball is basketball...favorite type of animal is a giraffe...wants to learn how to juggle.

#### **NO. 12 MACI BERGERON**

Majoring in finance...a superstitous of hers is putting all gear the left side of her body first...she writes and eats with her left hand, but plays sports right handed...wants to visit Italy and Hawaii...her favorite sport outside of softball is volleyball...if she could learn any skill, it would be how to fly a plane.

#### NO. 13 DANIECA COFFEY

Wants to be a Licensed Clinical Social Worker at a hospital... majoring in social work...currently interns with LSU's Integrative Community Studies which promotes independent living for individuals with moderate disabilities...laser hair and laser tattoo removal are items on her bucket list...would like to be mentored by Kobe Bryant to learn about his mentality...favorite sport outside of softball is basketball...favorite type of animal is a peacock...if she could be a fictional character it would be SpongeBob.

#### **NO. 14 KARLI PETTY**

Wants to be a Nurse...pursuing her MBA...items on her bucket list is going skiing and going on a safari...would like to be mentored by Michael Jordan...likes to go hunting...favorite sport outside of softball is football...favorite type of animal is a giraffe...wants to learn how to paint...a fictional character she would be is Feyer from the Court of Thorns and Roses Series.

#### NO. 15 JADYN LANEAUX

Wants to be a Sports Nutritionist or a Physical Theraapist... majoring in kinesiology...superstition pet peeve is when people split poles...wants to visit Greece and wants to go scuba diving... would love Serena Williams to be her mentor...took two years of American sign language in high school...outside of softball, her favorite sport to play is volleyball and likes to watch football... favorite type of animal is beluga whales...wants to learn how to speak spanish...if she could be a fictional character it would be Bonnie Bennet from TVD.

#### **NO. 16 SAVANNA BEDELL**

Would like to become a College Coach and Entrepreneur...majoring in general business...eating foreign foods are on her bucket list... wants to become a billionaire...would like Jackie Robinson to be her mentor...she can cook...outside of softball, she likes volleyball...if she could learn a skill, it would be drawing and being artistic...as a fictional character, she would like to be either The Flash or Wonder Woman.

#### NO. 17 TAYLOR PLEASANTS

Aspires to be a College Softball Coach...getting her master's degree in kinesiology, motor behavior...not superstitious...wants to do a summer cruise one day...if she could pick any mentor, it would be David Goggins - he knows what it means to struggle and get through is...highly obseessed with dogs...likes volleyball outside of softball...if she could learn any skill it would be how to play the guitar or piano...if she could be a fictional character, she would be Olaf from Frozen.

#### NO. 18 TATUM CLOPTON

Wants to be a Lawyer and eventually a Judge...majoring in philosophy pre-law...is not suspersitious, but is ritualistic...items on her bucket list include running a marathon, visit all 50 states and visit every National Paek...If she could pick anyone to be her mentor, it would be Queen Ester from the Bible and ask her advice on trust and faithfulness while honoring God's plan and timing... wears No. 18 because it was her mom's high school number that is retired. Her mom was a pitcher at Kansas...favorite sport outside of softball is beach volleyball...favorite type of animal is an elphant. would like to learn how to wirte with both hands...if she could be a fictional character it would be Elle Woods.

#### NO. 20 HANNAH CARSON

Desires to be a Sport Psychologist...pursing her master's in kinesiology with a concentration in pedagogy and psychological sciences...an item on her bucket lis is to visit the Gossip Girls steps in New York...would like to have Muhammad Ali as a mentor... use to play ice hockey in elementary school and took ice skating lessons...favorite sport outside of softball is gymnasitcs...favorite type of animals are monkeys...if she could learn a skill it would be Karate...if she could be a fictional character it would be Elastigirl from Incredibles.

# **TIGER FINDINGS: PLAYER FACTS**

#### **NO. 22 MADYSON MANNING**

Majoring in sports administration with a minor in business...always wears the same ribbon for games...has skydiving on her bucket list...she loves to do other people's hair and makeup...favorite sport outside of softball is basketball...if she could learn a skill it would be singing...if she could be a fictional charater, it would be Merida from the movie Brave.

#### **NO. 23 SIERRA DANIEL**

Wants to be a Event Coordinator for a big sports program... majoring in sports administration...would like to be mentored by Kobe Bryant...favorite sport outside of softball is basketball...if she could be a fictional character Anabeth from Percy Jackson.

#### NO. 27 MCKAELA WALKER

Wants to work in finance, specifically for a sports team...majoring in business...one item on her bucket list is to buy her mom a car...if she could choose anyone, Jackie Robinson would be her mentor...very good at math...favorite sport outside of softball is flag football...if she could be a fictional character it would be SpongeBob.

#### **NO. 29 SYDNEY BERZON**

Majoring in geography...a list of places she wants to visit include Switzerland, Japan and South Africa...a very artistic person as she is a skilled painter (clearly), drawer and enjoys pottery...her favorite sport outside of softball is basketball...favorite type of animal is a polar bear...would love to learn how to play the piano...if she could be a fictional character, it would be Nacho Libre.

#### **NO. 34 RAELIN CHAFFIN**

Aspires to work in medical or IT sales...majoring in marketing...as a superstition, her rosin bag always has to be face down...her dad was her pitching coach before college...favorite type of animal is a cat but a daily chore she hates the most is sweeping cat litter off the floor...if she could learn any skill it would be how to fly a plane...a fictional character she would be is Elle Woods.

#### NO. 37 KELLEY LYNCH

Wants to work in marketing or sports development...pursing a master's degree in sports management...if she could live anywhere , it would be the French Alps...an item on her bucket list is winning a national championship...if she could pick anyone to mentor her, it would be Ken Ravizza...was in Sports Illustrated her senior year of high school. Believed to be the only softball player to get a cover!... outside of softball, her favorite sport to watch is baseball and to play is pickleball...wants to learn different languages...if she could be any fictional character, it would be Serena Vanderwoodson.

#### NO. 42 TORI EDWARDS

Desires to be a Sports Analyst on ESPN...majoring in mass communications with a concentration in journalism...not superstitious, has a few routines but nothing crazy...if she could have any mentor, it would be Kobe Bryant...played AAU basketball until her junior year of high school...deadlifted 405 pounds last fall... favorite loves dolphins...wants to learn how to tumble...if she could be a fictional character, it would be Tip from Home.

#### NO. 44 ALI NEWLAND

Wants to have a communications role or be an analyst for the MLB...majoring in mas communications...biggest superstition is that noone can put their hand in her glove...visiting every MLB ballpark is on her bucket list...her dad is her mentor...was a pretty good tennis player throughout high school...likes dinosaurs...would like to learn how to juggle and how to play the guitar...if she could be a fictional chaaracter it would be Percy Jackson.

#### **NO. 55 RAELEEN GUTIERREZ**

Wants to be a Director of Operations for a college sports team... completing a master's in sports management...winning the World Series and shark cage diving are a couple items on her bucket list...would love to be mentored by Derek Jeter...currently drives a stick shift...favorite sport outside of softball is gymnastics...loves cheetahs...if she could learn a skill it would be learning how to braid...if she could be a fictional character it would be Moana.

#### NO. 88 CIARA BRIGGS

Wants to work in sports and most likely coaching...is an LSU graduate with a degree in sports administration leadership...by far the most superstitious person on the team. From her Starbucks order to the order she gets dressed is planned and consistent...her most interesting superstitions are having to chew the same piece of gum for the entire day and using the same Powerade paper cup the whole day...confesses that until you meet her, most people don't know how superstitious she really is...would pick Kobe Bryant to be her mentor...enjoys watching baseball and football...favorite animals are giraffes...a skill she would like to learn more is painting... if she could be a fictional character she would be Hermione Granger from Harry Potter.

#### **TEAM TAKEAWAYS**

This team are huge fans of Kobe Bryant...doing laundry was the most popular chore they hate. Washing dishes is a close second... making it to the WCWS is a big bucket list item for many.



# **SYDNEY** PETERSON

Infield · 5-5 · Sophomore · R/R · 1L · Stockton, Calif. (Franklin HS)

#### SINGLE-GAME SEASON HIGHS

Hits	N/A
Doubles	N/A
Triples	N/A
Home Runs	N/A
Total Bases	N/A
RBIs	1, Memphis (02/09/24)
Runs Scored	1, Memphis (02/09/24)
Walks	1, Austin Peay (02/24/24)
	Memphis (02/09/24)
Hit By Pitch	N/A
Sacrifice Flies	N/A
Sac Hits	N/A
At Bats	1, Louisiana Tech (03/03/24)
Stolen Bases	N/A
Putouts	N/A
Assists	N/A

#### SINGLE-GAME CAREER HIGHS

SINGLE-	OAIVIL CARLER HIGHS
Hits	2 at #14 Georgia (04/22/22)
Doubles	1, Four Times
Triples	N/A
Home Runs	1 at #14 Georgia (04/22/22)
Total Bases	6 at #14 Georgia (04/22/22)
RBIs	1, Four Times
Runs Scored	2, Louisiana Tech (03/06/22)
	Drake (02/25/22)
Walks	3 at #14 Georgia (04/22/22)
Hit By Pitch	2, South Alabama (02/12/22)
Sacrifice Flies	N/A
Sac Hits	1, Four Times
At Bats	4 at #14 Georgia (04/22/22)
Stolen Bases	1, Three Times
Putouts	5, Three Times
Assists	6, #8 Kentucky (04/02/22)
	· · · · · · · · · · · · · · · · · · ·

#### Complete bio

#### **Redshirt Sophomore Season (2024)**

- Returned after missing 2023 season due to a labrum tear.
- Drew an RBI walk as a pinch hitter vs. Memphis (Feb. 9).
- Played in 54 of 57 games in 2022, including 50 starts at the second base position.

· Had a .410 on-base percentage as a freshman and registered a .958 fielding percentage with 92 putouts and 91 assists.

#### 2024 SEASON GAME-BY-GAME

Date Feb 09	Opponent MEMPHIS	Pos ph	<b>AB</b> 0	<b>R</b> 1	н 0	rbi 1	<b>2B</b> 0	3B 0	hr 0	<b>вв</b> 1	<b>SB</b> 0	<b>cs</b> 0	HBP 0	sac 0	SF 0	GDP 0	<b>к</b> 0	<b>РО</b> 0	<b>A</b> 0	Е 0	<b>Avg</b> .000
Feb 24	AUSTIN PEAY	ph	0	0	0	0	0	0	0	1	0	0	0	0	0	0	0	0	0	0	.000
Mar 03	LOUISIANA TECH	pr/ph	1	0	0	0	0	0	0	0	0	0	0	0	0	0	0	0	0	0	.000
Totals		0as	1	1	0	1	0	0	0	2	0	0	0	0	0	0	0	0	0	0	.000

On base pct. .667 • Slugging pct. .000

PETERSON'S CAREER STATS																							
Year	avg	gp-gs	ab	r	h	2b	3b	hr	rbi	tb	slg%	bb	hbp	so	gdp	ob%	sf	sh	sb-att	ро	а	е	fld%
2022	.213	54-50	75	15	16	4	0	1	3	23	.307	17	8	14	1	.410	0	4	3-4	92	91	8	.958
2024	.000	3-0	1	1	0	0	0	0	1	0	.000	2	0	0	0	.667	0	0	0-0	0	0	0	.000
TOTAL	.211	57-50	76	16	16	4	0	1	4	23	.303	19	8	14	1	.417	0	4	3-4	92	91	8	.958



# MADDOX MCKEE



Utility · 5-4 · Freshman · L/R · HS · Montgomery, Texas (Lake Creek HS)

#### SINGLE-GAME SEASON HIGHS

Hits	3, at Nicholls (03/26/24)
Doubles	1, at Nicholls (03/26/24)
	McNeese (03/02/24)
Triples	N/A
Home Runs	N/A
Total Bases	4, at Nicholls (03/26/24)
RBIs	2, at Nicholls (03/26/24)
<b>Runs Scored</b>	2, Three Times
Walks	2, #11/12 Texas A&M (03/30/24)
Hit By Pitch	1, Memphis (02/09/24)
Sacrifice Flies	s 1, at #10 Florida (04/07/24)
	at #21/23 Kentucky (03/08/24)
Sac Hits	N/A
At Bats	4, at #10 Florida (04/08/24)
Stolen Bases	1, #11/12 Texas A&M (03/30/24)
Putouts 3,	at #21/23 Kentucky (03/08/24)
Assists 4,	at #21/23 Kentucky (03/08/24)

#### **SINGLE-GAME CAREER HIGHS**

ONTOLL	
Hits	3, at Nicholls (03/26/24)
Doubles	1, at Nicholls (03/26/24)
	McNeese (03/02/24)
Triples	N/A
Home Runs	N/A
Total Bases	4, at Nicholls (03/26/24)
RBIs	2, at Nicholls (03/26/24)
Runs Scored	2, Three Times
Walks 2	, #11/12 Texas A&M (03/30/24)
Hit By Pitch	1, Memphis (02/09/24)
Sacrifice Flies	1, at #10 Florida (04/07/24)
	at #21/23 Kentucky (03/08/24)
Sac Hits	N/A
At Bats	4, at #10 Florida (04/08/24)
Stolen Bases	1, #11/12 Texas A&M (03/30/24)
Putouts 3, a	at #21/23 Kentucky (03/08/24)
Assists 4, a	at #21/23 Kentucky (03/08/24)

#### Complete bio

#### Freshman Season (2024)

- Drove in go-ahead run against No. 11/12 Texas A&M (March 29) and No. 10 Florida (April 7).
- · Logged career-highs of three hits, two RBIs and two runs scored at Nicholls (March 26).
- Had two hits, two runs, an RBI, four assists and three putouts in SEC Opener.
- ⋅ Is a two-time Texas State Champion (2022-2023).
- Tabbed All-State First Team and Offensive MVP for the district and county her senior season.

# 2024 SEASON GAME-BY-GAME

Date Feb 09	Opponent MEMPHIS	Pos ph/3b	AB 1	R 1	H	RBI 0	2B	3B 0	HR 0	BB	<b>SB</b> 0	cs	HBP	SAC	SF	GDP	K	PO	A	E	Avg .000
Feb 10	PITTSBURGH	privou	0	1	ň	0	ň	ň	0	ň	0	0	6	ő	ň	ň	ň	0	ő	ň	.000
Feb 15	vs Georgia Tech	pr	ŏ	- 1	ň	Ň	ň	ň	Ň	ň	Ň	ň	ň	Ň	ň	Ň	ň	Ň	ň	ň	.000
Feb 23	BOISE STATE		1	6	1	Ň	Ň	0	Ň	0	Ň	1	0	ő	Ň	Ň	Ň	Ň	ő	Ň	.500
Feb 23	HOUSTON	ph ph	4	0	4	Ň	Ň	0	Ň	1	Ň	4	0	Ň	Ň	Ň	0	Ň	0	0	.500
Feb 23	HOUSTON	ph	1	Ň	Ň	Ň	Ň	ň	Ň	6	Ň	0	Ň	Ň	Ň	Ň	Ň	Ň	Ň	Ň	.333
Feb 24	AUSTIN PEAY	ph/ss	- 1	0	0	0	0	0	0	0	0	0	0	0	Ň	0	0	0	0	0	.250
Mar 02	SAN DIEGO STATE	3b	- 1	0	0	0	0	0	0	0	0	0	0	Ň	0	Ň	0	0	0	0	.200
	MCNEESE		2	0	1	0	1	0	0	0	0	0	0	0	0	0	1	0	1	0	
Mar 02		*3b *3b	3	Ŭ		v v		U U	v v	U U	Ŭ,	U U	Ŭ	Ŭ,	U U	Ŭ,		4		U	.250
Mar 03	MCNEESE	*3b	3	Ŭ	Ŭ	Ŭ,	Ŭ	Ŭ	Ŭ,	Ŭ	v v	U U	Ŭ	Ŭ,	Ŭ,	Ŭ,	U I	0	U I		.182
Mar 03	LOUISIANA TECH		2	Ŭ	Ŭ	Ų	Ŭ	Ŭ	U U	Ŭ	Ŭ,	U U	Ű	U U	U U	Ŭ				Ŭ	.154
Mar 08	at Kentucky	*3b	3	2	2	1	Ŭ	Ŭ	Ŭ	Ŭ	Ŭ,	Ŭ,	Ŭ	Ŭ,	1	Ŭ	Ų	3	4	Ų	.250
Mar 09	at Kentucky	*3b	3	0	1	0	Ŭ,	0	Ŭ	Ŭ,	0	0	0	0	0	Ŭ	1	0	1	1	.263
Mar 10	at Kentucky	*3b	3	Q	0	0	Q	Q	Ŭ,	0	0	0	0	0	Q	Ŭ	0	0	0	Q	.227
Mar 12	TEXAS	ph *3b	1	Q	Q	0	Q	Q	Ŭ,	Ŭ,	Ŭ,	Q	Q	Ŭ,	Q	Ŭ	Q	Ŭ,	Q	Q	.217
Mar 23	at Mizzou	^3b	3	Q	1	0	0	Q	0	0	Ū.	0	0	0	0	Û	Q	Ū.	1	0	.231
Mar 24	at Mizzou	3b	1	Q	0	0	Q	0	0	Q	0	0	0	0	0	0	1	0	1	0	.222
Mar 26	at Nicholls	*3b	3	2	3	2	1	0	0	1	0	0	0	0	0	0	0	0	2	0	.300
Mar 28	TEXAS A&M	*3b	2	Q	Q	Q	Q	Q	Q	Q	Q	0	0	Q	Q	Q	Q	1	0	Q	.281
Mar 29	TEXAS A&M	*3b	2	Q	Q	1	Q	Q	Q	0	0	0	0	Q	Q	Q	Q	Q	1	0	.265
Mar 30	TEXAS A&M	*3b	2	2	0	0	0	0	0	2	1	0	0	0	0	0	0	0	1	1	.250
Apr 02	ULM	*3b	3	0	1	1	0	0	0	0	0	0	0	0	0	0	0	2	3	0	.256
Apr 06	at Florida	*3b	3	0	0	0	0	0	0	0	0	0	0	0	0	0	0	1	0	0	.238
Apr 07	at Florida	*3b	2	0	0	1	0	0	0	0	0	0	0	0	1	0	0	0	0	0	.227
Apr 08	at Florida	*3b	4	1	1	1	0	0	0	0	0	0	0	0	0	0	0	1	2	0	.229
Apr 10	SOUTHEASTERN	*3b	3	0	1	0	Ó	Ó	Ó	1	Ó	Ó	Ó	0	Ó	Ó	1	0	0	1	.235
Totals		16gs	51	10	12	7	2	Ō	Ō	5	1	1	1	Ō	2	Ō	5	11	18	4	.235

On base pct. .305 • Slugging pct. .275

#### MCKEE'S CAREER STATS

Year	avg	gp-gs	ab	r	h	2b	3b	hr	rbi	tb	slg%	bb	hbp	so	gdp	ob%	sf	sh	sb-att	ро	а	е	fld%
2024	.235	26-16	51	10	12	2	0	0	7	14	.275	5	1	5	0	.305	2	0	1-2	11	18	4	.879
TOTAL	.235	26-16	51	10	12	2	0	0	7	14	.275	5	1	5	0	.305	2	0	1-2	11	18	4	.879



# MAIA TOWNSEND

Outfield · 5-9 · Sophomore · L/R · 1L · Morris, Ala. (Mortimer Jordan HS)

#### SINGLE-GAME SEASON HIGHS

N/A
N/A
1, Eight Times
N/A
N/A
N/A
N/A
1, Austin Peay (02/24/24)
1, Ole Miss (03/17/24)
Illinois (03/01/24)
N/A
N/A

#### **SINGLE-GAME CAREER HIGHS**

Hits	1, A&M-Corp	us Christi (02/24/23)
Doubles		N/A
Triples		N/A
Home Run:	S	N/A
Total Base	s 1, A&M-Cor	ous Christi (02/24/23)
RBIs	1,	, NC State (03/31/23)
Runs Score	ed	1, 15 Times
Walks	1,	, NC State (03/31/23)
Hit By Pitch	า	N/A
Sacrifice F	lies	N/A
Sac Hits		N/A
At Bats	2, A&M-Corp	us Christi (02/25/23)
	A&M-Corp	us Christi (02/24/23)
Stolen Bas	es	1, Five Times
Putouts	1, A&M-Co	rpus Christi (02/25/23)
Assists		N/A

#### Complete bio

Date Feb 09 Feb 10 Feb 15 Feb 16 Feb 17 Feb 24 Mar 01 Mar 02 Mar 03 Mar 10 Mar 16 Mar 17 Mar 22 Mar 23 Mar 28

Apr 06 Apr 07 Apr 08

#### Sophomore Season (2024)

- · Scored two runs as a pinch runner during opening weekend.
- Scored first career run against New Mexico as a pinch runner (Feb. 11). Finished with seven runs in 2023.

5

• Daughter of Marla Townsend who was a college softball coach at UAB for 18 seasons from 1998-2017.

#### 2024 SEASON GAME-BY-GAME

Opponent MEMPHIS	Pos pr	<b>AB</b> 0	<b>R</b> 1	н 0	RBI 0	<b>2B</b>	3B 0	HR 0	<b>BB</b> 0	<b>SB</b> 0	cs 0	HBP 0	SAC	SF 0	GDP 0	<b>к</b> 0	<b>РО</b> 0	<b>A</b> 0	E 0	Avg .000
PITTSBURGH	pr	Õ	1	Õ	Õ	Õ	Õ	Õ	Õ	Õ	Õ	Ō	Õ	Õ	Ō	Ō	Õ	Õ	Ō	.000
vs Georgia Tech	pr	Ō	1	Õ	Õ	Õ	Õ	Õ	Õ	Õ	Õ	Õ	Õ	Õ	Ō	Õ	Õ	Õ	Õ	.000
vs Northwestern	pr	0	0	0	0	0	0	0	0	0	0	0	0	0	0	0	0	0	0	.000
vs Oklahoma St.		0	1	0	0	0	0	0	0	0	0	0	0	0	0	0	0	0	0	.000
AUSTIN PEAY	pr ph	1	0	0	0	0	0	0	0	0	0	0	0	0	0	1	0	0	0	.000
ILLINOIS	pr	0	0	0	0	0	0	0	0	1	0	0	0	0	0	0	0	0	0	.000
MCNEESE	pr	0	0	0	0	0	0	0	0	0	0	0	0	0	0	0	0	0	0	.000
LOUISIANA TECH	pr	0	1	0	0	0	0	0	0	0	0	0	0	0	0	0	0	0	0	.000
at Kentucky	pr	0	0	0	0	0	0	0	0	0	0	0	0	0	0	0	0	0	0	.000
OLE MISS'	pr	0	1	0	0	0	0	0	0	0	0	0	0	0	0	0	0	0	0	.000
OLE MISS	pr	0	0	0	0	0	0	0	0	1	0	0	0	0	0	0	0	0	0	.000
at Mizzou	pr	0	0	0	0	0	0	0	0	0	0	0	0	0	0	0	0	0	0	.000
at Mizzou	pr	0	0	0	0	0	0	0	0	0	0	0	0	0	0	0	0	0	0	.000
TEXAS A&M	pr	0	1	0	0	0	0	0	0	0	0	0	0	0	0	0	0	0	0	.000
at Florida	pr	0	1	0	0	0	0	0	0	0	0	0	0	0	0	0	0	0	0	.000
at Florida	pr	0	0	0	0	0	0	0	0	0	0	0	0	0	0	0	0	0	0	.000
at Florida	pr	0	0	0	0	0	0	0	0	0	0	0	0	0	0	0	0	0	0	.000
	0as	1	8	0	0	0	0	0	0	2	0	0	0	0	0	1	0	0	0	.000

On base pct. .000 • Slugging pct. .000

TOWNSEND'S CAREER STATS																							
Year	avg	gp-gs	ab	r	h	2b	3b	hr	rbi	tb	slg%	bb	hbp	SO	gdp	ob%	sf	sh	sb-att	ро	а	e	fld%
2023	.200	25-0	5	7	1	0	0	0	1	1	.200	1	0	2	0	.333	0	0	3-3	1	0	0	1.000
2024	.000	18-0	1	8	0	0	0	0	0	0	.000	0	0	1	0	.000	0	0	2-2	0	0	0	.000
TOTAL	.167	43-0	6	15	1	0	0	0	1	1	.167	1	0	3	0	.286	0	0	5-5	1	0	0	1.000

### TOWNSEND'S CAREER STATS



# MCKENZIE REDOUTEY

Outfield · 5-6 · Junior · L/L · 2L · Franklin, N.C. (Franklin HS)

#### SINGLE-GAME SEASON HIGHS

Hits	3, at No. 10 Florida (04/08/24)
Doubles	2, Houston (02/24/24)
Triples	1, Nicholls (02/08/24)
Home Runs	1, Four Times
Total Bases	5, Three Times
RBIs	3, ULM (04/02/24)
Runs Scored	2, Six Times
Walks	2, Four Times
Hit By Pitch	1, Three Times
Sacrifice Flies	1, at #21/23 Kentucky (03/10/24)
Sac Hits	1, #11/12 Texas A&M (03/30/24)
	Illinois (03/01/24)
At Bats	4, Three Times
Stolen Bases	1, vs. Georgia Tech (02/15/24)
Putouts	4, Houston (02/24/24)
Assists	1, at #15/16 Missouri (03/23/24)
	McNeese (03/03/24)
	1, at #15/16 Missouri (03/23/24

#### **SINGLE-GAME CAREER HIGHS**

JINOLL	
Hits	3, Three Times
Doubles	2, Houston (02/24/24)
Triples	1, Four Times
Home Runs	2, at Louisiana Tech (02/21/23)
Total Bases	8, at Louisiana Tech (02/21/23)
RBIs	4, at #16 Alabama (04/29/23)
<b>Runs Scored</b>	3, vs. San Jose St. (03/04/23)
	Stephen F. Austin (02/25/22)
Walks	2, Nine Times
Hit By Pitch	1, Eight Times
Sacrifice Flies	s 1, Four Times
Sac Hits	1, Five Times
At Bats	5, vs. San Jose St. (03/04/23)
Stolen Bases	1, Five Times
Putouts	6 vs. Oklahoma St. (02/18/22)
Assists	2, Mississippi St. (04/22/23)

#### **Complete bio**

#### Junior Season (2024)

- First hit of 2024 was a two-RBI triple versus Nicholls (Feb. 8).
- Twelve of her 37 hits this season has been extra-base hits, including four home runs.
- Named to 2023 All-SEC First Team and 2023 SEC All-Defensive Team.
- Led the team with 20 extra-base hits in 2023 behind 11 doubles, three triples and six home runs.
- Hit a career-high two home runs at Louisiana Tech on Feb. 22, 2023.

#### 2024 SEASON GAME-BY-GAME

												-		_							
Date	Opponent	Pos	AB	R	н	RBI	2B	3B	HR	BB	SB	CS	HBP SA			GDP	κ	PO	Α	Е	Avg
Feb 08	NICHOLLS	*of	3	1	1	2	0	1	0	0	0	0	0	0	0	0	0	0	0	0	Avg .333
Feb 09	MEMPHIS	*of	1	2	1	0	1	0	0	1	0	0	0	0	0	0	0	0	0	0	.500
Feb 09	PITTSBURGH	*of	2	0	0	Ó	0	Ó	Ó	0	Ó	Ó	1	Ô	Ó	Ó	Ó	Ó	Ó	Ó	.333
Feb 10	PITTSBURGH	*of	1	1	Õ	Õ	Õ	Õ	Õ	2	Õ	Õ	Ó	Õ	Õ	Õ	Õ	1	Õ	Õ	.286
Feb 10	MEMPHIS	*of	3	1	ŏ	ĭ	ŏ	ŏ	ŏ	ō	ŏ	ŏ		ŏ	õ	ŏ	ŏ	- i	ŏ	ŏ	.200
Feb 15	vs Georgia Tech	*of	Ă	2	ĭ	2	ŏ	ŏ	ĭ	ĭ	ĭ	ŏ		ŏ	ŏ	ŏ	ĭ	2	ŏ	ŏ	.214
Feb 16	vs Northwestern	*of	3	2	- i	ñ	ĭ	ŏ	ò	ó	ò	ŏ		ŏ	ŏ	ŏ	ò	1	ŏ	ŏ	.235
Feb 17	vs Oklahoma St.	*of	3	Ō	1	ŏ	Ó	ŏ	ŏ	1	ŏ	ŏ			ŏ	ŏ	1	1	ŏ	ŏ	.250
Feb 22	BOISE STATE	*of	3	1	2	1	ŏ	ŏ	1	- 1	Ň	ŏ		ň	ŏ	ň	ó	- 1	ŏ	ŏ	.304
Feb 23	BOISE STATE	*of	3	Ó	4	Ó	Ő	Ő	Ó	- 1	Ő	ŏ			ŏ	ŏ	1	-	ŏ	ŏ	.304
Feb 23	HOUSTON	*of	2	1	2	Ő	1	0	ŏ	2	ő	ŏ		0	0	0	0	0	ŏ	ŏ	.300
Feb 23		*of	4			1	2			2								4		ő	.387
Feb 24	HOUSTON		3	0	2		2	0	0	U	0	0			0	0	0	4	0		
Feb 24	AUSTIN PEAY	*of	1	1	1	0	0	Q	0	1	Ŭ,	0		0	0	Ŭ,	0	1	0	Q	.406
Mar 01	ILLINOIS	*of	2	0	0	1	0	0	0	0	0	0	0		0	0	1	0	0	0	.382
Mar 01	SAN DIEGO STATE	*of	3	Q	2	2	0	0	0	0	0	0		0	0	0	0	0	0	0	.405
Mar 02	SAN DIEGO STATE	*of	3	1	1	0	0	0	0	0	0	0		0	0	0	0	0	0	0	.400
Mar 02	MCNEESE	*of	3	1	1	0	0	0	0	0	0	0		0	0	1	0	1	0	0	.395
Mar 03	MCNEESE	*of	2	0	0	0	0	0	0	1	0	0			0	0	0	0	1	0	.378
Mar 03	LOUISIANA TECH	*of	2	0	0	0	0	0	0	1	0	0	0	0	0	0	2	0	0	0	.362
Mar 08	at Kentucky	*of	3	1	2	0	0	0	0	1	0	0	0	0	0	0	0	0	0	0	.380
Mar 09	at Kentucký	*of	3	1	2	0	1	0	0	0	0	0	0	0	0	0	0	0	0	0	.396
Mar 10	at Kentucky	*of	3	0	1	2	0	Ó	Ó	Ó	Ó	Ó	0	Ó	1	Ó	Ó	Ó	Ó	Ó	.393
Mar 12	TEXAS	*of	3	Õ	Ó	ō	Õ	Õ	Õ	Õ	Õ	Õ		Õ	Ó	Õ	Ž	1	Õ	Õ	.373
Mar 16	OLE MISS	*of	3	Õ	Õ	Õ	Õ	Õ	Õ	Õ	Õ	Õ	Õ	Õ	Õ	Õ	ō	1	Õ	Õ	.355
Mar 17	OLE MISS	*of	3	1	1	Õ	Õ	Õ	Õ	Õ	Õ	Õ		Õ	Õ	Õ	2	Ó	Õ	Õ	.354
Mar 18	OLE MISS	*of	3	1	Ó	ŏ	ŏ	ŏ	ŏ	ŏ	ŏ	ŏ			ŏ	ŏ	ō	ž	ŏ	ŏ	.338
Mar 22	at Mizzou	*of	ž	ó	ň	ŏ	ŏ	ŏ	ŏ	ž	ŏ	ŏ		ŏ	ŏ	ŏ	1	ō	ŏ	ŏ	.329
Mar 23	at Mizzou	*of	2	1	2	ĭ	ŏ	ŏ	1	ō	ŏ	ŏ		ŏ	ŏ	ŏ	Ó	3	1	ŏ	.342
Mar 24	at Mizzou	*of	3	ó	ñ	ó	ŏ	ŏ	ó	ŏ	ŏ	ŏ		ŏ	ŏ	ŏ	1	1	ó	ŏ	.329
Mar 26	at Nicholls	*of	3	1	1	ŏ	ŏ	ŏ	ŏ	ŏ	ŏ	ŏ			ŏ	ŏ	Ó	Ó	ŏ	ŏ	.329
Mar 28	TEXAS A&M	*of	3	6	- 1	Ň	ŏ	ŏ	ŏ	ň	ŏ	ŏ		ñ	ŏ	Ň	ŏ	1	ŏ	ŏ	.329
Mar 29	TEXAS A&M	*of	2	1	- 1	ŏ	Ő	Ő	ŏ	1	Ő	ŏ	•	Ő	ŏ	0	ŏ	-	ŏ	ŏ	.333
Mar 30	TEXAS A&M	*of	23			ő	ő	0	ő	ő	ő	ŏ	ŏ	1	0	0	1	0	ŏ	0	.333
	ULM	*of	3	2	2	3	ő	ő	1	ő	ŏ	ŏ		0	ŏ	ő	Ó	Ő	ő	ő	.333
Apr 02				2	2						Ŭ,					U U					
Apr 06	at Florida	*of	3	0	0	Q	0	0	0	0	U U	0		0	0	U U	0	0	0	Q	.333
Apr 07	at Florida	*of	2	2	1	0	0	0	0	2	0	0			0	0	0	1	0	0	.337
Apr 08	at Florida	*of	4	1	3	Ŭ	1	Ŭ	Ŭ	Ų	Ŭ	0		Q	0	Ŭ	Ŭ	2	Ŭ	Q	.354
<u>Apr 10</u>	SOUTHEASTERN	*of	4	2	2	0	0	0	0	1	0	0		0	0	0	0	0	0	0	.359
Totals		38gs	103	29	37	16	7	1	4	19	1	0	3	2	1	1	13	27	2	0	.359

On base pct. .468 • Slugging pct. .563

#### **REDOUTEY'S CAREER STATS**

Year	avg gp-gs	ab	r	h	2b	3b	hr	rbi	tb	slg%	bb	hbp	so	gdp	ob%	sf	sh	sb-att	ро	а	е	fld%
2022	.242 48-35	91	22	22	11	0	3	19	42	.462	26	2	21	0	.417	1	2	1-1	32	1	3	.917
2023	.306 59-59	157	31	48	11	3	6	35	83	.529	16	3	33	1	.376	2	1	3-3	56	4	1	.984
2024	.359 38-38	103	29	37	7	1	4	16	58	.563	19	3	13	1	.468	1	2	1-1	27	2	0	1.000
TOTAL	.305 145-132	2 351	82	107	29	4	13	70	183	.521	61	8	67	2	.415	4	5	5-5	115	7	4	.968



# EMMA STROOD



Pitcher/Utility · 6-0 · Sophomore · R/R · 1L · League City, Texas (Clear Springs HS)

#### SINGLE-GAME SEASON HIGHS

Hits	N/A
Doubles	N/A
Triples	N/A
Home Runs	N/A
Total Bases	N/A
RBIs	N/A
Runs Scored	N/A
Walks	N/A
Hit By Pitch	N/A
Sacrifice Flies	N/A
Sac Hits	N/A
At Bats	N/A
Stolen Bases	N/A
Innings Pitched	5.0, Memphis (02/09/24)
Strikeouts	3, Memphis (02/09/24)
Batters Faced	21, Boise State (02/23/24)
Putouts	N/A
Assists	N/A
Runners CS	N/A

#### SINGLE-GAME CAREER HIGHS

Hits	1, NC State (04/02/23)
Doubles	1, NC State (04/02/23)
Triples	N/A
Home Runs	N/A
Total Bases	2, NC State (04/02/23)
RBIs	N/A
Runs Scored	N/A
Walks	N/A
Hit By Pitch	N/A
Sacrifice Flies	N/A
Sac Hits	N/A
At Bats	1, Five Times
Stolen Bases	N/A
Innings Pitched	5.0, Memphis (02/09/24)
Strikeouts	3, Memphis (02/09/24)
Batters Faced	21, Boise State (02/23/24)
Putouts	N/A
Assists	1, vs. San Jose St. (03/04/23)
Runners CS	N/A

#### Complete bio

#### Sophomore Season (2024)

- · Logged her first complete-game shutout vs. Memphis (Feb. 9) with three strikeouts.
- Recorded two combined shutouts in three appearances in the circle in 2023.
- Had combined shutout in her first collegiate appearance versus A&M-Corpus Christi on Feb. 24, 2023.
- First collegiate hit was a double against NC State on April 2, 2023.

#### 2024 SEASON GAME-BY-GAME

Date Feb 09	Opponent MEMPHIS	GŞ	IР 5.0	н 2	<b>R</b> 0	ER 0	<b>BB</b> 3	so 3	<b>2B</b>	3B 0	HR 0	WP 0	<b>вк</b> н 0	BP 0	<b>IBB</b> 0	Score 19-0	<b>W-L</b> 1-0	Sv 0	<b>ERA</b> 0.00	NP 74
Feb 23	BOISE STATE	*	4.0	6	Š	Š	3	Ž	Ŏ	Ŏ	Ž	Ŏ	Ŏ	Ŏ	Ŏ	8-5	2-Ŏ	Ŏ	3.89	93
Totals		2	9.0	8	5	5	6	5	0	0	2	0	0	0	0	27-5	2-0	0	3.89	-

					S	TRC	DOD	'S C/	ARE	ER	ST/	<b>\TS</b>												
Year	avg	gp-gs	ab	r	h	2b	3b	hr	rbi	tb	slg%	bb	hbp	<b>S</b> 0	gdp	ob%	sf	sh	sb-att		ро	а	e	fld%
2023	.200	5-0	5	0	1	1	0	0	0	2	.400	0	0	3	0	.200	0	0	0-0		0	1	0	1.000
2024	.000	2-2	0	0	0	0	0	0	0	0	.000	0	0	0	0	.000	0	0	0-0		0	0	0	.000
TOTAL	.200	7-2	5	0	1	1	0	0	0	2	.400	0	0	3	0	.200	0	0	0-0		0	1	0	1.000
Year	era	w-l	app	gs	cg	sho	sv	ip	h		r er	· bł	) so	2b	) 3b	hr		bf	bavg	wp	hbp	bk	sfa	a sha
2023	7.00	0-0	3	0	0	0/2	0	3.0	4		4 3	2	2 2	C	) ()	0		17	.286	2	0	0	C	) 1
2024	3.89	2-0	2	2	1	1/0	0	9.0	8		5 5	6	5 5	C	) 0	2		41	.229	0	0	0	С	) ()
TOTAL	4.67	2-0	5	2	1	1/2	0	12.0	12		9 8	6	37	C	) ()	2		58	.245	2	0	0	C	) 1







Infield · 5-8 · Sophomore · L/L · 1L · Branch, La. (Notre Dame HS)

#### **SINGLE-GAME SEASON HIGHS**

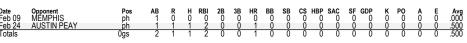
SINGLE-G	
Hits	1, Austin Peay (02/24/24)
Doubles	N/A
Triples	N/A
Home Runs	1, Austin Peay (02/24/24)
Total Bases	4, Austin Peay (02/24/24)
RBIs	2, Austin Peay (02/24/24)
Runs Scored	1, Austin Peay (02/24/24)
Walks	N/A
Hit By Pitch	N/A
Sacrifice Flies	N/A
Sac Hits	N/A
At Bats	1, Austin Peay (02/24/24)
	Memphis (02/09/24)
Stolen Bases	N/A
Putouts	N/A
Assists	N/A
SINGLE-G	AME CAREER HIGHS
Hits	1, Austin Peay (02/24/24)
Doubles	N/A
Triples	N/A
Home Runs	1, Austin Peay (02/24/24)
Total Bases	4, Austin Peay (02/24/24)
RBIs	2, Austin Peay (02/24/24)
Runs Scored	1, Three Times
Walks	1, NC State (03/31/23)
	San Jose St. (03/04/23)
Hit By Pitch	N/A
Sacrifice Flies	N/A
Sac Hits	N/A
At Bats	1, Seven Times
Stolen Bases	N/A
Putouts	N/A
Assists	N/A

#### **Complete bio**

#### Sophomore Season (2024)

- First collegiate hit was a pinch-hit two-run home run va. Austin Peay on Feb. 24, 2024.
- Scored two runs and drew two walks in five at bats as a freshman in 2023.
- Played at Notre Dame High School where she helped the program win three State Championship Titles.
- Was high school teammates with current LSU teammate Maci Bergeron.

#### 2024 SEASON GAME-BY-GAME



On base pct. .500 • Slugging pct. 2.000

Year	avg	gp-gs	ab	r	h	2b	3b	hr	rbi	tb	slg%	bb	hbp	SO	gdp	ob%	sf	sh	sb-att	ро	а	е	fld%
2023	.000	7-0	5	2	0	0	0	0	0	0	.000	2	0	1	0	.286	0	0	0-0	0	0	0	.000
2024	.500	2-0	2	1	1	0	0	1	2	4	2.000	0	0	0	0	.500	0	0	0-0	0	0	0	.000
TOTAL	.143	9-0	7	3	1	0	0	1	2	4	.571	2	0	1	0	.333	0	0	0-0	0	0	0	.000



# MADILYN GIGLIO



Outfield • 5-3 • Junior • L/R • 2L • Metairie, La. (Mount Carmel Academy)

#### SINGLE-GAME SEASON HIGHS

Hits	1, Memphis (02/09/24)
Doubles	N/A
Triples	N/A
Home Runs	N/A
Total Bases	1, Memphis (02/09/24)
RBIs	N/A
Runs Scored	1, Nine Times
Walks	N/A
Hit By Pitch	N/A
Sacrifice Flies	N/A
Sac Hits	N/A
At Bats	1, Memphis (02/09/24)
Stolen Bases	1, ULM (04/02/24)
	Ole Miss (03/17/24)
Putouts	N/A
Assists	N/A

#### **SINGLE-GAME CAREER HIGHS**

Hits	1, Memphis (02/09/24)
	A&M-Corpus Christi (02/24/23)
Doubles	N/A
Triples	N/A
Home Runs	N/A
Total Bases	1, Memphis (02/09/24)
	A&M-Corpus Christi (02/24/23)
RBIs	N/A
Runs Scored	1, 22 Times
Walks	N/A
Hit By Pitch	N/A
Sacrifice Flies	s N/A
Sac Hits	N/A
At Bats	1, Four Times
Stolen Bases	1, Six Times
Putouts	1, #10/11 Georgia (05/07/23)
Assists	N/A

#### Complete bio

#### Junior Season (2024)

- Went 1-for-1 and had one run against Memphis (Feb.9).
- · Logged first career hit against A&M-Corpus Christi (Feb. 24).
- Concluded 2023 season with nine runs scored as a pinch runner.
- First collegiate putout was against No. 10/11 Georgia on May 7, 2023.

		20	24	SE	A	50	N (	GA	M	E-I	BY	-GA	ME						
Date Feb 08 Feb 09 Feb 15 Feb 15 Feb 23 Feb 24 Feb 24 Feb 24 Feb 24 Mar 01 Mar 02 Mar 03 Mar 08 Mar 03 Mar 08 Mar 03 Mar 08 Mar 03 Mar 08 Mar 10 Mar 23 Mar 29 Mar 10 Apr 06 Apr 02 Apr 06 Apr 07 Apr 08	Opponent NICHOLLS MEMPHIS PITTSBURGH vs Georgia Tech PITTSBURGH vs Northwestem BOISE STATE HOUSTON HOUSTON AUSTIN PEAY IILLINOIS SAN DIEGO STATE MCNEESE LOUISIANA TECH at Kentucky at Kentucky at Kentucky dt Kentucky at Kentucky at Kentucky OLE MISS OLE MISS at MIZZOU at MIZZOU at MIZZOU at MIZZOU at MIZZOU at MIZZOU at Florida at Florida at Florida	Pos pr pr/of pr pr pr pr pr pr pr pr pr pr pr pr pr	<b>AB</b> 0 0 0 0 0 0 0 0 0 0 0 0 0 0 0 0 0 0 0	R1100011100000000000000000000000000000	H0100000000000000000000000000000000000	<b>RBI</b> 0 0 0 0 0 0 0 0 0 0 0 0 0 0 0 0 0 0 0	<b>2B</b> 0 0 0 0 0 0 0 0 0 0 0 0 0	3B 00 00 00 00 00 00 00 00 00 00 00 00 00	<b>H</b> OOOOOOOOOOOOOOOOOOOOOOOOOOOOOOOOOOOO	BB 00000000000000000000000000000000000	SB 000000000000000000000000000000000000	CS HBI 0		SF 000000000000000000000000000000000000	GDP 0 0 0 0 0 0 0 0 0 0 0 0 0 0 0 0 0 0 0	×0000000000000000000000000000000000000	PO 0 0 0 0 0 0 0 0 0 0 0 0 0 0 0 0 0 0 0		Avg .000 1.000

On base pct. 1.000 • Slugging pct. 1.000

#### **GIGLIO'S CAREER STATS**

Year	avg	gp-gs	ab	r	h	2b	3b	hr	rbi	tb	slg%	bb	hbp	so	gdp	ob%	sf	sh	sb-att	ро	а	е	fld%
2022	.000	15-0	1	4	0	0	0	0	0	0	.000	0	0	0	0	.000	0	0	2-2	0	0	0	.000
2023	.500	26-0	2	9	1	0	0	0	0	1	.500	0	0	0	0	.500	0	0	2-2	1	0	0	1.000
2024	1.000	26-0	1	9	1	0	0	0	0	1	1.000	0	0	0	0	1.000	0	0	2-4	0	0	0	.000
TOTAL	.500	67-0	4	22	2	0	0	0	0	2	.500	0	0	0	0	.500	0	0	6-8	1	0	0	1.000



# EMILEE CASANOVA

Pitcher · 6-2 · Redshirt Junior · R/R · 2L · Amite, La. (Oak Forest Academy)

#### SINGLE-GAME SEASON HIGHS

Innings Pitched	5.0, Austin Peay (02/24/23)
	Memphis (02/10/24)
Strikeouts	5, Austin Peay (02/24/24)
	Memphis (02/10/24)
Batters Faced	20, Memphis (02/10/24)
Putouts	1, ULM (04/02/24)
Assists	3, ULM (04/02/24)
Runners CS	N/A

# Complete bio

### **Redshirt Junior Season (2024)**

- Threw third career shutout vs. Austin Peay (Feb. 24), matching a career-high five strikeouts.
- Tossed shutout against A&M-Corpus Christi on Feb. 25, 2023 in first career start.

• Threw a career-high five strikeouts in both shutouts vs. Memphis (Feb. 10) and vs. A&M-Corpus Christi (Feb. 25, 2023).

Ended 2023 with a 2-0 record, 1.34 ERA and 14 strikeouts in 15.2 innings pitched.

# 2024 SEASON GAME-BY-GAME

Date	Opponent	Pos	AB	R	н	RBI	2B	3B	HR	BB	SB	cs	HBP	SAC	SF	GDP	к	PO	Α	Е	Avg
Feb 24	AUSTIN PEAY	*р	0	0	0	0	0	0	0	0	0	0	0	0	0	0	0	0	1	0	.000
Apr 02	ULM	*p	0	0	0	0	0	0	0	0	0	0	0	0	0	0	0	1	3	0	.000
Totals		2ġs	0	0	0	0	0	0	0	0	0	0	0	0	0	0	0	1	4	0	.000

On base pct. .000 • Slugging pct. .000

			#1	10 En	nilee	Cas	anova	a - 4 a	ppear	ance	s (All	game	s)							
Date Feb 10	Opponent MEMPHIS	GS	<b>IР</b> 5.0	н 2	<b>R</b> 0	er 0	<b>вв</b> 3	<b>so</b> 5	<b>2B</b> 0	<b>зв</b> 0	hr 0	<b>WP</b> 0	<b>вк</b> 0	HBP 0	<b>івв</b> 0	Score 8-0	<b>w-L</b> 1-0	Sv 0	<b>ERA</b> 0.00	NP 69
Feb 24 Mar 01	AUSTIN PEAY	*	5.0 3.2	3 4	0 2	0	0	5 3	0	0	0	0	0	0	0	11-0 3-2	2-0 2-0	0	0.00 1.02	72 50
<u>Apr 02</u> Totals	ULM	* 4	<u>1.2</u> 15.1	4	<u>3</u> 5	<u>3</u> 5	1 5	0 13	1	0	0	1	0	0	0	<u>7-4</u> 29-6	<u>2-0</u> 2-0	0	<u>2.28</u> 2.28	47

### SINGLE-GAME CAREER HIGHS

Innings Pitched	5.0, Three Times
Strikeouts	5, Three Times
Batters Faced	20, Memphis (02/10/24)
Putouts	1, ULM (04/02/24)
	#10/11 Georgia (05/07/23)
Assists	3, ULM (04/02/24)
Runners CS	N/A

						CAS	AN	AVC	'S C	A;	REER	ST	'ATS	5										
Year	avg	gp-gs	ab	r	h	2b	3b	hr	rbi	tb	slg%	bb	hbp	so	gdp	ob%	sf	sh	sb-att		ро	а	е	fld%
2023	.000	1-0	0	0	0	0	0	0	0	0	.000	0	0	0	0	.000	0	0	0-0		1	0	0	1.000
2024	.000	4-4	0	0	0	0	0	0	0	0	.000	0	0	0	0	.000	0	0	0-0		1	4	0	1.000
TOTAL	.000	5-4	0	0	0	0	0	0	0	0	.000	0	0	0	0	.000	0	0	0-0		2	4	0	1.000
Year	era	w-l	арр	gs	cg	sho	sv	ip	h		r er	· bb	) SO	2b	3b	hr		bf	bavg	wp	hbp	bk	sfa	<u>sha</u>
2022	0.00	0-0	1	0	0	0/1	0	1.0	0		0 0	2	2 1	0	0	0		6	.000	0	1	0	0	) ()
2023	1.34	2-0	6	2	1	1/1	0	15.2	10		5 3	3	3 14	2	0	1	6	62	.182	1	3	0	0	1
2024	2.28	2-0	4	4	2	2/0	0	15.1	13		5 5	5 5	5 13	2	0	0	6	64	.228	1	1	0	0	1
TOTAL	1.75	4-0	11	6	3	3/2	0	32.0	23	1	0 8	10	) 28	4	0	1	13	32	.200	2	5	0	0	) 2



# MACI BERGERON

Catcher · 5-4 · Sophomore · R/R · 1L · Rayne, La. (Notre Dame HS)

### SINGLE-GAME SEASON HIGHS

SINGLE	-GAME SEASON HIGHS
Hits	3, at #10 Florida (04/07/24)
	at #21/23 Kentucky (03/10/24)
Doubles	2, at #10 Florida (04/07/24)
Triples	N/A
Home Runs	1, San Diego St. (03/01/24)
	vs. #22 Northwestern (02/16/24)
Total Bases	5, at #10 Florida (04/07/24)
	San Diego St. (03/01/24)
RBIs 3, v	s. #22 Northwestern (02/16/24)
Runs Scored	2, vs. #22 Northwestern (02/16/24)
Walks	1, Eight Times
Hit By Pitch	N/A
Sacrifice Flies	s 1, Southeastern La. (04/10/24)
	McNeese (03/02/24)
Sac Hits	N/A
At Bats	4, Six Times
Stolen Bases	N/A
Putouts	14, at #10 Florida (04/07/24)
Assists	1, 14 Times
Runners CS	1, Four Times
SINGLE	-GAME CAREER HIGHS
SINGLE Hits	-GAME CAREER HIGHS 3, at #10 Florida (04/07/24)
	3, at #10 Florida (04/07/24)
Hits	3, at #10 Florida (04/07/24) at #21/23 Kentucky (03/10/24)
Hits Doubles	3, at #10 Florida (04/07/24) at #21/23 Kentucky (03/10/24) 2, at #10 Florida (04/07/24) N/A 1, Three Times
Hits Doubles Triples	3, at #10 Florida (04/07/24) at #21/23 Kentucky (03/10/24) 2, at #10 Florida (04/07/24) N/A 1, Three Times 5, at #10 Florida (04/07/24)
Hits Doubles Triples Home Runs	3, at #10 Florida (04/07/24) at #21/23 Kentucky (03/10/24) 2, at #10 Florida (04/07/24) N/A 1, Three Times
Hits Doubles Triples Home Runs Total Bases RBIs 3, v	3, at #10 Florida (04/07/24) at #21/23 Kentucky (03/10/24) 2, at #10 Florida (04/07/24) N/A 1, Three Times 5, at #10 Florida (04/07/24) San Diego St. (03/01/24) 's. #22 Northwestern (02/16/24)
Hits Doubles Triples Home Runs Total Bases RBIs 3, v	3, at #10 Florida (04/07/24) at #21/23 Kentucky (03/10/24) 2, at #10 Florida (04/07/24) N/A 1, Three Times 5, at #10 Florida (04/07/24) San Diego St. (03/01/24) 's. #22 Northwestern (02/16/24) 2, vs #22 Northwestern (02/16/24)
Hits Doubles Triples Home Runs Total Bases RBIs 3, v	3, at #10 Florida (04/07/24) at #21/23 Kentucky (03/10/24) 2, at #10 Florida (04/07/24) N/A 1, Three Times 5, at #10 Florida (04/07/24) San Diego St. (03/01/24) 's. #22 Northwestern (02/16/24) 2, vs #22 Northwestern (02/16/24) at South Carolina (03/11/23)
Hits Doubles Triples Home Runs Total Bases RBIs 3, v Runs Scored Walks	3, at #10 Florida (04/07/24) at #21/23 Kentucky (03/10/24) 2, at #10 Florida (04/07/24) N/A 1, Three Times 5, at #10 Florida (04/07/24) San Diego St. (03/01/24) s. #22 Northwestern (02/16/24) 2, vs. #22 Northwestern (02/16/24) at South Carolina (03/11/23) 2, Missouri (04/06/23)
Hits Doubles Triples Home Runs Total Bases RBIs 3, v Runs Scored	3, at #10 Florida (04/07/24) at #21/23 Kentucky (03/10/24) 2, at #10 Florida (04/07/24) N/A 1, Three Times 5, at #10 Florida (04/07/24) San Diego St. (03/01/24) 's. #22 Northwestern (02/16/24) 2, vs #22 Northwestern (02/16/24) at South Carolina (03/11/23)
Hits Doubles Triples Home Runs Total Bases RBIs 3, v Runs Scored Walks	3, at #10 Florida (04/07/24) at #21/23 Kentucky (03/10/24) 2, at #10 Florida (04/07/24) N/A 1, Three Times 5, at #10 Florida (04/07/24) San Diego St. (03/01/24) s. #22 Northwestern (02/16/24) 2, vs. #22 Northwestern (02/16/24) at South Carolina (03/11/23) 2, Missouri (04/06/23) 1, Three Times 5, 1, Three Times
Hits Doubles Triples Home Runs Total Bases RBIs 3, v Runs Scored Walks Hit By Pitch	3, at #10 Florida (04/07/24) at #21/23 Kentucky (03/10/24) 2, at #10 Florida (04/07/24) N/A 1, Three Times 5, at #10 Florida (04/07/24) San Diego St. (03/01/24) 2, vs. #22 Northwestern (02/16/24) at South Carolina (03/11/23) 2, Missouri (04/06/23) 1, Three Times
Hits Doubles Triples Home Runs Total Bases RBIs 3, v Runs Scored Walks Hit By Pitch Sacrifice Flies Sac Hits At Bats	3, at #10 Florida (04/07/24) at #21/23 Kentucky (03/10/24) 2, at #10 Florida (04/07/24) N/A 1, Three Times 5, at #10 Florida (04/07/24) San Diego St. (03/01/24) s. #22 Northwestern (02/16/24) 2, vs. #22 Northwestern (02/16/24) at South Carolina (03/11/23) 2, Missouri (04/06/23) 1, Three Times 5, 1, Three Times
Hits Doubles Triples Home Runs Total Bases RBIs 3, v Runs Scored Walks Hit By Pitch Sacrifice Flies Sac Hits	3, at #10 Florida (04/07/24) at #21/23 Kentucky (03/10/24) 2, at #10 Florida (04/07/24) N/A 1, Three Times 5, at #10 Florida (04/07/24) San Diego St. (03/01/24) rs. #22 Northwestern (02/16/24) 2, vs. #22 Northwestern (02/16/24) at South Carolina (03/11/23) 2, Missouri (04/06/23) 1, Three Times 5, 1, Three Times 5, 1, Three Times 6, 1, Three Times 8, 1, Three Times 1, Three Times
Hits Doubles Triples Home Runs Total Bases RBIs 3, v Runs Scored Walks Hit By Pitch Sacrifice Flies Sac Hits At Bats Stolen Bases Putouts	3, at #10 Florida (04/07/24) at #21/23 Kentucky (03/10/24) 2, at #10 Florida (04/07/24) N/A 1, Three Times 5, at #10 Florida (04/07/24) San Diego St. (03/01/24) rs. #22 Northwestern (02/16/24) 2, vs. #22 Northwestern (02/16/24) at South Carolina (03/11/23) 2, Missouri (04/06/23) 1, Three Times 5, 1, Three Times 5, 1, Three Times 5, 1, Three Times 6, 1, Three Times 7, 1, 11 Times 8, 1, 11 Times 8, 14, at #10 Florida (04/07/24)
Hits Doubles Triples Home Runs Total Bases RBIs 3, v Runs Scored Walks Hit By Pitch Sacrifice Flies Sac Hits At Bats Stolen Bases Putouts	3, at #10 Florida (04/07/24) at #21/23 Kentucky (03/10/24) 2, at #10 Florida (04/07/24) N/A 1, Three Times 5, at #10 Florida (04/07/24) San Diego St. (03/01/24) san Diego St. (03/01/24) san Diego St. (03/01/24) 2, vs. #22 Northwestern (02/16/24) at South Carolina (03/11/23) 2, Missouri (04/06/23) 1, Three Times 5, 1, Three Times 6, 1, Three Times 7, 14, at #10 Florida (04/07/24) 14, at #10 Florida (04/07/24)
Hits Doubles Triples Home Runs Total Bases RBIs 3, v Runs Scored Walks Hit By Pitch Sacrifice Flies Sac Hits At Bats Stolen Bases Putouts	3, at #10 Florida (04/07/24) at #21/23 Kentucky (03/10/24) 2, at #10 Florida (04/07/24) N/A 1, Three Times 5, at #10 Florida (04/07/24) San Diego St. (03/01/24) rs. #22 Northwestern (02/16/24) 2, vs. #22 Northwestern (02/16/24) at South Carolina (03/11/23) 2, Missouri (04/06/23) 1, Three Times 5, 1, Three Times 5, 1, Three Times 5, 1, Three Times 6, 1, Three Times 7, 1, 11 Times 8, 1, 11 Times 8, 14, at #10 Florida (04/07/24)

#### Complete bio

#### Sophomore Season (2024)

• Matched career-high three hits, including career-best two doubles at No. 10 Florida on April 7.

• Hit game-winning two-run single vs. Louisiana Tech (March 3) and game-tying run against SLU (April 10).

12

• First HR of 2024 season was a three-run shot against No. 22 Northwestern (Feb. 16).

• Hit her first collegiate home run in the 2023 NCAA Tournament vs. Prairie View A&M on May 19, 2023.

• Is a two-time Louisiana Gatorade Player of the Year and member of the USA Junior Women's National Team.

#### 2024 SEASON GAME-BY-GAME

Mar 02       SAN DIESO STATE       pinic       1       0 </th <th>Date Feb 08 Feb 09 Feb 10 Feb 16 Feb 17 Feb 22 Feb 23 Feb 24 Mar 01 Mar 01</th> <th>Opponent NICHOLLS PITTSBURGH MEMPHIS vs Oklahoma St. BOISE STATE HOUSTON HOUSTON ILLINOIS SAN DIECO STATE SAN DIECO STATE</th> <th>Pos *c *c *c *c *c *c *c *c *c *c c *c</th> <th><b>AB</b> 2 3 3 2 4 3 1 1 3</th> <th>R 0 1 2 1 0 0 0 0</th> <th>H10110000020</th> <th><b>RBI</b> 0 1 3 0 0 0 0 0</th> <th>2B 0 0 0 0 0 0 0 0 0 0 0</th> <th>3B 0 0 0 0 0 0 0 0 0 0</th> <th>HR 0 0 1 0 0 0 0 0 0</th> <th>BB 0 0 1 1 0 0 1 0 0</th> <th>SB 0 0 0 0 0 0 0 0 0 0</th> <th>CS HE 0 0 0 0 0 0 0 0 0 0</th> <th>SF 0 0 0 0 0 0 0 0 0 0 0 0</th> <th>GDP 0 0 0 0 0 0 0 0 0 0 0</th> <th><b>K</b>000000000000000000000000000000000000</th> <th><b>PO</b> 86594395490</th> <th>A 0 1 1 0 1 0 0</th> <th>E 0 0 0 0 0 0 0 0 0 0 0 0</th> <th>Avg .500 .400 .375 .300 .214 .176 .167 .158 .227</th>	Date Feb 08 Feb 09 Feb 10 Feb 16 Feb 17 Feb 22 Feb 23 Feb 24 Mar 01 Mar 01	Opponent NICHOLLS PITTSBURGH MEMPHIS vs Oklahoma St. BOISE STATE HOUSTON HOUSTON ILLINOIS SAN DIECO STATE SAN DIECO STATE	Pos *c *c *c *c *c *c *c *c *c *c c *c	<b>AB</b> 2 3 3 2 4 3 1 1 3	R 0 1 2 1 0 0 0 0	H10110000020	<b>RBI</b> 0 1 3 0 0 0 0 0	2B 0 0 0 0 0 0 0 0 0 0 0	3B 0 0 0 0 0 0 0 0 0 0	HR 0 0 1 0 0 0 0 0 0	BB 0 0 1 1 0 0 1 0 0	SB 0 0 0 0 0 0 0 0 0 0	CS HE 0 0 0 0 0 0 0 0 0 0	SF 0 0 0 0 0 0 0 0 0 0 0 0	GDP 0 0 0 0 0 0 0 0 0 0 0	<b>K</b> 000000000000000000000000000000000000	<b>PO</b> 86594395490	A 0 1 1 0 1 0 0	E 0 0 0 0 0 0 0 0 0 0 0 0	Avg .500 .400 .375 .300 .214 .176 .167 .158 .227
	Mar 03 Mar 03 Mar 09 Mar 10 Mar 16 Mar 16 Mar 17 Mar 18 Mar 23 Mar 23 Mar 24 Mar 28 Mar 29 Mar 30 Apr 06 Apr 07 Apr 07	MCNEESE LOUISIANA TECH at Kentucky at Kentucky TEXAS OLE MISS OLE MISS OLE MISS OLE MISS at Mizzou at Mizzou at Mizzou at Mizzou at Mizzou at ASS A&M TEXAS A&M TEXAS A&M TEXAS A&M at Florida at Florida	*c *dh *c/dh *c *c *c *c *c *c *c *c *c *c *c	12334332233341333342444		0 1 1 1 1 3 0 1 1 0 1 0 1 1 0 1 1 1 0 1 1 1 0 1 1 0 1 1 1 0 1 1 0 1 0 1 0 1 0 1 0 1 0 1 0 1 0 1 0 0 1 0 1 0 0 1 0 0 1 0 0 1 0 0 1 0 0 1 0 0 1 0 0 1 0 0 1 0	010201100002000010101		000000000000000000000000000000000000000		000001111000000000000000000000000000000					0000110001210011110001	060 835 80 52 35 87 54	0 0 1 0 1 0 1 0 1 0 0 0 0 0 0		214 226 227 237 293 279 289 292 275 273 268 271 274 277 275 268 271 275 268 271 275 275 273

On base pct. .333 • Slugging pct. .400

					BEF	RGE	ROI	<b>V'S</b>	CA	REE	R ST	ЪΤ	S										
Year	avg	gp-gs	ab	r	h	2b	3b	hr	rbi	tb	slg%	bb	hbp	so	gdp	ob%	sf	sh	sb-att	ро	а	е	fld%
2023	.214	37-32	84	7	18	3	0	1	8	24	.286	11	3	22	1	.323	1	0	0-0	189	11	1	.995
2024	.275	31-27	80	7	22	4	0	2	15	32	.400	8	0	12	1	.333	2	0	0-0	186	14	1	.995
TOTAL	.244	68-59	164	14	40	7	0	3	23	56	.341	19	3	34	2	.328	3	0	0-0	375	25	2	.995



# **DANIECA** COFFEY



#### Infield · 5-6 · Senior · L/R · 3L · Richwood, Texas (Angleton HS)

#### SINGLE-GAME SEASON HIGHS

Hits	3, Houston (02/23/24)
Doubles	1, Three Times
Triples	1, Boise State (02/22/24)
Home Runs	1, Houston (02/23/24)
	Memphis (02/09/24)
Total Bases	6, Houston (02/23/24)
RBIs	3, Austin Peay (02/24/24)
	Memphis (02/09/24)
Runs Scored	3, Boise State (02/23/24)
	Memphis (02/09/24)
Walks	2, Three Times
Hit By Pitch	N/A
Sacrifice Flies	1, vs. #6/8 Oklahoma St. (02/17/24)
VS	s. #22 Northwestern (02/16/24)
Sac Hits	N/A
At Bats	5, Three Times
Stolen Bases	1, Four Times
Putouts 2, vs	. #6/8 Oklahoma St. (02/17/24)
Assists	4, vs. Georgia Tech (02/15/24)

#### **SINGLE-GAME CAREER HIGHS**

Hits	3, 12 Times
Doubles	1, 21 Times
Triples	1, Eight Times
Home Runs	1, Five Times
Total Bases	6, Houston (02/23/24)
	at ULM (02/22/23)
RBIs	4, vs. San Jose St. (03/04/23)
	at Mississippi St. (05/08/22)
Runs Scored	3, Six Times
Walks	3, NC State (03/31/23)
	Troy (03/04/22)
Hit By Pitch	1, vs. LMU (03/03/23)
	at #14 Georgia (04/23/22)
Sacrifice Flies	1, Five Times
Sac Hits	1, Three Times
At Bats	5, Seven Times
Stolen Bases	2, Three Times
Putouts	5, Louisiana Tech (04/06/21)
Assists	6, UL-Lafayette (02/25/23)

#### **Complete bio**

#### Senior Season (2024)

- Sustained season-ending ACL injury on March 2.
- · Hit her fifth career home run in the game vs. Houston (Feb. 23).

Went 4-of-11 at the plate with five runs scored and hit her fourth career home run on opening weekend.
 Currently ranks No. 5 all-time at LSU with a .437 career on-base percentage and No. 7 with .358 batting average.

Date Feb 08	Opponent NICHOLLS	
Feb 09	MEMPHIS	
Feb 09	PITTSBURGH	
Feb 10	PITTSBÜRGH	
Feb 10	MEMPHIS	
Feb 15	vs Georgia Tech vs Northwestern	
Feb 16	vs Northwestern	
Feb 17	vs Oklahoma St.	
Feb 22	BOISE STATE	
Feb 23	BOISE STATE	,
Feb 23	HOUSTON	
Feb 24	HOUSTON	,
Feb 24	AUSTIN PEAY	,
Mar 01	ILLINOIS	,
Mar 01	SAN DIEGO STATE	,
Mar 02	SAN DIEGO STATE	,
Totals		16

#### 2024 SEASON GAME-BY-GAME

nent IOLLS	Pos *3b	<b>АВ</b> 3	<b>R</b> 0	н 1	RBI 0	<b>2B</b> 0	3B 0	HR 0	<b>BB</b> 0	<b>SB</b>	cs 0	HBP 0	SAC 0	SF 0	GDP 0	<b>к</b> 1	<b>РО</b> 0	<b>A</b> 2	Е 1	Avg .333
PHIS	*3b	1	3	1	3	0	0	1	2	1	0	0	0	0	0	0	0	1	0	.500
SBURGH	*3b	3	0	0	0	0	0	0	0	0	0	0	0	0	0	0	1	2	0	.286
SBURGH	*3b	3	1	1	0	0	0	0	1	1	1	0	0	0	0	1	1	2	0	.300
PHIS	*3b	1	1	1	0	0	0	0	2	0	0	0	0	0	0	0	1	1	0	.364
eorgia Tech	*3b	5	0	0	0	0	0	0	0	0	0	0	0	0	0	0	0	4	0	.250
orthwestern	*3b	3	1	1	1	1	0	0	1	0	0	0	0	1	0	0	1	2	0	.263
dahoma St.	*3b	2	0	1	1	1	0	0	1	0	1	0	0	1	0	1	2	3	0	.286
E STATE	*3b	5	0	2	0	0	1	0	0	0	0	0	0	0	0	1	1	2	1	.308
E STATE	*3b	2	3	1	0	0	0	0	2	0	0	0	0	0	0	0	1	1	0	.321
STON	*3b	5	2	3	2	0	0	1	0	1	0	0	0	0	0	0	0	1	0	.364
STON	*3b	3	1	1	0	0	0	0	1	0	0	0	0	0	0	0	0	3	0	.361
TIN PEAY	*3b	3	1	1	3	1	0	0	0	0	0	0	0	0	0	1	1	2	0	.359
OIS	*3b	3	0	2	0	0	0	0	0	1	0	0	0	0	0	0	0	2	0	.381
DIEGO STATE	*3b	3	3	2	1	Q	1	0	1	0	0	Q	Q	0	Q	0	0	Q	0	.400
DIEGO STATE	*3b	2	0	1	0	0	0	0	0	0	0	0	0	0	0	0	3	0	0	.404
	16gs	47	16	19	11	3	2	2	11	5	2	0	0	2	0	5	12	28	2	.404

On base pct. .500 • Slugging pct. .681

					С	OFF	EY'	S C	AR	EER	STA	TS											
Year	avg	gp-gs	ab	r	h	2b	3b	hr	rbi	tb	slg%	bb	hbp	so	gdp	ob%	sf	sh	sb-att	ро	а	е	fld%
2021	.226	41-31	93	11	21	3	1	0	6	26	.280	3	0	13	0	.247	1	0	6-6	29	34	8	.887
2022	.379	57-57	190	44	72	9	3	1	26	90	.474	27	1	26	0	.457	1	1	10-12	35	89	15	.892
2023	.392	59-59	189	44	74	6	3	2	24	92	.487	33	1	24	0	.482	1	2	12-14	45	99	4	.973
2024	.404	16-16	47	16	19	3	2	2	11	32	.681	11	0	5	0	.500	2	0	5-7	12	28	2	.952
TOTAL	.358	173-163	519	115	186	21	9	5	67	240	.462	74	2	68	0	.437	5	3	33-39	121	250	29	.928



# **KARLI** PETTY



Infield · 5-6 · Graduate Student · L/R · 1L · Moore, Okla. (Oklahoma St.)

#### SINGLE-GAME SEASON HIGHS

Hits	3, Three Times
Doubles 2, v	/s. #22 Northwestern (02/16/24)
Triples	N/A
Home Runs	1, Southeastern La. (04/10/24)
Total Bases	6, Southeastern La. (04/10/24)
RBIs	5, Southeastern La. (04/10/24)
Runs Scored	2, Boise State (02/23/24)
Walks	2, #11/12 Texas A&M (03/30/24)
	#11/12 Texas A&M (03/29/24)
Hit By Pitch	1, Three Times
Sacrifice Flie	s 1, Three Times
Sac Hits	N/A
At Bats	5, Southeastern La. (04/10/24)
	at Nicholls (03/26/24)
Stolen Bases	1, at Nicholls (03/26/24)
	vs. Georgia Tech (02/15/24)
Putouts	4, Southeastern La. (04/10/24)
	Pittsburgh (02/09/24)
Assists	5, at #15/16 Missouri (03/24/24)

#### SINGLE-GAME CAREER HIGHS

Hits	3, Four Times
Doubles 2, vs	s. #22 Northwestern (02/16/24)
	vs. North Texas (05/22/22)*
Triples	1, Three Times
Home Runs	1, 20 Times*
Total Bases	8, Mississippi St. (04/22/23)
RBIs	5, Southeastern La. (04/10/24)
Runs Scored	2, 14 Times*
Walks	2, Three Times*
Hit By Pitch	1, 17 Times*
Sacrifice Flies	1, Nine Times*
Sac Hits	1, Six Times*
At Bats	5, Southeastern La. (04/10/24)
	at Nicholls (03/26/24)
Stolen Bases	1, 12 Times*
Putouts	7 at Baylor (04/02/22)*
Assists	5, Five Times
* Includes gar	nes played at Oklahoma St.

#### **Complete bio**

#### Graduate Season (2024)

- · Hit walk-off home run against Southeastern (April 10) where she hit career-highs three hits and five RBIs.
- Finished opening weekend with a .571 batting average with four hits, four RBIs and two runs.
- Hit a grand slam for her first career home run as an LSU Tiger against Cal Poly on March 5, 2023.
  - Transfered from Oklahoma St. where she has been to two WCWS.

		202	24	SE	A	so	N	G٨	M	E-I	ΒY	-GA	ME							
Date Feb 08	Opponent NICHOLLS	Pos *2b	<b>АВ</b> 2	<b>R</b> 0	н 1	RBI 1	<b>2B</b> 0	3B 0	HR 0	<b>вв</b> 0	<b>SB</b> 0	CS HB	P SAC 0 0	SF 0	GDP 0	<b>к</b> 0	<b>РО</b> 0	<b>A</b> 1	Е 0	Avg .500
Feb 09 Feb 09	MEMPHIS PITTSBURGH	*2b *2b	1	1	1	0	0	0	0	1	0	0		0	0	0	2	0	0	.667 .600
Feb 10	PITTSBURGH	*2b	2	1	1	2	0	0	0	0	0	0		1	0	0	2	1	0	.571
Feb 15	vs Georgia Tech	*2b	4	1	3	2	ŏ	ŏ	ŏ	ŏ	ĭ	ŏ	ŏŏ	ò	ŏ	ŏ	1	3	ŏ	.636
Feb 16	vs Northwestern	*2b	4	0	2	3	2	0	0	0	0	0	0 0	0	0	0	2	0	0	.600
Feb 17	vs Oklahoma St.	*2b	3	1	1	1	1	0	0	0	0	0	0 0	0	0	1	1	2	0	.556
Feb 22 Feb 23	BOISE STATE BOISE STATE	*2b *2b	3	0	0	0	0	0	0	1	0	0	0 0	0	0	2	2	2	0	.476
Mar 09	at Kentucky	20 2b	0	ő	Ó	ő	ŏ	ŏ	Ő	Ó	ŏ	ŏ	ŏŏ	ŏ	ŏ	ő	ő	Ó	ŏ	.478
Mar 10	at Kentucký	2b	Ĭ	Ŏ	Ĭ	Ž	Ŏ	0	Ŏ	Ŏ	0	ŏ	0 0	0	Ŏ	ŏ	Ŏ	0	Ŏ	.500
Mar 12	TEXAS	*2b	1	1	0	1	0	0	0	1	0	0	1 0	0	0	0	1	2	0	.480
Mar 16	OLE MISS	*2b	2	1	1	0	0	0	0	1	0	0	0 0	0	0	0	3	3	0	.481
Mar 17 Mar 18	OLE MISS OLE MISS	*2b *2b	2	0	0	0	6	0	0	1	0	0	0 0	0	0	0	1	1	0	.483
Mar 22	at Mizzou	*2b	4	ŏ	ŏ	ŏ	ŏ	ŏ	ŏ	Ó	ŏ	ŏ	ŏŏ	ŏ	ŏ	1	2	1	ŏ	.400
Mar 23	at Mizzou	*2b	3	Ō	1	Ō	Õ	Ó	Õ	Ō	0	Ó	0 0	Ó	Ō	Ó	2	2	1	.395
Mar 24	at Mizzou	*2b	4	0	1	Q	0	0	0	0	0	0	0 0	0	0	0	1	5	1	.381
Mar 26 Mar 28	at Nicholls TEXAS A&M	*2b *2b	5 2	1	3 0	1	0	0	0	0	1	0	0 0 1 0	0	0	0	2	3 2	0	.404 .388
Mar 29	TEXAS A&M	*2b	2	ő	ŏ	ő	ő	0	ő	2	ŏ	ŏ		0	ő	0	3	2	ő	.300
Mar 30	TEXAS A&M	*2b	1	ĭ	Ĭ	Ĭ	ŏ	ŏ	ŏ	2	ŏ	ŏ	1 Ŭ	ŏ	ŏ	ŏ	3	2	ŏ	.385
Apr 02	ULM	*2b	2	0	0	1	0	0	0	0	0	0	0 0	1	0	0	1	2	0	.370
Apr 06	at Florida	*2b	3	0	0	0	0	0	0	0	0	0	0 0	0	0	0	0	4	0	.351
Apr 07 Apr 08	at Florida at Florida	*2b *2b	4	0	0	0	0	0	0	1	0	0	0 0	0	0	1	1	2	0	.328 .312
Apr 08 Apr 10	SOUTHEASTERN	*2b	5	1	3	5	0	ő	1	ó	ŏ	1	ŏŏ	ŏ	0	0	4	1	0	.312
Totals	CCC III COLLAN	25gs	69	12	23	22	Ă.	Ŏ	1	11	Ž	2	3 Ö	ž	Ŏ	5	41	45	3	.333


On base pct. .430 • Slugging pct. .435

#### PETTY'S CAREER STATS (2020-22 AT OKLAHOMA STATE)

Year	avg gp-gs	ab	r h	2b	3b	hr	rbi	tb	slg%	bb	hbp	<b>S</b> 0	gdp	ob%	sf	sh	sb-att	ро	а	е	fld%
2020	.214 24-24	56	17 12	3	0	1	9	18	.321	6	5	18	0	.338	1	4	5-5	34	35	3	.958
2021	.292 60-59	144 3	31 42	6	1	8	32	74	.514	18	6	32	1	.386	3	2	1-2	84	124	5	.977
2022	.276 49-34	105 2	21 29	3	0	6	17	50	.476	11	1	19	0	.350	0	2	2-2	72	33	4	.963
TOTAL	.272133-117	305 0	69 83	12	1	15	58	142	.466	35	12	69	1	.365	4	8	8-9	190	192	12	.970

#### **PETTY'S CAREER STATS (AT LSU)**

Year	avg	gp-gs	ab	r	h	2b	3b	hr	rbi	tb	slg%	bb	hbp	so	gdp	ob%	sf	sh	sb-att	ро	а	е	fld%
2023	.287	59-59	178	26	51	8	3	4	35	77	.433	11	2	43	0	.332	2	0	2-2	105	96	9	.957
2024	.333	27-25	69	12	23	4	0	1	22	30	.435	11	3	5	0	.430	3	0	2-4	41	45	3	.966
TOTAL	.300	86-84	247	38	74	12	3	5	57	107	.433	22	5	48	0	.362	5	0	4-6	146	141	12	.960



#### SINGLE-GAME SEASON HIGHS

Hits	1, Houston (02/23/24)
Doubles	N/A
Triples	N/A
Home Runs	N/A
Total Bases	1, Houston (02/23/24)
RBIs	N/A
Runs Scored	1, Memphis (02/09/24)
Walks	N/A
Hit By Pitch	N/A
Sacrifice Flies	N/A
Sac Hits	N/A
At Bats	2, Memphis (02/09/24)
Stolen Bases	1, Memphis (02/09/24)
Putouts	1, Memphis (02/09/24)
Assists	N/A

#### SINGLE-GAME CAREER HIGHS

Hits	1, Houston (02/23/24)
Doubles	N/A
Triples	N/A
Home Runs	N/A
Total Bases	1, Houston (02/23/24)
RBIs	N/A
Runs Scored	1, Memphis (02/09/24)
Walks	N/A
Hit By Pitch	N/A
Sacrifice Flies	N/A
Sac Hits	N/A
At Bats	2, Memphis (02/09/24)
Stolen Bases	1, Memphis (02/09/24)
Putouts	1, Memphis (02/09/24)
Assists	N/A

# JADYN LANEAUX



### Complete bio

#### Freshman Season (2024)

- Recorded first collegiate hit as a pinch hitter vs. Houston (Feb. 23).
- · Helped lead high school team to two Georgia State Championship titles.
- A 2022 NFCA All-American, three-time Region Player of the Year and a 6A All-State Player of the Year.

15

- · Logged a .624 batting average behind 68 hits, including 13 home euns her senior season.
- $\cdot$  Won the 2023 TC National GA Tournament as a member of the Texas Bombers.

### 2024 SEASON GAME-BY-GAME

Date Feb 09	Opponent MEMPHIS	Pos ph/of	<b>АВ</b> 2	<b>R</b> 1	н 0	rbi 0	<b>2B</b> 0	<b>зв</b> 0	hr 0	<b>вв</b> 0	<b>SB</b> 1	cs 0	<b>нвр</b> 0	sac 0	SF 0	GDP 0	<b>к</b> 1	<b>РО</b> 1	<b>A</b> 0	E 0	<b>Avg</b> .000
Feb 23 Feb 24	HOUSTON AUSTIN PEAY	ph ph	1	0	1 0	0	0	0	0	0	0	0	0	0	0	0	0	0	0	0	.333 .250
Mar 26 Mar 30	at Nicholls TEXAS A&M	ph pr	1 0	0	0	0	0	0	0	0	0	0	0	0	0	0	0	0	0	0	.200 .200
Totals		0as	5	1	1	0	0	0	0	0	1	0	0	0	0	0	1	1	0	0	.200

On base pct. .200 • Slugging pct. .200

	LANEAUX 5 CAREER 51A15																						
Year	avg	gp-gs	ab	r	h	2b	3b	hr	rbi	tb	slg%	bb	hbp	so	gdp	ob%	sf	sh	sb-att	ро	а	e	fld%
2024	.200	5-0	5	1	1	0	0	0	0	1	.200	0	0	1	0	.200	0	0	1-1	1	0	0	1.000
TOTAL	.200	5-0	5	1	1	0	0	0	0	1	.200	0	0	1	0	.200	0	0	1-1	1	0	0	1.000

# LANEAUX'S CAREER STATS



# SAVANNA BEDELL



Utility · 5-8 · Freshman · L/L · HS · Columbus, Ga. (Northside HS)

#### SINGLE-GAME SEASON HIGHS

Hits	1, Austin Peay (02/24/24)
Doubles	N/A
Triples	N/A
Home Runs	N/A
Total Bases	1, Austin Peay (02/24/24)
RBIs	N/A
Runs Scored	1, Five Times
Walks	N/A
Hit By Pitch	N/A
Sacrifice Flies	N/A
Sac Hits	N/A
At Bats	1, Austin Peay (02/24/24)
Stolen Bases	1, ULM (04/02/24)
Putouts	N/A
Assists	N/A

#### **SINGLE-GAME CAREER HIGHS**

Hits	1, Austin Peay (02/24/24)
Doubles	N/A
Triples	N/A
Home Runs	N/A
Total Bases	1, Austin Peay (02/24/24)
RBIs	N/A
Runs Scored	1, Five Times
Walks	N/A
Hit By Pitch	N/A
Sacrifice Flies	N/A
Sac Hits	N/A
At Bats	1, Austin Peay (02/24/24)
Stolen Bases	1, ULM (04/02/24)
Putouts	N/A
Assists	N/A

#### **Complete bio**

#### Freshman Season (2023)

- Registered a hit on her first collegiate career at-bat vs. Austin Peay (Feb. 24).
- A 2023 Georgia 5A Player of the Year and 2022 Georgia High School 5A State Champion.
  - Logged a career-best .495 batting average with 52 hits, 49 runs, 36 RBIs and 10 home runs as a senior.
  - Played club for the Texas Bombers and was named to the 2023 PGF All-American Futures Team.

• Father Sidney and brother Sydney Jr. played basketball at Kentucky State, and older sister Kennedi played softball at Hampton State.

#### **2024 SEASON GAME-BY-GAME**

Date Feb 23 Feb 24 Mar 02 Mar 02 Mar 03 Mar 24 Mar 28 Mar 29 Mar 30 Apr 02 Apr 06	Opponent HOUSTON AUSTIN PEAY SAN DIEGO STATE MCNEESE LOUISIANA TECH at Mizzou TEXAS A&M TEXAS A&M TEXAS A&M ULM at Florida	Pos pr ph pr pr pr pr pr pr pr pr pr	<b>AB</b> 0 1 0 0 0 0 0 0 0 0	<b>R</b> 0 0 1 0 1 0 1 0	H0100000000000000000000000000000000000	<b>RBI</b> 0 0 0 0 0 0 0 0 0 0 0	2B 0 0 0 0 0 0 0 0 0 0 0 0 0	3B 0 0 0 0 0 0 0 0 0 0 0	HR 0 0 0 0 0 0 0 0 0 0 0 0	BB 0 0 0 0 0 0 0 0 0 0 0	SB 0 0 0 0 0 0 0 0 0 0 0	CS HE 0 0 0 0 0 0 0 0 0 0 0 0	BP         SAC           0         0           0         0           0         0           0         0           0         0           0         0           0         0           0         0           0         0           0         0           0         0           0         0           0         0           0         0           0         0           0         0	SF 0 0 0 0 0 0 0 0 0 0 0 0 0 0 0	GDP 0 0 0 0 0 0 0 0 0 0 0 0	K0000000000000000000000000000000000000	PO 0 0 0 0 0 0 0 0 0 0 0 0	A 0 0 0 0 0 0 0 0 0 0 0 0 0 0 0		Avg .000 1.000 1.000 1.000 1.000 1.000 1.000 1.000 1.000 1.000
Apr 06 Apr 08	at Florida at Florida		0	0	0	0	0	0	0	0	0	0	0 0	0	0	0	0	0	0	1.000
Apr 10	SOUTHEASTERN	pr pr	ŏ	1	Ő	ŏ	ŏ	Ő	ŏ	Ő	ŏ	Ŏ	<u>0</u> 0	Ő	ŏ	Ő	ŏ	ŏ	Ő	1.000
Totals		0gs	1	5	1	0	0	0	0	0	1	0	0 0	0	0	0	0	0	0	1.000

On base pct. 1.000 • Slugging pct. 1.000

	BEDELL'S CAREER STATS																						
Year	avg	gp-gs	ab	r	h	2b	3b	hr	rbi	tb	slg%	bb	hbp	so	gdp	ob%	sf	sh	sb-att	ро	а	e	fld%
2024	1.000	13-0	1	5	1	0	0	0	0	1	1.000	0	0	0	0	1.000	0	0	1-1	0	0	0	.000
TOTAL	1.000	13-0	1	5	1	0	0	0	0	1	1.000	0	0	0	0	1.000	0	0	1-1	0	0	0	.000



# TAYLOR PLEASANTS 17

Infield · 6-0 · Graduate Student · L/R · 3L · Houston, Texas (J. Frank Dobie HS)

# SINGLE-GAME SEASON HIGHS

Hits		3, Austin Peay (02/24/24)
Doubles		1, Four Times
Triples		1, Nicholls (02/08/24)
Home Runs	S	1, Seven Times
Total Bases	s	6, Austin Peay (02/24/24)
RBIs		5, Memphis (02/09/24)
Runs Score	ed	2, Three Times
Walks		3,Three Times
Hit By Pitch	۱	1, Eight Times
Sacrifice Fl	ies	1, Four Times
Sac Hits		N/A
At Bats		5, at #10 Florida (04/07/24)
		Boise State (02/22/24)
Stolen Bas	es	N/A
Putouts	5, at	#21/23 Kentucky (03/09/24)
		Houston (02/23//24)
Assists		6, #3 Texas (03/12/24)

# **SINGLE-GAME CAREER HIGHS**

Hits	3, 21 Times
Doubles	3 at Texas A&M (04/09/22)
Triples	1, Three Times
Home Runs	2 at McNeese St. (04/19/22)
	vs. Liberty (02/21/21)
Total Bases	10 vs. Liberty (02/21/21)
RBIs	6 at Texas A&M (04/09/22)
	vs. Liberty (02/21/21)
Runs Scored	4, Sam Houston St. (02/22/20)
Walks	5, Sam Houston St. (02/22/20)
Hit By Pitch	3, #15 ULL (05/22/21)
Sacrifice Flies	s 2, Illinois St. (03/08/20)
Sac Hits	2, BYU (03/30/23)
At Bats	5, Six Times
Stolen Bases	1, Six Times
Putouts	6, Stephen F. Austin (02/25/22)
Assists	7, Three Times

# **Complete bio**

## Graduate Season (2024)

• Ranks No. 7 in the SEC with 35 RBIs, hit second walk-off HR of season vs. Texas A&M (March 28).

· Hit second career grand slam vs. Memphis (Feb. 9).

• A 2021 NFCA All-America, two-time NFCA South All-Region selection and three-time All-SEC selection and All-SEC Defensive Team honoree.

• Currently ranks No. 3 with 206 career RBIs, No. 4 with 44 career home runs, ranks No. 4 with 470 career assists, No. 5 with a .587 slugging percentage, and No. 10 with a .427 on-base percentage.

	2024 SEASON GAME-BY-GAME																			
Date	Opponent	Pos	AB	R	н	RBI	2B	3B	HR	BB	SB	CS F	IBP SAG	: s	F GDP	ĸ	PO	Α	Е	Avg
Feb 08	NICHOLLS	*ss	2	2	1	3	Q	1	Q	1	Q	Q	0 (		0 0	Q	Q	4	Q	.500
Feb 09	MEMPHIS	*ss	4	1	2	5	0	0	1	0	0	0	0 (		j Q	0	1	3	Q	.500
Feb 09	PITTSBURGH	*ss	3	1	1	2	0	0	1	Q	0	0	0 (		0	0	4	3	1	.444
Feb 10	PITTSBURGH	*ss	1	0	0	2	0	0	0	1	0	0	1 (		1 0	0	1	2	0	.400
Feb 10	MEMPHIS	*ss	1	1	0	1	0	0	0	1	0	0	1 (		) Ó	0	2	1	0	.364
Feb 15	vs Georgia Tech	*ss	3	1	2	4	0	0	0	0	0	Q	1 (		1 0	0	0	2	0	.429
Feb 16	vs Northwestern	*ss	2	1	0		0	0	0	3	0	0	0 (		0	0	1	3	2	.375
Feb 17	vs Oklahoma St.	*SS	3	1	2	0	0	0	0	1	0	0	0 0		0 0	0	0	1	0	.421
Feb 22 Feb 23	BOISE STATE BOISE STATE	*SS	2	ő	2	3	0	0	Ó	0	0	0	0 (		) 0 1 0	0	2	2	1	.375 .407
Feb 23		*SS	3	1	2	1	1	0	0	1	0	0	0 (			0	5	1	0	
Feb 23 Feb 24	HOUSTON HOUSTON	*ss *ss	3	0	2		Ó	0	Ő	ő	Ő	0	0 0		5 0	Ő	5 1	1	0	.433 .394
Feb 24 Feb 24	AUSTIN PEAY	\$5 *SS	3	2	3		0	0	1	0	0	0	0 0		0 0	0	3	0	0	.394
Mar 01	ILLINOIS	*SS	2	ő	0	0	Ő	Ő	Ó	1	Ő	Ő	0 0		5 0	Ő	1	2	Ő	.444
Mar 01	SAN DIEGO STATE	*SS	4	ŏ	1	2	1	ŏ	ŏ	ó	ŏ	ŏ	0 0		5 0	1	- 1	4	ŏ	.421
Mar 02	SAN DIEGO STATE	*SS	3	ŏ	Ó	Ő	Ó	ŏ	ŏ	Ő	ő	ŏ	0 0		j õ	Ó	2	2	ŏ	.403
Mar 02	MCNEESE	*SS	3	ŏ	1	ŏ	ŏ	ŏ	ŏ	ŏ	ŏ	ŏ	ŏč		δ ŏ	ŏ	4	2	ŏ	.375
Mar 03	MCNEESE	*SS	3	ŏ	1	1	ŏ	ŏ	ŏ	ŏ	ŏ	ŏ	ŏ		õ õ	ŏ	2	1	ŏ	.373
Mar 03	LOUISIANA TECH	*SS	3	ŏ	2	ó	ŏ	ŏ	ŏ	ŏ	ŏ	ŏ	ŏč		ĭ ŏ	ŏ	1	3	ŏ	.389
Mar 08	at Kentucky	*ss	3	ŏ	ī	Ŏ	Ŏ	Ŏ	ŏ	Ŏ	ŏ	Ŏ	1 (		ŏŏ	ŏ	1	3	ŏ	.386
Mar 09	at Kentucky	*ss	4	Õ	Ó	Õ	Õ	Õ	Õ	Õ	Õ	Õ	Ó Ó		ō õ	Õ	5	1	Ō	.361
Mar 10	at Kentucky	*ss	2	1	Õ	Õ	Õ	Õ	Õ	3	Õ	Õ	Õ (	) (	Ō	1	Ž	2	Õ	.349
Mar 12	TEXAS	*ss	2	1	1	Ó	Ó	Ó	Ó	Ó	Ó	Ó	1 (	) (	0 0	0	3	6	1	.354
Mar 16	OLE MISS	*ss	3	0	0	0	0	0	0	0	0	0	0 (		0 0	0	1	3	0	.338
Mar 17	OLE MISS	*ss	3	0	1	0	0	0	0	1	0	0	0 (		0 C	0	2	4	0	.338
Mar 18	OLE MISS	*ss	4	1	2	1	0	0	1	0	0	0	0 (		0 C	0	2	3	0	.347
Mar 22	at Mizzou	*ss	4	2	1	0	0	0	0	1	0	0	0 (		) (	0	4	1	1	.342
Mar 23	at Mizzou	*ss	4	0	0	0	0	0	Q	0	0	Q	0 (	) (	0 0	1	1	0	0	.325
Mar 24	at Mizzou	*ss	2	1	1	Q	0	0	0	1	0	0	0 (		0 1	Q	2	2	Q	.329
Mar 26	at Nicholls	*ss	2	Q	Q	1	0	0	Q	1	0	0	1 (		1 0	1	0	1	0	.322
Mar 28	TEXAS A&M	*ss	4	1		1	Q	0	1	Q	0	0	0 (		) Q	0	2	5	0	.319
Mar 29	TEXAS A&M	*ss	2	0	1	1	1	0	0	1	0	0	1 (		0 0	0	2	0	0	.323
Mar 30	TEXAS A&M	*ss	1	1	Q	0	0	0	0	3	0	0	0 (		) Q	Q	0	2	0	.319
Apr 02	ULM	*ss	2	0	1	0	0	0	0	2	0	0	0 (		0 0	1	0	2	0	.323
Apr 06	at Florida	*ss	2	0	1	0	0	0	0	1	0	0	0 0		0	0	1	2	0	.327
Apr 07	at Florida	*SS	5	0	0	0	0	0	0	0	0	0	0 0		0 0	1	2	4	0	.311
Apr 08	at Florida	*ss	4	1	1	1	•	0	1		•	0	0 (			U	1	1	0	.299
Apr 10	SOUTHEASTERN	*SS	111	21	33	35	0	0	- 1	24	0	<u> </u>	1 (		0	0	65	81	0	.297
Totals		38gs	111	21	55	30	4	1	1	24	U	U	0 (	, ,	+ 1	0	CO	01	0	.291

On base pct. .442 • Slugging pct. .541

	PLEASANTS' CAREER STATS																						
Year	avg	gp-gs	ab	r	h	2b	3b	hr	rbi	tb	slg%	bb	hbp	so	gdp	ob%	sf	sh	sb-att	ро	а	е	fld%
2020	.383	24-24	60	23	23	3	1	4	21	40	.667	19	2	9	0	.530	2	0	0-0	21	45	6	.917
2021	.316	57-57	177	37	56	12	0	13	49	107	.605	27	4	14	0	.416	1	2	3-3	88	120	14	.937
2022	.295	57-57	176	39	52	15	1	12	48	105	.597	23	6	21	0	.391	2	4	3-3	107	106	14	.938
2023	.346	55-55	162	35	56	11	0	8	53	91	.562	18	4	17	0	.422	1	3	0-0	61	118	6	.968
2024	.297	38-38	111	21	33	4	1	7	35	60	.541	24	8	6	1	.442	4	0	0-0	65	81	6	.961
TOTAL	.321	231-231	686	155	220	45	3	44	206	403	.587	111	24	67	1	.427	10	9	6-6	342	470	46	.946



# TATUM CLOPTON



Pitcher · 5-10 · Redshirt Sophomore · L/R · TR · Lawrence, Kan. (Oklahoma State)

# SINGLE-GAME SEASON HIGHS

Hits	N/A
Doubles	N/A
Triples	N/A
Home Runs	N/A
Total Bases	N/A
RBIs	N/A
Runs Scored	N/A
Walks	N/A
Hit By Pitch	N/A
Sacrifice Flies	N/A
Sac Hits	N/A
At Bats	N/A
Stolen Bases	N/A
Innings Pitched	N/A
Strikeouts	N/A
Batters Faced	N/A
Putouts	N/A
Assists	N/A
Runners CS	N/A

#### SINGLE-GAME CAREER HIGHS Hits N/A Doubles N/A N/A Triples Home Runs N/A Total Bases N/A RBIs N/A **Runs Scored** N/A Walks N/A Hit By Pitch N/A Sacrifice Flies N/A Sac Hits N/A At Bats 1, Texas Tech (03/27/22)\* at Memphis (03/10/22)\* Stolen Bases N/A Innings Pitched 5.0, vs. Cal Baptist (02/12/22)\* 5 vs. Cal Baptist (02/12/22)\* Strikeouts Batters Faced 22 vs. Cal Baptist (02/12/22)\* Putouts N/A Assists 1, Three Times\* Runners CS N/A

\* Includes games played at Oklahoma St.

#### CLOPTON'S CAREER STATS (2022 AT OKLAHOMA STATE) ab h 2b 3b hr rbi tb slg% bb hbp so gdp ob% sf sh sb-att e fld% Year avg gp-gs ро 2022 0 1.000 .000. 2-0 2 0 0 0 0 0 0 0 .000 0 0 2 0 .000 0 0 0-0 0 3 TOTAL .000. 2-0 2 0 0 0 0 0 0 0 .000 0 0 2 0 .000 0 0 0-0 0 3 0 1.000 Year era w-I sho ip bb 2b 3b hr bf bavg wp hbp bk sfa sha app gs cg sv h er so 2022 3.89 1-0 5 1 0 0/1 0 9.0 9 6 5 5 8 1 0 1 44 .237 2 1 0 0 0 TOTAL 3.89 1-0 9 44 .237 2 0 5 0 0/1 0 9.0 6 5 5 8 1 0 1 1 0 0 1

**CLOPTON'S CAREER STATS (AT LSU)** 

# Complete bio

# **Redshirt Sophomore Season (2024)**

- A two-time WCWS participant at Oklahoma State.
- Held 44 batters to a .237 average and had eight strikeouts and one combined shutout in 2022.
- Is 1-0 in the circle after striking out five batters in a two-hit shutout versus Cal Baptisr (Feb. 2022).
  - Redshirt last season and will have three years of eligibility remaining.

# 2022 SEASON GAME-BY-GAME (AT OKLAHOMA STATE)

Date	Opponent	Pos	AB	R	н	RBI	2B	3B	HR	вв	SB	CS H	BPSA	١C	SF G	DP	к	PO	Α	Е	Ava
Feb 19	vs South Florida	р	0	0	0	0	0	0	0	0	0	0	0	0	0	0	0	Ó	1	0	.00Ŭ
Mar 10	at Memphis	ph/p	1	0	0	0	0	0	0	0	0	0	0	0	0	0	1	0	1	0	.000
Mar 19	KANSA'S CITY	p	0	0	0	0	0	0	0	0	0	0	0	0	0	0	0	0	1	0	.000
Mar 27	TEXAS TECH	ph	1	0	0	0	0	0	0	0	0	0	0	0	0	0	1	0	0	0	.000
Totals		Ogs	2	0	0	0	0	0	0	0	0	0	0	0	0	0	2	0	3	0	.000

On base pct. .000 • Slugging pct. .000

### #16 Clopton, Tatum - 5 appearances (All games)

Date Feb 12	Opponent vs California Baptis	GŞ	<b>IР</b> 5.0	н 2	<b>R</b> 1	er 0	вв 2	<b>so</b> 5	2B 1	<b>зв</b> 0	hr 0	<b>WР</b> 1	<b>вк нвр</b> 0 1	<b>ів в</b> 0	Score 3-1	<b>w-L</b> 1-0	Sv 0	<b>ERA</b> 0.00	NP 87
Feb 18 Feb 19 Mar 10	vs LSU vs South Florida at Memphis		1.0	3	3	3	020	1	0	0	1	0	0 0	0	2-10 1-7 10-0	1-0 1-0 1-0	0	3.50 5.00 4.38	17 43 15
Mar 19 Totals	KANSAS CITY	1	<u>1.0</u> 9.0	1 9	0 6	0	1 5	0	0 1	0 0	0 1	1	0 0 0 1	0	8-2 24-20	<u>1-0</u> 1-0	0	3.89	21



# HANNAH CARSON

• Hit two-RBI single to walk-off then No. 6/8 Oklahoma St. (Feb. 17).

• Went 2-for-3 at plate with three RBIs in debut as an LSU Tiger.

Transfered from Michigan and was a 2022 All-Big Ten selection.



Catcher/Infield · 5-6 · Graduate Student · L/R · 1L · Weidman, Mich. (Michigan)

# SINGLE-GAME SEASON HIGHS

Hits	2, vs.	#6/8 Oklahoma St. (02/17/24)
		vs. Georgia Tech (02/15/24)
Doubles		1, Boise State (02/22/24)
		Memphis (02/09/24)
Triples		N/A
Home Ru	ins	N/A
Total Bas	ses	2, Four Times
RBIs		3, Memphis (02/09/24)
Runs Sco	ored	1, Three Times
Walks		1, Four Times
Hit By Pit	ch	1, Four Times
Sacrifice	Flies	1, Houston (02/23/24)
Sac Hits		N/A
At Bats		4, at Nicholls (03/26/24)
Stolen Ba	ases	N/A
Putouts	9, at	#21/23 Kentucky (03/09/24)
Assists		1, ULM (04/02/24)
		vs. Georgia Tech (02/15/24)
Runner (	S	N/A

# SINGLE-GAME CAREER HIGHS

Hits	3, Six Times*
Doubles	2 at Wisconsin (05/06/22)*
	vs. Wisconsin (03/13/21)*
Triples	1 vs. Wisconsin (03/13/21)*
vs. C	Cal State Northridge (02/21/19)*
Home Runs	1, 10 Times*
Total Bases	6, Toledo (04/03/19)*
RBIs	6 vs. Toledo (04/03/19)*
Runs Scored	4 at Wisconsin (05/08/22)*
Walks	2 vs. Lehigh (03/08/19)*
Hit By Pitch	1, 12 Times*
Sacrifice Flies	1, Six Times*
Sac Hits	2 vs. Nebraska (03/12/21)*
At Bats	5, Six Times*
Stolen Bases	2 at Michigan St. (05/05/21)*
Putouts	22 at Michigan St. (05/05/21)*
Assists	2, Nine Times*
Runner CS	2, Three Times*

### \* Includes games played at Michigan

# **CARSON'S CAREER STATS (AT MICHIGAN)**

Year	avg	gp-gs	ab	r	h	2b	3b	hr	rbi	tb	slg%	bb	hbp	so	gdp	ob%	sf	sh	sb-att	ро	а	е	fld%
2019	.296	34-12	54	3	16	5	1	1	10	26	.481	6	2	8	0	.381	1	1	0-0	74	5	0	1.000
2020	.284	23-23	67	3	19	1	0	1	10	23	.343	4	1	5	0	.333	0	3	0-0	239	10	2	.992
2021	.296	45-45	142	16	42	10	1	2	19	60	.423	4	2	9	0	.324	0	3	2-2	461	17	3	.994
2022	.329	50-49	155	28	51	12	0	5	37	78	.503	8	3	12	0	.367	3	3	0-0	405	18	3	.993
TOTAL	.3061	152-129	418	50	128	28	2	9	76	187	.447	22	8	34	0	.350	4	10	2-2	1179	50	8	.994
	CARSON'S CAREER STATS (AT LSU)																						
Year	avg	gp-gs	ab	r	h	2b	3b	hr	rbi	tb	slg%	bb	hbp	so	gdp	ob%	sf	sh	sb-att	ро	а	е	fld%
2023	.500	2-2	4	0	2	1	0	0	4	3	.750	1	0	0	0	.500	1	0	0-0	3	0	0	1.000
2024	.231	18-17	39	3	9	2	0	0	8	11	.282	4	4	3	1	.354	1	0	0-0	73	2	1	.987
TOTAL	.256	20-19	43	3	11	3	0	0	12	14	.326	5	4	3	1	.370	2	0	0-0	76	2	1	.987

# 2024 SEASON GAME-BY-GAME

• Returned to the lineup and totaled three RBIs behind a double, scored one run in 2024 opening weekend.

• Finished 2023 opening weekend with four RBIs after two games before going down with a knee injury.

												-									
Date Feb 09	Opponent MEMPHIS	Pos	AB	R	H	RBI	2B	3B	HR	BB	SB	cs	HBP	SAC	SF	GDP	ĸ	PO	A	E	Avg .333
Feb 09 Feb 10	PITTSBURGH	*c	2	1	- 1	3	4	0	0		N N	Ň	1	0	Ň	N N	0	37	0	Ň	
Feb 10		*c *c	4			U	v v	v v	N N	0	v v	v v	4	U U	v v	U I	v v	4	0	U U	.400
	vs Georgia Tech		3	Ų	2	1	U U	U U	0		0	Ŭ	Ų	U	U U		U U	5		Ŭ	.500
Feb 17	vs Oklahoma St.	*dh	3	1	- 2	2	Q	Q	Q	Q	Q	Q	1	Q	Q	Q	Q	Q	Q	0	.545
Feb 22	BOISE STATE	*dh	3	0	1	1	1	0	0	0	0	0	0	0	0	0	0	0	0	0	.500
Feb 23	BOISE STATE	*c	2	0	0	0	0	0	0	1	0	0	0	0	0	0	0	6	0	0	.438
Feb 23	HOUSTON	*dh	2	0	1	1	0	0	0	0	0	0	0	0	1	0	0	0	0	0	.444
Feb 24	HOUSTON	*dh	3	0	0	0	0	0	0	0	0	0	0	0	0	0	0	0	0	0	.381
Feb 24	AUSTIN PEAY	*c	1	1	0	0	0	0	0	1	0	0	0	0	0	0	0	5	0	1	.364
Mar 01	ILLINOIS	*c	1	0	0	0	0	0	0	0	0	0	1	0	0	0	1	4	0	0	.348
Mar 02	SAN DIEGO STATE	*c	2	0	0	0	0	0	0	0	0	0	0	0	0	0	0	4	0	0	.320
Mar 03	LOUISIANA TECH	*c	2	0	1	0	0	0	0	0	0	0	0	0	0	0	0	8	0	0	.333
Mar 09	at Kentucky	*dh/c	3	0	0	0	0	0	0	0	0	0	0	0	0	0	1	9	0	0	.300
Mar 22	at Mizzou	ph	1	0	0	0	0	0	0	0	0	0	0	0	0	0	1	0	0	0	.290
Mar 23	at Mizzou	ph *c	1	0	0	0	0	0	0	0	0	0	1	0	0	0	0	6	0	0	.281
Mar 26	at Nicholls	*c	4	0	0	0	0	0	0	0	0	0	0	0	0	0	0	6	0	0	.250
Apr 02	ULM	*c	2	0	0	0	0	0	0	Ó	0	0	0	0	0	0	0	5	1	0	.237
Apr 10	SOUTHEASTERN	*c	1	Ó	Ó	Ó	Ó	Ó	Ó	Ó	Ó	Ó	Ó	Ó	Ó	Ó	Ó	5	0	Ó	.231
Totals		17gs	39	3	9	8	2	0	0	4	0	0	4	0	1	1	3	73	2	1	.231

On base pct. .354 • Slugging pct. .282

**Complete bio** 

Graduate Season (2024)



# MADYSON MANNING



Infield · 5-9 · Freshman · R/R · HS · West Monroe, La. (West Monroe HS)

### SINGLE-GAME SEASON HIGHS Hits N/A Doubles N/A Triples N/A

Triples	N/A
Home Runs	N/A
Total Bases	N/A
RBIs	N/A
Runs Scored	N/A
Walks	N/A
Hit By Pitch	N/A
Sacrifice Flies	N/A
Sac Hits	N/A
At Bats	N/A
Stolen Bases	N/A
Putouts	N/A
Assists	N/A

# Complete bio

# Freshman Season (2024)

- Was an All-State, All-Northeast and All-Disrict MVP as a senior.
- · Helped high school team finish as 2022 Class 5A LHSAA Softball runner-up.

• Played club for the Bombers/Albert after three summers with the Birmingham Thunderbolts.

# 2024 SEASON GAME-BY-GAME

# SINGLE-GAME CAREER HIGHS

Hits	N/A
Doubles	N/A
Triples	N/A
Home Runs	N/A
Total Bases	N/A
RBIs	N/A
Runs Scored	N/A
Walks	N/A
Hit By Pitch	N/A
Sacrifice Flies	N/A
Sac Hits	N/A
At Bats	N/A
Stolen Bases	N/A
Putouts	N/A
Assists	N/A

# MANNING'S CAREER STATS



# SIERRA DANIEL



Utility • 5-4 • Freshman • L/R • HS • Chandler, Ariz. (Seton Catholic Prep HS)

# SINGLE-GAME SEASON HIGHS

Hits		3, Austin Peay (02/24/24)
Doubles		1, Houston (02/23/24)
Triples		1, #3 Texas (03/12/24)
Home Rur	IS	N/A
Total Base	es	3, Three Times
RBIs		1, Three Times
Runs Scor	ed	3, Austin Peay (02/24/24)
Walks		1, Five Times
Hit By Pitc	h	N/A
Sacrifice F	lies	N/A
Sac Hits		1,Three Times
At Bats	4, at	: #21/23 Kentucky (03/10/24)
		Houston (02/23/24)
Stolen Bas	ses	2, Austin Peay (02/24/24)
Putouts		5, Houston (02/24/24)
Assists		5, McNeese (03/03/24)

### **SINGLE-GAME CAREER HIGHS**

Hits	3, Austin Peay (02/24/24)
Doubles	1, Houston (02/23/24)
Triples	1, #3 Texas (03/12/24)
Home Runs	N/A
Total Bases	3, Three Times
RBIs	1, Three Times
Runs Scored	3, Austin Peay (02/24/24)
Walks	1, Five Times
Hit By Pitch	N/A
Sacrifice Flies	N/A
Sac Hits	1,Three Times
At Bats 4, a	t #21/23 Kentucky (03/10/24)
	Houston (02/23/24)
Stolen Bases	2, Austin Peay (02/24/24)
Putouts	5, Houston (02/24/24)
Assists	5, McNeese (03/03/24)

# **Complete bio**

# Freshman Season (2024)

- Batting .373 on the season and has 17 hits since taking a starting roll on Feb. 23.
- A two-time Arizona Conference Offensive Player of the Year and 2021 Region Player of the Year.
- As a senior, she batted .615, had a .684 on-base percentage and stole 22 basess.
- Played club for the Arizona Storm who won the 2023 So Cal Athletics Invitational.

# 2024 SEASON GAME-BY-GAME

Date Feb 08 Feb 10 Feb 23 Feb 24 Feb 24 Feb 24 Mar 01 Mar 02 Mar 02 Mar 03 Mar 08 Mar 09 Mar 09 Mar 12 Mar 12 Mar 17 Mar 17 Mar 18 Mar 22	Opponent NICHOLLS MEMPHIS MEMPHIS BOISE STATE HOUSTON HOUSTON AUSTIN PEAY ILLINOIS SAN DIEGO STATE SAN DIEGO STATE SAN DIEGO STATE MCNEESE LOUISIANA TECH at Kentucky at Kentu	Pos 3b pr/2b *2b/2b *2b *2b *2b *2b *2b *2b *2b *2b *2b *	AB 0121423133321333433223	<b>R</b> 02 1 0 1 1 3 0 2 0 0 0 0 0 0 1 1 1 1 0 0 0 0 0 0 0 0	H011021302010022210000	<b>RBI</b> 0 1 0 1 0 0 0 0 0 0 0 0 0 0 0 0 0 0 0	28 0 0 0 0 0 0 0 0 0 0 0 0 0 0 0 0 0 0 0	3B 0 0 0 0 0 0 0 0 0 0 0 0 0 0 0 0 0 0 0	HR 000000000000000000000000000000000000	BB 0 1 1 0 0 0 0 0 0 0 0 0 0 0 0 0 0 0 0	<b>SB</b> 000000000000000000000000000000000000	<b>CS</b> 000000000000000000000000000000000000	HBP 0 0 0 0 0 0 0 0 0 0 0 0 0 0 0 0 0 0 0	SAC 0 0 0 0 0 0 0 0 0 0 0 0 0 0 0 0 0 0 0	SF 000000000000000000000000000000000000	GDP 0 0 0 0 0 0 0 0 0 0 0 0 0 0 0 0 0 0 0	<b>K</b> 000000101000001001100	PO 0100155130001020010010010000000000000000	A 0 0 2 0 3 0 2 3 2 1 1 5 0 1 1 2 0 1 2 1	E 0 0 0 0 0 0 0 0 0 0 0 0 0 0 0 0 0 0 0	Avg 000 1.000 500 500 500 500 571 571 578 558 5500 478 440 423 448 449 442 449 442 442 442 442 442 409 3367
		*3b *3b <u>*3b</u> 19gs	2 3 2 51	0 0 1 15	0 0 1 19	0 0 0 3	0 0 0	0 0 0	00000	0 0 0 5		00000	0000	0 0 0 3	0000	00000	1 0 0 5	0 0 0 17	2 1 0 28	0 0 1 5	

On base pct. .429 • Slugging pct. .431

	DANIEL'S CAREER STATS																						
Year	avg	gp-gs	ab	r	h	2b	3b	hr	rbi	tb	slg%	bb	hbp	so	gdp	ob%	sf	sh	sb-att	ро	а	е	fld%
2024	.373	22-19	51	15	19	1	1	0	3	22	.431	5	0	5	0	.429	0	3	4-4	17	28	5	.900
TOTAL	.373	22-19	51	15	19	1	1	0	3	22	.431	5	0	5	0	.429	0	3	4-4	17	28	5	.900







Infield · 5-3 · Sophomore · R/R · 1L · Marietta, Ga. (Marietta HS)

# SINGLE-GAME SEASON HIGHS

Hits	1, Southeastern La. (04/10/24)
	at Nicholls (03/26/24)
Doubles	1, Southeastern La. (04/10/24)
Triples	N/A
Home Runs	1, at Nicholls (03/26/24)
Total Bases	4, at Nicholls (03/26/24)
RBIs	3, at Nicholls (03/26/24)
Runs Scored	1, Three Times
Walks	2, at Nicholls (03/26/24)
Hit By Pitch	N/A
Sacrifice Flies	N/A
Sac Hits	N/A
At Bats	3, Southeastern La. (04/10/24)
	Austin Peay (02/24/24)
Stolen Bases	N/A
Putouts	N/A
Assists	N/A

# **SINGLE-GAME CAREER HIGHS**

ONICLE	
Hits	1, Six Times
Doubles	1, Southeastern La. (04/10/24)
Triples	1, Prairie View A&M (05/19/23)
Home Runs	1, at Nicholls (03/26/24)
Total Bases	4, at Nicholls (03/26/24))
RBIs	3, at Nicholls (03/26/24)
Runs Scored	1, Seven Times
Walks	2, at Nicholls (03/26/24)
Hit By Pitch 1	, A&M-Corpus Christi (02/24/23)
Sacrifice Flies	N/A
Sac Hits	N/A
At Bats	3, Three Times
Stolen Bases	N/A
Putouts	3, McNeese (03/21/23)
Assists	3, #4/5 Tennessee (03/19/23)

# Complete bio

# Sophomore Season (2024)

• Her first hit in 2024 was her first career home run at Nicholls (March 26). Also drew a career-high two walks.

Finished freshman season with a .267 batting average on four hits, scored four runs and drove in three RBIs.

Recorded first career hit, a two-RBI single against No. 4/5 Tennessee on March 19, 2023.

• Initially signed with LSU in November to join 2024 roster but became the first true freshman mid-year enrollee since 2002 for the Tigers.

# 2024 SEASON GAME-BY-GAME

Date	Opponent	Pos	AB	Ŗ	H	RBI	2B	3B	HR	BB	SB	CS	HBP	SAC	SF	GDP	Ķ	PO	A	E	Avg
Feb 09	PITTSBURGH	*dh	2	1	Q	Q	0	Q	Q	1	Q	Q	Q	Q	Q	Q	Q	Q	0	0	.00Ŭ
Feb 22	BOISE STATE	ph	1	0	0	0	0	0	0	0	0	0	0	0	0	0	1	0	0	0	.000
Feb 24	AUSTIN PEAY	*ḋh	3	0	0	0	0	0	0	0	0	0	0	0	0	0	2	0	0	0	.000
Mar 01	ILLÍNOIS	pr	0	1	0	0	0	0	0	0	0	0	0	0	0	0	0	0	0	0	.000
Mar 17	OLE MISS	pr	0	0	0	0	0	0	0	0	0	0	0	0	0	0	0	0	0	0	.000
Mar 18	OLE MISS	ph	1	0	0	0	0	0	0	0	0	0	0	0	0	0	1	0	0	0	.000
Mar 26	at Nicholls	pr/dh	1	1	1	3	0	0	1	2	0	0	0	0	0	0	0	0	0	0	.125
Mar 28	TEXAS A&M	ph	1	0	0	0	0	0	0	0	0	0	0	0	0	0	1	0	0	0	.111
Mar 29	TEXAS A&M	ph	1	0	0	0	0	0	0	0	0	0	0	0	0	0	0	0	0	0	.100
Apr 02	ULM	ph	0	0	0	0	0	0	0	1	0	0	0	0	0	0	0	0	0	0	.100
Apr 07	at Florida	ph	1	0	0	0	0	0	0	0	0	0	0	0	0	0	1	0	0	0	.091
Apr 10	SOUTHEASTERN	*ḋh	3	0	1	0	1	0	0	1	0	0	0	0	0	0	1	0	0	0	.143
Totals		3gs	14	3	2	3	1	0	1	5	0	0	0	0	0	0	7	0	0	0	.143

On base pct. .368 • Slugging pct. .429

	WALKER'S CAREER STATS																						
Year	avg	gp-gs	ab	r	h	2b	3b	hr	rbi	tb	slg%	bb	hbp	so	gdp	ob%	sf	sh	sb-att	ро	a	е	fld%
2023	.267	16-6	15	4	4	0	1	0	3	6	.400	5	1	4	1	.476	0	0	0-0	8	7	4	.789
2024	.143	12-3	14	3	2	1	0	1	3	6	.429	5	0	7	0	.368	0	0	0-0	0	0	0	.000
TOTAL	.207	28-9	29	7	6	1	1	1	6	12	.414	10	1	11	1	.425	0	0	0-0	8	7	4	.789



# SYDNEY BERZON



Pitcher · 6-0 · Sophomore · R/R · 1L · Buffalo, N.Y. (Baylor HS)

# SINGLE-GAME SEASON HIGHS

Innings Pitched	10.0, Boise State (02/22/24)
Strikeouts	13, Boise State (02/22/24)
Batters Faced	38, Boise State (02/22/24)
Putouts 1, at	#21/23 Kentucky (03/08/24)
Assists	3, Three Times
Runners CS	N/A

# **SINGLE-GAME CAREER HIGHS**

Innings Pitched	10.0, Boise State (02/22/24)
Strikeouts	13, Boise State (02/22/24)
Batters Faced	38, Boise State (02/22/24)
Putouts	1, Four Times
Assists	3, Five Times
Runners CS	1, Four Times

# **Complete bio**

# Sophomore Season (2024)

- Recorded all three wins in series against Texas A&M March 28-30. First LSU pitcher to do this since 2011.
- Threw career-highs 13 strikeouts in 10.0 innings vs. Boise St. (Feb. 22).
- Ranks No. 7 in the SEC with 116 strikeouts and 110.1 innings pitched.
- Tossed fifth career shutout vs. Nicholls (Feb. 8) with eight strikeouts and no walks on 2024 opening day.
- Became first freshman All-American pitcher since 2023 and is 2024 All-SEC Preseason selection.

# 2024 SEASON GAME-BY-GAME

Date Feb 16 Feb 22 Mar 01 Mar 03 Mar 08 Mar 10 Mar 12 Mar 24 Mar 24 Mar 28 Mar 30 Apr 06 Apr 07 Apr 08	Opponent vs.Northwestern BOISE STATE SAN DIEGO STATE MCNEESE at Kentucky at Kentucky at Kentucky TEXAS at Mizzou TEXAS A&M at Florida at Florida	Pos p *p *p *p p *p p *p p *p p/dh p	<b>AB</b> 0 0 0 0 0 0 0 0 0 0 0 0 0 0 0	R 0 0 0 0 0 0 0 0 0 0 0 0 0 0 0 0 0 0 0	H0000000000000000000000000000000000000	<b>RBI</b> 0 0 0 0 0 0 0 0 0 0 0 0 0 0 0 0	2B 0 0 0 0 0 0 0 0 0 0 0 0 0 0 0 0 0 0 0	3B 0 0 0 0 0 0 0 0 0 0 0 0 0 0 0 0	HR 0 0 0 0 0 0 0 0 0 0 0 0 0 0 0 0 0	BB 0 0 0 0 0 0 0 0 0 0 0 0 0 0 0 0 0	SB 0 0 0 0 0 0 0 0 0 0 0 0 0 0 0 0	CS + 0 0 0 0 0 0 0 0 0 0 0 0 0 0 0 0 0	1BP 0 0 0 0 0 0 0 0 0 0 0 0 0 0 0	SAC 0 0 0 0 0 0 0 0 0 0 0 0 0 0 0 0	SF 000000000000000000000000000000000000	GDP 0 0 0 0 0 0 0 0 0 0 0 0 0 0 0 0	K0000000000000000000000000000000000000	PO 0 0 0 0 0 0 0 0 0 0 0 0 0 0 0 0	A1223011213301	E 0 0 0 1 0 0 0 0 0 0 0 0 0 0 0 0	Avg .000 .000 .000 .000 .000 .000 .000 .0
Apr 08 Totals		p 8gs	0 0	0 0	0	0 0	0 0	0	0	0 0	0	0 0	0	0	0 0	0 0	0	0 1	1 20	0 1	

On base pct. .000 • Slugging pct. .000

			#	29 Sy	ydne	y Bei	zon -	24 ap	opeara	ances	s (All	games	5)					
Date Feb 08	Opponent NICHOLLS	GS	<b>IР</b> 5.0	н 2	<b>R</b> 0	er 0	<b>вв</b> 0	<b>so</b> 8	<b>2B</b> 0	<b>зв</b> 0	hr 0	<b>WP</b> 0	вк нвр 0 С	0	Score 8-0	<b>W-L</b> 1-0	Sv 0	<b>ERA NP</b> 0.00 66
Feb 15	vs Georgia Tech		0.1	0	0	0	Q	0	0	0	Q	Q	0 0	0	12-8	1-0	0	0.00 5
Feb 16	vs Northwestern		5.2	9	1	5	1	7	3	0	Q	1	0 0		13-12	2-0	0	3.18 113
Feb 17	vs Oklahoma St.		7.0	11	6	6	3	5	4	0	1	1	0 0		7-6	3-0	0	4.28 132
Feb 22	BOISE STATE	*	10.0	5		0	1	13	1	0	Q	Q	0 1	0	3-2	4-0	Q	2.75 154
Feb 23	HOUSTON		3.0	2	Q	0	0	3	Ū.	0	0	0	0 1	0	10-3	4-0	1	2.48 36
Mar 01	SAN DIEGO STATE	*	6.0	2	1	1	0	9	0	0	1	0	0 1	0	9-1	5-0	1	2.27 81
Mar 02	SAN DIEGO STATE		1.0	0	0	0	0	0	0	0	0	0	0 0		3-1	5-0	2	2.21 7
Mar 02	MCNEESE		1.0	1	0	Q	0	0	Ų	0	0	0	0 0		2-1	5-0	3	2.15 11
Mar 03	MCNEESE	*	7.0	4	1	1	0	8	1	0	0	0	0 0		2-1	6-0	3	1.98 75
Mar 08	at Kentucky	^	7.0	[	2	2	3	5	2	0 0	Q	0	0 1	0	6-2	7-0	3	1.98 130
Mar 10	at Kentucky	*	3.1	5	1	1	0	4	1	0	1	Ŭ,	0 1	0	8-3	8-0 9-0	3	1.99 53
Mar 12	TEXAS		7.0		4	4		4	U U	Ŭ	Ŭ	Ŭ,			7-4		3	2.21 109
Mar 17	OLE MISS		7.0	6	5	2	2	8	2	Ŭ	Ŭ	Ŭ,	0 0		2-5	9-1	3	2.19 128
Mar 18	OLE MISS		2.1	4	1		U U	2		Ŭ	Ŭ	Ŭ,	0	0	2-9	9-1	3	2.22 33
Mar 22 Mar 23	at Mizzou		1.0 3.1	6	0	4	Ŭ	3 6	3	0	Ŭ	Ŭ,	0 1	0	9-10 2-3	9-1 9-1	3	2.57 41 2.45 42
Mar 23 Mar 24	at Mizzou at Mizzou		5.1	2	0	U 0	0	2	Ŭ	Ő	Ŭ,	Ŭ	0 0	ő	2-3 4-3	9-1 10-1	3	2.45 42 2.30 76
Mar 24 Mar 28	TEXAS A&M	*	8.0	4	1	1	2	2	0	0	0	0	0 0		2-1	11-1	2	2.30 76
Mar 29	TEXAS A&M		0.0	ó	Ó	Ó	3	2	Ő	ŏ	0	0	0 0		5-1	12-1	3	2.17 119
Mar 30	TEXAS A&M		5.1	2	0	0	2	2	0	0	0	1	0 0	Ő	9-3	13-1	3	2.02 93
Apr 06	at Florida	*	6.0	6	1	1	1	5	1	Ň	1	6	0 0		2-4	13-2	3	2.02 95
Apr 07	at Florida		3.2	5	1	1	1	7	1	ň	6	1	ňč	ŏ	4-3	14-2	3	2.17 71
Apr 07	at Florida		3.2	4	5	0	3	5	1	1	ň	6	ň	Ő	5-6	14-2	3	2.09 81
Totals	at Honda	11	110.1	101	49	33	23	116	21	1	4	4	ŎĔ		136-92	14-3	3	2.09 -

### **BERZON'S CAREER STATS**

Year	avg	gp-gs	ab	r	h	2b	3b	hr	rbi	tb	slg%	bb	hbp	so	gdp	ob%	sf	sh	sb-att		ро	а	е	fld%
2023	.000	0-0	0	0	0	0	0	0	0	0	.000	0	0	0	0	.000	0	0	0-0		3	30	2	.943
2024	.000	24-12	0	0	0	0	0	0	0	0	.000	0	0	0	0	.000	0	0	0-0		1	20	1	.955
TOTAL	.000	24-12	0	0	0	0	0	0	0	0	.000	0	0	0	0	.000	0	0	0-0		4	50	3	.947
Year	era	w-l	app	gs	cg	sho	sv	ip	h		r er	bb	SO	2b	3b	hr	I	bf b	bavg	wp	hbp	bk	sfa	sha
2023	1.91	14-8	30	17	11	4/0	3	143.0	112	51	39	40	127	10	2	10	59	7.	209	10	13	0	1	7
2024	2.09	14-3	24	11	10	1/0	3	110.1	101	49	33	23	116	21	1	4	45	8.	239	4	8	0	1	4
TOTAL	1 99	28-11	54	28	21	5/0	6	253.1	213	100	) 72	63	243	31	3	14	105	5	222	14	21	0	2	11



# **RAELIN** CHAFFIN



Pitcher · 5-6 · Junior · R/R · 2L · Bossier (Fairhope HS)

# SINGLE-GAME SEASON HIGHS

Innings Pitch	ned 7.0, Three Times
Strikeouts	7, Pittsburgh (02/10/24)
Batters Face	ed 33, vs. Georgia Tech (02/15/24)
Putouts	1, ULM (04/02/24)
	Pittsburgh (02/10/24)
Assists	2, Southeastern La. (04/10/24)
	Boise State (02/23/24)
Runner CS	N/A

# SINGLE-GAME CAREER HIGHS

Innings Pitche	d 7.0, Seven Times
Strikeouts 12	2, Central, Conn. St. (03/06/22)
Batters Faced	33, vs. Georgia Tech (02/15/24)
Putouts	1, Seven Times
Assists	3, New Mexico (02/11/23)
	at McNeese (04/19/22)
Runner CS	1, at #21 Auburn (04/16/23)

# Complete bio

# Junior Season (2024)

- Threw her third career shutout and second overall this season vs. Houston (Feb. 24).
- · Had season-high seven strikeouts in shutout game vs. Pittsburgh (Feb. 10) during opening weekend.
- Went 6-1 in the circle in 2023 and had 33 strikeouts in 53.2 innings pitched.

• Earned first career SEC win against No. 2 Alabama (March 12, 2022) where she was one batter shy of a perfect game.

# 2024 SEASON GAME-BY-GAME

Date Feb 10 Feb 15 Feb 23 Feb 23	Opponent PITTSBURGH vs Georgia Tech BOISE STATE HOUSTON	Pos *p *p p *p	<b>AB</b> 0 0 0	<b>R</b> 0 0 0	H 0 0 0	<b>RBI</b> 0 0 0	2B 0 0 0	3B 0 0 0	HR 0 0 0	<b>BB</b> 0 0 0	<b>SB</b> 0 0 0	<b>CS</b> 0 0 0	HBP 0 0 0	<b>SAC</b> 0 0 0	SF 0 0 0	<b>GDP</b> 0 0 0	<b>K</b> 0 0 0	<b>PO</b> 1 0 0	A 1 0 2	Е 0 1 0	Avg .000 .000 .000 .000
Mar 01	ILLINOIS	p	0	0	0	0	0	0	0	0	0	0	0	0	0	0	0	0	1	0	.000
Apr 02	ULM	p	0	0	0	0	0	0	0	0	0	0	0	0	0	0	0	1	0	0	.000
Apr 10	SOUTHEASTERN	p	0	0	0	0	0	0	0	0	0	0	0	0	0	0	0	0	2	0	.000
Totals		3gs	0	0	0	0	0	0	0	0	0	0	0	0	0	0	0	2	7	1	.000

On base pct. .000 • Slugging pct. .000

### #34 Raelin Chaffin - 16 appearances (All games)

Date Feb 10	Opponent PITTSBURGH	GS	<b>IР</b> 7.0	н 3	<b>R</b> 0	er 0	<b>вв</b> 2	so 7	<b>2B</b> 0	3B 0	HR 0	<b>WР</b> 0	<b>вк</b> 0	HBP 3	IBB 0	Score 7-0	<b>W-L</b> 1-0	Sv 0	<b>ERA</b> 0.00	<b>NР</b> 115
Feb 15	vs Georgia Tech	*	6.2	10	8	6	5	5	4	0	2	0	0	0	0	12-8	2-0	0	3.07	142
Feb 23	BOISE ŠTATE		3.0	1	0	0	1	3	0	0	0	0	0	0	0	8-5	2-0	1	2.52	50
Feb 23	HOUSTON	*	4.0	4	3	3	2	6	1	0	0	0	0	1	0	10-3	3-0	1	3.05	85
Feb 24	HOUSTON	*	7.0	2	0	0	1	5	0	0	0	0	0	0	0	5-0	4-0	1	2.28	109
Mar 01	ILLINOIS		3.1	2	0	0	2	5	0	0	0	1	0	0	0	3-2	5-0	1	2.03	59
Mar 02	SAN DIEGO STATE	*	6.0	3	1	1	4	4	0	0	1	0	0	0	0	3-1	6-0	1	1.89	97
Mar 09	at Kentucky		1.1	0	0	0	1	0	0	0	0	0	0	0	0	4-3	7-0	1	1.83	17
Mar 10	at Kentucký	*	3.2	4	2	2	2	4	2	0	0	0	0	0	0	8-3	7-0	1	2.00	65
Mar 18	OLE MISS	*	1.2	5	3	3	1	2	0	Ó	0	1	0	1	Ó	2-9	7-1	1	2.40	57
Mar 23	at Mizzou	*	2.2	4	3	0	0	2	0	0	0	0	0	2	0	2-3	7-2	1	2.27	48
Mar 26	at Nicholls	*	7.0	2	2	2	2	5	0	0	0	0	0	2	0	10-2	8-2	1	2.23	85
Mar 30	TEXAS A&M	*	1.2	2	3	3	2	3	0	1	0	0	0	1	0	9-3	8-2	1	2.55	37
Apr 02	ULM		5.1	4	1	1	1	5	1	0	Ó	Ó	Ó	0	Ó	7-4	9-2	1	2.44	75
Apr 08	at Florida	*	4.0	2	1	1	3	2	0	0	0	0	0	1	0	5-6	9-2	1	2.39	76
Apr 10	SOUTHEASTERN		4.1	4	1	1	0	4	1	0	0	0	0	0	0	7-5	10-2	1	2.34	65
Totals		11	68.2	52	28	23	29	62	9	1	3	2	0	11	0	102-57	10-2	1	2.34	

CHAFFIN'S CAREER STATS																								
Year	avg	gp-gs	ab	r	h	2b	3b	hr	rbi	tb	slg%	bb	hbp	so	gdp	ob%	sf	sh	sb-att		ро	а	е	fld%
2022	.000	1-1	0	0	0	0	0	0	0	0	.000	0	0	0	0	.000	0	0	0-0		3	6	1	.900
2023	.000	0-0	0	0	0	0	0	0	0	0	.000	0	0	0	0	.000	0	0	0-0		2	10	0	1.000
2024	.000	16-11	0	0	0	0	0	0	0	0	.000	0	0	0	0	.000	0	0	0-0		2	7	1	.900
TOTAL	.000	17-12	0	0	0	0	0	0	0	0	.000	0	0	0	0	.000	0	0	0-0		7	23	2	.938
Year	era	w-l	app	gs	cg	sho	sv	ip	h		r er	bb	so	2b	3b	hr		bf	bavg	wp	hbp	bk	sfa	sha
2022	3.23	6-2	14	10	2	1/0	0	56.1	64	3	0 26	9	48	5	0	12	25	50	.269	2	2	0	0	1
2023	2.74	6-1	16	11	4	0/0	0	53.2	56	2	4 21	23	33	5	1	10	24	15	.272	7	12	0	0	4
2024	2.34	10-2	16	11	3	2/0	1	68.2	52	2	8 23	29	62	9	1	3	29	94	.209	2	11	0	1	4
TOTAL	2.74	22-5	46	32	9	3/0	1	178.2	172	8	2 70	61	143	19	2	25	78	39	.248	11	25	0	1	9







# $Pitcher/Utility \cdot 5 - 9 \cdot Graduate \ Student \cdot R/R \cdot TR \cdot Newnan, \ Ga. \ (Washington)$

# SINGLE-GAME SEASON HIGHS

ONICLE	
Hits	2, Three Times
Doubles	1, Five Times
Triples	N/A
Home Runs	N/A
Total Bases	3, Three Times
RBIs	3, #3 Texas (03/12/24)
Runs Scored	2, vs. #22 Northwestern (02/16/24)
Walks	2, vs. Georgia Tech (02/15/24)
Hit By Pitch	1, vs. Georgia Tech (02/15/24)
Sacrifice Flies	s 1, Ole Miss (03/17/24)
Sac Hits	1, at #10 Florida (04/08/24)
	Ole Miss (03/16/24)
At Bats	4, Three Times
Stolen Bases	N/A
Putouts	1, at #15/16 Missouri (03/22/24)
Assists	3, at #15/16 Missouri (03/22/24)
	Louisiana Tech (03/03/24)

# **SINGLE-GAME CAREER HIGHS**

011101	
Hits	4 at #6 Stanford (05/07/23)*
	vs. Utah Valley (02/21/21)*
Doubles	2, vs. UC San Diego (02/24/24)*
	vs. Utah Tech (02/19/21)*
Triples	1 vs. Lehigh (05/21/22)*
	at San Diego State (02/27/21)*
Home Runs	1, 20 Times*
Total Bases	8, vs. Utah Valley (02/21/21)*
RBIs	4, Five Times*
Runs Scored	d 4, vs. Utah Valley (02/21/21)*
Walks	3, vs. Utah Tech (02/12/21)*
Hit By Pitch	1, Six Times*
Sacrifice Flie	es 1, Seven Times*
Sac Hits	1, 16 Times*
At Bats	5, #18 Utah (04/22/23)*
	at #14 Arizona State (03/27/21)*
Stolen Bases	s 1, at #2 UCLA (04/24/21)*
Putouts	12, #3 UCLA (03/25/22)*
Assists	3, at #15/16 Missouri (03/22/24)
	Louisiana Tech (03/03/24)

\* Includes games played at Washington

# **Complete bio**

### Graduate Season (2024)

- Lined two-run go-ahead double in win at No. 15/16 Missouri (March 24).
- · Drove in a season-high three runs with a double vs. No. 3 Texas (March 12).
- · Hit game-winning two-RBI single in 3-1 win over San Diego St. (March 2).

• A 2023 NFCA Pacific All-Region selecton and four-year letter at Washington and aided Washingto to 15th WCWS appearance.

# 2024 SEASON BATTING GAME-BY-GAME

#37 Kelley Lynch - 31 games (All games)

Date Feb 08 Feb 09 Feb 10 Feb 10 Feb 10 Feb 16 Mar 01 Mar 02 Mar 02 Mar 02 Mar 03 Mar 08 Mar 09 Mar 12 Mar 12 Mar 12 Mar 12 Mar 12 Mar 12 Mar 23 Mar 23	Opponent NICHOLLS MEMPHIS PITTSBURGH vs Georgia Tech vs Northwestern ILLINOIS SAN DIEGO STATE SAN DIEGO STATE MCNEESE LOUISIANA TECH at Kentucky at Ke	Pos *dh *p *dh *dh *dh *dh *dh *dh *dh *dh *dh *dh	AB233331322333304032123323	R 0 0 0 0 0 0 0 0 0 0 0 0 0 0 0 0 0 0 0	H0112010011001011012201	<b>RBI</b> 0 1 0 0 0 0 0 0 0 0 0 0 0 0 0 0 0 0 0	2B 0 0 0 0 0 0 0 0 0 0 0 0 0 0 0 0 0 0 0	3B 0 0 0 0 0 0 0 0 0 0 0 0 0 0 0 0 0 0 0	HR 000000000000000000000000000000000000	<b>BB</b> 10 00 21 11 00 00 00 00 00 00 10 11 00	SB 000000000000000000000000000000000000	CS   0 0 0 0 0 0 0 0 0 0 0 0 0 0 0 0 0 0 0	HBP         SAC           0         0         0	SF 0 0 0 0 0 0 0 0 0 0 0 0 0 0 0 0 0 0 0	GDP 0 0 0 0 0 0 0 0 0 0 0 0 0 0 0 0 0 0 0	<b>K</b> 10000012000010100000000000000000000000	PO 0 0 0 0 0 0 0 0 0 0 0 0 0 0 0 0 0 0 0	A 0 0 0 0 0 0 0 0 0 0 0 0 0 0 0 0 0 0 0	E 0 0 0 0 0 0 0 0 0 0 0 0 0 0 0 0 0 0 0	Avg .000 .200 .364 .333 .333 .294 .250 .261 .261 .241 .242 .242 .242 .242 .2450 .263 .256 .268 .295 .319 .308
		*dh/p *dh/p	3	0		02	1		0	0		0		0	0		0	0		.295
Mar 23	at Mizzou	*dh ˈ	ž	ŏ	ō	ō	ò	Õ	ŏ	1	ŏ	ŏ	ÕÕ	Ō	ŏ	Ō	ò	ŏ	Õ	.306
Mar 24 Mar 26	at Mizzou at Nicholls	^p/dh *dh	3	0	1	2	0	0	0	0	0	0	0 0	0	1	0	0	0	0	.308
Mar 28	TEXAS A&M	*dh	3	Ő	1	Ŏ	Ŏ	Õ	Ŏ	Ó	Ŏ	Ŏ	ÕÕ	Ŏ	Ŏ	Ó	Ŏ	Ŏ	Ŏ	.304
Mar 29 Mar 30	TEXAS A&M TEXAS A&M	*p/dh *dh	3	0	0	0	0	0	0	0	0	0	0 0	0	0	0	0	0	0	.288
Apr 02	ULM	*dh	ż	Ŏ	Ŏ	Ŏ	Ŏ	0	Ŏ	Ĭ	Ŏ	Ŏ	0 0	0	Ŏ	Ŏ	Ŏ	Ŏ	Ō	.262
Apr 06 Apr 07	at Florida at Florida	*dh *p/dh	3	0	0	0	0	0	0	0	0	0	0 0	0	0	0	0	0	0	.250 .236
Apr 08 Apr 10	at Florida SOUTHEASTERN	*dh *p	2	Ŏ	Ŏ	Ŏ	Ŏ	Ŏ	Ŏ	1	Ŏ	Ŏ	0 1	Ŏ	Ŏ	1	Ŏ	Ŭ 1	Ŏ	.230
Totals	COOMENOTEN	31gs	74	4	17	14	5	Ŏ	Ŏ	13	Ŏ	Ŏ	1 Ž	Ĭ	Ĭ	8	Ĭ	9	Ŏ	.230

On hase not 348 • Slugging not 297

# LYNCH'S CAREER BATTING STATS (AT WASHINGTON)

YEAR	AVG	GS-GP	AB	R	н	2B	3B	HR	RBI	тв	SLG%	BB	HBP	SO	GDP	OB%	SF	SH	SB-ATT	PO	Α	Е	FLD%
2020	.288	24-24	66	14	19	5	0	8	28	48	.727	9	1	15	0	.377	1	2	0-0	103	4	2	.982
2021	.271	58-59	155	27	42	9	1	6	32	71	.458	25	2	26	1	.375	2	7	1-1	299	17	2	.994
2022	.243	47-50	111	15	27	6	1	3	16	44	.396	13	1	19	1	.325	1	3	0-1	188	14	3	.985
2023	.276	40-51	105	14	29	6	0	3	20	44	.419	5	1	11	0	.310	2	2	0-0	106	11	0	1.000
Total	.268	169-184	437	70	117	26	2	20	96	207	.474	52	5	71	2	.348	6	14	1-2	696	46	7	.991
														_		_							

# LYNCH'S CAREER BATTING STATS (AT LSU)

Year	avg	gp-gs	ab	r	h	2b	3b	hr	rbi	tb	slg%	bb	hbp	so	gdp	ob%	sf	sh	sb-att	ро	а	е	fld%
2024	.230	31-31	74	4	17	5	0	0	14	22	.297	13	1	8	1	.348	1	2	0-0	1	9	0	1.000
TOTAL	.230	31-31	74	4	17	5	0	0	14	22	.297	13	1	8	1	.348	1	2	0-0	1	9	0	1.000



# SINGLE-GAME SEASON HIGHS

Innings Pitched7.0, Three TimesStrikeouts 8, at #21/23 Kentucky (03/09/24)Batters Faced 28, at #21/23 Kentucky (03/09/24)Runner CSN/A

# SINGLE-GAME CAREER HIGHS

7.0, Six Times*
16, Utah Valley (05/02/22)*
29, vs. UC San Diego (02/24/23)*
2, vs. Houston (03/04/22)*

\* Includes games played at Washington





 $Pitcher/Utility \cdot 5 - 9 \cdot Graduate \ Student \cdot R/R \cdot TR \cdot Newnan, \ Ga. \ (Washington)$ 

# Complete bio

# Graduate Season (2024)

- Threw a season-high eight strikeouts at No. 21/23 Kentucky on March 9.
- Ranks No. 5 in SEC with a .176 opposing batting average.
- Threw her fifth career shutout and first as an LSU Tigers with six strikeouts vs. Pitt (Feb. 9).
- Tallied third complete game shutout this season vs. Ole Miss (March 16).

• A 2023 NFCA Pacific All-Region selecton and four-year letter at Washington and aided Washingto to 15th WCWS appearance.

# 2024 SEASON PITCHING GAME-BY-GAME

war∠o	at inicholis	an	ļ	U	Ų	U	U	U	U	1	U	U	U	U	U	U	ļ	U	U	U	.302
Mar 28 Mar 29	TEXAS A&M TEXAS A&M	*dh *p/dh	3	0	1	0	0	0	0	0	0	0	0	0	0	0	0	0	0	0	.304
Mar 30	TEXAS A&M	*dh	4	ŏ	ŏ	Ó	ŏ	ŏ	ŏ	Ó	ŏ	ŏ	ŏ	ŏ	ŏ	ŏ	ŏ	ŏ	Ó	ŏ	.270
Apr 02	ULM	*dh	2	0	0	0	0	0	0	1	0	0	0	0	0	0	0	0	0	0	.262
Apr 06	at Florida	*dh	3	0	0	0	0	0	0	0	0	0	0	0	0	0	0	0	0	0	.250
Apr 07	at Florida	*p/dh	4	0	0	0	0	0	0	0	0	0	0	0	0	0	0	0	0	0	.236
Apr 08	at Florida	*dh	2	0	0	0	0	0	0	1	0	0	0	1	0	0	1	0	0	0	.230
Apr 10	SOUTHEASTERN	*p	0	0	0	0	0	0	0	0	0	0	0	0	0	0	0	0	1	0	.230
Totals		31gs	74	4	17	14	5	0	0	13	0	0	1	2	1	1	8	1	9	0	.230

On base pct. .348 • Slugging pct. .297

						, -,.					(	,	,							
Date Feb 09	Opponent PITTSBURGH	GS	<b>IР</b> 7.0	н 2	<b>R</b> 0	er 0	<b>ВВ</b> 3	<b>so</b> 6	<b>2B</b> 0	<b>зв</b> 0	hr 0	<b>WР</b> 1	<b>вк</b> 0	<b>нвр</b> 1	<b>ІВВ</b> 0	Score 5-0	<b>W-L</b> 1-0	Sv 0	ERA NF 0.00 115	
Feb 16	vs Northwestern	*	1.1	2	5	5	2	2	0	0	2	0	0	1	0	13-12	1-0	0	4.20 45	
Mar 02	MCNEESE	*	6.0	1	1	1	2	5	0	0	0	0	0	0	0	2-1	2-0	0	2.93 91	í –
Mar 03	LOUISIANA TECH	*	7.0	2	0	0	1	7	0	0	0	0	0	0	0	2-0	3-0	0	1.97 82	
Mar 09	at Kentucky	*	5.2	5	3	2	4	8	2	0	1	1	0	1	1	4-3	3-0	0	2.07 121	
Mar 16	OLE MISS	*	7.0	2	0	0	4	4	0	0	0	0	0	0	0	3-0	4-0	0	1.65 102	2
Mar 18	OLE MISS		3.0	4	5	5	2	5	1	0	1	0	0	2	0	2-9	4-0	0	2.46 65	ć
Mar 22	at Mizzou		5.0	5	3	3	4	3	1	0	1	0	0	0	0	9-10	4-1	0	2.67 96	ŝ
Mar 24	at Mizzou	*	1.2	1	2	2	1	0	0	0	1	0	0	1	0	4-3	4-1	0	2.89 49	3
Mar 29	TEXAS A&M	*	5.2	6	1	1	6	6	0	0	0	0	0	0	0	5-1	4-1	0	2.70 125	ŝ
Apr 07	at Florida	*	4.1	3	2	2	1	7	1	0	0	0	0	2	0	4-3	4-1	0	2.74 94	4
Apr 10	SOUTHEASTERN	*	3.2	4	4	4	3	5	0	0	2	0	0	0	0	7-5	4-1	0	3.05 77	1
Totals		10	57.1	37	26	25	33	58	5	0	8	2	0	8	1	60-47	4-1	0	3.05	

#37 Kelley Lynch - 12 appearances (All games)

# LYNCH'S CAREER PITCHING STATS (AT WASHINGTON)

YEAR	ERA	W-L	APP	GS	CG	SHO	sv	IP	н	R	ER	BB	SO	2B	3B	HR	BF	BAVG	WP	HBP	BK	SFA	SHA
2020	3.03	4-0	10	10	1	0	0	37.0	26	16	16	25	41	6	0	4	168	.194	1	7	0	0	2
2021	4.50	5-7	14	12	4	0	0	51.1	44	35	33	37	69	9	1	11	238	.230	6	5	0	2	3
2022	3.55	7-4	21	16	4	1	0	75.0	54	38	38	41	97	10	1	10	340	.201	9	23	0	0	7
2023	2.43	9-3	26	16	3	3	2	77.2	50	30	27	40	101	6	1	7	332	.178	2	7	0	1	3
Total	3.31	25-14	71	54	12	4	2	241.0	174	119	114	143	308	31	3	32	1078	.199	18	42	0	3	15

# LYNCH'S CAREER PITCHING STATS (AT LSU)

Year	era	w-l	арр	gs	cg	sho	sv	ip	h	r	er	bb	so	2b	3b	hr	bf	bavg	wp	hbp	bk	sfa	sha
2024	3.05	4-1	12	10	3	3/0	0	57.1	37	26	25	33	58	5	0	8	249	.184	2	8	0	3	4
TOTAL	3.05	4-1	12	10	3	3/0	0	57.1	37	26	25	33	58	5	0	8	249	.184	2	8	0	3	4



# TORI EDWARDS



Utility · 5-11 · Freshman · R/R · HS · Flower Mound, Texas (Edward S. Marcus HS)

# SINGLE-GAME SEASON HIGHS

Hits	1, Memphis (02/10/24)
Doubles	N/A
Triples	N/A
Home Runs	N/A
Total Bases	1, Memphis (02/10/24)
RBIs	N/A
Runs Scored	1, Memphis (02/10/24)
	Memphis (02/09/24)
Walks	1, Three Times
Hit By Pitch	N/A
Sacrifice Flies	N/A
Sac Hits	N/A
At Bats	3, Boise State (02/23/24)
Stolen Bases	N/A
Putouts	N/A
Assists	N/A

# Complete bio

# Freshman Season (2024)

- A three-time District 6-6A Offensive Player of the Year.
- · Helped HS team reach the 2022 TSWAA 6A All-State tournament.
- Placed on 2023 DFW FP All-Metroplex Team and the 2023 Softball Live's Texas All-State team.

Played club for Texas Glory and won multiple tournament, including the 2023 18U TFL Summer Championship.

# 2024 SEASON GAME-BY-GAME

Date Feb 09	Opponent MEMPHIS	Pos ph	<b>AB</b> 1	<b>R</b> 1	н 0	<b>RBI</b> 0	<b>2B</b> 0	3B 0	hr 0	<b>вв</b> 1	<b>SB</b> 0	cs 0	нвр з	SAC 0	SF 0	GDP 0	<b>к</b> 0	<b>РО</b> 0	<b>A</b> 0	Е 0	Avg .000
Feb 10	MEMPHIS	*ḋh	2	1	1	0	0	0	0	1	0	0	0	0	0	0	0	0	0	0	.333
Feb 23	BOISE STATE	*dh	3	0	0	0	0	0	0	1	0	0	0	0	0	0	2	0	0	0	.167
Totals		2as	6	2	1	0	0	0	0	3	0	0	0	0	0	0	2	0	0	0	.167

On base pct. .444 • Slugging pct. .167

					ED	)WA	٩RD	S' (	CAR	EEF	ST/	ATS	;										
Year	avg	gp-gs	ab	r	h	2b	3b	hr	rbi	tb	slg%	bb	hbp	so	gdp	ob%	sf	sh	sb-att	ро	а	e	fld%
2024	.167	3-2	6	2	1	0	0	0	0	1	.167	3	0	2	0	.444	0	0	0-0	0	0	0	.000
TOTAL	.167	3-2	6	2	1	0	0	0	0	1	.167	3	0	2	0	.444	0	0	0-0	0	0	0	.000

# SINGLE-GAME CAREER HIGHS

Hits	1, Memphis (02/10/24)
Doubles	N/A
Triples	N/A
Home Runs	N/A
Total Bases	1, Memphis (02/10/24)
RBIs	N/A
Runs Scored	1, Memphis (02/10/24)
	Memphis (02/09/24)
Walks	1, Three Times
Hit By Pitch	N/A
Sacrifice Flies	N/A
Sac Hits	N/A
At Bats	3, Boise State (02/23/24)
Stolen Bases	N/A
Putouts	N/A
Assists	N/A



# **ALI** NEWLAND

# Outfield/Catcher · 5-4 · Senior · L/R · 3L · Bremen, Ga. (Bremen HS)

# SINGLE-GAME SEASON HIGHS

Hits	3, at #10 Florida (04/08)
	Houston (02/23/24)
Doubles	2, Houston (02/24/24)
Triples	N/A
Home Runs	1, Eight Times
Total Bases	7, at #10 Florida (04/08/24)
RBIs 4	I, #11/12 Texas A&M (03/30/24)
V	s. #22 Northwestern (02/16/24)
Runs Scored	2, Three Times
Walks	3, Nicholls (02/08/24)
Hit By Pitch	N/A
Sacrifice Flies	1, at #15/16 Missouri (03/22/24)
	Pittsburgh (02/10/24)
Sac Hits	N/A
At Bats	5, Three Times
Stolen Bases	1, Three Times
Putouts	5, vs. Georgia Tech (02/15/24)
Assists	2, Ole Miss (03/18/24)
Runners CS	N/A

# SINGLE-GAME CAREER HIGHS

Hits	3, Eight Times
Doubles	2, Houston (02/24/24)
	#8 Kentucky (04/02/22)
Triples	1, Purdue (02/27/22)
	vs. #15 Missouri (05/13/21)
Home Runs	1, 24 Times
Total Bases	7, at #10 Florida (04/08/24)
RBIs	4, Seven Times
<b>Runs Scored</b>	3, at South Carolina (03/11/23)
Walks	3, Nicholls (02/08/24)
Hit By Pitch	2, New Mexico (02/11/23)
Sacrifice Flies	1, Four Times
Sac Hits	1, Four Times
At Bats	5, Five Times
Stolen Bases	1, 16 Times
Putouts	11, Three Times
Assists	3, at #21/24 Auburn (04/16/23)
	Illinois (02/13/22)
Runners CS	2, at #21 Auburn (04/16/23)

# **Complete bio**

# Senior Season (2024)

- Hit her fourth career grand slam and second this season vs. No. 11/12 Texas A&M (March 30).
- Named SEC Player of the Week (Feb. 26) after batting .556 with a team-high 10 hits in the Tiger Classic.
  - Leads LSU in SEC games with a .389 average, 12 RBIs, three HRs, and a .611 slugging percentage.
  - Was a 2023 NFCA South All-Region First Team selection and 2023 All-SEC First Team selection.

# 2024 SEASON GAME-BY-GAME

44

Date	Opponent	Pos	AB	R	н	RBI	2B	3B	HR	BB	SB	CS H	IBP SAC	SF	GDP	к	PO	Α	Е	Avg
Feb 08	NICHOLLS	*of	0	1	ö	0	0	Õ	0	3	Õ	0.	0 0	0	0	ö	Ö	Ö	ō	.000
Feb 09	MEMPHIS	*of	2	Ó	Ž	1	Õ	Õ	Õ	Õ	Õ	Õ	ÕÕ	Õ	Õ	Õ	Õ	Õ	Õ	1.000
Feb 09	PITTSBURGH	*of	2	1	ō	Ó	Õ	Õ	Õ	1	1	Õ	ÕÕ	Õ	Õ	Õ	Ž	Õ	Õ	.500
Feb 10	PITTSBURGH	*of	3	0	2	2	Ó	Ó	Ó	0	0	1	0 0	1	Ó	Ó	2	Ó	Ó	.571
Feb 10	MEMPHIS	*of	1	1	ō	1	Õ	Õ	Õ	Ž	Õ	Ó	ÕÕ	Ó	Õ	Õ	ō	Õ	Õ	.500
Feb 15	vs Georgia Tech	*of	3	1	Õ	Ó	Õ	Õ	Õ	2	Ō	Õ	Õ Õ	Õ	Õ	Õ	5	Õ	Õ	.364
Feb 16	vs Northwestern	*of	4	1	Ĭ.	4	ŏ	ŏ	ľ	ō	ŏ	ŏ	ŏŏ	ŏ	ŏ	Ž	Ĭ	ŏ	ŏ	.333
Feb 17	vs Oklahoma St.	*of	ż	1	Ó	Ó	ŏ	ŏ	Ó	Ž	ŏ	Ő	Õ Õ	ŏ	Ő	ō	1	ŏ	ŏ	.294
Feb 22	BOISE STATE	*of	4	1	Ĭ	ŏ	ŏ	ŏ	ŏ	ō	ŏ	ŏ	ŏŏ	ŏ	ŏ	ŏ	- i	ŏ	ŏ	.286
Feb 23	BOISE STATE	*of	4	Ó	Ż	Ž	Ĭ	Ŏ	Ŏ	ŏ	Ĭ	ŏ	ŎŎ	Ŏ	Ŏ	Ŏ	1	Ŏ	Ŏ	.320
Feb 23	HOUSTON	*of	4	2	3	2	Ó	Õ	1	Õ	Ó	Õ	Õ Õ	Õ	Õ	Õ	Ó	Õ	Õ	.379
Feb 24	HOUSTON	*of	3	ī	Ž	2	Ž	ŏ	Ó	ŏ	ŏ	ŏ	ŎŎ	ŏ	ŏ	Ŏ	Ž	ŏ	Ŏ	.406
Feb 24	AUSTIN PEAY	*of	3	1	2	2	1	Õ	1	Õ	Õ	Õ	Õ Õ	Õ	Õ	Õ	1	Õ	Õ	.429
Mar 01	ILLINOIS	*of	3	Ó	1	ī	Ó	ŏ	Ó	ŏ	ŏ	ŏ	ŏŏ	ŏ	ŏ	Ŏ	1	ŏ	Ŏ	.421
Mar 01	SAN DIEGO STATE	*of	3	Õ	Ó	1	Õ	Õ	Õ	Õ	Õ	Õ	ÕÕ	Õ	Õ	Õ	Ó	Õ	Õ	.390
Mar 02	SAN DIEGO STATE	*of	2	1	1	1	1	Õ	Õ	1	Ō	Õ	Õ Õ	Õ	Õ	Õ	4	Õ	Õ	.395
Mar 02	MCNEESE	*of	2	1	1	1	Ó	Õ	1	1	Õ	Õ	ÕÕ	Õ	Õ	Õ	2	Õ	Õ	.400
Mar 03	MCNEESE	*of	2	1	1	Ó	Õ	Õ	Ó	1	Ō	Õ	Õ Õ	Õ	Õ	Õ	ō	Õ	Õ	.404
Mar 03	LOUISIANA TECH	*of	3	Ó	Ó	Õ	Õ	Õ	Õ	Ó	Õ	Õ	ÕÕ	Õ	Õ	1	Ž	Õ	Õ	.380
Mar 08	at Kentucky	*of	5	0	2	1	Ó	0	0	0	0	0	0 0	0	0	0	0	0	0	.382
Mar 09	at Kentucky	*of	4	1	2	2	Ó	Ó	Ó	Ó	Ó	Ó	0 0	Ó	Ó	Ó	Ó	Ó	Ó	.390
Mar 10	at Kentucky	*of	5	1	2	1	1	0	0	0	0	0	0 0	0	0	0	2	0	0	.391
Mar 12	TEXAS	*of	3	0	1	1	0	Ó	Ó	Ó	Ó	Ó	0 0	Ó	Ó	Ó	2	Ó	Ó	.388
Mar 16	OLE MISS	*of	4	1	2	0	0	0	0	0	0	0	0 0	0	0	0	4	0	0	.394
Mar 17	OLE MISS	*of	4	0	0	0	0	0	0	0	0	0	0 0	0	0	0	0	0	0	.373
Mar 18	OLE MISS	*of	4	0	2	0	0	0	0	0	0	0	0 0	0	0	0	3	2	0	.380
Mar 22	at Mizzou	*of	3	2	2	1	0	0	0	1	0	0	0 0	1	0	0	1	0	0	.390
Mar 23	at Mizzou	*of	3	1	1	1	0	0	1	0	0	0	0 0	0	0	0	0	0	0	.388
Mar 24	at Mizzou	*of	3	1	0	0	0	0	0	0	0	0	0 0	0	0	0	2	0	0	.375
Mar 26	at Nicholls	*of	5	1	1	0	0	0	0	0	0	0	0 0	0	0	1	3	0	0	.366
Mar 28	TEXAS A&M	*of	3	0	0	0	0	0	0	1	0	0	0 0	0	1	0	1	0	0	.354
Mar 29	TEXAS A&M	*of	3	1	1	0	0	0	0	1	1	0	0 0	0	0	0	4	0	0	.354
Mar 30	TEXAS A&M	*of	4	1	2	4	1	0	1	0	0	0	0 0	0	0	0	1	0	0	.359
Apr 02	ULM	*of	4	1	2	1	0	0	1	0	0	1	0 0	0	0	0	1	0	0	.364
Apr 06	at Florida	*of	2	0	1	1	0	0	Q	2	Q	Q	0 0	Q	0	0	0	0	0	.367
Apr 07	at Florida	*of	3	1	1	0	0	0	0	2	0	0	0 0	0	0	0	1	Q	0	.366
Apr 08	at Florida	*of	4	2	3	1	1	0	1	1	0	0	0 0	0	0	Q	3	0	0	.379
Apr 10	SOUTHEASTERN	*of	4	0	0	0	0	0	0	1	0	0	0 0	0	0	1	2	0	0	<u>.367</u> .367
Totals		38gs	120	28	44	34	8	0	8	22	3	2	0 0	2	1	5	55	2	0	.367

On base pct. .458 • Slugging pct. .633

					NE	WL	ANI	)'S	CAI	REE	R ST	AT	S											
Year	avg	gp-gs	ab	r	h	2b	3b	hr	rbi	tb	slg%	bb	hbp	so	gdp	ob%	sf	sh	sb-att	ро	а	e	fld%	
2021	.200	25-14	40	6	8	1	1	3	8	20	.500	7	1	10	0	.333	0	0	0-0	9	0	0	1.000	
2022	.284	55-55	169	26	48	12	1	7	35	83	.491	11	4	12	2	.342	0	1	5-6	135	11	5	.967	
2023	.329	59-57	164	37	54	9	0	6	38	81	.494	19	7	24	1	.417	2	3	8-8	177	12	5	.974	
2024	.367	38-38	120	28	44	8	0	8	34	76	.633	22	0	5	1	.458	2	0	3-5	55	2	0	1.000	
TOTAL	.312	177-164	493	97	154	30	2	24	115	260	.527	59	12	51	4	.396	4	4	16-19	376	25	10	.976	



# RAELEEN GUTIERREZ 55

Utility · 5-10 · Graduate Student · L/L · 3L · Upland, Calif. (St. Lucy's Priory HS)

# SINGLE-GAME SEASON HIGHS

SINGLE	
Hits	3, at #15/16 Missouri (03/22/24)
	vs. Georgia Tech (02/15/24)
Doubles	2, at #10 Florida (04/07/24)
	at #15/16 Missouri (03/22/24)
Triples	1, at Nicholls (03/26/24)
	vs. Georgia Tech (02/15/24)
Home Runs	1, Five Times
Total Bases	9, vs. Georgia Tech (02/15/24)
RBIs	4, at #15/16 Missouri (03/22/24)
Runs Scored	3, at #15/16 Missouri (03/22/24)
	vs. Georgia Tech (02/15/24)
Walks	2, Four Times
Hit By Pitch	N/A
Sacrifice Flie	s 1, vs. #22 Northwestern (02/16/24)
Sac Hits	1, Illinois (03/01/24)
At Bats	5, at Nicholls (03/26/24)
Stolen Bases	1, Southeastern La. (04/10/24)
Putouts	11, #11/12 Texas A&M (03/28/24)
	Boise State (02/22/24)
Assists	1, Eight Times
	<b>v</b>

# SINGLE-GAME CAREER HIGHS

ONVEL	
Hits	3, Seven Times
Doubles	3, Ole Miss (04/03/21)
Triples	1, Four Times
Home Runs	1, Eight Times
Total Bases	9, vs. Georgia Tech (02/15/24)
RBIs	4 at #15/16 Missouri (03/22/24)
	at Southeastern La. (03/16/21)
<b>Runs Scored</b>	3, Five Times
Walks	2, Five Times
Hit By Pitch	1, Four Times
Sacrifice Flies	s 1, Seven Times
Sac Hits	1, Illinois (03/01/24)
	Georgia (05/07/23)
At Bats	5 at Nicholls (03/26/24)
	at #19 Missouri (04/11/21)
Stolen Bases	1, 11 Times
Putouts	13, UL-Lafayette (02/25/23)
Assists	2, BYU (03/31/23)
	vs. Cal Poly (03/05/23)

# Complete bio

# Graduate Season (2024)

- Leads the team with 18 extra-base hits, including five home runs, and is on a 24-game reach streak.
- $\cdot$  Hit three extra-base hits in the game at No. 15/16 Missouri (March 22), including fifth homer of season.
- Hit sac fly to walk-off No. 22 Northwestern (Feb. 16).

· Had a team-high five hits and two home runs during the 2024 opening weekend. Also added five RBIs.

• Named to 2023 SEC All-Defensive Team.

# 2024 SEASON GAME-BY-GAME

D. t.	0	<b>D</b>							HR			~~			GDP	~			-	
Date Feb 08	Opponent NICHOLLS	<b>Pos</b> *1b	<b>AB</b> 2	<b>R</b> 2	н 2	RBI 1	2B 0	3B 0	нк 1	<b>BB</b> ()	<b>SB</b> 0	cs 0	HBP SAC	SF 0	ODP 0	<b>K</b> 0	PO 7	<b>A</b> 0	Е 0	Avg 1.000
Feb 00	MEMPHIS	*1b	3	1	1	2	ŏ	Ő	1	ŏ	ŏ	ő	0 0	ŏ	ŏ	ŏ	5	ŏ	Ő	.600
Feb 09	PITTSBURGH	*1b	3	ó	6	Ó	ŏ	ŏ	ó	ŏ	ŏ	1	ŏŏ	ŏ	ŏ	ŏ	4	ŏ	ŏ	.375
Feb 10	PITTSBURGH	*1b	4	ŏ	1	ŏ	ŏ	ŏ	ŏ	ŏ	ŏ	Ó	0 0	ŏ	ŏ	ŏ	6	ŏ	ŏ	.333
Feb 10	MEMPHIS	*1b	2	ŏ	- 1	2	ŏ	ŏ	ŏ	1	ŏ	ŏ	ŏŏ	ŏ	ŏ	ŏ	ő	1	ŏ	.357
Feb 15	vs Georgia Tech	*1b	4	3	3	2	ĭ	ĭ	ĭ	1	ŏ	ŏ	ŏŏ	ŏ	ŏ	ĭ	8	Ó	ŏ	.444
Feb 16	vs Northwestern	*1Ď	3	1	ĭ	1	ò	ò	ó	1	ŏ	ŏ	ŏŏ	ĭ	ŏ	ò	š	ŏ	ŏ	.429
Feb 17	vs Oklahoma St.	*1b	ă	1	1	2	ŏ	ŏ	ĭ	ó	ŏ	ŏ	ŏŏ	Ó	ŏ	ŏ	7	ŏ	ŏ	.400
Feb 22	BOISE STATE	*1Ď	ż	ó	ó	ō	ŏ	ŏ	ò	ĭ	ŏ	ŏ	ŏŏ	ŏ	ŏ	1	-11	ň	ŏ	.357
Feb 23	BOISE STATE	*1b	ă	ŏ	ž	3	ŏ	ŏ	ŏ	Ó	ŏ	ŏ	ŏŏ	ŏ	ŏ	Ó	5	ŏ	ŏ	.375
Feb 23	HOUSTON	*1Ď	4	ĭ	2	ĭ	ĭ	ŏ	ŏ	ŏ	ŏ	ŏ	ŏŏ	ŏ	ŏ	ŏ	5	ĭ	ŏ	.389
Feb 24	HOUSTON	*1Ď	3	2	1	1	1	Ŏ	ŏ	Ő	Ő	Ő	Õ Õ	ŏ	Ŏ	ŏ	3	Ó	ŏ	.385
Feb 24	AUSTIN PEAY	*1Ď	ž	õ	1	Ó	Ó	ŏ	ŏ	ĭ	ŏ	ŏ	ŏŏ	ŏ	ŏ	ŏ	3	ŏ	ŏ	.390
Mar 01	ILLINOIS	*1Ď	2	ŏ	Ó	Ő	Ŏ	Ŏ	ŏ	Ó	Ő	ŏ	0 1	ŏ	Ŏ	ŏ	ž	ĭ	ŏ	.372
Mar 01	SAN DIEGO STATE	*1Ď	3	ĭ	ľ	ŏ	ŏ	ŏ	ŏ	ŏ	ŏ	ŏ	ŏÓ	ŏ	ŏ	ŏ	8	Ó	ŏ	.370
Mar 02	SAN DIEGO STATE	*1b	3	Ó	2	Õ	1	Õ	Õ	Õ	Õ	Õ	ÕÕ	Õ	Õ	Õ	5	Õ	Õ	.388
Mar 02	MCNEESE	*1b	1	Õ	ō	Õ	Ó	Õ	Õ	2	Õ	Õ	ÕÕ	Õ	Õ	Õ	5	1	Õ	.380
Mar 03	MCNEESE	*1b	3	Õ	1	1	Õ	Õ	Õ	ō	Õ	Õ	ŌŌ	Õ	Õ	Õ	10	Ó	Õ	.377
Mar 03	LOUISIANA TECH	*1b	3	Ó	2	0	Ó	Ó	Ó	Ó	Ó	Ó	0 0	Ó	Ó	Ó	6	Ó	Ó	.393
Mar 08	at Kentucky	*1b	3	Õ	1	1	Õ	Õ	Õ	1	Õ	Õ	ŌŌ	Õ	Õ	Õ	9	Õ	Õ	.390
Mar 09	at Kentucky	*1b	3	0	1	1	0	0	0	0	0	0	0 0	0	0	0	4	0	1	.387
Mar 10	at Kentucký	*1b	2	2	0	1	0	0	0	2	0	0	0 0	0	0	1	5	0	0	.375
Mar 12	TEXAS	*1b	3	1	1	1	1	0	0	0	0	0	0 0	0	1	0	10	1	0	.373
Mar 16	OLE MISS	*1b	2	0	0	0	0	0	0	1	0	0	0 0	0	0	0	4	0	0	.362
Mar 17	OLE MISS	*1b	1	0	0	0	0	0	0	2	0	0	0 0	0	0	0	7	0	0	.357
Mar 18	OLE MISS	*1b	3	0	1	0	1	0	0	0	0	0	0 0	0	0	0	3	0	0	.356
Mar 22	at Mizzou	*1b	4	3	3	4	2	0	1	0	0	0	0 0	0	0	0	3	0	0	.377
Mar 23	at Mizzou	*1b	2	0	0	0	0	0	0	1	0	0	0 0	0	0	0	4	0	0	.367
Mar 24	at Mizzou	*1b	3	0	1	0	0	0	0	0	0	0	0 0	0	0	0	9	0	0	.366
Mar 26	at Nicholls	*1b	5	2	2	1	0	1	0	0	0	0	0 0	0	0	0	6	0	0	.368
Mar 28	TEXAS A&M	*1b	2	0	Q	0	Q	0	0	1	Q	0	0 0	Q	0	1	11	1	0	.360
Mar 29	TEXAS A&M	*1b	2	Q	Q	1	0	0	0	2	0	0	0 0	Q	Q	Q	3	1	0	.352
Mar 30	TEXAS A&M	*1b	4	0	1	2	0	0	0	0	0	0	0 0	0	0	1	8	1	0	.347
Apr 02	ULM	*1b	3	1	Q	1	0	0	0	1	0	0	0 0	Q	Q	Q	.9	Q	0	.337
Apr 06	at Florida	*1b	3	0	1	0	0	0	0	0	0	0	0 0	0	0	0	10	0	0	.337
Apr 07	at Florida	*1b	4	Q	2	2	2	0	Q	Q	0	0	0 0	Q	Q	Q	4	Q	0	.343
Apr 08	at Florida	*1b	3	0	0	0	Q	0	0	1	Q	Ő	0 0	0	0	0	6	0	0	.333
Apr 10	SOUTHEASTERN	*1b	4	2	2	0	_1_	0	0	1	1	0	0 0	0	0	0	4	0	0	.339
Totals		38gs	112	23	38	31	11	2	5	20	1	1	0 1	1	1	5	235	8	1	.339

On base pct. .436 • Slugging pct. .607

					60			23	CA	REE	кэ	AI	3										
Year	avg	gp-gs	ab	r	h	2b	3b	hr	rbi	tb	slg%	bb	hbp	so	gdp	ob%	sf	sh	sb-att	ро	а	е	fld%
2020	.400	22-5	15	8	6	2	0	0	4	8	.533	1	0	1	0	.438	0	0	0-1	49	0	0	1.000
2021	.250	52-37	104	16	26	7	0	3	18	42	.404	15	1	12	1	.341	3	0	4-4	195	10	3	.986
2022	.192	42-20	52	12	10	3	0	0	7	13	.250	1	2	11	0	.236	0	0	2-2	112	4	0	1.000
2023	.285	57-54	151	23	43	8	2	1	18	58	.384	11	1	14	2	.331	3	1	4-4	361	13	7	.982
2024	.339	38-38	112	23	38	11	2	5	31	68	.607	20	0	5	1	.436	1	1	1-2	235	8	1	.996
TOTAL	.283 2	211-154	434	82	123	31	4	9	78	189	.435	48	4	43	4	.355	7	2	11-13	952	35	11	.989

CUTIEDDE7'S CADEED STATS



# **CIARA** BRIGGS



Outfield • 5-5 • Graduate Student • L/R • 3L • Yorba Linda, Calif. (Orange Lutheran HS)

## SINGLE-GAME SEASON HIGHS

Hits	3, at #10 Florida (04/07/24)
Doubles	1, Four Times
Triples	1, at #15/16 Missouri (03/24/24)
	vs. Georgia Tech (02/15/24)
Home Runs	1, at Nicholls (03/26/24)
	San Diego St. (03/01/24)
Total Bases	5, at Nicholls (03/26/24)
	San Diego St. (03/01/24)
RBIs	3, Memphis (02/09/24)
Runs Scored	3, Memphis (02/09/24)
Walks	2, Three Times
Hit By Pitch	N/A
Sacrifice Flies	1, #3 Texas (03/12/24)
Sac Hits	2, at #10 Florida (04/07/24)
	at Nicholls (03/26/24)
At Bats	5, at #10 Florida (04/08/24)
	Boise State (02/22/24)
Stolen Bases	2, ULM (04/02/24)
Putouts	4, at Nicholls (03/26/24)
VS	. #6/8 Oklahoma St. (02/17/24)
Assists	1, vs. Georgia Tech (02/15/24)

# SINGLE-GAME CAREER HIGHS

Hits	3, 12 Times
Doubles	1, 27 Times
Triples	1, Nine Times
Home Runs	1, 10 Times
Total Bases	5, Eight Times
RBIs	4, BYU (03/31/23)
	A&M-Corpus Christi (02/25/23)
Runs Score	d 3, Seven Times
Walks	3, at Southeastern La. (03/15/23)
	#10 Oklahoma St. (02/26/21)
Hit By Pitch	1, Belmont (02/22/20)
Sacrifice Fli	es 1, Three Times
Sac Hits	2, at #10 Florida (04/07/24)
	at Nicholls (03/26/24)
At Bats	5, Nine Times
Stolen Base	s 3, Illinois State (03/08/20)
Putouts	5, Missouri (04/07/23)
	at Mississippi St. (05/06/22)
Assists	2, at #20 Texas (03/19/22)
	at Alabama (02/20/21)

# **Complete bio**

# Graduate Season (2024)

- · Leads LSU and ranks No. 3 in SEC with 49 hits and No. 8 with 37 runs.
- · Leads team with 12-game hitting streak. Logged a season-high three hits at No. 10 Florida (April 7).
- Hit second home run of the season and 10th of her career at Nicholls (March 26, 2024).
- · Is a two-time back-to-back Rawlings Gold Glove Award winner (2022, 2023).
- · Currently ranks No. 7 a .360 batting average.
- Selected 2023 NFCA South All-Region First Team, All-SEC Second Team and SEC All-Defensive Team.

# 2024 SEASON GAME-BY-GAME

Date	Opponent	Pos	AB	R	н	RBI	2B	3B	HR	BB	SB	CS	HBP SAC	SF	GDP	к	PO	А	Е	Avg
Feb 08	NİCHOLLS	*of	3	1	1	0	0	0	0	0	0	0	0 0	0	0	0	0	0	0	.333
Feb 09	MEMPHIS	*of	2	3	1	3	1	0	0	2	1	0	0 0	0	0	0	2	0	0	.400
Feb 09	PITTSBURGH	*of	3	2	2	0	0	0	0	0	1	0	0 0	0	0	0	0	0	0	.500
Feb 10	PITTSBURGH	*of	3	1	1	1	0	0	0	1	1	0	0 0	0	0	0	0	0	0	.455
Feb 10	MEMPHIS	*of	2	1	0	1	0	0	0	1	0	0	0 0	0	0	1	0	0	0	.385
Feb 15	vs Georgia Tech	*of	4	1	1	0	0	1	0	1	0	0	0 0	0	0	1	0	1	0	.353
Feb 16	vs Northwestern	*of	4	2	1	0	0	0	0	0	0	0	0 1	0	0	0	1	0	0	.333
Feb 17	vs Oklahoma St.	*of	4	0	2	1	1	Ó	Ó	Ó	Ó	Ó	0 0	Ó	0	1	4	Ó	Ó	.360
Feb 22	BOISE STATE	*of	5	Õ	2	Ó	Ó	Õ	Õ	Õ	1	Õ	ÕČ	Õ	Õ	Ó	2	Õ	Õ	.367
Feb 23	BOISE STATE	*of	4	2	1	0	0	0	0	0	0	0	0 0	0	0	0	3	0	0	.353
Feb 23	HOUSTON	*of	3	1	0	1	Ó	Ó	Ó	2	Ó	Ó	0 0	Ó	Ó	Ó	1	Ó	Ó	.324
Feb 24	HÖÜSTÖN	*of	3	Ó	Õ	Ó	Õ	Õ	Õ	ō	Õ	Õ	0 1	Õ	Õ	Õ	1	Õ	Õ	.300
Feb 24	AUSTIN PEAY	*of	1	1	Õ	Õ	Õ	Õ	Õ	2	Õ	Õ	0 0	Õ	Õ	Õ	Ó	Õ	Õ	.293
Mar 01	ILLINOIS	*of	3	1	Ž	ŏ	ŏ	ŏ	Ŏ	ō	Ŏ	ŏ	Ŏ Č	ŏ	ŏ	Ĭ	Ĭ	ŏ	ŏ	.318
Mar 01	SAN DIEGO STATE	*of	Ã.	Ż	2	Ž	Õ	Õ	1	Õ	Õ	Õ	Õ Č	Õ	Õ	1	Ó	Õ	Õ	.333
Mar 02	SAN DIEGO STATE	*of	3	0	1	0	Ō	Õ	Ó	Õ	Õ	Õ	Õ Ö	Ő	Õ	1	3	Õ	Ō	.333
Mar 02	MCNEESE	*of	ž	ŏ	Ó	ŏ	ŏ	ŏ	ŏ	ĭ	ŏ	ŏ	ŏč		ŏ	1	Ĭ	ŏ	ŏ	.321
Mar 03	MCNEESE	*of	3	Ĭ	ž	ŏ	ŏ	ŏ	ŏ	Ó	Ĭ	Ő	ŐČ	Ő	ŏ	Ó	1	ŏ	ŏ	.339
Mar 03	LOUISIANA TECH	*of	3	Ó	ō	ŏ	ŏ	ŏ	ŏ	ŏ	Ó	ŏ	ŏč	ŏ	ŏ	ŏ	- i	ŏ	ŏ	.322
Mar 08	at Kentucky	*of	4	Ĭ	Ĭ	ŏ	ŏ	ŏ	Ő	Ĭ	Ŏ	ŏ	Ŏ Č	ŏ	ŏ	ŏ	Ż	Ŏ	Ŏ	.317
Mar 09	at Kentucky	*of	4	1	1	Õ	Õ	Õ	Õ	Ó	Õ	Õ	Õ Ö	Õ	Õ	1	2	Õ	Õ	.313
Mar 10	at Kentucky	*of	4	Ż	Ż	ŏ	Ŏ	ŏ	Ŏ	ŏ	Ĭ	ŏ	0 1	Ŏ	ŏ	1	3	ŏ	Ŏ	.324
Mar 12	TEXAS	*of	3	2	2	1	Õ	Õ	Õ	Õ	Ó	Õ	Ő Ó	1	Õ	Ó	õ	Õ	Õ	.338
Mar 16	OLE MISS	*of	Ă	ō	2	1	Ŏ	ŏ	Ŏ	Ŏ	Ŏ	ŏ	ŎČ	Ó	Ŏ	Ĭ	3	ŏ	Ŏ	.346
Mar 17	OLE MISS	*of	4	ŏ	2	Ó	ŏ	ŏ	ŏ	ŏ	ŏ	Ĭ	ŏč	ŏ	ŏ	Ó	ž	ŏ	ŏ	.354
Mar 18	OLE MISS	*of	4	ŏ	ō	ŏ	ŏ	ŏ	Ő	ŏ	Ő	Ó	Ő Ő	Ő	Ő	Ĭ	ō	ŏ	ŏ	.337
Mar 22	at Mizzou	*of	á.	ĭ	ĭ	ŏ	ĭ	ŏ	ŏ	ĭ	ĭ	ŏ	ŏč	ŏ	ŏ	1	ž	ŏ	ŏ	.333
Mar 23	at Mizzou	*of	4	Ó	1	ŏ	Ó	Ŏ	Ő	Ó	Ó	Ő	ŐČ	ŏ	ŏ	Ó	ō	ŏ	ŏ	.330
Mar 24	at Mizzou	*of	á.	ĭ	ż	ĭ	ŏ	Ĭ	ŏ	ŏ	ŏ	ŏ	ŏč	ŏ	ŏ	ŏ	3	ŏ	ĭ	.337
Mar 26	at Nicholls	*of	ż	Ż	2	2	Ŏ	Ó	Ĭ	Ĭ	Ĭ	ŏ	Ő Ž		ŏ	ŏ	4	Ŏ	Ó	.350
Mar 28	TEXAS A&M	*of	3	ō	1	1	ŏ	ŏ	ó	ò	ò	ŏ	0 1	ŏ	ŏ	ĭ	2	ŏ	ŏ	.350
Mar 29	TEXAS A&M	*of	3	Ž	1	Ó	Ŏ	ŏ	Ő	Ĭ	ŏ	ŏ	ŎĊ	ŏ	ŏ	1	ō	ŏ	Ŏ	.349
Mar 30	TEXAS A&M	*of	Ă	2	ż	ŏ	ŏ	ŏ	ŏ	ò	ĭ	ŏ	ŏč	ŏ	ŏ	1	ž	ŏ	ŏ	.355
Apr 02	ULM	*of	3	2	2	ŏ	ŏ	ŏ	ŏ	ĭ	ż	ŏ	ŏč	ŏ	ŏ	Ó	1	ŏ	ŏ	.363
Apr 06	at Florida	*of	3	1	1	ŏ	ŏ	ŏ	ŏ	ò	ō	Ň	0 1	ŏ	ŏ	1	1	ŏ	ĭ	.362
Apr 07	at Florida	*of	3	1	3	ŏ	ŏ	ŏ	ŏ	ŏ	ŏ	ŏ	Ŭ 2		ŏ	Ó	1	ŏ	Ó	.378
Apr 08	at Florida	*of	Š	ó	ž	2	ĭ	ŏ	ŏ	ŏ	ŏ	ŏ	ŏĉ	ŏ	ŏ	ŏ	3	ŏ	ŏ	.379
Apr 10	SOUTHEASTERN	*of	ŭ	ŏ	2	ō	Ó	ŏ	ŏ	ĭ	ŏ	ŏ	õ õ	ŏ	ŏ	ŏ	ž	ő	ő	383
Totals	COOTTIE TOTEIN	38gs	128	37	49	17	4	2	2	16	11	1	<u> </u>	1	ŏ	16	54	1	2	<u>.383</u> .383
		0090					•	-	-		•••						• •	•	-	

On base pct. .448 • Slugging pct. .492

					E	BRIG	GS	'CA	١RE	ER S	STA	٢S											
Year	avg	gp-gs	ab	r	h	2b	3b	hr	rbi	tb	slg%	bb	hbp	so	gdp	ob%	sf	sh	sb-att	ро	а	e	fld%
2020	.393	24-22	56	19	22	2	1	0	8	26	.464	9	1	6	0	.485	0	5	9-9	19	0	1	.950
2021	.339	57-57	171	32	58	7	3	4	17	83	.485	15	0	23	0	.392	0	1	11-12	89	4	2	.979
2022	.368	57-57	190	53	70	7	3	2	32	89	.468	24	0	26	0	.435	2	4	8-8	82	7	0	1.000
2023	.347	59-59	196	46	68	7	0	2	24	81	.413	21	0	23	0	.410	0	7	11-16	83	4	0	1.000
2024	.383	38-38	128	37	49	4	2	2	17	63	.492	16	0	16	0	.448	1	9	11-12	54	1	2	.965
TOTAL	.360	235-233	741	187	267	27	9	10	98	342	.462	85	1	94	0	.425	3	26	50-57	327	16	5	.986

# 2024 TV/Radio Chart



**Sydney Peterson** Infielder 5-5 · R-So.-1L · R/R Stockton, Calif.



**Maddox McKee** Utility 5-4 · Fr.-HS · L/R Montgomery, Texas



Maia Townsend Outfielder 5-9 · So.-1L · L/R Morris, Ala.



**McKenzie Redoutey Emma Strood** Outfielder 5-6 · Jr.-2L · L/L Franklin, N.C.



Pitcher/Utility 6-0 · So.-1L · R/R League City, Texas



**Abigail Savoy** Infielder 5-8 · So.-1L · L/L Branch, La.



**Madilyn Giglio** Outfielder 5-3 · Jr.-2L · L/R Metairie, La.



**Emilee Casanova** Pitcher 6-2 · R-Jr.-2L · R/R Amite, La.



Maci Bergeron Catcher 5-4 · So.-1L · R/R Rayne, La.



**Danieca Coffey** Infielder 5-6 · Sr.-3L · L/R **Richwood**, Texas



**Karli Petty** Infielder  $5-6 \cdot Gr.-1L \cdot L/R$ Moore, Okla.



**Jadyn Laneaux** Outfielder 5-10 · Fr.-HS · L/R Marietta, Ga.



Savanna Bedell Utility 5-8 · Fr.-HS · L/L Columbus, Ga.



**Taylor Pleasants** Infielder 6-0 · Gr.-3L · L/R Houston, Texas.



**Tatum Clopton** Pitcher 5-10 · R-So.-TR · L/R Lawrence, Kan.



Hannah Carson Catcher/Infielder 5-6 · Gr.-1L · L/R Weidman, Mich.



**Madyson Manning** Infielder 5-9 · Fr.-HS · R/R West Monroe, La.



**Sierra Daniel** Utility 5-4 · Fr.-HS · L/R Chandler, Ariz.



**McKaela Walker** Infielder 5-3 · So.-1L · R/R Marietta, Ga.



**Sydney Berzon** Pitcher 6-0 · So.-1L · R/R Buffalo, N.Y.




**Raelin Chaffin** Pitcher 5-10 · Jr.-2L · R/R Bossier City, La.



**Kelley Lynch** Pitcher/Utility 5-9 · Gr.-TR · R/R Newnan, Ga.



**Tori Edwards** Utility 5-11 · Fr.-HS · R/R Flower Mound, Texas



Ali Newland Outfielder/Catcher 5-4 · Sr.-3L · L/R Bremen, Ga.



**Raeleen Gutierrez** Infielder 5-10 · Gr.-3L · L/L Upland, Calif.



**Ciara Briggs** Outfielder 5-5 · Gr.-3L · L/R Yorba Linda, Calif.



**Beth Torina** Head Coach 13th Season



**Howard Dobson** Assistant Coach 13th Season



**Bryce Neal** Assistant Coach 1st Season



Sandra Moton Assistant Coach 6th Season