f 💟 🔿 @LSUBasketball





SEC CHAMPIONS 1935 · 1953 · 1954 · 1979 1981 · 1985 · 1991 · 2000 · 2006 · 2009 · 2019 FINAL FOUR 1953 · 1981 · 1986 · 2006



CURTIS

G · Fr. · 6-3 · 185 Memphis, Tennessee

COREY

CHEST

САМ

CARTER

G · Senior · 6-3 · 190 Donaldsonville, La.

DAIMION

COLLINS

Atlanta, Texas

F · Junior · 6-9 · 200

F · Fr. · 6-8 · 220 New Orleans, Louisiana

GIVENS III

5 p.m. CT Pete Maravich Assembly Center Baton Rouge, Louisiana

TV: SEC Network LSU Sports Radio Network (Guaranty Media Flagship Eagle 98.1 FM)

2024-25 LSU SCHEDULE

LSU (12-8, 1-6) H - 10-2 (1-2); A - 1-4 (0-4); N -1-2; OT - 0-0

Novem	ber	
Wed. 6	ULM (SECN+)	W, 95-60
Sun. 10	ALABAMA STATE (SECN+)	W, 74-61
Thurs. 14	at Kansas State (ESPN+)	W, 76-65
Tues. 19	CHARLESTON SOUTHERN (SEC)	V+) W,77-68
Greenbrie	r Tipoff - White Sulphur Springs,	W. Va.
Friday 22	vs. Pittsburgh (CBSSN)	L, 63-74
Sun 24	UCF (CBSSN) W	, 109-102 (3OT)
Fri. 29	NORTHWESTERN ST. (SECN+)	W, 77-53

December

SEC/ACC	Challenge	
Tues. 3	FLORIDA STATE (SEC Network)	W, 85-75
Sun. 8	FLORIDA GULF COAST (SECN+)	W, 80-71
Compete	4 Cause Classic Frisco, Texas	
Sat. 14	vs. SMU (ESPNU)	L, 64-74
Tues. 17	STETSON (SEC Network)	W, 99-53
Sun. 22	UNO (SECN+)	W, 86-70
Sun. 29	MISSISSIPPI VALLEY ST. (SECN+)	W. 110-45

Januarv

Sat. 4	*VANDERBILT (ESPN2)	L, 72-80
Tues. 7	*At Missouri (SEC Network)	L, 67-83
Sat. 11	*At Ole Miss (SEC Network)	L, 65-77
Tues. 14	*ARKANSAS (SEC Network)	W, 78-74
Sat. 18	*At Texas A&M (SEC Network)	L, 57-68
Sat. 25	*At Alabama (SEC Network)	L, 73-80
Wed. 29	*AUBURN (SEC Network)	L, 74-87

Februarv

Sat. 1	*TEXAS (SEC Network)	5 p.m.
Wed. 5	*At Georgia (SEC Network)	8 p.m.
Sat. 8	*OLE MISS (SEC Network))	7:30 p.m.
Wed. 12	*At Arkansas (ESPN2/U)	8 p.m.
Sat. 15	*At Oklahoma (SEC Network)	5 p.m.
Tues. 18	*SOUTH CAROLINA (SEC Network)	8 p.m.
Sat. 22	*FLORIDA (SEC Network)	5 p.m.
Tues. 25	*TENNESSEE (SEC Network)	8 p.m.

March

Sat.1	*at Miss. State (SEC Network)	2:30 p.m.							
Tues. 4	*at Kentucky (ESPN/2/U)	6/8 p.m.							
Sat. 8	*TEXAS A&M (SEC Network)	3 p.m.							
SEC TOURNAMENT Bridgestone Arena, Nashville, Tenn.									
WedSunday 12-16 (SEC Network, ESPN)									

* = SEC Games: All Times Central: Home Games in ALL CAPS SECN+ is streaming broadcast.

ON THE AIR



Chris Blair, Play-by-Play ((SPORTS & RADIO)) John Brady, Analyst (Former LSU Head Coach)

> **TV: SEC NETWORK** Play-by-Play: Mike Morgan Analyst: Mark Wise



LSU LINEUP (Based on the last game)

- 24-25 Stats: 5.0 ppg, 1.6 rpg, 1.5 apg; SEC: 6.4 ppg, 1.9 rpg
 - Moved to the starting lineup for the game at Ole Miss (1/11).
 - Two 15 points games, first in season opener at ULM (11/6).
 - Had 15 in the road game at Missouri (1/7), with 3 treys
 - · Three total double figure games.
 - Two trevs at both Ole Miss and at Texas A&M.

· Played on the national championship HS team at Montverde in 2024.

24-25 Stats: 6.8 ppg, 7.5 rpg, 1.3 bpg; SEC: 5.6 ppg, 6.0 rpg, 1.8 bpg

- Redshirted at LSU last year.
- 18 rebs (9 off.) at Alabama (1/25); most since Dec. 2021 by a Tiger
- · Had a 6-game double figure rebound streak (11/29-12/22).
- · 1st LSU player with at least 6 since Ben Simmons 7 straight (Nov.-Dec. 15)
- · 10 NW St., 10 FSU, 12 FGCU, 11 SMU, 10 Stetson, 10 UNO
- 4th double double of season at Ala (1/25) -- 12 pts, 18 rebs; also 3 blks, 2 stls
- 55-of-87 from field (63.2%)

24-25 Stats: 17.9 pg, 4.3 rg, 2.5 ag, 1.4 sg; SEC: 19.7 pg, 4.3 rg, 2.1 ag

- · Since the start of 2022-23 season, has started 90 straight games (20 at LSU).
- · Played freshman season at Miss. St. (21-22) before going to K-State
- 9th 20-pt game vs. No. 1 Auburn (1/29), 24 pts, 7-9 FGs, 2-2 3FGs, 8 FTs. •
- Double figure scoring last 16 games dating back to Nov. 22
- 5th in the league in scoring average ... SEC gms, league leader scoring avg.
- · 75-of-86 FTs (87.2%); 30-35 SEC gms (87.7%)
- · 49 treys, 49-of-122 (40.2%) from distance.

24-25 Stats: 8.0 ppg, 4.4 rpg, 1.8 bpg; SEC: 8.0 ppg, 4.4 rpg, 1.6 bpg

- Made his first career LSU start vs. FGCU (12/8), 24 min., 18 pts, 3 blks, 5 rebs.
- 4-6 FGs, 1 trey, 2 FTs at Mizzou (1/7); 11 pts; 4th double figure gm this year.
- 14 points, 6-of-8 field goals at OM (1/11); 25 pts, 10-14 FGs for week.
- · Career night in rebs vs. Ark. (1/14) with 10; Tied career blk mark with four.

24-25 Stats: 9.4 ppg, 4.7 rpg, 2.3 apg, 1.5 spg; SEC: 7.7 ppg, 5.1 rpg Co-Winner of Chris Daniels Award for A-10's most improved player. • 1st in A-10 in FG percentage (200 atts), 59.4 percent (130-219).

- Only played 6 games last year before shoulder injury ended his 2023-24 year.
- · 32 blocks this season ... 4th in the SEC in block average.
- · 60-of-96 FGs (62.5%) ... 3rd in SEC 2-pt pct (71.3%)

14 points, 4 assists in win over Stetson (12/17).

D. II

BAILEY G · Grad. · 6-5 · 195

Wilson, North Carolina

ΗΕΔΟ COACH

Matt McMahon

LSU RECORD

VS. TEXAS

0-1

CAREER RECORD

43-43 (3rd season)

197-109 (10th season)

13 points vs. Auburn (1/29) 11 pts, four assists at Mizzou (1/7).

- · 8 points, 9 rebounds vs. Arkansas (1/14).
- 73-136 FGs. (53.7%) from the field:
- 63-of-80 from inside the arc (67.0%), 6th in the SEC in 2pt pct.

BREAKDOWN

LSU

RECORD 12-8, 1-6 RANKING

NA LAST GAME

L, 87-74, vs. Auburn, 1/29/25

TEXAS

RECORD 14-7, 3-5 RANKING RV AP LAST GAME L, 72-69, at Ole Miss, 1/29//25

HEAD COACH Rodney Terry **CAREER RECORD** 220-184 (13th season) **TEXAS RECORD** 57-28 (3rd season) VS. LSU 1-0

LSU UPCOMING MEN'S BASKETBALL MEDIA CALENDAR



Matt McMahon Radio Show, 7 p.m. LSU Sports Radio Network (Eagle 98.1 FM in BR) and live at T J Ribs on Acadian Thruway. TUESDAY Team leaves for Georgia. WEDNESDAY Game 22 -- LSU at Georgia, Stegeman Coliseum, 8 p.m.

(LSU Sports Radio

Network, TV: SEC

Network)



S RIDAY

SATURDAY

2 SUNDAY.

Game 21 -- Texas at LSU, Maravich Center, 5 p.m. (LSU Sports Radio Network, TV: SEC Network)

25th anniversary of 2000 SEC Championship, Sweet 16 team team honored.

LSU Media Services

MEDIA AVAILABILITY

Coach Matt McMahon is available for early morning appointments and phone interviews. Please contact Basketball SID Kent Lowe (225-578-1864, clowe@lsu.edu) at least 24 hours in advance.

MEDIA SESSIONS

Coach McMahon meets, when travel schedules permit, usually one or two days prior to games in non-conference play and usually on Mondays and Thursdays during the SEC season. The sessions take place in the Courtside Club of the Maravich Center in the NW Corridor. Times are announced based on practice plans with players usually one day a week. Some travel and schedulig issues may change the time and day so media should contact the Communications Office to confirm start time

... Player requests need to be in to Kent Lowe at clowe@lsu.edu no later than 24 hours in advance.

POST GAME

Coach McMahon will be in the Courtside Club after the game, the NCAA cooling off period and his courtside radio show ... Requested players will be brought to the media room as well. ... THE LSU DRESSING ROOM IS CLOSED ... The Courtside Club is at the top of the stairs in the Northwest Corridor ... Media may work there after the end of the game. The building will close two hours following the conclusion of the game.

THE MATT MCMAHON SHOW

Presented by Our Lady of the Lake Health The weekly call-in show takes place primarily on Mondays or Wednesdays at 7 p.m. (except Jan. 20, when the show airs at 6 p.m. from T.J. Ribs on Acadian Thruway ... The show airs in Baton Rouge on local flagship Eagle 98.1 FM, on the Internet at www.LSUsports.net and on many LSU Sports Radio Network affiliates. The first show is Monday, Dec. 30.

Air Dates for the shows during 2024-25:

Show 6: Monday, Feb. 3, 2025 Show 7: Monday, Feb. 10, 2025 Show 8: Wednesday, Feb. 19, 2025 (due to game on Feb. 18) Show 9: Monday, Feb. 24, 2025 Show 10: Wednesday, March 5, 2025 (due to game March 4; in studio show this week only) Show 11: Monday, March 10, 2025 (subject to SEC Tournament travel schedule)

WHO TO CONTACT

COMMUNICATIONS OFFICE

(225) 578-8226 Michael Bonnette - mbonnet@lsu.edu Assoc. AD/Communications Director

C. Kent Lowe - clowe@lsu.edu Sr. Assoc. Communications Director (Basketball Contact)

Mason Siegel -- msiege1@lsu.edu Student Assistant (secondary basketball contact)

COMMUNICATIONS ADDRESS

Athletics Administations Building Baton Rouge, La. 70803

ON THE INTERNET

LSUsports.net

The Official Website of LSU Athletics is home to all the basketball information you need. Schedules, results, rosters, bios, statistics and game notes can be found and are always up to date.

LSUsports.net/media

Request credentials online, go to the men's basketball credentials link.

LSUsports.net/brand

Quickly access the official LSU Athletics brand standards, colors and logos online. To request logos please email creative@lsu.edu.

Photo Requests

To request logos please email photo@lsu.edu.

LSU BASKETBALL SOCIAL MEDIA

facebook.com/lsubasketball x.com/lsubasketball instagram/lsubasketball x.com/lsukent x.com/lsumediaalerts x.com/CoachMcMahon LSUsports.net/connect





Matt McMahon

@CoachMcMahon
3rd Year at LSU · 10th Year as a Head Coach

Basketball Head Coach Matt McMahon has five simple core values that define him and his basketball program at LSU:

Hard work, unselfishness, toughness, accountability and joy.

Those were some of the first words he said when he stepped to the podium for the first time as the 25th LSU men's basketball head coach on March 22, 2022.

Now after two seasons as head coach at LSU and the improvement shown by the team from year one to year two, the foundation has been laid for further improvement by the Tigers and through the second season in 2023-24, all five of those core values were seen time and time again.

Through long hours of work in the classroom, in the video room, and practice, the hard work and unselfishness was seen. The toughness and accountability were there in when times got tough; and, yes, when LSU defeated back-to-back nationally-ranked teams in the final seconds, there was that joy that all LSU fans could enjoy.

The team learned and played under those five principles and laid a foundation for the LSU Basketball program to move forward on in 2024-25.

As the LSU Basketball program under Coach McMahon enters its third season, the team will mix three top 65 high school recruits, along with a handful of transfers into the mix with another step in the progress of the McMahon program – player development.

Player development is stressed a lot in the Matt McMahon LSU basketball program and that was never more evident than the development of Tyrell Ward and Jalen Reed from their freshman to sophomore years. Most importantly, after another summer and fall of player development, they will be back for their third season with the program.

That bodes well for players like sophomore Mike Williams and the return of Derek Fountain and Daimion Collins who both battled injuries during different points of the 2023-24 campaign.

This past season, as LSU continued to improve, including a seven-win rise in the Southeastern Conference, finishing with a 9-9 record and a post-season tournament appearance in the NIT, the culture of the LSU program and the success that it can have in the future were on full display.

The Tigers won 5-of-their-last-7 regular season conference games starting back-toback wins over No. 11 South Carolina, 64-63, in Columbia and then a 75-74 win over No. 17 Kentucky in Baton Rouge.

Against the Gamecocks, it was two Jordan Wright free throws with less than five seconds to play that were the game winners after the Tigers rallied from 10 down with eight minutes to play.

At home against Kentucky, Wright's first shot attempt was blocked. He got the rebound and tossed it to Ward who beat the buzzer for the winning score.

The culture and success were on display during the seven years at Murray State University where Coach McMahon led the Racers to a record of 154-67. He led Murray State to 93 OVC regular-season wins, winning 75 percent of league games.

He has also coached multiple all-Americans and all-league players such as Ja Morant who was named NBA Rookie of the Year in 2020.

The Racers won regular season league titles in 2018, 2019, 2020 and 2022 and advanced to the NCAA Tournament in 2018, 2019 and 2022.

Since the native of Oak Ridge, Tennessee, became the third-youngest rookie among D1 coaches in 2015, McMahon has continued a steady move forward with a reputation for developing talent both as an assistant and head coach. He has become known nationally as an excellent recruiter and he is among the best in the nation in the area of player development and game planning.

In his final season at Murray State in 2021-22, McMahon coached OVC Player of the Year KJ Williams and two other recipients of first-team honors (Tevin Brown, Justice Hill). In addition, McMahon was named the league's Coach of the Year.

McMahon's Racers, in 2021-22, were just the sixth team in league history to go undefeated and the first to do it in an 18-game conference schedule. Murray State then won the two league tournament games to advance to the NCAA Tournament where, as a No. 7 seed, the Racers defeated San Francisco to advance to the round of 32.

The 2021-22 team was one of seven teams to win 30 or more games that season and led the nation in win percentage at 91.2 percent (31-3).

McMahon was the first MSU coach to have three seasons of 25 or more wins and was one of just three Murray

State coaches to have four 20-win seasons.

Coach McMahon led the Racers to threestraight OVC regular season titles (2017-18, 2018-19 and 2019-20) and two consecutive OVC Tournament titles (2017-18, 2018-19). PRIOR TO MURRAY STATE

Coach McMahon has had success in college basketball since his days as a player at Appalachian State.

Known as an excellent shooter and tough competitor, he played on three Southern Conference regular season title teams in 1998, 1999 and 2000.

He played in 117 career games under coach Buzz Peterson and made 135 three-pointers, graduating in 2000.

His coaching career began immediately at Appalachian State as assistant under Houston Fancher in 2000-01. He would rejoin Peterson's staff as a graduate assistant coach at Tennessee before returning to ASU in 2002 as assistant and later associate head coach, where he stayed until the end of the 2009-10 season.

A year at UNC Wilmington (2010-11) as assistant coach set the stage for his journey to Murray State, starting first as an assistant in the 2011-12 season and then as head coach prior to the 2015-16 season.

Coach McMahon and his wife Mary, a former standout for the Furman women's basketball team, have three children – Maris, Mason and Mabry.

THE MCMAHON FILEU Men's

Birthdate: April 26, 1978 **Age:** 46 **Hometown:** Oak Ridge, Tennessee **College:** Appalachian State, 2000 **Wife:** Mary

Child: Maris, Mason, Mabry

COACHING EXPERIENCE

2000-01 – Assistant Coach, Appalachian State
2001 – Graduate Assistant, Tennessee
2002-10 – Assistant/Associate Head Coach, Appalachian State

2010-11 – Assistant Coach, UNC Wilmington 2011-15 – Assistant Coach, Murray State 2015-22 – Head Coach, Murray State March 22, 2022 – Head Coach, LSU

THE MCMAHON RECORD

		/OVERAL	L/	/CONF.	/	
YEAR	SCHOOL	W-L	PCT.	W-L	PCT.	POST SEASON
2015-16	Murray State	17-14	.548	10-6	.625	
2016-17	Murray State	16-17	.485	8-8	.500	
2017-18	Murray State	26-6	.812	16-2	.889	NCAA Rd of 64
2018-19	Murray State	28-5	.848	16-2	.889	NCAA Rd of 32
2019-20	Murray State	23-9	.719	15-3	.833	Pandemic Year
2020-21	Murray State	13-13	.500	10-10	.500	
2021-22	Murray State	31-3	.912	18-0	1.000	NCAA rd of 32
2022-23	LSU	14-19	,424	2-16	.111	
2023-24	LSU	17-16	.515	9-9	.500	NIT First Rd.
2024-25	LSU	12-8	.600	1-6	.143	
Totals	10 years	197-110	.642	105-62	.629	4 Tournaments
Murray St.	7 years	154-67	.697	93-31	.750	3 NCAA Tourneys
LSU	3 years	43-43	.500	12-31	.273	1 NIT

2024-25 LSU MEN'S BASKETBALL ROSTER

NO. NAME	POS.	HT.	WT.	CLASS	EXP.	DOB	HOMETOWN	HIGH SCHOOL	PREVIOUS SCHOOL
0 Vyctorius Miller	G	6-5	185	Freshman	HS	September 14, 2004	Los Angeles, Calif.	Compass Prep (AZ)	
1 Jordan Sears	G	5-11	185	5th Yr Sr.	TR	September 5, 2001	Daytona Beach, Fla.	Mainland HS	UT Martin
2 Mike WIlliams III	G	6-3	180	Sophomore	9 1L	February 17, 2004	Baltimore, Md.	Bishop Walsh HS	
3 Curtis Givens III	G	6-3	185	Freshman	HS	February 14, 2005	Memphis, Tenn.	Montverde Academy	(FL)
4 Dji Bailey	G	6-5	195	Graduate	TR	May 19, 2002	Wilson, N. C.	Greenfield School	Richmond
5 Cam Carter	G	6-3	190	Senior	TR	March 17, 2003	Donaldsonville, La.	Oak HIII Academy	Kansas State
6 Robert Miller III	F	6-10	220	Freshman	HS	June 8, 2006	Houston, Texas	Pasadena Memorial H	S
7 Noah Boyde	F	7-0	245	Junior	JC	February 3, 2001	Monchy, St. Lucia	Patrick D. James HS	McCook CC (Neb.)
8 Trey'Dez Green	F	6-7	245	Freshman	HS	February 16, 2006	Jackson, La.	Zachary HS	
9 Jalen Reed (out-injury)	F	6-10	240	Junior	2L	February 24, 2003	Jackson, Miss.	Southern California A	cademy
10 Daimion Collins	F	6-9	200	RS Junior	1L	October 28, 2002	Atlanta, Texas	Atlanta HS	Kentucky
11 Corey Chest	F	6-8	220	RS Freshma	n RS	October 5, 2004	New Orleans, La.	Link Academy (Mo.)	-
14 Trace Young	G	6-3	185	5th Yr. Sr.	1L	July 9, 2001	Austin, Texas	Dripping Spirngs HS	Colorado State
20 Derek Fountain	F	6-10	220	5th Yr. Sr.	2L	July 12, 2002	Holly Springs, Miss.	Holly Springs HS	Mississippi State
25 Adam Benhayoune	G	6-4	235	Senior	3L	April 21, 2003	Helotes, Texas	Sandra Day O'Connor	HS

COACHING STAFF

YEAR AT LSU

Head Coach: Matt McMahon	3rd year at LSU (10th season as head coach)
Associate Head Coach: David Patrick	1st year at LSU (2nd stint, 5th year overallO
Assistant Coach: Casey Long	3rd year at LSU
Assistant Coach: Jalen Courtney-Williams	1st year at LSU
Assistant Coach: Tim Kaine	3rd year at LSU
Assistant Coach: Ronrico White	3rd year at LSU
Special Assistant to the Head Coach: Tasmin Mitchell	8th year at LSU
Director of Recruiting: Jeff Moore	3rd year at LSU
Strength and Conditioning: Mike Chatman	1st year at LSU
Video Coordinator: Mike Chapman	3rd year at LSU
Athletic Trainer: Shawn Eddy	29 (20 with Men's Basketball)
Coordinator: Tam Davis	17 (2nd with Men's Basketball)

PRONUNICATION GUIDE

Vyctorius -- vick-TORE-ee-us; Dji Bailey -- Jai (rhymes with fly); Noah Boyde -- boyd; Daimion Collins -- DAY-me-un; Benhayoune -- Ben-uh-yoon; McMahon -- mick-man; Kaine -- Kane

HOW THE TIGERS WERE BUILT Via TRANSFER PORTAL

Derek Fountain -- from Miss. State (prior 2022-23) Daimion Collins -- from Kentucky (prior 2023-24) Trace Young -- from Colordado St. (prior 2023-24) Dji Bailey -- from Richmond (prior 2024-25) Cam Carter -- from Kansas St. (prior 2024-25)

Jordan Sears -- from UT Martin (Prior 2024-25)

Via RETENTION

Adam Benayoune -- walkon Senior Jalen Reed -- Junior Mike Williams III -- Sophomore Corey Chest -- RS Freshman Via SIGNING Curtis Glvens III (HS Signee) Robert Miller III (HS Signee) Vyctorius Miller (HS Signee) Noah Boyde (JC Signee) Trey'Dez Green (FB Signee)

TRANSACTIONS

Noah Boyde, junior college transfer, cleared and played 90 seconds vs. FGCU (12/9) ... Tre'Dez Green is still with FB team ... Tyrell Ward out (Statement LSU Coach Matt McMahon Nov. 6 -- "Tyrell Ward and I have decided that he will be stepping away from the program to focus on his mental health. I do not anticipate him returning to competition this season.") ... Derek Fountain tweeked his ankle during shootaround on Nov. 14; returned vs. Pittsburgh (11/22) ... Daimion Collins injured shoulder in PItt game (11/22) ... Returned against FSU (12/3) ... Jalen Reed injured right ACL in opening minutes of FSU game (12/3) ... Out for the year ... Vyctorius Miller, missed last three games, after rolling ankle during Ole Miss game (1/11) ... Returned vs. Auburn (1/29) ... Trey'Dez Green plays first college basketball game against Alabama (1/25).

WON-LOST MARGIN IN GAMES THIS SEASON

MARGIN	1	2	3	4	5	6	7	8	9	10	11	12	13	14	15	16	17	18	19	20	21	22	23	24	25	26	27	28	29	30	31-plus
Won by				1			1		2	1	1		1			1								1							3
Lost by							1	1		1	2	1	2																		

THE TEXAS SERIES

The teams meet Saturday for the first time as Southeastern Conference members, but they have been playing off-and-on since the first game of the series in Baton Rouge in 2011.

LSU leads the overall series, 20-12, with LSU leading 10-3 in games played in Baton Rouge.

Last year the teams met in Houston with Texas winning, 96-85. Texas shot 61 percent in the first half and scored 56 points in the first 20 minutes.

This will be first game between the Tigers and Longhorns in Baton Rouge since 1998 (a 63-61 overtime win for LSU).

The teams met in the second round of the 2000 NCAA Tournament with LSU advancing to the Sweet 16, 72-67, in Salt Lake City. That SEC Championship team will be honored as part of Alumni Day ceremonies at halftime.

THE TEXAS UPDATE

The Longhorns come to Baton Rouge off a 72-69 loss in Oxford against Ole Miss on Wednesday night. In a game that featured 14 lead changes and 11 ties, freshman guard Tre Johnson led the Longhorns with 22 points. Arthur Kaluma added 12. Texas shot 39.7 percent from the field (25-of-63) with five treys and 12-of-14 from the free throw line. Texas had a 42-33 advantage in rebounds, including 14-8 in offensive rebounds.

Johnson leads Texas with a 19.0 points per game average, while Kaluma is at 13.8 points and 8.1 rebounds, and, Jordan Pope, 11.9 points a game.

Rodney Terry is in his third year as the head coach of the Longhorns.

THE MARAVICH CENTER

The Tigers are 10-2 in the Maravich Center, 1-2 in the SEC with a loss to Vanderbilt on Jan. 4 and No. 1 Auburn (1/29) and a win over Arkansas on Jan. 14.

LSU is now 637-217 on court in the building since the first game on Jan. 3, 1972.

LSU was 6-3 last year in conference play in the PMAC and overall is 290-168 in SEC games.

The building was originally known as the LSU Assembly Center from its opening in late 1971 until August 1988 when the building was renamed by government legislation following the untimely death of star LSU player, "Pistol" Pete Maravich. The Maravich Center is the fourth oldest continuous use basketball arena in the league having hosted its first game in January 1972. Memorial Gym at Vanderbilt opened in 1952, Stegeman Coliseum at UGA in 1964 and Coleman Coliseum at Alabama opened in 1968.

HONORING THE 2000 SEC CHAMPS THIS EVENING

It's alumni weekend for the LSU men's basketball team and over 100 former players and coaches will be on hand for festivities that started last night at a couple of locations.

The highlight will be to honor the 25th anniversary of the 2000 SEC Championship team that advanced to the NCAA Sweet 16. The team posted a 28-6 overall record for Coach John Brady, who was in his third season at the helm of the LSU program. The team won the Western Division outright at 12-4 and tied for the regular season champion-ship.

The Tigers started 1-3 in the league and then lost only one conference game the rest of the way. In the NCAA Tournament, the Tigers defeated Southeast Missouri State, 64-61, and then No. 15 Texas, 72-67, in the second round to go to the Sweet 16 before losing to Wisconsin, 61-48.

Stromile Swift, a sophomore from Shreveport, was the SEC Player of the Year and after the season would be the second pick in the NBA Draft by the then-Vancouver Grizzlies. Jabari Smith and Torris Bright also earned All-SEC honors that season.

GAME 20 -- AUBURN 87, LSU 74 I January 29, 2025 I Pete Maravich Assembly Center I Baton Rouge, Louisiana

RECAP: LSU's return home for the first time in 15 days did not go as hoped as the Tigers fell to Auburn in LSU's 22nd game all-time against an AP No. 1 ranked team ... Again turnovers and rebounding spelled trouble for LSU as the home Tigers turned the ball over 20 times resulting in a 22-12 advantage for Auburn in points off turnovers ... Auburn had a 47-34 rebound advantage including 25-11 on offensive boards ... That led to 20 second chance points for Auburn and 29 more field goal attempts ... LSU shot 47 percent from the field to 40.0 percent for Auburn.

Cam Carter had his ninth 20-point game of the season for LSU with 24 points on 7-of-9 shooting with two treys and 8-of-12 at the line ... Dji Bailey had 13 points and Jordan Sears 11.

Jan. 29, 2025	PTS	FG	FGA	РСТ	3FG	3FGA	РСТ	FT	FTA	PCT	OR-DR-TR	HI SCORER	HI REBOUND	HI ASSIST
Auburn	87	32	80	40.0	8	25	32.0	15	21	71.4	25-22-47	Broome 26	Broome 16	Baker-Mazara 7
LSU	74	24	51	47.1	8	22	36.4	18	26	69.2	11-23-34	Carter 24	Chest 7	4 with 2

GAME 19 -- ALABAMA 80, LSU 73 I January 25, 2025 I Coleman Coliseum I Tuscaloosa, Alabama

RECAP: Tigers played the No. 4/3 Alabama Crimson Tide as tight as possible, but a 3-of-23 night from distance hurt LSU's chance for the road victory. The Tigers reversed the points off turnover issue for the first time in SEC play, getting a 17-11 advantage as both teams turned it over 14 times ... LSU and Alabama played to a 40-40 tie at halftime (the second straight game LSU was tied on the road), and the Tigers took a couple of one-point lead in the first 4:30 of the second half ... Alabama was able to get the lead back and LSU couldn't respond ... LSU shot 39.4 percent for the game (28-of-71). LSU out rebounded Alabama, 43-41, with 14 second chance points off 17 offensie boards.

Jordan Sears led LSU with 21 points and six assists, while Cam Carter had 17 points. Corey Chest had 18 rebounds (9 offensive), the most by an LSU player since 2021, and his fourth double double with 12 points. Daimion Collins added 11.

Jan. 25, 2025	PTS	FG	FGA	PCT	3FG	3FGA	РСТ	FT	FTA	РСТ	OR-DR-TR	HI SCORER	HI REBOUND	HI ASSIST
LSU	73	28	71	39.4	3	23	13.0	14	19	73.7	17-26-43	Carter 21	Chest 18	Sears 6
Alabama	80	27	61	44.3	7	23	30.4	19	24	79.2	11-30-41	Holloway 19	Omoruyi 9	3 with 3

GAME 18 -- TEXAS A&M 68, LSU 57 I January 18, 2025 I Reed Arena I Bryan-College Station, Texas

RECAP: Tigers played a patient game against the Aggies, playing even with Texas A&M for the first 20 minutes at 30-30. The teams continued to play even through the first six minutes of the second half with LSU getting a 43-42 advantage with 14:09 to play. A&M retook the lead with 12 minutes to go as part of a 10-0 run over some six-plus minutes in which LSU was 1-of-7 from the field with six turnovers in the same span. LSU shot just 36.2 percent (17-of-47) from the field and made 24.1 percent from distance (7-of-29). LSU was good again from the free throw line, making 16-of-18.

Cam Carter led LSU with 16 points, while Jordan Sears scored 11 points, including 8-of-8 from the free throw line. Carter and Sears also combined for nine assists in the game (Carter 4, Sears 5). TAMU had a 19-4 advantage in points off turnovers and a 38-33 rebound lead.

Jan. 18, 2025	PTS	FG	FGA	PCT	3FG	3FGA	PCT	FT	FTA	РСТ	OR-DR-TR	HI SCORER	HI REBOUND	HI ASSIST
LSU	57	17	47	36.2	7	29	24.1	16	18	88.9	6-27-33	Cam Carter 16	Fountain 6	Sears 5
Texas A&M	68	26	61	42.6	7	22	31.8	9	21	42.9	14-24-38	Phelps 13	2 with 7	Phelps 6

GAME 17 -- LSU 78, ARKANSAS 76 I January 14, 2025 I Maravich Center I Baton Rouge, Louisiana

RECAP: Tigers rallied from a couple points down at the half and 8 down with 11:47 to go to get its first conference win of 2025 ... LSu went on a 20-3 run, which included 14 consecutive points to go from 52-44 down with 11:47 left to up 9, 64-55 with 6:07 to play ... Arkansas cut the game down to two points with 28 seconds to play, 76-74 but Jordan Series made two free thrws to close out the scoring ... The Tigers shot 40 percent for the game (22-of-55) with eight treys and made a strong 28-of-28 at the free throw line (92.9%) ... Kentucky shot 39.1 percent (27-of-690 with nine treys and 11-of 13 at the line.

Cam Carterhad as season high of 27 points with three treys and 10-of-10 free throws, one off his career high ... Jordan Sears had 17 points ... Daimion Collins had a career high in rebounds with 10 and tied his career high in blocks with four as LSU had 11 blocks in the contest.

Jan. 14, 2025	PTS	FG	FGA	РСТ	3FG	3FGA	РСТ	FT	FTA	РСТ	OR-DR-TR	HI SCORER	HI REBOUND	HI ASSIST
Arkansas	74	27	69	39.1	9	20	45.0	11	13	84.6	17-20-37	Fland 19	2 with 10	Fland 5
LSU	78	22	55	40.0	8	22	36.4	26	28	92.9	12-27-39	Carter 27	Collins 10	Sears 3

GAME 16 -- OLE MISS 77, LSU 65 I January 11, 2025 I SJB Pavilion at Ole Miss I Oxford, Mississippi

RECAP: Tigers played with Ole Miss for a half using a 15-0 run to get an eight-point advantage about halfway through the opening half. While LSU turned the ball over 10 times, the Tigers forced nine turnovers but couldn't convert into points as both teams scored on only 12 first half possessions in the first 20 minutes. Ole Miss rallied late to take a 28-26 halftime advantage. In the second half Ole Miss shot 61 percent and converted on 71 percent of its possessions to move in front and open up as much as a 21-point lead in the final three minutes.

Cam Carter had his 12th straight double figure game with 16 points, while Daimion Collins hit 6-of-8 field goals in scoring 14 points. Jordan Sears, coming off the bench, had 10 points and six assists. LSU out reobunded Ole Miss, 33-32, but was 7-of-31 from distance (22.6%). Ole Miss had a 23-11 advantage in points off turnovers.

Jan. 11, 2025	PTS	FG	FGA	PCT	3FG	3FGA	PCT	FT	FTA	РСТ	OR-DR-TR	HI SCORER	HI REBOUND	HI ASSIST
LSU	65	24	59	40.7	7	31	22.6	10	10	100.0	11-22-33	Carter 16	Bailey 8	Sears 6
Ole Miss	77	27	55	49.1	9	25	36.0	14	19	73.7	8-24-32	Dia 19	Dia 7	Murrell 6

TURNOVERS, POINTS OFF TOS HURT LSU AGAIN

LSU had its most turnovers of any game this season against Auburn (1/29) with 20 and for the sixth time in seven league games, the corresponding points off turnover numbers were the wrong way as far as LSU is concerned.

In the Alabama game (1/25), the Tigers finished the game ahead, 17-11. Here's a look at the points off turnovers for the first seven SEC games:

Points off TOs/LSU/Opponents Vanderbilt - 9/18 At Missouri - 11/20 At Ole Miss - 11/23 Arkansas - 15/16 At Texas A&M - 4/19 At Alabama - 17/11 Auburn - 12/22 7 Game Totals - 79/129

MISCELLEANEOUS NOTES FROM AUBURN

LSU outshoot an opponent for the 11th time this season. LSU is now 9-2 when outshooting opponents and 36-7 in the Matt McMahon era in those games.

LSU lost for the first time in 11 games on Wednesday when having more free throw attempts than the opponent. LSU is 10-1 this season and 34-15 in the Coach McMahon era.

A FEW MISSES BUT STILL GOOD FREE THROW NUMBERS

LSU had just its second SEC game shooting below 70 percent (18-of-26, 69.2%) against Auburn but still is in very good shape from the line in both overall and SEC free throw shooting. LSU is second in both overall (76.3 percent) and SEC free throw percentage (81.1 percent). In fact the two top teams in league free throw percentage are meeting Saturday at the Maravich Center (Texas is one at 81.5 percent).

LSU is 116-of-143 in league games and overall LSU has made 319-of-418 free throw attempts. Overall, LSU has made 59 more free throws than opponents on 45 more attempts.

The Tigers are threatening what are some of the top season free throw percentages in school history:

77. 0 percent - 1988-89 76.9 percent - 2019-20 75.2 percent - 2018-19 75.0 percent - 2020-21 75.0 percent - 1985-86

Jordan Sears missed his first free throw in conference play on Wednesday, ending his make streak at 30 consecutive, but he continues to lead the league in conference game free throw percentage at 31-of-32 or 96.9 percent.

For the season both Sears and Cam Carter are 75-of-86 overall or 87.2 percent. That is tied for fifth in the league.

Carter had a 32-make free throw streak that lasted over a month, going from the second half of the Dec. 3 game until his first attempt on Jan. 18.

CONFERENCE INDIVIDUAL RANKINGS

Here are the LSU players in the top 10 of SEC rankings after play on Wednesday:

Scoring - Cam Carter - 5th - 17.9 ppg Points - Cam Carter - 6th - 358 Blocks - Daimion Collins - 6th - 32 Blocks Per Game - Daimion Collins - 4th - 1.78 Field Goals Made - Cam Carter - 8th -- 117 FT Percentage - Cam Carter - 75 - 87.2 Jordan Sears - T5 - 87.2 FT Made - Jordan Sears - T10 - 75 Cam Carter - T10 -- 75 Offensive Rebounds - Corey Chest - 5th - 2.84 Rebounds Per Game - Corey Chest - 9th - 7.5 3FG Per Game - Cam Carter - 8th - 2.45 3FG Made - Cam Carter - 8th - 49 Minutes Per Game - Cam Carter - 4th - 33.02

INSIDE 50 FOR JORDAN SEARS FOR 2,000 POINTS

Jordan Sears continues to move closer to the 2,000-career point mark and now as the calendar moves from January to February, the watch will really begin as the number to 2,000 grows much smaller.

Sears entering Saturday's game is now at 1,954 points, leaving 46 points needed to hit the mark.

Sears is averaging 14.0 points game in his fifth-year senior season. Sears has played 141 games in his career that includes two years at Gardner Webb, two years at UT Martin and now this year at LSU.

His career scoring average is at 13.9 a game.

Sears scored 493 points at Gardner Webb, 1,081 at UT Martin and now 280 to date at LSU.

THREE-POINT SHOOTING

The ups and the downs of three-point shooting continued against Auburn as LSU shot 36.4 percent, making 8-of-22. This followed games against Texas A&M and Alabama when LSU was a combined 10-of-52, including just 3-of-23 (13.0 percent) against Alabama (1/25).

LSU has shot lower than 30 percent 10 times this season. On the other hand, LSU has made double digit threes five times this year. For the season the Tigers are at 31.1 percent (156-of-502). Opponents aren't that much better, shooting 31.2 percent. LSU is 15th in the league in three-pointer percentage.

In SEC play, LSU has made 46-of-165 attempts or 27.9 percent. Opponents in league games are shooting 36.1 percent (60-of-166).

The Tigers main three-point success has come from Jordan Sears and Cam Carter (The pair has 92 of LSU's 156 three-pointers, or 58.9 percent).

DEFENSIVELY FROM THE FIELD

The Tigers have 44 more made field goals than opponents, even though opponents have attempted 88 more shots. Opponents are 509-of-1284 (39.6 percent), which is sixth in the conference for FG defense and 25th in the NCAA.

BLOCKS

This is where LSU has excelled in the national rankings as LSU ranks eighth in the NCAA in blocked shot average at 5.6 a game. However, LSU is only third in the conference.

LSU averaged 3.8 blocks per game a year ago and has pushed that up to 5.6 now after games like against Auburn (1/29) where they had nine blocked shots with Daimion Collins and Corey Chest each blocking three.

Damion Collins is averaging 1.78 blocks per game which is fourth in the league and 42nd in the NCAA. Corey Chest is at 1.3 and Robert Miller III at 1.00.

LSU had its first double digit block game since 2018 against Arkansas (1/14) with 11 blocks. Collins had four and Chest three.

TWO-POINT PERCENTAGE

LSU is shooting 57.2 percent from inside the arc, which is 22nd in the country and second in the SEC. LSU is six points better than last season when it was at 51.4 percent. Two players are in the top 10 of the SEC in two-point field goal percentage:

Daimion Collins – 3rd – 71.3%

Dji Bailey – 6th – 67.0%

COREY CHEST

For the freshman redshirt a week ago Saturday (1/25) at Alabama, it was rebound after rebound in a first half that at one point had him actually on pace to be up near the school record for rebounds set in the mid-1970s by another freshman, Rudy Macklin, at 32.

Chest had his ninth rebound before the second media timeout with 11:19 to go in the first half and reached double figures just a minute later. All told he had 15 by halftime and nine were offensive.

Finishing with 18, he became the first player with 18 rebounds for LSU since Darius Days against Louisiana Tech in December 2021. His nine offensive boards made him the first Tiger to have nine offensive rebounds since Days had nine versus Arkansas on Jan. 8, 2020.

The 12-point, 18 rebound game broke a road run in which he had gone without a field goal attempt against Ole Miss (1/11) and Texas A&M (1/18).

The double double was his fourth of the season and first in SEC play. The 12 points was one off his high of 13 against Stetson (12/17).

His first big moment came in the third game of the year at Kansas State (11/14) when he pulled down 13 rebounds off the bench in 21 minutes. This came one game after he didn't see the floor (Coach's Decision) as part of the rotation in the game against Alabama State (11/10).

Since moving into the starting lineup, Chest's scoring average has gone from 4.8 to 6.8 and for the season he is shooting 63.2 percent (55-of-87).

For the season, he is averaging 6.8 points, 7.5 rebounds and 1.3 blocks.

Earlier in the year, Chest had six consecutive double figure rebound games which started on Nov. 29 and continued through Dec. 22:

10 vs. NW State; 10 vs. Fla. State; 12 vs. FGCU; 11 vs. SMU; 10 vs. Stetson; 10 vs. UNO

Chest, who played three years in New Orleans at McMain before playing for national high school champion (2023) Link Academy in Branson, Missouri, posted the longest consecutive streak of double figure rebound games for LSU since Ben Simmons in Nov.-Dec. 2015 (7).

DAIMION COLLINS

For Daimion Collins, the 2024-25 season has proven to be that display of his ability that didn't quite show consistently at Kentucky and last year at LSU when his 2023-24 season ended abruptly when a dislocated shoulder early led to surgery.

He returned for the 2024-25 season, playing good minutes off the bench, including a double figure scoring performance against Kansas State (11/14) when he was 5-of-5 from the field and scored 12 points.

But in the first half of the Pittsburgh game at The Greenbrier (11/22), he fell awkwardly and dislocated his shoulder again. This time the shoulder was quickly put back in place and he was able to return two games later against Florida State (12/3) where he played 18 minutes.

Collins moved into the starting lineup against FGCU (12/08) and had the best scoring game of his career – at either Kentucky or LSU – with 18 points on 8-of-13 shooting that included his second career three-pointer.

Collins is averaging 8.0 points, 4.4 rebounds and 1.8 blocks per game. Since moving to the starting lineup, he has seen his scoring average rise from 4.8 to 8.0 points a game.

Against Arkansas (1/14), Collins had seven points, 10 rebounds and four blocks. It was his first double figure rebound game in college basketball and the third time he blocked four shots in a game.

Counting the game against Auburn (1/29), Collins has had five games with three or more blocks. With 11 at Alabama, Collins has now posted three double figure scoring games in SEC play. For the SEC

games, he is 22-of-36 (61.1 percent) from the field and in SEC play he is also averaging 8.0 points a game, third on the team.

PORTAL PLAYERS

Cam Carter, Jordan Sears and Dji Bailey came to LSU from the transfer portal. All told, the threesome has combined to play 356 games and just over 9,000 minutes of college basketball (9,055)

The three LSU players have scored a career combined point total of 3,726.

CAM CARTER

Cam Carter has scored double figures in 19-of-20 games this season and it has been since the Nov. 19 game with Charleston Southern when he only scored nine points, that he hasn't been in double figures. His streak is presently 16 games. He is aiming for the mark of 18 games which Jordan Wright had a year ago.

Carter posted his first double double at LSU when he scored 14 points and pulled down 11 rebounds against UNO (12/22). He equaled his career rebound high when he had 11 boards against Kansas in the 2023-24 season.

Nine times this season, the transfer from Kansas State has scored 20 or more points. In the three conference home games, Carter has had 22 points against Vandy (1/4), 27 points, one off his career high, against Arkansas (1/14); and, 24 against Auburn (1/29).

Carter has had 14 career 20-point games.

Carter is averaging a league best 19.7 points in the seven SEC games which is best in the league.

On his return to Manhattan, Kansas (11/14), where he played for two seasons, Carter gave LSU the lead for good with his first three-pointer of the night at 23-21 and finished with 20 points.

Carter overall is averaging 17.9 points, 4.3 rebounds and 2.55 assists a game.

JORDAN SEARS

Six is a good number for Sears as for the second time in SEC play (at Ole Miss, at Alabama), the fifth-year senior had six assists in the game.

Twice earlier in the season, Sears made six treys in back-to-back games against UCF (11/24) and Northwestern State (11/29).

Sears topped 20 points for the fourth time this season, getting 21 points at Alabama (1/25). Sears was 7-of-14 from the field.

Sears has posted 16 double figure games, including each of the last five.

Included in his 20-point games was 25 in the triple overtime against UCF and 21 points against Florida State (12/3). With a couple of games with six treys, Sears' career high for distance FGs is seven, at Lindenwood of Feb. 22, 2024 in a game Sears scored 37 points. Last season, Sears had 76 made three-pointers.

This season, Sears is averaging 14.0 points, 3.3 rebounds, 2.85 assists and 1.6 steals per game. In SEC play, Sears is averaging 12.9 points and 3.4 assists per game.

DJI BAILEY

The grad transfer from the University of Richmond is shooting 53.7 percent overall, making 73-of-136 this season. He is a career 56.0 percent shooter in overall field goal percentage.

From inside the arc, Bailey is 63-of-96. Bailey is sixth in the league in two-point field goal percentage (67.0%) Bailey had his 10th double figure scoring game of the year, scoring 13 points against Auburn (1/29). Against

Arkansas (1/14), Bailey had a season high nine rebounds. He just missed a double double against the Razorbacks with nine rebounds and eight points.

Bailey is averaging 9.4 points, 4.7 rebounds, 2.4 assists and 1.5 steals per game.

CLASS	PTS	PC1
Freshmen	447	28.3
Sophomores	30	1.9
Juniors	237	15.0
Seniors/5th Yr. Seniors	680	43.0
Grads	187	11.8
SCORING	PTS	PC
Starters	1100	69.6
Bench	481	30.4
POINTS IN PAINT	PTS	AP
LSU	718	35.9
Opponents	592	29.6
POINTS OFF TO	PTS	AP
LSU	318	15.9
Opponents	302	15.1
SECOND CHANCE POINTS	PTS	AP
LSU	268	13.4
Opponents	231	11.5
BENCH SCORING	PTS	AP
LSU	481	24.0
Opponents	426	21.3
FG% LAST 4 MIN. (Regulation or		PC
LSU (19-37, 51.3% SEC)	58-111	52.2
Opponents (19-44, 43.2%, SEC)	60-130	46.1
FT% LAST 4 MIN. (Regulation of the second se	-	PC
LSU (25-27, 92.6%, SEC)	62-80	77.5
Opponents (20-26, 76.9%, SEC)		73.2
3FG% LAST 4 MIN. (Regulaton		PC
LSU (5-18, 27.7% SEC)	14-46	30.4
Opponents (4-9, 44,4% SEC)	15-53	28.3

DOUBLE FIGURE SCORING GAMES (72)

-- Carter 19, Sears 16, Bailey 10, V. Miller 9, Collins 6, Chest 5, Reed 4, Givens III 3

DOUBLE FIGURE REBOUND GAMES (10)

-- Chest 8, Collins 1, Reed 1

DOUBLE DOUBLE (6) -- Corey Chest 4 (12 pts-12 reb. vs. FGCU, 12/8/24; 13 pts-10 reb. vs. Stetson, 12/17/24; 12 pts-10 reb vs. UNO, 12/22/24; 12 pts-18 reb vs. Alabama) Cam Carter 1 (14 pts-11 reb vs. UNO, 12/22/24) Jalen Reed 1 (21 pts-13 reb. vs. UCF, 11/24/24)

20-POINT GAMES (Season) -- (16) --

Carter 9 (21 vs. ULM; 21 vs. Ala. St., 20 at Kansas State, 20 vs. UCF; 26 vs. FSU. 23 vs. MVSU, 22 vs. Vandy; 27 vs. Arkansas; 24 vs. Auburn); Sears 4 (25 vs. UCF; 21 vs. Florida St., 21 vs. SMU; 21 at Alabama); Reed 2 (24 vs. ULM, 21 vs. UCF, 27 vs. Arkansas); V. Miller 1 (20 vs. MVSU)

OPENING JUMP BALL CONTROLLED --

LSU 12, Opponents 8

SCORED FIRST LSU POINTS -- Collins 5, Chest 5, Reed 4, Sears 3, Carter 2, Bailey 1

FOULS DRAWN -- Carter 69, Sears 57, Bailey 41, V. Miller 35, Chest 34, Collins 34, Reed 25, Givens 24, R. Miller III 12, Fountain 10, M. Williams III 8, Young 1

PLAYERS SCORING DOUBLE FIGURES BY GAME					
0	1	2	3	4	5/more
		2	8	6	4

POINTS BY POSSESSION STATS				
OPPONENT	OFF PPP	DEF PPP		
ULM	1.338	0.822		
Alabama State	1.057	0.859		
at Kansas State	1.188	0.985		
Charleston So.	1.185	1.015		
vs. Pittsburgh	0.900	1.156		
vs. UCF	1.101	1.063		
Northwestern St.	1.149	0.746		
Florida State	1.250	0.987		
Florida Gulf Coast	1.194	1.044		
vs. SMU	0.901	1.028		
vs. Stetson	1.414	0.779		
vs. UNO	1.147	0.959		
vs. MVSU	1.618	0.652		
vs. Vanderbilt	1.091	1.194		
at Missouri	0.985	1.277		
at Ole Miss	0.956	1.116		
Arkansas	1.147	1.057		
at Texas A&M	0.891	1.079		
at Alabama	0.961	1.081		
Auburn	1.057	1.225		

OVERALL ---

LSU off. high	1.618 (vs. MVSU)
LSU off. low	0.891 (at A&M)
LSU SEC off. high	1.147 (vs. Arkansas)
LSU SEC off. low	0.891 (at A&M)
Opp. high	1.277 (at Mizzou)
Opp. low	0.652 (MVSU)
Opp. SEC off. high	1.277 (at Mizzou)
Opp. SEC off. low	1.057 (vs. Arkansas)

LAYUPS AND DUNKS

OPPONENT	LSU	OPP.
ULM	20-24	9-23
ALABAMA ST.	12-21	13-26
at Kansas State	12-21	13-26
CHARLESTON SO.	17-28	10-27
Pittburgh	14-26	10-12
UCF	21-38	17-34
N'WESTERN ST.	13-22	6-19
FLORIDA STATE	14-26	12-32
FLA. GULF COAST	16-26	10-23
SMU	8-14	15-26
STETSON	17-27	8-20
UNO	19-29	11-25
MVSU	25-29	7-17
Vanderbilt	16-24	15-25
Mizzou	12-21	7-17
Ole Miss	12-16	13-17
ARKANSAS	10-24	12-29
Texas A&M	6-9	10-16
Alabama	17-27	17-28
Auburn	10-21	18-38
	004 475	
TOTAL	291-473	
	61.5%	48.5%

VYCTORIUS MILLER HOPES TO GET SEC GAME GOING

Vyctorius Miller had nine games scoring in double figures topped by 20 against Mississippi Valley State (12/29), making 9-of-13 field goals. He also had 19 against Charleston Southern, making of 9-of-14 field goals.

At one point, he rolled off six consecutive double figure scoring games from mid-November through the first game of December.

In the first three SEC games, Miller has struggled to get his shot, scoring just six points on 1-of-5 shooting and 1-of-3 from the arc.

He injured his ankle against Ole Miss (1/11) and returned to play against Auburn (1/29).

For the season to date, he is hitting 56-of-115 field goals (48.7%) with 19 treys and 31-of-39 at the free throw line (79.5%). Miller for the year is now averaging 9.5 points, 2.6 rebounds and 1.4 assists.

CURTIS GIVENS III

Curtis Givens III helped solidify the Tigers play late in the first half and into the second half at Missouri (1/7) when both Jordan Sears and Vyctorius Miller got in deep foul trouble.

Givens played a season best 31 minutes against Missouri (1/7) as the freshman equaled his season high of 15 points. Givens hit 5-of-13 shots, three being three-point field goals and 2-of-4 free throws.

That equaled his opening night performance of 15 points against ULM (11/6) when he made 5-of-11 shots with four treys and a free throw.

Givens has started each of the last five games.

In all he has had three double figure games and is averaging 5.0 points, 1.6 rebounds and 1.5 assists.

ROBERT MILLER III

Miller started the first five games before coming off the bench in the remaining games.

He had his season best of six points against Ole Miss (1/11), hitting both field goal attempts and two free throws in eight minutes. He equaled that against Texas A&M (1/18), hitting all three field goal attempts, for six points while grabbing three offensive rebounds

Miller is 20-of-38 overall from the field (52.6%), and 19-of-26 from inside the arc.

Miller, whose start in the ULM game marked the eighth straight year in which a freshman started the opening game for LSU, is averaging 2.6 points and 2.4 rebounds.

NOAH BOYDE

The junior college transfer, who had been out since suffering an ACL tear in Dec. 2023 in junior college play, finally was cleared to practice and was put in for about 90 seconds late in the win over FGCU (12/8).

He made his second appearance against Stetson (12/14), playing 2:37. He had his first field goal as a Tiger. Against MVSU (12/29), Boyde played five minutes and made all three field goal attempts with a rebound in scoring six points.

The product of Monchy, St. Lucia, Boyde played at McCook Community College in McCook, Nebraska. Over two seasons, McCook averaged 11.2 points and 8.5 rebounds while shooting 56. 2 percent from the floor.

DEREK FOUNTAIN

It was a nice return to the floor for Derek Fountain against Stetson (12/17) after not appearing in a couple of games since playing six minutes against Florida State (12/3).

Fountain played 20 minutes against the Hatters, hitting both field goal attempts, with six rebounds and three assists with no turnovers.

He had seven points against MVSU (12/29), hitting 3-of-5 field goals, including a three-pointer in scoring seven points with five boards and two assists.

He was a big help to LSU's rebounding efforts against Missouri (1/7) with seven defensive board in 12 minutes in the contest. He played eight minutes at Ole Miss (1/11) with two points.

Against Arkansas (1/14), while he struggled from the field, he made all 6 free throws and had five rebounds, two assists and three steals in 26 minutes. He was in the game for 24 minutes at A&M (1/18) with three points and six rebounds as he has been a big part of the Tiger rotation.

He has played now in 16 games, averaging 2.4 points and 3.0 rebounds.

When Fountain came off the bench for the first time this season against ULM (11/6), the aggressive play that had been seen in his best LSU season of 2022-23 seemed to be back. Fountain had four rebounds in his first couple of minutes in the game and he finished in 13 minutes with six points, seven rebounds with 2-of-3 from the field and 2-of-3 from the line. He also had two steals, one block.

MIKE WILLIAMS III

The guard returned to action for the first time in a month against Mississippi Valley (12/29) and played four minutes and had two assists an no turnovers. He played the final 3:25 of the Ole Miss game (1/11) and acquitted himself very well, hitting 2-of-3 field goals, including a trey, and 2-of-2 at the line to post seven points with a steal.

His play at the end of that game and Vyctorius Miller's injury may have helped propel him back into the rotation starting with the Arkansas (1/14) game. Williams played 17 minutes, scored eight points (2-of-2 from the field with a trey and three free throws) to go with two rebounds, two assists, a steal and a block. Williams has played in 12 games, averaging 2.5 points and 1.2 rebounds.

JALEN REED SUFFERS ACL TEAR; SURGERY PUTS HIM OUT FOR SEASON

Things were going so well for Jalen Reed in the first seven games before the ACL injury early in the Florida State game (12/3) that sidelined him.

For his performance at the Greenbrier tourney, Reed would earn All-Tournament honors averaging 17.5 points, 10.0 rebounds with four assists and three blocks. Reed in the two games would make 13-of-22 field goals (59.1 percent) with a trey. Reed against UCF (11/24), would play 48 minutes, make 7-of-12 field goals and 7-of-8 rebounds to finish with 21 points, 13 rebounds and four assists.

Reed was a case study of Coach Matt McMahon's player development program showing his improvement from his freshman to sophomore season and now from his sophomore to junior season.

TREY'DEZ GREEN

The football tight end/wide receiver after a strong freshman football campaign for the Tigers, has gotten the chance to return another one of his loves, basketball. After joining the basketball team shortly after the Tigers bowl win in Houston, Green spent a week getting acclimated and then joined the team for the road trips to Ole Miss (1/11) and Texas A&M (1/18). He dressed for the first time against A&M.

Against Alabama (1/25), he was inserted into the game for the first time at the 12:47 mark of the first half. It would be at the 4:03 mark of the half when he made his first impression in a big way.

First Green blocked a three-point attempt by Alabama. He blocked it into play and Green picked up the

rebound near center court and drove down and dunked the ball for the somewhat unusual block-rebound-dunk stat line.

Green played nine minutes and scored two points with three rebounds.

Against Auburn, Green again played nine minutes, had one dunk and three rebounds. After two games, he is averaging 2.0 points and 3.0 rebounds.

LAST FOUR LSU WINS WERE KEYED BY BIG SCORING RUNS

In LSU's last four wins against Stetson (12/17), UNO (12/22), MVSU (12/29) and Arkansas (1/14), big runs played a part in all the victories.

Against Stetson, the Tigers opened the game with a 17-0 run that covered the first 9:49 of the game. LSU went on to a 47-10 first half advantage and won the game 99-53.

Against UNO, the Tigers used an 18-0 run that ran from the 14:53 mark to 11:11 of the second half that was the difference and propelled a 56-point second half in LSU's 86-70 win.

In the win over MVSU, the biggest scoring run was 17 points in the first half.

Against the Razorbacks, the big run came in the second half when LSU had a 20-3 run that allowed the Tigers to come from eight down with 11:47 to play to nine up with 6:07 to play.

50-POINT HALVES

The Tigers scored a season high 56 points in the second half against UNO (12/22) and then posted 55 in each half versus MVSU (12/29). So far this year, LSU has scored 50 points in seven different halves:

50 – vs. ULM, 1st half, 11/6/24

52 - vs. Northwestern State, 2nd half, 11/29/24

53 - vs. Florida State, 2nd half, 12/3/24

52 - vs. Stetson, 2nd half, 12/17/24

56 - vs. UNO, 2nd half, 12/22/24

55 - vs. MVSU, 1st half, 12/29/24

55 - vs. MVSU, 1st half, 12/29/24

A BETTER NOVEMBER-DECEMBER COMPLETED

The Tigers first goal of this 2024-25 season was to have a better November-December record than a year ago coming out of non-conference play.

That goal was accomplished.

The win over Kansas State, LSU's rallies against Charleston Southern and UCF, and the SEC/ACC Challenge win over Florida State has allowed LSU to take those steps.

LSU finished strong last season to get to 9-9 in the SEC games, but it was in the first 13 games of the 2023-24 season where LSU stumbled too much, losing five times in the month of November and December, including some games when they were favored. LSU had two losses in the Maravich Center a year ago in the first two months, to Nicholls (68-66) and to Kansas State (75-60).

THREE POWER CONFERENCE WINS IN NOVEMBER-DECEMBER

LSU wins over Kansas State and UCF of the Big 12 and Florida State of the ACC, puts the 2024-25 LSU team in rarified air of wins by an LSU team against the so-called major conferences of the particular time (in this case, Big 10, Big 12, Big East, ACC) for example.

The last LSU team to beat three teams from power conferences in November-December was the 2021-22 Tigers which defeated Penn State of the Big 10 and Wake Forest and Georgia Tech of the ACC.

OVERTIMES

With the triple overtime win over FAU (11/24) at the Greenbrier, LSU has played 97 overtime games in its history with 44 wins. LSU has played 14 overtimes that have gone multiple sessions. This was the fifth game of at least three overtimes. LSU's last three-overtime game prior to UCF was a 97-94 win over Alabama in Baton Rouge on Feb. 23, 2013.

Regarding points in overtime, the 39 points LSU scored in the three overtimes combined is the most by LSU in an overtime game. The previous high had been 33 points vs. Ohio State on Jan. 15, 2005 which LSU won, 113-101, in double overtime. It was also the most points scored by an opponent in OT (32) with the previous being the 27 by Alabama on Feb. 12, 1972 in the four OT game vs. Alabama.

ROAD TO GEORGIA WEDNESDAY FOR A LATE, LATE NIGHT EASTERN TIME

The Tigers are back on the road on Wednesday at Stegeman Coliseum in Athens, Georgia for a game that is under the category of late in the Eastern time zone (9 p.m. EST, 8 p.m. Baton Rouge time) and it is on the SEC Network and the LSU Sports Radio Network affiliates.

LSU is back home on Feb. 7 for a second meeting with Ole Miss.

MISCELLANEOUS STATISTICS

LSU DOUBLE	FIGURE SCORING GAME	S

	2024-25	Career
J. Sears	16	91
Ca. Carter	19	56
D. Bailey	10	31
J. Reed	4	15
M. Williams III		11
D. Fountain		10
D. Collins	6	10
V. Miller	9	9
C. Chest	5	5
C. Givens III	3	3

THREE-POINTERS MADE

J. Sears	43	207
C. Carter	49	149
M. Williams	5	44
D. Fountain	3	41
D. Bailey	10	28
C. Givens	20	20
J. Reed	2	19
V. Miller	19	19
D. Collins	3	4
A. Benhayoune	1	3
R. Miller	1	1

ASSISTS

J. Sears	57	416
C. Carter	51	215
D. Bailey	47	149
D. Fountain	9	80
J. Reed	10	52
M. Williams III	8	49
C. Givens	30	30
V. Miller	23	23
D. Collins	8	16
C. Chest	15	15
R. Miller	13	13
T. Young	1	3
A. Benhayoune	1	1

BOOT UP BELT WINNERS --

Awarded by coaching staff after game wins ULM -- Dji Bailey (1) Ala. St. -- Jordan Sears (1) K-State -- Corey Chest (1) Charleston So. -- V. Miller (1) UCF -- Jalen Reed (1) N'western St. -- Corey Chest (2) FSU -- Cam Carter (1) FGCU -- Daimion Collins (1) Stetson -- Corey Chest (3) UNO -- Robert Miller III (1) MVSU -- Daimion Collins (2) Arkansas -- Daimion Collins (3)

The Numbers Game

February 1, 2025 -- Vs. Texas

159

Number of wins in 181 games when holding opponents to 70 points or less since the start of the 2012-13 season (8-1 this season)

115

Number of wins in 124 games since the start of 2007-08 season when shooting 50 percent or more in a game. (6-1 this season).



Number of games with double digit three-pointers in the Matt McMahon era (5 this season).



Number of games in the Matt McMahon era shooting 50 percent or better from the field (14-4 record).



Number of games since start of 2023-24 season in which LSU has attempted at least 20 free throws in a game (10 this season).



Number of consecutive free throws Jordan Sears made in SEC play this season.



Most Points LSU has ever scored in overtime game ... vs. UCF (11/24) ... Old mark was 32 in double OT vs. Ohio State (2005).



Number of power conference wins in November-December (Kansas State & UCF-Big 12, Florida State-ACC). First time since 2021-22 season.



LSU's NCAA ranking in blocked shot average (5.60).



Number of games in the Matt McMahon era that LSU has pulled down at least 40 rebounds (19-6 overall, 7-1 this year).

6

Consecutive double figure rebound games by Corey Chest earlier in the year. Best streak since Ben Simmons recorded seven straight in Nov.-Dec. 2015.

16

Active number of consecutive double figure scoring games by LSU's Cam Carter.



Number of wins against ranked teams last year for LSU (Ole Miss, South Carolina, Kentucky.



Number of wins this year when trailing at halftime. (14 total in 44 games in the Matt McMahon era.)

Number of halves in which LSU has scored 50 points or more in.



VYCTORIUS MILLER LLE

Freshman Season (2024-25)

Guard · 6-5 · 185 · Freshman · HS · Los Angeles, California (Compass Prep, AZ)



Top Performances

Points Season: 20, vs. Miss. Valley (12/29/24) Career:

Rebounds Season: 5, four times Career:

Field Goals Made 9, twice Season: Career:

3 PT FG Made Season: 4, vs. Stetson, 12/17/24 Career:

Free Throws Made

Season:	7, vs. N'western St., 11/29/24
Career:	
Assists	
Season:	4, vs. Miss. Valley (12/29/24)
Career:	
Blocks	
Season:	2, twice
Career:	

Steals

Season: 2, vs. Charleston So., 11/19/24 Career:

Minutes Played

30, vs. Florida State, 12/3/24 Season:

Top Career Scoring Games

- 1. 20 -- vs. Miss. Valley, 12/29/24
- 2. 19 -- vs. Charleston So., 11/19/24
- 3. 17 -- vs. UNO, 12/22/24 16 -- vs. Stetson, 12/17/24 4
- 16 -- vs. UCF, 11/24/24
- 6. 15 -- vs. Florida State, 12/3/24
- 15 -- at Kansas State, 11/14/24
- 8 14 -- vs. Pittburgh, 11/22/24
- 11 -- vs. N'western State, 11/29/24 9
- 10. 8 -- vs. FGCU, 12/8/24

(12/17) 17 points against U Valley (12/29) +48 in the c		0		•							0	st Miss.
Miller's Game-by-	Gam	e Sta	tistic	S								
2024-25												
OPPONENT	MIN	FG	3FG	FT	REB	PF/D	Α	то	BLK	STL	PTS	+/-
ULM	13	1-5	1-4	0-0	2	0	2	2	0	0	3	+13
Alabama State	8	0-2	0-2	0-0	0	2	0	0	0	0	0	-1
at Kansas State	21	6-9	2-4	1-3	3	2	2	1	0	0	15	+7
Charleston Southern	23	9-14	0-3	1-3	0	3	2	0	0	2	19	+3
vs. Pittsburgh (Greenbrier)	22	3-6	2-3	6-7	3	1	0	2	0	1	14	-4
vs. UCF (Greenbrier)	27	6-13	1-5	3-4	1	2	1	1	0	1	16	+4
Northwestern State	21	2-7	0-3	7-7	5	0	2	1	1	0	11	+18
Florida State (SEC/ACC)	30	4-12	3-7	4-6	3	2	2	1	2	1	15	+8
Florida Gulf Coast	21	3-6	0-3	2-2	2	1	3	1	0	1	8	+6
vs. SMU (Frisco, Texas)	14	1-4	0-2	0-0	1	3	1	3	0	0	2	-6
Stetson	21	5-8	4-6	2-2	5	2	1	2	1	0	16	+29
UNO	23	6-10	3-6	2-2	5	1	2	3	0	1	17	+16
Mississippi Valley	23	9-13	2-5	0-0	5	0	4	1	2	1	20	+48
Vanderbilt	12	0-1	0-1	0-0	4	1	0	3	0	0	0	-6
at Missouri	21	1-3	1-1	1-2	3	4	1	1	0	1	4	-11

Best game to date at LSU with 15 points at Kansas State (11/14), hitting 6-of-9 field goals, two treys with two assists ... Followed it up with 19 against Charleston Southern (11/19), making 9-of-14 FGs with two steals ... Continued double figure run with good games against Plttsburgh (11/22) and UCF (11/24) in the Greenbrier ... Six consecutive double figure games with 15 with three treys against Florida State (12/3) ... 16 points against Stetson, hitting four three-pointers

Vanderbilt	12	0-1	0-1	0-0	4	1	0	3	0	0	0	-6
at Missouri	21	1-3	1-1	1-2	3	4	1	1	0	1	4	-11
at Ole Miss	17	0-2	0-2	2-2	3	3	0	1	0	0	2	+1
Arkansas	DND	injury										
at Texas A&M	DND	injury										
at Alabama	DND	injury										
vs. Auburn	3	0-0	0-0	0-0	0	0	0	0	0	0	0	-12
vs. Texas												
at Georgia												
vs. Ole Miss												
at Arkansas												
at Oklahoma												
vs. South Carolina												
vs. Florida												
vs. Tennessee												
at Mississippi State												

SEC Tournament (Nashville)

at Kentucky

vs. Texas A&M

Miller's Career Stats

YEAR	GP-GS	MIN/AVG	FG-FGA	PCT.	3FG-FGA	PCT.	FT-FTA	PCT.	REBAVG	PF-FO	AST	то	BLK	STL	PTS-AVG.
24-25	17-0	321/18.9	56-115	.487	19-57	.333	31-39	.795	45-2.6	26-0	23	23	5	10	162-9.5
TOTAL	S 17-0	321/18.9	56-115	.487	19-57	.333	31-39	.795	45-2.6	26-0	23	23	5	10	162-9.5





Guard • 5-11 • 185 • 5th Year Senior • TR • Daytona Beach, Florida (UT Martin)



Top Performances

31 - vs. Morehead State - 2/1/24 9. 30 - vs. SIUE - 2/16/23

8.

			0 1 - 1		
25. vs. UCF. 11/24/24		Jame	Stat	ISTICS	•
37, at Lindenwood, 2/22/24		MIN	FG	3EG	
0					
9, at Lindenwood, 2/22/24					
ade					
	3				
13. twice	· · · · ·				
,					
le					
7, vs. FGCU, 12/8/24	Florida Gulf Coast	27	2-8	2-6	
7, twice	vs. SMU (Frisco, Texas)	34	7-13	1-4	
	Stetson	23	2-9	2-7	
	UNO	27	2-10	0-5	
	Mississippi Valley	21	6-10	3-7	
15, vs. SIUE, 3/2/23	Vanderbilt`	30	4-11	1-5	
	at Missouri	10	1-3	1-2	
6, twice	at Ole Miss	35	3-12	2-8	
9, twice	Arkansas	28	5-13	3-8	
	at Texas A&M	30	1-8	1-7	
	at Alabama	29	7-14	1-6	
	vs. Auburn	24	3-9	2-4	
z, twice	vs. Texas				
	at Georgia				
4 vs SMU 12/14/24	0				
6, vs. Charleston So., 1/25/21					
yed					
41, vs. UCF, 11/24/24					
reer Scoring Games					
ndenwood. 2/22/24	,				
Morehead State - 3/8/24					
Fennessee State – 3/2/24	SEC Tournament (Nashville)			
IUE – 2/3/24					
North Alabama – 11/22/23					
SIUE - 3/2/23					
	6, vs. Florida State, 12/3/24 9, at Lindenwood, 2/22/24 Made 8,. vs. UCF, 11/24/24 13, twice 14 7, vs. FGCU, 12/8/24 7, twice 5 Made 9, vs. Alabama State, 11/10/24 15, vs. SIUE, 3/2/23 6, twice 9, twice 1, five times 2, twice 4, vs. SMU, 12/14/24 6, vs. Charleston So., 1/25/21 yed 41, vs. UCF, 11/24/24 Fenessee State – 3/8/24 Fenessee State – 3/2/24 Worehead State – 3/2/24 Vorth Alabama – 11/22/23	20, VS. UCF, 11/24/24 37, at Lindenwood, 2/22/24 4, vs. SIUE, 3/2/23 Yade 9, at Lindenwood, 2/22/24 4 4 4 4 5, vs. UCF, 11/24/24 13, twice 1 7, vs. FGCU, 12/8/24 7, twice 1 1 1 1 1 1 1 1	20, VS. OCF, 11/24/24 37, at Lindenwood, 2/22/24 9, at Lindenwood, 2/22/24 Vlade 9, at Lindenwood, 2/22/24 Vlade 8, vs. UCF, 11/24/24 13, twice 14 15, vs. FGCU, 12/8/24 7, twice 15, vs. SIUE, 3/2/23 9, twice 1, five times 2, twice 4, vs. SMU, 12/14/24 6, twice 9, twice 1, five times 2, twice 4, vs. SMU, 12/14/24 vs. Ochritt vs. Ochritt 4, vs. SMU, 12/14/24 vs. Oler, 11/24/24 vs. Oler, 11/24/24 vs. Oler, 11/24/24 vs. Oler, 11/24/24 vs. South Carolina vs. South Carolina vs. Texas at Georgia vs. Tennessee at Alabama vs. Tennessee at Mississippi State at Kentucky	29, VS. OUF, II/24/24 37, at Lindenwood, 2/22/24 37, at Lindenwood, 2/22/24 4 9, at Lindenwood, 2/22/24 4 4 9, vs. GCU, 12/8/24 7, twice 5 5 9, vs. Alabama State, 11/10/24 15, vs. SIUE, 3/2/23 9, twice 1, five times 2, twice 4, vs. SMU, 12/14/24 6, vs. Charleston So., 1/25/21 yed 41, vs. UCF, 11/24/24 41, vs. UCF, 11/24/24 7 7 9, twice 11, five times 2, twice 41, vs. UCF, 11/24/24 6, vs. Charleston So., 1/25/21 yed 41, vs. UCF, 11/24/24 6, vs. Charleston So., 1/2	37, at Lindenwood, 2/22/24 DPPONENT MIN FG 3FG 9, at Lindenwood, 2/22/24 ULM 14 3-6 1-3 4labama State 30 4-9 1-5 at Kansas State 33 4-8 3-7 Vade 3. 4.8 3.57 Charleston Southern 29 5-12 2-4 vs. UCF, 11/24/24 13, twice 31 4-8 3-7 13, twice 7, vs. FGCU, 12/8/24 7 6-14 6-11 7, vs. FGCU, 12/8/24 7, twice 27 2-8 2-6 9, vs. Alabama State, 11/10/24 Florida Gulf Coast 27 2-8 2-6 9, vs. Alabama State, 11/10/24 Florida Gulf Coast 27 2-10 0-0 5 9, vs. SIUE, 3/2/23 10 0 1-3 1-2 4 04 1-5 3 3-8 3 1-8 1-7 1 16 53 3-12 2-8 2-6 vs. Texas A&M 30 1-8 1-7 1 30 4-11 1-5 35 3-12 2-8 5-13 3-8 3

Sea	rs' Cai	reer Sta	ts												
YEAR	GP-GS	MIN/AVG	FG-FGA	PCT.	3FG-FGA	PCT.	FT-FTA	PCT.	REBAVG	PF-FO	AST	то	BLK	STL	PTS-AVG.
AT GA	RDNER WI	EBB													
20-21	26-13	565/21.7	83-184	.451	37-93	.398	40-47	.851	61-2.3	55-1	54	41	4	20	243-9.3
21-22	31-11	769/24.8	84-233	.361	20-95	.211	62-79	.785	83-2.7	70-0	70	54	4	29	250-8.1
AT UT	MARTIN														
22-23	32-30	919/28.7	163-333	.489	31-98	.316	132-165	.800	109-3.4	65-0	91	67	11	38	489-15.3
23-24	32-32	1078/33.7	227-525	.432	76-176	.432	162-193	.839	148-4.6	61-1	144	102	6	41	692-21.6
AT LSU	J														
24-25	20-15	551/27.5	81-211	.384	43-128	.336	75-86	.872	65-3.3	46-1	57	51	6	32	280-14.0
TOTAL	S 141-101	3882/27.5	638-1486	.429	207-590	.351	471-570	.826	466-3.3	297-3	416	315	31	160	1954-13.9

5th Year Senior Season (2024-25) First LSU double figure game against Alabama State, making 9-of-11 free throws with five assists ... 18 points against Alabama State (11/10) ... Sears made it three straight in double figures as he rallied the troops in the second half against Charleston So. (11/19), scoring 15 points, three assists (+11) ... Hit six treys against UCF in scoring 25 points in triple overtime win (11/24) ... For the second straight game, Sears hits six three-point field goals in Northwestern State game (11/29) Hit 16 threes in last three games, with four treys and 21 points in the win over Florida State (12/3) ... Tied free throw mark of seven makes for career, equaling mark of game at Lindenwood, 2/22/24 ... Had his third 20-point game against SMU with 21 points on 7-of-13 shooting, 4 assists, 4 steals ... 17 points, three treys, three assists, two steals in SEC win over Arkansas (1/14) ... Fourth 20-point game of the season with 21 at Alabama (1/25) to go with six assists.

> +/-+19 +22 +7 +11 -4 +22 +20 +16 -3 -2 +28 -2 +41 -7 -11 -2 +4 -5 +10 -10

OPPONENT	MIN	FG	3FG	FT	REB	PF/D	Α	то	BLK	STL	PTS
JLM	14	3-6	1-3	0-0	1	2	0	1	0	2	7
Alabama State	30	4-9	1-5	9-11	3	3	5	1	1	2	18
t Kansas State	33	4-8	3-7	4-4	7	1	5	5	0	2	15
narleston Southern	29	5-12	2-4	3-5	5	2	3	1	0	2	15
s. Pittsburgh (Greenbrier)	21	2-8	1-4	0-0	0	1	2	6	0	2	5
s. UCF (Greenbrier)	41	8-18	6-15	3-5	0	4	3	2	1	1	25
orthwestern State	27	6-14	6-11	0-0	5	3	2	1	1	0	18
rida State (SEC/ACC)	36	6-16	4-10	5-6	6	2	1	3	1	0	21
orida Gulf Coast	27	2-8	2-6	7-7	2	2	2	2	0	3	13
. SMU (Frisco, Texas)	34	7-13	1-4	6-7	3	3	4	3	0	4	21
tetson	23	2-9	2-7	1-2	5	2	3	1	0	0	7
NO	27	2-10	0-5	6-7	2	2	0	2	1	1	10
ssissippi Valley	21	6-10	3-7	0-0	2	1	3	1	0	2	15
anderbilt`	30	4-11	1-5	8-8	2	5-1	2	3	0	1	17
Missouri	10	1-3	1-2	0-0	3	4	0	2	1	1	3
Ole Miss	35	3-12	2-8	2-2	3	1	6	4	0	3	10
rkansas	28	5-13	3-8	4-4	0	1	3	1	0	2	17
t Texas A&M	30	1-8	1-7	8-8	4	1	5	2	0	1	11
t Alabama	29	7-14	1-6	6-6	0	3	6	4	0	2	21
s. Auburn	24	3-9	2-4	3-4	3	3	2	6	0	1	11
s. Texas											
at Georgia											
vs. Ole Miss											
it Arkansas											
it Oklahoma											
rs. South Carolina											
s. Florida											
rs. Tennessee											
t Mississippi State											
it Kentucky											



MIKE WILLIAMS III

Guard · 6-3 · 180 · Sophomore · 1L · Baltimore Maryland shop Walsh HS)



Top Performances

Points	ormances
Season:	8, vs. Arkansas, 1/14/25
Career:	20, vs. N'western St., 12/29/23
Rebounds	
Season:	5, vs. ULM, 11/6/24
Career:	8, twice
Field Goals Ma	de
Season:	2, three times
Career:	7, vs. N'western St., 12/29/23
3 PT FG Made	
Season:	2, vs. Alabama State, 11/10/24
Career:	6, vs. N'western St., 12/29/23
Free Throws M	lade
Season:	3, vs. Arkansas, 1/14/25
Career:	4, four times
Assists	
Season:	3, vs. ULM, 11/6/24
Career:	4. twice
Blocks	
Season:	1, vs. Arkansas, 1/14/24
Career:	2, vs. Mississippi St., 2/24/24
Steals	
Season:	1, twice
Career:	6, vs. North Florida, 11/24/23
Minutes Playe	
Season:	17, twice

Top Career Scoring Games

1.	20, vs. Northwestern State, 12/29/23
2.	16, at Alabama, 1/27/24
З.	15, vs. Alabama State, 12/13/23
	15, vs. Southeastern, 12/1/23
5.	13, vs. Arkansas, 2/3/24
	11, vs. Texas A&M, 1/20/24
	11, vs. North Florida, 11/24/23
8.	10, vs. Missouri, 3/9/24
	10, at Vanderbilt, 3/2/24
	10, vs. Ole Miss, 1/17/24
	10, vs. Vanderbilt, 1/9/24

Sophomore Season (2023-24)

After a solid appearance at Ole Miss, had a strong 17 minutes against Arkansas, hitting both field goal attemps, including a trey and finished with eight points and two assists.

Williams' Game-by-Game Statistics

2024-25												
OPPONENT	MIN	FG	3FG	FT	REB	PF/D	Α	то	BLK	STL	PTS	+/-
ULM	17	0-7	0-5	2-2	5	2	3	1	0	0	2	+12
Alabama State	10	2-5	2-5	0-0	1	2	0	4	0	0	6	-10
at Kansas State	DNP-C	coach's	Decision									
Charleston Southern	3	0-1	0-1	0-0	0	0	0	0	0	0	0	-2
vs. Pittsburgh (Greenbrier)	DNP-C	coach's	Decision									
vs. UCF (Greenbrier)	5	0-3	0-1	0-0	0	0	0	0	0	0	0	-8
Northwestern State	2	0-0	0-0	0-0	0	0	0	0	0	0	0	+1
Florida State (SEC/ACC)	DNP-C	coach's	Decision									
Florida Gulf Coast	DNP-C	coach's	Decision									
vs. SMU (Frisco, Texas)	DNP-C	coach's	Decision									
Stetson	DNP-C	coach's	Decision									
UNO	DND											
Mississippi Valley	4	0-1	0-1	0-0	2	0	2	0	0	0	0	+2
Vanderbilt	DNP-C	coach's	Decision									
at Missouri	2	0-0	0-0	0-0	0	0	0	0	0	0	0	4
at Ole Miss	3	2-3	1-2	2-2	1	0	0	0	0	1	7	+5
Arkansas	17	2-2	1-1	3-4	2	0	2	2	1	1	8	+9
at Texas A&M	6	1-5	0-4	2-2	1	0	0	2	0	0	4	-2
at Alabama	13	1-7	1-6	0-0	2	3	0	0	0	3	3	+8
vs. Auburn	3	0-0	0-0	0-0	0	1	1	0	0	0	0	-3
vs. Texas												
at Georgia												
vs. Ole Miss												
at Arkansas												
at Oklahoma												
vs. South Carolina												
vs. Florida												
vs. Tennessee												
at Mississippi State												
at Kentucky												
vs. Texas A&M												
SEC Tournament (Nashville)											

Williams' Career Stats YEAR GP-GS MIN/AVG 3FG-FGA FT-FTA PCT. REB.-AVG PTS-AVG. FG-FGA PCT. PCT. PF-FO AST то BLK STL 23-24 33-22 642/19.5 77-197 .391 39-105 .371 46-62 .742 71-2.2 64-1 41 46 7 41 239-7.2 24-25 12-0 85/7.1 8-34 .235 5-26 .192 9-10 .900 14-1.2 8-0 8 9 5 30-2.5 1 TOTALS 45-22 728/16.2 85-231 .368 44-131 .764 85-1.9 49 55 46 269-6.0 .336 55-72 72-1 8



CURTIS GIVENS III

Guard • 6-3 • 185 • Freshman • HS • Memphis, Tennessee (Montverde Academy-FLA)



Top Performances

Points Season: 15, twice Career:

Rebounds Season: 6, vs. ULM, 11/6/24 Career:

Field Goals Made Season: 5, twice Career:

3 PT FG Made Season: 4, vs. ULM, 11/6/24 Career:

Free Throws Made

Season 4, vs. Vandy, 1/4/25 Career:

Assists Season 6, vs. Stetson, 12/17/24 Career:

Blocks Season: 1, at Alabama, 1/25/25 Career:

Steals: Season: 2, vs. Stetson, 12/17/24 Career

Minutes Played

Season 31, at Missouri, 1/7/25

Top Career Scoring Games

1.	15, vs. Missouri, 1/7/25
	15, vs. ULM, 11/6/24
З.	12, vs. Stetson, 12/17/24
4	8 vs Auburn 1/29/25

- 4. 8, vs. Auburn, 1/29/25 5. 7, vs. UNO, 12/22/24
- 6. 6. at Texas A&M. 1/18/25
- 6, at Ole Miss, 1/11/25
- 6, vs. Vanderbilt, 1/4/25
- 9. 5, vs. Miss. Valley, 12/29/24
- 5, vs. Northwestern State, 11/29/24 5, vs. UCF, 11/24/24

Give	ens' C	areer S ^t	tats												
YEAR	GP-GS	MIN/AVG	FG-FGA	PCT.	3FG-FGA	PCT.	FT-FTA	PCT.	REBAVG	PF-FO	AST	то	BLK	STL	PTS-AVG.
24-25	19-4	297/15.6	29-107	.271	19-73	.260	14-19	.737	29-1.5	22-0	29	23	0	5	91-4.8
TOTAL	S 19-4	297/15.6	29-107	.271	19-73	.260	14-19	.737	29-1.5	22-0	29	23	0	5	91-4.8

Givens' Freshman Season (2024-25)

Scored 15 points in his first college game against ULM (11/6) with four three-point FGs ... Second double figure scoring game against Stetson (12/17) with three treys, scoring 12 points with 6 assists ... 5 assists no turnovers vs. UNO (12/22) ... Tied his opening night high of 15 at Missouri (1/7) ... Had three three-pointers ... Had his first collegiate start at Ole Miss (1/11).

Givens' Game-by-Game Statistics

OPPONENT	MIN	FG	3FG	FT	REB	PF/D	Α	то	BLK	STL	PTS	+/-
ULM	21	5-11	4-9	1-2	6	1	2	2	0	0	15	+3
Alabama State	11	0-4	0-2	0-0	1	3	2	2	0	0	0	-6
at Kansas State	7	0-2	0-1	0-0	0	0	3	0	0	0	0	10
Charleston Southern	11	1-5	0-0	0-0	2	2	0	1	0	0	2	-2
vs. Pittsburgh (Greenbrier)	21	1-4	0-2	0-0	1	1	2	2	0	0	2	-5
vs. UCF (Greenbrier)	8	2-3	1-2	0-0	1	1	0	2	0	0	5	-8
Northwestern State	13	2-6	1-3	0-0	0	1	1	1	0	0	5	+4
Florida State (SEC/ACC)	5	0-3	0-1	0-0	0	0	0	1	0	1	0	-4
Florida Gulf Coast	18	0-1	0-3	1-2	0	1	1	0	0	0	1	+3
vs. SMU (Frisco, Texas)	6	0-1	0-0	0-0	0	0	0	0	0	0	0	-8
Stetson	19	4-10	3-9	1-1	3	1	6	1	0	2	12	+18
UNO	18	2-10	1-8	2-2	1	1	5	0	0	1	7	+16
Mississippi Valley	23	1-5	1-5	2-2	3	2	2	0	0	0	5	+35
Vanderbilt	15	1-3	0-1	4-4	2	0	0	0	0	0	6	-1
at Missouri	31	5-13	3-8	2-4	1	3	1	3	0	0	15	-7
at Ole Miss	22	2-8	2-7	0-0	4	1	2	3	0	0	6	-14
Arkansas	15	1-4	1-3	0-0	1	2	0	1	0	0	3	-7
at Texas A&M	23	2-7	2-7	0-0	3	1	2	2	0	0	6	-4
at Alabama	11	0-5	0-2	1-2	0	1	0	2	0	1	1	-17
vs. Auburn	23	3-8	1-4	1-3	2	3	1	0	0	1	8	-2
vs. Texas												
at Georgia												
vs. Ole Miss												
at Arkansas												
at Oklahoma												
vs. South Carolina												
vs. Florida												
vs. Tennessee												
at Mississippi State												
at Kentucky												
vs. Texas A&M												





Guard · 6-5 · 195 · Grad Student · TR · Wilson, North Carolina (Richmond)



Top Performances

Season:	
	15, vs. Alabama State, 11/10/24
Career:	22, vs. La Salle, 2/10/24
Rebounds	
Season:	9, vs. Arkansas, 1/14/25
Career:	9, twice
Field Goals M	ade
Season:	6, twice
Career:	8, at G. Washington, 2/17/24
3 PT FG Made	9
Season:	2, twice
Career:	2, six times
Free Throws	Made
Season:	7, vs. Alabama State, 11/10/24
Career:	9, vs. La Salle, 2/10/24
Assists	
Season:	6, vs. UCF, 11/24/24
	6, vs. UCF, 11/24/24 7, vs. UNLV, 11/21/23
Season:	
Season: Career:	
Season: Career: Blocks	7, vs. UNLV, 11/21/23
Season: Career: Blocks Season:	7, vs. UNLV, 11/21/23 1, twice
Season: Career: Blocks Season: Career:	7, vs. UNLV, 11/21/23 1, twice
Season: Career: Blocks Season: Career: Steals	7, vs. UNLV, 11/21/23 1, twice 2, twice
Season: Career: Blocks Season: Career: Steals Season:	7, vs. UNLV, 11/21/23 1, twice 2, twice 3, twice 6, vs. Florida, 12/9/23

5.	14 vs	s. Stetson 12/17/24	

- 14 -- vs. UCF -- 11/24/24
- 14 at Fordham 1/31/24 14 – vs. Siena – 11/11/23
- 9. 13 -- 6 times

Grad Student Season (2024-25)

Back-to-back double figure games to open the season with 13 points against ULM (11/6) and 15 against Alabama State (11/10) ... Made 10-of-13 field goals in the two games and was 7-of-10 from the line against the Hornets ... Bailey back in double figures, hitting 5-of-6 field goals in scoring 11 points in 32 minutes vs. Charleston So. (11/19) ... 14 pts, 5 rebs (all offensive), 6 assists in 3OT win over UCF (11/24) ... Bailey hits two treys in getting his fifth double figure game of the season vs. FGCU (12/8) ... Bailey with back-to-back double figure games with 13 against SMU (12/14) ... 2 treys for second straight game ... Three straight double figure scoring games with 14, 4 assists vs. Stetson (12/17) ... Season high eight boards at Ole Miss (1/11) ... Career high tying nine rebounds vs. Arkansas (1/14), 17 last two games.

Bailey's Game-by-Game Statistics

2024-25												
OPPONENT	MIN	FG	3FG	FT	REB	PF/D	Α	то	BLK	STL	PTS	+/-
ULM	23	6-7	0-1	1-1	6	1	2	1	0	1	13	+27
Alabama State	36	4-6	0-1	7-10	7	2	4	1	0	1	15	+16
at Kansas State	35	2-6	0-2	0-0	3	2	3	1	0	0	4	+3
Charleston Southern	32	5-6	0-0	1-2	3	3	1	2	0	0	11	+6
vs. Pittsburgh (Greenbrier)	26	3-6	0-3	0-0	2	3	2	1	0	2	6	-14
vs. UCF (Greenbrier)	44	6-14	1-3	1-4	5	3	6	2	0	2	14	+13
Northwestern State	33	2-2	0-0	1-1	4	3	4	3	1	3	5	+18
Florida State (SEC/ACC)	30	3-8	0-3	2-2	5	5-1	3	2	0	3	8	+12
Florida Gulf Coast	31	4-7	2-4	1-2	4	0	3	1	0	2	11	+7
vs. SMU (Frisco, Texas)	39	4-7	2-3	3-4	4	0	2	1	0	1	13	-15
Stetson	27	4-8	1-4	5-6	5	0	4	3	0	2	14	+37
UNO	27	5-12	1-4	1-1	7	1	3	2	0	1	12	+14
Mississippi Valley	26	3-4	0-1	1-3	3	0	0	1	0	2	7	+43
Vanderbilt	37	4-5	0-0	1-2	5	2	0	2	0	0	9	-5
at Missouri	38	5-8	1-2	0-1	3	2	4	1	0	2	11	-11
at Ole Miss	29	1-5	0-2	0-0	8	1	3	3	0	2	2	-15
Arkansas	24	4-7	0-1	0-0	9	1	0	0	1	0	8	+2
at Texas A&M	29	3-6	1-3	0-0	5	3	1	3	0	2	7	-5
at Alabama	27	2-4	0-0	0-0	3	3	0	1	0	2	4	-5
vs. Auburn	33	3-8	1-5	6-6	3	3	2	4	0	2	13	-7
vs. Texas												
at Georgia												
vs. Ole Miss												
at Arkansas												
at Oklahoma												
vs. South Carolina												
vs. Florida												
vs. Tennessee												
at Mississippi State												
at Kentucky												
vs. Texas A&M												
SEC Tournament (Nashville)											

Baile	ey's C	areer St	tats	i											
YEAR	GP-GS	MIN/AVG	FG-FGA	PCT.	3FG-FGA	PCT.	FT-FTA	PCT.	REBAVG	PF-FO	AST	то	BLK	STL	PTS-AVG.
AT RIC	HMOND														
20-21	9-0	68/7.6	7-12	.583	0-4	.000	2-4	.500	12-1.3	8-0	1	5	0	5	16-1.8
21-22	16-0	125/7.8	12-20	.600	0-5	.000	6-10	.600	11-0.7	11-0	4	7	1	6	30-1.9
22-23	20-7	287/14.4	22-52	.423	6-15	.400	10-15	.667	39-2.0	34-1	23	25	1	12	60-3.0
23-24	33-24	1026/31.1	130-219	.594	12-38	.316	63-111	.568	146-4.4	59-0	74	37	10	56	335-10.2
AT LSU	J														
24-25	20-20	627/31.3	73-136	.537	10-42	.238	31-45	.689	94-4.7	38-1	47	35	2	30	187-9.4
TOTAL	S 98-51	2133/21.8	244-439	.556	28-104	.269	112-185	.605	302-3.1	150-2	149	109	14	109	628-6.4





Top Performances

Points	ormances
Season:	27, vs. Arkansas, 1/14/25
Career:	28 vs. Miami, 11/19/23
	· · · · , · ·
Rebounds	
Season	11, vs. UNO, 12/22/24
Career:	11, twice
Field Goals Mad	de
Season:	9, vs. Miss. Valley, 12/29/24
Career:	12, vs. Miami, 11/19/23
3 PT FG Made	E vo Mico Vollov 12/20/24
Season:	5, vs. Miss. Valley, 12/29/24
Career:	5, vs. Miss. Valley, 12/29/24
Free Throws M	ade
Season:	10, vs. Arkansas, 1/14/25
Career:	10, twice
Assists	7
Season:	7, vs. Miss. Valley, 12/29/24
Career:	7, twice
Blocks	
Season:	2, at Texas A&M, 1/18/25
Career:	3, twice
.	
Steals	
Season:	3, three times
	4. three times
Career:	
Career: Minutes Played	

27 -- vs. Arkansas -- 1/14/25 26 -- vs. Florida State -- 12/3/24 25 - vs. South Dakota State -- 11/13/23 24 -- vs. Auburn -- 1/29/25 23 -- vs. Miss. Valley -- 12/29/24 23 - at West Virginia -- 1/9/24 22 -- vs. Vanderbilt -- 1/4/25 21 -- vs. Alabama State -- 11/10/24 21 -- vs. IULM -- 11/6/24 21 -- vs. IULM -- 11/6/24 21 -- vs. IULM -- 11/6/24 21 -- vs. IULM -- 11/6/24

21 – at LSU – 12/9/23



Guard • 6-3 • 190 • Senior • TR • Donaldsonville, Louisiana (Kansas State)

Carter's Senior Season (2024-25)

Opened his LSU career with back-to-back 21-point games against ULM (11/6) and Alabama State (11/10) ... Four treys in each game ... Scored 18 second half points against Alabama State ... Had his fourth 20-point game against UCF (11/24) at the Greenbrier (11/24) ... Put a 10th career 20-point game on the list, with a season high 26 points and eight boards vs. Florida State (12/3) ... Strong +18 in the FGCU (12/8) game with his fourth straight double figure scoring game ... Six straight in double figures with co-high 16 vs. Stetson (12/17); 3 assists no TOs ... First LSU double double with 14 points, 11 rebounds against UNO (12/22) ... Tied career high in rebounds ... Went over 1,000 career points against Miss. Valley (12/29) ... Sixth 20 point game of the season ... Tied career mark for assists with 7 and no turnovers ... Carter's double figure scoring streak reaches 12 (1/11) ... Season high 27 points, 3 treys 10-10 at line in win vs. Arkansas (11/14) ... Pushed double figure streak to 15 straight games scoring in double figures at Alabama (1/25) ... Ninth 20 point game of the season vs. Auburn (24 pts) on 7-of-9 shooting (1/29).

Carter's Game-by-Game Statistics

2024-25												
OPPONENT	MIN	FG	3FG	FT	REB	PF/D	Α	то	BLK	STL	PTS	+/-
ULM	31	7-12	4-8	3-3	4	3	Ч	4	1	1	21	+28
Alabama State	29	5-11	4-5	7-7	3	2	1	3	1	1	21	+15
at Kansas State	34	6-11	3-6	5-6	4	4	2	2	1	0	20	+11
Charleston Southern	22	4-6	1-2	0-1	3	2	0	2	0	1	9	+11
vs. Pittsburgh (Greenbrier)	35	3-12	0-5	5-7	5	4	2	2	0	0	11	-10
vs. UCF (Greenbrier)	5	6-19	3-10	5-6	7	3	2	5	0	3	20	+13
Northwestern State	30	5-13	3-8	2-2	2	1	3	0	0	2	15	+19
Florida State (SEC/ACC)	36	8-15	2-6	8-9	8	0	2	2	0	2	26	+5
Florida Gulf Coast	32	4-9	3-6	2-2	4	2	5	2	1	3	13	+18
vs. SMU (Frisco, Texas)	36	3-11	1-3	4-4	2	2	6	4	0	3	11	-14
Stetson	26	6-10	2-3	2-2	2	3	3	0	0	1	16	+30
UNO	33	5-11	2-5	2-2	11	0	2	3	0	1	14	+18
Mississippi Valley	21	9-14	5-9	0-0	1	1	7	0	1	1	23	+37
Vanderbilt	37	8-17	4-11	2-2	3	1	1	4	0	3	22	-6
at Missouri	38	5-15	1-5	5-5	3	1	3	3	0	2	16	-14
at Ole Miss	35	7-18	2-9	0-0	4	2	2	3	1	2	16	-13
Arkansas	35	7-15	3-6	10-10	4	3	2	3	1	1	27	+4
at Texas A&M	35	5-13	3-6	3-4	5	2	4	2	2	0	16	-10
at Alabama	31	7-19	1-7	2-2	5	4	1	3	0	1	17	-15
vs. Auburn	31	7-9	2-2	8-12	6	3	2	2	1	1	24	-3
vs. Texas												
at Georgia												
vs. Ole Miss												
at Arkansas												
at Oklahoma												
vs. South Carolina												
vs. Florida												
vs. Tennessee												
at Mississippi State												
at Kentucky												
vs. Texas A&M												
SEC Tournament (Nashville))											

Cart	er's C	areer S	tats												
YEAR	GP-GS	MIN/AVG	FG-FGA	PCT.	3FG-FGA	PCT.	FT-FTA	PCT.	REBAVG	PF-FO	AST	то	BLK	S	PTS-AVG
AT MIS	SISSIPPI	STATE													
21-22	27-4	227/8.4	20-52	.385	6-20	.300	11-16	.688	21-0.8	18-0	25	19	3	11	57-2.1
AT KA	NSAS ST	ATE													
22-23	36-36	946/26.3	86-224	.384	35-105	.333	27-38	.711	108-3.0	78-0	52	54	9	33	234-6.5
23-24	34-34	1207/35.5	168-430	.391	59-191	.309	100-119	.840	170-5.0	90-3	87	101	18	48	495-14.6
AT LSU	J														
24-25	20-20	660/33/0	117-260	.450	49-122	.402	75-86	.872	86-4.3	43-0	51	49	10	29	358-17.9
TOTAL	S 117-94	3040/26.0	391-966	.405	149-438	.340	213-259	.822	385-3.3	229-3	215	223	40	121	1144-9.8





Top Performances

Points Season: 6, twice Career:

Rebounds Season: 7, vs. UNO, 12/22/24 Career:

Field Goals Made Season: 3, at Texas A&M, 1/18/25 Career:

3 PT FG Made Season: 1, vs. Stetson, 12/17/24 Career:

Free Throws Made Season: 2, four times Career:

Assists Season: 3, vs. ULM, 11/6/24 Career:

Blocks Season: 3, twice

Career: Steals

Season: 1, five times

Minutes Played

Season: 23, twice

Top Career Scoring Games

1. 6, at Texas A&M -- 1/18/25 6, at Ole Miss -- 1/11/25

- 3. 5, vs. Stetson -- 12/17/24
- 5, vs. Florida State -- 12/3/24
- 5. 4, vs. Miss. Valley -- 12/29/24 4, vs. UNO -- 12/22/24
- 4, vs. FGCU -- 12/8/24
- 8. 3, vs. Northwestern State -- 11/29/24
- 9. 2, seven times

ROBERT MILLER III

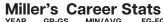
Forward • 6-10 • 220 • Freshman • HS • Houston, Texas (Pasadena Memorial)

Miller's Freshman Season (2024-25)

Had his best game of the young season against Florida State (12/3), coming in to play 15 minutes with five points and four rebounds ... Continues to improve as he played double figure minutes off the bench for the fourth straight game and equals his season high with five points, including his first college three pointer vs. Stetson (12/17) ... May have played his best game of the season against UNO (12/22), with seven rebounds, three blocks and a +/- total of +29 ... Season high 6 points in eight minutes at Ole Miss (1/11) ... Six points again at A&M (1/18).

Miller's Game-by-Game Statistics

OPPONENT	MIN	FG	3FG	FT	REB	PF/D	Α	то	BLK	STL	PTS	+/-
ULM	23	1-5	0-3	0-0	1	1	3	0	1	1	2	+23
Alabama State	13	1-1	0-0	0-0	3	1	2	0	2	0	2	-1
at Kansas State	8	0-4	0-4	0-0	0	3	1	0	0	0	0	+9
Charleston Southern	18	0-2	0-2	2-2	4	1	0	0	0	0	2	+2
vs. Pittsburgh (Greenbrier)	6	0-2	0-1	0-0	0	2	0	0	0	0	0	-11
vs. UCF (Greenbrier)	9	0-0	0-0	0-0	2	1	0	1	0	0	0	-14
Northwestern State	5	1-1	0-0	1-2	2	0	0	0	1	1	3	+4
Florida State (SEC/ACC)	15	2-2	0-0	1-2	4	1	0	0	1	0	5	-3
Florida Gulf Coast	14	2-4	0-1	0-0	3	0	0	0	1	0	4	-1
vs. SMU (Frisco, Texas)	10	1-2	0-0	0-0	1	2	0	1	1	0	2	+8
Stetson	15	1-2	1-1	2-2	1	1	2	0	3	1	5	+21
UNO	18	1-1	0-0	2-2	7	5-1	1	0	3	0	4	+29
Mississippi Valley	17	2-2	0-0	0-1	6	1	1	0	2	0	4	+33
Vanderbilt	19	1-1	0-0	0-0	1	4	0	1	1	0	2	+5
at Missouri	4	0-1	0-0	0-0	0	0	0	0	0	0	0	-11
at Ole Miss	8	2-2	0-0	2-2	2	4	1	0	0	1	6	+11
Arkansas	9	0-0	0-0	0-0	1	2	0	1	1	0	0	-3
at Texas A&M	23	3-3	0-0	0-0	3	2	0	0	1	1	6	-8
at Alabama	13	1-1	0-0	0-0	2	2	0	0	0	0	2	-2
vs. Auburn	15	1-2	0-0	0-0	5	1	2	1	2	0	2	-2
vs. Texas												
at Georgia												
vs. Ole Miss												
at Arkansas												
at Oklahoma												
vs. South Carolina												
vs. Florida												
vs. Tennessee												
at Mississippi State												
at Kentucky												
vs. Texas A&M												
SEC Tournament (Nashville)											



I VIIII C			Caro												
YEAR	GP-GS	MIN/AVG	FG-FGA	PCT.	3FG-FGA	PCT.	FT-FTA	PCT.	REBAVG	PF-FO	AST	то	BLK	STL	PTS-AVG.
24-25	20-5	262/13.1	20-38	.526	1-12	.083	10-13	.769	48-2.4	34-1	13	5	20	5	51-2.6
TOTAL	S 20-5	262/13.1	20-38	.526	1-12	.083	10-13	.769	48-2.4	34-1	13	5	20	5	51-2.6





Boyde's Junior Season (2024-25)

Boyde's Game-by-Game Statistics

Forward · 7-0 · 245 · Junior · JC · Monchy, St. Lucia (McCook CC-Neb.)

Finally cleared right after first of December after a Dec. 2023 ACL injury ... Returned to play in later moments of FGCU game (12/8) ... Scored his first points as a Tiger against Mississippi Valley (12/29).

	2024-25	U											
	OPPONENT	MIN	FG	3FG	FT	REB	PF/D	Α	то	BLK	STL	PTS	+/-
	ULM	DND -	- injury										
	Alabama State	DND -	- injury										
	at Kansas State	DND -	- injury										
0.004	Charleston Southern	DND -	- injury										
9/24	vs. Pittsburgh (Greenbrier)	DND -	- injury										
	vs. UCF (Greenbrier)	DND -	- injury										
	Northwestern State	DND -	- injury										
9/24	Florida State (SEC/ACC)	DND -	- injury										
0/21	Florida Gulf Coast	1	0-0	0-0	0-0	0	0	0	0	0	0	0	-3
	vs. SMU (Frisco, Texas)	DNP -	- Coach	's Decis	ion								
	Stetson	3	0-1	0-0	0-0	0	0	0	1	0	0	0	1
9/24	UNO	DNP -	- Coach	's Decis	ion								
	Mississippi Valley	5	3-3	0-0	0-0	1	1	0	0	0	0	6	+2
	Vanderbilt	DNP -	- Coach	's Decis	ion								
	at Missouri	DNP -	- Coach	's Decis	ion								
	at Ole Miss	DNP -	- Coach	's Decis	ion								
	Arkansas	DNP -	- Coach	's Decis	ion								
	at Texas A&M	DNP -	- Coach	's Decis	ion								
	at Alabama	DNP -	- Coach	's Decis	ion								
	vs. Auburn	DNP -	- Coach	's Decis	ion								
	vs. Texas												
	at Georgia												
	vs. Ole Miss												
	at Arkansas												
	at Oklahoma												
	vs. South Carolina												
	vs. Florida												
	vs. Tennessee												
	at Mississippi State												
	at Kentucky												
	vs. Texas A&M												
	SEC Tournament (Nashville)											

Top Performances Points

Season: 6, vs. Miss. Valley Career:

Rebounds	
Season:	1, vs. Miss. Valley, 12/29/24
Career:	

Field Goals Made Season: 3, vs. Miss. Valley Career:

3 PT FG Made

Season: Career:

Free Throws Made

Season: Career:

Assists

Season: Career:

Blocks Season:

Career:

Steals: Season:

Career:

Minutes Played

5, vs. Miss. Valley, 12/29/24 Season:

Top Career Scoring Games 1. 6 -- vs. Miss. Valley, 12/29/24

Bovde's Career Stats

YEAR	GP-GS	MIN/AVG	FG-FGA	PCT.	3FG-FGA	PCT.	FT-FTA	PCT.	REBAVG	PF-FO	AST	то	BLK	STL	PTS-AVG.
24-25	3-0	9/3.1	3-4	.750	0-0	.000	0-0	.000	1-0.3	1-0	0	1	0	0	6-2.0
TOTAL	S 3-0	9/3.1	3-4	.750	0-0	.000	0-0	.000	1-0.3	1-0	0	1	0	0	6-2.0





Freshman Season (2024-25)

Green's Game-by-Game Statistics

Forward · 6-7 · 245 · Freshman · HS · Jackson, Louisiana (Zachary HS)



Top Performances

Points Season: 2, twice Career:

Rebounds

Season:	3, twice
Career:	

Field Goals Made

Season: 1, twice Career:

3 PT FG Made

Season: Career:

Free Throws Made

Season: Career:

Assists

Season: Career:

Blocks Season: 1, at Alabama, 1/25/25 Career:

Steals

Season:

Career:

Minutes Played

Season 9, twice

Top Career Scoring Games

1. 2 -- vs. Auburn, 1/29/25

2 -- at Alabama, 1/25/25

OPPONENT	MIN	FG	3FG	FT	REB	PF/D	Α	то	BLK	STL	PTS	+/-
ULM												
Alabama State												
at Kansas State												
Charleston Southern												
vs. Pittsburgh (Greenbrier)												
vs. UCF/Wisconsin (Greent	orier)											
Northwestern State												
Florida State (SEC/ACC)												
Florida Gulf Coast												
vs. SMU (Frisco, Texas)												
Stetson												
UNO												
Mississippi Valley												
Vanderbilt												
at Missouri												
at Ole Miss												
Arkansas	At Ga	me D	ND									
at Texas A&M	DNP	Coach	n's Decisi	on								
at Alabama	9	1-2	0-0	0-0	3	1	0	1	1	0	2	-3
vs. Auburn	9	1-5	0-3	0-0	3	0	0	1	0	0	2	-9
vs. Texas												
at Georgia												
vs. Ole Miss												
at Arkansas												
at Oklahoma												
vs. South Carolina												
vs. Florida												
vs. Tennessee												
at Mississippi State												
at Kentucky												
vs. Texas A&M												
SEC Tournament (Nashville	e)											

LSU football TE/WR begin individual drills with basketball team, Jan. 9 ... Moved into 5-of-5 drills, Jan. 13 ... Made his debut at Alabama (1/25) playing nine minutes ... Had a spectacular block, rebound and dunk in the first half of the game (1/25).

Green's Career Stats

YEAR	GP-GS	MIN/AVG	FG-FGA	PCT.	3FG-FGA	PCT.	FT-FTA	PCT.	REBAVG	PF-FO	AST	то	BLK	STL	PTS-AVG.
24-25	2-0	18/9.1	2-7	.286	0-3	.000	0-0	.000	6-3.0	1-0	0	2	1	0	4-2.0
TOTAL	S 2-0	18/9.1	2-7	.286	0-3	.000	0-0	.000	6-3.0	1-0	0	2	1	0	4-2.0





Top Perfe	ormances
Season:	18, vs. FGCU, 12/8/24
Career:	18, vs. FGCU, 12/8/24
Rebounds	
Season:	10, vs. Arkansas, 1/14/25
Career:	10, vs. Arkansas, 1/14/25
Field Goals Ma	
Season:	8, vs. FGCU, 12/8/24
Career:	8, vs. FGCU, 12/8/24
3 PT FG Made	
Season:	1, twice
Career:	1, three times
Free Throws M	
Season:	3, twice
Career:	6, at Alabama, 2/5/22
Assists	
Season:	2, at Missouri, 1/7/25
Career:	3, vs. Robert Morris, 11/12/21
Blocks	
Season:	4, twice
Career:	4, three times
Steals:	
Season:	2, twice
Career:	2, twice
Minutes Playe	
Season:	32, vs. Ole Miss, 1/11/25
	er Scoring Games
1. 18 vs. FGCU	, 12/8/24

2 15, vs. Miss. Vallev. 12/29/24

	···, · ········, · ·····, · ·······
З.	14. at Ole Miss. 1/11/25
	14 vs Robert Morris 11/20/21

		-
5	12 at Alabama State, 11/14/24	

- 12 vs North Florida, 11/26/21 7. 11, at Alabama, 1/25/25
- 11. at Missouri, 1/7/25
- 11, vs. Mississippi Valley, 11/6/23 10. 10, at Alabama, 2/5/22

454/18.9

850/11.2

70-112

117-204

.625

.574

4-18

4-24

.222

.167

26-37

57-79

AT LSU 24-12

TOTALS 76-14

Collins' Career Stats GP-GS YEAR MIN/AVG FG-FGA PCT. 3FG-FGA PCT. FT-FTA PCT. REB.-AVG PF-FO AST то BLK STL PTS-AVG. AT KENTUCKY 21-22 27-1 198/7.3 30-52 .577 0-3 .000 18-21 .857 55-2.0 33-0 4 16 20 6 78-2.9 23-24 25-1 198/7.9 17-40 .425 0-3 .000 13-21 .619 47-1.9 33-1 4 18 10 6 47-1.9 AT LSU 6-0 23-24 62/10.3 10-16 .625 1-2 .500 5-6 .833 13-2.2 10-0 0 3 26-4.3 1 4 24-25 18-12 392/21.8 60-96 .625 3-16 .188 21-31 .677 80-4.4 41-1 8 17 32 11 144-8.0

.703

.722

93-3.9

195-2.6

51-1

117-2

8

16

18

52

36

66

14

26

170-7.1

295-3.9

DAIMION COLLINS


Forward · 6-9 · 200 · Junior · 1L · Atlanta, Texas (Kentucky)

Collins' Sophomore Season (2024-25):

Had the best game of his return from injury of a season ago and maybe the best game of his LSU career at Kansas State (11/14) with 12 points, hitting all five field goal attempts. (career high for makes) ... Injured the same shoulder he had surgery on in the Pittsburgh game (11/22) ... Returned to play 18 minutes with four points and four blocks agianst Florida State (12/3) ... In his first LSU start, hits eight field goals including a three-pointer in scoring 18 points with three blocks against FGCU (12/8) ... 4-4 from the floor with nine points, seven boards against Stetson (12/17) ... Made 6-of-7 field goals in scoring 15 against Miss. Valley (12/29) ... Solid game at Ole Miss (1/11) making 6-of-8 field goals for 14 points with four offensive boards ... Career high rebounding total of 10 in win over Arkansas (1/14) ... Posted his sixth double figure scoring game at Alabama (1/25).

Collins' Game-by-Game Statistics

OPPONENT MIN FG 3FG FT REB PF/D A TO BLK STL PTS +/- ULM 17 1-2 0-0 0-0 4 1 0 2 0 2 +12 Alabama State 16 2-3 0-0 0-0 3 3 0 1 1 4 +11 at Kansas State 22 5-5 0-0 2-2 3 3 0 0 0 1 12 +3 Charleston Southern 22 2-6 0-1 1-2 7 1 1 3 0 5 -3 vs. Vs. CIC (Greenbrier) DND-injury V V V V V V V 4 +6 Florida State (SEC/ACC) 18 2-2 0-0 0 3 5 5-1 0 5 2 0 9 +14 Statson 22 4 </th <th>2024-25</th> <th></th>	2024-25												
Alabama State 16 2-3 0-0 0-0 3 3 0 1 2 1 4 +11 at Kansas State 22 5-5 0-0 2-2 3 3 0 1 1 2 1 4 +11 at Kansas State 22 5-5 0-0 2-2 3 3 0 0 0 1 12 +3 Charleston Southern 22 2-6 0-1 1-2 7 1 1 1 3 0 5 -3 vs. Pittsburgh (Greenbrier) DNDinjury	OPPONENT	MIN	FG	3FG	FT	REB	PF/D	Α	то	BLK	STL	PTS	+/-
at Kansas State 22 5-5 0-0 2-2 3 3 0 0 0 1 12 +3 Charleston Southern 22 2-6 0-1 1-2 7 1 1 1 1 3 0 5 -3 vs. Pittsburgh (Greenbrier) 8 0-2 0-1 2-2 4 0 0 0 0 0 0 0 2 -5 vs. UCF (Greenbrier) DNDinjury Northwestern State DNDinjury Northwestern State DNDinjury Vorthoestern State DNDinjury Vorthoestern State DNDinjury Northwestern State DNDinjury Vorthoestern State DNDinjury Northwestern State DNDinjury No 6 12 7 6-70 0-0 3-4 6 1 1 1 1 1 2 15 +300 Northwestern 26 4-6 1-1 2-2 4 2 0 0 0 0 1 1 14 -23 Arkansas 30 2-2 0-0 3-4 10 0 1 1 1 4 17 +77 At Texas A&M 17 1-3 0-1 2-2 1 4 1 1 0 1 0 4 -3 at Alabama 27 5-10 0-2 1-1 5 2 1 2 1 1 1 11 -4 Vs. Auburn 25 2-3 1-2 0-0 2 1 0 0 3 3 1 5 -11 Vs. Texas at Oklahoma Vs. Solth Carolina Vs. Solth Carolina Vs. Florida Vs. Texas A&M	ULM	17	1-2	0-0	0-0	4	1	0	0	2	0	2	+12
Charleston Southern 22 2-6 0-1 1-2 7 1 1 1 3 0 5 3 vs. Pittsburgh (Greenbrier) NDinjury DNDinjury DNDinjury VS VS VCF (Greenbrier) DNDinjury Florida State (SEC/ACC) 18 2-2 0-0 0-0 3 4 0 0 4 1 4 +6 Florida Gulf Coast 24 8-13 1-3 1-1 5 2 0 2 2 9 +24 UNO 18 4-8 0-1 0-1 2 3 1 1 2 15 +30 Vanderbit 19 6-7 0-0 3-4 6 1 1 1 0 4 -11 at Missouri 26 4-6 1-1 2-3 5 4 2 1 1 0 1 +1 at Ole Miss 32 6-8 0-1 2-2 4 2 0 0 1 14 -23 Vanderbit	Alabama State	16	2-3	0-0	0-0	3	3	0	1	2	1	4	+11
Sinstead Li C-2 0-1 2-2 4 0 0 0 0 0 2 -5 vs. Pittsburgh (Greenbrier) DNDinjury DNDinjury - - - - - - - -5 Vs. UCF (Greenbrier) DNDinjury - - - - - - - - - - - -5 Vs. UCF (Greenbrier) DNDinjury -	at Kansas State		5-5	0-0		3	3	0	0	-	•	12	
vs. UCF (Greenbrier) DNDinjury DNDinjury Northwestern State DNDinjury Florida State (SEC/ACC) 18 2-2 0-0 0-0 3 4 0 0 4 1 4 +6 Florida State (SEC/ACC) 18 2-2 0-0 0-0 3 4 0 0 4 1 4 +6 Florida Gulf Coast 24 8-13 1-3 1-1 5 2 0 2 3 0 18 +13 vs. SMU (Frisco, Texas) 30 4-8 0-3 1-3 5 5-1 0 5 2 0 9 -14 Stetson 22 4-4 0-0 1-2 7 2 0 2 0 8 -9 Mississippi Valley 17 6-7 0-0 3-4 6 1 1 1 0 4 -11 at Missouri 26 4-6 1-1 2-3 5 4 2 1 1 0 4 -3 a	Charleston Southern	22	2-6	0-1	1-2	7	1	1	1	3	0	5	-3
Northwestern State DNDinjury Florida State (SEC/ACC) 18 2-2 0-0 0-0 3 4 0 0 4 1 4 +6 Florida Gulf Coast 24 8-13 1-3 1-1 5 2 0 2 3 0 18 +13 vs. SMU (Frisco, Texas) 30 4-8 0-3 1-3 5 5-1 0 5 2 0 9 -14 Stetson 22 4-4 0-0 1-2 7 2 0 2 2 2 9 +24 UNO 18 4-8 0-1 0-1 2 3 1 0 2 0 8 -9 Mississispipi Valley 17 6-7 0-0 3-4 6 1 1 1 1 1 1 1 1 1 1 1 1 1 1 1 1 1 1 1	vs. Pittsburgh (Greenbrier)	8	0-2	0-1	2-2	4	0	0	0	0	0	2	-5
Florida State (SEC/ACC) 18 2-2 0-0 0-0 3 4 0 0 4 1 4 +6 Florida Gulf Coast 24 8-13 1-3 1-1 5 2 0 2 3 0 18 +13 vs. SMU (Frisco, Texas) 30 4-8 0-3 1-3 5 5-1 0 5 2 0 9 -14 Stetson 22 4-4 0-0 1-2 7 2 0 2 2 9 +24 UNO 18 4-8 0-1 0-1 2 3 1 0 2 15 +30 Vanderbilt 19 2-4 0-0 0-2 4 3 0 1 1 0 4 -11 at Missouri 26 4-6 1-1 2-3 5 4 2 1 1 0 11 +1 at Missouri 32 6-8 0-1 2-2 4 1 0 1 14 1 7	vs. UCF (Greenbrier)												
Florida Gulf Coast 24 8-13 1-3 5 2 0 2 3 0 18 +13 vs. SMU (Frisco, Texas) 30 4-8 0-3 1-3 5 5-1 0 5 2 0 9 -14 Stetson 22 4-4 0-0 1-2 7 2 0 2 2 2 9 +24 UNO 18 4-8 0-1 0-1 2 3 1 0 2 0 8 -9 Mississippi Valley 17 6-7 0-0 3-4 6 1 1 1 1 2 15 +30 Vanderbilt 19 2-4 0-0 0-2 4 3 0 1 1 0 11 +11 at Mississipi Valley 17 6-7 0-0 3-4 10 0 1 1 4 -11 at Mississi 32 6-8 0-1 2-2 4 2 0 0 1 14 -11 <td< td=""><td>Northwestern State</td><td></td><td>njury</td><td></td><td></td><td></td><td></td><td></td><td></td><td></td><td></td><td></td><td></td></td<>	Northwestern State		njury										
vs. SMU (Frisco, Texas) 30 4-8 0-3 1-3 5 5-1 0 5 2 0 9 -14 Stetson 22 4-4 0-0 1-2 7 2 0 2 2 2 9 +24 UNO 18 4-8 0-1 0-1 2 3 1 0 2 0 8 -9 Mississispipi Valley 17 6-7 0-0 3-4 6 1 1 1 1 2 15 +30 Vanderbilt 19 2-4 0-0 0-2 4 3 0 1 1 0 4 -11 at Missouri 26 4-6 1-1 2-3 5 4 2 1 1 0 11 +1 at Missouri 26 4-6 1-1 2-3 5 4 2 1 1 0 11 +1 4 -23 Arkansas 30 2-2 0-0 3-4 10 0 1 0 <td>Florida State (SEC/ACC)</td> <td>18</td> <td>2-2</td> <td>0-0</td> <td>0-0</td> <td>3</td> <td></td> <td>0</td> <td>0</td> <td></td> <td>1</td> <td>4</td> <td>+6</td>	Florida State (SEC/ACC)	18	2-2	0-0	0-0	3		0	0		1	4	+6
Statison 22 4-4 0-0 1-2 7 2 0 2 2 9 +24 UNO 18 4-8 0-1 0-1 2 3 1 0 2 0 8 -9 Mississippi Valley 17 6-7 0-0 3-4 6 1 1 1 1 2 15 +30 Vanderbilt 19 2-4 0-0 0-2 4 3 0 1 1 0 4 -11 at Missouri 26 4-6 1-1 2-3 5 4 2 1 1 0 11 +1 at Missouri 26 4-6 1-1 2-3 5 4 2 1 1 0 11 +1 at Missouri 26 4-6 1-1 2-3 5 4 2 1 1 0 11 +23 Arkansas 30 2-2 0-0 3-4 10 0 1 1 4 -3 a	Florida Gulf Coast		8-13	1-3			-	-			-	18	+13
UNO 18 4-8 0-1 0-1 2 3 1 0 2 0 8 -9 Mississippi Valley 17 6-7 0-0 3-4 6 1 1 1 1 1 2 15 +30 Vanderbilt 19 2-4 0-0 0-2 4 3 0 1 1 0 4 -11 at Missouri 26 4-6 1-1 2-3 5 4 2 1 1 0 11 +1 at Ole Miss 32 6-8 0-1 2-2 4 2 0 0 0 1 1 14 -23 Arkansas 30 2-2 0-0 3-4 10 0 1 1 4 1 7 +7 at Texas A&M 17 1-3 0-1 2-2 1 4 1 0 1 0 4 -3 at Alabama 27 5-10 0-2 1-1 5 2 1 2 1 1 1 1 -4 vs. Auburn 25 2-3 1-2 0-0 2 1 0 0 3 1 5 -11 vs. Texas at Georgia vs. Ole Miss at Arkansas at Arkansa	,					•	• •	-	•	-	•	-	
Mississippi Valley 17 6-7 0-0 3-4 6 1 <th1< th=""> 1 1 1<!--</td--><td></td><td></td><td></td><td></td><td></td><td>•</td><td>-</td><td>-</td><td></td><td></td><td>_</td><td>-</td><td></td></th1<>						•	-	-			_	-	
Vanderbilt 19 2-4 0-0 0-2 4 3 0 1 1 0 4 -11 at Missouri 26 4-6 1-1 2-3 5 4 2 1 1 0 11 +1 +1 at Missouri 26 4-6 1-1 2-3 5 4 2 1 1 0 11 +1 +1 at Missouri 26 4-6 1-1 2-3 5 4 2 1 1 0 11 +1 +1 at Missouri 26 4-6 1-1 2-3 5 4 2 1 1 0 11 +1 +1 -1 -1 -1 -1 -1 -23 -3 -1 2-2 1 4 1 0 1 0 4 -3 -3 -3 at Alabama 27 5-10 0-2 1-1 5 2 1 2 1 1 11 -4 -3 -11 vs. Alabama 25 2-3 1-2 0-0 2				- ·			3	1	0	2	-		
at Missouri 26 4-6 1-1 2-3 5 4 2 1 1 0 11 +1 at Ole Miss 32 6-8 0-1 2-2 4 2 0 0 0 1 14 -23 Arkansas 30 2-2 0-0 3-4 10 0 1 1 4 1 7 +7 at Texas A&M 17 1-3 0-1 2-2 1 4 1 0 1 0 4 -3 at Alabama 27 5-10 0-2 1-1 5 2 1 2 1 1 11 -4 vs. Auburn 25 2-3 1-2 0-0 2 1 0 0 3 1 5 -11 vs. Texas at Arkansas - - - 0 0 3 1 5 -11 vs. Ole Miss - - - - - - - - - - - -						•	•		•		-		
at Ole Miss 32 6-8 0-1 2-2 4 2 0 0 1 14 -23 Arkansas 30 2-2 0-0 3-4 10 0 1 1 4 1 7 +7 at Texas A&M 17 1-3 0-1 2-2 1 4 1 0 1 0 4 -3 at Alabama 27 5-10 0-2 1-1 5 2 1 2 1 1 11 -4 -3 at Alabama 27 5-10 0-2 1-1 5 2 1 2 1 1 11 -4 vs. Auburn 25 2-3 1-2 0-0 2 1 0 0 3 1 5 -11 vs. Texas at						•	-	-	· ·		•	-	
Arkansas 30 2-2 0-0 3-4 10 0 1 1 4 1 7 +7 at Texas A&M 17 1-3 0-1 2-2 1 4 1 0 4 -3 at Alabama 27 5-10 0-2 1-1 5 2 1 2 1 11 14 4 -4 -3 at Alabama 27 5-10 0-2 1-1 5 2 1 2 1 1 11 -4 -4 vs. Auburn 25 2-3 1-2 0-0 2 1 0 0 3 1 5 -11 vs. Auburn 25 2-3 1-2 0-0 2 1 0 0 3 1 5 -11 vs. Texas at Arkansas						-	-		•		0		
at Texas A&M 17 1-3 0-1 2-2 1 4 1 0 1 0 4 -3 at Alabama 27 5-10 0-2 1-1 5 2 1 2 1 1 11 -4 vs. Auburn 25 2-3 1-2 0-0 2 1 0 0 3 1 5 -11 vs. Auburn 25 2-3 1-2 0-0 2 1 0 0 3 1 5 -11 vs. Texas				÷ .			-	0	· ·	•			
at Alabama 27 5-10 0-2 1-1 5 2 1 2 1 1 11 -4 vs. Auburn 25 2-3 1-2 0-0 2 1 0 0 3 1 5 -11 vs. Auburn 25 2-3 1-2 0-0 2 1 0 0 3 1 5 -11 vs. Texas						10	0	•	1	· ·	•	7	
at Astronum 25 2-3 1-2 0-0 2 1 0 0 3 1 5 -11 vs. Texas at Georgia vs. Ole Miss -	at Texas A&M			- ·		•	-	1	-	1	0	-	-3
vs. Texas at Georgia vs. Ole Miss at Arkansas at Oklahoma vs. South Carolina vs. Florida vs. Florida vs. Florida vs. Tennessee at Mississippi State at Kentucky vs. Texas A&M						•	-		2				
at Georgia vs. Ole Miss at Arkansas at Oklahoma vs. South Carolina vs. Florida vs. Florida vs. Tennessee at Mississippi State at Kentucky vs. Texas A&M		25	2-3	1-2	0-0	2	1	0	0	3	1	5	-11
vs. Ole Miss at Arkansas at Oklahoma vs. South Carolina vs. Florida vs. Tennessee at Mississippi State at Kentucky vs. Texas A&M	vs. Texas												
at Arkansas at Oklahoma vs. South Carolina vs. Florida vs. Tennessee at Mississippi State at Kentucky vs. Texas A&M	0												
at Oklahoma vs. South Carolina vs. Florida vs. Tennessee at Mississippi State at Kentucky vs. Texas A&M													
vs. South Carolina vs. Florida vs. Tennessee at Mississippi State at Kentucky vs. Texas A&M	at Arkansas												
vs. Florida vs. Tennessee at Mississippi State at Kentucky vs. Texas A&M													
vs. Tennessee at Mississippi State at Kentucky vs. Texas A&M													
at Mississippi State at Kentucky vs. Texas A&M													
at Kentucky vs. Texas A&M													
vs. Texas Á&M													
	,												
SEC Tournament (Nashville)													
	SEC Tournament (Nashville)											





Forward · 6-8 · 220 · Freshman (RS) · HS · New Orleans, Louisiana (Link Academy--MO.)



Top Performances

 Points

 Season:
 13, vs. UNO, 12/17/24

 Career:
 13, vs. UNO, 12/17/24

 Rebounds

 Season:
 18, at Alabama, 1/25/25

 Career:
 18, at Alabama, 1/25/25

Field Goals Made Season: 6, three times Career:

3 PT FG Made

Season: Career:

Free Throws Made

Season: 4, twice Career:

Assists

Season:	2, twice
Career:	

Blocks Season: 5, vs. N'western St., 11/29/24 Career:

Steals

Season: 3, vs. UCF, 11/24/24 Career:

Minutes Played

Season: 31, vs. SMU, 12/14/24

Top Career Scoring Games

1	13 vs. Stetson, 12/17/24
2.	12 at Alabama, 1/25/25
	12 vs. Vanderbilt, 1/4/25
	12 vs. UNO, 12/22/24
	12 vs. FGCU, 12/8/24
6.	9 vs. Northwestern State, 11/29/24
7.	8 vs. Mississippi Valley, 12/29/24
	8 vs. UCF, 11/24/24
	8 vs. Charleston Southern, 11/19/24
10.	7 at Missouri, 1/7/25

Chest's Freshman Season (2024-25)

Chest with a monster game, grabbing 13 rebounds to go with five points in the win at Alabama State (11/14) ... Against Charleston Southern (11/19), it was some big scoring oportunities in the second half as he scored eight points with six boards ... Played 27 minutes in his first start as a Tiger against UCF (11/24), scored 8 points with six rebounds ... Chest had a near double double against Northwestern State (11/29), 9 points, 10 rebounds, also 5 blocks ... Puts a third double digit rebound game on the board with 10 rebounds vs. Florida State (12/3) ... Flrst college double double vs. FGCU with 12 points-12 rebounds (12/8) ... Became the first LSU player with four straight double figure rebound games since Ben Simmons in 2016 ... Made it five straight double figure rebound games against Stetson with 10 boards (12/17) ... Also a season high scoring of 13 points, second double double ... Third double double and sixth consecutive game with double figure boards against UNO (12/22) ... Flinshed game at Alabama with 18 rebounds, the most by an LSU player since Darius Days had 18 vs. LA Tech in Dec. 2021 .. Fourth double double with 12 points, 18 rebounds (1/25).

Chest's Game-by-Game Statistics

2024-25												
OPPONENT	MIN	FG	3FG	FT	REB	PF/D	Α	то	BLK	STL	PTS	+/-
ULM	3	0-0	0-0	0-0	0	0	0	1	0	0	0	-3
Alabama State			s Decisio									
at Kansas State	21	2-4	0-0	1-2	13	1	0	2	1	0	5	+9
Charleston Southern	22	3-3	0-0	2-2	6	1	0	1	2	2	8	+7
vs. Pittsburgh (Greenbrier)	20	3-7	0-0	0-0	8	3	1	1	0	0	6	-2
vs. UCF (Greenbrier)	27	3-4	0-0	2-2	6	5-1	0	0	1	3	8	+8
Northwestern State	30	3-4	0-0	3-4	10	1	2	3	5	1	9	+17
Florida State (SEC/ACC)	23	2-2	0-0	0-4	10	4	1	1	0	1	4	+4
Florida Gulf Coast	30	6-7	0-0	0-0	12	0	1	4	1	1	12	+13
vs. SMU (Frisco, Texas)	31	3-8	0-0	0-0	11	3	1	0	1	2	6	+1
Stetson	20	6-9	0-0	1-1	10	1	0	1	0	0	13	+14
UNO	22	6-7	0-0	0-4	10	2	1	2	1	0	12	+1
Mississippi Valley	18	4-5	0-0	0-2	4	1	3	0	0	1	8	+27
Vanderbilt	29	4-6	0-0	4-5	5	3	2	0	1	2	12	-7
at Missouri	18	2-2	0-0	3-4	2	4	1	1	1	0	7	-10
at Ole Miss	10	0-0	0-0	0-0	1	0	1	2	1	0	0	-11
Arkansas	14	1-5	0-0	0-0	6	1	0	1	3	0	2	-6
at Texas A&M	13	0-0	0-0	0-0	3	4	0	1	1	0	0	-8
at Alabama	28	4-9	0-0	4-8	18	2	1	1	3	2	12	-3
vs. Auburn	19	3-5	0-0	0-1	7	2	0	2	3	0	6	-3
vs. Texas												
at Georgia												
vs. Ole Miss												
at Arkansas												
at Oklahoma												
vs. South Carolina												
vs. Florida												
vs. Tennessee												
at Mississippi State												
at Kentucky												
vs. Texas A&M												
SEC Tournament (Nashville))											

Che	st's C	areer S	Stats												
YEAR	GP-GS	MIN/AVG	FG-FGA	PCT.	3FG-FGA	PCT.	FT-FTA	PCT.	REBAVG	PF-FO	AST	то	BLK	STL	PTS-AVG.
24-25	19-15	401/21.1	55-87	.632	0-0	.000	20-39	.513	142-7.5	38-1	15	24	25	15	130-6.8
TOTAL	S 19-15	401/21.1	55-87	.632	0-0	.000	20-39	.513	142-7.5	38-1	15	24	25	15	130-6.8





Guard - 6-3 - 185 - 5th Year Senior - 1L - Austin, Texas (Colorado State)



Top Performances Points Season: Career: 2, at Colorado, 12/8/22 Rebounds 1, vs. N'western St., 11/29/24 Season: 1, vs. N'western St., 11/29/4 Career: **Field Goals Made** Season: Career: 1, at Colorado, 12-8-22 3 PT FG Made Season: Career: **Free Throws Made** Season: Career: Assists 1, vs. Miss. Valley, 12/29/24 Season: 1, twice Career: Blocks Season: Career: Steals Season: Career: **Minutes Played** Season: 2, twice **Top Career Scoring Games** 1. 2,, at Colorado, 12/8/22

Young's 5th Year Senior Season (2024-25)

Young's Game-by-Game Statistics

OPPONENT	MIN	FG	3FG	FT	REB	PF/D	Α	то	BLK	STL	PTS	+/-
ULM	1	0-0	0-0	0-0	0	0	0	0	0	0	0	3
Alabama State	DNP-0	Coach's	Decision									
at Kansas State	DNP-0	Coach's	Decision									
Charleston Southern	DNP-0	Coach's	Decision									
vs. Pittsburgh (Greenbrier)	DNP-0	Coach's	Decision									
vs. UCF (Greenbrier)	DNP-0	Coach's	Decision									
Northwestern State	1	0-0	0-0	0-0	1	0	0	1	0	0	0	-2
Florida State (SEC/ACC)	DND-i	njury										
Florida Gulf Coast	1	0-0	0-0	0-0	0	0	0	0	0	0	0	-4
vs. SMU (Frisco, Texas)	DNP -	Coach'	s Decisior	۱								
Stetson	2	0-1	0-0	0-0	0	0	0	0	0	0	0	-2
UNO	1	0-0	0-0	0-0	0	0	0	0	0	0	0	-2
Mississippi Valley	2	0-1	0-1	0-0	0	0	1	0	0	0	0	0
Vanderbilt	DNP -	Coach'	s Decisior	ר								
at Missouri	DNP -	Coach'	s Decisior	ר								
at Ole Miss	DNP -	Coach'	s Decisior	ר								
Arkansas	DNP -	Coach'	s Decisior	ר								
at Texas A&M	DNP -	Coach'	s Decisior	ר								
at Alabama	DNP -	Coach'	s Decisior	ר								
vs. Auburn	DNP -	Coach'	s Decisior	ר								
vs. Texas												
at Georgia												
vs. Ole Miss												
at Arkansas												
at Oklahoma												
vs. South Carolina												
vs. Florida												
vs. Tennessee												
at Mississippi State												
at Kentucky												
vs. Texas Á&M												
SEC Tournament (Nashville)											

Young's Career Stats															
YEAR	GP-GS	MIN/AVG	FG-FGA	PCT.	3FG-FGA	PCT.	FT-FTA	PCT.	REBAVG	PF-FO	AST	то	BLK	STL	PTS-AVG.
AT COLO	RADO ST	ATE													
20-21	7-0	9/1.3	0-1	.000	0-1	.000	0-0	.000	0-0.0	1-0	0	1	0	0	0-0.0
21-22	4-0	4/1.0	0-0	.000	0-0	.000	0-0	.000	0-0.0	0-0	0	0	0	0	0-0.0
22-23	11-0	33/3.0	1-9	.111	0-3	.000	0-0	.000	0-0.0	0-0	1-0	2	1	0	2-0.2
AT LSU															
23-24	2-0	2/1.2	0-0	.000	0-0	.000	0-0	.000	0-0.0	1-0	0	1	0	0	0-0.0
24-25	6-0	8/1.3	0-1	.000	0-0	.000	0-0	.000	1-0.2	0-0	1	1	0	0	0-0.0
AT LSU	8-0	11/1.3	0-2	.000	0-1	.000	0-0	.000	1-0.1	1-0	1	2	0	0	0-0.0
TOTALS	30-0	56/1.9	1-12	.083	0-5	.000	0-0	.000	1-0.0	3-0	3	4	0	0	2-0.1



DEREK Fountain

Forward · 6-10 · 220 · 5th year Senior · 2L · Holly Springs, Mississippi (Miss. State)

20

Points	
Season:	7, vs. Miss. Valley, 12/29/24
Career:	26, vs. Alabama, 2/4/23
Rebounds	
Season:	7, twice
Career:	14, vs. NCCU, 12/13/22
Field Goals	Made
Season:	3, vs. Miss. Valley, 12/29/24
Career:	8, vs. LSU, 2/10/21
3 PT FG Ma	de
Season:	1, twice
Career:	4, vs. LSU, 2/10/21
Free Throw	vs Made
Season:	6, vs. Arkansas, 1/14/25
Career:	12, vs. Alabama, 2/4/23
Assists	
Season:	3, vs. Stetson, 12/17/24
Career:	3, four times
	o, rour arrive
ourcor.	
Blocks	
	1, twice
Blocks	1, twice 4, vs. Alabama, 2/4/23
Blocks Season:	
Blocks Season: Career:	
Blocks Season: Career: Steals	4, vs. Alabama, 2/4/23
Blocks Season: Career: Steals Season:	4, vs. Alabama, 2/4/23 3, vs. Arkansas, 1/14/25 7, vs. UNO, 11/17/22

4. 15 -- vs. UNO, 11/17/22

15 - vs. Louisiana Tech, 3/27/21
 14 -- at Alabama, 1/27/24
 14 -- vs. North Texas, 11/17/23
 14 -- vs. Arkansas, 12/28/22
 13 -- vs. Texas, 12/16/23
 13 -- vs. Texas, 12/16/23
 13 -- vs. South Carolina, 2/18/23

Fountain's 5th year Senior Season (2024-25)

Fountain's Game-by-Game Statistics

OPPONENT	MIN	FG	3FG	FT	REB	PF/D	Α	то	BLK	STL	PTS	+/-
ULM	13	2-3	0-1	2-3	7	1	0	0	1	2	6	+6
Alabama State	23	1-3	0-0	0-2	6	1	0	0	0	1	2	+17
at Kansas State	DND	injury										
Charleston Southern	DND	injury										
vs. Pittsburgh (Greenbrier)	11	1-2	1-1	0-0	0	2	0	1	0	0	3	+4
vs. UCF (Greenbrier)	14	0-2	0-0	0-0	0	1	0	1	0	0	0	-13
Northwestern State	9	0-1	0-0	0-0	2	0	0	1	0	2	0	-3
Florida State (SEC/ACC)	6	0-1	0-0	0-0	0	1	0	0	0	0	0	+3
Florida Gulf Coast	DNP	Coach's	s Decisio	on								
vs. SMU (Frisco, Texas)	DNP	Coach's	s Decisio	on								
Stetson	20	2-2	0-0	0-0	6	1	3	0	0	1	4	+32
UNO	11	1-1	0-0	0-0	2	0	0	1	1	0	2	+1
Mississippi Valley	19	3-5	1-2	0-0	5	1	2	2	0	1	7	+27
Vanderbilt	2	0-0	0-0	0-0	0	0	0	0	0	0	0	-2
at Missouri	12	0-3	0-1	0-0	7	1	0	1	0	0	0	-10
at Ole Miss	8	1-1	0-0	0-0	0	0	0	0	0	0	2	+1
Arkansas	26	0-7	0-3	6-6	5	1	2	2	0	3	6	+10
at Texas A&M	24	1-2	0-1	1-2	6	4	1	3	0	0	3	-10
at Alabama	12	0-0	0-0	0-0	1	1	1	0	0	0	0	-4
vs. Auburn	14	1-2	1-2	0-0	1	2	0	4	0	1	3	-7
vs. Texas												
at Georgia												
vs. Ole Miss												
at Arkansas												
at Oklahoma												
vs. South Carolina												
vs. Florida												
vs. Tennessee												
at Mississippi State												
at Kentucky												
vs. Texas A&M												
SEC Tournament (Nashville)											

Foun Year AT MISS	GP-GS		FG-FGA	РСТ.	3FG-FGA	PCT.	FT-FTA	РСТ.	REBAVG	PF-FO	AST	то	BLK	STL	PTS-AVG
20-21	19-10	375/19.7	40-83	.482	15-39	.385	7-11	.636	57-3.0	30-0	17	23	9	10	102-5.4
21-22	25-3	210/8.4	15-44	.341	2-12	.167	14-18	.778	44-1.8	17-0	11	8	6	11	46-1.8
AT LSU															
22-23	31-23	729/23.5	87-159	.547	8-23	.348	67-86	.779	170-5.5	83-3	26	42	15	34	249-8.0
23-24	33-12	655/19.9	68-131	.519	13-44	.295	27-39	.692	137-4.2	56-0	17	40	18	27	176-5.3
24-25	16-0	223/14.0	13-25	.371	3-11	.273	9-13	.692	48-3.0	17-0	9	16	2	11	38-2.4
AT LSU	80-35	1608/20.1	168-325	.517	24-78	.308	103-138	.746	355-4.4	156-3	52	98	35	72	463-5.8
TOTALS	124-48	2192/17.7	223-452	.493	41-129	.318	124-167	.743	456-3.7	203-3	80	129	50	93	611-4.9



ADAM Benhayoune

Guard · 6-4 · 235 · Senior · 3L · Helotes, Texas (Sandra Day O'Connor HS)



Top Performances Season: 3, vs. Stetson, 12/17/24 6, vs. Miss. Valley, 11/6/23 Career: Rebounds Season: 1, vs. Miss. Vally, 12/29/24 Career: 1, twice Field Goals Made Season: 1, vs. Stetson, 12/17/24 Career: 2, vs. Miss. Valley, 11/6/23 3 PT FG Made 1, vs. Stetson, 12/17/24 Season: 2, vs. Miss. Valley, 11/6/23 Career: Free Throws Made Season: Career: Assists 1, vs. Stetson, 12/17/24 Season: 1, vs. Stetson, 12/17/24 Career: Blocks Season: Career: Steals Season: Career: **Minutes Played** 2, twice Season: **Top Career Scoring Games** 1. 6, vs. Miss. Valley, 11/6/23 2. 3, vs. Stetson, 12/17/24

Senior Season (2024-25)

Benhayoune's Game-by-Game Statistics

2024-25		-										
OPPONENT	MIN	FG	3FG	FT	REB	PF/D	Α	то	BLK	STL	PTS	+/-
ULM	1	0-0	0-0	0-0	0	0	0	0	0	0	0	3
Alabama State	DNP-C	Coach's	Decison									
at Kansas State	DNP-C	Coach's	Decision									
Charleston Southern	DNP-C	Coach's	Decision									
vs. Pittsburgh (Greenbrier)	DNP-C	Coach's	Decision									
vs. UCF (Greenbrier)	DNP-C	Coach's	Decision									
Northwestern State	1	0-1	0-1	0-0	0	0	0	0	0	0	0	-2
Florida State (SEC/ACC)	DNP-C	Coach's	Decision									
Florida Gulf Coast	1	0-1	0-1	0-0	0	0	0	0	0	0	0	-4
vs. SMU (Frisco, Texas)	DNP-C	Coach's	Decision									
Stetson	2	1-1	1-1	0-0	0	0	1	0	0	0	3	-2
UNO	1	0-0	0-0	0-0	0	0	0	0	0	0	0	-2
Mississippi Valley	2	0-0	0-0	0-0	1	0	0	0	0	0	0	0
Vanderbilt	DNP-C	Coach's	Decision									
at Missouri	DNP-C	Coach's	Decision									
at Ole Miss	DNP-C	Coach's	Decision									
Arkansas	DNP-C	Coach's	Decision									
at Texas A&M	DNP-C	Coach's	Decision									
at Alabama	DNP-C	Coach's	Decision									
vs. Auburn	DNP-C	Coach's	Decision									
vs. Texas												
at Georgia												
vs. Ole Miss												
at Arkansas												
at Oklahoma												
vs. South Carolina												
vs. Florida												
vs. Tennessee												
at Mississippi State												
at Kentucky												
vs. Texas A&M												
SEC Tournament (Nashville)											

Adam Benhayoune's Career Stats

YEAR	GP-GS	MIN/AVG	FG-FGA	PCT.	3FG-FGA	PCT.	FT-FTA	PCT.	REBAVG	PF-FO	AST	то	BLK	STL	PTS-AVG.
21-22	2-0	1/0.6	0-0	.000	0-0	.000	0-0	.000	0-0.0	0-0	0	0	0	0	0-0.0
22-23	1-0	1/1.1	0-0	.000	0-0	.000	0-0	.000	0-0.0	0-0	0	0	0	0	0-0.0
23-24	4-0	8/2.0	2-5	.400	2-4	.500	0-0	.000	1-0.3	0-0	0	2	0	0	6-1.5
24-25	6-0	8/1.3	1-3	.333	1-3	.333	0-0	.000	1-0.2	0-0	1	0	0	0	3-0.5
TOTAL	S 13-0	19/1.4	3-8	.375	3-7	.429	0-0	.000	2-0.2	0-0	1	2	0	0	9-0.7

2024-25 Starting Lineups

GAMES TOTAL (GAME #)	GUARD	GUARD	GUARD/ FORWARD	FORWARD	FORWARD/ CENTER	W-L	РСТ.
Game 1, 2, 3, 4, 5	Sears	Bailey	Carter	Reed	R. Miller	4-1	.800
Game 6, 7, 8	Sears	Bailey	Carter	Reed	Chest	3-0	1.000
Game 9, 10, 11, 12, 13, 14, 15	Sears	Bailey	Carter	Collins	Chest	4-3	.571
Game 16, 17, 18, 19, 20	Givens	Bailey	Carter	Collins	Chest	1-4	.200

Tigers Record When ...

CATEGORY	24-25	MM ERA	CATEGORY	24-25	MM ERA
_ead After First Half	6-2	29-10	Trail After First Half	6-4	14-31
ead After 30 Minutes	8-0	36-3	Trail After 30 Minutes	3-8	6-34
ead After 35 Minutes	11-0	38-3	Trail After 35 Minutes	1-8	4-39
Outshoot Opponent	9-2	36-7	Outshot by Opponent	0-6	7-36
ourrebound Opponent	8-2	31-11	Outrebounded by Opp.	3-6	11-26
ore Assists	9-0	34-8	More Assists by Opponent	1-8	5-34
ore FT Attempts	10-1	34-15	More FT Attempts By Opp.	1-7	7-26
ore 3FG Made	9-0	25-12	More 3FG by Opponent	3-6	15-25
ore Turnovers	7-7	18-28	More Turnovers by Opp.	5-0	22-12
ore Points In Paint	8-3	32-14	More Pts In Paint by Opp.	2-4	7-28
ore 2nd Chance Points	8-5	23-22	More 2nd Chance Pts Opp.	5-3	21-20
re Fast Break Points	9-4	27-15	More Fast Break Points Opp.	3-4	14-27
ore Points Off Turnovers	9-2	32-11	More Pts Off TOs by Opp.	3-6	9-30
ore Bench Points	8-2	29-17	More Bench Points by Opp.	4-6	12-23
oot Under 40 Percent	0-3	2-17	Opp. Shoots Under 40 Pct.	10-0	24-4
pot 40-49 Percent	6-4	27-22	Opp. Shoots 40-49 Pct.	2-8	17-31
oot 50-59 Percent	5-1	12-4	Opp. Shoots 50-59 Pct.		2-7
noot over 60 Percent	1-0	2-0	Shoot over 60 percent		0-1
ab 40+ Rebounds	7-1	19-6	Opps. Grabs 40+ Rebounds	4-3	7-10
ab 50+ Rebounds	2-0	2-0	Opp. Grabs 50+ Rebounds	1-0	1-1
ost 15+ Assists	7-1	19-6	Opp. Posts 15+ Assists	1-6	3-22
abs 10+ Steals	4-3	13-6	Opp. Grabs 10+ Steals	2-6	2-13
ore Below 70 Points	0-5	9-29	Opp. Score Below 70 Points	7-1	28-10
core 70-79 Points	5-3	17-9	Opp. Score 70-79 Points	4-3	10-13
core 80-89 Points	3-0	9-4	Opp. Score 80-89 Points	0-4	5-13
core 90-99 Points	2-0	5-1	Opp. Score 90-99 Points		0-3
core 100 or More Points	2-0	3-0	Opp. Score 100 or More Pts.	1-0	1-3

CATEGORY	24-25	MM ERA
Tied After Flrst Half	0-2	0-2
Tied After 30 Minutes	1-0	1-4
Tied After 35 Minutes		1-1
FG Percentage Tied		0-0
Rebounds Tied	1-0	1-6
Assists tied	2-0	4-1
LSU 10+ 3FG Made	5-0	12-10
3 FG Made Tied	0-1	3-6
Opp. 10+ 3FG Made	2-1	6-14
2 Player With 10+ Rebounds	1-0	3-0
4 Players With 10+ Points	8-2	20-9
Gms Decided by 3 or Less		6-7
Games Decided by 4-5 Pts	1-0	6-2
Games Decided by 6-10 Pts	4-3	12-10
Games Decided by 11-19 Pts	3-5	10-17
Games Decided by 20+ Pts	4-0	9-7
In WHITE Uniforms	9-2	29-16
In PURPLE Uniforms	2-5	9-21
In GOLD Uniforms	1-1	5-6
Games in November	6-1	16-5
Games in December	5-1	15-3
Games in Janaury	1-6	4-18
Games in February		5-11
Games in March		3-6
Games on Mon/Tues/Wed.	5-2	19-17
Games on Sat/Sun	5-5	15-21
Games on Thurs/Friday	2-1	9-5

2024-25 Tigers by the Numbers

Tiger Leaders

PLAYER	10+ PTS	20+ PTS	30+PTS	10+REB	5+AST	3+BLK	3+ STL	30+MIN	HIGH POINTS	HIGH REBS	HIGH ASSTS	HIGH STEALS	HIGH BLOCKS
0-Vyctorius Miller	8	1						1	4			2	1
1-Jordan Sears	12	4			6		3	7	4		10	10	1
2-Mike Williams III							1				1	1	
3-Curtis Givens III	3				2			1			3	2	
4-Dji Bailey	10				1		2	11		3	6	9	
5-Cam Carter	10	9		1	3		4	16	11	1	5	5	4
6-Robert Miller III						2				1	2		4
7-Noah Boyde													
8-Trey'Dez Green													
9-Jalen Reed	2	2		1				2	2	3			3
10-Daimion Collins	6			1		4		3	1	2		2	10
11-Corey Chest	5			8		5	1	3		10	1	2	7
14-Trace Young													
15-Tyrell Ward													
20-Derek Fountain										2		2	
25-Adam Benhayoune													

2024-25 Breakdown

PLAYER DOUBLE DOUBLES	PT/ASTS	PT/REB	15/10 GAMES	20/10 GAMES	DUNKS	
0-Vyctorius Miller					2	
1-Jordan Sears					2	
2-Mike Williams III						
3-Curtis Glvens III						
4-Dji Bailey					3	
5-Cam Carter		1 (1)			9	
6-Robert Miller III					4	
7-Noah Boyde						
8-Trey'Dez Green					2	
9-Jalen Reed		1(2)			5	
10-Daimion Collins					30	
11-Corey Chest		4 (4)			31	
14-Trace Young						
15-Tyrell Ward						
20-Derek Fountain		(5)				
25-Adam Benhayoune						

Season Team Leaders

CATEGORY	PLAYER	TOTAL
Points	Cam Carter	358
Rebounds	Corey Chest	142
Off. Rebounds	Corey Chest	54
Assists	Jordan Sears	57
Steals	Jordan Sears	32
Blocks	Daimion Collins	32
3PT FG Made	Cam Carter	49
2PT FG Made	Dji Bailey	63
Free Throws Made	Sears, Carter	75
Free Throw Attempts	Sears, Carter	86
Minutes Played	Cam Carter	660
Games Started	Bailey, Carter	20
Scoring Dble Figures	Cam Carter	19

Miscellaneous Scoring

(LSU/Opponent)					
OPPONENT	Paint	OFF T/O	2ND CH	FAST BREAK	BENCH
ULM	46/24	23/7	16/3	16/9	28/8
Alabama State	24/30	25/9	811	12/16	12/4
Kansas State	34/34	13/14	16/10	12/6	32/15
Charleston So.	42/32	13/22	10/21	14/8	34/8
Pittsburgh	34/30	12/11	11/10	11/8	27/13
UCF	50/42	21/18	19/15	25/17	21/22
Northwestern St.	32/20	14/9	21/13	13/7	19/26
Florida State	36/36	20/12	14/19	8/15	24/27
Florida Gulf Coast	40/26	21/10	9/12	20/10	13/23
SMU	26/42	13/16	10/5	13/12	4/21
Stetson	42/18	14/8	19/3	21/1	40/20
UNO	48/38	14/8	24/20	10/4	30/13
Miss. Valley	60/20	13/9	16/2	16/9	42/22
Vanderbilt	36/36	9/18	4/18	8/11	8/40
Missouri	28/24	11/20	9/16	14/4	19/26
Ole Miss	28/34	11/23	17.5	9/20	27/26
Arkansas	26/34	15/16	8/11	13/16	31/18
Texas A&M	18/32	4/19	6/5	2/10	24/26
Alabama	40/38	17/11	14/11	12/15	28/44
Auburn	18/40	12/22	14/20	20/18	18/24
Texas					
Georgia					
Ole Miss					
Arkansas					
Oklahoma					
South Carolina					
Florida					
Tennessee					
Mississippi St.					
Kentucky					
Texas A&M					
Texas Adivi					

Stat Leaders

OPPONENT	POINTS Reed 24	REBOUNDS Reed 8	2 with 3		2 with 2
OLM Alabama State	Carter 21	Sears 8	2 with 3 Sears 5		2 with 2
Kansas State	Carter 21	000100	Sears 5		2 with 1
Charleston So.	V. Miller 19		Sears 3		Collins 3
Pittsburgh	2 with 14	Chest 8	4 with 2	2 with 2	Reed 1
UCF	Sears 25	Reed 13	Bailey 6	2 with 3	Reed 2
Northwestern St.	Sears 18	Chest 10	Bailey 4	Bailey 3	Chest 5
Florida State	Carter 26	Chest 10	Bailey 3	Bailey 3	Collins 4
Florida Gulf Coast		Chest 12	Carter 5	2 with 3	Collins 3
SMU	Sears 21	Chest 11	Carter 6	Sears 4	Collins 2
Stetson	2 with 16	Chest 10	Glvens 6	3 with 2	R. Miller 3
UNO	V. Miller 17		Givens 5		R. Miller 3
Miss. Valley	Carter 23	2 with 6	Carter 7	3 with 2	2 with 2
Vanderbilt	Carter 22	2 with 5	2 with 2	Carter 3	3 with 1
Missouri	Carter 16	Fountain 7	Bailey 4	2 with 2	3 with 1
Ole Miss	Carter 16	Bailey 8	Sears 6	Sears 3	2 with 1
Arkansas	Carter 27	Collins 10	Sears 3	Fountain 3	Collins 4
Texas A&M	Carter 16	Fountain 6	Sears 5	Bailey 2	Carter 2
Alabama	Sears 21	Chest 18	Sears 6	Williams 3	Chest 3
Auburn	Carter 24	Chest 7	4 with 2	Bailey 2	2 with 3
Texas					
Georgia					
Ole Miss					
Arkansas					
Oklahoma					
South Carolina					
Florida					
Tennessee					
Mississippi St.					
Kentucky					
Texas A&M					
SEC Tournament					

Notable

OPPONENT

ULM -- Ten Tigers score, four in double figures as LSU dominated last 12 minutes of the first half to establish a big lead. Jalen Reed career high 24 points. ALA. ST. -- Tigers down 6 at half, 10 with 12 minutes to go, rallies strongly at free throw line and defensively to win. 7-14 FT 1H; 18-20 2H; Cam Carter 21 pts. KANSAS ST. -- Tigers take the lead with 9 min. to go 1H, build a 17-pt lead; Closes K-St. gets in 2H is 9 as LSU wins first non-conf. road game since 2020 CHARLESTON SO. -- Tigers have to shoot 62.5% 2nd half and use a 14-0 run to get out of a 5-pt halftime hole for 2nd straight home game. V. Miller 19 pts. Pittsburgh -- LSU ourscored 13-0 over the 4+ minutes of second half and LSU couldn't rally in 1st game at Greenbrier. Tigers led by one at the half. UCF -- Down 38-18 after 18 minutes, Tigers slowly worked their way back, tying the game with 6 seconds in regulation. 30Ts later, LSU had the Greenbrier win. N'WESTERN ST. -- Tigers trail be one at the half but open final 20 minutes with a 22-3 run to take control of game ... Sears hits 6 treys for second straight gm. FLORIDA ST. -- Tigers win the clinching ninth game in the SEC/ACC Challenge. LSU shoots 57.1% in 2nd half, scores 53 pts to rally from 3 down at the half. FGCU -- After trailing 4-0, LSU scored the next 10 points and really was never threatened, building 22-pt lead with 6:15 left. Late flurry of 3s closed the margin SMU -- Tigers had good 1st half, six point lead, just 4 turnovers; held SMU to 33%; 2nd half SMU shot 59%, forced 13 LSU turnovers, took control of game. STETSON -- Tigers score first 17 points, hold Hatters to 10 in a 47-10 first half; 3rd lowest 1st half points allowed by Tigers; Five players in double figures. UNO -- The Tigers used a second half 18-0 run in this game to take control of the game. Five players in dble figures. Two (Carter, Chest) with double doubles. MVSU -- Tigers wrap up non-conference schedule with 11 wins; 3 over power conf. teams. Tigers shoot 65.7%, record 26 assists and 60 points in the paint. Vandy -- Tigers could not get offense going in first half with 11 turnovers; down 7 at half; rallied to take lead with 6:34 left, but VU able to get control back for win. **Mizzou --** For 2nd straight game, 10 first half turnovers and eight Mizzou threes put LSU down by 15. Teams played even in second half in LSU's 1st rd SEC gm. Ole Miss -- Tigers used 15-0 first-half run to get an eight-point lead but couldn't cash in on OM turnovers; Rebels shoot 61% 2nd half to take control of game. Arkansas -- LSU down 2 at the half, uses a 20-3 second half run, including 14 straight to get the lead and hole for its first SEC win; Carter 27 pts; Collins 10 rebs.

Notable

OPPONENT

Texas A&M -- Tigers, Aggies played pretty even for 26 minutes, but after taking 43-42 lead, LSU gave up 10-0 ru, n, 1-of-7 FGs, 6 TOs to let A&M take control. Alabama -- Tigers, with Corey Chest grabbing 18 rebs, fought Tide on road, but 13% from distance put a damper on chances as game wore on. Sears 21 pts. Auburn -- Visiting No. 1 dominates on the offensive boards (25-11), has 29 more FG attempts, causes 20 turnovers ... LSU shoots 47 percent (24-51), eight treys.

The Last Time LSU ..

ALL GAMES

Scoring

80 or more points 90 or more points 100 or more points

Less Than 50 points 40 -- at Arkansas (40-60), 1/24/23 110 -- vs. MVSU (110-45), 12/29/24 110 -- vs. MVSU (110-45), 12/29/24 110 -- vs. MVSU (110-45), 12/29/24

Opponents Scoring

Less than 50 points 80 or more points 90 or more points 100 or more points

45 -- by MVSU (45-110), 12/29/24 87 -- by AUburn (87-74), 1/29/25 94 -- by Arkansas (94-83), 3/6/24 102 -- vs. UCF (102-109), 11/24/24

Field Goal Percentage

Shot less than 30 % 25.9 -- at Arkansas (14-54), 1/24/23 Shot 50 % or more 50.0 -- vs. Vandy (24-48), 1/4/25 Shot 60 % or more 65.7 -- vs. MVSU (46-70), 12/29/24 Shot 70 % or more 70.3 -- vs. Centenary (45-64), 1/15/03

Opponents Field Goal Percentage

Shot less than 30 % 25.4 -- by Texas A&M (15-59), 1/6/24 Shot 50 % or more 60.8 -- by Arkansas (31-51), 3/6/24 Shot 60 % or more 60.8 -- by Arkansas (31-51), 3/6/24

Three-Point FG Percentage

Shot less than 10 % 9.1 -- at Syracuse (2-22), 11/28/23 Shot 40 % or more 40.0 -- at Mizzou (8-20), 1/7/25 Shot 50 % or more 50.0 -- vs. Georgia (9-18), 2/27/24 Shot 60 % or more 66.7 -- vs. Alabama (10-15), 1/8/19

Opponents Three-Point FG Percentage

Shot less than 10 % Shot 40 % or more Shot 50 % or more Shot 60 % or more Shot 70% or more

5.0 -- by Ala, St. (1-20), 11/10/24 45.0 -- by Arkansas (9-20), 1/14/25 50.0 -- by Texas (10-20), 12/16/23 61.6 -- by Texas Tech (11-81), 1/28/23 71.4 - by Grambling (5-7), 12/01/18

Free Throw Percentage

Shot less than 50 % Shot 80 % or more Shot 90 % or more Shot 100 percent

40.0 -- vs. WF (6-15), 12/10/22 88.9 -- at Texas A&M (16-18), 1/18/25 92.9 -- vs. Arkansas (26-28), 1/14/25 100.0 -- at Ole Miss (10-10), 1/11/25

Rebounds

Had less than 20 rebs	19 vs.
Had 40 or more rebs	43 at
Had 50 or more rebs	50 vs
Had 60 or more rebs	64 vs

Ole Miss. 1/22/11 Alabama, 1/25/25 . UNO, 12/22/24 s. N'western St, 11/16/13

Opponent Rebounds

Less than 20 rebs Had 40 or more rebs Had 50 or more rebs

47 -- by Auburn, 1/29/25 52 -- by UCF, 11/24/24

Assists

Less than 5 assists	4 vs. Mississippi State, 2/24/24
15 assists or more	15 at Ole Miss, 1/11/25
20 assists or more	26 vs. MVSU, 12/29/24
25 assists or more	26 vs. MVSU, 12/29/24
30 or more assists	33 vs. Georgia State, 12/28/94

Opponent Assists

Less than 5 assists
15 assists or more
20 assists or more
25 assists or more
30 assists or more

3 -- by Kentucky, 2/23/22 16 -- by Auburn, 1/29/25 20 -- by SMU, 12/14/24 25 -- by Alabama, 2/10/24 33 -- by Kentucky, 1/16/96

Blocks

0 blocks 5 or more blocks 10 or more blocks 15 or more blocks

0 -- at Arkansas, 3/6/24 9 -- vs. Auburn. 1/29/25 11 -- vs. Arkansas, 1/14/25 16 -- vs. Alcorn State, 11/20/08

Opponent Blocks

0 blocks 5 or more blocks 10 or more blocks 0 -- by Alabama. 3/5/22 5 -- by Texas A&M, 1/18/25 10 -- by Arkansas, 3/6/24

12 -- at Alabama, 1/25/25

17 -- vs. UNO, 11/17/22

0 -- vs. Georgia Tech, 3/17/90

Steals

0 steals 10 or more steals 15 or more steals

Opponent Steals

0 steals 10 or more steals 15 or more steals

0 -- by Washington State, 12/27/08 15 -- by Auburn, 1/29/25 15 -- by Auburn, 1/29/25

The Last Time An LSU Player...

ALL GAMES

Scored 20 or more points		Cam Carter, vs. Auburn, 1/29/25
Scored 25 or more points		Cam Carter, vs. Arkansas, 1/14/25
Scored 30 or more points		Jordan Wright, vs. Texas, 12/16/23
Scored 35 or more points		KJ Williams, vs. Vanderbilt, 2/22/23
Scored 40 or more points		Ben Simmons, vs. North Florida, 12/2/15
Scored 45 or more points		
Scored 50 or more points		
Scored 55 or more points		
Scored 60 or more	64	Pete Maravich, vs. Kentucky, 2/21/70
Scored double figures in 5 straight games	16 5	Cam Carter, 11/22/24 to 1/29/25 Jordan Sears, 1/11/25 to 1/29/25
Scored double figures in 10 straight games	16	Cam Carter, 11/22/24 to 1/29/25
Scored double figures in 15 straight games	16	Cam Carter, 11/17/24 to 1/29/25
Scored double figures in 20 straight games	28	
Scored double figures in 25 straight games	28	
Scored double figures in 30 straight games	48	,
Scored double figures in 35 straight games	48	,
Scored double figures in 40 straight games	48	,
Scored double figures in 45 or more straight game	48	Glen Davis, 3/5/05 to 12/17/06
Scored 20 points or more in 2 straight games	2	Cam Carter, 23 vs. MVSU (12/29/24); 22 vs. Vanderbilt (1/5/25)
Scored 20 points or more in 3 straight games	3	Cam Carter, 21 vs. ULM (11/6/24); 21 vs. Alabama State (11/10/24); 20 at Kansas State (11/14/24)
Scored 20 points or more in 4 straight games	4	Tari Eason, 25 at Texas A&M (2/8/22); 23 vs. Miss. State
	-	(2/12/22); 21 vs. UGA (2/16/22); 21 at South Carolina (2/19/22)
Scored 20 points or more in 5 straight games	5	Cam Thomas, 27 vs. Auburn (2/20/21); 21 at UGA (2/23/21); 25 at
	0	Arkansas (2/27/21); 23 vs. Vanderbil (3/2/21); 29 at Missouri
		(3/6/21)
Scored 20 points or more in 6 straight games	10	Cam Thomas, 26 at Texas A&M (1/26/21); 25 vs. Texas Tech
	10	(1/30/21); 22 at Alabama (2/3/21); 25 at Miss. State (2/10/21);
		25 vs. Tennessee (2/13/21); 27 vs. Auburn (2/20/21); 21 at UGA
		(2/23/21); 25 at Arkansas (2/27/21); 23 vs. Vanderbil (3/2/21); 29
		at Missouri, (3/6/21)
Scored 30 points or more in consecutive games	2	Marcus Thornton, 31 vs. Miss. State (1/21/09); 30 vs. Xavier
		(1/24/09)
Made 10-14 field goals in a game	10	Jalen Cook, vs. Vandy, 1/9/24
Made 15 or more field goals in a game	15	Ben Simmons, vs. N. Florida, 12/2/15
Attempted 15-19 field goals in a game	19	Cam Carter, at Alabama, 1/25/25
Attempted 20-24 field goals in a game	20	KJ Williams, vs. Vanderbilt, 2/22/23
Attempted 25-29 field goals in a game	25	KJ Williams, vs. Vanderbilt, 2/22/23
Attempted 30 or more field goals in a game	34	Ronnie Henderson, vs. Oklahoma State, 12-20-94
Made 5 three pointers in a game	5	Cam Carter, vs. MVSU, 12/29/24
Made 6-9 three pointers in a game	6	Jordan Sears, vs. Northwestern State, 11/29/24
Made 10 or more three pointers in a game	10	Mahmoud Abdul-Rauf, vs. Tennessee, 2-10-90
Attempted 8-10 three pointers in a game	8	Jordan Sears, vs. Arkansas, 1/14/25
Attempted 11 or more three pointers in a game	11	Cam Carter, vs. Vanderbilt, 1/4/25
Had 15 or more rebounds	18	Corey Chest, at Alabama, 1/25/25
Had 20 or more rebounds	20	Ben Simmons vs. Marquette, 11/23/15
Had 10 or more rebounds in 2 straight games	6	Corey Chest, 10 vs. N'western St., 11/29/24; 10 vs. FSU, 12/3/24; 12
		vs. FGCU (12/8/24); 11 vs. SMU (12/14/24); 10 vs. Stetson, 12/17/24;
		10 vs. UNO (12/22/24)

The Last Time An LSU Player...

ALL GAMES

-		
10 or more rebounds in 3 straight games	6	Corey Chest, 10 vs. N'western St., 11/29/24; 10 vs. FSU, 12/3/24; 12 vs. FGCU (12/8/24); 11 vs. SMU (12/14/24); 10 vs. Stetson, 12/17/24;
Had 10 or more rebounds in 4 straight games	6	10 vs. UNO, 12/22/24 Corey Chest, 10 vs. N'western St., 11/29/24; 10 vs. FSU, 12/3/24; 12 vs. FGCU (12/8/24); 11 vs. SMU (12/14/24); 10 vs. Stetson, 12/17/24;
		10 vs. UNO (12/22/24)
Had 10 or more rebounds in 5 straight games	6	Corey Chest, 10 vs. N'western St., 11/29/24; 10 vs. FSU, 12/3/24; 12 vs. FGCU (12/8/24); 11 vs. SMU (12/14/24); 10 vs. Stetson, 12/17/24;
Had 10 or more rebounds in 6 straight games	6	10 vs. UNO (12/22/24) Corey Chest, 10 vs. N'western St., 11/29/24; 10 vs. FSU, 12/3/24; 12
	0	vs. FGCU (12/8/24); 11 vs. SMU (12/14/24); 10 vs. Stetson, 12/17/24; 10 vs. UNO (12/22/24)
Had 10 or more rebounds in 7 straight games	7	Ben Simmons, 16, vs. South Alabama, 11/19/15; 20 vs. Marquette, 11/23/15; 14 vs. NC State, 11/24/15; 18 at Charleston, 11/30/15; 14 vs.
		North Florida, 12/2/15, 14 at Houston, 12/13/15; vs. Gardner-Webb,
Had 10 or more rebounds in 8 or more games	8	12/16/15 Glen Davis, 11 at Alabama, 2/4/06; 16 vs. Arkansas, 2/8/06; 15 at
	0	Florida, 2/11/06; 13 vs. Miss. State, 2/15/06; 11 at Auburn, 2/18/06;
		11 at Vandy, 2/22/06; 15 vs. Kentucky, 2/25/06; 10 at S. Carolina, 2/28/06
Had 9 offensive rebounds in a game	9	Corey Chest, at Alabama, 1/25/25
Had 10-13 defensive rebounds in a game	10	Jalen Reed, vs. UCF, 11/24/24
Had 14 or more defensive rebounds in a game	15	Ben Simmons, vs. Arkansas, 1/16/16
Had 8 or more assists	8	Trae Hannibal, vs. Georgia, 2/27/24
Had 10 or more assists	10	Xavier Pinson, vs. Georgia, 2/16/22
Had 15 or more assists	18	Randy Livingston, vs. George Mason, 12-3-94
Had 5 or more blocks in a game	5	Corey Chest, vs. Northwestern State, 11/29/24
Had 8 or more blocks in a game	9	Kavell Bigby-Williams, vs. Grambling, 12/1/18
Had 10 or more blocks in a game	11	Stromile Swift, vs. Alabama, 2-10-99
Had 5 or more steals in a game	7	Jordan Wright, vs. Ole Miss, 1/17/24
Had 8 or more steals in a game	8	Tremont Waters, vs. ULM, 12/28/18
Had 10 or more steals in a game	10	Shawn Griggs, vs. Tennessee, 2-23-91
Had a double-double		Corey Chest, 12 pts-18 rebs, at Alabama, 1/25/25
Had a double-double in 2 or more straight games	2	Corey Chest, vs. Stetson, 13 pts-10 rebs, 12/17/24; vs. UNO 12 pts- 10 rebs, 12/22/24
Had a double-double in 4 or more straight games	4	Ben Simmons at Arkansas, 23 pts12 reb., 2/23/16; vs. Florida,
	·	22 pts11 reb. , 2/27/16; vs. Missouri, 22 pts14 reb., 3/1/16; at
		Kentucky, 17 pts11 reb., 3/5/16
Had a double-double in 5 or more straight games	7	Ben Simmons, vs. South Alabama, 23 pts-16 rebs, 11/19/15; vs.
		Marquette, 21 pts-20 rebs, 11/23/15; vs. NC State, 14 rebs-10 assts,
		11/24/15; at Charleston, 15 pts-18 rebs, 11/30/15; vs. North Florida,
		43; pts-11 rebs., 12/2/15; at Houston, 13 pts-14 rebs, 12/13/15; vs.
		Gardner-Webb, 11 pts-12 rebs, 12/16/15
Had a triple-double		Tim Quarterman, vs. Ole Miss, 18 pts-10 reb-10 asst, 2/28/15
Played 41 or more minutes in a game	48	Jalen Reed, vs. UCF, 11/24/24
	41	Jordan Sears, vs. UCF, 11/24/24
	44	
		Cam Carter, vs. UCF, 11/24/24
Played 50 or more in a game	52	Cam Carter, vs. UCF, 11/24/24



2024-25 LSU Men's Basketball Combined Team Statistics All games

Game Records					Score by Periods					
Record	Overall	Home	Away	Neutral	Team	1st	2nd	ОТ	тот	
ALL GAMES	12-8	10-2	1-4	1-2	LSU	678	864	39	1581	
CONFERENCE	1-6	1-2	0-4	0-0						
NON-CONFERENCE	11-2	9-0	1-0	1-2	Opponents	609	779	32	1420	

Team Box Score

No	Player				Tota		3-Poir	nt	F-Thre	ow	Rebounds											
NO.	Player	GP-GS	MIN	AVG	FG-FGA	FG%	3FG-3FGA	3FG%	FT-FTA	FT%	OFF	DEF	тот	AVG	PF	DQ	Α	то	BLK	STL	PTS	AVG
5	CARTER, Cam	20-20	660:27	33.0	117-260	.450	49-122	.402	75-86	.872	9	77	86	4.3	43	0	51	49	10	29	358	17.9
1	SEARS, Jordan	20-15	550:55	27.5	81-211	.384	43-128	.336	75-86	.872	7	58	65	3.3	46	1	57	51	6	32	280	14.0
9	REED, Jalen	8-8	189:22	23.7	32-53	.604	2-4	.500	23-34	.676	13	39	52	6.5	15	0	10	10	8	2	89	11.1
0	MILLER, Vyctorius	17-0	321:06	18.9	56-115	.487	19-57	.333	31-39	.795	9	36	45	2.6	26	0	23	23	5	10	162	9.5
4	BAILEY, Dji	20-20	626:47	31.3	73-136	.537	10-42	.238	31-45	.689	34	60	94	4.7	38	1	47	35	2	30	187	9.4
10	COLLINS, Daimion	18-12	391:52	21.8	60-96	.625	3-16	.188	21-31	.677	38	42	80	4.4	41	1	8	17	32	11	144	8.0
11	CHEST, Corey	19-15	400:34	21.1	55-87	.632	0-0	.000	20-39	.513	54	88	142	7.5	38	1	15	24	25	15	130	6.8
3	GIVENS III, Curtis	20-5	319:57	16.0	32-115	.278	20-77	.260	15-22	.682	6	25	31	1.6	25	0	30	23	0	6	99	5.0
6	MILLER III, Robert	20-5	261:50	13.1	20-38	.526	1-12	.083	10-13	.769	17	31	48	2.4	34	1	13	5	20	5	51	2.6
2	WILLIAMS III, Mike	12-0	85:16	7.1	8-34	.235	5-26	.192	9-10	.900	1	13	14	1.2	8	0	8	9	1	5	30	2.5
20	FOUNTAIN, Derek	16-0	223:19	14.0	13-35	.371	3-11	.273	9-13	.692	9	39	48	3.0	17	0	9	16	2	11	38	2.4
7	BOYDE, Noah	3-0	09:11	3.1	3-4	.750	0-0	.000	0-0	.000	0	1	1	0.3	1	0	0	1	0	0	6	2.0
8	GREEN, Trey'Dez	2-0	18:13	9.1	2-7	.286	0-3	.000	0-0	.000	2	4	6	3.0	1	0	0	2	1	0	4	2.0
25	BENHAYOUNE, Adam	6-0	08:06	1.3	1-3	.333	1-3	.333	0-0	.000	0	1	1	0.2	0	0	1	0	0	0	3	0.5
14	YOUNG, Trace	6-0	08:06	1.3	0-2	.000	0-1	.000	0-0	.000	1	0	1	0.2	0	0	1	1	0	0	0	0.0
Теа	im					-					34	32	66					19				
Tot	al	20	4075		553-1196	.462	156-502	.311	319-418	.763	234	546	780	39.0	333	5	273	285	112	156	1581	79.1
Ор	ponents	20	4075		509-1284	.396	142-455	.312	260-373	.697	279	450	729	36.5	353	7	235	250	61	173	1420	71.0

Team Statistics

	LS	OPP
Scoring	1581	1420
Points per game	79.1	71.0
Scoring margin	+8.1	-
Field goals-att	553-1196	509-1284
Field goal pct	.462	.396
3 point fg-att	156-502	142-455
3-point FG pct	.311	.312
3-pt FG made per game	7.8	7.1
Free throws-att	319-418	260-373
Free throw pct	.763	.697
F-Throws made per game	16.0	13.0
Rebounds	780	729
Rebounds per game	39.0	36.5
Rebounding margin	+2.6	-
Assists	273	235
Assists per game	13.7	11.8
Turnovers	285	250
Turnovers per game	14.3	12.5
Turnover margin	-1.8	-
Assist/turnover ratio	1.0	0.9
Steals	156	173
Steals per game	7.8	8.7
Blocks	112	61
Blocks per game	5.6	3.1
Winning streak	0	-
Home win streak	0	-
Attendance	95639	55566
Home games-Avg/Game	12-7970	5-11113
Neutral site-Avg/Game	-	3-1901

Date	Opponent		Score	Att.
11/06/2024	ULM	W	95-60	8043
11/10/2024	Alabama St.	w	74-61	7247
11/14/2024	at Kansas St.	w	76-65	9507
11/19/2024	Charleston So.	w	77-68	6442
11/22/2024	vs Pittsburgh	L	63-74	1112
11/24/2024	vs UCF	Wot3	109-102	1112
11/29/2024	Northwestern St.	w	77-53	8042
12/03/2024	Florida St.	w	85-75	8323
12/08/2024	FGCU	w	80-71	7156
12/14/2024	vs SMU	L	64-74	3479
12/17/2024	Stetson	w	99-53	6599
12/22/2024	New Orleans	w	86-70	8278
12/29/2024	Mississippi Val.	w	110-45	8257
01/04/2025	Vanderbilt	L	72-80	8479
01/07/2025	at Missouri	L	67-83	10367
01/11/2025	at Ole Miss	L	65-77	9406
01/14/2025	Arkansas	w	78-74	8675
01/18/2025	at Texas A&M	L	57-68	12812
01/25/2025	at Alabama	L	73-80	13474
01/29/2025	Auburn	L	74-87	10098





2024-25 LSU Men's Basketball Combined Team Statistics In Conference games

Att.

8479

10367

9406

8675

12812

13474

10098

Game Records					Score by Periods				
Record	Overall	Home	Away	Neutral	Team	1st	2nd	ОТ	тот
ALL GAMES	1-6	1-2	0-4	0-0	LSU	212	273	0	486
CONFERENCE	1-6	1-2	0-4	0-0		215		0	
NON-CONFERENCE	0-0	0-0	0-0	0-0	Opponents	251	298	0	549

Team Box Score

Ne	Diawar				Tota	l I	3-Poir	nt	F-Thr	ow		Rebo	ounds									
NO.	Player	GP-GS	MIN	AVG	FG-FGA	FG%	3FG-3FGA	3FG%	FT-FTA	FT%	OFF	DEF	тот	AVG	PF	DQ	Α	то	BLK	STL	PTS	AVG
5	CARTER, Cam	7-7	242:31	34.6	46-106	.434	16-46	.348	30-35	.857	2	28	30	4.3	16	0	15	20	5	10	138	19.7
1	SEARS, Jordan	7-2	187:47	26.8	24-70	.343	11-40	.275	31-32	.969	2	13	15	2.1	18	1	24	22	1	11	90	12.9
10	COLLINS, Daimion	7-7	177:33	25.4	22-36	.611	2-7	.286	10-14	.714	14	17	31	4.4	16	0	5	5	11	4	56	8.0
4	BAILEY, Dji	7-7	218:04	31.2	22-43	.512	3-13	.231	7-9	.778	8	28	36	5.1	15	0	10	14	1	10	54	7.7
3	GIVENS III, Curtis	7-5	138:27	19.8	14-48	.292	9-32	.281	8-13	.615	3	10	13	1.9	11	0	6	11	0	2	45	6.4
11	CHEST, Corey	7-7	131:31	18.8	14-27	.519	0-0	.000	11-18	.611	17	25	42	6.0	16	0	5	8	13	4	39	5.6
2	WILLIAMS III, Mike	6-0	44:14	7.4	6-17	.353	3-13	.231	7-8	.875	1	5	6	1.0	4	0	3	4	1	5	22	3.7
6	MILLER III, Robert	7-0	90:39	13.0	8-10	.800	0-0	.000	2-2	1.000	9	5	14	2.0	15	0	3	3	5	2	18	2.6
20	FOUNTAIN, Derek	7-0	96:53	13.8	3-15	.200	1-7	.143	7-8	.875	2	18	20	2.9	9	0	4	10	0	4	14	2.0
8	GREEN, Trey'Dez	2-0	18:13	9.1	2-7	.286	0-3	.000	0-0	.000	2	4	6	3.0	1	0	0	2	1	0	4	2.0
0	MILLER, Vyctorius	4-0	54:09	13.5	1-6	.167	1-4	.250	3-4	.750	1	9	10	2.5	8	0	1	5	0	1	6	1.5
Теа	im										9	6	15					9				
Tot	al	7	1400		162-385	.421	46-165	.279	116-143	.811	70	168	238	34.0	129	1	76	113	38	53	486	69.4
Op	ponents	7	1400		192-444	.432	60-166	.361	105-149	.705	103	166	269	38.4	125	1	104	77	20	71	549	78.4

ream Statistics	Team	Statistics
-----------------	------	------------

	LS	OPP
Scoring	486	549
Points per game	69.4	78.4
Scoring margin	-9.0	-
Field goals-att	162-385	192-444
Field goal pct	.421	.432
3 point fg-att	46-165	60-166
3-point FG pct	.279	.361
3-pt FG made per game	6.6	8.6
Free throws-att	116-143	105-149
Free throw pct	.811	.705
F-Throws made per game	16.6	15.0
Rebounds	238	269
Rebounds per game	34.0	38.4
Rebounding margin	-4.4	-
Assists	76	104
Assists per game	10.9	14.9
Turnovers	113	77
Turnovers per game	16.1	11.0
Turnover margin	-5.1	-
Assist/turnover ratio	0.7	1.4
Steals	53	71
Steals per game	7.6	10.1
Blocks	38	20
Blocks per game	5.4	2.9
Winning streak	0	-
Home win streak	0	-
Attendance	27252	46059
Home games-Avg/Game	3-9084	4-11515
Neutral site-Avg/Game	-	0-0

Team Results Date Opponent Score 01/04/2025 Vanderbilt L 72-80 01/07/2025 67-83 at Missouri L 01/11/2025 at Ole Miss L 65-77 01/14/2025 78-74 Arkansas W 01/18/2025 at Texas A&M L 57-68 01/25/2025 at Alabama L 73-80 01/29/2025 Auburn 74-87 L





2024-25 LSU Men's Basketball Category Leaders All games

Points

##	Player	G	Pts	Pts/G
5	Carter, Cam	20	358	17.9
1	Sears, Jordan	20	280	14.0
4	Bailey, Dji	20	187	9.4
0	Miller, Vyctorius	17	162	9.5
10	Collins, Daimion	18	144	8.0
11	Chest, Corey	19	130	6.8
3	Givens III, Curtis	20	99	5.0
9	Reed, Jalen	8	89	11.1
6	Miller III, Robert	20	51	2.6
20	Fountain, Derek	16	38	2.4
2	Williams III, Mike	12	30	2.5
7	Boyde, Noah	3	6	2.0
8	Green, Trey'Dez	2	4	2.0
25	Benhayoune, Adam	6	3	0.5

Field Goal Percentage

##	Player	FG	Att	Pct
7	Boyde, Noah	3	4	.750
11	Chest, Corey	55	87	.632
10	Collins, Daimion	60	96	.625
9	Reed, Jalen	32	53	.604
4	Bailey, Dji	73	136	.537
6	Miller III, Robert	20	38	.526
0	Miller, Vyctorius	56	115	.487
5	Carter, Cam	117	260	.450
1	Sears, Jordan	81	211	.384
20	Fountain, Derek	13	35	.371
25	Benhayoune, Adam	1	3	.333
8	Green, Trey'Dez	2	7	.286
3	Givens III, Curtis	32	115	.278
2	Williams III, Mike	8	34	.235

Scoring Average

##	Player	G	Pts	Pts/G
5	Carter, Cam	20	358	17.9
1	Sears, Jordan	20	280	14.0
9	Reed, Jalen	8	89	11.1
0	Miller, Vyctorius	17	162	9.5
4	Bailey, Dji	20	187	9.4
10	Collins, Daimion	18	144	8.0
11	Chest, Corey	19	130	6.8
3	Givens III, Curtis	20	99	5.0
6	Miller III, Robert	20	51	2.6
2	Williams III, Mike	12	30	2.5
20	Fountain, Derek	16	38	2.4
7	Boyde, Noah	3	6	2.0
8	Green, Trey'Dez	2	4	2.0
25	Benhayoune, Adam	6	3	0.5

Field Goal Attempts

##	Player	G	Att	Att/G
5	Carter, Cam	20	260	13.0
1	Sears, Jordan	20	211	10.6
4	Bailey, Dji	20	136	6.8
0	Miller, Vyctorius	17	115	6.8
3	Givens III, Curtis	20	115	5.8

Field Goals Made

##	Player	G	Made	Made/G
5	Carter, Cam	20	117	5.9
1	Sears, Jordan	20	81	4.1
4	Bailey, Dji	20	73	3.7
10	Collins, Daimion	18	60	3.3
0	Miller, Vyctorius	17	56	3.3





3-Point FG Percentage

##	Player	3FG	Att	Pct
9	Reed, Jalen	2	4	.500
5	Carter, Cam	49	122	.402
1	Sears, Jordan	43	128	.336
0	Miller, Vyctorius	19	57	.333
25	Benhayoune, Adam	1	3	.333
20	Fountain, Derek	3	11	.273
3	Givens III, Curtis	20	77	.260
4	Bailey, Dji	10	42	.238
2	Williams III, Mike	5	26	.192
10	Collins, Daimion	3	16	.188
6	Miller III, Robert	1	12	.083

Free Throw Percentage

##	Player	Made	Att	Pct
2	Williams III, Mike	9	10	.900
5	Carter, Cam	75	86	.872
1	Sears, Jordan	75	86	.872
0	Miller, Vyctorius	31	39	.795
6	Miller III, Robert	10	13	.769
20	Fountain, Derek	9	13	.692
4	Bailey, Dji	31	45	.689
3	Givens III, Curtis	15	22	.682
10	Collins, Daimion	21	31	.677
9	Reed, Jalen	23	34	.676
11	Chest, Corey	20	39	.513

Rebounds

##	Player	G	Reb	Reb/G
11	Chest, Corey	19	142	7.5
4	Bailey, Dji	20	94	4.7
5	Carter, Cam	20	86	4.3
10	Collins, Daimion	18	80	4.4
1	Sears, Jordan	20	65	3.3

Rebounds Average

##	Player	G	Reb	Reb/G
11	Chest, Corey	19	142	7.5
9	Reed, Jalen	8	52	6.5
4	Bailey, Dji	20	94	4.7
10	Collins, Daimion	18	80	4.4
5	Carter, Cam	20	86	4.3



3-Point FG Attempts

##	Player	G	Att	Att/G
1	Sears, Jordan	20	128	6.4
5	Carter, Cam	20	122	6.1
3	Givens III, Curtis	20	77	3.9
0	Miller, Vyctorius	17	57	3.4
4	Bailey, Dji	20	42	2.1

3-Point FG Made

##	Player	G	Made	Made/G
5	Carter, Cam	20	49	2.5
1	Sears, Jordan	20	43	2.2
3	Givens III, Curtis	20	20	1.0
0	Miller, Vyctorius	17	19	1.1
4	Bailey, Dji	20	10	0.5

Free Throw Attempts

##	Player	G	Att	Att/G
5	Carter, Cam	20	86	4.3
1	Sears, Jordan	20	86	4.3
4	Bailey, Dji	20	45	2.3
0	Miller, Vyctorius	17	39	2.3
11	Chest, Corey	19	39	2.1

Free Throws Made

##	Player	G	Made	Made/G
5	Carter, Cam	20	75	3.8
1	Sears, Jordan	20	75	3.8
0	Miller, Vyctorius	17	31	1.8
4	Bailey, Dji	20	31	1.6
9	Reed, Jalen	8	23	2.9

Assists ## Player G Ast Ast/G 57 2.9 1 Sears, Jordan 20 5 Carter, Cam 20 51 2.6 4 Bailey, Dji 20 47 2.4 3 Givens III, Curtis 20 30 1.5 0 Miller, Vyctorius 17 23 1.4

Stea	Steals				
##	Player	G	Stl	Stl/G	
1	Sears, Jordan	20	32	1.6	
4	Bailey, Dji	20	30	1.5	
5	Carter, Cam	20	29	1.5	
11	Chest, Corey	19	15	0.8	
10	Collins, Daimion	18	11	0.6	



2024-25 LSU Men's Basketball Category Leaders All games

Offensive Rebounds

##	Player	G	OReb	OReb/G
11	Chest, Corey	19	54	2.8
10	Collins, Daimion	18	38	2.1
4	Bailey, Dji	20	34	1.7
6	Miller III, Robert	20	17	0.9
9	Reed, Jalen	8	13	1.6

Defensive Rebounds

##	Player	G	DReb	DReb/G
11	Chest, Corey	19	88	4.6
5	Carter, Cam	20	77	3.9
4	Bailey, Dji	20	60	3.0
1	Sears, Jordan	20	58	2.9
10	Collins, Daimion	18	42	2.3

Fouls

##	Player	G	PF	PF/G	
1	Sears, Jordan	20	46	2.3	
5	Carter, Cam	20	43	2.2	
10	Collins, Daimion	18	41	2.3	
4	Bailey, Dji	20	38	1.9	
11	Chest, Corey	19	38	2.0	

Foul Outs

##	Player	G	FO
1	Sears, Jordan	20	1
4	Bailey, Dji	20	1
10	Collins, Daimion	18	1
11	Chest, Corey	19	1
6	Miller III, Robert	20	1

Blocked Shots

##	Player	G	Blk	Blk/G	
10	Collins, Daimion	18	32	1.8	
11	Chest, Corey	19	25	1.3	
6	Miller III, Robert	20	20	1.0	
5	Carter, Cam	20	10	0.5	
9	Reed, Jalen	8	8	1.0	

Minutes

##	Player	G	Min	Min/G
5	Carter, Cam	20	660	33:01
4	Bailey, Dji	20	627	31:20
1	Sears, Jordan	20	551	27:33
11	Chest, Corey	19	401	21:05
10	Collins, Daimion	18	392	21:46

Turnovers										
##	Player	G	то	TO/G						
1	Sears, Jordan	20	51	2.6						
5	Carter, Cam	20	49	2.5						
4	Bailey, Dji	20	35	1.8						
11	Chest, Corey	19	24	1.3						
0	Miller, Vyctorius	17	23	1.4						





2024-25 LSU Men's Basketball Team Game-by-Game All games

			Total		3-Pointers		Free throws		Rebounds											
Opponent	Date	Score		FG-FGA	РСТ	3FG-3FGA	РСТ	FT-FTA	РСТ	OFF	DEF	тот	AVG	PF	Α	то	BLK	STL	PTS	AVG
ULM	11/06/2024	95-60	W	34-67	.507	10-34	.294	17-19	.895	14	31	45	45.0	13	13	12	7	7	95	95.0
Alabama St.	11/10/2024	74-61	W	21-47	.447	7-20	.350	25-34	.735	6	27	33	39.0	21	14	15	6	7	74	84.5
at Kansas St.	11/14/2024	76-65	W	27-54	.500	8-24	.333	14-18	.778	11	32	43	40.3	19	19	16	2	3	76	81.7
Charleston So.	11/19/2024	77-68	W	30-59	.508	4-15	.267	13-23	.565	13	29	42	40.8	18	8	11	7	7	77	80.5
vs Pittsburgh	11/22/2024	63-74	L	22-59	.373	5-21	.238	14-20	.700	14	21	35	39.6	20	9	15	1	5	63	77.0
vs UCF	11/24/2024	109-102	Wot3	38-88	.432	12-36	.333	21-29	.724	21	35	56	42.3	20	16	17	4	11	109	82.3
Northwestern St.	11/29/2024	77-53	W	26-58	.448	10-27	.370	15-18	.833	11	28	39	41.9	11	15	14	9	10	77	81.6
Florida St.	12/03/2024	85-75	W	28-62	.452	9-27	.333	20-29	.690	15	28	43	42.0	19	10	11	8	9	85	82.0
FGCU	12/08/2024	80-71	W	29-58	.500	8-27	.296	14-16	.875	11	25	36	41.3	8	15	14	6	10	80	81.8
vs SMU	12/14/2024	64-74	L	23-54	.426	4-15	.267	14-18	.778	7	24	31	40.3	18	14	17	4	10	64	80.0
Stetson	12/17/2024	99-53	W	35-65	.538	14-31	.452	15-18	.833	14	34	48	41.0	13	23	11	6	9	99	81.7
New Orleans	12/22/2024	86-70	W	32-70	.457	7-29	.241	15-21	.714	17	33	50	41.8	15	15	13	8	5	86	82.1
Mississippi Val.	12/29/2024	110-45	W	46-70	.657	12-31	.387	6-12	.500	10	31	41	41.7	9	26	6	6	10	110	84.2
Vanderbilt	01/04/2025	72-80	L	24-48	.500	5-18	.278	19-23	.826	5	22	27	40.6	19	5	15	3	6	72	83.4
at Missouri	01/07/2025	67-83	L	23-54	.426	8-20	.400	13-19	.684	8	21	29	39.9	23	12	14	3	6	67	82.3
at Ole Miss	01/11/2025	65-77	L	24-59	.407	7-31	.226	10-10	1.000	11	22	33	39.4	14	15	17	2	10	65	81.2
Arkansas	01/14/2025	78-74	W	22-55	.400	8-22	.364	26-28	.929	12	27	39	39.4	11	10	15	11	8	78	81.0
at Texas A&M	01/18/2025	57-68	L	17-47	.362	7-29	.241	16-18	.889	6	27	33	39.1	21	14	18	5	4	57	79.7
at Alabama	01/25/2025	73-80	L	28-71	.394	3-23	.130	14-19	.737	17	26	43	39.3	22	10	14	5	12	73	79.3
Auburn	01/29/2025	74-87	L	24-51	.471	8-22	.364	18-26	.692	11	23	34	39.0	19	10	20	9	7	74	79.1
Total		1581		553-1196	.462	156-502	.311	319-418	.763	234	546	780	39.0	333	273	285	112	156	1581	79.1
Opponents		1420		509-1284	.396	142-455	.312	260-373	.697	279	450	729	36.5	353	235	250	61	173	1420	71.0

LSU Averages

Games Played	Points/ game	FG Pct	3FG Pct	FT Pct	Rebounds/ game	Assists/ game	Turnovers/ game	Assist/Turnover ratio	Steals/ game	Blocks/ game	
20	79.1	46.2	31.1	76.3	39.0	13.7	14.3	1.0	7.8	5.6	





2024-25 LSU Men's Basketball Opponents Game-by-Game All games

				Total		3-Pointe	ers	Free th	rows		Rebo	ounds								
Opponent	Date	Score		FG-FGA	РСТ	3FG-3FGA	РСТ	FT-FTA	РСТ	OFF	DEF	тот	AVG	PF	A	то	BLK	STL	PTS	AVG
ULM	11/06/2024	95-60	W	24-62	.387	3-14	.214	9-13	.692	9	21	30	30.0	18	6	14	2	6	60	60.0
Alabama St.	11/10/2024	74-61	W	20-60	.333	1-20	.050	20-26	.769	15	23	38	34.0	23	6	15	2	10	61	60.5
at Kansas St.	11/14/2024	76-65	W	23-61	.377	5-21	.238	14-20	.700	8	17	25	31.0	17	13	7	1	7	65	62.0
Charleston So.	11/19/2024	77-68	W	24-66	.364	6-21	.286	14-21	.667	18	24	42	33.8	18	6	9	4	5	68	63.5
vs Pittsburgh	11/22/2024	63-74	L	24-54	.444	7-24	.292	19-22	.864	12	24	36	34.2	20	13	13	6	10	74	65.6
vs UCF	11/24/2024	109-102	Wot3	37-90	.411	10-34	.294	18-25	.720	21	30	51	37.0	24	16	16	7	15	102	71.7
Northwestern St.	11/29/2024	77-53	W	21-67	.313	8-26	.308	3-10	.300	21	19	40	37.4	14	11	19	3	8	53	69.0
Florida St.	12/03/2024	85-75	W	28-72	.389	6-19	.316	13-22	.591	22	23	45	38.4	23	10	14	6	5	75	69.8
FGCU	12/08/2024	80-71	W	28-66	.424	11-31	.355	4-5	.800	13	17	30	37.4	12	12	13	1	7	71	69.9
vs SMU	12/14/2024	64-74	L	27-60	.450	6-16	.375	14-23	.609	13	28	41	37.8	14	20	15	4	9	74	70.3
Stetson	12/17/2024	99-53	W	18-59	.305	8-25	.320	9-12	.750	7	16	23	36.5	15	6	12	3	6	53	68.7
New Orleans	12/22/2024	86-70	W	25-68	.368	6-22	.273	14-21	.667	13	24	37	36.5	18	7	9	1	9	70	68.8
Mississippi Val.	12/29/2024	110-45	W	18-55	.327	5-16	.313	4-4	1.000	4	18	22	35.4	12	5	17	1	5	45	67.0
Vanderbilt	01/04/2025	72-80	L	28-64	.438	8-26	.308	16-24	.667	17	20	37	35.5	21	11	9	3	10	80	67.9
at Missouri	01/07/2025	67-83	L	25-54	.463	12-25	.480	21-27	.778	11	26	37	35.6	18	16	11	1	10	83	68.9
at Ole Miss	01/11/2025	65-77	L	27-55	.491	9-25	.360	14-19	.737	8	24	32	35.4	12	19	13	3	12	77	69.4
Arkansas	01/14/2025	78-74	W	27-69	.391	9-20	.450	11-13	.846	17	20	37	35.5	19	12	12	6	6	74	69.7
at Texas A&M	01/18/2025	57-68	L	26-61	.426	7-22	.318	9-21	.429	14	24	38	35.6	16	15	9	1	8	68	69.6
at Alabama	01/25/2025	73-80	L	27-61	.443	7-23	.304	19-24	.792	11	30	41	35.9	16	15	14	2	10	80	70.2
Auburn	01/29/2025	74-87	L	32-80	.400	8-25	.320	15-21	.714	25	22	47	36.5	23	16	9	4	15	87	71.0
Total		1420		509-1284	.396	142-455	.312	260-373	.697	279	450	729	36.5	353	235	250	61	173	1420	71.0
LSU		1581		553-1196	.462	156-502	.311	319-418	.763	234	546	780	39.0	333	273	285	112	156	1581	79.1

Opponents Averages

Games Played	Points/ game	FG Pct	3FG Pct	FT Pct	Rebounds/ game	Assists/ game	Turnovers/ game	Assist/Turnover ratio	Steals/ game	Blocks/ game
20	71.0	39.6	31.2	69.7	36.5	11.8	12.5	0.9	8.7	3.1





2024-25 LSU Men's Basketball Points-rebounds-assists All games

		-		0	1	2	3	4	5	6	7	8	9	10
Opponent	Date	Score		MILLER, VYC	SEARS, JORD	WILLIAMS	GIVENS II	BAILEY,DJ	I CARTER,CAM	MILLER II	I BOYDE,NOAH	GREEN, TREY	REED, JALEN	COLLINS, DA
ULM	11/06/2024	95-60	W	3-2-2	7-1-0	2-5-3	15-6-2	13-6-2	21-4-1	2-1-3	DNP	DNP	24-8-0	2-4-0
Alabama St.	11/10/2024	74-61	W	0-0-0	18-3-5	6-1-0	0-1-2	15-7-4	21-3-1	2-3-2	DNP	DNP	6-3-0	4-3-0
at Kansas St.	11/14/2024	76-65	W	15-3-2	15-7-5	DNP	0-0-3	4-3-3	20-4-2	0-0-1	DNP	DNP	5-8-3	12-3-0
Charleston So.	11/19/2024	77-68	W	19-0-2	15-5-3	0-0-0	2-2-0	11-3-1	9-3-0	2-4-0	DNP	DNP	6-8-1	5-7-1
vs Pittsburgh	11/22/2024	63-74	L	14-3-0	5-0-2	DNP	2-1-2	6-2-2	11-5-2	0-0-0	DNP	DNP	14-7-0	2-4-0
vs UCF	11/24/2024	109-102	Wot3	16-1-1	25-9-3	0-0-0	5-1-0	14-5-6	20-7-2	0-2-0	DNP	DNP	21-13-4	DNP
Northwestern St.	11/29/2024	77-53	W	11-5-2	18-5-2	0-0-0	5-0-1	5-4-4	15-2-3	3-2-0	DNP	DNP	11-5-1	DNP
Florida St.	12/03/2024	85-75	W	15-3-2	21-6-1	DNP	0-0-0	8-5-3	26-8-2	5-4-0	DNP	DNP	2-0-1	4-3-0
FGCU	12/08/2024	80-71	W	8-2-3	13-2-2	DNP	1-0-1	11-4-3	13-4-5	4-3-0	0-0-0	DNP	DNP	18-5-0
vs SMU	12/14/2024	64-74	L	2-1-1	21-3-4	DNP	0-0-0	13-4-2	11-2-6	2-1-0	DNP	DNP	DNP	9-5-0
Stetson	12/17/2024	99-53	W	16-5-1	7-5-3	DNP	12-3-6	14-5-4	16-2-3	5-1-2	0-0-0	DNP	DNP	9-7-0
New Orleans	12/22/2024	86-70	W	17-5-2	10-2-0	DNP	7-1-5	12-7-3	14-11-2	4-7-1	DNP	DNP	DNP	8-2-1
Mississippi Val.	12/29/2024	110-45	W	20-5-4	15-2-3	0-2-2	5-3-2	7-3-0	23-1-7	4-6-1	6-1-0	DNP	DNP	15-6-1
Vanderbilt	01/04/2025	72-80	L	0-4-0	17-2-2	DNP	6-2-0	9-5-0	22-3-1	2-1-0	DNP	DNP	DNP	4-4-0
at Missouri	01/07/2025	67-83	L	4-3-1	3-3-0	0-0-0	15-1-1	11-3-4	16-3-3	0-0-0	DNP	DNP	DNP	11-5-2
at Ole Miss	01/11/2025	65-77	L	2-3-0	10-3-6	7-1-0	6-4-2	2-8-3	16-4-2	6-2-1	DNP	DNP	DNP	14-4-0
Arkansas	01/14/2025	78-74	W	DNP	17-0-3	8-2-2	3-1-0	8-9-0	27-4-2	0-1-0	DNP	DNP	DNP	7-10-1
at Texas A&M	01/18/2025	57-68	L	DNP	11-4-5	4-1-0	6-3-2	7-5-1	16-5-4	6-3-0	DNP	DNP	DNP	4-1-1
at Alabama	01/25/2025	73-80	L	DNP	21-0-6	3-2-0	1-0-0	4-3-0	17-5-1	2-2-0	DNP	2-3-0	DNP	11-5-1
Auburn	01/29/2025	74-87	L	0-0-0	11-3-2	0-0-1	8-2-1	13-3-2	24-6-2	2-5-2	DNP	2-3-0	DNP	5-2-0





2024-25 LSU Men's Basketball Points-rebounds-assists All games

Oppoppt	Date	Score		11	14	20	25
Opponent	Dale	Score		CHEST,CORE	YOUNG,TRAC	FOUNTAIN,D	BENHAYOUNE
ULM	11/06/2024	95-60	W	0-0-0	0-0-0	6-7-0	0-0-0
Alabama St.	11/10/2024	74-61	W	DNP	DNP	2-6-0	DNP
at Kansas St.	11/14/2024	76-65	W	5-13-0	DNP	DNP	DNP
Charleston So.	11/19/2024	77-68	W	8-6-0	DNP	DNP	DNP
vs Pittsburgh	11/22/2024	63-74	L	6-8-1	DNP	3-0-0	DNP
vs UCF	11/24/2024	109-102	Wot3	8-6-0	DNP	0-0-0	DNP
Northwestern St.	11/29/2024	77-53	W	9-10-2	0-1-0	0-2-0	0-0-0
Florida St.	12/03/2024	85-75	W	4-10-1	DNP	0-0-0	DNP
FGCU	12/08/2024	80-71	W	12-12-1	0-0-0	DNP	0-0-0
vs SMU	12/14/2024	64-74	L	6-11-1	DNP	DNP	DNP
Stetson	12/17/2024	99-53	W	13-10-0	0-0-0	4-6-3	3-0-1
New Orleans	12/22/2024	86-70	W	12-10-1	0-0-0	2-2-0	0-0-0
Mississippi Val.	12/29/2024	110-45	W	8-4-3	0-0-1	7-5-2	0-1-0
Vanderbilt	01/04/2025	72-80	L	12-5-2	DNP	0-0-0	DNP
at Missouri	01/07/2025	67-83	L	7-2-1	DNP	0-7-0	DNP
at Ole Miss	01/11/2025	65-77	L	0-1-1	DNP	2-0-0	DNP
Arkansas	01/14/2025	78-74	W	2-6-0	DNP	6-5-2	DNP
at Texas A&M	01/18/2025	57-68	L	0-3-0	DNP	3-6-1	DNP
at Alabama	01/25/2025	73-80	L	12-18-1	DNP	0-1-1	DNP
Auburn	01/29/2025	74-87	L	6-7-0	DNP	3-1-0	DNP





LSU - Game Highs

POINTS	110		Mississippi Val. (12/29/2024)
	109		vs UCF (N) (11/24/2024)
	99		Stetson (12/17/2024)
	95		ULM (11/06/2024)
	86		New Orleans (12/22/2024)
FIELD GOALS MADE	46		Mississippi Val. (12/29/2024)
	38		vs UCF (N) (11/24/2024)
FIELD GOAL ATTEMPTS	88		vs UCF (N) (11/24/2024)
	71		at Alabama (01/25/2025)
FIELD GOAL PERCENTAGE	.657	(46-70)	Mississippi Val. (12/29/2024)
	.538	(35-65)	Stetson (12/17/2024)
3 PT FG MADE	14		Stetson (12/17/2024)
	12		Mississippi Val. (12/29/2024)
	12		vs UCF (N) (11/24/2024)
3 PT FG ATTEMPTS	36		vs UCF (N) (11/24/2024)
	34		ULM (11/06/2024)
3 PT FG PERCENTAGE	.452	(14-31)	Stetson (12/17/2024)
	.400	(8-20)	at Missouri (01/07/2025)
FREE THROWS MADE	26		Arkansas (01/14/2025)
	25		Alabama St. (11/10/2024)
FREE THROW ATTEMPTS	34		Alabama St. (11/10/2024)
	29		Florida St. (12/03/2024)
	29		vs UCF (N) (11/24/2024)
FREE THROW PERCENTAGE	1.000	(10-10)	at Ole Miss (01/11/2025)
	.929	(26-28)	Arkansas (01/14/2025)
REBOUNDS	56		vs UCF (N) (11/24/2024)
	50		New Orleans (12/22/2024)
ASSISTS	26		Mississippi Val. (12/29/2024)
	23		Stetson (12/17/2024)
STEALS	12		at Alabama (01/25/2025)
	11		vs UCF (N) (11/24/2024)
BLOCKED SHOTS	11		Arkansas (01/14/2025)
	9		Auburn (01/29/2025)
	9		Northwestern St. (11/29/2024)
TURNOVERS	20		Auburn (01/29/2025)
	18		at Texas A&M (01/18/2025)
FOULS	23		at Missouri (01/07/2025)
	22		at Alabama (01/25/2025)
			· · · · · · · · · · · · · · · · · · ·





Opponent - Game Highs

POINTS	102		vs UCF (N) (11/24/2024)
	87		Auburn (01/29/2025)
	83		at Missouri (01/07/2025)
	80		at Alabama (01/25/2025)
	80		Vanderbilt (01/04/2025)
FIELD GOALS MADE	37		vs UCF (N) (11/24/2024)
	32		Auburn (01/29/2025)
FIELD GOAL ATTEMPTS	90		vs UCF (N) (11/24/2024)
	80		Auburn (01/29/2025)
FIELD GOAL PERCENTAGE	.491	(27-55)	at Ole Miss (01/11/2025)
	.463	(25-54)	at Missouri (01/07/2025)
3 PT FG MADE	12		at Missouri (01/07/2025)
	11		FGCU (12/08/2024)
3 PT FG ATTEMPTS	34		vs UCF (N) (11/24/2024)
	31		FGCU (12/08/2024)
3 PT FG PERCENTAGE	.480	(12-25)	at Missouri (01/07/2025)
	.450	(9-20)	Arkansas (01/14/2025)
FREE THROWS MADE	21		at Missouri (01/07/2025)
	20		Alabama St. (11/10/2024)
FREE THROW ATTEMPTS	27		at Missouri (01/07/2025)
	26		Alabama St. (11/10/2024)
FREE THROW PERCENTAGE	1.000	(4-4)	Mississippi Val. (12/29/2024)
	.864	(19-22)	vs Pittsburgh (N) (11/22/2024)
REBOUNDS	51		vs UCF (N) (11/24/2024)
	47		Auburn (01/29/2025)
ASSISTS	20		vs SMU (N) (12/14/2024)
	19		at Ole Miss (01/11/2025)
STEALS	15		Auburn (01/29/2025)
	15		vs UCF (N) (11/24/2024)
BLOCKED SHOTS	7		vs UCF (N) (11/24/2024)
	6		Arkansas (01/14/2025)
	6		Florida St. (12/03/2024)
	6		vs Pittsburgh (N) (11/22/2024)
TURNOVERS	19		Northwestern St. (11/29/2024)
	17		Mississippi Val. (12/29/2024)
FOULS	24		vs UCF (N) (11/24/2024)
	23		Auburn (01/29/2025)
	23		Florida St. (12/03/2024)
	23		Alabama St. (11/10/2024)





LSU - Game Lows

POINTS	57		
			at Texas A&M (01/18/2025)
	63		vs Pittsburgh (N) (11/22/2024)
	64		vs SMU (N) (12/14/2024)
	65		at Ole Miss (01/11/2025)
	67		at Missouri (01/07/2025)
FIELD GOALS MADE	17		at Texas A&M (01/18/2025)
	21		Alabama St. (11/10/2024)
FIELD GOAL ATTEMPTS	47		at Texas A&M (01/18/2025)
	47		Alabama St. (11/10/2024)
FIELD GOAL PERCENTAGE	.362	(17-47)	at Texas A&M (01/18/2025)
	.373	(22-59)	vs Pittsburgh (N) (11/22/2024)
3 PT FG MADE	3		at Alabama (01/25/2025)
	4		vs SMU (N) (12/14/2024)
	4		Charleston So. (11/19/2024)
3 PT FG ATTEMPTS	15		vs SMU (N) (12/14/2024)
	15		Charleston So. (11/19/2024)
3 PT FG PERCENTAGE	.130	(3-23)	at Alabama (01/25/2025)
	.226	(7-31)	at Ole Miss (01/11/2025)
FREE THROWS MADE	6		Mississippi Val. (12/29/2024)
	10		at Ole Miss (01/11/2025)
FREE THROW ATTEMPTS	10		at Ole Miss (01/11/2025)
	12		Mississippi Val. (12/29/2024)
FREE THROW PERCENTAGE	.500	(6-12)	Mississippi Val. (12/29/2024)
	.565	(13-23)	Charleston So. (11/19/2024)
REBOUNDS	27		Vanderbilt (01/04/2025)
	29		at Missouri (01/07/2025)
ASSISTS	5		Vanderbilt (01/04/2025)
	8		Charleston So. (11/19/2024)
STEALS	3		at Kansas St. (11/14/2024)
	4		at Texas A&M (01/18/2025)
BLOCKED SHOTS	1		vs Pittsburgh (N) (11/22/2024)
	2		at Ole Miss (01/11/2025)
	2		at Kansas St. (11/14/2024)
TURNOVERS	6		Mississippi Val. (12/29/2024)
	11		Stetson (12/17/2024)
	11		Florida St. (12/03/2024)
	11		Charleston So. (11/19/2024)
FOULS	8		FGCU (12/08/2024)
	9		Mississippi Val. (12/29/2024)





2024-25 LSU Men's Basketball Team High/Low Analysis All games

Opponent - Game Lows

Opponent - Game Lows			
POINTS	45		Mississippi Val. (12/29/2024)
	53		Stetson (12/17/2024)
	53		Northwestern St. (11/29/2024)
	60		ULM (11/06/2024)
	61		Alabama St. (11/10/2024)
FIELD GOALS MADE	18		Mississippi Val. (12/29/2024)
	18		Stetson (12/17/2024)
FIELD GOAL ATTEMPTS	54		at Missouri (01/07/2025)
	54		vs Pittsburgh (N) (11/22/2024)
FIELD GOAL PERCENTAGE	.305	(18-59)	Stetson (12/17/2024)
	.313	(21-67)	Northwestern St. (11/29/2024)
3 PT FG MADE	1		Alabama St. (11/10/2024)
	3		ULM (11/06/2024)
3 PT FG ATTEMPTS	14		ULM (11/06/2024)
	16		Mississippi Val. (12/29/2024)
	16		vs SMU (N) (12/14/2024)
3 PT FG PERCENTAGE	.050	(1-20)	Alabama St. (11/10/2024)
	.214	(3-14)	ULM (11/06/2024)
FREE THROWS MADE	3		Northwestern St. (11/29/2024)
	4		Mississippi Val. (12/29/2024)
	4		FGCU (12/08/2024)
FREE THROW ATTEMPTS	4		Mississippi Val. (12/29/2024)
	5		FGCU (12/08/2024)
FREE THROW PERCENTAGE	.300	(3-10)	Northwestern St. (11/29/2024)
	.429	(9-21)	at Texas A&M (01/18/2025)
REBOUNDS	22		Mississippi Val. (12/29/2024)
	23		Stetson (12/17/2024)
ASSISTS	5		Mississippi Val. (12/29/2024)
	6		Stetson (12/17/2024)
	6		Charleston So. (11/19/2024)
	6		Alabama St. (11/10/2024)
	6		ULM (11/06/2024)
STEALS	5		Mississippi Val. (12/29/2024)
	5		Florida St. (12/03/2024)
	5		Charleston So. (11/19/2024)
BLOCKED SHOTS	1		at Texas A&M (01/18/2025)
	1		at Missouri (01/07/2025)
	1		Mississippi Val. (12/29/2024)
	1		New Orleans (12/22/2024)
	1		FGCU (12/08/2024)
	1		at Kansas St. (11/14/2024)
TURNOVERS	7		at Kansas St. (11/14/2024)
	9		Auburn (01/29/2025)
	9		at Texas A&M (01/18/2025)
	9		Vanderbilt (01/04/2025)
	9		New Orleans (12/22/2024)
	9		Charleston So. (11/19/2024)
FOULS	12		at Ole Miss (01/11/2025)
	12		Mississippi Val. (12/29/2024)
	12		FGCU (12/08/2024)





LSU - Individual Game Highs

	27		(01/14/000F)
POINTS	27		Cam Carter vs Arkansas (01/14/2025)
	26		Cam Carter vs Florida St. (12/03/2024)
	25		Jordan Sears vs UCF (N) (11/24/2024)
	24		Cam Carter vs Auburn (01/29/2025)
	24		Jalen Reed vs ULM (11/06/2024)
FIELD GOALS MADE	9		Cam Carter vs Mississippi Val. (12/29/2024)
	9		Vyctorius Miller vs Mississippi Val. (12/29/2024)
	9		Vyctorius Miller vs Charleston So. (11/19/2024)
FIELD GOAL ATTEMPTS	19		Cam Carter at Alabama (01/25/2025)
	19		Cam Carter vs UCF (N) (11/24/2024)
FIELD GOAL PERCENTAGE (min 5 made)	1.000	(5-5)	Daimion Collins at Kansas St. (11/14/2024)
	.889	(8-9)	Jalen Reed vs ULM (11/06/2024)
3 PT FG MADE	6		Jordan Sears vs Northwestern St. (11/29/2024)
	6		Jordan Sears vs UCF (N) (11/24/2024)
3 PT FG ATTEMPTS	15		Jordan Sears vs UCF (N) (11/24/2024)
	11		Cam Carter vs Vanderbilt (01/04/2025)
	11		Jordan Sears vs Northwestern St. (11/29/2024)
3 PT FG PERCENTAGE (min 2 made)	1.000	(2-2)	Cam Carter vs Auburn (01/29/2025)
	.800	(4-5)	Cam Carter vs Alabama St. (11/10/2024)
FREE THROWS MADE	10		Cam Carter vs Arkansas (01/14/2025)
	9		Jordan Sears vs Alabama St. (11/10/2024)
FREE THROW ATTEMPTS	12		Cam Carter vs Auburn (01/29/2025)
	11		Jordan Sears vs Alabama St. (11/10/2024)
FREE THROW PERCENTAGE (min 3 made)	1.000	(10-10)	Cam Carter vs Arkansas (01/14/2025)
,	1.000	(8-8)	Jordan Sears at Texas A&M (01/18/2025)
	1.000	(8-8)	Jordan Sears vs Vanderbilt (01/04/2025)
	1.000	(8-8)	Jalen Reed vs ULM (11/06/2024)
	1.000	(7-7)	Jordan Sears vs FGCU (12/08/2024)
	1.000	(7-7)	Vyctorius Miller vs Northwestern St. (11/29/2024)
	1.000	(7-7)	Cam Carter vs Alabama St. (11/10/2024)
	1.000	(6-6)	Dji Bailey vs Auburn (01/29/2025)
	1.000	(6-6)	Jordan Sears at Alabama (01/25/2025)
	1.000	(6-6)	Derek Fountain vs Arkansas (01/14/2025)
	1.000	(5-5)	Cam Carter at Missouri (01/07/2025)
	1.000	(4-4)	Jordan Sears vs Arkansas (01/14/2025)
	1.000	(4-4)	Curtis Givens III vs Vanderbilt (01/04/2025)
	1.000	(4-4)	Cam Carter vs SMU (N) (12/14/2024)
	1.000	(4-4)	Jordan Sears at Kansas St. (11/14/2024)
	1.000	(3-3)	Cam Carter vs ULM (11/06/2024)
REBOUNDS	1.000	(0.0)	Corey Chest at Alabama (01/25/2025)
	13		Jalen Reed vs UCF (N) (11/24/2024)
	13		Corey Chest at Kansas St. (11/14/2024)
ASSISTS	7		Cam Carter vs Mississippi Val. (12/29/2024)
	6		Jordan Sears at Alabama (01/25/2025)
	6		Jordan Sears at Ole Miss (01/11/2025)
	6		Curtis Givens III vs Stetson (12/17/2024)
	6		Cam Carter vs SMU (N) (12/14/2024)
			Dji Bailey vs UCF (N) (11/24/2024)
	6		Dji Dality VS UCF (N) (11/24/2024)





LSU - Individual Game Highs

STEALS	4	Jordan Sears vs SMU (N) (12/14/2024)
	3	Mike Williams III at Alabama (01/25/2025)
	3	Derek Fountain vs Arkansas (01/14/2025)
	3	Jordan Sears at Ole Miss (01/11/2025)
	3	Cam Carter vs Vanderbilt (01/04/2025)
	3	Cam Carter vs SMU (N) (12/14/2024)
	3	Jordan Sears vs FGCU (12/08/2024)
	3	Cam Carter vs FGCU (12/08/2024)
	3	Dji Bailey vs Florida St. (12/03/2024)
	3	Dji Bailey vs Northwestern St. (11/29/2024)
	3	Cam Carter vs UCF (N) (11/24/2024)
	3	Corey Chest vs UCF (N) (11/24/2024)
BLOCKED SHOTS	5	Corey Chest vs Northwestern St. (11/29/2024)
	4	Daimion Collins vs Arkansas (01/14/2025)
	4	Daimion Collins vs Florida St. (12/03/2024)
TURNOVERS	6	Jordan Sears vs Auburn (01/29/2025)
	6	Jordan Sears vs Pittsburgh (N) (11/22/2024)
FOULS	5	Jordan Sears vs Vanderbilt (01/04/2025)
	5	Robert Miller III vs New Orleans (12/22/2024)
	5	Daimion Collins vs SMU (N) (12/14/2024)
	5	Dji Bailey vs Florida St. (12/03/2024)
	5	Corey Chest vs UCF (N) (11/24/2024)



NC	TAA					C 11/06/3		U aravict	ketbal ILM a Asser -25 Mer	at LS mbly C	SU lenter	, Bati		uge			Officia	er Dou	a Share		Game Du Attend	me: 7:00 Pi iration: 1:5 fance: 8,04 Matt Jarma
JLM	- 60		Re	cord: 1-	1												omea		9 0104	10, TGDE D	u dett of s,	Mail Val Inc
				FG	3P	FT		bour		Fou		ΓP	AS	то	ST	Blo		+/-			ng By P	
13	. Name Makai Willis	F	Min 25:29	M-A 0-4	M-A 0-1	M-A 1-2	08	DR 4	4		D 1	1	0	3	1	BS 0	ВА 1	-20	1° -	FG% 3PT%	9-31 3-7	29.0% 42.9%
14	Jerry Ngopot	F		6-10	0-1	0-0	3	4	6			12	0	0	1	0	1	-20		SPT% FT%	3-7 6-8	42.9%
0	Jacob Wilson	G	17:51	1-3	1-1	2-2	0	1	1			5	2	2	0	0	0	-20		FG%	15-31	48.4%
5	Jalen Bolden	G	28:46	11-22	2-5	1-2	1	3	4			25	0	0	0	0	3	-27		3PT%	0-7	40.4%
10	Tyreese Watso		27:14	3-10	0-0	3-5	0	2	2			9	1	3	1	õ	2	-27		FT%	3-5	60%
22	Benars Sondo		14:31	0-2	0-2	0-0	Ő	2	2			0 I	1	2	0	Ő	0	-15		FG%	24-62	38.7%
24	Coltie Young		26:35	1-6	0-3	0-0	0	1	1	0		2	0	2	1	2	0	-24		3PT%	3-14	21.4%
34	AD Diedhiou		17:47	1-2	0-0	0-0	2	2	4	3		2	0	0	1	0	0	-11		FT%	9-13	69.2%
11	Kelton Williams	s	12:10	0-1	0-1	2-2	0	0	0	3	2	2	2	1	1	0	0	-5	-	Dead	Ball Reb	ounds: 2. (
2	Devon Hancoo	ck	07:24	1-2	0-0	0-0	0	1	1	1	0	2	0	1	0	0	0	-2				
Tea	m						3	2	5			0		0								
Tota	als			24-62	3-14	9-13	9	21	30	18 1	13 1	60	6	14	6	2	7	-35				
.su	- 95		Re	cord: 1-	D								Te	echn	ica	Fou	s∷ N	ONE				
				FG	3P	FT	F	lebo	unds	Fo	uls	тп		1	67	Blo	ocks			Shootin	ng By Pi	prioa
NO.	Name		Min	M-A	MA	M-A	0	R DR			FD	TΡ		то	ST	BS	BA BA	+/-		Shootii FG%	16-32	50.0%
6	Robert Miller II		22:36	M-A 1-5	M-A 0-3	м-а 0-0	0	R DR	тот 1	PF 1	FD 0	2	3	0	1	BS 1	ва 0	29	1 st	FG% 3PT%	16-32 5-18	50.0% 27.8%
6 9	Robert Miller II Jalen Reed	F	22:36 22:54	M-A 1-5 8-9	M-A 0-3 0-0	м-а 0-0 8-8	0	R DR 0 1 3 5	тот 1 8	PF	FD 0 6	2 24	3	0	1	вs 1 2	ва 0 0	29 23	1 st	FG% 3PT% FT%	16-32 5-18 13-14	50.0% 27.8% 92.9%
6 9 1	Robert Miller II Jalen Reed Jordan Sears	F	22:36 22:54 14:10	M-A 1-5 8-9 3-6	M-A 0-3 0-0 1-3	м-а 0-0 8-8 0-0	0	<mark>в D</mark> я) 1 3 5) 1	1 1 8 1	PF 1 1 2	FD 0 6 0	2 24 7	3 0 0	001	1 0 2	вs 1 2 0	ва 0 0	29 23 19	1 st 2 nd	FG% 3PT% FT% FG%	16-32 5-18 13-14 18-35	50.0% 27.8% 92.9% 51.4%
6 9 1 4	Robert Miller II Jalen Reed Jordan Sears Dji Bailey	F G G	22:36 22:54 14:10 23:18	M-A 1-5 8-9 3-6 6-7	M-A 0-3 0-0 1-3 0-1	M-A 0-0 8-8 0-0 1-1	0	R DR 0 1 3 5 0 1 3 3	1 1 8 1 6	PF 1 2 1	FD 0 6 0 2	2 24 7 13	3 0 0 2	0 0 1	1 0 2 1	BS 1 2 0 0	ВА 0 0 0	29 23 19 27	1 st 2 nd	FG% 3PT% FT% FG% 3PT%	16-32 5-18 13-14 18-35 5-16	50.0% 27.8% 92.9% 51.4% 31.3%
6 9 1 4 5	Robert Miller II Jalen Reed Jordan Sears Dji Bailey Cam Carter	F G G G	22:36 22:54 14:10 23:18 30:45	M-A 1-5 8-9 3-6 6-7 7-12	M-A 0-3 0-0 1-3 0-1 4-8	M-A 0-0 8-8 0-0 1-1 3-3		R DR 0 1 3 5 0 1 3 3 0 4	1 8 1 6 4	PF 1 2 1 3	FD 0 6 0 2 3	2 24 7 13 21	3 0 0 2 1	0 0 1 1 4	1 0 2 1	BS 1 2 0 0 1	BA 0 0 0 0	29 23 19 27 28	1 st 2 nd	FG% 3PT% FT% FG% 3PT% FT%	16-32 5-18 13-14 18-35 5-16 4-5	50.0% 27.8% 92.9% 51.4% 31.3% 80%
6 9 1 4 5 3	Robert Miller II Jalen Reed Jordan Sears Dji Bailey Cam Carter Curtis Givens	F G G G	22:36 22:54 14:10 23:18 30:45 21:21	M-A 1-5 8-9 3-6 6-7 7-12 5-11	M-A 0-3 0-0 1-3 0-1 4-8 4-9	M-A 0-0 8-8 0-0 1-1 3-3 1-2		R DR 0 1 3 5 0 1 3 3 0 4 1 5	1 1 8 1 6 4 6	PF 1 1 2 1 3 1	FD 0 6 0 2 3 1	2 24 7 13 21 15	3 0 0 2 1 2	0 0 1 1 4 2	1 0 2 1 1 0	BS 1 2 0 0 1 1 0	BA 0 0 0 0 0	29 23 19 27 28 3	1 st 2 nd GM	FG% 3PT% FT% FG% 3PT% FT% FG%	16-32 5-18 13-14 18-35 5-16 4-5 34-67	50.0% 27.8% 92.9% 51.4% 31.3% 80% 50.7%
6 9 1 4 5 3 2	Robert Miller II Jalen Reed Jordan Sears Dji Bailey Cam Carter Curtis Givens Mike Williams	F G G III III	22:36 22:54 14:10 23:18 30:45 21:21 16:43	M-A 1-5 8-9 3-6 6-7 7-12 5-11 0-7	M-A 0-3 0-0 1-3 0-1 4-8 4-9 0-5	M-A 0-0 8-8 0-0 1-1 3-3 1-2 2-2		R DR 0 1 3 5 0 1 3 3 0 4 1 5 0 5	1 1 8 1 6 4 6 5	PF 1 1 2 1 3 1 2 2	FD 0 6 0 2 3 1 3	2 24 7 13 21 15 2	3 0 2 1 2 3	0 0 1 1 4 2 1	1 0 2 1 1 0 0	BS 1 2 0 0 1 1 0 0 0	BA 0 0 0 0 0 0 0	29 23 19 27 28 3 12	1 st 2 nd GM	FG% 3PT% FT% 3PT% FT% FG% 3PT%	16-32 5-18 13-14 18-35 5-16 4-5 34-67 10-34	50.0% 27.8% 92.9% 51.4% 31.3% 80% 50.7% 29.4%
6 9 1 4 5 3 2 10	Robert Miller II Jalen Reed Jordan Sears Dji Bailey Cam Carter Curtis Givens I Mike Williams Daimion Colline	F G G III III	22:36 22:54 14:10 23:18 30:45 21:21 16:43 17:06	M-A 1-5 8-9 3-6 6-7 7-12 5-11 0-7 1-2	M-A 0-3 0-0 1-3 0-1 4-8 4-9 0-5 0-0	M-A 0-0 8-8 0-0 1-1 3-3 1-2 2-2 0-0		R DR 0 1 3 5 0 1 3 3 0 4 1 5 0 5 1 5 3 3 1 5 3 3 1 5 3 1	1 1 8 1 6 4 6 5 4	PF 1 1 2 1 3 1 2 1 1 2 1 1 1 1 1 1 1 1 1 1	FD 0 6 0 2 3 1 3 1 3 1	2 24 7 13 21 15 2 2	3 0 2 1 2 3 0	0 0 1 1 4 2 1 0	1 0 2 1 1 0 0 0 0	BS 1 2 0 1 1 0 0 2	BA 0 0 0 0 0 0 0 0 1	29 23 19 27 28 3 12 12	1 st 2 nd GM	FG% 3PT% FT% FG% 3PT% FT% SPT% FT%	16-32 5-18 13-14 18-35 5-16 4-5 34-67 10-34 17-19	50.0% 27.8% 92.9% 51.4% 31.3% 80% 50.7% 29.4% 89.5%
6 9 1 4 5 3 2 10 11	Robert Miller II Jalen Reed Jordan Sears Dji Bailey Cam Carter Curtis Givens I Mike Williams Daimion Collins Corey Chest	F G G G UII S	22:36 22:54 14:10 23:18 30:45 21:21 16:43 17:06 03:18	M-A 1-5 8-9 3-6 6-7 7-12 5-11 0-7 1-2 0-0	M-A 0-3 0-0 1-3 0-1 4-8 4-9 0-5 0-0 0-0 0-0	M-A 0-0 8-8 0-0 1-1 3-3 1-2 2-2		R DH 0 1 3 5 0 1 3 3 0 4 1 5 0 5 3 3 0 4 1 5 3 1 0 5 3 1	1 8 1 6 4 6 5 4 0	PF 1 1 2 1 3 1 2 1 1 2 1 0	FD 0 6 0 2 3 1 3 1 0	2 24 7 13 21 15 2 2 0	3 0 2 1 2 3 0 0	0 0 1 1 4 2 1 0 1	1 0 2 1 1 0 0 0 0 0	BS 1 2 0 1 1 0 0 2 0	BA 0 0 0 0 0 0 0	29 23 19 27 28 3 12 12 12 -3	1 st 2 nd GM	FG% 3PT% FT% FG% 3PT% FT% SPT% FT%	16-32 5-18 13-14 18-35 5-16 4-5 34-67 10-34 17-19	50.0% 27.8% 92.9% 51.4% 31.3% 80% 50.7% 29.4% 89.5%
6 9 1 4 5 3 2 10	Robert Miller II Jalen Reed Jordan Sears Dji Bailey Cam Carter Curtis Givens I Mike Williams Daimion Colline	F G G G UII UII s	22:36 22:54 14:10 23:18 30:45 21:21 16:43 17:06	M-A 1-5 8-9 3-6 6-7 7-12 5-11 0-7 1-2	M-A 0-3 0-0 1-3 0-1 4-8 4-9 0-5 0-0	M-A 0-0 8-8 0-0 1-1 3-3 1-2 2-2 0-0 0-0 0-0		R DH 0 1 3 5 0 1 3 3 0 4 1 5 3 1 5 3 0 4 1 5 3 1 0 5 3 1 0 0 1 1	1 1 8 1 6 4 6 5 4	PF 1 1 2 1 3 1 2 1 1 2 1 1 1 1 1 1 1 1 1 1	FD 0 6 0 2 3 1 3 1 3 1	2 24 7 13 21 15 2 2	3 0 2 1 2 3 0	0 0 1 1 4 2 1 0	1 0 2 1 1 0 0 0 0 0 0 0	BS 1 2 0 1 1 0 0 2	BA 0 0 0 0 0 0 0 1 0	29 23 19 27 28 3 12 12	1 st 2 nd GM	FG% 3PT% FT% FG% 3PT% FT% SPT% FT%	16-32 5-18 13-14 18-35 5-16 4-5 34-67 10-34 17-19	50.0% 27.8% 92.9% 51.4% 31.3% 80% 50.7% 29.4% 89.5%
6 9 1 4 5 3 2 10 11 0	Robert Miller II Jalen Reed Jordan Sears Dji Bailey Cam Carter Curtis Givens I Mike Williams Daimion Collins Corey Chest Vyctorius Mille Derek Fountair	F G G G UII UII s	22:36 22:54 14:10 23:18 30:45 21:21 16:43 17:06 03:18 12:48	NH-A 1-5 8-9 3-6 6-7 7-12 5-11 0-7 1-2 0-0 1-5	N+A 0-3 0-0 1-3 0-1 4-8 4-9 0-5 0-0 0-0 0-0 1-4	м-А 0-0 8-8 0-0 1-1 3-3 1-2 2-2 0-0 0-0 0-0 0-0		R DH 0 1 3 5 0 1 3 3 0 4 1 5 0 5 3 1 0 5 1 5 0 1 1 2	1 8 1 6 4 6 5 4 0 2	PF 1 1 2 1 3 1 2 1 1 0 0 0	FD 0 6 0 2 3 1 3 1 0 0 0	2 24 7 13 21 15 2 2 0 3	3 0 2 1 2 3 0 0 2	0 0 1 1 4 2 1 0 1 2	1 0 2 1 1 0 0 0 0 0	BS 1 2 0 1 1 0 2 0 2 0 0 0	BA 0 0 0 0 0 0 1 0 1 0 1	29 23 19 27 28 3 12 12 -3 13	1 st 2 nd GM	FG% 3PT% FT% FG% 3PT% FT% SPT% FT%	16-32 5-18 13-14 18-35 5-16 4-5 34-67 10-34 17-19	50.0% 27.8% 92.9% 51.4% 31.3% 80% 50.7% 29.4% 89.5%
6 9 1 4 5 3 2 10 11 0 20	Robert Miller II Jalen Reed Jordan Sears Dji Bailey Cam Carter Curtis Givens I Mike Williams Daimion Collins Corey Chest Vyctorius Mille	F G G G M M S S S	22:36 22:54 14:10 23:18 30:45 21:21 16:43 17:06 03:18 12:48 13:11	NH-A 1-5 8-9 3-6 6-7 7-12 5-11 0-7 1-2 0-0 1-5 2-3	N+A 0-3 0-0 1-3 0-1 4-8 4-9 0-5 0-0 0-0 0-0 1-4 0-1	м-а 0-0 8-8 0-0 1-1 3-3 1-2 2-2 2-2 0-0 0-0 0-0 0-0 2-3		R DR 0 1 3 5 0 1 3 3 0 4 5 5 3 1 5 5 3 1 0 4 5 5 3 1 0 5 3 1 0 5 0 1 2 5 0 0	1 1 8 1 6 4 6 5 4 0 2 7	PF 1 1 2 1 3 1 2 1 0 0 1	FD 0 6 0 2 3 1 3 1 0 0 2	2 24 7 13 21 15 2 2 0 3 6	3 0 2 1 2 3 0 0 2 0 2 0	0 0 1 4 2 1 0 1 2 0	1 2 1 1 0 0 0 0 0 2	BS 1 2 0 1 1 0 2 0 2 0 0 1	BA 0 0 0 0 0 0 1 0 1 0 1 0	29 23 19 27 28 3 12 12 -3 13 6	1 st 2 nd GM	FG% 3PT% FT% FG% 3PT% FT% SPT% FT%	16-32 5-18 13-14 18-35 5-16 4-5 34-67 10-34 17-19	50.0% 27.8% 92.9% 51.4% 31.3% 80% 50.7% 29.4% 89.5%
6 9 1 4 5 3 2 10 11 0 20 14	Robert Miller II Jalen Reed Jordan Sears Dij Balley Cam Carter Curtis Givens I Mike Williams Daimion Collin Corey Chest Vyctorius Mille Derek Fountai Trace Young Adam Benhayo	F G G G UII S S S S S	22:36 22:54 14:10 23:18 30:45 21:21 16:43 17:06 03:18 12:48 13:11 00:55	NH-A 1-5 8-9 3-6 6-7 7-12 5-11 0-7 1-2 0-0 1-5 2-3 0-0	M-A 0-3 0-0 1-3 0-1 4-8 4-9 0-5 0-0 0-0 0-0 1-4 0-1 0-0	м-а 0-0 8-8 0-0 1-1 3-3 1-2 2-2 0-0 0-0 0-0 0-0 2-3 0-0		R DR 0 1 3 5 0 1 3 3 0 4 5 5 1 5 3 1 0 5 1 5 3 1 0 0 1 1 2 5 0 0 0 0	1 8 1 6 4 6 5 4 0 2 7 0	PF 1 1 2 1 3 1 2 1 0 0 1 0 1 0 0 1 0 0 0 0 0 0 0 0 0	FD 0 6 0 2 3 1 3 1 3 1 0 0 2 0 2 0	2 24 7 13 21 15 2 2 0 3 6 0	3 0 2 1 2 3 0 0 2 0 0 2 0 0	0 0 1 1 4 2 1 0 1 2 0 0 0 0	1 0 2 1 1 1 0 0 0 0 0 0 0 2 0	BS 1 2 0 1 1 0 2 0 0 2 0 0 1 1 0 0	BA 0 0 0 0 0 0 0 1 0 1 0 1 0 0	29 23 19 27 28 3 12 12 -3 13 6 3	1 st 2 nd GM	FG% 3PT% FT% FG% 3PT% FT% SPT% FT%	16-32 5-18 13-14 18-35 5-16 4-5 34-67 10-34 17-19	50.0% 27.8% 92.9% 51.4% 31.3% 80% 50.7% 29.4% 89.5%
6 9 1 4 5 3 2 10 11 0 20 14 25	Robert Miller II Jalen Reed Jordan Sears Dji Balley Cam Carter Curtis Givens I Mike Williams Daimion Colline Corey Chest Vyctorius Mille Derek Fountair Trace Young Adam Benhayo m	F G G G UII S S S S S	22:36 22:54 14:10 23:18 30:45 21:21 16:43 17:06 03:18 12:48 13:11 00:55	NH-A 1-5 8-9 3-6 6-7 7-12 5-11 0-7 1-2 0-0 1-5 2-3 0-0	M-A 0-3 0-0 1-3 0-1 4-8 4-9 0-5 0-0 0-0 0-0 1-4 0-1 0-0	M-A 0-0 8-8 0-0 1-1 3-3 1-2 2-2 0-0 0-0 0-0 0-0 2-3 0-0 0-0 0-0		R DR 0 1 3 5 0 1 3 3 0 4 1 5 0 1 1 5 3 1 0 5 1 1 0 0 1 1 2 5 0 0 0 0	1 8 1 6 4 6 5 4 0 2 7 0 0 0 1	PF 1 1 1 1 2 1 3 1 2 1 0 0 1 0 0 0 0	FD 0 6 0 2 3 1 3 1 3 1 0 0 2 0 2 0	2 24 7 13 21 5 2 2 0 3 6 0 0	3 0 2 1 2 3 0 0 2 0 0 0 0 0	0 0 1 1 4 2 1 0 1 2 0 0 0 0 0 0	1 0 2 1 1 1 0 0 0 0 0 0 0 2 0	BS 1 2 0 1 1 0 2 0 0 2 0 0 1 1 0 0	BA 0 0 0 0 0 0 0 1 0 1 0 1 0 0	29 23 19 27 28 3 12 12 -3 13 6 3	1 st 2 nd GM	FG% 3PT% FT% FG% 3PT% FT% SPT% FT%	16-32 5-18 13-14 18-35 5-16 4-5 34-67 10-34 17-19	50.0% 27.8% 92.9% 51.4% 31.3% 80% 50.7% 29.4% 89.5%
6 9 1 4 5 3 2 10 11 0 20 14 25 Tear	Robert Miller II Jalen Reed Jordan Sears Dji Balley Cam Carter Curtis Givens I Mike Williams Daimion Colline Corey Chest Vyctorius Mille Derek Fountair Trace Young Adam Benhayo m	F G G III III s oune	22:36 22:54 14:10 23:18 30:45 21:21 16:43 17:06 03:18 12:48 13:11 00:55 00:55	MA 1-5 8-9 3-6 6-7 7-12 5-11 0-7 1-2 0-0 1-5 2-3 0-0 0-0 34-67	M+A 0-3 0-0 1-3 0-1 4-8 4-9 0-5 0-0 0-0 0-0 1-4 0-1 0-0 0-0	M-A 0-0 8-8 0-0 1-1 3-3 1-2 2-2 2-2 0-0 0-0 0-0 0-0 2-3 0-0 0-0 0-0		R DR 0 1 3 5 0 1 3 3 0 4 1 5 0 4 1 5 3 1 0 5 3 1 0 0 1 1 2 5 0 0 0 0 0 0 1 0	1 1 8 1 6 4 6 5 4 0 2 7 0 0 0 1	PF 1 1 1 1 2 1 3 1 2 1 0 0 1 0 0 0 0	FD 0 6 0 2 3 1 3 1 0 0 2 0 0 0 0	2 24 7 13 21 15 2 2 0 3 6 0 0 0	3 0 2 1 2 3 0 0 2 0 0 0 0 0 0 0 0 0 0 0 0 0 0 0	0 0 1 1 4 2 1 0 1 2 0 0 0 0 0 0 1 2	1 0 2 1 1 0 0 0 0 0 0 0 0 0 0 7	BS 1 2 0 0 1 0 2 0 0 1 0 0 1 0 0 7 7	BA 0 0 0 0 0 0 1 0 1 0 0 0 0 0 0	29 23 19 27 28 3 12 12 -3 13 6 3 3 3 5	1 st 2 nd GM	FG% 3PT% FT% FG% 3PT% FT% SPT% FT%	16-32 5-18 13-14 18-35 5-16 4-5 34-67 10-34 17-19	50.0% 27.8% 92.9% 51.4% 31.3% 80% 50.7% 29.4% 89.5%
6 9 1 4 5 3 2 10 11 0 20 14 25 Tear	Robert Miller II Jalen Reed Jordan Sears Dji Balley Cam Carter Curtis Givens I Mike Williams Daimion Colline Corey Chest Vyctorius Mille Derek Fountair Trace Young Adam Benhayo m	F G G G UII S S S S S	22:36 22:54 14:10 23:18 30:45 21:21 16:43 17:06 03:18 12:48 13:11 00:55	MA 1-5 8-9 3-6 6-7 7-12 5-11 0-7 1-2 0-0 1-5 2-3 0-0 0-0 34-67 34-67	M+A 0-3 0-0 1-3 0-1 4-8 4-9 0-5 0-0 0-0 0-0 1-4 0-1 0-0 0-0	M-A 0-0 8-8 0-0 1-1 3-3 1-2 2-2 0-0 0-0 0-0 0-0 2-3 0-0 0-0 17-19		R DR 0 1 3 5 0 1 3 5 0 1 3 3 4 5 5 1 3 3 4 5 5 3 1 5 3 1 1 5 3 1 1 5 3 1 1 2 5 0 0 0 0 0 1 0 4 31	t tot 1 8 1 6 4 4 6 5 4 4 0 2 7 0 0 0 1 45 5 5 5 5 5 5 6 6 6 7 7 0 0 0 1 1 1 1 1 1 1 1 1 1 1 1 1	PF 1 1 1 2 1 3 1 2 1 0 0 1 0 0 1 1 3	FD 0 6 0 2 3 1 3 1 0 0 0 0 0 0 1 8	2 24 7 13 21 5 2 2 0 3 6 0 0 0 95	3 0 2 1 2 3 0 0 2 0 0 0 0 0 0 0 0 0 0 0 0 0 0 0	0 0 1 1 4 2 1 0 0 0 0 0 0 0 0 12 eechn	1 0 2 1 1 0 0 0 0 0 0 0 0 0 0 0 0 0 7 7	BS 1 2 0 1 0 2 0 0 1 0 0 1 0 0 7 Fou	BA 0 0 0 0 0 0 0 0 0 1 1 0 0 0 1 1 0 0 0 0 1 1 0 0 0 1 1 0	29 23 19 27 28 3 12 12 -3 13 6 3 3 3 5	1 st 2 nd GM	FG% 3PT% FT% FG% 3PT% FT% SPT% FT%	16-32 5-18 13-14 18-35 5-16 4-5 34-67 10-34 17-19	50.0% 27.8% 92.9% 51.4% 31.3% 80% 50.7% 29.4% 89.5%
6 9 1 4 5 3 2 10 11 0 20 14 25 Tear Tota	Robert Miller II Jalen Reed Jordan Sears Dji Balley Cam Carter Curtis Givens Mike Williams Daimion Collin Corey Chest Darek Fountair Trace Young Adam Benhayo m als	F G G III III s oune	22:36 22:54 14:10 23:18 30:45 21:21 16:43 17:06 03:18 12:48 13:11 00:55 00:55	MA 1-5 8-9 3-6 6-7 7-12 5-11 0-7 1-2 0-0 1-5 2-3 0-0 0-0 34-67 34-67	M+A 0-3 0-0 1-3 0-1 4-8 4-9 0-5 0-0 0-0 1-4 0-1 0-0 0-0 10-34	M-A 0-0 8-8 0-0 1-1 3-3 1-2 2-2 0-0 0-0 0-0 0-0 0-0 0-0 0-0 17-19 from		R DR 0 1 3 5 0 1 3 3 0 4 1 5 0 4 1 5 3 1 0 5 3 1 0 0 1 1 2 5 0 0 0 0 0 0 1 0	t tot 1 8 1 6 4 4 6 5 4 4 0 2 7 0 0 0 1 45 5 5 5 5 5 5 6 6 6 7 7 0 0 0 1 1 1 1 1 1 1 1 1 1 1 1 1	PF 1 1 1 2 1 1 3 1 2 1 0 0 1 1 0 0 1 1 3 1 3 1 0 0 0 1 1 0 0 0 1 1 0 0 0 1 1 0 0 0 1 1 0 0 0 1 1 0 0 0 1 1 0 0 0 1 1 0 0 0 1 1 0 0 0 1 1 0 0 0 1 1 0 0 0 1 1 0 0 0 1 1 0 0 0 1 1 0 0 0 1 1 0 0 0 0 1 1 0 0 0 0 1 0	FD 0 6 0 2 3 1 3 1 0 0 0 0 0 0 1 8	2 24 7 13 21 5 2 2 0 3 6 0 0 0 95	3 0 2 1 2 3 0 0 2 0 0 0 0 0 0 0 0 0 0 0 0 0 0 0	0 0 1 1 4 2 1 0 0 0 0 0 0 0 0 0 0 0 0 0 0 0 0 0 0	1 0 2 1 1 0 0 0 0 0 0 0 0 0 0 0 0 0 0 0	BS 1 2 0 0 1 0 2 0 0 1 0 2 0 1 0 0 1 0 7 Fou	BA 0 0 0 0 0 0 0 0 0 1 0 0 1 1 0 0 0 0 1 1 0 0 0 1 1 0	29 23 19 27 28 3 12 12 -3 13 6 3 3 3 5	1 st 2 nd GM	FG% 3PT% FT% FG% 3PT% FT% SPT% FT%	16-32 5-18 13-14 18-35 5-16 4-5 34-67 10-34 17-19	50.0% 27.8% 92.9% 51.4% 31.3% 80% 50.7% 29.4% 89.5%
6 9 1 4 5 3 2 10 11 0 20 14 25 Tear Tota Bigg	Robert Miller II Jalen Reed Jordan Sears Dij Balley Cam Carter Curtis Givens I Mike Williams Daimion Collin Corey Chest Vyctorius Mille Derek Fountai Trace Young Adam Benhayo m als	F G G G III III s s r n oune ULM 2 (1 st 19:13) 3	22:36 22:54 14:10 23:18 30:45 21:21 16:43 17:06 03:18 12:48 13:11 00:55 00:55	MA 1-5 8-9 3-6 6-7 7-12 5-11 0-7 1-2 0-0 1-5 2-3 0-0 0-0 34-67 34-67	M+A 0-3 0-0 1-3 0-1 4-8 4-9 0-5 0-0 0-0 1-4 0-1 0-0 1-0 10-34 Points	M-A 0-0 8-8 0-0 1-1 3-3 1-2 2-2 0-0 0-0 0-0 0-0 0-0 0-0 0-0 17-19 from		R DR 0 1 3 5 0 1 3 5 0 1 3 3 0 4 1 5 5 1 0 5 3 1 1 5 0 0 1 1 2 5 0 0 0 0 1 0 4 31	1 TOT 1 8 1 6 4 6 5 4 6 5 4 0 2 7 0 0 1 45 1 45 1 1 1 8 1 1 1 1 1 1 1 1 1 1 1 1 1	PF 1 1 1 2 1 3 1 2 1 0 0 0 1 1 0 0 1 1 3 1 2 1 1 2 1 3 1 2 1 1 2 1 3 1 1 2 1 3 1 1 2 1 1 3 1 1 1 2 1 1 1 3 1 1 1 3 1 1 1 3 1 1 1 3 1 1 3 1 1 1 1 3 1 1 3 1 1 1 3 1 1 3 1 1 3 1 1 3 1 1 3 1 1 1 3 1 1 3 1 1 3 1 3 1 1 3 1 1 1 1 1 1 1 1 1 1 1 1 1	FD 0 6 0 2 3 1 3 1 0 0 2 0 0 0 2 0 0 0 1 8 Per	2 24 7 13 21 15 2 2 0 3 6 0 0 0 95 iod	3 0 2 1 2 3 0 0 2 0 0 0 0 0 0 0 0 0 0 0 0 0 0 0	0 0 1 1 4 2 1 0 1 2 0 0 0 0 0 0 0 0 0 0 0 0 0 0 0	1 0 2 1 1 0 0 0 0 0 0 0 0 0 0 0 0 0 0 0	BS 1 2 0 0 1 0 2 0 0 1 0 0 1 0 0 1 0 0 7 Fou	BA 0 0 0 0 0 0 0 0 0 1 0 0 1 1 0 0 0 0 1 1 0 0 0 1 1 0	29 23 19 27 28 3 12 12 -3 13 6 3 3 3 5	1 st 2 nd GM	FG% 3PT% FT% FG% 3PT% FT% SPT% FT%	16-32 5-18 13-14 18-35 5-16 4-5 34-67 10-34 17-19	50.0% 27.8% 92.9% 51.4% 31.3% 80% 50.7% 29.4% 89.5%
6 9 1 4 5 3 2 10 11 0 20 14 25 Tear Tota Bigg	Robert Miller II Jalen Reed Jordan Sears Dij Balley Cam Carter Curtis Givens I Mike Williams Daimion Collin Corey Chest Vyctorius Mille Derek Fountai Trace Young Adam Benhayo m als	F G G G III III s oune <u>ULM</u> 2 (1 st 19:13) 3	22:36 22:54 14:10 23:18 30:45 21:21 16:43 17:06 03:18 12:48 13:11 00:55 00:55	MA 1-5 8-9 3-6 6-7 7-12 5-11 0-7 1-2 0-0 1-5 2-3 0-0 0-0 34-67 34-67 (-2)	MAA 0-3 0-0 1-3 0-1 4-8 4-9 0-5 0-0 0-0 0-0 0-0 1-4 0-0 0-0 0-0 10-34 Points Turno	MAA 0-0 8-8 0-0 1-1 3-3 1-2 2-2 2-2 0-0 0-0 0-0 0-0 0-0 0-0 0-0 0		R DR 0 1 3 5 3 3 0 4 1 5 3 1 5 3 1 5 3 1 2 5 0 0 1 0	1 TOT 1 8 1 6 4 6 5 4 6 5 4 0 2 7 0 0 1 4 5 4 5 4 0 2 7 0 0 1 1 4 5 4 5 4 5 4 5 4 5 4 5 4 5 5 5 4 5 5 5 5 5 5 5 5 5 5 5 5 5	PF 1 1 2 1 3 1 2 1 3 1 2 1 0 0 0 1 1 3 1 2 1 1 2 1 1 2 1 3 1 2 1 1 2 1 3 1 2 1 1 3 1 2 1 1 2 1 3 1 2 1 1 3 1 2 1 3 1 2 1 3 1 2 1 3 1 2 1 3 1 2 1 3 1 2 1 3 1 2 1 3 1 2 1 3 1 2 1 3 1 2 1 3 1 2 1 3 1 2 1 3 1 2 1 3 1 2 1 3 1 2 1 3 1 2 1 3 1 3 1 2 1 3 1 3 1 2 1 3 1 1 1 1 1 1 1 1 1 1 1 1 1	FD 0 6 0 2 3 1 3 1 0 0 0 0 0 0 1 8	2 24 7 13 21 15 2 2 0 3 6 0 0 0 95 iod	3 0 2 1 2 3 0 0 2 0 0 0 0 0 0 0 0 0 0 0 0 0 0 0	0 0 1 1 4 2 1 0 0 0 0 0 0 0 0 0 0 0 0 0 0 0 0 0 0	1 0 2 1 1 0 0 0 0 0 0 0 0 0 0 0 0 0 0 0	BS 1 2 0 0 1 0 2 0 0 1 0 2 0 1 0 0 1 0 7 Fou	BA 0 0 0 0 0 0 0 0 0 1 0 0 1 1 0 0 0 0 1 1 0 0 0 1 1 0	29 23 19 27 28 3 12 12 -3 13 6 3 3 3 5	1 st 2 nd GM	FG% 3PT% FT% FG% 3PT% FT% SPT% FT%	16-32 5-18 13-14 18-35 5-16 4-5 34-67 10-34 17-19	50.0% 27.8% 92.9% 51.4% 31.3% 80% 50.7% 29.4%
6 9 1 4 5 3 2 10 11 0 20 14 25 Tear Tota Bigg Bes Leae Tim	Robert Miller II Jalen Reed Jordan Sears Dji Balley Cam Carter Curtis Givens is Mike Williams Daimion Collin: Corey Chest Daimion Collin: Corey Chest Derek Fountai Trace Young Adam Benhaya m als gest lead t Scoring Run	G G G III III S s rr n oune ULM 2 (1 ⁶¹ 19:13) 3 8(2 nd 4.56)	22:36 22:54 14:10 23:18 30:45 21:21 16:43 17:06 03:18 12:48 13:11 00:55 00:55	NAA 1-5 8-9 3-6 6-7 7-12 5-11 0-7 1-5 2-3 0-0 1-5 2-3 0-0 34-67	MAA 0-3 0-0 1-3 0-1 4-8 4-9 0-5 0-0 0-0 0-0 1-4 0-1 0-0 0-0 10-34 Points Turno Paint	MAA 0-0 8-8 0-0 1-1 3-3 1-2 2-2 2-2 0-0 0-0 0-0 0-0 0-0 0-0 0-0 0		R DR 0 1 3 5 3 3 0 4 1 5 3 1 5 3 1 5 3 1 2 5 0 0 1 0	Tot 1 8 1 8 1 6 4 6 5 4 0 2 7 0 0 1 45 2 45	PF 1 1 1 2 1 3 1 2 1 0 0 1 0 0 1 1 0 0 1 1 2 1 1 1 2 1 1 1 2 1 1 1 2 1 1 1 2 1 1 1 2 1 1 1 2 1 1 1 1 2 1 1 1 1 2 1 1 1 2 1 1 1 1 1 1 1 1 1 1 1 1 1	FD 0 6 0 2 3 1 3 1 0 0 2 0 0 0 2 0 0 0 1 8 Per	2 24 7 13 21 5 2 0 3 6 0 0 95 iod	3 0 2 1 2 3 0 0 2 0 0 0 0 0 0 0 0 1 3 Te by F	0 0 1 1 4 2 1 0 1 2 0 0 0 0 0 12 2 rechn 2 2 r 3	1 0 2 1 1 0 0 0 0 0 0 0 0 0 0 0 0 0 0 0	BS 1 2 0 0 1 0 2 0 0 1 0 0 1 0 0 1 0 0 7 Fou	BA 0 0 0 0 0 0 0 0 0 1 0 0 1 1 0 0 0 0 1 1 0 0 0 1 1 0	29 23 19 27 28 3 12 12 -3 13 6 3 3 3 5	1 st 2 nd GM	FG% 3PT% FT% FG% 3PT% FT% SPT% FT%	16-32 5-18 13-14 18-35 5-16 4-5 34-67 10-34 17-19	50.0% 27.8% 92.9% 51.4% 31.3% 80% 50.7% 29.4% 89.5%

vc	ZAA					C 11/10/	A	lab	iketba ama 1 Asse -25 Me	St.	at L Centi	.SU er, Bat		uge		c	Officia	Is: Terr	y Oglesby, Ow	Game Dr Attend	me: 4:00 PM uration: 2:09 dance: 7,247 Diancis Poole
laba	ama St 61		Re	cord: 0			_														,
				FG	3P	FT		bou			uls	ΤР	AS	то	ST	Blo		+/		ting By P	
	Name		Min	M-A	M-A	M-A	_	DR		PF	FD	0	0			BS	BA		1 st FG%	12-30	40.0%
35	Ubong Okon	c		0-0	0-0	0-0	1	0	1	4	2	0	0	1	0	0	0	-10	3PT%		0.0%
1	Amarr Knox	G		8-19	0-5	4-6	1	1	_	4	5	20	2	3	2	0	2	0	FT%	8-10	80%
3	CJ Hines	G	33:04	4-13	0-6	5-5 1-2	1	0	1	0	3	13 3	1	1	2	0	0	-8 -8	2 nd FG%	8-30	26.7%
11 20	Micah Octave Antonio "TJ" Ma					1-2	4	4	8	2	1	3	1	2	2	0	1		3PT%		8.3%
		adiock G	00.0-	6-14 1-2	1-1						2		1				2	-10	FT%	12-16	75%
4	Mario Andrews		22:19		0-0	0-1	4	6	10	2	_	2		2	2	0		-9	GM FG%	20-60	33.3%
2	Micah Simpson		19:00	0-6	0-5	2-2	1	1	2	3	1		1	1	0	0	0	-20	3PT%		5.0%
25	Jasteven Walke	er	09:13	0-1	0-1	0-1	0	2			1	0	0	0	0	0	0	6	FT%	20-26	76.9%
0	D'Ante Bass		06:33	0-0	0-0	0-0	0	1	1	1	0	0	0	1	0	0	0	-5	Dead	d Ball Reb	ounds: 4, 1
5	Tyler Mack		02:27	0-0	0-0	0-0	0	0	0	0	0	0	0	1	0	0	0	-1			
Tear							2	2	4			0		1							
Tota	ls			20-60	1-20	20-26	15	23	38	23	21	61	6	15	10	2	6	-13 ONE			
.50	14		Re	cord: 2			-			-				_	_			_			
	. Name		Re Min	FG M-A	0 3P M-A	FT M-A		bou DR		Fo	uls FD	тр	AS	то	ѕт	Blo BS	CKS BA	+/-	Shoot 1 st FG%	ting By P 8-25	eriod 32.0%
		F	Min	FG	3P							TP	AS 2	то 0	ST 0			+/-		8-25	
NO.	Name	F	Min 12:32	FG M-A	3P M-A	M-A	OR	DR	тот	PF	FD					BS	BA		1 st FG%	8-25	32.0%
NO. 6	. Name Robert Miller III		Min 12:32 23:40	FG M-A 1-1	3P M-A 0-0	M-A 0-0	OR 0	DR 3	тот 3 3	PF 1 2 3	FD 1	2 6 18	2	0	0	вs 2	ва 0	-1	1 st FG% 3PT%	8-25 3-13	32.0% 23.1%
NO. 6 9	Name Robert Miller III Jalen Reed	F	Min 12:32 23:40	FG M-A 1-1 2-3	3P M-A 0-0 0-0	M-A 0-0 2-4	0R 0	DR 3 3	тот 3 3	РF 1 2	FD 1 4	2	2 0	0	0	вs 2 0	ва 0 0	-1 2	1 st FG% 3PT% FT%	8-25 3-13 7-14 13-22	32.0% 23.1% 50%
NO. 6 9 1	Name Robert Miller III Jalen Reed Jordan Sears	F G G	Min 12:32 23:40 29:34	FG M-A 1-1 2-3 4-9	3P M-A 0-0 0-0 1-5	M-A 0-0 2-4 9-11	0R 0 1	DR 3 3 2	тот 3 3	PF 1 2 3	FD 1 4 8	2 6 18	2 0 5	0 2 1	0 1 2	вs 2 0 1	ва 0 0	-1 2 22	1 st FG% 3PT% FT% 2 nd FG%	8-25 3-13 7-14 13-22	32.0% 23.1% 50% 59.1%
NO. 6 9 1 4	Name Robert Miller III Jalen Reed Jordan Sears Dji Bailey	F G G G	Min 12:32 23:40 29:34 36:11	FG M-A 1-1 2-3 4-9 4-6	3P M-A 0-0 0-0 1-5 0-1	M-A 0-0 2-4 9-11 7-10	0R 0 1	DR 3 2 6	тот 3 3 3 7	PF 1 2 3 2	FD 1 4 8 5	2 6 18 15	2 0 5 4	0 2 1 1	0 1 2 1	BS 2 0 1 0	BA 0 0 0	-1 2 22 16	1 st FG% 3PT% FT% 2 nd FG% 3PT%	8-25 3-13 7-14 13-22 4-7	32.0% 23.1% 50% 59.1% 57.1%
NO 6 9 1 4 5	Name Robert Miller III Jalen Reed Jordan Sears Dji Bailey Cam Carter	F G G	Min 12:32 23:40 29:34 36:11 29:18	FG M-A 1-1 2-3 4-9 4-6 5-11	3P M-A 0-0 0-0 1-5 0-1 4-5	M-A 0-0 2-4 9-11 7-10 7-7	0R 0 1 1 0	DR 3 2 6 3	тот 3 3 3 7 3 3 3 1	PF 1 2 3 2 2 3 2 3 2	FD 1 4 8 5 4	2 6 18 15 21 4 6	2 0 5 4 1 0 0	0 2 1 1 3 1 4	0 1 2 1 1 1 0	вs 2 0 1 0 1	BA 0 0 0 1	-1 2 22 16 15 11 -10	1 st FG% 3PT% FT% 2 nd FG% 3PT% FT%	8-25 3-13 7-14 13-22 4-7 18-20 21-47	32.0% 23.1% 50% 59.1% 57.1% 90%
NO 6 9 1 4 5 10	Name Robert Miller III Jalen Reed Jordan Sears Dji Balley Cam Carter Daimion Collins	F G G G	Min 12:32 23:40 29:34 36:11 29:18 16:20	FG M-A 1-1 2-3 4-9 4-6 5-11 2-3	3P M-A 0-0 1-5 0-1 4-5 0-0	M-A 0-0 2-4 9-11 7-10 7-7 0-0	0R 0 1 1 0 0	DR 3 2 6 3 3	тот 3 3 3 7 3 3 3 1 1	PF 1 2 3 2 2 3	FD 1 4 8 5 4 0	2 6 18 15 21 4 6 0	2 0 5 4 1	0 2 1 1 3 1	0 1 2 1 1	BS 2 0 1 0 1 2	BA 0 0 0 1 0	-1 2 22 16 15 11	1 st FG% 3PT% FT% 2 nd FG% 3PT% FT% GM FG%	8-25 3-13 7-14 13-22 4-7 18-20 21-47	32.0% 23.1% 50% 59.1% 57.1% 90% 44.7%
NO. 6 9 1 4 5 10 2	Name Robert Miller III Jalen Reed Jordan Sears Dji Bailey Cam Carter Daimion Collins Mike Williams II	F G G I I I	Min 12:32 23:40 29:34 36:11 29:18 16:20 10:10	FG M-A 1-1 2-3 4-9 4-6 5-11 2-3 2-5	3P N-A 0-0 1-5 0-1 4-5 0-0 2-5	M-A 0-0 2-4 9-11 7-10 7-7 0-0 0-0	OR 0 1 1 0 0 0 1 1 1	DR 3 2 6 3 3 3 1	тот 3 3 3 7 3 3 3 1	PF 1 2 3 2 2 3 2 3 1	FD 1 4 8 5 4 0 0	2 6 18 15 21 4 6 0 2	2 0 5 4 1 0 0	0 2 1 1 3 1 4	0 1 2 1 1 1 0	BS 2 0 1 0 1 2 0	BA 0 0 0 1 0 0 0	-1 2 22 16 15 11 -10	1 st FG% 3PT% FT% 2 nd FG% 3PT% FT% GM FG% 3PT% FT%	8-25 3-13 7-14 13-22 4-7 18-20 21-47 7-20 25-34	32.0% 23.1% 50% 59.1% 57.1% 90% 44.7% 35.0%
NO 6 9 1 4 5 10 2 3	Name Robert Miller III Jalen Reed Jordan Sears Dji Bailey Cam Carter Daimion Collins Mike Williams II Curtis Givens II	F G G I I I	Min 12:32 23:40 29:34 36:11 29:18 16:20 10:10 11:04	FG M-A 1-1 2-3 4-9 4-6 5-11 2-3 2-5 0-4	3P N=A 0-0 1-5 0-1 4-5 0-0 2-5 0-2	M-A 0-0 2-4 9-11 7-10 7-7 0-0 0-0 0-0 0-0	OR 0 1 1 0 0 0 0	DR 3 2 6 3 3 1 0	тот 3 3 3 7 3 3 3 1 1	PF 1 2 3 2 2 3 2 3 3	FD 1 4 8 5 4 0 0 0 0	2 6 18 15 21 4 6 0	2 0 5 4 1 0 2	0 2 1 1 3 1 4 2	0 1 2 1 1 1 0 0	BS 2 0 1 0 1 2 0 0 0	BA 0 0 0 1 0 0 0 1	-1 2 22 16 15 11 -10 -6	1 st FG% 3PT% FT% 2 nd FG% 3PT% FT% GM FG% 3PT% FT%	8-25 3-13 7-14 13-22 4-7 18-20 21-47 7-20 25-34	32.0% 23.1% 50% 59.1% 57.1% 90% 44.7% 35.0% 73.5%
NO 6 9 1 4 5 10 2 3 20	Name Robert Miller III Jalen Reed Jordan Sears Dji Bailey Cam Carter Daimion Collins Mike Williams II Curtis Givens II Derek Fountain Vyctorius Miller	F G G I I I	Min 12:32 23:40 29:34 36:11 29:18 16:20 10:10 11:04 22:48	FG M-A 1-1 2-3 4-9 4-6 5-11 2-3 2-5 0-4 1-3	3P M-A 0-0 1-5 0-1 4-5 0-0 2-5 0-2 0-2 0-0	M-A 0-0 2-4 9-11 7-10 7-7 0-0 0-0 0-0 0-0 0-2	OR 0 1 1 0 0 0 1 1 1	DR 3 2 6 3 3 1 0 5	TOT 3 3 7 3 3 1 1 6	PF 1 2 3 2 2 3 2 3 1	FD 1 4 8 5 4 0 0 0 0 1	2 6 18 15 21 4 6 0 2	2 0 5 4 1 0 2 0	0 2 1 1 3 1 4 2 0	0 1 2 1 1 1 0 0	BS 2 0 1 0 1 2 0 0 0 0	BA 0 0 1 0 0 1 0 1 0 1 0	-1 2 22 16 15 11 -10 -6 17	1 st FG% 3PT% FT% 2 nd FG% 3PT% FT% GM FG% 3PT% FT%	8-25 3-13 7-14 13-22 4-7 18-20 21-47 7-20 25-34	32.0% 23.1% 50% 59.1% 57.1% 90% 44.7% 35.0% 73.5%
6 9 1 4 5 10 2 3 20 0	Name Robert Miller III Jalen Reed Jordan Sears Dji Balley Cam Carter Daimion Collins Mike Williams II Curtis Givens II Derek Fountain Vyctorius Miller n	F G G I I I	Min 12:32 23:40 29:34 36:11 29:18 16:20 10:10 11:04 22:48	FG M-A 1-1 2-3 4-9 4-6 5-11 2-3 2-5 0-4 1-3	3P M-A 0-0 1-5 0-1 4-5 0-0 2-5 0-2 0-2 0-0	M-A 0-0 2-4 9-11 7-10 7-7 0-0 0-0 0-0 0-0 0-2	0R 0 1 1 0 0 0 0 1 1 0 2	DR 3 2 6 3 3 1 0 5 0	TOT 3 3 7 3 3 1 1 6 0	PF 1 2 3 2 2 3 2 3 1 2	FD 1 4 8 5 4 0 0 0 0 1	2 6 18 15 21 4 6 0 2 0	2 0 5 4 1 0 2 0	0 2 1 1 3 1 4 2 0 0	0 1 2 1 1 1 0 0	BS 2 0 1 0 1 2 0 0 0 0	BA 0 0 1 0 0 1 0 1 0 1 0	-1 2 22 16 15 11 -10 -6 17	1 st FG% 3PT% FT% 2 nd FG% 3PT% FT% GM FG% 3PT% FT%	8-25 3-13 7-14 13-22 4-7 18-20 21-47 7-20 25-34	32.0% 23.1% 50% 59.1% 57.1% 90% 44.7% 35.0% 73.5%
NO. 6 9 1 4 5 10 2 3 20 0 0 Teat	Name Robert Miller III Jalen Reed Jordan Sears Dji Balley Cam Carter Daimion Collins Mike Williams II Curtis Givens II Derek Fountain Vyctorius Miller n	F G G I I I	Min 12:32 23:40 29:34 36:11 29:18 16:20 10:10 11:04 22:48	FG M-A 1-1 2-3 4-9 4-6 5-11 2-3 2-5 0-4 1-3 0-2	3P M-A 0-0 1-5 0-1 4-5 0-0 2-5 0-0 2-5 0-2 0-0 0-2	M-A 0-0 2-4 9-11 7-10 7-7 0-0 0-0 0-0 0-0 0-2 0-0	0R 0 1 1 0 0 0 0 1 1 0 2	DR 3 2 6 3 3 1 0 5 0	TOT 3 3 7 3 3 1 1 6 0 3	PF 1 2 3 2 2 3 2 3 1 2	FD 1 4 8 5 4 0 0 0 0 1 0 1 0	2 6 18 15 21 4 6 0 2 0 0	2 0 5 4 1 0 2 0 0 14	0 2 1 1 3 1 4 2 0 0 1 15	0 1 2 1 1 1 0 0 1 0 7	BS 2 0 1 2 0 0 0 0 0 0 0	BA 0 0 1 0 0 1 0 0 0 2	-1 2 22 16 15 11 -10 -6 17 -1	1 st FG% 3PT% FT% 2 nd FG% 3PT% FT% GM FG% 3PT% FT%	8-25 3-13 7-14 13-22 4-7 18-20 21-47 7-20 25-34	32.0% 23.1% 50% 59.1% 57.1% 90% 44.7% 35.0% 73.5%
NO. 6 9 1 4 5 10 2 3 20 0 0 Teat	Name Robert Miller III Jalen Reed Jordan Sears Dji Balley Cam Carter Daimion Collins Mike Williams II Curtis Givens II Derek Fountain Vyctorius Miller n	F G G I I I	Min 12:32 23:40 29:34 36:11 29:18 16:20 10:10 11:04 22:48	FG M-A 1-1 2-3 4-9 4-6 5-11 2-3 2-5 0-4 1-3 0-2 21-47	3P M-A 0-0 1-5 0-1 4-5 0-0 2-5 0-2 0-0 0-2 7-20	M-A 0-0 2-4 9-11 7-10 7-7 0-0 0-0 0-0 0-0 0-2 0-0 25-34	0R 0 0 1 1 0 0 0 1 1 0 0 1 1 0 2 6	DR 3 2 6 3 3 1 0 5 0 1 27	TOT 3 3 3 7 3 1 6 0 3 33	PF 1 2 3 2 2 3 1 2 3 1 2 2 1 2 1 2 1 2 1 2	FD 1 4 8 5 4 0 0 0 1 0 23	2 6 18 15 21 4 6 0 2 0 0 74	2 0 5 4 1 0 2 0 0 0 14	0 2 1 1 3 1 4 2 0 0 1 1 5 sechn	0 1 2 1 1 1 1 0 0 1 0 7 7	BS 2 0 1 0 1 2 0 0 0 0 0 0 0 0 5 0	BA 0 0 0 1 0 0 1 0 0 0 1 0 0 2 is:: N	-1 2 22 16 15 11 -10 -6 17 -1 13	1 st FG% 3PT% FT% 2 nd FG% 3PT% FT% GM FG% 3PT% FT%	8-25 3-13 7-14 13-22 4-7 18-20 21-47 7-20 25-34	32.0% 23.1% 50% 59.1% 57.1% 90% 44.7% 35.0% 73.5%
NO. 6 9 1 4 5 10 2 3 20 0 Tear Tota	Name Robert Miller III Jalen Reed Jordan Sears Dij Bailey Cam Carter Daimion Collins Mike Williams II Curtis Givens II Derek Fountain Vyctorius Miller n IIS	F G G G I I I	Min 12:32 23:40 29:34 36:11 29:18 16:20 10:10 11:04 22:48 08:23	FG M-A 1-1 2-3 4-9 4-6 5-11 2-3 2-5 0-4 1-3 0-2 21-47	3P M-A 0-0 1-5 0-1 4-5 0-0 2-5 0-2 0-0 0-2 7-20 7-20	M-A 0-0 2-4 9-11 7-10 7-7 0-0 0-0 0-0 0-0 0-2 0-0	0R 0 0 1 1 0 0 0 1 1 0 0 1 1 0 2 6	DR 3 2 6 3 2 6 3 1 0 5 0 1 27 A	TOT 3 3 3 7 3 1 6 0 3 33	PF 1 2 3 2 2 3 2 3 1 2	FD 1 4 8 5 4 0 0 0 1 0 23	2 6 18 15 21 4 6 0 2 0 0 74	2 0 5 4 1 0 2 0 0 0 14 14	0 2 1 1 3 1 4 2 0 0 1 1 5 echn	0 1 2 1 1 1 1 0 0 1 0 1 0 7 ical	BS 2 0 1 0 1 2 0 0 0 0 0 0 0 0 0 5 6 5 5 00	BA 0 0 0 1 0 0 1 0 0 1 0 0 2 2 is ::N	-1 2 22 16 15 11 -10 -6 17 -1 13	1 st FG% 3PT% FT% 2 nd FG% 3PT% FT% GM FG% 3PT% FT%	8-25 3-13 7-14 13-22 4-7 18-20 21-47 7-20 25-34	32.0% 23.1% 50% 59.1% 57.1% 90% 44.7% 35.0% 73.5%
NO. 6 9 1 4 5 10 2 3 20 0 Teat Tota Bigg	Name Robert Miller III Jalen Reed Jordan Sears Dji Bailey Cam Carter Daimion Collins Mike Williams II Derek Fountain Vyctorius Miller n 1 gest lead	ASU 0 (2 nd 12:38)	Min 12:32 23:40 29:34 36:11 29:8 16:20 10:10 11:04 22:48 08:23	FG M-A 1-1 2-3 4-9 4-6 5-11 2-3 2-5 0-4 1-3 0-2 21-47 21-47 SU	3P M-A 0-0 0-0 1-5 0-1 4-5 0-0 2-5 0-2 0-0 0-2 7-20 7-20 7-20	M-A 0-0 2-4 9-11 7-10 7-7 0-0 0-0 0-0 0-0 0-2 0-0 25-34	0R 0 0 1 1 0 0 0 1 1 0 0 1 1 0 2 6	DR 3 2 6 3 1 0 5 0 1 27 A	TOT 3 3 3 7 3 3 7 3 3 1 1 6 0 3 33 33 33 33 50 9	PF 1 2 3 2 2 3 1 2 2 1 2 1 2 1 2 1 2 1 2 1	FD 1 4 8 5 4 0 0 0 1 0 23	2 6 18 15 21 4 6 0 2 0 0 74	2 0 5 4 1 0 2 0 0 0 14 14	0 2 1 1 3 1 4 2 0 0 1 1 5 echn	0 1 2 1 1 1 1 0 0 1 0 7 7	BS 2 0 1 0 1 2 0 0 0 0 0 0 0 0 0 5 6 5 5 00	BA 0 0 0 1 0 0 1 0 0 0 1 0 0 2 is:: N	-1 2 22 16 15 11 -10 -6 17 -1 13	1 st FG% 3PT% FT% 2 nd FG% 3PT% FT% GM FG% 3PT% FT%	8-25 3-13 7-14 13-22 4-7 18-20 21-47 7-20 25-34	32.0% 23.1% 50% 59.1% 57.1% 90% 44.7% 35.0% 73.5%
NO. 6 9 1 4 5 10 2 3 20 0 Teau Tota Bigg	Name Robert Miller III Jalen Reed Jordan Sears Dji Balley Cam Carter Daimion Collins Mike Willams II Curtis Givens II Derek Fountain Vyctorius Miller mits gest lead 1 Scoring Run	F G G II II 0 (2 nd 12:38) 10(1 st 1:10)	Min 12:32 23:40 29:34 36:11 29:18 16:20 10:10 11:04 22:48 08:23	FG M-A 1-1 2-3 4-9 4-6 5-11 2-3 2-5 0-4 1-3 0-2 21-47 21-47 SU	3P MAA 0-0 0-0 1-5 0-1 4-5 0-0 2-5 0-2 0-0 0-2 7-20 7-20 7-20	M-A 0-0 2-4 9-11 7-10 7-7 0-0 0-0 0-0 0-0 0-2 0-0 25-34	0R 0 1 1 0 0 1 1 0 0 1 1 0 2 6	DR 3 2 6 3 3 1 0 5 0 1 27 A	TOT 3 3 3 7 3 3 1 1 6 0 3 3 3 3 3 5 5 5 5 5 5 5 5 5 5 5 5 5	PF 1 2 3 2 2 3 2 3 1 2 2 2 1 2 1 2 1 2 1 2	FD 1 4 8 5 4 0 0 0 1 0 23	2 6 18 15 21 4 6 0 2 0 0 74	2 0 5 4 1 0 2 0 0 0 14 14 1 4 by	0 2 1 1 3 1 4 2 0 0 1 1 5 echn	0 1 2 1 1 1 1 0 0 1 0 1 0 7 ical	BS 2 0 1 0 1 2 0 0 0 0 0 0 0 0 0 5 0 0 0 0 0 0 0 0 0	BA 0 0 0 1 0 0 1 0 0 1 0 0 2 2 is ::N	-1 2 22 16 15 11 -10 -6 17 -1 13	1 st FG% 3PT% FT% 2 nd FG% 3PT% FT% GM FG% 3PT% FT%	8-25 3-13 7-14 13-22 4-7 18-20 21-47 7-20 25-34	32.0% 23.1% 50% 59.1% 57.1% 90% 44.7% 35.0% 73.5%
NO. 6 9 1 4 5 10 2 3 20 0 7 Tear Tota Bigg Bess Lead	Name Robert Miller III Jalen Reed Jordan Sears Dji Bailey Cam Carter Daimion Collins Mike Williams II Derek Fountain Vyctorius Miller n 1 gest lead	F G G II II 0 (2 nd 12:38) 10(1 st 1:10)	Min 12:32 23:40 29:34 36:11 29:18 16:20 10:10 11:04 22:48 08:23 11:04 22:48 08:23 11:04 22:48 08:23 11:04 22:48 08:23 11:04 22:48 08:23 11:04 22:48 08:23 11:04 22:48 08:23 11:04 22:48 08:23 11:04 22:48 08:23 11:04 22:48 08:23 11:04 22:48 08:23 11:04 22:48 08:23 11:04 22:48 08:23 11:04 22:48 08:23 11:04 22:48 08:23 11:04 22:48 08:23 11:04 22:48 08:23 11:04 22:48 08:23 11:04 12:02 12:02 13:02 12:02 13:02 12:02 12:02 13:02 12:02 13:02 12:02	FG M-A 1-1 2-3 4-9 4-6 5-11 2-3 2-5 0-4 1-3 0-2 21-47 21-47 SU	3P MAA 0-0 0-0 1-5 0-1 4-5 0-0 2-5 0-2 0-0 0-2 7-20 7-20 7-20 Poin Turn Pain Seco	M-A 0-0 2-4 9-11 7-10 7-7 0-0 0-0 0-0 0-0 0-0 0-2 0-0 25-34	0R 0 0 1 1 0 0 0 1 1 0 0 0 1 1 0 0 2 6	DR 3 3 2 6 3 1 0 5 0 1 27 A A	TOT 3 3 3 7 3 3 1 1 6 0 3 3 3 3 3 3 5 5 9 9 30 3 3 3 3 3 3 3 3 3 5 5 5 5 5 5 5 5 5 5 5 5 5	PF 1 2 3 2 2 3 1 2 3 1 2 2 1 2 1 2 1 2 1 2	FD 1 4 8 5 4 0 0 0 1 0 23	2 6 18 15 21 4 6 0 2 0 0 74	2 0 5 4 1 0 2 0 0 0 14 14 14 14 1 1 3 3	0 2 1 1 3 1 4 2 0 0 1 15 echn y Per st	0 1 2 1 1 1 1 0 0 1 0 1 0 7 7 iical	BS 2 0 1 0 1 2 0 0 0 0 0 0 0 0 0 0 0 0 0	BA 0 0 0 1 0 0 1 0 0 0 1 0 0 2 2 s::N	-1 2 22 16 15 11 -10 -6 17 -1 13	1 st FG% 3PT% FT% 2 nd FG% 3PT% FT% GM FG% 3PT% FT%	8-25 3-13 7-14 13-22 4-7 18-20 21-47 7-20 25-34	32.0% 23.1% 50% 59.1% 57.1% 90% 44.7% 35.0% 73.5%

vc	ла					O 11/19/2	Ch 4 Ma	I Baskr arles ravich / 2024-2	ston Assem	So bly C	at	LSI Bati	J	ge			0	ficiale	lab	Hartness, V	Game D Atten	ime: 7:00 Juration: Idance: 6
Charl	eston So 68		Re	cord: 1	-5												0	inclais.	Jeb	nariness, v	vii Howard	, н.в. слу
				FG	3P	FT	Re	bour	nds	Fo	JIS	TP	AS	то	ет	Blo	cks	+/-		Shootin	ng By Pe	eriod
NO.	Name		Min	M-A	M-A	M-A	OR	DR	тот	PF	FD		AS	10	31	BS	BA	+/-	15	t FG%	13-36	36.19
2	Taje' Kelly	F		6-15	0-1	3-3	4	4	8	0	3	15	1	1	0	0	3	-9		3PT%	3-12	25.0%
23	Reis Jones	F	22:52	4-6	0-0	0-0	2	3	5	3	1	8	0	1	1	2	0	-6		FT%	5-10	50%
30	Thompson Ca	amara F	26:49	2-7	0-4	0-0	3	4	7	5	0	4	1	0	0	1	0	-7	2 ⁿ	d FG%	11-30	36.79
7	Daylen Berry	G	39:04	6-17	3-10	4-9	4	8	12	3	7	19	1	3	2	1	2	-10		3PT%	3-9	33.39
22	RJ Johnson	G	38:04	4-17	1-4	5-6	0	0	0	0	6	14	з	1	2	0	2	-5		FT%	9-11	81.89
34	Lase Olalere		15:42	0-0	0-0	0-0	1	1	2	3	0	0	0	1	0	0	0	-2	GI	M FG%	24-66	36.49
5	Derrick Harris	Jr.	16:04	2-4	2-2	2-3	0	2	2	4	1	8	0	2	0	0	0	-5	Г	3PT%	6-21	28.6
8	Jaylon Gibsor	ו	01:26	0-0	0-0	0-0	0	1	1	0	0	0	0	0	0	0	0	-1		FT%	14-21	66.79
Tear	m						4	1	5			0		0					-	Dead I	Ball Rebo	unds: 2
Tota	ls			24-66	6-21	14-21	18	24	42	18	18	68	6	9	5	4	7	-9				
.su	- 77		Re	cord: 4						-								ONE	_			
				FG M-A	3P M-A	FT M-A		DB		Fo		ΤР	AS	то	ST	BIC	DCKS RA	+/-			ng By Pe	
	Name		Min						TOT	PF	FD								15	t FG%	10-27	37.09
6	Robert Miller I	III F	17:42	0-2	0-2																	
						2-2	1	3	4	1	1	2	0	0	0	0	0	2		3PT%	1-7	
9	Jalen Reed	F		1-4	1-2	3-6	1	7	8	3	4	6	1	1	0	2	0	12		FT%	8-12	66.75
1	Jordan Sears	G	29:04	1-4 5-12	1-2 2-4	3-6 3-5	1 0	7 5	8 5	3	4	6 15	1	1	0 2	2 0	0	12 11	2 ^{rr}	FT% d FG%	8-12 20-32	66.75
1 4	Jordan Sears Dji Bailey	G	29:04 31:43	1-4 5-12 5-6	1-2 2-4 0-0	3-6 3-5 1-2	1 0 2	7 5 1	8 5 3	3 2 3	4 3 4	6 15 11	1 3 1	1 1 2	0 2 0	2 0 0	0 1 1	12 11 6	2 ⁿ	FT% d FG% 3PT%	8-12 20-32 3-8	66.75 62.55
1 4 5	Jordan Sears Dji Bailey Cam Carter	G G G	29:04 31:43 22:15	1-4 5-12 5-6 4-6	1-2 2-4 0-0 1-2	3-6 3-5 1-2 0-1	1 0 2 1	7 5 1 2	8 5 3 3	3 2 3 2	4 3 4 1	6 15 11 9	1 3 1 0	1 1 2 2	0 2 0 1	2 0 0 0	0 1 1 1	12 11 6 11	Ĩ	FT% FG% 3PT% FT%	8-12 20-32 3-8 5-11	66.7 62.5 37.5 45.5
1 4 5 10	Jordan Sears Dji Bailey Cam Carter Daimion Collin	G G G IS	29:04 31:43 22:15 22:03	1-4 5-12 5-6 4-6 2-6	1-2 2-4 0-0 1-2 0-1	3-6 3-5 1-2 0-1 1-2	1 0 2 1 3	7 5 1 2 4	8 5 3 3 7	3 2 3 2 1	4 3 4 1	6 15 11 9 5	1 3 1 0 1	1 1 2 2 1	0 2 0 1 0	2 0 0 3	0 1 1 1 0	12 11 6 11 -3	Ĩ	FT% d FG% 3PT% FT% M FG%	8-12 20-32 3-8 5-11 30-59	66.75 62.55 37.55 45.55 50.85
1 4 5 10 0	Jordan Sears Dji Bailey Cam Carter Daimion Collir Vyctorius Mille	G G G IS	29:04 31:43 22:15 22:03 22:53	1-4 5-12 5-6 4-6 2-6 9-14	1-2 2-4 0-0 1-2 0-1 0-3	3-6 3-5 1-2 0-1 1-2 1-3	1 2 1 3 0	7 5 1 2 4 0	8 5 3 7 0	3 2 3 2 1 3	4 3 4 1 3	6 15 11 9 5 19	1 3 1 0 1 2	1 1 2 2 1 0	0 2 0 1 0 2	2 0 0 3 0	0 1 1 1 0 0	12 11 6 11 -3 3	Ĩ	FT% 3PT% FT% M FG% 3PT%	8-12 20-32 3-8 5-11 30-59 4-15	66.7 62.5 37.5 45.5 50.8 26.7
1 4 5 10 0 11	Jordan Sears Dji Bailey Cam Carter Daimion Collir Vyctorius Milk Corey Chest	G G G ns er	29:04 31:43 22:15 22:03 22:53 22:18	1-4 5-12 5-6 4-6 2-6 9-14 3-3	1-2 2-4 0-0 1-2 0-1 0-3 0-0	3-6 3-5 1-2 0-1 1-2 1-3 2-2	1 0 2 1 3 0 4	7 5 1 2 4 0 2	8 5 3 7 0 6	3 2 3 2 1 3 1 3	4 3 4 1 3 1 3	6 15 11 9 5 19 8	1 3 1 0 1 2 0	1 1 2 2 1 0 1	0 2 0 1 0 2 2 2	2 0 0 3 0 2	0 1 1 1 0 0 0	12 11 6 11 -3 3 7	Ĩ	FT% d FG% 3PT% FT% M FG%	8-12 20-32 3-8 5-11 30-59	66.7 62.5 37.5 45.5 50.8 26.7
1 4 5 10 0 11 3	Jordan Sears Dji Bailey Cam Carter Daimion Collir Vyctorius Mille Corey Chest Curtis Givens	G G S er	29:04 31:43 22:15 22:03 22:53 22:18 10:56	1-4 5-12 5-6 4-6 2-6 9-14 3-3 1-5	1-2 2-4 0-0 1-2 0-1 0-3 0-0 0-0 0-0	3-6 3-5 1-2 0-1 1-2 1-3 2-2 0-0	1 2 1 3 0 4 0	7 5 1 2 4 0 2 2	8 5 3 7 0 6 2	3 2 3 2 1 3 1 2 1 2	4 3 4 1 3 1 3 1 0	6 15 11 9 5 19 8 2	1 3 1 0 1 2 0 0	1 1 2 1 0 1 1	0 2 0 1 0 2 2 0	2 0 0 3 0 2 0	0 1 1 1 0 0 0 1	12 11 6 11 -3 3 7 -2	Ĩ	FT% 3PT% FT% M FG% 3PT% FT%	8-12 20-32 3-8 5-11 30-59 4-15	66.79 62.59 37.59 45.59 50.89 26.79 56.59
1 4 5 10 0 11 3 2	Jordan Sears Dji Bailey Cam Carter Daimion Collir Vyctorius Mille Corey Chest Curtis Givens Mike Williams	G G S er	29:04 31:43 22:15 22:03 22:53 22:18	1-4 5-12 5-6 4-6 2-6 9-14 3-3	1-2 2-4 0-0 1-2 0-1 0-3 0-0	3-6 3-5 1-2 0-1 1-2 1-3 2-2	1 0 2 1 3 0 4 0 0	7 5 1 2 4 0 2 2 0	8 5 3 7 0 6 2 0	3 2 3 2 1 3 1 3	4 3 4 1 3 1 3	6 15 11 9 5 19 8 2 0	1 3 1 0 1 2 0	1 1 2 1 0 1 1 0	0 2 0 1 0 2 2 2	2 0 0 3 0 2	0 1 1 1 0 0 0	12 11 6 11 -3 3 7	Ĩ	FT% 3PT% FT% M FG% 3PT% FT%	8-12 20-32 3-8 5-11 30-59 4-15 13-23	66.79 62.59 37.59 45.59 50.89 26.79 56.59
1 4 5 10 0 11 3	Jordan Sears Dji Bailey Cam Carter Daimion Collir Vyctorius Mille Corey Chest Curtis Givens Mike Williams	G G S er	29:04 31:43 22:15 22:03 22:53 22:18 10:56	1-4 5-12 5-6 4-6 2-6 9-14 3-3 1-5 0-1	1-2 2-4 0-0 1-2 0-1 0-3 0-0 0-0 0-0	3-6 3-5 1-2 0-1 1-2 1-3 2-2 0-0 0-0	1 0 2 1 3 0 4 0 0 1	7 5 1 2 4 0 2 2 0 3	8 5 3 7 0 6 2 0 4	3 2 3 2 1 3 1 2 1 2	4 3 4 1 3 1 3 1 0	6 15 11 9 5 19 8 2 0 0	1 3 1 0 1 2 0 0 0	1 1 2 1 0 1 1	0 2 0 1 0 2 2 0	2 0 0 3 0 2 0	0 1 1 1 0 0 0 1	12 11 6 11 -3 3 7 -2 -2 -2	Ĩ	FT% 3PT% FT% M FG% 3PT% FT%	8-12 20-32 3-8 5-11 30-59 4-15 13-23	66.7 62.5 37.5 45.5 50.8 26.7 56.5
1 4 5 10 0 11 3 2	Jordan Sears Dji Bailey Cam Carter Daimion Collir Vyctorius Mille Corey Chest Curtis Givens Mike Williams m	G G S er	29:04 31:43 22:15 22:03 22:53 22:18 10:56	1-4 5-12 5-6 4-6 2-6 9-14 3-3 1-5	1-2 2-4 0-0 1-2 0-1 0-3 0-0 0-0 0-0	3-6 3-5 1-2 0-1 1-2 1-3 2-2 0-0	1 0 2 1 3 0 4 0 0 1	7 5 1 2 4 0 2 2 0	8 5 3 7 0 6 2 0	3 2 3 2 1 3 1 2 1 2	4 3 4 1 3 1 0 0	6 15 11 9 5 19 8 2 0	1 3 1 0 1 2 0 0 0 0 8	1 1 2 2 1 0 1 1 0 2 11	0 2 0 1 0 2 2 0 0 0 7	2 0 0 3 0 2 0 0 7	0 1 1 1 0 0 0 1 0 1 0	12 11 6 11 -3 3 7 -2 -2 9	Ĩ	FT% 3PT% FT% M FG% 3PT% FT%	8-12 20-32 3-8 5-11 30-59 4-15 13-23	66.79 62.59 37.59 45.59 50.89 26.79 56.59
1 4 5 10 0 11 3 2 Tear	Jordan Sears Dji Bailey Cam Carter Daimion Collir Vyctorius Mille Corey Chest Curtis Givens Mike Williams m	G G Ins er	29:04 31:43 22:15 22:03 22:53 22:18 10:56 03:09	1-4 5-12 5-6 4-6 2-6 9-14 3-3 1-5 0-1 30-59	1-2 2-4 0-0 1-2 0-1 0-3 0-0 0-0 0-1 4-15	3-6 3-5 1-2 0-1 1-2 1-3 2-2 0-0 0-0 0-0	1 0 2 1 3 0 4 0 0 1 1 3	7 5 1 2 4 0 2 2 0 3 29	8 5 3 7 0 6 2 0 4 42	3 2 3 2 1 3 1 2 0 18	4 3 4 1 3 1 0 0	6 15 11 9 5 19 8 2 0 0	1 3 1 0 1 2 0 0 0 0 8	1 1 2 2 1 0 1 1 0 2 11	0 2 0 1 0 2 2 0 0 0 7	2 0 0 3 0 2 0 0 7	0 1 1 1 0 0 0 1 0 1 0	12 11 6 11 -3 3 7 -2 -2 -2	Ĩ	FT% 3PT% FT% M FG% 3PT% FT%	8-12 20-32 3-8 5-11 30-59 4-15 13-23	66.79 62.59 37.59 45.59 50.89 26.79 56.59
1 4 5 10 0 11 3 2 Tear Tota	Jordan Sears Dji Bailey Cam Carter Daimion Collir Vyctorius Milk Corey Chest Curtis Givens Mike Williams m	G G G er III III	29:04 31:43 22:15 22:03 22:53 22:18 10:56 03:09	1-4 5-12 5-6 4-6 2-6 9-14 3-3 1-5 0-1 30-59	1-2 2-4 0-0 1-2 0-1 0-3 0-0 0-0 0-0 0-1 4-15	3-6 3-5 1-2 0-1 1-2 1-3 2-2 0-0 0-0 0-0 13-23	1 0 2 1 3 0 4 0 0 1 1 3	7 5 1 2 4 0 2 2 0 3 29	8 5 3 7 0 6 2 0 4 42	3 2 3 2 1 3 1 2 0 18	4 3 4 1 1 3 1 0 0	6 15 11 9 5 19 8 2 0 0 77	1 3 1 0 1 2 0 0 0 0 8	1 1 2 1 0 1 1 0 2 11 2 11 echn	0 2 0 1 0 2 2 0 0 0 7 ical	2 0 0 3 0 2 0 0 0 7 Fou	0 1 1 1 0 0 1 0 1 0 4 Is: :N	12 11 6 11 -3 3 7 -2 -2 9	Ĩ	FT% 3PT% FT% M FG% 3PT% FT%	8-12 20-32 3-8 5-11 30-59 4-15 13-23	66.79 62.59 37.59 45.59 50.89 26.79 56.59
1 4 5 10 0 11 3 2 Tear Tota Bigg	Jordan Sears Dji Bailey Cam Carter Daimion Collir Vyctorius Milk Corey Chest Curtis Givens Mike Williams m als	G G G III III 5 (1 st 0:23) 12	29:04 31:43 22:15 22:03 22:53 22:18 10:56 03:09 LSU 2(2 nd 3:	1-4 5-12 5-6 2-6 9-14 3-3 1-5 0-1 30-59	1-2 2-4 0-0 1-2 0-1 0-3 0-0 0-0 0-0 0-1 1 4-15	3-6 3-5 1-2 0-1 1-2 1-3 2-2 0-0 0-0 0-0 13-23	1 0 2 1 3 0 4 0 0 1 1 3	7 5 1 2 4 0 2 2 0 3 29 29 29	8 5 3 7 0 6 2 0 4 42 13	3 2 3 2 1 3 1 2 0 18	4 3 4 1 1 3 1 0 0	6 15 11 9 5 19 8 2 0 0 77	1 3 1 0 1 2 0 0 0 0 0 8 Te	1 1 2 1 0 1 1 0 2 11 2 11 echn	0 2 0 1 0 2 2 0 0 0 7 ical	2 0 0 3 0 2 0 0 0 7 Fou	0 1 1 1 0 0 1 0 1 0 4 Is: :N	12 11 6 11 -3 3 7 -2 -2 9	Ĩ	FT% 3PT% FT% M FG% 3PT% FT%	8-12 20-32 3-8 5-11 30-59 4-15 13-23	66.79 62.59 37.59 45.59 50.89 26.79 56.59
1 4 5 10 0 11 3 2 Tear Tota Bigg Best	Jordan Sears Dij Bailey Cam Carter Daimion Collir Vyctorius Milk Corey Chest Curtis Givens Mike Williams m als gest lead t Scoring Run	G G G er III 5 (1 st 0.23) 12 7(2 nd 2:21) 14	29:04 31:43 22:15 22:03 22:53 22:18 10:56 03:09 LSU 2 (2 nd 3: 4(2 nd 3:	1-4 5-12 5-6 2-6 9-14 3-3 1-5 0-1 30-59 (43)	1-2 2-4 0-0 1-2 0-1 0-3 0-0 0-0 0-1 4-15 Points Turnov Paint	3-6 3-5 1-2 0-1 1-2 1-3 2-2 0-0 0-0 13-23 from	1 0 2 1 3 0 4 0 0 1 1 3	7 5 1 2 4 0 2 2 0 3 29 29 29 22 32	8 5 3 7 0 6 2 0 4 42 42 13 42	3 2 3 2 1 3 1 2 0 18	4 3 4 1 1 3 1 0 0	6 15 11 9 5 19 8 2 0 0 77 77 od 1	1 3 1 0 1 2 0 0 0 0 8 Te	1 1 2 2 1 0 1 1 1 0 2 11 1 1 0 2 11 1 0 2	0 2 0 1 0 2 2 0 0 0 7 ical I Scc i 1 1 1 1 1 1 1 1 1 1 1 1 1 1	2 0 0 3 0 2 0 0 7 Fou	0 1 1 1 0 0 1 0 1 0 4 Is: :N	12 11 6 11 -3 3 7 -2 -2 9	Ĩ	FT% 3PT% FT% M FG% 3PT% FT%	8-12 20-32 3-8 5-11 30-59 4-15 13-23	66.79 62.59 37.59 45.59 50.89 26.79 56.59
1 4 5 10 0 11 3 2 Tear Tota Bigg Best	Jordan Sears Dji Bailey Cam Carter Daimion Collir Vyctorius Milk Corey Chest Curtis Givens Mike Williams Mike Williams Mise Seat lead I Scoring Run d Changes	G G G Br III III 5 (1 st 0:23) 12 7(2 nd 2:21) 1.1 12	29:04 31:43 22:15 22:03 22:53 22:18 10:56 03:09 LSU 2 (2 nd 3: 4(2 nd 3:	1-4 5-12 5-6 2-6 9-14 3-3 1-5 0-1 30-59 (43)	1-2 2-4 0-0 1-2 0-1 0-3 0-0 0-0 0-1 4-15 Points Furnov Paint Secon	3-6 3-5 1-2 0-1 1-2 1-3 2-2 0-0 0-0 13-23 from vers	1 0 2 1 3 0 4 0 0 1 1 3	7 5 1 2 4 0 2 2 0 3 2 9 2 9 2 2 9 2 2 2 2 2 2 2 2 2 2 2 2	8 5 3 7 0 6 2 0 4 4 2 0 4 42 13 42 10	3 2 3 2 1 3 1 2 0 18	4 3 4 1 1 3 1 0 0 0 18	6 15 11 9 5 19 8 2 0 0 77 77 od 1	1 3 1 0 1 2 0 0 0 0 0 0 0 0 8 Te	1 1 2 2 1 0 1 1 1 0 2 1 1 1 0 2 1 1 1 0 2 1 1 1 0 2 1 1 1 0 2 1 1 0 1 1 1 2 2 1 1 0 1 1 1 1	0 2 0 1 0 2 2 0 0 0 7 ical I Scc i 1 1 1 1 1 1 1 1 1 1 1 1 1 1	2 0 0 3 0 2 0 0 0 7 Fou	0 1 1 1 0 0 1 0 1 0 4 Is: :N	12 11 6 11 -3 3 7 -2 -2 9	Ĩ	FT% 3PT% FT% M FG% 3PT% FT%	8-12 20-32 3-8 5-11 30-59 4-15 13-23	14.39 66.79 62.59 37.59 45.59 50.89 26.79 56.59 bunds: 2,
1 4 5 10 0 11 3 2 Tear Tota Bigg Best	Jordan Sears Dij Bailey Cam Carter Daimion Collir Vyctorius Milk Corey Chest Curtis Givens Mike Williams m als gest lead t Scoring Run	G G G er III 5 (1 st 0.23) 12 7(2 nd 2:21) 14	29:04 31:43 22:15 22:03 22:53 22:18 10:56 03:09 LSU 2 (2 nd 3: 4(2 nd 3:	1-4 5-12 5-6 4-6 2-6 9-14 3-3 1-5 0-1 30-59 30-59	1-2 2-4 0-0 1-2 0-1 0-3 0-0 0-0 0-1 4-15 Points Turnov Paint	3-6 3-5 1-2 0-1 1-2 1-3 2-2 0-0 0-0 13-23 from vers	1 0 2 1 3 0 4 0 0 1 1 3	7 5 1 2 4 0 2 2 0 3 29 29 29 22 32	8 5 3 7 0 6 2 0 4 42 42 13 42	3 2 3 2 1 3 1 2 0 18	4 3 4 1 1 3 1 0 0 0 18	6 15 11 9 5 19 8 2 0 0 77 77 00	1 3 1 0 1 2 0 0 0 0 0 0 0 0 8 Te	1 1 2 2 1 0 1 1 1 0 2 1 1 1 0 2 1 1 1 0 2 1 1 1 0 2 1 1 1 0 2 1 1 0 1 1 1 2 2 1 1 0 1 1 1 1	0 2 0 1 0 2 2 0 0 0 7 ical	2 0 0 3 0 2 0 0 0 7 Fou	0 1 1 1 0 0 1 0 1 0 4 Is: :N	12 11 6 11 -3 3 7 -2 -2 9	Ĩ	FT% 3PT% FT% M FG% 3PT% FT%	8-12 20-32 3-8 5-11 30-59 4-15 13-23	66.7 62.5 37.5 45.5 50.8 26.7 56.5

EIVESTATS

ĸ	лл						L /14/2	SU 4 Bra	etball at K nlage (25 Mer	ans _{Colise}	as i um, I	St. Manha					Offic	ials: ł	ipp Kis	singer, To	Game I Atter	Fime: 8:01 Duration: 2 Indance: 9, Robert Fe
.su -	76		Re	cord: 3-	-														_			
				FG	3P	FT			nds		uls	ΤР	AS	то	ST		ocks	+/-			ng By Pe	
	Name		Min	M-A	M-A	M-A			тот		FD		-	-	-	BS	BA		150	FG%	17-33	51.5%
6	Robert Miller I			0-4	0-4	0-0	0	0	0	3	0	0	1	0	0	0	0	3		3PT%	5-15	33.3%
9	Jalen Reed	F		2-5	0-0	1-2	2	6	8	3	3	5	3	3	0	0	0	8		FT%	4-4	100%
1	Jordan Sears	G		4-8	3-7	4-4	1	6	7	1	2	15	5	5	2	0	0	1	2 ⁿ	fG%	10-21	47.6%
4	Dji Bailey	G		2-6	0-2	0-0	3	0	3	2	0	4	3	1	0	0	1	3		3PT%	3-9	33.3%
5	Cam Carter	G		6-11	3-6	5-6	0	4	4	4	6	20	2	2	0	1	0	11		FT%	10-14	71.4%
10	Daimion Collin		21:33	5-5	0-0	2-2	1	2	3	3	1	12	0	0	1	0	0	3	GN	IFG%	27-54	50.0%
0	Vyctorius Mille	er	21:05	6-9	2-4	1-2	1	2	3	2	2	15	2	1	0	0	0	7		3PT%	8-24	33.3%
	Corey Chest		21:24	2-4	0-0	1-2	3	10	13	1	3	5	0	2	0	1	0	9		FT%	14-18	77.8%
3	Curtis Givens	III	07:11	0-2	0-1	0-0	0	0	0	0	0	0	3	0	0	0	0	10		Dead	Ball Rebo	ounds: 3,
												0		2								
Tean	n						0	2	2					2								
Tota	ls		P	27-54		14-18	0	_	2 43	19	17	76	19 Te	16 echn	3 ical	2 Fou	1 I s: :N	11 ONE				
Tota			Re	27-54 cord: 2-		14-18 FT	11	_	43	19 Fo		76	Te	16 echn	ical			ONE		Shootin	ng By Pe	eriod
Tota	ls		Re	cord: 2-	-1		11 Re	32 8bou	43	Fo	uls FD	76 TP		16	ical	Foul			150	Shootin FG%	ng By Pe 12-33	ariod 36.4%
Fota ansa	lls as St 65	isan F	Min	cord: 2- FG	-1 3P	FT	11 Re	32 8bou	43 nds	Fo	uls	76	Te	16 echn	ical	Fou	cks	ONE	155			36.4%
Tota ansa NO.	as St 65 Name		Min 28:06	FG M-A	-1 3P M-A	FT M-A	11 Re OR	32 bou	43 nds тот	Fo	uls FD	76 TP	Te AS	16 echn	ical ST	Foul Blo BS	cks BA	ONE +/-	158	FG%	12-33	36.4% 30.8%
Tota ansa NO. 1	as St 65 Name David N'Gues	kins F	Min 28:06 31:45	FG M-A 6-10	-1 3P M-A 1-1	FT M-A 3-6	11 Re OR 3	32 bou DR 2	43 nds тот 5	Fo PF 0	uls FD 5	76 TP 16	Te AS 1	16 echn TO 0	ST 2	Blo BS 0	cks BA	ONE +/- 3	Ĺ	FG% 3PT%	12-33 4-13	
NO. 1 33	lls as St 65 Name David N'Gues Coleman Haw	kins F	Min 28:06 31:45 36:22	FG M-A 6-10 3-10	-1 3P M-A 1-1 0-4	FT M-A 3-6 2-2	11 Re OR 3 2	32 bou DR 2 2	43 nds TOT 5 4	For PF 0 3	uls FD 5 4	76 TP 16 8	T (16 echn TO 0 1	ST 2 2	Blo BS 0 1	cks BA 0	+/- 3 -1	Ĺ	FG% 3PT% FT%	12-33 4-13 3-3	36.4% 30.8% 100%
NO. 1 33 0	ls as St 65 Name David N'Gues Coleman Haw Dug McDanie	rkins F I G G	Min 28:06 31:45 36:22 16:55	FG M-A 6-10 3-10 7-15	-1 3P M-A 1-1 0-4 2-5	FT M-A 3-6 2-2 0-0	11 Re 0R 3 2 0	32 bou DR 2 2 3	43 nds TOT 5 4 3	Fo PF 0 3 1	FD 5 4 0	76 TP 16 8 16	AS 1 2 5	16 echn TO 1 1	ST 2 2 2	Blo BS 0 1 0	cks BA 0 0 0	+/- 3 -1 -13	Ĺ	FG% 3PT% FT% FG%	12-33 4-13 3-3 11-28	36.4% 30.8% 100% 39.3%
NO. 1 33 0 2	lls as St 65 Name David N'Gues Coleman Haw Dug McDaniel Max Jones	rkins F I G G	Min 28:06 31:45 36:22 16:55	FG M-A 6-10 3-10 7-15 0-5	-1 3P M-A 1-1 0-4 2-5 0-1	FT M-A 3-6 2-2 0-0 2-4	11 Re OR 3 2 0 0	32 bou DR 2 2 3 1	43 nds TOT 5 4 3 1	Fo PF 0 3 1 2	uls FD 5 4 0 3	76 76 16 8 16 2	Te AS 1 2 5 0	16 echn 0 1 1 1	ST 2 2 2 0	Blo BS 0 1 0 0	cks BA 0 0 0	+/- 3 -1 -13 -11	2 ⁿⁱ	FG% 3PT% FT% FG% 3PT%	12-33 4-13 3-3 11-28 1-8	36.4% 30.8% 100% 39.3% 12.5% 64.7%
Tota ansa NO. 1 33 0 2 11	Is as St 65 Name David N'Gues Coleman Haw Dug McDaniel Max Jones Brendan Haus	rkins F I G G	Min 28:06 31:45 36:22 16:55 30:42	FG M-A 6-10 3-10 7-15 0-5 2-6	-1 3P M-A 1-1 0-4 2-5 0-1 2-6	FT M-A 3-6 2-2 0-0 2-4 2-2	11 Re OR 3 2 0 0 0 0	32 bou DR 2 2 3 1 4	43 nds TOT 5 4 3 1 4	For PF 0 3 1 2 2	FD 5 4 0 3 1	76 76 16 8 16 2 8	Te AS 1 2 5 0 1	16 echn 0 1 1 1 1 0	ical ST 2 2 2 0 0	Blo BS 0 1 0 0 0	cks BA 0 0 0 1	+/- 3 -1 -13 -11 -9	2 ⁿⁱ	FG% 3PT% FT% FG% 3PT% FT%	12-33 4-13 3-3 11-28 1-8 11-17	36.4% 30.8% 100% 39.3% 12.5% 64.7% 37.7%
Tota Ansa NO. 1 33 0 2 11 14	Is as St 65 Name David N'Gues Coleman Haw Dug McDanie Max Jones Brendan Haus Achor Achor	rkins F I G Sen G	Min 28:06 31:45 36:22 16:55 30:42 12:01	FG M-A 6-10 3-10 7-15 0-5 2-6 1-4	-1 3P M-A 1-1 0-4 2-5 0-1 2-6 0-1	FT M-A 3-6 2-2 0-0 2-4 2-2 0-0	11 Re OR 3 2 0 0 0 0 0	32 DR 2 3 1 4 0	43 nds TOT 5 4 3 1 4 0	For PF 0 3 1 2 2 2	FD 5 4 0 3 1 2	76 TP 16 8 16 2 8 2	AS 1 2 5 0 1 1	16 echn 0 1 1 1 1 0 1	ical ST 2 2 2 0 0 0	Blo BS 0 1 0 0 0 0 0 0	cks BA 0 0 1 0 1	+/- 3 -1 -13 -11 -9 -13	2 ⁿⁱ	FG% 3PT% FT% FG% 3PT% FT%	12-33 4-13 3-3 11-28 1-8 11-17 23-61	36.4% 30.8% 100% 39.3% 12.5% 64.7% 37.7% 23.8%
Tota (ansa NO. 1 33 0 2 11 14 3 23	Is as St 65 Name David N'Gues Coleman Haw Dug McDanie Max Jones Brendan Haus Achor Achor CJ Jones	kins F I G Gen G h	Min 28:06 31:45 36:22 16:55 30:42 12:01 21:48	FG M-A 6-10 3-10 7-15 0-5 2-6 1-4 2-7	-1 3P M-A 1-1 0-4 2-5 0-1 2-6 0-1 0-2	FT M-A 3-6 2-2 0-0 2-4 2-2 0-0 1-2	11 Re OR 3 2 0 0 0 0 0 0 0 0	32 DR 2 3 1 4 0 2	43 nds TOT 5 4 3 1 4 0 2	For PF 0 3 1 2 2 3	uls FD 5 4 0 3 1 2 1	76 TP 16 8 16 2 8 2 5	Te AS 1 2 5 0 1 1 3	16 chn 0 1 1 1 1 0 1 2	ST 2 2 2 0 0 1	Foul BIO BS 0 1 0 0 0 0 0 0 0 0	cks BA 0 0 1 0 1 0 1 0	+/- 3 -1 -13 -11 -9 -13 -2	2 ⁿⁱ	FG% 3PT% FT% 3PT% FG% 5PT% FG% 3PT% FT%	12-33 4-13 3-3 11-28 1-8 11-17 23-61 5-21 14-20	36.4% 30.8% 100% 39.3% 12.5% 64.7% 37.7% 23.8% 70.0%
Tota Anna NO. 1 33 0 2 11 14 3 23	Is Ass St 65 Name David N'Gues Coleman Haw Dug McDanie Max Jones Brendan Haus Achor Achor CJ Jones Macaleab Ric	kins F I G Gen G h	Min 28:06 31:45 36:22 16:55 30:42 12:01 21:48 11:13	FG M-A 6-10 3-10 7-15 0-5 2-6 1-4 2-7 1-1	-1 3P M-A 1-1 0-4 2-5 0-1 2-6 0-1 0-2 0-0	FT M-A 3-6 2-2 0-0 2-4 2-2 0-0 1-2 2-2	11 Re OR 3 2 0 0 0 0 0 0 0 0 0 0	32 2 3 1 4 0 2 1 1	43 nds TOT 5 4 3 1 4 0 2 1	For PF 0 3 1 2 2 2 3 3 3	FD 5 4 0 3 1 2 1 1	76 76 16 8 16 2 8 2 5 4	To AS 1 2 5 0 1 1 3 0	16 echn 0 1 1 1 1 2 1	ical ST 2 2 2 2 0 0 0 1 0	Blo BS 0 1 0 0 0 0 0 0 0 0 0 0	cks BA 0 0 0 1 0 1 0 1 0 0	+/- 3 -1 -13 -11 -9 -13 -2 3	2 ⁿⁱ	FG% 3PT% FT% 3PT% FG% 5PT% FG% 3PT% FT%	12-33 4-13 3-3 11-28 1-8 11-17 23-61 5-21 14-20	36.4% 30.8% 100% 39.3% 12.5% 64.7% 37.7% 23.8% 70.0%
Tota Cansa NO. 1 33 0 2 11 14 3 23 34	Is St 65 Name David N'Gues Coleman Haw Dug McDaniel Max Jones Brendan Haus Achor Achor CJ Jones Macaleab Ric Ugonna Onye David Castillo	kins F I G Gen G h	Min 28:06 31:45 36:22 16:55 30:42 12:01 21:48 11:13 05:11	FG M-A 6-10 3-10 7-15 0-5 2-6 1-4 2-7 1-1 1-1	-1 3P M-A 1-1 0-4 2-5 0-1 2-6 0-1 0-2 0-0 0-0 0-0	FT M-A 3-6 2-2 0-0 2-4 2-2 0-0 1-2 2-2 0-0	111 Re OR 3 2 0 0 0 0 0 0 0 1	32 2 2 3 1 4 0 2 1 1 1	43 nds TOT 5 4 3 1 4 0 2 1 2	Fo PF 0 3 1 2 2 3 3 0	FD 5 4 0 3 1 2 1 1 1	76 76 16 8 16 2 8 2 5 4 2 5 4 2	AS 1 2 5 0 1 1 3 0 0	16 echn 70 0 1 1 1 1 0 1 2 1 0	ical ST 2 2 2 2 0 0 0 1 0 0	Blo BS 0 1 0 0 0 0 0 0 0 0 0 0	cks BA 0 0 1 0 1 0 1 0 0 0	+/- 3 -1 -13 -11 -9 -13 -2 3 -11	2 ⁿⁱ	FG% 3PT% FT% 3PT% FG% 5PT% FG% 3PT% FT%	12-33 4-13 3-3 11-28 1-8 11-17 23-61 5-21 14-20	36.4% 30.8% 100% 39.3% 12.5% 64.7% 37.7% 23.8% 70.0%
Xansa NO. 1 33 0 2 11 14 3 23 34 10 Tean	Is Name David N'Gues Coleman Haw Dug McDaniel Max Jones Brendan Haus Achor Achor CJ Jones Macaleab Ric Ugonna Onye David Castillo n	kins F I G Gen G h	Min 28:06 31:45 36:22 16:55 30:42 12:01 21:48 11:13 05:11	FG M-A 6-10 3-10 7-15 0-5 2-6 1-4 2-7 1-1 1-1	-1 3P M-A 1-1 0-4 2-5 0-1 2-6 0-1 0-2 0-0 0-0 0-0	FT M-A 3-6 2-2 0-0 2-4 2-2 0-0 1-2 2-2 0-0	111 Re OR 3 2 0 0 0 0 0 0 0 0 1 0	32 DR 2 2 3 1 4 0 2 1 1 0 2	43 TOT 5 4 3 1 4 0 2 1 2 0	For PF 0 3 1 2 2 3 3 0 1	FD 5 4 0 3 1 2 1 1 1	76 76 16 8 16 2 8 2 5 4 2 5 4 2 2	AS 1 2 5 0 1 1 3 0 0	16 echn 0 1 1 1 1 2 1 0 0 0	ical ST 2 2 2 2 0 0 0 1 0 0	Blo BS 0 1 0 0 0 0 0 0 0 0 0 0	cks BA 0 0 1 0 1 0 1 0 0 0	+/- 3 -1 -13 -11 -9 -13 -2 3 -11	2 ⁿⁱ	FG% 3PT% FT% 3PT% FG% 5PT% FG% 3PT% FT%	12-33 4-13 3-3 11-28 1-8 11-17 23-61 5-21 14-20	36.4% 30.8% 100% 39.3% 12.5% 64.7% 37.7% 23.8% 70.0%
Xansa NO. 1 33 0 2 11 14 3 23 34 10 Tean	Is Name David N'Gues Coleman Haw Dug McDaniel Max Jones Brendan Haus Achor Achor CJ Jones Macaleab Ric Ugonna Onye David Castillo n	kins F I G Gen G h	Min 28:06 31:45 36:22 16:55 30:42 12:01 21:48 11:13 05:11	FG M-A 6-10 3-10 7-15 0-5 2-6 1-4 2-7 1-1 1-1 0-2	-1 3P M-A 1-1 0-4 2-5 0-1 2-6 0-1 0-2 0-0 0-0 0-0 0-1	FT M-A 3-6 2-2 0-0 2-4 2-2 0-0 1-2 2-2 0-0 2-2	111 Re OR 3 2 0 0 0 0 0 0 0 0 1 0 2	32 DR 2 2 3 1 4 0 2 1 1 0 1 1	43 nds TOT 5 4 3 1 4 0 2 1 2 0 3	For PF 0 3 1 2 2 3 3 0 1	JUS FD 5 4 0 3 1 2 1 1 1 1 1	76 76 16 8 16 2 8 2 5 4 2 2 0	AS 1 2 5 0 1 1 3 0 0 0 0 0 1 3	16 echn 0 1 1 1 1 0 1 2 1 0 0	ST 2 2 2 2 0 0 0 1 0 0 0 7	Blo BS 0 1 0 0 0 0 0 0 0 0 1 1 1 1 1 1 1 1 1 1 1 1 1	cks BA 0 0 0 1 0 1 0 0 0 0 0 0 2	+/- 3 -1 -13 -11 -13 -2 3 -13 -2 3 -11 -1	2 ⁿⁱ	FG% 3PT% FT% 3PT% FG% 5PT% FG% 3PT% FT%	12-33 4-13 3-3 11-28 1-8 11-17 23-61 5-21 14-20	36.4% 30.8% 100% 39.3% 12.5% 64.7% 37.7% 23.8% 70.0%
Tota Cansa NO. 1 33 0 2 11 14 3 23 34 10	Is Name David N'Gues Coleman Haw Dug McDaniel Max Jones Brendan Haus Achor Achor CJ Jones Macaleab Ric Ugonna Onye David Castillo n	kins F I G Gen G h	Min 28:06 31:45 36:22 16:55 30:42 12:01 21:48 11:13 05:11	Cord: 2- FG M-A 6-10 3-10 7-15 0-5 2-6 1-4 2-7 1-1 1-1 0-2 23-61	-1 3P M-A 1-1 0-4 2-5 0-1 2-6 0-1 0-2 0-0 0-0 0-0 0-1 5-21	FT M-A 3-6 2-2 0-0 2-4 2-2 0-0 1-2 2-2 0-0 2-2 14-20	111 Re OR 3 2 0 0 0 0 0 0 0 0 0 1 0 2 8	32 DR 2 2 3 1 4 0 2 1 1 4 0 2 1 1 1 1 7	43 nds TOT 5 4 3 1 4 0 2 1 2 0 3 25	For PF 0 3 1 2 2 3 0 1 17	UIS FD 5 4 0 3 1 2 1 1 1 1 1 19	76 TP 16 8 16 2 8 2 5 4 2 2 0 65	AS 1 2 5 0 1 1 3 0 0 0 1 1 3 0 0 0 1 1 3 0 0 0 1 1 3 0 0 0 0 1 1 3 0 0 0 1 1 5 5 0 1 1 5 5 0 1 1 1 5 5 0 1 1 1 3 0 0 0 0 1 1 1 3 0 0 0 0 1 1 1 1 1 1 1 1 1 1 1 1 1	16 echn 70 0 1 1 1 1 0 1 2 1 0 0 0 7 echn	ST 2 2 2 0 0 0 1 0 0 0 7 ical	Blo B 0 1 0 0 0 0 0 0 0 0 1 Foul	cks BA 0 0 1 0 1 0 0 0 0 0 0 0 0 0 0 1 s::N	+/- 3 -1 -13 -11 -13 -2 3 -13 -2 3 -11 -1	2 ⁿⁱ	FG% 3PT% FT% 3PT% FG% 5PT% FG% 3PT% FT%	12-33 4-13 3-3 11-28 1-8 11-17 23-61 5-21 14-20	36.4% 30.8% 100% 39.3% 12.5% 64.7% 37.7%
NO. 1 33 0 2 11 14 3 23 34 10 Tean	Is as St 65 Name David N'Gues Coleman Haw Dug McDanie Maz Jones Brendan Haus Brendan Haus Achor Achor CJ Jones Mazaleab Ric Ugonna Onye David Castilio n Is	rkins F I G G sen G h nso	Min 28:06 31:45 36:22 16:55 30:42 12:01 21:48 11:13 05:57 KSta	Cord: 2- FG M-A 6-10 3-10 7-15 0-5 2-6 1-4 2-7 1-1 1-1 0-2 23-61 Re	-1 3P M-A 1-1 0-4 2-5 0-1 2-6 0-1 0-2 0-0 0-0 0-0 0-1	FT M-A 3-6 2-2 0-0 2-4 2-2 0-0 1-2 2-2 2-2 0-0 2-2 14-20	111 Re OR 3 2 0 0 0 0 0 0 0 0 0 1 0 2 8	32 DR 2 2 3 1 4 0 2 1 1 1 0 1	43 nds TOT 5 4 3 1 4 0 2 1 2 0 3 25	For PF 0 3 1 2 2 3 3 0 1 17 ate	UIS FD 5 4 0 3 1 2 1 1 1 1 1 19	76 TP 16 8 16 2 8 2 5 4 2 2 0 65	AS 1 2 5 0 1 1 3 0 0 0 1 1 3 0 0 0 1 1 3 0 0 0 0 0 1 1 3 0 0 0 0 0 0 0 0 0 0 0 0 0	16 echn 0 1 1 1 1 0 0 0 7 echn Perio	ST 2 2 2 0 0 0 1 0 0 0 7 ical	Blo Blo B 0 1 0 0 0 0 0 0 0 0 1 Foul	cks BA 0 0 1 0 1 0 0 0 0 0 0 0 0 0 0 0 0 0 0	+/- 3 -1 -13 -11 -13 -2 3 -13 -2 3 -11 -1	2 ⁿⁱ	FG% 3PT% FT% 3PT% FG% 5PT% FG% 3PT% FT%	12-33 4-13 3-3 11-28 1-8 11-17 23-61 5-21 14-20	36.4% 30.8% 100% 39.3% 12.5% 64.7% 37.7% 23.8% 70.0%

B 1 11 1			Points from	LSU	KState	Period b	v Per	iod S	corina
Biggest lead	17 (1 st 2:04)	5 (1 st 17:48)	Turnovers	13	14			2nd	TOT
Best Scoring Run	12(1st 3:59)	6(2 nd 9:15)	Paint	34	34				76
Lead Changes	1	1	Second Chance	16	10	LSU	43	33	76
Times Tied	3	8	Fast Breaks	12	6	KState	31	34	65
Time with Lead	31:22	05:35	Bench	32	15	Kolale	31	34	60



C	a.a.					11/3	C 22/24 Cold	L Inial H	.SU	ketball at P The Gr 25 Mer	itts	burg	gh White :		r Sprin	ıgs	Off	icials:	Will Ho	ward,	Tim Come	Game I Atter	Time: 2:3 Duration: Indance: Voyard-
.su -	63			Re	cord: 4	-1																	
					FG	3P	FT	Re	bou	inds	Fo	uls	тр	AS	то	ST	Blo	cks	+/-		Shooti	ng By Pe	eriod
NO.	Name			Min	M-A	M-A	M-A	OR	DR	тот	PF	FD	115	AS	10	31	BS	BA	+/*	151	FG%	11-30	36.7
6	Robert Miller I		F	05:49	0-2	0-1	0-0	0	0	0	2	0	0	0	0	0	0	0	-11		3PT%	3-12	25.0
9	Jalen Reed		F	29:33	6-10	1-1	1-4	2	5	7	3	3	14	0	0	0	1	2	-4		FT%	3-5	60
1	Jordan Sears		G	21:25	2-8	1-4	0-0	0	0	0	1	1	5	2	6	2	0	0	-4	2n	d FG%	11-29	37.9
4	Dji Bailey		G	25:59	3-6	0-3	0-0	1	1	2	3	3	6	2	1	2	0	0	-14		3PT%	2-9	22.2
5	Cam Carter		G	35:25	3-12	0-5	5-7	1	4	5	4	4	11	2	2	0	0	1	-10		FT%	11-15	73.3
10	Daimion Collin	าร		07:43	0-2	0-1	2-2	2	2	4	0	2	2	0	0	0	0	1	-5	GN	/ FG%	22-59	37.3
11	Corey Chest			19:56	3-7	0-0	0-0	1	7	8	3	1	6	1	1	0	0	2	-2		3PT%	5-21	23.8
0	Vyctorius Mille	er		22:24	3-6	2-3	6-7	2	1	3	1	5	14	0	2	1	0	0	-4		FT%	14-20	70.0
3	Curtis Givens	ш		20:43	1-4	0-2	0-0	1	0	1	1	0	2	2	2	0	0	0	-5	-	Dead	Ball Rebo	ounds: 4
20	Derek Fountai	in		11:04	1-2	1-1	0-0	0	0	0	2	0	3	0	1	0	0	0	4				
Tear	n							4	1	5			0		0								
	de.		-		00.50			_	_		_	10	63	9	15								
Tota Pittsb	urgh - 74			Re	22-59	-0	14-20		21	35	20					5 uls:			-11 ^d 5:02	_	Chasti	- D- D	
Pittsb	ourgh - 74				cord: 6 FG	-0 3P	FT	Re	bou	inds						uls:	Blo					ng By Pe	
Pittsk	ourgh - 74 Name	hen	F	Min	Cord: 6 FG M-A	-0 3P M-A	FT M-A	Re	bou DR	Inds TOT	Fo	uls FD	Tecl	AS	TO	uls: ST	Blo	er 2 ⁿ cks BA	^d 5:02		FG%	10-32	31.3
Pittsb	Name Cameron Cort		F	Min 35:33	cord: 6 FG M-A 7-11	0 3P M-A 0-1	FT M-A 0-0	Re OR	bou	Inds TOT 5	Fo PF 4	uls FD	Tecl TP 14	AS 3	TO 1	uls: ST 0	Blo BS	er 2 ⁿ cks BA 0	^d 5:02 +/- 13				31.3 25.0
NO.	ourgh - 74 Name	z Graham		Min 35:33 31:51	Cord: 6 FG M-A	-0 3P M-A	FT M-A	Re	bou DR 3	Inds TOT	Fo PF 4 3	uls FD	TP	AS 3 3	TO	Uls: ST 0 0	Blo BS 1 4	er 2 ⁿ cks BA	45:02 +/- 13 11	151	FG% 3PT% FT%	10-32 4-16 3-4	31.3 25.0 75
NO. 2 25 1	Name Cameron Cort Guillermo Diaz Damian Dunn	z Graham	FG	Min 35:33 31:51 11:53	cord: 6 FG M-A 7-11 1-3	0 3P M-A 0-1 0-2	FT M-A 0-0 0-0	Re 0R 2 2 0	bou DR 3 4	Inds TOT 5 6	Fo PF 4	uls FD 1 3	Tecl TP 14	AS 3	TO 1 2	uls: ST 0 0	Blo BS	er 2 ⁿ ecks BA 0 0	^d 5:02 +/- 13	151	FG% 3PT% FT% FG%	10-32 4-16 3-4 14-22	31.3 25.0 75 63.6
NO.	Name Cameron Cort Guillermo Dia:	z Graham	F	Min 35:33 31:51	Cord: 6 FG M-A 7-11 1-3 1-3	-0 3P M-A 0-1 0-2 0-0	FT M-A 0-0 0-0 0-0	Re or 2	bou DR 3 4 3	inds tot 5 6 3	Fo PF 4 3 5	uls FD 1 3 1	Tecl 14 2	AS 3 3 0	TO	Uls: ST 0 0	Blo BS 1 4 0	er 2 ⁿ ecks BA 0 0	+/- 13 11 13	151	FG% 3PT% FT%	10-32 4-16 3-4	31.3 25.0 75 63.6 37.5
NO. 2 25 1 5 15	Name Cameron Cort Guillermo Diaz Damian Dunn Ishmael Legge Jaland Lowe	z Graham	F G G	Min 35:33 31:51 11:53 40:00	cord: 6 FG M-A 7-11 1-3 1-3 6-14	0 3P M-A 0-1 0-2 0-0 1-5	FT M-A 0-0 0-0 0-0 8-9	Re 0R 2 2 0 2	bou DR 3 4 3 4	Inds TOT 5 6 3 6	F0 PF 4 3 5 1 4	uls FD 1 3 1 5	TP 14 2 21	AS 3 3 0 1	1 Fo	uls: ST 0 0 5	Blc BS 1 4 0 1 0	er 2 ⁿ cks BA 0 0 0 0 0	+/- 13 11 13 11 11	1 st 2 ⁿ¹	FG% 3PT% FT% FG% 3PT% FT%	10-32 4-16 3-4 14-22 3-8 16-18	31.3 25.0 75 63.6 37.5 88.9
NO. 2 25 1 5 15 55	Name Cameron Cort Guillermo Diaz Damian Dunn Ishmael Legge Jaland Lowe Zack Austin	z Graham ett	F G G	Min 35:33 31:51 11:53 40:00 39:55 19:45	Cord: 6 FG M-A 7-11 1-3 1-3 6-14 6-13	0 3P M-A 0-1 0-2 0-0 1-5 4-7 1-4	FT M-A 0-0 0-0 0-0 8-9 6-7 5-6	Re or 2 2 0 2 2	bou DR 3 4 3 4 6	inds TOT 5 6 3 6 8	Fo PF 4 3 5 1 4 3	uls FD 1 3 1 5 6	TP 14 2 21 22 10	AS 3 3 0 1 6	TO 1 2 3 4	uls: ST 0 0 5 3	Blc BS 1 4 0 1 0 0	er 2 ⁿ BA 0 0 0 0 1	+/- 13 11 13 11 11 7	1 st 2 ⁿ¹	FG% 3PT% FT% FG% 3PT%	10-32 4-16 3-4 14-22 3-8 16-18 24-54	31.3 25.0 75 63.6 37.5 88.9 44.4
NO. 2 25 1 5 15	Nurgh - 74 Name Cameron Corf Guillermo Diaz Damian Dunn Ishmael Legge Jaland Lowe Zack Austin Brandin Cumn	z Graham ett mings	F G G	Min 35:33 31:51 11:53 40:00 39:55	Cord: 6 FG M-A 7-11 1-3 1-3 6-14 6-13 2-5	0 3P M-A 0-1 0-2 0-0 1-5 4-7	FT M-A 0-0 0-0 0-0 8-9 6-7	Re oR 2 2 0 2 2 1	DR 3 4 3 4 6	Inds TOT 5 6 3 6 8 2	F0 PF 4 3 5 1 4	uls FD 1 3 1 5 6 3	TP 14 2 21 22	AS 3 3 0 1 6 0	TO 1 0 2 3 4 1	uls: ST 0 0 5 3 1	Blc BS 1 4 0 1 0	er 2 ⁿ cks BA 0 0 0 0 1 0	+/- 13 11 13 11 11	1 st 2 ⁿ¹	FG% 3PT% FT% FG% 3PT% FT%	10-32 4-16 3-4 14-22 3-8 16-18	31.3 25.0 75 63.6 37.5 88.9 44.4 29.2
NO. 2 25 1 5 15 55 3	Name Cameron Cort Guillermo Diaz Damian Dunn Ishmael Legge Jaland Lowe Zack Austin Brandin Cumm Jorge Diaz Gr	z Graham ett mings	F G G	Min 35:33 31:51 11:53 40:00 39:55 19:45 20:58	Cord: 6 FG M-A 7-11 1-3 1-3 6-14 6-13 2-5 1-5	0 3P M-A 0-1 0-2 0-0 1-5 4-7 1-4 1-5	FT M-A 0-0 0-0 0-0 8-9 6-7 5-6 0-0	Re oR 2 2 0 2 2 1	bou DR 3 4 3 4 6 1	Inds TOT 5 6 3 6 8 2 2 2	F0 PF 4 3 5 1 4 3 0	uls FD 1 3 1 5 6 3 0	TP 14 2 21 22 10 3	AS 3 3 0 1 6 0 0	TO 1 0 2 3 4 1 1	uls: ST 0 0 0 5 3 1 1	Blo BS 1 4 0 1 0 0 0	er 2 ⁿ ecks BA 0 0 0 1 0 0 0 1 0 0	+/- 13 11 13 11 11 7 -11	1 st 2 ⁿ¹	FG% 3PT% FT% FG% 3PT% FT% AFG% 3PT% FT%	10-32 4-16 3-4 14-22 3-8 16-18 24-54 7-24	31.3 25.0 75 63.6 37.5 88.9 44.4 29.2 86.4
NO. 2 25 1 5 15 55 3 31	Nurgh - 74 Name Cameron Cort Guillermo Diaz Damian Dunn Ishmael Legge Jaland Lowe Zack Austin Brandin Cumm Brandin Cumm Jorge Diaz Gr m	z Graham ett mings	F G G	Min 35:33 31:51 11:53 40:00 39:55 19:45 20:58	Cord: 6 FG M-A 7-11 1-3 1-3 6-14 6-13 2-5 1-5	0 3P M-A 0-1 0-2 0-0 1-5 4-7 1-4 1-5 0-0	FT M-A 0-0 0-0 0-0 8-9 6-7 5-6 0-0	Re OR 2 2 2 2 1 1 0 2	bou DR 3 4 3 4 6 1 1 0	Inds TOT 5 6 3 6 8 2 2 2 0	F0 PF 4 3 5 1 4 3 0	uls FD 1 3 1 5 6 3 0 0	TP 14 2 21 22 10 3 0	AS 3 3 0 1 6 0 0	TO 1 0 2 3 4 1 1 0	uls: ST 0 0 0 5 3 1 1	Blo BS 1 4 0 1 0 0 0	er 2 ⁿ ecks BA 0 0 0 1 0 0 0 1 0 0	+/- 13 11 13 11 11 7 -11	1 st 2 ⁿ¹	FG% 3PT% FT% FG% 3PT% FT% AFG% 3PT% FT%	10-32 4-16 3-4 14-22 3-8 16-18 24-54 7-24 19-22	31.3 25.0 75 63.6 37.5 88.9 44.4 29.2 86.4
Pittsb 2 25 1 5 55 3 31 Tear	Nurgh - 74 Name Cameron Cort Guillermo Diaz Damian Dunn Ishmael Legge Jaland Lowe Zack Austin Brandin Cumm Brandin Cumm Jorge Diaz Gr m	z Graham ett mings	F G G	Min 35:33 31:51 11:53 40:00 39:55 19:45 20:58	FG M-A 7-11 1-3 1-3 6-14 6-13 2-5 1-5 0-0	0 3P M-A 0-1 0-2 0-0 1-5 4-7 1-4 1-5 0-0	FT M-A 0-0 0-0 0-0 8-9 6-7 5-6 0-0 0-0	Re OR 2 2 2 2 1 1 0 2	bou DR 3 4 3 4 6 1 1 0 2	inds TOT 5 6 3 6 8 2 2 0 4	Fo PF 4 3 5 1 4 3 0 0	uls FD 1 3 1 5 6 3 0 0	TP 14 2 21 22 10 3 0 0 74	AS 3 3 0 1 6 0 0 0 13	TO 1 0 2 3 4 1 1 0 1 1 3	Uls: ST 0 0 0 5 3 1 1 0 10	Blc BS 1 4 0 1 0 0 0 0 0 0	er 2 ⁿ ecks BA 0 0 0 0 1 0 0 0 1 1	+/- 13 11 13 11 11 11 7 -11 0	1 st 2 ⁿ¹	FG% 3PT% FT% FG% 3PT% FT% AFG% 3PT% FT%	10-32 4-16 3-4 14-22 3-8 16-18 24-54 7-24 19-22	31.3 25.0 75 63.6 37.5 88.9 44.4 29.2 86.4
Pittsb 2 25 1 5 55 3 31 Tear	Nurgh - 74 Name Cameron Cort Guillermo Diaz Damian Dunn Ishmael Legge Jaland Lowe Zack Austin Brandin Cumm Brandin Cumm Jorge Diaz Gr m	z Graham ett mings	F G G	Min 35:33 31:51 11:53 40:00 39:55 19:45 20:58	cord: 6 FG M-A 7-11 1-3 1-3 6-14 6-13 2-5 1-5 0-0 24-54	0 3P M-A 0-1 0-2 0-0 1-5 4-7 1-4 1-5 0-0 7-24	FT M-A 0-0 0-0 8-9 6-7 5-6 0-0 0-0 19-22	Re OR 2 2 2 2 1 1 0 2	bou DR 3 4 3 4 6 1 1 0 2 24	Inds ToT 5 6 3 6 8 2 2 0 4 36	F0 PF 4 3 5 1 4 3 0 0 20	uls FD 1 3 1 5 6 3 0 0 0	TP 14 2 21 22 10 3 0 74 Te	AS 3 3 0 1 6 0 0 0 1 3 chni	TO 1 0 2 3 4 1 1 0 1 13 cal F	UIS: ST 0 0 0 5 3 1 1 0 10 5 5 5 3 1 1 0 5 5 5 5 5 5 5 5 5 5 5 5 5	Blo BS 1 4 0 1 0 0 0 0 0 6 5:L00	er 2 ⁿ ecks BA 0 0 0 0 1 0 0 0 1 0 0 0 1 0 0 0 1 0 0 0 0 0 0 0 0 0 0 0 0 0	+/- 13 11 13 11 11 7 -11 0 11	1 st 2 ⁿ¹	FG% 3PT% FT% FG% 3PT% FT% AFG% 3PT% FT%	10-32 4-16 3-4 14-22 3-8 16-18 24-54 7-24 19-22	31.3 25.0 75 63.6 37.5 88.9 44.4 29.2 86.4
NO. 2 25 1 5 55 3 31 Tear Tota	Name Cameron Corf Guillermo Diaz Damian Dunn Ishmael Legge Jaland Lowe Zack Austin Brandin Cumn Jorge Diaz Gr n Is	z Graham ett nings raham LSU	FGGG	Min 35:33 31:51 11:53 40:00 39:55 19:45 20:58 00:06	cord: 6 FG M-A 7-11 1-3 1-3 6-14 6-13 2-5 1-5 0-0 24-54	0 3P M-A 0-1 0-2 0-0 1-5 4-7 1-4 1-5 0-0 7-24 Points	FT M-A 0-0 0-0 0-0 8-9 6-7 5-6 0-0 0-0 19-22	Re OR 2 2 2 2 1 1 0 2	bou DR 3 4 3 4 6 1 1 0 2 24	Inds TOT 5 6 3 6 8 2 2 0 4 3 6 4 3 6 7 1 P it	Fo PF 4 3 5 1 4 3 0 0 20	uls FD 1 3 1 5 6 3 0 0 0	TP 14 2 21 22 10 3 0 74 Te	AS 3 3 0 1 6 0 0 0 1 1 3 chni by P	TO 1 0 2 3 4 1 1 1 1 1 1 1 1 1 1 1 1 1	uls: ST 0 0 5 3 1 1 0 10 10 couls	Blo BS 1 4 0 1 0 0 0 0 0 6 s:Loo	er 2 ⁿ ecks BA 0 0 0 0 0 0 0 1 0 0 0 1 we 1 ^s g	+/- 13 11 13 11 11 7 -11 0 11	1 st 2 ⁿ¹	FG% 3PT% FT% FG% 3PT% FT% AFG% 3PT% FT%	10-32 4-16 3-4 14-22 3-8 16-18 24-54 7-24 19-22	31.3 25.0 75 63.6 37.5 88.9 44.4 29.2 86.4
Pittsk NO. 2 25 1 5 55 31 Tear Tota Bigg	Name Cameron Cort Guillermo Diaz Damian Dunn Ishmael Legge Jaland Lowe Zack Austin Brandin Cumn Jorge Diaz Gr m Is Is Is Jorge Diaz Gr m	z Graham ett mings raham LSU 1 (1 st 0:07)	F G G G 13	Min 35:33 31:51 11:53 40:00 39:55 19:45 20:58 00:06 Pitt	cord: 6 FG M-A 7-11 1-3 1-3 6-14 6-13 2-5 1-5 0-0 24-54 24-54	0 3P M-A 0-1 0-2 0-0 1-5 4-7 1-4 1-5 0-0 7-24	FT M-A 0-0 0-0 0-0 8-9 6-7 5-6 0-0 0-0 19-22	Re OR 2 2 2 2 1 1 0 2	bou DR 3 4 3 4 6 1 1 0 2 24	Inds ToT 5 6 3 6 8 2 2 0 4 36	Fo PF 4 3 5 1 4 3 0 0 20	uls FD 1 3 1 5 6 3 0 0 0 19	TP 14 2 21 22 10 3 0 0 74 Te iod	AS 3 3 0 1 6 0 0 0 1 1 3 chni by P 1st	TO 1 0 2 3 4 1 1 0 1 1 3 cal F erioco 2nc	uls: ST 0 0 5 3 1 1 0 10 5 5 3 1 1 0 10 5 5 5 3 1 1 0 1 1 0 1 1 0 1 1 0 1 1 1 0 1 1 1 0 1 1 1 1 1 1 1 1 1 1 1 1 1	Blo BS 1 4 0 1 0 0 0 0 0 6 5:Lo 0 0 0	er 2 ⁿ ecks BA 0 0 0 0 0 0 0 1 0 0 0 1 0 0 0 0 0 0 0 0 0 0 0 0 0	+/- 13 11 13 11 11 7 -11 0 11	1 st 2 ⁿ¹	FG% 3PT% FT% FG% 3PT% FT% AFG% 3PT% FT%	10-32 4-16 3-4 14-22 3-8 16-18 24-54 7-24 19-22	31.3 25.0 75 63.6 37.5 88.9 44.4 29.2 86.4
Pittsb NO. 2 25 1 5 55 3 31 Tear Tota Bigg Besl	Name Cameron Cort Guillermo Diaz Damian Dunn Ishmael Legge Jaland Lowe Zack Austin Brandin Cumn Jorge Diaz Gr m Is Is Is Jorge Diaz Gr m	z Graham ett mings raham LSU 1 (1 st 0:07)	F G G G 13	Min 35:33 31:51 11:53 40:00 39:55 19:45 20:58 00:06 Pitt (2 nd 1	Coord: 6 G FG M-A 7-11 1-3 1-3 6-14 6-13 2-5 1-5 0-0 24-54 24-54	0 3P M-A 0-1 0-2 0-0 0-0 1-5 4-7 1-4 1-5 0-0 7-24 Points Turno Paint	FT M-A 0-0 0-0 0-0 8-9 6-7 5-6 0-0 0-0 19-22	Re OR 2 2 2 1 1 0 2 12 12	bou DR 3 4 3 4 6 1 1 0 2 24 LSU	Inds TOT 5 6 3 6 8 2 2 0 4 3 6 7 1 1	Fo PF 4 3 5 1 4 3 0 0 20	uls FD 1 3 1 5 6 3 0 0 0	TP 14 2 21 22 10 3 0 0 74 Te iod	AS 3 3 0 1 6 0 0 0 1 1 3 chni by P	TO 1 0 2 3 4 1 1 1 1 1 1 1 1 1 1 1 1 1	uls: ST 0 0 5 3 1 1 0 10 5 5 3 1 1 0 10 5 5 5 3 1 1 0 1 1 0 1 1 0 1 1 0 1 1 1 0 1 1 1 0 1 1 1 1 1 1 1 1 1 1 1 1 1	Blo BS 1 4 0 1 0 0 0 0 0 6 s:Loo	er 2 ⁿ ecks BA 0 0 0 0 0 0 0 1 0 0 0 1 0 0 0 0 0 0 0 0 0 0 0 0 0	+/- 13 11 13 11 11 7 -11 0 11	1 st 2 ⁿ¹	FG% 3PT% FT% FG% 3PT% FT% AFG% 3PT% FT%	10-32 4-16 3-4 14-22 3-8 16-18 24-54 7-24 19-22	31.3 25.0 75 63.6 37.5 88.9 44.4 29.2 86.4
Pittsb NO. 2 25 1 5 5 5 5 5 5 3 3 1 Tear Tota Bigg Best Leac Time	Name Cameron Cort Guillermo Diaz Damian Dunn Jahana Legge Jaland Lowe Zack Austin Brandin Cumn Jorge Diaz Gr n Is est lead Scoring Run	z Graham ett mings raham LSU 1 (1 st 0:07)	F G G G 13 13	Min 35:33 31:51 11:53 40:00 39:55 19:45 20:58 00:06 Pitt (2 nd 1	cord: 6 6 FG M-A 7-11 1-3 1-3 6-14 6-13 2-5 1-5 0-0 24-54 24-54	0 3P M-A 0-1 1-2 0-0 1-5 4-7 1-4 1-5 0-0 7-24 Points Turno Paint Secon	FT M-A 0-0 0-0 0-0 8-9 6-7 5-6 0-0 0-0 19-22 19-22 19-22 19-22 0 Chart treaks	Re OR 2 2 2 1 1 0 2 12 12	bol DR 3 4 3 4 6 1 1 0 2 24 LSI 12 34	Inds TOT 5 6 3 6 8 2 2 0 4 3 6 8 2 2 0 4 3 6 11 3 0	Fo PF 4 3 5 1 4 3 0 0 20 20	uls FD 1 3 1 5 6 3 0 0 0 19	TP 14 2 21 22 10 3 0 74 Te iod	AS 3 3 0 1 6 0 0 0 1 1 3 chni by P 1st	TO 1 0 2 3 4 1 1 0 1 1 3 cal F erioco 2nc	UIS: ST 0 0 5 3 1 1 0 10 5 5 1 1 0 10 5 5 1 1 0 1 1 0 1 1 0 1 1 0 1 1 0 1 1 1 0 1 1 1 0 1 1 1 1 1 1 1 1 1 1 1 1 1	Blo BS 1 4 0 1 0 0 0 0 0 6 5:Lo 0 0 0	er 2 ⁿ ecks BA 0 0 0 0 0 0 0 1 0 0 0 1 0 0 0 0 0 0 0 0 0 0 0 0 0	+/- 13 11 13 11 11 7 -11 0 11	1 st 2 ⁿ¹	FG% 3PT% FT% FG% 3PT% FT% AFG% 3PT% FT%	10-32 4-16 3-4 14-22 3-8 16-18 24-54 7-24 19-22	31.3 25.0 75 63.6 37.5 88.9 44.4 29.2 86.4

					11/2	Of		Ľ	SU a	t U	CF	re - Fi		Sprin	as						0
	e e		_						25 Mer						0.		Offici	als: Te	erry Og	lesby, Wil	Ho
.su	109		Re	cord: 5 FG	-1 3P	FT	Be	hai	nds	Fo	ulo				_	PL	ocks			Shooti	
NO.	Name		Min	MHA	M-A	M-A			тот		FD	TP	AS	то	ST	BS	BA	+/-	1st	FG%	
9	Jalen Beed	F	48:28	7-12	0-0	7-8	3	10	13	1	4	21	4	3	1	2	1	18	. I'	3PT%	3
11	Corey Chest	F	27:01	3-4	0-0	2-2	4	2	6	5	3	8	0	0	3	1	0	8		FT%	
1	Jordan Sears	G	41:10	8-18	6-15	3-5	1	8	9	4	6	25	3	2	1	1	0	22	ond	FG%	1
4	Dji Bailey		43:55	6-14	1-3	1-4	5	0	5	3	3	14	6	2	2	0	2	13	۱ŕ.	3PT%	ļ
5			52:07	6-19	3-10	5-6	2	5	7	3	3	20	2	5	3	0	2	13		FT%	1
3	Curtis Givens III		08:18	2-3	1-2	0-0	0	1	1	1	0	5	0	2	0	0	0	-8	:01	FG%	1
20	Derek Fountain		13:42	0-2	0-0	0-0	0	0	0	1	0	0	0	1	0	0	0	-13		3PT%	2
0	Vyctorius Miller		26:39	6-13	1-5	3-4	0	1	1	1	5	16	1	1	1	0	1	4		FT%	6
6	Robert Miller III		09:06	0-0	0-0	0-0	0	2	2	1	0	0	0	1	0	0	0	-14	GM	IFG%	3
2	Mike Williams III		04:34	0-3	0-1	0-0	0	0	0	0	0	0	0	0	0	0	1	-8		3PT%	1
Tear	n					•	6	6	12			0		0						FT%	2
Tota	s			38-88	12-36	21-29	21	35	56	20	24	109	16	17	11	4	7	7		Dead	Bal
JCF -	102		Be	cord: 4	-2								Te	chn	ical	Fou	is::N	ONE			
				FG	3P	FT	Be	bou	nds	Fo	uls					Blo	ocks			Shooti	na
NO.	Name		Min	MA	M-A	M-A			тот		FD	ΤР	AS	то	ST	BS	BA	+/-	1st	FG%	1
52	Moustapha Thiam	С	18:07	4-7	0-0	0-0	4	2	6	5	0	8	0	1	1	2	0	-1		ЗРТ%	4
0		G	41:55	7-18	5-12	1-2	3	3	6	4	2	20	0	4	1	0	0	-10		FT%	
3	Darius Johnson	G	48:30	7-16	4-8	7-10	2	4	6	4	7	25	8	3	5	0	1	-13	2nd	FG%	1
4	Keyshawn Hall	G	42:44	7-21	1-6	6-8	2	8	10	3	6	21	2	3	0	0	0	-19	1	3PT%	2
6	Dallan "Deebo" Coleman	G	41:16	3-8	0-3	0-0	2	2	4	3	0	6	1	1	5	1	1	-14		FT%	
2	JJ Taylor		06:50	0-1	0-1	2-2	0	0	0	3	1	2	0	1	0	0	0	-5	:01	FG%	ş
22	Nils Machowski		11:17	0-3	0-0	0-1	1	2	3	1	1	0	1	0	1	0	0	10		3PT%	4
5	Benny Williams		28:14	3-6	0-1	0-0	1	3	4	0	0	6	1	1	2	2	0	-4		FT%	1
7	Dior Johnson		08:18	1-2	0-1	2-2	0	0	0	0	2	4	0	0	0	0	0	-1	GM	IFG%	3
35	Rokas Jocius		20:55	5-9	0-2	0-0	2	3	5	1	1	10	2	1	0	1	2	10		3PT%	1
15	Tyler Hendricks		06:54	0-0	0-0	0-0	1	1	2	0	0	0	1	0	0	1	0	12		FT%	1
							4	2	6			0		1				_		Dead	0.1
Tear Tota		_			10-34			-	52		20	÷	16	16	15	7	4	•7		Dead	Dai

Re	cord: 4	-2																	
	FG	3P	FT	Re	bou	nds	Fo	uls	TP	46	то	ет	Blo	cks	+/-	S	Shootii	ng By Pe	riod
n	M-A	M-A	M-A	OR	DR	тот	PF	FD	110	AS	10	31	BS	BA	*/-	1 st F	G%	16-35	45.7%
07	4-7	0-0	0-0	4	2	6	5	0	8	0	1	1	2	0	-1	3	BPT%	4-12	33.3%
55	7-18	5-12	1-2	3	3	6	4	2	20	0	4	1	0	0	-10	F	т%	4-6	66.7%
30	7-16	4-8	7-10	2	4	6	4	7	25	8	3	5	0	1	-13	2 nd F	G%	12-30	40.0%
44	7-21	1-6	6-8	2	8	10	3	6	21	2	3	0	0	0	-19	3	BPT%	2-10	20.0%
16	3-8	0-3	0-0	2	2	4	3	0	6	1	1	5	1	1	-14	F	т%	4-6	66.7%
50	0-1	0-1	2-2	0	0	0	3	1	2	0	1	0	0	0	-5	:OT F	G%	9-26	34.6%
17	0-3	0-0	0-1	1	2	3	1	1	0	1	0	1	0	0	10	3	BPT%	4-12	33.3%
14	3-6	0-1	0-0	1	3	4	0	0	6	1	1	2	2	0	-4	F	•т%	10-13	76.9%
18	1-2	0-1	2-2	0	0	0	0	2	4	0	0	0	0	0	-1	GM F	G%	37-91	40.7%
55	5-9	0-2	0-0	2	3	5	1	1	10	2	1	0	1	2	10	3	BPT%	10-34	29.4%
54	0-0	0-0	0-0	1	1	2	0	0	0	1	0	0	1	0	12	F	т%	18-25	72.0%
				4	2	6			0		1						Dead	Ball Rebo	unds: 4, 6
	37-91	10-34	18-25	22	30	52	24	20	102	16	16	15	7	4	•7				
_				-	_		_		_	_			_						

Game Time: 3:00 PM Game Duration: 2:55 Attendance: 1,112

25.0% 23.1% 85.7% 50.0% 38.5% 90.9% 57.7% 40.0% 45.5% 43.2% 33.3% 72.4%

Shooting By Pe

 Byte Gev.
 Byte Gev.

 1st FGv.
 8-32
 Gev.

 3PT%
 3-13
 FT%

 2nd FGv.
 6-7
 Colspan="2">Colspan="2">Colspan="2">Colspan="2">Colspan="2">Colspan="2">Colspan="2">Colspan="2">Colspan="2">Colspan="2">Colspan="2"

 2nd FGv.
 6-7
 STT%
 Colspan="2">Colspan="2"

								ree	chine	агго	uis:	VONE
	LSU	UCF	Delate form		HOE							
Biggest lead	a ust up um	20 (1 st 2:12)	Points from	LSU	UCF	F	Perio	od by	Peri	od S	corin	g
Biggest lead	7 (15 18:17)	20 (15 2:12)	Turnovers	21	18		1st	2nd	OT1	OT2	OT3	TOT
Best Scoring Run	7(1st 18:17)	13(1st 7:33)	Paint	50	42	LSU		-				
Lead Changes		4	Second Chance	19	15	LSU	25	45	12	L 11	16	109
Times Tied	ş	9	Fast Breaks	25	17	UCF	40	30	12		9	102
Time with Lead	15:05	33:39	Bench	21	22	UCF	40	30	12		9	102

Team Totals

C	a.a.					Of 12/03/24	Ma	-lori ravich	etball da S i Assem 15 Men'	t.at	LS	U , Batc		ge							Game D Atter	Time: 8:00 Duration: Indance: 8
lorid	la St 75		Re	cord: 7	-2												Jinicia	s: Joe	Linos	ay, steve	n Anderson	n, Owen S
				FG	3P	FT		bou		Fou		TP	AS	то	ST	Blo		+/-			ng By Pe	
	Jamir Watkins	F	Min 31:17	M-A	M-A 0-3	M-A 3-4	OR 3	DR 4	тот 7	PF 4	FD 5	15				BS	BA	-4	150	FG%	12-32	37.5
				6-19 1-2	1-2	3-4 0-0	3	4	5			15	1	3	1	3	3	-4		3PT% FT%	2-8 9-13	25.09
	Taylor Bol Bow	/en ⊢ F		7-14			-	-	-	1	0	3				0	-					
	Malique Ewin		30:55		0-0	3-8	11	6	17	3	7	17	2	1	0	1	1	-4	2 ^{nc}	d FG%	16-40	40.0
0	Chandler Jacks			5-10	1-3	1-2	2	0	2	5	1	12	3	1	1	1	0	-7		3PT%	4-11	36.4
3	Bostyn Holt	G	1	0-1	0-0	1-2	0	0	0	3	1	1	0	1	0	0	0	-9		FT%	4-9	44.4
5	Daquan Davis		18:26	1-7	1-2	2-2	0	1	1	1	1	5	2	2	1	0	1	-4	GN	IFG%	28-72	38.9
	Alier Maluk		08:44	1-1	0-0	0-0	0	0	0	1	0	2	0	2	0	0	0	-2		3PT%	6-19	31.6
	Justin Thomas		26:39	3-9	0-3	3-4	1	2	3	3	3	9	1	1	1	1	1	-9		FT%	13-22	59,1
	Jerry Deng		16:29	4-8	3-5	0-0	0	4	4	0	0	11	0	0	1	0	2	7		Dead	Ball Rebo	ounds: 3
19	AJ Swinton		04:38	0-1	0-1	0-0	0	0	0	2	0	0	1	0	0	0	0	-1				
Tean	n						5	1	6			0		0								
Tota																						
	-		Re	cord: 7				23		23	т	75 echi	10 nical	14 Fou	5 Is:W			-10 ¹ 7:07				
.su -	85			cord: 7	-1 3P	FT	Re	bou	nds	Fo	T				-	atkir Blo	ns 1 ^s		. 61		ng By Pe	
.su -	85 Name	F	Min	Cord: 7 FG M-A	1 3P M-A	FT M-A	Re	ebou DR	nds тот	Fo	T uls FD	echi	AS	Fou	IS:W	atkir Blo BS	ns 1 ^s cks BA	^t 7:07	1 st	FG%	12-34	35.3
.su - NO. 9	85 Name Jalen Reed	F	Min 01:37	FG M-A	1 3P M-A 0-0	FT M=A 0-0	Re or	bou DR 0	nds тот 0	Fo PF 0	T I FD 0	echi TP 2	AS 1	Fou TO	IS:W	Blo BS 0	ns 1 ^s cks BA 0	^t 7:07 +/- 3	1 st	FG% 3PT%	12-34 3-14	35.3 21.4
.su - NO. 9 11	85 Name Jalen Reed Corey Chest	F	Min 01:37 23:12	cord: 7 FG M-A 1-1 2-2	-1 3P M-A 0-0 0-0	FT M-A 0-0 0-4	Ве ов 0 3	bou DR 0 7	nds тот 0 10	For PF 0 4	T FD 0 3	TP 2 4	AS	Fou TO 0 1	ST 0	Blo BS 0 0	ns 1 ^s cks BA 0 0	t7:07	Ĺ	FG% 3PT% FT%	12-34 3-14 5-7	35.3 21.4 71.4
.su - NO. 9 11 1	85 Name Jalen Reed Corey Chest Jordan Sears	F	Min 01:37 23:12 35:56	cord: 7 FG M-A 1-1 2-2 6-16	1 3P M-A 0-0 0-0 4-10	FT M-A 0-0 0-4 5-6	Re 0R 0 3	bou DR 0 7 5	nds тот 0 10 6	Fo PF 0 4 2	T FD 0 3 4	2 4 21	AS	Fou TO 0 1 3	ST 0 1 0	Blo BS 0 1	0 0 0	+/- 3 4 16	Ĺ	FG% 3PT% FT% FG%	12-34 3-14 5-7 16-28	35.3 21.4 71.4 57.1
.SU - 9 11 1 4	85 Name Jalen Reed Corey Chest Jordan Sears Dji Bailey	F G G	Min 01:37 23:12 35:56 29:38	Cord: 7 FG M A 1-1 2-2 6-16 3-8	-1 3P M-A 0-0 0-0 4-10 0-3	FT M-A 0-0 0-4 5-6 2-2	Re OR 0 3 1 3	DR 0 7 5 2	nds тот 0 10 6 5	Fo PF 0 4 2 5	T FD 0 3 4 1	2 4 21 8	AS 1 1 3	Fou TO 0 1 3 2	ST 0 1 0 3	Blo BS 0 0 1 0	0 0 0 0 2	+/- 3 4 16 12	Ĺ	FG% 3PT% FT% FG% 3PT%	12-34 3-14 5-7 16-28 6-13	35.3 21.4 71.4 57.1 46.2
.su - 9 11 1 4 5	85 Name Jalen Reed Corey Chest Jordan Sears Dji Bailey Cam Carter	F G G G	Min 01:37 23:12 35:56 29:38 36:13	Cord: 7 FG M-A 1-1 2-2 6-16 3-8 8-15	-1 3P M-A 0-0 0-0 4-10 0-3 2-6	FT M-A 0-0 0-4 5-6 2-2 8-9	Re OR 0 3 1 3 1	bou DR 0 7 5 2 7	nds тот 0 10 6 5 8	For PF 0 4 2 5 0	T FD 0 3 4 1 7	2 4 21 8 26	AS 1 1 1 3 2	Fou TO 1 3 2 2	ST 0 1 0 3 2	/atkir Blo BS 0 0 1 0 0	0 0 0 0 1	+/- 3 4 16 12 5	2 ^{nc}	FG% 3PT% FT% FG% 3PT% FT%	12-34 3-14 5-7 16-28 6-13 15-22	35.3 21.4 71.4 57.1 46.2 68.2
NO. 9 11 1 4 5 10	85 Name Jalen Reed Corey Chest Jordan Sears Dji Bailey Cam Carter Daimion Collins	F G G S	Min 01:37 23:12 35:56 29:38 36:13 18:08	Cord: 7 FG M-A 1-1 2-2 6-16 3-8 8-15 2-2	-1 3P M-A 0-0 0-0 4-10 0-3 2-6 0-0	FT M-A 0-0 0-4 5-6 2-2 8-9 0-0	Re OR 0 3 1 3 1 3	bou DR 0 7 5 2 7 0	nds <u>тот</u> 0 10 6 5 8 3	Fo PF 0 4 2 5 0 4	T FD 0 3 4 1 7 1	2 4 21 8 26 4	AS 1 1 1 3 2 0	Fou 0 1 3 2 2 0	ST 0 1 0 3 2 1	/atkir Blo BS 0 0 1 0 0 4	0 0 0 0 1 0	+/- 3 4 16 12 5 6	2 ^{nc}	FG% 3PT% FT% FG% 3PT% FT% FT%	12-34 3-14 5-7 16-28 6-13 15-22 28-62	35.3 21.4 71.4 57.1 46.2 68.2 45.2
NO. 9 11 1 4 5 10 0	85 Name Jalen Reed Corey Chest Jordan Sears Dji Bailey Cam Carter Daimion Collins Vyctorius Mille	F G G S r	Min 01:37 23:12 35:56 29:38 36:13 18:08 29:45	cord: 7 FG M-A 1-1 2-2 6-16 3-8 8-15 2-2 4-12	1 3P M-A 0-0 0-0 4-10 0-3 2-6 0-0 3-7	FT M-A 0-0 0-4 5-6 2-2 8-9 0-0 4-6	Re OR 0 1 3 1 3 1 3 1	DR 0 7 5 2 7 0 2	nds ToT 0 10 6 5 8 3 3 3	Fo PF 0 4 2 5 0 4 2 5 0 4 2	T FD 0 3 4 1 7 1 5	2 4 21 8 26 4 15	AS 1 1 1 3 2 0 2	Fou 0 1 3 2 0 1 1	ST 0 1 0 3 2 1 1	/atkir Blo BS 0 0 1 0 0 4 2	0 0 0 0 2 1 0 2	+/- 3 4 16 12 5 6 8	2 ^{nc}	FG% 3PT% FT% 3PT% FT% AFG% 3PT%	12-34 3-14 5-7 16-28 6-13 15-22 28-62 9-27	35.3 21.4 71.4 57.1 46.2 68.2 45.2 33.3
NO. 9 11 1 4 5 10 0 3	85 Name Jalen Reed Corey Chest Jordan Sears Dji Bailey Cam Carter Daimion Collins Vyctorius Mille Curtis Givens I	F G G S r	Min 01:37 23:12 35:56 29:38 36:13 18:08 29:45 04:44	Cord: 7 FG M-A 1-1 2-2 6-16 3-8 8-15 2-2 4-12 0-3	1 3P M-A 0-0 0-0 4-10 0-3 2-6 0-0 3-7 0-1	FT M-A 0-0 0-4 5-6 2-2 8-9 0-0 4-6 0-0	Re OR 0 3 1 3 1 3 1 0	DR 0 7 5 2 7 0 2 0	nds ToT 0 10 6 5 8 3 3 3 0	Fo PF 0 4 2 5 0 4 2 0 4 2 0	To FD 0 3 4 1 7 1 5 0	2 4 21 8 26 4 15 0	AS 1 1 1 3 2 0 2 0	Fou 0 1 3 2 0 1 1 1	ST 0 1 0 3 2 1 1 1	Atkir Blo BS 0 0 1 0 1 0 4 2 0	0 0 0 0 2 1 0 2 1 0 2	+/- 3 4 16 12 5 6 8 -4	2 ^{nc}	FG% 3PT% FT% 4 FG% 3PT% FT% 4 FG% 3PT% FT%	12-34 3-14 5-7 16-28 6-13 15-22 28-62 9-27 20-29	35.3 21.4 71.4 57.1 46.2 68.2 45.2 33.3 69.0
NO. 9 11 1 4 5 10 0 3 6	85 Name Jalen Reed Corey Chest Jordan Sears Dji Bailey Cam Carter Daimion Collins Vyctorius Millel Curtis Givens I Robert Miller III	F G G S r III	Min 01:37 23:12 35:56 29:38 36:13 18:08 29:45 04:44 14:48	Cord: 7 FG M-A 1-1 2-2 6-16 3-8 8-15 2-2 4-12 0-3 2-2	-1 3P M-A 0-0 0-3 2-6 0-0 3-7 0-1 0-0	FT M-A 0-0 0-4 5-6 2-2 8-9 0-0 4-6 0-0 1-2	Re OR 0 3 1 1 3 1 1 1 1 1 1 1 1 1 1 1 1 1	bou 0 7 5 2 7 0 2 0 1	nds TOT 0 10 6 5 8 3 3 0 4	Fo PF 0 4 2 5 0 4 2 0 4 2 0 1	T FD 0 3 4 1 7 1 5 0 1	echi 2 4 21 8 26 4 15 0 5	AS 1 1 1 1 3 2 0 2 0 0 0	Fou 0 1 3 2 0 1 1 0	ST 0 1 0 3 2 1 1 1 1 0	Atkir Blo BS 0 0 1 0 1 0 4 2 0 1	0 0 0 0 2 1 0 2 1 0 2 1 0	+/- 3 4 16 12 5 6 8 -4 -3	2 ^{nc}	FG% 3PT% FT% 4 FG% 3PT% FT% 4 FG% 3PT% FT%	12-34 3-14 5-7 16-28 6-13 15-22 28-62 9-27	35.3 21.4 71.4 57.1 46.2 68.2 45.2 33.3 69.0
NO. 9 11 1 4 5 10 0 3 6 20	85 Name Jalen Reed Corey Chest Jordan Sears Dji Balley Cam Carter Daimion Collins Vyctorius Miller Curtis Givens I Robert Miller III Derek Fountair	F G G S r III	Min 01:37 23:12 35:56 29:38 36:13 18:08 29:45 04:44	Cord: 7 FG M-A 1-1 2-2 6-16 3-8 8-15 2-2 4-12 0-3	1 3P M-A 0-0 0-0 4-10 0-3 2-6 0-0 3-7 0-1	FT M-A 0-0 0-4 5-6 2-2 8-9 0-0 4-6 0-0	Re OR 3 1 3 1 3 1 3 1 0 3 0	bbou DR 0 7 5 2 7 0 2 0 2 0 1 0	nds TOT 0 10 6 5 8 3 3 0 4 0	Fo PF 0 4 2 5 0 4 2 0 4 2 0	To FD 0 3 4 1 7 1 5 0	2 4 21 8 26 4 15 0 5 0	AS 1 1 1 3 2 0 2 0	Fou 0 1 3 2 2 0 1 1 0 0 0	ST 0 1 0 3 2 1 1 1	Atkir Blo BS 0 0 1 0 1 0 4 2 0	0 0 0 0 2 1 0 2 1 0 2	+/- 3 4 16 12 5 6 8 -4	2 ^{nc}	FG% 3PT% FT% 4 FG% 3PT% FT% 4 FG% 3PT% FT%	12-34 3-14 5-7 16-28 6-13 15-22 28-62 9-27 20-29	35.3 21.4 71.4 57.1 46.2 68.2 45.2 33.3 69.0
NO. 9 11 1 4 5 10 0 3 6 20 Tean	85 Name Jalen Reed Corey Chest Jordan Sears Di Bailey Cam Carter Dalmion Collina Vyctorius Mille Curtis Givens I Robert Miller III Derek Fountair n	F G G S r III	Min 01:37 23:12 35:56 29:38 36:13 18:08 29:45 04:44 14:48	Cord: 7 FG M-A 1-1 2-2 6-16 3-8 8-15 2-2 4-12 0-3 2-2 0-1	-1 3P M-A 0-0 0-0 4-10 0-3 2-6 0-0 3-7 0-1 0-0 0-0 0-0 0-0	FT M-A 0-0 0-4 5-6 2-2 8-9 0-0 4-6 0-0 1-2 0-0	Re OR 0 3 1 3 1 3 1 3 1 0 3 0 0 0	bbou DR 0 7 5 2 7 0 2 0 1 0 4	nds TOT 0 10 6 5 8 3 0 4 0 4 0 4	For PF 0 4 2 5 0 4 2 0 1 1	UIS FD 0 3 4 1 7 1 5 0 1 0	2 4 21 8 26 4 15 0 5 0 0 0	AS 1 1 1 2 0 2 0 0 0 0 0	Fou 0 1 3 2 2 0 1 1 0 0 1 1 0 0 1 1 1 0 0 1 1 1 1 1 1 1 1 1 1 1 1 1	ST 0 1 0 3 2 1 1 1 0 0	/atkir Blo BS 0 0 1 0 0 1 0 0 4 2 0 1 0 0	BA 0 0 0 2 1 0 2 1 0 0 2 1 0 0 0	+/- 3 4 16 12 5 6 8 -4 -3 3	2 ^{nc}	FG% 3PT% FT% 4 FG% 3PT% FT% 4 FG% 3PT% FT%	12-34 3-14 5-7 16-28 6-13 15-22 28-62 9-27 20-29	35.3 21.4 71.4 57.1 46.2 68.2 45.2 33.3 69.0
NO. 9 11 1 4 5 10 0 3 6 20	85 Name Jalen Reed Corey Chest Jordan Sears Di Bailey Cam Carter Dalmion Collina Vyctorius Mille Curtis Givens I Robert Miller III Derek Fountair n	F G G S r III	Min 01:37 23:12 35:56 29:38 36:13 18:08 29:45 04:44 14:48	Cord: 7 FG M-A 1-1 2-2 6-16 3-8 8-15 2-2 4-12 0-3 2-2	-1 3P M-A 0-0 0-0 4-10 0-3 2-6 0-0 3-7 0-1 0-0 0-0 0-0 0-0	FT M-A 0-0 0-4 5-6 2-2 8-9 0-0 4-6 0-0 1-2 0-0	Re OR 0 3 1 3 1 3 1 3 1 0 3 0 0 0	bbou DR 0 7 5 2 7 0 2 0 2 0 1 0	nds TOT 0 10 6 5 8 3 0 4 0 4 0 4	Fo PF 0 4 2 5 0 4 2 0 4 2 0 1	T FD 0 3 4 1 7 1 5 0 1 0 22	TP 2 4 21 8 26 4 15 0 5 0 0 85	AS 1 1 1 1 3 2 0 2 0 0 0 0 0 0 10	TO 0 1 3 2 2 0 1 1 0 0 1 1 1 1 1 1 1 1 1 1 1 1 1	ST 0 1 0 3 2 1 1 1 1 0 0 9	Blo BS 0 0 1 0 0 1 0 0 4 2 0 1 0 1 0 8	ns 1 ^s ncks BA 0 0 0 0 2 1 0 2 1 0 0 0 6	+/- 3 4 16 12 5 6 8 -4 -3 3 10	2 ^{nc}	FG% 3PT% FT% 4 FG% 3PT% FT% 4 FG% 3PT% FT%	12-34 3-14 5-7 16-28 6-13 15-22 28-62 9-27 20-29	35.3 21.4 71.4 57.1 46.2 68.2 45.2 33.3 69.0
NO. 9 11 1 4 5 10 0 3 6 20 Tean	85 Name Jalen Reed Corey Chest Jordan Sears Di Bailey Cam Carter Dalmion Collina Vyctorius Mille Curtis Givens I Robert Miller III Derek Fountair n	F G G S F IIII	Min 01:37 23:12 35:56 29:38 36:13 18:08 29:45 04:44 14:48 05:59	Cord: 7 FG M-A 1-1 2-2 6-16 3-8 8-15 2-2 4-12 0-3 2-2 0-1	-1 3P M-A 0-0 0-0 4-10 0-3 2-6 0-0 3-7 0-1 0-0 0-0 0-0 0-0	FT M-A 0-0 0-4 5-6 2-2 8-9 0-0 4-6 0-0 1-2 0-0	Re OR 0 3 1 3 1 3 1 3 1 0 3 0 0 0	bbou DR 0 7 5 2 7 0 2 0 1 0 4	nds TOT 0 10 6 5 8 3 0 4 0 4 0 4	For PF 0 4 2 5 0 4 2 0 1 1	T FD 0 3 4 1 7 1 5 0 1 0 22	TP 2 4 21 8 26 4 15 0 5 0 0 85	AS 1 1 1 1 3 2 0 2 0 0 0 0 0 0 10	TO 0 1 3 2 2 0 1 1 0 0 1 1 1 1 1 1 1 1 1 1 1 1 1	ST 0 1 0 3 2 1 1 1 1 0 0 9	Blo BS 0 0 1 0 0 1 0 0 4 2 0 1 0 1 0 8	ns 1 ^s ncks BA 0 0 0 0 2 1 0 2 1 0 0 0 6	+/- 3 4 16 12 5 6 8 -4 -3 3	2 ^{nc}	FG% 3PT% FT% 4 FG% 3PT% FT% 4 FG% 3PT% FT%	12-34 3-14 5-7 16-28 6-13 15-22 28-62 9-27 20-29	35.3° 21.4° 71.4° 57.1° 46.2° 68.2° 45.2° 33.3° 69.0°
NO. 9 11 1 4 5 10 0 3 6 20 Tean Tota	85 Name Jalen Reed Corey Chest Jordan Sears Dji Bailey Cam Carter Daimion Colline Curtis Givens I Robert Miller III Derek Fountair n Is	FSU	Min 01:37 23:12 35:56 29:38 36:13 18:08 29:45 04:44 14:48 05:59	cord: 7 FG M-A 1-1 2-2 6-16 3-8 8-15 2-2 4-12 0-3 2-2 0-1 28-62	-1 3P M-A 0-0 0-0 4-10 0-3 2-6 0-0 3-7 0-1 0-0 0-0 0-0 0-0	FT MAA 0-0 0-4 5-6 2-2 8-9 0-0 4-6 0-0 1-2 0-0 1-2 0-0	Re OR 0 3 1 3 1 3 1 0 3 0 0 15	bbou DR 0 7 5 2 7 0 2 0 1 0 4	nds TOT 0 10 6 5 8 3 0 4 0 4 0 4	Fo PF 0 4 2 5 0 4 2 0 1 1 19	Uls FD 0 3 4 1 7 1 5 0 1 0 1 0 222	TP 2 4 21 8 26 4 15 0 5 0 0 85 Tecl	AS 1 1 1 1 1 3 2 0 2 0 0 0 0 10 10	TO 0 1 3 2 2 0 1 1 0 0 1 1 1 1 0 0 1 1 1 1 0 0 1 1 1 0 0 1 1 1 1 1 0 0 1 1 1 1 1 1 1 1 1 1 1 1 1	ST 0 1 0 3 2 1 1 1 0 0 9 9	Blo BS 0 1 0 4 2 0 1 0 4 2 0 1 0 2 0 1 0 2 0 1 0 8 Collin	BA 0 0 0 0 0 2 1 0 0 1 0 0 0 1 0 0 0	+/- 3 4 16 12 5 6 8 -4 -3 3 10	2 ^{nc}	FG% 3PT% FT% 4 FG% 3PT% FT% 4 FG% 3PT% FT%	12-34 3-14 5-7 16-28 6-13 15-22 28-62 9-27 20-29	35.3 21.4 71.4 57.1 46.2 68.2 45.2 33.3 69.0
NO. 9 11 1 4 5 10 0 3 6 20 Tean Tota	85 Name Jalen Reed Corey Chest Jordan Sears Dji Bailey Cam Carter Damion Colline Damion Colline Vyctorius Mille Derek Fountair n Best lead 2	FSU 7 (1 st 4:31) 12	Min 01:37 23:12 35:56 29:38 36:13 18:08 29:45 04:44 14:48 05:59 LSU 2 (2 nd 3	Cord: 7. FG M-A 1-1 2-2 6-16 3-8 8-15 2-2 4-12 0-3 2-2 0-1 28-62 (0-1) 28-62	-1 3P M-A 0-0 0-0 4-10 0-3 2-6 0-0 3-7 0-1 0-0 0-0 2-9-27	FT M-A 0-0 0-4 5-6 2-2 8-9 0-0 4-6 0-0 1-2 0-0 1-2 0-0 20-29 from	Re OR 0 3 1 3 1 3 1 0 3 0 0 15	DR 0 7 5 2 7 0 2 0 1 0 2 0 1 0 4 28	nds TOT 0 10 6 5 8 3 0 4 0 4 0 4 4 43	Fo PF 0 4 2 5 0 4 2 0 1 1 19 J	Uls FD 0 3 4 1 7 1 5 0 1 0 1 0 222	TP 2 4 21 8 26 4 15 0 5 0 0 85 Tecl	AS 1 1 1 1 3 2 0 2 0 0 0 0 10 10	Four 0 1 3 2 2 0 1 1 0 0 1 1 1 1 1 1 1 1 1 1 1 1 1	ST 0 1 0 3 2 1 1 1 0 0 9 9 9 9	Blo BS 0 1 0 4 2 0 1 0 4 2 0 1 0 2 0 1 0 2 0 1 0 8 Collin	BA 0 0 0 0 0 2 1 0 0 0 0 1 0 0 0 1 0 0 0	+/- 3 4 16 12 5 6 8 -4 -3 3 10	2 ^{nc}	FG% 3PT% FT% 4 FG% 3PT% FT% 4 FG% 3PT% FT%	12-34 3-14 5-7 16-28 6-13 15-22 28-62 9-27 20-29	35.3 21.4 71.4 57.1 46.2 68.2 45.2 33.3 69.0
SU- 9 11 1 4 5 10 0 3 6 20 Tean Tota Bigg	85 Name Jalen Reed Corey Chest Jordan Sears Dji Bailey Cam Carter Damion Colline Damion Colline Vyctorius Mille Derek Fountair n Best lead 2	FSU 7 (1 st 4:31) 12	Min 01:37 23:12 35:56 29:38 36:13 18:08 29:45 04:44 14:48 05:59	Cord: 7. FG M-A 1-1 2-2 6-16 3-8 8-15 2-2 4-12 0-3 2-2 0-1 28-62 (0-1) 28-62	-1 3P M-A 0-0 0-0 4-10 0-3 2-6 0-0 3-7 0-1 0-0 0-0 0-0 2-9-27 Points	FT M-A 0-0 0-4 5-6 2-2 8-9 0-0 4-6 0-0 1-2 0-0 1-2 0-0 20-29 from	Re OR 0 3 1 3 1 3 1 0 3 0 0 15	DR 0 7 5 2 7 0 2 0 1 0 2 0 1 0 4 28 FSU	nds TOT 0 10 6 5 8 3 0 4 0 4 4 3 10 4 4 4 3 10 10 10 10 10 10 10 10 10 10	PF 0 4 2 5 0 4 2 0 1 1 1 19	T FD 0 3 4 1 7 1 5 0 1 0 22 Per	TP 2 4 21 8 26 4 15 0 5 0 0 85 Tecl iod	AS 1 1 1 1 2 0 2 0 0 0 0 0 0 10 10 10 15 10 10 10 10 10 10 10 10 10 10	TO 0 1 3 2 2 0 1 1 1 0 0 1 1 1 1 1 1 1 1 1 1 1 1	ST 0 1 0 3 2 1 1 1 0 0 9 9 uls:	/atkir Blo BS 0 0 1 0 0 4 2 0 1 0 4 2 0 1 0 8 Collir TOT	BA 0 0 0 0 0 2 1 0 0 0 0 1 0 0 0 1 0 0 0	+/- 3 4 16 12 5 6 8 -4 -3 3 10	2 ^{nc}	FG% 3PT% FT% 4 FG% 3PT% FT% 4 FG% 3PT% FT%	12-34 3-14 5-7 16-28 6-13 15-22 28-62 9-27 20-29	35.3 21.4 71.4 57.1 46.2 68.2 45.2 33.3 69.0
NO. 9 111 1 4 5 10 0 3 6 20 Tean Tota Bigg Best	85 Name Jalen Reed Corey Chest Jordan Sears Dji Bailey Cam Carter Damion Colline Damion Colline Vyctorius Mille Derek Fountair n Best lead 2	FSU 7 (1 st 4:31) 12	Min 01:37 23:12 35:56 29:38 36:13 18:08 29:45 04:44 14:48 05:59 LSU 2 (2 nd 3	cord: 7. FG MA 1-1 2-2 6-16 3-8 8-15 2-2 4-12 0-3 2-2 0-1 28-62 0-1 28-62	-1 3P M-A 0-0 0-0 0-0 0-0 0-0 0-0 0-0 0	FT M-A 0-0 0-4 5-6 2-2 8-9 0-0 4-6 0-0 1-2 0-0 1-2 0-0 20-29 from	Re OR 0 3 1 3 1 3 1 3 1 3 1 0 3 0 0 15 15	0 7 5 2 7 0 2 0 1 0 4 28 FSU	nds TOT 0 10 6 5 8 3 0 4 0 4 4 43 20	PF 0 4 2 5 0 4 2 2 0 1 1 1 19	Uls FD 0 3 4 1 7 1 5 0 1 0 1 0 222	TP 2 4 21 8 26 4 15 0 5 0 0 85 Tecl iod	AS 1 1 1 1 1 2 0 2 0 0 0 0 0 10 10 by P	Four 0 1 3 2 2 0 1 1 0 0 1 1 1 1 1 1 1 1 1 1 1 1 1	ST 0 1 0 3 2 1 1 1 0 0 9 9 uls:	/atkir Blo BS 0 0 1 0 0 4 2 0 1 0 4 2 0 1 0 8 Collir Collir	BA 0 0 0 0 0 2 1 0 0 0 0 1 0 0 0 1 0 0 0	+/- 3 4 16 12 5 6 8 -4 -3 3 10	2 ^{nc}	FG% 3PT% FT% 4 FG% 3PT% FT% 4 FG% 3PT% FT%	12-34 3-14 5-7 16-28 6-13 15-22 28-62 9-27 20-29	35.3 21.4 71.4 57.1 46.2 68.2 45.2 33.3 69.0
SU - NO. 9 11 1 4 5 10 0 3 6 20 Tean Tota Bigg Best Lead	85 Name Jalen Reed Corey Chest Jordan Sears Dji Bailey Cam Catler Daimion Collins Vyctorius Miller Curits Givens I Robert Miler III Derek Fountair n Is est lead 7 Scoring Run g	FSU 7 (1 ⁶¹ 4:31) 12 9(1 ⁶¹ 4:31) 12	Min 01:37 23:12 35:56 29:38 36:13 18:08 29:45 04:44 14:48 05:59 LSU 2 (2 nd 3	Cord: 7. FG MA 1-1 2-2 6-16 3-8 8-15 2-2 4-12 0-3 2-2 0-1 28-62 0-1 28-62	-1 3P M-A 0-0 0-0 0-0 0-0 0-0 0-0 0-0 0	FT MAA 0-0 0-4 5-6 2-2 8-9 0-0 4-6 0-0 1-2 0-0 20-29 20-29 cfrom vers d Chan	Re OR 0 3 1 3 1 3 1 3 1 3 1 0 3 0 0 15 15	0 7 5 2 7 0 2 0 1 0 4 28 FSU 12 36	nds TOT 0 10 6 5 8 3 0 4 0 4 4 20 36	Fo PF 0 4 2 5 0 4 2 0 1 1 19 U	T FD 0 3 4 1 7 1 5 0 1 0 22 Per	TP 2 4 21 8 26 4 15 0 5 0 0 85 Tecl iod U U	AS 1 1 1 1 2 0 2 0 0 0 0 0 0 10 10 10 15 10 10 10 10 10 10 10 10 10 10	TO 0 1 3 2 2 0 1 1 1 0 0 1 1 1 1 1 1 1 1 1 1 1 1	ST 0 1 0 3 2 1 1 1 1 0 0 9 9 uls:	/atkir Blo BS 0 0 1 0 0 4 2 0 1 0 4 2 0 1 0 8 Collir TOT	BA 0 0 0 0 0 2 1 0 0 0 0 1 0 0 0 1 0 0 0	+/- 3 4 16 12 5 6 8 -4 -3 3 10	2 ^{nc}	FG% 3PT% FT% 4 FG% 3PT% FT% 4 FG% 3PT% FT%	12-34 3-14 5-7 16-28 6-13 15-22 28-62 9-27 20-29	35.3° 21.4° 71.4° 57.1° 46.2° 68.2° 45.2° 33.3° 69.0°

	44						North 4 Mara	Basketba 1 wester vich Asser)24-25 Me	ern S	t. at	LS Bate	U	ige				Officia	ls: Barl	Lenox, J	Game I Atter	Time: 7:00 Duration: ndance: 8 er, Erroll L
lorthv	western St 53		B	ecord: 2	-5																
				FG	3P	FT		ounds	Fou		TP	AS	то	ST	Blo		+/-			ng By P	
	Name		Min	M-A	M-A	M-A	OR D		PF						BS	BA		1 st	FG%	11-32	34.49
	Jerald Colone			3-9	0-0	0-1	5 3		3	2	6	1	0	0	2	2	-21		3PT%	4-12	33.35
	Willie Williams				0-0	0-3	4 4		0	4	2	2	3	1	0	1	-13		FT%	0-0	05
	Landyn Juma			0-3	0-3	1-2	0 .		3	1	1	2	1	2	0	0	-9	2 nd	FG%	10-35	28.65
	Addison Patte			1-9	0-1	2-4	5 4		1	2	4	2	7	2	1	2	-12		3PT%	4-14	28.6
	Jon Sanders	G			4-8	0-0	0 2		3	1	14	0	3	0	0	2	-23		FT%	3-10	305
	JT Warren Micah Thoma		15:15		0-4	0-0	0		1	0	4	0	1	0	0	0	-9		FG%	21-67	31.35
	Mican Thoma Love Bettis	s			2-5	0-0	1 .		1	0	8	2	2	1	0	1	-16 2		3PT%	8-26	30.85
	Chris Mubiru		14:40				-				8	2				1	-25		FT%	3-10	30.0
			14:23	1-2	0-1	0-0	1 .		2	1	- 1	~	1	0	0				Dead	Ball Reb	ounds: 3
	J.C. Riley				0-0	0-0	0 0		0	0	4	0	0	0	0	1	4				
	Mitch Williams	8	01:06	0-0	0-0	0-0	0 0		0	0	0	0	0	0	0	0	2				
Team	-			1			5	. 0		_	0		0	-							
Total	s			21-67	7 8-26	3-10	21 1	9 40	14	11	53	11	19	8	3	9	-24				
												Te	echn	ical	Fou	ls::N	ONE				
.SU - 1	77																				
.00			n	ecord: 6			1 -				_		_		Lance			_			
				FG	3P	FT		bound		ouls	ТР	AS	то	ST		ocks	+/-			ng By P	
NO.	Name	-	Min	FG M-A	3P M-A	M-A	OR	DR TO	T PF	FD				-	BS	BA	+/-	1 st	FG%	9-26	34.65
NO.	Name Jalen Reed	F	Min 26:46	FG M-A 5-9	3P M-A 0-1	M-A 1-2	0R 2	DR ТО 3 5	T PF	FD	11	1	1	0	вs 1	ва 0	26	1 st	FG% 3PT%	9-26 3-13	34.69 23.19
NO.	Name Jalen Reed Corey Chest	F	Min 26:46 30:22	FG M-A 5-9 3-4	3P M-A 0-1 0-0	M-A 1-2 3-4	0R 2 3	DR TO 3 5 7 10	T PF	FD 1	11 9	1 2	1 3	0	вs 1 5	ва 0 0	26 17	1 st	FG% 3PT% FT%	9-26 3-13 4-6	34.69 23.19 66.79
NO.	Name Jalen Reed Corey Chest Jordan Sears	F	Min 26:46 30:22 26:47	FG M-A 5-9 3-4 6-14	3P M-A 0-1 0-0 6-11	M-A 1-2 3-4 0-0	0R 2 3 1	DR TO 3 5 7 10 4 5	T PF 2 1 3	FD 1 3 1	11 9 18	1 2 2	1 3 1	0 1 0	BS 1 5 1	BA 0 0 2	26 17 20	1 st	FG% 3PT% FT% FG%	9-26 3-13 4-6 17-32	34.69 23.19 66.79 53.19
NO. 9 11 1 4	Name Jalen Reed Corey Chest Jordan Sears Dji Bailey	F	Min 26:46 30:22 26:47 33:17	FG M-A 5-9 3-4 6-14 2-2	3P M-A 0-1 0-0 6-11 0-0	M-A 1-2 3-4 0-0 1-1	0R 2 3 1 0	DR TO 3 5 7 10 4 5 4 4	T PF 2 1 3 3	FD 1 3 1 2	11 9 18 5	1 2 2 4	1 3 1 3	0 1 0 3	BS 1 5 1 1	BA 0 2 0	26 17 20 18	1 st	FG% 3PT% FT% FG% 3PT%	9-26 3-13 4-6 17-32 7-14	34.69 23.19 66.79 53.19 50.09
NO. 9 11 4 5	Name Jalen Reed Corey Chest Jordan Sears Dji Bailey Cam Carter	F G G G	Min 26:46 30:22 26:47 33:17 30:05	FG M-A 5-9 3-4 6-14 2-2 5-13	3P M-A 0-1 0-0 6-11 0-0 3-8	M-A 1-2 3-4 0-0 1-1 2-2	OR 2 3 1 0 0	DR TO 3 5 7 10 4 5 4 4 2 2	T PF 2 1 3 3 1 1	FD 1 3 1 2 2	11 9 18 5 15	1 2 2 4 3	1 3 1 3 0	0 1 0 3 2	BS 1 5 1 1 0	BA 0 0 2 0 1	26 17 20 18 19	1 st 2 nd	FG% 3PT% FT% FG% 3PT% FT%	9-26 3-13 4-6 17-32 7-14 11-12	34.69 23.19 66.79 53.19 50.09 91.79
NO. 9 11 1 4 5 0	Name Jalen Reed Corey Chest Jordan Sears Dji Bailey Cam Carter Vyctorius Mille	F G G G ar	Min 26:46 30:22 26:47 33:17 30:05 20:48	FG M-A 5-9 3-4 6-14 2-2 5-13 2-7	3P M-A 0-1 0-0 6-11 0-0 3-8 0-3	M-A 1-2 3-4 0-0 1-1 2-2 7-7	0R 2 3 1 0 0 2	DR TO 3 5 7 10 4 5 4 4 2 2 3 5	T PF 2 1 3 3 1 0	FD 1 3 1 2 2 4	11 9 18 5 15 11	1 2 4 3 2	1 3 1 3 0 1	0 1 0 3 2 1	BS 1 5 1 1 0 0	BA 0 2 0 1 0	26 17 20 18 19 18	1 st 2 nd GM	FG% 3PT% FT% FG% 3PT% FT% FG%	9-26 3-13 4-6 17-32 7-14 11-12 26-58	34.69 23.19 66.79 53.19 50.09 91.79 44.89
NO. 9 11 1 4 5 0 3	Name Jalen Reed Corey Chest Jordan Sears Dji Bailey Cam Carter Vyctorius Mille Curtis Givens	F G G G er III	Min 26:46 30:22 26:47 33:17 30:05 20:48 13:13	FG M-A 5-9 3-4 6-14 2-2 5-13 2-7 2-6	3P M-A 0-1 0-0 6-11 0-0 3-8 0-3 1-3	M-A 1-2 3-4 0-0 1-1 2-2 7-7 0-0	0R 2 3 1 0 0 2 0	DR TO 3 5 7 10 4 5 4 4 2 2 3 5 0 0	T PF 2 0 1 3 3 1 0 1	FD 1 3 1 2 2 4 0	11 9 18 5 15 11 5	1 2 4 3 2 1	1 3 1 3 0 1 1	0 1 0 3 2 1 0	BS 1 5 1 1 0 0 0	BA 0 2 0 1 0 0	26 17 20 18 19 18 4	1 st 2 nd GM	FG% 3PT% FT% 3PT% FT% FG% 3PT%	9-26 3-13 4-6 17-32 7-14 11-12 26-58 10-27	34.69 23.19 66.79 53.19 50.09 91.79 44.89 37.09
NO. 9 11 1 5 0 3 20	Name Jalen Reed Corey Chest Jordan Sears Dji Bailey Cam Carter Vyctorius Mille Curtis Givens Derek Fountai	F G G G ar III in	Min 26:46 30:22 26:47 33:17 30:05 20:48 13:13 09:19	FG M-A 5-9 3-4 6-14 2-2 5-13 2-7 2-6 0-1	3P M-A 0-1 0-0 6-11 0-0 3-8 0-3 1-3 0-0	M-A 1-2 3-4 0-0 1-1 2-2 7-7 0-0 0-0	0R 2 3 1 0 0 2 0 0 0	DR TO 3 5 7 10 4 5 4 4 2 2 3 5 0 0 2 2	T PF 2 3 3 1 0 1 0	FD 1 3 1 2 2 4 0 0	111 9 188 5 15 11 5 0	1 2 4 3 2 1 0	1 3 1 3 0 1 1 1 1	0 1 0 3 2 1 0 2	BS 1 5 1 1 0 0 0 0 0	BA 0 2 0 1 0 0 0 0 0 0	26 17 20 18 19 18 4 -3	1 st 2 nd GM	FG% 3PT% FT% G% 3PT% FT% FG% 3PT% FT%	9-26 3-13 4-6 17-32 7-14 11-12 26-58 10-27 15-18	34.69 23.19 66.79 53.19 50.09 91.79 44.89 37.09 83.39
NO. 9 11 1 4 5 0 3 20 6	Name Jalen Reed Corey Chest Jordan Sears Dji Bailey Cam Carter Vyctorius Mille Curtis Givens Derek Fountai Robert Miller I	F G G er III in III	Min 26:46 30:22 26:47 33:17 30:05 20:48 13:13 09:19 05:01	FG M-A 5-9 3-4 6-14 2-2 5-13 2-7 2-6 0-1 1-1	3P M-A 0-1 0-0 6-11 0-0 3-8 0-3 1-3 0-0 0-0	M-A 1-2 3-4 0-0 1-1 2-2 7-7 0-0 0-0 1-2	0R 2 3 1 0 0 2 0 0 0 1	DR TO 3 5 7 10 4 5 4 4 2 2 3 5 0 0 2 2 1 2	T PF 2 2 1 3 3 1 1 0 1 0 0 0 0 0 0 0 0 0 0 0 0 0	FD 1 3 1 2 2 4 0 0 1	111 9 18 5 15 11 5 0 3	1 2 4 3 2 1 0 0	1 3 1 3 0 1 1 1 1 0	0 1 3 2 1 0 2 1	BS 1 5 1 1 0 0 0 0 1	BA 0 2 0 1 0 0 0 0 0 0	26 17 20 18 19 18 4 -3 4	1 st 2 nd GM	FG% 3PT% FT% G% 3PT% FT% FG% 3PT% FT%	9-26 3-13 4-6 17-32 7-14 11-12 26-58 10-27	34.69 23.19 66.79 53.19 50.09 91.79 44.89 37.09 83.39
NO. 9 11 1 4 5 0 3 20 6 2	Name Jalen Reed Corey Chest Jordan Sears Dji Bailey Cam Carter Vyctorius Mille Curtis Givens Derek Fountai Robert Miller I Mike Williams	F G G er III in III	Min 26:46 30:22 26:47 33:17 30:05 20:48 13:13 09:19 05:01 02:11	FG M-A 5-9 3-4 6-14 2-2 5-13 2-7 2-6 0-1 1-1 1-1 0-0	3P M-A 0-1 0-0 6-11 0-0 3-8 0-3 1-3 0-0 0-0 0-0 0-0	M-A 1-2 3-4 0-0 1-1 2-2 7-7 0-0 0-0 1-2 0-0	OR 2 3 1 0 0 2 0 0 0 1 0 0	DR TO 3 5 7 10 4 5 4 4 2 2 3 5 0 0 2 2 1 2 0 0	T PF 2 0 1 3 3 1 0 1 1 0 0 0 0	FD 1 3 1 2 2 4 0 0 1 0	11 9 18 5 15 11 5 0 3 0	1 2 4 3 2 1 0 0 0	1 3 1 3 0 1 1 1 1 0 0 0	0 1 0 3 2 1 0 2 1 0 2 1 0	BS 1 5 1 1 0 0 0 0 1 0	BA 0 2 0 1 0 0 0 0 0 0 0	26 17 20 18 19 18 4 -3 4 1	1 st 2 nd GM	FG% 3PT% FT% G% 3PT% FT% FG% 3PT% FT%	9-26 3-13 4-6 17-32 7-14 11-12 26-58 10-27 15-18	34.69 23.19 66.79 53.19 50.09 91.79 44.89 37.09 83.39
NO. 9 11 4 5 0 3 20 6 2 14	Name Jalen Reed Corey Chest Jordan Sears Dji Bailey Cam Carter Vyctorius Mille Curtis Givens Derek Fountai Robert Miller I Mike Williams Trace Young	F G G ar III III III	Min 26:46 30:22 26:47 33:17 30:05 20:48 13:13 09:19 05:01 02:11 01:06	FG M-A 5-9 3-4 6-14 2-2 5-13 2-7 2-6 0-1 1-1 1-1 0-0 0-0	3P M-A 0-1 0-0 6-11 0-0 3-8 0-3 1-3 0-0 0-0 0-0 0-0 0-0	M-A 1-2 3-4 0-0 1-1 2-2 7-7 0-0 0-0 1-2 0-0 0-0 0-0 0-0	OR 2 3 1 0 0 2 0 0 0 1 0 1 0 1	DR TO 3 5 7 10 4 5 4 4 2 2 3 5 0 0 2 2 1 2 0 0 0 1	T PF 2 3 3 1 3 1 1 0 1 1 0 0 0 0 0 0	FD 1 3 1 2 2 4 0 0 1 0 1 0 0	11 9 18 5 15 11 5 0 3 0 0 0	1 2 4 3 2 1 0 0 0 0 0	1 3 1 3 0 1 1 1 1 0 0 1	0 1 0 3 2 1 0 2 1 0 0 0	BS 1 5 1 0 0 0 0 1 0 0 0 0 0	BA 0 2 0 1 0 0 0 0 0 0 0 0 0	26 17 20 18 19 18 4 -3 4 -3 4 1 -2	1 st 2 nd GM	FG% 3PT% FT% G% 3PT% FT% FG% 3PT% FT%	9-26 3-13 4-6 17-32 7-14 11-12 26-58 10-27 15-18	34.65 23.15 66.75 53.15 50.05 91.75 44.85 37.05 83.35
NO. 9 11 4 5 0 3 20 6 2 14	Name Jalen Reed Corey Chest Jordan Sears Dji Bailey Cam Carter Vyctorius Milk Curtis Givens Derek Fountai Robert Miller I Mike Williams Trace Young Adam Benhay	F G G ar III III III	Min 26:46 30:22 26:47 33:17 30:05 20:48 13:13 09:19 05:01 02:11	FG M-A 5-9 3-4 6-14 2-2 5-13 2-7 2-6 0-1 1-1 1-1 0-0	3P M-A 0-1 0-0 6-11 0-0 3-8 0-3 1-3 0-0 0-0 0-0 0-0	M-A 1-2 3-4 0-0 1-1 2-2 7-7 0-0 0-0 1-2 0-0	OR 2 3 1 0 0 2 0 0 0 1 0 0	DR TO 3 5 7 10 4 5 4 4 2 2 3 5 0 0 2 2 1 2 0 0 0 1 0 0 1 0	T PF 2 0 1 3 3 1 0 1 1 0 0 0 0 0 0 0	FD 1 3 1 2 2 4 0 0 1 0 1 0 0	111 9 188 5 155 115 0 3 0 0 0 0 0 0	1 2 4 3 2 1 0 0 0	1 3 1 3 0 1 1 1 1 0 0 1 0 1 0	0 1 0 3 2 1 0 2 1 0 2 1 0	BS 1 5 1 1 0 0 0 0 1 0	BA 0 2 0 1 0 0 0 0 0 0 0	26 17 20 18 19 18 4 -3 4 1	1 st 2 nd GM	FG% 3PT% FT% G% 3PT% FT% FG% 3PT% FT%	9-26 3-13 4-6 17-32 7-14 11-12 26-58 10-27 15-18	34.65 23.15 66.75 53.15 50.05 91.75 44.85 37.05 83.35
NO. 1 9 11 1 4 5 0 20 6 20 6 14 25 7 Team	Name Jalen Reed Corey Chest Jordan Sears Dji Balley Cam Carter Vyctorius Mille Curtis Givens Derek Fountai Robert Miller I Mike Williams Trace Young Adam Benhay	F G G ar III III III	Min 26:46 30:22 26:47 33:17 30:05 20:48 13:13 09:19 05:01 02:11 01:06	FG M-A 5-9 3-4 6-14 2-2 5-13 2-7 2-6 0-1 1-1 0-0 0-0 0-0 0-1	3P M-A 0-1 0-0 6-11 0-0 3-8 0-3 1-3 0-0 0-0 0-0 0-0 0-0 0-0	M-A 1-2 3-4 0-0 1-1 2-2 7-7 0-0 0-0 0-0 1-2 0-0 0-0 0-0 0-0	OR 2 3 1 0 0 2 0 0 1 0 1 0 1 0 1 0 1	DR TO 3 5 7 10 4 5 4 4 2 2 3 5 0 0 2 2 1 2 0 0 0 1 0 0 2 3	T PF 2 0 1 3 3 1 0 1 0 0 0 0 0 0 0	FD 1 3 1 2 2 4 0 0 1 0 0 0 0 0 0	111 9 188 5 155 111 5 0 3 0 0 0 0 0 0 0	1 2 2 4 3 2 1 0 0 0 0 0 0 0 0	1 3 1 3 0 1 1 1 1 0 0 1 1 0 0 1 0 2	0 1 0 3 2 1 0 2 1 0 2 1 0 0 0 0	BS 1 5 1 1 0 0 0 0 0 1 0 0 0 0 0	BA 0 0 2 0 1 1 0 0 0 0 0 0 0 0 0 0 0	26 17 20 18 19 18 4 -3 4 -3 4 1 -2 -2	1 st 2 nd GM	FG% 3PT% FT% G% 3PT% FT% FG% 3PT% FT%	9-26 3-13 4-6 17-32 7-14 11-12 26-58 10-27 15-18	34.69 23.19 66.79 53.19 50.09 91.79 44.89 37.09 83.39
NO. 9 11 1 5 0 3 20 6 2 14 25	Name Jalen Reed Corey Chest Jordan Sears Dji Balley Cam Carter Vyctorius Mille Curtis Givens Derek Fountai Robert Miller I Mike Williams Trace Young Adam Benhay	F G G ar III III III	Min 26:46 30:22 26:47 33:17 30:05 20:48 13:13 09:19 05:01 02:11 01:06	FG M-A 5-9 3-4 6-14 2-2 5-13 2-7 2-6 0-1 1-1 1-1 0-0 0-0	3P M-A 0-1 0-0 6-11 0-0 3-8 0-3 1-3 0-0 0-0 0-0 0-0 0-0 0-0	M-A 1-2 3-4 0-0 1-1 2-2 7-7 0-0 0-0 1-2 0-0 0-0 0-0 0-0	OR 2 3 1 0 0 2 0 0 1 0 1 0 1 0 1 0 1	DR TO 3 5 7 10 4 5 4 4 2 2 3 5 0 0 2 2 1 2 0 0 0 1 0 0 1 0	T PF 2 0 1 3 3 1 0 1 0 0 0 0 0 0 0	FD 1 3 1 2 2 4 0 0 1 0 0 0 0 0 0	111 9 188 5 155 115 0 3 0 0 0 0 0 0	1 2 2 4 3 2 1 0 0 0 0 0 0 0 0 15	1 3 1 3 0 1 1 1 1 0 0 1 0 0 1 0 2 2 14	0 1 0 3 2 1 0 2 1 0 0 0 0 0 10	BS 1 5 1 1 0 0 0 0 0 1 0 0 0 0 9	BA 0 2 0 1 1 0 0 0 0 0 0 0 0 0 0 0 3	26 17 20 18 19 18 4 -3 4 1 -2 -2 24	1 st 2 nd GM	FG% 3PT% FT% G% 3PT% FT% FG% 3PT% FT%	9-26 3-13 4-6 17-32 7-14 11-12 26-58 10-27 15-18	34.69 23.19 66.79 53.19 50.09 91.79 44.89 37.09 83.39
NO. 1 9 11 1 4 5 0 20 6 20 6 14 25 7 Team	Name Jalen Reed Corey Chest Jordan Sears Dji Balley Cam Carter Vyctorius Mille Curtis Givens Derek Fountai Robert Miller I Mike Williams Trace Young Adam Benhay	F G G ar III II III III	Min 26:46 30:22 26:47 33:17 30:05 20:48 13:13 09:19 05:01 02:11 01:06 01:06	FG M-A 5-9 3-4 6-14 2-2 5-13 2-7 2-6 0-1 1-1 0-0 0-0 0-1 26-58	3P M-A 0-1 0-0 6-11 0-0 3-8 0-3 1-3 0-0 0-0 0-0 0-0 0-0 0-1 10-27	M-A 1-2 3-4 0-0 1-1 2-2 7-7 0-0 0-0 0-0 1-2 0-0 0-0 0-0 15-1	OR 2 3 1 0 0 2 0 0 0 1 0 0 1 0 1 0 1 0 1 0 1 0	DR TO 3 5 7 10 4 4 2 2 3 5 0 0 2 2 1 2 0 0 0 1 0 0 2 3 28 3 5 0 0 0 1 0 0 0 1 0 0 0 1 0 0 0 1 0 1	T PP 2 2 1 3 3 3 1 1 0 1 1 0	FD 1 3 1 2 2 4 0 0 1 0 0 0 0 0 0	111 9 188 5 155 111 5 0 3 0 0 0 0 0 0 0	1 2 2 4 3 2 1 0 0 0 0 0 0 0 0 15	1 3 1 3 0 1 1 1 1 0 0 1 0 0 1 0 2 2 14	0 1 0 3 2 1 0 2 1 0 0 0 0 0 10	BS 1 5 1 1 0 0 0 0 0 1 0 0 0 0 9	BA 0 2 0 1 1 0 0 0 0 0 0 0 0 0 0 0 3	26 17 20 18 19 18 4 -3 4 -3 4 1 -2 -2	1 st 2 nd GM	FG% 3PT% FT% G% 3PT% FT% FG% 3PT% FT%	9-26 3-13 4-6 17-32 7-14 11-12 26-58 10-27 15-18	34.69 23.19 66.79 53.19 50.09 91.79 44.89 37.09 83.39
NO. 9 . 11 . 4 5 . 20 6 2 14 . 25 . Team Total	Name Jalen Reed Corey Chest Jordan Sears Dji Bailey Cam Carter Vyctorius Milke Curtis Givens Dorek Fountis Mike Williams Trace Young Adam Benhay	F G G ar III III III III III NSU	Min 26:46 30:22 26:47 33:17 30:05 20:48 13:13 09:19 05:01 02:11 01:06 01:06	FG M-A 5-9 3-4 6-14 2-2 5-13 2-7 2-6 0-1 1-1 0-0 0-0 0-1 26-58	3P M-A 0-1 0-0 6-11 0-0 3-8 0-3 1-3 0-0 0-0 0-0 0-0 0-1 10-27 Points	M-A 1-2 3-4 0-0 1-1 2-2 7-7 0-0 0-0 0-0 0-0 0-0 0-0 15-1 from	OR 2 3 1 0 0 2 0 0 0 1 0 0 1 0 1 0 1 0 1 0 1 0	DR TO 3 5 7 10 4 5 4 4 2 2 3 5 0 0 2 2 1 2 0 0 2 3 2 3 0 0 2 3 28 3	T PF 2 2 1 3 3 3 1 0 1 0 2 0 1 0 2 0 1 0 2 0 3 0 3 0 3 0 1 0 2 0 3 0	FD 1 3 1 2 2 4 0 0 1 0 0 1 0 0 1 1 4 0 0	111 9 18 5 15 15 15 0 3 0 0 0 0 0 77	1 2 2 4 3 2 1 0 0 0 0 0 0 0 0 15	1 3 1 3 0 1 1 1 1 0 0 1 1 0 0 1 0 0 1 0 1	0 1 0 3 2 1 0 2 1 0 0 2 1 0 0 0 0 10 0 1	BS 1 5 1 0 0 0 1 0 0 0 1 0 0 9 Fou	BA 0 0 2 0 1 0 0 0 0 0 0 0 0 0 0 0 0 0 1 8 ::N	26 17 20 18 19 18 4 -3 4 1 -2 -2 24	1 st 2 nd GM	FG% 3PT% FT% G% 3PT% FT% FG% 3PT% FT%	9-26 3-13 4-6 17-32 7-14 11-12 26-58 10-27 15-18	34.69 23.19 66.79 53.19 50.09 91.79 44.89 37.09 83.39
NO. 9 . 11 . 4 5 . 20 6 2 14 . 25 . 7 . Team Total Bigge	Name Jalen Reed Corey Chest Jordan Sears Dj Balley Cam Carter Vyctorius Milk Cartis Givens Cartis Givens Derek Fountai Mike Williams Trace Young Adam Benhay 1 Is est lead	F G G G T III in III in III in III 6 (1 st 7:29) 2	Min 26:46 30:22 26:47 33:17 30:05 20:48 13:13 09:19 05:01 02:11 01:06 01:06 01:06 LSL 9 (2 nd	FG M-A 5-9 3-4 6-14 2-2 5-13 2-7 2-6 0-1 1-1 0-0 0-0 0-1 26-58	3P M-A 0-1 0-0 6-11 0-0 3-8 0-3 1-3 0-0 0-0 0-0 0-0 0-0 0-1 10-27 Points Turno	M-A 1-2 3-4 0-0 1-1 2-2 7-7 0-0 0-0 0-0 0-0 0-0 0-0 15-1 from	OR 2 3 1 0 0 2 0 0 0 1 0 1 1 0 1 1 1 1 1 1 1 1 1 1 1 1 1	DR TO 3 5 7 10 4 5 4 4 2 2 3 5 0 0 2 2 1 2 0 0 2 3 2 3 0 0 2 3 28 3 9 1	T PP 2 2 1 3 3 3 1 1 0 1 1 0	FD 1 3 1 2 2 4 0 0 1 0 0 1 0 0 1 1 4 0 0	111 9 18 5 15 15 15 0 3 0 0 0 0 0 77	1 2 2 4 3 2 1 0 0 0 0 0 0 0 0 15	1 3 1 3 0 1 1 1 1 0 0 1 1 0 0 1 0 0 1 0 1	0 1 0 3 2 1 0 2 1 0 0 2 1 0 0 0 0 0 10 10 ical	BS 1 5 1 0 0 0 1 0 0 0 1 0 0 9 Fou	BA 0 0 2 0 1 0 0 0 0 0 0 0 0 0 0 0 0 0 0 0	26 17 20 18 19 18 4 -3 4 1 -2 -2 24	1 st 2 nd GM	FG% 3PT% FT% G% 3PT% FT% FG% 3PT% FT%	9-26 3-13 4-6 17-32 7-14 11-12 26-58 10-27 15-18	34.65 23.15 66.75 53.15 50.05 91.75 44.85 37.05 83.35
NO. 1 9 11 4 1 5 0 20 6 20 6 2 14 25 7 Team Total Bigge	Name Jalen Reed Corey Chest Jordan Sears Dji Bailey Cam Carter Vystorius Miller I Derek Fountai Robert Miller I Mike Williams Trace Young Adam Benhay Is est lead Scoring Run	F C C F F III III III III Coune F C C C C C C C C C C C C C C C C C C	Min 26:46 30:22 26:47 30:25 20:48 13:13 09:19 05:01 02:11 01:06 01:06 01:06 01:06	FG M-A 5-9 3-4 6-14 2-2 5-13 2-7 2-6 0-1 1-1 0-0 0-0 0-1 26-58	3P M-A 0-1 0-0 6-11 0-0 6-11 0-0 3-88 0-3 0-0 0-0 0-0 0-0 0-1 10-27 Points Turnov Paint	M-A 1-2 3-4 0-0 1-1 2-2 7-7 0-0 0-0 0-0 0-0 0-0 0-0 0-0 0-0 0-0	OR 2 3 1 0 0 2 0 0 0 1 0 1 1 0 1 1 1 1 1 1 1 1 1 1 1 1 1	DR TO 3 5 7 10 4 5 4 4 2 2 3 5 0 0 2 2 0 0 2 3 2 3 2 3 2 3 2 3 2 3 2 3 2 3 2 3 2 3 2 3 2 3 2 3 2 3 2 3 2 3 3 5 3 5 3 5 3 5 4 4 4 4 4 4 5 5 5 5 5 5	T PP 2 2 0 1 3 3 3 1 1 0 1 1 0 0 0 0 0 0 0 0 0 0 0	FD 1 3 1 2 2 4 0 0 1 1 0 0 0 1 1 0 0 0 1 1 4 Per	111 9 188 5 155 111 5 0 3 0 0 0 0 0 0 77 iod	1 2 2 4 3 2 1 0 0 0 0 0 0 0 0 0 0 0 0 0 0 0 0 0 0	1 3 1 3 0 1 1 1 1 1 0 0 1 1 1 0 0 1 1 0 0 1 1 0 0 1 1 1 0 0 1 1 1 1 0 0 1 1 1 1 0 0 1 1 1 1 0 0 1 1 1 1 0 0 0 1 1 1 1 0 0 0 1	0 1 0 3 2 1 0 2 1 0 0 2 1 0 0 0 0 0 0 0 0 0 0 0	BS 1 5 1 0 0 0 0 1 0 0 0 0 0 0 0 0 0 0 0 0 0	BA 0 0 2 0 1 0 0 0 0 0 0 0 0 0 0 0 0 0 0 0	26 17 20 18 19 18 4 -3 4 1 -2 -2 24	1 st 2 nd GM	FG% 3PT% FT% G% 3PT% FT% FG% 3PT% FT%	9-26 3-13 4-6 17-32 7-14 11-12 26-58 10-27 15-18	34.65 23.15 66.75 53.15 50.05 91.75 44.85 37.05 83.35
NO. 1 9 11 4 1 5 20 6 20 6 2 2 14 25 7 Team Total Bigge Best Lead	Name Jalen Reed Corey Chest Jordan Sears Dj Balley Cam Carter Vyctorius Milk Curtis Givens Derek Fountai Robert Miler J Mike Williams Trace Young Adam Benhay 1 is sest lead Scoring Run Changes	F G G G ar III III III 6 (1 st 7:29) 2 7(2 nd 3:33) 1	Min 26:46 30:22 26:47 30:25 20:48 13:13 05:01 02:11 01:06 01:0	FG M-A 5-9 3-4 6-14 2-2 5-13 2-7 2-6 0-1 1-1 0-0 0-0 0-1 2-6 5-58 4-55 2-59 2-2 2-2 2-2 5-13 2-7 2-6 0-1 1-1 1-1 0-0 0-1 1-1 1-1 0-0 0-1 1-1 1	3P M-A 0-1 0-0 0-1 0-0 0-0 0-0 0-0 0-0	MAA 1-2 3-4 0-0 1-1 2-2 7-7 0-0 0-0 0-0 0-0 0-0 0-0 0-0 0-0 15-1 from	OR 2 3 1 0 0 2 0 0 0 1 0 1 1 0 1 1 1 1 1 1 1 1 1 1 1 1 1	DR TO 3 5 7 10 4 5 4 4 2 2 3 5 0 0 2 2 0 0 2 2 0 0 2 3 3 5 0 0 2 2 0 0 2 3 3 5 3 5 0 0 0 0 2 3 3 5 3 5 3 5 3 5 3 5 3 5 3 5 3 5 4 4 4 4 5 5 5 5 5 5	T PP 2 2 1 3 3 3 1 1 0 0 1 1 2 0 1 1 2 0 1 1 2 0 1 1 2 0 1 1 2 0 1 1 2 0 1 1 3 3 2 1 1 1 2 0 1 1 3 3 2 1 1 1 1 1 2 0 1 1 1 1 2 0 1 1 1 1 2 0 1 1 1 1 2 0 1 1 1 1 1 1 1 1 1 1 1 1 1 1 1	FD 1 3 1 2 2 4 0 0 1 0 0 1 0 0 1 1 4 0 0	111 9 188 5 155 111 5 0 3 0 0 0 0 0 0 77 iod	1 2 2 4 3 2 1 0 0 0 0 0 0 0 0 0 0 0 0 0 0 0 0 0 0	1 3 1 3 0 1 1 1 1 0 0 1 1 0 0 1 0 0 1 0 0 1 1 4 echnec	0 1 0 3 2 1 0 2 1 0 0 2 1 0 0 0 0 0 0 0 0 0 0 0	BS 1 5 1 0 0 0 0 0 1 0 0 0 0 1 0 0 0 9 Fou	BA 0 0 2 0 1 0 0 0 0 0 0 0 0 0 0 0 0 0 0 0	26 17 20 18 19 18 4 -3 4 1 -2 -2 24	1 st 2 nd GM	FG% 3PT% FT% G% 3PT% FT% FG% 3PT% FT%	9-26 3-13 4-6 17-32 7-14 11-12 26-58 10-27 15-18	34.69 23.19 66.79 53.19 50.09 91.79 44.89 37.09 83.39
NO. 9 - 11 - 1 - 4 5 - 0 - 20 6 2 14 - 25 - 7	Name Jalen Reed Corey Chest Jordan Sears Dji Bailey Cam Carter Vystorius Miller I Derek Fountai Robert Miller I Mike Williams Trace Young Adam Benhay Is est lead Scoring Run	F C C F F III III III III Coune F C C C C C C C C C C C C C C C C C C	Min 26:46 30:22 26:47 30:25 20:48 13:13 05:01 02:11 01:06 01:0	FG M-A 5-9 3-4 6-14 2-2 5-13 2-7 2-6 0-1 1-1 0-0 0-0 0-1 26-58 4-555 4-555	3P M-A 0-1 0-0 6-11 0-0 6-11 0-0 3-88 0-3 0-0 0-0 0-0 0-0 0-1 10-27 Points Turnov Paint	MAA 1-2 3-4 0-0 1-1 2-2 7-7 0-0 0-0 0-0 0-0 0-0 0-0 0-0 0-0 15-1 from	OR 2 3 1 0 0 2 0 0 0 1 0 0 1 0 0 1 0 0 1 0 0 1 0 0 1 0 0 1 0 0 0 0 1 0 0 0 0 0 1 0	DR TO 3 5 7 111 4 5 4 4 2 2 2 2 3 5 0 0 2 2 3 5 0 0 2 2 3 5 0 0 0 1 0 0 2 3 10 0 2 3 10 0 11 2 11 2 11 2 11 2 11 2 12 1	T PP 2 2 0 1 3 3 3 1 1 0 1 1 0 0 0 0 0 0 0 0 0 0 0	FD 1 3 1 2 2 4 0 0 1 1 0 0 0 1 1 0 0 0 1 1 4 Per	111 9 188 5 155 115 10 3 3 0 0 0 0 0 0 0 0 0 0 777 100d	1 2 2 4 3 2 1 0 0 0 0 0 0 0 0 0 0 0 0 0 0 0 0 0 0	1 3 1 3 0 1 1 1 1 1 0 0 1 1 1 0 0 1 1 0 0 1 1 0 0 1 1 1 0 0 1 1 1 1 0 0 1 1 1 1 0 0 1 1 1 1 0 0 1 1 1 1 0 0 1 1 1 1 0 0 0 1	0 1 0 3 2 1 0 2 1 0 0 0 0 0 10 0 0 0 0 0 0 0 0	BS 1 5 1 0 0 0 0 1 0 0 0 0 0 0 0 0 0 0 0 0 0	BA 0 0 2 0 1 0 0 0 0 0 0 0 0 0 0 0 0 0 0 0	26 17 20 18 19 18 4 -3 4 1 -2 -2 24	1 st 2 nd GM	FG% 3PT% FT% G% 3PT% FT% FG% 3PT% FT%	9-26 3-13 4-6 17-32 7-14 11-12 26-58 10-27 15-18	34.69 23.19 66.79 53.19 50.09 91.79 44.89 37.09 83.39



x	ад					C 12/08/2	24 Ma	FG	CU : Asser	atL 1bly 0	SU Center			ige			011	icials:	Ron Groover, R	Atten	John Joh
GCU	J - 71		Re	cord: 3-	7																
				FG	3P	FT		bour		Fou		тр	AS	то	ST	Blo		+/-		ng By Pe	
	. Name		Min	MHA	MHA	M-A				PF	FD					BS	BA		1 st FG%	11-34	32,4
32	Keeshawn Ke			5-13	0-1	1-2	4	6	10	1		11	2	2	0	0	3	-8	3PT%	5-18	27.8
1	Rahmir Barno			7-10	0-1	1-1	0	1	1	0	2	15	2	3	3	1	0	-8	FT%	0-0	0
3	Zavian McLea			3-6	1-3	2-2	0	1	1	2	1	9	1	1	0	0	0	-13	2nd FG%	17-32	53.1
23	Dallion Johnso	on G	27:18	4-11	3-9	0-0	0	0	0	1	1	11	0	3	2	0	1	-13	3PT%	6-13	46.2
24	Jevin Muniz	G	22:20	1-10	0-4	0-0	1	2	3	0	0	2	3	0	0	0	1	-17	FT%	4-5	80
6	Rory Stewart		23:18	4-8	4-8	0-0	2	3	5	0	0	12	1	0	0	0	0	-1	GM FG%	28-66	42.4
10	Michael Duax		13:40	0-2	0-1	0-0	2	2	4	2	1	0	1	1	0	0	1	-5	3PT%	11-31	35.5
0	Jack Reddick		06:11	0-0	0-0	0-0	0	0	0	1	0	0	0	1	0	0	0	0	FT%	4-5	80.0
21	Tristen Guillou	Jette	12:58	1-2	0-0	0-0	1	1	2	2	2	2	0	1	0	0	0	2	Dead	Ball Rebo	unds: '
8	Jackson "BB"	Washington	08:34	0-1	0-1	0-0	0	0	0	2	0	0	2	0	2	0	0	12			
2	Darren William	ns	03:44	3-3	3-3	0-0	0	1	1	1	0	9	0	1	0	0	0	5			
31	Brandon Dwve	er	00:38	0-0	0-0	0-0	0	0	0	0	0	0	0	0	0	0	0	1			
Tear		0.	100.00	00	00	100	3	0	3		<u> </u>	0	•	0	•	·	•				
							0					Ŷ.		~							
	a la					4 5	10	17	20	10						4	0	0			
Tota			Re	28-66		4-5					-	71	12 Te	13 echn	7 ical		-	-9 ONE			
Tota .su -	- 80			cord: 8-	1 3P	FT	R	ebou	nds	Fo	uls	71 TP				Foul	s::N	-		ng By Pe	
Tota .su - NO.	- <u>80</u> . Name	20 5	Min	cord: 8- FG M-A	1 3P M-A	FT M-A	R	ebou DR	nds TOT	Fo	uls	тр	AS	TO	ical ST	Foul Blo BS	s::N cks BA	0NE	1 st FG%	15-28	53.6
Tota .su - <u>NO.</u> 10	- 80 - Name Daimion Collin		Min 24:08	cord: 8- FG M-A 8-13	1 3P M-A 1-3	FT M-A 1-1	R OF 2	ebou DR 3	nds TOT 5	Fo PF 2	uls FD 3	TP	Т АS 0	TO 2	ical ST	Foul Blo BS 3	s::N cks BA 0	+/-	1 st FG% 3PT%	15-28 6-14	53.6 42.9
NO. 11	- 80 Name Daimion Collin Corey Chest	F	Min 24:08 29:59	cord: 8- FG M-A 8-13 6-7	1 M-A 1-3 0-0	FT M-A 1-1 0-0	R) 0F 2 5	ebou DR 3 7	nds тот 5 12	Fo PF 2 0	uls FD 3 0	TP 18 12	AS 0	TO 2 4	ICAL	Foul Blo BS 3	s::N cks BA 0 0	+/- 13 13	1 st FG% 3PT% FT%	15-28 6-14 6-7	53.6 42.9 85.7
NO. 10 11	80 Name Daimion Collin Corey Chest Jordan Sears	F	Min 24:08 29:59 27:00	Cord: 8- FG M-A 8-13 6-7 2-8	3P M-A 1-3 0-0 2-6	FT M-A 1-1 0-0 7-7	R oF 2 5 0	ebou DR 3 7 2	nds ToT 5 12 2	Fo PF 2 0 2	uls FD 3 0 3	TP 18 12 13	AS 0 1 2	TO 2 4 2	ICAL ST 0 1 3	Foul Blo BS 3 1 0	s::N BA 0 0	+/- 13 13 -3	1 st FG% 3PT% FT% 2 nd FG%	15-28 6-14 6-7 14-30	53.6 42.9 85.7 46.7
NO. 10 11 1 4	- 80 Daimion Collin Corey Chest Jordan Sears Dji Bailey	F G G	Min 24:08 29:59 27:00 30:39	Cord: 8- FG M-A 8-13 6-7 2-8 4-7	3P M-A 1-3 0-0 2-6 2-4	FT M-A 1-1 0-0 7-7 1-2	R OF 2 5 0	ebou 3 7 2 4	nds ToT 5 12 2 4	Fo PF 2 0 2 0	uls FD 3 0 3	TP 18 12 13 11	AS 0 1 2 3	TO 2 4 2 1	ical ST 0 1 3 2	Foul BIO BS 3 1 0 0	s::N BA 0 0 0 0	+/- 13 13 -3 7	1 st FG% 3PT% FT% 2 nd FG% 3PT%	15-28 6-14 6-7 14-30 2-13	53.6 42.9 85.7 46.7 15.4
NO. 10 11 1 4 5	80 Daimion Collin Corey Chest Jordan Sears Dji Bailey Cam Carter	F G G G	Min 24:08 29:59 27:00 30:39 31:34	Cord: 8- FG M-A 8-13 6-7 2-8 4-7 4-9	3P M-A 1-3 0-0 2-6 2-4 3-6	FT M-A 1-1 0-0 7-7 1-2 2-2	R OF 2 5 0 0	ebou 3 7 2 4 3	nds TOT 5 12 2 4 4	Fo PF 2 0 2 0 2	uls FD 3 0 3 1	TP 18 12 13 11 13	AS 0 1 2 3 5	TO 2 4 2 1 2	ical ST 0 1 3 2 3	Foul Blo BS 3 1 0 0 1	cks BA 0 0 0 0	+/- 13 13 -3 7 18	1 st FG% 3PT% FT% 2 nd FG% 3PT% FT%	15-28 6-14 6-7 14-30 2-13 8-9	53.6 42.9 85.7 46.7 15.4 88.9
NO. 10 11 1 4 5 0	- 80 Daimion Collin Corey Chest Jordan Sears Dji Bailey Cam Carter Vyctorius Mille	F G G G er	Min 24:08 29:59 27:00 30:39 31:34 20:33	cord: 8- FG M-A 8-13 6-7 2-8 4-7 4-9 3-6	3P M-A 1-3 0-0 2-6 2-4 3-6 0-3	FT M-A 1-1 0-0 7-7 1-2 2-2 2-2	R OF 2 5 0 0 1	ebou 3 7 2 4 3 2	nds ToT 5 12 2 4 4 2	Fo PF 2 0 2 0 2 1	uls FD 3 0 3 1 1 2	TP 18 12 13 11 13 8	AS 0 1 2 3 5 3	2 4 2 1 2	ical ST 0 1 3 2 3 1	Blo BS 3 1 0 1 0	s::N BA 0 0 0 1 0	+/- 13 13 -3 7 18 6	1 st FG% 3PT% FT% 2 nd FG% 3PT% FT% GM FG%	15-28 6-14 6-7 14-30 2-13 8-9 29-58	53.6 42.9 85.7 46.7 15.4 88.9 50.0
NO. 10 11 1 4 5 0 6	-80 Daimion Collin Corey Chest Jordan Sears Dji Bailey Cam Carter Vyctorius Mille Robert Miller I	F G G G er	Min 24:08 29:59 27:00 30:39 31:34 20:33 14:30	cord: 8- FG M-A 8-13 6-7 2-8 4-7 4-9 3-6 2-4	3P M-A 1-3 0-0 2-6 2-4 3-6 0-3 0-1	FT M-A 1-1 0-0 7-7 1-2 2-2 2-2 0-0	R OF 2 5 0 0 1 1 0	ebou 3 7 2 4 3 2 2 2	nds ToT 5 12 2 4 4 2 3	Fo PF 2 0 2 0 2 1 0	UIS FD 3 0 3 1 1 2 0	TP 18 12 13 11 13 8 4	AS 0 1 2 3 5 3 0	TO 2 4 2 1 2 1 2 1 0	ical ST 0 1 3 2 3 1 0	Foul BIC BS 3 1 0 0 1 0 1	s::N BA 0 0 0 1 0 0	+/- 13 13 -3 7 18 6 -1	1 st FG% 3PT% FT% 2 nd FG% 3PT% FT% GM FG% 3PT%	15-28 6-14 6-7 14-30 2-13 8-9 29-58 8-27	53.6 42.9 85.7 46.7 15.4 88.9 50.0 29.6
NO. 10 11 1 4 5 0 6 3	80 Name Daimion Collir Corey Chest Jordan Sears Dji Bailey Cam Carter Vyctorius Miller I Robert Miller I Curtis Givens	F G G G er	Min 24:08 29:59 27:00 30:39 31:34 20:33 14:30 18:15	Cord: 8- FG M-A 8-13 6-7 2-8 4-7 4-9 3-6 2-4 0-3	3P M-A 1-3 0-0 2-6 2-4 3-6 0-3 0-1 0-3	FT M-A 1-1 0-0 7-7 1-2 2-2 2-2 2-2 0-0 1-2	R/ 0F 2 5 0 0 1 0 1 0	ebou 3 7 2 4 3 2 2 0	nds ToT 5 12 2 4 4 2 3 0	Fo PF 2 0 2 0 2 1 0 2 1 0	UIS FD 3 0 3 1 1 2 0 2	TP 18 12 13 11 13 8 4 1	AS 0 1 2 3 5 3 0 1	TO 2 4 2 1 2 1 0 0	ical ST 0 1 3 2 3 1 0 0	Foul BIO BS 3 1 0 0 1 0 1 0	s::N BA 0 0 0 0 1 0 0 0	+/- 13 13 -3 7 18 6 -1 3	1 st FG% 3PT% FT% 2 nd FG% 3PT% FT% GM FG% 3PT% FT%	15-28 6-14 6-7 14-30 2-13 8-9 29-58 8-27 14-16	53.6 42.9 85.7 46.7 15.4 88.9 50.0 29.6 87.5
NO. 10 11 1 4 5 0 6 3 7	80 Name Daimion Collin Corey Chest Jordan Sears Dji Bailey Cam Carter Vyctorius Mille Robert Miller 1 Curtis Givens Noah Boyde	F G G G er	Min 24:08 29:59 27:00 30:39 31:34 20:33 14:30 18:15 01:22	cord: 8- FG M-A 8-13 6-7 2-8 4-7 4-9 3-6 2-4 0-3 0-0	3P M-A 1-3 0-0 2-6 2-4 3-6 0-3 0-1 0-3 0-0 0-3 0-0	FT M-A 1-1 0-0 7-7 1-2 2-2 2-2 2-2 0-0 1-2 0-0 1-2 0-0	R off 2 5 0 0 1 0 1 0 1 0 0	ebou 3 7 2 4 3 2 2 0 0 0	nds ToT 5 12 2 4 4 2 3 0 0	Fo PF 2 0 2 0 2 1 0 1 0 1 0	uls FD 3 0 3 1 1 2 0 2 0	TP 18 12 13 11 13 8 4 1 0	AS 0 1 2 3 5 3 0 1 0	TO 2 4 2 1 2 1 0 0 0	ical ST 0 1 3 2 3 1 0 0 0 0	Blo BS 3 1 0 0 1 0 1 0 1 0	s::N BA 0 0 0 0 1 0 0 0 0 0 0 0 0 0 0 0 0 0	+/- 13 13 -3 7 18 6 -1 3 -3 -3	1 st FG% 3PT% FT% 2 nd FG% 3PT% FT% GM FG% 3PT% FT%	15-28 6-14 6-7 14-30 2-13 8-9 29-58 8-27	53.6 42.9 85.7 46.7 15.4 88.9 50.0 29.6 87.5
NO. 10 11 1 4 5 0 6 3 7 14	- 80 Name Daimion Collin Corey Chest Jordan Sears Dji Balley Cam Carter Vyctorius Miller Robert Miller I Curtis Givens Noah Boyde Trace Young	F G G G er III	Min 24:08 29:59 27:00 30:39 31:34 20:33 14:30 18:15 01:22 01:00	cord: 8- FG M-A 8-13 6-7 2-8 4-7 4-9 3-6 2-4 0-3 0-0 0-0	3P M-A 1-3 0-0 2-6 2-4 3-6 0-3 0-1 0-3 0-0 0-0 0-0 0-0	FT M-A 1-1 0-0 7-7 1-2 2-2 2-2 2-2 0-0 1-2 0-0 0-0 0-0	R 0F 2 5 0 0 1 0 1 0 1 0 0 0 0	ebou 3 7 2 4 3 2 2 0 0 0 0	nds ToT 5 12 2 4 4 2 3 0 0 0 0	Fo PF 2 0 2 0 2 1 0 1 0 1 0 0	uls FD 3 0 3 1 1 2 0 2 0 0 0	TP 18 12 13 11 13 8 4 1 0 0	AS 0 1 2 3 5 3 0 1 0 0 0	TO 2 4 2 1 2 1 0 0 0 0	ical ST 0 1 3 2 3 1 0 0 0 0 0 0	Foul Blo BS 3 1 0 0 1 0 1 0 0 0 0 0 0 0 0 0 0 0 0 0	Cks BA 0 0 0 0 0 0 1 0 0 0 0 0 0 0 0 0 0 0 0	+/- 13 13 -3 -3 -4	1 st FG% 3PT% FT% 2 nd FG% 3PT% FT% GM FG% 3PT% FT%	15-28 6-14 6-7 14-30 2-13 8-9 29-58 8-27 14-16	53.6 42.9 85.7 46.7 15.4 88.9 50.0 29.6 87.5
NO. 10 11 1 4 5 0 6 3 7 14 25	- 80 - 80 - Baimion Collin Corey Chest Jordan Sears Jordan Sears Dji Bailey Cam Carter Vyctorius Miller I Curtis Givens Noah Boyde Trace Young Adam Benhay	F G G G er III	Min 24:08 29:59 27:00 30:39 31:34 20:33 14:30 18:15 01:22	cord: 8- FG M-A 8-13 6-7 2-8 4-7 4-9 3-6 2-4 0-3 0-0	3P M-A 1-3 0-0 2-6 2-4 3-6 0-3 0-1 0-3 0-0 0-3 0-0	FT M-A 1-1 0-0 7-7 1-2 2-2 2-2 2-2 0-0 1-2 0-0 1-2 0-0	R/ 0F 2 5 0 0 1 0 1 0 0 0 0 0 0 0 0	ebou 3 7 2 4 3 2 2 0 0 0 0 0 0 0	nds TOT 5 12 2 4 4 2 3 0 0 0 0 0 0	Fo PF 2 0 2 0 2 1 0 1 0 1 0	uls FD 3 0 3 1 1 2 0 2 0	TP 18 12 13 11 13 8 4 1 0 0 0	AS 0 1 2 3 5 3 0 1 0	TO 2 4 2 1 2 1 0 0 0 0 0 0 0 0	ical ST 0 1 3 2 3 1 0 0 0 0	Blo BS 3 1 0 0 1 0 1 0 1 0	s::N BA 0 0 0 0 1 0 0 0 0 0 0 0 0 0 0 0 0 0	+/- 13 13 -3 7 18 6 -1 3 -3 -3	1 st FG% 3PT% FT% 2 nd FG% 3PT% FT% GM FG% 3PT% FT%	15-28 6-14 6-7 14-30 2-13 8-9 29-58 8-27 14-16	53.6 42.9 85.7 46.7 15.4 88.9 50.0 29.6 87.5
NO. 10 11 1 4 5 0 6 3 7 14 25 Tear	-80 Name Daimion Collin Corey Chest Jordan Sears Dij Bailey Cam Carter Vyctorius Miller I Curtis Givens Noah Boyde Trace Young Adam Benhay m	F G G G er III	Min 24:08 29:59 27:00 30:39 31:34 20:33 14:30 18:15 01:22 01:00	cord: 8- FG M-A 8-13 6-7 2-8 4-7 4-9 3-6 2-4 0-3 0-0 0-0 0-0 0-1	3P M-A 1-3 0-0 2-6 2-4 3-6 0-3 0-1 0-3 0-0 0-0 0-0 0-1	FT M-A 1-1 0-0 7-7 1-2 2-2 2-2 0-0 1-2 0-0 0-0 0-0 0-0 0-0	R OF 2 5 0 0 1 0 1 0 0 0 0 0 0 2	ebou 3 7 2 4 3 2 2 4 3 2 2 0 0 0 0 0 0 2	nds TOT 5 12 2 4 4 2 3 0 0 0 0 0 0 0 0	Fo PF 2 0 2 0 2 1 0 2 1 0 1 0 0 0 0	uls FD 3 0 3 1 1 2 0 2 0 0 0 0 0	TP 18 12 13 11 13 8 4 1 0 0 0 0 0	AS 0 1 2 3 5 3 0 1 0 0 0 0	TO 2 4 2 1 2 1 0 0 0 0 0 0 2	ical ST 0 1 3 2 3 1 0 0 0 0 0 0 0 0 0 0 0 0 0	Foul BIC BS 3 1 0 0 1 0 1 0 0 0 0 0 0 0 0 0 0 0 0 0	Cks BA 0 0 0 0 0 0 1 0 0 0 0 0 0 0 0 0 0 0 0	+/- 13 13 -3 7 18 6 -1 3 -3 -4 -4	1 st FG% 3PT% FT% 2 nd FG% 3PT% FT% GM FG% 3PT% FT%	15-28 6-14 6-7 14-30 2-13 8-9 29-58 8-27 14-16	53.6 42.9 85.7 46.7 15.4 88.9 50.0 29.6 87.5
NO. 10 11 1 4 5 0 6 3 7 14	-80 Name Daimion Collin Corey Chest Jordan Sears Dij Bailey Cam Carter Vyctorius Miller I Curtis Givens Noah Boyde Trace Young Adam Benhay m	F G G G er III	Min 24:08 29:59 27:00 30:39 31:34 20:33 14:30 18:15 01:22 01:00	cord: 8- FG M-A 8-13 6-7 2-8 4-7 4-9 3-6 2-4 0-3 0-0 0-0	3P M-A 1-3 0-0 2-6 2-4 3-6 0-3 0-1 0-3 0-0 0-0 0-0 0-1	FT M-A 1-1 0-0 7-7 1-2 2-2 2-2 2-2 0-0 1-2 0-0 0-0 0-0	R/ 0F 2 5 0 0 1 0 1 0 0 0 0 0 0 0 0	ebou 3 7 2 4 3 2 2 4 3 2 2 0 0 0 0 0 0 2	nds TOT 5 12 2 4 4 2 3 0 0 0 0 0 0	Fo PF 2 0 2 0 2 1 0 1 0 1 0 0	uls FD 3 0 3 1 1 2 0 2 0 0 0	TP 18 12 13 11 13 8 4 1 0 0 0	AS 0 1 2 3 5 3 0 1 0 0 0	TO 2 4 2 1 2 1 0 0 0 0 0 0 0 0	ical ST 0 1 3 2 3 1 0 0 0 0 0 0	Foul Blo BS 3 1 0 0 1 0 1 0 0 0 0 0 0 0 0 0 0 0 0 0	Cks BA 0 0 0 0 0 0 1 0 0 0 0 0 0 0 0 0 0 0 0	+/- 13 13 -3 -3 -4	1 st FG% 3PT% FT% 2 nd FG% 3PT% FT% GM FG% 3PT% FT%	15-28 6-14 6-7 14-30 2-13 8-9 29-58 8-27 14-16	53.6 42.9 85.7 46.7 15.4 88.9 50.0 29.6 87.5
NO. 10 11 1 4 5 0 6 3 7 14 25 Tear	-80 Name Daimion Collin Corey Chest Jordan Sears Dij Bailey Cam Carter Vyctorius Miller I Curtis Givens Noah Boyde Trace Young Adam Benhay m	F G G er III III voune	Min 24:08 29:59 27:00 30:39 31:34 20:33 14:30 18:15 01:22 01:00 01:00	Cord: 8- FG MA 8-13 6-7 2-8 4-7 4-9 3-6 2-4 0-3 0-0 0-0 0-1 29-58	3P M-A 1-3 0-0 2-6 2-4 3-6 0-3 0-1 0-3 0-0 0-0 0-0 0-1	FT M-A 1-1 0-0 7-7 1-2 2-2 2-2 0-0 1-2 0-0 0-0 0-0 0-0 0-0	R OF 2 5 0 0 1 0 1 0 0 0 0 0 0 2	ebou 3 7 2 4 3 2 2 4 3 2 2 0 0 0 0 0 0 2	nds TOT 5 12 2 4 4 2 3 0 0 0 0 0 0 0 0	Fo PF 2 0 2 0 2 1 0 2 1 0 1 0 0 0 0	uls FD 3 0 3 1 1 2 0 2 0 0 0 0 0	TP 18 12 13 11 13 8 4 1 0 0 0 0 0	AS 0 1 2 3 5 3 0 1 0 0 0 1 5 1 0 0 0 1 1 1 5 3 0 1 1 1 2 3 5 3 0 1 1 1 5 3 0 1 1 1 1 1 1 1 1 1 1 1 1 1	TO 2 4 2 1 2 1 2 1 0 0 0 0 0 0 0 2 14	ST 0 1 3 2 3 1 0 0 0 0 0 0 0 0 10	Foul BIO BS 3 1 0 0 1 0 1 0 0 0 0 0 0 0 0 0 0 0 0 0	s::N BA 0 0 0 0 0 0 0 0 0 0 0 0 0 0 0 0 1	+/- 13 13 -3 7 18 6 -1 3 -3 -4 -4	1 st FG% 3PT% FT% 2 nd FG% 3PT% FT% GM FG% 3PT% FT%	15-28 6-14 6-7 14-30 2-13 8-9 29-58 8-27 14-16	53.6 42.9 85.7 46.7 15.4 88.9 50.0 29.6 87.5
NO. 10 11 1 4 5 0 6 3 7 14 25 Tear Tota	80 Name Daimion Collin Corey Chest Jordan Sears Dij Bailey Cam Carter Vyctorius Miller I Curtis Givens Noah Boyde Trace Young Adam Benhay m	F G G G G er III III roune	Min 24:08 29:59 27:00 30:39 31:34 20:33 14:30 18:15 01:22 01:00 01:00	Cord: 8- FG MA 8-13 6-7 2-8 4-7 4-9 3-6 2-4 0-3 0-0 0-0 0-1 29-58	3P M-A 1-3 0-0 2-6 2-4 3-6 0-3 0-1 0-3 0-0 0-0 0-0 0-1	FT NHA 1-1 0-0 7-7 1-2 2-2 2-2 0-0 1-2 0-0 0-0 0-0 0-0 14-16	R OF 2 5 0 0 1 0 1 0 0 0 0 0 0 2	ebou 3 7 2 4 3 2 2 4 3 2 2 0 0 0 0 0 0 2	nds TOT 5 12 2 4 4 2 3 0 0 0 0 0 4 36	Fo PF 2 0 2 0 2 1 0 1 0 0 0 0 0 8	uls FD 3 0 3 1 1 2 0 2 0 0 0 0 12	TP 18 12 13 11 13 8 4 1 0 0 0 0 80	AS 0 1 2 3 5 3 0 1 0 0 0 1 5 5 3 0 1 0 0 0 0 1 5 7 5 7 7 7 7 7 7 7 7 7 7 7 7 7 7 7 7	TO 2 4 2 1 2 1 0 0 0 0 0 0 2 14	ST 0 1 3 2 3 1 0 0 0 0 0 0 0 0 0 0 0 0 0 0 0 0 0 0	Foul Blo BS 3 1 0 1 0 1 0 1 0 1 0 0 1 0 0 1 0 0 1 0 0 1 0 0 1 0 0 1 0 0 5 5 5 5 5 5 5 5 5 5 5 5 5	S::N BA 0 0 0 0 0 0 0 0 0 0 0 0 0	+/- 13 13 13 13 13 7 18 6 -1 3 -3 -4 -4 9	1 st FG% 3PT% FT% 2 nd FG% 3PT% FT% GM FG% 3PT% FT%	15-28 6-14 6-7 14-30 2-13 8-9 29-58 8-27 14-16	53.6 42.9 85.7 46.7 15.4 88.9 50.0 29.6 87.5
NO. 10 11 1 1 1 1 1 1 1 1 1 1 1 1	80 Name Daimion Collin Correy Chest Jordan Sears Dji Balley Cam Carter Vyctorius Mills Mober Miller Curtis Givens Noah Boyde Trace Young Adam Benhay m Isest lead	FGC 4 (1 st 18:58) 2	Min 24:08 29:59 27:00 30:39 31:34 20:33 14:30 18:15 01:22 01:00 01:00 01:00	cord: 8- FG M-A 8-13 6-7 2-8 4-7 4-9 3-6 2-4 0-3 0-0 0-0 0-1 29-58 6:15)	1 3P M-A 1-3 0-0 2-6 2-4 3-6 0-3 0-1 0-3 0-0 0-0 0-0 0-1 8-27	FT M-A 1-1 0-0 7-7 1-2 2-2 2-2 0-0 1-2 0-0 0-0 0-0 0-0 14-16 from	R OF 2 5 0 0 1 0 1 0 0 0 0 0 0 2	ebou DR 3 7 2 4 3 2 2 0 0 0 0 0 0 2 25	nds TOT 5 12 2 4 4 2 3 0 0 0 0 0 4 36	Fo PF 2 0 2 0 2 1 0 2 1 0 1 0 0 0 0 8	uls FD 3 0 3 1 1 2 0 2 0 0 0 0 12	TP 18 12 13 11 13 8 4 1 0 0 0 0 80	AS 0 1 2 3 5 3 0 1 0 0 0 1 5 1 0 0 0 1 1 1 5 3 0 1 1 1 2 3 5 3 0 1 1 1 5 3 0 1 1 1 1 1 1 1 1 1 1 1 1 1	TO 2 4 2 1 2 1 2 1 0 0 0 0 0 0 0 2 1 4 2 1 2 1 0 0 0 0 0 2 2 14 2 2 1 2 1 2 1 2 1 2 1 2 1 2 1 2	ST 0 1 3 2 3 1 0 0 0 0 0 0 0 0 0 0 0 0 0 0 0 0 0 0	Foul Blo BS 3 1 0 1 0 1 0 1 0 1 0 0 1 0 0 1 0 0 1 0 0 1 0 0 1 0 0 1 0 0 5 5 5 5 5 5 5 5 5 5 5 5 5	s::N BA 0 0 0 0 0 0 0 0 0 0 0 0 0	+/- 13 13 13 13 13 7 18 6 -1 3 -3 -4 -4 9	1 st FG% 3PT% FT% 2 nd FG% 3PT% FT% GM FG% 3PT% FT%	15-28 6-14 6-7 14-30 2-13 8-9 29-58 8-27 14-16	53.6 42.9 85.7 46.7 15.4 88.9 50.0 29.6 87.5
NO. 10 11 1 1 1 1 1 1 1 1 1 1 1 1	80 Name Daimion Collin Corey Chest Jordan Sears Dij Bailey Cam Carter Vyctorius Miller I Curtis Givens Noah Boyde Trace Young Adam Benhay m	FGC 4 (1 st 18:58) 2	Min 24:08 29:59 27:00 30:39 31:34 20:33 14:30 18:15 01:22 01:00 01:00 01:00	cord: 8- FG M-A 8-13 6-7 2-8 4-7 4-9 3-6 2-4 0-3 0-0 0-0 0-1 29-58 6:15)	1 3P M-A 1-3 0-0 2-6 2-4 3-6 0-3 0-1 0-3 0-0 0-0 0-1 8-27 Points	FT M-A 1-1 0-0 7-7 1-2 2-2 2-2 0-0 1-2 0-0 0-0 0-0 0-0 14-16 from	R OF 2 5 0 0 1 0 1 0 0 0 0 0 0 2	ebou DR 3 7 2 4 3 2 2 4 3 2 2 0 0 0 0 0 0 2 25 FGG 10 26	nds TOT 5 12 2 4 4 2 3 0 0 0 0 0 4 36 LS 2 4	Fo PF 2 0 2 0 2 1 0 1 0 0 0 8 5 1 0 0 0 0 0 0 0 0 0 0 0 0 0	uls FD 3 0 3 1 1 2 0 2 0 0 0 0 12	TP 18 12 13 11 13 8 4 1 0 0 0 0 80 riod	AS 0 1 2 3 5 3 0 1 0 0 0 15 Te by F	TO 2 4 2 1 2 1 0 0 0 0 0 0 2 14 Perio 2 r	ST 0 1 3 2 3 1 0 0 0 0 0 0 0 0 0 0 0 0 0 0 0 0 0 0	Foul Blo BS 3 1 0 0 1 0 1 0 1 0 0 0 0 0 0 6 Foul Control TOT	s::N BA 0 0 0 0 0 0 0 0 0 0 0 0 0	+/- 13 13 13 13 13 7 18 6 -1 3 -3 -4 -4 9	1 st FG% 3PT% FT% 2 nd FG% 3PT% FT% GM FG% 3PT% FT%	15-28 6-14 6-7 14-30 2-13 8-9 29-58 8-27 14-16	53.6 42.9 85.7 46.7 15.4 88.9 50.0 29.6 87.5
NO. 10 11 4 5 0 6 3 7 14 25 Tear Tota Bigg Best Lead	-80 Name Daimion Collin Corey Chest Jordan Sears Dij Balley Cam Catter Vectorius Miller I Curits Givens Noah Boyde Trace Young Adam Benhay m Is pest lead I Scoring Run I Changes	FGC 4 (1 st 18:58) 2	Min 24:08 29:59 27:00 30:39 31:34 20:33 14:30 18:15 01:22 01:00 01:00 01:00	cord: 8- FG MA 8-13 6-7 2-8 4-7 4-9 3-6 2-4 0-3 0-0 0-0 0-1 29-58 J 5:15) [1 3P MA 1-3 0-0 2-6 2-4 3-6 0-3 0-1 0-3 0-0 0-0 0-1 8-27 Points 8-27 Paint Secon	FT M-A 1-1 0-0 7-7 1-2 2-2 2-2 0-0 1-2 0-0 0-0 0-0 0-0 14-16 from rers d Chaa	R 0F 2 5 0 0 1 0 1 0 0 0 0 0 2 11	ebou DR 3 7 2 4 3 2 2 4 3 2 2 0 0 0 0 0 0 2 25 FGG 10 26	nds TOT 5 12 2 4 4 2 3 0 0 0 0 0 4 36 2 2	Fo PF 2 0 2 0 2 1 0 1 0 0 0 8 5 1 0 0 0 0 0 0 0 0 0 0 0 0 0	uls FD 3 0 3 1 1 2 0 2 0 0 0 0 12	TP 18 12 13 11 13 8 4 1 0 0 0 0 80	AS 0 1 2 3 5 3 0 1 0 0 0 15 Te by F	TO 2 4 2 1 2 1 0 0 0 0 0 0 2 14 Perio 2 r	ST 0 1 3 2 3 1 0 0 0 0 0 0 0 0 0 0 0 0 0 0 0 0 0 0	Foul Blo BS 3 1 0 0 1 0 1 0 1 0 0 0 0 6 Foul Corrin	s::N BA 0 0 0 0 0 0 0 0 0 0 0 0 0	+/- 13 13 13 13 13 7 18 6 -1 3 -3 -4 -4 9	1 st FG% 3PT% FT% 2 nd FG% 3PT% FT% GM FG% 3PT% FT%	15-28 6-14 6-7 14-30 2-13 8-9 29-58 8-27 14-16	53.6 42.9 85.7 46.7 15.4 88.9 50.0 29.6 87.5
NO. 10 11 1 4 5 0 6 3 7 14 25 Tear Bigg Best Lead Time	-80 Name Daimion Collin Corey Chest Jordan Sears Dji Balley Can Carter Vyctorius Miller Carts Givens Noah Boyde Trace Young Adam Benhay m Is Seat Lead L Scoring Run	FGC 4 (1 st 18:58) 2 7(2 nd 13:54)	Min 24:08 29:59 27:00 30:39 31:34 20:33 14:30 18:15 01:22 01:00 01:00 LSL 22 (2 nd (10(1 st 1))	cord: 8- FG MA 8-13 6-7 2-8 4-7 4-9 3-6 2-4 0-3 0-0 0-1 29-58 J 5:15) 7:02)	1 3P M-A 1.3 0-0 2-6 2-4 3-6 0-3 0-1 0-3 0-0 0-0 0-0 0-1 8-27 Points Turnov Paint	FT M-A 1-1 0-0 7-7 1-2 2-2 2-2 0-0 1-2 0-0 0-0 0-0 0-0 14-16 from rers d Chaa	R 0F 2 5 0 0 1 0 1 0 0 0 0 0 2 11	ebou DR 3 7 2 4 3 2 2 4 3 2 2 0 0 0 0 0 0 2 25 FGG 10 26	nds TOT 5 12 2 4 4 2 3 0 0 0 0 0 4 36 LS 2 4	Fo PF 2 0 2 0 2 1 0 1 0 0 0 8 SU 1 0 0 0 0 0 0 0 0 0 0 0 0 0	uls FD 3 0 3 1 1 2 0 2 0 0 0 0 12 FC FC FC	TP 18 12 13 11 13 8 4 1 0 0 0 0 80 riod	AS 0 1 2 3 5 3 0 1 0 0 0 15 Te by F	TO 2 4 2 1 2 1 0 0 0 0 0 0 0 2 14 2 14 2 14 2 14 2 14 2 14 2 14 2 14 2 14 14 2 14 14 2 14 14 14 14 14 14 14 14 14 14	ST 0 1 3 2 3 1 0 0 0 0 0 0 0 0 0 0 0 0 0 0 0 0 0 0	Foul Blo BS 3 1 0 0 1 0 1 0 1 0 0 0 0 0 0 6 Foul Control TOT	s::N BA 0 0 0 0 0 0 0 0 0 0 0 0 0	+/- 13 13 13 13 13 7 18 6 -1 3 -3 -4 -4 9	1 st FG% 3PT% FT% 2 nd FG% 3PT% FT% GM FG% 3PT% FT%	15-28 6-14 6-7 14-30 2-13 8-9 29-58 8-27 14-16	53.6 42.9 85.7 46.7 15.4 88.9 50.0 29.6 87.5

LIVESTATS

	ад															Offici	als: C	ourtney	Green, O	wen Shor	tt, Hunter
stets	on - 53		Re	cord: 1-																	
				FG	3P	FT		oun		Foul		AS	то	ST	Blo		+/-			ng By P	
	Name		Min	M-A	M-A	M-A	OR			PF F				-	BS	BA			FG%	4-31	12.99
1	Josh Massey	F	23:00	0-7	0-2	3-4	1		4	3 2		1	2	0	0	0	-25		3PT%	2-12	16.75
42	Treyton Thompson	C		0-3	0-2	0-0	0			0 0		0	1	0	0	0	-18		FT%	0-0	05
3	Mehki Ellison	G	30:08	9-18	4-8	1-1	0		0	1 1	23	1	3	1	1	2	-30	2 nd	FG%	14-28	50.05
10	Tristan Gross	G	17:05	1-4	1-2	0-0	0		2	1 (0	0	0	1	0	-30		3PT%	6-13	46.25
22	Abramo Canka	G	21:18	2-5	0-0	0-0	2		5	1 3		0	0	3	0	1	-35		FT%	9-12	755
9	Blaize Sagna		20:44	1-2	1-1	0-0	2			2 1	3	2	1	1	0	0	-16	GM	FG%	18-59	30.55
24	Jordan Wood		27:37	3-11	1-6	3-3	0		2	4 3		0	1	0	0	2	-33		3PT%	8-25	32.05
77	Stefano Alesso		11:02	1-4	1-3	0-0	0			2 (0	2	0	0	0	-15		FT%	9-12	75.05
13	Alex Doyle		06:34	0-0	0-0	0-0	0	-	0	1 (0	0	0	0	0	-12		Dead	Ball Reb	ounds: 3
4	Daniel Macgregor		21:30	1-4	0-1	2-4	0		1	0 3		2	1	1	0	1	-14				
21	Finley Sheridan		09:05	0-1	0-0	0-0	0		1	0 0		0	0	0	1	0	-2				
Tear	n		09:05	0-1	8-25	0-0 9-12	2	0	2	0 (0	6	1 12	6	1	6	-2 -46				
Fear	n		09:05				2	0	2		0	6	1	6	3	6	-46				
Fear Fota	n Is		•		8-25		2	0	2		0	6	1 12	6	3	6	-46				
īear īota su -	n Is 99		Re	18-59 cord: 9-	8-25 2 3P	9-12 FT	2 7 R	0 16 2 ebou	2 23 nds	15 1 Foi	0 3 53	6	1 12 echr	6 nical	3 Fou	6 Is::N	-46 ONE			ng By P	
Fear Fota SU -	n Is 99 Name		Re	18-59 cord: 9- FG M-A	8-25 2 3P M-A	9-12 FT M-A	2 7 8 01	0 16 2 ebou	2 23 nds тот	15 1 Fot PF	0 3 53	6 7 P A	1 12 echr	6 nical	3 Fou Blo BS	6 Is::N DCks BA	-46 ONE +/-		FG%	16-32	50.05
Fear Fota SU - NO. 10	n Is 99 Name Daimion Collins	F	Re Min 21:54	18-59 cord: 9- FG M-A 4-4	8-25 2 3P M-A 0-0	9-12 FT M-A 1-2	2 7 8 01 3	0 16 2 ebou t DR 4	2 23 nds TOT 7	15 1 Fot PF 2	0 3 53 Ils FD 3 9	6 7 P A	1 12 echr 5 TC	6 nical	3 Fou Blo BS 2	6 Is::N BA 0	-46 ONE +/- 24		FG% 3PT%	16-32 6-15	50.0° 40.0°
Fear Fota SU - NO. 10 11	n Is 99 Name Daimion Collins Corey Chest	F	Re Min 21:54 19:58	18-59 cord: 9- FG M-A 4-4 6-9	8-25 2 3P M-A 0-0 0-0	9-12 FT M-A 1-2 1-1	2 7 8 01 3 4	0 16 2 bou 10R 4 6	2 23 nds TOT 7 10	15 1 PF 2 1	0 3 53 IIS FD 3 9 1 1	6 P A 3 (0	1 12 echr 5 TC	6 nical 0 ST 2 0	3 Fou BS 2 0	6 Is::N BA 0 0	-46 ONE +/- 24 14	1 st	FG% 3PT% FT%	16-32 6-15 9-11	50.05 40.05 81.85
Fear Fota SU - NO. 10 11 1	n Is 99 Name Daimion Collins Corey Chest Jordan Sears	F	Re Min 21:54 19:58 22:42	18-59 FG M-A 4-4 6-9 2-9	8-25 2 3P M-A 0-0 0-0 2-7	9-12 FT M-A 1-2 1-1 1-2	2 7 8 01 3 4 0	0 16 2 ebou t DR 4 6 5	2 23 nds TOT 7 10 5	15 1 Foi PF 2 1 2	0 3 53 FD 3 9 1 1 1 1	P A	1 12 Techr 5 TC 2 1	6 nical 2 0 0	3 Fou BS 2 0 0	6 ls::N BA 0 0 0	-46 ONE +/- 24 14 28	1 st	FG% 3PT% FT% FG%	16-32 6-15	50.05 40.05 81.85
NO. 10 11 1 4	n Is 99 Daimion Collins Corey Chest Jordan Sears Dji Bailey	F G G	Re Min 21:54 19:58 22:42 27:16	18-59 FG M-A 4-4 6-9 2-9 4-8	8-25 2 3P M-A 0-0 0-0 2-7 1-4	9-12 FT M-A 1-2 1-1 1-2 5-6	2 7 8 01 3 4 0 1	0 16 2 ebou t DR 4 6 5 4	2 23 nds TOT 7 10 5 5	15 1 PF 2 1 2 0	0 3 53 53 1 1 3 9 1 1 3 1	P A 1 0 3 0 4 4	1 12 echr 5 TC 1 1 3	6 nical 2 0 2	3 Foul BS 2 0 0 0	6 Is::N BA 0 0 0 0	-46 ONE +/- 24 14 28 37	1 st	FG% 3PT% FT% FG% 3PT%	16-32 6-15 9-11 19-33 8-16	50.09 40.09 81.89 57.69 50.09
NO. 10 11 1 5	n Is 99 Daimion Collins Corey Chest Jordan Sears Dji Balley Cam Carter	F	Rev 21:54 19:58 22:42 27:16 26:30	18-59 FG M-A 4-4 6-9 2-9 4-8 6-10	8-25 2 3P M-A 0-0 0-0 2-7 1-4 2-3	9-12 FT M-A 1-2 1-1 1-2 5-6 2-2	2 7 8 01 3 4 0 1 0 1 0	0 16 2 0 8 0 8 0 8 4 5 4 2	2 23 nds TOT 7 10 5 5 2	15 1 PF 2 1 2 0 3	0 3 53 FD 1 1 1 1 3 1 1 1 1 1	P A 3 (0 3 (0 4 4 6 3	1 12 echr 5 TC 1 1 3 0	6 nical 2 0 2 1	3 Fou Bis 2 0 0 0 0 0	6 ls::N BA 0 0 0 0 2	-46 ONE +/- 24 14 28 37 30	1 st 2 nd	FG% 3PT% FT% FG% 3PT% FT%	16-32 6-15 9-11 19-33 8-16 6-7	50.09 40.09 81.89 57.69 50.09 85.79
NO. 10 11 1 4 5 20	n Is 99 Name Daimion Collins Corey Chest Jordan Sears Dji Balley Cam Carter Derek Fourtain	F G G	Rev 21:54 19:58 22:42 27:16 26:30 20:02	18-59 FG M-A 4-4 6-9 2-9 4-8 6-10 2-2	8-25 2 3P M-A 0-0 0-0 2-7 1-4 2-3 0-0	9-12 FT M-A 1-2 1-1 1-2 5-6 2-2 0-0	2 7 8 01 3 4 0 1 0 2	0 16 2 6 5 4 2 4	2 23 nds TOT 7 10 5 5 2 6	15 1 PF 2 1 2 0 3 1	0 3 53 FD 1 1 1 1 3 1 1 1 2 4	6 PA 0 (3 (7 3 (7 3) 3 3 (7 3 3 3 3 3 3 3 3 3 3 3 3 3 3 3 3 3 3	1 12 Fechr 5 TC 2 1 1 3 0 0	6 nical 2 0 2 1 1	3 Foul BS 2 0 0 0 0 0 0 0	6 Is::N BA 0 0 0 0 2 0	-46 ONE +/- 24 14 28 37 30 32	1 st 2 nd	FG% 3PT% FT% FG% 3PT% FT% FG%	16-32 6-15 9-11 19-33 8-16	50.09 40.09 81.89 57.69 50.09 85.79 53.89
NO. 10 11 1 5 20 6	n Is 99 Daimion Collins Corey Chest Jordan Sears Dji Balley Cam Carter Derek Fountain Robert Miller III	F G G	Rev 21:54 19:58 22:42 27:16 26:30 20:02 15:29	18-59 FG M-A 4-4 6-9 2-9 4-8 6-10 2-2 1-2	8-25 3P M-A 0-0 0-0 2-7 1-4 2-3 0-0 1-1	9-12 FT M-A 1-2 1-1 1-2 5-6 2-2 0-0 2-2	2 7 8 01 3 4 0 1 1 0 2 2 1	0 16 2 0 16 2 0 4 2 4 0	2 23 nds ToT 7 10 5 5 2 6 1	15 1 PF 2 1 2 0 3 1 1	0 3 53 FD 1 1 1 1 3 1 1 1 2 4 1 8	PA 0 (0 3 (0 7 (3 4) (2 6) (3 6) (3 6) (3 6) (3 7 (3 7 (3 7 (3)) (3 7 (3)) (4) (4) (4) (4) (4) (4) (4) (4) (4) (4)	1 12 echr 5 TC 1 1 3 0 0 0	6 hical 2 0 0 2 1 1 1	3 Foul BS 2 0 0 0 0 0 0 0 3	6 ls::N BA 0 0 0 0 2 0 0 0	-46 ONE +/- 24 14 28 37 30 32 21	1 st 2 nd	FG% 3PT% FT% 3PT% FT% FG% 3PT%	16-32 6-15 9-11 19-33 8-16 6-7 35-65 14-31	50.09 40.09 81.89 57.69 50.09 85.79 53.89 45.29
NO. 10 11 1 5 20 6 0	n Is 99 Name Daimion Collins Corey Chest Jordan Sears Dji Balley Cam Carter Derek Fountain Robert Miller III Vyctorius Miller	F G G	Re Min 21:54 19:58 22:42 27:16 26:30 20:02 15:29 20:33	18-59 FG M-A 4-4 6-9 2-9 4-8 6-10 2-2 1-2 5-8	8-25 2 3P M-A 0-0 0-0 2-7 1-4 2-3 0-0 1-1 4-6	9-12 FT M-A 1-2 1-1 1-2 5-6 2-2 0-0 2-2 2-2 2-2	2 7 8 01 3 4 0 0 1 1 0 2 1 1 0	0 16 2 0 16 2 4 6 5 4 2 4 0 5	2 23 nds TOT 7 10 5 5 2 6 1 5	15 1 Fou PF 2 1 2 0 3 1 1 2	0 3 53 FD 1 1 3 1 1 1 3 1 1 1 2 4 1 1 1 1 2 4 1 1	PA 0 (0 3 (0 4 4 4 4 4 4 3 5 2 6 1	1 12 echr 2 1 1 3 0 0 2	6 hical 2 0 0 2 1 1 1 0	3 Foul 85 2 0 0 0 0 0 0 3 1	6 bcks BA 0 0 0 0 0 2 0 0 0 0	-46 ONE +/- 24 14 28 37 30 32 21 29	1 st 2 nd	FG% 3PT% FT% FG% 3PT% FT% FG%	16-32 6-15 9-11 19-33 8-16 6-7 35-65	50.09 40.09 81.89 57.69 50.09 85.79 53.89 45.29
NO. 10 11 1 20 6 0 3	n Is 99 Name Daimion Collins Correy Chest Jordan Sears Dji Balley Cam Carter Derak Fountain Robert Miller Uyctorius Miller Uyctorius Miller	F G G	Re Min 21:54 19:58 22:42 27:16 26:30 20:02 15:29 20:33 19:09	18-59 FG M-A 4-4 6-9 2-9 4-8 6-10 2-2 1-2 5-8 4-10	8-25 2 3P M-A 0-0 0-0 2-7 1-4 2-3 0-0 1-1 4-6 3-9	9-12 FT M-A 1-2 1-1 1-2 5-6 2-2 0-0 2-2 2-2 1-1	2 7 8 01 3 4 0 0 1 1 0 0 2 2 1 1 0 0 0	0 16 2 0 4 6 5 4 2 4 0 5 3	2 23 nds TOT 7 10 5 2 6 1 5 3	15 1 PF 2 1 2 0 3 1 1 1 2 1	0 3 53 53 53 53 53 53 53 53 53 53 53 53 5	PA 0 (0 3 (0 3 (0 4 4 4 4 6 (1 5 (2 6 (1 1 2 (6) 1 2 (6) 1 1 1 1 1 1 1 1 1 1 1 1 1	1 12 Techr 2 1 1 1 3 0 0 2 1	6 hical 2 0 0 2 1 1 1 1 0 2	3 Fou 85 2 0 0 0 0 0 0 0 0 0 0 0 0 0 0 0 0 0 0	6 bs::N BA 0 0 0 0 0 0 0 0 0 0 0 0 0	-46 ONE 24 14 28 37 30 32 21 29 18	1 st 2 nd	FG% 3PT% FT% 3PT% FT% FG% 3PT% FT%	16-32 6-15 9-11 19-33 8-16 6-7 35-65 14-31	50.0° 40.0° 81.8° 57.6° 50.0° 85.7° 53.8° 45.2° 83.3°
NO. 10 11 1 20 6 0 3 7	n is 99 Name Dolamion Collins Coray Chest Jordan Sears Dji Bailey Cam Carter Derek Fountain Robert Miller III Vyctorius Miller Curtis Givens III Noah Boyde	F G G	Min 21:54 19:58 22:42 27:16 26:30 20:02 15:29 20:33 19:09 02:37	18-59 FG M-A 4-4 6-9 2-9 4-8 6-10 2-2 1-2 5-8 4-10 0-1	8-25 3P M-A 0-0 0-0 2-7 1-4 2-3 0-0 1-1 4-6 3-9 0-0	9-12 FT M-A 1-2 1-1 1-2 5-6 2-2 0-0 2-2 2-2 1-1 0-0	2 7 8 01 3 4 0 1 1 0 0 2 2 1 1 0 0 0 0 0 0	0 16 2 4 6 5 4 2 4 0 5 3 0	2 23 nds 10 5 5 2 6 1 5 3 0	15 1 Fou PF 2 1 2 1 2 0 3 1 1 2 1 0 3 1 1 0	0 1 1 1 1 1 1 1 1 1 1 1 1 1	PA 0 0 1 0 1 0 1 0 1 0 1 0 1 0 1 0	1 12 rechr 3 1 1 1 1 3 0 0 0 2 1 1 1	6 hical 2 0 0 2 1 1 1 1 1 0 2 0	3 Foul 85 2 0 0 0 0 0 0 0 0 0 0 0 0 0 0 0 0 0 0	6 bs::N backs ba 0 0 0 0 0 0 0 0 0 0 0 0 0	-46 ONE 24 14 28 37 30 32 21 29 18 1	1 st 2 nd	FG% 3PT% FT% 3PT% FT% FG% 3PT% FT%	16-32 6-15 9-11 19-33 8-16 6-7 35-65 14-31 15-18	50.0° 40.0° 81.8° 57.6° 50.0° 85.7° 53.8° 45.2° 83.3°
NO. 10 11 1 4 5 20 6 0 3 7 14	n 99 90 Name Daimion Collins Corey Chest Jordan Sears Dji Baliey Cam Carter Derek Fourtain Robert Miller Uyctorus Miller Curtis Givens III Noah Boyde Trace Young	F G G	Min 21:54 19:58 22:42 27:16 26:30 20:02 15:29 20:33 19:09 02:37 01:55	18-59 FG M-A 4-4 6-9 2-9 4-8 6-10 2-2 1-2 5-8 4-10 0-1 0-1 0-1	8-25 3P M-A 0-0 0-0 2-7 1-4 2-3 0-0 1-1 4-6 3-9 0-0 0-0 0-0 0-0	9-12 FT M-A 1-2 1-1 1-2 5-6 2-2 0-0 2-2 2-2 1-1 0-0 0-0 0-0	2 7 3 4 4 0 1 1 0 0 0 0 0 0 0 0 0 0 0	0 ebou b DR 4 6 5 4 2 4 0 5 3 0 0 0	2 23 nds ToT 7 10 5 5 2 6 1 5 3 0 0 0	15 1 Fou PF 2 1 2 0 3 1 1 2 0 3 1 1 0 0 0	0 3 5 5 5 5 5 5 5 5 5 5 5 5 5	PA PA 0 0 1 0 1 0 1 0 1 0 1 0 1 0 1 0	1 12 Techr 5 7 2 1 1 3 0 0 2 1 1 1 0 2 1 1 0 0 2 1 1 0 0 2 1 1 0 0 0 2 1 1 1 0 0 0 0	6 6 6 6 7 7 7 7 7 7 7 7 7 7 7 7 7	3 Foul BS 2 0 0 0 0 0 0 0 0 0 0 0 0 0 0 0 0 0 0	6 ls::N BA 0 0 0 0 0 0 0 0 0 0 0 1	-46 ONE +/- 24 14 28 37 30 32 21 29 18 1 -2	1 st 2 nd	FG% 3PT% FT% 3PT% FT% FG% 3PT% FT%	16-32 6-15 9-11 19-33 8-16 6-7 35-65 14-31 15-18	50.0° 40.0° 81.8° 57.6° 50.0° 85.7° 53.8° 45.2° 83.3°
NO. 10 11 1 20 6 0 3 7 14	n is 99 Name Dolamion Collins Coray Chest Jordan Sears Dji Bailey Cam Carter Derek Fountain Robert Miller III Vyctorius Miller Curtis Givens III Noah Boyde	F G G	Min 21:54 19:58 22:42 27:16 26:30 20:02 15:29 20:33 19:09 02:37	18-59 FG M-A 4-4 6-9 2-9 4-8 6-10 2-2 1-2 5-8 4-10 0-1	8-25 3P M-A 0-0 0-0 2-7 1-4 2-3 0-0 1-1 4-6 3-9 0-0	9-12 FT M-A 1-2 1-1 1-2 5-6 2-2 0-0 2-2 2-2 1-1 0-0	2 7 3 4 0 0 1 1 0 0 0 0 0 0 0 0 0 0 0 0 0 0 0	0 16 2 4 6 5 4 2 4 0 5 3 0	2 23 nds TOT 7 10 5 5 2 6 1 5 3 0 0 0 0 0	15 1 Fou PF 2 1 2 1 2 0 3 1 1 2 1 0 3 1 1 0	0 115 FD 3 5 5 5 5 5 5 5 5 5 5 5 5 5	PA PA 0 00 3 00 1 00 3 00 1 0	1 12 echr 2 1 1 3 0 0 0 2 1 1 1 0 0 0 0 0 0 0 0 0 0 0 0 0	6 hical 2 0 0 2 1 1 1 1 1 0 2 0	3 Foul 85 2 0 0 0 0 0 0 0 0 0 0 0 0 0 0 0 0 0 0	6 ls::N BA 0 0 0 0 0 0 0 0 0 0 0 0 0	-46 ONE 24 14 28 37 30 32 21 29 18 1	1 st 2 nd	FG% 3PT% FT% 3PT% FT% FG% 3PT% FT%	16-32 6-15 9-11 19-33 8-16 6-7 35-65 14-31 15-18	50.0° 40.0° 81.8° 57.6° 50.0° 85.7° 53.8° 45.2° 83.3°
NO. 10 11 1 20 6 0 3 7 14	n is 99 Name Daminon Collins Corey Chest Jordan Sears DJ Baley Cam Carter Derok Fountain Robert Miller Curtis Givens III Noah Boyde Trace Young Adam Bentayoune	F G G	Min 21:54 19:58 22:42 27:16 26:30 20:02 15:29 20:33 19:09 02:37 01:55 01:55	18-59 FG M-A 4-4 6-9 2-9 4-8 6-10 2-2 1-2 5-8 4-10 0-1 0-1 0-1	8-25 2 3P M·A 0-0 0-0 2-7 1-4 2-3 0-0 1-1 4-6 3-9 0-0 0-0 1-1	9-12 FT M-A 1-2 1-1 1-2 5-6 2-2 0-0 2-2 2-2 1-1 0-0 0-0 0-0	2 7 8 3 4 4 0 1 1 0 0 0 0 0 0 0 0 0 0 0 0 0 0 0	0 ebou b DR 4 6 5 4 2 4 0 5 3 0 0 0	2 23 nds ToT 7 10 5 5 2 6 1 5 3 0 0 0	15 1 Fou PF 2 1 2 0 3 1 1 2 0 3 1 1 0 0 0	0 115 FD 3 5 5 5 5 5 5 5 5 5 5 5 5 5	PA PA 0 00 0	1 12 Techn 2 1 3 0 2 1 1 0 2 1 0	6 hical 2 0 0 2 1 1 1 1 0 2 0 0 0	3 Foul BS 2 0 0 0 0 0 0 0 0 0 0 0 0 0 0 0 0 0 0	6 ls::N BA 0 0 0 0 0 0 0 0 0 0 0 1	-46 ONE +/- 24 14 28 37 30 32 21 29 18 1 -2	1 st 2 nd	FG% 3PT% FT% 3PT% FT% FG% 3PT% FT%	16-32 6-15 9-11 19-33 8-16 6-7 35-65 14-31 15-18	50.0° 40.0° 81.8° 57.6° 50.0° 85.7° 53.8° 45.2° 83.3°

	STE	LSU	Points from	OTE	LSU				
Biggest lead	a (181 aa aa)	49 (2 nd 1:32)		SIE	LSU	Period	by P	eriod S	Scoring
	- (- (-)	runnovers	8	14		1st	2nd	TOT
Best Scoring Run	5(2nd 12:16)	17(1st 10:43)	Paint	18	42			10	50
Lead Changes		0	Second Chance	3	19	STE	10	43	53
Times Tied		0	Fast Breaks	1	21	LSU	47	52	99
Time with Lead	00:00	39:47	Bench	20	40	130	4/	52	39

NCAA	

Official Basketball Box Score - Final LSU at SMU 12/14/24 Comerica Center, Frisco, Texas 2024-25 Men's Basketball

Game Time: 3:05 PM Game Duration: 2:07 Attendance: 3:479

| | | | | | | |
 |

 | | |
 | | | | | | Officia
 | s: Ted Valentin | e, Matt Pot | ter, KB BL |
|--|--|---|--|--|--|---
--
--
--
--	--	--
--	--	--
--	---	
64		Re
 |

 | | | | | |
 | | | | | |
 | | | |
| | | | FG | 3P | FT | Re | bou
 | nds

 | Fo | uls | тп
 | 40 | то | ет | Blo | cks |
 | Shooti | ng By Pe | eriod |
| Name | | Min | M-A | MHA | M-A | OR | DR
 | тот

 | PF | FD | 110
 | AS | 10 | 31 | BS | ВΑ | +/-
 | 1 st FG% | 13-29 | 44.8 |
| Daimion Collins | F | 29:52 | 4-8 | 0-3 | 1-3 | 1 | 4
 | 5

 | 5 | 2 | 9
 | 0 | 5 | 0 | 2 | 0 | -14
 | 3PT% | 2-7 | 28.6 |
| Corey Chest | F | 31:12 | 3-8 | 0-0 | 0-0 | 3 | 8
 | 11

 | 3 | 0 | 6
 | 1 | 0 | 2 | 1 | 3 | 1
 | FT% | 5-6 | 83.3 |
| Jordan Sears | G | 34:14 | 7-13 | 1-4 | 6-7 | 0 | 3
 | 3

 | 3 | 5 | 21
 | 4 | 3 | 4 | 0 | 0 | -2
 | 2nd FG% | 10-25 | 40.0 |
| Dji Bailey | G | 38:55 | 4-7 | 2-3 | 3-4 | 1 | 3
 | 4

 | 0 | 2 | 13
 | 2 | 1 | 1 | 0 | 0 | -15
 | 3PT% | 2-8 | 25.0 |
| Cam Carter | G | 35:52 | 3-11 | 1-3 | 4-4 | 0 | 2
 | 2

 | 2 | 3 | 11
 | 6 | 4 | 3 | 0 | 1 | -14
 | FT% | 9-12 | 75 |
| Vyctorius Miller | | 14:21 | 1-4 | 0-2 | 0-0 | 0 | 1
 | 1

 | 3 | 1 | 2
 | 1 | 3 | 0 | 0 | 0 | -6
 | GM FG% | 23-54 | 42.6 |
| Robert Miller III | | 09:48 | 1-2 | 0-0 | 0-0 | 0 | 1
 | 1

 | 2 | 0 | 2
 | 0 | 1 | 0 | 1 | 0 | 8
 | 3PT% | 4-15 | 26.7 |
| Curtis Givens III | | 05:46 | 0-1 | 0-0 | 0-0 | 0 | 0
 | 0

 | 0 | 0 | 0
 | 0 | 0 | 0 | 0 | 0 | -8
 | FT% | 14-18 | 77.8 |
| n | | | | | | 2 | 2
 | 4

 | | | 0
 | | 0 | | | |
 | Dead | Ball Rebo | ounds: C |
| s | | | 23-54 | 4-15 | 14-18 | 7 | 24
 | 31

 | 18 | 13 | 64
 | 14 | 17 | 10 | 4 | 4 | -10
 | | | |
| | | | | | | |
 |

 | | | | | |
 | | | | | |
 | | | |
| Name | | | FG | 3P | FT | Re | ebou
 | inds

 | Fo | uls | TD
 | | 70 | OT | Blo | cks | | |
 | Shooti | ng By Pe | eriod |
| | | Min | FG
M-A | 3P
M-A | FT
M-A | Re
OR |
 | inds
тот

 | Fo
PF | | ΤР
 | AS | то | sт | Blo | BA | +/-
 | Shooti
1 st FG% | ng By Po
11-33 | |
| Yohan Traore | F | Min
15:53 | | | | |
 |

 | | | TP
 | AS | TO | ST | | | +/-
 | | | 33.3 |
| | F | | M-A | M-A | MA | OR | DR
 | тот

 | | | | | |
 | AS
1
2 | TO
1
3 | | BS | BA |
 | 1 st FG% | 11-33 | 33.3
30.0 |
| Yohan Traore | | 15:53 | м-а
2-5 | м-а
0-2 | м-а
0-2 | OR
0 | DR
2
 | тот
2

 | PF
1 | FD
1 | 4
 | 1 | 1 | 2 | BS
0 | ва
0 | 3
 | 1 st FG%
3PT% | 11-33
3-10 | 33.3
30.0
33.3 |
| Yohan Traore
Matt Cross | F | 15:53
34:59 | M-A
2-5
6-12 | м-а
0-2
1-2 | м-а
0-2
3-6 | 0R
0
7 | DR
2
9
 | тот
2
16

 | PF
1
2 | FD
1
4 | 4
16
 | 1 2 | 1
3 | 2 | вs
0
1 | ва
0
2 | 3
14
 | 1 st FG%
3PT%
FT% | 11-33
3-10
2-6 | 33.3
30.0
33.3
59.3 |
| Yohan Traore
Matt Cross
Samet Yigitoglu
B.J. Edwards
Boopie Miller | F | 15:53
34:59
30:09 | M-A
2-5
6-12
4-8 | M-A
0-2
1-2
0-0 | м-а
0-2
3-6
4-6 | 0R
0
7
1 | DR
2
9
3
 | тот
2
16
4

 | PF
1
2
4 | FD
1
4
3 | 4
16
12
 | 1
2
2 | 1
3
0 | 2
1
1 | BS
0
1
2 | ва
0
2
0 | 3
14
4
 | 1 st FG%
3PT%
FT%
2 nd FG% | 11-33
3-10
2-6
16-27 | 33.3
30.0
33.3
59.3
50.0 |
| Yohan Traore
Matt Cross
Samet Yigitoglu
B.J. Edwards | F
C
G | 15:53
34:59
30:09
29:24 | M-A
2-5
6-12
4-8
3-4 | M-A
0-2
1-2
0-0
1-1 | м-а
0-2
3-6
4-6
5-6 | 0R
0
7
1
0 | DR
2
9
3
8
 | тот
2
16
4
8

 | PF
1
2
4
2 | FD
1
4
3
4 | 4
16
12
12
 | 1
2
2
6 | 1
3
0
3 | 2
1
1
3 | BS
0
1
2
0 | ва
0
2
0 | 3
14
4
11
 | 1 st FG%
3PT%
FT%
2 nd FG%
3PT% | 11-33
3-10
2-6
16-27
3-6 | 33.3
30.0
33.3
59.3
50.0
70.6 |
| Yohan Traore
Matt Cross
Samet Yigitoglu
B.J. Edwards
Boopie Miller
Kario Oquendo
Chuck Harris | F
C
G | 15:53
34:59
30:09
29:24
28:21
25:17
22:15 | M-A
2-5
6-12
4-8
3-4
3-11
2-9
4-8 | M-A
0-2
1-2
0-0
1-1
1-4
0-3
3-4 | M-A
0-2
3-6
4-6
5-6
2-2
0-0
0-0 | 0R
0
7
1
0
0 | DR
2
9
3
8
0
 | TOT
2
16
4
8
0
3
1

 | PF 1 2 4 2 2 0 2 | FD
1
4
3
4
2 | 4
16
12
12
9
 | 1
2
2
6 | 1
3
0
3
5 | 2
1
1
3
1
0
0 | BS
0
1
2
0
1 | BA
0
2
0
0
1
0
1
0 | 3
14
4
11
-4
 | 1 st FG%
3PT%
FT%
2 nd FG%
3PT%
FT% | 11-33
3-10
2-6
16-27
3-6
12-17 | 33.3
30.0
33.3
59.3
50.0
70.6 |
| Yohan Traore
Matt Cross
Samet Yigitoglu
B.J. Edwards
Boopie Miller
Kario Oquendo
Chuck Harris
Keon Ambrose-Hylton | F
C
G | 15:53
34:59
30:09
29:24
28:21
25:17
22:15
07:23 | M-A
2-5
6-12
4-8
3-4
3-11
2-9
4-8
2-2 | M-A
0-2
1-2
0-0
1-1
1-4
0-3
3-4
0-0 | м-а
0-2
3-6
4-6
5-6
2-2
0-0
0-0
0-0 | 0R
0
7
1
0
0
1
0
1
0 | DR
2
9
3
8
0
2
1
1
 | TOT
2
16
4
8
0
3
1
2

 | PF 1 2 4 2 2 0 | FD
1
4
3
4
2 | 4
16
12
12
9
4
11
4
 | 1
2
6
7
1
1
0 | 1
3
0
3
5
0 | 2
1
3
1
0 | BS
0
1
2
0
1
0
0
0
0
0
0 | BA
0
2
0
0
1
0
1
0
1
0 | 3
14
4
11
-4
2
13
-4
 | 1 st FG%
3PT%
FT%
2 nd FG%
3PT%
FT%
GM FG% | 11-33
3-10
2-6
16-27
3-6
12-17
27-60 | 33.3
30.0
33.3
59.3
50.0
70.6
45.0
37.5 |
| Yohan Traore
Matt Cross
Samet Yigitoglu
BJ. Edwards
Boopie Miller
Kario Oquendo
Chuck Harris
Keon Ambrose-Hylton
Jerrell Colbert | F
C
G | 15:53
34:59
30:09
29:24
28:21
25:17
22:15 | M-A
2-5
6-12
4-8
3-4
3-11
2-9
4-8 | M-A
0-2
1-2
0-0
1-1
1-4
0-3
3-4 | M-A
0-2
3-6
4-6
5-6
2-2
0-0
0-0 | 0R
0
7
1
0
0
1
0
1
0
1
0 | DR
2
9
3
8
0
2
1
 | TOT
2
16
4
8
0
3
1
2
1

 | PF 1 2 4 2 2 0 2 | FD
1
4
3
4
2
1
1 | 4
16
12
12
9
4
11
4
2
 | 1
2
6
7
1 | 1
3
0
3
5
0
2 | 2
1
3
1
0
0 | BS
0
1
2
0
1
0
0
0
0 | BA
0
2
0
0
1
0
1
0 | 3
14
4
11
-4
2
13
 | 1 st FG%
3PT%
FT%
2 nd FG%
3PT%
FT%
GM FG%
3PT%
FT% | 11-33
3-10
2-6
16-27
3-6
12-17
27-60
6-16 | 33.3
30.0
33.3
59.3
50.0
70.6
45.0
37.5
60.9 |
| Yohan Traore
Matt Cross
Samet Yigitoglu
B.J. Edwards
Boopie Miller
Kario Oquendo
Chuck Harris
Keon Ambrose-Hylton | F
C
G | 15:53
34:59
30:09
29:24
28:21
25:17
22:15
07:23 | M-A
2-5
6-12
4-8
3-4
3-11
2-9
4-8
2-2
1-1 | M-A
0-2
1-2
0-0
1-1
1-4
0-3
3-4
0-0
0-0 | M-A
0-2
3-6
4-6
5-6
2-2
0-0
0-0
0-0
0-1 | 0R
0
7
1
0
0
1
0
1
0
1
0
3 | DR
2
9
3
8
0
2
1
1
1
1
 | TOT
2
16
4
8
0
3
1
2
1
2
1

 | PF 1 2 4 2 2 0 2 0 0 | FD
1
4
3
4
2
1
1 | 4
16
12
12
9
4
11
4
2
0
 | 1
2
6
7
1
1
0
0 | 1
3
5
0
2
0
0
0 | 2
1
1
3
1
0
0
0 | BS
0
1
2
0
1
0
0
0
0
0
0 | BA
0
2
0
0
1
0
1
0
1
0 | 3
14
4
11
-4
2
13
-4
 | 1 st FG%
3PT%
FT%
2 nd FG%
3PT%
FT%
GM FG%
3PT%
FT% | 11-33
3-10
2-6
16-27
3-6
12-17
27-60
6-16
14-23 | 33.3
30.0
33.3
59.3
50.0
70.6
45.0
37.5
60.9 |
| Yohan Traore
Matt Cross
Samet Yigitoglu
BJ. Edwards
Boopie Miller
Kario Oquendo
Chuck Harris
Keon Ambrose-Hylton
Jerrell Colbert | F
C
G | 15:53
34:59
30:09
29:24
28:21
25:17
22:15
07:23 | M-A
2-5
6-12
4-8
3-4
3-11
2-9
4-8
2-2 | M-A
0-2
1-2
0-0
1-1
1-4
0-3
3-4
0-0
0-0 | M-A
0-2
3-6
4-6
5-6
2-2
0-0
0-0
0-0
0-1 | 0R
0
7
1
0
0
1
0
1
0
1
0 | DR
2
9
3
8
0
2
1
1
 | TOT
2
16
4
8
0
3
1
2
1

 | PF 1 2 4 2 2 0 2 0 0 | FD
1
4
3
4
2
1
1 | 4
16
12
12
9
4
11
4
2
 | 1
2
6
7
1
1
0 | 1
3
0
3
5
0
2
0 | 2
1
1
3
1
0
0
0 | BS
0
1
2
0
1
0
0
0
0
0
0 | BA
0
2
0
0
1
0
1
0
1
0 | 3
14
4
11
-4
2
13
-4
 | 1 st FG%
3PT%
FT%
2 nd FG%
3PT%
FT%
GM FG%
3PT%
FT% | 11-33
3-10
2-6
16-27
3-6
12-17
27-60
6-16
14-23 | 33.3°
30.0°
33.3°
59.3°
50.0°
70.6°
45.0°
37.5°
60.9° |
| | Corey Chest
Jordan Sears
Dji Bailey
Cam Carter
Vyctorius Miller
Robert Miller III | Name Daimion Collins F Corey Chest F Corey Chest G Ultaria Searce G Ultaria Searce G Cam Cartor G Vydorbias Miller Robert Miller III Curtis Givens III n Is | Name Min. Daimion Collins F 29:52 Corey Cheet F 31:12 Jordan Sears G 34:14 Jordan Sears G 34:14 Di Bailey G 38:55 Can Carter G 35:52 Vyctorius Miller 14:21 Robert Miller III 09:48 Curits Givens III 05:46 n Is | Name Min FA Dalmion Collins F 29-52 4.8 Corey Chest 57 3-8 3-8 Jordan Sears G 34:14 7-13 3-8 Jordan Sears G 34:55 4-7 3-8 Zam Carter G 38:55 4-1 7-13 Chorer G 38:55 4-1 14:21 1-4 Nobert Miller 14:21 1-4 14:41 14:42 1-4 Robert Miller 10:5:46 0-1 1 2:5:45 1 Is 23:54 -1 1 3:45 1 1 Is 23:54 -1 < | Fig 3 Fig 3 Daimion Collins F 29:52 4:6 0:3 Corey Chest F 31:12 3:8 0:0 Jordan Sears G 3:41:4 7:13 1:4 Dy Bailey G 3:85:5 3:7:11 1:3 Quartar G 3:55:5 3:7:11 1:3 Vaptorius Miller 14:21 1:4 0:2 2:0 Curits Givens III 0:5:46 0-1 0:0 0 is 23:54 4:15 1:4 1:5 1:5 | Fig. PP FIT Name Min Inc.A Mod. Mod.< | FG 3P FT R Name Min Max Max Max Max Daminon Collins F 2525 4-8 0-3 1-3 1 Corey Chest F 3124 218 0-0 0 3 Jordan Sears G 31414 7-113 1-4 6-7 0 0 0 3 Jordan Sears G 3555 4-7 2-3 3-4 1 Can Carter G 3555 4-7 2-3 3-4 1 Can Carter G 3552 3-11 1-3 4-4 0 Yutorius Miller 14 2-12 0-0 0-0 0 Nax Nather Miller 14 1-13 4-4 0 Yutorius Miller 14 1-1 1-2 0-0 0-0 0 Nax Nax Nather Miller 14 1-1 1-4 0-2 0-0 0 0 0 0 1 1-2 1-2 0-0 0 0 0 1 1-2 <td< td=""><td>Name In FG 3P FT Rebull Damion Collins F 29.52 4-8 0-3 1-3 1 Corey Chest F 31:22 38 0-0 0-3 8 Jordan Sears G 34:14 7-13 1-4 6-7 0 3 Jordan Sears G 34:14 7-13 1-4 6-7 0 3 Qin Bailey G 38:55 4-7 1-3 4-4 1 3 Cam Carter G 35:52 3-11 1-4 6-0 0 1 Robert Nillier III 05:46 0-1 0-0 <td< td=""><td>Name FG 3P FT Rebounds Daimion Collins F 2952 4-8 0-3 1-3 1 4 5 Correy Chest F 3112 2-88 0-0 0-3 1-3 1 4 5 Correy Chest F 3112 2-88 0-0 0-3 3 1 Jordan Sears G 34:14 7-13 1-4 6-7 0 3 3 Di Balley G 38:55 4-7 1-3 4-4 1 3 4 Can Cartor G 35:52 3-11 1-3 4-6 0 2 2 Vytorius Miller 142.44 1 3 4-0 0 1 1 Robert Miller H 122.11 4-0 0 0 1 1 Robert Miller H 05:46 1-1 0-0 0 0 0 0 0 0 0 0 0 0 0 0 0 0 0 0 0 0 0<</td><td>FG PP FT Rebounds FO Damion Collins F 29/52 4-8 0-3 1-3 1 4 5 5 Correy Chest F 31/23 8 0-0 0.8 81 13 3 4 0-0 3 3 3 3 4 1 3 4 0 2 2 3 0-0 0 3 8 4 0 2 2 2 4 1 3 4 0 2 2 2 2 4 1 1 3 4 0 2 2 2 4 1 1 3 4 0 0 0 1 1 3 4 0 0 0 1 1 3 4 0 0 0 0 0 0 1 1 3 4 0 0 0 0 0 0 0 0</td><td>Name In FG 3P FT Rebounds Founds <th< td=""><td>Name Initial Stress FG 3P FT Resounds Fouls Fouls No <</td><td>Name Name FG BAB value FO Rebounds Fouls Fouls</td><td>Name Name FG Perounds FT Rebounds Foul MA To Di Bailey G<</td><td>Name Min FG 38 FT Rebunds Fouls TP As Mot As Mot As Mot As Mot As Mot As To ST Rebunds Fouls TP As To ST ST Rebunds Fouls TP As To ST ST ST Rebunds Fouls TP As To ST ST ST Mot ST ST</td><td>Name In FG 3P FT Rebounds Fouls TP A To ST Bis Damion Collins F 29.5 4.8 0.3 1.3 1 4 5 5 2 9 0 5 0 2.1 1.8 0.2 1.8 0.0 3 3 1.4 5 5 2 9 0 5 0 2 1 3 0 1.8 1.4 5 5 2 9 0 5 0 2 1 3 0 1 1 0 0 1 1 0 0 1 1 0 0 1 1 0 0 1 1 0 0 0 0 0 1 1 0 0 0 0 0 0 0 0 0 0 0 0 0 0 0 0 0 0 0</td></th<></td></td<><td>64 Record: 8-2 Name Min FG 3P TL Rebounds Full P AS TO ST Blocks BLocks Damion Collins F 2952 4-8 0-3 1-3 1 4 5 5 2 0 0 2 0 2 0 0 0 0 3 1 4 5 5 2 0 0 2 1 0 0 1 0 0 0 1 0 0 1 0 0 0 0 0 0 1 1 0</td><td>64 Record: 8-2 Name Min FG 3P FT Rebounds For 3P A TO ST Blocks +- Damion Colles F3 22 4-8 0-3 1-3 1 4 5 5 2 0 0 5 0 2 1 1 Ocrey Chells F 328.2 4-8 0-0 3 8 1 0 6 1 0 2 1 3 1 1 0 0 2 1 3 1 1 4 7 0 3 3 5 2 1 1 0 0 0 0 1 1 0 0 0 1 1 2 2 3 1 1 1 0 0 0 0 0 0 0 0 0 0 0 0 0 0 0 0<td>64 Record: 8-2 Name Min FG 3P TL Rebounds Four tor Per TP AS TO ST Blocks ++ Damion Collins F 2952 4-8 0-3 1-3 1 4 5 5 2 0 0 0 1 1 0 0 1 1 1 0 0 1 1 1 0 0 1 1 1 0 0 1 1 0 0 1 1 0 0 1 1 0 0 1 1 0 0 1 1 0 0 1 1 0 0 1 1 0 0 0 1 1 1 1 0 0 1 1 1 0 0 0 0 0 0 0 0 0 0 0 0 0 0 <td< td=""><td>64 Record: 8-2 FT Rebounds Fouls TP AS TO ST Blocks st 1 Name Min 64 34.4 16.4 100 nt 101 174 65 32 19 1.5 100 st 100 st</td></td<></td></td></td></td<> | Name In FG 3P FT Rebull Damion Collins F 29.52 4-8 0-3 1-3 1 Corey Chest F 31:22 38 0-0 0-3 8 Jordan Sears G 34:14 7-13 1-4 6-7 0 3 Jordan Sears G 34:14 7-13 1-4 6-7 0 3 Qin Bailey G 38:55 4-7 1-3 4-4 1 3 Cam Carter G 35:52 3-11 1-4 6-0 0 1 Robert Nillier III 05:46 0-1 0-0 0 <td< td=""><td>Name FG 3P FT Rebounds Daimion Collins F 2952 4-8 0-3 1-3 1 4 5 Correy Chest F 3112 2-88 0-0 0-3 1-3 1 4 5 Correy Chest F 3112 2-88 0-0 0-3 3 1 Jordan Sears G 34:14 7-13 1-4 6-7 0 3 3 Di Balley G 38:55 4-7 1-3 4-4 1 3 4 Can Cartor G 35:52 3-11 1-3 4-6 0 2 2 Vytorius Miller 142.44 1 3 4-0 0 1 1 Robert Miller H 122.11 4-0 0 0 1 1 Robert Miller H 05:46 1-1 0-0 0 0 0 0 0 0 0 0 0 0 0 0 0 0 0 0 0 0 0<</td><td>FG PP FT Rebounds FO Damion Collins F 29/52 4-8 0-3 1-3 1 4 5 5 Correy Chest F 31/23 8 0-0 0.8 81 13 3 4 0-0 3 3 3 3 4 1 3 4 0 2 2 3 0-0 0 3 8 4 0 2 2 2 4 1 3 4 0 2 2 2 2 4 1 1 3 4 0 2 2 2 4 1 1 3 4 0 0 0 1 1 3 4 0 0 0 1 1 3 4 0 0 0 0 0 0 1 1 3 4 0 0 0 0 0 0 0 0</td><td>Name In FG 3P FT Rebounds Founds <th< td=""><td>Name Initial Stress FG 3P FT Resounds Fouls Fouls No <</td><td>Name Name FG BAB value FO Rebounds Fouls Fouls</td><td>Name Name FG Perounds FT Rebounds Foul MA To Di Bailey G<</td><td>Name Min FG 38 FT Rebunds Fouls TP As Mot As Mot As Mot As Mot As Mot As To ST Rebunds Fouls TP As To ST ST Rebunds Fouls TP As To ST ST ST Rebunds Fouls TP As To ST ST ST Mot ST ST</td><td>Name In FG 3P FT Rebounds Fouls TP A To ST Bis Damion Collins F 29.5 4.8 0.3 1.3 1 4 5 5 2 9 0 5 0 2.1 1.8 0.2 1.8 0.0 3 3 1.4 5 5 2 9 0 5 0 2 1 3 0 1.8 1.4 5 5 2 9 0 5 0 2 1 3 0 1 1 0 0 1 1 0 0 1 1 0 0 1 1 0 0 1 1 0 0 0 0 0 1 1 0 0 0 0 0 0 0 0 0 0 0 0 0 0 0 0 0 0 0</td></th<></td></td<> <td>64 Record: 8-2 Name Min FG 3P TL Rebounds Full P AS TO ST Blocks BLocks Damion Collins F 2952 4-8 0-3 1-3 1 4 5 5 2 0 0 2 0 2 0 0 0 0 3 1 4 5 5 2 0 0 2 1 0 0 1 0 0 0 1 0 0 1 0 0 0 0 0 0 1 1 0</td> <td>64 Record: 8-2 Name Min FG 3P FT Rebounds For 3P A TO ST Blocks +- Damion Colles F3 22 4-8 0-3 1-3 1 4 5 5 2 0 0 5 0 2 1 1 Ocrey Chells F 328.2 4-8 0-0 3 8 1 0 6 1 0 2 1 3 1 1 0 0 2 1 3 1 1 4 7 0 3 3 5 2 1 1 0 0 0 0 1 1 0 0 0 1 1 2 2 3 1 1 1 0 0 0 0 0 0 0 0 0 0 0 0 0 0 0 0<td>64 Record: 8-2 Name Min FG 3P TL Rebounds Four tor Per TP AS TO ST Blocks ++ Damion Collins F 2952 4-8 0-3 1-3 1 4 5 5 2 0 0 0 1 1 0 0 1 1 1 0 0 1 1 1 0 0 1 1 1 0 0 1 1 0 0 1 1 0 0 1 1 0 0 1 1 0 0 1 1 0 0 1 1 0 0 1 1 0 0 0 1 1 1 1 0 0 1 1 1 0 0 0 0 0 0 0 0 0 0 0 0 0 0 <td< td=""><td>64 Record: 8-2 FT Rebounds Fouls TP AS TO ST Blocks st 1 Name Min 64 34.4 16.4 100 nt 101 174 65 32 19 1.5 100 st 100 st</td></td<></td></td> | Name FG 3P FT Rebounds Daimion Collins F 2952 4-8 0-3 1-3 1 4 5 Correy Chest F 3112 2-88 0-0 0-3 1-3 1 4 5 Correy Chest F 3112 2-88 0-0 0-3 3 1 Jordan Sears G 34:14 7-13 1-4 6-7 0 3 3 Di Balley G 38:55 4-7 1-3 4-4 1 3 4 Can Cartor G 35:52 3-11 1-3 4-6 0 2 2 Vytorius Miller 142.44 1 3 4-0 0 1 1 Robert Miller H 122.11 4-0 0 0 1 1 Robert Miller H 05:46 1-1 0-0 0 0 0 0 0 0 0 0 0 0 0 0 0 0 0 0 0 0 0< | FG PP FT Rebounds FO Damion Collins F 29/52 4-8 0-3 1-3 1 4 5 5 Correy Chest F 31/23 8 0-0 0.8 81 13 3 4 0-0 3 3 3 3 4 1 3 4 0 2 2 3 0-0 0 3 8 4 0 2 2 2 4 1 3 4 0 2 2 2 2 4 1 1 3 4 0 2 2 2 4 1 1 3 4 0 0 0 1 1 3 4 0 0 0 1 1 3 4 0 0 0 0 0 0 1 1 3 4 0 0 0 0 0 0 0 0 | Name In FG 3P FT Rebounds Founds Founds <th< td=""><td>Name Initial Stress FG 3P FT Resounds Fouls Fouls No <</td><td>Name Name FG BAB value FO Rebounds Fouls Fouls</td><td>Name Name FG Perounds FT Rebounds Foul MA To Di Bailey G<</td><td>Name Min FG 38 FT Rebunds Fouls TP As Mot As Mot As Mot As Mot As Mot As To ST Rebunds Fouls TP As To ST ST Rebunds Fouls TP As To ST ST ST Rebunds Fouls TP As To ST ST ST Mot ST ST</td><td>Name In FG 3P FT Rebounds Fouls TP A To ST Bis Damion Collins F 29.5 4.8 0.3 1.3 1 4 5 5 2 9 0 5 0 2.1 1.8 0.2 1.8 0.0 3 3 1.4 5 5 2 9 0 5 0 2 1 3 0 1.8 1.4 5 5 2 9 0 5 0 2 1 3 0 1 1 0 0 1 1 0 0 1 1 0 0 1 1 0 0 1 1 0 0 0 0 0 1 1 0 0 0 0 0 0 0 0 0 0 0 0 0 0 0 0 0 0 0</td></th<> | Name Initial Stress FG 3P FT Resounds Fouls Fouls No < | Name Name FG BAB value FO Rebounds Fouls Fouls | Name Name FG Perounds FT Rebounds Foul MA To Di Bailey G< | Name Min FG 38 FT Rebunds Fouls TP As Mot As Mot As Mot As Mot As Mot As To ST Rebunds Fouls TP As To ST ST Rebunds Fouls TP As To ST ST ST Rebunds Fouls TP As To ST ST ST Mot ST ST | Name In FG 3P FT Rebounds Fouls TP A To ST Bis Damion Collins F 29.5 4.8 0.3 1.3 1 4 5 5 2 9 0 5 0 2.1 1.8 0.2 1.8 0.0 3 3 1.4 5 5 2 9 0 5 0 2 1 3 0 1.8 1.4 5 5 2 9 0 5 0 2 1 3 0 1 1 0 0 1 1 0 0 1 1 0 0 1 1 0 0 1 1 0 0 0 0 0 1 1 0 0 0 0 0 0 0 0 0 0 0 0 0 0 0 0 0 0 0 | 64 Record: 8-2 Name Min FG 3P TL Rebounds Full P AS TO ST Blocks BLocks Damion Collins F 2952 4-8 0-3 1-3 1 4 5 5 2 0 0 2 0 2 0 0 0 0 3 1 4 5 5 2 0 0 2 1 0 0 1 0 0 0 1 0 0 1 0 0 0 0 0 0 1 1 0 | 64 Record: 8-2 Name Min FG 3P FT Rebounds For 3P A TO ST Blocks +- Damion Colles F3 22 4-8 0-3 1-3 1 4 5 5 2 0 0 5 0 2 1 1 Ocrey Chells F 328.2 4-8 0-0 3 8 1 0 6 1 0 2 1 3 1 1 0 0 2 1 3 1 1 4 7 0 3 3 5 2 1 1 0 0 0 0 1 1 0 0 0 1 1 2 2 3 1 1 1 0 0 0 0 0 0 0 0 0 0 0 0 0 0 0 0 <td>64 Record: 8-2 Name Min FG 3P TL Rebounds Four tor Per TP AS TO ST Blocks ++ Damion Collins F 2952 4-8 0-3 1-3 1 4 5 5 2 0 0 0 1 1 0 0 1 1 1 0 0 1 1 1 0 0 1 1 1 0 0 1 1 0 0 1 1 0 0 1 1 0 0 1 1 0 0 1 1 0 0 1 1 0 0 1 1 0 0 0 1 1 1 1 0 0 1 1 1 0 0 0 0 0 0 0 0 0 0 0 0 0 0 <td< td=""><td>64 Record: 8-2 FT Rebounds Fouls TP AS TO ST Blocks st 1 Name Min 64 34.4 16.4 100 nt 101 174 65 32 19 1.5 100 st 100 st</td></td<></td> | 64 Record: 8-2 Name Min FG 3P TL Rebounds Four tor Per TP AS TO ST Blocks ++ Damion Collins F 2952 4-8 0-3 1-3 1 4 5 5 2 0 0 0 1 1 0 0 1 1 1 0 0 1 1 1 0 0 1 1 1 0 0 1 1 0 0 1 1 0 0 1 1 0 0 1 1 0 0 1 1 0 0 1 1 0 0 1 1 0 0 0 1 1 1 1 0 0 1 1 1 0 0 0 0 0 0 0 0 0 0 0 0 0 0 <td< td=""><td>64 Record: 8-2 FT Rebounds Fouls TP AS TO ST Blocks st 1 Name Min 64 34.4 16.4 100 nt 101 174 65 32 19 1.5 100 st 100 st</td></td<> | 64 Record: 8-2 FT Rebounds Fouls TP AS TO ST Blocks st 1 Name Min 64 34.4 16.4 100 nt 101 174 65 32 19 1.5 100 st 100 st |

	LSU	SMU	Points from	1 011	SMU				
Biggest lead	9 (1 st 6:06)	12 (2 nd 11:01)	Turnovers	13	16	Period	by Pe 1st		TOT
Best Scoring Run	8(1 st 12:06)	14(2 nd 11:01)		26	42			2nd	
Lead Changes		3	Second Chance	10	5	LSU	33	31	64
Times Tied		4	Fast Breaks	13	12	SMU	27	47	74
Time with Lead	19:10	17:21	Bench	4	21	SMU	21	47	74

e LIVESTATS

КА	Д						Ne 4 Mara	w Or wich As	ear semi	Box So ns at bly Cent s Baske	L SU er, Bate		Je		of	fficiale	s: K.B.	Burdet	t Jr., Olan	Game I Atte	Time: 2:00 I Duration: 1: ndance: 8,2 Jason Deer
lew Or	eans - 70		Re	cord: 2-			_						_	_	-		_	_			
NO. N	lama		Min	FG M-A	3P M-A	FT MFA	Ret	DR T	- 1	Fouls	TP	AS	то	ST	Blo	BA	+/-		Shootii FG%	ng By P 11-35	eriod 31.4%
	AJ Thomas	F		3-7	0-0	5-5	2		5	5 4	11	1	2	1	0	1	-13	P *	3PT%	2-10	20.0%
	R Jacobs	G		0-7	0-0	2-2	0		2	3 2	2	3	2	2	0	1	-17		SP1%	2-10 5-8	20.0% 62.5%
	ah Short	G		3-9	0-4	0-2	1		5	0 1	6		2	2	-	2	-22				
												1	2		1			2 nd	FG%	14-33	42.4%
	lames White Dae Dae Huni	G ter G		9-22	3-5 3-11	3-6	3	8 1	5	1 4 3 2	24	1	1	3	0	3	-14 -19		3PT%	4-12	33.3%
	uke Davis	ter G	14:00	3-4	0-0	3-4 1-2			4	4 2	7		1		0	0	-3		FT%	9-13	69.2%
							2					0		0		-		GM	IFG%	25-68	36.8%
	amond Vince	eni	07:32	2-3	0-0	0-0	1		1	0 0	4	0	0	2	0	1	1	1	3PT%	6-22	27.3%
	Grant Kemp		01:50	0-0	0-0	0-0	0			1 0	0	0	0	0	0	0	0		FT%	14-21	66.7%
	Kohen Rowba	atham	02:54	1-2	0-0	0-0	0			1 0	2	0	0	0	0	0	3		Dead	Ball Reb	ounds: 4, 0
-	heo Grant		02:09	0-0	0-0	0-0	0	-	2	0 0	0	0	0	0	0	0	4				
Team							3		4		0		1								
Tota s				25-68	6-22	14-21	13	24 3	7	18 15	70	7	9	9	1	8	-16				
SU - 86	6		Re	cord: 10	-2							Te	chn	ical	Fou	s::N	ONE				
				FG	3P	FT		ooun		Fouls			chn TO	ical ST	Blo	ocks		Γ.		ng By P	
NO. N	lame		Min	FG M+A	3Р м-а	M-A	OR	DR T	от	PF FC	TP	AS	то	ST	Blo BS	BA	+/-	1 st	FG%	13-32	40.6%
NO. N	lame Daimion Collir		Min 18:01	FG M-A 4-8	3P M-A 0-1	м-а 0-1	OR 1	DR T	от 2	PF F0	8	AS 1	то 0	ST	Blo BS 2	BA 0	+/-	1 st	FG% 3PT%	13-32 2-16	40.6% 12.5%
NO. N 10 D 11 C	lame Daimion Collir Corey Chest	F	Min 18:01 22:27	FG M-A 4-8 6-7	3P M-A 0-1 0-0	м-а 0-1 0-4	оя 1 6	DR т 1 4	от 2 10	PF F0 3 1 2 2	8 12	AS 1	TO 0 2	ST 0	Blo BS 2 1	BA 0 0	+/- -9 1	Ĺ	FG% 3PT% FT%	13-32 2-16 2-4	40.6% 12.5% 50%
NO. N 10 D 11 C 1 J	lame Daimion Collir Corey Chest Iordan Sears	F	Min 18:01 22:27 26:57	FG M-A 4-8 6-7 2-10	3P M-A 0-1 0-0 0-5	M-A 0-1 0-4 6-7	OR 1 6 0	DR T 1 4 2	от 2 10 2	PF F0 3 1 2 2 2 4	8 12 10	AS 1 1 0	TO 0 2 2	ST 0 0	Blo BS 2 1 1	оска ва 0 0 0	+/- -9 1 -2	Ĺ	FG% 3PT%	13-32 2-16	40.6% 12.5%
NO. N 10 D 11 C 1 J 4 D	lame Daimion Collir Corey Chest Iordan Sears Dji Bai l ey	F G G	Min 18:01 22:27 26:57 27:26	FG M-A 4-8 6-7 2-10 5-12	3P M-A 0-1 0-0 0-5 1-4	M-A 0-1 0-4 6-7 1-1	0R 1 6 0 5	DR T 1 2 2	от 2 10 2 7	PF FT 3 1 2 2 2 4 1 1	8 12 10 12	AS 1 1 0 3	TO 0 2 2 2	ST 0 1	ВІс вs 2 1 1 0	0 0 0 0 1	+/- 9 1 -2 14	Ĺ	FG% 3PT% FT% FG% 3PT%	13-32 2-16 2-4 19-38 5-13	40.6% 12.5% 50% 50.0% 38.5%
NO. N 10 D 11 C 1 J 4 D 5 C	Jame Daimion Collir Corey Chest Jordan Sears Dji Bai l ey Cam Carter	F G G G	Min 18:01 22:27 26:57 27:26 32:48	FG M-A 4-8 6-7 2-10 5-12 5-11	3P M-A 0-1 0-0 0-5 1-4 2-5	M-A 0-1 0-4 6-7 1-1 2-2	OR 1 6 0 5 1	DR T 1 2 2 10	от 2 10 2 7 11	PF FI 3 1 2 2 2 4 1 1 0 7	8 12 10 12 14	AS 1 1 0 3 2	TO 0 2 2 2 3	ST 0 1 1 1	Blc BS 2 1 1 0 0	0 0 0 0 1 0 0	+/- 9 1 2 14 18	Ĺ	FG% 3PT% FT% FG%	13-32 2-16 2-4 19-38	40.6% 12.5% 50% 50.0%
NO. N 10 D 11 C 1 J 4 D 5 C 0 V	Jame Daimion Collin Corey Chest Iordan Sears Dji Bai l ey Cam Carter /yctorius Mille	F G G G er	Min 18:01 22:27 26:57 27:26 32:48 23:24	FG M-A 4-8 6-7 2-10 5-12 5-11 6-10	3P M-A 0-1 0-0 0-5 1-4 2-5 3-6	M-A 0-1 0-4 6-7 1-1 2-2 2-2	OR 1 6 0 5 1 0	DR T 1 4 2 2 10 5	от 2 10 2 7 11 5	PF FC 3 1 2 2 2 4 1 1 0 7 1 1	8 12 10 12 14 17	AS 1 1 0 3 2 2	TO 2 2 2 3 3	ST 0 1 1 1 1	Blo BS 2 1 1 0 0 0	DCKS BA 0 0 0 1 0 0 0	+/- -9 1 -2 14 18 16	2 nd	FG% 3PT% FT% FG% 3PT% FT%	13-32 2-16 2-4 19-38 5-13	40.6% 12.5% 50% 50.0% 38.5%
NO. N 10 D 11 C 1 J 4 D 5 C 0 V 6 R	lame Daimion Collir Corey Chest Iordan Sears Dji Bailey Cam Carter /yctorius Mille Robert Miller I	F G G G er	Min 18:01 22:27 26:57 27:26 32:48 23:24 18:17	FG M-A 4-8 6-7 2-10 5-12 5-11 6-10 1-1	3P M-A 0-1 0-0 0-5 1-4 2-5 3-6 0-0	M-A 0-1 0-4 6-7 1-1 2-2 2-2 2-2	OR 1 6 0 5 1 0 0	DR T 1 2 2 10 5 7	от 2 10 2 7 11 5 7	PF FC 3 1 2 2 2 4 1 1 0 7 1 1 5 1	TP 8 12 10 12 14 17 4	AS 1 1 0 3 2 2 1	TO 0 2 2 2 3 3 3 0	ST 0 1 1 1 1 1 0	Blo BS 2 1 1 0 0 0 3	0 0 0 0 1 0 0 0 0 0 0 0	+/- -9 1 -2 14 18 16 29	2 nd	FG% 3PT% FT% FG% 3PT% FT% FG% 3PT%	13-32 2-16 2-4 19-38 5-13 13-17	40.6% 12.5% 50% 50.0% 38.5% 76.5%
NO. N 10 D 11 C 1 J 4 D 5 C 0 V 6 R 20 D	lame Daimion Collir Corey Chest Iordan Sears Dji Bailey Cam Carter /yctorius Mille Robert Miller I Derek Fountai	F G G er III in	Min 18:01 22:27 26:57 27:26 32:48 23:24 18:17 11:10	FG M-A 4-8 6-7 2-10 5-12 5-11 6-10 1-1 1-1	3P M-A 0-1 0-0 0-5 1-4 2-5 3-6 0-0 0-0 0-0	M-A 0-1 0-4 6-7 1-1 2-2 2-2 2-2 2-2 0-0	OR 1 6 0 5 1 0 0 0 1	DR T 1 2 2 10 5 7 1	от 2 10 2 7 11 5 7 2	PF FI 3 1 2 2 2 4 1 1 0 7 1 1 5 1 0 0	TP 8 12 10 12 14 17 4 2	AS 1 1 0 3 2 1 1 0 0	TO 2 2 3 3 0 1	ST 0 1 1 1 1 0 0	Blo BS 2 1 1 0 0 0 3 1	0 0 0 0 0 0 1 0 0 0 0 0 0 0	+/- 9 1 2 14 18 16 29 1	2 nd	FG% 3PT% FT% FG% 3PT% FT%	13-32 2-16 2-4 19-38 5-13 13-17 32-70	40.6% 12.5% 50% 50.0% 38.5% 76.5% 45.7%
NO. N 10 D 11 C 1 J 4 D 5 C 0 V 6 R 20 D 3 C	Jame Daimion Collir Corey Chest Iordan Sears Dji Bailey Cam Carter /yctorius Mille Robert Miller I Robert Miller I Derek Fountai	F G G er III in	Min 18:01 22:27 26:57 27:26 32:48 23:24 18:17 11:10 18:13	FG M-A 4-8 6-7 2-10 5-12 5-11 6-10 1-1 1-1 2-10	3P M-A 0-1 0-0 0-5 1-4 2-5 3-6 0-0 0-0 1-8	M-A 0-1 0-4 6-7 1-1 2-2 2-2 2-2 2-2 2-2 0-0 2-2	OR 1 6 0 5 1 0 0 1 0	DR T 1 2 2 10 5 7 1 1	от 2 10 2 7 11 5 7 2 1	PF FI 3 1 2 2 2 4 1 1 0 7 1 1 5 1 0 0 1 1	TP 8 12 10 12 14 17 4 2 7	AS 1 1 0 3 2 2 1 0 5	TO 2 2 2 3 3 0 1 0	ST 0 1 1 1 1 0 0 1	Blo BS 2 1 1 0 0 3 1 0	DCks BA 0 0 0 1 0 0 0 0 0 0 0 0 0	+/- -9 1 -2 14 18 16 29 1 16	2 nd	FG% 3PT% FT% 3PT% FT% FG% 3PT% 5T%	13-32 2-16 2-4 19-38 5-13 13-17 32-70 7-29 15-21	40.6% 12.5% 50% 50.0% 38.5% 76.5% 45.7% 24.1%
NO. N 10 D 11 C 1 J 4 D 5 C 0 V 6 R 20 D 3 C 14 T	Jame Daimion Collin Corey Chest Jij Balley Dam Carter Vyctorius Mille Robert Miller 1 Derek Fountai Curtis Givens Trace Young	F G G er III in	Min 18:01 22:27 26:57 27:26 32:48 23:24 18:17 11:10 18:13 00:38	FG M-A 4-8 6-7 2-10 5-12 5-11 6-10 1-1 1-1 2-10 0-0	3P M-A 0-1 0-0 0-5 1-4 2-5 3-6 0-0 0-0 1-8 0-0	M-A 0-1 0-4 6-7 1-1 2-2 2-2 2-2 2-2 0-0	OR 1 6 0 5 1 0 0 1 0 0 0	DR T 1 4 2 2 10 5 7 1 1 0	ot 2 10 2 7 11 5 7 2 1 0	PF FI 3 1 2 2 2 4 1 1 0 7 1 1 5 1 0 0 1 1 0 0	TP 8 12 10 12 14 17 4 2 7 0	AS 1 1 0 3 2 2 1 0 5 0	TO 2 2 3 3 0 1 0	ST 0 1 1 1 1 0 0 1 0	Blo BS 2 1 1 0 0 3 1 0 0 0	0 0 0 0 0 0 0 0 0 0 0 0 0 0	+/- -9 1 -2 14 18 16 29 1 16 -2	2 nd	FG% 3PT% FT% 3PT% FT% FG% 3PT% 5T%	13-32 2-16 2-4 19-38 5-13 13-17 32-70 7-29 15-21	40.6% 12.5% 50% 50.0% 38.5% 76.5% 45.7% 24.1% 71.4%
NO. N 10 D 11 C 1 J 4 D 5 C 0 V 6 R 20 D 3 C 14 T	Jame Daimion Collir Corey Chest Iordan Sears Dji Bailey Cam Carter /yctorius Mille Robert Miller I Robert Miller I Derek Fountai	F G G er III in	Min 18:01 22:27 26:57 27:26 32:48 23:24 18:17 11:10 18:13	FG M-A 4-8 6-7 2-10 5-12 5-11 6-10 1-1 1-1 2-10	3P M-A 0-1 0-0 0-5 1-4 2-5 3-6 0-0 0-0 1-8	M-A 0-1 0-4 6-7 1-1 2-2 2-2 2-2 2-2 2-2 0-0 2-2	OR 1 6 0 5 1 0 0 1 0	DR T 1 4 2 2 10 5 7 1 1 0	от 2 10 2 7 11 5 7 2 1	PF FI 3 1 2 2 2 4 1 1 0 7 1 1 5 1 0 0 1 1	TP 8 12 10 12 14 17 4 2 7 0 0 0	AS 1 1 0 3 2 2 1 0 5	TO 2 2 2 3 3 0 1 0	ST 0 1 1 1 1 0 0 1	Blo BS 2 1 1 0 0 3 1 0	DCks BA 0 0 0 1 0 0 0 0 0 0 0 0 0	+/- -9 1 -2 14 18 16 29 1 16	2 nd	FG% 3PT% FT% 3PT% FT% FG% 3PT% 5T%	13-32 2-16 2-4 19-38 5-13 13-17 32-70 7-29 15-21	40.6% 12.5% 50.0% 38.5% 76.5% 45.7% 24.1% 71.4%
NO. N 10 D 11 C 1 J 4 D 5 C 0 V 6 R 20 D 3 C 14 T 25 A	Jame Daimion Collin Corey Chest Jij Balley Dam Carter Vyctorius Mille Robert Miller 1 Derek Fountai Curtis Givens Trace Young	F G G er III in	Min 18:01 22:27 26:57 27:26 32:48 23:24 18:17 11:10 18:13 00:38	FG M-A 4-8 6-7 2-10 5-12 5-11 6-10 1-1 1-1 2-10 0-0	3P M-A 0-1 0-0 0-5 1-4 2-5 3-6 0-0 0-0 1-8 0-0	M-A 0-1 0-4 6-7 1-1 2-2 2-2 2-2 2-2 0-0 2-2 0-0	OR 1 6 0 5 1 0 0 1 0 0 0	DR T 1 2 2 10 5 7 1 1 0 0	от 2 10 2 7 11 5 7 2 1 0	PF FI 3 1 2 2 2 4 1 1 0 7 1 1 5 1 0 0 1 1 0 0	TP 8 12 10 12 14 17 4 2 7 0	AS 1 1 0 3 2 2 1 0 5 0	TO 2 2 3 3 0 1 0	ST 0 1 1 1 1 0 0 1 0	Blo BS 2 1 1 0 0 3 1 0 0 0	0 0 0 0 0 0 0 0 0 0 0 0 0 0	+/- -9 1 -2 14 18 16 29 1 16 -2	2 nd	FG% 3PT% FT% 3PT% FT% FG% 3PT% 5T%	13-32 2-16 2-4 19-38 5-13 13-17 32-70 7-29 15-21	40.6% 12.5% 50.0% 38.5% 76.5% 45.7% 24.1% 71.4%
NO. N 10 D 11 C 1 J 4 D 5 C 0 V 6 R 20 D 3 C 14 T 25 A Team	Jame Daimion Collin Corey Chest Iordan Sears Dji Bailey Dam Carter Vyctorius Miller Asobert Miller I Derek Fountai Durtis Givens Trace Young Idam Benhay	F G G er III in	Min 18:01 22:27 26:57 27:26 32:48 23:24 18:17 11:10 18:13 00:38	FG M-A 4-8 6-7 2-10 5-12 5-11 6-10 1-1 1-1 2-10 0-0	3P M-A 0-1 0-0 0-5 1-4 2-5 3-6 0-0 0-0 1-8 0-0	M-A 0-1 0-4 6-7 1-1 2-2 2-2 2-2 2-2 0-0 2-2 0-0	оя 1 6 0 5 1 0 0 0 1 0 0 0 0 3	DR T 1 2 2 10 5 7 1 1 0 0 0	от 2 10 2 7 11 5 7 2 1 0 0 3	PF FI 3 1 2 2 2 4 1 1 0 7 1 1 5 1 0 0 1 1 0 0	TP 8 12 10 12 14 17 4 2 7 0 0 0 0	AS 1 1 0 3 2 2 1 0 5 0	TO 2 2 3 3 0 1 0 0 0 0	ST 0 1 1 1 1 0 0 1 0	Blo BS 2 1 1 0 0 3 1 0 0 0	0 0 0 0 0 0 0 0 0 0 0 0 0 0	+/- -9 1 -2 14 18 16 29 1 16 -2	2 nd	FG% 3PT% FT% 3PT% FT% FG% 3PT% 5T%	13-32 2-16 2-4 19-38 5-13 13-17 32-70 7-29 15-21	40.6% 12.5% 50.0% 38.5% 76.5% 45.7% 24.1% 71.4%
NO. N 10 D 11 C 1 J 4 D 5 C 0 V 6 R 20 D 3 C 14 T 25 A Team	Jame Daimion Collin Corey Chest Iordan Sears Dji Bailey Dam Carter Vyctorius Miller Asobert Miller I Derek Fountai Durtis Givens Trace Young Idam Benhay	F G G er III in	Min 18:01 22:27 26:57 27:26 32:48 23:24 18:17 11:10 18:13 00:38	FG M-A 4-8 6-7 2-10 5-12 5-11 6-10 1-1 1-1 2-10 0-0 0-0 0-0	3P M-A 0-1 0-0 0-5 1-4 2-5 3-6 0-0 0-0 1-8 0-0 0-0 0-0	M-A 0-1 0-4 6-7 1-1 2-2 2-2 2-2 2-2 0-0 2-2 0-0 2-2 0-0 0-0	оя 1 6 0 5 1 0 0 0 1 0 0 0 0 3	DR T 1 2 2 10 5 7 1 1 0 0 0	от 2 10 2 7 11 5 7 2 1 0 0 3	PF FI 3 1 2 2 2 4 1 1 0 7 1 1 5 1 0 0 1 1 0 0 0 0	TP 8 12 10 12 14 17 4 2 7 0 0 0 0	AS 1 1 1 0 3 2 2 1 0 5 0 0 15	TO 2 2 2 3 3 0 1 0 0 0 0 0 1 3	ST 0 1 1 1 1 1 0 0 1 0 0 5	Blo BS 2 1 1 0 0 0 3 1 0 0 0 0 0 8	Docks BA 0 0 0 1 0 0 0 0 0 0 0 0 0 0 0 0 1	+/- -9 1 -2 14 18 16 29 1 16 -2 2	2 nd	FG% 3PT% FT% 3PT% FT% FG% 3PT% 5T%	13-32 2-16 2-4 19-38 5-13 13-17 32-70 7-29 15-21	40.6% 12.5% 50.0% 38.5% 76.5% 45.7% 24.1% 71.4%
NO. N 10 D 11 C 1 J 4 D 5 C 0 V 6 R 20 D 3 C 14 T 25 A Team	Jame Daimion Collin Corey Chest Iordan Sears Dji Bailey Dam Carter Vyctorius Miller Asobert Miller I Derek Fountai Durtis Givens Trace Young Idam Benhay	F G G er III in III voune	Min 18:01 22:27 26:57 27:26 32:48 23:24 18:17 11:10 18:13 00:38 00:38 00:38	FG M-A 4-8 6-7 2-10 5-12 5-11 6-10 1-1 1-1 2-10 0-0 0-0 0-0 32-70	3P M-A 0-1 0-0 0-5 1-4 2-5 3-6 0-0 0-0 1-8 0-0 0-0 1-8 0-0 0-0 7-29	M-A 0-1 0-4 6-7 1-1 2-2 2-2 2-2 2-2 2-2 0-0 2-2 0-0 2-2 0-0 0-0	OR 1 6 0 5 1 0 0 1 0 0 0 0 3 17	DR T 1 4 2 2 10 5 7 1 1 0 0 0 0 33 5 1 1 0 0 0 0 0 0 0 0 0 0 0 0 0	от 2 10 2 7 11 5 5 7 2 1 1 0 0 0 3 50	PF FC 3 1 2 2 2 4 1 1 0 7 1 1 5 1 0 0 1 1 0 0 1 1 0 0 1 1 0 0 1 1 1 1 0 0 15 18	TP 8 12 10 12 14 17 4 2 7 0 0 0 0 8	AS 1 1 1 0 3 2 2 1 0 5 0 0 15 Te	TO 2 2 2 3 3 0 1 0 0 0 0 13 chn	ST 0 1 1 1 1 1 0 0 1 0 0 5 ical	Blc BS 2 1 1 0 0 0 3 1 0 0 0 0 8 Foul	Docks BA 0 0 0 1 0 0 0 0 0 0 0 0 0 0 0 1 1 1 5::N	+/ 9 1 2 14 18 16 29 1 16 -2 2	2 nd	FG% 3PT% FT% 3PT% FT% FG% 3PT% 5T%	13-32 2-16 2-4 19-38 5-13 13-17 32-70 7-29 15-21	40.6% 12.5% 50.0% 38.5% 76.5% 45.7% 24.1% 71.4%
NO. N 10 D 11 C 4 D 5 C 0 V 6 R 20 D 3 C 14 T 25 A Team Totals	Jame Daimion Collin Corey Chest Iordan Sears Dji Bailey Dam Carter Vyctorius Miller Asobert Miller I Derek Fountai Durtis Givens Trace Young Idam Benhay	F G G er III in III roune	Min 18:01 22:27 26:57 27:26 32:48 23:24 18:17 11:10 18:13 00:38 00:38 00:38	FG M-A 4-8 6-7 2-10 5-12 5-11 6-10 1-1 1-1 2-10 0-0 0-0 0-0 32-70	3P M-A 0-1 0-0 0-5 1-4 2-5 3-6 0-0 0-0 1-8 0-0 0-0 1-8 0-0 0-0 1-8 0-0 0-0 1-8 0-0 0-0 1-8 0-0 0-0 1-8 0-0 0-0 1-8 0-0 0-0 1-8 0-0 0-0 1-8 0-0 0-0 0-0 1-4 1-4 1-4 1-4 0-0 0-0 0-0 1-4 1-4 1-4 0-0 0-0 0-0 0-0 1-4 1-4 1-4 0-0 0-0 0-0 1-4 1-4 1-4 1-4 0-0 0-0 1-8 0-0 0-0 1-8 0-0 0-0 1-8 0-0 0-0 1-8 0-0 0-0 1-8 0-0 0-0 1-8 0-0 0-0 1-8 0-0 0-0 1-8 0-0 0-0 0-0 1-8 0-0 0-0 0-0 1-8 0-0 0-0 0-0 1-8 0-0 0-0 0-0 1-8 0-0 0-0 0-0 1-8 0-0 0-0 0-0 1-8 0-0 0-0 0-0 1-8 0-0 0-0 0-0 1-8 0-0 0-0 1-8 0-0 0-0 1-8 0-0 0-0 1-8 0-0 0-0 1-8 0-0 0-0 1-8 0-0 0-0 1-8 0-0 0-0 1-8 0-0 0-0 1-8 0-0 1-8 0-0 1-8 0-0 1-8 0-0 1-8 1-8 1-8 1-8 1-8 1-8 1-8 1-8	M-A 0-1 0-4 6-7 1-1 2-2 2-2 2-2 2-2 0-0 2-2 0-0 2-2 0-0 0-0	OR 1 6 0 5 1 0 0 1 0 0 0 0 3 17	DR T 1 2 2 10 5 7 1 1 0 0 0	0T 2 10 2 7 11 5 7 2 1 1 0 0 3 50 0 1 LS	PF FC 3 1 2 2 2 4 1 1 0 7 1 1 5 1 0 0 1 1 0 0 1 1 0 0 1 1 0 0 1 1 1 1 0 0 15 18	TP 8 12 10 12 14 17 4 2 7 0 0 0 0 8	AS 1 1 1 0 3 2 2 1 0 5 0 0 15 Te	TO 0 2 2 2 3 0 1 0 0 0 0 13 Chn	ST 0 1 1 1 1 1 0 0 1 0 0 5 ical	Blo BS 2 1 1 0 0 3 1 0 0 0 0 8 Foul	Docks BA 0 0 0 1 0 0 0 0 0 0 0 0 0 0 0 0 0 0 0	+/ 9 1 2 14 18 16 29 1 16 -2 2	2 nd	FG% 3PT% FT% 3PT% FT% FG% 3PT% 5T%	13-32 2-16 2-4 19-38 5-13 13-17 32-70 7-29 15-21	40.6% 12.5% 50.0% 38.5% 76.5% 45.7% 24.1% 71.4%
NO. N 10 D 11 C 1 J 4 D 5 C 0 V 6 R 20 D 3 C 14 T 25 A Team Totals Bigges	ame Daimion Collin Sorey Chest Ordan Sears Dji Bailey am Carter Yyctorius Milli Darek Founta Darek Founta Dar	F G G er III in III voune	Min 18:01 22:27 26:57 27:26 32:48 23:24 18:17 11:10 18:13 00:38 00:38 00:38 22:20	FG M-A 4-8 6-7 2-10 5-12 5-11 6-10 1-1 1-1 1-1 2-10 0-0 0-0 0-0 32-70 U 9:48)	3P M-A 0-1 0-0 0-5 1-4 2-5 3-6 0-0 0-0 1-8 0-0 0-0 1-8 0-0 0-0 1-8 0-0 0-0 1-8 0-0 0-0 1-8 0-0 0-0 1-8 0-0 0-0 1-8 0-0 0-0 1-8 0-0 0-0 1-8 0-0 0-0 0-0 1-4 1-4 1-4 1-4 0-0 0-0 0-0 1-4 1-4 1-4 0-0 0-0 0-0 0-0 1-4 1-4 1-4 0-0 0-0 0-0 1-4 1-4 1-4 1-4 0-0 0-0 1-8 0-0 0-0 1-8 0-0 0-0 1-8 0-0 0-0 1-8 0-0 0-0 1-8 0-0 0-0 1-8 0-0 0-0 1-8 0-0 0-0 1-8 0-0 0-0 0-0 1-8 0-0 0-0 0-0 1-8 0-0 0-0 0-0 1-8 0-0 0-0 0-0 1-8 0-0 0-0 0-0 1-8 0-0 0-0 0-0 1-8 0-0 0-0 0-0 1-8 0-0 0-0 0-0 1-8 0-0 0-0 1-8 0-0 0-0 1-8 0-0 0-0 1-8 0-0 0-0 1-8 0-0 0-0 1-8 0-0 0-0 1-8 0-0 0-0 1-8 0-0 0-0 1-8 0-0 1-8 0-0 1-8 0-0 1-8 0-0 1-8 1-8 1-8 1-8 1-8 1-8 1-8 1-8	M-A 0-1 0-4 6-7 1-1 2-2 2-2 2-2 0-0 2-2 0-0 2-2 0-0 0-0 0-0	OR 1 6 0 5 1 0 0 1 0 0 0 0 3 17	DR T 1 4 2 2 10 5 7 1 1 0 0 0 33 5 UNC	от 2 10 2 7 11 5 7 2 1 1 0 0 3 3 50 1 1 1 0 0 1 1 1 0 0 1 1 1 1 1 0 1 0	PF FC 3 1 2 2 2 4 1 1 0 7 1 1 5 1 0 0 0 0 1 5 1 1 5 1 8 0 0 1 1 1 1 0 0 0 0 0 0 1 1 1 1	TP 8 12 10 12 14 17 4 2 7 0 0 0 0 886	AS 1 1 1 0 3 2 2 1 0 5 0 0 15 Te d by	TO 2 2 2 3 0 1 0 0 0 13 chn Perie	ST 0 1 1 1 1 0 0 1 0 0 5 ical od S 2nd	Blo BS 2 1 1 0 0 3 1 0 0 0 3 1 0 0 0 8 Foul	Decks BA 0 0 0 1 0 0 0 0 0 0 0 0 0 0 1 1 s::N	+/ 9 1 2 14 18 16 29 1 16 -2 2	2 nd	FG% 3PT% FT% 3PT% FT% FG% 3PT% 5T%	13-32 2-16 2-4 19-38 5-13 13-17 32-70 7-29 15-21	40.6% 12.5% 50.0% 38.5% 76.5% 45.7% 24.1% 71.4%
NO. N 10 D 11 C 1 J- 4 D 5 C 0 V 6 R 20 D 3 C 14 T 25 A Team Totals Biggess Best S	ame Daimion Collin Sorey Chest Ordan Sears Dji Bailey am Carter Yyctorius Milli Darek Founta Darek Founta Dar	F G G er III in .III voune 8 (1 st 16:18)	Min 18:01 22:27 26:57 27:26 32:48 23:24 18:17 11:10 18:13 00:38 00:38 00:38 22:2(2 nd 18(2 nd)	FG M-A 4-8 6-7 2-10 5-12 5-11 6-10 1-1 1-1 1-1 2-10 0-0 0-0 0-0 32-70 U 9:48)	3P M-A 0-1 0-0 0-5 1-4 2-5 3-6 0-0 0-0 1-8 0-0 0-0 7-29 Poin Turn Paini	M-A 0-1 0-4 6-7 1-1 2-2 2-2 2-2 0-0 2-2 0-0 2-2 0-0 0-0 0-0	OR 1 6 0 5 1 0 0 1 0 0 1 0 0 3 17	DR T 1 4 2 2 10 5 7 1 1 0 0 0 0 33 5 7 1 1 0 0 0 8 UNC	0T 2 10 2 7 11 5 7 2 1 0 0 3 50 1 4 4	PF FC 3 1 2 2 4 1 0 7 1 1 5 1 0 0 1 1 0 0 1 1 0 0 15 18 5 1 4 1	TP 8 12 10 12 14 17 4 2 7 0 0 0 0 8	AS 1 1 1 0 3 2 2 1 0 5 0 0 15 Te d by	TO 2 2 2 3 0 1 0 0 0 13 chn Perie	ST 0 1 1 1 1 1 0 0 1 0 0 5 ical	Blo BS 2 1 1 0 0 3 1 0 0 0 0 8 Foul	Decks BA 0 0 0 1 0 0 0 0 0 0 0 0 0 0 1 1 s::N	+/ 9 1 2 14 18 16 29 1 16 -2 2	2 nd	FG% 3PT% FT% 3PT% FT% FG% 3PT% 5T%	13-32 2-16 2-4 19-38 5-13 13-17 32-70 7-29 15-21	40.6% 12.5% 50.0% 38.5% 76.5% 45.7% 24.1% 71.4%
11 C 1 J 4 D 5 C 0 V 6 R 20 D 3 C 14 T 25 A Team Totals Bigges Best S	lame Daimion Collin Corey Chest Jordan Sears Jij Bailey Jam Carter Ayctorius Millita Joerk Fountai Darek Fountai Darek Fountai Darek Fountai Darek Fountai Darek Fountai Stelead Scoring Run Changes	F G G G er III in III voune 8 (1 st 16:18) 11(1 st 16:18)	Min 18:01 22:27 26:57 27:26 32:48 23:24 18:17 11:10 18:13 00:38 00:38 LS 22 (2 nd 18(2 nd	FG M-A 4-8 6-7 2-10 5-12 5-11 6-10 1-1 1-1 1-1 2-10 0-0 0-0 0-0 32-70 U 9:48)	3P M-A 0-1 0-0 0-5 1-4 2-5 3-6 0-0 0-0 1-8 0-0 0-0 7-29 Poin Turn Paini Seco	M-A 0-1 0-4 6-7 1-1 2-2 2-2 2-2 0-0 2-2 0-0 2-2 0-0 0-0 15-21 ts from overs	OR 1 6 0 5 1 0 0 1 0 0 1 0 0 3 17 17 17 17 17 17 17 17 17 17	DR T 1 4 2 2 2 10 5 7 1 1 0 0 0 0 0 0 0 0 0 0 0 0 0	ot 2 10 2 7 11 5 7 2 1 0 0 3 3 50 0 1 4 4 2 2	PF FI 3 1 2 2 4 1 0 7 1 1 5 1 0 0 0 0 15 18 15 18 0 0 0 0	TP 8 12 10 12 14 17 4 2 7 0 0 0 0 886	AS 1 1 1 0 3 2 2 1 0 5 0 0 15 Te d by 2 2	TO 0 2 2 3 0 1 0 0 0 13 cchn Peria Peria	ST 0 1 1 1 1 0 0 1 0 0 5 ical od S 2nd	Blo BS 2 1 1 0 0 3 1 0 0 0 3 1 0 0 0 8 Foul	BA 0	+/ 9 1 2 14 18 16 29 1 16 -2 2	2 nd	FG% 3PT% FT% 3PT% FT% FG% 3PT% 5T%	13-32 2-16 2-4 19-38 5-13 13-17 32-70 7-29 15-21	40.6% 12.5% 50.0% 38.5% 76.5% 45.7% 24.1% 71.4%

C	aa						Mi	ssis Iaravic	sketba sipp h Asse -25 Me	i Va mbly	I. at Cente	t LSI ar, Bate	J	ige		Officia	alis: Pa	at Adam	s, Vladimir Voya	Game I Atter	Time: 6:0 Duration: ndance: 8 Anthony E
Missi	ssippi Val 45		Re	cord: 2			_			_		_		_	_			_			
				FG	3P	FT		bour		Fou		тр	AS	то	ST	Blo		+/-		ng By Pe	
	Name		Min	M-A	M-A	M-A	OR		тот		FD					BS	BA		1 st FG%	6-24	25.0
15	Alvin Stredic	F		4-12		0-0	0	3	3	2	1	8	0	3	0	0	0	-55	3PT%	1-5	20.0
	Darrion Salery			3-6	1-3	0-0	0	1	1	2	1	7	0	2	0	0	0	-39	FT%	0-0	0
0	Arthur Tate	G		2-5	0-2	0-0	0	0	0	0	0	4	0	3	1	0	0	-26	2 nd FG%	12-31	38.7
3	Donovan San			2-10		0-0	0	3	3	0	3	4	5	2	1	0	3	-58	3PT%	4-11	36.4
14	George Ivory	III G		0-1	0-0	0-0	1	2	3	0	0	0	0	0	0	0	0	-24	FT%	4-4	100
1	Antonio Sisk		19:37	0-4	0-1	0-0	0	1	1	1	0	0	0	0	1	1	1	-36	GM FG%	18-55	32.7
11	Markell Petro		09:35	0-3	0-1	2-2	0	1	1	0	1	2	0	1	1	0	1	-5	3PT%	5-16	31,3
25	Daniel Umoh		02:50	0-0	0-0	0-0	0	1	1	2	0	0	0	0	0	0	0	-6	FT%	4-4	100.0
10	Greg Moore		08:14	1-5	1-3	0-0	0	1	1	2	1	3	0	0	1	0	1	-18	Dead	Ball Rebo	ounds: *
35	Johnathan Pa	ce	18:54	1-1	0-0	2-2	1	0	1	1	1	4	0	1	0	0	0	-22			
21	Jair Horton		17:40	2-5	2-2	0-0	0	1	1	0	1	6	0	2	0	0	0	-19			
12	Kenda Parke	r	13:53	3-3	1-1	0-0	0	3	3	2	0	7	0	1	0	0	0	-17			
Tear	n						2	1	3			0		2							
Tota	is			18-55	5 5-16	4-4	4	18	22	12	9	45	5	17	5	1	6	-65			
.su-	110		Re	cord: 1 FG	1-2 3P	FT	B	ebou	unds	Fo	ouls	70		170	CT	Blo	ocks		Shooti	ng By Pe	eriod
	Name		Re			FT M-A			unds тот		ouls FD	тр	AS	то	ST	Blo	DCKS BA	+/-	Shooti 1 st FG%	ng By Pe 23-38	
		ns F	Min	FG	3P		0	RDR				TP	AS	TO	ST			+/-			60.5
	Name	ns F F	Min 17:32	FG M⊧A	3P M-A	14-1	0	R DR	тот	PF	FD					BS	BA		1 st FG%	23-38	60.5 36.8
NO. 10	Name Daimion Collir	F	Min 17:32 17:55 21:21	FG M-A 6-7	3P M-A 0-0	M-A 3-4	01 1 5	R DR 1 3	тот 6	PF 1	FD 3 1 0	15 8 15	1	1	2 1 2	BS 1	ВА 0	30	1 st FG% 3PT%	23-38 7-19	60.5 36.8 40
NO. 10 11	Name Daimion Collir Corey Chest	F G G	Min 17:32 17:55 21:21 25:46	FG M-A 6-7 4-5 6-10 3-4	3P M-A 0-0 0-0	M-A 3-4 0-2	01 1 5 2 1 0 0	R DR 1 3 2	тот 6 4	PF 1 1 1 0	FD 3 1	15 8 15 7	1 3 3 0	1 0 1	2 1 2 2	вs 1 0	ва 0 1 0 0	30 27 41 43	1 st FG% 3PT% FT%	23-38 7-19 2-5	60.5 36.8 40 71.9
NO. 10 11 1	Name Daimion Collir Corey Chest Jordan Sears	F	Min 17:32 17:55 21:21 25:46	FG M-A 6-7 4-5 6-10	3P M-A 0-0 0-0 3-7	M-A 3-4 0-2 0-0	01 5 1 0 0 1	R DR 1 3 2 2	тот 6 4 2	PF 1 1	FD 3 1 0	15 8 15	1 3 3	1 0 1	2 1 2	BS 1 0 0	ва 0 1 0	30 27 41	1 st FG% 3PT% FT% 2 nd FG%	23-38 7-19 2-5 23-32	60.5 36.8 40 71.9 41.7
NO. 10 11 1 4	Name Daimion Collir Corey Chest Jordan Sears Dji Bailey	F G G G	Min 17:32 17:55 21:21 25:46	FG M-A 6-7 4-5 6-10 3-4	3P M-A 0-0 0-0 3-7 0-1	M-A 3-4 0-2 0-0 1-3	01 5 1 0 0 1 0 0 0 0 0 0 0 0 0 0 0 0 0	R DR 1 3 2 2 1	тот 6 4 2 3	PF 1 1 1 0	FD 3 1 0 2	15 8 15 7	1 3 3 0	1 0 1	2 1 2 2	BS 1 0 0 0	ва 0 1 0 0	30 27 41 43	1 st FG% 3PT% FT% 2 nd FG% 3PT%	23-38 7-19 2-5 23-32 5-12	60.5 36.8 40 71.9 41.7 57.1
NO. 10 11 1 4 5	Name Daimion Collir Corey Chest Jordan Sears Dji Bailey Cam Carter	F G G G	Min 17:32 17:55 21:21 25:46 20:32	FG M-A 6-7 4-5 6-10 3-4 9-14	3P M-A 0-0 0-0 3-7 0-1 5-9	M-A 3-4 0-2 0-0 1-3 0-0	 ol ol 5 1 0 0 0 0 0 1 	R DR 1 3 2 2 1 4	тот 6 4 2 3 1	PF 1 1 1 0 1	FD 3 1 0 2 1	15 8 15 7 23	1 3 3 0 7	1 0 1 1 0	2 1 2 2 1	BS 1 0 0 0 1	BA 0 1 0 0 0	30 27 41 43 37	1 st FG% 3PT% FT% 2 nd FG% 3PT% FT%	23-38 7-19 2-5 23-32 5-12 4-7	60.5 36.8 40 71.9 41.7 57.1 65.7
NO. 10 11 1 4 5 0	Name Daimion Collir Corey Chest Jordan Sears Dji Bailey Cam Carter Vyctorius Mille	F G G er	Min 17:32 17:55 21:21 25:46 20:32 23:20	FG M-A 6-7 4-5 6-10 3-4 9-14 9-13	3P M-A 0-0 0-0 3-7 0-1 5-9 2-5	M-M 3-4 0-2 0-0 1-3 0-0 0-0	01 52 1 0 0 1 0 0 1 1	R DR 1 3 2 2 1 4 5	тот 6 4 2 3 1 5	PF 1 1 1 0 1 0 0	FD 3 1 0 2 1 1	15 8 15 7 23 20	1 3 0 7 4 1 2	1 1 1 0 1 0 0	2 1 2 2 1 1	BS 1 0 0 1 1 2	BA 0 1 0 0 0 0	30 27 41 43 37 48	1 st FG% 3PT% FT% 2 nd FG% 3PT% FT% GM FG%	23-38 7-19 2-5 23-32 5-12 4-7 46-70	60.5 36.8 40 71.9 41.7 57.1 65.7 38.7
NO. 10 11 1 4 5 0 6	Name Daimion Collir Corey Chest Jordan Sears Dji Bailey Cam Carter Vyctorius Mille Robert Miller	F G G er III III	Min 17:32 17:55 21:21 25:46 20:32 23:20 17:16	FG M-A 6-7 4-5 6-10 3-4 9-14 9-13 2-2	3P M-A 0-0 3-7 0-1 5-9 2-5 0-0	M-M 3-4 0-2 0-0 1-3 0-0 0-0 0-0	 oi oi 5 1 0 0 0 1 0 1 1 1 0 1 0 	R DR 1 3 2 2 1 4 5 3	тот 6 4 2 3 1 5 6	PF 1 1 1 1 1 0 1 0 1 1 0 1 1 1 1 1 1 1 1	FD 3 1 0 2 1 1 1 1	15 8 15 7 23 20 4	1 3 0 7 4 1	1 1 1 0 1 1 0	2 1 2 1 1 1 0	BS 1 0 0 1 2 2	BA 0 1 0 0 0 0 0	30 27 41 43 37 48 33	1 st FG% 3PT% FT% 2 nd FG% 3PT% FT% GM FG% 3PT% FT%	23-38 7-19 2-5 23-32 5-12 4-7 46-70 12-31	60.5 36.8 40 71.9 41.7 57.1 65.7 38.7 50.0
NO. 10 11 1 4 5 0 6 3	Name Daimion Collir Corey Chest Jordan Sears Dji Bailey Cam Carter Vyctorius Miller Robert Miller I Curtis Givens	F G G er III III	Min 17:32 17:55 21:21 25:46 20:32 23:20 17:16 22:37	FG M-A 6-7 4-5 6-10 3-4 9-14 9-13 2-2 1-5	3P M-A 0-0 0-0 3-7 0-1 5-9 2-5 0-0 1-5	M-/ 3-4 0-2 0-0 1-3 0-0 0-0 0-0 0-1 2-2	 ol ol 5 1 0 0 1 0 1 1 0 1 1 0 1 	R DR 1 3 2 2 1 4 5 3 4	тот 6 4 2 3 1 5 6 3 5 5 1	PF 1 1 1 0 1 0 1 1 2	FD 3 1 0 2 1 1 1 1 2	15 8 15 7 23 20 4 5	1 3 0 7 4 1 2	1 1 1 0 1 0 0	2 1 2 1 1 1 0 0	BS 1 0 0 1 2 2 0	BA 0 1 0 0 0 0 0 0 0 0	30 27 41 43 37 48 33 35	1 st FG% 3PT% FT% 2 nd FG% 3PT% FT% GM FG% 3PT% FT%	23-38 7-19 2-5 23-32 5-12 4-7 46-70 12-31 6-12	60.5 36.8 40 71.9 41.7 57.1 65.7 38.7 50.0
NO. 10 11 1 4 5 0 6 3 20	Name Daimion Collin Corey Chest Jordan Sears Dji Bailey Cam Carter Vyctorius Miller Courtis Givens Derek Founta	F G G F III III III	Min 17:32 17:55 21:21 25:46 20:32 23:20 17:16 22:37 19:12	FG M-A 6-7 4-5 6-10 3-4 9-14 9-13 2-2 1-5 3-5	3P M-A 0-0 3-7 0-1 5-9 2-5 0-0 1-5 1-2	M-A 3-4 0-2 0-0 1-3 0-0 0-0 0-1 2-2 0-0	4 5 2 1 0 0 8 1 0 0 1 1 2 0 0 1 1 2 0 0 1 0 0	R DR 1 3 2 2 1 4 5 3 4 1 1	TOT 6 4 2 3 1 5 6 3 5	PF 1 1 1 0 1 0 1 2 1 1 2 1 1 1 1 1 1 1 1 1	FD 3 1 2 1 1 1 2 0	15 8 15 7 23 20 4 5 7	1 3 0 7 4 1 2 2	1 1 1 0 1 1 0 0 2	2 1 2 1 1 1 0 0 1	BS 1 0 0 1 2 2 0 0 0	BA 0 0 0 0 0 0 0 0 0 0	30 27 41 43 37 48 33 35 27	1 st FG% 3PT% FT% 2 nd FG% 3PT% FT% GM FG% 3PT% FT%	23-38 7-19 2-5 23-32 5-12 4-7 46-70 12-31 6-12	60.5 36.8 40 71.9 41.7 57.1 65.7 38.7 50.0
NO. 10 11 1 4 5 0 6 3 20 7	Name Daimion Collin Corey Chest Jordan Sears Dij Bailey Cam Carter Vyctorius Miller Robert Miller I Curtis Givens Derek Founta Noah Boyde	F G G F III III III	Min 17:32 17:55 21:21 25:46 20:32 23:20 17:16 22:37 19:12 05:12	FG M-A 6-7 4-5 6-10 3-4 9-14 9-13 2-2 1-5 3-5 3-3	3P M-A 0-0 0-0 3-7 0-1 5-9 2-5 0-0 1-5 1-2 0-0	M- 3-4 0-2 0-0 1-3 0-0 0-0 0-1 2-2 0-0 0-0 0-0	OI 4 5 2 1 0 0 8 1 0 0 1 1 2 0 0 1 1 1 2 0 0 1 0 0 0 0	R DR 1 3 2 2 1 4 5 3 4 1 2 2 1 1 4 5 3 4 1 2 2 1 2 1 2 1 2 1 2 1 2 1 2 2 1 1 2 2 1 1 2 1 2 1 2 2 1 1 2 1 2 1 2 1 2 1 2 1 2 1 2 2 1 2 1 1 2 1 1 2 1 2 1 1 2 1 2 1 2 1 1 2 1 2 1 1 2 1 2 1 1 2 1 2 1 1 2 1 1 1 2 1 1 1 1 2 1	тот 6 4 2 3 1 5 6 3 5 5 1	PF 1 1 1 0 1 0 1 2 1 1 1 1 2 1 1 1 1 1 1 1	FD 3 1 2 1 1 1 2 0 0 0	15 8 15 7 23 20 4 5 7 6	1 3 0 7 4 1 2 2 0	1 0 1 1 0 1 0 2 0 2	2 1 2 1 1 1 0 0 1 0	BS 1 0 0 1 2 0 0 0 0 0 0	BA 0 1 0 0 0 0 0 0 0 0 0 0 0 0	30 27 41 43 37 48 33 35 27 2	1 st FG% 3PT% FT% 2 nd FG% 3PT% FT% GM FG% 3PT% FT%	23-38 7-19 2-5 23-32 5-12 4-7 46-70 12-31 6-12	60.5 36.8 40 71.9 41.7 57.1 65.7 38.7 50.0
NO. 10 11 1 4 5 0 6 3 20 7 2	Name Daimion Collin Corey Chest Jordan Sears Dji Bailey Cam Carter Vyctorius Miller Gurtis Givens Derek Founta Noah Boyde Mike Williams	F G G F III III in	Min 17:32 17:55 21:21 25:46 20:32 23:20 17:16 22:37 19:12 05:12 04:15	FG M-A 6-7 4-5 6-10 3-4 9-14 9-13 2-2 1-5 3-5 3-3 0-1	3P M-A 0-0 0-0 3-7 0-1 5-9 2-5 0-0 1-5 1-2 0-0 0-1	M-7 3-4 0-2 0-0 1-3 0-0 0-0 0-0 0-0 0-0 0-0 0-0 0-0	Image: one of the original content of the original cont	R DR 1 3 2 2 1 4 5 3 4 1 2 0	TOT 6 4 2 3 1 5 6 3 5 1 2	PF 1 1 1 0 1 0 1 2 1 1 1 0 0 0 1 0 0 0 0 0	FD 3 1 2 1 1 1 2 0 0 0 0	15 8 15 7 23 20 4 5 7 6 0	1 3 0 7 4 1 2 2 0 2	1 1 1 0 1 0 2 0 0 0	2 1 2 1 1 0 0 1 0 0 0	BS 1 0 0 1 2 2 0 0 0 0 0 0 0 0	BA 0 1 0 0 0 0 0 0 0 0 0 0 0 0 0 0	30 27 41 43 37 48 33 35 27 2 2 2	1 st FG% 3PT% FT% 2 nd FG% 3PT% FT% GM FG% 3PT% FT%	23-38 7-19 2-5 23-32 5-12 4-7 46-70 12-31 6-12	60.5 36.8 40 71.9 41.7 57.1 65.7 38.7 50.0
NO. 10 11 1 4 5 0 6 3 20 7 2 14	Name Daimion Collir Corey Chest Jordan Sears Dji Bailey Cam Carter Vyctorius Mille Robert Miller I Curtis Givens Derek Founta Noah Boyde Mike Williams Trace Young Adam Benhay	F G G F III III in	Min 17:32 17:55 21:21 25:46 20:32 23:20 17:16 22:37 19:12 05:12 04:15 02:31	FG M-A 6-7 4-5 6-10 3-4 9-14 9-13 2-2 1-5 3-5 3-3 0-1 0-1	3P M-A 0-0 3-7 0-1 5-9 2-5 0-0 1-5 1-2 0-0 0-1 0-1	M-A 3-4 0-2 0-0 1-3 0-0 0-0 0-0 0-0 0-0 0-0 0-0 0-0 0-0	Image: one of the original content of the original cont	R DR 1 3 2 2 1 4 5 3 4 1 2 0 1	TOT 6 4 2 3 1 5 6 3 5 1 2 0	PF 1 1 1 1 0 1 1 0 1 2 1 1 0 0 0 0 0 0 0 0	FD 3 1 0 2 1 1 1 1 2 0 0 0 0 0 1	15 8 15 7 23 20 4 5 7 6 0 0	1 3 0 7 4 1 2 2 0 2 1	1 1 1 0 1 0 2 0 0 0 0 0	2 1 2 1 1 0 0 1 0 0 0 0 0	BS 1 0 0 1 2 2 0 0 0 0 0 0 0 0 0 0 0 0 0	BA 0 1 0 0 0 0 0 0 0 0 0 0 0 0 0 0 0 0 0	30 27 41 43 37 48 33 35 27 2 2 2 2 0	1 st FG% 3PT% FT% 2 nd FG% 3PT% FT% GM FG% 3PT% FT%	23-38 7-19 2-5 23-32 5-12 4-7 46-70 12-31 6-12	60.5 36.8 40 71.9 41.7 57.1 65.7 38.7 50.0
NO. 10 11 1 4 5 0 6 3 20 7 2 14 25	Name Daimion Collin Corey Chest Jordan Sears Dji Bailey Cam Carter Vyctorius Miller Cortis Givens Derek Founta Noah Boyde Mike Williams Trace Young Adam Benhay	F G G F III III in	Min 17:32 17:55 21:21 25:46 20:32 23:20 17:16 22:37 19:12 05:12 04:15 02:31	FG M-A 6-7 4-5 6-10 3-4 9-14 9-13 2-2 1-5 3-5 3-3 0-1 0-1 0-0	3P M-A 0-0 3-7 0-1 5-9 2-5 0-0 1-5 1-2 0-0 0-1 0-1	M-M 3-4 0-2 0-0 1-3 0-0 0-0 0-0 0-0 0-0 0-0 0-0 0-0	Image: 1 OI Image: 1 5 Image: 1 5 Image: 1 1 Image: 1 1 <	R DR 1 3 2 2 1 4 5 3 4 1 2 0 1	ToT 6 4 2 3 1 5 6 3 5 1 2 0 1 2	PF 1 1 1 1 1 0 1 1 2 1 1 0 0 0 0 0 0 0 0 0	FD 3 1 0 2 1 1 1 1 2 0 0 0 0 0 1	15 8 15 7 23 20 4 5 7 6 0 0 0	1 3 0 7 4 1 2 2 0 2 1	1 0 1 0 1 0 2 0 0 0 0 0 0 0	2 1 2 1 1 0 0 1 0 0 0 0 0	BS 1 0 0 1 2 2 0 0 0 0 0 0 0 0 0 0 0 0	BA 0 1 0 0 0 0 0 0 0 0 0 0 0 0 0 0 0 0 0	30 27 41 43 37 48 33 35 27 2 2 2 2 0	1 st FG% 3PT% FT% 2 nd FG% 3PT% FT% GM FG% 3PT% FT%	23-38 7-19 2-5 23-32 5-12 4-7 46-70 12-31 6-12	60.5 36.8 40 71.9 41.7 57.1 65.7 38.7 50.0
NO. 10 11 1 4 5 0 6 3 20 7 2 14 25 Tear	Name Daimion Collin Corey Chest Jordan Sears Dji Bailey Cam Carter Vyctorius Miller Cortis Givens Derek Founta Noah Boyde Mike Williams Trace Young Adam Benhay	F G G er III III in : III : III	Min 17:32 17:55 21:21 25:46 20:32 23:20 17:16 22:37 19:12 05:12 04:15 02:31 02:31	FG M-A 6-7 4-5 6-10 3-4 9-14 9-13 2-2 1-5 3-5 3-3 0-1 0-1 0-0 46-70	3P M-A 0-0 3-7 0-1 5-9 2-5 0-0 1-5 1-2 0-0 0-1 0-1 0-1 0-0	M-M 3-4 0-2 0-0 1-3 0-0 0-0 0-0 0-0 0-0 0-0 0-0 0-0	Image: 1 OI Image: 1 5 Image: 1 5 Image: 1 1 Image: 1 1 <	R DR 1 3 2 2 1 4 5 3 4 1 2 1 4 5 1 1 2 2 1 1 4 5 1 1 2 2 1 1 4 5 1 1 1 2 2 1 1 1 1 1 2 2 2 1 1 1 1 1 1 1 1 1 1 1 1 1	ToT 6 4 2 3 1 5 6 3 5 1 2 0 1 2	PF 1 1 1 1 1 0 1 1 2 1 1 0 0 0 0 0 0 0 0 0	FD 3 1 0 2 1 1 1 1 2 0 0 0 0 1 0 0	15 8 15 7 23 20 4 5 7 6 0 0 0 0 0	1 3 0 7 4 1 2 2 0 2 1 0 2 2 1 0	1 0 1 1 0 2 0 0 0 0 0 0 0 0 0 0 0 0 0 0	2 1 2 2 1 1 1 0 0 0 0 0 0 0 0 0 0 0 0 0	BS 1 0 0 1 2 2 0 0 0 0 0 0 0 0 0 0 0 0 0 0	BA 0 1 0 0 0 0 0 0 0 0 0 0 0 0 0 0 1	30 27 41 43 37 48 33 35 27 2 2 2 0 0 0	1 st FG% 3PT% FT% 2 nd FG% 3PT% FT% GM FG% 3PT% FT%	23-38 7-19 2-5 23-32 5-12 4-7 46-70 12-31 6-12	60.5 36.8 40 71.9 41.7 57.1 65.7 38.7 50.0
NO. 10 11 1 4 5 0 6 3 20 7 2 14 25 Tear Tota	Name Daimion Collir Corey Chest Jordan Sears Dji Bailey Cam Carter Vyctorius Mill Robert Miller Curtis Givens Derek Founta Noah Boyde Mike Williams Trace Young Adam Benhay n	F G G er III III : III : III : UN : MVS	Min 17:32 17:55 21:21 25:46 20:32 23:20 17:16 22:37 19:12 05:12 04:15 02:31 02:31 02:31	FG M-A 6-7 4-5 6-10 3-4 9-14 9-13 2-2 1-5 3-5 3-3 0-1 0-1 0-0 46-70	3P M-A 0-0 3-7 0-1 5-9 2-5 0-0 1-5 1-2 0-0 0-1 0-1 0-1 0-0	M-A 3-4 0-2 0-1 0-2 0-1 0-2 0-1 2-2 0-1 2-2 0-1 2-2 0-1 2-2 0-1 2-2 0-1 2-2 0-1 0-1 0-1 0-1 0-1 0-1 0-1 0-1	Image: Non-Weight (Non-Weight (R DR 1 3 2 2 1 4 5 3 4 1 2 1 4 5 1 1 2 2 1 1 4 5 1 1 2 2 1 1 4 5 1 1 1 2 2 1 1 1 1 1 2 2 2 1 1 1 1 1 1 1 1 1 1 1 1 1	TOT 6 4 2 3 1 5 6 3 5 5 1 2 0 1 2 0 1 2 41	PF 1 1 1 1 1 0 1 1 2 1 1 0 0 0 0 0 0 0 0 0	FD 3 1 0 2 1 1 1 2 0 0 0 0 1 0 12 12	15 8 15 7 23 20 4 5 7 6 0 0 0 0 0 110	1 3 0 7 4 1 2 2 0 2 1 0 2 1 0 2 6	1 0 1 0 0 0 0 0 0 0 0 0 0 0 0 0 0 0 0 0	2 1 2 1 1 1 0 0 0 0 0 0 0 0 0 0 0 0 0 0	BS 1 0 0 1 2 2 0 0 0 0 0 0 0 0 0 0 0 0 0	BA 0 1 0 0 0 0 0 0 0 0 0 0 0 0 0 0 1 1 1	30 27 41 43 37 48 33 35 27 2 2 2 0 0 0	1 st FG% 3PT% FT% 2 nd FG% 3PT% FT% GM FG% 3PT% FT%	23-38 7-19 2-5 23-32 5-12 4-7 46-70 12-31 6-12	60.5 36.8 40 71.9 41.7 57.1 65.7 38.7 50.0
NO. 10 11 1 4 5 0 6 3 20 7 2 14 25 Tear Tota	Name Daimion Collin Corey Chest Jordan Sears Dji Bailey Cam Carter Vyctorius Miller Cortis Givens Derek Founta Noah Boyde Mike Williams Trace Young Adam Benhay	F G G er III III : III : III : UN : MVS	Min 17:32 17:55 21:21 25:46 20:32 23:20 17:16 22:37 19:12 05:12 04:15 02:31 02:31	FG M-A 6-7 4-5 6-10 3-4 9-14 9-14 9-13 2-2 1-5 3-5 3-3 0-1 0-1 0-0 46-70	3P M-A 0-0 0-0 3-7 0-1 5-9 2-5 0-0 1-5 1-5 1-5 1-5 0-0 0-1 0-1 0-1 1-5 1-5 1-5 1-5 1-5 1-5 1-5 1	N-A 3-4 0-2 0-1 1-5 0-1 2-2 0-1 2-2 0-1 2-2 0-1 2-2 0-1 2-2 0-1 2-2 0-1 2-2 0-1 2-2 0-1 2-2 0-1 2-2 0-1 2-2 0-1 2-2 0-1 0-2 0-2 0-1 0-2 0-2 0-2 0-2 0-3 0-4 0-5 0-6 1 1 1	Image: Non-Weight (Non-Weight (R DR 1 3 2 2 1 4 5 3 4 1 2 2 1 4 5 3 4 1 2 2 1 4 5 1 3 4 1 2 2 1 4 5 1 2 2 1 4 5 1 2 2 1 4 5 1 2 2 1 4 5 1 2 2 1 4 5 1 2 2 1 4 5 1 2 2 1 4 5 1 2 2 1 4 5 1 2 2 1 4 5 5 1 2 2 1 4 5 1 2 2 1 4 5 1 2 2 1 4 5 1 2 2 1 4 5 1 2 2 1 4 5 1 2 2 1 1 4 1 2 2 1 1 4 5 1 2 2 1 1 4 1 2 2 1 1 4 1 2 2 1 1 1 1 2 2 1 1 1 2 2 1 1 2 2 1 1 2 2 1 1 2 2 1 1 2 2 1 1 2 2 1 1 2 2 1 1 2 2 1 1 2 2 1 1 2 2 1 1 2 2 1 1 2 2 1 1 2 2 2 1 1 2 2 2 1 1 2 2 2 1 1 2 2 2 1 1 2 2 2 1 1 2 2 2 1 1 2 2 2 2 1 1 2 2 2 1 1 2 2 2 2 2 2 2 2 2 2 2 2 2	TOT 6 4 2 3 1 5 6 3 5 1 2 0 1 2 41 //S L	PF 1 1 1 1 0 1 1 2 1 1 0 0 0 9 9	FD 3 1 0 2 1 1 1 2 0 0 0 0 1 0 12 12	15 8 15 7 23 20 4 5 7 6 0 0 0 0 0	1 3 0 7 4 1 2 2 0 2 1 0 2 1 0 2 1 0 2 1 0 2 5 7	1 1 1 0 1 0 0 0 0 0 0 0 0 0 0 0 0 0 0 0	2 1 2 1 1 1 0 0 0 0 0 0 0 0 0 0 0 0 0 0	BS 1 0 0 1 2 2 0 0 0 0 0 0 0 0 0 0 0 0 0	BA 0 1 0 0 0 0 0 0 0 0 0 0 0 0 0 0 0 0 0	30 27 41 43 37 48 33 35 27 2 2 2 0 0 0	1 st FG% 3PT% FT% 2 nd FG% 3PT% FT% GM FG% 3PT% FT%	23-38 7-19 2-5 23-32 5-12 4-7 46-70 12-31 6-12	60.5 36.8 40 71.9 41.7 57.1 65.7 38.7 50.0
NO. 10 11 1 4 5 0 6 3 20 7 2 14 25 Tear Tota Bigg	Name Daimion Collir Corey Chest Jordan Sears Dji Bailey Cam Carter Vyctorius Mill Robert Miller Curtis Givens Derek Founta Noah Boyde Mike Williams Trace Young Adam Benhay n	F G G F III III III Voune MVS 0 (1 st 20:00) (0	Min 17:32 17:55 21:21 25:46 20:32 23:20 17:16 22:37 19:12 05:12 04:15 02:31 02:31 LSU 65 (2 nd 2	FG M-A 6-7 4-5 6-10 3-4 9-14 9-13 2-2 2-2 1-5 3-5 3-3 0-1 0-1 0-0 46-70 46-70	3P M-A 0-0 0-0 3-7 0-1 5-9 2-5 0-0 1-5 1-2 0-0 0-1 0-1 0-1 0-0 0-1 0-1 0-1	N-A 3-4 0-2 0-1 1-5 0-1 2-2 0-1 2-2 0-1 2-2 0-1 2-2 0-1 2-2 0-1 2-2 0-1 2-2 0-1 2-2 0-1 2-2 0-1 2-2 0-1 2-2 0-1 2-2 0-1 0-2 0-2 0-1 0-2 0-2 0-2 0-2 0-3 0-4 0-5 0-6 1 1 1	Image: Non-Weight (Non-Weight (R DR 1 3 2 2 1 4 5 3 4 1 2 2 1 4 5 3 4 1 2 2 1 4 5 1 3 4 1 2 2 1 4 5 1 3 4 5 1 2 2 1 4 5 1 2 2 1 4 5 1 2 2 1 4 5 1 2 2 1 4 5 1 2 2 1 4 5 1 2 2 1 4 5 1 2 2 1 4 5 1 2 2 1 4 5 1 2 2 1 4 5 1 2 2 1 4 5 1 2 2 1 4 5 1 2 2 1 4 5 1 2 2 1 4 5 1 2 2 1 4 5 1 2 2 1 1 4 5 1 2 2 1 1 4 1 2 2 1 1 4 1 2 2 1 1 4 1 2 2 1 1 2 2 1 1 1 2 2 1 1 2 2 1 1 2 2 1 1 2 2 1 1 2 2 1 1 2 2 1 1 2 2 1 1 2 2 1 1 2 2 1 1 2 2 1 1 2 2 1 1 2 2 1 1 2 2 1 1 2 2 2 1 1 2 2 1 2 2 1 1 2 2 2 1 2 2 1 2 2 2 2 1 2 2 1 2 2 2 2 2 2 2 2 2 2 2 2 2	TOT 6 4 2 3 1 5 6 3 5 1 2 0 1 2 41 /S /L /S	PF 1 1 1 0 1 1 0 1 1 2 1 1 1 0 0 0 0 9 9 SU 13	FD 3 1 0 2 1 1 1 2 1 1 2 0 0 0 0 1 0 12 Pe	15 8 15 7 23 20 4 5 7 6 0 0 0 0 0 1110	1 3 0 7 4 1 2 2 0 2 1 0 2 1 0 2 1 0 2 5 7 7 4 1 2 2 0 2 1 0 0 2 1 0 0 2 1 0 0 2 1 0 0 2 1 0 0 7 7 5 7 9 0 7 7 7 9 0 9 7 7 9 0 9 7 7 7 9 9 9 9	1 1 1 1 1 0 1 0 0 0 0 0 0 0 0 0 0 0 0 0	2 1 2 2 1 1 1 0 0 0 0 0 0 0 0 0 0 0 0 0	BS 1 0 0 1 2 2 0 0 0 0 0 0 0 0 0 0 0 0 0	BA 0 1 0 0 0 0 0 0 0 0 0 0 0 0 0 0 0 0 0	30 27 41 43 37 48 33 35 27 2 2 2 0 0 0	1 st FG% 3PT% FT% 2 nd FG% 3PT% FT% GM FG% 3PT% FT%	23-38 7-19 2-5 23-32 5-12 4-7 46-70 12-31 6-12	60.5 36.8 40 71.9 41.7 57.1 65.7 38.7 50.0
NO. 10 11 1 4 5 0 6 3 20 7 2 14 25 Tear Tota Bigg	Name Daimion Collin Corey Chest Jordan Sears Dij Balley Cam Carter Vyctorius Millin Robert Miller I Curtis Givens Derek Founta Noah Boyde Mike Williams Trace Young Adam Benhay n is est lead Scoring Run	F G G F III III III Voune MVS 0 (1 st 20:00) (1	Min 17:32 17:52 21:21 25:46 20:32 23:20 17:16 22:37 19:12 05:12 04:15 02:31 02:31 02:31 LSU 55 (2 nd 2 17(1 st 7	FG M-A 6-7 4-5 6-10 3-4 9-14 9-13 2-2 2-2 1-5 3-5 3-3 0-1 0-1 0-0 46-70 46-70	3P M-A 0-0 3-7 0-1 5-9 2-5 0-0 1-5 1-2 0-0 0-1 0-1 0-1 0-0 12-31 Points Turnov Paint	N 3-4 0-2 0-1 1-3 0-1 2-2 0-1 2-2 0-1 2-2 0-1 2-2 0-1 2-2 0-1 2-2 0-1 2-2 0-1 2-2 0-1 2-2 0-1 2-2 0-1 2-2 0-1 2-2 0-1 2-2 0-1 2-2 0-1 2-2 0-1 2-3 2-4 2-4 2-5 3-6 3-7 3-7 3-7 3-7 3-7 3-7 3-7 3-7 3-7 3-7		R DR 1 3 2 2 1 4 5 3 4 1 2 1 4 5 3 4 1 2 2 1 4 5 3 4 1 2 2 2 1 4 5 3 4 1 2 2 2 1 4 5 5 1 2 2 2 1 4 5 5 1 2 2 2 1 4 5 5 5 1 2 2 2 1 5 5 5 5 5 5 5 5 5 5 5 5 5	TOT 6 4 2 3 1 5 6 3 5 1 2 0 1 2 41 /S L /S L /S /S /S /S /S /S /S /S /S /S /S /S /S /S /S /S /S /S /S /S /S /S /S /S /S /S /S /S /S /S /S /S /S /S /S /S /S /S /S /S /S /S /S /S /S /S /S /S /S /S /S /S /S /S /S /S /S /S /S /S /S /S /S /S /S /S /S /S /S /S /S /S /S /S /S /S /S /S /S /S /S /S /S /S /S /S /S /S /S /S /S /S /S /S /S /S /S /S /S /S /S /S /S /S /S /S /S /S /S /S /S /S /S /S /S /S /S /S /S /S /S /S /S /S /S /S /S /S /S /S /S /S /S /S /S /S /S /S /S /S /S /S /S /S /S /S /S /S /S /S /S /S /S /S /S /S /S /S /S /S /S /S /S /S /S /S /S /S /S /S /S /S /S /S /S /S /S /S /S /S /S /S /S /S /S /S /S /S /S /S /S /S /S /S /S /S /S /S /S /S /S /S /S /S /S /S /S /S /S /S /S /S /S /S /S /S /S /S /S /S /S /S /S /S /S /S /S /S /S /S /S /S /S /S /S /S /S /S /S /S /S /S /S /S /S /S /S /S /S /S /S /S /S /S /S /S /S /S /S /S /S /S /S /S /S /S /S /S /S /S /S /S /S /S /S /S /S /S /S /S /S /S /S /S /S /S /S /S /S /S /S /S /S /S /S /S /S /S /S /S /S /S /S /S /S /S /S /S /S /S /S /S /S /S /S /S /S /S /S /S /S /S /S /S /S /S /S /S /S	PF 1 1 1 0 1 1 1 0 1 2 1 1 0 0 0 9 SU 13 60	FD 3 1 0 2 1 1 1 2 1 1 2 0 0 0 0 1 0 12 Pe	15 8 15 7 23 20 4 5 7 6 0 0 0 0 0 110	1 3 0 7 4 1 2 2 0 2 1 0 2 1 0 2 1 0 2 1 0 2 5 7	1 1 1 1 1 0 1 0 0 0 0 0 0 0 0 0 0 0 0 0	2 1 2 1 1 1 0 0 0 0 0 0 0 0 0 0 0 0 0 0	BS 1 0 0 1 2 2 0 0 0 0 0 0 0 0 0 0 0 0 0	BA 0 1 0 0 0 0 0 0 0 0 0 0 0 0 0 0 0 0 0	30 27 41 43 37 48 33 35 27 2 2 2 0 0 0	1 st FG% 3PT% FT% 2 nd FG% 3PT% FT% GM FG% 3PT% FT%	23-38 7-19 2-5 23-32 5-12 4-7 46-70 12-31 6-12	60.5 36.8 40 71.9 41.7 57.1 65.7 38.7 50.0
NO. 10 11 1 4 5 0 6 3 20 7 2 14 25 Tear Tota Bigg	Name Daimion Collin Corey Chest Jordan Sears Dji Baley Cam Carter Vyctorius Miller Curtis Givens Derek Fourta Noah Boyde Mike Williams Trace Young Adam Benhay n Is sest lead	F G G F III III in : : III /oune 0 (1 st 20:00) (3(1 st 3:29)	Min 17:32 17:52 21:21 25:46 20:32 23:20 17:16 22:37 19:12 05:12 04:15 02:31 02:31 02:31 LSU 55 (2 nd 2 17(1 st 7	FG M-A 6-7 4-5 6-10 3-4 9-14 9-13 2-2 2-2 1-5 3-5 3-3 0-1 0-1 0-0 46-70 46-70	3P M-A 0-0 0-0 3-7 0-1 5-9 2-5 0-0 1-5 1-2 0-0 0-1 0-1 0-1 0-1 0-1 0-0 12-31 Points Turnov	N 3-4 0-2 0-1 1-3 0-1 2-2 0-1 2-2 0-1 2-2 0-1 2-2 0-1 2-2 0-1 2-2 0-1 2-2 0-1 2-2 0-1 2-2 0-1 2-2 0-1 2-2 0-1 2-2 0-1 2-2 0-1 2-2 0-1 2-2 0-1 2-2 0-1 1-3 1-4 1-4 1-5 1-6 1-1 1-1 1-1 1-1 1-1 1-1 1-1 1-1	a or	R DR 1 3 2 2 1 4 5 3 4 1 2 1 4 5 3 4 1 2 2 1 4 5 3 4 1 2 2 2 1 4 5 3 4 1 2 2 2 1 4 5 5 1 2 2 2 1 4 5 5 1 2 2 2 1 4 5 5 5 1 2 2 2 1 5 5 5 5 5 5 5 5 5 5 5 5 5	TOT 6 4 2 3 1 5 6 3 5 1 2 0 1 2 41 /S L /S L /S /S /S /S /S /S /S /S /S /S /S /S /S /S /S /S /S /S /S /S /S /S /S /S /S /S /S /S /S /S /S /S /S /S /S /S /S /S /S /S /S /S /S /S /S /S /S /S /S /S /S /S /S /S /S /S /S /S /S /S /S /S /S /S /S /S /S /S /S /S /S /S /S /S /S /S /S /S /S /S /S /S /S /S /S /S /S /S /S /S /S /S /S /S /S /S /S /S /S /S /S /S /S /S /S /S /S /S /S /S /S /S /S /S /S /S /S /S /S /S /S /S /S /S /S /S /S /S /S /S /S /S /S /S /S /S /S /S /S /S /S /S /S /S /S /S /S /S /S /S /S /S /S /S /S /S /S /S /S /S /S /S /S /S /S /S /S /S /S /S /S /S /S /S /S /S /S /S /S /S /S /S /S /S /S /S /S /S /S /S /S /S /S /S /S /S /S /S /S /S /S /S /S /S /S /S /S /S /S /S /S /S /S /S /S /S /S /S /S /S /S /S /S /S /S /S /S /S /S /S /S /S /S /S /S /S /S /S /S /S /S /S /S /S /S /S /S /S /S /S /S /S /S /S /S /S /S /S /S /S /S /S /S /S /S /S /S /S /S /S /S /S /S /S /S /S /S /S /S /S /S /S /S /S /S /S /S /S /S /S /S /S /S /S /S /S /S /S /S /S /S /S /S /S /S /S /S /S /S /S /S /S /S /S /S /S /S /S /S /S /S /S /S /S /S /S /S /S /S	PF 1 1 1 0 1 1 0 1 1 2 1 1 1 0 0 0 0 9 9 SU 13	FD 3 1 0 2 1 1 1 2 1 1 2 1 1 2 0 0 0 0 1 0 1 2 1 1 1 2 1 1 1 2 1 1 1 2 1 1 1 2 1 1 1 2 1 1 1 2 1 1 1 2 1 1 1 2 1 1 1 2 1 1 1 2 1 1 1 2 1 1 1 2 1 1 1 2 1 1 1 2 1 1 1 2 1 1 1 1 2 1 1 1 1 2 1 1 1 1 2 1 1 1 1 1 2 1 1 1 1 1 1 1 1 1 1 1 1 1	15 8 15 7 23 20 4 5 7 6 0 0 0 0 0 1110	1 3 0 7 4 1 2 2 0 2 1 0 2 1 0 2 1 0 2 5 7 7 4 1 2 2 0 2 1 0 0 2 1 0 0 2 1 0 0 2 1 0 0 2 1 0 0 7 7 5 7 9 0 7 7 7 9 0 9 7 7 9 0 9 7 7 7 9 9 9 9	1 1 1 1 0 1 0 0 0 0 0 0 0 0 0 0 0 0 0	2 1 2 2 1 1 1 0 0 0 0 0 0 0 0 0 0 0 0 0	BS 1 0 0 1 2 2 0 0 0 0 0 0 0 0 0 0 0 0 0	BA 0 1 0 0 0 0 0 0 0 0 0 0 0 0 0 0 0 0 0	30 27 41 43 37 48 33 35 27 2 2 2 0 0 0	1 st FG% 3PT% FT% 2 nd FG% 3PT% FT% GM FG% 3PT% FT%	23-38 7-19 2-5 23-32 5-12 4-7 46-70 12-31 6-12	60.5 36.8 40 71.9 41.7 57.1 65.7 38.7 50.0



САА							01/07	LSU 7/25 M	at N	Box S /lisso Arena, /s Bask	Colu	i umbia	nal				Offic	cials: E	Bart Leno	xx, Court	Game I Attent	Time: 8:05 P Duration: 2:1 dance: 10,30 n, Keith Kimb
SU - 67			Re	cord: 11											_							
				FG	3P	FT		bour		Fou		ΤР	AS	то	ST		ocks	+/-			ng By Pe	
NO. Name		_	Min	M-A	M-A	M-A	OR		тот	PF F	_					BS	BA		1 st F		9-24	37.5%
10 Daimion Co			26:33	4-6	1-1	2-3	3	2	5	4		11	2	1	0	1	0	1	-	PT%	4-8	50.0%
11 Corey Ches			17:58	2-2	0-0	3-4	1	1	2		2	7	1	1	0	1	0	-10		T%	5-7	71.4%
1 Jordan Sear	s		10:34	1-3	1-2	0-0	0	3	3)	3	0	2	1	1	0	-11	2 nd F		14-30	46.7%
4 Dji Bailey			37:37	5-8	1-2	0-1	0	3	3	2		11	4	1	2	0	1	-11	-	BPT%	4-12	33.3%
5 Cam Carter			37:44	5-15	1-5	5-5	0	3	3	1		16	3	3	2	0	0	-14		-T%	8-12	66.7%
0 Vyctorius M			20:39	1-3	1-1	1-2	1	2	3		2	4	1	1	1	0	0	-11	GM F		23-54	42.6%
3 Curtis Giver		- 11	30:40	5-13	3-8	2-4	1	0	1		1	15	1	3	0	0	0	-7		BPT%	8-20	40.0%
6 Robert Mille			03:45	0-1	0-0	0-0	0	0	0	0		0	0	0	0	0	0	-11	F	FT%	13-19	68.4%
20 Derek Fount			12:29	0-3	0-1	0-0	0	7	7			0	0	1	0	0	0	-10		Dead I	Ball Rebo	ounds: 3, 0
2 Mike William	is III	(02:01	0-0	0-0	0-0	0	0	0	0)	0	0	0	0	0	0	4				
Team							2	0	2			0		1								
		_	Re	23-54				21		23 1		67	-	14 chn	6 ical		1 Is::N	-16 ONE		N	- D: D	usiand .
lissouri - 83			Re Min				Re		29 Inds TOT	Fou		67 TP	-	_	_	Fou	Is::N		s 1 st F		ng By Pe 13-28	eriod 46.4%
lissouri - 83				cord: 12 FG	2-3 (1-1 3P) FT	Re	ebou	inds	Fou	IIS		те	chn TO	ical	Fou	Is::N	ONE	1 st F			
lissouri - 83 NO. Name	41	F 2	Min	FG M-A	2-3 (1-1 3P M-A) FT M-A	Re	ebou DR	Inds TOT	Fou	IIS	ТР	Te AS	chn то	ical ST	Fou Blo BS	IS::NO	=/+	1 st F 3	G%	13-28	46.4%
lissouri - 83 NO. Name 11 Trent Pierce		F 2 F 3	Min 20:03	Cord: 12 FG M-A 2-5	2-3 (1-1 3P M-A 1-4	FT M-A 2-3	Re OR	bou DR 2	Inds TOT 3	Fou PF 4 2 3	IIS FD 4	TP 7	Te AS 2	to 1 2 3	ical 5T 1 2 0	Fou Blo BS 0	Is::No ocks BA 0	-/+	1 st F 3	FG% SPT% FT%	13-28 8-17	46.4% 47.1%
lissouri - 83 NO. Name 11 Trent Pierce 25 Mark Mitche 0 Anthony Rol 2 Tamar Bates	oinson II	F 3 G 3 G 3	Min 20:03 30:23	Cord: 12 FG M-A 2-5 4-6 3-9 6-9	2-3 (1-1 3P M-A 1-4 1-1 2-4 2-3	FT M-A 2-3 2-4 8-8 6-6	Re OR 1 0 1	2 3 3 7	inds TOT 3 3	Fol PF 4 2 3 2	4 2 3	TP 7 11 16 20	Te AS 2 2 4 2	to 1 2 3 0	ical 5T 1 2 0 3	Blo BS 0 1 0	DCks BA 0 1 1 0	+/- 9 15 13	1 st F 3 F 2 nd F	FG% SPT% FT%	13-28 8-17 8-13	46.4% 47.1% 61.5%
NO. Name 11 Trent Pierce 25 Mark Mitche 0 Anthony Rol	oinson II	F 3 G 3 G 1	Min 20:03 30:23 31:26 31:30 17:46	Cord: 12 FG M-A 2-5 4-6 3-9 6-9 1-5	2-3 (1-1 3P M-A 1-4 1-1 2-4 2-3 1-2	FT M-A 2-3 2-4 8-8	Re OR 1 0	2 3 3 7 1	1005 101 3 3 4 8 1	For PF 4 2 3 2 2	IIS FD 4 2 8 3 1	TP 7 11 16 20 3	Te AS 2 2 4 2 4 2 4	Chn 1 2 3 0 2	ical ST 1 2 0 3 2	Fou BIG BS 0 1	Is::No BA 0 1 1	+/- 9 15 13	1 st F 3 F 2 nd F 3	=G% 8PT% =T% =G%	13-28 8-17 8-13 12-26	46.4% 47.1% 61.5% 46.2%
lissouri - 83 NO. Name 11 Trent Pierce 25 Mark Mitche 0 Anthony Rol 2 Tamar Bates	oinson II	F 2 F 3 G 3 G 1 1	Min 20:03 30:23 31:26 31:30 17:46 16:53	Cord: 12 FG M-A 2-5 4-6 3-9 6-9	2-3 (1-1 3P M-A 1-4 1-1 2-4 2-3 1-2 3-5	FT M-A 2-3 2-4 8-8 6-6 0-0 1-2	Re OR 1 0 1	2 3 3 7 1 2	Inds TOT 3 3 4 8	For PF 4 2 3 2 2 3	4 2 3	TP 7 11 16 20 3 10	Te AS 2 2 4 2	to 1 2 3 0	ical 5T 1 2 0 3	Blo BS 0 1 0	Is::No DCks BA 0 1 1 0 0 0 0	+/- 9 15 13	1 st F 3 F 2 nd F 3	=G% 3PT% =T% =G% 3PT% =T%	13-28 8-17 8-13 12-26 4-8	46.4% 47.1% 61.5% 46.2% 50.0%
NO. Name 11 Trent Pierce 25 Mark Mitche 0 Anthony Rol 2 Tamar Bate 12 Tony Perkin 31 Caleb Grill 1 Marques Wa	binson II S	F 2 F 3 G 3 G 1 1 2	Min 20:03 30:23 31:26 31:30 17:46 16:53 21:12	Cord: 12 FG 2-5 4-6 3-9 6-9 1-5 3-5 4-10	2-3 (1-1 3P M-A 1-4 1-1 2-4 2-3 1-2 3-5 2-5	FT M-A 2-3 2-4 8-8 6-6 0-0 1-2 2-2	Re OR 1 0 1 1 0 0 0 1	2 3 3 7 1 2 0	11111111111111111111111111111111111111	For PF 4 2 3 2 2 3 0	IIS FD 4 2 8 3 1	TP 7 11 16 20 3 10 12	Te AS 2 4 2 4 0 1	to 1 2 3 0 2 0 1	ical 1 2 0 3 2 0 1	Bio Bio 0 1 0 0 1 0 0 0 0 0 0 1 0 0 1 0 0 0 1 0 0 0 1 0 0 1 0 0 1 0 0 1 0 0 1 0 0 1 0 0 1 0 0 1 0 0 1 0 0 1 0 0 1 0 0 1 0 0 1 0 0 1 0 0 1 0 0 0 1 0 0 0 1 0 0 0 0 0 0 0 0	0 0 1 0 0 0 0	+/- 9 15 13 15 6 10 -1	1 st F 3 F 2 nd F 3 F GM F	=G% 3PT% =T% =G% 3PT% =T%	13-28 8-17 8-13 12-26 4-8 13-14	46.4% 47.1% 61.5% 46.2% 50.0% 92.9%
lissouri - 83 NO. Name 11 Trent Pierce 25 Mark Mitche 0 Anthony Rol 2 Tamar Bate: 12 Tony Perkin 31 Caleb Grill 1 Marques W: 33 Josh Gray	binson II s s urrick	F 2 F 3 G 3 G 1 1 2 1	Min 20:03 30:23 31:26 31:30 17:46 16:53 21:12 15:50	Cord: 12 FG M-A 2-5 4-6 3-9 6-9 1-5 3-5	2-3 (1-1 3P M-A 1-4 1-1 2-4 2-3 1-2 3-5	FT M-A 2-3 2-4 8-8 6-6 0-0 1-2	Re OR 1 0 1 1 0 0 0	2 3 3 7 1 2 0 8	100 100 100 100	Fol PF 4 2 3 2 2 3 0 2	IIS FD 4 2 8 3 1 3 1 3 1 1	TP 7 11 16 20 3 10 12 0	AS 2 2 4 2 4 0 1 0	to TO 1 2 3 0 2 0 1 2	ical ST 1 2 0 3 2 0	Fou BIG BS 0 0 1 0 0 0 0 0	Is::No DCks BA 0 1 1 0 0 0 0	+/- 9 15 13 15 6 10 -1 8	1 st F 3 F 2 nd F 3 F GM F 3	FG% 3PT% FT% FG% 3PT% FT% FG%	13-28 8-17 8-13 12-26 4-8 13-14 25-54	46.4% 47.1% 61.5% 46.2% 50.0% 92.9% 46.3%
Iissouri - 83 NO. Name 11 Trent Pierce 25 Mark Mitche 0 Anthony Rol 2 Tamar Bate 12 Tony Perkin 31 Caleb Grill 1 Marques Wa 33 Josh Gray 4 Marcus Alle	oinson II s s urrick	F 2 F 3 G 3 G 1 1 2 1 0	Min 20:03 30:23 31:26 31:30 17:46 16:53 21:12 15:50 04:05	Cord: 12 FG M-A 2-5 4-6 3-9 6-9 1-5 3-5 4-10 0-1 0-0	2-3 (1-1 3P M-A 1-4 1-1 2-4 2-3 1-2 3-5 2-5 0-0 0-0 0-0	FT M-A 2-3 2-4 8-8 6-6 0-0 1-2 2-2 2-2 0-2 0-0	Re OR 1 0 1 1 1 0 0 1 2 0	DR 2 3 3 7 1 2 0 8 0	100 minds 100 mi	For PF 4 2 3 2 2 3 0 2 0	IIS FD 4 2 8 3 1 3 1 3 1 1 0	TP 7 11 16 20 3 10 12 0 0	Te AS 2 4 2 4 0 1 0 0 0	to TO 1 2 0 1 2 0 1 2 0 1 2 0	ical ST 1 2 0 3 2 0 1 0 0 0	Bid Bid Bid Bid Bid Bid Bid Bid Bid Bid Bid Bid Bid Bid Bid Bid Bid Bid Bid Bid Bid Bid Bid D D D D D D D D	Is::No Docks BA 0 1 1 0 0 0 0 0 1 0 0 0 1 0 0 0 0 0 0 0 0 0 0 0 0 0	+/- 9 15 13 15 6 10 -1 8 -2	1 st F 3 F 2 nd F 3 F GM F 3	FG% 8PT% FT% FG% 8PT% FG% 8PT% FT%	13-28 8-17 8-13 12-26 4-8 13-14 25-54 12-25 21-27	46.4% 47.1% 61.5% 46.2% 50.0% 92.9% 46.3% 48.0%
Iissouri - 83 NO. Name 11 Trent Pierce 25 Mark Mitche 0 Anthony Rol 2 Tamar Bate 12 Tony Perkin 31 Cable Grkin 31 Cable Grkin 33 Josh Gray 4 Marcus Alle 3 Jacob Crew	oinson II s s urrick	F 2 F 3 G 3 1 1 2 1 0 0	Min 20:03 30:23 31:26 31:30 17:46 16:53 21:12 15:50 04:05 04:52	Cord: 12 FG M-A 2-5 4-6 3-9 6-9 1-5 3-5 4-10 0-1 0-1 0-0 0-2	2-3 (1-1 3P M-A 1-4 1-1 2-4 2-3 1-2 3-5 2-5 0-0 0-0 0-0 0-1	FT M-A 2-3 2-4 8-8 6-6 0-0 1-2 2-2 0-2 0-2 0-0 0-0	Re OR 1 0 1 1 0 0 1 2 0 1 1	2 3 3 7 1 2 0 8 0 0	inds <u>TOT</u> 3 3 4 8 1 2 1 10 0 1	For PF 4 2 3 2 2 3 0 2 0 0 0	IIS FD 4 2 8 3 1 3 1 3 1 1 0 0	TP 7 11 16 20 3 10 12 0 0 0	Te AS 2 2 4 2 4 0 1 0 0 1 1	thn TO 1 2 3 0 2 0 1 2 0 0 1 2 0 0 1 2 0 0 1 2 0 0 1 2 0 0 1 2 0 0 1 2 0 0 1 2 0 0 1 1 0 1 1 0 1 1 1 1 1 1 1 1 1 1 1 1 1	ical ST 1 2 0 3 2 0 1 0 0 1 0 0	Bid BS 0 0 1 0 0 0 0 0 0 0 0 0 0 0 0 0	Is::No Docks BA 0 1 1 0 0 0 0 0 1 0 0 0 0 0 0 0 0 0 0 0 0 0	+/- 9 15 13 15 6 10 -1 8 -2 4	1 st F 3 F 2 nd F 3 F GM F 3	FG% 8PT% FT% FG% 8PT% FG% 8PT% FT%	13-28 8-17 8-13 12-26 4-8 13-14 25-54 12-25 21-27	46.4% 47.1% 61.5% 46.2% 50.0% 92.9% 46.3% 48.0% 77.8%
Iissouri - 83 NO. Name 11 Trent Pierce 25 Mark Mitche 0 Anthony Rol 2 Tamar Bate 12 Tony Perkin 31 Caleb Grill 1 Marques Wa 33 Josh Gray 4 Marcus Alle	oinson II s s urrick	F 2 F 3 G 3 1 1 2 1 0 0	Min 20:03 30:23 31:26 31:30 17:46 16:53 21:12 15:50 04:05	Cord: 12 FG M-A 2-5 4-6 3-9 6-9 1-5 3-5 4-10 0-1 0-0	2-3 (1-1 3P M-A 1-4 1-1 2-4 2-3 1-2 3-5 2-5 0-0 0-0 0-0	FT M-A 2-3 2-4 8-8 6-6 0-0 1-2 2-2 2-2 0-2 0-0	Re OR 1 0 1 1 0 1 1 0 1 2 0 1 2 0 1 2	2 3 3 7 1 2 0 8 0 0 0 0 0	inds <u>TOT</u> 3 3 4 8 1 2 1 10 0 1 2	For PF 4 2 3 2 2 3 0 2 0	IIS FD 4 2 8 3 1 3 1 3 1 1 0	TP 7 11 16 20 3 10 12 0 0 0 4	Te AS 2 4 2 4 0 1 0 0 0	thn TO 1 2 3 0 2 0 1 2 0 1 2 0 0 0 0 0 0 0 0 0 0 0 0 0	ical ST 1 2 0 3 2 0 1 0 0 0	Bid Bid Bid Bid Bid Bid Bid Bid Bid Bid Bid Bid Bid Bid Bid Bid Bid Bid Bid Bid Bid Bid Bid D D D D D D D D	Is::No Docks BA 0 1 1 0 0 0 0 0 1 0 0 0 1 0 0 0 0 0 0 0 0 0 0 0 0 0	+/- 9 15 13 15 6 10 -1 8 -2	1 st F 3 F 2 nd F 3 F GM F 3	FG% 8PT% FT% FG% 8PT% FG% 8PT% FT%	13-28 8-17 8-13 12-26 4-8 13-14 25-54 12-25 21-27	46.4% 47.1% 61.5% 46.2% 50.0% 92.9% 46.3% 48.0% 77.8%
Iissouri - 83 NO. Name 11 Trent Pierce 25 Mark Mitche 0 Anthony Rol 2 Tamar Bate 12 Tony Perkin 31 Cable Grkin 31 Cable Grkin 33 Josh Gray 4 Marcus Alle 3 Jacob Crew	oinson II s s urrick	F 2 F 3 G 3 1 1 2 1 0 0	Min 20:03 30:23 31:26 31:30 17:46 16:53 21:12 15:50 04:05 04:52	Cord: 12 FG M-A 2-5 4-6 3-9 6-9 1-5 3-5 4-10 0-1 0-1 0-0 0-2	2-3 (1-1 3P M-A 1-4 1-1 2-4 2-3 1-2 3-5 2-5 0-0 0-0 0-0 0-1	FT M-A 2-3 2-4 8-8 6-6 0-0 1-2 2-2 0-2 0-2 0-0 0-0	Re OR 1 0 1 1 0 0 1 2 0 1 1	2 3 3 7 1 2 0 8 0 0	inds <u>TOT</u> 3 3 4 8 1 2 1 10 0 1	For PF 4 2 3 2 2 3 0 2 0 0 0	IIS FD 4 2 8 3 1 3 1 3 1 1 0 0	TP 7 11 16 20 3 10 12 0 0 0	Te AS 2 2 4 2 4 0 1 0 0 1 1	thn TO 1 2 3 0 2 0 1 2 0 0 1 2 0 0 1 2 0 0 1 2 0 0 1 2 0 0 1 2 0 0 1 2 0 0 1 2 0 0 1 1 0 1 1 1 1 1 1 1 1 1 1 1 1 1	ical ST 1 2 0 3 2 0 1 0 0 1 0 0 1	Bid BS 0 0 1 0 0 0 0 0 0 0 0 0 0 0 0 0	Is::No Docks BA 0 1 1 0 0 0 0 0 1 0 0 0 0 0 0 0 0 0 0 0 0 0	+/- 9 15 13 15 6 10 -1 8 -2 4	1 st F 3 F 2 nd F 3 F GM F 3	FG% 8PT% FT% FG% 8PT% FG% 8PT% FT%	13-28 8-17 8-13 12-26 4-8 13-14 25-54 12-25 21-27	46.4% 47.1% 61.5% 46.2% 50.0% 92.9% 46.3% 48.0% 77.8%
tissouri - 83 NO. Name 11 Trent Pierce 25 Mark Mitche 25 Mark Mitche 26 Tamar Bate 12 Tony Perkin 11 Marques Wi 33 Josh Gray 4 Marcus Alle 35 Jacob Crew 23 Aidan Shaw Team	oinson II s s urrick	F 2 F 3 G 3 1 1 2 1 0 0	Min 20:03 30:23 31:26 31:30 17:46 16:53 21:12 15:50 04:05 04:52	Cord: 12 FG M-A 2-5 4-6 3-9 6-9 1-5 3-5 4-10 0-1 0-1 0-0 0-2	2-3 (1-1 3P M-A 1-4 1-1 2-4 2-3 1-2 3-5 2-5 0-0 0-0 0-0 0-1	FT M-A 2-3 2-4 8-8 6-6 0-0 1-2 2-2 2-2 0-2 0-0 0-0 0-0 0-0	Re OR 1 0 1 1 0 1 1 0 1 2 0 1 2 0 1 2	2 3 3 7 1 2 0 8 0 0 0 0 0	inds <u>TOT</u> 3 3 4 8 1 2 1 10 0 1 2	For PF 4 2 3 2 2 3 0 2 0 0 0	IIS FD 4 2 8 3 1 3 1 3 1 0 0 0	TP 7 11 16 20 3 10 12 0 0 0 4	Te AS 2 2 4 2 4 0 1 0 0 1 1	thn TO 1 2 3 0 2 0 1 2 0 1 2 0 0 0 0 0 0 0 0 0 0 0 0 0	ical ST 1 2 0 3 2 0 1 0 0 1 0 0 1	Bid BS 0 0 1 0 0 0 0 0 0 0 0 0 0 0 0 0	Is::No Docks BA 0 1 1 0 0 0 0 0 1 0 0 0 0 0 0 0 0 0 0 0 0 0	+/- 9 15 13 15 6 10 -1 8 -2 4	1 st F 3 F 2 nd F 3 F GM F 3	FG% 8PT% FT% FG% 8PT% FG% 8PT% FT%	13-28 8-17 8-13 12-26 4-8 13-14 25-54 12-25 21-27	46.4% 47.1% 61.5% 46.2% 50.0% 92.9% 46.3% 48.0% 77.8%
NO. Name 11 Trent Pierce 25 Mark Mitche 0 Anthony Rol 2 Tamar Bater 12 Tony Perkin 11 Caleb Grill 1 Marques Wa 33 Josh Gray 4 Marcus Alle 5 Jacob Crew 23 Aidan Shaw	oinson II s s urrick	F 2 F 3 G 3 1 1 2 1 0 0	Min 20:03 30:23 31:26 31:30 17:46 16:53 21:12 15:50 04:05 04:52	Cord: 12 FG 2-5 4-6 3-9 6-9 1-5 3-5 4-10 0-1 0-0 0-2 2-2	2-3 (1-1 3P M-A 1-4 1-1 2-4 2-3 1-2 3-5 2-5 0-0 0-0 0-1 0-0	FT M-A 2-3 2-4 8-8 6-6 0-0 1-2 2-2 2-2 0-2 0-0 0-0 0-0 0-0	Re OR 1 0 1 1 0 1 1 0 0 1 2 0 1 2 2	2 3 3 7 1 2 0 8 0 0 0 0 0	TOT 3 3 4 8 1 2 1 10 0 1 2 2	PF 4 2 3 2 2 3 0 0 2 0 0 0 0 0	IIS FD 4 2 8 3 1 3 1 3 1 0 0 0	TP 7 11 16 20 3 10 12 0 0 0 4 0 0	Te 2 2 4 2 4 0 1 0 0 1 0 0 1 0 1 0	TO 1 2 0 1 2 0 1 2 0 0 0 0 0 0 1 1 2 0 1 1 2 0 1 1 2 0 1 2 0 1 1 2 0 1 1 2 0 1 1 2 0 1 1 2 0 1 1 2 0 1 1 2 0 1 1 2 0 1 1 2 0 1 1 2 0 1 1 2 0 1 1 1 2 0 1 1 1 2 0 1 1 1 2 0 1 1 1 2 0 1 1 1 2 0 1 1 1 2 0 1 1 1 2 0 1 1 1 2 0 1 1 1 2 1 1 1 2 1 1 1 2 1 1 1 2 1 1 1 2 1 1 1 1 1 2 1 1 1 1 1 1 1 1 1 1 1 1 1	ST 1 2 0 1 1 0 1 1 1 1 1 1 1 1 1 1 1 1 1	Fou Ble BS 0 0 1 0 0 0 0 0 0 0 0 0 0 0 1	BA 0 1 1 0 0 0 0 0 0 0 0 0 0 0 0 0	+/- 9 15 13 15 6 10 -1 8 -2 4 3 16	1 st F 3 F 2 nd F 3 F GM F 3	FG% 8PT% FT% FG% 8PT% FG% 8PT% FT%	13-28 8-17 8-13 12-26 4-8 13-14 25-54 12-25 21-27	46.4% 47.1% 61.5% 46.2% 50.0% 92.9% 46.3% 48.0% 77.8%
Missouri - 83 NO. Name 11 Trent Pierce 25 Mark Mitche 0 Anthory Rol 2 Tamar Bate 12 Tony Perkin 31 Caleb Grill 1 Marques Wi 33 Josh Gray 4 Marcus Alle 35 Jacob Crew 23 Aldan Shaw Team Totals	binson II s s urrick s LSU	F 2 G 3 G 1 1 1 0 0 0	Min 20:03 30:23 31:26 31:30 17:46 16:53 21:12 15:50 04:05 04:52 06:00	Cord: 12 FG M-A 2-5 4-6 3-9 6-9 1-5 3-5 3-5 3-5 4-10 0-1 0-1 0-0 0-2 2-2 25-54	2-3 (1-1 3P M-A 1-4 1-1 2-4 2-3 3-5 2-5 0-0 0-0 0-1 0-0 12-25	FT M-A 2-3 2-4 8-8 6-6 0-0 1-2 2-2 2-2 0-2 0-0 0-0 0-0 0-0	Re OR 1 0 1 1 0 1 1 0 1 2 0 1 2 2 1 1 1 0 1 1 1 0 1 1 0 1 1 0 1 1 1 0 1 1 0 1 1 1 0 1 1 0 1 1 0 1 1 0 1 1 0 1 1 0 1 1 0 1 1 1 0 1 1 1 0 1 1 1 0 1 1 1 1 0 1 1 1 1 0 1 1 1 1 1 1 1 1 1 1 1 1 1	2 3 3 7 1 2 0 8 0 0 0 0 0	inds ToT 3 3 4 8 1 2 1 10 0 1 2 2 37	PF 4 2 3 2 2 3 0 0 2 0 0 0 0 0	IIS FD 4 2 8 3 1 3 1 1 0 0 0 23	TP 7 11 16 20 3 10 12 0 0 0 4 0 83	AS 2 4 0 1 0 1 0 1 0 1 0 1 0 1 0 1 0 1 0 1 0 1 0 1 0 1 0 1	TO 1 2 3 0 2 0 1 2 0 0 0 0 0 0 11 chn	I 1 2 0 3 2 0 1 0 1 0 1 0 1 0 1 0 1 0 1 0 1 0 1 1 0 1 1 1 2 0 1 1 1 1 2 0 1 1 1 1 1 1 1 1 1 1 1 1 1	Fou Blo BS 0 0 1 0 0 0 0 0 0 0 0 0 0 0 0 0	BA 0 1 1 1 0 0 0 0 0 0 0 1 0 0 0 0 3 3 Is::N0	+/- 9 15 13 15 6 10 -1 8 -2 4 3 16 0NE	1 st F 3 F 2 nd F 3 F GM F 3	FG% 8PT% FT% FG% 8PT% FG% 8PT% FT%	13-28 8-17 8-13 12-26 4-8 13-14 25-54 12-25 21-27	46.4% 47.1% 61.5% 46.2% 50.0% 92.9% 46.3% 48.0% 77.8%
Itesouri - 83 NO. Name 11 Trent Pierce 25 Mark Mitche 0 Anthory Rol 2 Tamar Bate 12 Tony Perkin 11 Cabe Grini 23 Josh Gray 4 Marcus Alle 35 Jacob Crew 23 Aldan Shaw Team Totals	pinson II s s urrick s	F 2 G 3 G 1 1 1 0 0 0	Min 20:03 30:23 31:26 31:30 17:46 16:53 21:12 15:50 04:05 04:52 06:00	Cord: 12 FG M-A 2-5 4-6 3-9 6-9 1-5 3-5 3-5 3-5 4-10 0-1 0-1 0-0 0-2 2-2 25-54	2-3 (1-1 3P M-A 1-4 1-1 2-4 2-3 3-5 2-5 0-0 0-0 0-1 0-0 12-25 Poin	FT M-A 2-3 2-4 8-8 6-6 0-0 1-2 2-2 0-2 0-0 0-0 0-0 0-0 0-0	Re OR 1 0 1 1 0 1 1 0 1 2 0 1 2 2 1 1 1 0 1 1 1 0 1 1 0 1 1 0 1 1 1 0 1 1 0 1 1 1 0 1 1 0 1 1 0 1 1 0 1 1 0 1 1 0 1 1 0 1 1 1 0 1 1 1 0 1 1 1 0 1 1 1 1 0 1 1 1 1 0 1 1 1 1 1 1 1 1 1 1 1 1 1	2 3 3 7 1 2 0 8 0 0 0 0 2 6	Inds ToT 3 3 4 8 1 2 1 10 0 1 2 2 37	Fou PF 4 2 2 2 3 0 2 0 0 0 0 0 1 8	IIS FD 4 2 8 3 1 3 1 1 0 0 0 23	TP 7 11 16 20 3 10 12 0 0 0 4 0 83	AS 2 4 0 1 0 1 0 1 0 1 0 1 0 1 0 1 0 1 0 1 0 1 0 1 0 1 0 1	TO 1 2 0 2 0 1 2 0 1 2 0 1 2 0 1 2 0 11 theta 11 11 11	ST 1 2 0 3 2 0 1 0 1 0 1 0 10 10 ical	Fou Bld BS 0 0 1 0 0 0 0 0 0 0 0 0 0 0 0 0	Docks BA 0 1 1 1 0 0 0 0 0 1 0 0 0 0 1 0 0 0 3 Is::N ⁰	+/- 9 15 13 15 6 10 -1 8 -2 4 3 16 0NE	1 st F 3 F 2 nd F 3 F GM F 3	FG% 8PT% FT% FG% 8PT% FG% 8PT% FT%	13-28 8-17 8-13 12-26 4-8 13-14 25-54 12-25 21-27	46.4% 47.1% 61.5% 46.2% 50.0% 92.9% 46.3% 48.0% 77.8%
Ilissouri - 83 NO. Name 11 Trent Pierce 25 Mark Mitche 0 Anthony Rol 2 Tamar Bater 12 Tony Parkin 31 Caleb Grill 1 Marques W 33 Josh Gray 4 Marcus Alle 5 Jacob Crew 23 Aldan Shaw Team Totals Biggest lead	urrick s LSU 2 (1 st 19:37	F 2 G 3 G 1 1 1 2 1 0 0 0 0	Min 20:03 30:23 31:26 31:30 17:46 16:53 21:12 15:50 04:05 04:52 06:00	cord: 12 FG M-A 2-5 4-6 3-9 6-9 1-5 3-5 4-10 0-1 0-1 0-0 0-2 2-2 25-54 25-54	2-3 (1-1 3P M-A 1-4 1-1 2-4 2-3 3-5 2-5 0-0 0-0 0-1 0-0 12-25 Poin	FT N-A 2-3 2-4 8-8 6-6 0-0 1-2 2-2 0-0 0-0 0-0 0-0 0-0 0-0 0	Re OR 1 0 1 1 0 1 1 0 1 2 0 1 2 2 1 1 1 0 1 1 1 0 1 1 0 1 1 0 1 1 1 0 1 1 0 1 1 1 0 1 1 0 1 1 0 1 1 0 1 1 0 1 1 0 1 1 0 1 1 1 0 1 1 1 0 1 1 1 0 1 1 1 1 0 1 1 1 1 0 1 1 1 1 1 1 1 1 1 1 1 1 1	DR 2 3 3 7 1 2 0 8 0 0 0 0 0 2 6	100 100 100 100 122 377 U M	For PF 4 2 2 3 0 2 2 3 0 0 0 0 0 1 8	IIS FD 4 2 8 3 1 3 1 1 0 0 0 23	TP 7 11 16 20 3 10 12 0 0 0 4 0 83 83	Te 2 2 4 2 4 0 1 0 0 1 0 0 1 0 0 1 6 Te od b	TO 1 2 0 2 0 1 2 0 1 2 0 1 2 0 1 2 0 0 1 2 0 0 0 0 0 0 0 0 0 0 0 11 chn y Per	ST 1 2 0 3 2 0 1 0 1 0 1 0 1 0 1 0 1 0 1 0 1 0 1 0 1 0 1 0 1 0 1 0 1 0 1 0 1 0 1 0 1 0 1 0 0 1 0 0 1 0 0 1 0 0 1 0 0 0 1 0 0 0 1 0 0 0 1 0 0 0 1 0 0 0 1 0 0 0 1 0 0 0 1 0 0 0 0 1 0 0 0 0 0 0 0 0 0 0 0 0 0	Fou Bla BS 0 0 1 0 0 0 0 0 0 0 0 0 0 0 0 0	Docks BA 0 1 1 1 0 0 0 0 0 0 1 1 0 0 0 0 0 1 1 0 0 0 0 1 1 0 0 0 1 1 0 0 0 0 1 1 0 0 0 0 1 1 1 0 0 0 1 1 1 0 0 0 0 1 1 1 0 0 0 0 1 1 1 0	+/- 9 15 13 15 6 10 -1 8 -2 4 3 16 0NE	1 st F 3 F 2 nd F 3 F GM F 3	FG% 8PT% FT% FG% 8PT% FG% 8PT% FT%	13-28 8-17 8-13 12-26 4-8 13-14 25-54 12-25 21-27	46.4% 47.1% 61.5% 46.2% 50.0% 92.9% 46.3% 48.0% 77.8%
Ilisouri - 83 NO. Name 11 Trent Piece 25 Mark Mitche 25 Mark Mitche 25 Jacob 22 Tamar Bate 21 Carbo Aril 1 Marques Wi 35 Jacob Crew 33 Jach Gray 34 Marcus Alia 35 Jacob Crew 23 Adan Shaw Totals Biggest lead Best Scoring Ru	urrick s LSU 2 (1 st 19:37	F 2 G 3 G 1 1 1 2 1 0 0 0 0	Min 20:03 30:23 31:26 31:30 17:46 16:53 21:12 15:50 04:05 04:05 04:52 06:00 Mizz (2 nd 1	cord: 12 FG M-A 2-5 4-6 3-9 6-9 1-5 3-5 4-10 0-1 0-1 0-0 0-2 2-2 25-54 25-54	2-3 (1-1 3P M-A 1-4 1-1 2-4 2-3 1-2 2-5 2-5 2-5 2-5 0-0 0-0 0-1 12-25 Point Turn Paint	FT N-A 2-3 2-4 8-8 6-6 0-0 1-2 2-2 0-0 0-0 0-0 0-0 0-0 0-0 0	Re OR 1 0 1 1 0 1 1 0 1 1 2 0 1 2 2 1 1 0 1 1 0 1 1 0 1 1 0 1 1 0 1 1 0 1 1 0 1 1 0 1 1 0 1 1 0 0 1 1 0 0 1 1 0 0 1 1 0 0 1 1 0 0 1 1 0 0 1 1 0 0 1 1 0 0 1 1 1 0 0 1 1 1 0 0 1 1 1 0 0 1 1 1 0 0 0 1 1 1 1 0 0 0 1 1 1 1 0 0 0 1 1 1 1 0 0 0 0 1 1 1 1 0 0 0 1 1 1 1 0 0 0 0 0 0 1 1 1 0 0 0 0 0 1 1 2 2 1 1 1 1 1 1 1 1 1 1 1 1 1	2 3 3 7 1 2 0 8 0 0 0 0 2 6 LS 11 2 2 6	100 100 100 100 122 377 U M	Fou PF 4 2 3 0 2 0 0 0 0 0 1 18 izzon 20	IIS FD 4 2 8 3 1 3 1 1 0 0 0 23	TP 7 11 16 20 3 10 12 0 0 0 4 0 83 83	AS 2 4 0 1 0 1 0 1 0 1 0 1 0 1 0 1 0 1 0 1 0 1 0 1 0 1 0 1	TO 1 2 0 2 0 1 2 0 1 2 0 1 2 0 1 2 0 11 theta 11 11 11	ST 1 2 0 3 2 0 1 0 1 0 1 0 1 0 1 0 1 0 1 0 1 0 1 0 1 0 1 0 1 0 1 0 1 0 1 0 1 0 1 0 1 0 1 0 0 1 0 0 1 0 0 1 0 0 1 0 0 0 1 0 0 0 1 0 0 0 1 0 0 0 1 0 0 0 1 0 0 0 1 0 0 0 1 0 0 0 0 1 0 0 0 0 0 0 0 0 0 0 0 0 0	Fou Bld BS 0 0 1 0 0 0 0 0 0 0 0 0 0 0 0 0	Docks BA 0 1 1 1 0 0 0 0 0 1 0 0 0 0 1 0 0 0 3 Is::N ⁰	+/- 9 15 13 15 6 10 -1 8 -2 4 3 16 0NE	1 st F 3 F 2 nd F 3 F GM F 3	FG% 8PT% FT% FG% 8PT% FG% 8PT% FT%	13-28 8-17 8-13 12-26 4-8 13-14 25-54 12-25 21-27	46.4% 47.1% 61.5% 46.2% 50.0% 92.9% 46.3% 48.0% 77.8%
Missouri - 83 NO. Name 11 Trent Pierce 25 Mark Mitche 0 Anthony Rol 2 Tamar Bate 12 Tony Perkin 31 Caleb Grill 1 Marques W: 33 Josh Gray 34 Marcus Alle 35 Jacob Crew 23 Aidan Shaw Team	urrick s LSU 2 (1 st 19:37	F 2 G 3 G 1 1 1 (((() 2 1 8	Min 20:03 30:23 31:26 31:30 17:46 16:53 21:12 15:50 04:05 04:05 04:52 06:00 Mizz (2 nd 1	cord: 12 FG M-A 2-5 4-6 3-9 6-9 1-5 3-5 4-10 0-1 0-1 0-0 0-2 2-2 25-54 25-54	2-3 (1-1 3P M-A 1-4 1-1 2-4 2-3 1-2 2-5 0-0 0-0 0-1 0-0 0-1 0-0 12-25 Poin Turn Paint Seco	FT M-A 2-3 2-4 8-8 6-6 6-0 0-0 1-2 2-2 2-2 0-2 0-2 0-2 0-0 0-0 0-0 0-0 0	Re OR 1 0 1 1 0 1 1 0 1 1 2 0 1 2 2 1 1 0 0 1 1 0 0 1 1 0 0 1 1 0 0 1 1 0 0 1 1 0 0 1 1 0 0 1 1 0 0 1 1 0 0 1 1 0 0 1 1 0 0 1 1 0 0 1 1 0 0 1 1 0 0 1 1 0 0 1 1 1 0 0 1 1 1 0 0 0 1 1 1 0 0 0 1 1 1 0 0 0 1 1 1 0 0 0 1 1 1 0 0 0 1 1 1 0 0 0 0 1 1 1 0 0 0 0 1 1 2 2 0 0 0 0 0 0 0 0 0 0 0 0 0	2 3 3 7 1 2 0 8 0 0 0 0 2 6 LS 11 2 2 6	Inds TOT 3 3 4 8 1 2 1 10 0 1 2 2 37 V M 8 4 8 1 2 1 10 0 1 2 3 3 4 8 1 2 2 3 3 4 8 1 1 2 2 3 3 4 8 1 1 2 2 3 3 4 8 1 1 2 2 3 3 4 8 1 1 1 1 1 1 1 1 1 1 1 1 1	For PF 4 2 3 2 2 3 0 2 0 0 0 0 0 1 18 izzon 20 24	IIS FD 4 2 8 3 1 3 1 1 0 0 0 23	TP 7 11 16 20 3 10 12 0 0 4 0 4 0 83 Peri	Te 2 2 4 2 4 0 1 0 0 1 0 0 1 0 0 1 6 Te od b	TO 1 2 0 2 0 1 2 0 1 2 0 1 2 0 1 2 0 0 1 2 0 0 0 0 0 0 0 0 0 0 0 11 chn y Per	ST 1 2 0 3 2 0 1 0 1 0 1 0 1 0 1 0 1 0 1 0 1 0 1 0 1 0 1 0 1 0 1 0 1 0 1 0 1 0 1 0 1 0 0 1 0 0 1 0 0 0 1 0 0 0 1 0 0 0 1 0 0 0 1 0 0 0 1 0 0 0 1 0 0 0 1 0 0 0 1 0 0 0 1 0 0 0 0 1 0 0 0 0 1 0 0 0 0 0 1 0 0 0 0 0 0 0 0 0 0 0 0 0	Fou Bla BS 0 0 1 0 0 0 0 0 0 0 0 0 0 0 0 0	Docks BA 0 1 1 1 0 0 0 0 0 0 1 1 0 0 0 0 0 1 1 0 0 0 0 1 1 0 0 0 1 1 0 0 0 0 1 1 0 0 0 0 1 1 1 0 0 0 1 1 1 0 0 0 0 1 1 1 0 0 0 0 1 1 1 0	+/- 9 15 13 15 6 10 -1 8 -2 4 3 16 0NE	1 st F 3 F 2 nd F 3 F GM F 3	FG% 8PT% FT% FG% 8PT% FG% 8PT% FT%	13-28 8-17 8-13 12-26 4-8 13-14 25-54 12-25 21-27	46.4% 47.1% 61.5% 46.2% 50.0% 92.9% 46.3% 48.0% 77.8%



Tear Totals

Totals

Official Basketball Box Score - Final Vanderbilt at LSU

Game Time: 3:30 PM Game Duration: 2:18 Attendance: 8.479

01/04/25 M aravich Assembly Center, E 2024-25 Men's Basketball
 Becond: 31-16-00

 FOI A
 FOI A
 Sounds
 Formation Pre-Frag
 TP
 AS
 TO
 SOUNDS
 FOIL A
 SOUNDS
 SOUNDS

 Officials: Joe Lindsay, Olandis Poole, Garrick Sha Vanderbilt - 80
 Shooting By Period

 1st FG%
 15-34
 44.

 3PT%
 2-14
 14.

 FT%
 2-6
 33.
 No. Name 5 Tyler Nickel 99 Devin McGlockton 4 Grant Hufman 11 A.J. Hoggard 30 Chris Manon 1 Jason Edwards 24 Jaylen Carey 3 Tyler Tanner Team
 Shooting By Period

 1⁸¹ FG%
 15-34
 44.1%

 3PT%
 2-44
 13.3%

 FT%
 2-6
 33.3%

 2nd FG%
 13-30
 43.3%

 3PT%
 6-12
 50.0%

 FT%
 14-18
 77.8%

 GM FG%
 28-64
 43.8%

 3PT%
 8-26
 30.8%

 FT%
 16-24
 66.7%

 Dard Bull Deduction 4-0
 Bacharder 4-0

 Technical Fouls: NONE

 Min
 FG
 M
 R
 Rebonds
 Fouls
 PF
 A
 TO
 ST
 Blocks
 +

 19:01
 24.0
 0.0
 0-2
 2
 4
 3
 1
 0
 1
 0
 1
 0
 1
 0
 1
 0
 1
 0
 1
 0
 1
 0
 1
 0
 1
 0
 1
 0
 1
 0
 1
 0
 1
 0
 1
 0
 1
 0
 1
 0
 1
 0
 1
 0
 1
 0
 1
 0
 1
 0
 1
 0
 1
 0
 0
 0
 0
 2
 2
 1
 1
 0
 0
 0
 0
 0
 0
 0
 0
 0
 0
 0
 0
 0
 0
 0
 0
 0
 0
 0
 0
 0
 0
 0
 0
 0
 0
 0 Technical Fouls::NONE LSU 72
 Shooting By Pe

 1% FG%
 9-19

 3PT%
 1-4

 FT%
 8-10

 2nd FG%
 15-29

 3PT%
 4-14

 FT%
 10-13

 GM FG%
 24-48

 3PT%
 5-18

 FT%
 19-23

 Dead Ball Rebo
 Ball Rebo
 NO. Name 10 Daimion Collins 11 Corey Chest 1 Jordan Sears 4 Dij Balley 5 Cam Carter 0 Vyctorius Miller 6 Robert Miller III 3 Curtis Givens III 20 Derek Fountain Team riod 47.4% 25.0% 80% 51.7% 28.6% 84.6% 50.0% 27.8% 82.6% Dead Ball Technical Fouls::NON

Biggest lead 13 (VAN (1 st 3:16)	LSU	Points from	VAN	LSU	Period	h D.		
	(1 st 3:16)								
		4 (1** 17:57)	Turnovers	18	9		1st	2nd	TOT
Best Scoring Run 9(1	1 st 3:16)	7(2 nd 6:34)	Paint	36	36				
Lead Changes	3	3	Second Chance	18	4	VAN	34	46	80
Times Tied	Ę	5	Fast Breaks	11	8	LSU	07	45	72
Time with Lead	33:29	02:50	Bench	40	8	150	21	40	12

<u> LIVESTATS</u>

vC	aa				01/11/25	O 5 The San	dy ar	Baski LSU Id John 2024-2	at C Black	Die I Pavi	Mis Ilon a	S 1 Oke		Oxford	l, Miss						Game I	Time: 5:0 Duration: ndance: §
.su-	65		Ro	cord: 11	-5 /0-3												Offi	cials: C	wen Sho	rtt, Byr	on Jarrett,	Lucas Sa
			1	FG	3P	FT	Be	bour	ds	For	ıls					Blo	cks		S	hooti	ng By P	eriod
NO.	Name		Min	M-A	MA	M-A	OR		гот	PF		TP	AS	то	ST	BS	BA	+/-	1 st F		10-28	35.79
10	Daimion Collin	ns F	32:13	6-8	0-1	2-2	4	0	4	2	3	14	0	0	1	0	0	-23	3	PT%	3-18	16.7
11	Corey Chest	F		0-0	0-0	0-0	0	1	1	0	0	0	1	2	0	1	Ő	-11		т%	3-3	100
3	Curtis Givens	III G	21:36	2-8	2-7	0-0	1	3	4	1	1	6	2	3	0	0	1	-14	2 nd F	G%	14-31	45.2
4	Dii Bailev	G		1-5	0-2	0-0	2	6	8	1	3	2	3	3	2	0	1	-15		PT%	4-13	30.8
5	Cam Carter	G		7-18	2-9	0-0	0	4	4	2	1	16	2	3	2	1	1	-13		т%	7-7	100
0	Vyctorius Mille		17:29	0-2	0-2	2-2	0	3	3	3	1	2	0	1	0	0	0	1	GM F		24-59	40.7
1	Jordan Sears		35:07	3-12	2-8	2-2	1	2	3	1	1	10	6	4	3	õ	õ	-2		PT%	7-31	22.6
6	Bobert Miller I		07:47	2-2	0-0	2-2	2	0	2	4	1	6	1	0	1	Ő	Ő	11		т%	10-10	100.0
20	Derek Founta		08:01	1-1	0-0	0-0	0	0	0	0	0	2	0	õ	0	0	0	1	<u> </u>		Ball Reb	
2	Mike Williams		03:25	2.3	1-2	2-2	0	1	1	0	1	7	Ő	0	1	0	0	5		Deau	Dall Neu	Junus. (
- Tear			00.00	- 0			1	2	3			0		1								
Tota				24-59	7-31	10-10	11	_	-	14	10	65	15	17	10	2	3	-12				
iota	15																					
le M	liss - 77		Re	cord: 14				bou		Fo			Te		_	Foul	ls::N	ONE	s	hooti	ng By P	eriod
NO.	Name		Min	Cord: 14 FG M=A	1-2 (3-0 3P M-A) FT M-A	Re	bour	nds TOT	Fo	uls	тр	Te AS	то	ST	Fou Blc BS	IS::N	0NE	1 st F	G %	10-27	37.0
NO. 0	Name Malik Dia	F	Min 25:35	cord: 14 FG M-A 8-14	1-2 (3-0 3P M-A 2-4) FT M-A 1-2	Re OR	bour DR 7	nds TOT 7	Fo PF	uls FD 2	TP	Te AS 1	то 0	ST	Fou Blc BS 2	BA 0	+/-	1 st F 3	G% PT%	10-27 5-14	37.0 35.7
NO. 0 3	Name Malik Dia Sean Pedulla	G	Min 25:35 32:54	Cord: 14 FG M-A 8-14 3-9	3P M-A 2-4 1-7) FT M-A 1-2 4-4	Re or 0	bour DR 7 2	nds TOT 7 2	Fo PF	uls FD 2 3	TP 19	Te AS 1 4	TO 0 2	ST 0 2	Foul Blc BS 2 0	BA 0 0	+/- 14 13	1 st F 3 F	G% PT% T%	10-27 5-14 3-6	37.0 35.7 50
NO. 0 3 7	Name Malik Dia Sean Pedulla Davon Barnes	G S G	Min 25:35 32:54 18:58	FG M-A 8-14 3-9 1-2	2 (3-0 3P M-A 2-4 1-7 0-0) FT M-A 1-2 4-4 0-0	Re or 0 0	DR 7 2 2	nds TOT 7 2 2	Fo PF 1 1 4	uls FD 2 3 0	TP 19 11 2	Te AS 1 4 0	TO 0 2 1	ST 0 2 2	Foul Blc BS 2 0 0	BA 0 1	+/- 14 13 3	1 st F 3 F 2 nd F	G% PT% T% G%	10-27 5-14 3-6 17-28	37.0 35.7 50
NO. 0 3 7 11	Name Malk Dia Sean Pedulla Davon Barnes Matthew Murr	G s G rell G	Min 25:35 32:54 18:58 30:56	FG M-A 8-14 3-9 1-2 3-10	2 (3-0 3P M-A 2-4 1-7 0-0 2-6) FT M-A 1-2 4-4 0-0 1-2	Re OR 0 0 0 1	DR 7 2 2 3	nds тот 7 2 2 4	Fo PF 1 1 4 0	uls FD 2 3 0 2	TP 19 11 2 9	Te AS 1 4 0 6	TO 0 2 1 3	ST 0 2 2 1	Foul BS 2 0 0	DCKS BA 0 0 1 0	+/- 14 13 3 9	1 st F 3 F 2 nd F 3	G% PT% T% G% PT%	10-27 5-14 3-6 17-28 4-11	37.0 35.7 50 60.7 36.4
NO. 0 3 7 11 14	Name Malik Dia Sean Pedulla Davon Barnes Matthew Murr Dre Davis	G s G rell G G	Min 25:35 32:54 18:58 30:56 32:06	Cord: 14 FG M-A 8-14 3-9 1-2 3-10 3-4	3P M-A 2-4 1-7 0-0 2-6 2-2) FT 1-2 4-4 0-0 1-2 2-2	Re 0R 0 0 1 2	DR 7 2 2 3 4	nds TOT 7 2 2 4 6	Fo PF 1 1 4 0 3	uls FD 2 3 0 2 1	TP 19 11 2 9 10	AS 1 4 0 6 1	TO 0 2 1 3 1	ST 0 2 2 1	Foul Blc BS 2 0 0 0 0	0 0 0 1 0 0	+/- 14 13 3 9 14	1 st F 3 F 2 nd F 3 F	G% PT% T% G% PT% T%	10-27 5-14 3-6 17-28 4-11 11-13	37.0 35.7 50 60.7 36.4
NO. 0 3 7 11 14 4	Name Malik Dia Sean Pedulla Davon Barnes Matthew Murr Dre Davis Jaemyn Brake	G s G rell G G efie l d	Min 25:35 32:54 18:58 30:56 32:06 21:37	Cord: 14 FG 8-14 3-9 1-2 3-10 3-4 5-8	2 (3-0 3P M-A 2-4 1-7 0-0 2-6 2-2 0-1) FT M-A 1-2 4-4 0-0 1-2 2-2 6-7	Re OR 0 0 1 2 1	DR 7 2 2 3 4 4	nds TOT 2 2 4 6 5	Fo PF 1 1 4 0 3 1	uls FD 2 3 0 2 1 5	TP 19 11 2 9 10 16	AS 1 4 0 6 1 2	TO 0 2 1 3 1 3	ST 0 2 2 1 1 2	Foul BS 2 0 0 0 0 0	0 0 0 1 0 0 1	+/- 14 13 3 9 14 0	1 st F 3 F 2 nd F 3 F GM F	G% PT% T% G% PT% T% G%	10-27 5-14 3-6 17-28 4-11 11-13 27-55	37.0 35.7 50 60.7 36.4 84.6 49.1
NO. 0 3 7 11 14 4 5	Name Malik Dia Sean Pedulla Davon Barnes Matthew Murr Dre Davis Jaemyn Brake Jaylen Murray	G s G rell G efield /	Min 25:35 32:54 18:58 30:56 32:06 21:37 29:45	Cord: 14 FG 8-14 3-9 1-2 3-10 3-4 5-8 4-8	2 (3-0 3P M-A 2-4 1-7 0-0 2-6 2-2 0-1 2-5) FT M-A 1-2 4-4 0-0 1-2 2-2 6-7 0-0	Re or 0 0 1 2 1 0	DR 7 2 2 3 4 4 4 1	nds TOT 2 2 4 6 5 1	Fo PF 1 1 4 0 3 1 1	FD 2 3 0 2 1 5 0	TP 19 11 2 9 10 16 10	Te AS 1 4 0 6 1 2 3	TO 2 1 3 1 3 3	ST 0 2 2 1 1 2 2 2	Foul BS 2 0 0 0 0 0 1	0 0 0 0 1 0 0 1 0 0 1 0	+/- 14 13 3 9 14 0 8	1 st F 3 F 2 nd F 3 F GM F 3	G% PT% T% G% PT% G% PT%	10-27 5-14 3-6 17-28 4-11 11-13 27-55 9-25	37 0 35 7 50 60 7 36 4 84 6 49 1 36 0
NO. 0 3 7 11 14 4 5 8	Name Malk Dia Sean Pedulla Davon Barnes Matthew Murr Dre Davis Jaemyn Brak Jaylen Murray Eduardo Klafk	G s G rell G efield /	Min 25:35 32:54 18:58 30:56 32:06 21:37 29:45 06:45	Cord: 14 FG N-A 8-14 3-9 1-2 3-10 3-4 5-8 4-8 0-0	-2 (3-0 3P M-A 2-4 1-7 0-0 2-6 2-2 0-1 2-5 0-0) FT M-A 1-2 4-4 0-0 1-2 2-2 6-7 0-0 0-2	Re OR 0 0 1 2 1 0 1	DR 7 2 2 3 4 4 4 1 1	nds TOT 7 2 4 6 5 1 2	Fo PF 1 1 4 0 3 1 1 1 1	uls FD 2 3 0 2 1 5 0 1	TP 19 11 2 9 10 16 10 0	AS 1 4 0 6 1 2 3 2	TO 2 1 3 1 3 3 0	ST 0 2 2 1 1 2 2 2 2 2	Bio BS 2 0 0 0 0 0 1 0	BA 0 0 0 1 0 0 1 0 0 1 0 0 0	+/- 14 13 3 9 14 0 8 8	1 st F 3 F 2 nd F 3 F GM F 3	G% PT% T% G% PT% T% G%	10-27 5-14 3-6 17-28 4-11 11-13 27-55	37 0 35 7 50 60 7 36 4 84 6 49 1 36 0
NO. 0 3 7 11 14 4 5 8 10	Name Malk Dia Sean Pedulla Davon Barnes Matthew Murr Dre Davis Jaemyn Brak Jaylen Murray Eduardo Klafk John Bol	G s G rell G efield /	Min 25:35 32:54 18:58 30:56 32:06 21:37 29:45 06:45 00:42	Cord: 14 FG N+A 8-14 3-9 1-2 3-10 3-4 5-8 4-8 0-0 0-0	-2 (3-0 3P M-A 2-4 1-7 0-0 2-6 2-2 0-1 2-5 0-0 0-0 0-0) FT M-A 1-2 4-4 0-0 1-2 2-2 6-7 0-0 0-2 0-0	Re or 0 0 1 2 1 0 1 0 1 0	DR 7 2 2 3 4 4 1 1 0	nds TOT 7 2 2 4 6 5 1 2 0	Fo PF 1 1 4 0 3 1 1 1 1 0	uls FD 2 3 0 2 1 5 0 1 0 1 0	TP 19 11 2 9 10 16 10 0 0	AS 1 4 0 6 1 2 3 2 0	TO 2 1 3 1 3 3 0 0	ST 0 2 2 1 1 2 2 2 2 0	Foul BS 2 0 0 0 0 0 1 0 0 0 0	0 0 0 1 0 0 1 0 0 0 0 0 0 0 0 0 0 0 0 0	+/- 14 13 3 9 14 0 8 8 -4	1 st F 3 F 2 nd F 3 F GM F 3	G% PT% G% PT% G% PT% T%	10-27 5-14 3-6 17-28 4-11 11-13 27-55 9-25	37.0 35.7 50 60.7 36.4 84.6 49.1 36.0 73.7
NO. 0 3 7 11 14 4 5 8 10 55	Name Malik Dia Sean Pedulla Davon Barnes Matthew Murr Dre Davis Jaemyn Brak, Jaylen Murray Eduardo Klafk John Bol Cam Brent	G s G rell G efield /	Min 25:35 32:54 18:58 30:56 32:06 21:37 29:45 06:45	Cord: 14 FG N-A 8-14 3-9 1-2 3-10 3-4 5-8 4-8 0-0	-2 (3-0 3P M-A 2-4 1-7 0-0 2-6 2-2 0-1 2-5 0-0) FT M-A 1-2 4-4 0-0 1-2 2-2 6-7 0-0 0-2	Re OR 0 0 0 1 2 1 0 1 0 0 0	DR 7 2 2 3 4 4 1 1 0 0	nds TOT 7 2 4 6 5 1 2 0 0	Fo PF 1 1 4 0 3 1 1 1 1	uls FD 2 3 0 2 1 5 0 1	TP 19 11 2 9 10 16 10 0 0 0	AS 1 4 0 6 1 2 3 2	TO 2 1 3 1 3 3 0 0 0	ST 0 2 2 1 1 2 2 2 2 2	Bio BS 2 0 0 0 0 0 1 0	BA 0 0 0 1 0 0 1 0 0 1 0 0 0	+/- 14 13 3 9 14 0 8 8	1 st F 3 F 2 nd F 3 F GM F 3	G% PT% G% PT% G% PT% T%	10-27 5-14 3-6 17-28 4-11 11-13 27-55 9-25 14-19	37.0 35.7 50 60.7 36.4 84.6 49.1 36.0 73.7
NO. 0 3 7 11 14 4 5 8 10 55 Tean	Name Malik Dia Sean Pedulla Davon Barnes Matthew Murr Dre Davis Jaemyn Brak Jaylen Murray Eduardo Klafk John Bol Cam Brent m	G s G rell G efield /	Min 25:35 32:54 18:58 30:56 32:06 21:37 29:45 06:45 00:42	Cord: 14 FG M-A 8-14 3-9 1-2 3-10 3-4 5-8 4-8 0-0 0-0 0-0 0-0	-2 (3-0 3P M-A 2-4 1-7 0-0 2-6 2-2 0-1 2-5 0-0 0-0 0-0 0-0) FT M-A 1-2 4-4 0-0 1-2 2-2 6-7 0-0 0-2 0-0 0-0 0-0	Re or 0 0 1 2 1 0 1 0 1 0 3	2 2 3 4 4 1 1 0 0 0	nds TOT 7 2 2 4 6 5 1 2 0 0 3	Fo PF 1 1 4 0 3 1 1 1 1 0 0	uls FD 2 3 0 2 1 5 0 1 0 1 0 0	TP 19 11 2 9 10 16 10 0 0 0 0	AS 1 4 0 6 1 2 3 2 0 0 0	TO 2 1 3 1 3 3 0 0 0 0 0 0	ST 0 2 2 1 1 2 2 2 2 0 0 0	Bio BS 2 0 0 0 0 0 0 1 0 0 0 0 0 0 0 0 0 0 0 0	bcks BA 0 0 1 0 0 1 0 0 0 0 0 0 0 0 0 0 0 0 0	+/- 14 13 3 9 14 0 8 8 8 -4 -5	1 st F 3 F 2 nd F 3 F GM F 3	G% PT% G% PT% G% PT% T%	10-27 5-14 3-6 17-28 4-11 11-13 27-55 9-25 14-19	37.0 35.7 50 60.7 36.4 84.6 49.1 36.0 73.7
NO. 0 3 7 11 14 4 5 8 10 55 Tear	Name Malik Dia Sean Pedulla Davon Barnes Matthew Murr Dre Davis Jaemyn Brak Jaylen Murray Eduardo Klafk John Bol Cam Brent m	G s G rell G efield /	Min 25:35 32:54 18:58 30:56 32:06 21:37 29:45 06:45 00:42	Cord: 14 FG N+A 8-14 3-9 1-2 3-10 3-4 5-8 4-8 0-0 0-0	-2 (3-0 3P M-A 2-4 1-7 0-0 2-6 2-2 0-1 2-5 0-0 0-0 0-0) FT M-A 1-2 4-4 0-0 1-2 2-2 6-7 0-0 0-2 0-0	Re OR 0 0 0 1 2 1 0 1 0 0 0	DR 7 2 2 3 4 4 1 1 0 0	nds TOT 7 2 4 6 5 1 2 0 0	Fo PF 1 1 4 0 3 1 1 1 1 0	uls FD 2 3 0 2 1 5 0 1 0 1 0 0	TP 19 11 2 9 10 16 10 0 0 0	Te AS 1 4 0 6 1 2 3 2 0 0 0 19	TO 0 2 1 3 1 3 3 0 0 0 0 0 13	ST 0 2 2 1 1 2 2 2 0 0 0 12	Bic B 2 0 0 0 0 1 0 0 0 0 3	BA 0 0 0 0 1 0 0 1 0 0 0 0 0 0 0 0 0 0 0 0 0	+/- 14 13 3 9 14 0 8 8 -4 -5 12	1 st F 3 F 2 nd F 3 F GM F 3	G% PT% G% PT% G% PT% T%	10-27 5-14 3-6 17-28 4-11 11-13 27-55 9-25 14-19	37.0 35.7 50 60.7 36.4 84.6 49.1 36.0 73.7
NO. 0 3 7 11 14 4 5 8 10 55 Tean	Name Malik Dia Sean Pedulla Davon Barnes Matthew Murr Dre Davis Jaemyn Brak Jaylen Murray Eduardo Klafk John Bol Cam Brent m	G s G rell G efield /	Min 25:35 32:54 18:58 30:56 32:06 21:37 29:45 06:45 00:42 00:42	Cord: 14 FG 8-14 3-9 1-2 3-10 3-4 5-8 4-8 0-0 0-0 0-0 0-0 27-55	-2 (3-0 3P M-A 2-4 1-7 0-0 2-6 2-2 0-1 2-5 0-0 0-0 0-0 0-0 9-25) FT M-A 1-2 4-4 0-0 1-2 2-2 6-7 0-0 0-2 0-0 0-0 14-19	Re OR 0 0 1 2 1 0 1 0 0 3 8	2 2 3 4 4 1 1 0 0 0 2 4	nds rot 7 2 2 4 6 5 1 2 0 0 3 32	Fo PF 1 1 4 0 3 1 1 1 0 0 12	uls FD 2 3 0 2 1 5 0 1 0 1 0 0	TP 19 11 2 9 10 16 10 0 0 0 0	Te AS 1 4 0 6 1 2 3 2 0 0 0 19	TO 0 2 1 3 1 3 3 0 0 0 0 0 13	ST 0 2 2 1 1 2 2 2 0 0 0 12	Bic B 2 0 0 0 0 1 0 0 0 0 3	bcks BA 0 0 1 0 0 1 0 0 0 0 0 0 0 0 0 0 0 0 0	+/- 14 13 3 9 14 0 8 8 -4 -5 12	1 st F 3 F 2 nd F 3 F GM F 3	G% PT% G% PT% G% PT% T%	10-27 5-14 3-6 17-28 4-11 11-13 27-55 9-25 14-19	37.0 35.7 50 60.7 36.4 84.6 49.1 36.0 73.7
NO. 0 3 7 11 14 4 5 8 10 55 Tear Tota	Name Malik Dia Sean Pedulla Davon Barnes Matthew Murr Dre Davis Jaarnyn Braks Jaylen Murray Eduardo Klafk John Bol Cam Brent m	G rell G efield / re	Min 25:35 32:54 18:58 30:56 32:06 21:37 29:45 06:45 00:42 00:42	Cord: 14 FG 8-14 3-9 1-2 3-10 3-4 5-8 4-8 0-0 0-0 0-0 0-0 27-55	1-2 (3-0 3P 1-7 0-0 2-6 2-2 0-1 2-5 0-0 0-0 0-0 0-0 9-25 Poin) FT M-A 1-2 4-4 0-0 1-2 2-2 6-7 0-0 0-2 0-0 0-2 0-0 14-19 ts from	Re OR 0 0 1 2 1 0 1 0 0 3 8	DR 7 2 2 3 4 4 1 1 0 0 0 2 4	nds rot 7 2 2 4 6 5 1 2 0 0 3 32 J C	Fo PF 1 1 4 0 3 1 1 1 0 0 12 DM	uls FD 2 3 0 2 1 5 0 1 5 0 1 0 1 1 4	TP 19 11 2 9 10 16 10 0 0 0 0 77	Te AS 1 4 0 6 1 2 3 2 0 0 0 19	TO 2 1 3 1 3 3 0 0 0 0 13 echn	ST 2 2 1 1 2 2 2 0 0 12 ical	Foul Blc BS 2 0 0 0 0 0 1 0 0 0 1 0 0 5 Foul Foul	IS::N BA 0 0 1 0 0 1 0 0 1 0 0 0 0 0 0 0 0 0 0	+/- 14 13 3 9 14 0 8 8 -4 -5 12	1 st F 3 F 2 nd F 3 F GM F 3	G% PT% G% PT% G% PT% T%	10-27 5-14 3-6 17-28 4-11 11-13 27-55 9-25 14-19	37.0 35.7 50 60.7 36.4 84.6 49.1 36.0 73.7
NO. 0 3 7 11 14 4 5 8 10 55 Tean Tota Bigg	Name Malik Dia Sean Pedulla Davon Barnes Matthew Murr Dre Davis Jaemyn Brak Jaylen Murray Eduardo Klafk John Bol Cam Brent m Is	G s G rell G effield / se	Min 25:35 32:54 18:58 30:56 32:06 21:37 29:45 00:42 00:42 00:42 00:42 00:42	Cord: 14 FG N-A 8-14 3-9 1-2 3-10 3-10 3-10 3-4 5-8 4-8 0-0 0-0 0-0 0-0 27-55 A 2:42)	1-2 (3-0 3P 1-7 0-0 2-6 2-2 0-1 2-5 0-0 0-0 0-0 0-0 9-25 Poin Turn) FT M-A 1-2 4-4 0-0 1-2 2-2 6-7 0-0 0-2 0-0 0-0 14-19 ts from overs	Re OR 0 0 1 2 1 0 1 0 0 3 8	Bebour DR 7 2 3 4 1 0 0 24	nds ror 7 2 2 4 6 5 1 2 0 0 3 32 J 0 2 2 4 2 2 4 5 1 2 2 2 4 5 1 2 2 2 4 5 1 2 2 2 4 5 1 2 2 2 4 5 1 2 2 2 4 5 1 2 2 2 4 5 1 2 2 2 4 5 1 2 2 2 4 5 1 2 2 2 4 5 1 2 2 2 4 5 1 2 2 2 4 5 1 2 2 2 4 5 1 2 2 2 4 5 1 2 2 2 2 4 5 1 2 2 2 2 2 2 2 2 2 2 2 2 2	Fo PF 1 1 4 0 3 1 1 1 0 0 12 DM 23	uls FD 2 3 0 2 1 5 0 1 5 0 1 0 1 1 4	TP 19 11 2 9 10 16 10 0 0 0 0 77	Te AS 1 4 0 6 1 2 3 2 0 0 0 19 Te	TO 2 1 3 1 3 0 0 0 0 13 echn	ST 2 2 1 1 2 2 2 0 0 12 ical	Foul Blc BS 2 0 0 0 0 0 1 0 0 0 1 0 0 5 Foul Foul	IS::N BA 0 0 1 0 0 1 0 0 1 0 0 0 0 2 IS::N	+/- 14 13 3 9 14 0 8 8 -4 -5 12	1 st F 3 F 2 nd F 3 F GM F 3	G% PT% G% PT% G% PT% T%	10-27 5-14 3-6 17-28 4-11 11-13 27-55 9-25 14-19	37.0 35.7 50 60.7 36.4 84.6 49.1 36.0 73.7
NO. 0 3 7 11 14 4 5 8 10 55 Tean Tota Bigg	Name Malik Dia Sean Pedulla Davon Barnes Matthew Murr Dre Davis Jaarnyn Braks Jaylen Murray Eduardo Klafk John Bol Cam Brent m	G s G rell G effield / se	Min 25:35 32:54 18:58 30:56 32:06 21:37 29:45 00:42 00:42 00:42 00:42 00:42	Cord: 14 FG N-A 8-14 3-9 1-2 3-10 3-10 3-10 3-4 5-8 4-8 0-0 0-0 0-0 0-0 27-55 A 2:42)	1-2 (3-0 3P 1-7 0-0 2-6 2-2 0-1 2-5 0-0 0-0 0-0 0-0 9-25 Poin) FT M-A 1-2 4-4 0-0 1-2 2-2 6-7 0-0 0-2 0-0 0-0 14-19 ts from overs	Re OR 0 0 1 2 1 0 1 0 0 3 8	Bebour DR 7 2 3 4 1 0 0 24	nds TOT 7 2 2 4 6 5 1 2 0 0 3 32 J 0 2 2 3 32 32	Fo PF 1 1 4 0 3 1 1 1 0 0 1 12 0 0 12 0 0 12 0 0 12 0 0 12 0 0 0 0 0 0 0 0 0 0 0 0 0	P P P P P P P P	TP 19 11 2 9 10 16 10 0 0 0 77	AS 1 4 0 1 2 0 1 1 1 2 0 1 1 1 2 0 1	TO 2 1 3 1 3 3 0 0 0 0 13 echn Peri t 2	ST 0 2 1 1 2 2 0 0 12 ical od S ind	Foul Blc BS 2 0 0 0 0 0 1 0 0 0 1 0 0 5 Foul Scori TO	IS::N BA 0 0 1 0 0 1 0 0 1 0 0 1 0 0 1 0 0 1 0 0 1 0 0 1 0 0 1 0 0 1 0 0 1 0 0 1 0 0 0 1 0 0 0 1 0 0 0 1 0 0 0 0 0 1 0 0 0 0 0 0 0 0 0 0 0 0 0	+/- 14 13 3 9 14 0 8 8 -4 -5 12	1 st F 3 F 2 nd F 3 F GM F 3	G% PT% G% PT% G% PT% T%	10-27 5-14 3-6 17-28 4-11 11-13 27-55 9-25 14-19	37.0 35.7 50 60.7 36.4 84.6 49.1 36.0 73.7
NO. 0 3 7 11 14 4 5 8 10 55 Tear Tota Bigg Best	Name Malik Dia Sean Pedulla Davon Barnes Matthew Murr Dre Davis Jaemyn Brak Jaylen Murray Eduardo Klafk John Bol Cam Brent m Is	G s G rell G effield / se	Min 25:35 32:54 18:58 30:56 32:06 21:37 29:45 06:45 00:42 00:42 00:42 00:42 00:42 01 11 (2 nd	Cord: 14 FG N-A 8-14 3-9 1-2 3-10 3-10 3-10 3-4 5-8 4-8 0-0 0-0 0-0 0-0 27-55 A 2:42)	2 (3-0) 3P MA 2-4 1-7 0-0 2-6 2-2 0-1 2-5 0-0 0-0 0-0 0-0 9-25 Poin Turn Pain) FT M-A 1-2 4-4 0-0 1-2 2-2 6-7 0-0 0-2 0-0 0-0 14-19 ts from overs	Re OR 0 0 0 1 2 1 0 1 0 1 0 3 8	Bebour DR 7 2 3 4 1 0 0 24	nds TOT 7 2 2 4 6 5 1 2 0 0 3 32 J 0 2 2 3 32 32	Fo PF 1 1 4 0 3 1 1 1 0 0 12 DM 23	P P P P P P P P	TP 19 11 2 9 10 16 10 0 0 0 0 77	Te AS 1 4 0 6 1 2 3 2 0 0 19 Te by	TO 2 1 3 1 3 3 0 0 0 0 13 echn Peri t 2	ST 0 2 2 1 1 2 2 0 0 12 ical od S	Foul Blc BS 2 0 0 0 0 1 0 0 1 0 0 0 5 Foul Scori	IS::N BA 0 0 1 0 0 1 0 0 1 0 0 1 0 0 1 0 0 1 0 0 1 0 0 1 0 0 1 0 0 1 0 0 1 0 0 1 0 0 0 1 0 0 0 1 0 0 0 1 0 0 0 0 0 1 0 0 0 0 0 0 0 0 0 0 0 0 0	+/- 14 13 3 9 14 0 8 8 -4 -5 12	1 st F 3 F 2 nd F 3 F GM F 3	G% PT% G% PT% G% PT% T%	10-27 5-14 3-6 17-28 4-11 11-13 27-55 9-25 14-19	37.0° 35.7° 50° 60.7° 36.4° 84.6° 49.1° 36.0° 73.7°
NO. 0 3 7 11 14 4 5 55 Tean Tota Bigg Best Lead	Name Malk Dia Sean Pedulla Davon Barnes Matthew Murr Dre Davis Jaemyn Brak Jaemyn Brak Jahn Bol Cam Brent n Is est lead Scoring Run	G s G rell G effield / te 8 (1 st 10:43) 15(1 st 10:43)	Min 25:35 32:54 18:58 32:06 21:37 29:45 06:45 00:42 00:42 00:42 00:42 00:42 01 11 (2 nd)	Cord: 14 FG N-A 8-14 3-9 1-2 3-10 3-10 3-10 3-4 5-8 4-8 0-0 0-0 0-0 0-0 27-55 A 2:42)	-2 (3-0 3P M-A 2-4 1-7 0-0 2-6 2-2 0-1 2-5 0-0 0-0 0-0 0-0 0-0 9-25 Poin Turn Pain Secc) FT M-A 1-2 4-4 0-0 1-2 2-2 6-7 0-0 0-2 0-0 0-0 14-19 ts from overs t	Re OR 0 0 1 2 1 0 1 0 3 8 1 0 1 0 0 3 8	Bebour DR 7 2 3 4 1 0 0 24	nds TOT 7 2 4 6 5 1 2 0 0 3 32 J 0 2 3 2 3 2 3 2 3 2 3 2 3 2 3 3 2 3 2 3 3 3 3 3 3 3 3 3 3 3 3 3	Fo PF 1 1 4 0 3 1 1 1 0 0 1 12 0 0 12 0 0 12 0 0 12 0 0 12 0 0 0 0 0 0 0 0 0 0 0 0 0	UIS FD 2 3 0 2 1 5 0 1 0 0 1 1 0 0 1 4	TP 19 11 2 9 10 16 10 0 0 0 77	AS 1 4 0 1 2 0 1 1 1 2 0 1 19 Te 1	TO 2 1 3 1 3 0 0 0 0 13 schn Peri t 2 5 3 3 2 1 3 3 1 3 3 1 3 3 1 3 3 1 3 3 1 3 2 5 1 3 1 3 1 3 1 3 1 3 1 3 1 3 2 5 1 3 1 3 1 3 2 5 5 1 1 5 1 1 1 1 1 1 1 1 1 1 1 1 1	ST 0 2 1 1 2 2 0 0 12 ical od S ind	Foul Blc BS 2 0 0 0 0 0 1 0 0 0 1 0 0 5 Foul Scori TO	BA 0 0 0 1 0 0 1 0 0 0 0 0 0 0 0 0 0 0 0	+/- 14 13 3 9 14 0 8 8 -4 -5 12	1 st F 3 F 2 nd F 3 F GM F 3	G% PT% G% PT% G% PT% T%	10-27 5-14 3-6 17-28 4-11 11-13 27-55 9-25 14-19	37.0° 35.7° 50° 60.7° 36.4° 84.6° 49.1° 36.0° 73.7°

vC	aa.					01/14/2	ہ 5 Mar	avich.	insa	s at hbly C	LS	U , Bate		ige			~		Jeb Hartness.	Atte	Duration ndance:
Arkan	isas - 74		Re	cord: 1	1-6 (0-4	3											U	TICIAIS	: Jeb Hartness,	Olendis Po	010, 743.
-u Kan	aua - 14			FG	3P	FT	Re	bour	nds	Fou	ıls	ΤР	AS	то	0.7	Blo	cks	,	Shoot	ing By P	eriod
NO.	Name		Min	M-A	M-A	M-A	OR	DR	тот	PF	FD	IP	AS	10	51	BS	ВА	+/-	1 st FG%	14-32	43.8
3	Adou Thiero	F	33:23	4-11	0-1	5-6	4	6	10	1	4	13	2	1	2	1	4	0	3PT%	4-8	50.0
9	Jonas Aidoo	F	29:53	6-13	0-3	0-1	5	5	10	2	2	12	1	3	0	4	3	7	FT%	4-5	80
11	Karter Knox	F	11:10	1-6	0-2	0-0	1	3	4	0	0	2	0	1	1	0	0	2	2nd FG%	13-37	35.1
2	Boogie Fland	G	38:14	6-17	3-5	4-4	0	1	1	3	3	19	5	2	1	0	1	-2	3PT%	5-12	41.7
21	D.J. Wagner	G	32:41	3-6	2-3	2-2	0	2	2	3	2	10	0	1	0	0	0	6	FT%	7-8	87.5
1	Johnell Davis		27:60	4-8	2-3	0-0	3	2	5	2	0	10	1	3	1	0	0	-6	GM FG%	27-69	39.1
4	Trevon Brazile	э	09:51	2-3	2-2	0-0	1	1	2	2	0	6	2	1	0	1	0	-11	3PT%	9-20	45.0
44	Zvonimir Ivisio	2	06:53	0-2	0-1	0-0	0	0	0	2	0	0	0	0	0	0	1	-4	FT%	11-13	84.6
24	Billy Richmon	d III	09:55	1-3	0-0	0-0	0	0	0	4	0	2	1	0	1	0	2	-12	Dead	Ball Reb	ounds:
Tear	n .						3	0	3			0		0							
Tota	ls			27-69	9-20	11-13	17	20	37	19	11	74	12	12	6	6	11	-4			
LSU -	- 78		Re	cord: 1	2-5 (1-3)							т	echn	ical	Fou	s::N	· ·			
_SU -				FG	3P	FT	1.00	bou		Fo		тр				Blo	ocks	ONE		ing By P	
NO.	Name		Min	FG M-A	3P M-A	FT M-A	OR	DR	тот	PF	FD	ТР	AS	то	ST	Blo	BA	ONE +/-	1 st FG%	10-29	34.5
NO. 10	Name Daimion Collir		Min 30:30	FG M-A 2-2	3P M-A 0-0	FT M-A 3-4	OR 3	DR 7	тот 10	PF 0	FD 2	7	AS	TO	ST	Blo BS 4	BA 0	ONE	1 st FG% 3PT%	10-29 4-12	34.5 33.3
NO. 10 11	Name Daimion Collir Corey Chest	F	Min 30:30 14:20	FG M-A 2-2 1-5	3P M-A 0-0 0-0	FT M-A 3-4 0-0	0R 3 2	DR 7 4	тот 10 6	PF 0 1	FD 2 2	7	AS 1 0	TO 1	ST	Вю вs 4 3	BA 0	ONE	1 st FG% 3PT% FT%	10-29 4-12 10-10	34.5 33.3 100
NO. 10 11 3	Name Daimion Collir Corey Chest Curtis Givens	F III G	Min 30:30 14:20 14:59	FG M-A 2-2 1-5 1-4	3P M-A 0-0 0-0 1-3	FT M-A 3-4 0-0 0-0	0R 3 2 0	DR 7 4 1	тот 10 6 1	PF 0 1 2	FD 2 2 1	7 2 3	AS 1 0 0	TO 1 1	ST 1 0 0	Вю вs 4 3 0	0 1 0	+/- 7 6 7	1 st FG% 3PT% FT% 2 nd FG%	10-29 4-12	34.5 33.3 100 46.2
NO. 10 11 3 4	Name Daimion Collir Corey Chest Curtis Givens Dji Bailey	F III G G	Min 30:30 14:20 14:59 24:17	FG M-A 2-2 1-5 1-4 4-7	3P N=A 0-0 0-0 1-3 0-1	FT M-A 3-4 0-0 0-0 0-0	OR 3 2 0 3	DR 7 4 1 6	тот 10 6 1 9	PF 0 1 2 1	FD 2 2 1	7 2 3 8	AS 1 0 0	TO 1 1 1 0	ST 1 0 0	Blo BS 4 3 0	0 BA 0 1 0 2	+/- 7 -6 -7 2	1 st FG% 3PT% FT% 2 nd FG% 3PT%	10-29 4-12 10-10 12-26 4-10	34.5 33.3 100 46.2 40.0
NO. 10 11 3 4 5	Name Daimion Collir Corey Chest Curtis Givens Dji Bailey Cam Carter	F III G	Min 30:30 14:20 14:59 24:17 35:30	FG M-A 2-2 1-5 1-4 4-7 7-15	3P M-A 0-0 0-0 1-3 0-1 3-6	FT M-A 3-4 0-0 0-0 0-0 10-10	OR 3 2 0 3 0	DR 7 4 1 6 4	тот 10 6 1 9 4	PF 0 1 2 1 3	FD 2 2 1 1 6	7 2 3 8 27	AS 1 0 0 2	TO 1 1 1 0 3	ST 1 0 0 1	Blo BS 4 3 0 1	0 0 1 0 2 0	+/- 7 -6 -7 2 4	1 st FG% 3PT% FT% 2 nd FG%	10-29 4-12 10-10 12-26	34.5 33.3 100 46.2 40.0
NO. 10 11 3 4 5 1	Name Daimion Collir Corey Chest Curtis Givens Dji Bailey Cam Carter Jordan Sears	F III G G	Min 30:30 14:20 14:59 24:17 35:30 27:49	FG MA 2-2 1-5 1-4 4-7 7-15 5-13	3P M-A 0-0 1-3 0-1 3-6 3-8	FT M-A 3-4 0-0 0-0 0-0 10-10 4-4	OR 3 2 0 3 0 0 0	DR 7 4 1 6 4 0	тот 10 6 1 9 4 0	PF 0 1 2 1 3 1	FD 2 2 1 1 6 2	7 2 3 8 27 17	AS 1 0 0 2 3	TO 1 1 1 0 3 1	ST 1 0 0 1 2	Bk BS 4 3 0 1 1 0	DCks BA 0 1 0 2 0 2	+/- 7 6 7 2 4 4	1 st FG% 3PT% FT% 2 nd FG% 3PT% FT% GM FG%	10-29 4-12 10-10 12-26 4-10 16-18 22-55	34.5 33.3 100 46.2 40.0 88.9 40.0
NO. 10 11 3 4 5 1 6	Name Daimion Collir Corey Chest Curtis Givens Dji Bailey Cam Carter Jordan Sears Robert Miller I	F III G G	Min 30:30 14:20 14:59 24:17 35:30 27:49 09:30	FG M-A 2-2 1-5 1-4 4-7 7-15 5-13 0-0	3P M-A 0-0 1-3 0-1 3-6 3-8 0-0	FT M-A 3-4 0-0 0-0 0-0 10-10 4-4 0-0	OR 3 2 0 3 0 0 0 1	DR 7 4 1 6 4 0 0	тот 10 6 1 9 4 0 1	PF 0 1 2 1 3 1 2	FD 2 2 1 1 6 2 0	7 2 3 8 27 17 0	AS 1 0 0 2 3 0	TO 1 1 1 0 3 1 1	ST 1 0 0 1 2 0	Bk BS 4 3 0 1 1 1 0 1	0 BA 0 1 0 2 0 2 0 2 0	+/- 7 6 7 2 4 4 3	1 st FG% 3PT% FT% 2 nd FG% 3PT% FT% GM FG% 3PT%	10-29 4-12 10-10 12-26 4-10 16-18 22-55 8-22	34.5 33.3 100 46.2 40.0 88.9 40.0 36.4
NO. 10 11 3 4 5 1 6 20	Name Daimion Collir Corey Chest Curtis Givens Dji Bailey Cam Carter Jordan Sears Robert Miller I Derek Fountai	F III G G G III	Min 30:30 14:20 14:59 24:17 35:30 27:49 09:30 25:40	FG M-A 2-2 1-5 1-4 4-7 7-15 5-13 0-0 0-7	3P M-A 0-0 1-3 0-1 3-6 3-8 0-0 0-3	FT M-A 3-4 0-0 0-0 0-0 10-10 4-4 0-0 6-6	OR 3 2 0 3 0 0 1 1	DR 7 4 1 6 4 0 0 0 4	тот 10 6 1 9 4 0 1 5	PF 0 1 2 1 3 1 2 1	FD 2 2 1 1 6 2 0 3	7 2 3 8 27 17 0 6	AS 1 0 0 2 3 0 2	TO 1 1 1 0 3 1 1 2	ST 1 0 0 1 2 0 3	Blo BS 4 3 0 1 1 0 1 0 1	0 BA 0 1 0 2 0 2 0 1 1 1 0 2 0 1 1 0 1 1 1 1 1 1 1 1 1 1 1 1 1	+/- 7 -6 -7 2 4 4 -3 10	1 st FG% SPT% FT% 2 nd FG% 3PT% FT% GM FG% 3PT% FT%	10-29 4-12 10-10 12-26 4-10 16-18 22-55 8-22 26-28	34.5 33.3 100 46.2 40.0 88.9 40.0 36.4 92.9
NO. 10 11 3 4 5 1 6 20 2	Name Daimion Collir Corey Chest Curtis Givens Dji Bailey Cam Carter Jordan Sears Robert Miller I Derek Fountai Mike Williams	F III G G G III	Min 30:30 14:20 14:59 24:17 35:30 27:49 09:30	FG M-A 2-2 1-5 1-4 4-7 7-15 5-13 0-0	3P M-A 0-0 1-3 0-1 3-6 3-8 0-0	FT M-A 3-4 0-0 0-0 0-0 10-10 4-4 0-0	OR 3 2 0 3 0 0 1 1 1 1	DR 7 4 1 6 4 0 0 0 4 1	тот 10 6 1 9 4 0 1 5 2	PF 0 1 2 1 3 1 2	FD 2 2 1 1 6 2 0	7 2 3 8 27 17 0 6 8	AS 1 0 0 2 3 0	TO 1 1 1 0 3 1 1 2 2	ST 1 0 0 1 2 0	Bk BS 4 3 0 1 1 1 0 1	0 BA 0 1 0 2 0 2 0 2 0	+/- 7 6 7 2 4 4 3	1 st FG% SPT% FT% 2 nd FG% 3PT% FT% GM FG% 3PT% FT%	10-29 4-12 10-10 12-26 4-10 16-18 22-55 8-22	34.5 33.3 100 46.2 40.0 88.9 40.0 36.4 92.9
NO. 10 11 3 4 5 1 6 20 2 Tear	Name Daimion Collin Corey Chest Curtis Givens Dji Bailey Cam Carter Jordan Sears Robert Miller 1 Derek Fountai Mike Williams n	F III G G G III	Min 30:30 14:20 14:59 24:17 35:30 27:49 09:30 25:40	FG M-A 2-2 1-5 1-4 4-7 7-15 5-13 0-0 0-7 2-2	3P M-A 0-0 1-3 0-1 3-6 3-8 0-0 0-3 1-1	FT M-A 3-4 0-0 0-0 0-0 10-10 4-4 0-0 6-6 3-4	OR 3 2 0 3 0 0 1 1 1 1 1	DR 7 4 1 6 4 0 0 4 1 0	тот 10 6 1 9 4 0 1 5 2 1	PF 0 1 2 1 3 1 2 1 0	FD 2 2 1 1 6 2 0 3 2	7 2 3 8 27 17 0 6 8 0	AS 1 0 2 3 0 2 2	TO 1 1 1 3 1 1 2 2 3	ST 1 0 0 1 2 0 3 1	Bk BS 4 3 0 1 1 0 1 0 1 0 1	0 BA 0 1 0 2 0 2 0 1 0 1 0	+/- 7 6 -7 2 4 4 3 10 9	1 st FG% SPT% FT% 2 nd FG% 3PT% FT% GM FG% 3PT% FT%	10-29 4-12 10-10 12-26 4-10 16-18 22-55 8-22 26-28	34.5 33.3 100 46.2 40.0 88.9 40.0 36.4 92.9
NO. 10 11 3 4 5 1 6 20 2	Name Daimion Collin Corey Chest Curtis Givens Dji Bailey Cam Carter Jordan Sears Robert Miller 1 Derek Fountai Mike Williams n	F III G G G III	Min 30:30 14:20 14:59 24:17 35:30 27:49 09:30 25:40	FG M-A 2-2 1-5 1-4 4-7 7-15 5-13 0-0 0-7	3P M-A 0-0 1-3 0-1 3-6 3-8 0-0 0-3 1-1	FT M-A 3-4 0-0 0-0 0-0 10-10 4-4 0-0 6-6	OR 3 2 0 3 0 0 1 1 1 1	DR 7 4 1 6 4 0 0 4 1 0	тот 10 6 1 9 4 0 1 5 2	PF 0 1 2 1 3 1 2 1 0	FD 2 2 1 1 6 2 0 3	7 2 3 8 27 17 0 6 8	AS 1 0 0 2 3 0 2 2 10	TO 1 1 1 1 0 3 1 1 2 2 3 15	ST 1 0 0 1 2 0 3 1 8	BI0 BS 4 3 0 1 1 0 1 0 1 1 1	0 BA 0 1 0 2 0 2 0 1 0 1 0 2 0 1 0 2 0 1 6	+/- 7 -6 -7 2 4 4 4 -3 10 9	1 st FG% SPT% FT% 2 nd FG% 3PT% FT% GM FG% 3PT% FT%	10-29 4-12 10-10 12-26 4-10 16-18 22-55 8-22 26-28	34.5 33.3 100 46.2 40.0 88.9 40.0 36.4 92.9
NO. 10 11 3 4 5 1 6 20 2 Tear	Name Daimion Collin Corey Chest Curtis Givens Dji Bailey Cam Carter Jordan Sears Robert Miller 1 Derek Fountai Mike Williams n	F III G G III in III	Min 30:30 14:20 14:59 24:17 35:30 27:49 09:30 25:40 17:25	FG M-A 2-2 1-5 1-4 4-7 7-15 5-13 0-0 0-7 2-2 22-55	3P M-A 0-0 1-3 0-1 3-6 3-8 0-0 0-3 1-1	FT M-A 3-4 0-0 0-0 0-0 10-10 4-4 0-0 6-6 3-4	OR 3 2 0 3 0 0 1 1 1 1 1	DR 7 4 1 6 4 0 0 4 1 0	тот 10 6 1 9 4 0 1 5 2 1	PF 0 1 2 1 3 1 2 1 0	FD 2 2 1 1 6 2 0 3 2	7 2 3 8 27 17 0 6 8 0	AS 1 0 0 2 3 0 2 2 10	TO 1 1 1 1 0 3 1 1 2 2 3 15	ST 1 0 0 1 2 0 3 1 8	BI0 BS 4 3 0 1 1 0 1 0 1 1 1	0 BA 0 1 0 2 0 2 0 1 0 1 0	+/- 7 -6 -7 2 4 4 4 -3 10 9	1 st FG% SPT% FT% 2 nd FG% 3PT% FT% GM FG% 3PT% FT%	10-29 4-12 10-10 12-26 4-10 16-18 22-55 8-22 26-28	34.5 33.3 100 46.2 40.0 88.9 40.0 36.4 92.9
NO. 10 11 3 4 5 1 6 20 2 Tear	Name Daimion Collin Corey Chest Curtis Givens Dji Bailey Cam Carter Jordan Sears Robert Miller 1 Derek Fountai Mike Williams n	F III G G G III	Min 30:30 14:20 14:59 24:17 35:30 27:49 09:30 25:40	FG M-A 2-2 1-5 1-4 4-7 7-15 5-13 0-0 0-7 2-2 22-55	3P M-A 0-0 1-3 0-1 3-6 3-8 0-0 0-3 1-1 5 8-22	FT M-A 3-4 0-0 0-0 10-10 4-4 0-0 6-6 3-4 26-28	OR 3 2 0 3 0 0 1 1 1 1 1 1 2	DR 7 4 1 6 4 0 0 4 1 0 27	тот 10 6 1 9 4 0 1 5 2 1 39	PF 0 1 2 1 3 1 2 1 0 1 1	FD 2 2 1 1 6 2 0 3 2 19	7 2 3 8 27 17 0 6 8 0 78	AS 1 0 0 2 3 0 2 2 10 Te	TO 1 1 1 0 3 1 1 2 2 3 15 echn	ST 1 0 0 1 2 0 3 1 8 ical	Bld BS 4 3 0 1 1 0 1 1 0 1 1 5 0	BA 0 1 0 2 0 2 0 1 0 1 0 6 is:: N	+/- 7 -6 -7 2 4 4 4 -3 10 9	1 st FG% SPT% FT% 2 nd FG% 3PT% FT% GM FG% 3PT% FT%	10-29 4-12 10-10 12-26 4-10 16-18 22-55 8-22 26-28	34.5 33.3 100 46.2 40.0 88.9 40.0 36.4 92.9
NO. 10 11 3 4 5 1 6 20 2 Tear Tota	Name Daimion Collin Corey Chest Curtis Givens Dji Bailey Cam Carter Jordan Sears Robert Miller I Derek Fountai Mike Williams n Is	F III G G III in III	Min 30:30 14:20 14:59 24:17 35:30 27:49 09:30 27:49 09:30 27:49 09:30 27:49 09:30 27:49 17:25	FG M-A 2-2 1-5 1-4 4-7 7-15 5-13 0-0 0-7 2-2 22-55	3P M-A 0-0 1-3 0-1 3-6 3-8 0-0 0-3 1-1	FT M-A 3-4 0-0 0-0 10-10 4-4 0-0 6-6 3-4 26-28 from	OR 3 2 0 3 0 0 1 1 1 1 1 1 2	DR 7 4 1 6 4 0 0 4 1 0	тот 10 6 1 9 4 0 1 5 2 1 39	PF 0 1 2 1 3 1 2 1 0 1 1 0	FD 2 2 1 1 6 2 0 3 2 19	7 2 3 8 27 17 0 6 8 0 78	AS 1 0 0 2 3 0 2 2 10 Te	TO 1 1 1 1 1 2 2 3 15 echn	ST 1 0 0 1 2 0 3 1 8 ical	Bk BS 4 3 0 1 1 1 0 1 1 0 1 1 5 0 0	Docks BA 0 1 0 2 0 2 0 1 0 1 0 6 is ::N	+/- 7 -6 -7 2 4 4 4 -3 10 9	1 st FG% SPT% FT% 2 nd FG% 3PT% FT% GM FG% 3PT% FT%	10-29 4-12 10-10 12-26 4-10 16-18 22-55 8-22 26-28	34.5 33.3 100 46.2 40.0 88.9 40.0 36.4 92.9
NO. 10 11 3 4 5 1 6 20 2 Tear Tota Bigg Best	Name Daimion Collin Corey Chest Curtis Givens Dij Bailey Cam Carter Jordan Sears Robert Miller I Derek Fountai Mike Williams n Is est lead Scoring Run	F III G G G III in III	Min 30:30 14:20 14:59 24:17 35:30 27:49 09:30 25:40 17:25 LSU 9 (2 nd 6	FG M-A 2-2 1-5 1-4 4-7 7-15 5-13 0-0 0-7 2-2 22-55 22-55 (07) (09)	3P M-A 0-0 1-3 0-1 3-6 3-8 0-0 0-3 1-1 5 8-22 Points Turno Paint	FT M-A 3-4 0-0 0-0 10-10 4-4 0-0 6-6 3-4 26-28 26-28	OR 3 2 0 3 0 0 1 1 1 1 1 1 1 2 0 0 0 1 1 1 1 1 2	DR 7 4 1 6 4 0 0 4 1 0 4 1 0 27 27 ARK 16 34	TOT 10 6 1 9 4 0 1 5 2 1 39 LSI 15 26	PF 0 1 2 1 3 1 2 1 0 11	FD 2 2 1 1 6 2 0 3 2 19 Peri	7 2 3 8 27 17 0 6 8 0 78 0 78	AS 1 0 2 3 0 2 2 10 To by P 1st	TO 1 1 1 1 1 2 3 15 echn erioc	ST 1 0 0 1 2 0 3 1 8 ical Scool d	Bk BS 4 3 0 1 1 1 0 1 0 1 5 0 1 5 0 1 5 0 1 7 0 1 7 0 7 7 7 7 7 7 7 7 7 7 7 7 7	Docks BA 0 1 0 2 0 2 0 1 0 1 0 6 is ::N	+/- 7 -6 -7 2 4 4 4 -3 10 9	1 st FG% SPT% FT% 2 nd FG% 3PT% FT% GM FG% 3PT% FT%	10-29 4-12 10-10 12-26 4-10 16-18 22-55 8-22 26-28	34.5 33.3 100 46.2 40.0 88.9 40.0 36.4 92.9
NO. 10 11 3 4 5 1 6 20 2 Tear Tota Bigg Best Lead	Name Daimion Collir Corey Chest Curtis Givens Dij Bailey Cam Carter Jordan Sears Robert Miller I Derek Founta Mike Williams n Mike Williams n Is Scoring Run I Changes	F III G G III in III 12 (1 st 7:02) 12(1 st 7:02) 5	Min 30:30 14:20 14:59 24:17 35:30 27:49 09:30 25:40 17:25 LSU 9 (2 nd 6 14(2 nd 9	FG M-A 2-2 1-5 1-4 4-7 7-15 5-13 0-0 0-7 2-2 22-55 22-55	3P M-A 0-0 1-3 0-1 3-6 3-8 0-0 0-3 1-1 5 8-22 Points Turno Paint Secon	FT M-A 3-4 0-0 0-0 10-10 4-4 0-0 6-6 3-4 26-28 26-28 trom vers d Chan	OR 3 2 0 3 0 0 1 1 1 1 1 1 1 2 0 0 0 1 1 1 1 1 2	DR 7 4 1 6 4 0 0 4 1 0 27 27 ARK 16 34 11	ToT 10 6 1 9 4 0 1 5 2 1 39 LSI 15 26 8	PF 0 1 2 1 3 1 2 1 0 11	FD 2 2 1 1 6 2 0 3 2 19	7 2 3 8 27 17 0 6 8 0 78 0 78	AS 1 0 0 2 3 0 2 2 10 Te	TO 1 1 1 1 1 2 2 3 15 echn	ST 1 0 0 1 2 0 3 1 8 ical Scool d	Bk BS 4 3 0 1 1 1 0 1 1 0 1 1 5 0 0	Docks BA 0 1 0 2 0 2 0 1 0 1 0 6 is ::N	+/- 7 -6 -7 2 4 4 4 -3 10 9	1 st FG% SPT% FT% 2 nd FG% 3PT% FT% GM FG% 3PT% FT%	10-29 4-12 10-10 12-26 4-10 16-18 22-55 8-22 26-28	34.5 33.3 100 46.2 40.0 88.9 40.0 36.4 92.9
NO. 10 11 3 4 5 1 6 20 2 Tear Tota Bigg Best Lead Time	Name Daimion Collin Corey Chest Curtis Givens Dij Bailey Cam Carter Jordan Sears Robert Miller I Derek Fountai Mike Williams n Is est lead Scoring Run	F III G G III III III III III III III III	Min 30:30 14:20 14:59 24:17 35:30 27:49 09:30 25:40 17:25 LSU 9 (2 nd 6 14(2 nd 9	FG MA 2-2 1-5 1-4 4-7 7-15 5-13 0-0 0-7 2-2 22-55 22-55	3P M-A 0-0 1-3 0-1 3-6 3-8 0-0 0-3 1-1 5 8-22 Points Turno Paint	FT M-A 3-4 0-0 0-0 10-10 4-4 0-0 6-6 3-4 26-28 26-28 trom vers d Chan reaks	OR 3 2 0 3 0 0 1 1 1 1 1 1 1 2 0 0 0 1 1 1 1 1 2	DR 7 4 1 6 4 0 0 4 1 0 4 1 0 27 7 ARK 16 34	TOT 10 6 1 9 4 0 1 5 2 1 39 LSI 15 26	PF 0 1 2 1 3 1 2 1 0 1 1 2 1 0	FD 2 2 1 1 6 2 0 3 2 19 Peri	7 2 3 8 27 17 0 6 8 0 78 0 78	AS 1 0 2 3 0 2 2 10 To by P 1st	TO 1 1 1 1 1 2 3 15 echn erioc	ST 1 0 0 1 2 0 3 1 8 ical d Sc d	Bk BS 4 3 0 1 1 1 0 1 0 1 5 0 1 5 0 1 5 0 1 7 0 1 7 0 7 7 7 7 7 7 7 7 7 7 7 7 7	Docks BA 0 1 0 2 0 2 0 1 0 1 0 6 is ::N	+/- 7 -6 -7 2 4 4 4 -3 10 9	1 st FG% SPT% FT% 2 nd FG% 3PT% FT% GM FG% 3PT% FT%	10-29 4-12 10-10 12-26 4-10 16-18 22-55 8-22 26-28	34.5 33.3 100 46.2 40.0 88.9 40.0 36.4 92.9

ALCON D
NCAA

Official Basketball Box Score - Final LSU at Texas A&M 01/18/25 Reed Arena, Bryan-College Station 2024-25 Men's Basketball

Game Time: 7:30 PM Game Duration: 2:01 Attendance: 12,812

_																			enox, Vladimir Vo		
.su	- 57		Re	cord: 12						-					_			_			
NO	Name		Min	FG M-A	3P M-A	FT M-A			INds TOT	Fo		ΤР	AS	то	ST	BIO	BA	+/-	1 st FG%	ng By Pe 9-27	33.3%
10	Daimion Collins	F		1-3	0-1	2-2	0	1	1	4	1	4	1	0	0	1	0	-3	3PT%	4-16	25.0
11	Corey Chest	F	13:00	0-0	0-0	0-0	1	2	3	4	1	0	0	1	0	1	0	-8	FT%	8-9	88.9
3	Curtis Givens III	G	22:44	2-7	2-7	0-0	0	3	3	1	1	6	2	2	0	0	0	-4	2nd FG%	8-20	40.0
4	Dii Bailev	G	29:25	3-6	1-3	0-0	1	4	5	3	0	7	1	3	2	0	0	-5	3PT%	3-13	23,1
5	Cam Carter	G	34:50	5-13	3-6	3-4	0	5	5	2	3	16	4	2	0	2	1	-10	FT%	8-9	88.9
20	Derek Fountain		23:44	1-2	0-1	1-2	1	5	6	4	1	3	1	3	0	0	0	-10	GM FG%	17-47	36.2
1	Jordan Sears		30:23	1-8	1-7	8-8	0	4	4	1	6	11	5	2	1	0	0	-5	3PT%	7-29	24.1
2	Mike Williams III		05:54	1-5	0-4	2-2	0	1	1	0	1	4	0	2	0	0	0	-2	FT%	16-18	88.9
6	Robert Miller III		22:51	3-3	0-0	0-0	3	0	з	2	2	6	0	0	1	1	0	-8	Dead	Ball Rebo	unds:
Tear	m						0	2	2			0		3							
Tota	als			17-47	7-29	16-18	6	27	33	21	16	57	14	18	4	5	1	-11			
													Те	echn	ical	Fou	s::N	ONE			
exas	s A&M - 68		Re	cord: 14	-4 (3-2)																
				FG	3P	FT	Re	bou	nds	Fou	IS	TP	AS	то	eт	Blo	ocks	+/-	Shootii	ng By Pe	riod
NO.	Name		Min	M-A	M-A	M-A	OR	DR	тот	PF	FD	16	AS	10	31	BS	BA	+/-	1 st FG%	12-32	37.5
9	Solomon Washingto	in F	18:32	3-6	1-2	0-1	4	3	7	4	3	7	2	0	2	0	0	14	3PT%	3-11	27.3
15	Henry Coleman III	F	27:52	5-7	0-0	0-2	1	1	2	1	3	10	1	0	1	0	0	12	FT%	3-7	42.9
1	Zhuric Phelps	G		6-13	1-3	0-2	0	6	6	0	2	13	6	2	1	0	1	7	2 nd FG%	14-29	48.3
2	Hayden Hefner	G		0-6	0-3	0-0	2	0	2	2	0	0	0	0	0	0	0	5	3PT%	4-11	36.4
4	Wade Taylor V	G	23:50	3-13											2	0	2	5	FT%	6-14	42.9
		G			1-5	5-6	0	4	4	3	3	12	4	1							
0	Jace Carter	a	16:06	2-4	1-3	0-0	0	0	0	1	0	5	1	0	1	0	1	10	GM FG%	26-61	42.6
10	Jace Carter C.J. Wilcher	G	16:06 15:29	2-4 3-7	1-3 3-6	0-0 0-0	0	0	0 2	1 0	0	5 9	1 0	0	1 0	0	1 0	10 -1	GM FG% 3PT%	26-61 7-22	31.8
10 11	Jace Carter C.J. Wilcher Andersson Garcia	G	16:06 15:29 22:49	2-4 3-7 2-2	1-3 3-6 0-0	0-0 0-0 1-2	0 0 3	0 2 4	0 2 7	1 0 1	0 0 3	5 9 5	1 0 0	0 0 3	1 0 1	0 0 1	1 0 0	10 -1 10	GM FG%	26-61	31.8
10 11 21	Jace Carter C.J. Wilcher Andersson Garcia Pharrel Payne	G	16:06 15:29 22:49 12:38	2-4 3-7 2-2 1-2	1-3 3-6 0-0 0-0	0-0 0-0 1-2 2-7	0 0 3 1	0 2 4 1	0 2 7 2	1 0 1 3	0 0 3 6	5 9 5 4	1 0 0	0 0 3 2	1 0 1 0	0 0 1 0	1 0 0	10 -1 10 -4	GM FG% 3PT% FT%	26-61 7-22	31.8 42.9
10 11 21 35	Jace Carter C.J. Wilcher Andersson Garcia Pharrel Payne Manny Obaseki	G	16:06 15:29 22:49 12:38 12:29	2-4 3-7 2-2 1-2 1-1	1-3 3-6 0-0 0-0 0-0	0-0 0-0 1-2 2-7 1-1	0 0 3 1	0 2 4 1	0 2 7 2 1	1 0 1 3 1	0 0 3 6 1	5 9 5 4 3	1 0 0 1	0 0 3 2 1	1 0 1 0	0 0 1 0 0	1 0 0 1	10 -1 10 -4 -3	GM FG% 3PT% FT%	26-61 7-22 9-21	31.8 42.9
10 11 21 35 24	Jace Carter C.J. Wilcher Andersson Garcia Pharrel Payne Manny Obaseki Jaelyn Lee		16:06 15:29 22:49 12:38	2-4 3-7 2-2 1-2	1-3 3-6 0-0 0-0	0-0 0-0 1-2 2-7	0 0 3 1 0 0	0 2 4 1 1 0	0 2 7 2 1	1 0 1 3	0 0 3 6	5 9 5 4 3 0	1 0 0	0 0 3 2 1 0	1 0 1 0	0 0 1 0	1 0 0	10 -1 10 -4	GM FG% 3PT% FT%	26-61 7-22 9-21	31.8 42.9
10 11 21 35 24 Tear	Jace Carter C.J. Wilcher Andersson Garcia Pharrel Payne Manny Obaseki Jaelyn Lee m		16:06 15:29 22:49 12:38 12:29	2-4 3-7 2-2 1-2 1-1 0-0	1-3 3-6 0-0 0-0 0-0 0-0	0-0 0-0 1-2 2-7 1-1 0-0	0 0 3 1 0 0 3	0 2 4 1 1 0 2	0 2 7 2 1 0 5	1 0 1 3 1 0	0 0 3 6 1 0	5 9 5 4 3 0	1 0 0 1 0	0 0 3 2 1 0 0	1 0 0 0 0	0 0 1 0 0	1 0 1 0 0	10 -1 10 -4 -3 0	GM FG% 3PT% FT%	26-61 7-22 9-21	31.8 42.9
10 11 21 35 24	Jace Carter C.J. Wilcher Andersson Garcia Pharrel Payne Manny Obaseki Jaelyn Lee m		16:06 15:29 22:49 12:38 12:29	2-4 3-7 2-2 1-2 1-1	1-3 3-6 0-0 0-0 0-0	0-0 0-0 1-2 2-7 1-1 0-0	0 0 3 1 0 0	0 2 4 1 1 0	0 2 7 2 1	1 0 1 3 1	0 0 3 6 1 0	5 9 5 4 3 0	1 0 0 1 0 15	0 0 3 2 1 0 9	1 0 0 0 0	0 0 1 0 0 0	1 0 1 0 0 5	10 -1 10 -4 -3 0	GM FG% 3PT% FT%	26-61 7-22 9-21	42.6 31.8 42.9 ounds: 6
10 11 21 35 24 Tear	Jace Carter C.J. Witcher Andersson Garcia Pharrel Payne Manny Obaseki Jaelyn Lee m als		16:06 15:29 22:49 12:38 12:29	2-4 3-7 2-2 1-2 1-1 0-0	1-3 3-6 0-0 0-0 0-0 0-0	0-0 0-0 1-2 2-7 1-1 0-0	0 0 3 1 0 0 3	0 2 4 1 1 0 2	0 2 7 2 1 0 5	1 0 1 3 1 0	0 0 3 6 1 0	5 9 5 4 3 0	1 0 0 1 0 15	0 0 3 2 1 0 9	1 0 0 0 0	0 0 1 0 0 0	1 0 1 0 0 5	10 -1 10 -4 -3 0	GM FG% 3PT% FT%	26-61 7-22 9-21	31.8 42.9
10 11 21 35 24 Tear	Jace Carter C.J. Witcher Andersson Garcia Pharrel Payne Manny Obaseki Jaelyn Lee m als	SUT	16:06 15:29 22:49 12:38 12:29	2-4 3-7 2-2 1-2 1-1 0-0 26-61	1-3 3-6 0-0 0-0 0-0 0-0 7-22	0-0 0-0 1-2 2-7 1-1 0-0 9-21	0 0 3 1 0 0 3 14	0 2 4 1 1 0 2 24	0 2 7 2 1 0 5 38	1 0 1 3 1 0 16	0 0 3 6 1 0 21	5 9 5 4 3 0 0 68	1 0 1 0 15 T	0 0 3 2 1 0 9 echn	1 0 0 0 8 ical	0 0 1 0 0 0	1 0 1 0 5 5	10 -1 10 -4 -3 0	GM FG% 3PT% FT%	26-61 7-22 9-21	31.8 42.9
10 11 21 35 24 Tear Tota	Jace Carler C.J. Witcher Andersson Garcia Pharrel Payne Manny Obaseki Jaelyn Lee m als		16:06 15:29 22:49 12:38 12:29 00:24	2-4 3-7 2-2 1-2 1-1 0-0 26-61	1-3 3-6 0-0 0-0 0-0 7-22 Point	0-0 0-0 1-2 2-7 1-1 0-0 9-21 s from	0 0 3 1 0 0 3 14	0 2 4 1 1 0 2 24	0 2 7 2 1 0 5	1 0 1 0 16	0 0 3 6 1 0 21	5 9 5 4 3 0 0 68	1 0 1 0 15 T	0 0 3 2 1 0 9 echn	1 0 0 0 8 ical	0 0 1 0 0 0 7 Fou	1 0 1 0 5 5 Is::N	10 -1 10 -4 -3 0	GM FG% 3PT% FT%	26-61 7-22 9-21	31.8 42.9
10 11 21 35 24 Tear Tota	Jace Carler C.J. Wicher Andersson Garcia Pharrel Payne Manny Obaseki Jaelyn Lee m als LS gest lead 4 (2 nd	SUT 17:21)	16:06 15:29 22:49 12:38 12:29 00:24	2-4 3-7 2-2 1-2 1-1 0-0 26-61	1-3 3-6 0-0 0-0 0-0 0-0 7-22	0-0 0-0 1-2 2-7 1-1 0-0 9-21 s from	0 0 3 1 0 0 3 14	0 2 4 1 1 0 2 24 LS	0 2 7 2 1 0 5 38	1 0 1 3 1 0 16	0 0 3 6 1 0 21	5 9 5 4 3 0 0 68 Peri	1 0 1 15 Te	0 0 3 2 1 0 9 echn y Pe	1 0 0 0 8 ical riod	0 0 1 0 0 0 Fou	1 0 1 0 5 Is ::N	10 -1 10 -4 -3 0	GM FG% 3PT% FT%	26-61 7-22 9-21	31.8 42.9
10 11 21 35 24 Tear Tota Bigg	Jace Carler C.J. Wicher Andersson Garcia Pharrel Payne Manny Obaseki Jaelyn Lee m als LS gest lead 4 (2 nd	SUT 17:21)	16:06 15:29 22:49 12:38 12:29 00:24 TAM 16 (2 nd 10(2 nd	2-4 3-7 2-2 1-2 1-1 0-0 26-61	1-3 3-6 0-0 0-0 0-0 0-0 7-22 Point Turno Paint	0-0 0-0 1-2 2-7 1-1 0-0 9-21 s from	0 0 3 1 0 0 3 3 14	0 2 4 1 1 0 2 24 24	0 2 7 2 1 0 5 38	1 0 1 0 16 16	0 0 3 6 1 0 21	5 9 5 4 3 0 0 68	1 0 1 15 Te	0 0 3 2 1 0 9 echn	1 0 0 0 8 ical	0 0 1 0 0 0 Fou	1 0 1 0 5 5 Is::N	10 -1 10 -4 -3 0	GM FG% 3PT% FT%	26-61 7-22 9-21	31.8 42.9
10 11 21 35 24 Tear Tota Bigg Best	Jace Carler C.J. Wicher Andersson Garcia Pharel Payne Manny Obaseki Jaclyn Lee m als LS gest lead 4 (2 nd t Scoring Run 8(1 st	SUT 17:21)	16:06 15:29 22:49 12:38 12:29 00:24 TAM 16 (2 nd 10(2 nd	2-4 3-7 2-2 1-2 1-1 0-0 26-61	1-3 3-6 0-0 0-0 0-0 7-22 Point Turno Paint Secol	0-0 0-0 1-2 2-7 1-1 0-0 9-21 s from	0 0 3 1 0 0 3 14	0 2 4 1 1 0 2 24 LS	0 2 7 2 1 0 5 38 UT T 4 8	1 0 1 0 16 16 19 32	0 0 3 6 1 0 21	5 9 5 4 3 0 0 68 Peri	1 0 1 15 Te od b	0 0 3 2 1 0 9 echn y Pe	1 0 0 0 8 ical riod	0 0 1 0 0 0 T Fou	1 0 1 0 5 Is ::N	10 -1 10 -4 -3 0	GM FG% 3PT% FT%	26-61 7-22 9-21	31.8 42.9

| an. | | | | | 01/29/2

 | | | |

 | | | n Rou | Q0
 | | |
 | Officia | is: Joe Lindsav. | | dance: ·
 |
|---|--|--|---|---
--
--
---|---|---|--
--
--|--|--|---
--
---|---|--
---|--
--|---|---|
| n - 87 | | Re | | |

 | | | |

 | | | |
 | | |
 | | | |
 |
| | | | | |

 | | | |

 | | ΤР | AS | то
 | ST | |
 | +/- | | • • |
 |
| | | | | |

 | _ | | | -

 | | | |
 | | _ |
 | | | | 40.0
 |
| | | | | |

 | · · | | |

 | | | |
 | | |
 | | | | 25.0
 |
| | | | | |

 | | | |

 | | | |
 | | |
 | | | | 50
 |
| | | | | |

 | | | |

 | | | |
 | | |
 | | | | 40.0
 |
| | | | | |

 | - | | |

 | | | |
 | | |
 | | | | 38.5
 |
| | | | | |

 | | | |

 | | | |
 | | |
 | | | | 76.5
 |
| | | | | |

 | | | |

 | | | |
 | | |
 | | | | 40.0
 |
| | n | | | |

 | | | |

 | | | v. | · ·
 | | |
 | | | | 32.0
 |
| | | | | |

 | | | |

 | | | |
 | | |
 | | | | 71.4
 |
| | 1 | | | |

 | | | |

 | | | |
 | | |
 | | Dead | Ball Rebo | ounds:
 |
| | | 02:34 | 0-0 | 0-0 | 0-0

 | - | - | _ | 0

 | 1 | | 0 |
 | 0 | 0 | 0
 | 5 | | |
 |
| 1 | | | | |

 | 1 | 0 | 1 |

 | | 0 | | 0
 | | |
 | | | |
 |
| | | | 00.00 | 0.05 | 18.01

 | 0.5 | 00 | 1.00 | 00

 | | 0.00 | |
 | | |
 | 10 | | |
 |
| s | | | 32-80 | 8-25 | 15-21

 | 25 | 22 | 47 | 23

 | 19 | 87 | 16
T | 9
 | 15 | 4
Eou | 9
e…N
 | 13
ONE | | |
 |
| 1 5
74 | | Re | cord: 12 | -8 (1-6 | i)

 | | | |

 | | 87 | |
 | | Fou | Is::N
 | | 01-01 | |
 |
| 74 | | | cord: 12
FG | -8 (1-6
3P |)
FT

 | Re | bou | nds | Fo

 | uls | 87
TP | Te |
 | ical | Fou
Blo | ls::N
 | | | ng By Pe |
 |
| 74
Name | | Min | cord: 12
FG
M-A | 8 (1 6
3P
M-A |)
FT
M-A

 | Re | bou
DR | nds
TOT | Fo

 | uls
FD | тр | Te | TO
 | ical
ST | Fou
Blo
BS | IS::N
 | one | 1 st FG% | 10-23 | 43.5
 |
| 74
Name
Daimion Collins | F | Min
25:25 | Cord: 12
FG
M-A
2-3 | 8 (1 6
3P
M-A
1-2 |)
FT
M-A
0-0

 | Re
OR | bou
DR
1 | nds
TOT
2 | Fo
PF

 | uls
FD
2 | TP | Те
АS
0 | TO
0
 | ICAL
ST | Fou
Blo
BS
3 | Is::N
ocks
BA
0
 | +/- | 1 st FG%
3PT% | 10-23
3-10 | 43.5
30.0
 |
| 74
Name
Daimion Collins
Corey Chest | F | Min
25:25
19:10 | cord: 12
FG
M-A
2-3
3-5 | 8 (1-6
3P
M-A
1-2
0-0 |)
FT
M-A
0-0
0-1

 | Re
OR
1
3 | bou
DR
1
4 | nds
ToT
2
7 | Fo
PF
1
2

 | JIS
FD
2
1 | TP 5 6 | AS
0
0 | TO
0
2
 | ST
1
0 | Fou
Blo
BS
3
3 | Is::N
BA
0
2
 | +/
11
-3 | 1 st FG%
3PT%
FT% | 10-23
3-10
6-7 | 43.5
30.0
85.7
 |
| 74
Name
Daimion Collins
Corey Chest
Curtis Givens III | F | Min
25:25
19:10
22:52 | cord: 12
FG
M-A
2-3
3-5
3-8 | 8 (1 6
3P
M A
1-2
0-0
1-4 |)
FT
M-A
0-0
0-1
1-3

 | Re
OR
1
3
1 | bou
DR
1
4
1 | nds
TOT
2
7
2 | Fo
PF
1
2
3

 | uls
FD
2
1
3 | TP
5
6
8 | AS
0
1 | TO
0
2
0
 | ST
1
0
1 | Blo
BS
3
3
0 | Is::N
BA
0
2
0
 | +/
11
3
2 | 1 st FG%
3PT%
FT%
2 nd FG% | 10-23
3-10
6-7
14-28 | 43.5
30.0
85.7
 |
| 74
Name
Daimion Collins
Corey Chest
Curtis Givens III
Dji Bailey | F
G
G | Min
25:25
19:10
22:52
33:31 | cord: 12
FG
M-A
2-3
3-5
3-8
3-8
3-8 | 8 (1-6
3P
M-A
1-2
0-0
1-4
1-5 |)
FT
M-A
0-0
0-1
1-3
6-6

 | Re
or
1
3
1 | bou
DR
1
4
1
2 | nds
TOT
2
7
2
3 | Fo
PF
1
2
3
3

 | JIS
FD
2
1
3
4 | TP
5
6
8
13 | AS
0
1
2 | TO
0
2
0
4
 | ST
1
1
2 | Fou
BIO
BS
3
3
0
0 | BA
0
2
0
1
 | +/
11
3
2
7 | 1 st FG%
3PT%
FT%
2 nd FG%
3PT% | 10-23
3-10
6-7
14-28
5-12 | 43.5
30.0
85.7
50.0
41.7
 |
| 74
Name
Daimion Collins
Corey Chest
Curtis Givens III
Dji Bailey
Cam Carter | F | Min
25:25
19:10
22:52
33:31
31:00 | cord: 12
FG
M-A
2-3
3-5
3-8
3-8
3-8
7-9 | 8 (1 6
3P
M A
1-2
0-0
1-4
1-5
2-2 |)
FT
M-A
0-0
0-1
1-3
6-6
8-12

 | Re
or
1
3
1
1
0 | bou
DR
1
4
1
2
6 | nds
TOT
2
7
2
3
6 | Fo
PF
1
2
3
3
3

 | JIS
FD 2
1
3
4
6 | TP
5
6
8
13
24 | AS
0
1
2
2 | TO
0
2
0
4
2
 | ical
ST
1
0
1
2
1 | Blo
BS
3
3
0
0
1 | 0
2
0
1
0
 | +/
11
3
2
7
0 | 1 st FG%
3PT%
FT%
2 nd FG%
3PT%
FT% | 10-23
3-10
6-7
14-28
5-12
12-19 | 43.5
30.0
85.7
50.0
41.7
63.2
 |
| 74
Name
Daimion Collins
Corey Chest
Curtis Givens III
Dji Bailey
Cam Carter
Derek Fountain | F
G
G | Min
25:25
19:10
22:52
33:31
31:00
13:36 | cord: 12
FG
M-A
2-3
3-5
3-8
3-8
7-9
1-2 | 8 (1-6
3P
1-2
0-0
1-4
1-5
2-2
1-2 |)
FT
M-A
0-0
0-1
1-3
6-6
8-12
0-0

 | Re
OR
1
3
1
1
0
0 | bou
DR
1
4
1
2
6 | nds
ToT
2
7
2
3
6
1 | Fo
PF
1
2
3
3
3
2

 | FD
2
1
3
4
6
0 | TP
5
6
13
24
3 | AS
0
1
2
2
0 | TO
0
2
0
4
2
4
 | ST
1
0
1
2
1
1 | Blo
BS
3
3
0
0
1
0 | BA
0
2
0
1
0
0
 | +/
-11
-3
-7
0
-7 | 1 st FG%
3PT%
FT%
2 nd FG%
3PT%
FT%
GM FG% | 10-23
3-10
6-7
14-28
5-12
12-19
24-51 | 43.5
30.0
85.7
50.0
41.7
63.4
47.1
 |
| 74
Daimion Collins
Corey Chest
Curtis Givens III
Dji Bailey
Cam Carter
Derek Fountain
Jordan Sears | F
G
G | Min
25:25
19:10
22:52
33:31
31:00
13:36
24:15 | cord: 12
FG
M-A
2-3
3-5
3-8
3-8
3-8
7-9
1-2
3-9 | 8 (1-6
3P
1-2
0-0
1-4
1-5
2-2
1-2
2-4 |)
FT
M-A
0-0
0-1
1-3
6-6
8-12
0-0
3-4

 | Re
or
1
3
1
1
0
0 | bou
DR
1
4
1
2
6
1
2 | nds
ToT
2
7
2
3
6
1
3 | Fo
PF
1
2
3
3
3
2
3

 | uls
FD
2
1
3
4
6
0
5 | TP
5
6
13
24
3
11 | AS
0
0
1
2
2
0
2 | TO
0
2
0
4
2
4
6
 | ical
ST
1
0
1
2
1
1
1 | Blo
BS
3
3
0
0
1
0
0
1
0 | BA
0
2
0
1
0
0
1
 | +/
11
-3
-7
0
-7
-10 | 1 st FG%
3PT%
FT%
2 nd FG%
3PT%
FT%
GM FG%
3PT% | 10-23
3-10
6-7
14-28
5-12
12-19
24-51
8-22 | 43.5
30.0
85.7
50.0
41.7
63.2
47.1
36.4
 |
| 74
Daimion Collins
Corey Chest
Curtis Givens III
Dji Bailey
Cam Carter
Derek Fountain
Jordan Sears
Robert Miller III | F
G
G | Min
25:25
19:10
22:52
33:31
31:00
13:36
24:15
14:35 | cord: 12
FG
M-A
2-3
3-5
3-8
3-8
7-9
1-2
3-9
1-2 | 8 (1 6
3P
MA
1-2
0-0
1-4
1-5
2-2
1-2
2-4
0-0 | FT
M-A
0-0
0-1
1-3
6-6
8-12
0-0
3-4
0-0

 | Re
or
1
3
1
1
1
0
0
1
2 | bou
DR
1
4
1
2
6
1
2
3 | nds
TOT
2
7
2
3
6
1
3
5 | Fo
PF
1
2
3
3
3
2
3
1

 | JIS
FD 2
1 3
4 6
0 5
1 | TP
5
6
8
13
24
3
11
2 | AS
0
0
1
2
2
0
2
2 | TO
0
2
0
4
2
4
6
1
 | ical
5T
1
0
1
2
1
1
1
1
0 | Blo
BS
3
3
0
0
1
0
1
0
2 | BA
0
2
0
1
0
1
0
1
0
0
 | +/
11
3
2
7
0
7
10
2 | 1 st FG%
3PT%
FT%
2 nd FG%
3PT%
FT%
GM FG%
3PT%
FT% | 10-23
3-10
6-7
14-28
5-12
12-19
24-51
8-22
18-26 | 43.5
30.0
85.7
50.0
41.7
63.2
47.1
36.4
69.2
 |
| 74
Name
Daimion Collins
Corey Chest
Curtis Givens III
Dji Bailey
Cam Carter
Derek Fountain
Jordan Sears
Robert Miller III
Trey/Dez Green | F
G
G | Min
25:25
19:10
22:52
33:31
31:00
13:36
24:15
14:35
09:23 | cord: 12
FG
M-A
2-3
3-5
3-8
3-8
7-9
1-2
3-9
1-2
3-9
1-2
1-5 | 8 (1 6
3P
MA
1-2
0-0
1-4
1-5
2-2
1-2
2-4
0-0
0-3 | FT M-A
0-0
0-1
1-3
6-6
8-12
0-0
3-4
0-0
3-4
0-0
0-0

 | Re
or
1
3
1
1
0
0
1
2
1 | bou
DR
1
4
1
2
6
1
2
3
2 | nds
ToT
2
7
2
3
6
1
3
5
3 | Fo
PF
1
2
3
3
2
3
2
3
1
0

 | uls
FD
2
1
3
4
6
0
5
1
0 | TP
5
6
8
13
24
3
11
2
2 | AS
0
1
2
2
0
2
2
0 | TO
0
2
0
4
2
4
6
1
1
 | ical
ST
1
0
1
2
1
1
1
1
0
0 | Blo
BS
3
3
0
0
1
0
2
0
2
0 | BA
0
2
0
1
0
1
0
0
1
0
0
0
 | +/
11
3
2
7
0
7
10
2
8 | 1 st FG%
3PT%
FT%
2 nd FG%
3PT%
FT%
GM FG%
3PT%
FT% | 10-23
3-10
6-7
14-28
5-12
12-19
24-51
8-22 | 43.5
30.0
85.7
50.0
41.7
63.2
47.1
36.4
69.2
 |
| 74
Name
Daimion Collins
Corey Chest
Curtis Givens III
Dji Bailey
Cam Carter
Derek Fountain
Jordan Sears
Robert Miller III
Trey'Dez Green
Mike Williams III | F
G
G | Min
25:25
19:10
22:52
33:31
31:00
13:36
24:15
14:35
09:23
02:45 | cord: 12
FG
M-A
2-3
3-5
3-8
3-8
7-9
1-2
3-9
1-2
3-9
1-2
1-5
0-0 | 8 (1 6
3P
MA
1-2
0-0
1-4
1-5
2-2
1-2
2-4
0-0
0-3
0-0 | FT
M-A
0-0
0-1
1-3
6-6
8-12
0-0
3-4
0-0
3-4
0-0
0-0
0-0

 | Re
or
1
3
1
1
0
0
1
2
1
0 | bou
DR
1
4
1
2
6
1
2
3
2
0 | nds
TOT
2
7
2
3
6
1
3
5
3
0 | Fo
PF
1
2
3
3
2
3
3
2
3
1
0
1

 | uls
FD
2
1
3
4
6
0
5
1
0
0
0 | TP
5
6
8
13
24
3
11
2
2
0 | AS
0
1
2
2
0
2
2
0
1 | TO
0
2
0
4
2
4
6
1
1
0
 | ical
ST
1
0
1
2
1
1
1
1
0
0
0
0 | Blo
BS
3
3
0
0
1
0
0
2
0
0
0
2
0 | BA
0
2
0
1
0
1
0
0
1
0
0
0
0
0
 | +/
11
-3
-2
-7
0
-7
10
-2
-8
-3 | 1 st FG%
3PT%
FT%
2 nd FG%
3PT%
FT%
GM FG%
3PT%
FT% | 10-23
3-10
6-7
14-28
5-12
12-19
24-51
8-22
18-26 | 43.5
30.0
85.7
50.0
41.7
63.2
47.1
36.4
69.2
 |
| 74
Name
Daimion Collins
Corey Chest
Curtis Givens III
Dji Bailey
Cam Carter
Derek Fountain
Jordan Sears
Robert Miller III
Trey/Dez Green | F
G
G | Min
25:25
19:10
22:52
33:31
31:00
13:36
24:15
14:35
09:23 | cord: 12
FG
M-A
2-3
3-5
3-8
3-8
7-9
1-2
3-9
1-2
3-9
1-2
1-5 | 8 (1 6
3P
MA
1-2
0-0
1-4
1-5
2-2
1-2
2-4
0-0
0-3 | FT M-A
0-0
0-1
1-3
6-6
8-12
0-0
3-4
0-0
3-4
0-0
0-0

 | Re
or
1
3
1
1
0
0
1
2
1 | bou
DR
1
4
1
2
6
1
2
3
2 | nds
ToT
2
7
2
3
6
1
3
5
3 | Fo
PF
1
2
3
3
2
3
2
3
1
0

 | uls
FD
2
1
3
4
6
0
5
1
0 | TP
5
6
8
13
24
3
11
2
2 | AS
0
1
2
2
0
2
2
0 | TO
0
2
0
4
2
4
6
1
1
 | ical
ST
1
0
1
2
1
1
1
1
0
0 | Blo
BS
3
3
0
0
1
0
2
0
2
0 | BA
0
2
0
1
0
1
0
0
1
0
0
0
 | +/
11
3
2
7
0
7
10
2
8 | 1 st FG%
3PT%
FT%
2 nd FG%
3PT%
FT%
GM FG%
3PT%
FT% | 10-23
3-10
6-7
14-28
5-12
12-19
24-51
8-22
18-26 | 43.5
30.0
85.7
50.0
41.7
63.2
47.1
36.4
69.2
 |
| | Name
Chad Baker-Ma
Johni Broome
Dylan Cardwell
Denver Jones
Miles Kelly
Tahaad Pettiforc
Chaney Johnsoo
Chris Moore
Ja'Heim Hudsor
JP Pegues | Name
Chad Baker-Mazara F
Johni Broome C
Dylan Cardwell C
Denver Jones G
Miles Kelly G
Tahaad Petitford
Chaney Johnson
Chris Moore
Ja Heim Hudson
JP Pegues | Name Min Chad Baker-Mazara F 31:12 Johni Broome C 82:47 Johni Carome C 82:56 Derver Jones G 28:28 Miles Kelly G 28:46 Tahaad Petitiord 23:28 Charey Johnson Charey Johnson 17:05 Chiris Moore 09:33 JaHeim Hudson 09:11 JP Pegues (22:42) | Name Min Fd Man Man Man Chad Baker-Mazara F 31:12 3:12 Johni Broome C 3:42 10:23 Johni Broome C 3:56 2:4 Deriver Jones G 28:46 5:10 Mines Kelly G 28:46 5:10 Tahaad Petitford 23:28 4:12 Charley Johnson 17:06 2:7 Chris Moore 09:33 0:0 Ja'Heim Hudson 09:11 3:3 P Pegues 0:244 0:61 | Field Sp Name Min Max Max Chad Baker-Mazara F 31:12 15:15 31:15 31:12 15:15 31:15 31:11 <td>Fig. B Fig. B Fig. Fig.<</td> <td>n-87 Record: 19+1 (7-0) Name Min FG 3P FT Re Chad Baker-Mazara F 31:12 3:12 14 4-6 1 Johni Broome C 32:47 10-23 0-2 6-7 11 Johni Broome C 32:47 10-23 0-2 6-7 11 Dylan Cardwell C 18:56 2-4 0-0 4 Deriver Jones G 26:28 3-9 1-4 2-2 Mikes Kelly G 28:46 5-10 2-7 1-2 1 Tahaad Pettiford 23:28 4-12 1-5 1-2 1 Charkey Johnson 07:05 2-7 2-2 1-2 1 Charkey Johnson 09:33 0-0 0-0 4 Ja'Heim Hudson 09:31 3-1 1-0 0-0 0 P Pegues 02:24 40-0 0-0 0-0 0 0-0</td> <td>n-87 Record: 19-1 (7.4) Name Min FG 3P FA O Rebout Alame Alame Max Max Max Max Max Rebout Alame Classical Science Scie</td> <td>n-87 Record: 19-1 (7-0) Name Min FG JP FT Rebounds Onda Baker-Mazara F 31:12 13:12 14:4 46:0 10:17 Ohna Baker-Mazara F 31:12 3:12 14:4 46:6 1 1 2 John Broome C 32:47 10:23 0:2 6:7 11 5 16 Dyta Cardwell C 18:56 2:4 0:0 0:4 2 6 Derver Jones G 28:28 3:9 1:4 2:2 0:3 3 Tabaad Petitiord 23:28 4:12 1:5 1:2 2 1:3 Tabaad Petitiord 23:28 4:12 1:5 1:2 2 1:3 Tabaad Petitiord 23:28 4:12 1:5 1:2 2 1:3 Tabaad Petitiord 0:93:3 6:0 0:0 0:0 0:2 2 Pregues 0:93:3 6:0 0:0 0:0 0:2 2 <tr< td=""><td>n-87 Recorret: 19-1 (7-0) FA Rebounds FO SP FO SP <</td><td>n-87 Record: 19-1 (7.4) Name Mn FG 3.9 FA Rebounds Fouls Albert Albert-Mazara F 31:12 1.4 4.8 49-6 01:0 or 10* FF 51:12 Albert Albert-Mazara F 31:12 1.4 4.8 49-6 01:0 or 10* FF 1</td><td>Name FG 39 FT Rebounds Fous Public Chad Baker-Mazara F 31:12 3:12 1:4 4:6 1 0 0 2 2 6 3 2 2 1 3 2 2 1 3 2 2 1 3 2 2 1 3 2 2 1 3 1 <</td><td>n-87 Record: 19-1 (7-0) FT Rebox FU Name Min Id-A Mark FT Rebox FU No A Name Min Id-A MA A OR TO TP A D A A I<td>n-87 Recorret: 19-1 (7-0) For a Rebuild For a Rebuild Rebuild For a Rebuild Rebuild For a Rebuild Rebuild</td><td>n-87 FG 3P FA Rebounds FOILS TP AS TO ST Name Min FG 3P FA Name Not Not FF F0 ST F5 F1 51 1 1 1 1 T 7 2 3 John Broome C 3247 1 4 1 1 1 1 1 1 1 1 1 1 1 1 1 1 1 1 1 2 3 3 1 2 1 1 1 1 1 1 1 2 2 13 1 4 1 4 1 5 3 1 1 1 1 4</td><td>n-87 Record: 19-1 (7-4) FT Rebounds Foul FO AS TO ST Bis Name Min 16-4 18 Min 08 07 07 07 08 70 ST Bis Bis 10 10 10 10 10 11 1 11 7 1 1 11 7 2 3 1 10/min 16 1 1 2 1 1 11 7 1 1 11 7 2 3 1 10/min 10 2 2 1<td>n-87 Record: 19-1 (7-4) Form Form Form AT To ST Blocks Name Min 16-4 16 1 1 1 1 1 7 2 3 1 John Broome C 32-1 1-4 46 1 1 2 1 3 3 John Broome C 32-12 1-4 46 1 1 2 6 0 2 1 3 3 John Broome C 32-47 1-2 0 4 0 1 2 6 0 2 1 3 3 Deriver Jones G 2846 5-10 2-1 1 3 2 2 1 1 3 0 0 3 2 2 1 3 0 0 3 2 2 1 3 0 0 0 3 2 1 1 3</td><td>n-87 Record: 19-1 (7-0) Min Peroper Peroper</td><td>n-87 Record: 19-1 C/4-0 Form Relow is to it for it of it of</td><td>n-87 Record: 19-1 74-0 Reb out Foul S Pr AS To ST Blacks 1 Name Min FG 3P FA OR ON TO FF r50 TP AS TS Blacks 1+ Abdite F-Mazara F 31:1 1- 1- 1 1 1 7 2 3 1 1 0 0 0 1 1 1 1 7 2 3 1 1 0 0 0 1 1 1 1 1 7 2 3 1 1 0<</td></td></td></tr<></td> | Fig. B Fig. B Fig. Fig.< | n-87 Record: 19+1 (7-0) Name Min FG 3P FT Re Chad Baker-Mazara F 31:12 3:12 14 4-6 1 Johni Broome C 32:47 10-23 0-2 6-7 11 Johni Broome C 32:47 10-23 0-2 6-7 11 Dylan Cardwell C 18:56 2-4 0-0 4 Deriver Jones G 26:28 3-9 1-4 2-2 Mikes Kelly G 28:46 5-10 2-7 1-2 1 Tahaad Pettiford 23:28 4-12 1-5 1-2 1 Charkey Johnson 07:05 2-7 2-2 1-2 1 Charkey Johnson 09:33 0-0 0-0 4 Ja'Heim Hudson 09:31 3-1 1-0 0-0 0 P Pegues 02:24 40-0 0-0 0-0 0 0-0 | n-87 Record: 19-1 (7.4) Name Min FG 3P FA O Rebout Alame Alame Max Max Max Max Max Rebout Alame Classical Science Scie | n-87 Record: 19-1 (7-0) Name Min FG JP FT Rebounds Onda Baker-Mazara F 31:12 13:12 14:4 46:0 10:17 Ohna Baker-Mazara F 31:12 3:12 14:4 46:6 1 1 2 John Broome C 32:47 10:23 0:2 6:7 11 5 16 Dyta Cardwell C 18:56 2:4 0:0 0:4 2 6 Derver Jones G 28:28 3:9 1:4 2:2 0:3 3 Tabaad Petitiord 23:28 4:12 1:5 1:2 2 1:3 Tabaad Petitiord 23:28 4:12 1:5 1:2 2 1:3 Tabaad Petitiord 23:28 4:12 1:5 1:2 2 1:3 Tabaad Petitiord 0:93:3 6:0 0:0 0:0 0:2 2 Pregues 0:93:3 6:0 0:0 0:0 0:2 2 <tr< td=""><td>n-87 Recorret: 19-1 (7-0) FA Rebounds FO SP FO SP <</td><td>n-87 Record: 19-1 (7.4) Name Mn FG 3.9 FA Rebounds Fouls Albert Albert-Mazara F 31:12 1.4 4.8 49-6 01:0 or 10* FF 51:12 Albert Albert-Mazara F 31:12 1.4 4.8 49-6 01:0 or 10* FF 1</td><td>Name FG 39 FT Rebounds Fous Public Chad Baker-Mazara F 31:12 3:12 1:4 4:6 1 0 0 2 2 6 3 2 2 1 3 2 2 1 3 2 2 1 3 2 2 1 3 2 2 1 3 1 <</td><td>n-87 Record: 19-1 (7-0) FT Rebox FU Name Min Id-A Mark FT Rebox FU No A Name Min Id-A MA A OR TO TP A D A A I<td>n-87 Recorret: 19-1 (7-0) For a Rebuild For a Rebuild Rebuild For a Rebuild Rebuild For a Rebuild Rebuild</td><td>n-87 FG 3P FA Rebounds FOILS TP AS TO ST Name Min FG 3P FA Name Not Not FF F0 ST F5 F1 51 1 1 1 1 T 7 2 3 John Broome C 3247 1 4 1 1 1 1 1 1 1 1 1 1 1 1 1 1 1 1 1 2 3 3 1 2 1 1 1 1 1 1 1 2 2 13 1 4 1 4 1 5 3 1 1 1 1 4</td><td>n-87 Record: 19-1 (7-4) FT Rebounds Foul FO AS TO ST Bis Name Min 16-4 18 Min 08 07 07 07 08 70 ST Bis Bis 10 10 10 10 10 11 1 11 7 1 1 11 7 2 3 1 10/min 16 1 1 2 1 1 11 7 1 1 11 7 2 3 1 10/min 10 2 2 1<td>n-87 Record: 19-1 (7-4) Form Form Form AT To ST Blocks Name Min 16-4 16 1 1 1 1 1 7 2 3 1 John Broome C 32-1 1-4 46 1 1 2 1 3 3 John Broome C 32-12 1-4 46 1 1 2 6 0 2 1 3 3 John Broome C 32-47 1-2 0 4 0 1 2 6 0 2 1 3 3 Deriver Jones G 2846 5-10 2-1 1 3 2 2 1 1 3 0 0 3 2 2 1 3 0 0 3 2 2 1 3 0 0 0 3 2 1 1 3</td><td>n-87 Record: 19-1 (7-0) Min Peroper Peroper</td><td>n-87 Record: 19-1 C/4-0 Form Relow is to it for it of it of</td><td>n-87 Record: 19-1 74-0 Reb out Foul S Pr AS To ST Blacks 1 Name Min FG 3P FA OR ON TO FF r50 TP AS TS Blacks 1+ Abdite F-Mazara F 31:1 1- 1- 1 1 1 7 2 3 1 1 0 0 0 1 1 1 1 7 2 3 1 1 0 0 0 1 1 1 1 1 7 2 3 1 1 0<</td></td></td></tr<> | n-87 Recorret: 19-1 (7-0) FA Rebounds FO SP FO SP < | n-87 Record: 19-1 (7.4) Name Mn FG 3.9 FA Rebounds Fouls Albert Albert-Mazara F 31:12 1.4 4.8 49-6 01:0 or 10* FF 51:12 Albert Albert-Mazara F 31:12 1.4 4.8 49-6 01:0 or 10* FF 1 | Name FG 39 FT Rebounds Fous Public Chad Baker-Mazara F 31:12 3:12 1:4 4:6 1 0 0 2 2 6 3 2 2 1 3 2 2 1 3 2 2 1 3 2 2 1 3 2 2 1 3 1 < | n-87 Record: 19-1 (7-0) FT Rebox FU Name Min Id-A Mark FT Rebox FU No A Name Min Id-A MA A OR TO TP A D A A I <td>n-87 Recorret: 19-1 (7-0) For a Rebuild For a Rebuild Rebuild For a Rebuild Rebuild For a Rebuild Rebuild</td> <td>n-87 FG 3P FA Rebounds FOILS TP AS TO ST Name Min FG 3P FA Name Not Not FF F0 ST F5 F1 51 1 1 1 1 T 7 2 3 John Broome C 3247 1 4 1 1 1 1 1 1 1 1 1 1 1 1 1 1 1 1 1 2 3 3 1 2 1 1 1 1 1 1 1 2 2 13 1 4 1 4 1 5 3 1 1 1 1 4</td> <td>n-87 Record: 19-1 (7-4) FT Rebounds Foul FO AS TO ST Bis Name Min 16-4 18 Min 08 07 07 07 08 70 ST Bis Bis 10 10 10 10 10 11 1 11 7 1 1 11 7 2 3 1 10/min 16 1 1 2 1 1 11 7 1 1 11 7 2 3 1 10/min 10 2 2 1<td>n-87 Record: 19-1 (7-4) Form Form Form AT To ST Blocks Name Min 16-4 16 1 1 1 1 1 7 2 3 1 John Broome C 32-1 1-4 46 1 1 2 1 3 3 John Broome C 32-12 1-4 46 1 1 2 6 0 2 1 3 3 John Broome C 32-47 1-2 0 4 0 1 2 6 0 2 1 3 3 Deriver Jones G 2846 5-10 2-1 1 3 2 2 1 1 3 0 0 3 2 2 1 3 0 0 3 2 2 1 3 0 0 0 3 2 1 1 3</td><td>n-87 Record: 19-1 (7-0) Min Peroper Peroper</td><td>n-87 Record: 19-1 C/4-0 Form Relow is to it for it of it of</td><td>n-87 Record: 19-1 74-0 Reb out Foul S Pr AS To ST Blacks 1 Name Min FG 3P FA OR ON TO FF r50 TP AS TS Blacks 1+ Abdite F-Mazara F 31:1 1- 1- 1 1 1 7 2 3 1 1 0 0 0 1 1 1 1 7 2 3 1 1 0 0 0 1 1 1 1 1 7 2 3 1 1 0<</td></td> | n-87 Recorret: 19-1 (7-0) For a Rebuild For a Rebuild Rebuild For a Rebuild Rebuild For a Rebuild Rebuild | n-87 FG 3P FA Rebounds FOILS TP AS TO ST Name Min FG 3P FA Name Not Not FF F0 ST F5 F1 51 1 1 1 1 T 7 2 3 John Broome C 3247 1 4 1 1 1 1 1 1 1 1 1 1 1 1 1 1 1 1 1 2 3 3 1 2 1 1 1 1 1 1 1 2 2 13 1 4 1 4 1 5 3 1 1 1 1 4 | n-87 Record: 19-1 (7-4) FT Rebounds Foul FO AS TO ST Bis Name Min 16-4 18 Min 08 07 07 07 08 70 ST Bis Bis 10 10 10 10 10 11 1 11 7 1 1 11 7 2 3 1 10/min 16 1 1 2 1 1 11 7 1 1 11 7 2 3 1 10/min 10 2 2 1 <td>n-87 Record: 19-1 (7-4) Form Form Form AT To ST Blocks Name Min 16-4 16 1 1 1 1 1 7 2 3 1 John Broome C 32-1 1-4 46 1 1 2 1 3 3 John Broome C 32-12 1-4 46 1 1 2 6 0 2 1 3 3 John Broome C 32-47 1-2 0 4 0 1 2 6 0 2 1 3 3 Deriver Jones G 2846 5-10 2-1 1 3 2 2 1 1 3 0 0 3 2 2 1 3 0 0 3 2 2 1 3 0 0 0 3 2 1 1 3</td> <td>n-87 Record: 19-1 (7-0) Min Peroper Peroper</td> <td>n-87 Record: 19-1 C/4-0 Form Relow is to it for it of it of</td> <td>n-87 Record: 19-1 74-0 Reb out Foul S Pr AS To ST Blacks 1 Name Min FG 3P FA OR ON TO FF r50 TP AS TS Blacks 1+ Abdite F-Mazara F 31:1 1- 1- 1 1 1 7 2 3 1 1 0 0 0 1 1 1 1 7 2 3 1 1 0 0 0 1 1 1 1 1 7 2 3 1 1 0<</td> | n-87 Record: 19-1 (7-4) Form Form Form AT To ST Blocks Name Min 16-4 16 1 1 1 1 1 7 2 3 1 John Broome C 32-1 1-4 46 1 1 2 1 3 3 John Broome C 32-12 1-4 46 1 1 2 6 0 2 1 3 3 John Broome C 32-47 1-2 0 4 0 1 2 6 0 2 1 3 3 Deriver Jones G 2846 5-10 2-1 1 3 2 2 1 1 3 0 0 3 2 2 1 3 0 0 3 2 2 1 3 0 0 0 3 2 1 1 3 | n-87 Record: 19-1 (7-0) Min Peroper Peroper | n-87 Record: 19-1 C/4-0 Form Relow is to it for it of | n-87 Record: 19-1 74-0 Reb out Foul S Pr AS To ST Blacks 1 Name Min FG 3P FA OR ON TO FF r50 TP AS TS Blacks 1+ Abdite F-Mazara F 31:1 1- 1- 1 1 1 7 2 3 1 1 0 0 0 1 1 1 1 7 2 3 1 1 0 0 0 1 1 1 1 1 7 2 3 1 1 0< |

AUB	LSU	Points from	AUB	LSU	Doriod	by D	wind C	ooring
15 (2 nd 19:50)	6 (1 st 17:40)				Feriou	· · ·		
						151	2na	TOT
12(1 st 7:21)	7(2 nd 13:07)	Paint	40	28				
1		Second Chance	20	14	AUB	41	46	87
2		Fast Breaks	18	20	1.011	- 00	45	74
29:28	08:39	Bench	24	18	LSU	29	45	74
	12(1 st 7:21) 1 2	15 (2 nd 19:50) 6 (1 st 17:40) 12(1 st 7:21) 7(2 nd 13:07) 1 2	15 (2 nd 19:50) 6 (1 st 17:40) Points from 12(1 st 7:21) 7(2 nd 13:07) Paint 1 Second Chance 2 2 Fast Breaks	Points from AUB 15 (2 nd 19:50) 6 (1 st 17:40) Turnovers 22 12(1 st 7:21) 7(2 nd 13:07) Paint 40 2 Second Chance 20 2 Fast Breaks 18	15 (2 nd 19:50) 6 (1 st 17:40) Points from AUB LSU 12 (1 st 7:21) 7 (2 nd 10:70) Paint 40 28 12 (1 st 7:21) 7 (2 nd 10:70) Paint 40 28 2 Fast Breaks 18 20	15 (2 rd 19:50) 6 (1 st 17:40) Points from AUB LSU Period 12 (1 st 7:22) 7 (2 rd 13:07) Paint 40 28 4UB 1 Second Chance 20 14 4UB 4UB 4UB 2 Fast Breaks 18 20 151 151	15 (2 rd 19:50) 6 (1 st 17:40) Points from AUB LSU Period by P P <t< th=""><th>Points from AUB LSU Period by Period 2 15(2rd 19:50) 6 (1st 17:40) Throwers 22 12 12(1st 7:21) 7(2rd 13:07) Paint 40 28 1 Second Chance 20 14 40 41 2 Fast Breaks 18 20 151 10</th></t<>	Points from AUB LSU Period by Period 2 15(2 rd 19:50) 6 (1 st 17:40) Throwers 22 12 12(1 st 7:21) 7(2 rd 13:07) Paint 40 28 1 Second Chance 20 14 40 41 2 Fast Breaks 18 20 151 10

EIVESTATS

ĸ	ад					01	25/25	5 Cole	man C	A laba Ioliseun 1's Bas	n, Tus	scalo	osa				Offi	ials: (Owen Sho	tt, Chi		dance: 13,47
.su	73		Re	cord: 12	2-7 (1-5)																
				FG	3P	FT		bou		Fou		ΤР	AS	то	ST		ocks	+/-			ng By P	eriod
	Name		Min	MFA	MHA	MHA		DR		PF	Ð					BS	BA		1 st F		15-38	39.5%
10	Daimion Collin			5-10	0-2	1-1	1	4	5			11	1	2	1	1	0	-4	1	•Т%	2-14	14.3%
11	Corey Chest	F	28:15	4-9	0-0	4-8	9	9	18			12	1	1	2	3	0	-3		۳%	8-10	80%
3	Curtis Givens		10:47	0-5	0-2	1-2	0	0	0		1	1	0	2	1	0	0	-17	2nd F	3%	13-33	39.4%
4	Dji Bailey	G	27:24	2-4	0-0	0-0	1	2	3			4	0	1	2	0	1	-5	3	РТ%	1-9	11.1%
5	Cam Carter	G	31:16	7-19	1-7	2-2	2	3	5			17	1	3	1	0	1	-15	F	۳%	6-9	66.7%
1	Jordan Sears		29:13	7-14	1-6	6-6	0	0	0			21	6	4	2	0	0	10	GM F	3%	28-71	39.4%
6	Robert Miller II		13:04	1-1	0-0	0-0	0	2	2	-		2	0	0	0	0	0	-2	31	РТ%	3-23	13.0%
20	Derek Fountai		11:45	0-0	0-0	0-0	0	1	1			0	1	0	0	0	0	-4	F	۳%	14-19	73.7%
2	Mike Williams		12:44	1-7	1-6	0-0	0	2	2			3	0	0	3	0	0	8		Dead	Ball Reb	ounds: 1, 0
	Trey'Dez Gree	en	08:50	1-2	0-0	0-0	1	2	3	1		2	0	1	0	1	0	-3				
8																						
-	n						3	1	4			0		0								
Tear				28-71	3-23	14-19			4 43	22		73	10 Te	14	12 ical	5 Fou	2 s:: N	-7 ONE				
Tear Tota			Re	cord: 1	7-3 (6-1)	17	26	43		6			14		Fou	ls::N					
Tear Tota	ils ima - 80			cord: 1	7-3 (6-1 3P) FT	17 Re	26 bou	43 nds	Fou	IS			14	ical	Fou	ls::N				ng By P	
Tear Tota Jaba NO.	ils ima - 80 Name	E	Min	Cord: 1 FG M-A	7-3 (6-1 3P M-A) FT M-A	17 Re OR	26 bou	43 nds TOT	Fou	IS FD	73 TP	Te	14 echn	ical ST	Fou Blo BS	IS::N DCKS BA	ONE	1 st F	3%	13-26	50.0%
Tear Tota NO.	ma - 80 Name Grant Nelson	F	Min 27:35	FG M-A 4-8	7-3 (6-1 3P M-A 1-1) FT M-A 3-4	17 Re or	26 bou DR 3	43 nds TOT 3	Fou PF	IS FD 4	73 TP 12	Те АS 2	14 echn TO 3	st 0	Fou Bk BS 0	IS::N DCKS BA 2	ONE +/ 3	1 st Fi 3I	3% PT%	13-26 4-12	50.0% 33.3%
Tear Tota NO. 4	ma - 80 Name Grant Nelson Jarin Stevenso	on F	Min 27:35 30:03	FG M-A 4-8 1-3	7-3 (6-1 3P M-A 1-1 1-3) FT M-A 3-4 0-1	17 Re 0R 0	26 bou DR 3 3	43 nds TOT 3 3	Fou PF 2 2	16 FD 4	73 TP 12 3	AS	14 echn TO 3 2	ST 0 3	Fou Bk BS 0	Is::N bocks BA 2 0	+/- 3 16	1 st Fi 3i F	3% PT% F%	13-26 4-12 10-13	50.0% 33.3% 76.9%
Tear Tota NO.	ma - 80 Name Grant Nelson Jarin Stevenso Clifford Omore	on F Jyi C	Min 27:35 30:03 22:51	FG M-A 4-8 1-3 4-4	7-3 (6-1 3P M-A 1-1 1-3 0-0) FT M-A 3-4 0-1 0-2	17 Re 0R 0 4	26 bou DR 3 5	43 nds TOT 3 3 9	Fou PF 2 2 3	16 FD 4 1	73 TP 12 3 8	AS 2 3	14 echn 70 3 2 1	ST 0 3 1	Fou Bk BS 0 0 0	Is::N BA 2 0 0	+/- 3 16 6	1 st F 31 F 2 nd F	3% PT% F% 3%	13-26 4-12 10-13 14-35	50.0% 33.3% 76.9% 40.0%
Tear Tota NO. 4	Mama - 80 Name Grant Nelson Jarin Stevenso Clifford Omoru Mark Sears	on F Jyi C G	Min 27:35 30:03 22:51 17:23	FG M-A 4-8 1-3 4-4 0-5	7-3 (6-1 3P M-A 1-1 1-3) FT M-A 3-4 0-1	17 Re 0R 0	26 bou DR 3 3	43 nds TOT 3 3	Fou PF 2 2 3 0	16 FD 4 1 0	73 TP 12 3 8 0	AS 2 2 3 3	14 echn 3 2 1 2	ST 0 3	Fou B8 0 0 0 0	Is::N bocks BA 2 0	+/- 3 16	1 st F 31 5 2 nd F 31	3% PT% F% 3% PT%	13-26 4-12 10-13 14-35 3-11	50.0% 33.3% 76.9% 40.0% 27.3%
Tear Tota NO. 4 15 11 1	na - 80 Name Grant Nelson Jarin Stevenso Clifford Omoru Mark Sears Chris Youngbl	on F Jyi C G bod G	Min 27:35 30:03 22:51 17:23 29:36	cord: 11 FG M-A 4-8 1-3 4-4 0-5 5-10	7-3 (6-1 3P M-A 1-1 1-3 0-0 0-2 1-5) FT M-A 3-4 0-1 0-2 0-0 2-2	17 Re OR 0 4 0 1	26 DR 3 5 3 4	43 nds TOT 3 3 9 3 5	Fou PF 2 3 0 2	I6 FD 4 1 1 0 2	73 77 12 3 8 0 13	AS 2 2 3 3 2 2	14 echn 3 2 1 2 1 2	0 3 1 1	Fou B8 0 0 0 0 2		+/- 3 16 6 1	1 st F 31 2 nd F 31 5 2 nd F	3% PT% F% 3% PT% F%	13-26 4-12 10-13 14-35 3-11 9-11	50.0% 33.3% 76.9% 40.0% 27.3% 81.8%
Tear Tota No. 4 15 11 1 8 0	Is ma - 80 Name Grant Nelson Jarin Stevensc Olifford Omoru. Mark Sears Chris Youngbi Labaron Philor	on F uyi C G bod G n	Min 27:35 30:03 22:51 17:23 29:36 20:54	cord: 17 FG M-A 4-8 1-3 4-4 0-5 5-10 2-8	7-3 (6-1 3P M-A 1-1 1-3 0-0 0-2 1-5 1-3) FT M-A 3-4 0-1 0-2 0-0 2-2 6-6	17 0 0 4 0 1	26 DR 3 5 3 4 2	43 nds TOT 3 3 9 3 5 3 3	Fou PF 2 2 3 0 2 1	16 FD 4 1 1 0 2 3	73 77 12 3 8 0 13 11	AS 2 3 3 2 3	14 echn 3 2 1 2 1 1 1	ST 0 3 1 0 1 1	Fou Bk 0 0 0 0 2 0	Docks BA 2 0 0 1 1 0	+/ 3 16 6 1 10 2	1 st F 3i F 2 nd F 3i F GM F	3% PT% F% 3% PT% F% 3%	13-26 4-12 10-13 14-35 3-11 9-11 27-61	50.0% 33.3% 76.9% 40.0% 27.3% 81.8% 44.3%
Tear Tota NO. 4 15 11 1 8	na - 80 Name Grant Nelson Jarin Stevenso Clifford Omoru Mark Sears Chris Youngbl	on F uyi C G bod G n y	Min 27:35 30:03 22:51 17:23 29:36 20:54 29:19	Cord: 17 FG M-A 4-8 1-3 4-4 0-5 5-10 2-8 5-14	7-3 (6-1 3P M-A 1-1 1-3 0-0 0-2 1-5 1-3 3-8) FT M-A 3-4 0-1 0-2 0-0 2-2 6-6 6-6	17 Re OR 0 0 4 0 1 1 0	26 DR 3 3 5 3 4 2 4	43 nds TOT 3 3 9 3 5	Fou PF 2 2 3 0 2 1 1	I6 FD 4 1 1 0 2 3 7	73 77 12 3 8 0 13	AS 2 2 3 3 2 2	14 echn 3 2 1 2 1 2 1 2 1 2	0 3 1 1	Fou B8 0 0 0 0 2 0 0 0		+/- 3 16 6 1 10 2 1	1 st F 31 2 nd F 31 F GM F 31	3% PT% F% 3% PT% F%	13-26 4-12 10-13 14-35 3-11 9-11 27-61 7-23	50.0% 33.3% 76.9% 40.0% 27.3% 81.8% 44.3% 30.4%
Tear Tota NO. 4 15 11 1 8 0 2 10	Is Ima - 80 Name Grant Nelson Jarin Stevenss Clifford Omor. Mark Sears Chris Youngbi Labaron Philor Aden Holloway	on F Jyi C G bod G n y oubate	Min 27:35 30:03 22:51 17:23 29:36 20:54 29:19 17:57	cord: 17 FG M-A 4-8 1-3 4-4 0-5 5-10 2-8	7-3 (6-1 3P M-A 1-1 1-3 0-0 0-2 1-5 1-3) FT M-A 3-4 0-1 0-2 0-0 2-2 6-6	17 Re OR 0 4 0 1 1 0 1 1	26 DR 3 3 5 3 4 2 4 5	43 nds TOT 3 3 9 3 5 3 4	Fou PF 2 2 3 0 2 1 1 3	16 FD 4 1 1 0 2 3 7 4	73 77 12 3 8 0 13 11 19 14	AS 2 2 3 3 2 3 0	14 chn 3 2 1 2 1 1 2 1 2 2	ST 0 3 1 0 1 1 2	Bk BS 0 0 0 0 2 0 0 0 0 0	Docks BA 2 0 0 1 1 0	+/ 3 16 6 1 10 2 1 7	1 st F 31 2 nd F 31 F GM F 31 F	3% PT% F% 3% PT% F% 3% PT% F%	13-26 4-12 10-13 14-35 3-11 9-11 27-61 7-23 19-24	50.0% 33.3% 76.9% 40.0% 27.3% 81.8% 44.3% 30.4% 79.2%
Tear Tota NO. 4 15 11 1 8 0 2 10 22	Is ma - 80 Name Grant Nelson Jarin Stevenso Clifford Omoru. Mark Sears Chris Youngbi Labaron Philor Aden Holloway Mouhamed Di Aiden Sherrell	on F Jyi C G bod G n y oubate	Min 27:35 30:03 22:51 17:23 29:36 20:54 29:19	Cord: 17 FG M-A 4-8 1-3 4-4 0-5 5-10 2-8 5-14 6-8	7-3 (6-1 3P M-A 1-1 1-3 0-0 0-2 1-5 1-3 3-8 0-0) FT M-A 3-4 0-1 0-2 0-0 2-2 6-6 6-6 2-3	17 Re OR 0 4 0 1 1 1 0 1 1 1	26 DR 3 3 5 3 4 2 4	43 nds TOT 3 3 9 3 5 3 4 6	Fou PF 2 2 3 0 2 1 1	I6 FD 4 1 1 0 2 3 7	73 TP 12 3 8 0 13 11 19 14 0	AS 2 2 3 3 2 3 0 0	14 echn 3 2 1 2 1 1 2 2 1 2 0	ST 0 3 1 0 1 1 2 1	Fou B8 0 0 0 0 2 0 0 0	скя ва 2 0 0 1 1 1 0 1 0	+/- 3 16 6 1 10 2 1	1 st F 31 2 nd F 31 F GM F 31 F	3% PT% F% 3% PT% F% 3% PT% F%	13-26 4-12 10-13 14-35 3-11 9-11 27-61 7-23 19-24	50.0% 33.3% 76.9% 40.0% 27.3% 81.8% 44.3% 30.4%
Tear Tota NO. 4 15 11 1 8 0 2 10 22 Tear	Is Mame Grant Nelson Jarin Stevenso Clifford Omoru. Mark Sears Chris Youngbi Labaron Philor Aden Holloway Mouhamed Dii Aiden Sherrell n	on F Jyi C G bod G n y oubate	Min 27:35 30:03 22:51 17:23 29:36 20:54 29:19 17:57	Cord: 17 FG M-A 4-8 1-3 4-4 0-5 5-10 2-8 5-14 6-8	7-3 (6-1 3P M-A 1-1 1-3 0-0 0-2 1-5 1-3 3-8 0-0) FT M-A 3-4 0-1 0-2 0-0 2-2 6-6 6-6 2-3 0-0	17 Re OR 0 4 0 1 1 1 1 3	26 DR 3 3 5 3 4 2 4 5	43 nds TOT 3 3 9 3 5 3 4 6 1	Fou PF 2 2 3 0 2 1 1 3 2	16 FD 4 1 1 2 3 7 4 0	73 77 12 3 8 0 13 11 19 14	AS 2 2 3 3 2 3 0 0	14 chn 3 2 1 2 1 1 2 1 2 2	ST 0 3 1 0 1 1 2 1	Bk BS 0 0 0 0 2 0 0 0 0 0	скя ва 2 0 0 1 1 1 0 1 0	+/ 3 16 6 1 10 2 1 7	1 st F 31 2 nd F 31 F GM F 31 F	3% PT% F% 3% PT% F% 3% PT% F%	13-26 4-12 10-13 14-35 3-11 9-11 27-61 7-23 19-24	50.0% 33.3% 76.9% 40.0% 27.3% 81.8% 44.3% 30.4% 79.2%
Tear Tota NO. 4 15 11 1 8 0 2 10 22 Tear	Is Mame Grant Nelson Jarin Stevenso Clifford Omoru. Mark Sears Chris Youngbi Labaron Philor Aden Holloway Mouhamed Dii Aiden Sherrell n	on F Jyi C G bod G n y oubate	Min 27:35 30:03 22:51 17:23 29:36 20:54 29:19 17:57	cord: 17 FG M-A 4-8 1-3 4-4 0-5 5-10 2-8 5-14 6-8 0-1	7-3 (6-1 3P M-A 1-1 1-3 0-0 0-2 1-5 1-3 3-8 0-0 0-1) FT M-A 3-4 0-1 0-2 0-0 2-2 6-6 6-6 2-3 0-0	17 Re OR 0 4 0 1 1 1 1 3	26 DR 3 3 5 3 4 2 4 5 0 1	43 nds TOT 3 3 9 3 3 5 3 3 4 6 1 1 4	Fou PF 2 2 3 0 2 1 1 3 2	16 FD 4 1 1 2 3 7 4 0	73 TP 12 3 8 0 13 11 19 14 0 0	AS 2 2 3 3 2 3 0 0 0 0 15	14 cchn 3 2 1 2 1 2 1 2 1 2 1 2 1 2 1 2 1 2 1 2	ST 0 3 1 0 1 1 2 1 1 1 1	Fou Bk BS 0 0 0 0 2 0 0 0 0 0 0 0 0 2 2 0 0 0 0	Docks BA 2 0 0 1 1 0 1 0 0	+/- 3 16 6 -1 10 -2 -1 7 -3 7	1 st F 31 2 nd F 31 F GM F 31 F	3% PT% F% 3% PT% F% 3% PT% F%	13-26 4-12 10-13 14-35 3-11 9-11 27-61 7-23 19-24	50.0% 33.3% 76.9% 40.0% 27.3% 81.8% 44.3% 30.4% 79.2%
Tear Tota NO. 4 15 11 1 8 0 2 10	Is Mame Grant Nelson Jarin Stevenso Clifford Omoru. Mark Sears Chris Youngbi Labaron Philor Aden Holloway Mouhamed Dii Aiden Sherrell n	on F Jyi C G bod G n y oubate	Min 27:35 30:03 22:51 17:23 29:36 20:54 29:19 17:57	cord: 17 FG M-A 4-8 1-3 4-4 0-5 5-10 2-8 5-14 6-8 0-1 27-61	7-3 (6-1 3P M-A 1-1 1-3 0-0 0-2 1-5 1-3 3-8 0-0 0-1 7-23) FT M-A 3-4 0-1 0-2 0-0 2-2 6-6 6-6 2-3 0-0	17 Re OR 0 4 0 1 1 1 1 3	26 DR 3 3 5 3 4 2 4 5 0 1	43 nds TOT 3 3 9 3 5 3 4 6 1 4 4 4 4 1	Fou PF 2 2 3 0 2 1 1 3 2 1 1 3 2 1 1 6	I6 FD 4 1 1 2 3 7 4 0 222	73 TP 12 3 8 0 13 11 19 14 0 80 80	AS 2 2 3 3 2 3 0 0 0 0 15	14 cchn 3 2 1 2 1 2 1 2 1 2 1 2 1 2 1 2 1 2 1 2	5T 0 3 1 0 1 1 2 1 1 1 1 0 1 1 1 0 1 1 1 0 1 1 1 1	B k BS 0 0 0 0 2 0 0 0 0 0 0 2 5 0 0 0 0 0 0 0	Is::N BA 2 0 0 1 1 1 0 1 1 0 0 5 5 Is::N	+/- 3 16 6 -1 10 -2 -1 7 -3 7	1 st F 31 2 nd F 31 F GM F 31 F	3% PT% F% 3% PT% F% 3% PT% F%	13-26 4-12 10-13 14-35 3-11 9-11 27-61 7-23 19-24	50.0% 33.3% 76.9% 40.0% 27.3% 81.8% 44.3% 30.4% 79.2%

 Dear Scoring ruln 2(1+1:10) 8(1-9:19)
 Paint
 40
 38
 LSU
 40
 33
 73

 Lead Changes
 13
 Second Chance
 14
 11
 11
 Time stied
 8
 Fast Breaks
 12
 15
 ALA
 40
 40
 80

 Time with Lead
 06:23
 29:55
 Bench
 28
 44
 40
 40
 80






2024-25 Radio/TV Chart



Vyctorius Miller G • 6-5 • 185 • Fr. Los Angeles, California



Sears G • 5-11 • 185 • 5th yr. Sr. Daytona Beach, Florida



Mike Williams III G • 6-3 • 180 • So. Baltimore, Maryland



Curtis Givens III G • 6-3 • 185 • Fr. Memphis, Tennessee



Dji Bailey G • 6-5 • 195 • Grad Student Wilson, North Carolina



Cam Carter G · 6 - 3 · 190 · Sr. Donaldsonville, Louisiana



Robert Miller III F • 6-10 • 220 • Fr. Houston, Texas



Noah Boyde F • 7-0 • 245 • Jr. Monchy, St. Lucia



Trey'Dez Green F • 6-7 • 245 • Fr. Jackson, Louisiana



Jalen Reed F • 6-10 • 240 • Jr. Jackson, Mississippi



Daimion Collins F · 6-9 · 200 · Jr. Atlanta, Texas



Corey Chest F · 6-8 · 220 · Fr. New Orleans, Louisiana.



Trace Young G • 6-3 • 185 • 5th yr. Sr. Austin, Texas



Derek Fountain F • 6=10 • 220 • 5th yr. Sr. Holly Springs, Mississippi



Adam Benhayoune F • 6-4 • 235 • Sr. Helotes, Texas



Matt McMahon Head Coach 3rd Season