#LSU

X @LSUsoftball

X @BethTorina

f /LSUsoftball

@LSUsoftball

SEC CHAMPIONS 1999 · 2000 · 2001 · 2002 · 2004 SEC TOURNAMENT CHAMPIONS 1999 · 2001 · 2002 · 2004 · 2007 WCWS APPEARANCES 2001 · 2004 · 2012 2015 · 2016 · 2017

2025 SCHEDULE/RESULTS

No. 3 LSU (29-2, 5-1 SEC) AT UL LAFAYETTE (16-14, 3-3 SBC)

2025 SOFTBALL

| | - | | | |
|----------|---|----------------|----------------------------------|--|
| | Opponent | TV/Strear | n Time/Result | |
| 7 | RUARY (17-1) Charlotte! | SECN+ | W, 8-0 (6) | |
| ż | Central Arkansas! | SECN+ | W, 10-0 (5) | |
| 8 | Charlotte! | SECN+ | W, 10-0 (5) | |
| 8 | Central Arkansas! | SECN+ | W, 6-0 | |
| 9 14 | Southeastern LA! | SECN+ | W, 3-2 | |
| 14 | UT Arlington\$ #22 Northwestern\$ | SECN+ SECN+ | W, 6-0 W, 7-1 | |
| 15 | #22 Northwestern\$ | SECN+ | W, 8-0 (5) | |
| 15 | #17 Virginia Tech\$ | SECN+ | W, 7-2 | |
| 16 | #17 Virginia Tech\$ | SECN+ | W, 7-4 | |
| 21 21 | Penn State% Southern Miss% | SECN+ SECN+ | W, 10-1 (5) W, 9-3 | |
| 22 | Southern Miss% | SECN+ | W, 9-3 W, 12-5 | |
| 22 | Nicholls% | SECN+ | W, 12-2 (5) | |
| 23 | Nicholls% | SECN+ | Canceled | |
| 27 | vs. #4 UCLA^ | ECONI | W, 2-1 | |
| 27 28 | at Cal St. Fullerton^ vs. Utah^ | ESPN+ | L, 6-5 W, 2-0 | |
| 28 | vs. Notre Dame^ | | W, 10-0 (5) | |
| | | | | |
| | RCH (12-1) | | | |
| 1 5 | vs. Weber State^ | SECN+ | W, 9-1 (6) W, 12-4 (5) | |
| 7 | South Alabama# | SECN+ | W, 12-4 (5) W, 2-0 | |
| 7 | South Alabama# | SECN+ | W, 18-4 (5) | |
| 8 | Minnesota# | SECN+ | W, 10-0 (5) | |
| 9 | Minnesota# | SECN+ | W, 10-2 (5) W, 14-0 (5) | |
| 11 14 | UL-Lafayette #23 Kentucky* | SECN+ SECN+ | W, 14-0 (5) W, 4-1 | |
| 15 | #23 Kentucky* | SECN+ | W, 6-4 | |
| 16 | #23 Kentucky* | SECN+ | W, 8-2 | |
| 21 | at #13 Georgia* | SECN+ | W, 5-3 | |
| 22 23 | at #13 Georgia* | SECN+ | W, 10-2 (6) | |
| 23 25 | at #13 Georgia* at UL-Lafayette | SECN+ ESPN+ | L, 11-3 (5) 6 pm | |
| 28 | South Carolina* | SECN | 5 pm | |
| 29 | South Carolina* | SECN | 6 pm | |
| 30 | South Carolina* | ESPN2 | 1 pm | |
| APR | IL (0-0) | | | |
| 1 | at McNeese | ESPN+ | 6 pm | |
| 4 | Alabama* | SECN+ | 6 pm | |
| 5 | Alabama* | ESPN2 | 6 pm | |
| 6 9 | Alabama* Louisiana Tech | ESPNU SECN+ | 4 pm 6 pm | |
| 11 | at Texas A&M* | SECN+ | 6 pm | |
| 12 | at Texas A&M* | SECN | 2 pm | |
| 13 | at Texas A&M* | SECN+ | 1pm | |
| 17 18 | at Texas* at Texas* | SECN+ SECN+ | 4:30 pm 4:30 pm | |
| 10 19 | at Texas* | ESPN2 | 4.30 pm 11 am | |
| 22 | McNeese | SECN+ | 6 pm | |
| 26 | Florida* | ESPN2 | 1 pm | |
| 27 28 | Florida* | SECN | 5 pm | |
| 20 | Florida* | SECN | 6 pm | |
| | ′ (0-0) | | | |
| 1 | at Arkansas* | SECN+ | 6 pm | |
| 4 | at Arkansas* at Arkansas* | SECN+ | 6 pm | |
| | SEC Tournament | SECN+ SECN | 1 pm TBA | |
| 16-18 | | | TBA | |
| 22-2 | | | TBA | |
| 11.161 | | | | |
| | E (0-0) 29-6 Women's College | a World Cr | eries TBA | |
| iviay | 23-0 WOMENS COllege | | IDA | |
| All tir | All times are central and subject to change. Home games | | | |

All times are central and subject to change. Home games are bolded and played at Tiger Park; ! - Tiger Classic [Baton Rouge, La.]; \$ - Purple & Gold Challenge [Baton Rouge, La.]; % - LSU Invitational [Baton Rouge, La.]; ^ -Judi Garman Classic [Fullerton, Calif.]; # - LSU Round Robin [Baton Rouge, La.]; * - SEC Contest; SECN - SEC Network; SECN+ - SEC Network+~ - SEC Tournament; - NCAA Tournament


| LSU | l | | RAGIN | |
|-------------|--|------------|--------------------------------------|--|
| No. 3 LS | * | | CADUNE UL Lafayette | |
| 2025 Reco | | | 2025 Record | 16-14, 3-3 SBC |
| lead Coac | | | Head Coach | Alyson Habetz |
| _SU Record | | ason) | ULL Record | 16-14 (1st Season) |
| Overall Red | | | Overall Record | Same |
| FAST FAC | TS | | | |
| LSU is r | anked No. 3 in the NFC | Α/ . | Infielder Danieca | Coffey opened the |
| | e Division I Softball Poll | and the | season with a 39 | 9-game reached base |
| ESPN/U | ISA Softball Poll. | | | ame hitting streak 024. She ranks in |
| | oach Beth Torina is in h | | the Top 10 of the | e SEC with a .506 |
| | at the helm of LSU soft | | | (No. 3), a .633 on-bas |
| | s coached the Tigers to i's College World Series | | | 2), 43 hits (No. 5), 33 d 34 runs (No. 9). |
| appear | ances, including three-s | straight, | | |
| | wo teams (UCLA) in the | | | a two-time NFCA |
| | mplish that feat from 20 | 515-17. | | is penned the best history with a 13-0 |
| Coach | Torina is the program's | all-time | record in the circ | cle. She is 13-1 on the |
| | ader at 565 wins and is y of 700 in her career. 1 | | season with four strikeouts and a | r shutouts, and has 7(|
| | es 41 wins per season. | i onna | StrikeOuts and a | 1.70 EKA. |
| 0 | | • | | ey earned a spot |
| | s 10 Top 25 victories thi including a 2-1 win ove | | | /atch List for USA of the Year Award. |
| | t the Judi Garman Clas | | Sontball'S Flayer | |
| Fullerto | n, Calif., on Feb. 27. | • | | her Jayden Heaven |
| Tho Tio | ers' pitching staff rank I | No. 2 in | | C Freshman of the 3 No. 5 in the SEC with |
| | with a 1.86 ERA and No | | | he is the program's fir |
| | pposing batting averag | | true left handed | pitcher since Julie |
| | s 201 strikeouts (No. 5 ir hutouts this season. | n SEC) | Stashko 1997-20 | 000. |
| | | | | ers, Tori Edwards |
| | s one of the nations mo | | | Bergeron (.473) has |
| | offenses, ranking No. 2 h a .369 batting averag | | | of the club's 25 home ads the team with |
| | e league with an .482 or | | | d an .879 slugging |
| | age. Both marks rank ir | nside | percentage, and | Bergeron has seven |
| the Top | 5 of the NCAA. | | home runs and a percentage. | an .793 siugging |
| | s 25 home runs this sea | | | |
| | ited by four grand slam | s, three • | | layers from the 2024 |
| OF WHIC | h came with two outs. | | including three t | nine newcomers, ransfers. |
| | LSU starters bat over . | 330, | 0 | |
| includir | g five over .400. | • | | the No. 9 overall see |
| LSU is 2 | 27-16 all-time against UL | | | A Tournament, loggii. tive appearance in th |
| Lafayet | te, including a 14-0 run-i | rule | NCAA Tourname | |
| victory | at Tiger Park earlier this | season. | The 2025 restor | has three graduates |
| LSU's 2 | 025 schedule will featur | е 39 | | has three graduates a and Danieca Coffey |
| games | against 18 participants i | n the | are LSU graduat | es, and Ashley Vallej |
| | CAA Tournament, incluc participants (Alabama, | | graduated from transfering to LS | McNeese before |
| | nd UCLA). | nonud, | transferring to La | |

| 2025 QUICK FACTS | | | | |
|----------------------------------|-------------------------|---------------------|------------------|-------------------------|
| SOFTBALL STAFF | | PROGRAM HISTOR | Y | |
| Head Coach | Beth Torina | All-Time Record | | 1375-521-1 (.725) |
| Alma Mater, Year | Florida, 2000 | AIAW Record (197 | 9-82) | 67-60 (.515) |
| Record at LSU (Seasons) | 565-239 (14) | NCAA Record (199 | 97-2025) | 1308-461-1 (.739) |
| Career Record (Seasons) | 694-350 (18) | All-Time SEC Recor | d | 480-242-1 (.664) |
| Year at LSU | 14th Season | SEC Western Divisio | on Titles | 9 |
| Year in Career | 18th Season | Seasons | 1997-20 | 02, 2004, 2007, 2013 |
| Assistant Coach | Bryce Neal | SEC Regular Seaso | n Titles | 5 |
| Alma Mater, YearUniversity of Ar | kansas-Fort Smith, 2015 | Seasons | 1999, 20 | 00, 2001, 2002, 2004 |
| Year at LSU | 2nd Season | All-Time SEC Tourn | ament Record | 47-27 (.635) |
| Assistant Coach | Sandra Moton | SEC Tournament Ti | tles | 5 |
| Alma Mater, Year | LSU, 2016 | Seasons | 1999, 20 | 01, 2002, 2004, 2007 |
| Year at LSU | 7th Season | NCAA Tournament | Record | 87-58 (.600) |
| Director of Player Performance & | Analytics Zach Jermain | NCAA Tournament | Appearances | 25 |
| Alma Mater, Year | LSU, 2024 (PhD) | Seasons | 1998-2004, 2 | 006-2019, 2021-2024 |
| Year at LSU | 2nd Season | Women's College W | Vorld Series App | earances 6 |
| Video Coordinator | Matt Karin | Seasons | 2001, 2004, 2 | 2012, 2015, 2016, 2017 |
| Alma Mater, Year | Alabama, 2016 | | | |
| Year at LSU | 8th Season | UNIVERSITY | | |
| Director of Operations | Mary Wood | Location | | Baton Rouge, La. |
| Alma Mater, Year | Eastern Illinois, 2005 | Founded | | 1860 |
| Year at LSU | 1st Season | Enrollment | | 36,946 |
| | | Nickname | Tig | jers or Fighting Tigers |
| TEAM INFORMATION | | Colors | Purple (PMS | 268) & Gold (PMS 123) |
| 2024 Overall Record | 44-17 | Mascot | | Mike (Bengal tiger) |
| 2024 SEC Record (Finish) | 12-12 (6th) | Conference | | Southeastern |
| 2024 SEC Tournament Finish | Semifinals | President | | William F. Tate IV |
| 2024 Postseason | Super Regionals | NCAA Faculty Repre | sentative | Dr. Lori Martin |
| | | | | |

12/11

4/6 3/3

9



ATHLETICS COMMUNICATIONS

2024 Final Ranking (NFCA/USA Softball)

Starters Returning/Lost

Pitchers Returning/Lost

Newcomers

LSU Assistant Communications Director Keonte' Herrera handles the media relations duties for the LSU softball team. Herrera can be reached on his cell phone at (254) 338-7609 or by e-mail at kkh@lsu.edu.

WWW.LSUSPORTS.NET

Information about the Tiger softball team, including player bios, game recaps and notes packets are available online at the Official Website of LSU Athletics, www.LSUsports.net.

Live statistics for all games will be carried on LSUsports. net.

TIGERS ON THE RADIO

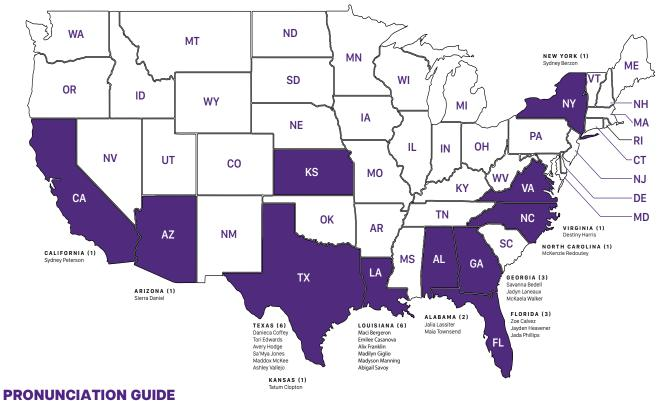
The LSU Sports Network will broadcast 29 regular season games which includes all of the team's 24 SEC contests in addition to all postseason games.

The games will be broadcast in the Baton Rouge area on 107.3 FM. In addition, the games can be heard live on the internet at LSUsports.net.

2025 ROSTER

| | IERICAL | POS. | | В-Т | | |
|-------------|-------------------|---------------|-------------------|-----|--------------|---|
| 10 . | NAME | PUS. P/UTL | н-т 5-6 | | CLEXPLETTERS | |
| 00 | Jayden Heavener | | | L/L | FrHS | Pace, Fla. (Pace HS) |
| | Sydney Peterson | INF | 5-5 | R/R | R-Jr1L | Stockton, Calif. (Franklin HS) |
| 2 | Maddox McKee | UTL | 5-4 | L/R | So1L | Montgomery, Texas (Lake Creek HS) |
| 3 | Maia Townsend | OF | 5-9 | L/R | Jr2L | Morris, Ala. (Mortimer Jordan HS) |
| 4 | McKenzie Redoutey | OF | 5-6 | L/L | Sr3L | Franklin, N.C. (Franklin HS) |
| 5 | Ashley Vallejo | Р | 5-8 | R/R | 5th-Yr SrTR | New Waverly, Texas (McNeese) |
| 5 | Abigail Savoy | INF | 5-8 | L/L | Jr2L | Branch, La. (Notre Dame HS) |
| 7 | Jalia Lassiter | OF | 5-7 | R/R | JrTR | Atmore, Ala. (Ole Miss) |
| Э | Madilyn Giglio | OF | 5-3 | L/R | Sr3L | Metairie, La (Mount Carmel Academy) |
| 0 | Emilee Casanova | Р | 6-2 | R/R | 5th-Yr Sr3L | Amite, La. (Oak Forest Academy) |
| 2 | Maci Bergeron | С | 5-4 | R/R | Jr2L | Rayne, La. (Notre Dame HS) |
| 3 | Danieca Coffey | INF | 5-6 | L/R | 5th-YR Sr3L | Richwood, Texas (Angelton HS) |
| 15 | Jadyn Laneaux | OF | 5-10 | L/R | So1L | Marietta, Ga. (Pope HS) |
| 6 | Savanna Bedell | UTL | 5-8 | L/L | So1L | Columbus, Ga. (Northside HS) |
| 8 | Tatum Clopton | Р | 5-10 | L/R | R-JrRS | Lawrence, Kan. (Oklahoma State) |
| 20 | Alix Franklin | INF | 5-7 | R/R | FrHS | St. Amant, La. (St. Amant HS) |
| 22 | Madyson Manning | INF | 5-9 | R/R | So1L | West Monroe, La. (West Monroe HS) |
| 23 | Sierra Daniel | UTL | 5-4 | L/R | So1L | Chandler, Ariz. (Seton Catholic Preparatory HS) |
| 27 | McKaela Walker | INF | 5-3 | R/R | Jr2L | Marietta, Ga. (Marietta HS) |
| 28 | Jada Phillips | C/UTL | 5-4 | R/R | FrHS | Bradenton, Fla. (Braden River HS) |
| 29 | Sydney Berzon | Р | 6-0 | R/R | Jr2L | Buffalo, N.Y. (Baylor HS) |
| 32 | Zoe Calvez | OF | 5-7 | L/R | FrHS | Orlando, Fla. (West Orange HS) |
| 33 | Destiny Harris | OF | 5-4 | R/R | FrHS | Norfolk, Va. (Granby HS) |
| 42 | Tori Edwards | UTL | 5-11 | R/R | R-FrRS | Flower Mound, Texas (Edward S. Marcus HS) |
| 77 | Sa'Mya Jones | INF | 5-3 | R/R | FrHS | Pearland, Texas (Glenda Dawson HS) |
| 32 | Avery Hodge | INF | 5-6 | L/R | JrTR | Richmond, Texas (Oklahoma) |

TIGERS BY STATE



Jayden **Heavener -** Heeve-ner **Maddox** McKee – Maa-duhx **Maia** Townsend – My-yuh McKenzie **Redoutey** – Rude-uh-dee

McKenzie **Redoutey** – Rude-uh-dee Ashley **Vallejo** - Vuh-lay-hoe Abigail **Savoy** – Sav-wah Jalia Lassiter - Jay-luh Lah-sit-er Madilyn Giglio – Jih-leo Maci Bergeron – Baa-zher-on Danieca Coffey – Dan-eh-kuh Jadyn Laneaux – Leh-no Savanna Bedell – Beh-dell Madyson Manning - Mad-uh-son McKaela Walker – Muh-kay-luh Jada Phillips - Jay-duh Zoe Calvez - Zho-ee Sa'Mya Jones - Suh-my-yuh



Beth Torina

Head Coach · 18th Season Overall · 14th Season at LSU · Career Record: 694-350

Beth Torina heads into her 14th season at the helm of the LSU softball program after she returned the Tigers to national prominence with two 50-win seasons, seven 40-win seasons and four trips to the Women's College World Series in 2012, 2015, 2016 and 2017.

Since taking the reins of the program prior to the 2012 season, Torina has led the Tigers to the pinnacle of the sport more than any other LSU head coach. Torina is the program's alltime wins leader with 536 victories entering the 2025 season and is the first skipper to lead the team to Oklahoma City in consecutive seasons in program history (2015-17). She is averaging 41 wins per season in Baton Rouge, leading a ranked side featured in the nation's Top 10 in 10 of the last 13 seasons, and had a streak of 123 consecutive weeks ranked in the Top 25 (2014-2022). Under Torina, the Tigers have played a Top 10 strength of schedule every year.

Torina has also made an impact in the community off the field. She was honored with the NFCA 2024 Humanitarian Award for tireless work raising awareness and funds for ovarian cancer research.

In the 2024 campaign, LSU earned the No. 9 overall seed in the NCAA Tournament, marking its 18th consecutive tournament appearance and 25th appearance overall. The Tigers boasted a 44-17 record for the program's seventh 40-plus win season over 10 years. The Bayou Bengals advanced to their 10th NCAA Super Regional after winning the 2024 Baton Rouge Regional to get out of the first weekend of the NCAA Tournament for the first time since 2021. LSU logged a .290 average on 464 hits, had a 2.30 ERA behind 374 strikeouts. tallied 15 shutouts, including one no-hitter, and defensively set a program record with a .976 fielding percentage, turning 28 double plays for the second-most in a single season.

Pitcher Sydney Berzon claimed her second NFCA All-American distinction to become the fifth LSU hurler named an NFCA All-American in consecutive seasons. She was tabbed to the NFCA South All-Region and All-SEC First Team. On the field, outfielder Ali Newland graced the NFCA South All-Region First Team, the All-SEC First Team and the SEC All-Defensive Team. Newland was named a College Sports Communicators Academic All-American off the field, became the program's second SEC Scholar-Athlete of the Year and was placed on the SEC Community Service Team for the third consecutive season. Other 2024 NFCA South All-Region selections included Ciara Briggs (second-team) - a two-time Gold Glove winner, Raeleen Gutierrez (third-team), Kelley Lynch (third-team) and Taylor Pleasants (third-team). Briggs joined Berzon and Newland on the All-SEC First Team, Lynch made the All-SEC Second Team, and Gutierrez accompanied Newland on the SEC All-Defensive Team.

Torina earned her B.S. in health sciences and occupational therapy from Florida in 2000. During her playing career with the Gators, she was a member of the 1998 Southeastern Conference regular season championship team as the squad's top pitcher. In the classroom, Torina was a GTE Academic All-American and a finalist for the 2000 H. Boyd McWhorter SEC Scholar-Athlete of the Year.

Before joining the LSU program in June 2011, Torina took Florida International of the Sun Belt Conference to new heights. The two-time SBC Coach of the Year led the Golden Panthers to a 129-111 record in four seasons and directed FIU to its first NCAA Tournament victory in 2010.

Torina and her husband, Nick, were married in January 2010. The couple has three daughters: Taryn, Tatum, and Tenley. They currently reside in Baton Rouge.











Celebrating Coach Torina's Milestone: Beth Torina, All-Time Games Coached Leader for LSU Softball, celebrates with former head coaches Carol Smith and NFCA Hall of Famer Yvette Girouard.

THE TORINA FILE



| Career Record: | 694-350 | Year | Record |
|-----------------------|---------|--------------|--------|
| Record at LSU: | 565-239 | 2020 | 21-3 |
| Record at FIU: | 129-111 | 2021 | 35-22 |
| | | 2022 | 34-23 |
| Head Coach – LS | J | 2023 | 42-17 |
| Year | Record | 2024 | 44-17 |
| 2012 | 40-25 | 2025 | 29-2 |
| 2013 | 42-16 | | |
| 2014 | 38-24 | Head Coach – | FIU |
| 2015 | 52-14 | Year | Record |
| 2016 | 52-18 | 2011 | 31-27 |
| 2017 | 48-22 | 2010 | 38-21 |
| 2018 | 45-17 | 2009 | 31-29 |
| 2019 | 43-19 | 2008 | 29-34 |

NOTES

| YEARS | SCHOOL | NOTES |
|--------------|---|---|
| 2012-Present | LSU Head Coach | 7x Regional Champion, 2012, 2015, 2016, 2017 Women's College World Series |
| 2008-11 | Florida International University Head Coach | 2010 NCAA Regionals |
| 2003-07 | University of Houston Assistant Coach | Two NCAA Regionals, 2007 Conference USA Champions |
| 2000-02 | Stetson University Assistant Coach | 2001 Atlantic Sun Regular Season Champions |
| 1997-2000 | University of Florida pitcher | 1998 SEC Championship Team |

TORINA VS. OPPONENTS

| Opponent | LSU | | Totals | Jacksonville | 0-0 | 1-0 | 1-0 | Samford | 3-0 | 0-0 | 3-0 |
|-------------------------|-------|-----|--------|--------------------------|-------|------|-------|---------------------------|-------|-----|-------|
| Alabama | 13-16 | 0-2 | 13-18 | Jackson State | 2-0 | 0-0 | 2-0 | Sam Houston State | 2-0 | 0-0 | 2-0 |
| Alcorn State | 1-0 | 0-0 | 1-0 | James Madison | 2-1 | 0-0 | 2-1 | San Diego State | 3-1 | 0-0 | 3-1 |
| Arizona | 4-3 | 0-0 | 4-3 | Kansas | 2-0 | 0-0 | 2-0 | San Jose State | 2-0 | 0-1 | 2-1 |
| Arizona State | 3-2 | 0-1 | 3-3 | Kentucky | 15-16 | 0-1 | 15-17 | Stanford | 1-2 | 0-0 | 1-2 |
| Arkansas | 18-9 | 1-1 | 19-10 | Kent St. | 1-0 | 0-0 | 1-0 | Stephen F. Austin | 6-0 | 0-0 | 6-0 |
| Austin Peay | 1-0 | 0-0 | 1-0 | Lamar | 2-0 | 0-0 | 2-0 | St. John's | 0-0 | 0-1 | 0-1 |
| Auburn | 13-13 | 0-1 | 13-14 | Liberty | 5-1 | 0-0 | 5-1 | St. Joseph's | 0-0 | 0-1 | 0-1 |
| Ball State | 1-0 | 0-1 | 1-1 | Longwood | 2-0 | 0-0 | 2-0 | South Alabama | 12-2 | 6-7 | 18-9 |
| Baylor | 3-1 | 0-2 | 3-3 | Long Beach State | 2-0 | 1-0 | 3-0 | South Carolina | 19-6 | 0-0 | 19-6 |
| Belmont | 2-0 | 0-0 | 2-0 | Long Island | 1-0 | 3-0 | 4-0 | South Florida | 1-0 | 0-0 | 1-0 |
| Bethune-Cookman | 2-0 | 3-0 | 5-0 | Louisiana-Lafayette | 14-10 | 4-11 | 18-21 | Southeast Missouri | 1-0 | 0-0 | 1-0 |
| Bradley | 0-0 | 0-1 | 0-1 | Louisiana-Monroe | 10-0 | 10-4 | 20-4 | Southeastern Louisiana | | 0-0 | 10-0 |
| Boise State | 2-0 | 0-0 | 2-0 | Louisiana Tech | 12-0 | 0-0 | 12-0 | Southern Illinois | 2-0 | 1-0 | 3-0 |
| Boston College | 0-0 | 1-0 | 1-0 | Louisville | 1-1 | 0-1 | 1-2 | Southern Utah | 1-0 | 0-0 | 1-0 |
| Boston University | 1-0 | 1-1 | 2-1 | Loyola Marymount | 1-1 | 1-0 | 2-1 | SIUE | 1-0 | 0-0 | 1-0 |
| Bucknell | 2-0 | 0-0 | 2-0 | Massachusetts | 1-0 | 0-2 | 1-2 | Southern Miss | 7-0 | 0-0 | 7-0 |
| Buffalo | 1-0 | 0-0 | 1-0 | McNeese State | 19-2 | 0-0 | 19-2 | Stanford | 2-3 | 0-0 | 2-3 |
| BYU | 5-0 | 0-0 | 5-0 | Memphis | 6-0 | 1-0 | 7-0 | Stetson | 0-0 | 4-1 | 4-1 |
| Campbell | 2-0 | 0-0 | 2-0 | Michigan | 4-4 | 0-0 | 4-4 | Syracuse | 1-0 | 1-0 | 2-0 |
| California | 1-2 | 0-0 | 1-2 | Michigan State | 0-0 | 2-1 | 2-1 | Temple | 0-0 | 1-0 | 1-0 |
| Cal Poly | 1-0 | 0-0 | 1-0 | Middle Tennessee | 0-0 | 12-2 | 12-2 | Tennessee | 11-18 | 0-0 | 11-18 |
| Cal State Fullerton | 2-2 | 0-1 | 2-3 | Minnesota | 3-4 | 0-0 | 3-4 | Tennessee State | 1-0 | 0-0 | 1-0 |
| Cal State Northridge | 2-0 | 0-0 | 2-0 | Mississippi State | 19-7 | 0-0 | 19-7 | Tennessee Tech | 2-0 | 2-0 | 2-0 |
| Central Arkansas | 13-1 | 0-0 | 13-1 | Mississippi Valley State | | 0-0 | 2-0 | Texas | 4-5 | 0-0 | 4-5 |
| Central Connecticut Sta | | 0-0 | 3-0 | Missouri | 15-13 | 0-3 | 15-16 | Texas-Arlington | 2-0 | 1-1 | 3-1 |
| Charlotte | 2-0 | 0-0 | 2-0 | Monmouth | 1-0 | 0-0 | 1-0 | Texas A&M-CC | 2-0 | 1-0 | 3-0 |
| Colorado State | 1-0 | 0-0 | 1-0 | Murray State | 1-0 | 0-0 | 1-0 | Texas A&M | 19-8 | 0-0 | 19-8 |
| Columbia | 0-0 | 1-0 | 1-0 | Nebraska | 2-0 | 0-0 | 2-0 | Texas State | 1-0 | 0-0 | 1-0 |
| Connecticut | 1-0 | 2-0 | 3-0 | Nevada | 1-0 | 0-1 | 1-1 | Texas Southern | 1-0 | 0-0 | 1-0 |
| Creighton | 0-0 | 0-1 | 0-1 | New Mexico | 2-0 | 0-2 | 2-2 | Texas Tech | 6-1 | 0-0 | 6-1 |
| DePaul | 0-1 | 0-1 | 0-2 | New Mexico State | 1-0 | 0-0 | 1-0 | Troy | 5-1 | 6-7 | 11-8 |
| Drake | 2-0 | 0-1 | 2-1 | Nicholls | 14-0 | 0-0 | 14-0 | Tulsa | 3-1 | 0-0 | 3-1 |
| Duke | 0-1 | 0-0 | 0-1 | Northwestern | 5-0 | 0-0 | 5-0 | UCF | 1-0 | 2-2 | 3-2 |
| East Tennessee State | 0-0 | 0-1 | 0-1 | Northwestern State | 7-0 | 0-0 | 7-0 | UCLA | 3-3 | 0-1 | 3-4 |
| Eastern Illinois | 1-0 | 2-0 | 3-0 | North Carolina | 1-1 | 0-2 | 1-3 | UC Santa Barbara | 1-0 | 0-0 | 1-0 |
| Eastern Michigan | 0-0 | 1-0 | 1-0 | North Carolina State | 6-0 | 1-0 | 7-0 | UNLV | 1-0 | 0-0 | 1-0 |
| Fairfield | 1-0 | 0-0 | 1-0 | North Dakota | 2-0 | 0-0 | 2-0 | USC Upstate | 1-0 | 0-0 | 1-0 |
| Florida | 9-21 | 1-4 | 10-24 | North Dakota State | 1-1 | 0-0 | 1-1 | Utah | 3-1 | 0-0 | 3-1 |
| Florida A&M | 2-0 | 0-0 | 2-0 | North Florida | 1-0 | 4-0 | 5-0 | Utah State | 1-0 | 0-0 | 1-0 |
| Florida Atlantic | 5-0 | 7-5 | 12-5 | North Texas | 0-0 | 8-6 | 8-6 | Virginia | 2-0 | 0-0 | 2-0 |
| Florida Gulf Coast | 0-0 | 7-3 | 7-3 | | 3-1 | 0-0 | 3-1 | | 2-0 | 0-0 | 2-0 |
| Florida State | 5-6 | 0-2 | 5-8 | Notre Dame Ohio | 1-0 | 0-0 | 1-0 | Virginia Tech | 3-3 | 0-0 | 3-3 |
| Fordham | 1-0 | 0-2 | 1-2 | | 3-0 | 1-2 | 4-2 | Washington Weber State | 1-0 | 0-0 | 1-0 |
| | 1-0 | 0-2 | | Ohio State | 2-6 | 0-0 | 2-6 | Weber State | 1-0 | 7-5 | |
| Fresno State | | | 1-0 | Oklahoma | | | | Western Kentucky | | | 8-5 |
| George Washington | 2-0 | 3-0 | 5-0 | Oklahoma State | 9-3 | 0-0 | 9-3 | Western Michigan | 0-0 | 1-0 | 1-0 |
| Georgetown | 0-0 | 1-0 | 1-0 | Ole Miss | 17-11 | 0-0 | 17-11 | Wichita State | 1-0 | 0-0 | 1-0 |
| Georgia | 18-10 | 0-1 | 18-11 | Omaha | 1-0 | 0-0 | 1-0 | Wisconsin | 0-0 | 0-1 | 0-1 |
| Georgia Southern | 4-0 | 0-0 | 4-0 | Oregon | 0-5 | 0-0 | 0-5 | | | | |
| Georgia Tech | 2-0 | 2-0 | 4-0 | Oregon State | 4-0 | 1-1 | 5-1 | | | | |
| Hampton | 1-0 | 0-0 | 1-0 | Pacific | 2-1 | 0-0 | 2-1 | | | | |
| Harvard | 0-1 | 1-2 | 1-3 | Pittsburgh | 2-0 | 0-3 | 2-3 | | | | |
| Hofstra | 3-1 | 0-0 | 3-1 | Penn State | 5-3 | 2-1 | 7-4 | | | | |
| Houston | 3-0 | 0-0 | 3-0 | Purdue | 4-0 | 0-0 | 4-0 | | | | |
| Illinois | 3-1 | 0-3 | 3-4 | Prairie View A&M | 1-0 | 0-0 | 1-0 | | | | |
| Illinois-Chicago | 1-0 | 1-0 | 2-0 | Providence | 0-0 | 3-0 | 3-0 | | | | |
| Illinois State | 7-0 | 1-1 | 8-1 | Quinnipiac | 0-0 | 2-1 | 2-1 | | | | |
| Indiana | 0-1 | 2-0 | 2-1 | Radford | 0-0 | 1-0 | 1-0 | | | | |
| lowa | 2-0 | 0-1 | 2-1 | Robert Morris | 0-0 | 1-0 | 1-0 | | | | |
| lowa State | 1-0 | 0-0 | 1-0 | Rutgers | 0-0 | 0-1 | 0-1 | | | | |
| | | | | | | | | | | | |

TIGERS IN THE POLLS

NFCA/GoRoute Coaches Poll (3/18/25)

| NFC | A/ GURULLE CU | aches Pu | 11 (37 107 | 23/ |
|------|-------------------|----------|------------|----------|
| Rank | Team (1st Votes) | Points | Record | Previous |
| 1 | Oklahoma (23) | 26-0 | 766 | 1 |
| 2 | Texas (8) | 28-1 | 752 | 2 |
| 3 | LSU | 27-1 | 706 | 4 |
| 4 | Florida | 27-4 | 670 | 3 |
| 5 | Texas A&M | 24-4 | 648 | 5 |
| 6 | UCLA | 27-4 | 622 | 6 |
| 7 | Tennessee | 25-4 | 602 | 7 |
| 8 | Oregon | 26-3 | 544 | 8 |
| 9 | Florida State | 25-5 | 512 | 10 |
| 10 | Arizona | 26-4 | 493 | 11 |
| 11 | South Carolina | 22-5 | 467 | 9 |
| 12 | Texas Tech | 23-7 | 387 | 14 |
| 13 | Georgia | 21-6 | 367 | 13 |
| 14 | Arkansas | 20-6 | 357 | 12 |
| 15 | Oklahoma State | 17-6 | 344 | 15 |
| 16 | Virginia Tech | 23-5 | 336 | 17 |
| 17 | Stanford | 20-3 | 309 | 18 |
| 18 | Mississippi State | 24-5 | 230 | 19 |
| 19 | Duke | 19-9 | 223 | 16 |
| 20 | Ole Miss | 25-4 | 202 | 22 |
| 21 | Nebraska | 20-8 | 101 | 21 |
| 22 | Florida Atlantic | 27-4 | 95 | 24 |
| 23 | Auburn | 20-8 | 71 | 20 |
| 24 | Grand Canyon | 22-3 | 62 | |
| 25 | Ohio State | 20-6-1 | 47 | |

Receiving Votes: Alabama (43), California (30), Virginia (30), Liberty (23), Kentucky (17), UCF (6), Washington (6), Austin Peay (5), Arizona State (2).

ESPN.com/USA Softball Poll (3/18/25)

| LUPI | 1.CUIII/ USA 3 | | 13/ 10/ | LJ] | |
|------|-------------------|---------------|---------|------------|-------|
| Rank | Team (1st Votes) | Conference | Record | Points Pre | vious |
| 1 | Oklahoma (17) | SEC (6-0) | 26-0 | 617 | 1 |
| 2 | Texas (8) | SEC (2-0) | 28-1 | 608 | 2 |
| 3 | LSU | SEC (3-0) | 27-1 | 560 | 4 |
| 4 | Florida | SEC (2-3) | 27-4 | 539 | 3 |
| 5 | UCLA | Big Ten (3-0) | 27-4 | 524 | 5 |
| 6 | Texas A&M | SEC (4-2) | 24-4 | 501 | 6 |
| 7 | Tennessee | SEC (2-1) | 25-4 | 475 | 7 |
| 8 | Oregon | Big Ten (2-1) | 26-3 | 449 | 8 |
| 9 | Florida State | ACC (3-0) | 25-5 | 414 | 10 |
| T10 | Arizona | Big 12 (4-2) | 26-4 | 388 | 11 |
| T10 | South Carolina | SEC (2-4) | 22-5 | 388 | 9 |
| 12 | Texas Tech | Big 12 (5-1) | 23-7 | 343 | 12 |
| 13 | Oklahoma State | Big 12 (2-2) | 17-6 | 307 | 14 |
| 14 | Virginia Tech | ACC (5-1) | 23-5 | 298 | 16 |
| 15 | Georgia | SEC (2-4) | 21-6 | 277 | 13 |
| 16 | Arkansas | SEC (1-5) | 20-6 | 206 | 15 |
| 17 | Stanford | ACC (5-1) | 20-3 | 205 | 20 |
| 18 | Duke | ACC (4-2) | 19-9 | 193 | 17 |
| 19 | Mississippi State | SEC (5-1) | 24-5 | 187 | 19 |
| 20 | Ole Miss | SEC (2-1) | 25-4 | 177 | 21 |
| 21 | Nebraska | Big Ten (1-1) | 20-8 | 104 | 18 |
| 22 | Liberty | CUSA (5-0) | 23-4 | 72 | 24 |
| 23 | Virginia | ACC (4-2) | 21-7 | 61 | 25 |
| 24 | Alabama | SEC (1-2) | 21-9 | 59 | 23 |
| 25 | Ohio State | Big Ten (1-1) | 21-6-1 | 56 | RV |

Receiving Votes: California (34), Clemson (28), Auburn (18), Grand Canyon (18), Florida Atlantic (14), Kentucky (3), Arizona State (2)

12 - SEC, 5 - ACC, 4 - Big Ten, 3 - Big 12, 1 - Conference USA

| D 40 | (1) - U T - OF F | | (05) | |
|-------------|-------------------|--------|-----------|----------|
| | oftball Top 25 P | | | |
| Rank | Team | Record | Last Week | Previous |
| 1 | Oklahoma | 26-0 | 4-0 | 1 |
| 2 | Texas | 28-2 | 4-0 | 2 |
| 3 | Florida | 28-4 | 1-2 | 3 |
| 4 | LSU | 27-1 | 4-0 | 4 |
| 5 | Texas A&M | 24-4 | 3-0 | 6 |
| 6 | UCLA | 27-4 | 4-0 | 7 |
| 7 | Tennessee | 25-4 | 4-0 | 5 |
| 8 | Arizona | 26-4 | 4-0 | 9 |
| 9 | Oregon | 27-3 | 3-1 | 8 |
| 10 | South Carolina | 22-5 | 2-2 | 14 |
| 11 | Texas Tech | 23-7 | 3-0 | 11 |
| 12 | Oklahoma State | 17-6 | 1-0 | 10 |
| 13 | Duke | 19-9 | 2-2 | 13 |
| 14 | Florida State | 25-5 | 5-0 | 12 |
| 15 | Virginia Tech | 23-5 | 4-0 | 15 |
| 16 | Mississippi State | 24-5 | 3-2 | 17 |
| 17 | Stanford | 20-3 | 3-0 | 18 |
| 18 | Ole Miss | 25-4 | 5-0 | 20 |
| 19 | Georgia | 21-6 | 2-2 | 16 |
| 20 | Ohio State | 21-6-1 | 3-2 | NR |
| 21 | Liberty | 23-4 | 3-0 | 25 |
| 22 | Arkansas | 20-6 | 0-3 | 19 |
| 23 | Arizona State | 21-8 | 4-1 | NR |
| 24 | Florida Atlantic | 27-4 | 3-0 | NR |
| 25 | California | 22-5 | 3-1 | NR |

| InkTeamRecordPreviousTexas32-21Oklahoma29-12LSU29-23Florida30-44Texas A&M26-56Arizona29-57Oregon29-38Florida State29-510UCLA28-55South Carolina24-611Virginia Tech25-515Arkansas23-620 |
|--|
| Oklahoma 29-1 2 LSU 29-2 3 Florida 30-4 4 Texas A&M 26-5 6 Arizona 29-5 7 Oregon 29-3 8 Florida State 29-5 10 UCLA 28-5 5 South Carolina 24-6 11 Virginia Tech 25-5 15 |
| LSU 29-2 3 Florida 30-4 4 Texas A&M 26-5 6 Arizona 29-5 7 Oregon 29-3 8 Florida State 29-5 10 UCLA 28-5 5 South Carolina 24-6 11 Virginia Tech 25-5 15 |
| Florida 30-4 4 Texas A&M 26-5 6 Arizona 29-5 7 Oregon 29-3 8 Florida State 29-5 10 UCLA 28-5 5 South Carolina 24-6 11 Virginia Tech 25-5 15 |
| Texas A&M 26-5 6 Arizona 29-5 7 Oregon 29-3 8 Florida State 29-5 10 UCLA 28-5 5 . South Carolina 24-6 11 Virginia Tech 25-5 15 |
| Arizona 29-5 7 Oregon 29-3 8 Florida State 29-5 10 UCLA 28-5 5 South Carolina 24-6 11 Virginia Tech 25-5 15 |
| Oregon29-38Florida State29-510UCLA28-55.South Carolina24-611Virginia Tech25-515 |
| Florida State29-510UCLA28-55.South Carolina24-611Virginia Tech25-515 |
| UCLA 28-5 5 . South Carolina 24-6 11 Virginia Tech 25-5 15 |
| . South Carolina 24-6 11 Virginia Tech 25-5 15 |
| Virginia Tech 25-5 15 |
| 5 |
| Arkansas 23-6 20 |
| |
| . Texas Tech 24-9 12 |
| . Tennessee 26-6 9 |
| . Oklahoma State 19-7 13 |
| . Stanford 23-3 18 |
| Mississippi State 27-6 16 |
| . Ohio State 25-6-1 22 |
| . Ole Miss 26-6 14 |
|). Georgia 23-8 19 |
| . Duke 21-12 17 |
| 2. Liberty 27-6 21 |
| B. FAU 29-5 23 |
| l. Virginia 24-8 NR |
| 5. Clemson 24-9 NR |

LSU's RECORD WHEN....

| WIN-LOSS SUMMARY | OVERALL |
|---------------------------|---------|
| Overall | 29-2 |
| Non-Conference | 24-1 |
| SEC | 5-1 |
| SEC Tournament | 0-0 |
| NCAA Tournament | 0-0 |
| Home | 23-0 |
| Away | 2-2 |
| Neutral | 4-0 |
| vs. Top 10 | 1-0 |
| vs. Top 25 | 10-1 |
| Louisiana Teams | 4-0 |
| | 00.1 |
| Day Games | 20-1 |
| Night Games | 9-1 |
| February | 17-1 |
| March | 12-1 |
| April | 0-0 |
| May | 0-0 |
| indy | 0.0 |
| Sunday | 4-1 |
| Monday | 0-0 |
| Tuesday | 1-0 |
| Wednesday | 1-0 |
| Thursday | 1-1 |
| Friday | 12-0 |
| Saturday | 10-0 |
| | |
| RHP Starter | 23-1 |
| LHP Starter | 6-1 |
| Chutouto | 11 0 |
| Shutouts | 11-0 |
| Run-rule Games | 14-1 |
| Extra-inning Games | 0-0 |
| One-run Games | 2-1 |
| Two-run Games | 4-0 |
| Five-run + Games | 21-1 |
| | |
| Scored 0-2 Runs | 3-0 |
| Scored 3-5 Runs | 3-2 |
| Scored 6-9 Runs | 11-0 |
| Scored 10 + Runs | 12-0 |
| Opp. Scored 0-2 Runs | 22-0 |
| Opp. Scored 3-5 Runs | 7-0 |
| Opp. Scored 6-9 Runs | 0-1 |
| | |
| Opp. Scored 10 + Runs | 0-1 |
| Scored in 1st Inning | 16-0 |
| Opp. Scored in 1st Inning | 2-0 |
| Scored First | 23-2 |
| Opp. Scored First | 6-0 |
| | = |
| Leading after 5 Innings | 14-0 |
| Trailing after 5 Innings | 1-1 |
| Tied after 5 Innings | 3-0 |
| Leading after 6 Innings | 13-0 |
| | |
| Trailing after 6 Innings | 0-1 |
| Tied after 6 Innings | 2-0 |
| Out-hit Opp. | 27-1 |
| | |
| Out-hit by Opp. | 2-1 |

NEWS AND NOTES

Volume 33

LSU softball's theme for the 2025 season is Volume 33, representing a new chapter in the program's 33rd season (not consecutive seasons).

The Series

LSU and ULL will meet for the second time this season. The first meeting at Tiger Park on March 11 was a 14-0 thumping by the Tigers in five innings. It marked LSU's largest margin of victory over ULL.

The Tigers are 9-4 all-time when playing in Lafayette and have won three of the last five games played at Lamson Park. The Ragin' Cajuns won last season's game at ULL, 9-4.

Tigers in the Polls

Week six of the national rankings has LSU ranked No. 3 in the NFCA/GoRoute Division I Top 25 Poll and the ESPN.com/USA Softball Top 25 Poll. LSU moved up one spot to No. 3 in the Softball America Poll and remains at No. 4 in the D1Softball poll.

Excelling on the Diamond

LSU is the only school in the nation with both its baseball and softball teams ranked in the Top 5. Baseball is ranked No. 5 (Baseball America, NCBWA) and softball is ranked No. 3 (NFCA, USA Softball)

LSU baseball and softball have a combined 51-5 record, the best in the nation.

SEC Stong in the Polls

The SEC is represented well in both the NFCA and USA Softball polls with 12 teams, including the top three teams being Oklahoma, Texas and LSU in both polls. In the NFCA poll, the SEC has the top five teams and six in the top 10, and in the USA Softball poll, the SEC has the top four teams and eight in the top 10

Last season, all 13 SEC teams reached the NCAA Tournament for the fourth time in the leagues history. The other three times came in 2017-2019.

RPI Dominance

LSU has a No. 3 ranking in the latest RPI rankings behind Florida (No. 1) and Texas A&M (No. 2). Eight of the top 10 RPI teams are in the SEC, and 13 SEC teams are in the top 25.

The 2025 Schedule

LSU's 2025 schedule will feature 39 games against 18 participants in the 2024 NCAA Tournament, including four WCWS participants (Alabama, Florida, Texas and UCLA). Overall, the Tigers are slated to play in 54 regular season games.

LSU has a 24-1 non-conference record and still has four midweek games to play.

The Tigers opened its 24 SEC schedule with a sweep against then-No. 23 Kentucky on March 14-16 at Tiger Park, and won the series 2-1 at Georgia in their first SEC road series. LSU will host SEC series against South Carolina (March 28-March 30), Alabama (April 4-6) and Florida (April 26-28). LSU's remaining road series will be at Texas A&M (April 11-13), Texas (April 17-19) and Arkansas (May 1-3). The 2025 SEC Tournament wil be May 6-10 in Athens, Ga.

Strength of Schedule

The Tigers have played a Top 10 strength of schedule every year under Coach Torina. LSU had a No. 4 strength of schedule ranking in 2024.

LSU Strength of Schedule Rankings

2024 - No. 4 2023 - No. 5 2022 - No. 3 2021 - No. 2 2020 - N/A (Covid-19) 2019 - No. 7 2018 - No. 10 2017 - No. 5 2016 - No. 9 2015 - No. 3 2014 - No. 2 2013 - No. 6 2012 - No. 7

Tigers on TV

LSU will have 10 televised SEC contests in the 2025 season. Eight will be

broadcasted from Tiger Park, five on SEC Network, four on ESPN2 and one on ESPNU. The entire series against South Carolina (March 28-30) and Florida (April 26-28) will be telvised. Two games in the three-game series versus Alabama (April 5-6) will air on

TV, and one game at Texas A&M (April 12) and at Texas (April 19) will be televised.

The Coaching Staff

Head Coach Beth Torina enters her 14th season at the helm of LSU softball and is the program's all-time leader in wins. The next longest tenured coach on staff is former LSU standout player and Assistant Coach Sandra [Simmons] Moton, who is in her seventh season overall, including her stint as a volunteer coach from 2019-23.

Assistant Coach Bryce Neal enters his second season with the program and will take the lead on LSU's hitting game, and Zach Jermain is in his second season as the Director of Player Performance and Analytics.

Former LSU Tigers Ciara Briggs and Taylor Pleasants join the coaching staff this season as graduate assistants, and Raeleen Gutierrez is still around, working on the operations side.

A Living Legend

Coach Torina has a 565-239 record at LSU and is 694-350 overall in her 18 seasons as a head coach. Torina won her 527th game to become the program's all-time leader in wins in the 1-0 shutout at No. 4 Tennessee on April 20, 2024. She surpassed LSU Hall of Fame Coach Yvette Girouard (2001-2011) who has 526 wins in 11 seasons.

Coach Torina won game No. 500 at LSU in the 7-6 walk-off victory against then No. 6/8 Oklahoma State (Feb. 17, 2024). Torina is the second LSU Softball Head Coach to reach 500 wins and is one of five coaches in LSU history who have reached 500 career wins. Torina is the only active coach at LSU with 500 wins.

| Coach | Record |
|-----------------------------|-----------|
| Skip Bertman (Baseball) | 870-330-3 |
| DD Breaux (Gymnastics) | 868-467-7 |
| Paul Mainieri (Baseball) | 641-285-3 |
| Harry Rabenhorst (2 sports) | 569-505-7 |
| Men's Basketball | 340-264 |
| Baseball | 229-241-7 |
| Beth Torina (Softball) | 565-239 |
| Yvette Girouard (Softball) | 526-171-1 |

* Sports such as golf, cross country and track & field were not listed.

Four WCWS Trips Under Torina

The LSU softball program has advanced to the Women's College World Series (WCWS) four times under Torina. LSU and UCLA were the only programs that advanced to Oklahoma City during threeconsecutive seasons during 2015-2017. LSU last appeared in the WCWS in 2017.

Last Time Out

LSU took the series at Georgia, 2-1 in Athens, Ga. The Tigers won the series opener 5-3 and dominated in game two, 10-2 in six innings. The Bulldogs responded with a five-inning 11-3 victory to avoid the sweep.

Jalia Lassiter led LSU offensively batting 5-for-10 and ha team-high five RBI. Lassiter had two extra-base hits, including her first career grand slam. Lassiter went 4-for-4 at the plate with four RBI in game two.

The LSU Pitching Staff

The LSU Tigers 2025 pitching staff has been impressive in 2025, ranking No. 3 in the NCAA and No. 2 in the SEC with a 1.86 ERA, and No. 6 in the country with 11 shutouts. The Tigers rank 11th nationally with a 1.10 WHIP.

In the SEC, LSU has allowed the secondleast amount of runs (61) and earned runs (50) and sits at No. 4 and No. 5 with a .194 opposing batting average and 201 strikeouts, respectively.

Tigers at the Plate

LSU sits No. 2 in the country with a .482 on-base percentage and rank in the top five of the NCAA with a .369 batting average (No. 5) and 159 walks (No. 3). The Tigers have 277 hits (No. 5 in SEC), 245 runs (No. 4 in SEC) and 216 RBI (No. 5 in SEC).

Sticky Situations

When it comes to situational hitting in the SEC, LSU ranks No. 3 with a .371 batting average with two outs, a .378 average with runners on base, 93 two-out RBI, and a .380 average with runners in scoring position.

Fourteen of LSU's 25 home runs have came with two outs, including the last four home runs and five of the last six. LSU has five players with double-digit two-out RBI, beginning with Tori Edwards (20), Maci Bergeron (15), McKenzie Redoutey (12), Danieca Coffey (12) and Jalia Lassiter (10).

Out Of The Gates

LSU scores 61% of its runs in the first three innings, outscoring its opponents 150-28, including a 52-3 margin in the first frame. LSU scores has outscored its opponents 245-61 this season and 36-23 in two SEC series.

Slammin' Tigahs

LSU has hit four grand slams this season, marking the fifth time the program has hit at least four slams in a single season.

The Tigers have hit four grand slams in back-to-back seasons and has done it four times in the last five years. LSU has had four slams in 2025, 2024, 2022, 2021 and 2018.

The single season record for grand slams is five, which has been done five times (2019, 2016, 2015, 2009 and 2007).

Defensive Prowess

LSU ranks No. 6 in the SEC and No. 25 in the NCAA with a .974 fielding percentage.

The Tigers have been dominant defensively over the last couple seasons, despite a revolving door in 2024 at third base with the loss of Danieca Coffey.

Last season, LSU matched a program record .976 fielding percentage (2010), turned 28 double plays, ranking No. 2 in program history in a single season (31 -1998), and tied for the third-fewest errors in program history at 42 (2008).

In 2023, the Tigers ranked No. 3 in the SEC and No. 25 in the NCAA with a .975 fielding percentage and tied for a program seasonlow 41 errors.

Berzon is Still Berzon

Sydney Berzon is 13-1 in the circle with four shutouts, 12 complete games, a 1.78 ERA and 70 strikeouts (No. 10 in SEC). Berzon has held opposing batters to a .225 average in 78.2 innings of work.

Berzon has a career record at 47-18, a 1.83 ERA, 382 strikeouts, and seven saves, while holding opposing batters to a .219 average. Berzon's seven saves is tied at No. 5 all-time in program history.

An All-Time Start in the Circle

Berzon has recorded the best start to a season for an LSU pitcher by opening the 2025 season 13-0.

Behind Berzon is Mary Beth Gorsuch (2019), Carley Hoover (2016) and Ashley Czechner (2013) who all had 10-0 starts.

All-American Hurler

After becoming LSU's second freshman pitcher to be named an All-American in 2023, Sydney Berzon tallied her second NFCA All-American selection in 2024, adding to a legacy of five All-American pitchers under Coach Torina and fourth to earn multiple All-American selections.

Berzon comes off a 2024 season where she went 20-9 in the circle with a 1.78 ERA behind 185 strikeouts. She tossed three shutouts and 20 complete games, including a SEC Tournament record 14.0 innings on 208 pitches in a 2-1 victory over Alabama.

Berzon is the first pitcher to reach 20 or more wins in a single-season since 2016 when Carley Hoover posted a 22-8 record.

Torina's All-American Aces

As mentioned earlier, Coach Torina has developed five All-American pitchers during her time in the Bayou.

| Rachel Fico | 2012, 2013 |
|------------------|------------------|
| Allie Walljasper | 2015, 2017, 2018 |
| Carley Hoover | 2015, 2018 |
| Shelbi Sunseri | 2019 |
| Sydney Berzon | 2023, 2024 |

HEAVE HO!

Freshman pitcher Jayden Heavener opened her career and the 2025 season by tossing a perfect game in 6.0 innings against Charlotte (Feb. 7) that resulted in an LSU 8-0 victory.

Heavener struck out 13 batters in the game and became the third pitcher under Beth Torina to throw a perfect game, the second to throw a complete game as a freshman, and the first in program history to throw a perfect game in their collegiate debut.

| SEC STANDINGS | | | | | |
|-----------------|------|--------|---------|-----------|------|
| TEAM | CONF | CONF % | OVERALL | OVERALL % | STRK |
| Oklahoma | 8-1 | .889 | 29-1 | .967 | W1 |
| Texas | 5-1 | .833 | 31-2 | .939 | W3 |
| LSU | 5-1 | .833 | 29-2 | .935 | L1 |
| Mississippi St. | 5-1 | .833 | 27-6 | .818 | W1 |
| Texas A&M | 6-3 | .667 | 26-5 | .839 | W1 |
| Kentucky | 5-4 | .556 | 21-11 | .656 | W1 |
| Florida | 3-3 | .500 | 30-4 | .882 | W3 |
| Ole Miss | 3-3 | .500 | 26-6 | .813 | L1 |
| Tennessee | 2-3 | .400 | 26-6 | .813 | L2 |
| Arkansas | 3-5 | .375 | 23-6 | .793 | W3 |
| Georgia | 3-6 | .333 | 23-8 | .742 | W1 |
| South Carolina | 2-4 | .333 | 24-6 | .800 | L1 |
| Alabama | 2-4 | .333 | 22-12 | .647 | L1 |
| Missouri | 1-5 | .167 | 18-15 | .545 | L1 |
| Auburn | 0-9 | .000 | 21-11 | .656 | L3 |

INDIVIDUAL CAREER RECORD WATCH

BATTING AVERAGE (MIN. 250 AT-BATS) .417 Kirsten Shortridge 2009-2010

| .382 | Bailey Landry | 2014-2017 |
|------|--------------------|--------------|
| .379 | Danieca Coffey | 2021-Present |
| .372 | Bianka Bell | 2013-2016 |
| .368 | Ashlee Ducote | 1997-2000 |
| .364 | Lauren Castle | 2004-2006 |
| .363 | Leslie Klein | 2004-2006 |
| .356 | Jodi Otten | 1997-1998 |
| .353 | Aliyah Andrews | 2017-2021 |
| .353 | Stephanie Hastings | 1998-2001 |
| | | |

ON-BASE PERCENTAGE (MIN. 250 AT-BATS)

| .487 | Bianka Bell | 2013-2016 |
|------|--------------------|-------------|
| .469 | Danieca Coffey | 2021-Presen |
| .457 | Sahvanna Jaquish | 2014-201 |
| .453 | Kirsten Shortridge | 2009-2010 |
| .440 | Bailey Landry | 2014-201 |
| .436 | Rachel Mitchell | 2007-2010 |
| .430 | Simone Heyward | 2011-2014 |
| .430 | Camille Harris | 2003-2006 |
| .430 | Ashlee Ducote | 1997-2000 |
| .427 | Lauren Castle | 2004-2006 |
| | | |

TRIPLES

| 27 | Trena Peel | 1999-2002 |
|----|----------------|-------------|
| 20 | Bailey Landry | 2014-2017 |
| 20 | Dee Douglas | 1998-200 |
| 19 | A.J. Andrews | 2012-2015 |
| 19 | Ashlee Ducote | 1997-2000 |
| 16 | Jodi Otten | 1997-1998 |
| 14 | Leslie Klein | 2004-2007 |
| 12 | Tara Asbill | 1997-2000 |
| 10 | Danieca Coffey | 2021-Presen |
| 10 | Sandra Simmons | 2013-2016 |

WALKS

| TALICO | | |
|--------|------------------|-------------|
| 165 | Sahvanna Jaquish | 2014-2017 |
| 141 | Bianka Bell | 2013-2016 |
| 130 | Georgia Clark | 2019-2023 |
| 122 | Rachel Mitchell | 2007-2010 |
| 119 | Taylor Pleasants | 2020-2024 |
| 116 | A.J. Andrews | 2012-2015 |
| 115 | Shelbi Sunseri | 2018-2022 |
| 115 | Julie Wiese | 2001-2004 |
| 110 | Ashley Langoni | 2009-2012 |
| 107 | Danieca Coffey | 2021-Presen |
| | | |

SAVES

| 12 | Britni Sneed | 1999-2002 |
|----|------------------|--------------|
| 10 | Carley Hoover | 2015-2018 |
| 8 | Ali Kilponen | 2019-2023 |
| 8 | Rachele Fico | 2010-2013 |
| 7 | Sydney Berzon | 2023-Present |
| 7 | Allie Walljasper | 2015-2018 |
| 7 | Kristin Schmidt | 2002-2004 |

FIELDING PERCENTAGE

| .996 | Cait Calland (266 chances) | 2020-2022 |
|-------|-----------------------------------|--------------|
| .994 | Maci Bergeron (725 chances) | 2023-Present |
| .9923 | Kristen Hobbs (647 chances) | 2004-2007 |
| .9920 | Sydney Springfield (251 chances) | 2017-2018 |
| .9917 | Killian Roessner (1,678 chances) | 2005-2008 |
| .9911 | Jennie Reeves (1,239 chances) | 2000-2003 |
| .9908 | Leigh Ann Danos (759 chances) | 2002-2004 |
| .9897 | Raeleen Gutierrez (1,166 chances) | 2020-2024 |
| .9885 | Kellsi Kloss (1,046 chances) | 2013-2016 |
| .9885 | Jennifer Schuelke (1,300 chances |) 1998-2001 |

NEWS AND NOTES

LSU's List of Perfect Games

Heavener's perfect game on opening day was the sixth perfect game in program history and first since 2020. Below is a list of the perfect games thrown at LSU:

1. Jayden Heavener*

Charlotte (6 IP)Feb. 7, 20252. Maribeth GorsuchBelmont (7 IP)Feb. 22, 20203. Sydney Smith*Tennessee Tech (5 IP) March 4, 20164. Rachele FicoSoutheastern La. (5 IP) Feb. 16, 20115. Tiffany GarciaGrambling St. (5 IP)Feb. 16, 20066. Britni Sneed/Sarah Meadors*Tennessee (5 IP)March 18, 2001

* Freshman Season

Heavener on the Season

Heavener is 8-1 with a 1.89 ERA in 59.1 innings pitched. The lefty pitcher ranks No. 5 in the SEC with 89 strikeouts and has the third-lowest opposing batting average at .140. Heavener ranks No. 8 in the nation and No. 2 in the SEC with 10.5 strikeouts per seven innings. She has tallied four games with 10 or more strikeouts this season and has four shutouts.

Heavener is the 2024 Florida Gatorade Player of the Year and helped Pace High School win the 2024 Florida 6A State Championship.

Heavener Earns Second SEC Freshman of the Week Accolade

Heavener repeated as the SEC Freshman of the Week on Feb. 17 after picking up two nationally ranked wins in the circle.

Heavener joins Sydney Berzon (2023), Carley Hoover (2015) and Allie Walljasper (2015) as LSU pitcher to win multiple SEC Freshman of the Week awards and is the second LSU Tiger to earn the award in consecutive weeks (Bianka Bell - 2013).

At the Purple & Gold Challenge, Heavener struckout 12 batters against then No. 21/22 Northwestern, and held then No. 17/18 Virginia Tech scoreless for the first five innings and concluded with five strikeouts. Heavener had a 1.50 ERA in the two complete-game appearances and had a staff-high 17 strikeouts and held batters to a .188 average in 14.0 innings.

Heavener Honored as SEC Freshman of the Week

Heavener was awarded the co-SEC Freshman of the week on Feb. 10 after striking out 13 batters and surrendered no hits or walks. She shared the award with Florida's outfielder Taylor Shumaker.

At the conclusion of opening weekend, Heavener led the SEC and ranked No. 3 in the NCAA with 15.2 strikeouts per seven innings and No. 10 in the SEC with 13 strikeouts.

An LSU Lefty?

Heavener is in rare air as she is the first left-handed pitcher with considerable innings pitched for LSU since Julie Stashko (1997-2000). Stashko had a 29-6 career record with a 1.68 ERA in 274.1 innings pitched.

Two other players in program history logged a few innings as a left-handed pitcher, but were utility players who played more in the field rather than pitched.

Two-time All-Åmerican outfielder Kirsten Shortridge (2009-2010) made 23 appearances in the circle and was 8-5 with 64 strikeouts in 81.1 innings pitched. Leslie Barron spent one season with LSU in 2002, and mostly played at first base. She threw 2.0 innings in two appearances and never was the pitcher of record.

The Clopton Comeback

In six appearances this season, Tatum Clopton is 4-0 with one solo shutout and one combined shutout. In 24.1 innings pitched, she has a 1.73 ERA and .123 opposing batting average. Clopton threw a career-high 10 strikeouts in 7.0 innings against UT Arlington (Feb. 14) and has 27 punchouts on the year.

Clopton was sidelined the last two seasons, approximately 1,057 days, due to injury. She was part of two WCWS teams at Oklahoma State before transfering to LSU after the 2023 season. In her return, Clopton earned a win against Charlotte (Feb. 8), where she combined for a shutout, throwing four strikeouts and gave up only one hit and one walk in her LSU debut.

As a freshman in 2022, Clopton was 1-0 in the circle with two appearances. She had eight strikeouts and joined in on one shutout. She logged five strikeouts and no earned runs on two hits in her lone career start, capturing her first win against Cal Baptist (Feb. 12, 2022).

Clopton is a two-time Kansas Gatorade Player of the Year.

Heading East

Pitcher Ashley Vallejo threw 5.0 innings against Central Arkansas (Feb. 8) where she tallied two strikeouts, and gave up two hits in her first game as an LSU Tiger. She earned the win in a combined shutout. Vallejo is now 2-0 on the season after throwing another five innings against Nicholls (Feb. 22).

Last weekend at the Judi Garman Classic, Vallejo threw three shutout innings against Weber State (March 1) where she struck out four batters and gave up one hit.

Vallejo comes to LSU from McNeese State where she helped the Cowgirls to three consecutive regular-season Southland Conference titles (2021-2023) and was named the 2022 Southland Conference Pitcher of the Year. Vallejo has a 45-24 record in the circle with a 2.44 ERA, 306 strikeouts and 16 shutouts. Vallejo was two pitches away from upsetting Washington in the 2023 Super Regionals.

Oh Casanova!

Fifth-year senior and LSU graduate pitcher Emilee Casanova contributed to two shutout games during the 2025 opening weekend. Casanova struckout two batters, and gave up two hits in 3.0 innings.

In her career, Casanova is 6-0 in the circle with a 1.64 ERA, 35 strikeouts, three solo shutouts (4 combined) and has pitched 42.2 innings in 15 appearances.

HOT COFFEY!!

Danieca Coffey opened the season on a 39-game reached base streak and 25game hitting streak, the longest hitting and reached streak of her career.

Coffey leads the Tigers with 13 multi-hit games and is looking like a top candidate for the Player of the Year award. Coffey ranks No. 4 in the nation with a .633 onbase percentage and ranks No. 12 in the NCAA with a .506 batting average. She is the SEC leader with 33 walks. Coffey sits at No. 4 in Division I softball with 1.06 walks per game.

Coffey's 43 hits rank No. 5 in the conference and her 34 runs rank No. 9.

Coffey All-Time Rankings

The redshirt senior currently ranks No. 2 all-time in the LSU record book with a .469 on-base percentage and .379 batting average, and ranks No. 9 with 10 triples and No. 3 with 107 walks.

She Does it All

Coffey hit her second career grand slam and drove in a career-high five RBI in the 9-1 victory over Weber State (March 1), marking the Tigers third grand slam this season. Coffey's first grand slam was at Mississippi State on May 8, 2022.

Coffey Returns

Coffey returns to the hot corner after sustaining a season-ending injury 16 gaames into the 2024 season. At the time of her injury, Coffey led LSU with a .404 batting average on 19 hits, scored 16 runs and drove in 11 RBI.

Coffey Tabbed SEC Player of the Week for a Second Time

Coffey earn her second SEC Player of the Week accolade of the season (March 11) and third in her career after pacing LSU with a .750 batting average on nine hits with seven walks and a .800 on-base percentage over five games on March 5-9. Coffey logged three multi-hit games on the weekend.

Coffey Earns SEC Player of the Week

Coffey was tabbed the SEC Player of the Week on Feb. 24 after leading LSU with a .700 batting average on seven hits, a 1.300 slugging percentage with three extrabase hits, scored seven runs and drew six walks.Coffey hit her first home run of the season and sixth of her career in a 2-for-3 performance against Southern Miss (Feb. 22). Coffey's honor marked LSU's third consecutive weekly award to open the season.

Two Named to USA Softball Top 53 Watch List

Berzon and Coffey were named to the 2025 USA Softball Collegiate Player of the Year Top 53 Watch List. The USA Softball Collegiate Player of the Year Award is recognized as the most distinguished individual honor in NCAA Division I Softball.

Represented on the Top 53 Watch List are 26 universities across seven conferences. The SEC leads the athletic conferences with 23 athletes.

The Top 25 Finalists for the 2025 USA Softball Collegiate Player of the Year award will be announced on April 30. While an athlete does not have to be on the watch list to be considered for the Top 25, the eventual USA Softball Collegiate Player of the Year will come from the Top 25 Finalists. The Top 10 Finalists will be revealed on May 14, and the Top 3 released on May 20. The 2025 USA Softball Collegiate Player of the Year will be announced prior to the 2025 NCAA Women's College World Series May 6-10, in Oklahoma City.

Louisiana's Finest

Catcher Maci Bergeron is having a career season at the plate, batting .451 (No. 8 in SEC), has a .595 on-base percentage, which ranks No. 4 in the SEC and No. 9 in the NCAA. She has also drawn 28 walks (No. 5 in SEC). Bergeron's numbers this season are astonishing compared to her numbers in her first two seasons in multipe categories.

| Category | 2023-24 | 2025 |
|--------------------|---------|------|
| Batting Average | .239 | .451 |
| Hits | 53 | 37 |
| Extra-Base Hits | 14 | 14 |
| Home Runs | 5 | 7 |
| RBI | 27 | 30 |
| Walks | 25 | 28 |
| Strikeouts | 46 | 7 |
| On-base Percentage | .320 | .595 |

The Cajun Cannon

Defensively, Bergeron ranks No. 3 in the SEC with 189 putouts and has four assists and two errors for a total of 195 chances (No. 5 in SEC).

Bergeron is currently ranks No. 2 all-time with a .994 fielding percentage on 725 chances in the program's record book. She leads the program in fielding percentage with a minimum of 700 chances.

Tori Rakes

Utility player Tori Edwards leads the team and ranks No. 10 in the country with 44 RBI (No. 6 in SEC), and has 11 home runs (No. 5 in SEC). She is batting .429 behind 39 hits, 32 runs and has 19 extra-base hits.

Edwards has two games with multiple home runs this season, most recently done against ULM (March 5), where she drove in a season-high six RBI.

Edwards' first career home run was a grand slam against Charlotte (Feb. 8). Her second slam was against Nicholls (Feb. 22), becoming the eighth LSU Tiger to hit multiple grand slams in a single season.

Multi Grand Slams in Single Season

LSU has had four consecutive seasons with a player hitting multiple grand slams. Shemiah Sanchez logged the most grand slams in a single season with three in 2019.

| Tori Edwards - 2 | 2025 |
|----------------------|------|
| Ali Newland - 2 | 2024 |
| Ciara Briggs - 2 | 2023 |
| Georgia Člark - 2 | 2022 |
| Shemiah Sanchez - 3 | 2019 |
| Kellsi Kloss - 2 | 2016 |
| Sahvanna Jaquish - 2 | 2015 |
| Anissa Young - 2 | 2009 |

Edwards Earns First SEC Award

Edwards powered her way to being named the SEC Freshman of the Week (March 18) after batting .462 on six hits, scored five runs and had nine RBI in a 4-0 weekend for the Tigers. Edwards launched three home runs, including two in the SEC series versus Kentucky, and had three multi-RBI games.

After a four RBI game that featured a home run against ULL, Edwards hit a gohead two-run shot in the game two seriesclinching win over Kentucky, and hit a solo shot in the series finale.

Smash Sisters

The power in the lineup comes from Bergeron and Edwards, who have hit 18 of LSU's 25 home runs.

Edwards rank No. 8 in the SEC with an .879 slugging percentage and Bergeron ranks 14th, slugging .793. They have combined for 145 total bases this season. Edwards has 80 total bags (No. 6 in SEC) and Bergeron has 65.

Bergeron is currently on a team-high 14game reached base streak.

Lassiter Heating Up

Outfielder Jalia Lassiter has put together a couple of solid weekends this season, including her performance in the series at Georgia (March 21-23) where she led LSU, batting 5-for-10 and had team-high five RBI. Lassiter had two extra-base hits, including her first career grand slam. Lassiter went 4-for-4 at the plate with four RBI in game two of the series.

This season, Lassiter has three games batting 1.000 with at least three at-bats. She has a .340 average on the year with 33 hits, 29 runs and 21 RBI.

Outfield U Addition

Lassiter is a two-time All-Region selection from Ole Miss, where she logged a .302 batting average with 109 hits, including nine triples, scored 72 runs and had 51 RBI in two seasons with the Rebels. She has a .994 career fielding percentage in the outfield with 171 putouts, four assists and one error in 176 chances.

Last season, Lassiter ranked No. 3 in the SEC with a .314 batting average and No. 9 with 61 hits.

Sierra D 23

Infielder Sierra Daniel has locked down the second base position. She has 36 assists and 28 putouts with two errors, and matched her career-high of five assits against then-No. 23 Kentucky (March 14).

She is averaging .417 at the plate and has 20 hits, including two home runs, and has 17 RBI.

Daniel hit her first career home run, a two-run shot against Weber State (March 1), and hit her first SEC dinger, a solo shot at Georgia (March 21).

A True Overcomer

In August 2023 during a physical, it was discovered that Daniel had Wolff Parkinson White Syndrome, a heart condition that causes the heart to beat abnormally fast for periods of time.

With the help of our partners at Our Lady of the Lake, Daniel was able to have a procdure to address this issue. She missed roughly one week of practice in the fall of 2023 before being fully cleared to return with no complications.

Geaux Hodge!

Infielder Avery Hodge is batting .403 on 29 hits, has scored 23 runs, 16 RBI and is 9-for-11 in stolen bases. Defensively, she ranks No. 7 in the SEC with 60 assists.

Hodge transferred to LSU after winning two National Championships at Oklahoma. Last season she had 21 hits, 28 runs and nine RBI and totaled six extra-base hits. In the 2024 Women's College World Series, Hodge tallied four hits, including two doubles and scored four runs to help the Sooners win the title.

La-YES!!

Outfielder Jadyn Laneaux has registered a .369 batting average on 24 hits, including one triple and has 11 RBI.

Laneaux is coming off a 4-for-8 weekend at the plate in the Georgia series. In the finale, Laneaux led the team with two hits and drove in a run.

On the season, Laneaux has 27 putouts, including a game-saving over-the-shoulder catch in left field in the 3-2 walk-off victory against Southeastern Louisiana (Feb. 9).

Redoutey Set for Senior Season

Overall^I this season, outfielder McKenzie Redoutey, bats .333 with 28 hits, 27 RBI, and ranks No. 7 in the SEC with 10 doubles this season. Redoutey is one of four LSU Tigers with double-digit extra-base hits this season (12).

After struggling on opening weekend with a 2-for-12 showing, Redoutey batted .341 (15-for-44) in the next three weekends and led the team with nine extra-base hits and 18 RBI in that span.

Redoutey is the longest tenured Tiger in the outfield and has nine putouts this season.

. The senior has tallied back-to-back .300 batting average seasons (2023-24), and had a career-high 53 hits in 2024.

Walker's Time

Utility player McKaela Walker is hitting .200 on eight hits, including one home run, has scored 12 runs and has 11 RBI in 19 games this season.

Walker made three starts as a designated player and appeared in 14 games last season, had two hits with three runs and five walks. Her first hit last season was her first collegiate home run, a three-run shot at Nicholls on March 26, 2024.

Kee Kee!

Utility player Maddox McKee has started in 17 games and appeared in 21 games. McKee has a .227 batting average, 10 hits, 12 runs and has five RBI. She also has 11 assists and 12 putouts.

Mckee made 17 starts at third base and appeared in 32 games last season. She hit .237 at the plate, had 14 hits, including two doubles, 11 runs and seven RBI. In the field she recorded 20 assists, 13 putoouts and turned two double plays.

M&M

Madyson Manning started in all 18 games she appeared in last season, batting .320 with eight hits. Defensively, she had a .946 fielding percentage at third base with 23 assists and 12 putouts. Manning made her first career start in the SEC series at No. 4 Tennessee on April 20, 2024.

Manning has appeared in seven games in 2025 and has two hits, one run and two RBI.

Portal Pickups

LSU picked up three solid players in the transfer portal, beginning with infielder Avery Hodge (Oklahoma), outfielder Jalia Lassiter (Ole Miss) and pitcher Ashley Vallejo (McNeese).

True Freshmen

LSU welcomes six true freshmen to the 2025 roster, including Zoe Calvez (Orlando, Fla.), Alix Franklin (St. Amant, La.), Destiny Harris (Norfolk, Va.), Jayden Heavener (Pace, Fla.), Sa'Mya Jones (Pearland, Texas), Jada Phillips (Bradenton, Fla.).

Harris, Heavener, Phillips and Jones were named to a few watch lists as freshmen.

Preseason All-SEC Rankings

The LSU Tigers have picked to finish sixth in the 2025 SEC Softball Preseason Coaches Poll and have three players in Sydney Berzon, Danieca Coffey and Jalia Lassiter listed on the 2025 Preseason All-SEC Team.

Texas is picked to win the SEC in its first season in the league, totaling 186 points and seven first-place votes. Florida, the reighing SEC Tournament Champions, is selected to finish second with 181 points and six firstplace votes, and Oklahoma, the four-time defending National Champions, round out the top three spots with 170 points and the final two first-place votes.

| Place | Team P | oints |
|---|-----------------|--------|
| 1. | Texas (7) | 186 |
| 2 | Florida (6) | 181 |
| 3. | Oklahoma (2) | 170 |
| <u>1.</u> <u>2</u> <u>3.</u> <u>4.</u> <u>5.</u> <u>6.</u> <u>7.</u> <u>8.</u> <u>9.</u> 10. | Tennessee | 158 |
| 5. | Texas A&M | 153 |
| 6. | LSU | 115 |
| 7. | Arkansas | 104 |
| 8. | Georgia | 103 |
| 9. | Missouri | 100 |
| 10. | Alabama | 97 |
| 11. | Kentucky | 55 |
| <u>11.</u> <u>12.</u> 13. | Mississippi Sta | ate 54 |
| 13. | Auburn | 37 |
| 14. | Ole Miss | 34 |
| 15. | South Carolin | a 28 |
| | | |

A Quick 2024 Recap

After starting the 2024 season 24-0, LSU concluded the year with a 44-17 record, marking its seventh 40-plus win season over a 10-year span. LSU reached the NCAA Tournament for the 18th consecutive season and 25th time in program history.

The Tigers were the No. 9 seed in the NCAA Tournament and faced off against No. 8 seed Stanford in the NCAA Super Regional round. It was LSU's first Super Regional appearance since 2021 and 10th Supers appearance all-time.

Softball Signed Six for the 2026 Season

Head coach Beth Torina announced in the fall the signing of six players during 2024 Signing Day.

The Tigers signed utility player Gradie Appling (Juliette, Ga.), pitcher Cali Deal (Quitman, La.), outfielder Rylie Johnson (Spotsylvania, Va.), utility pitcher Ashlin Mowery (Lancaster, Ohio), infielder Ci'Ella Pickett (Mentone, Calif.) and pitcher Lauryn Soeken (Katy, Texas).

Tigers With Degrees

LSU has three graduates on the 2025 roster. Emilee Casanova and Danieca Coffey are LSU graduates, while transfer Ashley Vallejo graduated from McNeese.

Tigers in the AUSL

The Athletes Unlimited Softball League had its inaugural draft in late January where Aliyah Andrews, Ciara Briggs, Carley Hoover and Sahvanna Jaquish were selected. Andrews, Briggs and Hoover were selected by the Blaze, while Jaquish was picked by the Talons by head coach and former LSU assistant coach Howard Dobson (2012-2024).

LAST TIME A TIGER....

Opponents

3

9

16

15

9

6

3

0

0

0

61

| LAST TIME A HOER | | |
|--|--|----------|
| Scored three runs in a game: | Danieca Coffey, No. 23 Kentucky, 03/16/ | |
| Scored four runs in a game: | Aliyah Andrews & Morgan Smith, North Dakota 02/17, | |
| Had four hits in a game: | Raeleen Gutierrez, No. 13/15 Arkansas 04/27/ | |
| Had five hits in a game: | Sahvanna Jaquish, at South Carolina, 04/19, | |
| Had five RBIs in a game: | Avery Hodge, Minnesota, 03/08/ | |
| Had six RBIs in a game: | Tori Edwards, ULM, 03/05/ | |
| Had seven RBIs in a game: | Amanda Doyle, North Dakota, 02/17, | <u> </u> |
| Had nine RBIs in a game: | Bianka Bell, at Louisiana Tech, 03/15, | |
| Had two doubles in a game: | Danieca Coffey, at No. 13/15 Georgia 03/21/ Taylor Pleasants, at Texas A&M, 04/09/ | |
| Had three doubles in a game: Had two triples in a game: | Constance Quinn, vs. Bethune-Cookman, 02/23 | |
| Had two home runs in a game: | | |
| Had three home runs in a game: | Maci Bergeron, No. 23 Kentucky, 03/16/ Bianka Bell, Kellsi Kloss, at Louisiana Tech, 03/15, | |
| Hit a grand slam: | Jalia Lassiter, at No. 13/15 Georgia, 03/22/ | |
| Lead off game with home run: | Ali Newland, ULM, 04/02/ | |
| Lead off inning with home run: | Taylor Pleasants, Liberty, 05/04/ | |
| Hit an inside-the-park home run: | Raeleen Gutierrez, at Southeastern Louisiana, 03/16 | |
| Hit a walk-off home run to win regulation g | | |
| Hit a walk-off home run to win an extra inn | | |
| Had eight total bases in a game: | Jalia Lassiter, at No. 13/15 Georgia, 03/22/ | |
| Had nine total bases in a game: | Tori Edwards, ULM, 03/05/ | |
| Had 10 total bases in a game: | Taylor Pleasants, Liberty, 02/21 | |
| Had 13 total bases in a game: | Bianka Bell, at Louisiana Tech, 03/15, | <u> </u> |
| Had 14 total bases in a game: | Kellsi Kloss, at Louisiana Tech, 03/15, | |
| Drew three walks in a game: | Danieca Coffey, No. 17/18 Virginia Tech, 02/15/ | |
| Drew four walks in a game: | Sahvanna Jaquish, Missouri, 04/29 | |
| Drew five walks in a game: | Taylor Pleasants, Sam Houston St., 02/22/ | |
| Drew two intentional walks in a game: | Amanda Doyle, Auburn, 03/11, | |
| Drew three intentional walks in a game: | Shelbi Sunseri, USC Upstate, 03/01 | |
| Hit by pitch twice in a game: | Maddox McKee, Southeastern La., 02/09/ | |
| Hit by pitch three times in a game: | Taylor Pleasants, vs. UL-Lafayette, 05/22, | |
| Had two sacrifice hits in a game: | Madyson Manning, No. 13/15 Arkansas, 04/26/ | |
| Had three sacrifice hits in a game: | Tara Asbill, at Alabama [Gm 1], 05/05/ | |
| Had two sacrifice flies in a game: | Morgan Cummins, Sam Hosuton St., 02/22/ | /20 |
| Had two stolen bases in a game: | Avery Hodge, Penn State, 02/21/ | /25 |
| Had three stolen bases in a game: | Ciara Briggs, Illinois State, 03/08/ | /20 |
| Had four stolen bases in a game: | Aliyah Andrews, Oregon State, 02/17, | /18 |
| Seven-inning complete-game shutout: | Sydney Berzon, South Alabama, 03/07/ | 25 |
| Extra-inning complete-game shutout: | Shelbi Suneri, Ole Miss [8 IP], 04/01 | |
| Tossed a seven-inning perfect game: | Maribeth Gorsuch, Belmont [7 IP], 02/22/ | /20 |
| Tossed a perfect game: | Jayden Heavener, Charlotte [6 IP], 02/07/ | |
| Tossed a no-hitter: | Jayden Heavener, Charlotte [6 IP], 02/07/ | |
| Tossed a combined no-hitter: | Kilponen, Edwards, Abrams, Florida A&M, 02/09/ | |
| Seven-inning no-hitter: | Kelley Lynch, Auburn, 04/13/ | |
| Seven-inning complete-game one-hitter: | Ali Kilponen, Stephen F. Austin, 02/27/ | |
| Recorded 13 strikeouts in a game: | Jayden Heavener, Charlotte [6 IP], 02/07/ | |
| Recorded 14 strikeouts in a game: | Ali Kilponen, Central Arkansas, 02/23, | |
| Recorded 15 strikeouts in a game: | Ali Kilponen, Campbell, 03/07/ | |
| Recorded 16 strikeouts in a game: | Maribeth Gorsuch, Belmont, 02/22/ | |
| Recorded 17 strikeouts in a game: | Brittany Mack, at No. 10 Missouri [Gm 1], 05/27 | |
| Recorded 18 strikeouts in a game: Recorded 19 strikeouts in a game: | Rachele Fico, vs. Syracuse, 05/20 Britni Sneed, vs. Oklahoma, 05/26 | |
| Recorded 22 strikeouts in a game: | Rachele Fico, at Mississippi State, 03/08, | |
| Pitched 10+ innings: | Sydney Berzon, Boise State, 02/22/ | |
| Pitched 11+ innings: | Ashley Czechner, vs. Harvard, 02/28, | |
| Pitched 13+ innings: | Sydney Berzon, vs. #20 Alabama [14 IP], 05/08/ | |
| Pitched 19+ innings: | Allie Walljasper, Ole Miss, 04/06, | |
| Had 18 putouts: | Morgan Russell, vs. Syracuse, 05/20 | |
| Had 19 putouts: | Jennifer Schuelke, vs. Oklahoma, 05/26 | |
| Had 24 putouts: | Raeleen Gutierrez, vs. #20 Alabama, 05/08/ | |
| Had 26 putouts: | Amanda Doyle, Ole Miss, 04/11, | |
| Had six assists: | Taylor Pleasants, No. 3 Texas 03/12/ | |
| Had seven assists: | Taylor Pleasants, No. 19/25 UL Lafayette, 04/16/ | |
| Had eight assists: | Taylor Tidwell, vs. UL-Lafayette, 05/23 | |
| Had nine assists: | Taylor Pleasants, vs. #20 Alabama, 05/08/ | |
| Had 10 assists: | Becca Schulte, Ole Miss, 04/06, | |
| | g-by-Inning | |
| | | |
| SCORE BY INNINGS 1 2 3 4 | 5 6 7 8 9 10 + TOTALS | |
| LSU 52 54 44 42 | 24 26 3 0 0 245 | |

HONORS & AWARDS

Sydney Berzon

- USA Softball Top 50 Watch List
- Preseason All-SEC Selection
- D1Softball Preseason
- All-American First Team
- Softball America Preseason
- All-American First Team

Danieca Coffey

- SEC Player of the Week (March 11)
- Softball America Star of the Week (Feb. 25)
- SEC Player of the Week (Feb. 24)
- USA Softball Top 50 Watch List
- Preseason All-SEC Selection

Tori Edwards

- \cdot SEC Freshman of the Week (March 18)
- D1Softball Freshman of the Week (March 18)

Jayden Heavener

- SEC Freshman of the Week (Feb. 17)
- SEC Freshman of the Week (Feb. 10)

Jalia Lassiter

Preseason All-SEC Selection

Beth Torina

NFCA 2024 Humanitarian Award

Multi Hit Games, Multi RBI Games, Streaks

Multiple-Hit Games (Career # in parentheses)

| (| | , | | | |
|-----------|---------|--------|-------|----|---------|
| | 2 | 3 | 4 | 5+ | Total |
| Coffey | 10 (52) | 3 (15) | - | - | 13 (67) |
| Bergeron | 10 (16) | 1(3) | - | - | 11 (19) |
| Edwards | 6 (6) | 5 (5) | - | - | 11 (11) |
| Hodge* | 9 (9) | - | - | - | 9 (9) |
| Lassiter* | 5 (5) | 2 (2) | 1 (1) | - | 8 (8) |
| Redoutey | 4 (28) | 2 (6) | - | - | 6 (34) |
| Laneaux | 5 (5) | 1 (1) | - | - | 6 (6) |
| Daniel | 4 (11) | - (1) | - | - | 4 (12) |
| McKee | - (1) | 1(2) | - | - | 1 (3) |
| Walker | 1 (1) | - | - | - | 1 (1) |
| Manning | - (1) | - | - | - | - (1) |
| Peterson | - (1) | - | - | - | - (1) |
| | | | | | |

Multiple-RBI Games (Career # in parentheses)

| (Career # in pa | rentnes | ies) | | | |
|-----------------|---------|-------|-------|-------|---------|
| | 2 | 3 | 4 | 5+ | Total |
| Edwards | 6 (6) | - | 3 (3) | 2 (2) | 11 (11) |
| Redoutey | 4 (20) | 4 (8) | - (1) | - | 8 (29) |
| Coffey | 4 (14) | 2 (6) | - (2) | 1 (1) | 7 (23) |
| Bergeron | 3 (7) | 3 (4) | - | 1 (1) | 7 (12) |
| Daniel | 4 (4) | 1 (1) | - | - | 5 (5) |
| Lassiter* | 4 (4) | - | 1 (1) | - | 5 (5) |
| Walker | 2 (3) | 1(2) | - | - | 3 (5) |
| Hodge* | 2 (2) | - | - | 1 (1) | 3 (3) |
| Laneaux | 1 (1) | 1 (1) | - | - | 2 (2) |
| McKee | 1(2) | - | - | - | 1 (2) |
| Savoy | - (1) | - | - | - | - (1) |

* = During LSU Career Only

Longest Hitting Streak

| Longest | i incurig O | ucun | |
|-----------|-------------|------|----------------|
| | Current | 2025 | Career |
| Daniel | 3 | 8 | 8 (2025) |
| Laneaux | 3 | 6 | 6 (2025) |
| Redoutey | 2 | 9 | 9 (2025) |
| Edwards | 2 | 5 | 5 (2025) |
| Bergeron | 1 | 8 | 8 (2025) |
| Harris | 1 | 1 | 1 (2025) |
| Coffey | - | 15 | 25 (2024-25) |
| Hodge* | - | 9 | 9 (2025) |
| Lassiter* | - | 5 | 5 (2025) |
| Walker | - | 3 | 3 (2025) |
| McKee | - | 2 | 3 (2024) |
| Bedell | - | 2 | 2 (2025) |
| Manning | - | 1 | 3 (2024) |
| Peterson | - | 1 | 3 (2022) |
| Giglio | - | - | 1 (2023, 2024) |
| Savoy | - | - | 1 (2024) |
| Townsend | - | - | 1 (2023) |
| | | | |

Longest Reached Based Streak

| | Current | 2025 | Career |
|-----------|---------|------|----------------------|
| Bergeron | 14 | 16 | 17 (2024-25) |
| Daniel | 4 | 9 | 9 (2025) |
| Laneaux | 3 | 11 | 11 (2025) |
| Edwards | 2 | 17 | 17 (2025) |
| Redoutey | 2 | 12 | 12 (2025) |
| Walker | 2 | 4 | 7 (2023) |
| Savoy | 2 | 2 | 2 (2025) |
| Peterson | 1 | 3 | 5 (2022) |
| Giglio | 1 | 1 | 1 (2023, 2024, 2025) |
| Harris | 1 | 1 | 1 (2025) |
| Coffey | - | 29 | 39 (2024-25) |
| Hodge* | - | 13 | 13 (2025) |
| Lassiter* | - | 9 | 9 (2025) |
| McKee | - | 7 | 7 (2025) |
| Bedell | - | 2 | 2 (2025) |
| Manning | - | 1 | 5 (2024) |
| Townsend | - | - | 1 (2023) |

* = During LSU Career Only

2025 NCAA Individual

| Statistic | Player | National Rank | Conference Rank | Value | National Leader | Value | Conference Leader | Value |
|---|--|---------------------------------------|---|---|---|----------------|---|----------------|
| Assists (147 ranked) | Avery Hodge | 112 | 7 | 60 | Ella Christopher, Gardner-Webb | 92 | Kenleigh Cahalan, Florida | 76 |
| Assists Per Game (147 ranked) | | | | | Ariel Fifita, Utah St. | 3.14 | Kenleigh Cahalan, Florida | 2.24 |
| Batting Average (150 ranked) | Danieca Coffey Maci Bergeron Tori Edwards Sierra Daniel Avery Hodge | 12 43 76 111 150 | 3 8 14 17 21 | 0.506 0.451 0.429 0.417 0.403 | Haley Ahr, Marist | 0.543 | Bri Ellis, Arkansas | 0.521 |
| Caught Stealing By (116 ranked) | | | | | Thais Uyema, Bethune-Cookman | 19 | Kylie Brockman, Auburn | 6 |
| Complete Games (269 ranked) | Sydney Berzon Jayden Heavener | 1 64 | 1 6 | 12 7 | 4 players tied | 12 | Sydney Berzon, LSU | 12 |
| Doubles (148 ranked) | McKenzie Redoutey Danieca Coffey Tori Edwards Jalia Lassiter | 46 148 148 148 | 7 15 15 15 | 10 8 8 8 | Brooke Klosowicz, Penn St. | 15 | Ella Parker, Oklahoma Peyton Plotts, Kentucky Sierra Sacco, Mississippi St. | 12 12 12 |
| Doubles Per Game (149 ranked) | McKenzie Redoutey | 85 | 8 | 0.32 | Cami Neal, Columbia | 0.53 | Ella Parker, Oklahoma | 0.41 |
| Earned Run Average (150 ranked) | Sydney Berzon Jayden Heavener | 46 55 | 12 14 | 1.78 1.89 | Kiley Myers, Marist | 0.54 | Karlyn Pickens, Tennessee | 0.91 |
| Games Started (251 ranked) | Sydney Berzon Jayden Heavener | 86 188 | 6 12 | 13 11 | Brooklynn Stohler, Northwestern St. | 21 | Miali Guachino, Ole Miss | 16 |
| Hit Batters (147 ranked) | Sydney Berzon | 60 | 5 | 5 | 6 players tied | 1 | Marissa McCann, Missouri | 2 |
| Hit By Pitch (211 ranked) | | | | | Kaniya Bragg, UCLA | 15 | Kiarra Sells, Mississippi St. | 11 |
| Hit by Pitch per Game (143 ranked) | | | | | Shayna Myshrall, Niagara | 0.64 | Amelia Lech, Auburn Kiarra Sells, Mississippi St. | 0.33 0.33 |
| Hits (130 ranked) | Danieca Coffey Tori Edwards Maci Bergeron | 39 98 130 | 5 12 19 | 43 39 37 | Sophia Knight, Boise St. | 67 | Sierra Sacco, Mississippi St. | 50 |
| Hits Allowed Per Seven Innings (150 ranked) | Jayden Heavener Sydney Berzon | 4 147 | 3 30 | 3.30 5.96 | Maya Johnson, Belmont | 2.58 | Sage Mardjetko, Tennessee | 3.05 |
| Home Runs (192 ranked) | Tori Edwards Maci Bergeron | 24 128 | 5 24 | 11 7 | Bri Ellis, Arkansas | 16 | Bri Ellis, Arkansas | 16 |
| Home Runs Per Game (127 ranked) | Tori Edwards | 38 | 7 | 0.35 | Bri Ellis, Arkansas | 0.55 | Bri Ellis, Arkansas | 0.55 |
| Innings Pitched (244 ranked) | Sydney Berzon | 107 | 8 | 78.2 | Payton Dixon, South Fla. | 119.1 | SJ Geurin, Auburn | 101.2 |
| On Base Percentage (148 ranked) | Danieca Coffey Maci Bergeron Tori Edwards | 4 9 110 | 2 4 23 | 0.633 0.595 0.505 | McKayla Timmons, Ball St. | 0.703 | Bri Ellis, Arkansas | 0.648 |
| Pitching Appearances (287 ranked) | | | | | SJ Geurin, Auburn Lindsey O'Dell, LMU (CA) Mady Volpe, Penn St. | 27 27 27 | SJ Geurin, Auburn | 27 |
| RBIs (136 ranked) | Tori Edwards Maci Bergeron Danieca Coffey | 10 106 136 | 6 22 31 | 44 30 28 | Katie Stewart, Texas | 53 | Katie Stewart, Texas | 53 |
| Runs (44 ranked) | Danieca Coffey | 38 | 9 | 34 | Taylor Shumaker, Florida | 45 | Taylor Shumaker, Florida | 45 |
| Runs Batted In Per Game (150 ranked) | Tori Edwards Maci Bergeron | 9 130 | 5 23 | 1.42 0.97 | Bri Ellis, Arkansas | 1.62 | Bri Ellis, Arkansas | 1.62 |
| Runs per Game (147 ranked) | Danieca Coffey Tori Edwards Jalia Lassiter | 49 78 133 | 11 16 27 | 1.10 1.03 0.94 | Peyton Pusey, Marist | 1.52 | Sierra Sacco, Mississippi St. | 1.33 |
| Sacrifice Bunts per game (144 ranked) | | | | | Elle Carter, ULM | 0.44 | Allie Blum, Kentucky | 0.22 |
| Sacrifice Flies (147 ranked) | McKenzie Redoutey Danieca Coffey Sierra Daniel Avery Hodge Jadyn Laneaux Jalia Lassiter | 38 147 147 147 147 147 | 7 22 22 22 22 22 22 22 | 3 2 2 2 2 2 2 | Bella Fuentes, UC Santa Barbara | 7 | Brooke Blankenship, South Carolina | 6 |
| Saves (145 ranked) | Jayden Heavener | 145 | 14 | 1 | Ainsley Lambert, Fla. Atlantic | 7 | SJ Geurin, Auburn | 4 |
| Shutouts (64 ranked) | Sydney Berzon Jayden Heavener | 9 9 | 2 2 | 4 4 | Maya Johnson, Belmont | 9 | Miali Guachino, Ole Miss | 5 |

2025 NCAA Individual

| Statistic | Player | National Rank | Conference Rank | Value | National Leader | Value | Conference Leader | Value |
|--|---|------------------|--------------------|-------------------------|--|------------|---------------------------------|-------|
| Slugging Percentage (299 ranked) | Tori Edwards Maci Bergeron Danieca Coffey | 29 63 156 | 8 14 25 | 0.879 0.793 0.694 | Bri Ellis, Arkansas | 1.274 | Bri Ellis, Arkansas | 1.274 |
| Stolen Base Percentage (59 ranked) | | | | | 4 players tied | 1.000 | Kendra Falby, Florida | 0.968 |
| Stolen Bases (294 ranked) | Avery Hodge Danieca Coffey | 193 294 | 14 24 | 9 7 | Audrey Vandagriff, Alabama | 40 | Audrey Vandagriff, Alabama | 40 |
| Stolen Bases Per Game (144 ranked) | | | | | Audrey Vandagriff, Alabama | 1.18 | Audrey Vandagriff, Alabama | 1.18 |
| Strikeout-to-Walk Ratio (150 ranked) | Sydney Berzon Jayden Heavener | 36 150 | 10 25 | 4.67 2.70 | Maya Johnson, Belmont | 23.50 | Audrey Lowry, Oklahoma | 15.50 |
| Strikeouts (146 ranked) | Jayden Heavener Sydney Berzon | 36 82 | 5 10 | 89 70 | Maya Johnson, Belmont | 188 | Miali Guachino, Ole Miss | 134 |
| Strikeouts Per Seven Innings (150 ranked) | Jayden Heavener | 8 | 2 | 10.5 | Maya Johnson, Belmont | 13.1 | Sydney Lessentine, Texas A&M | 10.7 |
| Total Bases (142 ranked) | Tori Edwards Maci Bergeron | 26 109 | 6 17 | 80 65 | Miah McDonald, Marist | 106 | Taylor Shumaker, Florida | 95 |
| Toughest to Strike Out (150 ranked) | McKenzie Redoutey Danieca Coffey | 84 143 | 5 12 | 21.0 17.0 | Kayla Christensen, Ga. Southern Emma Harshberger, Cornell | 0.0 0.0 | Persy Llamas, Ole Miss | 45.0 |
| Triples (16 ranked) | | | | | Kennedy Harp, Florida St. | 9 | Kinsey Fiedler, Tennessee | 7 |
| Triples Per Game (150 ranked) | | | | | Ahmiya Noriega, San Jose St. | 0.27 | Kinsey Fiedler, Tennessee | 0.22 |
| Victories (127 ranked) | Sydney Berzon Jayden Heavener | 9 85 | 4 13 | 13 8 | Lyndsey Grein, Oregon | 16 | Raelin Chaffin, Mississippi St. | 15 |
| WHIP (150 ranked) | Jayden Heavener Sydney Berzon | 49 54 | 12 14 | 1.03 1.04 | Maya Johnson, Belmont | 0.45 | Sam Landry, Oklahoma | 0.71 |
| Walks Allowed Per Seven Innings (150 ranked) | Sydney Berzon | 41 | 7 | 1.33 | Audrey Lowry, Oklahoma | 0.47 | Audrey Lowry, Oklahoma | 0.47 |
| Walks Per Game (148 ranked) | Danieca Coffey Maci Bergeron | 4 18 | 2 8 | 1.06 0.90 | Geanice Morales, Wagner | 1.15 | Arianna Rodi, South Carolina | 1.11 |

| Statistic | National Rank | Conference Rank | Value | National Leader | Value | Conference Leader | Valu |
|--|------------------|--------------------|-------|-----------------------------|----------|----------------------|------|
| Batting Average (300 ranked) | 5 | 2 | 0.369 | Indiana | 0.390 | Texas | 0.38 |
| Double Plays (298 ranked) | 133 | 12 | 8 | Utah | 26 | Alabama | 2 |
| Double Plays per Game (300 ranked) | 171 | 12 | 0.26 | Louisiana | 0.83 | Alabama | 0.5 |
| Doubles (300 ranked) | 46 | 10 | 48 | Indiana Ohio St. | 68 68 | South Carolina | e |
| Doubles per Game (300 ranked) | 52 | 8 | 1.55 | Indiana | 2.27 | South Carolina | 2.1 |
| Earned Run Average (300 ranked) | 3 | 2 | 1.86 | Tennessee | 1.30 | Tennessee | 1.3 |
| Fielding Percentage (300 ranked) | 25 | 6 | 0.974 | Arkansas | 0.984 | Arkansas | 0.9 |
| Hit Batters (300 ranked) | 157 | 6 | 16 | 4 teams tied | 4 | Alabama Texas | |
| Hit By Pitch (300 ranked) | 93 | 12 | 19 | St. John's (NY) | 46 | Arkansas | |
| Hits (300 ranked) | 28 | 6 | 277 | Florida St. | 346 | Texas | 3 |
| Hits Allowed Per Seven Innings (300 ranked) | 295 | 12 | 4.95 | Mississippi Val. | 15.74 | Auburn | 7. |
| Home Runs (297 ranked) | 78 | 14 | 25 | Ohio St. | 71 | Florida | |
| Home Runs per game (300 ranked) | 89 | 14 | 0.81 | Ohio St. | 2.22 | Oklahoma | 2 |
| On Base Percentage (300 ranked) | 2 | 1 | 0.482 | Indiana | 0.484 | LSU | 0.4 |
| RBIs Per Game (300 ranked) | 15 | 5 | 6.97 | Texas | 8.15 | Texas | 8 |
| Runs Batted In (300 ranked) | 16 | 5 | 216 | Texas | 269 | Texas | 2 |
| Scoring (300 ranked) | 10 | 5 | 7.90 | Ohio St. | 8.69 | Texas | 8 |
| Shutouts (218 ranked) | 6 | 3 | 11 | Texas Tech Virginia Tech | 14 14 | Tennessee | |
| Slugging Percentage (300 ranked) | 26 | 7 | 0.549 | Ohio St. | 0.713 | Florida | 0.6 |
| Stolen Bases per Game (300 ranked) | 80 | 8 | 1.35 | UNCW | 3.60 | Alabama | 2 |
| Strikeout-to-Walk Ratio (300 ranked) | 25 | 6 | 2.75 | Belmont | 5.88 | Oklahoma | 4 |
| Team Strikeouts Per Seven Innings (300 ranked) | 11 | 5 | 7.48 | St. John's (NY) | 9.75 | Tennessee | 9 |
| Total Runs (300 ranked) | 15 | 4 | 245 | Florida St. | 287 | Texas | 2 |
| Total Sacrifice Bunts (295 ranked) | 270 | 12 | 5 | Louisiana | 42 | Kentucky | |
| Total Sacrifice Flies (293 ranked) | 11 | 6 | 16 | Texas | 22 | Texas | |
| Total Stolen Bases (300 ranked) | 64 | 8 | 42 | Southeastern La. | 119 | Alabama | |
| Triple Plays (1 ranked) | | | | 6 teams tied | 1 | | |
| Triples (271 ranked) | 94 | 9 | 6 | Southeastern La. | 22 | Tennessee | |
| Triples per Game (291 ranked) | 119 | 9 | 0.19 | Boston U. | 0.70 | Tennessee | 0 |
| WHIP (300 ranked) | 11 | 4 | 1.10 | Tennessee | 0.88 | Tennessee | 0 |
| WL Percentage (300 ranked) | 3 | 3 | 0.935 | Oklahoma | 0.967 | Oklahoma | 0.9 |
| Walks (300 ranked) | 3 | 2 | 159 | Oklahoma | 169 | Oklahoma | 1 |

| Player | avg | gp-gs | ab | r | h | 2b | 3b | hr | rbi | tb | slg% | bb | hp | so | gdp | ob% | sf | sh | sb-att | ро | а | е | fld% |
|---------------------|------|-------|-----|-----|-----|----|----|----|-----|-----|------|-----|----|-----|-----|-------|----|----|--------|-----|-----|----|-------|
| 13 Danieca Coffey | .506 | 31-31 | 85 | 34 | 43 | 8 | 1 | 2 | 28 | 59 | .694 | 33 | 0 | 5 | 0 | .633 | 2 | 0 | 7-8 | 34 | 40 | 5 | .937 |
| 33 Destiny Harris | .500 | 2-0 | 2 | 0 | 1 | 0 | 0 | 0 | 1 | 1 | .500 | 0 | 0 | 0 | 0 | .500 | 0 | 0 | 0-0 | 0 | 0 | 0 | .000 |
| 12 Maci Bergeron | .451 | 31-31 | 82 | 27 | 37 | 7 | 0 | 7 | 30 | 65 | .793 | 28 | 1 | 7 | 0 | .595 | 0 | 0 | 0-0 | 189 | 4 | 2 | .990 |
| 42 Tori Edwards | .429 | 31-31 | 91 | 32 | 39 | 8 | 0 | 11 | 44 | 80 | .879 | 13 | 2 | 14 | 1 | .505 | 1 | 0 | 3-4 | 177 | 5 | 1 | .995 |
| 23 Sierra Daniel | .417 | 26-23 | 48 | 21 | 20 | 2 | 0 | 2 | 17 | 28 | .583 | 11 | 2 | 5 | 0 | .524 | 2 | 2 | 6-7 | 28 | 36 | 2 | .970 |
| 82 Avery Hodge | .403 | 31-31 | 72 | 23 | 29 | 0 | 2 | 0 | 16 | 33 | .458 | 12 | 2 | 8 | 0 | .489 | 2 | 0 | 9-11 | 27 | 60 | 7 | .926 |
| 15 Jadyn Laneaux | .369 | 29-25 | 65 | 18 | 24 | 3 | 1 | 0 | 11 | 29 | .446 | 14 | 1 | 7 | 1 | .476 | 2 | 0 | 4-4 | 27 | 0 | 0 | 1.000 |
| 7 Jalia Lassiter | .340 | 31-31 | 97 | 29 | 33 | 8 | 1 | 1 | 21 | 46 | .474 | 8 | 3 | 8 | 0 | .400 | 2 | 2 | 3-3 | 21 | 2 | 0 | 1.000 |
| 4 McKenzie Redoutey | .333 | 31-31 | 84 | 18 | 28 | 10 | 1 | 1 | 27 | 43 | .512 | 15 | 2 | 4 | 0 | .433 | 3 | 0 | 2-2 | 16 | 1 | 0 | 1.000 |
| 1 Sydney Peterson | .333 | 5-1 | 3 | 1 | 1 | 0 | 0 | 0 | 1 | 1 | .333 | 3 | 1 | 0 | 0 | .714 | 0 | 0 | 0-0 | 0 | 0 | 0 | .000 |
| 2 Maddox McKee | .227 | 21-17 | 44 | 12 | 10 | 1 | 0 | 0 | 5 | 11 | .250 | 9 | 3 | 7 | 0 | .386 | 1 | 1 | 5-5 | 12 | 11 | 1 | .958 |
| 16 Savanna Bedell | .222 | 8-2 | 9 | 3 | 2 | 0 | 0 | 0 | 1 | 2 | .222 | 0 | 0 | 0 | 0 | .222 | 0 | 0 | 0-0 | 0 | 0 | 0 | .000 |
| 27 McKaela Walker | .200 | 19-18 | 40 | 12 | 8 | 1 | 0 | 1 | 11 | 12 | .300 | 10 | 2 | 7 | 0 | .377 | 1 | 0 | 0-1 | 3 | 0 | 0 | 1.000 |
| 22 Madyson Manning | .167 | 7-3 | 12 | 1 | 2 | 0 | 0 | 0 | 2 | 2 | .167 | 0 | 0 | 1 | 0 | .167 | 0 | 0 | 0-0 | 4 | 0 | 0 | 1.000 |
| 28 Jada Phillips | .000 | 5-3 | 8 | 0 | 0 | 0 | 0 | 0 | 1 | 0 | .000 | 0 | 0 | 2 | 0 | .000 | 0 | 0 | 0-0 | 23 | 3 | 0 | 1.000 |
| 20 Alix Franklin | .000 | 2-1 | 3 | 0 | 0 | 0 | 0 | 0 | 0 | 0 | .000 | 0 | 0 | 1 | 0 | .000 | 0 | 0 | 0-0 | 0 | 0 | 0 | .000 |
| 77 Sa'Mya Jones | .000 | 15-0 | 2 | 7 | 0 | 0 | 0 | 0 | 0 | 0 | .000 | 0 | 0 | 1 | 0 | .000 | 0 | 0 | 3-3 | 0 | 0 | 0 | .000 |
| 3 Maia Townsend | .000 | 12-0 | 2 | 3 | 0 | 0 | 0 | 0 | 0 | 0 | .000 | 0 | 0 | 0 | 0 | .000 | 0 | 0 | 0-1 | 1 | 0 | 0 | 1.000 |
| 32 Zoe Calvez | .000 | 6-0 | 1 | 3 | 0 | 0 | 0 | 0 | 0 | 0 | .000 | 0 | 0 | 0 | 0 | .000 | 0 | 0 | 0-1 | 0 | 0 | 0 | .000 |
| 9 Madilyn Giglio | .000 | 2-0 | 0 | 1 | 0 | 0 | 0 | 0 | 0 | 0 | .000 | 1 | 0 | 0 | 0 | 1.000 | 0 | 0 | 0-0 | 0 | 0 | 0 | .000 |
| 6 Abigail Savoy | .000 | 2-0 | 0 | 0 | 0 | 0 | 0 | 0 | 0 | 0 | .000 | 2 | 0 | 0 | 0 | 1.000 | 0 | 0 | 0-0 | 0 | 0 | 0 | .000 |
| Totals | .369 | 31 | 750 | 245 | 277 | 48 | 6 | 25 | 216 | 412 | .549 | 159 | 19 | 77 | 2 | .482 | 16 | 5 | 42-50 | 564 | 193 | 20 | .974 |
| Opponents | .194 | 31 | 685 | 61 | 133 | 13 | 0 | 11 | 57 | 179 | .261 | 73 | 16 | 201 | 2 | .285 | 5 | 12 | 5-8 | 500 | 165 | 39 | .945 |

Record: 29-2 Home: 23-0 Away: 2-2 Neutral: 4-0 SEC: 5-1

LOB - Team (204), Opp (166). DPs turned - Team (8), Opp (11). Picked off - Townsend 1.

(All games Sorted by Earned run avg)

| Player | era | w-l | app | gs | cg | sho | sv | ip | h | r | er | bb | so | 2b | 3b | hr | b/avg | wp | hp | bk | sfa | sha |
|--------------------|------|------|-----|----|----|------|----|-------|-----|-----|-----|-----|-----|----|----|----|-------|----|----|----|-----|-----|
| 10 Emilee Casanova | 1.31 | 2-0 | 4 | 2 | 0 | 0/2 | 0 | 10.2 | 13 | 4 | 2 | 5 | 7 | 1 | 0 | 1 | .289 | 3 | 0 | 0 | 0 | 1 |
| 18 Tatum Clopton | 1.73 | 4-0 | 6 | 3 | 2 | 1/1 | 0 | 24.1 | 10 | 8 | 6 | 18 | 27 | 0 | 0 | 2 | .123 | 1 | 0 | 0 | 0 | 1 |
| 29 Sydney Berzon | 1.78 | 13-1 | 14 | 13 | 12 | 4/0 | 0 | 78.2 | 67 | 25 | 20 | 15 | 70 | 8 | 0 | 4 | .225 | 6 | 5 | 0 | 3 | 5 |
| 0 Jayden Heavener | 1.89 | 8-1 | 12 | 11 | 7 | 4/0 | 1 | 59.1 | 28 | 18 | 16 | 33 | 89 | 2 | 0 | 3 | .140 | 7 | 11 | 0 | 2 | 5 |
| 5 Ashley Vallejo | 2.80 | 2-0 | 4 | 2 | 1 | 0/1 | 0 | 15.0 | 15 | 6 | 6 | 2 | 8 | 2 | 0 | 1 | .246 | 0 | 0 | 0 | 0 | 0 |
| Totals | 1.86 | 29-2 | 31 | 31 | 22 | 11/2 | 1 | 188.0 | 133 | 61 | 50 | 73 | 201 | 13 | 0 | 11 | .194 | 17 | 16 | 0 | 5 | 12 |
| Opponents | 8.86 | 2-29 | 31 | 31 | 7 | 0/0 | 1 | 166.2 | 277 | 245 | 211 | 159 | 77 | 48 | 6 | 25 | .369 | 20 | 19 | 0 | 16 | 5 |

PB - Team (1), Bergeron 1, Opp (7). Pickoffs - Team (0), Opp (1). SBA/ATT - Bergeron (4-5), Phillips (1-3), Clopton (1-3), Heavener (2-3), Berzon (2-2).

Record: 5-1 Home: 3-0 Away: 2-1 SEC: 5-1

| Player | avg | gp-gs | ab | r | h | 2b | 3b | hr | rbi | tb | slg% | bb | hp | so | gdp | ob% | sf | sh | sb-att | ро | а | е | fld% |
|---------------------|------|-------|-----|----|----|----|----|----|-----|----|------|----|----|----|-----|------|----|----|--------|-----|----|---|-------|
| 42 Tori Edwards | .421 | 6-6 | 19 | 6 | 8 | 1 | 0 | 2 | 5 | 15 | .789 | 2 | 0 | 1 | 1 | .476 | 0 | 0 | 0-0 | 48 | 1 | 0 | 1.000 |
| 12 Maci Bergeron | .389 | 6-6 | 18 | 5 | 7 | 1 | 0 | 3 | 10 | 17 | .944 | 4 | 0 | 2 | 0 | .500 | 0 | 0 | 0-0 | 34 | 2 | 2 | .947 |
| 7 Jalia Lassiter | .368 | 6-6 | 19 | 6 | 7 | 3 | 0 | 1 | 5 | 13 | .684 | 1 | 1 | 0 | 0 | .429 | 0 | 1 | 0-0 | 6 | 1 | 0 | 1.000 |
| 15 Jadyn Laneaux | .353 | 6-6 | 17 | 1 | 6 | 0 | 0 | 0 | 1 | 6 | .353 | 1 | 0 | 5 | 0 | .389 | 0 | 0 | 0-0 | 3 | 0 | 0 | 1.000 |
| 4 McKenzie Redoutey | .333 | 6-6 | 15 | 3 | 5 | 1 | 0 | 0 | 4 | 6 | .400 | 4 | 1 | 2 | 0 | .476 | 1 | 0 | 0-0 | 4 | 0 | 0 | 1.000 |
| 82 Avery Hodge | .333 | 6-6 | 15 | 2 | 5 | 0 | 0 | 0 | 1 | 5 | .333 | 2 | 0 | 2 | 0 | .412 | 0 | 0 | 0-0 | 6 | 15 | 1 | .955 |
| 13 Danieca Coffey | .316 | 6-6 | 19 | 6 | 6 | 3 | 0 | 0 | 2 | 9 | .474 | 4 | 0 | 1 | 0 | .435 | 0 | 0 | 1-1 | 6 | 9 | 2 | .882 |
| 23 Sierra Daniel | .250 | 6-6 | 12 | З | З | 0 | 0 | 1 | 5 | 6 | .500 | 5 | 0 | 0 | 0 | .471 | 0 | 0 | 1-1 | 6 | 11 | 1 | .944 |
| 27 McKaela Walker | .000 | 4-4 | 9 | 2 | 0 | 0 | 0 | 0 | 1 | 0 | .000 | 3 | 0 | 1 | 0 | .250 | 0 | 0 | 0-0 | 0 | 0 | 0 | .000 |
| 2 Maddox McKee | .000 | 2-1 | 3 | 0 | 0 | 0 | 0 | 0 | 0 | 0 | .000 | 0 | 0 | 1 | 0 | .000 | 0 | 0 | 0-0 | 0 | 0 | 0 | .000 |
| 22 Madyson Manning | .000 | 2-1 | 3 | 0 | 0 | 0 | 0 | 0 | 1 | 0 | .000 | 0 | 0 | 1 | 0 | .000 | 0 | 0 | 0-0 | 0 | 0 | 0 | .000 |
| 16 Savanna Bedell | .000 | 1-0 | 1 | 0 | 0 | 0 | 0 | 0 | 0 | 0 | .000 | 0 | 0 | 0 | 0 | .000 | 0 | 0 | 0-0 | 0 | 0 | 0 | .000 |
| 1 Sydney Peterson | .000 | 3-0 | 1 | 0 | 0 | 0 | 0 | 0 | 0 | 0 | .000 | 1 | 1 | 0 | 0 | .667 | 0 | 0 | 0-0 | 0 | 0 | 0 | .000 |
| 77 Sa'Mya Jones | .000 | 3-0 | 0 | 2 | 0 | 0 | 0 | 0 | 0 | 0 | .000 | 0 | 0 | 0 | 0 | .000 | 0 | 0 | 0-0 | 0 | 0 | 0 | .000 |
| Totals | .311 | 6 | 151 | 36 | 47 | 9 | 0 | 7 | 35 | 77 | .510 | 27 | 3 | 16 | 1 | .423 | 1 | 1 | 2-2 | 114 | 52 | 8 | .954 |
| Opponents | .243 | 6 | 140 | 23 | 34 | 3 | 0 | 3 | 20 | 46 | .329 | 17 | 3 | 28 | 0 | .331 | 3 | 7 | 0-1 | 108 | 33 | 5 | .966 |

LOB - Team (39), Opp (33). DPs turned - Team (2), Opp (3).

(SEC games only Sorted by Earned run avg)

| Player | era | w-l | app gs | cg | sho | sv | ip | h | r | er | bb | so | 2b | 3b | hr | b/avg | wp | hp | bk | sfa | sha |
|-------------------|------|-----|--------|----|-----|----|------|----|----|----|----|----|----|----|----|-------|----|----|----|-----|-----|
| 18 Tatum Clopton | 0.00 | 0-0 | 1 0 | 0 | 0/0 | 0 | 0.2 | 1 | 2 | 0 | 2 | 0 | 0 | 0 | 0 | .333 | 0 | 0 | 0 | 0 | 0 |
| 0 Jayden Heavener | 2.40 | 1-0 | 2 2 | 1 | 0/0 | 0 | 11.2 | 8 | 6 | 4 | 8 | 11 | 1 | 0 | 2 | .205 | 3 | 2 | 0 | 1 | 3 |
| 29 Sydney Berzon | 3.27 | 4-1 | 54 | 3 | 0/0 | 0 | 25.2 | 25 | 15 | 12 | 7 | 17 | 2 | 0 | 1 | .255 | 1 | 1 | 0 | 2 | 4 |
| Totals | 2.95 | 5-1 | 6 6 | 4 | 0/0 | 0 | 38.0 | 34 | 23 | 16 | 17 | 28 | 3 | 0 | 3 | .243 | 4 | 3 | 0 | 3 | 7 |
| Opponents | 6.42 | 1-5 | 6 6 | 2 | 0/0 | 0 | 36.0 | 47 | 36 | 33 | 27 | 16 | 9 | 0 | 7 | .311 | 2 | 3 | 0 | 1 | 1 |

PB - Team (1), Bergeron 1, Opp (3). SBA/ATT - Bergeron (0-1), Heavener (0-1).

2025 RESULTS

| | <u> </u> | | | | | | | | |
|----------------|-------------------------------------|---------|-----|-----------|------------|--------------|-------------------|------|------|
| DATE | OPPONENT | RESULT | INN | LSU R-H-E | OPP. R-H-E | RECORD [SEC] | PITCHER OF RECORD | ATT | TIME |
| Feb. 7, 2025 | Charlotte! | W, 8-0 | 6 | 8-10-0 | 0-0-0 | 1-0 [0-0] | Heavener [1-0] | 995 | 1:52 |
| Feb. 7, 2025 | Central Arkansas! | W, 10-0 | 5 | 10-11-0 | 0-2-0 | 2-0 [0-0] | Berzon [1-0] | 995 | 1:17 |
| Feb. 8, 2025 | Charlotte! | W, 10-0 | 5 | 10-8-0 | 0-1-1 | 3-0 [0-0] | Clopton [1-0] | 1324 | 1:21 |
| Feb. 8, 2025 | Central Arkansas! | W, 6-0 | 7 | 6-7-1 | 0-4-0 | 4-0 [0-0] | Vallejo [1-0] | 1324 | 1:16 |
| Feb. 9, 2025 | Southeastern La.! | W, 3-2 | 7 | 3-3-1 | 2-6-2 | 5-0 [0-0] | Berzon [2-0] | 1376 | 2:08 |
| Feb. 14, 2025 | UT Arlington\$ | W, 6-0 | 7 | 6-6-1 | 0-2-2 | 6-0 [0-0] | Clopton [2-0] | 832 | 1:54 |
| Feb. 14, 2025 | #21/22 Northwestern\$ | W, 7-1 | 7 | 7-12-0 | 1-4-2 | 7-0 [0-0] | Heavener [2-0] | 832 | 2:13 |
| Feb. 15, 2025 | #21/22 Northwestern\$ | W, 8-0 | 5 | 8-12-0 | 0-2-1 | 8-0 [0-0] | Berzon [3-0] | 1088 | 1:27 |
| Feb. 15, 2025 | #17/18 Virginia Tech\$ | W, 7-2 | 7 | 7-11-0 | 2-5-1 | 9-0 [0-0] | Heavener [3-0] | 1088 | 2:16 |
| Feb. 16, 2025 | #17/18 Virginia Tech\$ | W, 7-4 | 7 | 7-10-3 | 4-8-3 | 10-0 [0-0] | Berzon [4-0] | 880 | 2:25 |
| Feb. 21, 2025 | Penn State% | W, 10-1 | 5 | 10-7-0 | 1-5-4 | 11-0 [0-0] | Berzon [5-0] | 800 | 1:40 |
| Feb. 21, 2025 | Southern Miss% | W, 9-3 | 7 | 9-11-1 | 3-8-1 | 12-0 [0-0] | Casanova [1-0] | 800 | 2:09 |
| Feb. 22, 2025 | Southern Miss% | W, 12-5 | 7 | 12-14-1 | 5-3-1 | 13-0 [0-0] | Clopton [3-0] | 1335 | 2:55 |
| Feb. 22, 2025 | Nicholls% | W, 12-2 | 5 | 12-12-0 | 2-7-0 | 14-0 [0-0] | Vallejo [2-0] | 1335 | 1:37 |
| Feb. 27, 2025 | vs. #4 UCLA^ | W, 2-1 | 7 | 2-7-0 | 1-5-0 | 15-0 [0-0} | Berzon [6-0] | 279 | 1:47 |
| Feb. 27, 2025 | at Cal State Fullerton [^] | L, 6-5 | 7 | 5-6-1 | 6-4-3 | 15-1 [0-0] | Heavener [3-1] | 279 | 2:30 |
| Feb. 28, 2025 | vs. Utah^ | W, 2-0 | 7 | 2-5-0 | 0-3-3 | 16-1 [0-0] | Heavener [4-1] | 255 | 1:32 |
| Feb. 28, 2025 | vs. Notre Dame^ | W, 10-0 | 5 | 10-9-0 | 0-2-0 | 17-1 [0-0] | Berzon [7-0] | 279 | 1:16 |
| March 1, 2025 | vs. Weber State [^] | W, 9-1 | 6 | 9-10-0 | 1-4-2 | 18-1 [0-0] | Casanova [2-0] | 352 | 1:33 |
| March 5, 202 | 5 ULM | W, 12-4 | 5 | 12-12-0 | 4-2-0 | 19-1 [0-0] | Clopton [4-0] | 760 | 1:41 |
| March 7, 2025 | 5 South Alabama# | W, 2-0 | 7 | 2-5-0 | 0-2-1 | 20-1 [0-0] | Berzon [8-0] | 1139 | 1:50 |
| March 7, 2025 | 5 South Alabama# | W, 18-4 | 5 | 18-11-1 | 4-8-2 | 21-1 [0-0] | Heavener [5-1] | 1139 | 1:58 |
| March 8, 202 | 5 Minnesota# | W, 10-0 | 5 | 10-8-0 | 0-1-1 | 22-1 [0-0] | Heavener [6-1] | 1023 | 1:28 |
| March 9, 202 | | W, 10-2 | 5 | 10-12-0 | 2-10-1 | 23-1 [0-0] | Berzon [9-0] | 950 | 1:33 |
| March 11, 202 | 5 UL Lafayette | W, 14-0 | 5 | 14-11-2 | 0-1-3 | 24-1 [0-0] | Heavener [7-1] | 1190 | 1:41 |
| March 14, 202 | 25 #23 Kentucky | W, 4-1 | 7 | 4-8-1 | 1-3-0 | 25-1 [1-0] | Berzon [10-0] | 1758 | 1:46 |
| March 15, 202 | 25 #23 Kentucky | W, 6-4 | 7 | 6-9-2 | 4-6-1 | 26-1 [2-0] | Berzon [11-0] | 1761 | 2:03 |
| March 16, 202 | 25 #23 Kentucky | W, 8-2 | 7 | 8-6-0 | 2-9-2 | 27-1 [3-0] | Berzon [12-0] | 1904 | 2:08 |
| March 21, 2028 | | W, 5-3 | 7 | 5-7-3 | 3-5-1 | 28-1[4-0] | Berzon [13-0] | 2323 | 2:02 |
| March 22, 202 | | W, 10-2 | 6 | 10-11-0 | 2-2-0 | 29-1[5-0] | Heavener [8-1] | 2297 | 2:04 |
| March 23, 202 | 5 at #13/15 Georgia | L, 11-3 | 5 | 3-6-2 | 11-9-0 | 29-2 [5-1] | Berzon [13-1] | 2478 | 1:34 |
| | | | | | | | | | |

Rankings reflect NFCA and USA Softball Top 25 on day of competition; Home games are bolded and played at Tiger Park; ! -Tiger Classic; \$ - Purple & Gold Challenge; % - LSU Invitational; ^ - Judi Garman Classic; # - LSU Round Robin; [SEC] - SEC Contest; * - SEC Tournament; ~ - NCAA Tournament;

| NO. | PLAYER | OPPONENT (DATE) | PITCHER | ON-BASE | INNING | OUTS | COUNT | SCORE | FINAL |
|-----|-----------------------|-----------------------------------|------------|---------|--------|------|-------|-------|---------|
| 1 | Maci Bergeron [1] | Central Arkansas (Feb. 7) | Engemann | 1 | 4 | 2 | 2-0 | 8-0 | W. 10-0 |
| 2 | Tori Edwards [1] | Charlotte (Feb. 8) | Bowling | 3 | 4 | 2 | 0-0 | 5-0 | W, 10-0 |
| 3 | Tori Edwards [2] | Central Arkansas (Feb. 8) | Petty | 2 | 1 | 1 | 1-1 | 0-0 | W, 6-0 |
| 4 | Tori Edwards [3] | Central Arkansas (Feb. 8) | Petty | 0 | 5 | 2 | 0-0 | 4-0 | W, 6-0 |
| 5 | Maci Bergeron [2] | No. 17/18 Virginia Tech (Feb. 15) | Mazzarone | 1 | 2 | 2 | 2-2 | 3-0 | W, 7-2 |
| 6 | Maci Bergeron [3] | No. 17/18 Virginia Tech (Feb. 16) | Lemly | 0 | 6 | 1 | 1-0 | 6-2 | W, 7-4 |
| 7 | McKenzie Redoutey [1] | Southern Miss (Feb. 21) | Herrington | 1 | 1 | 2 | 0-1 | 1-0 | W, 9-3 |
| 8 | Danieca Coffey [1] | Southern Miss (Feb. 22) | Lee | 1 | 2 | 1 | 1-2 | 1-3 | W, 12-5 |
| 9 | Tori Edwards [4] | Nicholls (Feb. 22) | Paden | 3 | 3 | 2 | 3-1 | 8-2 | W, 12-2 |
| 10 | McKaela Walker [1] | vs. Notre Dame (Feb. 28) | Kamzik | 2 | 1 | 0 | 2-0 | 5-0 | W, 10-0 |
| 11 | Tori Edwards [5] | vs. Notre Dame (Feb. 28) | Weiss | 1 | 5 | 2 | 2-2 | 8-0 | W, 10-0 |
| 12 | Danieca Coffey [2] | vs. Weber State (March 1) | McCraw | 3 | 2 | 1 | 2-2 | 0-1 | W, 9-1 |
| 13 | Sierra Daniel [1] | vs. Weber State (March 1) | McCraw | 1 | 3 | 1 | 2-2 | 5-1 | W, 9-1 |
| 14 | Maci Bergeron [4] | vs. Weber State (March 1) | Finch | 0 | 4 | 2 | 2-2 | 7-1 | W, 9-1 |
| 15 | Tori Edwards [6] | ULM (March 5) | Abrams | 2 | 1 | 1 | 0-0 | 0-0 | W, 12-4 |
| 16 | Tori Edwards [7] | ULM (March 5) | Blackledge | 2 | 2 | 2 | 1-1 | 5-0 | W, 12-4 |
| 17 | Tori Edwards [8] | South Alabama (March 7) | Cato | 1 | 2 | 0 | 1-0 | 6-0 | W, 18-4 |
| 18 | Tori Edwards [9] | UL Lafayette (March 11) | Ryan | 1 | 4 | 0 | 0-0 | 8-0 | W, 14-0 |
| 19 | Maci Bergeron [5] | No. 23 Kentucky (March 15) | Haendiges | 2 | 3 | 1 | 2-0 | 0-1 | W, 6-4 |
| 20 | Tori Edwards [10] | No. 23 Kentucky (March 15) | Lacatena | 1 | 6 | 2 | 0-0 | 4-4 | W, 6-4 |
| 21 | Maci Bergeron [6] | No. 23 Kentucky (March 16) | Kelley | 1 | 3 | 1 | 0-1 | 1-3 | W, 8-2 |
| 22 | Maci Bergeron [7]* | No. 23 Kentucky (March 16) | Fall | 2 | 6 | 2 | 3-2 | 4-1 | W, 8-2 |
| 23 | Tori Edwards [11]* | No. 23 Kentucky (March 16) | Fall | 0 | 6 | 2 | 2-2 | 7-1 | W, 8-2 |
| 24 | Sierra Daniel [2] | at No. 13/15 Georgia (March 21) | Roelling | 0 | 2 | 2 | 1-0 | 0-0 | W, 5-3 |
| 25 | Jalia Lassiter [1] | at No. 13/15 Georgia (March 22) | Backes | 3 | 4 | 2 | 1-2 | 3-2 | W, 10-2 |
| | | | | | | | | | |

Bold represents game tying or go-ahead home run *Back-to-Back Home Runs

& Leadoff Home Run

2025 TEAM GAME-BY-GAME BATTING

| Date | Opponent | ab | r | h | rbi | 2b | 3b | hr | tb | bb | ibb | sb | cs | hbp | sac | sf | adp | k | po | а | е | lob | avg |
|---------|------------------------|-----|-----|-----|-----|----|----|----|-----|-----|-----|----|----|-----|-----|----|-----------------|----|-----|-------|----|-----|------|
| Feb 07 | CHARLOTTE | 25 | 8 | 10 | 8 | 3 | 0 | 0 | 13 | 9 | 0 | 1 | 0 | 1 | 0 | 2 | <u>90p</u> 0 | 1 | 18 | 1 | 0 | 12 | .400 |
| Feb 07 | CENTRAL ARK | 21 | 10 | 11 | 8 | 2 | 0 | 1 | 16 | 2 | 0 | 0 | 1 | 1 | 0 | 0 | 0 | 2 | 15 | 6 | 0 | 2 | .457 |
| Feb 08 | CHARLOTTE | 20 | 10 | 8 | 9 | 2 | 0 | 1 | 13 | 4 | 0 | 0 | 0 | 0 | 0 | 1 | 0 | 1 | 15 | 6 | 0 | 3 | .439 |
| Feb 08 | CENTRAL ARK | 25 | 6 | 7 | 6 | 0 | 1 | 2 | 15 | 4 | 0 | 0 | 0 | 0 | 0 | 0 | 0 | 3 | 21 | 3 | 1 | 5 | .396 |
| Feb 09 | SOUTHEASTERN LA | 19 | 3 | 3 | 3 | 0 | 0 | 0 | 3 | 7 | 0 | 4 | 0 | 2 | 1 | 2 | 0 | 1 | 21 | 9 | 1 | 8 | .355 |
| Feb 14 | UT ARLINGTON | 24 | 6 | 6 | 5 | 2 | 0 | 0 | 8 | 3 | 0 | 2 | 0 | 0 | 0 | 0 | 0 | 2 | 21 | 6 | 1 | 3 | .336 |
| Feb 14 | NORTHWESTERN | 28 | 7 | 12 | 5 | 2 | 0 | 0 | 14 | 5 | 0 | 1 | 0 | 0 | 1 | 0 | 0 | 4 | 21 | 2 | 0 | 9 | .352 |
| Feb 15 | NORTHWESTERN | 22 | 8 | 12 | 6 | 2 | 0 | 0 | 14 | 2 | 0 | 0 | 0 | 0 | 0 | 1 | 0 | 2 | 15 | 6 | 0 | 5 | .375 |
| Feb 15 | VIRGINIA TECH | 27 | 7 | 11 | 5 | 1 | 1 | 1 | 17 | 8 | 0 | 2 | 1 | 2 | 0 | 0 | 0 | 2 | 21 | 3 | 0 | 12 | .379 |
| Feb 16 | VIRGINIA TECH | 28 | 7 | 10 | 5 | 2 | 0 | 1 | 15 | 2 | 0 | 4 | 0 | 0 | 0 | 2 | 0 | 7 | 21 | 9 | 3 | 7 | .377 |
| Feb 21 | PENN ST | 20 | 10 | 7 | 7 | 2 | 0 | 0 | 9 | 7 | 0 | 4 | 0 | 0 | 0 | 2 | 0 | 4 | 15 | 8 | 0 | 7 | .375 |
| Feb 21 | SOUTHERN MISS | 28 | 9 | 11 | 9 | 2 | 0 | 1 | 16 | 3 | 0 | 3 | 1 | 0 | 0 | 0 | 0 | 2 | 21 | 7 | 1 | 4 | .376 |
| Feb 22 | SOUTHERN MISS | 33 | 12 | 14 | 12 | 2 | 1 | 1 | 21 | 7 | 0 | 3 | 0 | 1 | 0 | 0 | 0 | 1 | 21 | 6 | 1 | 11 | .381 |
| Feb 22 | NICHOLLS | 23 | 12 | 12 | 12 | 3 | 0 | 1 | 18 | 4 | 0 | 2 | 0 | 0 | 0 | 1 | 0 | 1 | 15 | 9 | 0 | 4 | .391 |
| Feb 27 | vs UCLA | 26 | 2 | 7 | 2 | 0 | 0 | 0 | 7 | 3 | 0 | 0 | 1 | 1 | 0 | 0 | 1 | 5 | 21 | 11 | 0 | 7 | .382 |
| Feb 27 | at Cal State Fullerton | 28 | 5 | 6 | 3 | 1 | 0 | 0 | 7 | 7 | 0 | 1 | 0 | 2 | 1 | 0 | 0 | 4 | 18 | 5 | 1 | 12 | .370 |
| Feb 28 | vs Utah | 23 | 2 | 5 | 1 | 2 | 0 | 0 | 7 | 2 | 0 | 0 | 1 | 0 | 0 | 0 | 0 | 1 | 21 | 3 | 0 | 5 | .362 |
| Feb 28 | vs Notre Dame | 24 | 10 | 9 | 10 | 1 | 0 | 2 | 16 | 7 | 0 | 2 | 0 | 1 | 0 | 0 | 0 | 6 | 15 | 8 | 0 | 7 | .363 |
| Mar 01 | vs Weber St. | 22 | 9 | 10 | 9 | 1 | 1 | 3 | 22 | 5 | 0 | 0 | 2 | 0 | 1 | 0 | 0 | 2 | 18 | 2 | 0 | 4 | .367 |
| Mar 05 | ULM | 25 | 12 | 12 | 11 | 2 | 0 | 2 | 20 | 4 | 0 | 4 | 0 | 1 | 0 | 0 | 0 | 2 | 15 | 4 | 0 | 5 | .373 |
| Mar 07 | SOUTH ALABAMA | 22 | 2 | 5 | 1 | 0 | 0 | 0 | 5 | 9 | 0 | 2 | 1 | 0 | 0 | 0 | 0 | 2 | 21 | 10 | 0 | 11 | .366 |
| Mar 07 | SOUTH ALABAMA | 23 | 18 | 11 | 14 | 2 | 0 | 1 | 16 | 10 | 0 | 2 | 0 | 1 | 0 | 1 | 0 | 1 | 15 | 3 | 1 | 5 | .371 |
| Mar 08 | MINNESOTA | 20 | 10 | 8 | 10 | 0 | 1 | 0 | 10 | 6 | 0 | 2 | 0 | 1 | 0 | 1 | 0 | 2 | 15 | 2 | 0 | 6 | .372 |
| Mar 09 | MINNESOTA | 22 | 10 | 12 | 9 | 2 | 1 | 0 | 16 | 5 | 0 | 1 | 0 | 2 | 0 | 0 | 0 | 3 | 15 | 8 | 0 | 7 | .379 |
| Mar 11 | ULL | 21 | 14 | 11 | 11 | 3 | 0 | 1 | 17 | 7 | 0 | 0 | 0 | 0 | 0 | 2 | 0 | 0 | 15 | 4 | 2 | 4 | .384 |
| *Mar 14 | KENTUCKY | 24 | 4 | 8 | 4 | 1 | 0 | 0 | 9 | 4 | 0 | 0 | 0 | 0 | 0 | 0 | 0 | 4 | 21 | 11 | 1 | 6 | .382 |
| *Mar 15 | KENTUCKY | 27 | 6 | 9 | 6 | 2 | 0 | 2 | 17 | 2 | 0 | 1 | 0 | 3 | 0 | 0 | 0 | 3 | 21 | 9 | 2 | 8 | .380 |
| *Mar 16 | KENTUCKY | 26 | 8 | 6 | 7 | 1 | 0 | 3 | 16 | 7 | 0 | 0 | 0 | 0 | 0 | 0 | 0 | 1 | 21 | 10 | 0 | 7 | .374 |
| *Mar 21 | at Georgia | 27 | 5 | 7 | 5 | 2 | 0 | 1 | 12 | 2 | 0 | 0 | 0 | 0 | 1 | 0 | 0 | 4 | 21 | 13 | 3 | 4 | .370 |
| *Mar 22 | at Georgia | 26 | 10 | 11 | 10 | 2 | 0 | 1 | 16 | 8 | 0 | 0 | 0 | 0 | 0 | 1 | 1 | 3 | 18 | 4 | 0 | 7 | .372 |
| *Mar 23 | at Georgia | 21 | 3 | 6 | 3 | 1 | 0 | 0 | 7 | 4 | 0 | 1 | 0 | 0 | 0 | 0 | 0 | 1 | 12 | 5 | 2 | 7 | .369 |
| Totals | | 750 | 245 | 277 | 216 | 48 | 6 | 25 | 412 | 159 | 0 | 42 | 8 | 19 | 5 | 16 | 2 | 77 | 564 | 193 | 20 | 204 | .369 |

2025 TEAM GAME-BY-GAME PITCHING

| Date | Opponent | ip | h | r | er | bb | so | 2b | 3b | hr | wp | bk | hbp | dp | ibb | score | w-l | sv | era |
|---------|------------------------|-------|-----|----|----|----|-----|----|----|----|----|----|-----|----|-----|--------|------|----|------|
| Feb 07 | CHARLOTTE | 6.0 | 0 | 0 | 0 | 0 | 13 | 0 | 0 | 0 | 0 | 0 | 0 | 0 | 0 | 8-0 | 1-0 | 0 | 0.00 |
| Feb 07 | CENTRAL ARK | 5.0 | 2 | 0 | 0 | 0 | 5 | 0 | 0 | 0 | 0 | 0 | 0 | 0 | 0 | 10-0 | 2-0 | 0 | 0.00 |
| Feb 08 | CHARLOTTE | 5.0 | 1 | 0 | 0 | 2 | 4 | 0 | 0 | 0 | 0 | 0 | 0 | 0 | 0 | 10-0 | 3-0 | 0 | 0.00 |
| Feb 08 | CENTRAL ARK | 7.0 | 4 | 0 | 0 | 1 | 4 | 1 | 0 | 0 | 1 | 0 | 0 | 0 | 0 | 6-0 | 4-0 | 0 | 0.00 |
| Feb 09 | SOUTHEASTERN LA | 7.0 | 6 | 2 | 1 | 1 | 4 | 1 | 0 | 0 | 0 | 0 | 1 | 0 | 0 | 3-2 | 5-0 | 0 | 0.23 |
| Feb 14 | UT ARLINGTON | 7.0 | 2 | 0 | 0 | 5 | 10 | 0 | 0 | 0 | 0 | 0 | 0 | 1 | 0 | 6-0 | 6-0 | 0 | 0.19 |
| Feb 14 | NORTHWESTERN | 7.0 | 4 | 1 | 1 | 5 | 12 | 0 | 0 | 0 | 1 | 0 | 1 | 1 | 0 | 7-1 | 7-0 | 0 | 0.32 |
| Feb 15 | NORTHWESTERN | 5.0 | 2 | 0 | 0 | 2 | 7 | 0 | 0 | 0 | 1 | 0 | 0 | 0 | 0 | 8-0 | 8-0 | 0 | 0.29 |
| Feb 15 | VIRGINIA TECH | 7.0 | 5 | 2 | 2 | 2 | 5 | 1 | 0 | 0 | 0 | 0 | 0 | 1 | 0 | 7-2 | 9-0 | 0 | 0.50 |
| Feb 16 | VIRGINIA TECH | 7.0 | 8 | 4 | 3 | 1 | 9 | 2 | 0 | 2 | 1 | 0 | 0 | 0 | 0 | 7-4 | 10-0 | 0 | 0.78 |
| Feb 21 | PENN ST | 5.0 | 5 | 1 | 1 | 1 | 5 | 2 | 0 | 0 | 1 | 0 | 0 | 0 | 0 | 10-1 | 11-0 | 0 | 0.82 |
| Feb 21 | SOUTHERN MISS | 7.0 | 8 | 3 | 1 | 2 | 9 | 1 | 0 | 0 | 2 | 0 | 0 | 0 | 0 | 9-3 | 12-0 | 1 | 0.84 |
| Feb 22 | SOUTHERN MISS | 7.0 | 3 | 5 | 5 | 6 | 10 | 0 | 0 | 1 | 0 | 0 | 4 | 0 | 0 | 12-5 | 13-0 | 1 | 1.20 |
| Feb 22 | NICHOLLS | 5.0 | 7 | 2 | 2 | 1 | 1 | 1 | 0 | 0 | 0 | 0 | 0 | 0 | 0 | 12-2 | 14-0 | 1 | 1.29 |
| Feb 27 | vs UCLA | 7.0 | 5 | 1 | 1 | 1 | 4 | 1 | 0 | 0 | 1 | 0 | 0 | 1 | 0 | 2-1 | 15-0 | 1 | 1.27 |
| Feb 27 | at Cal State Fullerton | 6.0 | 4 | 6 | 6 | 8 | 6 | 0 | 0 | 0 | 2 | 0 | 1 | 0 | 0 | 5-6 | 15-1 | 1 | 1.61 |
| Feb 28 | vs Utah | 7.0 | 3 | 0 | 0 | 3 | 11 | 0 | 0 | 0 | 0 | 0 | 0 | 0 | 0 | 2-0 | 16-1 | 1 | 1.50 |
| Feb 28 | vs Notre Dame | 5.0 | 2 | 0 | 0 | 0 | 7 | 0 | 0 | 0 | 0 | 0 | 2 | 0 | 0 | 10-0 | 17-1 | 1 | 1.44 |
| Mar 01 | vs Weber St. | 6.0 | 4 | 1 | 1 | 1 | 5 | 0 | 0 | 1 | 0 | 0 | 0 | 0 | 0 | 9-1 | 18-1 | 1 | 1.42 |
| Mar 05 | ULM | 5.0 | 2 | 4 | 4 | 4 | 6 | 0 | 0 | 2 | 0 | 0 | 0 | 1 | 0 | 12-4 | 19-1 | 1 | 1.59 |
| Mar 07 | SOUTH ALABAMA | 7.0 | 2 | 0 | 0 | 1 | 9 | 0 | 0 | 0 | 1 | 0 | 1 | 0 | 0 | 2-0 | 20-1 | 1 | 1.51 |
| Mar 07 | SOUTH ALABAMA | 5.0 | 8 | 4 | 4 | 2 | 7 | 0 | 0 | 1 | 0 | 0 | 2 | 0 | 0 | 18-4 | 21-1 | 1 | 1.66 |
| Mar 08 | MINNESOTA | 5.0 | 1 | 0 | 0 | 2 | 11 | 0 | 0 | 0 | 1 | 0 | 1 | 0 | 0 | 10-0 | 22-1 | 1 | 1.60 |
| Mar 09 | MINNESOTA | 5.0 | 10 | 2 | 2 | 1 | 3 | 0 | 0 | 1 | 0 | 0 | 0 | 1 | 0 | 10-2 | 23-1 | 1 | 1.64 |
| Mar 11 | ULL | 5.0 | 1 | 0 | 0 | 4 | 6 | 0 | 0 | 0 | 1 | 0 | 0 | 0 | 0 | 14-0 | 24-1 | 1 | 1.59 |
| *Mar 14 | KENTUCKY | 7.0 | 3 | 1 | 0 | 2 | 5 | 0 | 0 | 0 | 0 | 0 | 0 | 0 | 0 | 4-1 | 25-1 | 1 | 1.52 |
| *Mar 15 | KENTUCKY | 7.0 | 6 | 4 | 2 | 1 | 6 | 0 | 0 | 2 | 1 | 0 | 1 | 0 | 0 | 6-4 | 26-1 | 1 | 1.54 |
| *Mar 16 | KENTUCKY | 7.0 | 9 | 2 | 2 | 1 | 4 | 2 | 0 | 0 | 0 | 0 | 1 | 0 | 0 | 8-2 | 27-1 | 1 | 1.56 |
| *Mar 21 | at Georgia | 7.0 | 5 | 3 | 1 | 3 | 4 | 0 | 0 | 0 | 0 | 0 | 0 | 1 | 0 | 5-3 | 28-1 | 1 | 1.53 |
| *Mar 22 | at Georgia | 6.0 | 2 | 2 | 2 | 7 | 5 | 1 | 0 | 0 | 2 | 0 | 1 | 1 | 0 | 10-2 | 29-1 | 1 | 1.56 |
| *Mar 23 | at Georgia | 4.0 | 9 | 11 | 9 | 3 | 4 | 0 | 0 | 1 | 1 | 0 | 0 | 0 | 0 | 3-11 | 29-2 | 1 | 1.86 |
| Totals | | 188.0 | 133 | 61 | 50 | 73 | 201 | 13 | 0 | 11 | 17 | 0 | 16 | 8 | 0 | 245-61 | 29-2 | 1 | 1.86 |

TIGER FINDINGS: PLAYER FACTS

NO. 00 JAYDEN HEAVENER

Aspires to have a job in radiology...majoring in sports administration...on her bucket list includes bungee jumping and swimming with sharks...is an avid sneaker head...would have selected Kobe Bryant as a mentor...favorite sport outside of softball is volleyball...would like to learn how to tumble...her favorite fictional character is Elsa from Frozen.

NO. 1 SYDNEY PETERSON

Aspires to be a Dermatologist...majoring in biology...uses the same hair ties for the entire series...a couple items on her bucket list are learning to play the piano, speaking French fluently and surfing in Hawaii...her favorite animal is an elephant...her favorite sport outside of softball is baseball...if she could pick a mentor it would be Sydney McLaughlin who she finds inspiring to women...knows how to do the worm...if she could be any fictional character she would be Harry Potter's Hermine Granger.

NO. 2 MADDOX MCKEE

A sports administration major...if she does well in a game, she must have her hair done the same way for the next game and eat the same things...some items on her bucket list include skydiving, riding in a hot air balloon and seeing the Northern Lights...if she could pick anyone to be her mentor, it would be Carlos Correa...fun fact, she has an extra vertebrae in her back...favorite sport outside of softball is volleyball...loves pandas and sea turtles...if she could be a fictional character she would be Moana.

NO. 3 MAIA TOWNSEND

Wants a career as a Sports Lawyer...majoring in mass communications with a concentration in political communications... wants to go to Australia and travel to all 50 states ...would like Simone Biles as a mentor and loves her transparency about mental health...can do a backhand spring...favorite sport outside of softball is college football...if she could learn any skill, it would be to play the piano...if she could be a fictional character it would be Tiana from Princess and the Frog.

NO. 4 MCKENZIE REDOUTEY

Would love to live in Hawaii...when asked about superstitions she said, "No, I just ball."...knows how to juggle...favorite sports outside of softball is golf and gymnastics...her favorite type of animals are cats and monkeys...wants to learn how to fly a plane...if she could be a fictional character she would be Wonder Woman.

NO. 5 ASHLEY VALLEJO

Desires to work in medical sales...studying analytics...on her bucket list is riding elephants and see the pyramids in Egypt... would like Mark Cuban to be her mentor...loves to play hayday... favortie animal is a Koala Bear...favorite sport outside of softball is volleyball...would like to learn how to fly a plane....if she could be a fictional character, it would be Kim Possible (shoutout to the 90s).

NO. 6 ABIGAIL SAVOY

Wants to be a surgeon but not sure which specialty yet...majoring in biological engineering pre-med... items on her bucket list include traveling to all the continents, visiting a tulip field and going on a mission trips...would love to have Mother Teresa as a mentor...shot her first gator this fall and likes to go frogging over the summer... outside of softball, her favorite sport to play is volleyball and favorite sport to watch is football...if she could be any fictional character, it would be Jasmine from Aladdin.

NO. 7 JALIA LASSITER

Interested in becoming an ESPN broadcster, be in real estate and/or work in forensics...majoring in sociologywith a minor in broadcasting...wants to go to Jamaica and visit New York during Christmas...would have liked to have Pete Rose as a mentor...loves to hunt and enjoys being outdoors...favorite sports out of softball is basketball, track and volleyball...black panthers are her favorite type of animals...if she could be any fictional character it would be Spiderman.

NO. 9 MADILYN GIGLIO

Wants to be a Physician Assistant...majoring in kinesiology...wants to scuba dive, skydive and surf one day...was a competitive dancer for nine years...would love to have Kobe Bryant as a mentor...hates doing dishes...favorite sport outside of softball is gymnastics... would also like to be Princess Jasmine from Aladdin.

NO. 10 EMILEE CASANOVA

Aspires to be a Dentist...graduated with a bachelor's in biological science and is pursuing a certification in Analytics...would love to live in Hawaii...an item on her bucket list is to go to the Super Bowl, go to Italy and see New York at Christmas...would like to have Tommy Casanova as a mentor; he's a Heisman winner and legendary football player from LSU, everyone always asks her if they are related and he went on to become a doctor...was a dancer for 14 years and played four sports in high school...favorite sport outside of softball is basketball...favorite type of animal is a giraffe...wants to learn how to juggle.

NO. 12 MACI BERGERON

Majoring in finance and wants to be a CFO of a company...she is left handed, but plays sports right handed...wants to visit Bora Bora, Italy and Maldives...also wants to go to a MLB World Series with her dad...would love for Nick Saban to be her mentor... her favorite sport outside of softball is volleyball...if she could learn any skill, it would be how to fly a plane and surfing.

NO. 13 DANIECA COFFEY

Received her bachelor's degree in social work and is now taking courses in interdisciplinary studies...wants to be a medical social worker at a hospital...traveling to learn other cultures is something on her bucket list...would like to be mentored by Beyonce...favorite sport outside of softball is basketball and gymnastics...grew up on a farm, but her favorite type of animal is an octopus...if she could be a fictional character it would be Catwoman.

NO. 15 JADYN LANEAUX

Wants to be a Sports Nutritionist...majoring in kinesiology... superstition pet peeve is when people split poles...being a runway model and going to the Amazon Rainforest are on her bucket list...would love Kobe Bryant to be her mentor...took two years of American sign language in high school...outside of softball, her favorite sport to play is volleyball and likes to watch is gymnastics... if she could learn a skill, it would be to become fluent in spanish... as a fictional character, she would like to be Black Widow from Marvel.

NO. 16 SAVANNA BEDELL

Would like to coach college softball...majoring in leadership and communication skills...would like Jackie Robinson to be her mentor...wants to travel the world and have a beautiful family... outside of softball, she likes volleyball...favorite animals are pandas...wants to learn different languages...if she could be a fictional character it would be Superwoman.

NO. 18 TATUM CLOPTON

Wants to be a Lawyer and eventually a Judge...majoring in philosophy pre-law...is not suspersitious, believes everything is already planned by God...items on her bucket list include running a marathon, visit all 50 states and visit every National Park...If she could pick anyone to be her mentor, it would be Queen Esther from the Bible and ask her advice on trust and faithfulness while honoring God's plan and timing...wears No. 18 because it was her mom's high school number that is retired. Her mom was a pitcher at Kansas...favorite sport outside of softball is hockey...favorite type of animal is an elphant...would like to learn how to weld and how to fix cars from nothing...if she could be a fictional character it would be Elizabeth Bennet from Pride and Prejudice.

TIGER FINDINGS: PLAYER FACTS

NO. 20 ALIX FRANKLIN

Desires to be a clinical psychologist...majoring in psychology... wants to go on mission trips and travel to Bora Bora..if she could, she would have The Apostle Paul be her mentor...she already has a baking business...favorite sports outside of softball is basketball...if she could be a fictional character it would be The Flash.

NO. 22 MADYSON MANNING

Majoring in sports administration with a minor in business...wants to work in sports...has skydiving and traveling the world on her bucket list...wants to visit Bora Bora...loves to color...favorite sport outside of softball is basketball and would have liked for Kobe Bryant to be her mentor...if she could learn a skill it would be hunting...if she could be a fictional charater, it would be Katniss Everdeen from the movie Hunger Games.

NO. 23 SIERRA DANIEL

Wants to be an event coordinator for a professional team... majoring in sports administration...would like to be mentored by Kobe Bryant...favorite sport outside of softball is basketball...if she could be a fictional character it would be Miley Stewart.

NO. 27 MCKAELA WALKER

Wants to become a sports agent...majoring in sports administration...one item on her bucket list is to buy her mom a car...feels like she needs to chew gum when hitting...would love to be mentored by Aliyah Andrews...very good at math...favorite sport outside of softball is flag football...if she could be a fictional character it would be Batman.

NO. 28 JADA PHILLIPS

Aspires to be a physical therapist...majoring in kinesiology...would like to live abroad...would like Michael Jordan to be her mentor... she can sing...favorite sport outside of softball is basketball...wants to learn how to do a backflip...favorite fictional character is Wonder Woman.

NO. 29 SYDNEY BERZON

Wants to be a college pitching coach...majoring in geography and anthropology...is a true student of the game of softball, including a high interest in analytics...wants to live anywhere with complete seasonal changes...a list of places she wants to visit include Egypt, Switzerland, Japan, South Africa and travel around East Asia...a very artistic person as she is a skilled painter (clearly), drawer and enjoys pottery...went to boarding school for high school...loves watching gymnastics...favorite type of animal is a polar bear... would love to learn how to play the piano...if she could be a fictional character, it would be Iron Man (Tony Stark)

NO. 32 ZOE CALVEZ

Aspires to be a softball head coach...majoring in business...wants to go to Paris and wants to learn a different language...Kobe Bryant would be a mentor she would desire...She is actually French... favorite sport outside of softball is basketball...if she could be a fictional character, it would be Tweetie Bird.

NO. 33 DESTINY HARRIS

Aspires to be an ultrasound technician...majoring in sports administration with a minor in business...wants to travel outside of the country...would select Kobe Bryant as a mentor...loves building legos...likes women's volleyball outside of softball...would love to learn how to play a whole bunch of instruments...if she could be any fictional character, it would be SpongeBob.

NO. 42 TORI EDWARDS

Desires to be a Sports Analyst on ESPN...majoring in mass communications with a concentration in journalism and broadcasting...not superstitious, but she does look at a picture of herself playing softball before every game...if she could have any mentor, it would be Kobe Bryant...played AAU basketball until her junior year of high school...she is a certified scuba diver...loves dolphins and Tigers...wants to learn how to tumble...if she could be a fictional character, it would be Tip from Home.

NO. 77 SA'MYA JONES

Majoring in kinesiology...wants to travel the world...would like Kobe Bryant as a mentor...likes to read...favorite sport outside of softball is synchronized swimming...favorite type of animal is the black jaguar...if she could be a fictional character it would be Raven from Teen Titans Go.

NO. 82 AVERY HODGE

Wants to have a job in social media marketing or something in sales...majoring in communications...wants to travel to Greece and see the Northern Lights...her mentor is her dad...favorite sport outside of softball is volleyball...hates putting sheets on her bed and folding the fitted sheet...if she could learn a skill it would be playing the harmonica...if she could be a fictional character it would be Katniss Everdeen.

TEAM TAKEAWAYS

This team are huge fans of Kobe Bryant...not mentioned, but possibly more than Italy, this team wants to go to Hawaii...also, this team is pretty big on superheros.



SINGLE-GAME SEASON HIGHS

| Hits | N/A |
|-----------------|------------------------------------|
| Doubles | N/A |
| Triples | N/A |
| Home Runs | N/A |
| Total Bases | N/A |
| RBIs | N/A |
| Runs Scored | N/A |
| Walks | N/A |
| Hit By Pitch | N/A |
| Sacrifice Flies | N/A |
| Sac Hits | N/A |
| At Bats | N/A |
| Stolen Bases | N/A |
| Innings Pitchec | |
| Strikeouts | 13, Charlotte (02/07/25) |
| Batters Faced | 30, #21/22 Northwestern (02/14/25) |
| Putouts | N/A |
| Assists | 3, #23 Kentucky (03/15/25) |
| Runners CS | N/A |
| | |

SINGLE-GAME CAREER HIGHS

| Hits | N/A |
|------------------------|------------------------------------|
| Doubles | N/A |
| Triples | N/A |
| Home Runs | N/A |
| Total Bases | N/A |
| RBIs | N/A |
| Runs Scored | N/A |
| Walks | N/A |
| Hit By Pitch | N/A |
| Sacrifice Flies | N/A |
| Sac Hits | N/A |
| At Bats | N/A |
| Stolen Bases | N/A |
| Innings Pitched | 7.0, Three Times |
| Strikeouts | 13, Charlotte (02/07/25) |
| Batters Faced | 30, #21/22 Northwestern (02/14/25) |
| Putouts | N/A |
| Assists | 3, #23 Kentucky (03/15/25) |
| Runners CS | N/A |
| | |

JAYDEN HEAVENER

Pitcher / Utility · 5-6 · Freshman · L/L · HS · Pace, Fla. (Pace HS)

Complete bio

Freshman Season (2025)

- Ranks No. 5 in the SEC with 89 strikeouts and No. 3 with a .140 opposing batting average.
- Two-time SEC Freshman of the Week (Feb. 11,17).
- Threw a perfect game in her collegiate debut vs. Charlotte and had 13 strikeouts.
- First true left-handed pitcher in program history since 1997-2000.
- Led Pace High School to a 2024 Florida 6A State Championship Title.

2025 SEASON GAME-BY-GAME

| Date Opponent Feb 07 CHARLOTTE Feb 14 NORTHWESTERN Mar 15 KENTUCKY Mar 22 at Georgia Totals | Pos *p *p *p 4gs | AB 0 0 0 0 | R 0 0 0 0 | H 0 0 0 0 | RBI 0 0 0 0 | 2B 0 0 0 0 | 3B 0 0 0 0 | HR 0 0 0 0 | BB 0 0 0 0 | SB 0 0 0 0 | CS 0 0 0 0 | HBP 0 0 0 0 | SAC 0 0 0 0 | SF 0 0 0 0 | GDP 0 0 0 0 | K 0 0 0 0 | PO 0 0 0 0 | A 1 3 1 6 | E 0 1 0 | Avg .000 .000 .000 .000 .000 |
|--|------------------------------|------------------------|-----------------------|-----------------------|--------------------------------|------------------------|------------------------|------------------------|-------------------------------|-------------------------------|-------------------------------|-------------------------|--------------------------------|------------------------|-------------------------|------------------------------|------------------------|-----------------------|------------------|---|
|--|------------------------------|------------------------|-----------------------|-----------------------|--------------------------------|------------------------|------------------------|------------------------|-------------------------------|-------------------------------|-------------------------------|-------------------------|--------------------------------|------------------------|-------------------------|------------------------------|------------------------|-----------------------|------------------|---|

On base pct. .000 • Slugging pct. .000

| | | | #0 |) Jay | den | Heav | ener | - 12 a | ppear | ance | s (All | game | s) | | | | | | | |
|------------------|-----------------------------------|----|--------------------|----------------|---------------|---------|----------------|-----------------|----------------|-----------------|---------------|----------------|----------------|----------|-----------------|-----------------------|-------------------|---------|--------------------|------------|
| Date Feb 07 | Opponent CHARLOTTE | GŞ | IР 6.0 | н 0 | R 0 | er 0 | BB 0 | so 13 | 2B 0 | 3 B 0 | HR 0 | WP 0 | вк 0 | HBP 0 | IBB 0 | Score 8-0 | W-L 1-0 | Sv 0 | ERA 0.00 | NP 85 |
| Feb 14 Feb 15 | NORTHWESTERN VIRGINIA TECH | * | 7.0 7.0 | 4 | 1 | 1 | 5 | 12 5 | 0 | 0 | 0 | 1 | 0 | 1 | 0 | 7-1 7-2 | 2-0 3-0 | 0 | 0.54 | 136 109 |
| Feb 21 Feb 22 | SOUTHERN MISS SOUTHERN MISS | * | 2.1 3.2 | 0 | 0 5 | 05 | 0 | 5 | 0 | 0 | 0 | 0 | 0 | 0 | 0 | 9-3 12-5 | 3-0 3-0 | 1 | 0.94 2.15 | 32 97 |
| Feb 27 Feb 28 | at Cal State Fullerton vs Utah | * | 1.2 7.0 | 0 | 4 | 4 | 4 | 3 | 0 | 0 | 0 | 1 | 0 | 1 | 0 | 5-6 2-0 | 3-1 4-1 | 1 | 3.04 | 62 125 |
| Mar 07 Mar 08 | SOUTH ALABAMA MINNESOTA | * | 3.0 5.0 | 3 | 0 0 | 0 0 | 1 | 6 | 0 0 | 0 0 | 0 0 | 0 | 0 0 | 2 | 0 0 | 18-4 10-0 | 5-1 6-1 | 1 | 2.23 | 60 88 |
| Mar 11 Mar 15 | ULL KENTUCKY | * | 5.0 5.2 | 1 | 0 4 | 0 2 | 4 | 6 | Ŏ | Ŏ | 0 2 | 1 | Ő | 0 | Ŏ | 14-0 6-4 | 7-1 7-1 | 1 | 1.76 | 90 98 |
| Mar 22 Totals | at Georgia | * | <u>6.0</u> 59.1 | <u>2</u> 28 | 2 18 | 2 | 7 | <u>5</u> 89 | 1 | <u>0</u> | <u>0</u> 3 | | <u>0</u> | 1 | <u>0</u> | <u>10-2</u> 108-27 | <u>8-1</u> 8-1 | 1 | 1.89 | 110 |

HEAVENER'S CAREER STATS

| Year | avg | gp-gs | ab | r | h | 2b | 3b | hr | rbi | tb | slg% | bb | hbp | so | gdp | ob% | sf | sh | sb-att | | ро | а | е | fld% |
|-------|------|-------|-----|----|----|------|----|------|-----|----|------|----|-----|----|-----|------|----|----|--------|----|-----|----|-----|------|
| 2025 | .000 | 0-0 | 0 | 0 | 0 | 0 | 0 | 0 | 0 | 0 | .000 | 0 | 0 | 0 | 0 | .000 | 0 | 0 | 0-0 | | 0 | 6 | 1 | .857 |
| TOTAL | .000 | 0-0 | 0 | 0 | 0 | 0 | 0 | 0 | 0 | 0 | .000 | 0 | 0 | 0 | 0 | .000 | 0 | 0 | 0-0 | | 0 | 6 | 1 | .857 |
| | | | | | | | | | | | | | | | | | | | | | | | | |
| Year | era | w-l | арр | gs | cg | sho | sv | ip | h | 1 | r er | bb | SO | 2b | 3b | hr | | bf | bavg | wp | hbp | bk | sfa | sha |
| 2025 | 1 89 | 8-1 | 12 | 11 | 7 | 4/0 | 1 | 59.1 | 28 | 18 | 16 | 33 | 89 | 2 | 0 | 3 | 2 | 51 | .140 | 7 | 11 | 0 | 2 | 5 |
| 2020 | 1.00 | • • | | | | ., • | | | | | | | | | | | | | | | | | | |



SYDNEY PETERSON

Infield · 5-5 · Redshirt Junior · R/R · 1L · Stockton, Calif. (Franklin HS)

SINGLE-GAME SEASON HIGHS

| Hits | 1, Charlotte (02/08/25) |
|-----------------|----------------------------|
| Doubles | N/A |
| Triples | N/A |
| Home Runs | N/A |
| Total Bases | 1, Charlotte (02/08/25) |
| RBIs | 1, Charlotte (02/08/25) |
| Runs Scored | 1, ULL (03/11/25) |
| Walks | 2, ULL (03/11/25) |
| Hit By Pitch | 1, #23 Kentucky (03/15/25) |
| Sacrifice Flies | N/A |
| Sac Hits | N/A |
| At Bats | 1, Three Times |
| Stolen Bases | N/A |
| Putouts | N/A |
| Assists | N/A |
| | |

Complete bio

Redshirt Junior Season (2025)

- Appeared in three games in 2024 after missing 2023 season due to a shoulder injury.
- Played in 54 of 57 games in 2022, including 50 starts at the second base position.
- Enters 2025 with 16 hits, four doubles, a home run, four RBI and 19 walks in her career.
- Has a .958 fielding percentage with 92 putouts and 91 assists.

2025 SEASON GAME-BY-GAME

| Date | Opponent | Pos | AB | R | н | RBI | 2B | 3B | HR | BB | SB | CS | HBP | SAC | SF | GDP | к | PO | Α | Е | Avg |
|--------|------------|-----|----|---|---|-----|----|----|----|----|----|----|-----|-----|----|-----|---|----|---|---|-------|
| Feb 08 | CHARLOTTE | ph | 1 | 0 | 1 | 1 | 0 | 0 | 0 | 0 | 0 | 0 | 0 | 0 | 0 | 0 | 0 | 0 | 0 | 0 | 1.00Ō |
| Mar 11 | ULL | *ḋh | 1 | 1 | 0 | 0 | 0 | 0 | 0 | 2 | 0 | 0 | 0 | 0 | 0 | 0 | 0 | 0 | 0 | 0 | .500 |
| Mar 15 | KENTUCKY | ph | 0 | 0 | 0 | 0 | 0 | 0 | 0 | 0 | 0 | 0 | 1 | 0 | 0 | 0 | 0 | 0 | 0 | 0 | .500 |
| Mar 16 | KENTUCKY | ph | 1 | 0 | 0 | 0 | 0 | 0 | 0 | 0 | 0 | 0 | 0 | 0 | 0 | 0 | 0 | 0 | 0 | 0 | .333 |
| Mar 22 | at Georgia | ph | 0 | 0 | 0 | 0 | 0 | 0 | 0 | 1 | 0 | 0 | 0 | 0 | 0 | 0 | 0 | 0 | 0 | 0 | .333 |
| Totals | | 1gs | 3 | 1 | 1 | 1 | 0 | 0 | 0 | 3 | 0 | 0 | 1 | 0 | 0 | 0 | 0 | 0 | 0 | 0 | .333 |

On base pct. .714 • Slugging pct. .333

SINGLE-GAME CAREER HIGHS Hita 2 at #14 Georgia (04/22/22)

| HITS | 2 at #14 Georgia (04/22/22) |
|-----------------|------------------------------|
| Doubles | 1, Four Times |
| Triples | N/A |
| Home Runs | 1 at #14 Georgia (04/22/22) |
| Total Bases | 6 at #14 Georgia (04/22/22) |
| RBIs | 1, Five Times |
| Runs Scored | 2, Louisiana Tech (03/06/22) |
| | Drake (02/25/22) |
| Walks | 3 at #14 Georgia (04/22/22) |
| Hit By Pitch | 2, South Alabama (02/12/22) |
| Sacrifice Flies | N/A |
| Sac Hits | 1, Four Times |
| At Bats | 4 at #14 Georgia (04/22/22) |
| Stolen Bases | 1, Three Times |
| Putouts | 5, Three Times |
| Assists | 6, #8 Kentucky (04/02/22) |
| | |

| PETERSON'S CAREER STATS | | | | | | | | | | | | | | | | | | | | | | | |
|-------------------------|------|-------|----|----|----|----|----|----|-----|----|------|----|-----|----|-----|------|----|----|--------|----|----|---|------|
| Year | avg | gp-gs | ab | r | h | 2b | 3b | hr | rbi | tb | slg% | bb | hbp | so | gdp | ob% | sf | sh | sb-att | ро | а | е | fld% |
| 2022 | .213 | 54-50 | 75 | 15 | 16 | 4 | 0 | 1 | 3 | 23 | .307 | 17 | 8 | 14 | 1 | .410 | 0 | 4 | 3-4 | 92 | 91 | 8 | .958 |
| 2024 | .000 | 3-0 | 1 | 1 | 0 | 0 | 0 | 0 | 1 | 0 | .000 | 2 | 0 | 0 | 0 | .667 | 0 | 0 | 0-0 | 0 | 0 | 0 | .000 |
| 2025 | .333 | 5-1 | 3 | 1 | 1 | 0 | 0 | 0 | 1 | 1 | .333 | 3 | 1 | 0 | 0 | .714 | 0 | 0 | 0-0 | 0 | 0 | 0 | .000 |
| TOTAL | .215 | 62-51 | 79 | 17 | 17 | 4 | 0 | 1 | 5 | 24 | .304 | 22 | 9 | 14 | 1 | .436 | 0 | 4 | 3-4 | 92 | 91 | 8 | .958 |



MADDOX MCKEE



Utility • 5-4 • Sophomore • L/R • 1L • Montgomery, Texas (Lake Creek HS)

SINGLE-GAME SEASON HIGHS

| Hits 3 | , Central Arkansas (02/07/25) |
|-----------------|------------------------------------|
| Doubles 1, #2 | 1/22 Northwestern (02/14/25) |
| Triples | N/A |
| Home Runs | N/A |
| Total Bases 3 | , Central Arkansas (02/07/25) |
| RBIs | 2, Charlotte (02/07/25) |
| Runs Scored | 2, #17/18 Virginia Tech (02/16/25) |
| | Central Arkansas (02/07/25) |
| Walks | 1, Nine Times |
| Hit By Pitch 2 | , Southeastern La. (02/09/25) |
| Sacrifice Flies | 1, Charlotte (02/07/25) |
| Sac Hits 1, #2 | 1/22 Northwestern (02/14/25) |
| At Bats | 4, Southern Miss (02/22/25) |
| Stolen Bases | 1, Five Times |
| Putouts 3 | , Southeastern La. (02/09/25) |
| | |
| Assists 5 | , Southeastern La. (02/09/25) |

SINGLE-GAME CAREER HIGHS

| Hits | 3, Central Arkansas (02/07/25) |
|----------------|--------------------------------|
| | at Nicholls (03/26/24) |
| Doubles | 1, Three Times |
| Triples | N/A |
| Home Runs | N/A |
| Total Bases | 4, at Nicholls (03/26/24) |
| RBIs | 2, Charlotte (02/07/25) |
| | at Nicholls (03/26/24) |
| Runs Scored | 2, Five Times |
| Walks | 2, #11/12 Texas A&M (03/30/24) |
| Hit By Pitch | 2, Southeastern La. (02/09/25) |
| Sacrifice Flie | es 1, Three Times |
| Sac Hits 1, | #21/22 Northwestern (02/14/25) |
| At Bats | 4, Southern Miss (02/22/25) |
| | at #10 Florida (04/08/24) |
| Stolen Bases | s 1, Six Times |
| Putouts | 3, Southeastern La. (02/09/25) |
| | at #21/23 Kentucky (03/08/24) |
| Assists | 5, Southeastern La. (02/09/25) |
| | |

Complete bio

Sophomore Season (2025)

- Batted .364 and had four hits and three RBI during 2025 season-opening weekend.
- Is 5-for-5 in stolen bases this season.
- Made 17 starts and appeared in 32 games with a .237 batting average with 14 hits, 11 runs and 7 RBI. in 2024.
- · Is a two-time Texas State Champion (2022-2023).

| | 2025 SEASON GAME-BY-GAME | | | | | | | | | | | | | | | | | | | | |
|--|---|--|-----------------------------------|--|---|--|---|---|---|---|--|---|---|--|---|--|---------------------------------|---|---|--|--|
| Date Feb 07 Feb 08 Feb 08 Feb 09 Feb 14 Feb 15 Feb 15 Feb 16 Feb 21 Feb 22 Feb 22 Feb 22 Feb 22 Feb 22 Feb 22 Feb 23 Mar 07 Mar 07 Mar 14 | Opponent CHARLOTTE CENTRAL ARK CHARLOTTE CENTRAL ARK SOUTHEASTERN LA UT ARLINGTON NORTHWESTERN NORTHWESTERN NORTHWESTERN VIRGINIA TECH VIRGINIA TECH PENN ST SOUTHERN MISS SOUTHERN MISS SOUTHERN MISS NICHOLLS at Cal State Fullerton vs Notre Dame SOUTH ALABAMA SOUTH ALABAMA ULL | Pos *2b *dh *2b *of/dh *2b *2b *2b *2b *dh *dh *dh *dh ph/2b ph ph ph *dh | AB 33131222333223422021111 | R 1 2 1 0 0 0 1 0 0 2 1 0 0 1 1 0 0 1 1 0 0 0 0 | H 1 3 0 0 0 0 1 1 0 1 1 0 1 1 0 0 0 0 0 0 | RBI 2 0 0 1 0 0 0 0 0 0 0 0 0 0 0 0 0 0 0 0 | 2B 0 0 0 0 0 0 0 0 0 0 0 0 0 0 0 0 0 0 0 | 3B 0 0 0 0 0 0 0 0 0 0 0 0 0 0 0 0 0 0 0 | HR 000000000000000000000000000000000000 | BB 0 0 1 0 1 0 1 1 0 0 1 1 0 0 0 1 1 1 0 0 0 | SB 00 00 10 10 10 00 11 00 11 00 00 00 00 | - | | SAC 0 0 0 0 0 0 0 0 0 0 0 0 0 0 0 0 0 0 0 | | GDP 0 0 0 0 0 0 0 0 0 0 0 0 0 0 0 0 0 0 0 | K 0000010111000001001001 | PO 1 0 1 1 3 0 1 1 1 3 0 0 0 2 2 0 0 0 0 0 0 0 0 0 0 0 0 0 0 | A 0 1 0 5 1 0 1 0 0 2 0 0 0 1 0 0 0 0 0 0 0 0 0 0 | E 0 0 0 0 0 0 0 0 0 0 0 0 0 0 0 0 0 0 0 | Avg 333 667 571 400 368 333 333 333 333 333 333 286 292 276 270 276 270 270 270 270 256 250 254 238 244 238 254 254 254 |
| <u>Mar 15</u> Totals | KENTUCKY | 17gs | 44 | 12 | 10 | 5 | 1 | 0 | 0 | 9 | 5 | 0 | 3 | 1 | 1 | Ö | 7 | 12 | 11 | 1 | . <u>227</u> .227 |

On base pct. .386 • Slugging pct. .250

MCKEE'S CAREER STATS

| Year | avg | gp-gs | ab | r | h | 2b | 3b | hr | rbi | tb | slg% | bb | hbp | S 0 | gdp | ob% | sf | sh | sb-att | ро | а | е | fld% |
|-------|------|-------|-----|----|----|----|----|----|-----|----|------|----|-----|------------|-----|------|----|----|--------|----|----|---|------|
| 2024 | .237 | 32-17 | 59 | 11 | 14 | 2 | 0 | 0 | 7 | 16 | .271 | 5 | 1 | 7 | 0 | .299 | 2 | 0 | 1-2 | 13 | 20 | 5 | .868 |
| 2025 | .227 | 21-17 | 44 | 12 | 10 | 1 | 0 | 0 | 5 | 11 | .250 | 9 | 3 | 7 | 0 | .386 | 1 | 1 | 5-5 | 12 | 11 | 1 | .958 |
| TOTAL | .233 | 53-34 | 103 | 23 | 24 | 3 | 0 | 0 | 12 | 27 | .262 | 14 | 4 | 14 | 0 | .339 | 3 | 1 | 6-7 | 25 | 31 | 6 | .903 |



MAIA TOWNSEND

Outfield • 5-9 • Junior • L/R • 2L • Morris, Ala. (Mortimer Jordan HS)

SINGLE-GAME SEASON HIGHS

| Hits | N/A |
|-----------------|------------------------------|
| Doubles | N/A |
| Triples | N/A |
| Home Runs | N/A |
| Total Bases | N/A |
| RBIs | N/A |
| Runs Scored | 1, Three Times |
| Walks | N/A |
| Hit By Pitch | N/A |
| Sacrifice Flies | N/A |
| Sac Hits | N/A |
| At Bats | 1, vs. Notre Dame (02/28/25) |
| | Southern Miss (02/21/25) |
| Stolen Bases | N/A |
| Putouts | 1, Charlotte (02/08/25) |
| Assists | N/A |
| | |

SINGLE-GAME CAREER HIGHS

| Hits | 1, A&M-Corpus Christi (02/24/23) |
|--------------------|----------------------------------|
| Doubles | N/A |
| Triples | N/A |
| Home Runs | N/A |
| Total Bases | 1, A&M-Corpus Christi (02/24/23) |
| RBIs | 1, NC State (03/31/23) |
| Runs Score | d 1, 20 Times |
| Walks | 1, NC State (03/31/23) |
| Hit By Pitch | N/A |
| Sacrifice Fli | es N/A |
| Sac Hits | N/A |
| At Bats 2 | 2, A&M-Corpus Christi (02/25/23) |
| | A&M-Corpus Christi (02/24/23) |
| Stolen Base | es 1, Five Times |
| Putouts | 1, Charlotte (02/08/25) |
| | A&M-Corpus Christi (02/25/23) |
| Assists | N/A |
| | |

Complete bio

Junior Season (2025)

- Has scored three runs this season.
- Appeared in 28 games in 2024 where she scored 10 runs and was 2-for-3 in stolen bases.
 - Scored first career run against New Mexico as a pinch runner in 2023.
- Daughter of Marla Townsend who was a college softball coach at UAB for 18 seasons from 1998-2017.

2024 SEASON GAME-BY-GAME

| Date Feb 08 | Opponent CHARLOTTE | Pos pr/of | AB 0 | R 1 | н 0 | RBI 0 | 2B | 3B 0 | HR 0 | BB 0 | SB 0 | cs 0 | НВР 0 | SAC | SF 0 | GDP 0 | к 0 | РО 1 | A 0 | Е 0 | Avg .000 |
|----------------|------------------------|--------------|----------------|---------------|--------|----------|-----------|---------|---------|----------------|----------------|---------|-----------------|-----|---------|----------|---------------|----------------|---------------|--------|-------------|
| Feb 14 | UT ARLINGTON | of | Ō | 1 | Õ | Õ | Ō | Ō | Õ | Ō | Ō | Ō | Ō | Ō | Ō | Õ | Õ | Ó | Õ | Õ | .000 |
| Feb 14 | NORTHWESTERN | pr/of | 0 | 0 | 0 | 0 | 0 | 0 | 0 | 0 | 0 | 0 | 0 | 0 | 0 | 0 | 0 | 0 | 0 | 0 | .000 |
| Feb 21 | PENN ST | of | 0 | 0 | 0 | 0 | 0 | 0 | 0 | 0 | 0 | 0 | 0 | 0 | 0 | 0 | 0 | 0 | 0 | 0 | .000 |
| Feb 21 | SOUTHERN MISS | ph | 1 | 0 | 0 | 0 | 0 | 0 | 0 | 0 | 0 | 1 | 0 | 0 | 0 | 0 | 0 | 0 | 0 | 0 | .000 |
| Feb 22 | NICHOLLS | of | 0 | 0 | 0 | 0 | 0 | 0 | 0 | 0 | 0 | 0 | 0 | 0 | 0 | 0 | 0 | 0 | 0 | 0 | .000 |
| Feb 27 | at Cal State Fullerton | pr | 0 | 0 | 0 | 0 | 0 | 0 | 0 | 0 | 0 | 0 | 0 | 0 | 0 | 0 | 0 | 0 | 0 | 0 | .000 |
| Feb 28 | vs Notre Dame | of | 1 | 0 | 0 | 0 | 0 | 0 | 0 | 0 | 0 | 0 | 0 | 0 | 0 | 0 | 0 | 0 | 0 | 0 | .000 |
| Mar 01 | vs Weber St. | pr/of | 0 | 0 | 0 | 0 | 0 | 0 | 0 | 0 | 0 | 0 | 0 | 0 | 0 | 0 | 0 | 0 | 0 | 0 | .000 |
| Mar 07 | SOUTH ALABAMA | pr | 0 | 0 | 0 | 0 | 0 | 0 | 0 | 0 | 0 | 0 | 0 | 0 | 0 | 0 | 0 | 0 | 0 | 0 | .000 |
| Mar 07 | SOUTH ALABAMA | pr/of | 0 | 1 | 0 | 0 | 0 | 0 | 0 | 0 | 0 | 0 | 0 | 0 | 0 | 0 | 0 | 0 | 0 | 0 | .000 |
| Mar 09 | MINNESOTA | pr | 0 | 0 | 0 | 0 | 0 | 0 | 0 | 0 | 0 | 0 | 0 | 0 | 0 | 0 | 0 | 0 | 0 | 0 | .000 |
| Totals | | Ögs | 2 | 3 | 0 | 0 | 0 | 0 | 0 | 0 | 0 | 1 | 0 | 0 | 0 | 0 | 0 | 1 | 0 | 0 | .000 |

On base pct. .000 • Slugging pct. .000

| | TOWNSEND 5 CAREER STATS | | | | | | | | | | | | | | | | | | | | | | |
|-------|-------------------------|-------|----|----|---|----|----|----|-----|----|------|----|-----|----|-----|------|----|----|--------|----|---|---|-------|
| Year | avg | gp-gs | ab | r | h | 2b | 3b | hr | rbi | tb | slg% | bb | hbp | SO | gdp | ob% | sf | sh | sb-att | ро | а | е | fld% |
| 2023 | .200 | 25-0 | 5 | 7 | 1 | 0 | 0 | 0 | 1 | 1 | .200 | 1 | 0 | 2 | 0 | .333 | 0 | 0 | 3-3 | 1 | 0 | 0 | 1.000 |
| 2024 | .000 | 28-0 | 1 | 10 | 0 | 0 | 0 | 0 | 0 | 0 | .000 | 0 | 0 | 1 | 0 | .000 | 0 | 0 | 2-3 | 0 | 0 | 0 | .000 |
| 2025 | .000 | 12-0 | 2 | 3 | 0 | 0 | 0 | 0 | 0 | 0 | .000 | 0 | 0 | 0 | 0 | .000 | 0 | 0 | 0-1 | 1 | 0 | 0 | 1.000 |
| TOTAL | .125 | 65-0 | 8 | 20 | 1 | 0 | 0 | 0 | 1 | 1 | .125 | 1 | 0 | 3 | 0 | .222 | 0 | 0 | 5-7 | 2 | 0 | 0 | 1.000 |

TOWNSEND'S CAREER STATS



MCKENZIE REDOUTEY

$Outfield \cdot 5 - 6 \cdot Senior \cdot L/L \cdot 3L \cdot Franklin, N.C. \text{ (Franklin HS)}$

SINGLE-GAME SEASON HIGHS

| Hits | 3, ULL (03/11/25) |
|-----------------|---------------------------------|
| # | 21/22 Northwestern (02/14/25) |
| Doubles | 1, 10 Times |
| Triples 1, | #17/18 Virginia Tech (02/15/25) |
| Home Runs | 1, Southern Miss (02/21/25) |
| Total Bases | 6, Southern Miss (02/21/25) |
| RBIs | 3, Four Times |
| Runs Scored | 3, Southern Miss (02/22/25) |
| Walks | 2, Three Times |
| Hit By Pitch | 1, #23 Kentucky (03/15/25) |
| | Minnesota (03/09/25) |
| Sacrifice Flies | 1, Three Times |
| Sac Hits | N/A |
| At Bats | 5, Southern Miss (02/22/25) |
| Stolen Bases | 1, South Alabama (03/07/25) |
| | Southeastern La. (02/09/25) |
| Putouts 3, | #17/18 Virginia Tech (02/15/25) |
| # | 21/22 Northwestern (02/14/25) |
| Assists | 1, Minnesota (03/09/25) |
| | |

SINGLE-GAME CAREER HIGHS

| Hits | 3, Six Times |
|--------------------|---------------------------------|
| Doubles | 2, Houston (02/24/24) |
| Triples | 1, Five Times |
| Home Runs | 2, at Louisiana Tech (02/21/23) |
| Total Bases | 8, at Louisiana Tech (02/21/23) |
| RBIs | 4, at #16 Alabama (04/29/23) |
| Runs Scored | 3, Three Times |
| Walks | 2, 13 Times |
| Hit By Pitch | 1, 13 Times |
| Sacrifice Flies | s 1, Seven Times |
| Sac Hits | 1, Five Times |
| At Bats | 6, vs. #20 Alabama (05/08/24) |
| Stolen Bases | 1, Seven Times |
| Putouts | 6 vs. Oklahoma St. (02/18/22) |
| Assists | 2, Mississippi St. (04/22/23) |
| | |

Complete bio

Senior Season (2025)

- Ranks No. 7 in SEC with 10 doubles.
- One of four Tigers with double-digit extra-base hits this season.
- Batted .303 in 2024, marking her second consecutive season with a batting average over .300.
- Recorded a 1.000 fielding percentage from the outfield in 2024 with 49 putouts and five assists.
- Hit a career-high two home runs at Louisiana Tech on Feb. 22, 2023.
- Is a 2023 All-SEC First Team and SEC All-Defensive Team selection.

| | | 20 |)25 | 5 5 | SE/ | 4 S | 0 | 1 | GΑ | M | E- | ΒY | ′-C | βA | Μ | Е | | | | | |
|------------------|---------------------------|------------|----------------|---------------|-----|------------|----|---------|---------|----------------|----------------|-------------|-------|-----|---------|----------|---------------|----------------|---------------|--------|--------------|
| Date Feb 07 | Opponent CHARLOTTE | Pos *of | AB 4 | R 0 | H | RBI 0 | 2B | 3B 0 | HR 0 | BB 0 | SB 0 | cs 1 | HBP : | SAC | SF 0 | GDP 0 | к 0 | PO 0 | A 0 | E 0 | Avg .000 |
| Feb 07 | CENTRAL ARK | *of | 3 | Ĭ | Ĭ | ŏ | Ĭ | ŏ | ŏ | ŏ | ŏ | Ŏ | ŏ | ŏ | Ŏ | ŏ | ŏ | ŏ | ŏ | Ő | .143 |
| Feb 08 | CHARLOTTE | *of | 2 | Ó | Ó | Ō | Ó | Õ | Õ | Õ | Õ | Õ | Õ | Õ | Õ | Ō | 1 | Ō | Õ | Õ | .111 |
| Feb 08 | CENTRAL ARK | *of | 2 | 0 | 1 | 0 | 0 | 0 | 0 | 1 | 0 | 0 | 0 | 0 | 0 | 0 | 0 | 2 | 0 | 0 | .182 |
| Feb 09 | SOUTHEASTERN LA | *of | 1 | 0 | 0 | 1 | 0 | 0 | 0 | 1 | 1 | 0 | 0 | 0 | 1 | 0 | 0 | 0 | 0 | 0 | .167 |
| Feb 14 | UT ARLINGTON | *of | 3 | 0 | 1 | 1 | 0 | 0 | 0 | 0 | 0 | 0 | 0 | 0 | 0 | 0 | 0 | 1 | 0 | 0 | .200 |
| Feb 14 | NORTHWESTERN | *of | 4 | 0 | 3 | 3 | 1 | 0 | 0 | 0 | 0 | 0 | 0 | 0 | 0 | 0 | 0 | 3 | 0 | 0 | .316 |
| Feb 15 | NORTHWESTERN | *of | 2 | Q | 1 | 3 | 1 | Q | 0 | 0 | 0 | 0 | 0 | Q | 1 | Q | Q | Q | 0 | 0 | .333 |
| Feb 15 | VIRGINIA TECH | *of | 4 | 1 | 2 | 0 | 0 | 1 | 0 | Q | 0 | 0 | 0 | 0 | 0 | 0 | 0 | 3 | 0 | 0 | .360 |
| Feb 16 | VIRGINIA TECH | *of | 3 | 0 | 1 | Q | Q | 0 | 0 | 1 | 0 | 0 | 0 | 0 | 0 | 0 | 0 | Q | 0 | 0 | .357 |
| Feb 21 | PENN ST | *of | 3 | 0 | 1 | 2 | 1 | 0 | Q | Q | 0 | 0 | 0 | 0 | 0 | 0 | 0 | 0 | 0 | 0 | .355 |
| Feb 21 | SOUTHERN MISS | *of | 2 | 3 | 2 | 3 | 1 | 0 | 1 | 1 | 0 | 0 | 0 | 0 | 0 | 0 | 0 | 0 | 0 | 0 | .394 |
| Feb 22 Feb 22 | SOUTHERN MISS NICHOLLS | *of *of | 5 | 0 | 2 | 3 | 1 | 0 | 0 | 0 | 0 | 0 | 0 | 0 | 0 | 0 | 0 | 0 | 0 | 0 | .395 .390 |
| | VS UCLA | *of | 3 | 0 | 0 | 0 | 0 | 0 | 0 | 0 | 0 | 0 | 0 | 0 | 0 | 0 | 0 | 0 | 0 | 0 | .390 |
| Feb 27 Feb 27 | at Cal State Fullerton | *of | 4 | 0 | 0 | 0 | 0 | 0 | Ő | 0 | 0 | 0 | 0 | 0 | Ő | Ő | 0 | 0 | Ő | 0 | .304 |
| Feb 27 Feb 28 | vs Utah | *of | 4 | 1 | 1 | 1 | 1 | ŏ | ő | 0 | ő | ŏ | ŏ | 0 | ő | ŏ | ŏ | 1 | 0 | ő | .333 |
| Feb 28 | vs Notre Dame | *of | 3 | 1 | ó | 1 | 6 | ŏ | ŏ | 1 | ŏ | ŏ | ŏ | 0 | ŏ | ŏ | 1 | 6 | ŏ | ŏ | .315 |
| Mar 01 | vs Weber St. | *of | 2 | 1 | ŏ | 6 | Ň | ŏ | ŏ | - 1 | ő | ŏ | ŏ | ő | ő | ŏ | ó | ŏ | ő | ŏ | .304 |
| Mar 05 | ULM | *of | 2 | ò | ŏ | ň | ň | ŏ | ŏ | 1 | ŏ | ň | ŏ | ň | ŏ | ŏ | ŏ | ň | ŏ | ŏ | .293 |
| Mar 07 | SOUTH ALABAMA | *of | 2 | ŏ | ĭ | ŏ | ŏ | ŏ | ŏ | 1 | ĭ | ŏ | ŏ | ŏ | ŏ | ŏ | ŏ | 1 | ŏ | ŏ | .300 |
| Mar 07 | SOUTH ALABAMA | *of | 2 | 2 | 1 | ž | ĭ | ŏ | ŏ | 2 | Ó | ŏ | ŏ | ŏ | ŏ | ŏ | ŏ | Ó | ŏ | ŏ | .306 |
| Mar 08 | MINNESOTA | *of | 2 | ī | ò | ō | Ó | ŏ | ŏ | 1 | ŏ | ŏ | ŏ | ŏ | ŏ | ŏ | ŏ | 1 | ŏ | ŏ | .297 |
| Mar 09 | MINNESOTA | *of | 2 | 1 | 1 | 2 | Õ | Ō | Õ | Ó | Õ | Õ | 1 | Õ | Õ | Ō | Ō | Ó | 1 | Õ | .303 |
| Mar 11 | ULL | *of | 3 | 3 | 3 | Ō | Õ | Õ | Õ | Õ | Õ | Õ | Ó | Õ | Õ | Õ | Õ | Õ | Ó | Õ | .333 |
| Mar 14 | KENTUCKY | *of | 3 | Ó | 1 | 2 | 1 | 0 | Ó | Ó | 0 | 0 | 0 | Ó | 0 | Ó | 0 | 0 | 0 | Ó | .333 |
| Mar 15 | KENTUCKY | *of | 3 | 1 | 2 | 0 | 0 | 0 | 0 | 0 | 0 | 0 | 1 | 0 | 0 | 0 | 0 | 2 | 0 | 0 | .347 |
| Mar 16 | KENTUCKY | *of | 2 | 0 | 0 | 0 | 0 | 0 | 0 | 2 | 0 | 0 | 0 | 0 | 0 | 0 | 0 | 0 | 0 | 0 | .338 |
| Mar 21 | at Georgia | *of | 3 | 0 | 0 | 0 | 0 | Q | 0 | 0 | 0 | 0 | 0 | 0 | 0 | Q | 2 | 0 | 0 | 0 | .325 |
| Mar 22 | at Georgia | *of | 1 | 2 | 1 | 1 | 0 | 0 | 0 | 2 | 0 | 0 | 0 | 0 | 1 | 0 | 0 | 2 | 0 | 0 | .333 |
| Mar 23 | at Georgia | *of | 3 | 0 | 1 | 1 | 0 | 0 | 0 | 0 | 0 | 0 | 0 | 0 | 0 | 0 | Q | 0 | 0 | 0 | .333 |
| Totals | | 31gs | 84 | 18 | 28 | 27 | 10 | 1 | 1 | 15 | 2 | 0 | 2 | 0 | 3 | 0 | 4 | 16 | 1 | 0 | .333 |

On base pct. .433 • Slugging pct. .512

| | | | | | RE | 200 | ΙΤΕ | Y'S | CA | REE | R ST | A | S | | | | | | | | | | |
|-------|------|---------|-----|-----|-----|-----|-----|-----|-----|-----|------|----------|-----|----|-----|------|----|----|--------|-----|----|---|-------|
| Year | avg | gp-gs | ab | r | h | 2b | 3b | hr | rbi | tb | slg% | bb | hbp | so | gdp | ob% | sf | sh | sb-att | ро | а | e | fld% |
| 2022 | .242 | 48-35 | 91 | 22 | 22 | 11 | 0 | 3 | 19 | 42 | .462 | 26 | 2 | 21 | 0 | .417 | 1 | 2 | 1-1 | 32 | 1 | 3 | .917 |
| 2023 | .306 | 59-59 | 157 | 31 | 48 | 11 | 3 | 6 | 35 | 83 | .529 | 16 | 3 | 33 | 1 | .376 | 2 | 1 | 3-3 | 56 | 4 | 1 | .984 |
| 2024 | .303 | 61-61 | 175 | 40 | 53 | 9 | 1 | 5 | 18 | 79 | .451 | 25 | 6 | 23 | 2 | .406 | 1 | 2 | 1-1 | 49 | 5 | 0 | 1.000 |
| 2025 | .333 | 31-31 | 84 | 18 | 28 | 10 | 1 | 1 | 27 | 43 | .512 | 15 | 2 | 4 | 0 | .433 | 3 | 0 | 2-2 | 16 | 1 | 0 | 1.000 |
| TOTAL | .298 | 199-186 | 507 | 111 | 151 | 41 | 5 | 15 | 99 | 247 | .487 | 82 | 13 | 81 | 3 | .404 | 7 | 5 | 7-7 | 153 | 11 | 4 | .976 |



ASHLEY VALLEJO



Pitcher · 5-8 · Redshirt Senior · R/R · TR · New Waverly, Texas (McNeese)

SINGLE-GAME SEASON HIGHS

| Innings Pitchec | 5.0, Nicholls (02/22/25) |
|-----------------|-----------------------------|
| | Central Arkansas (02/08/25) |
| Strikeouts | 4, Weber State (03/01/25) |
| Batters Faced | 23. Nicholls (02/22/25) |
| Putouts | N/A |
| Assists | 1, Nicholls (02/22/25) |
| | Central Arkansas (02/08/25) |
| Runners CS | N/A |

SINGLE-GAME CAREER HIGHS

| Innings Pitc | hed 7.2, vs. Minnesota (05/09/23)* |
|--------------|-------------------------------------|
| Strikeouts | 14, Northwestern St. (04/07/23)* |
| Batters Fac | ed 32, vs. Southeastern (05/11/23)* |
| | vs. Northwestern St. (05/11/22)* |
| Putouts | 1, 11 Times* |
| Assists | 5, vs. LSU (04/19/22)* |
| Runners CS | 2, vs. Sam Houston St. (02/24/22)* |

* Includes games played at McNeese

Complete bio

Redshirt Senior Season (2025)

- Tossed a combined shutout in first apperance as an LSU Tiger.
- Threw a season-high four strikeouts in relief against Weber State (March 1).
- · Helped McNeese win three consecutive Southland Conference (SLC) regular season titles (2021-2023).
 - Named the 2022 SLC Pitcher of the Year and a two-time All-SLC selection,
 - Reached the NCAA Super Regionals in 2023, but missed 2024 season due to injury.

2025 SEASON GAME-BY-GAME

| Date Feb 08 | Opponent CENTRAL ARK | Pos *n | AB | R | H | RBI | 2B | 3B | HR | BB | SB | cs | HBP | SAC | SF | GDP | ĸ | PO | A 1 | E | Avg .000 |
|----------------|-------------------------|-----------|----|----------|---|-----|----|----------|----|----------|----|----|-----|-----|----------|-----|----------|-----------|---------------|---|-------------|
| | NICHOLLS | *p 2gs | 0 | 0 | 0 | 0 | 0 | <u>0</u> | 0 | <u>0</u> | 0 | 0 | 0 | 0 | <u>0</u> | 0 | <u>0</u> | 0 | 1 | 0 | .000 |

On base pct. .000 • Slugging pct. .000

#5 Ashley Vallejo - 4 appearances (All games)

| Date Feb 08 Feb 22 Mar 01 Mar 07 | Opponent CENTRAL ARK NICHOLLS vs Weber St. SOUTH ALABAMA | GS * | IP 5.0 5.0 3.0 2.0 | н 2 7 1 5 | R 0 2 0 4 | ER 0 2 0 4 | BB 0 1 0 | SO 2 1 4 | 2B 1 1 0 | 3B 0 0 0 | HR 0 0 1 | WP 0 0 0 | ВК 0 0 | HBP 0 0 0 | IBB 0 0 0 | Score 6-0 12-2 9-1 18-4 | W-L 1-0 2-0 2-0 2-0 | Sv 0 0 0 | ERA 0.00 1.40 1.08 2.80 | NP 69 74 35 47 | |
|--|--|---------|--------------------------------|-----------------------|-----------------------|------------------------|--------------------------|--------------------------|-------------------|-------------------|-------------------|--------------------------|---------------------|--------------------|---------------------------|-------------------------------------|--|-------------------|-------------------------------------|----------------------------|--|
| Totals | 000 III ALADAMA | 2 | 15.0 | 15 | 6 | 6 | 2 | 8 | Ž | Ŏ | 1 | ŏ | Ŏ | ŏ | Ŏ | 45-7 | 2-0 | Ŏ | 2.80 | - | |

| | | | VAL | LEJ(|)'S C | ARE | ER S | TAT | 'S (/ | | MCN | IEE | SE) | | | | | | | | | |
|-------|------|------|-------|-------|-------|------|------|------|-------|------|------|-----|-----|-----|-----|----|------|-----|-----|----|-----|---|
| Year | | era | w-l | ар | p gs | cg | sho | 5 | SV | | ір | | h | r | е | r | bb | SO | | | | |
| 2021 | | 2.86 | 7-7 | 2 | 6 10 | 3 | 1/0 | | 0 | | 90.2 | | 83 | 42 | 37 | 7 | 43 | 71 | | | | |
| 2022 | | 2.32 | 18-8 | 4 | 1 24 | 17 | 8/0 | | 1 | 1 | 68.2 | 1 | 39 | 71 | 56 | 3 | 43 | 121 | | | | |
| 2023 | | 2.25 | 19-9 | 3 | 2 25 | 13 | 7/2 | | 1 | 1 | 52.1 | 1 | 18 | 55 | 49 |) | 55 | 112 | | | | |
| 2024 | | 4.20 | 1-0 | | 1 1 | 1 | 0/0 | | 0 | | 5.0 | | 5 | 3 | 3 | 3 | 1 | 2 | | | | |
| TOTAL | | 2.44 | 45-24 | 4 10 | 0 60 | 34 | 16/2 | | 2 | 4 | 16.2 | 3 | 45 | 171 | 145 | 5 | 142 | 306 | | | | |
| | | | V | ALLI | EJO' | S CA | REE | R ST | ΆΤ | S (A | T L | SU |) | | | | | | | | | |
| ear | era | w-l | app g | ıs cg | sho | sv | ip | h | r | er | bb | so | 2b | 3b | hr | bf | bavg | wp | hbp | bk | sfa | s |
| 025 | 2.80 | 2-0 | 4 | 2 1 | 0/1 | 0 | 15.0 | 15 | 6 | 6 | 2 | 8 | 2 | 0 | 1 | 63 | .246 | 0 | 0 | 0 | 0 | |
| OTAL | 2.80 | 2-0 | 4 | 2 1 | 0/1 | 0 | 15.0 | 15 | 6 | 6 | 2 | 8 | 2 | 0 | 1 | 63 | .246 | 0 | 0 | 0 | 0 | |



ABIGAIL SAVOY



Infield • 5-8 • Junior • L/L • 2L • Branch, La. (Notre Dame HS)

SINGLE-GAME SEASON HIGHS

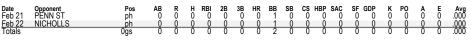
| Hits | N/A |
|---|--|
| Doubles | N/A |
| Triples | N/A |
| Home Runs | N/A |
| Total Bases | N/A |
| RBIs | N/A |
| Runs Scored | N/A |
| Walks | 1, Penn State (02/21/25) |
| | Nicholls (02/22/25) |
| Hit By Pitch | N/A |
| Sacrifice Flies | N/A |
| Sac Hits | N/A |
| At Bats | N/A |
| Stolen Bases | N/A |
| Putouts | N/A |
| Assists | N/A |
| | |
| SINGLE-G | AME CAREER HIGHS |
| SINGLE-G Hits | AME CAREER HIGHS 1, Austin Peay (02/24/24) |
| | |
| Hits | 1, Austin Peay (02/24/24) |
| Hits Doubles | 1, Austin Peay (02/24/24) N/A |
| Hits Doubles Triples | 1, Austin Peay (02/24/24) N/A N/A |
| Hits Doubles Triples Home Runs | 1, Austin Peay (02/24/24) N/A 1, Austin Peay (02/24/24) 4, Austin Peay (02/24/24) 2, Austin Peay (02/24/24) |
| Hits Doubles Triples Home Runs Total Bases | 1, Austin Peay (02/24/24) N/A 1, Austin Peay (02/24/24) 4, Austin Peay (02/24/24) |
| Hits Doubles Triples Home Runs Total Bases RBIs | 1, Austin Peay (02/24/24) N/A 1, Austin Peay (02/24/24) 4, Austin Peay (02/24/24) 2, Austin Peay (02/24/24) |
| Hits Doubles Triples Home Runs Total Bases RBIs Runs Scored | 1, Austin Peay (02/24/24) N/A 1, Austin Peay (02/24/24) 4, Austin Peay (02/24/24) 2, Austin Peay (02/24/24) 1, Three Times |
| Hits Doubles Triples Home Runs Total Bases RBIs Runs Scored Walks | 1, Austin Peay (02/24/24) N/A 1, Austin Peay (02/24/24) 4, Austin Peay (02/24/24) 2, Austin Peay (02/24/24) 1, Three Times 1, Four Times |
| Hits Doubles Triples Home Runs Total Bases RBIs Runs Scored Walks Hit By Pitch | 1, Austin Peay (02/24/24) N/A N/A 1, Austin Peay (02/24/24) 4, Austin Peay (02/24/24) 2, Austin Peay (02/24/24) 1, Three Times 1, Four Times N/A |
| Hits Doubles Triples Home Runs Total Bases RBIs Runs Scored Walks Hit By Pitch Sacrifice Flies | 1, Austin Peay (02/24/24) N/A 1, Austin Peay (02/24/24) 4, Austin Peay (02/24/24) 2, Austin Peay (02/24/24) 1, Three Times 1, Four Times N/A N/A |
| Hits Doubles Triples Home Runs Total Bases RBIs Runs Scored Walks Hit By Pitch Sacrifice Flies Sac Hits | 1, Austin Peay (02/24/24) N/A N/A 1, Austin Peay (02/24/24) 4, Austin Peay (02/24/24) 2, Austin Peay (02/24/24) 1, Three Times 1, Four Times N/A N/A |
| Hits Doubles Triples Home Runs Total Bases RBIs Runs Scored Walks Hit By Pitch Sacrifice Flies Sac Hits At Bats Stolen Bases Putouts | 1, Austin Peay (02/24/24) N/A N/A 1, Austin Peay (02/24/24) 4, Austin Peay (02/24/24) 2, Austin Peay (02/24/24) 1, Three Times 1, Four Times N/A N/A N/A 1, Eight Times N/A N/A |
| Hits Doubles Triples Home Runs Total Bases RBIs Runs Scored Walks Hit By Pitch Sacrifice Flies Sac Hits At Bats Stolen Bases | 1, Austin Peay (02/24/24) N/A N/A 1, Austin Peay (02/24/24) 4, Austin Peay (02/24/24) 2, Austin Peay (02/24/24) 1, Three Times 1, Four Times N/A N/A 1, Eight Times N/A |

Complete bio

Junior Season (2025)

- First and only collegiate hit was a pinch-hit two-run home run vs. Austin Peay on Feb. 24, 2024.
- Is a two-time SEC Academic Honor Roll selection.
- Played at Notre Dame High School where she helped the program win three State Championship Titles.
- $\boldsymbol{\cdot}$ Was high school teammates with current LSU teammate Maci Bergeron.

2025 SEASON GAME-BY-GAME



On base pct. 1.000 • Slugging pct. .000

| | | | | | - | | | | | | • · · · | | | | | | | | | | | | |
|-------|------|-------|----|---|---|----|----|----|-----|----|---------|----|-----|----|-----|-------|----|----|--------|----|---|---|------|
| Year | avg | gp-gs | ab | r | h | 2b | 3b | hr | rbi | tb | slg% | bb | hbp | SO | gdp | ob% | sf | sh | sb-att | ро | а | е | fld% |
| 2023 | .000 | 7-0 | 5 | 2 | 0 | 0 | 0 | 0 | 0 | 0 | .000 | 2 | 0 | 1 | 0 | .286 | 0 | 0 | 0-0 | 0 | 0 | 0 | .000 |
| 2024 | .333 | 3-0 | 3 | 1 | 1 | 0 | 0 | 1 | 3 | 4 | 1.333 | 0 | 0 | 0 | 0 | .333 | 0 | 0 | 0-0 | 0 | 0 | 0 | .000 |
| 2025 | .000 | 2-0 | 0 | 0 | 0 | 0 | 0 | 0 | 0 | 0 | .000 | 2 | 0 | 0 | 0 | 1.000 | 0 | 0 | 0-0 | 0 | 0 | 0 | .000 |
| TOTAL | .125 | 12-0 | 8 | 3 | 1 | 0 | 0 | 1 | 3 | 4 | .500 | 4 | 0 | 1 | 0 | .417 | 0 | 0 | 0-0 | 0 | 0 | 0 | .000 |

SAVOY'S CAREER STATS





Outfielder · 5-7 · Junior · R/R · TR · Atmore, Ala. (Ole Miss)

SINGLE-GAME SEASON HIGHS

| Hits | 4, at #13/15 Georgia (03/22/25) |
|--------------------|-----------------------------------|
| Doubles | 2, #23 Kentucky (03/15/25) |
| Triples | 1, vs. Weber State (03/01/25) |
| Home Runs | 1, at #13/15 Georgia (03/22/25) |
| Total Bases | 8, at #13/15 Georgia (03/22/25) |
| RBIs | 4, at #13/15 Georgia (03/22/25) |
| Runs Scored | d 3, Nicholls (02/22/25) |
| | Southern Miss (02/22/25) |
| Walks | 2, vs. #4 UCLA (02/27/25) |
| | #21/22 Northwestern (02/14/25) |
| Hit By Pitch | 1, Three Times |
| Sacrifice Flie | es 1, ULL (03/11/25) |
| | Penn State (02/21/25) |
| Sac Hits | 1, Southeastern La. (02/09/25) |
| At Bats 5, | at Cal State Fullerton (02/27/25) |
| | Southern Miss (02/22/25) |
| Stolen Base | s 1, Three Times |
| Putouts | 4, Central Arkansas (02/08/25) |
| Assists | 1, at #13/15 Georgia (03/21/25) |
| | ULL (03/11/25) |
| | |

SINGLE-GAME CAREER HIGHS

| Hits | 4, at #13/15 Georgia (03/22/25) |
|--------------------|---------------------------------|
| Doubles | 2, Three Times* |
| Triples | 1, 10 Times* |
| Home Runs | 1, Eight Times* |
| Total Bases | 8, at #13/15 Georgia (03/22/25) |
| RBIs | 4, Three Times* |
| Runs Scored | 3, Three Times* |
| Walks | 3 at Texas A&M (04/20/2024)* |
| | at LSU (03/18/2024)* |
| Hit By Pitch | 1, Eight Times* |
| Sacrifice Flies | s 1, Five Times* |
| Sac Hits | 1, Seven Times* |
| At Bats | 6, Auburn (04/26/2024)* |
| Stolen Bases | 3, Memphis (03/28/2023)* |
| Putouts | 8 vs. LSU (05/10/2023)* |
| Assists | 1, Six Times* |
| * Includes ga | imes played at Ole Miss |

Complete bio

Junior Season (2025)

- Was 4-for-4 with four RBI and hit her first career grand slam at No. 13/15 Georgia (March 22).
 Led LSU with a .500 batting average (5-for-10) and five RBI in the SEC series at Georgia (March 21-23).
 - A two-time NFCA South All-Region Selection.

• Entered her first season at LSU with a career .302 batting average behind 109 hits, nine triples and seven homers and a career .994 fielding percentage with 171 putouts, four assists and one error in 176 chances.

| | | 202 | 25 | SE | Α | SC | N | G | | /E | -B | Y- | GΑ | Μ | IE | | | | | | |
|------------------|--------------------------------|------------|----------------|---------------|--------|----------|---------|---------|---------|----------------|----------------|-----------|--------|---|--------|----------|---------------|----------------|---------------|--------|--------------|
| Date Feb 07 | Opponent CHARLOTTE | Pos *of | АВ 3 | R 1 | н 1 | rbi 1 | 2B 1 | 3B 0 | hr 0 | ВВ 1 | SB 0 | Ō | HBP S/ | Õ | SF 0 | GDP 0 | к 0 | РО 0 | A 0 | Е 0 | Avg .333 |
| Feb 07 | CENTRAL ARK | *of | 3 | 1 | 1 | 1 | 0 | 0 | 0 | 0 | 0 | 0 | 0 | 0 | 0 | Q | 0 | 1 | 0 | 0 | .333 |
| Feb 08 | CHARLOTTE | *of | 3 | Q | 1 | 0 | 0 | Q | 0 | Q | 0 | 0 | Q | 0 | 0 | 0 | 0 | 1 | 0 | 0 | .333 |
| Feb 08 | CENTRAL ARK | *of | 3 | 1 | 0 | 0 | 0 | 0 | 0 | 1 | 0 | 0 | 0 | 0 | 0 | 0 | 1 | 4 | 0 | 0 | .250 |
| Feb 09 | SOUTHEASTERN LA | *of | 2 | 1 | 1 | U U | 0 | 0 0 | 0 0 | 1 | 1 | Ŭ, | 0 | 1 | 0 0 | 0 | 0 0 | 1 | 0 0 | Q | .286 |
| Feb 14 | UT ARLINGTON NORTHWESTERN | *of | 3 | 2 | 1 | 1 | 0 | 0 | 0 | 0 | Ŭ | 0 | 0 | 0 | 0 | 0 | 0 | 1 | Q | 0 | .294 |
| Feb 14 | | *of | 2 | 2 | 1 | 0 | | Ŭ | Ŭ | | Ŭ | 0 | | | 0 | Ŭ | Ŭ | Ŭ | 0 | 0 | .316 |
| Feb 15 | NORTHWESTERN | *of | 3 | 2 | 2 | 0 | 0 | 0 | 0 | 0 | 0 | 0 | 0 | 0 | 0 | 0 | 0 | 0 | Q | 0 | .364 |
| Feb 15 Feb 16 | VIRGINIA TECH VIRGINIA TECH | *of | 3 | 1 | 1 | 1 | 0 | | 0 | 0 | 1 | 0 | 1 | 0 | | 0 | 0 | | 0 | 0 | .360 |
| Feb 16 Feb 21 | PENN ST | *of *of | 4 | 0 | 0 | 0 | 0 | 0 | 0 | 0 | ő | 0 | 0 | 0 | 0 | 0 | ő | 0 | 0 | 0 | .310 .312 |
| | SOUTHERN MISS | *of | 3 | | | | 0 | 0 | 0 | 0 | 0 | 0 | 0 | 0 | 0 | 0 | | 0 | 0 | 0 | .278 |
| Feb 21 Feb 22 | SOUTHERN MISS | *of | 4 | U S | 2 | 2 | ő | U U | ŏ | ő | U U | ő | ő | 0 | ő | ő | 2 | N N | ő | ő | .270 |
| Feb 22 Feb 22 | NICHOLLS | *of | 2 | 3 | 3 | 2 | 1 | ő | ŏ | ő | ŏ | 0 | ő | 0 | ő | ő | ő | 0 | ő | Ő | .295 |
| Feb 22 Feb 27 | vs UCLA | *of | 2 | 1 | 1 | 2 | 0 | 0 | 0 | 2 | 0 | 0 | 0 | 0 | 0 | 0 | 0 | 1 | 0 | 0 | .341 |
| Feb 27 Feb 27 | at Cal State Fullerton | *of | 2 | | 0 | Ő | Ő | 0 | ő | 6 | ő | 0 | ő | ŏ | ő | ő | 3 | | ő | Ő | .340 |
| Feb 27 Feb 28 | vs Utah | *of | 3 | 0 | ŏ | ő | ő | Ň | ŏ | ŏ | ŏ | ő | Ň | 0 | Ň | ő | 0 | 1 | ő | ő | .296 |
| Feb 28 | vs Notre Dame | *of | 2 | 1 | 1 | 2 | ő | 0 | ŏ | Ő | 0 | Ő | ŏ | õ | Ő | Ő | ŏ | 6 | ŏ | ő | .230 |
| Mar 01 | vs Weber St. | *of | 4 | 2 | 3 | 4 | 1 | 1 | ő | ő | 0 | ő | ő | 0 | ő | 0 | ő | 1 | ő | ő | .304 |
| Mar 05 | ULM | *of | 3 | 6 | 1 | ó | ó | 6 | ŏ | ŏ | Ň | ŏ | ŏ | ŏ | ŏ | ŏ | ŏ | 1 | ŏ | ŏ | .339 |
| Mar 07 | SOUTH ALABAMA | *of | 3 | ň | 6 | Ň | ŏ | ň | ŏ | ŏ | ň | ŏ | ŏ | ő | ŏ | ő | ŏ | 1 | ŏ | ő | .323 |
| Mar 07 | SOUTH ALABAMA | *of | 1 | 1 | 2 | 2 | 1 | ň | ň | ŏ | ň | ŏ | ň | õ | ŏ | ň | ŏ | 1 | ŏ | ŏ | .333 |
| Mar 08 | MINNESOTA | *of | - 2 | - 1 | 1 | 6 | 6 | ň | ň | ň | ň | ň | 1 | Ň | ň | ň | ň | 6 | ň | ŏ | .338 |
| Mar 09 | MINNESOTA | *of | 4 | 1 | 2 | 1 | ŏ | ŏ | ŏ | ŏ | 1 | ŏ | Ó | ŏ | ŏ | ŏ | ŏ | ŏ | ŏ | ŏ | .347 |
| Mar 11 | ULL | *of | 3 | ó | ō | - i | ŏ | ŏ | ŏ | ŏ | ó | ŏ | ŏ | ŏ | 1 | ŏ | ŏ | ŏ | 1 | ŏ | .333 |
| Mar 14 | KENTUCKY | *of | 3 | ĭ | ŏ | Ó | ŏ | ŏ | ŏ | ŏ | ŏ | ŏ | ŏ | ŏ | Ó | ŏ | ŏ | ž | Ó | ŏ | .321 |
| Mar 15 | KENTUCKY | *of | ă | 2 | ž | ŏ | ž | ŏ | ŏ | ŏ | ŏ | ŏ | ĭ | ŏ | ŏ | ŏ | ŏ | ō | ŏ | ŏ | .333 |
| Mar 16 | KENTUCKY | *of | 3 | ĩ | ō | ŏ | ō | ŏ | ŏ | Ĭ | ŏ | ŏ | Ó | ŏ | Ŏ | ŏ | ŏ | ŏ | ŏ | Ŏ | .322 |
| Mar 21 | at Georgia | *of | 3 | Ó | 1 | 1 | Õ | Õ | Õ | Ó | Õ | Õ | Õ | 1 | Õ | Õ | Õ | 2 | 1 | Õ | .322 |
| Mar 22 | at Georgia | *of | 4 | Ž | 4 | 4 | Ĭ | ŏ | ľ | ŏ | ŏ | ŏ | ŏ | Ó | ŏ | ŏ | ŏ | 1 | Ó | ŏ | .351 |
| Mar 23 | at Georgia | *of | 3 | 0 | Ó | Ó | Ó | Õ | Ó | Õ | Õ | Ō | Õ | Õ | Ő | Õ | Õ | 1 | Ō | Ō | .340 |
| Totals | | 31gs | 97 | 29 | 33 | 21 | 8 | 1 | 1 | 8 | 3 | Ő | 3 | 2 | 2 | Ō | 8 | 21 | 2 | Ő | .340 |

On base pct. .400 • Slugging pct. .474

| | | | | | L | ASS | ITER | 'S CA | REE | R ST | ATS | (202 | 23-20 | 24 A | | E M | SS) | | | | | | |
|-------|------|---------|-----|----|-----|-----|------|-------|-----|------|------|------|-------|------|-----|------|-----|----|--------|-----|---|---|-------|
| YEAR | AVG | GS-GP | AB | R | н | 2B | 3B | HR | RBI | тв | SLG% | BB | HBP | SO | GDP | OB% | SF | SH | SB-ATT | PO | Α | Е | FLD% |
| 2023 | .287 | 59-60 | 167 | 38 | 48 | 8 | 5 | 3 | 22 | 75 | .449 | 18 | 4 | 18 | 0 | .366 | 2 | 4 | 18-22 | 96 | 2 | 0 | 1.000 |
| 2024 | .314 | 58-58 | 194 | 34 | 61 | 8 | 4 | 4 | 29 | 89 | .459 | 29 | 1 | 26 | 2 | .404 | 1 | 2 | 19-25 | 74 | 2 | 1 | .987 |
| Total | .302 | 117-118 | 361 | 72 | 109 | 16 | 9 | 7 | 51 | 164 | .454 | 47 | 5 | 44 | 2 | .387 | 3 | 6 | 37-47 | 170 | 4 | 1 | .991 |
| | | | | | | | | | | | | | | | | | | | | | | | |

LASSITER'S CAREER STATS (AT LSU)

| Year | avg g | gp-gs | ab | r | h | 2b | 3b | hr | rbi | tb | slg% | bb | hbp | so | gdp | ob% | sf | sh | sb-att | ро | а | е | fld% |
|-------|--------|-------|----|----|----|----|----|----|-----|----|------|----|-----|----|-----|------|----|----|--------|----|---|---|-------|
| 2025 | .340 3 | 31-31 | 97 | 29 | 33 | 8 | 1 | 1 | 21 | 46 | .474 | 8 | 3 | 8 | 0 | .400 | 2 | 2 | 3-3 | 21 | 2 | 0 | 1.000 |
| TOTAL | .340 3 | 31-31 | 97 | 29 | 33 | 8 | 1 | 1 | 21 | 46 | .474 | 8 | 3 | 8 | 0 | .400 | 2 | 2 | 3-3 | 21 | 2 | 0 | 1.000 |



SINGLE-GAME SEASON HIGHS

| Hits | N/A |
|-----------------|------------------------------|
| Doubles | N/A |
| Triples | N/A |
| Home Runs | N/A |
| Total Bases | N/A |
| RBIs | N/A |
| Runs Scored | 1, vs. Notre Dame (02/28/25) |
| Walks | 1, vs. Notre Dame (02/28/25) |
| Hit By Pitch | N/A |
| Sacrifice Flies | N/A |
| Sac Hits | N/A |
| At Bats | N/A |
| Stolen Bases | N/A |
| Putouts | N/A |
| Assists | N/A |
| | |

SINGLE-GAME CAREER HIGHS

1, Memphis (02/09/24)

N/A

A&M-Corpus Christi (02/24/23)

Hits

Doubles

MADILYN GIGLIO



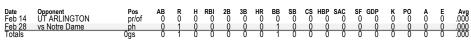
Outfield • 5-3 • Senior • L/R • 3L • Metairie, La. (Mount Carmel Academy)

Complete bio

Senior Season (2025)

- Has appeared in 84 games and has 26 runs scored, mostly as a pinch runner.
- Logged first career hit against A&M-Corpus Christi (Feb. 24, 2023).
- Concluded the 2024 season with a single-season career-high 12 runs scored.
- Is a three-time SEC Academic Honor Roll selection.

2025 SEASON GAME-BY-GAME



On base pct. 1.000 • Slugging pct. .000

| Triples | N/A |
|-----------------|-------------------------------|
| Home Runs | N/A |
| Total Bases | 1, Memphis (02/09/24) |
| | A&M-Corpus Christi (02/24/23) |
| RBIs | N/A |
| Runs Scored | 1, 26 Times |
| Walks | 1, vs. Notre Dame (02/28/25) |
| Hit By Pitch | N/A |
| Sacrifice Flies | N/A |
| Sac Hits | N/A |
| At Bats | 1, Four Times |
| Stolen Bases | 1, Seven Times |
| Putouts | 1, #10/11 Georgia (05/07/23) |
| Assists | N/A |
| | |

GIGLIO'S CAREER STATS

| Year | avg | gp-gs | ab | r | h | 2b | 3b | hr | rbi | tb | slg% | bb | hbp | so | gdp | ob% | sf | sh | sb-att | ро | а | e | fld% |
|-------|-------|-------|----|----|---|----|----|----|-----|----|-------|----|-----|----|-----|-------|----|----|--------|----|---|---|-------|
| 2022 | .000 | 15-0 | 1 | 4 | 0 | 0 | 0 | 0 | 0 | 0 | .000 | 0 | 0 | 0 | 0 | .000 | 0 | 0 | 2-2 | 0 | 0 | 0 | .000 |
| 2023 | .500 | 26-0 | 2 | 9 | 1 | 0 | 0 | 0 | 0 | 1 | .500 | 0 | 0 | 0 | 0 | .500 | 0 | 0 | 2-2 | 1 | 0 | 0 | 1.000 |
| 2024 | 1.000 | 41-0 | 1 | 12 | 1 | 0 | 0 | 0 | 0 | 1 | 1.000 | 0 | 0 | 0 | 0 | 1.000 | 0 | 0 | 3-5 | 0 | 0 | 0 | .000 |
| 2025 | .000 | 2-0 | 0 | 1 | 0 | 0 | 0 | 0 | 0 | 0 | .000 | 1 | 0 | 0 | 0 | 1.000 | 0 | 0 | 0-0 | 0 | 0 | 0 | .000 |
| TOTAL | .500 | 84-0 | 4 | 26 | 2 | 0 | 0 | 0 | 0 | 2 | .500 | 1 | 0 | 0 | 0 | .600 | 0 | 0 | 7-9 | 1 | 0 | 0 | 1.000 |



EMILEE CASANOVA

Pitcher · 6-2 · Redshirt Senior · R/R · 3L · Amite, La. (Oak Forest Academy)

SINGLE-GAME SEASON HIGHS

| 4.2, Southern Miss (02/21/25) |
|-------------------------------|
| 4, Southern Miss (02/21/25) |
| 25, Southern Miss (02/21/25) |
| N/A |
| 1, Southern Miss (02/21/25) |
| Central Arkansas (02/08/25) |
| N/A |
| |

SINGLE-GAME CAREER HIGHS

| Innings Pitched | 5.0, Three Times |
|-----------------|------------------------------|
| Strikeouts | 5, Three Times |
| Batters Faced | 25, Southern Miss (02/21/25) |
| Putouts | 1, ULM (04/02/24) |
| | #10/11 Georgia (05/07/23) |
| Assists | 3, ULM (04/02/24) |
| Runners CS | N/A |

Complete bio

Redshirt Senior Season (2025)

• Has a 6-0 career record in the circle, a 1.64 ERA in 15 appearances with 35 strikeouts and seven total shutouts (three solo shutouts).

Threw third career solo shutout vs. Austin Peay (Feb. 24, 2024) and matched a career-high five strikeouts.
 Tossed shutout against A&M-Corpus Christi on Feb. 25, 2023 in first career start.

Threw a career-high five strikeouts in both shutouts vs. Memphis (Feb. 10) and vs. A&M-Corpus Christi (Feb. 25, 2023).

2025 SEASON GAME-BY-GAME

| Date Feb 08 | Opponent CENTRAL ARK | Pos | AB | R 0 | н 0 | RBI | 2B | 3B | HR 0 | BB | SB 0 | cs | нвр | SAC | SF 0 | GDP 0 | K | PO | A 1 | E 0 | Avg .000 |
|----------------|-------------------------|-----|-----------|---------------|--------|-----|-----------|----|---------|----|---------|----|-----|-----|---------|----------|----------|-----------|---------------|--------|-------------|
| Feb 21 | SOUTHERN MISS | *p | Ŏ | Ŏ | Ŏ | ŏ | Ŏ | ŏ | Ŏ | Ŏ | Ŏ | Ŏ | Ŏ | Ŏ | Ŏ | ŏ | Ŏ | ŏ | 1 | Ŏ | .000 |
| Totals | | 1gs | 0 | 0 | 0 | 0 | 0 | 0 | 0 | 0 | 0 | 0 | 0 | 0 | 0 | 0 | 0 | 0 | 2 | 0 | .000 |

On base pct. .000 • Slugging pct. .000

#10 Emilee Casanova - 4 appearances (All games)

| Date Feb 08 | Opponent CHARLOTTE | GS | іР 1.0 | н 0 | R 0 | er 0 | вв 1 | so 0 | 2B 0 | 3В 0 | hr 0 | WP 0 | вк 0 | нвр 0 | івв 0 | Score 10-0 | W-L 0-0 | Sv 0 | ERA 0.00 | NP 14 |
|----------------|-----------------------|----|------------------|--------|---------------|---------|----------------|---------|----------------|----------------|---------|----------------|----------------|-----------------|-----------------|----------------------|-------------------|---------|--------------------|-----------------|
| Feb 08 | CENTRAL ARK | | 2.0 | 2 | 0 | 0 | 1 | 2 | 0 | 0 | 0 | 1 | 0 | 0 | 0 | 6-0 | 0-0 | 0 | 0.00 | 38 |
| Feb 21 | SOUTHERN MISS | * | 4.2 | 8 | 3 | 1 | 2 | 4 | 1 | 0 | 0 | 2 | 0 | 0 | 0 | 9-3 | 1-0 | 0 | 0.91 | 83 |
| Mar 01 | vs Weber St. | * | 3.0 | 3 | 1 | 1 | 1 | 1 | 0 | 0 | 1 | 0 | 0 | 0 | 0 | 9-1 | 2-0 | 0 | 1.31 | 45 |
| Totals | | 2 | 10.2 | 13 | 4 | 2 | 5 | 7 | 1 | 0 | 1 | 3 | 0 | 0 | 0 | 34-4 | 2-0 | 0 | 1.31 | - |

| | CASANOVA'S CAREER STATS | | | | | | | | | | | | | | | | | | | | | | | |
|-------|-------------------------|-----|-----|----|----|-----|----|------|----|-----|------|----|------|----|------|------|---|----|------|----|-----|----|-----|-------|
| Year | | | | | | | | | | | | | | | | fld% | | | | | | | | |
| 2023 | .000 | 1-0 | 0 | 0 | 0 | 0 | 0 | 0 | 0 | 0 | .000 | 0 | 0 | 0 | 0 | .000 | 0 | 0 | 0-0 | | 1 | 0 | 0 | 1.000 |
| 2024 | .000 | 4-4 | 0 | 0 | 0 | 0 | 0 | 0 | 0 | 0 | .000 | 0 | 0 | 0 | 0 | .000 | 0 | 0 | 0-0 | | 1 | 4 | 0 | 1.000 |
| 2025 | .000 | 0-0 | 0 | 0 | 0 | 0 | 0 | 0 | 0 | 0 | .000 | 0 | 0 | 0 | 0 | .000 | 0 | 0 | 0-0 | | 0 | 2 | 0 | 1.000 |
| TOTAL | .000 | 5-4 | 0 | 0 | 0 | 0 | 0 | 0 | 0 | 0 | .000 | 0 | 0 | 0 | 0 | .000 | 0 | 0 | 0-0 | | 2 | 6 | 0 | 1.000 |
| Year | era | w-l | app | gs | cg | sho | sv | ip | | ı | r er | bb | so | 2b |) 3b | hr | | bf | bavg | wp | hbp | bk | sfa | sha |
| 2022 | 0.00 | 0-0 | 1 | 0 | 0 | 0/1 | 0 | 1.0 | (|) | 0 0 | 2 | ! 1 | 0 | 0 | 0 | | 6 | .000 | 0 | 1 | 0 | 0 | 0 |
| 2023 | 1.34 | 2-0 | 6 | 2 | 1 | 1/1 | 0 | 15.2 | 1(|) | 5 3 | 3 | 14 | 2 | . 0 | 1 | 6 | 62 | .182 | 1 | 3 | 0 | 0 | 1 |
| 2024 | 2.28 | 2-0 | 4 | 4 | 2 | 2/0 | 0 | 15.1 | 13 | 3 | 5 5 | 5 | i 13 | 2 | . 0 | 0 | 6 | 64 | .228 | 1 | 1 | 0 | 0 | 1 |
| 2025 | 1.31 | 2-0 | 4 | 2 | 0 | 0/2 | 0 | 10.2 | 13 | 3 | 4 2 | 5 | 5 7 | 1 | 0 | 1 | ł | 51 | .289 | 3 | 0 | 0 | 0 | 1 |
| TOTAL | 1.64 | 6-0 | 15 | 8 | 3 | 3/4 | 0 | 42.2 | 36 | 5 1 | 4 10 | 15 | 35 | _ | 0 | - | | 33 | .225 | - | - | - | 0 | 3 |



MACI BERGERON

Catcher · 5-4 · Junior · R/R · 2L · Rayne, La. (Notre Dame HS)

SINGLE-GAME SEASON HIGHS

| Hits 3, | #17/18 Virginia Tech (02/16/25) |
|--------------------|---------------------------------|
| Doubles | 1, Seven Times |
| Triples | N/A |
| Home Runs | 2, #23 Kentucky (03/16/25) |
| Total Bases | 8, #23 Kentucky (03/16/25) |
| RBIs | 5, #23 Kentucky (03/16/25) |
| Runs Scored | 2, Six Times |
| Walks | 3, Charlotte (02/07/25) |
| Hit By Pitch | 1, vs. Notre Dame (02/28/25) |
| Sacrifice Flies | s N/A |
| Sac Hits | N/A |
| At Bats | 4, Seven Times |
| Stolen Bases | N/A |
| Putouts 13, # | #21/22 Northwestern (02/14/25) |
| | Charlotte (02/07/25) |
| Assists | 1, Four Times |
| Runners CS | 1, #23 Kentucky (03/15/25) |
| | |

SINGLE-GAME CAREER HIGHS

| Hits | 3, Three Times |
|--------------------|-------------------------------|
| Doubles | 2, at #10 Florida (04/07/24) |
| Triples | N/A |
| Home Runs | 2, #23 Kentucky (03/16/25) |
| Total Bases | 8, #23 Kentucky (03/16/25) |
| RBIs | 5, #23 Kentucky (03/16/25) |
| Runs Scored | 2, Eight Times |
| Walks | 3, Charlotte (02/07/25) |
| Hit By Pitch | 1, Four Times |
| Sacrifice Flies | s 1, Three Times |
| Sac Hits | N/A |
| At Bats | 5, vs. #20 Alabama (05/08/24) |
| Stolen Bases | N/A |
| Putouts | 14, at #10 Florida (04/07/24) |
| Assists | 2, Three Times |
| Runners CS | 1, 13 Times |
| | |

Complete bio

Junior Season (2025)

• Is the program's all-time leader with a .994 fielding percentage with a minimum of 700 chances (725).

12

- Hit a career-high two home runs against Kentucky (March 16) and is on a seven-game hitting streak.
- Ranks No. 4 in SEC with a .595 on-base percentage, No. 8 with a .451 batting average.
- Hit her first collegiate home run in the 2023 NCAA Tournament vs. Prairie View A&M on May 19, 2023.
 - Has hit three home runs in the NCAA Tournament. (two in 2024, two on May 19).

| | | 202 | 25 | SE | A | 50 | N (| GΑ | Μ | E-F | ЗY | -G | AN | 1E | | | | | | | |
|------------------|--------------------------------|-------------|---------|--------|--------|----------|---------|---------|---------|---------|----------------|----------------|-------|----------|---------|----------|---------------|-----------------|---------------|--------|--------------|
| Date Feb 07 | Opponent CHARLOTTE | Pos *C | AB 1 | R 1 | H 1 | RBI 0 | 2B 0 | 3B 0 | HR 0 | BB 3 | SB 0 | cs 0 | HBP S | SAC 0 | SF 0 | GDP 0 | к 0 | РО 13 | A 0 | E 0 | Avg 1.000 |
| Feb 07 | CENTRAL ARK | *c | 2 | 1 | 1 | 2 | ŏ | ŏ | 1 | 1 | ŏ | ŏ | ŏ | ŏ | ŏ | ő | ŏ | 5 | 1 | ő | .667 |
| Feb 08 | CHARLOTTE | *ďh | 2 | 1 | Ó | ō | ŏ | ŏ | ò | 1 | ŏ | ŏ | ŏ | ŏ | ŏ | ŏ | ŏ | ŏ | ò | ŏ | .400 |
| Feb 08 | CENTRAL ARK | *c | 2 | 2 | 1 | Õ | Õ | Õ | Õ | 1 | Õ | Õ | Õ | Õ | Õ | Ō | Õ | 4 | Õ | Õ | .429 |
| Feb 09 | SOUTHEASTERN LA | *c | 3 | ō | 1 | Õ | Ō | 0 | Õ | 1 | Ō | Õ | Õ | Õ | Õ | Õ | 1 | 5 | Õ | Õ | .400 |
| Feb 14 | UT ARLINGTON | *dh | 3 | 1 | 1 | 0 | 0 | 0 | 0 | 0 | 0 | 0 | 0 | 0 | 0 | 0 | 0 | 0 | 0 | 0 | .385 |
| Feb 14 | NORTHWESTERN | *с | 4 | 0 | 1 | 1 | 0 | 0 | 0 | 0 | 0 | 0 | 0 | 0 | 0 | 0 | 0 | 13 | 0 | 0 | .353 |
| Feb 15 | NORTHWESTERN | *c | 1 | 1 | 1 | 1 | 0 | 0 | 0 | 2 | 0 | 0 | 0 | 0 | 0 | 0 | 0 | 7 | 0 | 0 | .389 |
| Feb 15 | VIRGINIA TECH | *c | 2 | 1 | 2 | 2 | Q | 0 | 1 | 2 | 0 | 0 | 0 | Q | Q | Q | Q | 5 | 0 | 0 | .450 |
| Feb 16 | VIRGINIA TECH | *c | 4 | 2 | 3 | 1 | 1 | 0 | 1 | 0 | 0 | 0 | 0 | 0 | 0 | Q | 1 | 9 | 0 | 0 | .500 |
| Feb 21 | PENN ST | *c | 2 | 1 | 0 | U | Ų | 0 | 0 | 1 | 0 | 0 | 0 | 0 | Ŭ | Ŭ | 1 | 4 | 1 | Ŭ, | .462 |
| Feb 21 Feb 22 | SOUTHERN MISS SOUTHERN MISS | *dh/c *c | 4 | 0 | 2 | 1 | 1 | 0 | 0 | 0 | 0 | 0 | 0 | 0 | 0 | 0 | 0 | 5 11 | 0 | 0 | .467 |
| Feb 22 Feb 22 | NICHOLLS | *c | 3 | 2 | 4 | 3 | | 0 | 0 | 4 | Ő | 0 | Ő | 0 | 0 | 0 | 0 | 1 | 0 | 0 | .405 |
| Feb 22 Feb 27 | vs UCLA | *C | 2 | 2 | 2 | 0 | Ó | ŏ | ŏ | 4 | ŏ | ŏ | ŏ | 0 | ő | 0 | Ő | 4 | ŏ | ő | .400 |
| Feb 27 | at Cal State Fullerton | *c | 3 | ő | 1 | ŏ | ŏ | ŏ | ŏ | 1 | ŏ | ŏ | ŏ | ŏ | ŏ | ŏ | ŏ | 7 | ŏ | ŏ | .476 |
| Feb 28 | vs Utah | *c | 3 | ŏ | ó | ŏ | ŏ | ŏ | ŏ | ó | ŏ | ŏ | ŏ | ŏ | ŏ | ŏ | 1 | -11 | ŏ | ŏ | .444 |
| Feb 28 | vs Notre Dame | *c | 2 | Ĭ | ŏ | ŏ | ŏ | ŏ | ŏ | Ĭ | ŏ | ŏ | ĭ | ŏ | ŏ | ŏ | 1 | 7 | ŏ | ŏ | .426 |
| Mar 01 | vs Weber St. | *c/dh | 3 | 1 | 2 | 1 | Õ | Õ | 1 | Ó | Õ | Õ | Ó | Õ | Õ | Õ | Ó | 1 | Õ | Õ | .440 |
| Mar 05 | ULM | *c | 3 | 2 | 2 | 3 | 1 | Õ | Ó | 1 | Õ | Õ | Õ | Õ | Õ | Õ | Õ | 6 | Õ | Õ | .453 |
| Mar 07 | SOUTH ALABAMA | *c | 2 | 0 | 0 | 0 | 0 | 0 | 0 | 2 | 0 | 0 | 0 | 0 | 0 | 0 | 0 | 9 | 0 | 0 | .436 |
| Mar 07 | SOUTH ALABAMA | *c | 2 | 2 | 1 | 2 | 0 | Q | 0 | 1 | 0 | 0 | 0 | 0 | 0 | Q | 0 | 6 | 0 | 0 | .439 |
| Mar 08 | MINNESOTA | *c | 2 | Q | 2 | 1 | 0 | 0 | 0 | 1 | 0 | 0 | 0 | 0 | 0 | 0 | 0 | - 11 | 0 | 0 | .458 |
| Mar 09 | MINNESOTA | *c | 2 | 1 | 2 | 1 | Q | 0 | 0 | 1 | 0 | 0 | 0 | 0 | 0 | 0 | 0 | 4 | 0 | 0 | .475 |
| Mar 11 | ULL | *c | 3 | 1 | 1 | Q | 1 | 0 | 0 | 1 | 0 | 0 | 0 | 0 | 0 | 0 | 0 | (| 0 | 0 | .469 |
| Mar 14 | KENTUCKY | *C | 2 | 1 | 2 | 1 | 0 | 0 | 0 | 1 | 0 | 0 | Ŭ, | 0 | 0 | 0 | 0 | 6 | 0 | 0 | .485 |
| Mar 15 Mar 16 | KENTUCKY KENTUCKY | *c *c | 4 | 2 | 2 | 2 | ő | 0 | 2 | Ŭ | 0 | ő | ő | 0 | ő | 0 | 0 | 5 | 0 | 0 | .471 |
| Mar 21 | at Georgia | *c | 4 | 2 | 4 | 1 | 0 | ŏ | 2 | 0 | ŏ | ŏ | ő | 0 | ő | 0 | 1 | 6 | 1 | 1 | .473 |
| Mar 22 | at Georgia | *c | 3 | ň | Ó | Ó | Ő | Ő | Ő | 1 | ŏ | Ő | ő | ŏ | ő | ő | Ó | 5 | Ó | 0 | .402 |
| Mar 23 | at Georgia | *0 | 1 | 1 | ĭ | ŏ | 1 | ŏ | ŏ | 2 | ŏ | ŏ | ŏ | ŏ | ŏ | ŏ | ŏ | 5 | ŏ | 1 | .444 |
| Totals | | 31gs | 82 | 27 | 37 | 30 | 7 | Ŏ | 7 | 28 | Ŏ | Ŏ | Ĭ | Ŏ | Ŏ | Ŏ | 7 | 189 | 4 | 2 | .451 |

On base pct. .595 • Slugging pct. .793

BERGERON'S CAREER STATS

| Year | avg | gp-gs | ab | r | h | 2b | 3b | hr | rbi | tb | slg% | bb | hbp | so | gdp | ob% | sf | sh | sb-att | ро | а | е | fld% |
|-------|------|---------|-----|----|----|----|----|----|-----|-----|------|----|-----|----|-----|------|----|----|--------|-----|----|---|------|
| 2023 | .214 | 37-32 | 84 | 7 | 18 | 3 | 0 | 1 | 8 | 24 | .286 | 11 | 3 | 22 | 1 | .323 | 1 | 0 | 0-0 | 189 | 11 | 1 | .995 |
| 2024 | .254 | 53-49 | 138 | 10 | 35 | 6 | 0 | 4 | 19 | 53 | .384 | 14 | 0 | 24 | 1 | .318 | 2 | 1 | 0-0 | 305 | 23 | 1 | .997 |
| 2025 | .451 | 31-31 | 82 | 27 | 37 | 7 | 0 | 7 | 30 | 65 | .793 | 28 | 1 | 7 | 0 | .595 | 0 | 0 | 0-0 | 189 | 4 | 2 | .990 |
| TOTAL | .296 | 121-112 | 304 | 44 | 90 | 16 | 0 | 12 | 57 | 142 | .467 | 53 | 4 | 53 | 2 | .404 | 3 | 1 | 0-0 | 683 | 38 | 4 | .994 |



DANIECA COFFEY



Infield - 5-6 - Redshirt Senior - L/R - 3L - Richwood, Texas (Angleton HS)

SINGLE-GAME SEASON HIGHS

| Hits | 3, Three Times |
|-----------------|---------------------------------|
| Doubles | 2, at #13/15 Georgia (03/21/25) |
| Triples | 1, Southern Miss (02/22/25) |
| Home Runs | 1, Weber State (03/01/25) |
| | Southern Miss (02/22/25) |
| Total Bases | 7, Southern Miss (02/22/25) |
| RBIs | 5, vs. Weber State (03/01/25) |
| Runs Scored | 3, #23 Kentucky (03/16/25) |
| | ULM (03/05/25) |
| Walks 3, | #17/18 Virginia Tech (02/15/25) |
| Hit By Pitch | N/A |
| Sacrifice Flies | 1, South Alabama (03/07/25) |
| | Charlotte (02/07/25) |
| Sac Hits | N/A |
| At Bats | 4, Six Times |
| Stolen Bases | 1, Seven Times |
| Putouts | 4, Minnesota (03/09/25) |
| Assists | 5, vs. #4 UCLA (02/27/25) |
| | |

SINGLE-GAME CAREER HIGHS

| Hits | 3, 15 Times |
|-----------------|---------------------------------|
| Doubles | 2, at #13/15 Georgia (03/21/25) |
| Triples | 1, 10 Times |
| Home Runs | 1, Seven Times |
| Total Bases | 7, Southern Miss (02/22/25) |
| RBIs | 5, vs. Weber State (03/01/25) |
| Runs Scored | 3, Eight Times |
| Walks | 3, Three Times |
| Hit By Pitch | 1, vs. LMU (03/03/23) |
| | at #14 Georgia (04/23/22) |
| Sacrifice Flies | 1, Seven Times |
| Sac Hits | 1, Three Times |
| At Bats | 5, Seven Times |
| Stolen Bases | 2, Three Times |
| Putouts | 5, Louisiana Tech (04/06/21) |
| Assists | 6, UL-Lafayette (02/25/23) |
| | |

Complete bio

Redshirt Senior Season (2025)

- Opened season on a 39-game reached base streak and 250game hitting streak dating back to 2024.
- · Hit her second career grand slam against Weber State (March 1).
- Is a three-time SEC Player of the Week and a 2023 NFCA All-Region selection.
- · Led the team with a .404 batting average and .500 on-base percentage before injury in 2024.
- Currently ranks No. 2 all-time at LSU with a .469 career on-base percentage and .379 batting average.

| Date Feb 07 | Opponent CHARLOTTE | Pos *3b | AB 2 | R 2 | н 2 | RBI 2 | 2B 0 | 3В 0 | hr 0 | вв 2 | SB 0 | Ō | 0 | sac 0 | SF 1 | GDP 0 | к 0 | РО 0 | A 0 | Е 0 | Avg 1.000 |
|------------------|-----------------------------------|------------|----------------|---------------|--------|----------|----------------|----------------|---------|----------------|----------------|---|---|----------|---------|----------|---------------|----------------|---------------|--------|--------------|
| Feb 07 | CENTRAL ARK | *3b *3b | 2 | 1 | 1 | 1 | 0 | 0 | 0 | 1 | 0 | 0 | 0 | 0 | 0 | 0 | 0 | 2 | 0 | 0 | .750 |
| Feb 08 Feb 08 | CHARLOTTE CENTRAL ARK | *3b | 4 | 0 | 4 | 1 | | 0 | Ő | 0 | 0 | 0 | Ő | 0 | 0 | 0 | 1 | 2 | 1 | 0 | .714 .545 |
| Feb 08 | SOUTHEASTERN LA | *3b | 3 | 1 | 1 | 6 | Ň | ň | ő | 1 | 1 | ň | ŏ | ň | ň | Ň | ó | 6 | 1 | ŏ | .545 |
| Feb 14 | UT ARLINGTON | *3b | 2 | 2 | 1 | ŏ | ŏ | ŏ | ŏ | 1 | 1 | ŏ | ŏ | ŏ | ŏ | ŏ | ŏ | ĭ | 1 | ŏ | .500 |
| Feb 14 | NORTHWESTERN | *3b | 3 | 2 | 3 | ŏ | ŏ | ŏ | ŏ | 1 | ó | ŏ | ŏ | ŏ | ŏ | ŏ | ŏ | 2 | 1 | ŏ | .579 |
| Feb 15 | NORTHWESTERN | *3Ď | 3 | 1 | Ĭ | Ĭ | Ŏ | ŏ | Ŏ | Ó | Ŏ | ŏ | ŏ | Ŏ | ŏ | ŏ | Ĭ | ō | Ż | ŏ | .545 |
| Feb 15 | VIRGINIA TECH | *3b | ž | 2 | 1 | Ó | Õ | Õ | Õ | 3 | Õ | 1 | Õ | Õ | Õ | Ō | Ó | 2 | ō | Õ | .542 |
| Feb 16 | VIRGINIA TECH | *3b | 4 | 0 | 2 | 1 | 0 | 0 | 0 | 0 | 1 | 0 | 0 | 0 | 0 | 0 | 0 | 1 | 3 | 2 | .536 |
| Feb 21 | PENN ST | *3b | 2 | 2 | 2 | 1 | 1 | 0 | 0 | 2 | 1 | 0 | 0 | 0 | 0 | 0 | 0 | 1 | 2 | 0 | .567 |
| Feb 21 | SOUTHERN MISS | *3b | 3 | 1 | 2 | 0 | 0 | Q | Q | 1 | Q | 0 | 0 | 0 | 0 | Q | 0 | 1 | 2 | Q | .576 |
| Feb 22 | SOUTHERN MISS | *3b | 3 | 2 | 2 | 3 | 0 | 1 | 1 | 2 | 0 | 0 | 0 | 0 | 0 | 0 | 0 | 1 | 1 | 1 | .583 |
| Feb 22 | NICHOLLS | *3b | 2 | 2 | 1 | 0 | 0 | 0 | 0 | 1 | 0 | 0 | 0 | 0 | 0 | 0 | 0 | 1 | 2 | 0 | .579 |
| Feb 27 Feb 27 | vs UCLA at Cal State Fullerton | *3b *3b | 4 | 0 | 0 | 0 | 0 | 0 | 0 | 0 | 0 | 0 | 0 | 0 | 0 | 0 | 0 | 3 | 5 0 | 0 | .548 .500 |
| Feb 27 | vs Utah | *3b | 2 | 0 | 0 | 0 | 0 | 0 | 0 | 1 | 0 | 0 | 0 | 0 | 0 | 0 | 0 | 0 | 1 | 0 | .500 |
| Feb 28 | vs Notre Dame | *3b | 1 | 1 | 1 | ŏ | ő | ŏ | ŏ | 2 | 1 | ŏ | ŏ | ŏ | ŏ | ŏ | ŏ | ő | 1 | ŏ | .479 |
| Mar 01 | vs Weber St. | *3b | 3 | 1 | 2 | 5 | ŏ | ŏ | 1 | 1 | 0 | ŏ | ŏ | ŏ | ŏ | ŏ | ŏ | 1 | 0 | ŏ | .430 |
| Mar 05 | ULM | *3b | 3 | 3 | 3 | 1 | ĭ | ŏ | Ó | 1 | ĭ | ŏ | ŏ | ŏ | ŏ | ŏ | ŏ | 2 | 1 | ŏ | .527 |
| Mar 07 | SOUTH ALABAMA | *3b | ž | 3 | 3 | 1 | ò | ŏ | ŏ | ż | ó | ŏ | ŏ | ŏ | ŏ | ŏ | ŏ | 2 | 1 | ŏ | .544 |
| Mar 07 | SOUTH ALABAMA | *3b | 2 | 2 | 2 | 1 | Õ | Õ | Õ | 1 | Ō | Õ | Õ | Õ | 1 | Õ | Õ | Ō | Ó | Ō | .559 |
| Mar 08 | MINNESOTA | *3b | 3 | 1 | 1 | 0 | 0 | 0 | 0 | 1 | 0 | 0 | 0 | 0 | 0 | 0 | 1 | 0 | 0 | 0 | .548 |
| Mar 09 | MINNESOTA | *3b | 2 | 1 | 1 | 2 | 1 | 0 | 0 | 2 | 0 | 0 | 0 | 0 | 0 | 0 | 1 | 4 | 1 | 0 | .547 |
| Mar 11 | ULL | *3b | 2 | 1 | 2 | 2 | 1 | 0 | 0 | 2 | 0 | 0 | 0 | 0 | 0 | 0 | 0 | 2 | 2 | 0 | .561 |
| Mar 14 | KENTUCKY | *3b | 3 | Q | 1 | 0 | Q | 0 | 0 | 1 | Q | 0 | 0 | 0 | Q | Q | 0 | Q | 3 | 1 | .551 |
| Mar 15 | KENTUCKY | *3b | 3 | 1 | 1 | Q | 0 | Q | 0 | 1 | 1 | Q | 0 | 0 | Q | Q | 0 | 1 | 0 | 1 | .542 |
| Mar 16 | KENTUCKY | *3b | 2 | 3 | 1 | 0 | 1 | 0 | 0 | 2 | 0 | 0 | 0 | 0 | 0 | 0 | 0 | 1 | 4 | 0 | .541 |
| Mar 21 Mar 22 | at Georgia | *3b *3b | 4 | 2 | 3 | 2 | 2 | 0 | 0 | 0 | 0 | 0 | 0 | 0 | 0 | 0 | 0 | 3 | 0 | 0 | .551 .524 |
| Mar 22 Mar 23 | at Georgia at Georgia | *3b | 4 | 0 | 0 | 0 | 0 | 0 | 0 | 0 | 0 | 0 | 0 | 0 | 0 | 0 | 1 | 0 | 1 | 0 | .524 |
| Totals | al Geolyia | 31gs | 85 | 34 | 43 | 28 | 8 | 1 | 2 | 33 | 7 | 1 | 0 | 0 | 2 | 0 | 5 | 34 | 40 | 5 | .506 |
| | | 1.30 | 50 | | | -• | | | - | | | | • | • | - | v | • | | | , | |

On base pct. .633 • Slugging pct. .694

| | COFFEY'S CAREER STATS | | | | | | | | | | | | | | | | | | | | | | |
|-------|-----------------------|---------|-----|-----|-----|----|----|----|-----|-----|------|-----|-----|----|-----|------|----|----|--------|-----|-----|----|------|
| Year | avg | gp-gs | ab | r | h | 2b | 3b | hr | rbi | tb | slg% | bb | hbp | so | gdp | ob% | sf | sh | sb-att | ро | а | е | fld% |
| 2021 | .226 | 41-31 | 93 | 11 | 21 | 3 | 1 | 0 | 6 | 26 | .280 | 3 | 0 | 13 | 0 | .247 | 1 | 0 | 6-6 | 29 | 34 | 8 | .887 |
| 2022 | .379 | 57-57 | 190 | 44 | 72 | 9 | 3 | 1 | 26 | 90 | .474 | 27 | 1 | 26 | 0 | .457 | 1 | 1 | 10-12 | 35 | 89 | 15 | .892 |
| 2023 | .392 | 59-59 | 189 | 44 | 74 | 6 | 3 | 2 | 24 | 92 | .487 | 33 | 1 | 24 | 0 | .482 | 1 | 2 | 12-14 | 45 | 99 | 4 | .973 |
| 2024 | .404 | 16-16 | 47 | 16 | 19 | 3 | 2 | 2 | 11 | 32 | .681 | 11 | 0 | 5 | 0 | .500 | 2 | 0 | 5-7 | 12 | 28 | 2 | .952 |
| 2025 | .506 | 31-31 | 85 | 34 | 43 | 8 | 1 | 2 | 28 | 59 | .694 | 33 | 0 | 5 | 0 | .633 | 2 | 0 | 7-8 | 34 | 40 | 5 | .937 |
| TOTAL | .379 | 204-194 | 604 | 149 | 229 | 29 | 10 | 7 | 95 | 299 | .495 | 107 | 2 | 73 | 0 | .469 | 7 | 3 | 40-47 | 155 | 290 | 34 | .929 |



JADYN LANEAUX

Outfield · 5-10 · Sophomore · L/R · 1L · Marietta, Ga. (Pope HS)

SINGLE-GAME SEASON HIGHS

| Hits | 3, #17/18 Virginia Tech (02/15/25) |
|--------------|------------------------------------|
| Doubles | 1, Three Times |
| Triples | 1, Central Arkansas (02/08/25) |
| Home Runs | s N/A |
| Total Bases | s 3, Three Times |
| RBIs | 3, Southern Miss (02/21/25) |
| Runs Score | ed 3, ULL (03/11/25) |
| Walks | 2, ULL (03/11/25) |
| | South Alabama (03/07/25) |
| Hit By Pitch | n 1, Southern Miss (02/21/25) |
| Sacrifice Fl | lies 1, Penn State (02/21/25) |
| | #17/18 Virginia Tech (02/16/25) |
| Sac Hits | N/A |
| At Bats | 4, Three Times |
| Stolen Bas | es 1, Four Times |
| Putouts | 4, #17/18 Virginia Tech (02/16/25) |
| Assists | N/A |
| | |

SINGLE-GAME CAREER HIGHS

| Hits | 3, #17/18 Virginia Tech (02/15/25) |
|--------------|------------------------------------|
| Doubles | 1, Three Times |
| Triples | 1, Central Arkansas (02/08/25) |
| Home Runs | s N/A |
| Total Bases | s 3, Three Times |
| RBIs | 3, Southern Miss (02/21/25) |
| Runs Score | ed 3, ULL (03/11/25) |
| Walks | 2, ULL (03/11/25) |
| | South Alabama (03/07/25) |
| Hit By Pitch | n N/A |
| Sacrifice FI | ies 1, Penn State (02/21/25) |
| | #17/18 Virginia Tech (02/16/25) |
| Sac Hits | N/A |
| At Bats | 4, Three Times |
| Stolen Base | es 1, Four Times |
| Putouts | 4, #17/18 Virginia Tech (02/16/25) |
| Assists | N/A |
| | |
| | |

Complete bio

Sophomore Season (2025)

- Scored a career-high three runs and her first RBI double versus UL Lafayette (March 11).
- Was 4-for-5 with four RBI, two runs and a walk in two games against No. 17/18 Virginia Tech (Feb. 15-16).

15

- Strung together three consecutive multi-hit games at the Judi Garman Classic (Feb. 27-March 1).
- Helped lead high school team to two Georgia State Championship titles.

| | 2025 SEASON GAME-BY-GAME | | | | | | | | | | | | | | | | | | | |
|----------------|--------------------------|------------|----------------|---------------|--------|----------|-----------|---------|---------|----------------|----------------|--------------|--------|---------|----------|---------------|----------------|---------------|----------|-------------|
| Date Feb 07 | Opponent CHARLOTTE | Pos *of | AB 4 | R 0 | н 1 | RBI 0 | 2B | 3B 0 | HR 0 | BB 0 | SB 0 | с <u>с</u> н | BP SAC | SF 0 | GDP 0 | к 1 | РО 2 | A 0 | Е 0 | Avg .250 |
| Feb 08 | CENTRAL ARK | of | 1 | Ĭ | 1 | ŏ | Ŏ | Ĭ | Ŏ | ŏ | Ŏ | ŏ | ŎŎ | Ŏ | Ŏ | Ó | 2 | ŏ | Ŏ | .400 |
| Feb 09 | SOUTHEASTERN LA | *of | 2 | Ó | Ó | Õ | Õ | Ó | Õ | 1 | Õ | Õ | Õ Õ | Õ | Õ | Õ | 2 | Õ | Õ | .286 |
| Feb 14 | UT ARLINGTON | of | ī | ŏ | Ŏ | ŏ | Ŏ | Ŏ | Ŏ | Ó | Ŏ | ŏ | ŏŏ | Ŏ | ŏ | Ŏ | ō | ŏ | Ŏ | .250 |
| Feb 14 | NORTHWESTERN | of | Ó | Õ | Õ | Õ | Õ | Õ | Õ | Õ | Õ | Õ | Õ Õ | Õ | Õ | Õ | Õ | Õ | Õ | .250 |
| Feb 15 | NORTHWESTERN | ph/of | 1 | 1 | 1 | Õ | 1 | Õ | Õ | Õ | Õ | Ō | Õ Õ | Õ | Õ | Õ | Õ | Õ | Õ | .333 |
| Feb 15 | VIRGINIA TECH | *of | 3 | Ó | Ś | Ž | Ó | Õ | Õ | 1 | Õ | Õ | ÕÕ | Õ | Õ | Õ | 4 | Õ | Õ | .500 |
| Feb 16 | VIRGINIA TECH | *of | 2 | 2 | 1 | 1 | Ó | Ó | Ó | 0 | Ó | Ó | 0 0 | 1 | Ó | Ó | 0 | Ó | Ó | .500 |
| Feb 21 | PENN ST | *of | 1 | 1 | 1 | 1 | 0 | 0 | 0 | 0 | 1 | 0 | 0 0 | 1 | 0 | 0 | 1 | 0 | 0 | .533 |
| Feb 21 | SOUTHERN MISS | *of | 3 | 0 | 1 | 3 | Ó | Ó | Ó | Ó | 0 | Ó | 0 0 | 0 | Ó | Ó | 0 | Ó | Ó | .500 |
| Feb 22 | SOUTHERN MISS | *of | 3 | 1 | 1 | 0 | 0 | 0 | 0 | 0 | 1 | 0 | 1 0 | 0 | 0 | 0 | 1 | 0 | 0 | .476 |
| Feb 22 | NICHOLLS | *of | 1 | 1 | 0 | 0 | 0 | 0 | 0 | 1 | 0 | 0 | 0 0 | 0 | 0 | 0 | 2 | 0 | 0 | .455 |
| Feb 27 | vs UCLA | *of | 2 | 0 | 0 | 0 | 0 | 0 | 0 | 1 | 0 | 0 | 0 0 | 0 | 1 | 0 | 3 | 0 | 0 | .417 |
| Feb 27 | at Cal State Fullerton | *of | 3 | 2 | 2 | 0 | 1 | 0 | 0 | 1 | 0 | 0 | 0 0 | 0 | 0 | 0 | 0 | 0 | 0 | .444 |
| Feb 28 | vs Utah | *of | 3 | 0 | 2 | 0 | 0 | 0 | 0 | 0 | 0 | 0 | 0 0 | 0 | 0 | 0 | 1 | 0 | 0 | .467 |
| Feb 28 | vs Notre Dame | *of | 4 | 1 | 2 | 1 | 0 | 0 | 0 | 0 | 1 | 0 | 0 0 | 0 | 0 | 1 | 0 | 0 | 0 | .471 |
| Mar 01 | vs Weber St. | *of | 3 | 0 | 0 | 0 | 0 | 0 | 0 | 0 | 0 | 0 | 0 0 | 0 | 0 | 0 | 2 | 0 | 0 | .432 |
| Mar 05 | ULM | *of | 3 | 1 | 1 | 1 | 0 | 0 | 0 | 1 | 0 | 0 | 0 0 | 0 | 0 | 0 | 1 | 0 | 0 | .425 |
| Mar 07 | SOUTH ALABAMA | *of | 3 | 0 | 0 | 0 | 0 | 0 | 0 | 1 | 1 | 0 | 0 0 | 0 | 0 | 0 | 0 | 0 | 0 | .395 |
| Mar 07 | SOUTH ALABAMA | *of | 0 | 1 | 0 | Q | Q | 0 | Q | 2 | 0 | 0 | 0 0 | Q | 0 | 0 | Q | 0 | 0 | .395 |
| Mar 08 | MINNESOTA | *of | 2 | 2 | 0 | 0 | 0 | 0 | 0 | 1 | 0 | 0 | 0 0 | 0 | 0 | 0 | 0 | 0 | 0 | .378 |
| Mar 09 | MINNESOTA | *of | 2 | 0 | 0 | Q | 0 | 0 | Q | 1 | 0 | 0 | 0 0 | Q | 0 | 0 | 2 | 0 | 0 | .362 |
| Mar 11 | ULL | *of | 1 | 3 | 1 | 1 | 1 | 0 | 0 | 2 | 0 | 0 | 0 0 | 0 | 0 | 0 | 1 | 0 | 0 | .375 |
| Mar 14 | KENTUCKY | *of | 2 | 0 | 0 | 0 | 0 | 0 | 0 | 0 | 0 | 0 | 0 0 | 0 | 0 | 2 | 1 | 0 | 0 | .360 |
| Mar 15 | KENTUCKY | *of | 3 | 0 | 2 | 0 | 0 | 0 | 0 | 0 | 0 | 0 | 0 0 | 0 | 0 | 1 | 0 | 0 | 0 | .377 |
| Mar 16 | KENTUCKY | *of | 4 | 0 | 0 | 0 | 0 | 0 | 0 | 0 | 0 | 0 | 0 0 | 0 | 0 | 0 | 2 | 0 | 0 | .351 |
| Mar 21 | at Georgia | *of | 3 | Q | 1 | 0 | 0 | 0 | 0 | Q | 0 | 0 | 0 0 | 0 | 0 | 1 | 0 | 0 | 0 | .350 |
| Mar 22 | at Georgia | *of | 2 | 1 | 1 | 0 | 0 | 0 | 0 | 1 | 0 | 0 | 0 0 | 0 | 0 | 1 | 0 | 0 | 0 | .355 |
| Mar 23 | at Georgia | *of | 3 | 0 | 2 | 1 | 0 | 0 | 0 | 0 | 0 | <u> </u> | 0 0 | 0 | 0 | 0 | 0 | 0 | <u> </u> | .369 |
| Totals | | 25gs | 65 | 18 | 24 | 11 | 3 | 1 | 0 | 14 | 4 | U | 1 0 | 2 | 1 | 1 | 27 | 0 | 0 | .369 |

On base pct. .476 • Slugging pct. .446

LANEAUX'S CAREER STATS

| Year | avg | gp-gs | ab | r | h | 2b | 3b | hr | rbi | tb | slg% | bb | hbp | so | gdp | ob% | sf | sh | sb-att | ро | а | е | fld% |
|-------|------|-------|----|----|----|----|----|----|-----|----|------|----|-----|----|-----|------|----|----|--------|----|---|---|-------|
| 2024 | .167 | 6-0 | 6 | 1 | 1 | 0 | 0 | 0 | 0 | 1 | .167 | 0 | 0 | 1 | 0 | .167 | 0 | 0 | 1-1 | 1 | 0 | 0 | 1.000 |
| 2025 | .369 | 29-25 | 65 | 18 | 24 | 3 | 1 | 0 | 11 | 29 | .446 | 14 | 1 | 7 | 1 | .476 | 2 | 0 | 4-4 | 27 | 0 | 0 | 1.000 |
| TOTAL | .352 | 35-25 | 71 | 19 | 25 | 3 | 1 | 0 | 11 | 30 | .423 | 14 | 1 | 8 | 1 | .455 | 2 | 0 | 5-5 | 28 | 0 | 0 | 1.000 |



SAVANNA BEDELL



Utility · 5-8 · Sophomore · L/L · 1L · Columbus, Ga. (Northside HS)

SINGLE-GAME SEASON HIGHS

| 0 | | |
|-------------|----------------|-------------------------|
| Hits | 1, #21/22 No | rthwestern (02/15/25) |
| | #21/22 Nc | orthwestern (02/14/25) |
| Doubles | | N/A |
| Triples | | N/A |
| Home Ru | ns | N/A |
| Total Bas | es 1, #21/22 N | lorthwestern (02/15/25) |
| | #21/22 Nc | orthwestern (02/14/25) |
| RBIs | 1, #21/22 No | orthwestern (02/14/25) |
| Runs Sco | red | 1, Three Times |
| Walks | | N/A |
| Hit By Pito | ch | N/A |
| Sacrifice | Flies | N/A |
| Sac Hits | | N/A |
| At Bats | 3, #21/22 No | orthwestern (02/14/25) |
| Stolen Ba | ises | N/A |
| Putouts | | N/A |
| Assists | | N/A |
| | | |

SINGLE-GAME CAREER HIGHS

| Hits | | 1, Three Times |
|-------------|-------------|-------------------------|
| Doubles | | N/A |
| Triples | | N/A |
| Home Ru | ns | N/A |
| Total Bas | es | 1, Three Times |
| RBIs | 1, #21/22 N | lorthwestern (02/14/25) |
| Runs Sco | ored | 1, 10 Times |
| Walks | | N/A |
| Hit By Pite | ch | N/A |
| Sacrifice | Flies | N/A |
| Sac Hits | | N/A |
| At Bats | 3, #21/22 N | lorthwestern (02/14/25) |
| Stolen Ba | ises | 1, Liberty (05/03/24) |
| | | ULM (04/02/24) |
| Putouts | | N/A |
| Assists | | N/A |
| | | |

Complete bio

Sophomore Season (2025)

- Logged first career RBI versus No. 21/22 Northwestern (Feb. 14).
- Registered a hit in her first collegiate career at-bat vs. Austin Peay (Feb. 24).
- A 2023 Georgia 5A Player of the Year and 2022 Georgia High School 5A State Champion.
- · Played club for the Texas Bombers and was named to the 2023 PGF All-American Futures Team.

• Father Sidney and brother Sydney Jr. played basketball at Kentucky State, and older sister Kennedi played softball at Hampton State.

2025 SEASON GAME-BY-GAME

| D | 0 | D | | | | | | | | | | ~~ | | | | | | - | | - | |
|----------------|-----------------------|--------------|----------------|--------|--------|-----|----|----------|----|----|----|---------|----------|-----|---------|----------|---|---------|---|---|-------------|
| Date Feb 08 | Opponent CHARLOTTE | Pos ph/of | AB 1 | к 1 | н 0 | RBI | 2B | 3B () | HR | BB | SB | CS 0 | HBP 0 | SAC | SF 0 | GDP 0 | Ô | PO 0 | Ô | 0 | Avg .000 |
| Feb 14 | NORTHWESTERN | *dh | 3 | Ó | 1 | 1 | Ŏ | Ŏ | Ŏ | Ŏ | Ŏ | Ŏ | Ŏ | Ŏ | ŏ | Õ | ŏ | Ŏ | Ŏ | Ŏ | .250 |
| Feb 15 | NORTHWESTERN | *dh | 1 | 1 | 1 | 0 | 0 | 0 | 0 | 0 | 0 | 0 | 0 | 0 | 0 | 0 | 0 | 0 | 0 | 0 | .400 |
| Feb 16 | VIRGINIA TECH | ph | 1 | 0 | 0 | 0 | 0 | 0 | 0 | 0 | 0 | 0 | 0 | 0 | 0 | 0 | 0 | 0 | 0 | 0 | .333 |
| Feb 22 | NICHOLLS | ph | 1 | 0 | 0 | 0 | 0 | 0 | 0 | 0 | 0 | 0 | 0 | 0 | 0 | 0 | 0 | 0 | 0 | 0 | .286 |
| Mar 07 | SOUTH ALABAMA | of | 0 | 0 | 0 | 0 | 0 | 0 | 0 | 0 | 0 | 0 | 0 | 0 | 0 | 0 | 0 | 0 | 0 | 0 | .286 |
| Mar 11 | ULL | ph | 1 | 1 | 0 | 0 | 0 | 0 | 0 | 0 | 0 | 0 | 0 | 0 | 0 | 0 | 0 | 0 | 0 | 0 | .250 |
| Mar 16 | KENTUCKY | ph | 1 | 0 | 0 | 0 | 0 | 0 | 0 | 0 | 0 | 0 | 0 | 0 | 0 | 0 | 0 | 0 | 0 | 0 | .222 |
| Totals | | 2as | 9 | 3 | 2 | 1 | 0 | 0 | 0 | 0 | 0 | 0 | 0 | 0 | 0 | 0 | 0 | 0 | 0 | 0 | .222 |

On base pct. .222 • Slugging pct. .222

| | BEDELL'S CAREER STATS | | | | | | | | | | | | | | | | | | | | | | |
|-------|-----------------------|-------|----|----|---|----|----|----|-----|----|------|----|-----|----|-----|------|----|----|--------|----|---|---|------|
| Year | avg | gp-gs | ab | r | h | 2b | 3b | hr | rbi | tb | slg% | bb | hbp | so | gdp | ob% | sf | sh | sb-att | ро | а | е | fld% |
| 2024 | .500 | 20-0 | 2 | 7 | 1 | 0 | 0 | 0 | 0 | 1 | .500 | 0 | 0 | 0 | 0 | .500 | 0 | 0 | 2-2 | 0 | 0 | 0 | .000 |
| 2025 | .222 | 8-2 | 9 | 3 | 2 | 0 | 0 | 0 | 1 | 2 | .222 | 0 | 0 | 0 | 0 | .222 | 0 | 0 | 0-0 | 0 | 0 | 0 | .000 |
| TOTAL | .273 | 28-2 | 11 | 10 | 3 | 0 | 0 | 0 | 1 | 3 | .273 | 0 | 0 | 0 | 0 | .273 | 0 | 0 | 2-2 | 0 | 0 | 0 | .000 |



TATUM CLOPTON



Pitcher · 5-10 · Redshirt Junior · L/R · RS · Lawrence, Kan. (Oklahoma State)

SINGLE-GAME SEASON HIGHS

| Hits | N/A |
|-----------------|------------------------------|
| Doubles | N/A |
| Triples | N/A |
| Home Runs | N/A |
| Total Bases | N/A |
| RBIs | N/A |
| Runs Scored | N/A |
| Walks | N/A |
| Hit By Pitch | N/A |
| Sacrifice Flies | N/A |
| Sac Hits | N/A |
| At Bats | N/A |
| Stolen Bases | N/A |
| Innings Pitched | 7.0, UT Arlington (02/14/25) |
| Strikeouts | 10, UT Arlington (02/14/25) |
| Batters Faced | 27, UT Arlington (02/14/25) |
| Putouts | 1, ULM (03/05/25) |
| Assists | 2, Southern Miss (02/22/25) |
| Runners CS | N/A |

SINGLE-GAME CAREER HIGHS

| Hits | N/A |
|-----------------|------------------------------|
| Doubles | N/A |
| Triples | N/A |
| Home Runs | N/A |
| Total Bases | N/A |
| RBIs | N/A |
| Runs Scored | N/A |
| Walks | N/A |
| Hit By Pitch | N/A |
| Sacrifice Flies | N/A |
| Sac Hits | N/A |
| At Bats | 1, Texas Tech (03/27/22)* |
| | at Memphis (03/10/22)* |
| Stolen Bases | N/A |
| Innings Pitched | 7.0, UT Arlington (02/14/25) |
| Strikeouts | 10, UT Arlington (02/14/25) |
| Batters Faced | 27, UT Arlington (02/14/25) |
| Putouts | N/A |
| Assists | 2, Southern Miss (02/22/25) |
| Runners CS | 1, ULM (03/05/25) |
| | |

* Includes games played at Oklahoma St.

Complete bio

Redshirt Sophomore Season (2024)

- Pitched a career-high 7.0 innings with 10 strikeouts against UT Arlington (Feb. 14).
- In her debut as an LSU Tiger, she struck out four batters in 4.0 innings vs. Charlotte (Feb. 8).
- Returned to the circle for the first time since 2022 (1,057 days) due to injury.
 - Part of two WCWS appearances at Oklahoma State (2022-23).
 - · Held 44 batters to a .237 average and had eight strikeouts and one combined shutout in 2022.

2025 SEASON GAME-BY-GAME


| | . . | - | | _ | | | | | | | | ~~ | | | | | | DO | | - | |
|--------|------------------------|-----|----|---|---|-----|----|----|----|----|----|----|-----|-----|----|-----|---|----|---|---|------|
| Date | Opponent | Pos | AB | к | н | RBI | 2B | 3B | HR | BB | SB | CS | HBP | SAC | SF | GDP | ĸ | 20 | A | E | Avg |
| Feb 08 | CHARLOTTE | *p | 0 | 0 | 0 | 0 | 0 | 0 | 0 | 0 | 0 | 0 | 0 | 0 | 0 | 0 | 0 | 0 | 1 | 0 | .00Ō |
| Feb 22 | SOUTHERN MISS | p | 0 | 0 | 0 | 0 | 0 | 0 | 0 | 0 | 0 | 0 | 0 | 0 | 0 | 0 | 0 | 0 | 2 | 0 | .000 |
| Feb 27 | at Cal State Fullerton | p | 0 | 0 | 0 | 0 | 0 | 0 | 0 | 0 | 0 | 0 | 0 | 0 | 0 | 0 | 0 | 0 | 1 | 0 | .000 |
| Mar 05 | ULM | *p | 0 | 0 | 0 | 0 | 0 | 0 | 0 | 0 | 0 | 0 | 0 | 0 | 0 | 0 | 0 | 1 | 0 | 0 | .000 |
| Totals | | 2as | 0 | 0 | 0 | 0 | 0 | 0 | 0 | 0 | 0 | 0 | 0 | 0 | 0 | 0 | 0 | 1 | 4 | 0 | .000 |

On base pct. .000 • Slugging pct. .000

#18 Tatum Clopton - 6 appearances (All games)

| Date Feb 08 | Opponent CHARLOTTE | GS | IР 4.0 | н 1 | R 0 | er 0 | вв 1 | so 4 | 2 B 0 | зв 0 | HR 0 | WP 0 | вк 0 | нвр 0 | ІВВ 0 | Score 10-0 | w-L 1-0 | Sv 0 | ERA 0.00 | NP 59 |
|----------------|------------------------|----|------------------|--------|---------------|---------|----------------|---------|-----------------|----------------|---------|----------------|----------------|-----------------|-----------------|---------------|-------------------|---------|--------------------|-----------------|
| Feb 14 | UT ARLINGTON | * | 7.0 | 2 | 0 | 0 | 5 | 10 | 0 | 0 | 0 | 0 | 0 | 0 | 0 | 6-0 | 2-0 | 0 | 0.00 | 125 |
| Feb 22 | SOUTHERN MISS | | 3.1 | 0 | 0 | 0 | 2 | 4 | 0 | 0 | 0 | 0 | 0 | 0 | 0 | 12-5 | 3-0 | 0 | 0.00 | 50 |
| Feb 27 | at Cal State Fullerton | | 4.1 | 4 | 2 | 2 | 4 | 3 | 0 | 0 | 0 | 1 | 0 | 0 | 0 | 5-6 | 3-0 | 0 | 0.75 | 89 |
| Mar 05 | ULM | * | 5.0 | 2 | 4 | 4 | 4 | 6 | 0 | 0 | 2 | 0 | 0 | 0 | 0 | 12-4 | 4-0 | 0 | 1.77 | 84 |
| Mar 23 | at Georgia | | 0.2 | 1 | 2 | 0 | 2 | 0 | 0 | 0 | 0 | 0 | 0 | 0 | 0 | 3-11 | 4-0 | 0 | 1.73 | 25 |
| Totals | • | 3 | 24.1 | 10 | 8 | 6 | 18 | 27 | 0 | 0 | 2 | 1 | 0 | 0 | 0 | 48-26 | 4-0 | 0 | 1.73 | - |

| | | CL | OPT | 'ON' | S C | AR | EER | STA | TS (| 202 | 22 / | \T (| OKI | _Aŀ | ION | /A \$ | STA | TE) | | | | | | |
|-------|------|------|-----|------|-----|-----|-----|-------|------|------|------|-------------|------|-----|-----|-------|-----|-----|------|----|-----|------------|------|-----|
| Year | | era | w-l | app | gs | cg | sho | sv | ip | h | r | er | bb | so | 2b | 3b | hr | bf | bavg | wp | hbp | bk | sfa | sha |
| 2022 | | 3.89 | 1-0 | 5 | 1 | 0 | 0/1 | 0 | 9.0 | 9 | 6 | 5 | 5 | 8 | 1 | 0 | 1 | 44 | .237 | 2 | 1 | 0 | 0 | 0 |
| TOTAL | | 3.89 | 1-0 | 5 | 1 | 0 | 0/1 | 0 | 9.0 | 9 | 6 | 5 | 5 | 8 | 1 | 0 | 1 | 44 | .237 | 2 | 1 | 0 | 0 | 0 |
| | | | | | CL | OP | TON | I'S C | ARE | ER S | ST/ | ٩TS | 6 (A | TL | SU |) | | | | | | | | |
| Year | era | w-l | арр | gs | cg | sho | S | / | ip | h | r | er | bb | so | 2b | 3b | hr | bf | bavg | wp | hbp | <u>) t</u> | bk s | sfa |
| 2025 | 1.73 | 4-0 | 6 | 3 | 2 | 1/1 | (|) 24 | .1 1 | 0 | 8 | 6 | 18 | 27 | 0 | 0 | 2 | 100 | .123 | 1 | 0 | j | 0 | 0 |
| TOTAL | 1.73 | 4-0 | 6 | 2 | 2 | 1/1 | |) 24 | .1 1 | 0 | 8 | 6 | 18 | 27 | 0 | ^ | 0 | 100 | .123 | 4 | 0 | ` | 0 | ^ |



Hits

Doubles

Home Runs

Total Bases

Runs Scored

Total Bases

Runs Scored

Hit By Pitch

Sac Hits

At Bats Stolen Bases

Putouts

Assists

Sacrifice Flies

RBIs

Walks

Triples

RBIs

ALIX FRANKLIN

Infield · 5-7 · Freshman · L/R · HS · St. Amant, La. (St. Amant HS)

Complete bio

N/A


2, Southern Miss (02/22/25)

Freshman Season (2025)

- A three-time Louisiana 5A State Champion (2022-24) and four-time All-State selection.
- Tabbed the 2024 5A District MVP
- Won the 2024 Alliance Fastpitch National Championship with the Texas Bombers Gold Scott Smith club.

20

2025 SEASON GAME-BY-GAME



On base pct. .000 • Slugging pct. .000

| Walks | N/A |
|-----------------|-----------------------------|
| Hit By Pitch | N/A |
| Sacrifice Flies | N/A |
| Sac Hits | N/A |
| At Bats | 2, Southern Miss (02/22/25) |
| Stolen Bases | N/A |
| Putouts | N/A |
| Assists | N/A |
| | |
| | GAME CAREER HIGHS |
| SINGLE- | GAME CAREER HIGHS |
| | |
| Hits | N/A |

| Year | avg | gp-gs | ab | r | h | 2b | 3b | hr | rbi | tb | slg% | bb | hbp | so | gdp | ob% | sf | sh | sb-att | ро | а | е | fld% |
|-------|------|-------|----|---|---|----|----|----|-----|----|------|----|-----|----|-----|------|----|----|--------|----|---|---|------|
| 2025 | .000 | 2-1 | 3 | 0 | 0 | 0 | 0 | 0 | 0 | 0 | .000 | 0 | 0 | 1 | 0 | .000 | 0 | 0 | 0-0 | 0 | 0 | 0 | .000 |
| TOTAL | .000 | 2-1 | 3 | 0 | 0 | 0 | 0 | 0 | 0 | 0 | .000 | 0 | 0 | 1 | 0 | .000 | 0 | 0 | 0-0 | 0 | 0 | 0 | .000 |



MADYSON MANNING

22

Infield • 5-9 • Sophomore • R/R • 1L • West Monroe, La. (West Monroe HS)

SINGLE-GAME SEASON HIGHS

| 1, South Alabama (03/07/25) Nicholls (02/22/25) |
|--|
| N/A |
| N/A |
| N/A |
| 1, South Alabama (03/07/25) |
| Nicholls (02/22/25) |
| 1, #23 Kentucky (03/15/25) |
| South Alabama (03/07/25) |
| 1, South Alabama (03/07/25) |
| N/A |
| N/A |
| N/A |
| N/A |
| 4, South Alabama (03/07/25) |
| N/A |
| 4, South Alabama (03/07/25) |
| N/A |
| |

SINGLE-GAME CAREER HIGHS

| Hits | 2, Liberty (05/04/24) |
|--------------------|-----------------------------------|
| Doubles | 1, vs. #11/12 Missouri (05/10/24) |
| Triples | N/A |
| Home Runs | N/A |
| Total Bases | 2, vs. #11/12 Missouri (05/10/24) |
| | Liberty (05/04/24) |
| RBIs | 1, Five Times |
| Runs Scored | 1, Three Times |
| Walks | 1, SixTimes |
| Hit By Pitch | N/A |
| Sacrifice Flies | s N/A |
| Sac Hits | 2, #13/15 Arkansas (04/26/24) |
| At Bats | 4, South Alabama (03/07/25) |
| Stolen Bases | N/A |
| Putouts | 4, South Alabama (03/07/25) |
| Assists | 4, vs. #20 Alabama (05/08/24) |
| | |

Complete bio

Sophomore Season (2025)

- Drove in first RBI single of the season and had a career-high four putouts vs. South Alabama (March 7).
- \cdot Started in all 18 games she appeared in in 2024.
- \cdot Had a .302 batting average with eight hits, scored two runs and had three RBI in 2024
- First career extra-base hit was an RBI double against No. 11/12 Missouri (May 10) in the SEC Tournament.
- Played club for the Bombers/Albert after three summers with the Birmingham Thunderbolts.

2025 SEASON GAME-BY-GAME

| Date Feb 14 | Opponent UT ARLINGTON | Pos ph | AB 1 | R 0 | н 0 | RBI 0 | 2B 0 | зв 0 | hr 0 | вв 0 | SB 0 | cs 0 | нвр 0 | sac 0 | SF 0 | GDP 0 | к 0 | РО 0 | A 0 | E O | Avg .000 |
|----------------|--------------------------|-----------|----------------|---------------|--------|----------|----------------|----------------|---------|----------------|----------------|---------|-----------------|----------|---------|----------|---------------|----------------|---------------|--------|--------------------|
| Feb 15 | NORTHWESTERN | ph | 1 | 0 | 0 | 0 | 0 | 0 | 0 | 0 | 0 | 0 | 0 | 0 | 0 | 0 | 0 | 0 | 0 | 0 | .000 |
| Feb 22 | NICHOLLS | ph | 1 | 0 | 1 | 0 | 0 | 0 | 0 | 0 | 0 | 0 | 0 | 0 | 0 | 0 | 0 | 0 | 0 | 0 | .333 |
| Feb 28 | vs Utah | *ḋh | 2 | 0 | 0 | 0 | 0 | 0 | 0 | 0 | 0 | 0 | 0 | 0 | 0 | 0 | 0 | 0 | 0 | 0 | .200 |
| Mar 07 | SOUTH ALABAMA | *dh/1b | 4 | 1 | 1 | 1 | 0 | 0 | 0 | 0 | 0 | 0 | 0 | 0 | 0 | 0 | 0 | 4 | 0 | 0 | .222 |
| Mar 15 | KENTUCKY | ph | 1 | 0 | 0 | 1 | 0 | 0 | 0 | 0 | 0 | 0 | 0 | 0 | 0 | 0 | 0 | 0 | 0 | 0 | .200 |
| Mar 16 | KENTUCKY | *ḋh | 2 | 0 | 0 | 0 | 0 | 0 | 0 | 0 | 0 | 0 | 0 | 0 | 0 | 0 | 1 | 0 | 0 | 0 | .167 |
| Totals | | 3gs | 12 | 1 | 2 | 2 | 0 | 0 | 0 | 0 | 0 | 0 | 0 | 0 | 0 | 0 | 1 | 4 | 0 | 0 | .167 |

On base pct. .167 • Slugging pct. .167

| | | | | | Ν | IAN | NIN | G'S | CA | RE | ER S | TA | ΓS | | | | | | | | | | |
|-------|------|-------|----|---|----|-----|-----|-----|-----|----|------|----|-----|----|-----|------|----|----|--------|----|----|---|-------|
| Year | avg | gp-gs | ab | r | h | 2b | 3b | hr | rbi | tb | slg% | bb | hbp | so | gdp | ob% | sf | sh | sb-att | ро | а | е | fld% |
| 2024 | .320 | 18-18 | 25 | 2 | 8 | 1 | 0 | 0 | 3 | 9 | .360 | 6 | 0 | 6 | 0 | .452 | 0 | 4 | 0-0 | 12 | 23 | 2 | .946 |
| 2025 | .167 | 7-3 | 12 | 1 | 2 | 0 | 0 | 0 | 2 | 2 | .167 | 0 | 0 | 1 | 0 | .167 | 0 | 0 | 0-0 | 4 | 0 | 0 | 1.000 |
| TOTAL | .270 | 25-21 | 37 | 3 | 10 | 1 | 0 | 0 | 5 | 11 | .297 | 6 | 0 | 7 | 0 | .372 | 0 | 4 | 0-0 | 16 | 23 | 2 | .951 |



SIERRA DANIEL



Utility · 5-4 · Sophomore · L/R · 1L · Chandler, Ariz. (Seton Catholic Prep HS)

SINGLE-GAME SEASON HIGHS

| Hits | 2, Four Times |
|---|---|
| Doubles | 1, vs. Notre Dame (02/28/25) |
| Doubles | Central Arkansas (02/07/25) |
| Triples | N/A |
| Home Runs | 1, at #13/15 Georgia (03/21/25) |
| HOLLE KUIS | vs. Weber State (03/01/25) |
| Tatal Dagag | |
| Total Bases | 4, at #13/15 Georgia (03/21/25) |
| | vs. Weber State (03/01/25) |
| RBIs | 3, at #13/15 Georgia (03/22/25) |
| Runs Scored | 3, Minnesota (03/09/25) |
| Walks | 2, at #13/15 Georgia (03/22/25) |
| Hit By Pitch | 1, ULM (03/05/25) |
| | #17/18 Virginia Tech (02/15/25) |
| Sacrifice Flies | ., = _ (= = = ,) |
| | #17/18 Virginia Tech (02/16/25) |
| Sac Hits | 1, vs. Weber State (03/01/25) |
| 6 | at Cal State Fullerton (02/27/25) |
| At Bats | 3, Four Times |
| Stolen Bases | 1, Six Times |
| Putouts | 3, vs. Weber State (03/01/25) |
| | #17/18 Virginia Tech (02/15/25) |
| Assists | 5, #23 Kentucky (03/14/25) |
| | |
| SINGLE | -GAME CAREER HIGHS |
| SINGLE Hits | 3, Austin Peay (02/24/24) |
| | 3, Austin Peay (02/24/24) |
| Hits Doubles | |
| Hits | 3, Austin Peay (02/24/24) 1, Three Times 1, #3 Texas (03/12/24) |
| Hits Doubles Triples | 3, Austin Peay (02/24/24) 1, Three Times 1, #3 Texas (03/12/24) 1, at #13/15 Georgia (03/21/25) |
| Hits Doubles Triples | 3, Austin Peay (02/24/24) 1, Three Times 1, #3 Texas (03/12/24) 1, at #13/15 Georgia (03/21/25) vs. Weber State (03/01/25) |
| Hits Doubles Triples Home Runs | 3, Austin Peay (02/24/24) 1, Three Times 1, #3 Texas (03/12/24) 1, at #13/15 Georgia (03/21/25) vs. Weber State (03/01/25) 4, at #13/15 Georgia (03/21/25) |
| Hits Doubles Triples Home Runs Total Bases | 3, Austin Peay (02/24/24) 1, Three Times 1, #3 Texas (03/12/24) 1, at #13/15 Georgia (03/21/25) vs. Weber State (03/01/25) 4, at #13/15 Georgia (03/21/25) vs. Weber State (03/01/25) |
| Hits Doubles Triples Home Runs Total Bases RBIs | 3, Austin Peay (02/24/24) 1, Three Times 1, #3 Texas (03/12/24) 1, at #13/15 Georgia (03/21/25) vs. Weber State (03/01/25) 4, at #13/15 Georgia (03/21/25) vs. Weber State (03/01/25) 3, at #13/15 Georgia (03/22/25) |
| Hits Doubles Triples Home Runs Total Bases | 3, Austin Peay (02/24/24) 1, Three Times 1, #3 Texas (03/12/24) 1, at #13/15 Georgia (03/21/25) vs. Weber State (03/01/25) 4, at #13/15 Georgia (03/21/25) vs. Weber State (03/01/25) 3, at #13/15 Georgia (03/22/25) 3, Minnesota (03/09/25) |
| Hits Doubles Triples Home Runs Total Bases RBIs Runs Scored | 3, Austin Peay (02/24/24) 1, Three Times 1, #3 Texas (03/12/24) 1, at #13/15 Georgia (03/21/25) vs. Weber State (03/01/25) 4, at #13/15 Georgia (03/21/25) vs. Weber State (03/01/25) 3, at #13/15 Georgia (03/22/25) 3, Minnesota (03/09/25) Austin Peay (02/24/24) |
| Hits Doubles Triples Home Runs Total Bases RBIs Runs Scored Walks | 3, Austin Peay (02/24/24) 1, Three Times 1, #3 Texas (03/12/24) 1, at #13/15 Georgia (03/21/25) vs. Weber State (03/01/25) 4, at #13/15 Georgia (03/21/25) vs. Weber State (03/01/25) 3, at #13/15 Georgia (03/22/25) 3, Minnesota (03/09/25) Austin Peay (02/24/24) 2, at #13/15 Georgia (03/22/25) |
| Hits Doubles Triples Home Runs Total Bases RBIs Runs Scored | 3, Austin Peay (02/24/24) 1, Three Times 1, #3 Texas (03/12/24) 1, at #13/15 Georgia (03/21/25) vs. Weber State (03/01/25) 4, at #13/15 Georgia (03/21/25) vs. Weber State (03/01/25) 3, at #13/15 Georgia (03/22/25) 3, Minnesota (03/09/25) Austin Peay (02/24/24) 2, at #13/15 Georgia (03/22/25) 1, ULM (03/05/25) |
| Hits Doubles Triples Home Runs Total Bases RBIs Runs Scored Walks Hit By Pitch | 3, Austin Peay (02/24/24) 1, Three Times 1, #3 Texas (03/12/24) 1, at #13/15 Georgia (03/21/25) vs. Weber State (03/01/25) 4, at #13/15 Georgia (03/21/25) vs. Weber State (03/01/25) 3, at #13/15 Georgia (03/22/25) 3, Minnesota (03/09/25) Austin Peay (02/24/24) 2, at #13/15 Georgia (03/22/25) 1, ULM (03/05/25) #17/18 Virginia Tech (02/15/25) |
| Hits Doubles Triples Home Runs Total Bases RBIs Runs Scored Walks Hit By Pitch Sacrifice Flies | 3, Austin Peay (02/24/24) 1, Three Times 1, #3 Texas (03/12/24) 1, at #13/15 Georgia (03/21/25) vs. Weber State (03/01/25) 4, at #13/15 Georgia (03/21/25) vs. Weber State (03/01/25) 3, at #13/15 Georgia (03/22/25) 3, Minnesota (03/09/25) Austin Peay (02/24/24) 2, at #13/15 Georgia (03/22/25) 1, ULM (03/05/25) #17/18 Virginia Tech (02/15/25) 5 1, ULL (03/11/25) |
| Hits Doubles Triples Home Runs Total Bases RBIS Runs Scored Walks Hit By Pitch Sacrifice Flies | 3, Austin Peay (02/24/24) 1, Three Times 1, #3 Texas (03/12/24) 1, at #13/15 Georgia (03/21/25) vs. Weber State (03/01/25) 4, at #13/15 Georgia (03/21/25) vs. Weber State (03/01/25) 3, at #13/15 Georgia (03/22/25) 3, Minnesota (03/09/25) Austin Peay (02/24/24) 2, at #13/15 Georgia (03/22/25) 1, ULM (03/05/25) #17/18 Virginia Tech (02/15/25) s 1, ULL (03/11/25) #17/18 Virginia Tech (02/16/25)) |
| Hits Doubles Triples Home Runs Total Bases RBIS Runs Scored Walks Hit By Pitch Sacrifice Flies Sac Hits | 3, Austin Peay (02/24/24) 1, Three Times 1, #3 Texas (03/12/24) 1, at #13/15 Georgia (03/21/25) vs. Weber State (03/01/25) 4, at #13/15 Georgia (03/21/25) vs. Weber State (03/01/25) 3, at #13/15 Georgia (03/22/25) 3, Minnesota (03/09/25) Austin Peay (02/24/24) 2, at #13/15 Georgia (03/22/25) 1, ULM (03/05/25) #17/18 Virginia Tech (02/15/25) 5 1, Five Times |
| Hits Doubles Triples Home Runs Total Bases RBIS Runs Scored Walks Hit By Pitch Sacrifice Flies Sac Hits At Bats | 3, Austin Peay (02/24/24) 1, Three Times 1, #3 Texas (03/12/24) 1, at #13/15 Georgia (03/21/25) vs. Weber State (03/01/25) 4, at #13/15 Georgia (03/21/25) vs. Weber State (03/01/25) 3, at #13/15 Georgia (03/22/25) 3, Minnesota (03/09/25) Austin Peay (02/24/24) 2, at #13/15 Georgia (03/22/25) 1, ULM (03/05/25) #17/18 Virginia Tech (02/15/25) 5 1, ULL (03/11/25) #17/18 Virginia Tech (02/16/25)) 1, Five Times 6, vs. #20 Alabama (05/08/24) |
| Hits Doubles Triples Home Runs Total Bases RBIs Runs Scored Walks Hit By Pitch Sacrifice Flies Sac Hits At Bats Stolen Bases | 3, Austin Peay (02/24/24) 1, Three Times 1, #3 Texas (03/12/24) 1, at #13/15 Georgia (03/21/25) vs. Weber State (03/01/25) 4, at #13/15 Georgia (03/21/25) vs. Weber State (03/01/25) 3, at #13/15 Georgia (03/22/25) 3, Minnesota (03/09/25) Austin Peay (02/24/24) 2, at #13/15 Georgia (03/22/25) 1, ULM (03/05/25) #17/18 Virginia Tech (02/15/25) 5 1, Five Times 6, vs. #20 Alabama (05/08/24) 2, Austin Peay (02/24/24) |
| Hits Doubles Triples Home Runs Total Bases RBIS Runs Scored Walks Hit By Pitch Sacrifice Flies Sac Hits At Bats Stolen Bases Putouts | 3, Austin Peay (02/24/24) 1, Three Times 1, #3 Texas (03/12/24) 1, at #13/15 Georgia (03/21/25) vs. Weber State (03/01/25) 4, at #13/15 Georgia (03/21/25) vs. Weber State (03/01/25) 3, at #13/15 Georgia (03/22/25) 3, Minnesota (03/09/25) Austin Peay (02/24/24) 2, at #13/15 Georgia (03/22/25) 1, ULM (03/05/25) #17/18 Virginia Tech (02/15/25) 5 1, Five Times 6, vs. #20 Alabama (05/08/24) 2, Austin Peay (02/24/24) 5, Houston (02/24/24) |
| Hits Doubles Triples Home Runs Total Bases RBIs Runs Scored Walks Hit By Pitch Sacrifice Flies Sac Hits At Bats Stolen Bases | 3, Austin Peay (02/24/24) 1, Three Times 1, #3 Texas (03/12/24) 1, at #13/15 Georgia (03/21/25) vs. Weber State (03/01/25) 4, at #13/15 Georgia (03/21/25) vs. Weber State (03/01/25) 3, at #13/15 Georgia (03/22/25) 3, Minnesota (03/09/25) Austin Peay (02/24/24) 2, at #13/15 Georgia (03/22/25) 1, ULM (03/05/25) #17/18 Virginia Tech (02/15/25) 5 1, Five Times 6, vs. #20 Alabama (05/08/24) 2, Austin Peay (02/24/24) |

Complete bio

Sophomore Season (2025)

- Has a .417 batting average in 23 starts and 26 appearances this season.
- Hit 3-for-7, including a home run and five RBI in SEC series at Georgia (March 21-23).
- · Hit her first career home run, a two-run shot, versus Weber State (March 1).
- Finished 2024 with a .300 batting average with 27 hits, 22 runs, 4 RBI and was 5-for-5 in stolen bases.
- A two-time Arizona Conference Offensive Player of the Year and 2021 Region Player of the Year.

2025 SEASON GAME-BY-GAME

| Date | Opponent | Pos | AB | Ŗ | Н | RBI | 2B | 3B | HR | BB | SB | cs | HBP SA | | | GDP | K | PO | Ą | Ē | Avg |
|------------------|---------------------------|--------------|----|----|--------|-----|--------|--------|--------|----|--------|--------|--------|--------|---|--------|--------|--------|----|---|-------|
| Feb 07 | CENTRAL ARK | *2b | 2 | 1 | 2 | 2 | 1 | 0 | Q | Q | Q | 0 | 0 0 | õ | Q | Q | 0 | 0 0 | 4 | 0 | 1.000 |
| Feb 08 | CENTRAL ARK | *2b | 2 | Ŭ | Ŭ | Ŭ | Ŭ, | 0 | Ŭ, | 1 | Ŭ | Ŭ | Ŭ | 0 | Ŭ | Ŭ | Ŭ, | 0 | Ŭ | 0 | .500 |
| Feb 14 | UT ARLINGTON | 2b | Ŭ, | 0 | U U | Ŭ | Ŭ | 0 | U U | Ŭ | Ŭ | U U | Ŭ, | 0 | 0 | Ŭ, | U U | 1 | Ŭ | 0 | .500 |
| Feb 14 | NORTHWESTERN | 2b | 0 | U | U | 0 | 0 | Ŭ | Ŭ | U | U | Ŭ | U | 0 | Ŭ | Ŭ | U | U U | 0 | 0 | .500 |
| Feb 15 | VIRGINIA TECH | *2b | 3 | 1 | 1 | 0 | Ŭ | Ŭ | U U | Ŭ | 1 | U U | 1 | 0 0 | 0 | Ŭ, | 0 | 3 | 1 | 0 | .429 |
| Feb 16 | VIRGINIA TECH | *2b *2b | 7 | 0 | Ŭ | | U U | U U | U U | Ŭ | U U | Ŭ | U U | 0 | | U U | | U U | 2 | | .375 |
| Feb 21 | PENN ST | | 2 | | 0 | 0 | Ŭ | Ŭ | U U | Ŭ | Ŭ | 0 | 0 | U 0 | 0 | U U | | 2 | 2 | 0 | .300 |
| Feb 22 Feb 22 | SOUTHERN MISS NICHOLLS | ph/2b *2b | 4 | 5 | 5 | Ŭ | U U | U U | U U | Ŭ | 0 | Ŭ | U U | 0 | 0 | U U | U U | U U | 1 | 0 | .333 |
| Feb 22 Feb 27 | vs UCLA | *2b | 4 | 2 | 4 | 1 | 0 | 0 | 0 | 0 | | 0 | 0 | 0 | 0 | 0 | 1 | 4 | 2 | 0 | .429 |
| Feb 27 | at Cal State Fullerton | *2b | 2 | 1 | 4 | 4 | Ň | 0 | Ň | 0 | 1 | U U | Ň | 1 | 0 | Ň | 4 | 4 | 4 | 0 | .412 |
| Feb 28 | vs Utah | *2b | 2 | 4 | 4 | 2 | 0 | 0 | 0 | 1 | | 1 | 0 | | 0 | ő | ő | - | | ŏ | .450 |
| Feb 28 | vs Notre Dame | *2b | 2 | 1 | - 1 | 1 | 1 | 0 | 0 | 6 | 0 | | 0 | ő | 0 | 0 | 1 | | 2 | ŏ | .455 |
| Mar 01 | vs Weber St. | *2b | 4 | 2 | 1 | 2 | Ó | ŏ | 1 | 1 | Ň | Ň | Ň | 1 | Ň | Ň | ó | 3 | 1 | ŏ | .430 |
| Mar 05 | ULM | *2b | 2 | 2 | 1 | 6 | ň | ň | 6 | 6 | 1 | ň | 1 | 6 | 0 | ň | ň | 2 | 1 | ŏ | .481 |
| Mar 07 | SOUTH ALABAMA | *2b | 2 | 1 | 6 | ň | Ň | ň | ň | 1 | 6 | ň | 6 | ň | ň | ň | 1 | 6 | 2 | ŏ | .448 |
| Mar 07 | SOUTH ALABAMA | *2b | 2 | 6 | ň | 0 | ň | ň | ň | 6 | ň | ň | ň | ŏ | 0 | ň | 6 | 2 | 6 | ŏ | .440 |
| Mar 08 | MINNESOTA | *2b | 2 | 2 | 1 | 1 | ň | ŏ | ň | 1 | 1 | ň | ň | ŏ | ň | ň | ŏ | 6 | 1 | ŏ | .424 |
| Mar 09 | MINNESOTA | *2b | 2 | 3 | 2 | ó | ŏ | ŏ | ŏ | 1 | ó | ŏ | ŏ | ň | ŏ | ŏ | ŏ | 1 | 3 | ŏ | .457 |
| Mar 11 | ULL | *2b | 1 | ŏ | 1 | ž | ŏ | ŏ | ŏ | ó | ŏ | ŏ | ŏ | ň | ĭ | ŏ | ŏ | 2 | ĭ | ŏ | .472 |
| Mar 14 | KENTUCKY | *2b | 2 | ŏ | ó | ົ | ŏ | ŏ | ŏ | ĭ | ŏ | ŏ | ŏ | 0 | ó | ŏ | ŏ | ō | 5 | ŏ | .447 |
| Mar 15 | KENTUCKY | *2b | 2 | ŏ | Ő | ŏ | ŏ | Ŏ | ŏ | Ó | ŏ | Ő | Õ | ŏ | Ň | Ő | ŏ | ĭ | ž | Ő | .425 |
| Mar 16 | KENTUCKY | *2Ď | 1 | ĭ | ŏ | ŏ | ŏ | ŏ | ŏ | ĭ | ŏ | ŏ | ŏ | ŏ | ŏ | ŏ | ŏ | - i | 1 | ŏ | .415 |
| Mar 21 | at Georgia | *2Ď | ż | Ż | Ĭ | Ĭ | Ŏ | ŏ | Ĭ | 1 | ŏ | Ŏ | Ŏ | ŏ | Ő | Ŏ | ŏ | 2 | 1 | Ĭ | .419 |
| Mar 22 | at Georgia | *2b | 2 | ō | 1 | 3 | Õ | Õ | Ó | 2 | Õ | Õ | Õ | Õ | Õ | Õ | Õ | 1 | 1 | Ó | .422 |
| Mar 23 | at Georgia | *2b | 3 | Õ | 1 | 1 | Õ | Õ | Õ | ō | 1 | Õ | Ó | 0 | Ő | Ō | Õ | 1 | 1 | Õ | .417 |
| Totals | | 23gs | 48 | 21 | 20 | 17 | 2 | 0 | 2 | 11 | 6 | 1 | 2 | 2 | 2 | 0 | 5 | 28 | 36 | 2 | .417 |

On base pct. .524 • Slugging pct. .583

DANIEL'S CAREER STATS

| Year | avg | gp-gs | ab | r | h | 2b | 3b | hr | rbi | tb | slg% | bb | hbp | so | gdp | ob% | sf | sh | sb-att | ро | а | е | fld% |
|-------|------|-------|-----|----|----|----|----|----|-----|----|------|----|-----|----|-----|------|----|----|--------|----|----|---|------|
| 2024 | .300 | 40-32 | 90 | 22 | 27 | 1 | 1 | 0 | 4 | 30 | .333 | 11 | 0 | 8 | 0 | .376 | 0 | 3 | 5-5 | 21 | 34 | 7 | .887 |
| 2025 | .417 | 26-23 | 48 | 21 | 20 | 2 | 0 | 2 | 17 | 28 | .583 | 11 | 2 | 5 | 0 | .524 | 2 | 2 | 6-7 | 28 | 36 | 2 | .970 |
| TOTAL | .341 | 66-55 | 138 | 43 | 47 | 3 | 1 | 2 | 21 | 58 | .420 | 22 | 2 | 13 | 0 | .433 | 2 | 5 | 11-12 | 49 | 70 | 9 | .930 |







Infield • 5-3 • Junior • R/R • 2L • Marietta, Ga. (Marietta HS)

SINGLE-GAME SEASON HIGHS

| | GAME SEASON HIGHS |
|-----------------|--------------------------------|
| Hits | 2, Charlotte (02/07/25) |
| Doubles | 1, Charlotte (02/07/25) |
| Triples | N/A |
| Home Runs | 1, vs. Notre Dame (02/28/25) |
| Total Bases | 4, vs. Notre Dame (02/28/25) |
| RBIs | 3, vs. Notre Dame (02/28/25) |
| Runs Scored | 2, Charlotte (02/08/25) |
| | Central Arkansas (02/07/25) |
| Walks | 2, vs. Weber State (03/01/25) |
| Hit By Pitch | 1, Minnesota (03/09/25) |
| | Central Arkansas (02/07/25) |
| Sacrifice Flies | 1, Minnesota (03/08/25) |
| Sac Hits | N/A |
| At Bats 4, # | 21/22 Northwestern (02/14/25) |
| | Charlotte (02/07/25) |
| Stolen Bases | N/A |
| Putouts | 1,Three Times |
| Assists | N/A |
| SINGLE- | GAME CAREER HIGHS |
| Hits | 2, Charlotte (02/07/25) |
| Doubles | 1, Charlotte (02/07/25) |
| | Southeastern La. (04/10/24) |
| Triples | 1, Prairie View A&M (05/19/23) |
| Home Runs | 1, vs. Notre Dame (02/28/25) |
| | at Nicholls (03/26/24) |
| Total Bases | 4, vs. Notre Dame (02/28/25) |
| | at Nicholls (03/26/24)) |
| RBIs | 3, vs. Notre Dame (02/28/25) |
| | at Nicholls (03/26/24) |
| Runs Scored | 2, Charlotte (02/08/25) |
| | Central Arkansas (02/07/25) |
| Walks | 2, vs. Weber State (03/01/25) |
| | at Nicholls (03/26/24) |
| Hit By Pitch | 1, Three Times |
| Sacrifice Flies | 1, Minnesota (03/08/25) |
| Sac Hits | N/A |
| At Bats 4, # | 21/22 Northwestern (02/14/25) |
| | Charlotte (02/07/25) |
| Stolen Bases | N/A |
| Putouts | 3, McNeese (03/21/23) |
| Assists | 3, #4/5 Tennessee (03/19/23) |
| | |

Complete bio

Junior Season (2025)

- Hit a three-run homer versus Notre Dame on Feb. 28.
- Had 15 at-bats, three RBI, five walks, and a .400 slugging percentage in 2023 and 2024.

Her first hit in 2024 was her first career home run at Nicholls in 2024. Also drew a career-high two walks.

Initially signed with LSU in November to join 2024 roster, but played on the 2023 team, becoming the first

true freshman mid-year enrollee since 2002 for the Tigers.

| | | 202 | 25 : | SE | AS | 50 | N | GΑ | M | E-I | BY | -G/ | ١ME | | | | | | | |
|----------------------------|--|---------------------------|----------------|--------------------|-------------|----------------------|----------------|--------------|--------------|----------------|----------------|-------------|----------------------|----------------|-----------------|-------------|----------------|--------------------|-------------|----------------------|
| Date Feb 07 Feb 07 | Opponent CHARLOTTE CENTRAL ARK | Pos *dh *of | АВ 4 | R 1 2 | н 2 1 | RBI 2 0 | 2B 1 | 3B 0 0 | HR 0 0 | BB 0 | SB 0 | сзн 0 | BP SAC 0 0 1 0 | SF 0 | GDP 0 | к 0 0 | РО 0 | A 0 0 | Е 0 0 | Avg .500 .600 |
| Feb 08 Feb 08 Feb 09 | CHARLOTTE CENTRAL ARK SOUTHEASTERN LA | *of *dh *dh | 2 2 2 | 2 0 0 | 1 0 0 | 0 | 0000 | 0000 | 0 | 1 0 1 | 0 | 0 0 0 | 0 0 0 0 0 0 | 000 | 0 0 0 | 0 0 0 | 1 0 0 | 0 0 0 | 0 0 0 | .571 .444 .364 |
| Feb 14 Feb 14 Feb 15 | UT ARLINGTON NORTHWESTERN NORTHWESTERN | *of *of *of/dh | 2 4 2 | 0 0 0 | 1 0 0 | 1 0 0 | 0 0 0 | 0 0 0 | 0 0 0 | 0 0 0 | 0 0 0 | 0 0 0 | 0 0 0 0 0 0 | 0000 | 0 0 0 | 020 | 1 0 0 | 0 0 0 | 0 0 0 | .385 .294 .263 |
| Feb 27 Feb 28 Mar 01 | vs UCLA vs Notre Dame vs Weber St. | *dh *dh *dh | 3 2 0 | 0 1 1 | 0 1 0 | 0 3 0 | 0 0 0 | 0 0 0 | 0 1 0 | 0 1 2 | 0 0 0 | 0 0 1 | 0 0 0 0 0 0 | 0 0 0 | 0 0 0 | 2 0 0 | 0 0 0 | 0 0 0 | 0 0 0 | .227 .250 .250 |
| Mar 05 Mar 07 Mar 08 | ULM SOUTH ALABAMA MINNESOTA | *dh ph/of *dh | 3 1 1 | 0 1 1 | 0 0 1 | 0 0 2 | 0 0 0 | 0 0 0 | 0 | 0 1 1 | 0000 | 0 0 0 | | 0 0 1 | 0000 | 1 0 0 | 0000 | 0 0 0 | 0 0 0 | .222 .214 .241 |
| Mar 09 Mar 14 Mar 21 | MINNESOTA KENTUCKY at Georgia | *dh *dh *dh | 2 2 3 | 1 1 0 | 1 0 0 | 1 0 0 | 0 0 0 | 0 0 0 | 0 0 0 | 0 1 0 | 0 | 0 0 0 | 1 0 0 0 0 0 | 0000 | 0 | 1 0 0 | 0000 | 0 0 0 | 0 0 0 | .258 .242 .222 |
| Mar 22 Mar 23 Totals | at Georgia at Georgia | *dh <u>*dh</u> 18gs | 3 1 40 | 1 0 12 | 0 0 8 | 1 0 11 | 0 0 1 | 0 0 0 | 0 0 1 | 1 1 10 | 0 0 0 | 0 0 1 | 0 0 0 0 2 0 | 0 0 1 | 0 | 1 0 7 | 0 0 3 | 0 0 0 | 0 0 0 | .205 .200 .200 |

On base pct. .377 • Slugging pct. .300

| WALKER'S C | CAREER | STATS |
|------------|--------|-------|
|------------|--------|-------|

| Year | avg | gp-gs | ab | r | h | 2b | 3b | hr | rbi | tb | slg% | bb | hbp | so | gdp | ob% | sf | sh | sb-att | ро | а | е | fld% |
|-------|------|-------|----|----|----|----|----|----|-----|----|------|----|-----|----|-----|------|----|----|--------|----|---|---|-------|
| 2023 | .267 | 16-6 | 15 | 4 | 4 | 0 | 1 | 0 | 3 | 6 | .400 | 5 | 1 | 4 | 1 | .476 | 0 | 0 | 0-0 | 8 | 7 | 4 | .789 |
| 2024 | .133 | 14-3 | 15 | 3 | 2 | 1 | 0 | 1 | 3 | 6 | .400 | 5 | 0 | 8 | 0 | .350 | 0 | 0 | 0-0 | 0 | 0 | 0 | .000 |
| 2025 | .200 | 19-18 | 40 | 12 | 8 | 1 | 0 | 1 | 11 | 12 | .300 | 10 | 2 | 7 | 0 | .377 | 1 | 0 | 0-1 | 3 | 0 | 0 | 1.000 |
| TOTAL | .200 | 49-27 | 70 | 19 | 14 | 2 | 1 | 2 | 17 | 24 | .343 | 20 | 3 | 19 | 1 | .394 | 1 | 0 | 0-1 | 11 | 7 | 4 | .818 |



SINGLE-GAME SEASON HIGHS

| Hits | N/A |
|-----------------|-----------------------------|
| Doubles | N/A |
| Triples | N/A |
| Home Runs | N/A |
| Total Bases | N/A |
| RBIs | 1, South Alabama (03/07/25) |
| Runs Scored | N/A |
| Walks | N/A |
| Hit By Pitch | N/A |
| Sacrifice Flies | N/A |
| Sac Hits | N/A |
| At Bats | 2, Three Times |
| Stolen Bases | N/A |
| Putouts | 10, UT Arlington (02/14/25) |
| Assists | 2, UT Arlington (02/14/25) |

JADA PHILLIPS



Catcher/Utility \cdot 5-4 \cdot Freshman \cdot R/R \cdot HS \cdot Bradenton, Fla. (Braden River HS)

Complete bio

Freshman Season (2025)

- Recorded first collegiate RBI with a groundout versus South Alabama (March 7).
- A three-time Player of the Year and Offensive and Defensive MVP (2021-2022, 2024).
- Won 2023 Atlanta Legacy Tournament with LLG Corn DPS club.

Played club ball for Hotshots/Mojo Ross (2018-2020), Tampa Mustangs/LLG Maguire (2020-2021), Tampa Mustangs TJ (2021) and LLG Corn DPS (2021-2024).

2025 SEASON GAME-BY-GAME

| Date | Opponent | Pos | AB | R | H | RBI | 2B | 3B | HŖ | BB | SB | СŞ | HBP | SAC | SF | GDP | Ķ | PO | A | Ę | Avg |
|--------|---------------|-------|----|---|---|-----|----|----|----|----|----|----|-----|-----|----|-----|---|----|---|---|------|
| Feb 08 | CHARLOTTE | *с | 2 | 0 | 0 | 0 | 0 | 0 | 0 | 0 | 0 | 0 | 0 | 0 | 0 | 0 | 0 | 4 | 0 | 0 | .000 |
| Feb 14 | UT ARLINGTON | *c | 2 | 0 | 0 | 0 | 0 | 0 | 0 | 0 | 0 | 0 | 0 | 0 | 0 | 0 | 1 | 10 | 2 | 0 | .000 |
| Feb 21 | SOUTHERN MISS | *c/dh | 2 | 0 | 0 | 0 | 0 | 0 | 0 | 0 | 0 | 0 | 0 | 0 | 0 | 0 | 0 | 4 | 0 | 0 | .000 |
| Mar 01 | vs Weber St. | С | 1 | 0 | 0 | 0 | 0 | 0 | 0 | 0 | 0 | 0 | 0 | 0 | 0 | 0 | 1 | 4 | 0 | 0 | .000 |
| Mar 07 | SOUTH ALABAMA | ph/c | 1 | 0 | 0 | 1 | 0 | 0 | 0 | 0 | 0 | 0 | 0 | 0 | 0 | 0 | 0 | 1 | 1 | 0 | .000 |
| Totals | | 3gs | 8 | 0 | 0 | 1 | 0 | 0 | 0 | 0 | 0 | 0 | 0 | 0 | 0 | 0 | 2 | 23 | 3 | 0 | .000 |

On base pct. .000 • Slugging pct. .000

| Hits | N/A |
|-----------------|-----------------------------|
| Doubles | N/A |
| Triples | N/A |
| Home Runs | N/A |
| Total Bases | N/A |
| RBIs | 1, South Alabama (03/07/25) |
| Runs Scored | N/A |
| Walks | N/A |
| Hit By Pitch | N/A |
| Sacrifice Flies | N/A |
| Sac Hits | N/A |
| At Bats | 2, Three Times |
| Stolen Bases | N/A |
| Putouts | 10, UT Arlington (02/14/25) |
| Assists | 2, UT Arlington (02/14/25) |
| | |

SINGLE-GAME CAREER HIGHS

PHILLIPS' CAREER STATS

| Year | avg | gp-gs | ab | r | h | 2b | 3b | hr | rbi | tb | slg% | bb | hbp | so | gdp | ob% | sf | sh | sb-att | ро | а | е | fld% |
|-------|------|-------|----|---|---|----|----|----|-----|----|------|----|-----|----|-----|------|----|----|--------|----|---|---|-------|
| 2025 | .000 | 5-3 | 8 | 0 | 0 | 0 | 0 | 0 | 1 | 0 | .000 | 0 | 0 | 2 | 0 | .000 | 0 | 0 | 0-0 | 23 | 3 | 0 | 1.000 |
| TOTAL | .000 | 5-3 | 8 | 0 | 0 | 0 | 0 | 0 | 1 | 0 | .000 | 0 | 0 | 2 | 0 | .000 | 0 | 0 | 0-0 | 23 | 3 | 0 | 1.000 |



SYDNEY BERZON



Pitcher · 6-0 · Junior · R/R · 2L · Buffalo, N.Y. (Baylor HS)

SINGLE-GAME SEASON HIGHS

Innings Pitched 7.0, Seven Times Strikeouts 9, South Alabama (03/07/25) #17/18 Virginia Tech (02/16/25) Batters Faced 33, #17/18 Virginia Tech (02/16/25) 1, #23 Kentucky (03/16/25) Putouts Assists 3, at #13/15 Georgia (03/21/25) #23 Kentucky (03/16/25) Runners CS N/A

SINGLE-GAME CAREER HIGHS

| Innings Pitched 14.0, vs. #20 Alabama (05/08/24) | | | | | | | | | | |
|--|-----------------------------------|--|--|--|--|--|--|--|--|--|
| Strikeouts | 13, Boise State (02/22/24) | | | | | | | | | |
| Batters Face | ed 56, vs. #20 Alabama (05/08/24) | | | | | | | | | |
| Putouts | 1, Six Times | | | | | | | | | |
| Assists | 6, vs. #20 Alabama (05/08/24) | | | | | | | | | |
| Runners CS | 1, Four Times | | | | | | | | | |

Complete bio

Junior Season (2025)

- Started the 2025 season with a 13-0 record in the circle, marking the best start for an LSU pitcher.
- Recorded all three wins in the SEC series against then-No. 23 Kentucky (March 14-16)
- · Is a two-time NFCA All-American selection.
- Threw a career-high 13 strikeouts vs. Boise St. (Feb. 22, 2024).

 Threw a SEC Tournament record 14.0 innings (208 pitches) in the 2-1 win over No. 20 Alabama (May 8, 2024).

2025 SEASON GAME-BY-GAME

| Date Feb 09 Feb 15 Feb 16 Feb 28 Mar 07 Mar 09 Mar 14 Mar 16 Mar 21 | Opponent SOUTHEASTERN LA NORTHWESTERN VIRGINIA TECH vs Notre Dame SOUTH ALABAMA MINNESOTA KENTUCKY KENTUCKY | Pos *p *p *p *p *p *p *p | AB 0 0 0 0 0 0 0 0 | R 0 0 0 0 0 0 0 0 0 | H 0 0 0 0 0 0 0 0 0 0 0 0 0 0 0 0 0 0 0 | RBI 0 0 0 0 0 0 0 | 2B 0 0 0 0 0 0 0 0 | 3B 0 0 0 0 0 0 0 | HR 0 0 0 0 0 0 0 | BB 0 0 0 0 0 0 0 | SB 0 0 0 0 0 0 0 | CS 0 0 0 0 0 0 0 0 | HBP 0 0 0 0 0 0 0 | SAC 0 0 0 0 0 0 0 0 0 | SF 0 0 0 0 0 0 0 0 0 | GDP 0 0 0 0 0 0 0 0 | K 000000000000000000000000000000000000 | PO 0 0 0 0 0 0 0 | A 1 2 1 2 1 2 3 2 | E 0 0 0 0 0 0 0 0 | Avg .000 .000 .000 .000 .000 .000 .000 |
|--|---|---|--|--|---|---|--|---------------------------------------|---------------------------------------|---------------------------------------|---------------------------------------|--|--|--|---|---|---|--|---|---|---|
| Mar 09 Mar 14 | MINNESOTA KENTUCKY | *p *p *p | 0000 | 0000 | 0000 | 0000 | 0000 | 0000 | 0000 | 0000 | 0000 | 0000 | 0000 | 0000 | 0000 | 0000 | 0000 | 0 0 1 | 1 2 3 3 | 000 | .000 |
| Mar 23 Totals | at Georgia | *p 10gs | 0 | 0 | 0 | 0 | 0 | 0 | 0 | 0 | 0 | 0 | 0 | 0 | 0 | 0 | 0 | 0 1 | 1 17 | <u>0</u> 1 | .000 |

On base pct. .000 • Slugging pct. .000

#29 Sydney Berzon - 14 appearances (All games)

| Date Feb 07 | Opponent CENTRAL ARK | GS | IР 5.0 | н 2 | R 0 | er 0 | вв 0 | so 5 | 2B 0 | зв 0 | HR 0 | WP 0 | вк 0 | нвр 0 | ІВВ 0 | Score 10-0 | w-L 1-0 | Sv 0 | ERA 0.00 | NP 61 |
|----------------|-------------------------|----|------------------|--------|---------------|---------|----------------|----------------|----------------|----------------|---------|----------------|----------------|----------|-----------------|----------------------|-------------------|---------|--------------------|-----------------|
| Feb 09 | SOUTHEASTERN LA | * | 7.0 | 6 | 2 | 1 | 1 | 4 | 1 | 0 | 0 | 0 | 0 | 1 | 0 | 3-2 | 2-0 | 0 | 0.58 | 98 |
| Feb 15 | NORTHWESTERN | * | 5.0 | Ž | ō | Ó | Ż | Ż | Ó | Õ | Õ | 1 | Õ | Ó | Õ | 8-0 | 3-0 | Õ | 0.41 | 78 |
| Feb 16 | VIRGINIA TECH | * | 7.0 | 8 | 4 | 3 | 1 | 9 | 2 | 0 | 2 | 1 | 0 | Ó | Ó | 7-4 | 4-0 | 0 | 1.17 | 126 |
| Feb 21 | PENN ST | * | 5.0 | 5 | 1 | 1 | 1 | 5 | 2 | 0 | 0 | 1 | 0 | 0 | 0 | 10-1 | 5-0 | 0 | 1.21 | 85 |
| Feb 27 | vs UCLA | * | 7.0 | 5 | 1 | 1 | 1 | 4 | 1 | 0 | 0 | 1 | 0 | 0 | 0 | 2-1 | 6-0 | 0 | 1.17 | 102 |
| Feb 28 | vs Notre Dame | * | 5.0 | 2 | 0 | 0 | 0 | 7 | 0 | 0 | 0 | 0 | 0 | 2 | 0 | 10-0 | 7-0 | 0 | 1.02 | 55 |
| Mar 07 | SOUTH ALABAMA | * | 7.0 | 2 | 0 | 0 | 1 | 9 | 0 | 0 | 0 | 1 | 0 | 1 | 0 | 2-0 | 8-0 | 0 | 0.88 | 101 |
| Mar 09 | MINNESOTA | * | 5.0 | 10 | 2 | 2 | 1 | 3 | 0 | 0 | 1 | 0 | 0 | 0 | 0 | 10-2 | 9-0 | 0 | 1.06 | 82 |
| Mar 14 | KENTUCKY | * | 7.0 | 3 | 1 | 0 | 2 | 5 | 0 | 0 | 0 | 0 | 0 | 0 | 0 | 4-1 | 10-0 | 0 | 0.93 | 89 |
| Mar 15 | KENTUCKY | | 1.1 | 0 | 0 | 0 | 0 | 0 | 0 | 0 | 0 | 0 | 0 | 0 | 0 | 6-4 | 11-0 | 0 | 0.91 | 13 |
| Mar 16 | KENTUCKY | * | 7.0 | 9 | 2 | 2 | 1 | 4 | 2 | 0 | 0 | 0 | 0 | 1 | 0 | 8-2 | 12-0 | 0 | 1.02 | 116 |
| Mar 21 | at Georgia | * | 7.0 | 5 | 3 | 1 | 3 | 4 | 0 | 0 | 0 | 0 | 0 | 0 | 0 | 5-3 | 13-0 | 0 | 1.02 | 105 |
| Mar 23 | at Georgia | * | 3.1 | 8 | 9 | 9 | 1 | 4 | 0 | 0 | 1 | 1 | 0 | 0 | 0 | 3-11 | 13-1 | 0 | 1.78 | 67 |
| Totals | - | 13 | 78.2 | 67 | 25 | 20 | 15 | 70 | 8 | 0 | 4 | 6 | 0 | 5 | 0 | 88-31 | 13-1 | 0 | 1.78 | - |

| BERZON'S CAREER STATS | | | | | | | | | | | | | | | | | | | | | | | | |
|-----------------------|------|-------|-----|----|----|------|----|-------|-----|-----|------|-----|------------|----|-----|------|-----|----|--------|----|-----|----|-----|------|
| Year | avg | gp-gs | ab | r | h | 2b | 3b | hr | rbi | tb | slg% | bb | hbp | so | gdp | ob% | sf | sh | sb-att | | ро | а | е | fld% |
| 2023 | .000 | 0-0 | 0 | 0 | 0 | 0 | 0 | 0 | 0 | 0 | .000 | 0 | 0 | 0 | 0 | .000 | 0 | 0 | 0-0 | | 3 | 30 | 2 | .943 |
| 2024 | .000 | 40-23 | 0 | 0 | 0 | 0 | 0 | 0 | 0 | 0 | .000 | 0 | 0 | 0 | 0 | .000 | 0 | 0 | 0-0 | | 2 | 43 | 2 | .957 |
| 2025 | .000 | 0-0 | 0 | 0 | 0 | 0 | 0 | 0 | 0 | 0 | .000 | 0 | 0 | 0 | 0 | .000 | 0 | 0 | 0-0 | | 1 | 17 | 1 | .947 |
| TOTAL | .000 | 40-23 | 0 | 0 | 0 | 0 | 0 | 0 | 0 | 0 | .000 | 0 | 0 | 0 | 0 | .000 | 0 | 0 | 0-0 | | 6 | 90 | 5 | .950 |
| Year | era | w-l | арр | gs | cg | sho | sv | ip | h | r | er | bb | S 0 | 2b | 3b | hr | | bf | bavg | wp | hbp | bk | sfa | sha |
| 2023 | 1.91 | 14-8 | 30 | 17 | 11 | 4/0 | 3 | 143.0 | 112 | 51 | 39 | 40 | 127 | 10 | 2 | 10 | 59 | 97 | .209 | 10 | 13 | 0 | 1 | 7 |
| 2024 | 1.78 | 20-9 | 40 | 22 | 20 | 3/0 | 4 | 204.0 | 173 | 74 | 52 | 46 | 185 | 30 | 2 | 5 | 84 | 19 | .224 | 16 | 14 | 0 | 2 | 14 |
| 2025 | 1.78 | 13-1 | 14 | 13 | 12 | 4/0 | 0 | 78.2 | 67 | 25 | 20 | 15 | 70 | 8 | 0 | 4 | 32 | 26 | .225 | 6 | 5 | 0 | 3 | 5 |
| TOTAL | 1.83 | 47-18 | 84 | 52 | 43 | 11/0 | 7 | 425.2 | 352 | 150 | 111 | 101 | 382 | 48 | 4 | 19 | 177 | 2 | .219 | 32 | 32 | 0 | 6 | 26 |



ZOE CALVEZ



Outfield · 5-7 · Freshman · L/R · HS · Orlando, Fla. (West Orange HS)

SINGLE-GAME SEASON HIGHS

| Hits | N/A |
|-----------------|------------------------|
| Doubles | N/A |
| Triples | N/A |
| Home Runs | N/A |
| Total Bases | N/A |
| RBIs | N/A |
| Runs Scored | 1, Three Times |
| Walks | N/A |
| Hit By Pitch | N/A |
| Sacrifice Flies | N/A |
| Sac Hits | N/A |
| At Bats | 1, Nicholls (02/22/25) |
| Stolen Bases | N/A |
| Putouts | N/A |
| Assists | N/A |
| | |

Complete bio

Freshman Season (2025)

- A three-time FSHAA 7A All-State selection in Florida.
- · Helped West Orange High School team become a 2021-22 7A Softball Regional finalist.
- Was named West Orange Female Player of the Year.
 - Mother played softball at Florida State.

2025 SEASON GAME-BY-GAME

| Date Feb 07 | Opponent CENTRAL ARK | Pos pr | AB 0 | R 0 | н 0 | RBI 0 | 2B 0 | 3B 0 | HR 0 | вв 0 | SB 0 | cs 1 | HBP 0 | sac 0 | SF 0 | GDP 0 | к 0 | РО 0 | A 0 | E O | Avg .000 |
|----------------|-------------------------|-----------|----------------|---------------|--------|----------|----------------|---------|---------|----------------|----------------|---------|----------|----------|---------|----------|---------------|----------------|---------------|--------|-------------|
| Feb 08 | CHARLOTTE | pr | 0 | 1 | Ó | Ó | 0 | 0 | Ó | 0 | Ó | 0 | 0 | Ó | 0 | 0 | Ó | Ó | 0 | Ó | .000 |
| Feb 16 | VIRGINIA TECH | pr | 0 | 0 | 0 | 0 | 0 | 0 | 0 | 0 | 0 | 0 | 0 | 0 | 0 | 0 | 0 | 0 | 0 | 0 | .000 |
| Feb 22 | NICHOLLS | ph | 1 | 0 | 0 | 0 | 0 | 0 | 0 | 0 | 0 | 0 | 0 | 0 | 0 | 0 | 0 | 0 | 0 | 0 | .000 |
| Mar 07 | SOUTH ALABAMA | pr | 0 | 1 | 0 | 0 | 0 | 0 | 0 | 0 | 0 | 0 | 0 | 0 | 0 | 0 | 0 | 0 | 0 | 0 | .000 |
| Mar 11 | ULL | pr | 0 | 1 | 0 | 0 | 0 | 0 | 0 | 0 | 0 | 0 | 0 | 0 | 0 | 0 | 0 | 0 | 0 | 0 | .000 |
| Totals | | 0gs | 1 | 3 | 0 | 0 | 0 | 0 | 0 | 0 | 0 | 1 | 0 | 0 | 0 | 0 | 0 | 0 | 0 | 0 | .000 |

On base pct. .000 • Slugging pct. .000

Hits N/A Doubles N/A Triples N/A

SINGLE-GAME CAREER HIGHS

| Thpies | IN/A |
|-----------------|------------------------|
| Home Runs | N/A |
| Total Bases | N/A |
| RBIs | N/A |
| Runs Scored | 1, Three Times |
| Walks | N/A |
| Hit By Pitch | N/A |
| Sacrifice Flies | N/A |
| Sac Hits | N/A |
| At Bats | 1, Nicholls (02/22/25) |
| Stolen Bases | N/A |
| Putouts | N/A |
| Assists | N/A |
| | |

CALVEZ'S CAREER STATS

| Year | avg | gp-gs | ab | r | h | 2b | 3b | hr | rbi | tb | slg% | bb | hbp | so | gdp | ob% | sf | sh | sb-att | ро | а | е | fld% |
|-------|------|-------|----|---|---|----|----|----|-----|----|------|----|-----|----|-----|------|----|----|--------|----|---|---|------|
| 2025 | .000 | 6-0 | 1 | 3 | 0 | 0 | 0 | 0 | 0 | 0 | .000 | 0 | 0 | 0 | 0 | .000 | 0 | 0 | 0-1 | 0 | 0 | 0 | .000 |
| TOTAL | .000 | 6-0 | 1 | 3 | 0 | 0 | 0 | 0 | 0 | 0 | .000 | 0 | 0 | 0 | 0 | .000 | 0 | 0 | 0-1 | 0 | 0 | 0 | .000 |



DESTINY HARRIS



Outfield · 5-4 · Freshman · R/R · HS · Norfolk, Va. (Granby HS)

SINGLE-GAME SEASON HIGHS

| ONTOLL | |
|-----------------|-----------------------------|
| Hits | 1, South Alabama (03/07/25) |
| Doubles | N/A |
| Triples | N/A |
| Home Runs | N/A |
| Total Bases | N/A |
| RBIs | 1, South Alabama (03/07/25) |
| Runs Scored | N/A |
| Walks | N/A |
| Hit By Pitch | N/A |
| Sacrifice Flies | N/A |
| Sac Hits | N/A |
| At Bats | 1, South Alabama (03/07/25) |
| | Penn State (02/21/25) |
| Stolen Bases | N/A |
| Putouts | N/A |
| Assists | N/A |
| | |

SINGLE-GAME CAREER HIGHS


| Hits | 1, South Alabama (03/07/25) |
|-----------------|-----------------------------|
| Doubles | N/A |
| Triples | N/A |
| Home Runs | N/A |
| Total Bases | N/A |
| RBIs | 1, South Alabama (03/07/25) |
| Runs Scored | N/A |
| Walks | N/A |
| Hit By Pitch | N/A |
| Sacrifice Flies | N/A |
| Sac Hits | N/A |
| At Bats | 1, South Alabama (03/07/25) |
| | Penn State (02/21/25) |
| Stolen Bases | N/A |
| Putouts | N/A |
| Assists | N/A |

Complete bio

Freshman Season (2025)

- Hit an RBI single against South Alabama (March 7), the first of her career.
- Named 2024 Regional Player of the Year at Granby High School.
- A two-time Player of the Year, High School All-Region selection and All-State honoree.
- Has multiple club championship titles, including two in 2021 USA Championship.

2025 SEASON GAME-BY-GAME



On base pct. .500 • Slugging pct. .500

| | | | | | | Н | ARF | ris' | CA | REE | ER ST | ΓΑΤ | S | | | | | | | | | | |
|-------|------|-------|----|---|---|----|-----|------|-----|-----|-------|-----|-----|----|-----|------|----|----|--------|----|---|---|------|
| Year | avg | gp-gs | ab | r | h | 2b | 3b | hr | rbi | tb | slg% | bb | hbp | so | gdp | ob% | sf | sh | sb-att | ро | а | е | fld% |
| 2025 | .500 | 2-0 | 2 | 0 | 1 | 0 | 0 | 0 | 1 | 1 | .500 | 0 | 0 | 0 | 0 | .500 | 0 | 0 | 0-0 | 0 | 0 | 0 | .000 |
| TOTAL | .500 | 2-0 | 2 | 0 | 1 | 0 | 0 | 0 | 1 | 1 | .500 | 0 | 0 | 0 | 0 | .500 | 0 | 0 | 0-0 | 0 | 0 | 0 | .000 |



TORI EDWARDS



Utility · 5-11 · Redshirt Freshman · R/R · RS · Flower Mound, Texas (Edward S. Marcus HS)

SINGLE-GAME SEASON HIGHS

| Hits | 3, Five Times |
|-----------------|--------------------------------|
| Doubles | 1, Eight Times |
| Triples | N/A |
| Home Runs | 2, ULM (03/05/25) |
| | Central Arkansas (02/08/25) |
| Total Bases | 9, ULM (03/05/25) |
| | Central Arkansas (02/08/25) |
| RBIs | 6, ULM (03/05/25) |
| Runs Scored | 3, ULM (03/05/25) |
| | Southern Miss (02/21/25) |
| Walks | 2, Four Times |
| Hit By Pitch | 1, vs. #4 UCLA (02/27/25) |
| | Charlotte (02/07/25) |
| Sacrifice Flies | 1, Southeastern La. (02/09/25) |
| Sac Hits | N/A |
| At Bats | 4, Five Times |
| Stolen Bases | 1, Three Times |
| Putouts | 11, #23 Kentucky (03/14/25) |
| Assists | 1, Five Times |
| | |

SINGLE-GAME CAREER HIGHS

| Hits | 3, Five Times |
|-----------------|--------------------------------|
| Doubles | 1, Eight Times |
| Triples | N/A |
| Home Runs | 2, ULM (03/05/25) |
| | Central Arkansas (02/08/25) |
| Total Bases | 9, ULM (03/05/25) |
| | Central Arkansas (02/08/25) |
| RBIs | 6, ULM (03/05/25) |
| Runs Scored | 3, ULM (03/05/25) |
| | Southern Miss (02/21/25) |
| Walks | 2, Four Times |
| Hit By Pitch | 1, vs. #4 UCLA (02/27/25) |
| | Charlotte (02/07/25) |
| Sacrifice Flies | 1, Southeastern La. (02/09/25) |
| Sac Hits | N/A |
| At Bats | 4, Five Times |
| Stolen Bases | 1, Three Times |
| Putouts | 11, #23 Kentucky (03/14/25) |
| Assists | 1, Five TImes |
| | |

Complete bio

Redshirt Freshman Season (2025)

- Leads the team with 44 RBI, 11 home runs, 80 total bases and an .879 slugging percentage.
- · Has two games with two home runs and nine total bases (Central Arkansas Feb. 8; ULM March 5).
- First career home run was a grand slam against Charlotte (Feb. 8). Has two grand slams this season.
 - Is the eighth Tiger in program history to have multiple grand slams in a single season.
 - · Hit walk-off sac fly in the 3-2 victory against Southeastern La. (Feb. 9).

2025 SEASON GAME-BY-GAME

| Date Feb 07 | Opponent CHARLOTTE | Pos *1b | AB 3 | R 2 | н 2 | RBI | 2B | 3B 0 | HR 0 | BB | SB 0 | cs i | HBP SAC | | | K | PO | A 0 | E 0 | Avg .667 |
|------------------|------------------------|------------|---------|---------------|--------|-----|----|---------|---------|----|----------------|------|---------|-----|---|----------|--------|---------------|--------|-------------|
| Feb 07 | CENTRAL ARK | *1b | 2 | Ő | Ó | | 0 | Ő | 0 | 0 | Ő | Ő | | | 0 | 2 | 5 | ŏ | ŏ | .333 |
| Feb 07 | CHARLOTTE | *1b | 2 | 2 | 3 | U U | 1 | ŏ | 1 | Ň | ő | ő | 0 0 | | Ő | 2 | 6 | ŏ | Ň | .556 |
| Feb 08 | CENTRAL ARK | *1b | 3 | 2 | 3 | 4 | | | 2 | 0 | | | | | 0 | 0 | | | 1 | .667 |
| | SOUTHEASTERN LA | *1b | 2 | 2 | 2 | 4 | 0 | 0 | 2 | Ň | 0 | 0 | 0 0 | | ő | U N | 5 8 | 0 | Ó | |
| Feb 09 Feb 14 | UT ARLINGTON | *1b | 3 | 1 | 1 | - | 1 | | Ő | 0 | ő | ő | 0 0 | | Ő | 0 | 5 | ő | ŏ | .533 |
| | | | 2 | | | 2 | | 0 | 0 | U | | | 0 0 | | 0 | 0 | 5 | | | .500 |
| Feb 14 | NORTHWESTERN | *1b | 3 | | 2 | U I | Ŭ | 0 | Ŭ | | 0 | 0 | | | | | 4 | 0 | 0 | .429 |
| Feb 15 | NORTHWESTERN | *1b | 3 | U | 4 | | 0 | 0 | 0 | U | 0 | 0 | 0 (| 0 | 0 | U | 6 | 0 | 0 | .458 |
| Feb 15 | VIRGINIA TECH | *1b | 3 | 1 | 1 | Ų | 1 | Ŭ | Ŭ | 1 | Ŭ | Ŭ | 0 0 | U U | Ŭ | Ŭ | 4 | Ų | Ŭ | .444 |
| Feb 16 | VIRGINIA TECH | *1b | 4 | 1 | 1 | 1 | 1 | 0 | 0 | Ŭ | 0 | 0 | 0 0 | | | 2 | 9 | 1 | 0 | .419 |
| Feb 21 | PENN ST | *1b | 1 | 1 | 0 | 1 | 0 | 0 | 0 | 2 | Ų | 0 | 0 (| | 0 | 0 | (| 0 | 0 | .406 |
| Feb 21 | SOUTHERN MISS | *1b | 4 | 3 | 3 | 2 | Q | 0 | 0 | Q | 1 | Q | 0 0 | | 0 | Q | 6 | Q | 0 | .444 |
| Feb 22 | SOUTHERN MISS | *1b | 3 | Q | 1 | 1 | 0 | 0 | 0 | 2 | 0 | 0 | 0 (| | | Q | 5 | 1 | 0 | .436 |
| Feb 22 | NICHOLLS | *1b | 3 | 1 | 2 | 5 | Q | 0 | 1 | Q | 0 | Q | 0 (| | 0 | - 1 | 9 | Q | Q | .452 |
| Feb 27 | vs UCLA | *1b | 2 | Q | 1 | 1 | Q | 0 | Q | Q | 0 | 0 | 1 (| 0 | | 1 | 9 | Q | 0 | .455 |
| Feb 27 | at Cal State Fullerton | *1b | 2 | 0 | 0 | 0 | 0 | 0 | 0 | 2 | 0 | 0 | 0 (| | 0 | 0 | 5 | 1 | 0 | .435 |
| Feb 28 | vs Utah | *1b | 3 | 1 | 1 | 0 | 1 | 0 | 0 | 0 | 0 | 0 | 0 (| 0 | 0 | 0 | 6 | 0 | 0 | .429 |
| Feb 28 | vs Notre Dame | *1b | 4 | 2 | 2 | 2 | 0 | 0 | 1 | 0 | 0 | 0 | 0 (| 0 | 0 | 2 | 8 | 0 | 0 | .434 |
| Mar 01 | vs Weber St. | *1b | 3 | 0 | 1 | 0 | 0 | 0 | 0 | 0 | 0 | 1 | 0 (| 0 | 0 | 1 | 5 | 0 | 0 | .429 |
| Mar 05 | ULM | *1b | 3 | 3 | 3 | 6 | 0 | 0 | 2 | 0 | 1 | 0 | 0 (| 0 | 0 | 0 | 2 | 1 | 0 | .458 |
| Mar 07 | SOUTH ALABAMA | *1b | 3 | 0 | 0 | 0 | 0 | 0 | 0 | 1 | 0 | 0 | 0 (| 0 | 0 | 1 | 9 | 0 | 0 | .435 |
| Mar 07 | SOUTH ALABAMA | *1b | 1 | 2 | 1 | 2 | 0 | 0 | 1 | 2 | 1 | 0 | 0 (| 0 | 0 | 0 | 0 | 0 | 0 | .444 |
| Mar 08 | MINNESOTA | *1b | 3 | 1 | 0 | 1 | 0 | 0 | 0 | 0 | 0 | 0 | 0 (| 0 | 0 | 1 | 2 | 0 | 0 | .424 |
| Mar 09 | MINNESOTA | *1b | 3 | 0 | 1 | 0 | 1 | Ó | Ó | Ó | Ó | Ó | 0 0 | Ó | 0 | 1 | 3 | Ó | Ó | .420 |
| Mar 11 | ULL | *1b | - 3 | Ž | Ź | - Ă | Ó | Õ | 1 | Õ | Õ | Õ | Õ Ö | Ō | Õ | Ó | Ž | Õ | Õ | .431 |
| Mar 14 | KENTUCKY | *1b | 3 | 1 | 2 | 1 | Ō | Õ | Ó | Õ | Õ | Õ | Õ Ö | Õ | Õ | 1 | 11 | Õ | Õ | .440 |
| Mar 15 | KENTUCKY | *1Ď | ă | 1 | ī | ż | ŏ | ŏ | ĭ | ŏ | ŏ | ŏ | ŏč | ŏ | ŏ | Ó | .9 | ŏ | ŏ | .430 |
| Mar 16 | KENTUCKY | *1Ď | 3 | 1 | 1 | 2 | ŏ | Ŏ | 1 | Ĭ | ŏ | ŏ | ŏÒ | Ŏ | Ŏ | ŏ | 9 | Ő | ŏ | .427 |
| Mar 21 | at Georgia | *1b | 3 | Ó | Ó | ō | Õ | Õ | Ó | Ó | Õ | Õ | Õ Ö | | Ō | Õ | 9 | 1 | Õ | .412 |
| Mar 22 | at Georgia | *1Ď | ŭ, | ž | 3 | ŏ | ĭ | ŏ | ŏ | ŏ | ŏ | ŏ | ŏč | | Ĭ | ŏ | 5 | Ó | ŏ | .427 |
| Mar 23 | at Georgia | *1Ď | 2 | 1 | 1 | ŏ | ò | ŏ | ŏ | ĭ | ŏ | ŏ | ŏč | ŏ | ò | ŏ | 5 | õ | õ | .429 |
| Totals | ut coorgiu | 31gs | 91 | 32 | 39 | 44 | 8 | ŏ | 11 | 13 | 3 | 1 | 2 0 | 1 | Ť | 14 | 177 | 5 | Ť | .429 |
| | | 0.90 | 51 | 22 | 00 | | • | • | | .0 | 0 | | | | | | | 5 | | |

On base pct. .505 • Slugging pct. .879

| | | | | | ED |)WA | ٩RD | S' (| CAR | EEF | R ST/ | ATS | 5 | | | | | | | | | | |
|-------|------|-------|----|----|----|-----|-----|------|-----|-----|-------|-----|-----|----|-----|------|----|----|--------|-----|---|---|------|
| Year | avg | gp-gs | ab | r | h | 2b | 3b | hr | rbi | tb | slg% | bb | hbp | so | gdp | ob% | sf | sh | sb-att | ро | а | е | fld% |
| 2024 | .167 | 3-2 | 6 | 2 | 1 | 0 | 0 | 0 | 0 | 1 | .167 | 3 | 0 | 2 | 0 | .444 | 0 | 0 | 0-0 | 0 | 0 | 0 | .000 |
| 2025 | .429 | 31-31 | 91 | 32 | 39 | 8 | 0 | 11 | 44 | 80 | .879 | 13 | 2 | 14 | 1 | .505 | 1 | 0 | 3-4 | 177 | 5 | 1 | .995 |
| TOTAL | .412 | 34-33 | 97 | 34 | 40 | 8 | 0 | 11 | 44 | 81 | .835 | 16 | 2 | 16 | 1 | .500 | 1 | 0 | 3-4 | 177 | 5 | 1 | .995 |



SA'MYA JONES



Infield \cdot 5-3 \cdot Freshman \cdot R/R \cdot HS \cdot Pearland, Texas (Glenda Dawson HS)

SINGLE-GAME SEASON HIGHS

| Hits | N/A |
|-----------------|-----------------------|
| Doubles | N/A |
| Triples | N/A |
| Home Runs | N/A |
| Total Bases | N/A |
| RBIs | N/A |
| Runs Scored | 1, Seven Times |
| Walks | N/A |
| Hit By Pitch | N/A |
| Sacrifice Flies | N/A |
| Sac Hits | N/A |
| At Bats | 1, Nicholls(02/22/25) |
| | Penn State (02/21/25 |
| Stolen Bases | 1, Three Times |
| Putouts | N/A |
| Assists | N/A |
| | |

SINGLE-GAME CAREER HIGHS

| SINGLE-GA | |
|-----------------|-----------------------|
| Hits | N/A |
| Doubles | N/A |
| Triples | N/A |
| Home Runs | N/A |
| Total Bases | N/A |
| RBIs | N/A |
| Runs Scored | 1, Seven Times |
| Walks | N/A |
| Hit By Pitch | N/A |
| Sacrifice Flies | N/A |
| Sac Hits | N/A |
| At Bats | 1, Nicholls(02/22/25) |
| | Penn State (02/21/25 |
| Stolen Bases | 1, Three Times |
| Putouts | N/A |
| Assists | N/A |
| | |

Complete bio

Freshman Season (2025)

- A two-time Offensive MVP at Glenda Dawson High School.
- Was named a PGF All-American playing club for the Hotshots.
- \cdot In 2021 with her 16U team, she helped the Hotshots Nationals win the Oklahoma City Top Club
- Championship and the Colorado Sparkler National Championship.

2025 SEASON GAME-BY-GAME

| Date Feb 07 | Opponent CHARLOTTE | Pos pr | AB | R 0 | H | RBI | 2B | 3B | HR 0 | BB | SB 1 | cs | HBP | SAC | SF | GDP | ĸ | PO | A | E | Avg .000 |
|----------------|-----------------------|-----------|----|---------------|---|-----|----|----|---------|----|---------|----|-----|-----|----|-----|---|-----------|----------|---|-------------|
| Feb 09 | SOUTHEASTERN LA | pr | ŏ | ŏ | ŏ | ŏ | ŏ | ŏ | ŏ | ŏ | Ó | ŏ | ŏ | ŏ | ŏ | ŏ | ŏ | ŏ | ŏ | ŏ | .000 |
| Feb 15 | NORTHWESTERN | pr | 0 | 0 | 0 | 0 | 0 | 0 | 0 | 0 | 0 | 0 | 0 | 0 | 0 | 0 | 0 | 0 | 0 | 0 | .000 |
| Feb 15 | VIRGINIA TECH | pr | 0 | 0 | 0 | 0 | 0 | 0 | 0 | 0 | 0 | 0 | 0 | 0 | 0 | 0 | 0 | 0 | 0 | 0 | .000 |
| Feb 16 | VIRGINIA TECH | pr | 0 | 0 | 0 | 0 | 0 | 0 | 0 | 0 | 0 | 0 | 0 | 0 | 0 | 0 | 0 | 0 | 0 | 0 | .000 |
| Feb 21 | PENN ST | ph | 1 | 0 | 0 | 0 | 0 | 0 | 0 | 0 | 0 | 0 | 0 | 0 | 0 | 0 | 1 | 0 | 0 | 0 | .000 |
| Feb 21 | SOUTHERN MISS | pr | 0 | 1 | 0 | 0 | 0 | 0 | 0 | 0 | 1 | 0 | 0 | 0 | 0 | 0 | 0 | 0 | 0 | 0 | .000 |
| Feb 22 | SOUTHERN MISS | pr | 0 | 1 | 0 | 0 | 0 | 0 | 0 | 0 | 0 | 0 | 0 | 0 | 0 | 0 | 0 | 0 | 0 | 0 | .000 |
| Feb 22 | NICHOLLS | ph | 1 | 0 | 0 | 0 | 0 | 0 | 0 | 0 | 0 | 0 | 0 | 0 | 0 | 0 | 0 | 0 | 0 | 0 | .000 |
| Feb 27 | vs UCLA | pr | 0 | 1 | 0 | 0 | 0 | 0 | 0 | 0 | 0 | 0 | 0 | 0 | 0 | 0 | 0 | 0 | 0 | 0 | .000 |
| Mar 08 | MINNESOTA | pr | 0 | 1 | 0 | 0 | 0 | 0 | 0 | 0 | 1 | 0 | 0 | 0 | 0 | 0 | 0 | 0 | 0 | 0 | .000 |
| Mar 11 | ULL | pr | 0 | 1 | 0 | 0 | 0 | 0 | 0 | 0 | 0 | 0 | 0 | 0 | 0 | 0 | 0 | 0 | 0 | 0 | .000 |
| Mar 14 | KENTUCKY | pr | 0 | 0 | 0 | 0 | 0 | 0 | 0 | 0 | 0 | 0 | 0 | 0 | 0 | 0 | 0 | 0 | 0 | 0 | .000 |
| Mar 22 | at Georgia | pr | 0 | 1 | 0 | 0 | 0 | 0 | 0 | 0 | 0 | 0 | 0 | 0 | 0 | 0 | 0 | 0 | 0 | 0 | .000 |
| Mar 23 | at Georgia | pr | 0 | 1 | 0 | 0 | 0 | 0 | 0 | 0 | 0 | 0 | 0 | 0 | 0 | 0 | 0 | 0 | 0 | 0 | .000 |
| Totals | | 0gs | 2 | 7 | 0 | 0 | 0 | 0 | 0 | 0 | 3 | 0 | 0 | 0 | 0 | 0 | 1 | 0 | 0 | 0 | .000 |

On base pct. .000 • Slugging pct. .000

| | | | | | , | JON | IES' | CA | REE | RS | STAT | ſS | | | | | | | | | | | |
|-------|------|-------|----|---|---|-----|------|----|-----|----|------|----|-----|----|-----|------|----|----|--------|----|---|---|------|
| Year | avg | gp-gs | ab | r | h | 2b | 3b | hr | rbi | tb | slg% | bb | hbp | SO | gdp | ob% | sf | sh | sb-att | ро | а | e | fld% |
| 2025 | .000 | 15-0 | 2 | 7 | 0 | 0 | 0 | 0 | 0 | 0 | .000 | 0 | 0 | 1 | 0 | .000 | 0 | 0 | 3-3 | 0 | 0 | 0 | .000 |
| TOTAL | .000 | 15-0 | 2 | 7 | 0 | 0 | 0 | 0 | 0 | 0 | .000 | 0 | 0 | 1 | 0 | .000 | 0 | 0 | 3-3 | 0 | 0 | 0 | .000 |



AVERY HODGE



Infield · 5-6 · Junior · L/R · TR · Richmond, Texas (Oklahoma)

SINGLE-GAME SEASON HIGHS

| Hits | 2, Nine Times |
|-----------------|---------------------------------|
| Doubles | N/A |
| Triples | 1, Minnesota (03/09/25) |
| | Minnesota (03/08/25) |
| Home Runs | N/A |
| Total Bases | 4, Minnesota (03/09/25) |
| | Minnesota (03/08/25) |
| RBIs | 5, Minnesota (03/08/25) |
| Runs Scored | 3, South Alabama (03/07/25) |
| | Southern Miss (02/22/25) |
| Walks | 3, Charlotte (02/07/25) |
| Hit By Pitch | 1, South Alabama (03/07/25) |
| at | Cal State Fullerton (02/27/25) |
| Sacrifice Flies | 1, Nicholls (02/22/25) |
| | Charlotte (02/08/25) |
| Sac Hits | N/A |
| At Bats 4, 4 | #17/18 Virginia Tech (02/15/25) |
| Stolen Bases | 2, Penn State (02/21/25) |
| ŧ | #17/18 Virginia Tech (02/16/25) |
| Putouts | 3, Southern Miss (02/21/25) |
| Assists | 5, Three Times |
| | |

SINGLE-GAME CAREER HIGHS

| ONVEL | |
|-----------------|-----------------------------|
| Hits | 2, 12 Times* |
| Doubles | 1, Six Times* |
| Triples | 1, Three Times* |
| Home Runs | N/A |
| Total Bases | 4, Minnesota (03/09/25) |
| | Minnesota (03/08/25) |
| RBIs | 5, Minnesota (03/08/25) |
| Runs Scored | 3, South Alabama (03/07/25) |
| | Southern Miss (02/22/25) |
| Walks | 3, Charlotte (02/07/25) |
| Hit By Pitch | 1, Five Times* |
| Sacrifice Flies | 1, Four Times* |
| Sac Hits | 1, Miami (Ohio) (03/11/24)* |
| At Bats | 4, Four Times* |
| Stolen Bases | 2, Three Times* |
| Putouts | 3, Four Times* |
| Assists | 5, Four Times* |
| | |

* Includes games played at Oklahoma

Complete bio

Junior Season (2025)

- · Has a .403 batting average and ranks No. 7 in the SEC with 60 assists
- A two-time National Champion at Oklahoma.
- Prior to LSU, maintained a .278 batting average with 27 hits, 49 runs, 12 RBI and eight stolen bases.
- · Had 21 hits, six extra-base hits, 28 runs and nine RBI last season with the Sooners.
- Played on the U.S. Women's National Team at the 2023 Japan All-Star Series.

| | 20 | 25 S | EΑ | S | ٦N | I B | Α. | ТΤ | 'IN | G | G | | /E | -B | Y | -G | A | ME | | | |
|------------------|-----------------------------------|-------------|----------------|---------------|---------|----------|----------------|----------------|---------|---------|---------|---|----|----------|--------|----------|---------------|----------------|---------------|--------|--------------|
| Date Feb 07 | Opponent CHARLOTTE | Pos *SS | AB 1 | R 0 | н 0 | RBI 0 | 2В 0 | 3В 0 | hr O | вв 3 | SB 0 | Ō | 0 | sac 0 | Ö | GDP 0 | к 0 | РО 1 | A 0 | E 0 | Avg .000 |
| Feb 07 Feb 08 | CENTRAL ARK CHARLOTTE | *ss *ss | 2 | 1 | 1 | 2 | 0 | 0 | 0 | 0 | 0 | 0 | 0 | 0 | 0 | 0 | 0 | 1 | 1 | 0 | .333 .333 |
| Feb 08 Feb 09 | CENTRAL ARK SOUTHEASTERN LA | *ss *ss | 3 | Ó | Ő | Ö | Ŏ | Ő | Ŏ | Ó | Ŏ | Ŏ | Ŏ | Ő | Ó | Ő | 1 | 1 | 0 | Ŏ | .167 |
| Feb 14 | UT ARLINGTON | *ss | 1 | 1 | Õ | Ō | Ő | ŏ | Ō | 1 | Ĭ | ŏ | Ō | Ō | Ō | Ō | Ŏ | 1 | 2 | 1 | .111 |
| Feb 14 Feb 15 | NORTHWESTERN NORTHWESTERN | *SS *SS | 2 | 2 | 2 | 0 | Q | Q | 0 | 0 | 0 | 0 | 0 | 0 | 0 | 0 | Ó | 1 | 0 | 0 | .250 .357 |
| Feb 15 Feb 16 | VIRGINIA TECH VIRGINIA TECH | *ss *ss | 4 | 0 | 0 | 0 | 0 | 0 | 0 | 0 | 0 | 0 | 0 | 0 | 0 | 0 | 1 | 2 | 2 | 0 | .278 |
| Feb 21 Feb 21 | PENN ST SOUTHERN MISS | *ss *ss | 2 | 2 | 1 | 1 | 0 | 0 | 0 | 0 | 2 | 0 | 0 | 0 | 0 | 0 | 1 | 0 | 3 | 0 | .318 .333 |
| Feb 22 Feb 22 | SOUTHERN MISS NICHOLLS | *SS *SS | 3 | 3 0 | 2 | 1 | Ŏ | Ŏ | Ŏ | 1 | 1 | Ŏ | Ŏ | Ŏ | Ŏ | Ŏ | Ŏ | 1 0 | 25 | Ŏ | .370 |
| Feb 27 Feb 27 | vs UCLA at Cal State Fullerton | *SS | 3 | ŏ | 1 | Ó | ŏ | ŏ | 0 | ŏ | ŏ | 1 | ŏ | Ŏ | Ö | ŏ | 1 | 1 | 4 | ŏ | .355 |
| Feb 28 | vs Utah | *ss *ss | 2 | Ó | ó | 0 | Ö | Ö | 0 | Ó | Õ | Ő | Ó | Õ | Ō | 0 | Ő | Ó | 2 | Ó | .343 |
| Feb 28 Mar 01 | vs Notre Dame vs Weber St. | *ss *ss | 3 | 0 | 1 | 0 | 0 | 0 | 0 | 0 | 0 | 0 | 0 | 0 | 0 | 0 | 0 | 0 | 3 | 0 | .342 .341 |
| Mar 05 Mar 07 | ULM SOUTH ALABAMA | *ss *ss | 3 | 1 | 1 | 0 | 0 | 0 | 0 | 0 | 1 | 0 | 0 | 0 | 0 | 0 | 1 | 0 | 1 | 0 | .341 .362 |
| Mar 07 Mar 08 | SOUTH ALABAMA MINNESOTA | *ss *ss | 2 | 3 | 2 | 1 | Õ | 0 | 0 0 | 0 0 | 1 | 0 | 1 | 0 0 | 0 0 | 0 0 | 0 0 | 1 | 2 | 1 | .388 |
| Mar 09 Mar 11 | MINNESOTA | *SS *SS | 3 | 2 | 2 | 2 | Ŏ | 1 | Ŏ | Ŏ | Ŏ | Ŏ | Ŏ | Ŏ | Ŏ | Ŏ | Ŏ | 1 | 2 | Ŭ 2 | .418 |
| Mar 14 | KENTUCKY | *SS | 3 | Õ | 2 | Ó | Ő | ŏ | Õ | Ŏ | Õ | Õ | Õ | Õ | Ō | Õ | 1 | 1 | 1 | 0 | .433 |
| Mar 15 Mar 16 | KENTUCKY KENTUCKY | *SS *SS | 3 | 0 | 0 | 0 | 0 | Ő | 0 | 0 | 0 | 0 | 0 | 0 | 0 | 0 | Ö | 2 | 3 | 0 | .419 .431 |
| Mar 21 Mar 22 | at Georgia at Georgia | *ss *ss | 23 | 1 | 0 | 0 | 0 | 0 | 0 | 1 | 0 | 0 | 0 | 0 | 0 | 0 | 0 | 1 | 5 2 | 0 | .418 .414 |
| Mar 23 Totals | at Georgia | *ss 31gs | 2 72 | 0 23 | 0 29 | 0 | 0 | 0 | 0 | 0 | 0 9 | 0 | 0 | 0 | 0 | 0 | 1 | 0 27 | 2 60 | 1 | .403 .403 |

On base pct. .489 • Slugging pct. .458

HODGE'S CAREER STATS (AT OKLAHOMA)

| Year | avg | gp-gs | ab | r | h | 2b | 3b | hr | rbi | tb | slg% | bb | hbp | SO | gdp | ob% | sf | sh | sb-att | ро | а | е | fld% |
|-------|------|--------|----|----|----|----|----|----|-----|----|------|----|-----|----|-----|------|----|----|--------|----|----|---|------|
| 2023 | .261 | 56-3 | 23 | 21 | 6 | 1 | 0 | 0 | 3 | 7 | .304 | 2 | 0 | 1 | 0 | .320 | 0 | 0 | 4-4 | 11 | 7 | 1 | .947 |
| 2024 | .284 | 63-25 | 74 | 28 | 21 | 5 | 1 | 0 | 9 | 28 | .378 | 11 | 3 | 9 | 0 | .389 | 2 | 1 | 4-5 | 44 | 68 | 6 | .949 |
| TOTAL | .278 | 119-28 | 97 | 49 | 27 | 6 | 1 | 0 | 12 | 35 | .361 | 13 | 3 | 10 | 0 | .374 | 2 | 1 | 8-9 | 55 | 75 | 7 | .949 |

HODGE'S CAREER STATS (AT LSU)

| Year | avg | gp-gs | ab | r | h | 2b | 3b | hr | rbi | tb | slg% | bb | hbp | so | gdp | ob% | sf | sh | sb-att | ро | а | е | fld% |
|-------|------|-------|----|----|----|----|----|----|-----|----|------|----|-----|----|-----|------|----|----|--------|----|----|---|------|
| 2025 | .403 | 31-31 | 72 | 23 | 29 | 0 | 2 | 0 | 16 | 33 | .458 | 12 | 2 | 8 | 0 | .489 | 2 | 0 | 9-11 | 27 | 60 | 7 | .926 |
| TOTAL | .403 | 31-31 | 72 | 23 | 29 | 0 | 2 | 0 | 16 | 33 | .458 | 12 | 2 | 8 | 0 | .489 | 2 | 0 | 9-11 | 27 | 60 | 7 | .926 |

2025 TV/Radio Chart



Jayden Heavener Pitcher / Utility 5-6 · Fr.-HS · L/L Pace, Fla.



Sydney Peterson Infield 5-5 · RS-Jr. · 1L · R/R Stockton, Calif.



Maddox McKee Utility 5-4 • So.-1L • L/R Montgomery, Texas



Outfield 5-9 · Jr. - 2L · L/R Morris, Ala.



McKenzie Redoutey Outfield 5-6 · Sr.-3L · L/L Franklin, N.C.



Ashley Vallejo Pitcher 5-8 • RS-Sr. TR • R/R New Waverly, Texas



Abigail Savoy Infield 5-8 · Jr.- 2L · L/L Branch, La.



Jalia Lassiter Outfield 5-7 · Jr.-TR · R/R Atmore, Ala.



Madilyn Giglio Outfield 5-3 • Sr.-3L • L/R Metairie, La.



Emilee Casanova Pitcher 6-2 · RS-Sr.-3L · R/R Amite, La.



Maci Bergeron Catcher 5-4 · Jr.-2L · R/R Rayne, La.



Danieca Coffey Infield 5-6 • RS-Sr.-3L • L/R Richwood, Texas



Jadyn Laneaux Outfield 5-10 · So.-1L · L/R Marietta, Ga.



Savanna Bedell Utility 5-8 · So.-1L · L/L Columbus, Ga.



Tatum Clopton Pitcher 5-10 · RS-Jr.-RS · L/R Lawrence, Kan.



Alix Franklin Infield 5-7 · Fr.-HS · R/R St. Amant, La.



Madyson Manning Infield 5-9 · So.-1L · R/R West Monroe, La.



Sierra Daniel Utility 5-4 · So.-1L · L/R Chandler, Ariz.



McKaela Walker Infield 5-3 · Jr.-2L · R/R Marietta, Ga.



Jada Phillips Catcher / Utility 5-4 • Fr.-HS • R/R Bradenton, Fla.



Sydney Berzon Pitcher 6-0 · Jr.-2L · R/R Buffalo, N.Y.



Zoe Calvez Outfield 5-7 · Fr.-HS · L/R Orlando, Fla.



Outfield Norfolk, Va.



Destiny Harris 5-4 · Fr.-HS · R/R



Tori Edwards Utility 5-11 • RS-Fr.-RS • R/R Flower Mound, Texas



Sa'Mya Jones Infield 5-3 · Fr.-HS · R/R Pearland, Texas



Avery Hodge Infield 5-6 · Jr.-TR · L/R **Richmond**, Texas



Beth Torina Head Coach 14th Season



Bryce Neal Assistant Coach 2nd Season



Sandra Moton Assistant Coach 7th Season



Zach Jermain **Director of Player** Performance & Analytics 2nd Season