Learning to Groove with Inverse Sequence Transformations

Jon Gillick¹² Adam Roberts² Jesse Engel² Douglas Eck² David Bamman¹

Abstract

We explore models for translating abstract musical ideas (scores, rhythms) into expressive performances using Seq2Seq and recurrent variational Information Bottleneck (VIB) models. Though Seq2Seq models usually require painstakingly aligned corpora, we show that it is possible to adapt an approach from the Generative Adversarial Network (GAN) literature (e.g., Pix2Pix (Isola et al., 2017) and Vid2Vid (Wang et al., 2018a)) to sequences, creating large volumes of paired data by performing simple transformations and training generative models to plausibly invert these transformations. Music, and drumming in particular, provides a strong test case for this approach because many common transformations (quantization, removing voices) have clear semantics, and models for learning to invert them have real-world applications. Focusing on the case of drum set players, we create and release a new dataset for this purpose, containing over 13 hours of recordings by professional drummers aligned with finegrained timing and dynamics information. We also explore some of the creative potential of these models, including demonstrating improvements on state-of-the-art methods for Humanization (instantiating a performance from a musical score).

1. Introduction

A performance can be viewed as the translation of an idea conceived in the mind to a finished piece on the stage, the screen, or the speakers. The long-standing goal of many creative technologies is to enable users to render realistic, compelling content that brings an idea to life; in so doing, finding a balance between realism and control is important. This balance has proved difficult to achieve when working with deep generative models, motivating recent work on conditional generation in several modalities including images (Yan et al., 2016), speech (Shen et al., 2018), and music (Simon et al., 2018). In this work, rather than generating content conditioned on existing descriptors, we are interested in learning to translate ideas from representations that are more easily expressed (musical abstractions such as scores) into instantiations of those ideas that would otherwise be producible only by those skilled in a particular instrument (performances).

We use the metaphor of translation from idea to finished work as a starting point for our modeling choices, adapting and modifying Seq2Seq models typically used in machine translation (Sutskever et al., 2014). While musical scores and performances can be thought of as different expressions of the same idea, akin to sentences in different languages, scores are by nature compressed representations; the additional information needed to create a performance comes from the musician. In this work, we set up a data collection environment in which a score can be deterministically extracted from the performance in a manner consistent with the conventions of western music notation, effectively yielding a parallel corpus. Furthermore, though western music notation is well established as one compressed representation for music, our data allows us to explore other representations that are compressed in different ways; we propose and explore two such transformations in this work, which we call Infilling and Tap2Drum. Learning to map from these reduced versions of musical sequences to richer ones holds the potential for creative application in both professional and amateur music composition, production, and performance environments.

We focus in this work specifically on drums; though drums and percussion are essential elements in many styles of modern music, creating expressive, realistic sounding digital drum performances is challenging and time consuming. Humanization functions have been embedded in industry standard music production software for many years, but despite evidence that the current methods used in professional toolkits (randomly jittering note timings and dynamics with Gaussian noise) have little effect on listener preferences (Senn et al., 2018), machine learning based methods have not yet made their way into many mainstream environments to replace them. We hope that our data, models, and

¹School of Information, University of California, Berkeley, CA, U.S.A ²Google AI, Mountain View, CA, U.S.A. Correspondence to: Jon Gillick <jongillick@berkeley.edu>.

Proceedings of the 36th International Conference on Machine Learning, Long Beach, CA, PMLR 80, 2019. Copyright 2019 by the author(s).

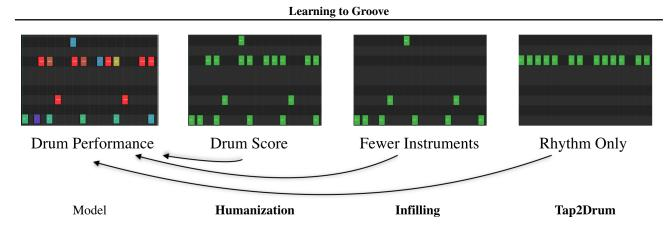


Figure 1. Learning inverse sequence transformations for drumming. Moving from left to right, the representations become progressively simpler, first removing expressive timing (small shifts off the grid) and dynamics (color), then removing one of the voices, and then compressing all voices to a single track. We train models to map from each of these deterministically compressed representations back to complete realizations of drum performances. The inverse transformations correspond to Humanization, Infilling, and Tap2Drum respectively, and require progressively easier inputs for an untrained user to create.

methods for generating and controlling drum performances will continue to drive forward the growing body of work on expressive performance modeling.

In this work we make the following contributions:

- We collect a new dataset an order of magnitude larger than the largest previously publicly available, with 13.5 hours of recordings of 10 drummers playing electronic drum kits instrumented with sensors to capture precise performance characteristics in MIDI format. We pair this data with associated metadata including anonymized drummer identifiers, musical style annotations, and tempo, while also capturing and aligning the synthesized audio outputs.
- We present a data representation and models to explore the task of Humanization, learning to perform a musical score for drum set, demonstrating improvements over previous methods.
- We introduce, implement, and evaluate two new tasks made possible by our data and model, which we call Infilling and Tap2drum. We argue that these models, along with Humanization, may allow for user control over realistic drum performance generation without expertise playing the drum set.

Code, data, and trained models are freely available at g.co/magenta.

2. Related Work

A small number of previous studies explore machine learning methods for generating expressive drum performance timing, employing linear regression and K-Nearest Neighbors (Wright & Berdahl, 2006), or Echo State Networks (Tidemann et al., 2009). These studies use data from different musical genres and different drummers, so relative performance between methods is not always clear. In most cases, however, listening tests suggest that qualitative results are promising and can produce better outputs than those created heuristically through a *groove template*¹ (Wright & Berdahl, 2006).

More recent work on expressive performance modeling focuses on piano rather than drums, leveraging data from performances recorded on Disklaviers, pianos instrumented with MIDI inputs and outputs (Oore et al., 2018; Huang et al., 2018; Hawthorne et al., 2018). Impressive results generating both MIDI and audio also suggest that given enough data, neural sequence models can realistically generate expressive music. One drawback of the piano data, however, is that it lacks an alignment with a ground truth musical score, making tasks like Humanization more challenging.

There are of course many other settings besides music in which learning to translate from abstractions to instantiations can be very useful. State-of-the-art methods for speech synthesis (learning to pronounce words given a sequence of characters) (Wang et al., 2018b; Stanton et al., 2018), and story generation (Fan et al., 2018) typically use Seq2Seq frameworks. Unlike our case, however, these methods do require paired data, though some recent work attempts to reduce the amount of paired data needed through self-supervised learning (Chung et al., 2018).

Perhaps most similar to our setting is recent work in the image domain, which has demonstrated the ability of GAN

¹Groove templates, which are used commonly in music production practice, copy exact timings and velocities of notes from a template sequence.

models to translate from simple, potentially user-provided, inputs into photo-realistic outputs (Isola et al., 2017; Wang et al., 2018a). Images and music are similar in that their contents can survive abstraction into simplified versions through lossy transformations like quantization or edge detection while still retaining much of their semantics, as opposed to a sentence, which is more likely to lose its meaning if words are removed. Images, however, are structured fundamentally differently than musical sequences and tend to benefit from different modeling choices – in particular the use of GANs, which have not been demonstrated to work as well for music as recurrent neural networks.

3. Data

Previous work on expressive drum modeling focuses only on very small datasets with a limited number of sequences, drummers and genres (Wright & Berdahl, 2006; Tidemann & Demiris, 2008). Other studies model expressive performance on different instruments (typically piano) using larger and more diverse datasets (Huang et al., 2018; Simon & Oore, 2017; Hawthorne et al., 2018), but these data lack alignments between score and performance, meaning there is no notion of relative time to a metronome. Several companies sell drum loops played to a metronome by human drummers, but these professionally produced loops may be edited in post-production to remove human error and variation, and they also contain restrictive licensing agreements that prohibit researchers from sharing their models.

There is currently no available gold standard dataset of a sufficient size to reasonably train modern neural models with both a precise mapping between notes on a score and notes played by a performer.

3.1. Groove MIDI Dataset

To enable a wider range of experiments and to encourage comparisons between methods on the same data, we collect a new dataset of drum performances recorded in MIDI format (the industry standard format for symbolic music data) on a Roland TD-11² electronic drum kit. MIDI notes (we also refer to them as hits) are each associated with an instrument, a time, and a velocity. Microtimings, (we also call them timing offsets), describe how note timings stray from a fixed grid, and velocities (or dynamics) denote how hard notes are struck. Taken together, we refer to microtiming and velocity as *performance characteristics* or *groove*, and the quantized times of the notes define a musical score (also called a pattern or sequence). While some nonpercussive instruments like strings or horns, which allow for continuous changes to a single note, are difficult to represent with

MIDI, many styles of drum set playing can be well specified through microtiming and velocity.

The dataset, which we refer to as the Groove MIDI Dataset (GMD), is publicly available for download at http://anonymized. The GMD contains 13.5 hours, 1,100 MIDI files, and 20,000 measures of tempo-aligned expressive drumming, making it an order of magnitude larger than the largest comparable dataset. Complete details of acquisition and annotation can be found in the Appendix.

3.2. Preprocessing

Though the Groove Midi Dataset contains all the information captured by the electronic drum kit, including multiple sensors to detect hits on different parts of each drum, we make several preprocessing choices to simplify our models for this work. First, we map all drum hits to the smaller set of 9 canonical drum categories, following Roberts et al. (2018). These categories represent the most common instruments in standard drum kits: bass drum, snare drum, hi-hats, toms, and cymbals; we display the full list of drum categories along with their respective MIDI mappings in the Appendix.

After partitioning recorded sequences into training, development, and test sets, we slide fixed size windows across all full sequences to create sets of drum patterns of fixed length; for consistency we use 2 measure (or *bar*) patterns for all reported experimental evaluations and slide our window with a hop size of 1 measure. Though we explored models for sequences of up to 16 bars, we chose 2 measures for our experiments. This is both because 2 bars is a typical length for drum loops used in music production practice and because these sequences are long enough to contain sufficient variation but short enough to quickly evaluate in listening tests.

As a final step, motivated by the fact that music production software interfaces typically operate at 16th note resolution (Wherry, 2006), we take 16th notes as the fundamental timestep of our data. Each drum hit is associated with the closest 16th note metrical position; if multiple hits on the same drum category map to the same timestep, we keep the loudest one. Although this preprocessing step forces us to discard some of the subtle details of drum rolls that can be played on a single drum faster than 16th notes, we found that perceptually, most of the expressiveness in drumming can be conveyed at this resolution. Moreover, after experimenting both with finer resolutions (32nd or 64th notes) and data representations that count time in absolute time (milliseconds) rather than relative time (as in Simon & Oore (2017)), we found that the gains in modeling yielded by this constraint were more important than the details lost. One potential path forward in future work might be to supplement our data representation with an explicit token for a

²https://www.roland.com/us/products/ td-11/

drum roll.

3.3. Data Represention

After preprocessing, our data points are of fixed length: each sequence has T timesteps (one per 16th note) and Minstruments per timestep. The full representation consists of the below three $T \times M$ matrices, with values T = 32 and M = 9 for all reported experiments.

Hits. To represent the presence or absence of drum onsets, or hits, in a sequence, we define a binary-valued matrix H, which contains all the information in a basic drum score. A row of H contains the drum score for one of the nine instruments in the drum set, and a column of H contains the drum score for all nine instruments at a single timestep.

Offsets. A continuous-valued matrix O stores the timing offsets, taking values in [-0.5, 0.5) that indicate how far and in which direction each note's timing lies relative to the nearest 16th note. Drum hits may fall at most halfway between their notated position in time and an adjacent position. We can examine O to compute statistics on microtiming: positive values indicate playing behind the beat; negative values demonstrate playing ahead.

Modeling continuous as opposed to discrete values for offsets allows us to take advantage of the fact that timing appears to be approximately normally distributed at any given metrical position (as shown in Figure 2); intuitively, models should be penalized more for predictions that are further from the ground truth. We experimented with various continuous and discrete representations including logistic mixtures (Salimans et al., 2017), thermometer encodings (Buckman et al., 2018), and label smoothing (Pereyra et al., 2017), but we found that modeling timing offsets and velocity as single Gaussian distributions (conditional on the LSTM state) produced by far the most realistic qualitative results.

Velocities. Another continuous-valued matrix V stores the velocity information (how hard drums are struck). We convert velocity values from the MIDI domain (integers from 0-127) to real numbers in [0,1].

4. Modeling Objectives

We focus our experiments and analysis on three particular applications of expressive performance modeling. For audio examples of additional tasks such as unconditional sampling, interpolation, and style transfer, see the online supplement³.

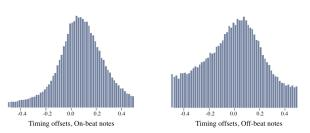


Figure 2. Distribution of timing offsets for notes in the training set. On-beat notes (landing on an eighth note), shown on the left, are more often played straight, whereas off-beat notes (not landing on an eighth note), on the right, are more often played with swing, landing early.

Humanization. Our first objective is to generate, given a 16th-note-quantized drum pattern with no microtiming or velocity information (i.e., a drum score), a MIDI performance of that score that mimics how a professional drummer might play it. Because this task has an existing body of work, we focus most of our experiments and evaluations on this task.

Infilling. We introduce a second task of interest within the same contexts as Humanization that we call Infilling. The objective here is to complete or modify a drum beat by generating or replacing the part for a desired instrument. We define an instrument as any one of the 9 categories of drums and train models that learn to add this instrument to a performance that lacks it. For brevity, we choose a single drum category (hi-hat) as a basis for our evaluations. Infilling provides a tightly controlled case for examining computer assisted composition; similar to text generation conditioned on a prompt (Serban et al., 2016; Wen et al., 2015), infilling allows a composer to sketch parts for some pieces of the drum kit and then receive suggestions for the remaining parts.

Tap2Drum. In this last task, we explore our models' ability to generate a performance given an even further compressed musical representation. While western musical scores usually denote the exact notes to be played but lack precise timing specifications, we propose a new representation that captures precise timing but does not specify exactly which notes to play. In this setting, which we call Tap2Drum, we give our model note offset information indicating the microtiming, but we do not specify the drum categories or velocities as inputs, leaving the decision of which instrument to hit and how hard to the model. Because almost anyone can tap a rhythm regardless of their level of musical background or training, this input modality may be more accessible than musical notation for those who would like to express their own musical ideas on a drum set, but lack the skills of a drummer.

³https://storage.googleapis.com/ learning-to-groove/index.html

5. Models

We compare several models for Humanization, selecting the best performing one for our experiments with Infilling and Tap2Drum.

5.1. Baselines

5.1.1. QUANTIZED

As a simple baseline, we randomly set all offsets to 0 and velocities to the mean value in the training set.

5.1.2. LINEAR REGRESSION

For this baseline, we regress H against V and O, predicting each element of V and O as a linear combination of the inputs H.

5.1.3. K-NEAREST NEIGHBORS

Wright & Berdahl (2006) report strong results in using K-Nearest Neighbors to predict microtiming in Brazilian percussion. They define a hand-crafted distance measurement between notes, retrieve the K notes in the training set nearest to a given note in a test sequence, and then take the mean timing offset of those notes. Their definition of nearest notes, however, requires that the same sequence appear in both training and test sets. Since our test set emphasizes unseen sequences, we adapt the method as follows: first we retrieve the K nearest *sequences*, measuring distance $D_{i,j}$ by counting the number of notes in common between a test sequence x_i and each training sequence x_j , which can be computed easily through the Hadamard product of their respective binary matrices, H_i and H_j :

$$D_{i,j} = \sum H_i \circ H_j \tag{1}$$

Given the closest K sequences $[S_1, \ldots, S_K]$, we then compute predicted velocities \hat{V} and offsets \hat{O} by taking the element-wise means of the corresponding V and O matrices:

$$\hat{V} = \frac{1}{K} \sum_{k} V_k \tag{2}$$

$$\hat{O} = \frac{1}{K} \sum_{k} O_k \tag{3}$$

When reconstructing a drum sequence, we ignore the entries of \hat{V} and \hat{O} for which the corresponding entry of H is 0.

Choosing K = 1 is equivalent to selecting the most similar sequence as a groove template, and choosing K to be the cardinality of the training set yields a single groove template that summarizes the average performance characteristics of the entire set. Through a grid search on the development set, we found that setting K = 20 performed best, close to the reported K = 26 from Wright & Berdahl (2006).

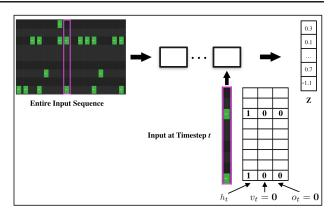


Figure 3. The forward direction of our encoder architecture for the Seq2Seq Humanization model. Input sequences are visualized as piano rolls, with drum categories on the vertical axis and time on the horizontal axis. LSTM inputs are shown for a single timestep t. Instruments with no drum hits at time t are shown as blank, although in reality these blank cells are filled with 0's. Note that no velocity or timing offset information is passed to the encoder.

5.2. Proposed Models

5.2.1. MLP

To train multilayer perceptron (MLP) neural networks for Humanization, we concatenate the matrices H, V, and Oto form a target matrix $y \in R^{T \times (M*3)}$. We pass H into the model as inputs, training the network to minimize the squared error between y and predictions \hat{y} . For the MLP, we use a single hidden layer of size 256 and ReLU nonlinearities. We train all our neural models with Tensorflow (Abadi et al., 2016) and the Adam optimizer (Kingma & Ba, 2014).

5.2.2. SEQ2SEQ

Sequence to sequence models (Sutskever et al., 2014) encode inputs into a single latent vector, typically with a recurrent neural network, before autoregressively decoding into the output space. For this architecture, we process the drum patterns over T = 32 timesteps, encoding a drum score to a vector z with a bidirectional LSTM and decoding into a performance with a 2-layer LSTM.

Encoder The encoder is based on the bidirectional LSTM architecture used in Roberts et al. (2018), though we change the LSTM layer dimensions from 2048 to 512 and the dimension of z from 512 to 256. At each timestep t, we pass a vector h_t , which is row t of H, to the encoder, representing which drums were hit at that timestep; velocities and timing offsets are not passed in. As shown in Figure 1, we keep the same architecture for Infilling and Tap2Drum, only modifying the inputs to switch tasks. Figure 3 demonstrates one step of the forward direction of the encoder.

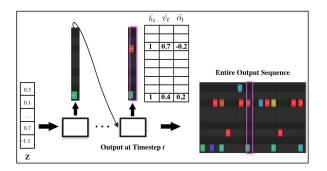


Figure 4. Decoder architecture for Seq2Seq Humanization model. The decoder generates outputs for drum hits, velocities and timing offsets. Velocity is visualized in color, and output notes appear slightly earlier than the grid lines, indicating negative offsets.

Decoder We use a 2-layer LSTM of dimension 256 for our decoder, which we train to jointly model H, V, and O. Unlike Roberts et al. (2018), however, we split the decoder outputs at each timestep t into 3 components, applying a softmax nonlinearity to the first component to obtain a vector of predicted hits \hat{h}_t , sigmoid to the second component to get velocities \hat{v}_t , and tanh to the third, yielding timing offsets \hat{o}_t . These vectors are compared respectively with h_t , v_t , and o_t , the corresponding rows of H, V, and O, and finally summed to compute the primary loss for this timestep L_t :

$$L_t = CrossEntropy(h_t, \hat{h_t}) + (v_t - \hat{v_t})^2 + (o_t - \hat{o_t})^2$$
(4)

We train the model end to end with teacher forcing.

5.2.3. GROOVE TRANSFER

The decoder described in Section 5.2.2 learns to generate H, V, and O starting with only z as its initial input. Since the task at hand, however, is to generate V and O given H, a decoder should not necessarily be required to reconstruct H. Working from this intuition, we experiment with another model that we call Groove Transfer. This architecture is identical to our Seq2Seq model except that at each timestep t we concatenate h_t , the vector for the hits at time t, to the decoder LSTM inputs using the conditioning procedure of Simon et al. (2018). By allowing the decoder to learn to copy h_t directly to its outputs, we incentivize this encoder to ignore H and only learn a useful representation for generating V and O.

Under this setup, we found that the the decoder ignores the conditioning inputs from H_2 and instead accesses H_1 via z_1 . We therefore add a variational loss term to this model, turning our Seq2Seq model into a Variational Information Bottleneck (Alemi et al., 2016) and training the embeddings z to lie close to a prior (multivariate normal) distribution.

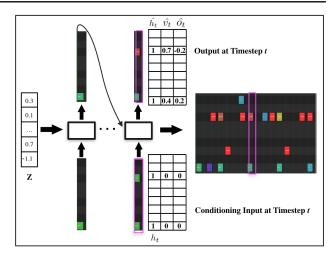


Figure 5. Decoder architecture for Groove Transfer model. z is generated by the encoder as in normal Humanization, but the hit matrix H is also given to the decoder. We found that use a variational loss was required to encourage the model to use this conditioning information.

This modification allows us to disentangle the performance characteristics (the groove) of a sequence S_1 from the score H_1 , capturing the performance details in the groove embedding z_1 . We can then pass z_1 to the decoder along with the content H_2 of another sequence S_2 . Following Roberts et al. (2018), we train by maximizing a modified Evidence Lower Bound (ELBO) using the hyperparameter $\beta = 0.2$.

We also apply Groove Transfer to Humanization as follows: given a score H_2 , we embed the closest k = 3 sequences in the training set as defined by the distance metric in Section 5.1.3, store the mean of the k embeddings in a vector z_k , and then transfer the groove vector z_k to H_2 .

Figure 5 demonstrates the architecture of the Groove Transfer decoder.

6. Results

6.1. Listening Tests

As is the case with many generative models, especially those designed for creative applications, we are most interested in the perceptual quality of model outputs; for this reason, we also highly encourage the reader to listen to the audio examples in the supplementary materials³. In our setting, high quality model outputs should sound like real drum performances. We examine our models through multiple head-to-head listening tests conducted on the Amazon Mechanical Turk platform.

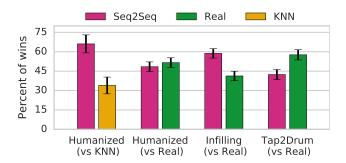


Figure 6. Results of head-to-head listening tests for different tasks and baselines, with 95% confidence interval bands. The experiments included 56, 188, 189, and 177 comparisons, respectively.

Humanization: Comparison with baseline. For this experiment, we compare the Humanization model that we judged produced the best qualitative outputs (Seq2Seq), with the best baseline model (KNN). We randomly selected 32 2-measure sequences from the test set, removing all microtiming and velocity information, and then generated new performances of all 32 sequences using both the Seq2Seq and KNN Humanization models. We presented participants with random pairs of clips, one of which was generated by each model, asking them to judge which clip sounds more like a human drummer. The Seq2Seq model significantly outperformed the baseline as can be seen in the first column of Figure 6.

Comparison with real sequences from the test set. Perhaps a more compelling test of the real-world viability of our models is to ask listeners to compare generated outputs with clips of real drum performances; if the model outputs are competitive, this suggests that the generated drums are perceptually comparable with real performances. We structured this test in the same way as the baseline comparison, asking listeners which sequence sounds more like a human drummer, except here each pair contains one real clip from the test set and one generated clip. As noted in Section 3.2, because our models do not generate drum rolls faster than 16th notes, we compared against the preprocessed versions of test set clips (which also do not have faster drum rolls) to ensure fair comparison. Figure 6 summarizes the results of this test for each of our tasks (Humanization, Infilling, and Tap2Drum), showing the generated outputs from our Seq2Seq models are competitive with real data.

6.2. Quantitative Metrics

Though it is difficult to judge our generative models with simple quantitative metrics, We report several quantitative evaluations for comparison, summarizing results in Table 1, along with 95% bootstrap confidence intervals.

Timing MAE. We report mean absolute error in milliseconds, which is useful for interpreting results in the context of studies on Auditory Temporal Resolution, a measure of the minimum amount of time required for the human ear to perceive a change in sound. Studies show that temporal resolution depends on the frequency, loudness, and envelope of the sound as well as on the listener and type of recognition test (e.g., noise or pitch recognition) (Muchnik et al., 1985; Kumar et al., 2016). On tests for which the ear is more sensitive, such as the Gap-in-Noise test, mean values can be as low as 2ms, while for pitched tests like Pure Tone Discrimination, values can be 20ms or more (An et al., 2014). Most likely, the resolution at which the ear can perceive differences in drum set microtiming lies somewhere in between.

Timing MSE. Following Wright & Berdahl (2006), for another perspective on timing offsets, we look at mean squared error relative to tempo, here using fractions of a 16th note as units. Since beats are further apart at slower tempos, this metric weights errors equally across all tempos.

Velocity KL / Timing KL. One drawback of the above metrics, which are aggregated on a per-note basis, is that they do not account for the possibility of mode collapse or blurring when comparing methods (Trieu & Keller, 2018). The effects of blurring seem to be particularly severe for velocity metrics; instead of averaging velocity errors across all notes, previous work computes similarity between the distributions of real and generated data (Tidemann & Demiris, 2007; Hellmer & Madison, 2015). We adopt this approach, first predicting velocities and offsets for the entire test set and then comparing these with ground truth distributions. For these metrics, we aggregate all predicted notes into four groups based on which 16th note position they align with. We calculate the means and standard deviations for each group of notes, compute the KL Divergence between predicted and ground truth distributions, and then take the mean KL Divergence across the four groups. These distribution based metrics should not be treated as a gold standard either, but they do tend to penalize severe instances of blurring or mode collapse.

7. Analysis

7.1. Qualitative comparisons with KNN baseline

Based on the results of the listening tests shown in Figure 6, Seq2Seq models clearly offer a powerful method for generating expressive drum performances. The listener preference for Humanization using Seq2Seq over KNN is quite significant, and moreover, these survey participants were not specifically chosen from a pool of expert musicians or drummers; that this pool of listeners was able to so clearly

Learning to Groove

Model	MAE (ms)	MSE (16th note)	Timing KL	Velocity KL
Baseline	22.6 [22.45-22.8]	0.041 [0.041-0.042]	N/A	N/A
Linear	20.3 [20.1-20.4]	0.035 [0.034-0.036]	6.03 [5.89-6.17]	1.92 [1.86–1.98]
KNN	20.9 [20.7–21.1]	0.037 [0.037-0.038]	2.43 [2.36–2.51]	0.233 [0.216-0.249]
MLP	19.6 [19.5–19.8]	0.033 [0.033-0.034]	7.91 [7.64-8.14]	1.83 [1.75–1.90]
Seq2Seq	18.7 [18.6-18.9]	0.030 [0.029-0.030]	1.64 [1.59–1.71]	0.519 [0.489–0.550]
Groove Transfer	22.05 [20.5-23.6]	0.038 [0.032-0.042]	1.70 [1.64–1.76]	0.138 [0.133-0.144]

Table 1. Metrics for different Humanization models, with 95% bootstrap confidence intervals.

identify the Seq2Seq models as more realistic than the baseline seems to indicate that the model captures important nuances that make drumming realistic and expressive.

7.2. Comparing Humanization to real data

The survey results indicate that, at least for our population of listeners, drum performances generated through Seq2Seq Humanization are difficult to distinguish from real data; statistically, the results show no significant difference.

7.3. Comparing Infilling to real data

Perhaps counter-intuitively, a significant fraction of listeners in this experiment (nearly 60%) identified the generated outputs as sounding *more* human than the real data. One potential explanation for this result is that among our test data, some sequences sound subjectively better than others. A small fraction of the recordings are from amateur drummers, who sometimes make mistakes or play at a lower level. In replacing the original hi-hat parts, the Infilling model in effect resamples from the data distribution and may generate better sounding, more likely parts.

7.4. Comparing Tap2Drum to real data

Figure 6 demonstrates the slight preference of listeners for the real data over performances generated by Tap2Drum (about 56%). This difference is significant but comparatively small relative to the difference between Seq2Seq and KNN Humanization, indicating that Tap2Drum may be a viable way of controlling expressive performances in practice.

7.5. Groove Transfer

Evaluating Groove Transfer is challenging in the absence of existing methods for comparison; nonetheless, we believe that this particular version of style transfer yields qualitatively interesting outputs and merits further investigation both in terms of its architecture and its potential for creative application in the future.

7.6. Quantitative Results

As might have been expected, the Seq2Seq model achieves a state of the art result on the timing MAE and MSE metrics. Though as with many generative models, simple quantitative metrics do not always align with subjective perception, we find that measuring the similarities between distributions of real and generated sequences proves to be a useful evaluation; to this end, we introduce and report on our Velocity KL and Timing KL metrics.

8. Conclusions

In this work, we demonstrate that learning inverse sequence transformations can be a powerful tool for creative manipulation of sequences. We present the Groove MIDI Dataset with an order of magnitude more expressive drum performances than comparable research datasets, new methods for generating expressive drum performances, and both quantitative and qualitative results demonstrating state-of-the-art performance on Humanization.

We also explore new applications, such as Tap2Drum, which may enable novices to easily generate detailed drum performances. Our results raise the possibility of learning other creative inverse transformations for sequential data such as text and audio. We hope this line of research will ultimately lead a variety of interesting creative applications, just as similar GAN-based techniques have done for images and video.

References

- Abadi, M., Barham, P., Chen, J., Chen, Z., Davis, A., Dean, J., Devin, M., Ghemawat, S., Irving, G., Isard, M., et al. Tensorflow: a system for large-scale machine learning. In OSDI, volume 16, pp. 265–283, 2016.
- Alemi, A. A., Fischer, I., Dillon, J. V., and Murphy, K. Deep variational information bottleneck. arXiv preprint arXiv:1612.00410, 2016.
- An, Y.-H., Jin, S. Y., Yoon, S. W., and Shim, H. J. The effects of unilateral tinnitus on auditory temporal reso-

lution: gaps-in-noise performance. *Korean journal of audiology*, 18(3):119, 2014.

- Buckman, J., Roy, A., Raffel, C., and Goodfellow, I. Thermometer encoding: One hot way to resist adversarial examples. *International Conference on Learning Representations*, 2018.
- Chung, Y.-A., Wang, Y., Hsu, W.-N., Zhang, Y., and Skerry-Ryan, R. Semi-supervised training for improving data efficiency in end-to-end speech synthesis. *arXiv preprint arXiv:1808.10128*, 2018.
- Fan, A., Lewis, M., and Dauphin, Y. Hierarchical neural story generation. arXiv preprint arXiv:1805.04833, 2018.
- Hawthorne, C., Stasyuk, A., Roberts, A., Simon, I., Huang, C.-Z. A., Dieleman, S., Elsen, E., Engel, J., and Eck, D. Enabling factorized piano music modeling and generation with the maestro dataset. *arXiv preprint* arXiv:1810.12247, 2018.
- Hellmer, K. and Madison, G. Quantifying microtiming patterning and variability in drum kit recordings: A method and some data. *Music Perception: An Interdisciplinary Journal*, 33(2):147–162, 2015.
- Huang, C.-Z. A., Vaswani, A., Uszkoreit, J., Simon, I., Hawthorne, C., Shazeer, N., Dai, A. M., Hoffman, M. D., Dinculescu, M., and Eck, D. Music transformer. *arXiv* preprint arXiv:1809.04281, 2018.
- Isola, P., Zhu, J.-Y., Zhou, T., and Efros, A. A. Image-toimage translation with conditional adversarial networks. *arXiv preprint*, 2017.
- Kingma, D. P. and Ba, J. Adam: A method for stochastic optimization. arXiv preprint arXiv:1412.6980, 2014.
- Kumar, P., Sanju, H. K., and Nikhil, J. Temporal resolution and active auditory discrimination skill in vocal musicians. *International archives of otorhinolaryngology*, 20 (4):310–314, 2016.
- Muchnik, C., Hildesheimer, M., Rubinstein, M., Sadeh, M., Shegter, Y., and Shibolet, B. Minimal time interval in auditory temporal resolution. *The Journal of auditory research*, 25(4):239–246, 1985.
- Oore, S., Simon, I., Dieleman, S., Eck, D., and Simonyan, K. This time with feeling: Learning expressive musical performance. *Neural Computing and Applications*, pp. 1–13, 2018.
- Pereyra, G., Tucker, G., Chorowski, J., Kaiser, Ł., and Hinton, G. Regularizing neural networks by penalizing confident output distributions. *arXiv preprint arXiv:1701.06548*, 2017.

- Roberts, A., Engel, J., Raffel, C., Hawthorne, C., and Eck, D. A hierarchical latent vector model for learning longterm structure in music. *arXiv preprint arXiv:1803.05428*, 2018.
- Salimans, T., Karpathy, A., Chen, X., and Kingma, D. P. Pixelcnn++: Improving the pixelcnn with discretized logistic mixture likelihood and other modifications. arXiv preprint arXiv:1701.05517, 2017.
- Senn, O., Kilchenmann, L., Bechtold, T., and Hoesl, F. Groove in drum patterns as a function of both rhythmic properties and listeners attitudes. *PloS one*, 13(6): e0199604, 2018.
- Serban, I. V., Sordoni, A., Bengio, Y., Courville, A. C., and Pineau, J. Building end-to-end dialogue systems using generative hierarchical neural network models. In *AAAI*, volume 16, pp. 3776–3784, 2016.
- Shen, J., Pang, R., Weiss, R. J., Schuster, M., Jaitly, N., Yang, Z., Chen, Z., Zhang, Y., Wang, Y., Skerrv-Ryan, R., et al. Natural tts synthesis by conditioning wavenet on mel spectrogram predictions. In 2018 IEEE International Conference on Acoustics, Speech and Signal Processing (ICASSP), pp. 4779–4783. IEEE, 2018.
- Simon, I. and Oore, S. Performance rnn: Generating music with expressive timing and dynamics, 2017.
- Simon, I., Roberts, A., Raffel, C., Engel, J., Hawthorne, C., and Eck, D. Learning a latent space of multitrack measures. arXiv preprint arXiv:1806.00195, 2018.
- Stanton, D., Wang, Y., and Skerry-Ryan, R. Predicting expressive speaking style from text in end-to-end speech synthesis. *arXiv preprint arXiv:1808.01410*, 2018.
- Sutskever, I., Vinyals, O., and Le, Q. V. Sequence to sequence learning with neural networks. In *Advances in neural information processing systems*, pp. 3104–3112, 2014.
- Tidemann, A. and Demiris, Y. Imitating the groove: Making drum machines more human. In *AISB*, 2007.
- Tidemann, A. and Demiris, Y. Groovy neural networks. In *ECAI*, pp. 271–275, 2008.
- Tidemann, A., Öztürk, P., and Demiris, Y. A groovy virtual drumming agent. In *International Workshop on Intelli*gent Virtual Agents, pp. 104–117. Springer, 2009.
- Trieu, N. and Keller, R. M. Jazzgan: Improvising with generative adversarial networks. *Workshop on Musical Metacreation*, 2018.

- Wang, T.-C., Liu, M.-Y., Zhu, J.-Y., Liu, G., Tao, A., Kautz, J., and Catanzaro, B. Video-to-video synthesis. arXiv preprint arXiv:1808.06601, 2018a.
- Wang, Y., Stanton, D., Zhang, Y., Skerry-Ryan, R., Battenberg, E., Shor, J., Xiao, Y., Ren, F., Jia, Y., and Saurous, R. A. Style tokens: Unsupervised style modeling, control and transfer in end-to-end speech synthesis. arXiv preprint arXiv:1803.09017, 2018b.
- Wen, T.-H., Gasic, M., Mrksic, N., Su, P.-H., Vandyke, D., and Young, S. Semantically conditioned lstm-based natural language generation for spoken dialogue systems. *arXiv preprint arXiv:1508.01745*, 2015.
- Wherry, M. All about quantise. Sound on Sound, 2006.
- Wright, M. and Berdahl, E. Towards machine learning of expressive microtiming in brazilian drumming. In *ICMC*. Citeseer, 2006.
- Yan, X., Yang, J., Sohn, K., and Lee, H. Attribute2image: Conditional image generation from visual attributes. In *European Conference on Computer Vision*, pp. 776–791. Springer, 2016.