OLD DOMINION UNIVERSITY(1-4)VSMURRAY STATE RACERS(3-1)

NOVEMBER 24, 2012

MONARCH PROBABLE STARTERS

- F 11 DeShawn Painter, 6-9, Sr. Norfolk, VA, 7.8 ppg/6.0 rpg
- F 23 Richard Ross, 6-7, R-So. Wichita Falls, TX. 7.0 ppg/5.4 rpg
- G 3 Keenan Palmore, 6-1, Fr., Stone Mountain, GA. 8.6 ppg/5.8 rpg
- G 25 Donte Hill, 6-4, Jr, Virginia Beach, VA., 9.4 ppg/ 6.0 rpg
- G 4 Dimitri Batten, 6-3, R-So., Newport News, VA., 11.4 ppg/4.4 rpg

OFF THE BENCH

- F 1 Nick Wright, 6-8, R-Sr., Suffolk, VA, 5.0 ppg/5.4 rpg
- G 2 Aaron Bacote, 6-5, Fr., Hampton, VA, 8.0 ppg/ 1.8 rpg
- G 15 Deion Clark, 6-3, Fr. Naples, FL. 3.8 ppg/ 1.8 rpg
- F 40 Anton Larsen, 7-0, R-Jr., Copenhagen, Denmark 2.0 ppg/2.2 rpg
- F 21 Stuart McEwen, 6-9, Fr., Sydney, Australia ----/----

GENERAL INFORMATION

LOCATION: Norfolk, Va. 23529 NICKNAME: Monarchs FOUNDED: 1930 (as the Norfolk Division of The College of William & Mary) ENROLLMENT: 24,753 SCHOOL COLORS: Slate Blue (PMS 540), Silver (PMS 877), & Light Blue (PMS 283) HOME COURT: Ted Constant Convocation Center (8,472) SURFACE: Wood **CONFERENCE:** Colonial Athletic Association PRESIDENT: John Broderick (Northeastern) ATHLETIC DIRECTOR: Dr. Wood Selig (Washington & Lee) OFFICE PHONE: 757-683-3369 SR. WOMEN'S ADMINISTRATOR: Deb Polca ATHLETIC DEPARTMENT PHONE: 757-683-3375 TICKET OFFICE PHONE: 757 -683-4444 ATHLETIC TRAINER: Jason Mitchell OFFICIAL WEBSITE: www.odusports.com

ODU ON TV / RADIO

Radio: ESPN94.1 – (Ted Alexander) ESPN3

	MON	ARCH 2012-13 SC	HEDULE	
Thu.	Nov. 1	Mount Olive (exh.)	7:00	W, 102-65
Mon.	Nov. 5	Virginia State (exh.)	7:00	W, 95-51
Fri.	Nov. 9	Holy Cross %	7:15	L, 45-46
Sat.	Nov. 10	Morgan State %	7:15	W, 72-61
Sun.	Nov. 11	Texas-San Antonio%	2:00	L, 70-79
Sat.	Nov. 17	at Cleveland State	2:00	L, 67-55
Wed.	Nov. 21	VMI	7:00	L, 76-71
Sat.	Nov. 24	at Murray State	8:00	
Sat.	Dec. 1	at W&M *	7:00	
Tue.	Dec. 4	Richmond	7:00	
Fri.	Dec. 7	VCU	9:00	
Fri.	Dec. 14	Central Florida	7:00	
Tue.	Dec. 18	at College of Charleston	7:30	
Sat.	Dec. 22	Virginia#	5:30	
Sat.	Dec. 29	Fairfield	7:00	
Wed.	Jan. 2	James Madison*	7:00	
Sat.	Jan. 5	Delaware*	12 noon	
Thu.	Jan. 10	at George Mason*	7:00	
Wed.	Jan. 16	at UNCW*	7:00	
Sat.	Jan. 19	Georgia State*	7:00	
Sat.	Jan. 26	at James Madison*	4:00	
Wed.	Jan. 30	Towson*	7:00	
Sat.	Feb. 2	at Georgia State*	2:00	
Mon.	Feb. 4	George Mason*	7:00	
Thur.	Feb. 7	at Drexel*	7:00	
Sat.	Feb. 9	Northeastern*	4:00	
Mon.	Feb. 11	at Delaware*	7:00	
Sat.	Feb. 16	William & Mary*	12 noon	
Wed.	Feb. 20	UNCW*	7:00	
Sun.	Feb. 24	at Hofstra*	7:00	
Thu.	Feb. 28	Drexel*	7:00	
Sat.	Mar. 2	at Northeastern *	12 noon	

*CAA Games #Governor's Invitational in the Richmond Coliseum

%Liberty Tax Classic at ODU's Ted Constant Center

Note: Dates and times are subject to change



2011 Second Round 🕑

2011 CHAMPIONS



OLD DOMINION UNIVERSITY

SERIES VS. MSU

This is only the second meeting between the two. The Racers Defeated ODU, 76-61 in the 1990-91 Puerto Rico Shootout in San Juan.

COMPARE AND CONTRAST			
	ODU	VMI	
Scoring:	62.6	78.2	
OPP Scoring:	65.8	62.5	
FG PCT	.396	.469	
3PT PCT	.227	.399	
FT PCT:	.667	.699	
REB AVG:	41.4	35.2	
REB MRG:	+9.0	-0.2	
ASST AVG:	12.0	12.5	
TO AVG:	15.4	13.8	
STLS:	6.4	8.8	
BLKS:	4.4	4.5	

LAST GAME

Monarchs lost to VMI, 76-71 Wednesday night as Stan Okoye led the Keydets with 22 points and

D.J. Covington added 13 points with 13 rebounds. Sophomore Dimitri Batten led ODU with a career

High 21 points, while both Richard Ross and DeShawn Painter

grabbed nine rebounds. VMI shot

.483 from the floor while ODU shot .411. The Monarchs outrebounded VMI, 47-34, but committed

18 turnovers. It was VMI's first win over ODU in 13 meetings dating back to 1977-78.

EXHIBITION GAMES

The Monarchs won both exhibitions, defeating Mount Olive, 102-65 and Virginia State, 95-51. The Monarchs shot .661 from the floor against Mount Olive as the Trio of Donte Hill, Aaron Bacote and Dimitri Batten combined for 59 points and 23-28 from the field. ODU also outrebounded Mount Olive, 51-32.

In the win over VSU, six Monarchs scored in double-figures led by Aaron Bacote and Dimitri Batten with 17 each. The Monarchs shot .574 from the floor.

BUD LIGHT BLAINE TAYLOR COACH'S SHOW

ESPN 94.1 FM will also be the home for the Bud Light Blaine Taylor coach's show will be aired weekly, beginning Nov. 8. Coach Taylor's show will air live from Buffalo Wild Wings on Monticello Avenue in Norfolk from 6-7 p.m. on most Tuesdays, Check www.odusports.com for all the show times, as days vary throughout the season due to the basketball game schedules.

Blaine Taylor ODU's All-Time Winningest

Blaine Taylor became ODU's all-time winningest coach with the 49-34 win over Northeastern on Jan. 5, 2011. He then joined the 200 win club at ODU with a 69-65 win against George Mason, on Jan. 8, 2011 in the Constant Center.

Blaine Taylor	(2001-)	237-124	(11 yrs)
Bud Metheny	(1948-65)	198-163	(17 yrs)
Paul Webb	(1975-85)	196-99	(10 yrs)
Sonny Allen	(1965-75)	181-94	(10 yrs)

		TAYLOR s a Head Coach
1991-92	Montana	27-4 (NCAA)
1992-93	Montana	17-11
1993-94	Montana	19-9
1994-95	Montana	21-9 (NIT)
1995-96	Montana	20-8
1996-97	Montana	21-11 (NCAA)
1997-98	Montana	16-14
2001-02	ODU	13-16
2002-03	ODU	12-15
2003-04	ODU	17-12
2004-05	ODU	28-6 (NCAA)
2005-06	ODU	24-10 (NIT Semifinals)
2006-07	ODU	24-9 (NCAA at large)
2007-08	ODU	18-16
2008-09	ODU	25-10
2009-10	ODU	27-9
2010-11	ODU	27-7
2011-12	ODU	22-14
2012-13	ODU	1-4
		238-127 at ODU (11th yr)
		141-66 at Montana (7 yrs)

1st Collegiate Win

Nov. 15, 1991 87-58 vs. Simon Fraser

100th Collegiate Win

Feb. 10, 1996, 77-46 vs. Northern Arizona

200th Collegiate Win Jan. 19, 2005, 67-66 at Hofstra

300th Collegiate Win

March 19, 2009, 67-59 win over The Citadel (CIT)

100th Win at ODU Dec. 2, 2006, 70-57 vs. JMU

200th Win at ODU Jan. 8, 2011, 69-65 vs. George Mason

ODU 20-PLUS WIN SEASONS UNDER TAYLOR

TOTAL: 379-193 (.657)

2011-12 2010-11 2009-10 2008-09 2006-07 2005-06 2004 05	22-14 27-7 27-9 25-10 24-9 24-10	CIT (Quarter Final) NCAA (Second Round) NCAA (Second Round) CIT Champions NCAA (at-large bid) NIT Semi-Finals
2004-05	28-6	NCAA

MONARCHS CAPTAINS

Senior Forward Nick Wright and Junior Guard Donte Hill are co-captains for the 2012-13 season.

OLD DOMINION UNIVERSITY

CAREER HIGHS

AARON BACOTE

Points: 15, vs. UTSA (11-11-12) FGM: 5 vs. UTSA (11-11-12) 3PTFGM: 2 vs. Morgan State (11-10-12 & UTSA (11-11-12) FTM: 3 vs. UTSA (11-11-12) REBS: 6, vs. UTSA (11-11-12) AST: 4 vs. Morgan State (11-10-12) MINS: 33 vs. Holy Cross (11-9-12)

DIMITRI BATTEN

Points: 21, vs. VMI (11-21-12) FGM: 7, vs. ECU (11-29-11) and VMI (11-17-12) FGA: 14, vs. ECU (11-29-11) and VMI (11-17-12) 3PT FGM: 4, vs. VMI (11-21-12) 3PT FGA: 8, vs. LIU (11-14-11) REBS: 9, vs. ECU (11-29-11) AST: 5, vs. Fairfield (12-9-11) STLS: 5, at Northeastern (12-3-11) MINS: 31, vs. LIU (11-14-11)

DEION CLARK

Points: 9 vs. VMI (11-21-12) FGM: 4 vs. VMI (11-21-12) FGA: 8 vs. VMI (11-21-12) 3PT FG: FTM: 2 at Cleveland State (11-17-12) FTA: 2 at Cleveland State (11-17-12) Assts: 2 vs. Morgan State (11-10-12) and VMI (11-21-12) MINS: 23 vs. VMI (11-21-12)

ANTON LARSEN

Points: 9, vs. UMES (12-9-10) & LIU (11-14-11) FGM: 4, vs. LIU (11-14-11) FGA: 5, vs. LIU (11-14-11) 3PT FGM: 2, vs. UMES (12-9-10) FTM: 1, vs. UMES (12-9-10) FTA: 2, vs. UMES (12-9-10) REBS: 4, vs. UMES (12-9-10) & LIU (11-14-11) AST: 1, vs. LIU (11-14-11) BLKS: 1, vs. LIU (11-14-11) STLS: 1, vs. LIU (11-14-11) MINS: 18, vs. Howard (11-16-11)

STUART MCEWEN

Points: Has not played FGM: FGA: 3PT M: FTM: FTA: REBS: AST: STLS: MINS:

DESHAWN PAINTER

Points: 19 vs. Morehead State (11-13-11) FGM: 6 vs. Morehead State (11-13-11) FGA: 13 vs. Indiana (11-30-11) FTM: 8 at Miami (1-22-12) FTA: 10 at Miami (1-22-12) REBS: 12 vs. Morehead State (11-13-11)& Wake Forest (1-14-12) AST: 2, vs. three teams STLS: 1 vs. nine different teams MINS: 33 at Miami (1-22-12)

KEENAN PALMORE

Points: 19 vs. Morehead State (11-13-11) FGM: 6 vs. Morehead State (11-13-11) FGA: 13 vs. Indiana (11-30-11) FTM: 8 at Miami (1-22-12) FTA: 10 at Miami (1-22-12) REBS: 12 vs. Morehead State (11-13-11)& Wake Forest (1-14-12) AST: 2, vs. three teams STLS: 1 vs. nine different teams MINS: 33 at Miami (1-22-12)

DONTE HILL

Points: 15, vs. VCU (2-11-12) FGM: 5, vs. VCU (2-11-12) FGA: 10, vs. VCU (2-11-12) FTM: 6, vs. VVII (12-22-11) FTA: 8, vs. VMI (12-22-11) REBS: 9, vs. VMI (12-22-11) STLS: 5, at VCU (1-21-12) AST: 6, vs. UNCW (2-14-12)BLKS: 1, vs. Liberty (11-18-09) MINS: 36, at JMU (1-2-12)

RICHARD ROSS

Points: 19, vs. Coastal Carolina (3-13-12) FGM: 8, vs. Coastal Carolina (3-13-12) FGA: 10, at Delaware (1-11-12) FTM: 1, vs. VMI (12-22-11) FTA: 3, vs. VMI (12-22-11) FTA: 3, vs. VMI (12-22-11), JMU (1-2-12) & UNCW (2-14-12) STLS: 5, vs. Towson (1-7-12) AST: 4, vs. UNCW (1-25-12) BLKS: 4, vs. USC Upstate (3-18-12) MINS: 30, at Richmond (12-20-11)

NICK WRIGHT

Points: 24, vs. Vermont (11-23-11) FGM: 9, vs. Vermont (11-23-11) FGA: 12, vs. Vermont (11-23-11) FTM: 8, vs. ECU (11-29-11) & Northeastern (12-3-11) FTA: 14, v. ECU (11-29-11) REBS: 10, vs. Vermont (11-23-11) AST: 1, at Liberty (11-19-09) & UNCW (1-13-10) BLKS: 4, vs. ECU (11-29-11) STLS: 2, vs. Towson (3-6-10) & Kentucky (11-20-11) MINS: 39, vs. Vermont (11-23-11)



OLD DOMINION UNIVERSITY ODU IN POST SEASON PLAY MONARCH'S 2012-13 TV SCHEDULE

NCAA

1979-80	1
1981-82	1
1984-85	1
1985-86*	1
1991-92	1
1994-95*	1
1996-97	1
2004-05	i
2006-07	i
2009-10*	2
2010-11*	(F
* Advanced to 2nd round	(•
	C
CBI	2
2007-08	2
2007-00	2

NIT
1976-77
1978-79
1980-81
1982-83
1983-84
1987-88
1992-93
1993-94
1998-99
2005-06*
(Reached semifinals)
CIT
2008-09 (Champions)
2011-12 (Quarter Finals)

ODU Academic Success

Old Dominion University student athletes excelled in the classroom during the 2011 fall semester, with 125 student athletes and 10 cheerleaders and dance team members earning Dean's List honors with a 3.4 grade point average or higher.

Last year four Monarchs, Trian Iliadis, Donte Hill, Anton Larsen and Kent Bazemore were on the Dean's list.

Both Illiadis and Larsen were named to the CAA's All-Academic squad.

-				
Sun.	11/11	2 p.m.	UT San Antonio	Cox 11/Comcast Sportsnet
Sat.	11/24	8 p.m.	at Murray State	ESPN3.com
Tue.	12.4	7 pm.	Richmond	NBCSN
Fri.	12/7	9 pm.	VCU	NBCSN
Tues.	12/18	7:30 p.m.	at College of Charleston	ESPN3.com
Sat.	12/22	5:30 pm.	Virginia	(Gov. Inv.) NBCSN
Sat.	1/5	12 Noon	Delaware	Comcast Sportsnet
Thu.	1/10	7 p.m.	at George Mason	NBCSN
Sat.	1/26	4 p.m.	at JMU	Comcast Sportsnet
Mon.	2/4	7 p.m.	George Mason	NBCSN
Thu.	2/7	7 p.m.	at Drexel	NBCSN
Sat.	2/9	4 p.m.	Northeastern	Comcast
Mon.	2/11	7 p.m.	at Delaware	NBCSN
Sat.	2/16	12 noon	W&M	Comcast Sportsnet
Sun.	2/24	7 p.m.	at Hofstra	Comcast Sportsnet
Thu.	2/28	7 p.m.	Drexel	NBCSN
Sat.	3/2	12 noon	at Northeastern	Comcast Sportsnet

Networks:

CSN	COMCAST SPORTSNET MID-ATLANTIC
CSN+	COMCAST SPORTSNET MID-ATLANTIC PLUS
CSN NE	COMCAST SPORTSNET NEW ENGLAND
CSN P	COMCAST SPORTSNET PHILADELPHIA
TCNP	THE COMCAST NETWORK PHILADELPHIA
TCN MA	THE COMCAST NETWORK MID-ATLANTIC
CSS	COMCAST SPORTS SOUTHEAST
NBCSN	NBC SPORTS NETWORK

HELP ODU WIN GOVERNOR'S CLASSIC FOOD DRIVE

Governor's Holiday Hoops Classic will benefit food banks across Virginia. This food drive runs from November 15th - December 15th. During this time we ask you to consider making a food or financial donation.

You can donate on campus or online using this form to support your institutions bid to raise the most in support of the Foodbank of Southeastern Virginia.

A winner will be announced between each matchup before game two of the 2012 Governor's Holiday Hoops Classic game. The University of Richmond will be measured against George Mason University and Old Dominion University will be measured against The University of Virginia. Help Old Dominion University win the challenge by bringing a can of food to the following events at the Constant Center and also receive discount

admission.

Friday, Nov. 16 - ODU wrestling vs. Wisconsin, - 7:30 pm. \$3 off admission Saturday, Nov. 17 - Lady Monarchs vs. VCU women's basketball, 7 p.m. - \$3 off admission Wednesday, Nov. 21 - ODU Monarchs vs. VMI, 7 p.m. - \$3 off admission Friday, Nov. 30 - Lady Monarchs vs. CAL - 7 p.m. - \$3 off

admission Tuesday, Dec. 4 - ODU Monarchs vs. Richmond - 7 p.m. - \$3 off admission Friday, Dec. 7 - ODU Monarchs vs. VCU - 9 p.m. - no discount



OLD DOMINION UNIVERSITY

ODU CAA STATISTICAL RANKINGS

Scoring Offense:	62.6	7th	
Scoring Defense:	65.8	5th	
FG PCT:	.396	8th	
FGPCT DEF:	.431	4th	
3PT FG PCT:	.227	11th	
REBS:	41.4	2nd	
REBS Margin:	+9.0	1st	
AST:	12.0	5th	
STLS:	6.4	9th	
BKLS:	4.3	3rd	

REBS:	Painter	6.0	14th	
FG PCT:	Ross	.586	8th	
AST:	Palmore	3.3	10th	
STLS:	Palmore	2.0	9th	
	Hill	1.8	12th	

ODU HAS MADE EIGHT STRAIGHT POST SEASON APPEARANCES

2005 – NCAA (28-6) 2006 – NIT Semi-finals (24-10) 2007 – NCAA at large (24-9) 2008 - CBI Quarterfinals (18-16) 2009 - CIT CHAMPIONS (25-10) 2010 - NCAA 2nd Round (27-9) 2011 - NCAA 2nd Round (27-7) 2012 - CIT Tournament (22-14)

NABC ALL-DISTRICT 10

First team - Kent Bazemore Second Team - Chris Cooper

2012 NATIONALLY RANKED MONARCHS

INDIVIDUAL CAA RANKINGS

Chris Cooper	20th - Rebounding 10.1
Chris Cooper	14th - Double-Doubles 17
Kent Bazemore	26th - Steals 2.1
Team	30th - FG PCT Defense 40.2
Team	50th - Scoring Defense 62.1
Team	T-20th - Rebound Margin +6.1
Team	10th - Steals 8.8

ODU'S TOP SENIOR CLASSES BY CAREER WINS

• 2012	101	• 2010	94
• 2011	97	• 2007	93
• 2008	94		

ODU'S TOP RPI'S

March 8, 2011 March 15, 2011 Jan. 15, 2006 #23 (NCAA) #29 (NCAA) #20 (Realtime)

CONNECT WITH ODU BASKETBALL

Facebook: www.facebook.com/ODUBasketball

Twitter: www.twitter.com/ODUMBB www.twitter.com/ODUsports Connect with all other ODU Athletic teams at www.odusports.com/social



OLD DOMINION UNIVERSITY

MONARCH BASKETBALL ROSTER

ALPHABETICAL

No.	Name	POS	CL	HT	WT	Hometown/ High School
12	Ekene Anachebe	С	FR	6-9	265	Fayetteville County, GA/Fayette County
2	Aaron Bacote	G	FR	6-5	175	Hampton, VA/Bethel HS
4	Dimitri Batten	G	RS SO	6-3	190	Newport News, Va./Kecoughtan HS
15	Deion Clark	G	FR	6-3	198	Naples, FL/Barron Collier
25	Donte Hill	G	JR	6-4	205	Virginia Beach, Va./Norfolk Collegiate HS
40	Anton Larsen	C/F	RS SO	7-0	240	Copenhagen, Denmark/Oster Farimagsgades
21	Stuart McEwen	F	FR	6-9	201	Sydney, Australia/St. Thomas Moore Prep
10	Ambrose Mosley*	G	FR	6-1	166	Jacksonville, FL/First Coast
11	DeShawn Painter	С	SR	6-9	235	Norfolk, VA/Booker T. Washington
3	Keenan Palmore	С	FR	6-1	174	Stone Mountain, GA/Paideia School
23	Richard Ross	F	RS SO	6-7	210	Hirschi HS/Wichita Falls, TX.
1	Nick Wright	F	RS SR	6-8	208	Suffolk, VA/Nansemond River HS
	Sean-Michael King*	G	So.	6-1	180	Alexandria, VA/Hayfield HS
* Redshirt	Martin Shaw*	G	FR.	6-0	170	Hampton, VA/Kecoughtan HS

NUMERICAL

No.	Name	POS	CL	HT	WT	Hometown/ High School
1	Nick Wright	F	RS SR	6-8	208	Suffolk, VA/Nansemond River HS
2	Aaron Bacote	G	FR	6-5	175	Hampton, VA/Bethel
3	Keenan Palmore	G	FR	6-1	174	Stone Mountain, GA/Paideia School
4	Dimitri Batten	G	RS SO	6-3	190	Newport News, VA./Kecoughtan HS
10	Ambrose Mosley*	G	FR	6-1	166	Jacksonville, FL/First Coast
11	DeShawn Painter	С	SR	6-9	235	Norfolk, VA/Booker T. Washington
12	Ekene Anachebe	С	FR	6-9	265	Fayetteville County, GA/Fayette County
15	Deion Clark	G	FR	6-3	198	Naples, FL/Barron Collier
21	Stuart McEwen	F	FR	6-9	201	Sydney, Australia/St. Thomas Moore Prep
23	Richard Ross	F	RS SO	6-7	210	Hirschi HS/Wichita Falls, TX.
25	Donte Hill	G	JR	6-4	205	Virginia Beach, VA./Norfolk Collegiate HS
40	Anton Larsen	CF	RS JR	7-0	240	Copenhagen, Denmark/Oster Farimagsgades
	Sean-Michael King*	G	So.	6-1	180	Alexandria, VA/Hayfield HS
* Redshi	Martin Shaw*	G	Fr.	6-0	170	Hampton, VA/Kecoughtan HS

* Redshirt

Coaching Staff

HEAD COACH: Blaine Taylor (Montana'81) 11th Season ASSISTANTS: Jim Corrigan (Duke '80) 18th season Rob Wilkes 10th season (Stetson '93) John Richardson 6th season (Elizabeth City St. '95) DIR. OF BASKETBALL OPERATIONS: Drew Williamson (ODU '07) 2nd season

Pronunciation Guide

Dimitri Batten Aaron Bacote Ekene Anachebe Deion Clark Da-Mee-Tree Bay cote Eck-Ah-Nay Ah-notch-Ah-Bay Dee-on



OLD DOMINION UNIVERSITY





BLAINE TAYLOR

Head Coach Montana '81 237-124 / 11 seasons at Old Dominion

378-190 / 18 seasons

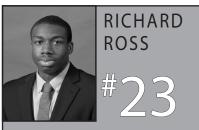




R-So., Guard, 6-3, 190, Newport News, Va.



Fr., Center, 6-9, 265, Fayettville County, GA




R-So., Forward, 6-7, 210, Wichita Falls, TX



AARON

BACOTE





Fr., Guard, 6-3, 198, Naples, FL



Jr., Guard, 6-4, 205, Virginia Beach, VA









Fr., Forward, 6-9, 201, Sydney, Australia



R-Jr., Center/Forward, 7-0, 240, Copenhagen, Denmark

OLD DOMINION UNIVERSITY

CAA ALL-CONFERENCE TEAMS

FIRST TEAM ALL-CAA

Kent Bazemore, Old Dominion Bradford Burgess, VCU Frantz Massenat, Drexel Ryan Pearson, George Mason Keith Rendleman, UNCW	CL. Sr. So. Sr. Jr.	POS. G G/F F F	6-5 6-6
SECOND TEAM ALL-CAA	CI.	Pos.	Ht.
Chris Cooper, Old Dominion Samme Givens, Drexel Jamelle Hagins, Delaware Mike Moore, Hofstra Devon Saddler, Delaware	Sr. Sr. Jr. Sr. So.	F F F G G	6-9
CAA ALL-DEFENSIVE TEAM	CI.	Pos.	Ht.
Kent Bazemore, Old Dominion* Eric Buckner, Georgia State Jamelle Hagins, Delaware Robert Nwankwo, Towson Briante Weber, VCU	Sr. Sr. Jr. Sr. Fr.	F F F G G	6-10 6-9 6-8 6-3
CAA ALL-ACADEMIC FIRST T		_	
Jihad Ali, Georgia State Trian Iliadis, Old Dominion Quinn McDowell, William & Mary Dwan McMillan, Hofstra Tim Rusthoven, William & Mary	CI. Sr. Sr. Sr. So.	Pos. G G G/F G F	Ht. 6-5 6-3 6-6 6-0 6-9
* Defensive Disver of the Veer			

* Defensive Player of the Year

ODU BENCH SCORING / OPP

Holy Cross	12/16
Morgan State	16/21
UTSA	36/3
Cleveland State	24/3

ODU'S RECORD WHEN

ODU scores 40-49 points	0-1
ODU scores 50-59 points	0-1
ODU scores 60-69 points	0-0
ODU scores 70-79 points	1-2
ODU scores 80-89 points	0-0
ODU scores 90 or more	
OPP score less than 40	0-0
OPP score 40-49 points	0-1
OPP score 50-59 points	0-0
OPP score 60-69 points	1-0
OPP score 70-79 points	1-2
OPP score 80-89 points	0-0
OPP score 90 or more	0-0
ODU Leads At Halftime	1-1
Tied at Halftime	0-0
ODU Trailing at Haltime	0-2
5	

FIELI	D GOALS
ODU shoots 50% or better	0-0
ODU shoots 40-49%	1-1
ODU shoots 39% or lower	0-2

	REBOUNDS	
ODU Outrebounds OPP	1-3	
OPP Outrebound ODU	0-0	
Even	0-0	

DAYS OF THE WEEK		
Monday	0-0	
Tuesday	0-0	
Wednesday	0-0	
Thursday	0-0	
Friday	0-1	
Saturday	1-1	
Sunday	0-1	
OnTV	0-1	

CAREER STARTS BY YEAR

	11	12	13
Pattan		0	1
Batten	-	9	1
Wright	-	28	4
Ross	-	2	1
Hill	-	23	4
Bacote	-	-	2
Palmore	-	-	3
Painter	-	-	3
Clark	-	-	1
Larsen	0	1	1



OLD DOMINION UNIVERSITY

OPPONENT WINS AT THE TED

2-11-12 VCU, 68-64 2-25-12 Drexel, 73-72 3-21-12 Mercer, 79-73 11-9-12 Holy Cross, 46-45 11-11-12 UTSA, 79-70 11-21-12 VMI, 76-71	2-1-03 VCU, 7 2-19-03 Drexel, 11-12-10 #20 Ge 1-22-11 VCU, 5 11-12-11 N. lowa 11-23-11 Vermo 12-30-11 #8 Mis 1-5-12 Georga 2-11-12 VCU, 6 2-25-12 Drexel	el, 62-57
---	--	-----------

ODU'S CAA SCHOLAR ATHLETES OF THE YEAR

2005	Alex Loughton
2007	Jonathan Adams
2011	Trian Iliadis



BLAINE TAYLOR BY THE NUMBERS

Alaska Fairbanks	2.0
American	2-0 1-0
Arizona	0-1
Arkansas State	1-0
Baylor	0-2
Belmont	1-0
Bethune-Cookman	1-0
Black Hills	1-0
Bradley	1-1
Boise State	5-5
Bucknell	2-1
Butler	0-2
Campbell CS Fullerton	1-0 1-1
CS Northridge	6-1
Central Florida	0-1
Central Washington	1-0
Charlotte	2-1
The Citadel	1-0
Clemson	1-2
Cleveland State	1-1
Coastal Carolina	3-0
Colorado	1-0
Creighton	1-1
Dayton	1-2
DePaul	1-1
Drexel	10-8
Delaware	15-6
Duquesne E.Montana	2-0 1-0
East Carolina	5-1
Eastern Washington	12-2
E.Tennessee State	1-0
Fairfield	1-1
Florida Atlantic	1-0
Florida State	0-1
Fordham	1-0
	10-13
George Washington	2-1
Georgetown	2-2
Georgia	1-0
Georgia State	12-1
Gonzaga Hawaii-Hilo	1-1 1-0
Hampton	0-2
High Point	1-0
Hofstra	15-8
Holy Cross	0-1
Howard	11-0
Idaho State	11-3
Idaho	7-6
Illinois-Chicago	1-1
lona	1-0 21-4
James Madison	
Kentucky	0-2
Kent State	1-0
Lewis-Clark	3-0
Liberty Long Island	4-0 1-0
Longwood	2-0
Long Beach	1-1
Louisville	0-1
Marist	1-1
Marshall	1-1
Md. Eastern Shore	4-0
Manhattan	1-0
Memphis	0-1
Mercer	0-1
Michigan	0-1
Michigan State	0-1

Middle Tenn. State	
Misser	0-1
Missouri	0-3
Missouri-Kansas City	
Missouri State	1-0
Mississippi State	0-2
Monmouth	1-0
Montana State	11-5
	2-0
Morgan State	
Mt. St. Mary's	2-0
Nevada	3-2
Northeastern	1-4
North Carolina	
	0-3
Northern Iowa	0-2
Notre Dame	1-0
NC Central	1-0
UNCW	14-4
Northeast Illinois	2-0
Northern Arizona	10-4
Oregon	1-2
Oral Roberts	0-3
Pepperdine	1-1
Portland State	6-1
Presbyterian	1-0
Rice	2-0
Richmond	3-4
Rider	1-0
Rocky Mountain	1-0
Sacramento State	9-0
St. Peter's	1-0
San Jose	3-0
Shawnee	1-0
Simon Fraser	5-0
South Alabama	1-2
South Florida	1-0
South Carolina St.	2-0
Southern Utah	2-2
Southern Oregon	1-0
Southeast Louisiana	1-0
St. Mary's(CA.)	2-0
	1-2
St. Joseph's	1-2 3-0
Texas-Arlington	3-0
Texas-Arlington Texas-Corpus Christi	3-0 0-1
Texas-Arlington	3-0 0-1
Texas-Arlington Texas-Corpus Christi Texas Christian	3-0 0-1 1-0
Texas-Arlington Texas-Corpus Christi Texas Christian Texas Tech	3-0 0-1 1-0 0-1
Texas-Arlington Texas-Corpus Christi Texas Christian Texas Tech Texas Southern	3-0 0-1 1-0 0-1 1-0
Texas-Arlington Texas-Corpus Christi Texas Christian Texas Tech Texas Southern Toledo	3-0 0-1 1-0 0-1 1-0 2-0
Texas-Arlington Texas-Corpus Christi Texas Christian Texas Tech Texas Southern	3-0 0-1 1-0 0-1 1-0
Texas-Arlington Texas-Corpus Christi Texas Christian Texas Tech Texas Southern Toledo	3-0 0-1 1-0 0-1 1-0 2-0 19-1
Texas-Arlington Texas-Corpus Christi Texas Christian Texas Tech Texas Southern Toledo Towson UAB	3-0 0-1 1-0 0-1 1-0 2-0 19-1 1-3
Texas-Arlington Texas-Corpus Christi Texas Christian Texas Tech Texas Southern Toledo Towson UAB UTEP	3-0 0-1 1-0 0-1 1-0 2-0 19-1 1-3 0-1
Texas-Arlington Texas-Corpus Christi Texas Christian Texas Tech Texas Southern Toledo Towson UAB UTEP UNLV	3-0 0-1 1-0 2-0 19-1 1-3 0-1 0-1
Texas-Arlington Texas-Corpus Christi Texas Christian Texas Tech Texas Southern Toledo Towson UAB UTEP UNLV USC Upstate	3-0 0-1 1-0 0-1 1-0 2-0 19-1 1-3 0-1 0-1 1-0
Texas-Arlington Texas-Corpus Christi Texas Christian Texas Tech Texas Southern Toledo Towson UAB UTEP UNLV	3-0 0-1 1-0 2-0 19-1 1-3 0-1 0-1
Texas-Arlington Texas-Corpus Christi Texas Christian Texas Tech Texas Southern Toledo Towson UAB UTEP UNLV USC Upstate Valparaiso	3-0 0-1 1-0 2-0 19-1 1-3 0-1 0-1 1-0 0-1
Texas-Arlington Texas-Corpus Christi Texas Christian Texas Tech Texas Southern Toledo Towson UAB UTEP UNLV USC Upstate Valparaiso Vermont	3-0 0-1 1-0 0-1 1-0 2-0 19-1 1-3 0-1 0-1 1-0 0-1 0-1
Texas-Arlington Texas-Corpus Christi Texas Christian Texas Tech Texas Southern Toledo Towson UAB UTEP UNLV USC Upstate Valparaiso Vermont Virginia	3-0 0-1 1-0 2-0 19-1 1-3 0-1 0-1 1-0 0-1 0-1 0-1
Texas-Arlington Texas-Corpus Christi Texas Christian Texas Tech Texas Southern Toledo Towson UAB UTEP UNLV USC Upstate Valparaiso Vermont Virginia VA Commonwealth	3-0 0-1 1-0 2-0 19-1 1-3 0-1 0-1 1-0 0-1 0-1 0-1 10-18
Texas-Arlington Texas-Corpus Christi Texas Christian Texas Tech Texas Southern Toledo Towson UAB UTEP UNLV USC Upstate Valparaiso Vermont Virginia VA Commonwealth VMI	3-0 0-1 1-0 2-0 19-1 1-3 0-1 0-1 0-1 0-1 0-1 10-18 4-1
Texas-Arlington Texas-Corpus Christi Texas Christian Texas Tech Texas Southern Toledo Towson UAB UTEP UNLV USC Upstate Valparaiso Vermont Virginia VA Commonwealth VMI	3-0 0-1 1-0 2-0 19-1 1-3 0-1 0-1 0-1 0-1 0-1 10-18 4-1
Texas-Arlington Texas-Corpus Christi Texas Christian Texas Tech Texas Southern Toledo Towson UAB UTEP UNLV USC Upstate Valparaiso Vermont Virginia VA Commonwealth VMI Virginia Tech	3-0 0-1 1-0 2-0 19-1 1-3 0-1 1-0 0-1 0-1 0-1 0-1 10-18 4-1 4-1
Texas-Arlington Texas-Corpus Christi Texas Christian Texas Tech Texas Southern Toledo Towson UAB UTEP UNLV USC Upstate Valparaiso Vermont Virginia VA Commonwealth VMI Virginia Tech Washington	3-0 0-1 1-0 2-0 19-1 1-3 0-1 0-1 0-1 0-1 0-1 10-18 4-1 4-1 3-0
Texas-Arlington Texas-Corpus Christi Texas Christian Texas Southern Toledo Towson UAB UTEP UNLV USC Upstate Valparaiso Vermont Virginia VA Commonwealth VMI Virginia Tech Washington State	3-0 0-1 1-0 0-1 1-0 2-0 19-1 1-3 0-1 0-1 0-1 0-1 0-1 10-18 4-1 3-0 1-1
Texas-Arlington Texas-Corpus Christi Texas Christian Texas Southern Toledo Towson UAB UTEP UNLV USC Upstate Valparaiso Vermont Virginia VA Commonwealth VMI Virginia Tech Washington Washington State W. Illinois	3-0 0-1 1-0 2-0 19-1 1-3 0-1 1-3 0-1 0-1 1-0 0-1 0-1 0-1 10-18 4-1 4-1 3-0 1-1 1-0
Texas-Arlington Texas-Corpus Christi Texas Christian Texas Southern Toledo Towson UAB UTEP UNLV USC Upstate Valparaiso Vermont Virginia VA Commonwealth VMI Virginia Tech Washington State	3-0 0-1 1-0 0-1 1-0 2-0 19-1 1-3 0-1 0-1 0-1 0-1 0-1 10-18 4-1 3-0 1-1
Texas-Arlington Texas-Corpus Christi Texas Christian Texas Tech Texas Southern Toledo Towson UAB UTEP UNLV USC Upstate Valparaiso Vermont Virginia VA Commonwealth VMI Virginia Tech Washington Washington State W. Illinois W. Montana	3-0 0-1 1-0 2-0 19-1 1-3 0-1 1-3 0-1 0-1 1-0 0-1 0-1 10-18 4-1 3-0 1-1 1-0 3-0
Texas-Arlington Texas-Corpus Christi Texas Christian Texas Southern Toledo Towson UAB UTEP UNLV USC Upstate Valparaiso Vermont Virginia VA Commonwealth VMI Virginia Tech Washington Washington State W. Illinois W. Montana W. Oregon	3-0 0-1 1-0 2-0 19-1 1-3 0-1 1-3 0-1 1-3 0-1 0-1 1-0 0-1 0-1 10-18 4-1 3-0 1-1 1-0 3-0 1-0
Texas-Arlington Texas-Corpus Christi Texas Christian Texas Tech Texas Southern Toledo Towson UAB UTEP UNLV USC Upstate Valparaiso Vermont Virginia VA Commonwealth VMI Virginia Tech Washington State W. Montana W. Oregon Weber	3-0 0-1 1-0 2-0 19-1 1-3 0-1 1-3 0-1 1-0 0-1 0-1 0-1 0-1 10-18 4-1 3-0 1-1 3-0 1-1 3-0 1-0 6-10
Texas-Arlington Texas-Corpus Christi Texas Christian Texas Tech Texas Southern Toledo Towson UAB UTEP UNLV USC Upstate Valparaiso Vermont Virginia VA Commonwealth VMI Virginia Tech Washington Washington State W. Illinois W. Montana W. Oregon Weber Whitman	3-0 0-1 1-0 2-0 19-1 1-3 0-1 1-3 0-1 1-0 0-1 0-1 0-1 10-18 4-1 4-1 3-0 1-1 1-0 3-0 1-0 3-0 1-0 1-0
Texas-Arlington Texas-Corpus Christi Texas Christian Texas Tech Texas Southern Toledo Towson UAB UTEP UNLV USC Upstate Valparaiso Vermont Virginia VA Commonwealth VMI Virginia Tech Washington State W. Montana W. Oregon Weber	3-0 0-1 1-0 2-0 19-1 1-3 0-1 1-3 0-1 1-0 0-1 0-1 0-1 0-1 10-18 4-1 3-0 1-1 3-0 1-1 3-0 1-0 6-10
Texas-Arlington Texas-Corpus Christi Texas Christian Texas Southern Toledo Towson UAB UTEP UNLV USC Upstate Valparaiso Vermont Virginia VA Commonwealth VMI Virginia Tech Washington Washington State W. Illinois W. Montana W. Oregon Weber Whitman William & Mary	3-0 0-1 1-0 2-0 19-1 1-3 0-1 1-3 0-1 1-0 0-1 0-1 0-1 0-1 10-18 4-1 4-1 3-0 1-1 1-0 3-0 1-1 1-0 3-0 1-0 3-0 1-0 3-0 1-0 3-0 1-0 21-3
Texas-Arlington Texas-Corpus Christi Texas Christian Texas Southern Toledo Towson UAB UTEP UNLV USC Upstate Valparaiso Vermont Virginia VA Commonwealth VMI Virginia Tech Washington Washington State W. Illinois W. Montana W. Oregon Weber Whitman William & Mary Winston-Salem	3-0 0-1 1-0 2-0 19-1 1-3 0-1 1-3 0-1 1-0 0-1 1-0 1-1 1-0 3-0 1-1 1-0 3-0 1-1 1-0 3-0 1-1 1-0 3-0 1-1 1-0 3-0 1-1 1-0 1-1 1-0 1-1 1-0 1-1 1-0 0-1 1-1 1-0 0-1 1-1 1-0 0-1 1-1 1-0 0-1 1-0 1-1 1-0 0-1 1-0 1-1 1-0 1-1 1-0 0-1 1-1 1-0 1-1 1-0 1-1 1-0 1-1 1-0 3-0 1-1 1-0 3-0 1-1 1-0 3-0 1-1 1-0 3-0 1-10 1-0 21-3 1-0
Texas-Arlington Texas-Corpus Christi Texas Christian Texas Southern Toledo Towson UAB UTEP UNLV USC Upstate Valparaiso Vermont Virginia VA Commonwealth VMI Virginia Tech Washington State W. Illinois W. Montana W. Oregon Weber Whitman William & Mary Winston-Salem Winthrop	3-0 0-1 1-0 2-0 19-1 1-3 0-1 1-3 0-1 1-0 0-1 1-0 1-0 1-1 3-0 1-1 1-0 3-0 1-1 1-0 3-0 1-1 1-0 3-0 1-1 1-0 3-0 1-1 1-0 3-0 1-1 1-0 1-1 1-0 1-1 1-0 1-1 1-0 0-1 1-1 1-0 0-1 1-0 1-1 1-0 0-1 1-0 1-1 1-0 0-1 1-0 1-1 1-0 1-1 1-0 1-1 1-0 1-1 1-0 1-1 1-0 1-1 1-0 3-0 1-1 1-0 3-0 1-1 1-0 3-0 1-1 1-0 3-0 1-1 1-0 3-0 1-1 1-0 3-0 1-1 1-0 1-10 1-0 1-10 1-0 1-10 1-0
Texas-Arlington Texas-Corpus Christi Texas Christian Texas Southern Toledo Towson UAB UTEP UNLV USC Upstate Valparaiso Vermont Virginia VA Commonwealth VMI Virginia Tech Washington Washington State W. Illinois W. Montana W. Oregon Weber Whitman William & Mary Winston-Salem Winthrop Wisconson	3-0 0-1 1-0 2-0 19-1 1-3 0-1 1-3 0-1 1-3 0-1 1-0 1-0 1-0 1-0 3-0 1-0 1-0 3-0 1-0 1-0 1-0 2-1 1-0 21-3 1-2 0-2
Texas-Arlington Texas-Corpus Christi Texas Christian Texas Southern Toledo Towson UAB UTEP UNLV USC Upstate Valparaiso Vermont Virginia VA Commonwealth VMI Virginia Tech Washington State W. Illinois W. Montana W. Oregon Weber Whitman William & Mary Winston-Salem Winthrop	3-0 0-1 1-0 2-0 19-1 1-3 0-1 1-3 0-1 1-0 0-1 1-0 1-0 1-1 3-0 1-1 1-0 3-0 1-1 1-0 3-0 1-1 1-0 3-0 1-1 1-0 3-0 1-1 1-0 3-0 1-1 1-0 1-1 1-0 1-1 1-0 1-1 1-0 0-1 1-1 1-0 0-1 1-0 1-1 1-0 0-1 1-0 1-1 1-0 0-1 1-0 1-1 1-0 1-1 1-0 1-1 1-0 1-1 1-0 1-1 1-0 1-1 1-0 3-0 1-1 1-0 3-0 1-1 1-0 3-0 1-1 1-0 3-0 1-1 1-0 3-0 1-1 1-0 3-0 1-1 1-0 1-10 1-0 1-10 1-0 1-10 1-0
Texas-Arlington Texas-Corpus Christi Texas Christian Texas Southern Toledo Towson UAB UTEP UNLV USC Upstate Valparaiso Vermont Virginia VA Commonwealth VMI Virginia Tech Washington Washington State W. Illinois W. Montana W. Oregon Weber Whitman William & Mary Winston-Salem Winthrop Wisconson	3-0 0-1 1-0 2-0 19-1 1-3 0-1 1-3 0-1 1-3 0-1 1-0 1-0 1-0 1-0 3-0 1-0 1-0 3-0 1-0 1-0 1-0 2-1 1-0 21-3 1-2 0-2

OLD DOMINION UNIVERSITY TED CONSTANT CENTER RECORDS

TED CONSTANT CENTER MILESTONES

Groundbreaking: June 19,1999 Arena opens on: Oct. 25, 2002 First Concert Event: Roberta Flack & Norfolk Symphony (Nov. 17, 2002) First Basketball Game: Blue-White Exhibition (Oct. 26, 2002) First Regular Season Men's game: Nov. 24, 02 vs. North Carolina First Basket: 19:16 by Ricardo Marsh dunk vs. UNC First Trey: 16:25 by Jawad Williams of UNC First ODU Frey: 15:00 by John Walle First Free Throw Made: 14:39 by Sean May of UNC First Free Throw Made: 14:22 Rasheed Wright Longest Game: Two overlimes (ODU vs. Charlotte) Dec. 6, 03 100th win at the Ted: 1-16-10 vs. Drexel, 71-48

ODU CONSTANT CENTER INDIVIDUAL RECORDS

Points: 45, by Alex Loughton vs. Charlotte (201), Dec. 6, 2003 Field Goals Made: 17, by Alex Loughton vs. Charlotte, Dec. 6, 03 Field Goals ATI: 23, by Alex Loughton vs. Charlotte, Dec. 6, 03 Three Point FG Made: 6/8, by Brian Henderson vs. Marist, Feb. 18, 06 Three Point FG ATI: 9 by Marsharee Neely vs. UAB (11-22-08) Three Point FG PCT: 100(5-5) by Alex Loughton vs. Charlotte, Dec. 6, 03 Free Throws Made: 12(12-14) by Isaiah Hunter vs. Delaware, Feb. 14, 04 Free Throws ATT: 15, by Kent Bazemore vs. Drexel, Feb. 25, 2012 Best Free Throw PCT: 1000(10-10) by Alex Loughton vs. Liberty, Dec 18, 03 Rebounds: 22, by Chris Cooper vs. JNU, Feb. 2, 2012 Assists: 11, by Troy Nance vs. Delaware (1-15-03), & by Kent Bazemore vs. Northeastern (1-5-11) Steals: 8 by Brandon Johnson vs. George Mason (1-6-07) Blocked Shots: 7, by Sam Harris vs. VMI (12-1-04) & Toledo (11-16-07)

ODU CONSTANT CENTER TEAM RECORDS

Points: 102 vs. Charlotte (12-6-03) in overtime; vs. Longwood 98 (11-17-09) (regulation); & vs. 88 in regulation vs. Towson (1-31-04) Fewest Points: 42 vs. Northeastern (1-24-09) Field Goals Made: 40, vs. Charlotte (12-06-03) Field Goals ATT: 77 vs. Charlotte (12-06-03) FG PCT: .627 (32-51) vs. Towson (1-29-11) Three Point FG Made: 13 (13-26) vs. Charlotte (12-6-03) & (13-25) vs. JMU (2-2-12) Three Point FG Made in One Half: 9, in 1st vs. Hofstra (3-1-03) Three Point FG ATT: 26 vs. Charlotte (12-6-03) Three Point FG PCT: .625 (10-16) vs. DePaul (12-17-05) & vs. GAST (1-13-09) Free Throws Made: 29 (29-46) vs. VMI (12-22-11) Free Throws ATT: 46, vs VMI (12-22-11) Best Free PCT: .933 (14-15) vs. St. Joseph's (11-29-03) Rebounds: 64, vs. UMES (12-9-10) Assists: 31 vs. Charlotte (12-06-03) Steals: 16, vs St. Joseph's (12-22-04) Turnovers: 25, vs. Charlotte (12-6-03) Blocked Shots: 17, vs. VMI (12-1-04)

OPPONENT CONSTANT CENTER INDIVIDUAL RECORDS

Points: 35, by Norris Cole of Cleveland State (2-20-11) Three Point FG Made: 8 (8-13) by Robert Vaden of UAB (11-22-08) & Norris Cole of Cleveland State (2-20-11) Best Opponent FT PCT: 1000(6-6) by Keith Waleskowski of Dayton(12-20-02) Rebounds: 17, by Jason Thompson of Rider (3-18-08 / CBI)

Assists: 10, by Demon Brown of Charlotte (12-6-03) & Jose Juan Barea of NE (1-7-06) Blocked Shots: 9, by Sean James of NE (1-7-06) and Damian Sanders of Duquesne (12-30-09)

NO PLACE LIKE THE TED

2002-03	8-6
2003-04	11-4
2004-05	14-1
2005-06	14-1
2006-07	15-2
2007-08	13-4
2008-09	16-3
2009-10	15-0
2010-11	14-2
2011-12	10-7



Totals: 130-30 (.818)

OPPONENT CONSTANT CENTER TEAM RECORDS

Points: 105 by Charlotte (12-6-03) in overtime Regulation: 76 by William & Mary (2-25-04) Fewest Points: 34 by Northeastern (1-5-11) Field Goals Made: 41 by Charlotte (12-6-03) Best Field Goal PCT: .662 (28-42) by JMU (1-709) Lowest OPP FG PCT: .217 (13-60) by Toledo (11-16-07) Three Point FG Made: 12 by Belmont (3-23-09). Cleveland State (2-20-11), & UTSA (11-11-12) Three Point FG Attempted: 38 by Belmont (3-23-09) Best 3PT FG PCT: .533 (8-15) by William & Mary (2-25-04) Free Throws Made: 23 (23-31) by Delaware (2-14-04) Free Throws Attempted: 31 by Delaware (2-14-04) Best TP PCT: 100 (9-9) by Towson (1-2-03) Rebounds: 49, by Drexel (1-03-04) Fewest Rebounds: 12 by Towson (1-29-11) Assists: 22 by Charlotte (12-6-03) Steals: 15 by UNC Willmington (1-28-04) Blocks: 10 by Northeastern (1-7-06) Turmovers: 26 by VMI (12-1-04)

TOP SINGLE GAME CROWDS

1. 8474 vs. UNC Wilmington (1-22-05) 2. 8472 vs. JMU (2-2-12) 8472 vs. VCU (2-11-12) 8472 vs. Drexel (2-25-12) 5. 8460 vs. Missouri (12-30-11) 8460 vs. William & Mary (1-28-12) 7. 8457 vs. Virginia Commonwealth (1-22-11) 8457 vs. James Madison (1-19-11) 8457 vs. Georgetown (11-12-10) 8457 vs. Richmond (12-1-10) 8457 vs. Wiiliam & Mary (2-26-11) 12. 8438 vs. Virginia Commonwealth (2-12-05) 13. 8424 vs. North Carolina (11-24-02) 8424 vs. Virginia Tech (12-30-05) 8424 vs. Virginia Commonwealth (1-14-06) 8424 vs. James Madison (2-4-06) 8424 vs. Virginia Commonwealth (2-10-07) 8424 vs. Georgetown (11-28-07) 8424 vs. Virginia Tech (12-16-07) 8424 vs. Virginia Commonwealth (1-19-08) 8424 vs. George Mason (1-31-09) 8424 vs. Virginia Commonwealth (2-14-09) 8424 vs. George Mason (2-13-10) 8424 vs. Virginia Commonwealth (2-27-10) 25. 8418 vs. Virginia Commonwealth (2-1-03) 26. 8344 vs. George Mason (1-8-11) 27. 8328 vs. Cleveland State (2-20-11) 28. 8209 vs. George Mason (2-9-08) 29. 8181 VS. Towson (1-29-11) 30. 8050 vs. Hofstra 2-23-05 31. 8042 vs. Delaware (2-2-11) 32. 8041 vs. George Mason (2-28-04) 33. 8022 vs. Bucknell (2-23-08) 34. 8015 vs. William and Mary (2-3-10) 35, 8005 vs. Marist (2-18-06)

SPORTS INFORMATION

Asst. AD For Athletic Communications: Carol Hudson,Jr. OFFICE PHONE: 757-683-3372 E-MAIL: chudson@odu.edu HOME PHONE: 757-625-2061 ASST Communications Dir.: Eric Bohannon E-Mail: bwaring@odu.edu ASST. Communications Dir: Ben Waring E-Mail: bwaring@odu.edu ASST AD CREATIVE SERVICES: Tina Price E-MAIL: bwaring@odu.edu DIRECTOR OF CREATIVE SERVICES: chrisie H. Brown E-Mail: AdDRESS: tprice@odu.edu DIRECTOR OF CREATIVE SERVICES: chrisie H. Brown E-Mail: Address: chenn@odu.edu FAX NUMBER: 757-683-3119 DIRECTOR OF BROADCASTING: Ted Alexander E-Mail Address: t2alexan@odu.edu MAIL ADDRESS: Rm. 1102/ Jim Jarrett Athletic Admin. Bldg/Norfolk, Va. 23529-0201 PRESS ROW NUMBERS: 757-683-4444 RADIO STATIONS OF THE MONARCHS: WXEZ 94.1/ESPN1310 PHONE: 757-634-0746 STATION PHONE: 757-671-1000 STATION PHONE: 757-671-1313 CONSTANT CENTER CONTACT: Mike Fryling OFFICE PHONE: 757-683-5762

OLD DOMINION UNIVERSITY

ODU 1,000 CAREER PT. CLUB

1. Valentine, Ronnie	101	976-80	2,204	21.8
2. Anthony, Leo	82	1957-61	2,181	26.6
3. Hodge, Odell	128	1992-97	2,117	16.5
4. Sessoms, Petey	123	1991-95	1,985	16.1
5. Carver, Anthony	110	1986-90	1,958	17.8
6.Gatling, Chris	85	1988-91	1,811	21.3
7. McAdoo, Ronnie	118	1978-82	1,776	15.1
8. Twardzik, Dave	82	1969-72	1,660	20.2
9.Copeland, Joel	81	1970-74	1,657	20.5
10. Loughton, Alex	124	2002-06	1,646	13.3
11. Lee, Gerald	137	2007-10	1,624	11.9
12.Gattison, Kenny	122	1982-86	1,623	13.3
13. Jackson, Keith	117	1989-93	1,592	13.6
14 McDonald, Darrin	113	1985-90	1,564	13.8
15.Thomas, Keith	121	1982-86	1,530	12.6

ODU ALL TIME REBOUNDERS

1. Leddy, Randy	90	4	1962-66	1,153	12.8
2. West, Mark	117	4	1979-83	1,113	9.5
3. Hodge, Odell	128	4+	1992-97	1,086	8.5
4. Washington, Wilson	81	3	1975-77	1,011	12.5
5. Gattison, Kenny	122	4	1982-86	963	7.9
6. McAdoo, Ronnie	118	4	1978-82	953	8.1
7. Loughton, Alex	124	4	2002-06	952	7.7
8. Valentine, Ronnie	101	4	1976-80	949	9.4
9. Copeland, Joel	81	4	1970-74	939	11.6
10. Hassell, Frank	138	4	2008-11	909	6.6
11. Gatling, Chris	85	3	1988-91	859	10.1

ALL TIME GAMES PLAYED

1.	Kent Bazemore	2008-12	140
2.	Ben Finney	2008-11	139
3.	Frank Hassell	2008-11	138
	Darius James	2008-11	138
5.	Gerald Lee	2007-10	137
6.	Jonathan Adams	2006-09	135
7.	Brian Henderson	2005-08	134
8.	Marquel DeLancey	2009-12	132
9.	Drew Williamson	2004-07	130
10	Valdas Vasylius	2004-07	129
	Arnaud Dahi	2004-07	129
12	. E.J. Sherod	1993-97	128
	Odell Hodge	1992-97	128
14	Brandon Johnson	2005-08	127
15	. Keyon Carter	2008-11	127

ODU ALL TIME STEALS LEADERS

1. Smith, Frank 2. Bazemore, Kent 3. Brandon Johnson 4. Drew Williamson T5. Byers, Mike T5. Finney, Ben 7. Caruthers, Joey 8. Robinson, Grant 9. Swann, Kevin 10. McDonald Darrin	1984-88 2009-pres. 2005-08 2004-07 1995-99 2008-11 1973-77 1979-83 1989-94 1985-90	295 250 238 215 189 189 188 188 184 179 165
10. McDonald, Darrin 11. Thomas, Keith	1985-90 1982-86	165 160
11. IIIUIIIdo, Neiui	1902-00	100

ODU IN THE CAA

ODU has won more CAA Titles than any other current member.

- 6 ODU (1992,1995,1997, 2005, 2010, 2011)
- 5 VCU
- 4 George Mason
- 4 UNCŴ

ODU ALL TIME CAA RECORD

1992-93 1 1993-94 1 1993-95 1 1995-96 1 1996-97 1 1997-98 8 1998-99 1 1999-00 6 2000-01 7 2002-03 9 2003-04 1 2004-05 1 2005-06 1 2005-07 1	1-3 0-4 2-2 2-4 0-6 0-6 i-10 i-9 2-9 1-7 5-3 3-5 5-3	4th* 2nd 1st 2nd 1st* 2nd 6th 5th 6th 4th 1st* 4th 2nd 4th
---	--	---

ODU WINS OVER NATIONALLY RANKED TEAMS

Since 1976-77 ODU has beaten 10 nationally ranked teams in 37 games.

2009-10	W	at #11 Georgetown, 61-57
2006-07	W	at #8 Georgetown, 75-62
1994-95	W	#9 Villanova, 89-81 (3 ot)-NCAA 1st Round
1993-94	W	#22 Virginia, 76-69 (Norfolk Scope)
1985-86	W	at #19 Richmond, 62-59
	W	at #20 Western Kentucky, 62-59
	W	#19 Western Kentucky, 74-61 (Norfolk Scope)
1984-85	W	at #20 UAB, 59-58
1980-81	W	at #1 DePaul, 63-62
1979-80	W	#3 Syracuse, 68-67 (Norfolk Scope)



OLD DOMINION UNIVERSITY

ALL-TIME SERIES WITH CAA TEAMS

Delaware

Series Record: ODU leads, 15-6 Last UD Win: 12-4-10; 75-67 (H) Last ODU Win: 3-3-12; 88-74 (CAA Tournament)

Drexel

Series Record: ODU Leads, 11-8 Last Drexel Win: 3-4-12; 78-51 (CAA Tournament) Last ODU Win: 1-16-10; 71-48 (H)

George Mason

Series: ODU Leads, 34-19 Last Mason Win: 2-4-12; 54-50 (H) Last ODU Win: 1-8-11; 69-65 (H)

Hofstra

Series Record: ODU Leads, 15-8 Last ODU Win: 1-14-12; 69-61 (H) Last Hofstra win: 2-10-9; 60-51 (A)

James Madison

Series Record: ODU leads, 55-24 Last ODU Win: 2-2-12 ; 80-71 (H) Last JMU Win: 1-7-09; 70-62 (A)

UNCW

Series Record: ODU Leads, 29-17 Last ODU Win: 2-14-12; 81-64 (H) Last UNCW Win: 1-30-08; 68-65 (H)

Towson

Series: ODU Leads, 26-1 Last TU WIN: 2001-02, 67-56 (H) Last ODU Win: 1-18-12; 71-41 (A)

Virginia Commonwealth

Series Record: VCU Leads, 45-42 Last ODU Win: 3-7-11; 70-65 (CAA) Last VCU Win: 2-11-12; 68-64 (A)

William & Mary

Series Record: ODU Leads 66-16 Last ODU Win: 2-8-12; 70-51 (A) Last W&M Win: 3-8-08; 63-60 (CAA Tournament)

Georgia State

Series: ODU Leads 15-2 Last GSU Win: 1-3-09; 55-45 (H) Last ODU Win: 2-22-12; 65-60 (OT) (A)

Northeastern

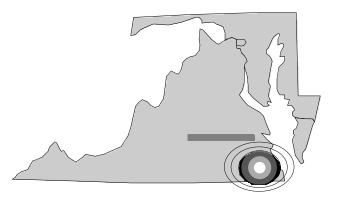
Series Record: ODU Leads, 7-4 Last NU Win: -30-10, NU, 74-64 (A) Last ODU Win: 1-23-12, ODU, 69-57 (H)

DID YOU KNOW

- ESPN Sportscenter anchor Jay Harris is a 1987 ODU graduate.
- Of the eight Monarchs who have played in the NBA, two were first round draft picks. Chris Gatling (16th overall in 1991 by Golden State) and Cal Bowdler (17th overall in 1999 by Atlanta). Gatling played in the 1997 NBA all-star game.
- The nickname of the state of Virginia is the "Old Dominion."
- Baseball pitcher Justin Verlander (2012) helped the Detroit Tigers reach the World Series and was named AL Rookie of the Year. In 2011, Verlander was named AL MVP and Cy Young Winner
- Former ODU cheerleader, Mary Maniscalco-Theberge ('78) is the first female to hold the position of Chief of Surgery at Walter Reed Army Medical Center.

ABOUT NORFOLK / HAMPTON ROADS AREA

- The Hampton Roads area is comprised of seven cities and has a combined population of approximately 1.5 million, making it the 27th largest metropolitan area in the United States.
- Virginia Beach is the world's largest resort city and largest populated city in Virginia.
- Virginia Beach has the longest stretch of beach in the World (approx. 27 miles) and has more hotels than any other city its size.
- Norfolk, 1998 Best Big City in the South by Money Magazine, is home to the world's largest Naval installation.
- Norfolk is home to the Norfolk Tides, the Baltimore Orioles AAA affiliate and resides in Norfolk's 12,000 seat Harbor Park in downtown Norfolk.



HISTORY

FIRST YEAR OF BASKETBALL: 1930-31 OVERALL ALL-TIME RECORD: 1240-857 (.591) (82 years) FIRST YEAR OF DIV. I. BASKETBALL: 1976-77 DIVISION I ALL-TIME RECORD: 683-430 (.608) (36 yrs) NO. YRS IN NCAA TRN/LAST: 11/ 2011, lost to #8 seed Butler, 60-58 NO.YRS IN NITTRN/LAST: 10/ 2006 semi-finals, lost to Michigan, 66-43



OLD DOMINION UNIVERSITY TRACKING THE MONARCHS

ON THE INTERNET

The official Old Dominion athletics website at www.odusports.com carries the most up-to-date information on the Monarchs. Bios, game stories, stats, and box scores can be found along with game notes the morning of the scheduled contest. Live play-by-

play statistics from Gametracker is available for all Monarch home games at the Ted Constant Convocation Center and selected road games.



ON THE RADIO

The Monarch games are aired on ESPN 94.1 FM, a 40,000 watt station with a signal strength that stretches to the Northern Neck and Eastern Shore, west to Richmond and south to northeastern North Carolina.



STREAMING THE GAME

All fans can now watch and listen to the Monarchs over the internet with MonarchTV Access to all Old Dominion's contests both home and away. All home games will be videostreamed live from the Constant Center. Fans can enjoy both for a monthly fee of \$7.95 or \$54.95 for the 2011-12 athletic season. Users may have to install Microsoft Silverlight.

ODU SETS SCHOOL ATTENDANCE MARK

SEASON TICKETS SOLD OUT

The second year in a row, ODU has sold out of its 5,000 season tickets for the lower bowl of the Constant Center.

During the 2010-11 season, ODU sold out five home games and nine were crowds of over 8,000 to bring the season attendance average to 7,745 breaking the previous mark of 7,492 in the 1979-80 season.

TOP SEVEN ODU HOME ATTENDANCES

7,745	2010-11	1.
7,629	2011-12	2.
7,492	1979-80	3.
7,317	1977-78	4.
7,002	1980-81	5.
6,995	2009-10	6.
6,756	2007-08	7.

KENT BAZEMORE NBA UPDATE

The two-time CAAD efensive Player of the Year, Kent Bazemore has appeared in two games thus far for Golden State. He played six minutes in a 101-77 loss to the Lakers on Nov.9 th, grabbing two rebounds, blocking two shots along with one assist. He had two steals Sunday, Nov. 18 in a 119-109 loss at Oklahoma City.

ATHLETICS

Old Dominion University's athletic program is among the most successful in the United States, boasting 32 team and individual national championships, including three in women's basketball, nine in field hockey, 15 in sailing, a men's basketball Division II title, three individual wrestling Division II national championships, and one women's tennis clay court national crown.

The Department of Intercollegiate Athletics is home for Old Dominion University's 18 varsity programs for men and women. ODU offers competitive programs for studentathletes in the following sports: men's and women's soccer, field hockey, men's and women's sailing, men's and women's basketball, wrestling, men's and women's golf, men's and women's tennis, baseball, and women's rowing. Football began in the fall of 2009, and in just its third year advanced to the FCS Playoffs. ODU also plans to begin softball and women's volleyball in the near future.

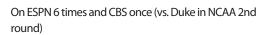
Old Dominion University is a Division I member of the National Collegiate Athletic Association (NCAA) and the Colonial Athletic Association (CAA). The 12 teams of the Colonial Athletic Association include: The University of Delaware in Newark, DE, Drexel University in Philadelphia, PA, George Mason University in Fairfax, VA., Georgia State University in Atlanta, GA, Hofstra University in Hempstead, NY, James Madison University in Harrisonburg, VA, the University of North Carolina at Wilmington in Wilmington, NC., Northeastern University in Boston, MA, Towson University in Towson, MD., and the College of William and Mary in Williamsburg, VA.

TICKET INFORMATION

Season tickets may be purchased through the Old Dominion University Ticket Office for all home games. Prices are \$210 for adults. University Faculty/Staff, Military, Young Alumni, and senior citizens (55 or older) can purchases eason tickets for \$192. Family Plantickets allow a family of two adults and two children (17 years and younger) to purchase season tickets for only \$420. Individual games are \$16 for adults and \$13 for children, University faculty/staff and military. For additional information, contact the ticket office at 757-683-4444 or the website at WWW. ODUS PORTS. COM.

ODU ON NATIONAL TV					
2011-12	Dec. 30	vs. Missouri	ESPNU		
2010-11	Jan. 13	at Drexel	ESPNU		
	Jan. 29	vs Towson	ESPNU		
	Feb. 12	at VCU	ESPN2		
	Feb. 20	vs. Cleveland St	ate ESPN2		
	Feb. 24	at JMU	ESPNU		
	Mar. 7	vs. VCU	ESPN		
2005-06	Reached	the NIT semi-finals	(ESPN2)		
	Wisconsin - Fox College Sports - Paradise Jam Final				
	ESPN2 - V	/CU, Marist, Hofstr	a (NIT), Michigan (NIT)		

985-86



2011-12 Box Scores

November 9, 2012	November 10, 2012	November 11, 2012	November 17, 2012
Constant Center * Norfolk, VA	Constant Center * Norfolk, VA	Constant Center * Norfolk, VA	Wolstein Center * Cleveland, Ohio
HOLY CROSS46	MORGAN STATE61	UTSA79	OLD DOMINION67
OLD DOMINION45	OLD DOMINION72	OLD DOMINION	
OLD DOMINION 45 HOLY CROSS FG FT MIN M-A Reb A Dudzinski 30 3-12 0-0 6 0 Beans 31 2-8 0-1 4 0 6 Burrell 29 6-13 0-1 6 1 15 Miller 28 1-3 0-0 3 4 3 Stevens 34 0-8 0-0 4 3 0 Goens 10 0-1 0-0 1 3 0 Hamilton 28 9-57 4 1 15 Morgan 3 0-0 0-0 1 0 1 Percentage: Fo-296FT-545 3FG-333 (Ben2-5.2) Burell 37, Miller 1-1, Stevens 0.5, Hamilton 2-6 (Tumovers -12) (Dudanski, Beans 3, Burell 37, Miller 1-1, Stevens 0.5, Hamilton 2-6 (Tumovers -12) (Dudanski, Beans 3, Barcell Miller 1, Stevens 1, Baker 1) 0 D OLD DOMINION FG FT Miller 1, Stevens 1, Baker 1) 0 2 Pai	OLD DOMINION Z MORGAN STATE FG FT Heath 12 1-1 0-0 3 0 2 Jackson 0 5-10 1-5 5 1 3 Chiles 31 3-9 0-1 5 5 1 3 Chiles 31 3-9 0-1 5 6 1 Bozeman 30 2.8 0-0 2 5 6 Pretow 3 0-0 0-0 0 2 0 0 13 Bozeman 1.49 5 3 16 14 49 5 3 16 14 9 5 16 6 17 20 12 12 12 Team 12	OLD DOMINION 70 UTSA FG FT Hill 38 6-12 0-0 9 3 14 Sims 33 37 0-2 5 0 9 Wilkins 23 1-1 2-2 2 4 Hale III 28 10-14 5-6 3 20 Price 11 0-1 1-2 2 2 4 Hale III 28 10-14 5-6 3 20 Price 11 0-1 0-0 1 0 1 Mod 2 0-1 0-0 1 0 0 Totals 200 27-54 13-18 34 14 79 Precentages F6-500FT-72 376-482 Hill 23, Sim 3-6, Hale 1 14Hill 3 14 79 Precentages F6-500FT-72 376-50 10 1 14Hild 1 14 79 Vood 1) Steab-2 (Sims 1, Hale III 1) Biecds-1 (Hill 2)	CSU 55 OLD DOMINION FG FT MIN M-A Reb A TP Wright 27 0-7 2-2 6 1 2 Ross 27 3-6 1-1 8 1 7 Larsen 16 3-9 0-0 3 0 6 Batten 26 3-5 3-4 4 9 9 Hill 30 1-6 5-8 1 3 7 Bactten 2 2-4 5-5 3 9 9 Painter 22 2-6 3-4 1 7 7 Clark 14 1-3 2-2 4 3 4 Team 6 5 5 7 7 7 5 Viath 14 1-3 2-2 4 3 4 5 Jaren Batten 16-45 23-28 36 11

MEDIA SUPPLEMENT

OLD DOMINION MONARCHS OLD DOMINION Combined Team Statistics (as of Nov 21, 2012) All games

RECORD:	OVERALL	HOME	AWAY	NEUTRAL
ALL GAMES	1-4	1-3	0-1	0-0
CONFERENCE	0-0	0-0	0-0	0-0
NON-CONFERENCE	1-4	1-3	0-1	0-0

					Total		3-Poi	nt	F-Thro	w	I	Rebou	inds									
##	Player	gp-gs	min	avg	fg-fga	fg%	3fg-fga	3fg%	ft-fta	ft%	off	def	tot	avg	pf	dq	а	to	blk	stl	pts	avg
04	Batten, Dimitri	5-2	114	22.8	19-49	.388	7-24	.292	12-19	.632	2	20	22	4.4	10	0	7	7	0	3	57	11.4
25	Hill, Donte	5-5	151	30.2	12-38	.316	4-12	.333	19-31	.613	7	15	22	4.4	14	1	9	11	4	8	47	9.4
03	Palmore, Keenan	5-3	131	26.2	14-31	.452	0-0	.000	15-19	.789	15	14	29	5.8	17	0	16	9	1	10	43	8.6
11	Painter, DeShawn	5-4	119	23.8	16-42	.381	0-1	.000	7-11	.636	13	17	30	6.0	13	0	2	9	5	1	39	7.8
02	Bacote, Aaron	5-2	115	23.0	14-30	.467	4-15	.267	6-12	.500	4	5	9	1.8	9	0	11	11	0	3	38	7.6
23	Ross, Richard	5-2	99	19.8	17-29	.586	0-0	.000	1-1	1.000	14	13	27	5.4	10	0	2	10	4	2	35	7.0
01	Wright, Nick	5-4	135	27.0	7-31	.226	2-12	.167	9-11	.818	5	22	27	5.4	7	0	4	8	5	3	25	5.0
15	Clark, Deion	5-2	80	16.0	8-20	.400	0-8	.000	3-4	.750	3	4	7	1.4	6	0	8	5	1	2	19	3.8
40	Larsen, Anton	5-1	56	11.2	5-13	.385	0-3	.000	0-0	.000	1	10	11	2.2	6	0	1	3	2	0	10	2.0
	Team										14	9	23					4				
	Total	5	1000		112-283	.396	17-75	.227	72-108	.667	78	129	207	41.4	92	1	60	77	22	32	313	62.6
	Opponents	5	1000		121-281	.431	35-106	.330	52-89	.584	55	107	162	32.4	91	-	71	67	22	29	329	65.8

TEAM STATISTICS	ODU	OPP	Date	Opponent		Score	Att.
SCORING	313	329	11-9-12	HOLY CROSS	L	45-46	7283
Points per game	62.6	65.8	11-10-12	MORGAN STATE	W	72-61	6993
Scoring margin	-3.2	-	11-11-12	UTSA	L	70-79	6233
FIELD GOALS-ATT	112-283	121-281	11/17/12	at Cleveland State	L	55-67	1289
Field goal pct	.396	.431	11-21-12	VMI	L	71-76	6801
3 POINT FG-ATT	17-75	35-106					
3-point FG pct	.227	.330	* - Conference	game			
3-pt FG made per game	3.4	7.0		0			
FREE THROWS-ATT	72-108	52-89					
Free throw pct	.667	.584					
F-Throws made per game	14.4	10.4					
REBOUNDS	207	162					
Rebounds per game	41.4	32.4					
Rebounding margin	+9.0	-					
ASSISTS	60	71					
Assists per game	12.0	14.2					
TURNOVERS	77	67					
Turnovers per game	15.4	13.4					
Turnover margin	-2.0	-					
Assist/turnoverratio	0.8	1.1					

Neutral site-Avg/Game			-
Score by Periods	1st	2nd	Totals
OLD DOMINION	147	166	313
Opponents	161	168	329

STEALS

BLOCKS

Steals per game

Blocks per game

Home games-Avg/Game

ATTENDANČE

32

6.4

22

4.4

27310

4-6828

29

5.8

22

4.4

1289

1-1289 0-0