# FLORIDA ATLANTIC FOOTBALL

# FAU AT ODU





### FLORIDA ATLANTIC AT OLD DOMINION

**Only team in America** - Florida Atlantic University's football team was the only team in the country to play two Top 20 teams in back-to-back weeks to open the 2019 season. FAU opened with No. 5 Ohio State and played No. 18 UCF the following week.

**The Take Away** - Florida Atlantic is 4-3 on the season. Halfway through 2019 they are one win shy of the team's total wins a year ago. What is the difference?

	National Ranking			
Turnovers	2018	2019		
TO Margin	112 (-0.58)	9 (1.14)		
Turnovers Gained	109 (14)	13 (14)		
Turnovers Lost	87 (21)	6 (10)		

**Blocking the Way** - Former Texas defensive lineman Marcel Southall recorded a tackle for loss and blocked an extra point attempt against UCF; FAU's now blocked a kick in six of its last nine games dating back to 2018.

**Tight End Duo** - Senior tight ends Harrison Bryant and John Raine have snagged a combined 53 receptions through seven games, tops among all FBS tight end duos. Raine has four TDs.

**First Among Linebackers** - While Akileis Leroy didn't rush the passer much in 2018, he's dominating in that role this year. The junior has 3.5 sacks in seven games tied for first among FBS linebackers. He also is tied third nationally in tackles for a loss with 8.5.

**Making the Grade** - Quarterback Chris Robison completed 80.5 percent of his passes against Ball State, the third highest mark of his career.

**Protecting the Ball Equals Wins** - Robison struggled to protect the ball as a freshman. In his first campaign, he had tossed three INT through three games and ended the year with 12. He has lessened the

2

mistakes in 2019, to just three. Through 18 starts, the Owls are 6-1 when he throws no INTs and 3-8 when opponents record a pick.

#### Right Place, Right Time, All Game

- That's the only way to describe linebacker Rashad Smith's early-season play. He recovered two fumbles against Ball State, increasing his season total to three. He added an interception versus Wagner and another versus MT. Smith has the most turnovers created among FBS linebackers.

**Surpassing a High** - Wide receiver John Mitchell came into the year with only 129 career receiving yards. He nearly eclipsed that number in the Ball State game alone, breaking out to the tune of 124 yards and three touchdowns on eight receptions. He currently is second on the squad with 56.14 yards per game. He has 51 catches for 393 yards and four TDs.

**Four Score** - USF graduate transfer DeAngelo Antoine followed John Mitchell's program-record tying Week Three performance – three touchdowns – with a recordbreaking one of his own. Against Wagner, Antoine snagged an FAU-high four scores, along with 173 yards and 11 catches.

#### Painting the Field with Receptions

- Deangelo Antoine caught four TD receptions versus Wagner. He is one of only six FBS players with four receiving touchdowns in a single game this season. His game also marked the eighth time in C-USA history that a player caught four or more TDs in a game. Two players have caught five and Antoine is the sixth player to catch four in a game and the first since 2016. Antoine earned C-USA Offensive Player of the Week honors for his efforts (9/23/19).

**The Road Victory** - The Owls' 41-31 win over Ball State was the first non-conference road win since 2013 versus USF. Outside the state of Florida the last non-conference road win was 2010 versus UAB.

Continued on page 5

#### PRIMARY CONTACT: Assistant AD Katrina McCormack -E: Kmccormi@fau.edu | C: 561-251-5588 | 0: 561-297-3163

**Secondary Contact:** Assistant Director Jonathan Fraysure -E: Jfraysur@fau.edu; C: 561-4<u>30-7148</u>

#### COVERING THE TEAM - RADIO

Fox Sports 640 South Florida	
Play-by-Play	Ken LaVicka
Analyst	Kris Bartels
Pre/Post-game/Engineer	Mike Mreczko

#### COVERING THE TEAM - T.V.

ESPN+	
Play-by-Play	Ted Alexander
Analyst	Andy Mashaw
Sideline	Doug Ripley

#### HISTORY VS. OLD DOMINION

**Series:** The two teams have played five times since FAU joined C-USA in 2013 with FAU holding a 3-2 series mark. The Owls have averaged 55 points versus ODU under Lane Kiffin's direction (39.0 point average all-time). The Owls are 2-0 in Norfolk, Virginia.

#### AN OWL WIN WOULD...

- Be the program's 97th win
- Be move FAU to 5-3 on the season and one game closer to bowl eligibility.
- Would move the Owls to 5-3 and 3-1 in C-USA play
- Would move FAU to 3-0 in Norfolk
- Would move FAU to 3-0 over ODU with Kiffin at the helm

### **'19 CONFERENCE USA STANDINGS**

TEAM	C-U	JSA .	OVER	ALL
EAST DIVISION	W	L.	W	L
WKU	4	0	5	2
Florida Atlantic	2	1	. 4	3
Marshall	2	1	4	3
FIU	2	2	4	3
MT	1	2	2	5
Charlotte	0	3	2	.5
ODU	0	3	1	6
WEST DIVISION	W	L	W	L
Louisiana Tech	3	0	: 6	1
UAB	3	* 1 <i>′</i>	6	1
Southern Miss	2	1.	4	3
North Texas	2	1	3	4
UTSA	2	2	3	4
UTEP	0	3	1	5
Rice	0	3	0	7

#### **'19 SCHEDULE AND RESULTS**

Date	Opponent	Location Tim	e/Result
Aug. 31	at No. 5 Ohio State	Columbus, Ohio	L, 45-21
Sept. 7	No. 18 UCF	BOCA RATON, Fla.	L, 48-14
Sept. 14	at Ball State	Muncie, Ind.	W, 41-31
Sept. 21	Wagner	BOCA RATON, Fla.	W, 42-7
Sept. 8	at Charlotte*	Charlotte, NC	W, 45-27
Oct. 12	MT*	BOCA RATON, Fla.	W, 28-13
Oct. 18	Marshall* (HC)	BOCA RATON, Fla.	L, 36-31
Oct. 26	at ODU*	Norfolk, Va.	3:30 p.m.
Nov. 2	at WKU *	Bowling Green, Ky.	• 4 p.m.
Nov. 9	FIU* (Shula Bowl)	BOCA RATONN, Fla.	6 p.m.
Nov. 23	at UTSA *	San Antonio, Texas	6 p.m.
Nov. 30	Southern Miss*	BOCA RATON, Fla.	3:30 p.m.
Dec. 7	C-USA Championship	TBA	TBA
*C-USA	Opponents		

### Harrison Bryant Named Preseason C-USA

FLORMA

USA

Florida Atlantic University senior tight end Harrison Bryant was named to the 2019 Conference USA Football Preseason Team, as announced by the league on July 12. The team was chosen by the league's 14 head coaches.

Bryant is expected to return and hold down his role as the Owls' starting tight end for the third consecutive season. Bryant started each of the team's 12 games a year ago and finished his junior campaign with the second most receiving yards and the second most receiving touchdowns on the team. The Georgia native uses his size to provide protection, and consistent hands to make him a quarterback favorite. He has played in 35 games over the last three seasons, improving his production in each. Bryant has a career total of 1,133 yards receiving and nine scores.

"I want to thank the coaches that selected me for this award as well as my teammates, coaches and support staff that has helped me grow on and off the field the past for years," said Bryant.

#### Notes on the Preseason Team

- Bryant is the first FAU tight end to be selected to a C-USA preseason team
- Six of FAU's previous preseason selections have been drafted or signed a NFL free agent contract
- Four previous selections are currently on an NFL contracts
- The only year FAU did not have a player selected for the preseason team (2017), the squad finished 11-3 and captured the league title

#### **Previous Preseason C-USA Selections**

- 2013 Andrae Kirk (LB)
- 2014 Andrae Kirk (LB), D'Joun Smith (DB)
- 2015 Cre'Von LeBlanc (CB)

**2016** - Trey Hendrickson (DL/C-USA Preseason Defensive Player of the Year), Dalton Schomp (P/C-USA Preseason Co-Special Teams Player of the Year), Reggie Bain (OL), Azeez Al-Shaair (LB), Ocie Rose (S), Jalen Rose (S)

2017 - None selected

**2018** - Devin Singletary (RB/C-USA Preseason Offensive Player of the Year), Azeez Al-Shaair (LB/C-USA Preseason Defensive Player of the Year), Lane Kiffin (HC/Preseason Coach of the Year)

### C-USA Media Predicts a Third Place Eastern Division Finish for the FAU Owls

**E** USA

SELECTION

HARRISON

BRYANT

PRESEASON

Florida Atlantic University football has been picked to finish third among the Conference USA Eastern Division members, by the league's selected media members, announced C-USA on July 16.

The Owls, who received three first place votes, finished 2018 with a 5-7 record and posted a 3-5 mark in C-USA play. FAU is predicted to finish behind Marshall, picked to win the East with 14 first place votes, and FIU, which had nine votes.

FAU will host both Marshall and FIU in 2019. The Owls will play host to Marshall on Friday, Oct. 18 at 6:30 p.m. and will host FIU, in the 18th Annual Shula Bowl, on Saturday, Nov. 9 at 6 p.m. CBS Sports Network will carry the Marshall contest while STADIUM is scheduled to broadcast the Shula Bowl, an event that the Owls have won 12 of the 17 meetings, including a 49-14 victory a year ago, in Miami.

The Owls are expected to be led by seniors Harrison Bryant (TE), who was a preseason C-USA selection, and Rashad Smith (LB). The duo represented FAU at the 2019 Football C-USA Media Day event held in Dallas, Wednesday, July 17 and Thursday, July 18.

FAU will open its season Saturday, August 31 at Ohio State. The noon game will be broadcast on Fox. The C-USA season opener is scheduled for Saturday, Sept. 28 at Charlotte. That Charlotte contest will be the first FAU game to air on NFL Network. It also marks the first time the Owls ended a conference season versus the same opponent that they opened league play with the following season. Regardless of the back-to-back league encounters, both teams will be vying for the opportunity to play in the Saturday, Dec. 7 C-USA Championship game.

# **THE LATEST NEWS/TRENDS**

**Back-to-Back C-USA Top Recruiting Classes** - Lane Kiffin surprised prognosticators his first season with the quality of recruits attracted in such a short span. The question seemed to be whether he repeat in years to come. With the opportunity to recruit to FAU for a full season and with the success of the 2017 team, the Owls accumulated the No. 1 recruiting class in C-USA. Following a 5-7 season, those same prognosticators anticipated a drop. With his cards held close to the vest and no official announcement of signees, the Owls once again built a class tabbed as C-USA's best. Recently, Rivals tweeted its top-five high school football states: 1. State of south Florida, 2. Florida, 3. Texas, 4. California, 5. Georgia. FAU's summer roster has 83 members from the state of Florida, including 23 from the state of "south Florida" (Broward and Miami-Dade Counties).

In Two Seasons - In two seasons at FAU under the direction of Lane Kiffin the Owls tallied a 16-10 mark, broke 54 records (either program, conference or NCAA) and were one of just two schools to have two running backs drafted in 2019 (FAU and Alabama). Kiffin orchestrated this while building a new staff each of the three years. Just Kevin Smith (running backs) and Clint Trickett (tight ends) have been on staff as an assistant coach each of the first two seasons. Both DJ McCarthy (wide receivers) and Jeff Norrid (offensive line) have been with the program for one season each as analyst and step into the role of assistant coach in 2019. Charlie Weis, Jr (offensive coordinator), Jaron Fairman (special teams coordinator) and Wes Neighbors will begin their second season as coordinators/assistant coaches. It will be Fairman's third season with the Owls. His first was as an analyst. The Owls welcome Glenn Spencer (defensive coordinator/LBs), Lance Thompson (DL/recruiting coordinator and Jason Jones (cornerbacks) to the staff in 2019.

**Owls' Defense – Glenn Spencer** joined the Owls in the spring of 2019 with a heavy task: Return the Owls' defense to its stingy 2017 nature and do so after losing four of the team's top seven tacklers to graduation, three of which are vying for an NFL roster spot. The Owls will return Rashad Smith who led the Owls with 86 total tackles and four interceptions.

# **STADIUM OF BROTHERLY LOVE**

Since the program's inception in 2001, there have been five sets of brothers to play for FAU: Adam ('03-'04) and Peter ('03-'07) Pantelakos Kris ('04-'07) and Marcus ('07-'11) Bartels Kevin Fischer ('01-'04) and Joe ('13-'14) Fischer Ricaldo ('10) and Nicaldo ('12) Henry (Twins) Jenson ('12-'15) and Jake ('14-'18) Stoshak



Rashad ('16-'19) and Rahmod ('19-) Smith Tyler ('15-'16) and Ryan ('19-) Cameron Grant ('13-'14) and Jordan ('16-) Helm

The Bartels brothers were the first set to play the same positions. Currently, the Camerons and the Helms are playing the same postion. All of the others have been on opposite sides of the ball.

Head Coach Lane Kiffin and his brother Chris, FAU's defensive coordinator, were on the 2017 staff together. They too were on opposite sides of the ball.



Rahmod Smith - Fr. TE

Making the Grades - PFF College rated C-USA returning tight ends, with senior Harrison Bryant leading the class by a substantial margin with an 87.0 percentage. The next highest with more than 25 targets, is Jordan Myers from Rice at 73.5 percent.

Academically – 28 members of the football team earned a 3.0 GPA or above during the spring semester: Justin Agner, Hosea Barnwell V, Bryan Beck, Anthony Bennett, Ean Biancardi, James Brunson, Harrison Bryant, Khantrell Burden, Dante Cousart, William Davis, Collen Dell, Junior Diaz,



**Ray Ellis, Jr., Ladante Harris, Jordan Helm**, Julius Iannella, Shelton Lewis, **Nolan Lynch** (Dean's List), DeAndre McNeal, J**ordan Merrell**, Rafe Peavey, Joseph Rago, **John Raine**, Silver Saunders, **Kaelen Skipper**, Matthew Tauber, Tarrick Thomas and **Malik Vigille**. As a department, the Owls completed their third consecutive year with an athletics department GPA over a 3.0. (Returners in bold).

Aussie Connection – Confidence in the kicking game was not something the Owls headed into the offseason with. The Owls looked down under for the answer by signing punter Matt Hayball. Hayball, whose more natural bo2015ot is a rugby style, tallied nine punts in game one, with a long of 70 yards. His 47.2 yard average was critical in the first half, a half that saw his number called eight times. In the Owls' 19-year history, just one other player has used a rugby style. Mickey Groody (2007-11) adopted the style late in his career to avoid pressure. The only other international kicker to dot FAU's roster was Greg Joseph (2013-17) was born in South Africa, but grew up in Boca Raton and played American football in high school at nearby American Heritage-Delray.

# **ALL IN THE FAMILY**

Since coming to FAU in 2017, head coach Lane Kiffin has
shown a definite thread that runs through many of
his hires and players. That thread is spun through
the highest level. For example: in 2017 Monte, Lane and Chris Kiffin were on staff.
Lane and Chris Kiffin were on staff.
FAU Personnel
Lane Kiffin - Head Coach Monte Kiffin (father/FAU staff) - Super Bowl Champion
Charlie Weis, Jr Off. Coordinator
Charlie Weis (father) - Longtime college/NFL coach, 3X Super Bowl Champion
Clint Trickett - Tight End CoachRick Trickett - Longtime college coach
Guy McCarthy - Fr. WRDJ McCarthy - (father/FAU staff)
Anthony Bennett - Sr. DLCharles Bennett (father) - member of three NFL teams
Terique Owens - So. WR Terrell Owens (father) - NFL HOF
Rahsaan Lewis - So. WRRay Lewis (father) - NFL HOF, 2X Super Bowl Champion
Warren Sapp II - Fr. DL Warren Sapp (father) - NFL HOF, Super Bowl Champion
Noah Jefferson - Sr. DLBen Jefferson (father) - member of the Cleveland Browns
Jeff James - R-So. DB Edgerrin James (uncle) - NFL HOF Finalist
Trent Wessel - R-Jr. QBJoe Wessel (father) - Coach of two college and two NFL teams
*Derek Lilliquist - Jr. OL Derek Lilliquist (father) - Former MLB Pitcher/Pitching Coach
Ryan Veingrad - Jr. DL
Brent Stockstill - Off. Player Personnel Assist Rick Stockstill - Head Coach Middle Tenn.
Nicholas Presto – Student Equipment Manager
Nick Presto – FAU Athletics HOF/Pittsburgh Pirates Scout

Derek joined FAU's team after completing a stint in the military

# THE LATEST NEWS/TRENDS

#### Continued from page 2

**Breaking in the Backs** - Florida Atlantic has a rich tradition of freshmen running backs taking the stage and freshman running back Larry McCammon III is next in line. Currently, McCammon is on pace for a 200-carry, nine-touchdown regular season. Should he stay on pace the Alabama native would shatter Doug Parker's 2001 career record (158) and approach Devin Singletary's 2016 12-TD total. Here is a look at FAU freshman running back history:



Larry McCammon, 2019: 82 attempts for 287 yards and six touchdowns; averaging 3.5 yards per carry, 41.0 yards per game and has a long carry of 20.

**Devin Singletary, 2016:** 152 attempts for 1021 yards and 12 touchdowns; averaged 6.7 yards per carry, 85.1 yards per game and had a long of 66. Appeared in 12 games.

**Buddy Howell, 2014:** 50 attempts for 253 yards and one touchdown; averaged 5.1 yards per carry, 84.3 yards per game and had a long of 22. Appeared in three games.

**Jay Warren, 2013:** 71 attempts for 340 yards and two touchdowns; averaged 4.8 yards per carry, 34 yards per game and had a long of 47. Appeared in 10 games.

Alfred Morris, 2008: Seven attempts for 23 yards and zero touchdowns; averaged 3.3 yards per carry, 2.1 yards per game and had a long of nine. Appeared in 11 games.

**Doug Parker, 2001:** 158 attempts for 572 yards and eight touchdowns; averaged 3.6 yards per carry, 57.2 yards per game and had a long of 30. Appeared in 10 games.

Year One versus Year Two - Quarterback Chris Robison is improving mightily in his second year as the Owls' starter. He tied an FAU record with five passing touchdowns against Wagner, totaling nine versus Wagner and Ball State. Among FBS passers with at least 13 touchdowns, Robison is tied for fifth in touchdown-to-interception ratio.

**Breakout Speed:** Sophomore Malcolm Davidson shows break away speed and has used that speed to break into the starting lineup. Davidson has the longest carries despite being sidelined with injury early on. He is second on the team with 55 attempts, but first with 347 yards. Davidson averages 6.3 yards per carry and he has added three touchdowns. His longest run of the year is a 57 yard score versus Middle Tennessee. His freshman season was filled with specials teams work with two NFL back playing infront of him.

**Recovering the Ball** - Senior linebacker Rashad Smith led the team in sacks in 2017 with 6.0. He led the team in 2018 with four interceptions. He tallied a program-tying three fumble recoveries just three games into 2019. Smith is listed No. 1 nationally in fumble recoveries, and has added two interceptions and 1.5 sacks in 2019.

**Becoming a Leader** – Senior safety Da'Von Brown transformed himself in the offseason, knowing the Owls needed a leader. Brown dove into his playbook in the offseason, learned the new system under a new defensive coordinator (his fourth in as many years), and drew his first collegiate start versus Ohio State and his second versus UCF. Brown backed up his vocal leadership with eight tackles including one for a loss of a yard at OSU. He added six versus UCF and eight at Ball State, with a forced fumble and eight stops in the FAU win over Middle Tennessee. He is currently third on the squad with 44 TT.

**Production X 3** - FAU's offense was consistently productive against Charlotte, scoring at least 10 points in each of the first three quarters. The last time it did that was Week 7, 2017, a 69-31 victory over North Texas. The Owls are outscoring opponents 222-207 through seven games. They have been outscored by 28 points in the first quarter but make up the rest of the game by nearly a 20 point margin in each of the remaining three quarters.

**One-Two Punch** - Sophomore running back Malcolm Davidson broke out for 113 all-purpose yards and two scores in Week 5, forming a dangerous one-two punch with freshman Larry Mc-Cammon. Week 6, versus Middle Tennessee, Davidson had 149 yards, to average 131 yards per C-USA game to that point. The duo has combined for 10 rushing touchdowns this season.

**Safety Patrol** - Safety Zyon Gilbert patrolled the middle of the field with ease against Charlotte, breaking up three passes and adding an interception. The four passes defended is tied for a single-game high among C-USA defenders. In his second C-USA game of 2019 he tied for the team lead with eight tackles, including six solo. He currently has 30 total tackles.

**Sack Attack** - Known for his run-stuffing, defensive tackle Ray Ellis is showing he has some pass-rushing chops as well. Ellis notched only two sacks over his first 34 games; he matched that number in 2019 Week 5 alone. Ellis is now second on the squad with 3.5 sacks for a loss of 26 yards.

**Robison Streaks** - The Owls' four-game win streak was spearheaded by the play of Chris Robison who has completed 63.94% of his passes. Through the four wins, Robison was 93-134 for 1,202 yards, 13 TDs and just two INTs. Robison averaged 259.50 passing yards per game in the same span.

> **INDIVIDUAL PLAYER** GAME AND CAREER HIGHS UPDATED AT WWW.FAUSPORTS.COM

#### **C-USA Selects**



**Deangelo Antoine** was named Conference USA Offensive Player of the Week, as announced by the league on Monday. Sept. 23rd. Antoine's honor is the second C-USA Player of the Week award in as many weeks and after as many victories for the Owls. Last week, Rashad Smith got the nod for his defensive efforts and this week it is was bestowed to the offensive side.

Antoine, the first FAU wide receiver to earn C-USA player of the week honors, joined the Owls after a four-year playing career at USF, where he saw time at both receiver and defensive back. Last week, the graduate transfer was asked to move from wide receiver to slot and the move was not only breakout, it was record-breaking. Antoine, who has also been named the C-USA Offensive Player of the Week by College Sports Madness, found the end zone in 36% of his catches, as he went for 11 receptions for 173 yards and four touchdowns.

His four TDs marked just the eighth time in C-USA's 25-year history that a player has caught four or more TDs in a game. Two players have caught five and Antoine is the sixth player to catch four in a game and the first since 2016. The four TDs one-upped the bar set by teammate John Mitchell, who had three a week ago at Ball State, and set a new single-game record for FAU, breaking the previous mark of three set by Cortez Gent in 2008 and equaled by Mitchell. Antoine's TD receptions were for 37, 17, 28 and 57 yards and most were made after the catch. Antoine's efforts helped FAU towards a 42-7 win over Wagner.



**Rashad Smith**, a senior linebacker on the Florida Atlantic University football team, has been named the Conference USA Defensive Player of the Week, as announced by the C-USA office on Monday, Sept. 16.

Smith's performance in the Owls' win over Ball State could best be described as opportunistic. Smith, from Florida City, Florida, tallied six tackles, including a sack for a loss of eight yards, a tackle for a loss of two yards, a forced fumble and two fumble recoveries, including one in the end zone to prevent a Ball State score. The victory marked the first time since 2013 that the Owls recorded a non-conference road victory.

Smith began the contest with the Owls' first tackle and it was for a loss. He assisted on FAU's second tackle of the day, which again prevented BSU from gaining even one yard and following an incompletion, the Owls had forced a three-and-out. On BSU's seventh play of the day they met once more with Smith via a fumble recovery and a four-yard return at the Ball State 31, which set up the first scoring drive of the game, putting FAU on the scoreboard first. Smith's third tackle ended a four-yard run. His fourth was two plays later stopping BSU at the 24.

Potentially his biggest play of the day concluded the scoring drive that BSU began at their 17 and then marched 76 yards down field. On 1st and 10 at the 17, BSU rushed for 13 yards before FAU senior safety Da'Von Brown made a tackle and forced the ball free and into the end zone, where a trailing Smith dove on the ball. The Owls would use that game-swinging momentum to drive 80 yards, score and take a 28-17 lead. In BSU's opening drive of the four quarter, Smith would record a tackle and force a fumble, which FAU recovered and again used to score. His last tackle of the day, an assist, was part of BSU's last drive as Smith has been asked to play nearly every defensive play in FAU's first three games.



Tavaris "Pico" Harrison pulls one from the sky versus Ball State

# FLORIDA ATLANTIC DEPTH CHART

#### Offense

Off	ense		35		• / 1 <sup>**</sup>	
LT	#73	Brandon Walton	6-5	-300	Sr.	Converted to LT this seasonteam's most consistent linemanPhil Steele's preseason 1st-team All-League selection
	#77	Devin Hayes	6-6	275	R-Fr.	Has seen action in six games this seasonplayed both ways as a three-star recruit at Jones High School
LG	#53	Desmond Noel	6-3	299	R-Jr.	Transferred to FAU midseason from Fort Scott CCmade his first FAU start vs. MTpraised for aggressive play
1.1	#74	Deon Humphrey	6-3	310	R-So.	Played in five games this seasonone of five selections for the team's "most improved" award this spring
C	#51	Junior Diaz	6-2	300	Gr.	Started every game in 2018 and '19 as a graduate transferRimington Award Watch List
	#71	Jake Jones	6-0	295	R-Jr.	Saw action against Wagner one of five players that earned "most improved" honors this spring
RG	#63	Nick Weber	6-3	295	R-So	. Starting this season after a rotational role in '18original walk-on, but awarded scholarship during 2019 camp
	#50	Ean Biancardi	6-5	285	R-Jr.	Appeared against Charlotte and Wagnerplayed seven games in '17moved inside after starting career at tackle
RT	#75	Marquice Robinson	6-3	315	R-Fr.	Started every game this season after serving as a backup in 2018
	#76	BJ Etienne	6-3	310	R-So.	Converted from RG after first '19 bye weekplayed in every game of his FAU careera Phil Steele's preseason 2nd team All-C-USA
LWR	#82	Tavaris Harrison	6-3	187	R-Sr.	Has 20 catches and 321 yards on the yearsecond on team in YPC (16.05)
	#13	DeAndre McNeal	6-1	215	Gr.	Career travels Texas, JUCOFAU '17, redshirted '18, transfered to SMU as a DL in spring, returned to FAU during camp
SR	#17	Deangelo Antoine	5-10	188	Gr.	Averaging 3.6 receptions per game, second highest on team caught a school record four touchdowns against Wagner
	#87	Dante Cousart	5-10	170	R-Sr.	Leg injury derailed his '18 campaignhis 12 receptions are already a career high
RWF	R #85	John Mitchell	6-4	220	R-Jr.	Set career highs in touchdowns (three), receptions (eight) and yards (124) in Week 3tied for team TD lead (four)
	#83	James Brunson	6-0	180	R-Sr.	Played at least one game in every season since 2015saw action in six games, making his first catch in Week 8
TE	#40	Harrison Bryant	6-5	240	Sr.	First among FBS tight ends in receiving yards (413) and tied for first in receptions (30) John Mackey Award Watch List
(HB)	#10	John Raine	6-2	235	Sr.	Caught a career-long 61-yard pass against Marshalltied for the team lead in touchdowns (4)
RB	#20	Malcolm Davidson	5-10	205	R-Fr.	Has four touchdowns over the last three gamesleads team in rushing (347)6.3 YPC - tied for fifth in C-USA
	#3	Larry McCammon III	5-11	200	Fr.	Has six rushing touchdowns, tied for second in C-USAteam's second-leading rusher (287 yards)
QB	#2	Chris Robison	6-1	200	R-So	. Leads C-USA in passing yards (1557) and total scores (16) 2018 C-USA Co-Freshman of the Year
	#6	Nick Tronti	6-2	215	R-So.	Runs the option for FAU, has 104 rushing yards and a score on the yearwon Florida's Mr. Football Award in 2016
1.1	#14	Justin Agner	6-2	210	Jr.	Saw action in three games, is 3-of-5 for 30 yards
Defe	nse	0.0.0		1.1		
DE	#45	Tim Bonner	6-5	250	R-Sr.	Has four sacks over the last five games - second most in C-USA playrecorded 19 tackles (6.5 for loss) on the year
•	#55	Damian Horton	6-3	250	R-Sr.	Registered five tackles, a TFL and two QBH in '19has seven stops over his career
DT	#42	William Davis	6-0	280	Sr.	Tied a career-high with four tackles against Ohio State, has eight on the season played in 40 games at FAU
· · · · · ·	#91	Noah Jefferson	6-5	300	R-Sr.	Recorded a tackle for loss, hurry and forced fumble in Week 5had seven stops in in 2018joined FAU midway into '18 season
NT	#11	Ray Ellis	6-1	285	Gr.	Second on team in sacks (3.5), a career highappeared in 33 career games since '14had two season-ending knee injuries
	#48	Kevin McCrary	6-2	285	Sr.	Has four tackles, two QBH's and a TFL in '19has 52 tackles for his 45-game career
LEO	#13	Leighton McCarthy	6-3	225	R-Jr.	Recorded a TFL in all but two games this season tied for third on the team in that category (six)
	#33	David Belvin III	6-3	240	R-Jr,	Has a career-high eight tackles on the yearsaw action in five games this season, also a career high
STAI	R#5	Ahmad Ross	5-11	195	R-So	Broke into the starting lineup once the Owls began C-USA playspecial team mainstayhas 20 tackles
	#9	Quran Hafiz	6-0	195	Jr.	Has 23 tackles in '19tallied 2.5 tackles for loss, 1.5 sacks and a forced fumble last season
MLB	#36	Akileis Leroy	5-11	235	Jr.	Blocked an XP, returned it for a score in Week 6has a team-leading 8.5 TFI's T2 in sacks (3.5) and TT (49)
	#54	Hosea Barnwell V	6-0	215	R-Jr.	Fifth on team with 22 tacklesstarted the season with two six-tackle performances, tying his single-game career-high
WLE	3 #7	Rashad Smith	6-1	220	Sr.	T1 on team in tackles (49)led the team in stops (86) a season agohas two INT's and three FR's in '19
	#19	Caliph Brice, 6-2, 23	3, Jr.,	broke	e out fo	or 11 tackles and a sack in his first extended playing time vs. Marshallhad only two tackles entering the game
CB	#23	James Pierre	6-2	185	Jr.	FF and recorded a season-high seven tackles vs. Marshallset career-highs in PD (nine), TFL (2.5) and TT (55) in '18
	#15	Meiko Dotson	5-11	195	R-Jr.	Leads C-USA with four INT's, all recorded in Weeks 6 and 7returned from a '18 season-ending injury
SS	#24	Zyon Gilbert	6-1	180	Jr. /	Tied for the team lead in PBU's (four)collected consecutive 50-plus tackle seasons to start his FAU career
	#30	Armani-Eli Adams	5-11	187	R-Fr.	Has four tackles and a QBH on the seasonwon co-Defensive MVP honors in this year's spring game
FS	#27	Da'Von Brown	6-0	192	Sr.	Team's third-leading tackler (44)also has four TFL's and a forced fumble on the year
	#32	Teja Young	5-11	190	R-Fr.	Appeared in all seven games, recording five tackles played in three games last season
CB	#26	Chris Tooley	5-11	185	Sr.	Tied for the team lead in PBU's (four)intercepted five passes and deflected an additional 15 over his 44 career games
	#29	Korel Smith	5-10	175	R-Jr.	Tallied three tackles against Ohio Statehad a career-best three pass deflections and an interception last season
Spec	ial Te	ams				
Р	#42	Matt Hayball	6-1	172	R-Fr	Downed 10 punts inside the 20, T3 in C-USAlaunched a 70-yard punt vs. OSU - second longest in C-USA
	#44	Vladimir Rivas	5-10	165	R-So	. Has yet to record a punt as an Owl
FG	#42	Vladmir Rivas	5-10	165	R-So	.8-10 on kicks in '19his eight makes are T3 most in C-USA his long of 48 is T2 longest in C-USA
	#46	Aaron Shahriari	6-2	200	R-Fr.	Hasn't attempted a kick yethandles kickoffs for FAU
КО	#46	Aaron Shahriari	6-2	200	R-Fr	Began handling KO duties in Week 6
	#42	Vladmir Rivas	5-10	165	R-So	. Handled both FG and KO until Week 6 and now just works with FG/PAT unit
Н	#42	Matt Hayball	6-1	172	R-Fr	
LS	#93	Jonathan Sullivan	6-1	210	R-Sr.	Is the team's lone long snapperstarted his career at Oklahoma ('17)
PR	#87	Dante Cousart	5-10	170	R-Sr.	A sure-handed option, he's returned nine punts for 12 yards this season one of FAU's primary punt returners in '18
	#15	Meiko Dotson	5-11	195	R-Jr.	Returned a punt for no gain against Ohio Statehasn't run one back since
KR	#17	Deangelo Antoine	5-10	188	Gr.	Averaging 21.4 yards on 11 KR'sHis longest run back was a 38-yarder against MTSU
	#15	Meiko Dotson	5-11	195	R-Jr.,	Returned four kicks for 73 yards on the year

### WHERE THE CALLS COME FROM



**HEAD COACH** FIELD



CHARLIE WEIS, JR. Offensive Coordinator/QB BOOTH

PRONUNCIATION GUIDE View football team roster WWW.FAUSPORTS.COM TO HEAR THE NAMES

	ho-zey
	Ee–un bee-un-car-dee
Caliph Brice	C-Ah-F
Dante Cousart	Coo-Zart
Kelvin Dean	
Meiko Dotson	Me-Co Dot-son
BJ Etienne	eh-tee-in
Quran Hafiz	
Akileis Leroy	Ah-Kill-EEZ
Frederico Maranges	Mar-on-gus
Leighton McCarthy	Lay-ton
Daishun Moss	da-shawn
	Sha-rah-rE
Tyrek Tisdale	ty-reek
Chris Tooley	Tool-ee
Teja Young	TJ

# **OWLS IN THE NFL**

Azeez Al-Shaair ('15-'18)	San Francisco 49ers (LB)
Brandin Bryant ('12-'15)	Cleveland Browns (DL)
Trevon Coley ('12-'15)	Indianapolis Colts (DL)
Trey Hendrickson ('13-'16)	New Orleans Saints (DL)
Gregory "Buddy" Howell ('14	-'17)Houston Texans (RB)
Cre'von LeBlanc ('12-'15)	Philadelphia Eagles (CB)
Sharrod Neasman ('12-'15)	Atlantica Falcons (DB)
Damian Parms ('11-'14)	Carolina Panthers (DB)
Keith Reaser ('09-'13)	Kansas City Chiefs (CB)
Devin "Motor" Singletary ('16	-'18) Buffalo Bills (RB)
Adarius Taylor ('12-'13)	Cleveland Browns (LB)
Kerrith Whyte ('15-'18)	Chicago Bears (RB/KR)
A A A A A A A A A A A A A A A A A A A	

### **COACHING STAFF**

**DEFENSIVE COORDINATOR/LB** 

FIELD

Lane Kiffin - Head Coach Wilson Love -Assistant Head Coach/Head Strength &

Conditioning Coach Glenn Spencer - Defensive Coordinator/LBs Charlie Weis, Jr. - Offensive Coordinator/QBs Lance Thompson - DL/Recruiting Coordinator Jaron Fairman - Special Teams Coordinator Jason Jones - Cornerbacks DJ McCarthy - Wide Receivers Wes Neighbors - Safeties Jeff Norrid – Offensive Line Kevin Smith - Running Backs Clint Trickett – Tight Ends Reilly Jeffers – OL/Graduate Assistant Frank Diaz – WR/Graduate Assistant Dean Garza - DB/Graduate Assistant Dorvus Woods - DL/Graduate Assistant Clayton Leach - Director of Video Matt Weisner - Assistant Video Coordinator Ernie Sims - Director of Football Operations Danielle Lyons - Assoc. Dir. of Football Ops Hunter Greer - Assist. Dir. of Football Ops Ryan Able – Football Ops Assist. Ella Briscoe – Administrative Assistant Davis Merritt - Player Development Assistant Chris Perkins - Player Development Assistant Monte Kiffin - Defensive Analyst/Pro Liaison Al Harris - Defensive Volunteer DP Eyman - Offensive Volunteer Joe Pucciarelli - Defensive Student Assistant Aaron Gonzales - Defensive Student Assistant Alex Collins - Director of Player Personnel Roy Reiser - Assistant Director of Recruiting Nate York - Strength Assistant Geno Smith - Strength Assistant Nate Kengle - Strength Intern Julio Aguilar - Strength

#### collegepressbox.com

Now in its 15th season, collegepressbox.com is the official media website of Division I football. Access is provided to approved members of the media as well as a variety or working professionals in the college football industry, including coaches, scouts, analysts and more. You must register and be approved for access, a process that takes just a few minutes.

### **2019 STATISTICAL LEADERS**



Sophomore who saw time on special teams a year ago while waiting for his time behind two NFL draft picks. Despite missing time due to injury, he leads the team with 347 yards on 55 attempts for an average of 6.3 ypc. He has found the end zone four times.



Set the program's passing yards (471) and completion percentage (83) records in 2018 versus Air Force. Is 155-247-3 on the year. Surpassed 2018 TD total in just six games and has just three INTs through seven while he had 12 total in 2018.


RECEIVING



Go-to target in 2019 along with roommate John Raine. Bryant has 30 catches for 485 yards. Raine has added 23 catches for 199 yards with four TDs and the longest reception of 2019 (61 yards)



The Owls' most consistent defender. In 2018, tallied a team-high 86 tackles, including 5.5 for a loss of 16, one sack, a team-high four INTs and one fumble recovery, at FIU. Has picked up 2019 with a team-high 49 tackles. Defense includes three FR, 1 FF, 1 QBH, 2 INT and 1.5 sack.



Vocal leader who has made the transition from a special teams player to an everyday starter. Leads the team with 8.5 tackles for a loss of 20 yards, including 3.5 sacks for a loss of 12 yards. Has 49 tackles in 2019.



Lane Kiffin was named Florida Atlantic University's head football coach on Dec. 13, 2016 and stated in his introductory press conference that "to do the impossible, you must see the invisible."

Few saw the invisible; however Kiffin's extensive college and professional coaching experience allowed him to see what FAU could be, the impossible. That December day he began his task to accelerate the development of the university's ambitions to transform college football in South Florida all while continuing the Owls' football team's classroom successes.

By the first Wednesday in February, Kiffin had assembled one of the best and most highly-acclaimed coaching staffs in the country. That staff built the highest-rated recruiting class in Conference USA. The returning players had begun to learn the "fourth quarter program" and collectively the staff was not done seeking out players that would contribute in 2017.

Spring practice began, which was the first opportunity for the staff work with the returning players on the practice field. They evaluated and hit the recruiting trails once more, filling gaps and building a future. That process continued through preseason camp when the Owls were joined by several transfers and the team was assembled.

FAU would stumble in a six-hour Navy game and then travel to Wisconsin, where they remained for five days due to a hurricane and its damage to South Florida. Upon returning, the Owls defeated Bethune-Cookman to garner Kiffin his first win. A trip to Buffalo that dealt FAU its third loss may have been the team's turning point, as FAU then tallied a program-high 10 consecutive convincing victories, the second longest active streak in the coun-

# HEAD COACH LANE KIFFIN (55-34)

try. The Owls' 11 victories were two more than the previous three seasons combined and earned the program votes in national polls. Along the way, 41 individual or team records were amassed, and an FAU-record 21 players earned All-Conference USA recognition. Devin Singletary, who rushed for 32 touchdowns, the third most all-time nationally, became the first FAU player to receive AP All-America honors and was named C-USA's MVP. The Owls captured their second conference title, the first since joining C-USA and first since 2007. FAU remained a perfect 3-0 in bowl play by defeating Akron in the Boca Raton Bowl, 50-3. Statistically, the Owls finished in the top-25 in 16 team categories, including: No. 2 in passes intercepted, No. 5 in first down offense, No. 6 in rushing offense, No. 8 in kickoff return defense, red zone offense and turnovers lost, and No. 9 in total offense and turnover margin (by comparison, FAU was No. 72 the previous season in total offense and No. 99 in turnovers gained). Individually, Singletary led the nation in touchdowns and points scored, Jalen Young was No. 2 in interceptions and Azeez Al-Shaair was No. 5 in total tackles. Kiffin was named Palm Beach County Coach of the Year in March of 2018 for his efforts in guiding the team to its 11-3 mark, C-USA crown and Boca Bowl victory.

Kiffin, who remained on the National Coach of the Year ballot through much of the season, brought unparalleled attention to FAU. While every game was televised, he became a regular on "ESPN's Game Day" as did "phathead" images and videos of a "Lane Train" moving through campus.

Kiffin joined the FAU Owls after three seasons at the University of Alabama, where he served as the Tide's offensive coordinator and quarterbacks coach. He was a finalist for the Frank Broyles Award in 2014, which goes to the country's best assistant coach.

His final season with the Tide, Kiffin mentored Jalen Hurts, the first freshman to start at quarterback in head coach Nick Saban's career. Hurts finished 13-1 as the starting QB and guided Alabama to a SEC Title and to the National Championship game. Hurt was a Freshman All-American, the SEC Offensive Player of the year and the SEC Freshman of the Year. He was a finalist for the Manning Award, the Earl Campbell Tyler Rose Award, a semifinalist for the Walter Camp Player of the Year and the Davey O'Brien Award, presented annually to the nation's top quarterback. Hurts completed 240 passes for a total of 2,780 yards compared to just nine INTS. He tossed 23 touchdowns and scored another 13 with his feet and was a 1,161-yard rusher.

In 2015, Kiffin oversaw the development of quarterback Jake Coker, who finished his career 14-0 as a starter at Alabama and led the nation in completion percentage over the final 10 games of the season at 72.2 percent. Coker threw for 3,110 yards with 21 touchdowns, which ranks as the second-most passing yards in school history. On the ground, Kiffin fed Heisman Trophy running back Derrick Henry the ball a school-and SEC-record 395 times for a record 2,219 yards and 23 touchdowns. Henry's 2,219 yards was also the fifth-most rushing yards in a single season in college football history.

One of Kiffin's first responsibilities at Alabama was identifying a starting quarterback and then developing Blake Sims in 2014. With three-year starter and All-American AJ McCarron off to the NFL, Kiffin oversaw Sims' rise to the top of the Alabama depth chart en route to a schoolrecord 3,487 passing yards and 3,837 yards of total offense while completing 64.5 percent of his passes. He ranked tied for fourth nationally in total QBR (83.7) and seventh in passing efficiency (157.9). Sims was selected second-team All-SEC, named to the Senior Bowl, tabbed as a finalist for the Manning Award and a semifinalist for the Davey O'Brien Award.

Kiffin's offense ranked 17th nationally in total offense per game (484.5) while scoring an average of 36.9 points per game. The passing game averaged a school-record 277.9 yards per game (3,890) to rank 28th nationally and fourth in the SEC. Amari Cooper won the Biletnikoff Award as the nation's best receiver, after catching a school- and SEC-record 124 passes for a UA-record 1,727 receiving yards and 16 touchdowns.

He spent the previous three-plus seasons as the head coach at Southern California, where he compiled a record of 28-15. Kiffin's 2012 USC squad went 7-6 overall and 5-4 in the Pac-12 South, good for second place. Wide receiver Marquise

9

Lee was a unanimous first team All-American and won the Biletnikoff Award while also being named the Pac-12 Offensive Player of the Year. Quarterback Matt Barkley, who won the Wuerffel Trophy, set conference records for passing yards and passing touchdowns.

Kiffin led the Trojans to a 10-2 record in 2011 and a sixthplace finish in the final Associated Press poll. The team finished first in the Pac-12 South with a 7-2 mark. His 2011 USC offense produced a 3,500-yard passer, a pair of 1,000-yard receivers and a 1,000-yard rusher. Three Trojans earned First Team All-America honors (Matt Kalil, Robert Woods and T.J. McDonald) and five were named Freshman All-Americans.

In his first year as the head coach at USC, Kiffin led the Trojans to an 8-5 record (5-4 Pac-10). Before his arrival, the Trojans were averaging 26.5 points per game in scoring offense and 389.1 yards per game in total offense. In his first two seasons, those numbers increased to 31.0 points per game and 431.5 yards in 2011 and 35.8 points and 456.8 yards in 2012.

Prior to his tenure at Southern California, Kiffin served as the head coach at Tennessee in 2009. He led the Volunteers to a second-place finish in the SEC East and an appearance in the Chick-fil-A Bowl. The Volunteers' offense jumped at least 34 places in every national statistical category over the 2008 figures. Tennessee improved from 17.3 to 29.3 points per game while going from 268.8 to 383.5 yards per game in total offense.

Kiffin came to Tennessee from the Oakland Raiders, where he served as head coach from 2007-08. At 31, he was the youngest head coach in the NFL's modern era. Oakland's offense significantly improved in his first year, up 7.2 points per game and 48.6 yards per game from 2006.

Prior to his first head coaching job, Kiffin spent six years as an assistant coach for Pete Carroll at Southern California, including

two years as the offensive coordinator (2005-06). During his first tenure with the Trojans, USC captured two national championships and compiled a 65-12 record. Kiffin was promoted to passing game coordinator in 2004 and helped Matt Leinart win the Heisman Trophy as he passed for 3,322 yards with 33 touchdowns and just six interceptions.

He took over as USC's offensive coordinator in 2005 and led the Trojans to a scoring average of 49.1 points per game and 579.8 yards per game of total offense during his two years as offensive coordinator. Kiffin started at USC in 2001 as the tight ends coach and then coached the wide receivers during his remaining five years.

Kiffin graduated from Fresno State in 1998 after playing quarterback for three seasons (1994-96) for the Bulldogs. He began his coaching career as a student assistant at Fresno State under Pat Hill in 1997 and 1998. He moved on to Colorado State in 1999 as offensive line assistant. He spent the 2000 season as defensive quality control assistant with the Jacksonville Jaguars under Tom Coughlin.

Kiffin attended Bloomington (Minn.) Jefferson High, where he played football, basketball and baseball. He has two daughters, Landry and Presley, and one son, Knox.

#### Personal

Born: May 9, 1975 Hometown: Tampa, Fla. Education: Fresno State '98 Family: Daughters Landry and Pressley and son Monte Knox

	LANE	(IFFIN'S	s Coaching History
Year	School	Record	Accomplishments
2019	Florida Atlantic Head Coach	4-3	
2018	Florida Atlantic Head Coach	5-7	
2017	Florida Atlantic Head Coach	11-3	C-USA East Division Champion / Conference USA Champion / Cheribundi Tart Cherry Boca Raton Bowl Champion
2016	Alabama Offensive Coordinator		SEC Champion / Peach Bowl Champion
2015	Alabama Offensive Coordinator		SEC Champion / Cotton Bowl Champion / National Champions
2014	Alabama Offensive Coordinator		SEC Champion / Sugar Bowl
2013	USC Head Coach	3-2	Las Vegas Bowl Champion
2012	USC Head Coach	7-6	Sun Bowl
2011	USC Head Coach	10-2	
2010	USC Head Coach	8-5	
2009	Tennessee Head Coach	7-6	Chick-Fil-A Bowl
2008	Oakland Raiders Head Coach	1-3	
2007	Oakland Raiders Head Coach	4-12	
2006	USC Offensive Coordinator		PAC-10 Champion / Rose Bowl / National Runners-Up
2005	USC Offensive Coordinator		PAC-10 Champion / Rose Bowl
2004	USC Wide Receivers Coach		Orange Bowl Champion / National Champions (vacated)
2003	USC Wide Receivers Coach	· · ·	PAC-10 Champion / Rose Bowl Champion / AP National Champions
2002	USC Wide Receivers Coach	·	PAC-10 Co-Champion / Orange Bowl Champion
2001	USC Tight Ends Coach		Las Vegas Bowl
2000	Jacksonville Jaguars Offensive QC	122.45	
1999	Fresno State Offensive Line Coach	1. 8 58 51	Las Vegas Bowl
1998	Fresno State Assistant Coach	1. 1. 1. 1.	
1997	Fresno State Assistant Coach		

# THREE OFFENSIVE PLAYERS TO WATCH

#### **TIGHT END**

#### #40 Harrison Bryant

Ht: 6-5 Wt: 240 Yr: Sr Hometown: Gray, Ga. HS: John Miledge Academy

see www.fausports for full bio

#### Senior (2019)

- · Earned the University's Athletic Academic Achievement award at the University's Honors Convocation
- · Earned Spring Game Offensive MVP honors along with John Mitchell
- Named to 2019 C-USA Preseason first team offense by Athlon Sports & Life
- First Team preseason All-Conference selection by Phil Steele's Magazine
- Opened the season at Ohio State with a teamleading six catches and 79 yardsLed the team with 51 receiving yards, via four
- catches versus UCF
- Had four catches for 87 yards at Ball State
- · Saw limited action in the Wagner contest, but had two catches and totaled 39 yards in the win
- · Had six catches for 96 yards in FAU's C-USA opening win over Charlotte
- Recorded a team-high four receptions versus MT for 68 yards
- Had five catches for 72 yards versus Marshall **Junior** (2018)
- Named spring co-MVP of the tight end room Honored as a 2018 C-USA Preseason first team Athlon Sports & Life selection
- Preseason All-C-USA
- John Mackey Watch List Recorded two receptions at Oklahoma for a total of 25 vards.
- Vs. Air Force he recorded two receptions for 28 yards and was found by Robison on a two-point conversion
- Had five receptions for a team-high 82 yards vs. Bethune
- · Had a six-yard reception at UCF
- · Added a team-leading four catches for 26 yards vs. MT
- · Tallied six receptions, including a career long of 44 yards, for 133 yards and two scores versus ODU
- Named the John Mackey Player of the Week following ODU
- Second in the game with six receptions for a total of 59 yards and a score at Marshall
- Vs. LA Tech, recorded four receptions for a total of 15 yards
- · Held to two receptions for a total of 46 yards at FIU
- · Added two catches to his blocking game versus WKU
- · Had a career day with 138 yards, including a career long of 56, on six receptions and added a score versus North Texas
- Caught five passes versus Charlotte for a team-high . 86 yards and was credited with a two-yard carry
- Named to 11-member C-USA Academic All-Conference team
- Named First Team All-Conference

REC.	G	REC.	YDS	TD	LG	AVG/G
2016	12	6	63	0	20	5.3
2017	11	32	. 408	5	40	37.1
2018	12	45	662 .	4	56	55.2
2019	7	30	485	0 -	57	69.3
TOTAL	42	113	1618	9	57	38.5

### **QUARTERBACK**

#### #2 Chris Robison

Ht: 6-1 Wt: 177 Yr: RS So Hometown: Mesquite, Texas HS: Horn

see www.fausports for full bio

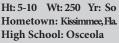
#### At FAU

#### Redshirt Sophmore (2019)

- Drew the opening day start at Ohio State and was 22-34-0 for 178 yards and one score Was 18-40-1 for 177 yards versus UCF
- Record day at Ball State completing 33 passes (41) for 366 yards and a program record-tying four TDs
- Five TDs tossed in the Wagner win tied a program record.
- Earned Tyler Rose Earl Campbell Honorable Mention honors after his 25-36-0, 378, 5 TD performance
- Matched freshman season's TD total of 12 with two touchdown passes in FAU's 45-27 C-USA win over Charlotte...was 20-27-1 for 312 yards
- Was 15-20-0 for 145 yards and one TD vs. MT... first 2019 game to avoid sacks
- Struggled to get into a rhythm versus Marshall ... ended with a 21-39-1 night for 392 yards, his fourth 2019 game with more than 300 yards. Redshirt Freshman (2018)
- Named Co-MVP of the quarterback room during spring camp
- Drew his first start at Oklahoma
- Set a program single-game high with 471 yards vs. Air Force as well as completion percentage 82.5
- Earned CFPA National Performer of the Week honors after Air Force
- Followed up his record performance with a 16-27-2 day versus Bethune. He tallied 171 yards and a score against the Wildcats
- Was 13-for-26 for 124 yards at UCF with a TD and 34 yards on the ground
- Completed the MT game 17-27-1 for 154 yards and showed his ability to run with nine carries for 59 yards, his first rushing TD which was a 45varder
- Was 21-for-32 for 339 yards and two passing TDs while he also rushed 11 times for a total of 34 yards and another score and added a 53-yard punt vs. ODU
- Struggled at Marshall with an 18-35-4 passing performance for a total of 223 yards and one TD added six carries for 31 yards
- Saw limited time versus LA Tech with a 2-for-3night for six yards
- Drew the Shula Bowl start at FIU and was 6-10-0. for 90 vards
- Led the team to a decisive win versus WKU with a 17-21-0 passing performance accumulating 231 vards
- Was 21-35-2 for 294 yards and two scores in his Texas homecoming versus North Texas and added two punts for a total of 108 yards for an average of 54 yards per punt.
- Drew the Charlotte start, a game that he was 13-for-22 with two scores and 273 yards in the air. He also ran the ball four times for a total of six vards
- Named to the C-USA All-Freshman team Earned C-USA Co-Freshman of the Year honors

PASS.	G	C-A-I	YDS	TD	LG
2018	12	192-304-12	2540	12	75
2019	7	154-247-3	1923	13	61
TOTAL	19	346-551-15	4463	25	75

# **RUNNING BACK** #20 Malcolm Davidson





see www.fausports for full bio

#### At FAU

#### Sophomore (2019)

- Had one carry at Ohio State for minus one yard Led the Owls with 64 yards on eight carries versus UCF
- Returned to action following rehabilitation to record one carry for -5 yards in the Wagner 42-7 win
- Tallied a team-leading 13 carries and a team-high 83 rushing yards and added a 30-yard reception in FAU's 45-27 C-USA win over Charlotte
- Led the Owls with 21 carries for 149 yards (first FAU player to have 100+ yards rushing in 2019), which included a 57-yard TD and added two receptions for a total of nine yards in the MT win
- Had 52 yards and a score versus Marshall True Freshman (2018)
- Recorded a 32-yard carry versus Bethune
- Saw action against No. 16 UCF
- Member of the special teams unit at Middle . Tennessee
- Recorded two kick returns versus ODU for a total of 56 yards. His longest was a 32-yarder
- Earned special teams time versus Marshall and LA Tech
- Worked with both the special teams and offensive units at FIU and recorded his second carry of the season for a two-yard gain

RUSH	G	ATT.	YDS	TD	LG	AVG/G
2018	7.	2	34	0	32	17.0
2019	5	55	368	4	57	73.6
TOTAL	12	57	402	4	57	33.5







# **THREE PLAYERS TO WATCH ON DEFENSE**

#### **DEFENSIVE END**

#### #45 Tim Bonner

Ht: 6-5 Wt: 250 Yr:R-Sr Hometown: Demopolis, Ala. HS: Demopolis

see www.fausports for full bio

#### At FAU

- **Redshirt Senior (2019)** Drew a start versus Ohio State and recorded four tackles
- Had an assisted tackle in the UCF contest
- Recorded three tackles, including a sack for a loss of two yards in the Ball State victory
- Tallied three tackle assists, including 1.5 for a loss of two yards in the 42-7 Wagner win
- Had a sack for a loss of five yards and added a quarterback hurry in FAU's 45-27 win over Charlotte
- Recorded two tackles in FAU's victory over Middle, both were for a loss of 14 yards, including a sack for a loss of 13 yards
- Recorded one of the team's two sacks versus Marshall and had a total of four tackles in the

#### game

- Redshirt Junior (2018)
  Member of the defensive unit's Most Improved list
- Recorded a solo tackle and it was a tackle for a loss of two yards
- Had a big night versus Bethune with three solo tackles, including a sack for a loss of one yard which was part of his two tackle for a loss of four vard night
- Recorded five tackles at No. 16 UCF and added a pass breakup

- Had a solo tackle at Middle Tennessee Versus ODU he recorded an assisted tackle Credited with an assisted tackle at Marshall Added three tackles, including two assists In a defensive end rotation versus LA Tech, including a TFL of four yards and a QBH
- Recorded four tackles, including three assists, in Shula Bowl XVII versus FIU
- Had an active night versus WKU with two
- tackles, including a sack and a tackle for a loss and recorded a pass breakup
- Tallied two solo tackles, including a sack for a loss of nine yards, at North Texas Redshirt Sophomore (2017) • Recorded a solo tackle at Wisconsin

- Had two solo tackles versus Bethune while playing both special teams and on the line Saw action on special teams at Buffalo and recorded a solo tackle
- Added a tackle assist at ODU Had two tackles, including a solo tackle versus North Texas and added a QBH
- Worked with special teams against Marshall
- Saw special teams action at La Tech
- Contributed in the 2017 Shula Bowl victory over
- FIU Saw action in the Charlotte game and helped the Owls move to 8-0 in C-USA play \_
- Had a six yard sack versus North Texas in the 2017 C-USA Championship win as well as a forced fumble

#### See FAUSports.com for full bio

12

DEF.	G	TACK.	SACKS	TFL	FF	FR	PDEF
2017	14	8	1/6	9/32	1 .		
2018	12	25	3/12	7/22			1 .
2019	7	.18	4/27	6.5/30	1		- 195
TOTAL	33	51	8/44	4.5/58	2		1

#### SAFETY

#### #27 Da'Von Brown

Ht: 6-0 Wt: 192 Yr: Sr Hometown:

Belle Glade, Fla. HS: **Royal Palm Beach** see www.fausports for full bio

#### Senior (2019)

- Named the Spring Defensive Back "Top Guy" Award
- Tallied eight tackles, six solo, with one going for a loss at Ohio State
- Fourth on the team with six tackles vs. UCF Was one of three Owls to have eight tackles
- versus Ball State, also added a key FF In limited work, had four tackles in the Wagner
- win
- Led team with six tackles in the C-USA opener and 45-27 win at Charlotte
- Led the team with eight tackles, including a TFL for two yards vs MT
- Recorded four tackles versus Marshall
- Junior (2018)
- Recorded three tackles (2-1=3) versus Air Force Had a solo tackle versus Bethune
- . Versus No. 16 UCF he recorded six solo tackles
- Added a solo tackle at MT
- Versus ODU recorded two assists
- Recorded a career high seven tackles (3-4=7) at Marshall
- Added five tackles to the team's defensive work
- and a pass breakup versus LA Tech Part of the Shula Bowl XVII victory over FIU
- with two solo tackles and a pass breakup
- Recorded two tackles and a pass breakup versus WKU
- Had three tackles, including two assists, at North Texas while recording a half tackle for a loss of two yards
- Concluded his 2018 season versus Charlotte
- with four tackles and a pass breakup

#### Sophomore (2017)

- Worked with the squad on special teams versus Buffalo
- Saw action with the special teams at ODU
- Contributed to special teams effort versus North Texas
- Worked with special teams against Marshall
- Saw special teams action at La Tech
- Contributed in the 2017 Shula Bowl victory over • FIU
- Saw action at Charlotte
- Saw action in the team's 2017 C-USA Championship team
- Tallied one solo tackle and one TFL in the Cheribundi Tart Cherry Boca Raton Bowl
- · Ended his 2018 campaign with four tackles, including three solo, versus Charlotte True Freshman (2016)
- Saw action in the UM and Kansas State games
- Saw action versus Ball State
- Worked with special teams versus FIU and . Charlotte
- Saw action at Marshall and WKU
- Saw action in the UTEP victory
- Worked with special teams versus ODU

DEF.	G	TACK.	TFL	FF	FR	PDEF	INT
2017	13	3	1.0/3	1	0	0	0
2018	12	36	0.5/2	0	0	3	0
	7		4.0/7	1	0	0	0
TOTAL	. 32	83	5.5/12	2	0	3	0

#### LINEBACKER

#### **#7 Rashad Smith**

Ht: 6-1 Wt: 215 Yr: Sr Hometown:

#### Florida City, Fla. HS: Homestead see www.fausports for full bio

- Senior (2019)
- Led the team with 11 tackles versus Ohio State Also recovered a fumble for a return of seven
- vards Led the team vs nine tackles vs a ranked UCF
- 1 Had a huge game at Ball State with six tackles, a sack, 2.5
- TFLs, 1 FF, 2 FR and a QBH and Named C-USA Defensive Player of the Week
- Had 10 tackles and an INT in FAU's Wagner win Recorded two tackles, including one for a loss
- versus Charlotte Had si tackles, an INT and a pass breakup vs.
- MT Recorded six tackles versus Marshall
- **Junior** (2018)

games vs. Bethune-Cookman

Had five tackles vs. LA Tech-

including a half TFL vs. WKU

five yards at MT

yards and a QBH

Sophomore (2017)

G

11

14

TOTAL 44 256

DEF.

2016

2017

2018

2019

All-Conference team

See FAUSports.com for full bio

22

99

49

12 86

- MVP of the spring linebacker room Preseason C-USA second team Athlon honoree
- Led the team at Oklahoma with nine (3-6)
- tackles, including 0.5 for a loss of one yard and performance was praised
- Vs. Air Force he was again praise and led the team with a career high 16 (4-12) tackles, including one for a loss of two. Also had a game saving interception, which was the first 2-18 INT

In limited action he recorded three tackles and

hauled in his second interception in as many

Had nine tackles, a sack and a QBH at UCF

recorded six tackles, including two for a loss of

Recorded eight tackles, six solo, in ODU game

Hauled in his third INT of the season and

Was second on the team with 12 tackles at

and recovered a fumble at the goal line Once again led the team with nine tackles,

Marshall, including 0.5 TFL for a loss of two

Recorded five tackles vs. FIU in Shula Bowl XVII

Had two tackles at North Texas and his team-

Concluded his the final game of his junior season

Named to Phil Steele's Magazine's Second Team

TACK. TFL FF FR

2.0/6

12.0/49

4.0/15

5.5/16 0

23.5/86 2

0 0 0

1

1 3

0 5

1

5

13

PDEF INT

0

0

4/22

6/22

leading fourth interception of the season

with two tackles vs. Charlotte, both solo

A kickoff was returned for a TD FAU: Kerrith Whyte, 100 yards (ODU), 10/6/18 Opponent: Richard Leonard, 100 yards (FIU), 11/16/12

A punt was returned for a TD FAU: Lucky Whitehead, 73 yards (ODU), 11/29/14 Opponent: Dominique Heath, 75 yards (Kansas State), 9/17/16

Blocked FG for a score FAU: Ertwyn Henry, 14 yards (Colgate), 12/13/03 Opponent: Jarrett Jones, 53 yards (ULL), 10/20/07

Blocked punt for a Score FAU: Randell Johnson, Recovered by Damian Fortner (New Mexico State), 11/23/13 Opponent: Lakota Wills (Air Force), 9/8/18

Blocked extra point returned for a score FAU: Akileis Leroy (MT), 10/12/19 Opponent: Dwight Brentley (ULL), 10/24/09

An interception was returned for a TD FAU: Azeez Al-Shaair, 30 yards (FIU), 10/1/16 Opponent: Alex Levias, 13 yards (Marshall), 10/20/18

A fumble was recovered for a TD FAU: Devin Singletary, 1 yard (FIU), 11/3/18 Opponent: Jordan Williams, 60 yards (Ball State) 9/14/19

A safety was scored FAU: Buffalo, 9/9/15 Opponent: Marshall, 10/18/19

Player passed for five TDs FAU: Chris Robison (Wagner), 9/21/19 Opponent: David Washington (ODU), 11/19/16

50 pass attempts FAU: Jason Driskel, 55 (Buffalo), 9/19/15 Opponent: Blake LaRussa, 51 (ODU), 10/6/18

40 pass attempts FAU: Chris Robison, 41 (Ball State), 9/14/19 Opponent: Asher O'Hara, 42 (MT), 10/12/19

30 pass attempts FAU: Chris Robison, 39 (Marshall), 10/18/19 Opponent: Steve Alexander, 38 (Wagner), 9/21/19

400 yards passing FAU: Chris Robison, 471 (Air Force), 9/8/18 Opponent: David Washington, 416 (ODU), 11/19/16

300 yards passing FAU: Chris Robison, 362 (Marshall), 10/18/19 Opponent: Asher O'Hara, 335 (MT), 10/12/19

75-yard touchdown reception EAU: Kerrith Whyte, 75 (Charlotte), 11/24/18 Opponent: Turner Smiley, 77 (North Texas), 12/2/17

70-yard non-scoring reception FAU: Chris Bonner, 70 (ULL), 10/24/09 Opponent: Jerrel Jernigan, 70 (Troy), 11/24/09

Player rushed for four touchdowns FAU: Devin Singletary, 5 TD (BCU), 9/15/18 Opponent: Winston Dimel, 4 TD (Kansas State), 9/17/16 Player rushed for three touchdowns FAU: Devin Singletary, 3 (FIU), 11/03/18 Opponent: Mckenzie Milton, 3 (UCF), 9/21/18

<u>FAU – The Last T</u>

30 rushing attempts FAU: Devin Singletary, 34 (MT), 9/21/18 Opponent: Zach Abey, 32 (Navy), 9/1/17

150 yards rushing FAU: Kerrith Whyte, 21-168 (WKU) 11/10/18 Opponent: Brendon Knox, 22-220 (Marshall), 10/18/19

Two players rushed for over 100 yards FAU: Devin Singletary, 22-148 and Kerrith Whyte, 21-168 (WKU), 11/10/18 Opponent: Benny LeMay, 24-188, and Hasaan Klugh 18-102 (Charlotte), 11/24/18

75-yard touchdown run FAU: Kerrith Whyte, Jr., 77 (WKU), 11/10/18 Opponent: DeAndre Torrey, 92 (NT), 11/15/18

50-yard touchdown run FAU: Devin Singletary, 70 (FIU), 11/18/17 Opponent: Benny LeMay, 54 (Charlotte), 11/24/18

Team gained 300 yards rushing FAU: WKU, 315, 11/10/18 *Opponent: UCF, 312, 9/7/19* 

Five touchdown receptions FAU: none Opponent: Sidney Rice, 5 TD (South Carolina), 9/23/06

Four touchdown receptions FAU: Deangelo Antoine, 4 TD (Wagner), 9/21/19 Opponent: None

Three touchdown receptions FAU: John Mitchell, 3 TD (Ball State), 9/14/19 Opponent: None

15 receptions FAU: Anthony Crissinger-Hill, 15 (Hawai'i), 9/4/04 Opponent: none

10 receptions FAU: Deangelo Antoine, 11 (Wagner), 9/21/19 Opponent: Michael Lawrence, 11 (North Texas), 10/21/17

**100 yards receiving** *FAU: Deangelo Antoine (7) 111, (Marshall), 10/18/19* **Opponent:** MikQuan Deane, (10) 112 (WKU), 11/10/18

Two players with 100 yards receiving FAU: Jovon Durante, (7) 111 and Harrison Bryant (6) 133 (ODU), 10/6/18 Opponent: Travis Fulgham (10) 151 and Jonathan Duhart (8) 100 (ODU), 10/6/18

50-yard field goal FAU: Greg Joseph, 54 (Navy), 9/1/17 Opponent: Jonathan Cruz, 56 (Charlotte), 11/24/18

**45-yard field goal** *FAU: Vladimir Rivas, 48, (UCF), 9/7/19* **Opponent:** Austin Johnson, 48 (Southern Illinois), 9/3/16

#### Four field goals

FAU: Greg Joseph (Wyoming), 9/20/14 Opponent: Cole Foster & Jeremy Shelley (2 each/ Alabama), 9/22/12

Played on both sides of the ball FAU: Stetson Wilson (Edward Waters), 11/27/04 Daniel McKinney (Troy) 10/27/12, (at WKU) 11/10/12 Trevon Coley (FIU) 10/31/15, (WKU) 11/7/15 Steven Leggett (FIU) 10/31/15, (WKU) 11/7/15 Trey Hendrickson (Charlotte) 10/9/16, (Marshall) 10/15/16, (UTEP) 11/12/16, (ODU) 11/19/16 Nick Internicola (ODU), 11/19/16

Team scored 50 points FAU: ODU, 52, 10/8/18 Opponent: UCF, 56, 9/21/18

Team scored 30 points or more in a quarter FAU: 30 points (2nd Q vs. North Texas), 10/17/09 Opponent: None

Team gained 500 yards total offense FAU: Charlotte, 557, 9/28/19 Opponent: UCF, 574, 9/7/19

**FAU played an overtime game** FAU vs UF (11/24/15), Florida wins 20-14

**0-0 after regulation time** FAU vs. Arkansas State, 10/22/05 (ASU won 3-0) \*Only time in NCAA history a game was tied at 0-0 at game's end

Wins on a last minute field goal FAU: North Texas, 11/12/05 (26-23) Opponent: Charlotte, 11/24/18 (27-24)

A shutout was recorded FAU: Bethune-Cookman 9/16/17 (45-0) Opponent: Alabama, 9/6/14 (41-0)

Quickest to score/scored on FAU: vs MT, 00:18 (Lucky Whitehead 80-yard rushing TD), 11/22/14 Opponent: Oklahoma State, 00:13 (Andre Sexton 14yard interception return for a score), 9/8/07

13

FAU arrived day of game FAU vs. ULL, 10/6/05 (flew) FAU vs. FIU, 11/3/18 (drove)

**4th Down Conversions** 6-6 vs WKU, 10/18/14 7-8 vs BCU, 9/15/18 6-7 vs WKU, 11/7/15 5-6 vs Akron, 12/19/17

**Team Played on a Tuesday** Akron, 12/19/17

**Team Played on a Thursday** at North Texas, 10/15/18

# FAU 100-YARD PLATEAU

	Rush	ing		Devin Singletary	171 (19)	LA Tech	10/26/18
Doug Parker	110 (22)	Jacksonville	10/13/01	Devin Singletary	184 (27)	FIU	11/03/18
Daveon Barron	147 (25)	Morris Brown	11/09/02	Kerrith Whyte	165 (17)	FIU	11/03/18
Anthony Jackson	110(17)	Texas State	10/04/03	Kerrith Whyte (3)	163 (21)	WKU	
Anthony Jackson (2)	113 (21)	Gardner-Webb	11/01/03	Devin Singletary (22) Malcolm Davidson	148 (22) 149 (21)	WKU MT	11/10/18 10/12/19
Daveon Barron (2) Doug Parker	105 (16) 126 (27)	Siena North Texas	11/15/03 09/11/04	Marcolli Davidson	147 (21)	WI I	10/12/17
Doug Parker (3)	120 (27)	ULM	10/23/04		Recei		1
Dilvory Edgecomb	118 (18)	North Texas	11/12/05	Larry Taylor	112 (2)	Bethune-Cookman	09/08/01
Charles Pierre	103 (20)	Southern Utah	10/12/06	Thomas Parker	113 (7)	Gardner-Webb	11/03/01
Charles Pierre	122 (24)	Arkansas State	10/28/06	Roosevelt Bynes Anthony Crissinger-Hill	126 (6) 135 (8)	MT UCF	08/28/03
Charles Pierre Charles Pierre	116 (28) 138 (13)	North Texas UAB	11/18/06 09/06/08	Roosevelt Bynes	122 (7)	Youngstown	09/20/03
Dilvory Edgecomb (2)	103 (16)	MT	09/30/08	Anthony Crissinger-Hill	160 (7)	Texas State	10/04/03
Charles Pierre	194 (23)	WKU	10/18/08	Anthony Crissinger-Hill	129 (6)	Northern Arizona	12/06/03
Charles Pierre	140 (12)	North Texas	11/08/08	Anthony Crissinger-Hill	114(6)	Colgate Hawai'i	12/13/03 09/04/04
Charles Pierre (7)	109(10)		11/15/08	Anthony Crissinger-Hill Roosevelt Bynes (3)	116 (4)	Northern Colorado	10/16/04
Alfred Morris Alfred Morris	122 (23) 147 (29)	ULM North Texas	09/26/09 10/17/09		104(7)	ULM	10/23/04
Alfred Morris	181 (24)	UL	10/24/09	Anthony Crissinger-Hill (7)	163 (6)	FAMU	10/30/04
Alfred Morris	117 (24)	Arkansas State	11/14/09	Thomas Parker (2)	110 (5)	FIU	11/26/05
Alfred Morris	137 (17)	Troy	11/21/09	Frantz Simeon Jason Harmon	110(4)	Troy Minnesota	11/11/06
Alfred Morris	122 (25)	WKU	11/28/09	Cortez Gent	104 (5) 109 (4)	Minnesota	09/15/07 09/15/07
Alfred Morris Alfred Morris	158 (25) 103 (16)	FIU UAB	12/05/09 - 10/02/10	Cortez Gent	142 (11)	ULM	11/27/07
Alfred Morris	153 (30)	ULM	10/09/10	Cortez Gent	145 (4)	FIU	11/24/07
Alfred Morris	143 (22)	UL	11/13/10	Cortez Gent	118 (6)	UF	11/17/07
Alfred Morris	162 (24)	North Texas	10/08/11	Cortez Gent	155 (8)	Troy North Texas	12/01/07
Alfred Morris	153 (18)	MT Arkansas State	10/22/11 11/05/11	Cortez Gent Chris Bonner	116 (7) 139 (6)	FIU	11/08/08 11/29/08
Alfred Morris Alfred Morris	163 (19) 110 (21)		11/05/11	Cortez Gent (7)	108 (7)	FIU	11/29/08
Alfred Morris	101 (22)	Troy	11/19/11	Jason Harmon (2)	132 (11)	ULM	09/26/09
Alfred Morris (16)	198 (38)	UAB.	11/26/11	Chris Bonner	134 (6)	North Texas	10/17/09
Jonathan Wallace	101 (21)		10/20/12	Chris Bonner (3)	134(2)	UL	10/24/09
Jonathan Wallace	102 (24)	Troy	10/27/12	Lester Jean Lester Jean	164 (9) 114 (8)	UAB FIU	09/02/10 10/30/10
Jonathan Wallace Jonathan Wallace	111 (28) 127 (17)	Navy UAB	11/03/12 10/05/13	Lester Jean (3)	100 (8)	MT	11/27/10
Jaquez Johnson	115 (19)	UAB	10/05/13	Avery Holley	129 (4)	Troy	12/04/10
Jaquez Johnson	114 (20)	Tulane	11/02/13 •	William Dukes	119 (5)	South Alabama	10/20/12
Jaquez Johnson (3)	alll (19)		11/16/13	William Dukes William Dukes	104 (9)	WKU FIU	11/10/12 11/16/12
Jonathan Wallace (5)	105(18)	Southern Miss	11/16/13		116 (6) 108 (5)	FIU	11/16/12
Damian Fortner Jay Warren	100 (19) 108 (22)	FIU Wyoming	11/29/13 09/22/14	William Dukes (4)	204 (9)	UL	12/01/12
Greg Howell	118 (21)		10/18/14	Daniel McKinney	104 (6)	Rice	09/28/13
Greg Howell	138 (22)	Tulsa	09/05/15	Daniel McKinney (2)	138 (5)	New Mexico State	11/29/13
Jay Warren	132 (11)	Miami	09/11/15	Jenson Stoshak Lucky Whitehead	155 (4) 125 (8)	Tulane WKU	09/13/14 10/18/14
Trey Rodriguez	114(7)	UTEP	10/24/15	Lucky Whitehead (2)		Marshall	10/18/14
Jay Warren (3) Greg Howell	150 (29) 128 (16)	ODU Southern Illinois	11/28/15 09/03/16	Jenson Stoshak	124 (7)	Buffalo	09/19/15
Greg Howell	101 (12)	FIU	10/01/16	Jenson Stoshak	114 (7)	Tulsa	09/05/15
Greg Howell	100 (20)	Charlotte	10/09/16	Kamrin Solomon	120 (5)	Buffalo	09/19/15
Devin Singletary	111 (13)	Marshall	10/15/16	Kamrin Solomon (2) Jenson Stoshak (5)	110 (2) 101 (4)	Rice WKU	10/10/15 11/07/15
Greg Howell Devin Singletary	109 (20) 252 (23)	Marshall Rice	10/15/16 11/05/16	Kalib Woods	101(4) 121(9)	Miami	09/10/16
Devin Singletary	145 (20)	UTEP	11/03/16	Kalib Woods	108 (4)	Ball State	09/24/16
Devin Singletary	235 (29)	MT	11/26/16	Kalib Woods	105 (11)	Charlotte	10/09/16
Greg Howell	175 (13)	Bethune-Cookman	09/16/17	Kalib Woods	100 (5)	Marshall	10/15/16
Devin Singletary	109 (11)	Bethune-Cookman	09/16/17	Henry Bussey Kalib Woods	132 (4) 105 (8)	Rice UTEP	11/05/16 11/12/16
Devin Singletary Devin Singletary	156 (22) 133 (24)	Buffalo MT	09/23/17 09/30/17	Kalib Woods	103(8) 120(7)	ODU	11/12/16
Devin Singletary	194 (26)	ODU	10/07/17	DeAndre McNeal	103 (3)	Wisconsin	09/09/17
Greg Howell (8)	109 (21)	ODU	10/07/17	Willie Wright	141 (8)	North Texas	10/21/17
Devin Singletary	123 (17)	North Texas	10/21/17	Kalib Woods	118 (3)	Louisiana Tech	11/11/17
Devin Singletary	244 (36)	WKU	10/28/17	Kalib Woods	172 (7) 103 (9)	FIU Charlotte	11/18/17 11/25/17
Devin Singletary	203(28)	Marshall	11/03/17	Willie Wright (2) Kalib Woods (9)	208 (6)	North Texas	12/02/17
Devin Singletary Devin Singletary	100 (18) 164 (25)	Louisiana Tech FIU	11/11/17 11/18/17	Jovon Durante	174 (12)	Air Force	09/08/18
Devin Singletary	104(23) 108(19)	Charlotte	11/18/17	Tavaris Harrison	138 (7)	Air Force	09/08/18
Devin Singletary	164 (26)	North Texas	12/02/17	Harrison Bryant	133 (6)	ODU	10/06/18
Devin Singletary	124 (26)	Akron	12/19/17	Jovon Durante	111(7) 114(7)	ODU Marshall	10/06/18
Kerrith Whyte	101 (15)	Bethune-Cookman	09/15/18	Jovon Durante (3) Harrison Bryant (2)	114 (7) <b>138 (6)</b>	Marshall North Texas	10/20/18 10/15/18
Devin Singletary Devin Singletary	131 (25) 118 (34)	UCF	09/21/18 09/29/18	John Mitchell	124 (8)	Ball State	09/14/19
Devin Singletary	168 (19)	ODU	10/06/18	Deangelo Antoine	173 (11)	Wagner	09/21/19
			A Start	Deangelo Antoine (2)	111 (7)	Marshall	10/18/19

# **CAREER LEADERS (CURRENT PLAYERS IN BOLD)**

Ru	shing ya	urds		
1.		Devin SINGLETARY	(715-4290)	2016-18
2.	3529	Alfred Morris	(733-3529)	2007-11
3.	3069	Charles Pierre	(683-3069)	2004-08
Ru	shing at	tempts		
1.	733	Alfred Morris	(733-3529)	2007-11
2.	715	Devin SINGLETARY	(715-4290)	2016-18
3.	683	Charles Pierre	(683-3069)	2004-08
	shing T			A 137 - 11
1.	66	Devin SINGLETARY	and the states	2016-18
2.	27	Alfred Morris	1	2007-11
3.	23	Charles Pierre		2004-08
		rds/rush (minimum 50 at	tempts)	2001 00
1.	6.68	Malcolm DAVIDSON	(57-381)	2018-19
-	6.00	Devin SINGLETARY	(715-4290)	2016-19
3.				
	5.99	Trey RODRIGUEZ	(70-419)	2015
		rds/game (minimum 10 g		2016 10
1.		Devin SINGLETARY	(38 games)	2016-18
2.		Alfred Morris	(48 games)	2007-11
3.	62.6	Charles Pierre	(49 games)	2004-08
4.	62.0	Greg HOWELL	(39 games)	2014-17
	ss attem			
1.	1361	Rusty Smith	(768-1361-36)	2005-09
2.	1003	Jared Allen	(570 - 1003 - 30)	2001-04
3.	812	Jaquez Johnson	(460-812-20)	2013-15
4.	756	Jason DRISKEL	(462-756-19)	2014-17
Pas	ss comp	letions		
:1.	768	Rusty Smith	(768-1361-36)	2005-09
2.	570	Jared Allen	(570-1003-30)	2001-04
3.	462	Jason DRISKEL	(462-756-19)	2014-17
4.	460	Jaquez Johnson	(460-812-20)	2013-15
	ssing ya			
1.		Rusty Smith	(768-1361-36)	2005-09
2.	8100	Jared Allen	(570-1003-30)	2001-04
1	0100		(5/0 1005 50)	· · ·
3 /	5683	laquez Johnson	(460-812-20)	/013-15
	5683		(460-812-20) (462-756-19)	2013-15
4.	5627	Jason DRISKEL	(462-756-19)	2014-17
4. 5.	5627 4463	Jason DRISKEL Chris ROBISON		
4. 5. Pas	5627 4463 ssing TI	Jason DRISKEL Chris ROBISON Os	(462-756-19)	2014-17 2018-19
4. 5. Pas 1.	5627 4463 ssing TI 76	Jason DRISKEL Chris ROBISON Ds Rusty Smith	(462-756-19)	2014-17 <b>2018-19</b> 2005-09
4. 5. Pas 1. 2.	5627 4463 ssing TI 76 50	Jason DRISKEL Chris ROBISON Ds Rusty Smith Jared Allen	(462-756-19)	2014-17 2018-19 2005-09 2001-04
4. 5. Pas 1. 2. 3.	5627 4463 ssing TI 76 50 38	Jason DRISKEL Chris ROBISON Ds Rusty Smith Jared Allen Jaquez Johnson	(462-756-19)	2014-17 <b>2018-19</b> 2005-09
4. 5. Pas 1. 2. 3. Pas	5627 4463 ssing TI 76 50 38 sses had	Jason DRISKEL Chris ROBISON Ds Rusty Smith Jared Allen Jaquez Johnson intercepted	(462-756-19) (347-551-15)	2014-17 2018-19 2005-09 2001-04 2013-15
4. 5. Pas 1. 2. 3. Pas 1.	5627 4463 ssing TI 76 50 38 sses had 36	Jason DRISKEL Chris ROBISON Ds Rusty Smith Jared Allen Jaquez Johnson intercepted Rusty Smith	(462-756-19) (347-551-15) (768-1361-36)	2014-17 2018-19 2005-09 2001-04 2013-15 2005-09
4. 5. Pas 1. 2. 3. Pas 1. 2.	5627 4463 ssing TI 76 50 38 sses had 36 30	Jason DRISKEL Chris ROBISON Ds Rusty Smith Jared Allen Jaquez Johnson intercepted Rusty Smith Jared Allen	(462-756-19) (347-551-15) (768-1361-36) (570-1003-30)	2014-17 2018-19 2005-09 2001-04 2013-15 2005-09 2001-04
4. 5. Pas 1. 2. 3. Pas 1. 2. 3.	5627 4463 ssing TI 76 50 38 sses had 36 30 22	Jason DRISKEL Chris ROBISON S Rusty Smith Jared Allen Jaquez Johnson intercepted Rusty Smith Jared Allen Graham Wilbert	(462-756-19) (347-551-15) (768-1361-36) (570-1003-30) (416-704-22)	2014-17 2018-19 2005-09 2001-04 2013-15 2005-09
4. 5. Pas 1. 2. 3. Pas 1. 2. 3. Pas	5627 4463 ssing TI 76 50 38 sses had 36 30 22 ss comp	Jason DRISKEL Chris ROBISON S Rusty Smith Jared Allen Jaquez Johnson intercepted Rusty Smith Jared Allen Graham Wilbert letion pct (minimum 100	(462-756-19) (347-551-15) (768-1361-36) (570-1003-30) (416-704-22) attempts)	2014-17 2018-19 2005-09 2001-04 2013-15 2005-09 2001-04 2009-12
4. 5. Pas 1. 2. 3. Pas 1. 2. 3. Pas 1. 1.	5627 4463 ssing TI 76 50 38 sses had 36 30 22 ss comp 63.0	Jason DRISKEL Chris ROBISON S Rusty Smith Jared Allen Jaquez Johnson intercepted Rusty Smith Jared Allen Graham Wilbert letion pct (minimum 100 Chris ROBISON	(462-756-19) (347-551-15) (768-1361-36) (570-1003-30) (416-704-22) attempts) (347-551-15)	2014-17 2018-19 2005-09 2001-04 2013-15 2005-09 2001-04 2009-12 2018-19
4. 5. Pas 1. 2. 3. Pas 1. 2. 3. Pas 1. 2. 2.	5627 4463 ssing TI 76 50 38 sses had 36 30 22 ss comp 63.0 61.1	Jason DRISKEL Chris ROBISON Os Rusty Smith Jared Allen Jaquez Johnson intercepted Rusty Smith Jared Allen Graham Wilbert letion pct (ininimum 100 Chris ROBISON Jason DRISKEL	(462-756-19) (347-551-15) (768-1361-36) (570-1003-30) (416-704-22) attempts) (347-551-15) (462-756-19)	2014-17 2018-19 2005-09 2001-04 2013-15 2005-09 2001-04 2009-12 2018-19 2014-17
4. 5. Pas 1. 2. 3. Pas 1. 2. 3. Pas 1. 2. 3. 3.	5627 4463 ssing TI 76 50 38 ssees had 36 30 22 ss comp 63.0 61.1 59.1	Jason DRISKEL Chris ROBISON Os Rusty Smith Jared Allen Jaquez Johnson intercepted Rusty Smith Jared Allen Graham Wilbert letion pct (minimum 100 Chris ROBISON Jason DRISKEL Graham Wilbert	(462-756-19) (347-551-15) (768-1361-36) (570-1003-30) (416-704-22) attempts) (347-551-15) (462-756-19) (416-704-22)	2014-17 2018-19 2005-09 2001-04 2013-15 2005-09 2001-04 2009-12 2018-19 2014-17 2009-12
4. 5. Pas 1. 2. 3. Pas 1. 2. 3. Pas 1. 2. 3. 4.	5627 4463 ssing TI 76 50 38 ssee had 36 30 22 ss comp 63.0 61.1 59.1 57.2	Jason DRISKEL Chris ROBISON Os Rusty Smith Jared Allen Jaquez Johnson intercepted Rusty Smith Jared Allen Graham Wilbert letion pct (minimum 100 Chris ROBISON Jason DRISKEL Graham Wilbert Jeff Van Camp	(462-756-19) (347-551-15) (347-551-15) (570-1003-30) (416-704-22) attempts) (347-551-15) (462-756-19) (416-704-22) (311-544-16)	2014-17 2018-19 2005-09 2001-04 2013-15 2005-09 2001-04 2009-12 2018-19 2014-17
4. 5. Pas 1. 2. 3. Pas 1. 2. 3. Pas 1. 2. 3. 4. Pas	5627 4463 ssing TI 76 50 38 ssee had 36 30 22 ss comp 63.0 61.1 59.1 57.2 ss efficie	Jason DRISKEL Chris ROBISON Os Rusty Smith Jared Allen Jaquez Johnson intercepted Rusty Smith Jared Allen Graham Wilbert letion pct (ininimum 100 Chris ROBISON Jason DRISKEL Graham Wilbert Jeff Van Camp ncy (minimum 100 attem	(462-756-19) (347-551-15) (347-551-15) (570-1003-30) (416-704-22) attempts) (347-551-15) (462-756-19) (416-704-22) (311-544-16) pts)	2014-17 2018-19 2005-09 2001-04 2013-15 2005-09 2001-04 2009-12 2018-19 2014-17 2009-12 2006-10
4. 5. Pas 1. 2. 3. Pas 1. 2. 3. Pas 1. 2. 3. 4. Pas 1. 2. 3. 4. Pas	5627 4463 ssing TI 76 50 38 ssees had 36 30 22 ss comp 63.0 61.1 59.1 57.2 ss efficie 140.5	Jason DRISKEL Chris ROBISON Os Rusty Smith Jared Allen Jaquez Johnson intercepted Rusty Smith Jared Allen Graham Wilbert letion pct (minimum 100 Chris ROBISON Jason DRISKEL Graham Wilbert Jeff Van Camp ncy (minimum 100 attem Chris ROBISON	(462-756-19) (347-551-15) (347-551-15) (570-1003-30) (416-704-22) attempts) (347-551-15) (462-756-19) (416-704-22) (311-544-16) pts) (347-551-15)	2014-17 2018-19 2005-09 2001-04 2013-15 2005-09 2001-04 2009-12 2018-19 2006-10 2018-19
4. 5. Pas 1. 2. 3. Pas 1. 2. 3. Pas 1. 2. 3. 4. Pas	5627 4463 ssing TI 76 50 38 ssee had 36 30 22 ss comp 63.0 61.1 59.1 57.2 ss efficie	Jason DRISKEL Chris ROBISON Os Rusty Smith Jared Allen Jaquez Johnson intercepted Rusty Smith Jared Allen Graham Wilbert letion pct (minimum 100 Chris ROBISON Jason DRISKEL Graham Wilbert Jeff Van Camp ncy (minimum 100 attem Chris ROBISON Jared Allen	(462-756-19) (347-551-15) (347-551-15) (570-1003-30) (416-704-22) attempts) (347-551-15) (462-756-19) (416-704-22) (311-544-16) pts)	2014-17 2018-19 2005-09 2001-04 2013-15 2005-09 2001-04 2009-12 2018-19 2014-17 2009-12 2006-10
4. 5. Pas 1. 2. 3. Pas 1. 2. 3. Pas 1. 2. 3. 4. Pas 1. 2. 3. 4. Pas	5627 4463 ssing TI 76 50 38 sses had 36 30 22 ss comp 63.0 61.1 59.1 57.2 ss efficie 140.5 135.1	Jason DRISKEL Chris ROBISON Os Rusty Smith Jared Allen Jaquez Johnson intercepted Rusty Smith Jared Allen Graham Wilbert letion pct (minimum 100 Chris ROBISON Jason DRISKEL Graham Wilbert Jeff Van Camp ncy (minimum 100 attem Chris ROBISON	(462-756-19) (347-551-15) (347-551-15) (570-1003-30) (416-704-22) attempts) (347-551-15) (462-756-19) (416-704-22) (311-544-16) pts) (347-551-15)	2014-17 2018-19 2005-09 2001-04 2013-15 2005-09 2001-04 2009-12 2018-19 2014-17 2009-12 2006-10 2018-19 2001-04 2005-09
4. 5. Pas 1. 2. 3. Pas 1. 2. 3. Pas 1. 2. 3. 4. Pas 1. 2. 2. 3. 4. 2. 2. 3. 4. 2. 2. 3. 4. 2. 2. 3. 4. 2. 5. 5. 5. 5. 5. 5. 5. 5. 5. 5. 5. 5. 5.	5627 4463 ssing TI 76 50 38 sses had 36 30 22 ss comp 63.0 61.1 59.1 57.2 ss efficie 140.5 135.1	Jason DRISKEL Chris ROBISON Os Rusty Smith Jared Allen Jaquez Johnson intercepted Rusty Smith Jared Allen Graham Wilbert letion pct (minimum 100 Chris ROBISON Jason DRISKEL Graham Wilbert Jeff Van Camp ncy (minimum 100 attem Chris ROBISON Jared Allen	(462-756-19) (347-551-15) (347-551-15) (416-704-22) attempts) (347-551-15) (462-756-19) (416-704-22) (311-544-16) pts) (347-551-15) (570-1003-30)	2014-17 2018-19 2005-09 2001-04 2013-15 2005-09 2001-04 2009-12 2018-19 2006-10 2018-19 2001-04
4. 5. Pas 1. 2. 3. Pas 1. 2. 3. 4. Pas 1. 2. 3. 4. Pas 4.	5627 4463 ssing TI 76 50 38 sses had 36 30 22 ss comp 63.0 61.1 59.1 57.2 ss efficie 140.5 135.1 132.0 130.4	Jason DRISKEL Chris ROBISON S Rusty Smith Jaquez Johnson intercepted Rusty Smith Jared Allen Graham Wilbert letion pct (ininimum 100 Chris ROBISON Jason DRISKEL Graham Wilbert Jeff Van Camp ncy (minimum 100 attem Chris ROBISON Jared Allen Rusty Smith	(462-756-19) (347-551-15) (347-551-15) (570-1003-30) (416-704-22) attempts) (347-551-15) (462-756-19) (416-704-22) (311-544-16) pts) (347-551-15) (570-1003-30) (768-1361-36) (462-756-19)	2014-17 2018-19 2005-09 2001-04 2013-15 2005-09 2001-04 2009-12 2018-19 2014-17 2009-12 2006-10 2018-19 2001-04 2005-09
4. 5. Pas 1. 2. 3. Pas 1. 2. 3. 4. Pas 1. 2. 3. 4. Pas 4.	5627 4463 ssing TI 76 50 38 sses had 36 30 22 ss comp 63.0 61.1 59.1 57.2 ss efficie 140.5 135.1 132.0 130.4	Jason DRISKEL Chris ROBISON S Rusty Smith Jared Allen Jaquez Johnson intercepted Rusty Smith Jared Allen Graham Wilbert letion pct (minimum 100 Chris ROBISON Jason DRISKEL Graham Wilbert Jeff Van Camp ncy (minimum 100 attem Chris ROBISON Jared Allen Rusty Smith Jason DRISKEL	(462-756-19) (347-551-15) (347-551-15) (570-1003-30) (416-704-22) attempts) (347-551-15) (462-756-19) (416-704-22) (311-544-16) pts) (347-551-15) (570-1003-30) (768-1361-36) (462-756-19)	2014-17 2018-19 2005-09 2001-04 2013-15 2005-09 2001-04 2009-12 2018-19 2014-17 2009-12 2006-10 2018-19 2001-04 2005-09
4. 5. Pas 1. 2. 3. Pas 1. 2. 3. Pas 1. 2. 3. 4. Pas 1. 2. 3. 4. Pas	5627 4463 ssing TI 76 50 38 sses had 36 30 22 ss comp 63.0 61.1 59.1 57.2 ss efficie 140.5 135.1 132.0 130.4 erage ya	Jason DRISKEL Chris ROBISON S Rusty Smith Jared Allen Jaquez Johnson intercepted Rusty Smith Jared Allen Graham Wilbert letion pct (minimum 100 Chris ROBISON Jason DRISKEL Graham Wilbert Jeff Van Camp ncy (minimum 100 attem Chris ROBISON Jared Allen Rusty Smith Jason DRISKEL rds/pass (minimum 100 at	(462-756-19) (347-551-15) (347-551-15) (570-1003-30) (416-704-22) attempts) (347-551-15) (462-756-19) (416-704-22) (311-544-16) pts) (347-551-15) (570-1003-30) (768-1361-36) (462-756-19) attempts) (347-551-15)	2014-17 2018-19 2005-09 2001-04 2013-15 2005-09 2001-04 2009-12 2018-19 2014-17 2009-12 2006-10 2018-19 2001-04 2005-09 2014-17
4. 5. Pas 1. 2. 3. Pas 1. 2. 3. Pas 1. 2. 3. 4. Pas 1. 2. 3. 4. Pas 1. 2. 3. 4. Pas 1. 2. 3. 4. Pas 1. 2. 3. Pas 1. 2. 3. Pas 1. 2. 3. Pas 1. 2. 3. Pas 1. 2. 3. Pas 1. 2. 3. Pas 1. 2. 3. Pas 1. 2. 3. Pas 1. 2. 3. Pas 1. 2. 3. Pas 1. 2. 3. Pas 1. 2. 3. Pas 1. 2. 3. Pas 1. 2. 3. Pas 1. 2. 3. Pas 1. 2. 3. 3. Pas 1. 2. 3. 3. Pas 1. 2. 3. 3. 2. 2. 3. 3. 2. 3. 3. 2. 3. 3. 3. 2. 3. 3. 3. 3. 3. 3. 3. 3. 3. 3. 5. 3. 3. 3. 3. 3. 3. 3. 3. 3. 3. 3. 3. 3.	5627 4463 ssing TI 76 50 38 ssees had 36 30 22 ss comp 63.0 61.1 59.1 57.2 ss efficie 140.5 135.1 132.0 130.4 erage ya 8.1 8.1	Jason DRISKEL Chris ROBISON S Rusty Smith Jared Allen Jaquez Johnson intercepted Rusty Smith Jared Allen Graham Wilbert letion pct (ininimum 100 Chris ROBISON Jason DRISKEL Graham Wilbert Jeff Van Camp ncy (minimum 100 attem Chris ROBISON Jared Allen Rusty Smith Jason DRISKEL rds/pass (minimum 100 a Chris ROBISON Jared Allen	(462-756-19) (347-551-15) (347-551-15) (570-1003-30) (416-704-22) attempts) (347-551-15) (462-756-19) (416-704-22) (311-544-16) pts) (347-551-15) (570-1003-30) (768-1361-36) (462-756-19) ttempts) (347-551-15) (570-1003-30)	2014-17 2018-19 2005-09 2001-04 2013-15 2005-09 2001-04 2009-12 2018-19 2004-17 2005-09 2001-04 2005-09 2014-17 2018-19 2001-04
4. 5. Pas 1. 2. 3. Pas 1. 2. 3. Pas 1. 2. 3. 4. Pas 1. 2. 3. 4. 2. 3. 4. 2. 3. 4. 2. 3. 4. 2. 3. 3. 4. 2. 3. 3. 2. 3. 4. 2. 3. 3. 4. 2. 3. 3. 2. 3. 3. 3. 3. 3. 3. 3. 3. 3. 3. 3. 3. 3.	5627 4463 ssing TI 76 50 38 ssee had 36 30 22 ss comp 63.0 61.1 59.1 57.2 ss efficie 140.5 135.1 132.0 130.4 erage ya 8.1 8.1 7.6	Jason DRISKEL Chris ROBISON Os Rusty Smith Jared Allen Jaquez Johnson intercepted Rusty Smith Jared Allen Graham Wilbert letion pct (ininimum 100 Chris ROBISON Jason DRISKEL Graham Wilbert Jeff Van Camp ncy (minimum 100 attem Chris ROBISON Jared Allen Rusty Smith Jason DRISKEL rds/pass (minimum 100 a Chris ROBISON Jared Allen Danny Embick	(462-756-19) (347-551-15) (347-551-15) (570-1003-30) (416-704-22) attempts) (347-551-15) (462-756-19) (416-704-22) (311-544-16) pts) (347-551-15) (570-1003-30) (768-1361-36) (462-756-19) attempts) (347-551-15) (570-1003-30) (190-338-15)	2014-17 2018-19 2005-09 2001-04 2013-15 2005-09 2001-04 2009-12 2018-19 2004-10 2018-19 2001-04 2005-09 2014-17 2018-19
4. 5. Pas 1. 2. 3. Pas 1. 2. 3. 4. Pas 1. 2. 3. 4. Pas 1. 2. 3. 4. Pas 1. 2. 3. 4. Pas 1. 2. 3. 4. Pas 1. 2. 3. 4. Pas 1. 2. 3. 4. Pas 1. 2. 3. Pas 1. 2. 3. Pas 1. 2. 3. Pas 1. 2. 3. Pas 1. 2. 3. Pas 1. 2. 3. Pas 1. 2. 3. Pas 1. 2. 3. Pas 1. 2. 3. Pas 1. 2. 3. Pas 1. 2. 3. Pas 1. 2. 3. Pas 1. 2. 3. Pas 1. 2. 3. Pas 1. 2. 3. Pas 1. 2. 3. Pas 1. 2. 3. Pas 1. 2. 3. 2. 3. 2. 3. 2. 3. 3. 2. 4. 3. 2. 3. 4. 5. 5. 5. 5. 5. 5. 5. 5. 5. 5. 5. 5. 5.	5627 4463 ssing TI 76 50 38 ssee had 36 30 22 ss comp 63.0 61.1 59.1 57.2 ss efficie 140.5 135.1 132.0 130.4 erage ya 8.1 7.6 erage ya	Jason DRISKEL Chris ROBISON Ds Rusty Smith Jared Allen Jaquez Johnson intercepted Rusty Smith Jared Allen Graham Wilbert letion pct (minimum 100 Chris ROBISON Jason DRISKEL Graham Wilbert Jeff Van Camp ncy (minimum 100 attem Chris ROBISON Jared Allen Rusty Smith Jason DRISKEL rds/pass (minimum 100 a Chris ROBISON Jared Allen Danny Embick rds/completion (minimum	(462-756-19) (347-551-15) (347-551-15) (347-551-15) (416-704-22) attempts) (347-551-15) (462-756-19) (416-704-22) (311-544-16) pts) (347-551-15) (570-1003-30) (768-1361-36) (462-756-19) attempts) (347-551-15) (570-1003-30) (190-338-15) m 100 attempts)	2014-17 2018-19 2005-09 2001-04 2013-15 2005-09 2001-04 2009-12 2018-19 2001-04 2005-09 2014-17 2006-10 2018-19 2001-04 2001-04 2003-05
4. 5. Pas 1. 2. 3. Pas 1. 2. 3. 4. Pas 1. 2. 3. 4. Pas 1. 2. 3. 4. Pas 1. 2. 3. 4. Pas 1. 2. 3. 4. Pas 1. 2. 3. 4. Pas 1. 2. 3. 4. 2. 3. 2. 3. 2. 3. 2. 3. 2. 3. 3. 2. 3. 3. 3. 3. 2. 3. 3. 3. 3. 3. 3. 4. 3. 3. 3. 3. 3. 4. 3. 3. 3. 4. 3. 3. 4. 3. 3. 4. 3. 3. 4. 3. 3. 4. 3. 4. 3. 5. 5. 5. 5. 5. 5. 5. 5. 5. 5. 5. 5. 5.	5627 4463 ssing TI 76 50 38 ssee had 36 30 22 ss comp 63.0 61.1 59.1 57.2 ss efficie 140.5 135.1 132.0 130.4 erage ya 8.1 7.6 erage ya 14.2	Jason DRISKEL Chris ROBISON Os Rusty Smith Jared Allen Jaquez Johnson intercepted Rusty Smith Jared Allen Graham Wilbert letion pct (minimum 100 Chris ROBISON Jason DRISKEL Graham Wilbert Jeff Van Camp ncy (minimum 100 attem Chris ROBISON Jared Allen Rusty Smith Jason DRISKEL rds/pass (minimum 100 a Chris ROBISON Jared Allen Danny Embick rds/completion (minimum Jared Allen	(462-756-19) (347-551-15) (347-551-15) (347-551-15) (416-704-22) attempts) (347-551-15) (462-756-19) (416-704-22) (311-544-16) pts) (347-551-15) (570-1003-30) (768-1361-36) (462-756-19) ttempts) (347-551-15) (570-1003-30) (190-338-15) m 100 attempts) (570-1003-30)	2014-17 2018-19 2005-09 2001-04 2013-15 2005-09 2001-04 2009-12 2018-19 2014-17 2009-12 2006-10 2018-19 2001-04 2005-09 2014-17 2001-04
4. 5. Pas 1. 2. 3. Pas 1. 2. 3. 4. Pas 1. 2. 3. 4. Pas 1. 2. 3. 4. Pas 1. 2. 3. 4. Pas 1. 2. 3. 4. Pas 1. 2. 3. 4. Pas 1. 2. 3. 4. Pas 1. 2. 3. 2. 3. 2. 3. 2. 3. 2. 3. 3. 3. 2. 3. 3. 3. 3. 3. 3. 3. 3. 3. 3. 3. 3. 3.	5627 4463 ssing TI 76 50 38 ssee had 36 30 22 ss comp 63.0 61.1 59.1 57.2 ss efficie 140.5 135.1 132.0 130.4 erage ya 8.1 7.6 erage ya 14.2 13.5	Jason DRISKEL Chris ROBISON Os Rusty Smith Jared Allen Jaquez Johnson intercepted Rusty Smith Jared Allen Graham Wilbert letion pct (minimum 100 Chris ROBISON Jason DRISKEL Graham Wilbert Jeff Van Camp ncy (minimum 100 attem Chris ROBISON Jared Allen Rusty Smith Jason DRISKEL rds/pass (minimum 100 a Chris ROBISON Jared Allen Danny Embick rds/completion (minimum Jared Allen Danny Embick	(462-756-19) (347-551-15) (347-551-15) (347-551-15) (416-704-22) attempts) (347-551-15) (462-756-19) (416-704-22) (311-544-16) pts) (347-551-15) (570-1003-30) (768-1361-36) (462-756-19) ttempts) (347-551-15) (570-1003-30) (190-338-15) m 100 attempts) (570-1003-30) (63-144-6)	2014-17 2018-19 2005-09 2001-04 2013-15 2005-09 2001-04 2009-12 2018-19 2014-17 2009-12 2006-10 2018-19 2001-04 2005-09 2014-17 2018-19 2001-04 2003-05 2001-04 2001-02
4. 5. Pas 1. 2. 3. Pas 1. 2. 3. 4. Pas 1. 2. 3. 4. Pas 1. 2. 3. 4. Pas 1. 2. 3. 4. Pas 1. 2. 3. 4. Pas 1. 2. 3. 4. Pas 1. 2. 3. 3. Pas 1. 2. 3. 3. Pas 1. 2. 3. 7. 3. 2. 3. 3. 3. 2. 3. 3. 2. 3. 3. 3. 3. 4. 3. 3. 3. 3. 3. 3. 3. 3. 3. 3. 3. 3. 3.	5627 4463 ssing TI 76 50 38 ssee had 36 30 22 ss comp 63.0 61.1 59.1 57.2 ss efficie 140.5 135.1 132.0 130.4 erage ya 8.1 7.6 erage ya 8.1 7.6 erage ya 14.2 13.5 13.5	Jason DRISKEL Chris ROBISON S Rusty Smith Jared Allen Jaquez Johnson intercepted Rusty Smith Jared Allen Graham Wilbert letion pct (ininimum 100 Chris ROBISON Jason DRISKEL Graham Wilbert Jeff Van Camp ncy (minimum 100 attem Chris ROBISON Jared Allen Rusty Smith Jason DRISKEL rds/pass (minimum 100 a Chris ROBISON Jared Allen Danny Embick rds/completion (minimum Jared Allen Garrett Jahn Danny Embick	(462-756-19) (347-551-15) (347-551-15) (347-551-15) (416-704-22) attempts) (347-551-15) (462-756-19) (416-704-22) (311-544-16) pts) (347-551-15) (570-1003-30) (768-1361-36) (462-756-19) ittempts) (347-551-15) (570-1003-30) (190-338-15) m 100 attempts) (570-1003-30) (63-144-6) (190-338-15)	2014-17 2018-19 2005-09 2001-04 2013-15 2005-09 2001-04 2009-12 2014-17 2009-12 2006-10 2018-19 2001-04 2005-09 2014-17 2001-04 2003-05
4. 5. Pas 1. 2. 3. Pas 1. 2. 3. Pas 1. 2. 3. 4. Pas 1. 2. 3. 4. Pas 1. 2. 3. 4. 4. 2. 3. 4. 4. 2. 3. 4. 4. 2. 3. 4. 4. 2. 3. 4. 4. 2. 3. 4. 4. 5. 5. 5. 5. 5. 5. 5. 5. 5. 5. 5. 5. 5.	5627 4463 ssing TI 76 50 38 sses had 36 30 22 ss comp 63.0 61.1 59.1 57.2 ss efficie 140.5 135.1 132.0 130.4 erage ya 14.2 13.5 13.5 13.5 13.2	Jason DRISKEL Chris ROBISON S Rusty Smith Jared Allen Jaquez Johnson intercepted Rusty Smith Jared Allen Graham Wilbert letion pct (ininimum 100 Chris ROBISON Jason DRISKEL Graham Wilbert Jeff Van Camp ncy (minimum 100 attem Chris ROBISON Jared Allen Rusty Smith Jason DRISKEL rds/pass (minimum 100 at Chris ROBISON Jared Allen Danny Embick rds/completion (minimum Jared Allen Garrett Jahn Danny Embick Rusty Smith	(462-756-19) (347-551-15) (347-551-15) (347-551-15) (416-704-22) attempts) (347-551-15) (462-756-19) (416-704-22) (311-544-16) pts) (347-551-15) (570-1003-30) (768-1361-36) (462-756-19) ttempts) (347-551-15) (570-1003-30) (190-338-15) (570-1003-30) (63-144-6) (190-338-15) (768-1361-36)	2014-17 2018-19 2005-09 2001-04 2013-15 2005-09 2001-04 2009-12 2018-19 2014-17 2009-12 2006-10 2018-19 2001-04 2005-09 2014-17 2018-19 2001-04 2003-05 2001-04 2003-05 2005-09
4. 5. Pas 1. 2. 3. Pas 1. 2. 3. Pas 1. 2. 3. 4. Pas 1. 2. 3. 4. Pas 1. 2. 3. 4. Pas 5. 9. 9. 9. 9. 9. 9. 9. 9. 9. 9. 9. 9. 9.	5627 4463 ssing TI 76 50 38 sses had 36 22 ss comp 63.0 61.1 59.1 57.2 ss efficie 140.5 135.1 132.0 130.4 erage ya 8.1 8.1 7.6 erage ya 14.2 13.5 13.5 13.5 13.2 12.9	Jason DRISKEL Chris ROBISON Js Rusty Smith Jared Allen Jaquez Johnson intercepted Rusty Smith Jared Allen Graham Wilbert letion pct (minimum 100 Chris ROBISON Jason DRISKEL Graham Wilbert Jeff Van Camp mcy (minimum 100 attem Chris ROBISON Jared Allen Rusty Smith Jason DRISKEL rds/pass (minimum 100 a Chris ROBISON Jared Allen Danny Embick rds/completion (minimum Jared Allen Garrett Jahn Danny Embick Rusty Smith Chris ROBISON	(462-756-19) (347-551-15) (347-551-15) (347-551-15) (416-704-22) attempts) (347-551-15) (462-756-19) (416-704-22) (311-544-16) pts) (347-551-15) (570-1003-30) (768-1361-36) (462-756-19) attempts) (347-551-15) (570-1003-30) (190-338-15) (570-1003-30) (63-144-6) (190-338-15) (768-1361-36) (347-551-15)	2014-17 2018-19 2005-09 2001-04 2013-15 2005-09 2001-04 2009-12 2014-17 2009-12 2006-10 2018-19 2001-04 2005-09 2014-17 2001-04 2003-05
4. 5. Pas 1. 2. 3. Pas 1. 2. 3. Pas 1. 2. 3. 4. Pas 1. 2. 3. 4. Pas 1. 2. 3. 4. Pas 1. 2. 3. Pas 1. 2. 3. Pas 1. 2. 3. Pas 1. 2. 3. Pas 1. 2. 3. Pas 1. 2. 3. Pas 1. 2. 3. Pas 1. 2. 3. Pas 1. 2. 3. Pas 1. 2. 3. Pas 1. 2. 3. Pas 1. 2. 3. Pas 1. 2. 3. Pas 1. 2. 3. Pas 1. 2. 3. Pas 1. 2. 3. Pas 1. 2. 3. 2. 3. Pas 1. 2. 3. 3. Pas 1. 2. 3. 3. Pas 1. 2. 3. 3. 2. 3. 3. 4. 2. 3. 3. 4. 2. 3. 3. 4. 2. 3. 3. 4. 5. 5. 5. 5. 5. 5. 5. 5. 5. 5. 5. 5. 5.	5627 4463 ssing TI 76 50 38 sses had 36 22 ss comp 63.0 61.1 59.1 57.2 ss efficie 140.5 135.1 132.0 130.4 erage ya 8.1 8.1 7.6 erage ya 13.5 13.5 13.5 13.2 12.9 ssing ya	Jason DRISKEL Chris ROBISON Js Rusty Smith Jared Allen Jaquez Johnson intercepted Rusty Smith Jared Allen Graham Wilbert letion pct (minimum 100 Chris ROBISON Jason DRISKEL Graham Wilbert Jeff Van Camp ncy (minimum 100 attem Chris ROBISON Jared Allen Rusty Smith Jason DRISKEL rds/pass (minimum 100 a Chris ROBISON Jared Allen Danny Embick rds/completion (minimum Jared Allen Garrett Jahn Danny Embick Rusty Smith Danny Embick Rusty Smith Chris ROBISON rds/game (minimum 10 gs	(462-756-19) (347-551-15) (347-551-15) (347-551-15) (416-704-22) attempts) (347-551-15) (462-756-19) (416-704-22) (311-544-16) pts) (347-551-15) (570-1003-30) (768-1361-36) (462-756-19) ttempts) (347-551-15) (570-1003-30) (190-338-15) (570-1003-30) (63-144-6) (190-338-15) (768-1361-36) (347-551-15) ames)	2014-17 2018-19 2005-09 2001-04 2013-15 2005-09 2001-04 2009-12 2018-19 2014-17 2009-12 2006-10 2018-19 2001-04 2005-09 2014-17 2018-19 2001-04 2003-05 2001-04 2001-02 2003-05 2005-09 2018-19
4. 5. Pas 1. 2. 3. Pas 1. 2. 3. Pas 1. 2. 3. 4. Pas 1. 2. 3. 4. Pas 1. 2. 3. 4. Pas 1. 2. 3. Pas 1. 2. 3. Pas 1. 2. 3. Pas 1. 2. 3. Pas 1. 2. 3. Pas 1. 2. 3. Pas 1. 2. 3. Pas 1. 2. 3. Pas 1. 2. 3. Pas 1. 2. 3. Pas 1. 2. 3. Pas 1. 2. 3. Pas 1. 2. 3. Pas 1. 2. 3. Pas 1. 2. 3. Pas 1. 2. 3. Pas 1. 2. 3. Pas 1. 2. 3. 4. Pas 1. 2. 3. 3. Pas 1. 2. 3. 3. Pas 1. 2. 3. 3. 4. 2. 3. 3. 2. 3. 3. 4. 2. 3. 3. 4. 5. 5. 5. 5. 5. 5. 5. 5. 5. 5. 5. 5. 5.	5627 4463 ssing TI 76 50 38 ssees had 36 22 ss comp 63.0 61.1 59.1 57.2 ss efficie 140.5 135.1 132.0 130.4 erage ya 8.1 8.1 7.6 erage ya 14.2 13.5 13.5 13.2 12.9 ssing yau 234.9	Jason DRISKEL Chris ROBISON S Rusty Smith Jared Allen Jaquez Johnson intercepted Rusty Smith Jared Allen Graham Wilbert letion pct (minimum 100 Chris ROBISON Jason DRISKEL Graham Wilbert Jeff Van Camp ncy (minimum 100 attem Chris ROBISON Jared Allen Rusty Smith Jason DRISKEL rds/pass (minimum 100 a Chris ROBISON Jared Allen Danny Embick rds/completion (minimum Jared Allen Garrett Jahn Danny Embick Rusty Smith Chris ROBISON rds/game (minimum 10 gr	(462-756-19) (347-551-15) (347-551-15) (347-551-15) (416-704-22) attempts) (347-551-15) (462-756-19) (416-704-22) (311-544-16) pts) (347-551-15) (570-1003-30) (768-1361-36) (462-756-19) ttempts) (347-551-15) (570-1003-30) (190-338-15) (570-1003-30) (63-144-6) (190-338-15) (768-1361-36) (347-551-15) ames) (19 games)	2014-17 2018-19 2005-09 2001-04 2013-15 2005-09 2001-04 2009-12 2018-19 2014-17 2009-12 2006-10 2018-19 2001-04 2005-09 2014-17 2018-19 2001-04 2003-05 2001-04 2003-05 2005-09 2018-19 2018-19
4. 5. Pas 1. 2. 3. Pas 1. 2. 3. Pas 1. 2. 3. 4. Pas 1. 2. 3. 4. Pas 1. 2. 3. 4. Pas 1. 2. 3. Pas 1. 2. 3. Pas 1. 2. 3. Pas 1. 2. 3. Pas 1. 2. 3. Pas 1. 2. 3. Pas 1. 2. 3. Pas 1. 2. 3. Pas 1. 2. 3. Pas 1. 2. 3. Pas 1. 2. 3. Pas 1. 2. 3. Pas 1. 2. 3. Pas 1. 2. 3. Pas 1. 2. 3. Pas 1. 2. 3. 3. Pas 1. 2. 3. 3. Pas 1. 2. 3. 3. Pas 1. 2. 3. 3. Pas 1. 2. 3. 3. 4. Pas 1. 2. 3. 3. 4. Pas 1. 2. 3. 3. 4. 2. 3. 3. 4. 2. 3. 3. 4. 2. 3. 3. 4. 2. 3. 3. 3. 3. 4. 3. 3. 3. 4. 3. 3. 4. 5. 5. 5. 5. 5. 5. 5. 5. 5. 5. 5. 5. 5.	5627 4463 ssing TI 76 50 38 ssees had 36 22 ss comp 63.0 61.1 59.1 57.2 ss efficie 140.5 135.1 132.0 130.4 erage ya 8.1 8.1 7.6 erage ya 14.2 13.5 13.5 13.2 12.9 ssing yal 234.9 224.7	Jason DRISKEL Chris ROBISON S Rusty Smith Jared Allen Jaquez Johnson intercepted Rusty Smith Jared Allen Graham Wilbert letion pct (ininimum 100 Chris ROBISON Jason DRISKEL Graham Wilbert Jeff Van Camp ncy (minimum 100 attem Chris ROBISON Jared Allen Rusty Smith Jason DRISKEL rds/pass (minimum 100 a Chris ROBISON Jared Allen Danny Embick rds/completion (minimum Jared Allen Garrett Jahn Danny Embick Rusty Smith Chris ROBISON rds/game (minimum 10 gr Chris ROBISON Rusty Smith	(462-756-19) (347-551-15) (347-551-15) (347-551-15) (347-551-15) (462-756-19) (416-704-22) (311-544-16) pts) (347-551-15) (570-1003-30) (768-1361-36) (462-756-19) ttempts) (347-551-15) (570-1003-30) (190-338-15) m 100 attempts) (570-1003-30) (63-144-6) (190-338-15) (768-1361-36) (347-551-15) ames) (19 games) (45 games)	2014-17 2018-19 2005-09 2001-04 2013-15 2005-09 2001-04 2009-12 2009-12 2009-12 2009-12 2009-12 2009-12 2009-12 2009-12 2009-12 2009-12 2009-12 2009-12 2009-12 2009-12 2001-04 2001-04 2001-04 2001-04 2001-02 2003-05 2001-04 2001-02 2003-05 2001-04 2001-04 2001-04 2001-04 2001-04 2005-09 2018-19 2005-09
4. 5. Pas 1. 2. 3. Pas 1. 2. 3. 4. Pas 1. 2. 3. 4. Pas 1. 2. 3. 4. Pas 1. 2. 3. 4. Pas 1. 2. 3. Pas 1. 2. 3. Pas 1. 2. 3. Pas 1. 2. 3. Pas 1. 2. 3. Pas 1. 2. 3. Pas 1. 2. 3. Pas 1. 2. 3. Pas 1. 2. 3. Pas 1. 2. 3. Pas 1. 2. 3. Pas 1. 2. 3. Pas 1. 2. 3. Pas 1. 2. 3. Pas 1. 2. 3. 4. Pas 1. 2. 3. 4. Pas 1. 2. 3. 4. Pas 1. 2. 3. 4. Pas 1. 2. 3. 4. Pas 1. 2. 3. 4. 2. 3. 4. 2. 3. 4. 2. 3. 4. 2. 3. 4. 2. 3. 4. 4. 2. 3. 4. 4. 2. 3. 4. 4. 2. 3. 4. 4. 2. 3. 4. 4. 2. 3. 4. 4. 2. 3. 4. 4. 5. 5. 5. 5. 5. 5. 5. 5. 5. 5. 5. 5. 5.	5627 4463 ssing TI 76 50 38 ssees had 36 22 ss comp 63.0 61.1 59.1 57.2 ss efficie 140.5 135.1 132.0 130.4 erage ya 8.1 8.1 7.6 erage ya 14.2 13.5 13.5 13.5 13.2 12.9 ssing yau 234.9 224.7 177.6	Jason DRISKEL Chris ROBISON Ds Rusty Smith Jared Allen Jaquez Johnson intercepted Rusty Smith Jared Allen Graham Wilbert letion pct (minimum 100 Chris ROBISON Jason DRISKEL Graham Wilbert Jeff Van Camp ncy (minimum 100 attem Chris ROBISON Jared Allen Rusty Smith Jason DRISKEL rds/pass (minimum 100 a Chris ROBISON Jared Allen Danny Embick rds/completion (minimum Jared Allen Garrett Jahn Danny Embick Rusty Smith Chris ROBISON rds/game (minimum 10 g: Chris ROBISON Rusty Smith Jaquez Johnson	(462-756-19) (347-551-15) (347-551-15) (347-551-15) (347-551-15) (462-756-19) (416-704-22) (311-544-16) pts) (347-551-15) (570-1003-30) (768-1361-36) (462-756-19) (ttempts) (347-551-15) (570-1003-30) (190-338-15) m 100 attempts) (570-1003-30) (63-144-6) (190-338-15) (768-1361-36) (347-551-15) ames) (19 games) (45 games) (32 games)	2014-17 2018-19 2005-09 2001-04 2013-15 2005-09 2001-04 2009-12 2009-12 2009-12 2009-12 2009-12 2009-12 2009-12 2009-12 2009-12 2009-12 2009-12 2009-12 2009-12 2009-12 2009-12 2009-12 2001-04 2005-09 2018-19 2005-09 2013-15
4. 5. Pas 1. 2. 3. Pas 1. 2. 3. 4. Pas 1. 2. 3. 4. Pas 1. 2. 3. 4. Pas 1. 2. 3. 4. Pas 1. 2. 3. 4. Pas 1. 2. 3. 4. Pas 1. 2. 3. 4. Pas 1. 2. 3. 4. Pas 1. 2. 3. 4. Pas 1. 2. 3. 3. 4. Pas 1. 2. 3. 4. 2. 3. 4. 2. 3. 4. 2. 3. 4. 2. 3. 4. 4. 2. 3. 4. 4. 2. 3. 4. 4. 2. 3. 4. 4. 2. 3. 4. 4. 2. 3. 4. 4. 2. 3. 4. 4. 2. 3. 4. 4. 2. 3. 4. 4. 2. 3. 4. 4. 2. 3. 4. 4. 2. 3. 4. 4. 2. 3. 4. 4. 2. 3. 4. 4. 2. 3. 4. 4. 2. 3. 4. 4. 2. 3. 4. 4. 2. 3. 4. 4. 5. 5. 5. 5. 5. 5. 5. 5. 5. 5. 5. 5. 5.	5627 4463 ssing TI 76 50 38 ssees had 36 30 22 ss comp 63.0 61.1 59.1 57.2 ss efficie 140.5 135.1 132.0 130.4 erage ya 8.1 7.6 erage ya 8.1 7.6 erage ya 14.2 13.5 13.5 13.5 13.5 13.2 12.9 224.7 177.6 172.8	Jason DRISKEL Chris ROBISON Js Rusty Smith Jared Allen Jaquez Johnson intercepted Rusty Smith Jared Allen Graham Wilbert letion pct (ininimum 100 Chris ROBISON Jason DRISKEL Graham Wilbert Jeff Van Camp ncy (minimum 100 attem Chris ROBISON Jared Allen Rusty Smith Jason DRISKEL rds/pass (minimum 100 a Chris ROBISON Jared Allen Danny Embick rds/completion (minimum Jared Allen Garrett Jahn Danny Embick Rusty Smith Chris ROBISON rds/game (minimum 10 g: Chris ROBISON Rusty Smith Jaquez Johnson Graham Wilbert	(462-756-19) (347-551-15) (347-551-15) (347-551-15) (347-551-15) (462-756-19) (416-704-22) (311-544-16) pts) (347-551-15) (570-1003-30) (768-1361-36) (462-756-19) ttempts) (347-551-15) (570-1003-30) (190-338-15) m 100 attempts) (570-1003-30) (63-144-6) (190-338-15) (768-1361-36) (347-551-15) ames) (19 games) (45 games)	2014-17 2018-19 2005-09 2001-04 2013-15 2005-09 2001-04 2009-12 2009-12 2009-12 2009-12 2009-12 2009-12 2009-12 2009-12 2009-12 2009-12 2009-12 2009-12 2009-12 2009-12 2001-04 2001-04 2001-04 2001-04 2001-02 2003-05 2001-04 2001-02 2003-05 2001-04 2001-04 2001-04 2001-04 2001-04 2005-09 2018-19 2005-09
4. 5. Pas 1. 2. 3. Pas 1. 2. 3. 4. Pas 1. 2. 3. 4. Pas 1. 2. 3. 4. Pas 1. 2. 3. 4. Pas 1. 2. 3. 4. Pas 1. 2. 3. 4. Pas 1. 2. 3. 4. Pas 1. 2. 3. 4. Pas 1. 2. 3. Pas 1. 2. 3. Pas 1. 2. 3. Pas 1. 2. 3. Pas 1. 2. 3. Pas 1. 2. 3. Pas 1. 2. 3. Pas 1. 2. 3. Pas 1. 2. 3. Pas 1. 2. 3. Pas 1. 2. 3. Pas 1. 2. 3. Pas 1. 2. 3. 4. Pas 1. 2. 3. 4. Pas 1. 2. 3. 4. Pas 1. 2. 3. 4. Pas 1. 2. 3. 4. Pas 1. 2. 3. 4. Pas 1. 2. 3. 4. Pas 1. 2. 3. 4. Pas 1. 2. 3. 4. Pas 1. 2. 3. 4. Pas 1. 2. 3. 4. Pas 1. 2. 3. 4. Pas 1. 2. 3. 4. Pas 1. 2. 3. 4. Pas 1. 2. 3. 4. Pas 1. 2. 3. 4. Pas 1. 2. 3. 4. Pas 1. 2. 3. 4. Pas 1. 2. 3. 4. Pas 1. 2. 2. 3. 4. Pas 1. 2. 2. 3. 4. 2. 2. 2. 2. 2. 2. 2. 2. 2. 2. 2. 2. 2.	5627 4463 ssing TI 76 50 38 ssees had 36 30 22 ss comp 63.0 61.1 59.1 57.2 ss efficie 140.5 135.1 132.0 130.4 erage ya 8.1 7.6 erage ya 8.1 7.6 erage ya 14.2 13.5 13.5 13.5 13.2 12.9 ssing yai 234.9 224.7 177.6 172.8 ss recept	Jason DRISKEL Chris ROBISON Js Rusty Smith Jared Allen Jaquez Johnson intercepted Rusty Smith Jared Allen Graham Wilbert letion pct (ininimum 100 Chris ROBISON Jason DRISKEL Graham Wilbert Jeff Van Camp ncy (minimum 100 attem Chris ROBISON Jared Allen Rusty Smith Jason DRISKEL rds/pass (minimum 100 a Chris ROBISON Jared Allen Danny Embick rds/completion (minimum Jared Allen Garrett Jahn Danny Embick Rusty Smith Chris ROBISON rds/game (minimum 10 g: Chris ROBISON Rusty Smith Jaquez Johnson Graham Wilbert tion yards	(462-756-19) (347-551-15) (347-551-15) (347-551-15) (416-704-22) attempts) (347-551-15) (462-756-19) (416-704-22) (311-544-16) pts) (347-551-15) (570-1003-30) (768-1361-36) (462-756-19) attempts) (347-551-15) (570-1003-30) (190-338-15) m 100 attempts) (570-1003-30) (63-144-6) (190-338-15) (768-1361-36) (347-551-15) ames) (19 games) (45 games) (32 games) (25 games)	2014-17 2018-19 2005-09 2001-04 2013-15 2005-09 2001-04 2009-12 2009-12 2006-10 2018-19 2001-04 2005-09 2014-17 2001-04 2005-09 2010-04 2003-05 2005-09 2018-19 2005-09 2013-15 2009-12
4. 5. Pas 1. 2. 3. Pas 1. 2. 3. 4. Pas 1. 2. 3. 4. Pas 1. 2. 3. 4. Pas 1. 2. 3. 4. Pas 1. 2. 3. 4. Pas 1. 2. 3. 4. Pas 1. 2. 3. 4. Pas 1. 2. 3. 4. Pas 1. 2. 3. 4. Pas 1. 2. 3. 3. 4. Pas 1. 2. 3. 4. 2. 3. 4. 2. 3. 4. 2. 3. 4. 2. 3. 4. 4. 2. 3. 4. 4. 2. 3. 4. 4. 2. 3. 4. 4. 2. 3. 4. 4. 2. 3. 4. 4. 2. 3. 4. 4. 5. 5. 5. 5. 5. 5. 5. 5. 5. 5. 5. 5. 5.	5627 4463 ssing TI 76 50 38 ssees had 36 30 22 ss comp 63.0 61.1 59.1 57.2 ss efficie 140.5 135.1 132.0 130.4 erage ya 8.1 7.6 erage ya 8.1 7.6 erage ya 14.2 13.5 13.5 13.5 13.5 13.2 12.9 224.7 177.6 172.8	Jason DRISKEL Chris ROBISON Js Rusty Smith Jared Allen Jaquez Johnson intercepted Rusty Smith Jared Allen Graham Wilbert letion pct (ininimum 100 Chris ROBISON Jason DRISKEL Graham Wilbert Jeff Van Camp ncy (minimum 100 attem Chris ROBISON Jared Allen Rusty Smith Jason DRISKEL rds/pass (minimum 100 a Chris ROBISON Jared Allen Danny Embick rds/completion (minimum Jared Allen Garrett Jahn Danny Embick Rusty Smith Chris ROBISON rds/game (minimum 10 g: Chris ROBISON Rusty Smith Jaquez Johnson Graham Wilbert	(462-756-19) (347-551-15) (347-551-15) (347-551-15) (347-551-15) (462-756-19) (416-704-22) (311-544-16) pts) (347-551-15) (570-1003-30) (768-1361-36) (462-756-19) (ttempts) (347-551-15) (570-1003-30) (190-338-15) m 100 attempts) (570-1003-30) (63-144-6) (190-338-15) (768-1361-36) (347-551-15) ames) (19 games) (45 games) (32 games)	2014-17 2018-19 2005-09 2001-04 2013-15 2005-09 2001-04 2009-12 2009-12 2009-12 2009-12 2009-12 2009-12 2009-12 2009-12 2009-12 2009-12 2009-12 2009-12 2009-12 2009-12 2009-12 2009-12 2001-04 2005-09 2018-19 2005-09 2013-15

3.	2071	Anthony Crissinger-Hill	(136-2071)	2001,03-04
4.		Lester Jean	(146-1992)	2007-10
5.	1885	Jenson Stoshak	(132-1885)	2012-15
Pa	ass recept	ions		
1.	162	Cortez Gent	(162-2491)	2005-09
2.	146	Lester Jean	(146-1992)	2007-10
. 3.		Jason Harmon	(138-1745)	2005-07,09
4.	136 ass recept	Anthony Crissinger-Hill	(136-2071)	2001,03-04
1.		Cortez Gent		2005-09
2.	15	Lester Jean	0.0	2003-09
3.		Anthony Crissinger-Hill		2001,03-04
4.	13	Jason Harmon		2005-07,09
	13	Roosevelt Bynes	0.0	2003-04
		rds/catch (minimum 20 r	eceptions)	
1.	18.91	Roosevelt Bynes	(74-1399)	2003-04
2.		Thomas Parker		001-02,04-05
3. P.		Chris Bonner /game (minimum 10 gam	(93-1591)	2005-09
1.		Jovon DURANTE	(12 games)	2018.
2.	4.86	Anthony Crissinger-Hill	(28 games)	2001,03-04
3.		Daniel McKinney	(23 games)	2012-13
To	otal offen			
1.	9777	Rusty Smith	(1476-9777)	2005-09
2.	7684	Jared Allen	(1264-7684)	2001-04
3.	7258	Jaquez Johnson	(1204-7258)	2013-15
4.	6318	Jason DRISKEL Chris ROBISON	(948-6318)	2014-17
5. TI	4580 Ds respoi		(678-4580)	2018-19
1.	81	Rusty Smith		2005-09
2.		Devin SINGLETARY		2016-18
3.		Jaquez Johnson	······································	2013-15
4.	55	Jared Allen		2001-04
5.	40	Jason DRISKEL		2014-17
		se/game (minimum 10 ga		
1.		Chris ROBISON	(19 games)	2018-19
2. 3.	226.8 217.3	Jaquez Johnson Rusty Smith	(32  games)	2013-15 2005-09
4.	185.8	Jason DRISKEL	(45 games) (34 games)	2003-09
		se/play (minimum 50 play		2011 17
1.		Chris ROBISON	(678-4580)	2018-19
2.	6.68	Malcolm DAVIDSON	(57-381)	2018-19
3.		Jason DRISKEL	(948-6318)	2014-17
4.		Rusty Smith	(1476-9777)	2005-09
	ll purpos	e yards Devin SINGLETARY		2016 10
1. 2.	4971 3838	Alfred Morris		2016-18
3.		Kerrith WHYTE		2007-11 2016-18
		Dilvory Edgecomb		2005,07-08
		e yards/game (minimum	10 games)	,0, 00
1.		Devin SINGLETARY	(38 games)	2016-18
2.		Kerrith WHYTE	(38 games)	2016-18
3. T	97.2	Dilvory Edgecomb	(36 games)	2005,07-08
	otal point		((7 TD)	2016 19
1. 2.	402 336	Devin SINGLETARY Greg I JOSEPH	(67 TD) (165 PAT, 57 FG)	2016-18 2014-17
3.	231	Mark Myers	(102 PAT, 43 FG)	
	ouchdown		(102 1111, 10 1 0,	
1.		Devin SINGLETARY	(66 rush, 1 rcv)	2016-18
2.	31	Alfred Morris	(27 rush, 4 rcv)	2007-11
3.	25	Doug Parker	(21 rush, 4 rcv)	2001,03-04
4.		Charles Pierre	(23 rush, 1 rcv)	2004-08
2. 11	AT kicks 1		(165 170)	2014 17
1.	165	Greg I JOSEPH Mark Myers	(165-170) (102,112)	2014-17
2.	102 99	Mark Myers Warley Leroy	(102-112) (99-106)	2001-04 2005-08
		attempted	(55 100)	2005-00
1.	170	Greg I JOSEPH	(165-170)	2014-17
2:	112	Mark Myers	(102-112)	2001-04
3:		Warley Leroy	(99-106)	2005-08
4.	1	Ross Gornall	(62-70)	2008-10
5.	66	Vladimir RIVAS	(61-66)	2018-19
		Sector and the sector and the		

PAT				
		ct (minimum 10 attem	* · ·	2001 02
1. 2.	100.0 97.1		(13-13) (165-170)	2001-03 2014-17
3.	95.8	Vinny Zaccario	(23-24)	2010-12
4.	93.7	Mitch Anderson	(59-63)	2012-13
5.		Warley Leroy	(99-106)	2005-08
<b>Fie</b>	ld goals 57	made Greg I JOSEPH	(57-82)	2014-17
2.	43	Mark Myers	(43-59)	2014-17
3.	39	Warley Leroy	(39-57)	2005-08
		attempted	· · · · · · · · · · · · · · · · · · ·	
$\frac{1}{2}$	82 59	Greg I JOSEPH	(57-82) (43-59)	2014-17
2. 3.		Mark Myers Warley Leroy	(39-57)	2001-04 2005-08
		oct (minimum 10 atter		2000 00
1.	72.9	Mark Myers	(43-59)	2001-04
2.	69.5		(57-82)	2014-17
3. <b>4.</b>	68.4 66.7	Warley Leroy Vladimir RIVAS	(39-57) ( <b>18-27</b> )	2005-08 2018-19
5.	65.4	Ross Gornall	(17-26)	2018-19
	nt yards		x /	
1.	9127	Mickey Groody	(217-9127)	2007-11
2.	7713	Andy Rosas	(199-7713)	2001-03
3. <b>D</b> ur	7327 nt attem	Dalton Schomp	(163-7327)	2013-16
1.	217	Mickey Groody	(217-9127)	2007-11
2.		Andy Rosas	(199-7713)	2001-03
3.	163	Dalton Schomp	(163-7327)	2013-16
		blocked Mickey Groody	(217-9127)	2007.11
1. 2.	9	Andy Rosas	(199-7713)	2007-11 2001-03
3.	3	Keegan Peterson	(109-4241)	2005-09
		rds/punt (minimum 2		
1.		Dalton Schomp	(163-7327)	2013-16
2. 3.	42.06	Mickey Groody Matt HAYBALL	(217-9127) ( <b>44-1829</b> )	2007-11 2019
	nt retur		(11 1025)	2015
1.	739	Brittney Tellis	(78-739)	2001-04
2.	343	Tavious Polo	(60-343)	2006-10
3. 4.	319 312	Travis Jones Luck Whitehead	(40-319) (20-312)	2009-12 2013-14
_	nt return	A Contract of the second	(20-312)	2013-14
1.	78	Brittney Tellis	(78-739)	2001-04
2.	60	T · DI	((0 242)	
3.		Tavious Polo	(60-343)	2006-10
	40	Travis Jones	(40-319)	2006-10 2009-12
Pur	40 at retur	Travis Jones n TDs		2009-12
	40 at retur	Travis Jones n <b>TDs</b> Casey McGahee		
Pur	40 nt return 1	Travis Jones n TDs		2009-12 2002-06
Pur	40 <b>at retur</b> 1 1 1 1 1	Travis Jones n <b>TDs</b> Casey McGahee Ertywn Henry Brittney Tellis Damian Fortner		2009-12 2002-06 2003 2001-04 2009-13
Pur	40 nt return 1 1 1 1 1 1	Travis Jones n TDs Casey McGahee Ertywn Henry Brittney Tellis Damian Fortner Luck Whitehead		2009-12 2002-06 2003 2001-04 2009-13 2013-14
Pur	40 <b>at retur</b> 1 1 1 1 1	Travis Jones n TDs Casey McGahee Ertywn Henry Brittney Tellis Damian Fortner Luck Whitehead Todd Poitier		2009-12 2002-06 2003 2001-04 2009-13
<b>Pu</b> 1.	40 nt return 1 1 1 1 1 1 1 1 1	Travis Jones n TDs Casey McGahee Ertywn Henry Brittney Tellis Damian Fortner Luck Whitehead	(40-319)	2009-12 2002-06 2003 2001-04 2009-13 2013-14 2001-02
<b>Pur</b> 1. <b>Ave</b> 1.	40 <b>at retur</b> 1 1 1 1 1 1 <b>a</b> <b>b</b> <b>c</b> <b>c</b> <b>c</b> <b>c</b> <b>c</b> <b>c</b> <b>c</b> <b>c</b>	Travis Jones <b>n TDs</b> Casey McGahee Ertywn Henry Brittney Tellis Damian Fortner Luck Whitehead Todd Poitier Tyrone Higgins <b>rds/punt return (minin</b> Lucky Whitehead	(40-319) mum 10 attempts) (20-312)	2009-12 2002-06 2003 2001-04 2009-13 2013-14 2001-02 2001-04 2013-14
<b>Pur</b> 1. <b>Ave</b> 1. 2.	40 at return 1 1 1 1 1 1 1 1 5.60 13.40	Travis Jones <b>n TDs</b> Casey McGahee Ertywn Henry Brittney Tellis Damian Fortner Luck Whitehead Todd Poitier Tyrone Higgins <b>rds/punt return (minin</b> Lucky Whitehead Frantz Simeon	(40-319) mum 10 attempts) (20-312) (15-201)	2009-12 2002-06 2003 2001-04 2009-13 2013-14 2001-02 2001-04 2013-14 2005-06
Pur 1. Ave 1. 2. 3.	40 at return 1 1 1 1 1 1 1 1 1 2 rage ya 15.60 13.40 10.57	Travis Jones <b>n TDs</b> Casey McGahee Ertywn Henry Brittney Tellis Damian Fortner Luck Whitehead Todd Poitier Tyrone Higgins <b>rds/punt return (minin</b> Lucky Whitehead Frantz Simeon Jalen YOUNG	(40-319) mum 10 attempts) (20-312)	2009-12 2002-06 2003 2001-04 2009-13 2013-14 2001-02 2001-04 2013-14
Pur 1. Ave 1. 2. 3.	40 at return 1 1 1 1 1 1 1 1 1 5 60 13.40 10.57 k return	Travis Jones <b>n TDs</b> Casey McGahee Ertywn Henry Brittney Tellis Damian Fortner Luck Whitehead Todd Poitier Tyrone Higgins <b>rds/punt return (minin</b> Lucky Whitehead Frantz Simeon Jalen YOUNG	(40-319) mum 10 attempts) (20-312) (15-201) (14-148)	2009-12 2002-06 2003 2001-04 2009-13 2013-14 2001-02 2001-04 2013-14 2005-06 2015-18
Pur 1. Ave 1. 2. 3. Kic 1. 2.	40 at return 1 1 1 1 1 1 1 1 1 2 rage ya 15.60 13.40 10.57	Travis Jones <b>n TDs</b> Casey McGahee Ertywn Henry Brittney Tellis Damian Fortner Luck Whitehead Todd Poitier Tyrone Higgins <b>rds/punt return (minin</b> Lucky Whitehead Frantz Simeon Jalen YOUNG <b>n yards</b>	(40-319) mum 10 attempts) (20-312) (15-201)	2009-12 2002-06 2003 2001-04 2009-13 2013-14 2001-02 2001-04 2013-14 2005-06
Pur 1. 1. 2. 3. Kic 1. 2. 3.	40 <b>at return</b> 1 1 1 1 1 1 1 1 <b>a</b> 1 5 <b>a</b> 1 5.60 13.40 10.57 <b>k return</b> 2115 1916 1907	Travis Jones <b>n TDs</b> Casey McGahee Ertywn Henry Brittney Tellis Damian Fortner Luck Whitehead Todd Poitier Tyrone Higgins <b>rds/punt return (minin</b> Lucky Whitehead Frantz Simeon Jalen YOUNG <b>yards</b> Kerrith WHYTE Dilvory Edgecomb Willie Floyd	(40-319) <b>mum 10 attempts)</b> (20-312) (15-201) (14-148) (81-2115) (87-1916) (92-1907)	2009-12 2002-06 2003 2001-04 2009-13 2013-14 2001-02 2001-04 2013-14 2005-06 2015-18 2016-18 2005,07-08 2006-11
Pui 1. 1. 2. 3. Kic 1. 2. 3. 4.	40 <b>nt return</b> 1 1 1 1 1 1 1 1 1 1 1 1 1	Travis Jones <b>n TDs</b> Casey McGahee Ertywn Henry Brittney Tellis Damian Fortner Luck Whitehead Todd Poitier Tyrone Higgins <b>rds/punt return (minin</b> Lucky Whitehead Frantz Simeon Jalen YOUNG <b>yards</b> Kerrith WHYTE Dilvory Edgecomb Willie Floyd Anthony Jackson	(40-319) <b>mum 10 attempts)</b> (20-312) (15-201) (14-148) (81-2115) (87-1916) (92-1907) (72-1762)	2009-12 2002-06 2003 2001-04 2009-13 2013-14 2001-02 2001-04 2013-14 2005-06 2015-18 2005,07-08 2006-11 2001-04
Pun 1. 1. 2. 3. Kic 1. 2. 3. 4. 5.	40 at return 1 1 1 1 1 1 1 1 1 1 1 1 1	Travis Jones <b>n TDs</b> Casey McGahee Ertywn Henry Brittney Tellis Damian Fortner Luck Whitehead Todd Poitier Tyrone Higgins <b>rds/punt return (minin</b> Lucky Whitehead Frantz Simeon Jalen YOUNG <b>hyards</b> Kerrith WHYTE Dilvory Edgecomb Willie Floyd Anthony Jackson D'Joun Smith	(40-319) <b>mum 10 attempts)</b> (20-312) (15-201) (14-148) (81-2115) (87-1916) (92-1907)	2009-12 2002-06 2003 2001-04 2009-13 2013-14 2001-02 2001-04 2013-14 2005-06 2015-18 2016-18 2005,07-08 2006-11
Pun 1. 1. 2. 3. Kic 1. 2. 3. 4. 5.	40 <b>nt return</b> 1 1 1 1 1 1 1 1 1 1 1 1 1	Travis Jones <b>n TDs</b> Casey McGahee Ertywn Henry Brittney Tellis Damian Fortner Luck Whitehead Todd Poitier Tyrone Higgins <b>rds/punt return (mini</b> Lucky Whitehead Frantz Simeon Jalen YOUNG <b>n yards</b> Kerrith WHYTE Dilvory Edgecomb Willie Floyd Anthony Jackson D'Joun Smith 18 Willie Floyd	(40-319) <b>mum 10 attempts)</b> (20-312) (15-201) (14-148) (81-2115) (87-1916) (92-1907) (72-1762)	2009-12 2002-06 2003 2001-04 2009-13 2013-14 2001-02 2001-04 2013-14 2005-06 2015-18 2005,07-08 2006-11 2001-04
Pun 1. 1. 2. 3. Kic 1. 2. 3. 4. 5. Kic 1. 2. 3.	40 at return 1 1 1 1 1 1 1 1 1 1 1 1 1	Travis Jones <b>n TDs</b> Casey McGahee Ertywn Henry Brittney Tellis Damian Fortner Luck Whitehead Todd Poitier Tyrone Higgins <b>rds/punt return (mini</b> Lucky Whitehead Frantz Simeon Jalen YOUNG <b>1 yards</b> Kerrith WHYTE Dilvory Edgecomb Willie Floyd Anthony Jackson D'Joun Smith <b>15</b> Willie Floyd Dilvory Edgecomb	(40-319) <b>mum 10 attempts)</b> (20-312) (15-201) (14-148) (81-2115) (87-1916) (92-1907) (72-1762) (51-1165) (92-1907) (87-1916)	2009-12 2002-06 2003 2001-04 2009-13 2013-14 2001-02 2001-04 2013-14 2005-06 2015-18 2005,07-08 2006-11 2001-04 2011-14
Pun 1. 1. 2. 3. Kicc 1. 2. 3. 4. 5. Kicc 1. 2. 3. 3. 4. 5. Kicc 1. 2. 3. 3.	40 nt return 1 1 1 1 1 1 1 1 1 1 1 1 1	Travis Jones <b>n TDs</b> Casey McGahee Ertywn Henry Brittney Tellis Damian Fortner Luck Whitehead Todd Poitier Tyrone Higgins <b>rds/punt return (mini</b> Lucky Whitehead Frantz Simeon Jalen YOUNG <b>n yards</b> Kerrith WHYTE Dilvory Edgecomb Willie Floyd Dilvory Edgecomb Kerrith WHYTE	(40-319) <b>mum 10 attempts)</b> (20-312) (15-201) (14-148) (81-2115) (87-1916) (92-1907) (72-1762) (51-1165) (92-1907) (87-1916) (81-2115)	2009-12 2002-06 2003 2001-04 2009-13 2013-14 2001-02 2001-04 2013-14 2005-06 2015-18 2005-07-08 2006-11 2001-04 2011-14 2005,07-08 2006-11 2005,07-08 2016-18
Pun 1. 1. 2. 3. Kicc 1. 2. 3. 4. 5. Kicc 1. 2. 3. 4. 5. Kicc 1. 2. 3. 4. 5. 4.	40 nt return 1 1 1 1 1 1 1 1 1 1 1 1 1	Travis Jones <b>n TDs</b> Casey McGahee Ertywn Henry Brittney Tellis Damian Fortner Luck Whitehead Todd Poitier Tyrone Higgins <b>rds/punt return (minin</b> Lucky Whitehead Frantz Simeon Jalen YOUNG <b>n yards</b> Kerrith WHYTE Dilvory Edgecomb Willie Floyd Anthony Jackson D'Joun Smith <b>1s</b> Willie Floyd Dilvory Edgecomb Kerrith WHYTE Anthony Jackson	(40-319) <b>mum 10 attempts)</b> (20-312) (15-201) (14-148) (81-2115) (87-1916) (92-1907) (72-1762) (51-1165) (92-1907) (87-1916)	2009-12 2002-06 2003 2001-04 2009-13 2013-14 2001-02 2001-04 2013-14 2005-06 2015-18 2005,07-08 2006-11 2001-04 2011-14
Pun 1. 1. 2. 3. Kicc 1. 2. 3. 4. 5. Kicc 1. 2. 3. 4. 5. Kicc 1. 2. 3. 4. 5. 4.	40 nt return 1 1 1 1 1 1 1 1 1 1 1 1 1	Travis Jones <b>n TDs</b> Casey McGahee Ertywn Henry Brittney Tellis Damian Fortner Luck Whitehead Todd Poitier Tyrone Higgins <b>rds/punt return (minin</b> Lucky Whitehead Frantz Simeon Jalen YOUNG <b>n yards</b> Kerrith WHYTE Dilvory Edgecomb Willie Floyd Anthony Jackson D'Joun Smith <b>1s</b> Willie Floyd Dilvory Edgecomb Kerrith WHYTE Anthony Jackson	(40-319) <b>mum 10 attempts)</b> (20-312) (15-201) (14-148) (81-2115) (87-1916) (92-1907) (72-1762) (51-1165) (92-1907) (87-1916) (81-2115)	2009-12 2002-06 2003 2001-04 2009-13 2013-14 2001-02 2001-04 2013-14 2005-06 2015-18 2005-07-08 2006-11 2001-04 2011-14 2005,07-08 2016-18 2005,07-08 2016-18 2001-04
Pun 1. 1. Avec 1. 2. 3. Kicc 1. 2. 3. 4. Kicc 1. 2. 3. 4. Kicc 1. 2. 3. 4. Kicc 1. 2. 3. 4. Kicc 1. 2. 3. 4. Kicc 1. 2. 3. 4. Kicc 1. 2. 3. 4. Kicc 1. 3. 4. Kicc 1. A. A. Kicc 1. A. A. Kicc 1. A. A. Kicc 1. A. A. Kicc 1. A. A. Kicc 1. A. A. Kicc 1. A. A. Kicc 1. A. A. Kicc 1. A. A. A. A. A. A. A. A. A. A	40 at return 1 1 1 1 1 1 1 1 1 1 1 1 1	Travis Jones <b>n TDs</b> Casey McGahee Ertywn Henry Brittney Tellis Damian Fortner Luck Whitehead Todd Poitier Tyrone Higgins <b>rds/punt return (minin</b> Lucky Whitehead Frantz Simeon Jalen YOUNG <b>n yards</b> Kerrith WHYTE Dilvory Edgecomb Willie Floyd Anthony Jackson D'Joun Smith Is Willie Floyd Dilvory Edgecomb Kerrith WHYTE Anthony Jackson TDs	(40-319) <b>mum 10 attempts)</b> (20-312) (15-201) (14-148) (81-2115) (87-1916) (92-1907) (72-1762) (51-1165) (92-1907) (87-1916) (81-2115) (72-1762)	2009-12 2002-06 2003 2001-04 2009-13 2013-14 2001-02 2001-04 2013-14 2005-06 2015-18 2005-07-08 2006-11 2001-04 2011-14 2005,07-08 2006-11 2005,07-08 2016-18
Pun 1. 1. 2. 3. Kicc 1. 2. 3. 4. 5. Kicc 1. 2. 3. 4. Kicc 1. 2. 3. 4. Kicc 1. 2. 3. 4. 5. Kicc 1. 2. 3. 4. 5. 5. 8. 8. 8. 8. 8. 8. 8. 8. 8. 8. 8. 8. 8.	40 at return 1 1 1 1 1 1 1 1 1 1 1 1 1	Travis Jones <b>n TDs</b> Casey McGahee Ertywn Henry Brittney Tellis Damian Fortner Luck Whitehead Todd Poitier Tyrone Higgins <b>rds/punt return (minin</b> Lucky Whitehead Frantz Simeon Jalen YOUNG <b>n yards</b> Kerrith WHYTE Dilvory Edgecomb Willie Floyd Anthony Jackson D'Joun Smith Is Willie Floyd Dilvory Edgecomb Kerrith WHYTE Anthony Jackson <b>n TDs</b> Kerrith WHYTE <b>rds/kick return (minin</b> Kerrith WHYTE	(40-319) mum 10 attempts) (20-312) (15-201) (14-148) (81-2115) (87-1916) (92-1907) (72-1762) (51-1165) (92-1907) (87-1916) (81-2115) (72-1762) mum 10 attempts) (81-2115)	2009-12 2002-06 2003 2001-04 2009-13 2013-14 2001-02 2001-04 2013-14 2005-06 2015-18 2005-06 2015-18 2005-07-08 2006-11 2005,07-08 2016-18 2001-04 2016-18 2016-18
Pun 1. 1. Avec 1. 2. 3. Kicc 1. 2. 3. Kicc 1. 2. 3. Kicc 1. 2. 3. Kicc 1. 2. 3. Kicc 1. 2. 3. Kicc 1. 2. 3. Kicc 1. 2. 3. Kicc 1. 2. 3. Kicc 1. 2. 3. Kicc 1. 2. 3. Kicc 1. 2. 3. Kicc 1. 2. 3. Kicc 1. 2. 3. Kicc 1. 2. 3. Kicc 1. 2. 3. Kicc 1. 2. 3. Kicc 1. 2. 3. 4. Kicc 1. 2. 3. 4. Kicc 1. 2. 3. 4. Kicc 1. 2. 3. 4. Kicc 1. 2. 3. 4. Kicc 1. 2. 3. 4. Kicc 1. 2. 3. 4. Kicc 1. 2. 3. 4. Kicc 1. 2. 3. 4. Kicc 1. 2. 3. 4. Kicc 1. 2. 3. 4. Kicc 1. 2. 3. 4. Kicc 1. 2. 3. 4. Kicc 1. 2. 3. 4. Kicc 1. 2. 3. 4. Kicc 1. 2. 4. Kicc 1. 2. 4. Kicc 1. Avec 1. Av	40 at return 1 1 1 1 1 1 at 1 1 1 at 1 1 at 1 1 at 1 1 at 1 1 at 1 1 at 1 1 at 1 1 at 1 1 at 1 at	Travis Jones <b>n TDs</b> Casey McGahee Ertywn Henry Brittney Tellis Damian Fortner Luck Whitehead Todd Poitier Tyrone Higgins <b>rds/punt return (minin</b> Lucky Whitehead Frantz Simeon Jalen YOUNG <b>n yards</b> Kerrith WHYTE Dilvory Edgecomb Willie Floyd Dilvory Edgecomb Kerrith WHYTE Anthony Jackson <b>D'Joun Smith</b> <b>15</b> Willie Floyd Dilvory Edgecomb Kerrith WHYTE Anthony Jackson <b>TDs</b> Kerrith WHYTE Kerrith WHYTE Anthony Jackson	(40-319) mum 10 attempts) (20-312) (15-201) (14-148) (81-2115) (87-1916) (92-1907) (72-1762) (51-1165) (92-1907) (87-1916) (81-2115) (72-1762) mum 10 attempts) (81-2115) (72-1762)	2009-12 2002-06 2003 2001-04 2009-13 2013-14 2001-02 2001-04 2013-14 2005-06 2015-18 2005-07-08 2006-11 2001-04 2011-14 2005,07-08 2016-18 2001-04 2016-18 2016-18 2016-18 2016-18
Pun 1. Avec 1. 2. 3. Kic 1. Avec 1.	40 at return 1 1 1 1 1 1 arage ya 15.60 13.40 10.57 k return 2115 1916 1907 1762 1165 k return 92 87 81 72 k return 2 erage ya 26.11 24.47 23.96	Travis Jones <b>n TDs</b> Casey McGahee Ertywn Henry Brittney Tellis Damian Fortner Luck Whitehead Todd Poitier Tyrone Higgins <b>rds/punt return (mini</b> Lucky Whitehead Frantz Simeon Jalen YOUNG <b>n yards</b> Kerrith WHYTE Dilvory Edgecomb Willie Floyd Anthony Jackson D'Joun Smith <b>1s</b> Willie Floyd Dilvory Edgecomb Kerrith WHYTE Anthony Jackson <b>tDs</b> Kerrith WHYTE Kerrith WHYTE Anthony Jackson <b>tDs</b> Kerrith WHYTE Anthony Jackson <b>tDs</b> Kerrith WHYTE Anthony Jackson Lucky Whitehead	(40-319) mum 10 attempts) (20-312) (15-201) (14-148) (81-2115) (87-1916) (92-1907) (72-1762) (51-1165) (92-1907) (87-1916) (81-2115) (72-1762) (81-2115) (72-1762) (23-551)	2009-12 2002-06 2003 2001-04 2009-13 2013-14 2001-02 2001-04 2013-14 2005-06 2015-18 2005,07-08 2005,07-08 2006-11 2005,07-08 2016-18 2001-04 2016-18 2001-04 2016-18 2001-04 2013-14
Pun 1. 1. Avec 1. 2. 3. Kicc 1. 2. 3. Kicc 1. 2. 3. Kicc 1. 2. 3. Kicc 1. 2. 3. Kicc 1. 2. 3. Kicc 1. 2. 3. Kicc 1. 2. 3. Kicc 1. 2. 3. Kicc 1. 2. 3. Kicc 1. 2. 3. Kicc 1. 2. 3. Kicc 1. 2. 3. Kicc 1. 2. 3. Kicc 1. 2. 3. Kicc 1. 2. 3. Kicc 1. 2. 3. Kicc 1. 2. 3. 4. Kicc 1. 2. 3. 4. Kicc 1. 2. 3. 4. Kicc 1. 2. 3. 4. Kicc 1. 2. 3. 4. Kicc 1. 2. 3. 4. Kicc 1. 2. 3. 4. Kicc 1. 2. 3. 4. Kicc 1. 2. 3. 4. Kicc 1. 2. 3. 4. Kicc 1. 2. 3. 4. Kicc 1. 2. 3. 4. Kicc 1. 2. 3. 4. Kicc 1. 2. 3. 4. Kicc 1. 2. 3. 4. Kicc 1. 2. 4. Kicc 1. 2. 4. Kicc 1. Avec 1. Av	40 at return 1 1 1 1 1 1 at 1 1 1 at 1 1 at 1 1 at 1 1 at 1 1 at 1 1 at 1 1 at 1 1 at 1 1 at 1 at	Travis Jones <b>n TDs</b> Casey McGahee Ertywn Henry Brittney Tellis Damian Fortner Luck Whitehead Todd Poitier Tyrone Higgins <b>rds/punt return (minin</b> Lucky Whitehead Frantz Simeon Jalen YOUNG <b>n yards</b> Kerrith WHYTE Dilvory Edgecomb Willie Floyd Dilvory Edgecomb Kerrith WHYTE Anthony Jackson <b>D'Joun Smith</b> <b>15</b> Willie Floyd Dilvory Edgecomb Kerrith WHYTE Anthony Jackson <b>TDs</b> Kerrith WHYTE Kerrith WHYTE Anthony Jackson	(40-319) mum 10 attempts) (20-312) (15-201) (14-148) (81-2115) (87-1916) (92-1907) (72-1762) (51-1165) (92-1907) (87-1916) (81-2115) (72-1762) mum 10 attempts) (81-2115) (72-1762)	2009-12 2002-06 2003 2001-04 2009-13 2013-14 2001-02 2001-04 2013-14 2005-06 2015-18 2005-07-08 2006-11 2001-04 2011-14 2005,07-08 2016-18 2001-04 2016-18 2016-18 2016-18 2016-18

				at the state
Inter	ception	n return yards		
	386	Willie Hughley	(15-386)	2002-05
2. 2	235	Corey Small	(13-235)	2004-08
	229	Jalen YOUNG	(13-229)	2015-18
	178	Ocie ROSE	(8-178)	2015-18
	ception		(15 000)	0000.05
		Willie Hughley	(15-386)	2002-05
	13	Corey Small	(13-235)	2004-08
	13	Jalen YOUNG	(13-229)	2015-18
	11	Tavious Polo	(11-47)	2006-10
	3	n return TDs Willie Hughley		2002-05
	2	Corey Small		2002-03
	2	D'Joun Smith		2011-14
	2	Ocie ROSE		2015-18
	2	Kris Bartels	and the second second	2004-07
		ırn yards		
	107	Taurian Osborne	(1-107)	2001-02
2. 4	49	Johnnie Sloan	(2-49)	2001-04
3. 3	34	Michael. Hancock	(1-34)	2005-08
Fumb	ole retu	irns	and a straight of	
1. 2	2	Johnnie Sloan	(2-49)	2001-04
	2	Lee Pasick	(2-22)	2001-03
	2	Rashad SMITH	(2-11)	2016-19
4.	1	16 Xs including	(	
<b>F</b> 1	· · ·	Chris TOOLEY	(1-14)	2016-19
		Irn TDs		2002 02
	1	Quentin Swain Johnnie Sloan		2002-03 2001-04
	1	Lee Pasick		2001-04
	1	Cory Henry		2010-13
	1	Taurian Osborne		2001-02
	1	Ocie ROSE		2015-18
	1	Chris TOOLEY		2016-19
- 1	1	Keith Reaser		2010-13
Total	tackle	s		
1: 3	397	Azeez AL-SHAAIR	(201-196)	2015-18
	346	Frantz Joseph	(183-163)	2006-08
	344	Andrae Kirk	(157-187)	2011-14
	305	Jalen YOUNG	(180-125)	2015-18
.5. 2	297-	Marcus Bartels	(156-141)	2008-11
			(150 111)	2000 11
Unas	sisted t	ackles		
Unas 1.	sisted t 201	ackles Azeez AL-SHAAIR	(201-196)	2015-18
Unas 1. 2 2. 1	sisted 1 201 183	ackles Azeez AL-SHAAIR Frantz Joseph	(201-196) (183-163)	2015-18 2006-08
Unas 1. 2 2. 1 3. 1	sisted 1 201 183 180	a <b>ckles</b> Azeez AL-SHAAIR Frantz Joseph Jalen YOUNG	(201-196) (183-163) (180-125)	2015-18 2006-08 2015-18
Unas 1. 2 2. 1 3. 1 4. 1	sisted 1 201 183 180 176	ackles Azeez AL-SHAAIR Frantz Joseph Jalen YOUNG Corey Small	(201-196) (183-163) (180-125) (176-62)	2015-18 2006-08 2015-18 2004-08
Unas 1. 2 2. 1 3. 1 4. 1 5. 1	sisted 1 201 183 180 176 170	ackles Azeez AL-SHAAIR Frantz Joseph Jalen YOUNG Corey Small Chris Laskowski	(201-196) (183-163) (180-125)	2015-18 2006-08 2015-18
Unas 1. 2 2. 1 3. 1 4. 1 5. 1 Assis	sisted 1 201 183 180 176	ackles Azeez AL-SHAAIR Frantz Joseph Jalen YOUNG Corey Small Chris Laskowski kles	(201-196) (183-163) (180-125) (176-62) (170-125)	2015-18 2006-08 2015-18 2004-08 2001-04
Unas 1. 2 2. 1 3. 1 4. 1 5. 1 Assis 1. 1	sisted 1 201 183 180 176 170 ted tac	ackles Azeez AL-SHAAIR Frantz Joseph Jalen YOUNG Corey Small Chris Laskowski	(201-196) (183-163) (180-125) (176-62)	2015-18 2006-08 2015-18 2004-08
Unas 1. 2 2. 1 3. 1 4. 1 5. 1 Assis 1. 1 2. 1	sisted 1 201 183 180 176 170 ted tac 196	ackles Azeez AL-SHAAIR Frantz Joseph Jalen YOUNG Corey Small Chris Laskowski kles Azeez AL-SHAAIR Andrae Kirk Frantz Joseph	(201-196) (183-163) (180-125) (176-62) (170-125) (201-196)	2015-18 2006-08 2015-18 2004-08 2001-04 2015-18
Unas: 1. 2 2. 1 3. 1 4. 1 5. 1 Assis: 1. 1 2. 1 3. 1 4. 1 5.	sisted 1 201 183 180 176 170 ted tac 196 187 163 141	ackles Azeez AL-SHAAIR Frantz Joseph Jalen YOUNG Corey Small Chris Laskowski kles Azeez AL-SHAAIR Andrae Kirk Frantz Joseph Marcus Bartels	(201-196) (183-163) (180-125) (176-62) (170-125) (201-196) (157-187) (183-163) (156-141)	2015-18 2006-08 2015-18 2004-08 2001-04 2015-18 2011-14
Unas: 1. 2 2. 1 3. 1 4. 1 5. 1 Assis: 1. 1 2. 3 4. 1 5. 4 4. 1 5. 4 5. 5 5. 4 5. 5 5. 5 5.5	sisted 1 201 183 180 176 170 ted tac 196 187 163 141 131	ackles Azeez AL-SHAAIR Frantz Joseph Jalen YOUNG Corey Small Chris Laskowski kles Azeez AL-SHAAIR Andrae Kirk Frantz Joseph Marcus Bartels Rashad SMITH	(201-196) (183-163) (180-125) (176-62) (170-125) (201-196) (157-187) (183-163)	2015-18 2006-08 2015-18 2004-08 2001-04 2015-18 2011-14 2006-08
Unas: 1. 2 2. 1 3. 4 4. 1 5. 1 Assis: 1. 1 2. 3 4. 1 5. 4 4. 1 5. 4 4. 1 5. 4 5. 4 5.5	sisted 1 201 183 180 176 170 ted tac 196 187 163 141 131 les for 1	ackles Azeez AL-SHAAIR Frantz Joseph Jalen YOUNG Corey Small Chris Laskowski kles Azeez AL-SHAAIR Andrae Kirk Frantz Joseph Marcus Bartels Rashad SMITH oss	(201-196) (183-163) (180-125) (176-62) (170-125) (201-196) (157-187) (183-163) (156-141) (125-131)	2015-18 2006-08 2015-18 2001-04 2015-18 2011-14 2006-08 2008-11 <b>2016-19</b>
Unas: 1. 2. 2. 1 3. 1 4. 1 5. 1 Assis: 1. 1 2. 1 3. 1 4. 1 5. 1 <b>Assis:</b> 1. 1 <b>Carter State</b> <b>Carter State}</b> <b>Carter State}</b> <b>Carter State}</b> <b>Carter State </b>	sisted 1 201 183 180 176 170 ted tac 196 187 163 141 131 les for 1 42.5	ackles Azeez AL-SHAAIR Frantz Joseph Jalen YOUNG Corey Small Chris Laskowski kles Azeez AL-SHAAIR Andrae Kirk Frantz Joseph Marcus Bartels Rashad SMITH oss Trey Hendrickson	(201-196) (183-163) (180-125) (176-62) (170-125) (201-196) (157-187) (183-163) (156-141) (125-131) (34-17/222)	2015-18 2006-08 2015-18 2001-04 2015-18 2011-14 2006-08 2008-11 <b>2016-19</b> 2013-16
Unas: 1. 2. 2. 1 3. 4. 5. 4. 5. 1 Assis: 1. 1 2. 1 3. 4. 5. 1 4. 5. 1. 1 5. 1 <b>Assis:</b> 1. 1 2. 1 <b>Assis:</b> 1. 1 2. 1 <b>Assis:</b> 1. 1 2. 1 <b>Assis:</b> 1. 1 2. 1 <b>Assis:</b> 1. 1 2. 1 <b>Assis:</b> 2. 1 <b>Assis:</b> <b>Assis:</b> <b>Assis:</b> <b>Assis:</b> <b>Assis:</b> <b>Assis:</b> <b>Assis:</b> <b>Assis:</b> <b>Assis:</b> <b>Assis:</b> <b>Assis:</b> <b>Assis:</b> <b>Assis:</b> <b>Assis:</b> <b>Assis:</b> <b>Assis:</b> <b>Assis:</b> <b>Assis:</b> <b>Assis:</b> <b>Assis:</b> <b>Assis:</b> <b>Assis:</b> <b>Assis:</b> <b>Assis:</b> <b>Assis:</b> <b>Assis:</b> <b>Assis:</b> <b>Assis:</b> <b>Assis:</b> <b>Assis:</b> <b>Assis:</b> <b>Assis:</b> <b>Assis:</b> <b>Assis:</b> <b>Assis:</b> <b>Assis:</b> <b>Assis:</b> <b>Assis:</b> <b>Assis:</b> <b>Assis:</b> <b>Assis:</b> <b>Assis:</b> <b>Assis:</b> <b>Assis:</b> <b>Assis:</b> <b>Assis:</b> <b>Assis:</b> <b>Assis:</b> <b>Assis:</b> <b>Assis:</b> <b>Assis:</b> <b>Assis:</b> <b>Assis:</b> <b>Assis:</b> <b>Assis:</b> <b>Assis:</b> <b>Assis:</b> <b>Assis:</b> <b>Assis:</b> <b>Assis:</b> <b>Assis:</b> <b>Assis:</b> <b>Assis:</b> <b>Assis:</b> <b>Assis:</b> <b>Assis:</b> <b>Assis:</b> <b>Assis:</b> <b>Assis:</b> <b>Assis:</b> <b>Assis:</b> <b>Assis:</b> <b>Assis:</b> <b>Assis:</b> <b>Assis:</b> <b>Assis:</b> <b>Assis:</b> <b>Assis:</b> <b>Assis:</b> <b>Assis:</b> <b>Assis:</b> <b>Assis:</b> <b>Assis:</b> <b>Assis:</b> <b>Assis:</b> <b>Assis:</b> <b>Assis:</b> <b>Assis:</b> <b>Assis:</b> <b>Assis:</b> <b>Assis:</b> <b>Assis:</b> <b>Assis:</b> <b>Assis:</b> <b>Assis:</b> <b>Assis:</b> <b>Assis:</b> <b>Assis:</b> <b>Assis:</b> <b>Assis:</b> <b>Assis:</b> <b>Assis:</b> <b>Assis:</b> <b>Assis:</b> <b>Assis:</b> <b>Assis:</b> <b>Assis:</b> <b>Assis:</b> <b>Assis:</b> <b>Assis:</b> <b>Assis:</b> <b>Assis:</b> <b>Assis:</b> <b>Assis:</b> <b>Assis:</b> <b>Assis:</b> <b>Assis:</b> <b>Assis:</b> <b>Assis:</b> <b>Assis:</b> <b>Ass</b>	sisted 1 201 183 180 176 170 ted tac 196 187 163 141 131 les for 1 42.5 32.5	ackles Azeez AL-SHAAIR Frantz Joseph Jalen YOUNG Corey Small Chris Laskowski kles Azeez AL-SHAAIR Andrae Kirk Frantz Joseph Marcus Bartels Rashad SMITH oss Trey Hendrickson Azeez AL-SHAAIR	(201-196) (183-163) (180-125) (176-62) (170-125) (201-196) (157-187) (183-163) (156-141) (125-131) (34-17/222) (22-21/128)	2015-18 2006-08 2015-18 2001-04 2015-18 2011-14 2006-08 2008-11 <b>2016-19</b> 2013-16 2015-18
Unas: 1. 2. 2. 1 3. 1 4. 1 5. 1 Assis: 1. 1 2. 1 3. 1 4. 1 5. 1 <b>Assis:</b> 1. 1 <b>Constant</b> 4. 1 5. 1 <b>Constant</b> 4. 1 5. 1 <b>Constant</b> 5. 1 <b>Constant}</b> 5. 1 <b>Constant</b> 5. 1 <b>Constant</b> 5. 1 <b>Constant</b> <b>Constant</b> <b>Constant</b> <b>Constant</b> <b>Constant</b> <b>Constant</b> <b>Constant</b> <b>Constant</b> <b>Constant</b> <b>Constant</b> <b>Constant</b> <b>Constant</b> <b>Constant</b> <b>Constant</b> <b>Constant</b> <b>Constant</b> <b>Constant</b> <b>Constant</b> <b>Constant</b> <b>Constant</b> <b>Constant</b> <b>Constant</b> <b>Constant</b> <b>Constant</b> <b>Constant</b> <b>Constant</b> <b>Constant</b> <b>Constant</b> <b>Constant</b> <b>Constant</b> <b>Constant</b> <b>Constant</b> <b>Constant</b> <b>Constant</b> <b>Constant</b> <b>Constant</b> <b>Constant</b> <b>Constant</b> <b>Constant</b>	sisted 1 201 183 180 176 170 <b>ted tac</b> 187 163 141 <b>131</b> les for 1 42.5 32.5 30.5	ackles Azeez AL-SHAAIR Frantz Joseph Jalen YOUNG Corey Small Chris Laskowski kles Azeez AL-SHAAIR Andrae Kirk Frantz Joseph Marcus Bartels <b>Rashad SMITH</b> oss Trey Hendrickson Azeez AL-SHAAIR Randell Johnson	(201-196) (183-163) (180-125) (176-62) (170-125) (201-196) (157-187) (183-163) (156-141) (125-131) (34-17/222) (22-21/128) (26-9/112)	2015-18 2006-08 2015-18 2001-04 2015-18 2011-14 2006-08 2008-11 <b>2016-19</b> 2013-16 2015-18 2010-13
Unas: 1. 2. 2. 1 3. 1 4. 1 5. 1 Assis: 1. 1 2. 1 3. 1 4. 1 5. 1 <b>Assis:</b> 1. 1 <b>Carter State</b> <b>Carter State}</b> <b>Carter State}</b> <b>Carter State}</b> <b>Carter State}</b>	sisted 1 201 183 180 176 170 <b>ted tac</b> 187 163 141 <b>131</b> 42.5 32.5 30.5 30.5	ackles Azeez AL-SHAAIR Frantz Joseph Jalen YOUNG Corey Small Chris Laskowski kles Azeez AL-SHAAIR Andrae Kirk Frantz Joseph Marcus Bartels <b>Rashad SMITH</b> oss Trey Hendrickson Azeez AL-SHAAIR Randell Johnson Johnnie Sloan	(201-196) (183-163) (180-125) (176-62) (170-125) (201-196) (157-187) (183-163) (156-141) (125-131) (34-17/222) (22-21/128) (26-9/112) (21-19/106)	2015-18 2006-08 2015-18 2004-08 2001-04 2015-18 2015-18 2006-08 2008-11 <b>2016-19</b> 2013-16 2015-18 2010-13 2001-04
Unas: 1. 2. 2. 1 3. 1 4. 1 5. 1 Assis: 1. 1 2. 1 3. 1 4. 1 5. 1 Tackd 1. 2 5. 3 5. 3 5. 3 5. 3 5. 3 5. 4 5. 5. 4 5. 5. 4 5. 5. 5. 5. 5. 5. 5. 5. 5. 5. 5. 5. 5. 5	sisted 1 201 183 180 176 170 <b>ted tac</b> 187 163 141 <b>131</b> les for 1 42,5 32,5 30,5 30,5 30,0	ackles Azeez AL-SHAAIR Frantz Joseph Jalen YOUNG Corey Small Chris Laskowski kles Azeez AL-SHAAIR Andrae Kirk Frantz Joseph Marcus Bartels <b>Rashad SMITH</b> oss Trey Hendrickson Azeez AL-SHAAIR Randell Johnson Johnnie Sloan Chris Laskowski	(201-196) (183-163) (180-125) (176-62) (170-125) (201-196) (157-187) (183-163) (156-141) (125-131) (34-17/222) (22-21/128) (26-9/112)	2015-18 2006-08 2015-18 2001-04 2015-18 2011-14 2006-08 2008-11 <b>2016-19</b> 2013-16 2015-18 2010-13
Unass 1. 2. 2. 1 3. 1 4. 1 5. 1 Assiss 1. 1 2. 1 3. 1 4. 1 5. 1 Tack 1. 2 5. 3 Tack 2. 3 5. 3 Yards	sisted 1 201 183 180 176 170 ted tac 196 187 163 141 131 les for 1 42.5 30.5 30.5 30.0 s from	ackles Azeez AL-SHAAIR Frantz Joseph Jalen YOUNG Corey Small Chris Laskowski kles Azeez AL-SHAAIR Andrae Kirk Frantz Joseph Marcus Bartels <b>Rashad SMITH</b> oss Trey Hendrickson Azeez AL-SHAAIR Randell Johnson Johnnie Sloan Chris Laskowski tackles for Joss	(201-196) (183-163) (180-125) (176-62) (170-125) (201-196) (157-187) (183-163) (156-141) (125-131) (34-17/222) (22-21/128) (26-9/112) (21-19/106) (26-8/117)	2015-18 2006-08 2015-18 2001-04 2015-18 2011-14 2006-08 2008-11 2016-19 2013-16 2015-18 2010-13 2001-04 2001-04
Unas: 1. 2. 2. 1 3. 4. 4. 1 5. 5 1. 2. 3. 1 4. 1 5. 5 1. 2. 3. 1 4. 1 5. 5 1. 2 5. 5 5. 5 7 Yards 1. 2 7 7 7 7 7 7 7 7 7 7 7 7 7	sisted 1 201 183 180 176 170 <b>ted tac</b> 196 187 163 141 <b>131</b> 185 for 1 42,5 30,5 30,5 30,5 30,0 5 from 222	ackles Azeez AL-SHAAIR Frantz Joseph Jalen YOUNG Corey Small Chris Laskowski kles Azeez AL-SHAAIR Andrae Kirk Frantz Joseph Marcus Bartels Rashad SMITH oss Trey Hendrickson Azeez AL-SHAAIR Randell Johnson Johnnie Sloan Chris Laskowski tackles for Joss Trey Hendrickson	(201-196) (183-163) (180-125) (176-62) (170-125) (201-196) (157-187) (183-163) (156-141) (125-131) (34-17/222) (22-21/128) (26-9/112) (21-19/106) (26-8/117) (34-17/222)	2015-18 2006-08 2015-18 2004-08 2015-18 2011-14 2006-08 2008-11 2016-19 2013-16 2013-16 2011-13 2001-04 2001-04 2013-16
Unas: 1. 2. 2. 1 3. 4. 4. 1 5. 5. 1. 2. 3. 1 4. 1 5. 5. 1. 2. 3. 1 4. 1 5. 5. 5. 5. 7 Tackl 1. 4. 5. 5. 7 Tackl 1. 4. 2. 5. 7 Tackl 1. 4. 2. 5. 7 Tackl 1. 4. 7 Tach	sisted 1 201 183 180 176 170 ted tac 196 187 163 141 131 les for 1 42.5 30.5 30.5 30.0 s from	ackles Azeez AL-SHAAIR Frantz Joseph Jalen YOUNG Corey Small Chris Laskowski kles Azeez AL-SHAAIR Andrae Kirk Frantz Joseph Marcus Bartels Rashad SMITH oss Trey Hendrickson Azeez AL-SHAAIR Randell Johnson Johnnie Sloan Chris Laskowski tackles for Joss Trey Hendrickson Brandin Bryant	(201-196) (183-163) (180-125) (176-62) (170-125) (201-196) (157-187) (183-163) (156-141) (125-131) (34-17/222) (22-21/128) (26-9/112) (21-19/106) (26-8/117)	2015-18 2006-08 2015-18 2001-04 2015-18 2011-14 2006-08 2008-11 2016-19 2013-16 2015-18 2010-13 2001-04 2001-04 2013-16 2012-15
Unas: 1. 2. 2. 1 3. 4. 5. 5. 1. 1 2. 1 3. 1 4. 1 5. 1 7. 1 5. 1 7.	sisted 1 201 183 180 176 170 ted tac 196 187 163 141 131 185 for 1 42,5 30,5 30,5 30,5 30,5 30,0 5 from 222 152	ackles Azeez AL-SHAAIR Frantz Joseph Jalen YOUNG Corey Small Chris Laskowski kles Azeez AL-SHAAIR Andrae Kirk Frantz Joseph Marcus Bartels Rashad SMITH oss Trey Hendrickson Azeez AL-SHAAIR Randell Johnson Johnnie Sloan Chris Laskowski tackles for Joss Trey Hendrickson	$\begin{array}{c} (201-196) \\ (183-163) \\ (180-125) \\ (176-62) \\ (170-125) \end{array}$ $\begin{array}{c} (201-196) \\ (157-187) \\ (183-163) \\ (156-141) \\ (125-131) \end{array}$ $\begin{array}{c} (34-17/222) \\ (22-21/128) \\ (26-9/112) \\ (21-19/106) \\ (26-8/117) \end{array}$ $\begin{array}{c} (34-17/222) \\ (22-10/152) \\ (25-4/148) \end{array}$	2015-18 2006-08 2015-18 2001-04 2015-18 2011-14 2006-08 2008-11 2016-19 2013-16 2015-18 2010-13 2001-04 2001-04 2013-16 2012-15 2010-13
Unas: 1. 2. 2. 1 3. 4. 5. 5. 1. 2. 3. 1 5. 1 5. 1 7. 1 5. 1 7. 1 7	sisted 1 201 183 180 176 170 ted tac 196 187 163 141 131 les for 1 42,5 30,5 30,5 30,0 5 30,0 5 30,0 5 30,0 5 30,0 5 30,0 222 152 148	ackles Azeez AL-SHAAIR Frantz Joseph Jalen YOUNG Corey Small Chris Laskowski kles Azeez AL-SHAAIR Andrae Kirk Frantz Joseph Marcus Bartels Rashad SMITH oss Trey Hendrickson Azeez AL-SHAAIR Randell Johnson Johnnie Sloan Chris Laskowski tackles for Joss Trey Hendrickson Brandin Bryant Cory Henry	$\begin{array}{c} (201-196) \\ (183-163) \\ (180-125) \\ (176-62) \\ (170-125) \end{array}$ $\begin{array}{c} (201-196) \\ (157-187) \\ (183-163) \\ (156-141) \\ (125-131) \end{array}$ $\begin{array}{c} (34-17/222) \\ (22-21/128) \\ (26-9/112) \\ (21-19/106) \\ (26-8/117) \end{array}$ $\begin{array}{c} (34-17/222) \\ (22-10/152) \end{array}$	2015-18 2006-08 2015-18 2001-04 2015-18 2011-14 2006-08 2008-11 2013-16 2013-16 2013-16 2011-13 2001-04 2001-04 2013-16 2012-15
Unas: 1. 2. 2. 1 3. 4. 5. 1 4. 5. 1. 1 2. 1 3. 4. 5. 1 Tackl 1. 4. 5. 1 Tackl 1. 4. 5. 1 Tackl 1. 2. 3. 4. 4. 1 5. 1 4. 1 5. 1 5. 1 4. 1 5. 1	sisted 1 201 183 180 176 170 <b>ted tac</b> 196 187 163 141 131 142.5 32.5 30.5 30.5 30.5 30.5 30.5 30.5 30.5 30	ackles Azeez AL-SHAAIR Frantz Joseph Jalen YOUNG Corey Small Chris Laskowski kles Azeez AL-SHAAIR Andrae Kirk Frantz Joseph Marcus Bartels Rashad SMITH oss Trey Hendrickson Azeez AL-SHAAIR Randell Johnson Johnnie Sloan Chris Laskowski tackles for loss Trey Hendrickson Brandin Bryant Cory Henry Hunter SNYDER	$\begin{array}{c} (201-196) \\ (183-163) \\ (180-125) \\ (176-62) \\ (170-125) \end{array}$ $\begin{array}{c} (201-196) \\ (157-187) \\ (183-163) \\ (156-141) \\ (125-131) \end{array}$ $\begin{array}{c} (34-17/222) \\ (22-21/128) \\ (26-9/112) \\ (21-19/106) \\ (26-8/117) \end{array}$ $\begin{array}{c} (34-17/222) \\ (22-10/152) \\ (25-4/148) \\ (14-11/129) \\ (22-21/128) \end{array}$	2015-18 2006-08 2015-18 2001-04 2015-18 2011-14 2006-08 2008-11 2013-16 2015-18 2010-13 2001-04 2001-04 2013-16 2012-15 2010-13 2014-18 2015-18
Unass 1. 2. 2. 1 3. 4. 5. 1 4. 5. 1. 1 2. 1 3. 4. 5. 1 Tackl 1. 4 5. 1 Tackl 1. 4 5. 1 Tackl 1. 4 5. 1 4. 5 5. 1 5. 1 7. 1	sisted 1 201 183 180 176 170 <b>ted tac</b> 196 187 163 141 131 142.5 32.5 30.5 30.5 30.5 30.5 30.0 <b>s from</b> 222 152 152 148 129 128 <b>terbac</b> 29.5	ackles Azeez AL-SHAAIR Frantz Joseph Jalen YOUNG Corey Small Chris Laskowski kles Azeez AL-SHAAIR Andrae Kirk Frantz Joseph Marcus Bartels Rashad SMITH oss Trey Hendrickson Azeez AL-SHAAIR Randell Johnson Johnnie Sloan Chris Laskowski tackles for Joss Trey Hendrickson Brandin Bryant Cory Henry Hunter SNYDER Azeez AL-SHAAIR k sacks Trey Hendrickson	$\begin{array}{c} (201-196) \\ (183-163) \\ (180-125) \\ (176-62) \\ (170-125) \\ \hline \\ (201-196) \\ (157-187) \\ (183-163) \\ (156-141) \\ (125-131) \\ \hline \\ (34-17/222) \\ (22-21/128) \\ (26-9/112) \\ (21-19/106) \\ (26-8/117) \\ \hline \\ (34-17/222) \\ (22-10/152) \\ (25-4/148) \\ (14-11/129) \\ (22-21/128) \\ \hline \\ (25-9/187) \end{array}$	2015-18 2006-08 2015-18 2001-04 2015-18 2015-18 2011-14 2006-08 2008-11 <b>2013-16</b> 2013-16 2015-18 2010-13 2001-04 2013-16 2013-18 2015-18 2013-16
Unas: 1. 2. 2. 1 3. 4. 5. 4. 5. 4. 1. 1 2. 1 3. 1 4. 5. 1. 1 5. 5. 5. 5. 7 ards 1. 2. 5. 5. 7 ards 1. 2. 5. 5. 7 ards 1. 2. 7 ards 1.	sisted 1 201 183 180 176 170 <b>ted tac</b> 196 187 163 141 <b>131</b> <b>les for</b> 1 42.5 32.5 30.5 30.5 30.5 30.0 <b>s from</b> 222 152 148 129 128 <b>terbac</b> 29.5 16.0	ackles Azeez AL-SHAAIR Frantz Joseph Jalen YOUNG Corey Small Chris Laskowski kles Azeez AL-SHAAIR Andrae Kirk Frantz Joseph Marcus Bartels Rashad SMITH OSS Trey Hendrickson Azeez AL-SHAAIR Randell Johnson Johnnie Sloan Chris Laskowski tackles for Joss Trey Hendrickson Brandin Bryant Cory Henry Hunter SNYDER Azeez AL-SHAAIR k sacks Trey Hendrickson Cory Henry	$\begin{array}{c} (201-196) \\ (183-163) \\ (180-125) \\ (176-62) \\ (170-125) \end{array}$ $\begin{array}{c} (201-196) \\ (157-187) \\ (183-163) \\ (156-141) \\ (125-131) \end{array}$ $\begin{array}{c} (34-17/222) \\ (22-21/128) \\ (26-9/112) \\ (21-19/106) \\ (26-8/117) \end{array}$ $\begin{array}{c} (34-17/222) \\ (22-10/152) \\ (25-4/148) \\ (14-11/129) \\ (22-21/128) \end{array}$ $\begin{array}{c} (25-9/187) \\ (15-2/96) \end{array}$	2015-18 2006-08 2015-18 2001-04 2015-18 2011-14 2006-08 2008-11 2016-19 2013-16 2015-18 2010-13 2001-04 2013-16 2012-15 2010-13 2014-18 2013-16 2013-16 2013-16 2013-16 2010-13
Unas: 1. 2. 2. 1 3. 4. 5. 5. 1. 1 5. 1 4. 1 5. 1 7.	sisted 1 201 183 180 176 170 <b>ted tac</b> 196 187 163 141 <b>131</b> <b>les for</b> 1 42.5 32.5 30.5 30.5 30.0 <b>s from</b> 222 152 148 129 128 <b>terbac</b> 29.5 16.0 15.5	ackles Azeez AL-SHAAIR Frantz Joseph Jalen YOUNG Corey Small Chris Laskowski kles Azeez AL-SHAAIR Andrae Kirk Frantz Joseph Marcus Bartels Rashad SMITH OSS Trey Hendrickson Azeez AL-SHAAIR Randell Johnson Johnnie Sloan Chris Laskowski tackles for Joss Trey Hendrickson Brandin Bryant Cory Henry Hunter SNYDER Azeez AL-SHAAIR k sacks Trey Hendrickson Cory Henry Hunter SNYDER Azeez AL-SHAAIR k sacks	$\begin{array}{c} (201-196) \\ (183-163) \\ (180-125) \\ (176-62) \\ (170-125) \end{array}$ $\begin{array}{c} (201-196) \\ (157-187) \\ (183-163) \\ (156-141) \\ (125-131) \end{array}$ $\begin{array}{c} (34-17/222) \\ (22-21/128) \\ (26-9/112) \\ (21-19/106) \\ (26-8/117) \end{array}$ $\begin{array}{c} (34-17/222) \\ (22-10/152) \\ (25-4/148) \\ (14-11/129) \\ (22-21/128) \end{array}$ $\begin{array}{c} (25-9/187) \\ (15-2/96) \\ (12-7/95) \end{array}$	2015-18 2006-08 2015-18 2001-04 2015-18 2015-18 2011-14 2006-08 2008-11 <b>2013-16</b> 2013-16 2015-18 2010-13 2001-04 2013-16 2012-15 2010-13 2014-18 2013-16 2013-16 2010-13 2011-04
Unas: 1. 2. 2. 1 3. 4. 5. 5. 4. 1 5. 6 7. 7 7. 7	sisted 1 201 183 180 176 170 <b>ted tac</b> 196 187 163 141 <b>131</b> <b>131</b> <b>131</b> <b>131</b> <b>131</b> <b>131</b> <b>131</b> <b>131</b> <b>131</b> <b>131</b> <b>131</b> <b>131</b> <b>131</b> <b>131</b> <b>131</b> <b>131</b> <b>131</b> <b>131</b> <b>131</b> <b>131</b> <b>131</b> <b>131</b> <b>131</b> <b>131</b> <b>131</b> <b>131</b> <b>131</b> <b>131</b> <b>131</b> <b>131</b> <b>131</b> <b>131</b> <b>131</b> <b>131</b> <b>131</b> <b>131</b> <b>131</b> <b>131</b> <b>131</b> <b>131</b> <b>131</b> <b>131</b> <b>131</b> <b>131</b> <b>131</b> <b>131</b> <b>131</b> <b>131</b> <b>131</b> <b>131</b> <b>131</b> <b>131</b> <b>131</b> <b>131</b> <b>131</b> <b>131</b> <b>131</b> <b>131</b> <b>131</b> <b>131</b> <b>131</b> <b>131</b> <b>131</b> <b>131</b> <b>131</b> <b>131</b> <b>131</b> <b>131</b> <b>131</b> <b>131</b> <b>131</b> <b>131</b> <b>131</b> <b>131</b> <b>131</b> <b>131</b> <b>131</b> <b>131</b> <b>131</b> <b>131</b> <b>131</b> <b>131</b> <b>131</b> <b>131</b> <b>131</b> <b>131</b> <b>131</b> <b>131</b> <b>131</b> <b>131</b> <b>131</b> <b>131</b> <b>131</b> <b>131</b> <b>131</b> <b>131</b> <b>131</b> <b>131</b> <b>131</b> <b>131</b> <b>131</b> <b>131</b> <b>131</b> <b>131</b> <b>131</b> <b>131</b> <b>131</b> <b>131</b> <b>131</b> <b>131</b> <b>131</b> <b>131</b> <b>131</b> <b>131</b> <b>131</b> <b>131</b> <b>131</b> <b>131</b> <b>131</b> <b>131</b> <b>131</b> <b>131</b> <b>131</b> <b>131</b> <b>131</b> <b>131</b> <b>131</b> <b>131</b> <b>131</b> <b>131</b> <b>131</b> <b>131</b> <b>131</b> <b>131</b> <b>131</b> <b>131</b> <b>131</b> <b>135</b> <b>131</b> <b>135</b> <b>131</b> <b>135</b> <b>131</b> <b>135</b> <b>131</b> <b>135</b> <b>131</b> <b>135</b> <b>131</b> <b>135</b> <b>131</b> <b>135</b> <b>131</b> <b>135</b> <b>131</b> <b>135</b> <b>115</b> <b>115</b> <b>115</b> <b>115</b> <b>115</b> <b>115</b> <b>115</b> <b>115</b> <b>115</b> <b>115</b> <b>115</b> <b>115</b> <b>115</b> <b>115</b> <b>115</b> <b>115</b> <b>115</b> <b>115</b> <b>115</b> <b>115</b> <b>115</b> <b>115</b> <b>115</b> <b>115</b> <b>115</b> <b>115</b> <b>115</b> <b>115</b> <b>115</b> <b>115</b> <b>115</b> <b>115</b> <b>115</b> <b>115</b> <b>115</b> <b>115</b> <b>115</b> <b>115</b> <b>115</b> <b>115</b> <b>115</b> <b>115</b> <b>115</b> <b>115</b> <b>115</b> <b>115</b> <b>115</b> <b>115</b> <b>115</b> <b>115</b> <b>115</b> <b>115</b> <b>115</b> <b>115</b> <b>115</b> <b>115</b> <b>115</b> <b>115</b> <b>115</b> <b>115</b> <b>115</b> <b>115</b> <b>115</b> <b>115</b> <b>115</b> <b>115</b> <b>115</b> <b>115</b> <b>115</b> <b>115</b> <b>115</b> <b>115</b> <b>115</b> <b>115</b> <b>115</b> <b>115</b> <b>115</b> <b>115115</b> <b>115</b> <b>115</b> <b>115115</b> <b>115</b> <b>115</b> <b>115115</b> <b>115</b> <b>115</b> <b>115</b> <b>115</b> <b>115</b> <b>115</b> <b>115</b> <b>115</b> <b>115</b> <b>115</b> <b>115</b> <b>115</b> <b>115</b> <b>115</b> <b>115</b> <b>115</b> <b>115</b> <b>115</b> <b>115</b> <b>115</b> <b>115</b> <b>115</b> <b>115</b> <b>115</b> <b>115</b> <b>115</b> <b>115</b> <b>115</b> <b>115</b> <b>115115</b>	ackles Azeez AL-SHAAIR Frantz Joseph Jalen YOUNG Corey Small Chris Laskowski kles Azeez AL-SHAAIR Andrae Kirk Frantz Joseph Marcus Bartels Rashad SMITH oss Trey Hendrickson Azeez AL-SHAAIR Randell Johnson Johnnie Sloan Chris Laskowski tackles for Joss Trey Hendrickson Brandin Bryant Cory Henry Hunter SNYDER Azeez AL-SHAAIR k sacks Trey Hendrickson Cory Henry Ramon Rickards Hunter SNYDER	$\begin{array}{c} (201-196) \\ (183-163) \\ (180-125) \\ (176-62) \\ (170-125) \end{array}$ $\begin{array}{c} (201-196) \\ (157-187) \\ (183-163) \\ (156-141) \\ (125-131) \end{array}$ $\begin{array}{c} (34-17/222) \\ (22-21/128) \\ (26-9/112) \\ (21-19/106) \\ (26-8/117) \end{array}$ $\begin{array}{c} (34-17/222) \\ (22-10/152) \\ (22-10/152) \\ (25-4/148) \\ (14-11/129) \\ (22-21/128) \end{array}$ $\begin{array}{c} (25-9/187) \\ (15-2/96) \\ (12-7/95) \\ (12-5/120) \end{array}$	2015-18 2006-08 2015-18 2001-04 2015-18 2011-14 2006-08 2008-11 2013-16 2013-16 2013-16 2013-16 2011-13 2001-04 2011-13 2014-18 2013-18 2013-16 2013-18 2013-16 2010-13 2014-18
Unas: 1. 2. 2. 1 3. 4. 5. 5. 1. 2. 3. 1 4. 1 5. 1 7. 1 7	sisted 1 201 183 180 176 170 ted tac 196 187 163 141 131 185 530.5 30.5 30.5 30.5 30.5 30.5 30.0 s from 222 152 148 129 128 terbac 29.5 16.0 15.5 14.5 13.5	ackles Azeez AL-SHAAIR Frantz Joseph Jalen YOUNG Corey Small Chris Laskowski kles Azeez AL-SHAAIR Andrae Kirk Frantz Joseph Marcus Bartels Rashad SMITH oss Trey Hendrickson Azeez AL-SHAAIR Randell Johnson Johnnie Sloan Chris Laskowski tackles for Joss Trey Hendrickson Brandin Bryant Cory Henry Hunter SNYDER Azeez AL-SHAAIR k sacks Trey Hendrickson Cory Henry Hunter SNYDER Azeez AL-SHAAIR k sacks Trey Hendrickson Cory Henry Ramon Rickards Hunter SNYDER Brandin Bryant	$\begin{array}{c} (201-196) \\ (183-163) \\ (180-125) \\ (176-62) \\ (170-125) \end{array}$ $\begin{array}{c} (201-196) \\ (157-187) \\ (183-163) \\ (156-141) \\ (125-131) \end{array}$ $\begin{array}{c} (34-17/222) \\ (22-21/128) \\ (26-9/112) \\ (21-19/106) \\ (26-8/117) \end{array}$ $\begin{array}{c} (34-17/222) \\ (22-10/152) \\ (25-4/148) \\ (14-11/129) \\ (22-21/128) \end{array}$ $\begin{array}{c} (25-9/187) \\ (15-2/96) \\ (12-7/95) \end{array}$	2015-18 2006-08 2015-18 2001-04 2015-18 2015-18 2011-14 2006-08 2008-11 <b>2013-16</b> 2013-16 2015-18 2010-13 2001-04 2013-16 2012-15 2010-13 2014-18 2013-16 2013-16 2010-13 2011-04
Unas: 1. 2. 2. 1 3. 4. 5. 5. 1. 2. 3. 1 4. 1 5. 5. Tackl 1. 4. 5. 1 Tackl 1. 4. 5. 1 5. 1	sisted 1 201 183 180 176 170 ted tac 196 187 163 141 131 163 141 131 163 141 131 163 141 131 163 141 131 163 141 131 163 141 131 163 141 125 30.5 30.0 5 <b>from</b> 222 152 148 129 128 terbac 29.5 16.0 15.5 14.5 13.5 5 <b>from</b>	ackles Azeez AL-SHAAIR Frantz Joseph Jalen YOUNG Corey Small Chris Laskowski kles Azeez AL-SHAAIR Andrae Kirk Frantz Joseph Marcus Bartels Rashad SMITH oss Trey Hendrickson Azeez AL-SHAAIR Randell Johnson Johnnie Sloan Chris Laskowski tackles for Joss Trey Hendrickson Brandin Bryant Cory Henry Hunter SNYDER Azeez AL-SHAAIR k sacks Trey Hendrickson Cory Henry Hunter SNYDER Azeez AL-SHAAIR k sacks Trey Hendrickson Cory Henry Ramon Rickards Hunter SNYDER Brandin Bryant Sacks	$\begin{array}{c} (201-196) \\ (183-163) \\ (180-125) \\ (176-62) \\ (170-125) \end{array}$ $\begin{array}{c} (201-196) \\ (157-187) \\ (183-163) \\ (156-141) \\ (125-131) \end{array}$ $\begin{array}{c} (34-17/222) \\ (22-21/128) \\ (26-9/112) \\ (21-19/106) \\ (26-8/117) \end{array}$ $\begin{array}{c} (34-17/222) \\ (22-10/152) \\ (22-10/152) \\ (25-4/148) \\ (14-11/129) \\ (22-21/128) \end{array}$ $\begin{array}{c} (25-9/187) \\ (15-2/96) \\ (12-7/95) \\ (12-5/120) \\ (12-3/102) \end{array}$	2015-18 2006-08 2015-18 2001-04 2015-18 2011-14 2006-08 2008-11 2016-19 2013-16 2013-16 2015-18 2001-04 2001-04 2013-16 2012-15 2010-13 2014-18 2013-16 2013-18 2013-18 2013-16 2013-1
Unas: 1. 2. 2. 1 3. 4. 5. 5. 1. 2. 3. 1 5. 1 7. 1 7	sisted 1 201 183 180 176 170 ted tac 196 187 163 141 131 les for 1 42.5 30.5 30.5 30.0 5 5 30.5 30.0 5 5 30.5 30.	ackles Azeez AL-SHAAIR Frantz Joseph Jalen YOUNG Corey Small Chris Laskowski kles Azeez AL-SHAAIR Andrae Kirk Frantz Joseph Marcus Bartels Rashad SMITH oss Trey Hendrickson Azeez AL-SHAAIR Randell Johnson Johnnie Sloan Chris Laskowski tackles for Joss Trey Hendrickson Brandin Bryant Cory Henry Hunter SNYDER Azeez AL-SHAAIR k sacks Trey Hendrickson Cory Henry Hunter SNYDER Azeez AL-SHAAIR k sacks Trey Hendrickson Cory Henry Ramon Rickards Hunter SNYDER Brandin Bryant sacks Trey Hendrickson	$\begin{array}{c} (201-196) \\ (183-163) \\ (180-125) \\ (176-62) \\ (170-125) \end{array}$ $\begin{array}{c} (201-196) \\ (157-187) \\ (183-163) \\ (156-141) \\ (125-131) \end{array}$ $\begin{array}{c} (34-17/222) \\ (22-21/128) \\ (26-9/112) \\ (21-19/106) \\ (26-8/117) \end{array}$ $\begin{array}{c} (34-17/222) \\ (22-10/152) \\ (25-4/148) \\ (14-11/129) \\ (22-21/128) \end{array}$ $\begin{array}{c} (25-9/187) \\ (15-2/96) \\ (12-7/95) \\ (12-3/102) \end{array}$ $\begin{array}{c} (25-9/187) \\ (25-9/187) \end{array}$	2015-18 2006-08 2015-18 2001-04 2015-18 2011-14 2006-08 2008-11 2016-19 2013-16 2015-18 2010-13 2001-04 2013-16 2012-15 2010-13 2014-18 2013-16 2013-16 2013-16 2013-16 2013-16
Unas: 1. 2. 2. 1 3. 4. 5. 5. 1. 2. 3. 4. 5. 1 7. 6 7. 7 7. 7 7	sisted 1 201 183 180 176 170 ted tac 196 187 163 141 131 les for 1 42.5 30.5 30.5 30.0 5 from 222 152 148 129 128 terbac 29.5 16.0 15.5 14.5 13.5 5 from 187 120	ackles Azeez AL-SHAAIR Frantz Joseph Jalen YOUNG Corey Small Chris Laskowski kles Azeez AL-SHAAIR Andrae Kirk Frantz Joseph Marcus Bartels Rashad SMITH oss Trey Hendrickson Azeez AL-SHAAIR Randell Johnson Johnnie Sloan Chris Laskowski tackles for Joss Trey Hendrickson Brandin Bryant Cory Henry Hunter SNYDER Azeez AL-SHAAIR k sacks Trey Hendrickson Cory Henry Hunter SNYDER Azeez AL-SHAAIR k sacks Trey Hendrickson Cory Henry Hunter SNYDER Brandin Bryant Sacks Trey Hendrickson Cory Henry Ramon Rickards Hunter SNYDER Brandin Bryant sacks	$\begin{array}{c} (201-196) \\ (183-163) \\ (180-125) \\ (176-62) \\ (170-125) \end{array}$ $\begin{array}{c} (201-196) \\ (157-187) \\ (183-163) \\ (156-141) \\ (125-131) \end{array}$ $\begin{array}{c} (34-17/222) \\ (22-21/128) \\ (26-9/112) \\ (21-19/106) \\ (26-8/117) \end{array}$ $\begin{array}{c} (34-17/222) \\ (22-10/152) \\ (25-4/148) \\ (14-11/129) \\ (22-21/128) \end{array}$ $\begin{array}{c} (25-9/187) \\ (15-2/96) \\ (12-7/95) \\ (12-5/120) \\ (12-3/102) \end{array}$	2015-18 2006-08 2015-18 2001-04 2015-18 2011-14 2006-08 2008-11 2016-19 2013-16 2015-18 2010-13 2001-04 2013-16 2012-15 2010-13 2014-18 2013-16 2013-16 2013-16 2013-16 2013-16 2013-16 2013-16 2013-16 2013-16 2013-16 2013-16 2013-16
Unas: 1. 2. 2. 3. 4. 5. 5. 5. 1. 2. 3. 4. 5. 1. 7. 6. 7	sisted 1 201 183 180 176 170 ted tac 196 187 163 141 131 les for 1 42.5 30.5 30.5 30.5 30.5 30.0 s from 222 152 148 129 128 terbac 29.5 16.5 14.5 13.5 s from 187 120 102	ackles Azeez AL-SHAAIR Frantz Joseph Jalen YOUNG Corey Small Chris Laskowski kles Azeez AL-SHAAIR Andrae Kirk Frantz Joseph Marcus Bartels Rashad SMITH oss Trey Hendrickson Azeez AL-SHAAIR Randell Johnson Johnnie Sloan Chris Laskowski tackles for loss Trey Hendrickson Brandin Bryant Cory Henry Hunter SNYDER Azeez AL-SHAAIR k sacks Trey Hendrickson Cory Henry Hunter SNYDER Azeez AL-SHAAIR k sacks Trey Hendrickson Cory Henry Hunter SNYDER Brandin Bryant Sacks Trey Hendrickson Hunter SNYDER Brandin Bryant Sacks	$\begin{array}{c} (201-196) \\ (183-163) \\ (180-125) \\ (176-62) \\ (170-125) \end{array}$ $\begin{array}{c} (201-196) \\ (157-187) \\ (183-163) \\ (156-141) \\ (125-131) \end{array}$ $\begin{array}{c} (34-17/222) \\ (22-21/128) \\ (26-9/112) \\ (21-19/106) \\ (26-8/117) \end{array}$ $\begin{array}{c} (34-17/222) \\ (22-10/152) \\ (25-4/148) \\ (14-11/129) \\ (22-21/128) \end{array}$ $\begin{array}{c} (25-9/187) \\ (15-2/96) \\ (12-7/95) \\ (12-5/120) \\ (12-3/102) \end{array}$	2015-18 2006-08 2015-18 2001-04 2015-18 2011-14 2006-08 2008-11 2016-19 2013-16 2015-18 2010-13 2001-04 2013-16 2012-15 2010-13 2014-18 2013-16 2013-1
Unas: 1. 2. 2. 1 3. 4. 5. 1 Assis: 1. 1 2. 1 3. 4. 5. 1 Tackl 1. 2. 5. 3 Yards 1. 2. 4. 1 5. 1 Tackl 1. 2. 5. 3 Yards 1. 2. 4. 1 5. 1 Yards 1. 2. 5. 1 4. 1 5. 1 Yards 1. 2. 5. 1 4. 1 5. 1 Yards 1. 2. 5. 1 4. 1 5. 1 Yards 1. 2. 5. 1 Yards 1. 2. 1. 3. 1. 4. 1. 3. 4. 1. 3. 1. 4. 1. 3. 4. 1. 3. 5. 1. 4. 1. 5. 5. 5. 5. 5. 5. 5. 5. 5. 5. 5. 5. 5.	sisted 1 201 183 180 176 170 ted tac 196 187 163 141 131 les for 1 42.5 30.5 30.5 30.0 5 from 222 152 148 129 128 terbac 29.5 16.0 15.5 14.5 13.5 5 from 187 120	ackles Azeez AL-SHAAIR Frantz Joseph Jalen YOUNG Corey Small Chris Laskowski kles Azeez AL-SHAAIR Andrae Kirk Frantz Joseph Marcus Bartels Rashad SMITH oss Trey Hendrickson Azeez AL-SHAAIR Randell Johnson Johnnie Sloan Chris Laskowski tackles for Joss Trey Hendrickson Brandin Bryant Cory Henry Hunter SNYDER Azeez AL-SHAAIR k sacks Trey Hendrickson Cory Henry Hunter SNYDER Azeez AL-SHAAIR k sacks Trey Hendrickson Cory Henry Hunter SNYDER Brandin Bryant Sacks Trey Hendrickson Cory Henry Ramon Rickards Hunter SNYDER Brandin Bryant sacks	$\begin{array}{c} (201-196) \\ (183-163) \\ (180-125) \\ (176-62) \\ (170-125) \end{array}$ $\begin{array}{c} (201-196) \\ (157-187) \\ (183-163) \\ (156-141) \\ (125-131) \end{array}$ $\begin{array}{c} (34-17/222) \\ (22-21/128) \\ (26-9/112) \\ (21-19/106) \\ (26-8/117) \end{array}$ $\begin{array}{c} (34-17/222) \\ (22-10/152) \\ (25-4/148) \\ (14-11/129) \\ (22-21/128) \end{array}$ $\begin{array}{c} (25-9/187) \\ (15-2/96) \\ (12-7/95) \\ (12-5/120) \\ (12-3/102) \end{array}$	2015-18 2006-08 2015-18 2001-04 2015-18 2011-14 2006-08 2008-11 2016-19 2013-16 2015-18 2010-13 2001-04 2013-16 2012-15 2010-13 2014-18 2013-16 2013-16 2013-16 2013-16 2013-16 2013-16 2013-16 2013-16 2013-16 2013-16 2013-16 2013-16

•

Fur	nbles f	orced		
,1.,	8	Trey Hendrickson	Sector and the sector and	2013-16
	8	Cergile Sincere		2004-07
3.	7	Quentin Swain	and the second second	2002-03
4.	5.	Chris Laskowski	· · · · · · · · · · · · · · · · · · ·	2001-04
• . / •	5	Jalen YOUNG	No. A State of the second s	2015-18
1	1.			1
Fur	nbles r	ecovered		
1.	6	Malik Eugene		2006-10
	6	Frantz Joseph		2006-08
3.	5	Kris Bartels	1	2004-07
4.	4	Trevon Coley	and the second second	2012-15
	4 -	Andrae Kirk		2011-14
	4	Rashad SMITH		2016-19
	4	Todd Poitier		2001-02
	4	Michael Lockley		2006-10
Pas	ses def		and the second	
(1.	53	Willie Hughley	(38 brup, 15 int)	2002-05
2.	38	D'Joun Smith	(29 brup, 9 int)	2011-14
3.	32	Corey Small	(19 brup, 13 int)	2004-08
4.	29	Quincy Skinner	(20 brup, 9 int)	2002-05
	29	Cre'Von LeBlanc	(23 brup, 6 int)	2012-15
	hurrie			
1.	21	Trey Hendrickson		2013-16
	21	Hunter SNYDER		2014-18
3.	14	Kevin Cyrille		2008-11
	14	Steven LEGGETT		2015-18
5.	12	Brandin Bryant		2012-15
	12	Cory Henry		2010-13
DI	1 .11.			
1.1.1	cked k			2006 10
1.	5	Michael Lockley		2006-10
2.	4	Trey Hendrickson 6 Xs		2013-16
5.	4	0 15		



Redshirt SeniorTim Bonner

# **2019 TURNOVER BREAKDOWN**

	FAU	Opponent	Opponent	FAU	
Opponent	TOs	Points	TOs	Points	Margin
@Ohio State	1	0	2	.3.	+1
UCF	1	7	0	. • 0 •	-1
Ball State	2	14	4	21	- +2
Wagner	0	0	1	. 7	+1
Charlotte	1	.0	3	7	+2
Middle Tenn	0	0	3 .	14	+3
Marshall	1	.0	1 -	3	
Total	6	21	14	55	+8

#### BUILDING FAU FOOTBALL THROUGH HOME-GROWN TALENTED BASE



FROM BROWARD

COUNTY, FLA.

NUMBER OF FAU Players who hail from Miami/Dade County, Fla.

NUMBER OF FAU PLAYERS WHO HAIL FROM PALM BEACH COUNTY, FLA., THE HOME OF FAU.

1

# SINGLE-SEASON LEADERS (CURRENT PLAYERS IN BOLD)

	ishing	yards		
1.	1920	Devin Singletary	(301-1920)	2017
		Alfred Morris	(263-1392)	2009
		Devin Singletary	(261-1358)	2018
		Alfred Morris Devin Singletary	(236-1186) (152-1021)	2011 2016
Ri	shing	attempts	(132-1021)	2010
		Devin Singletary	(301-1920)	2017
		Alfred Morris	(263-1392)	2009
		Devin Singletary	(261-1358)	2018
	236	Alfred Morris	(236-1186)	2011
5.	227	Alfred Morris	(227-928)	2010
	227	Doug Parker	(227-896)	2004
	ishing			
	32	Devin Singletary	and the second	2017
2,	22	Devin Singletary		2018
3.	13	Greg Howell		2016
4.	12	Devin Singletary		2016
	11	Alfred Morris yards/rush (minin	num 20 attempte)	2009
1.		Lucky Whitehead	(21-210)	2014
	6.72	Devin Singletary	(152-1021)	2014
		Greg Howell	(112-740)	2017
	6.46	Kerrith Whyte	(134-866)	2018
	6.40	Willie Floyd	(40-256)	2010
		yards/game (mini		
1.	137.1	Devin Singletary	(14 games)	2017
2.	116.0	Alfred Morris	(12 games)	2009
3.	113.2	Devin Singletary	(12 games)	2018
	91.2	Alfred Morris	(13 games)	2011
	85.1	Devin Singletary	(12 games)	2016
·	ss atte			
	479	Rusty Smith	(281-479-9)	2007
	435	Rusty Smith	(234-435-14)	2008
	405 346	Graham Wilbert Jared Allen	(261-405-6)	2012 2003
	335	Jeff Van Camp	(218-346-9) (192-335-13)	2003
		pletions	(1)2 555 15)	2010
1.	281	Rusty Smith	(281-479-9)	2007
	261	Graham Wilbert	(261-405-6)	2012
3.	234	Rusty Smith	(234-435-14)	2008
4.		Jared Allen	(218-346-9)	2003
	200	Jason Driskel	(200-327-11)	2016
		ards		1
	3688	Rusty Smith	(281-479-9)	2007
	3224	Rusty Smith	(234-435-14)	2008
	3003	Jared Allen	(218-346-9)	2003
		Graham Wilbert	(261-405-6)	2012
5. Do	2554 ssing ]	Jared Allen	(177-291-8)	2004
	32	Rusty Smith		2007
2.	24	Jared Allen	· ·	2003
	24	Rusty Smith		2008
4.	18	Graham Wilbert		2012
5.	17	Jeff Van Camp	· · · · · · · · · · · · · · · · · · ·	2010
12	17	Jaquez Johnson	· · · · · · · · · · · ·	2014
Pa	sses ha	ad intercepted	1	
1.	15	Graham Wilbert	(154-294-15)	2011
2.		Rusty Smith	(234-435-14)	2008
3.	13	Jeff Van Camp	(192-335-13)	2010
4.	12	Chris ROBISON	(192-304-12)	2018
	11	Jason Driskel	(200-327-11)	2016
		pletion pct (minin		
1. 2.	81.1 66.5	Danny Embick Jason Driskel	(30-37-0) (185-278-4)	2003 2017
2. 3.	64.4	Graham Wilbert	(261-405-6)	2017
5. 4.	63.2	Chris ROBISON	(192-304-12)	2012
	62.8	Chris ROBISON	(155-247-3)	2019
		ciency (minimum		
1.	206.9	Danny Embick	(30-37-0)	2003
2.	153.6	Jared Allen	(218-346-9)	2003
3.	149.4	Jason Driskel	(185-278-4)	2017
4.	143.8	Jared Allen	(177-291-8)	2004
5.	141.6	Rusty Smith	(281-479-9)	2007

		im 20 attempts)	
1. 8.8	Jared Allen	(177-291-8)	2004
2. 8.7	Jared Allen	(218-346-9)	2003
<b>3. 8.4</b> 4. 8.1	Chris ROBISON Jason DRISKEL	( <b>192-304-12</b> ) (185-278-4)	
4. 0.1 5. 7.8	Chris ROBISON	(155-247-3)	2017 2019
	yards/completion (		
1. 16.0	Danny Embick	(40-76-5)	2004
2. 15.4	Jared Allen	(77-173-7)	2001
3. 14.7	Garrett Jahn	(24-61-2)	2002
4. 14.4	Jared Allen	(177-291-8)	2004
5. 13.9	Jared Allen	(98-193-6)	2002
	yards/game (minim		-
1. 283.7	Rusty Smith	(13 games)	2007
<ol> <li>2. 273.6</li> <li>3. 248.0</li> </ol>	Rusty Smith Rusty Smith	(7 games)	2009 2008
3. 248.0		(13 games) (12 games)	2008
5. 214.5	Jared Allen	(12 games)	2012
	eption yards	(11 guilles)	2003
1. 1134	A.Crissinger-Hill	(74-1134)	2003
2. 1082	Cortez Gent	(64-1082)	2007
3. 988	Lester Jean	(64-988)	2010
4. 979	William Dukes	(63-979)	2012
5. 935	Cortez Gent	(60-935)	2008
	eptions		
1. 76	Lucky Whitehead	(76-706)	2014
2. 74	A. Crissinger-Hill	(74-1134)	2003
3. 68	Kalib Woods	(68-934)	2016
4. 65	Jovon Durante	(65-873)	2018
5. 64 64	Cortez Gent Lester Jean	(64-1082) (64-988)	2007 2010
	eption TDs	(04-900)	2010
1. 9	Cortez Gent		2007
9	Anthony Crissinger	-Hill	2003
9	Cortez Gent		2008
9	Roosevelt Bynes		2003
5. 8	Lester Jean		2010
Average	yards/catch (minim	um 5 reception	s)
1. 25.79		(24-619)	2017
2. 23.22	Roosevelt Bynes	(27-627)	2004
3. 21.17	Dantson Dareus	(6-127)	2001
3. 21.17 4. 21.11	Dantson Dareus Lucky Whitehead	(6-127) (9-190)	2001 2013
<ol> <li>21.17</li> <li>21.11</li> <li>20.30</li> </ol>	Dantson Dareus Lucky Whitehead Thomas Parker	(6-127) (9-190) (20-406)	2001
<ol> <li>3. 21.17</li> <li>4. 21.11</li> <li>5. 20.30</li> <li>Reception</li> </ol>	Dantson Dareus Lucky Whitehead Thomas Parker ns/game (minimun	(6-127) (9-190) (20-406) <b>n 5 games)</b>	2001 2013 2001
<ol> <li>3. 21.17</li> <li>4. 21.11</li> <li>5. 20.30</li> <li>Reception</li> <li>1. 6.57</li> </ol>	Dantson Dareus Lucky Whitehead Thomas Parker ns/game (minimum A.Crissinger-Hill	(6-127) (9-190) (20-406) <b>n 5 games)</b> (7 games)	2001 2013 2001 2004
<ol> <li>3. 21.17</li> <li>4. 21.11</li> <li>5. 20.30</li> <li>Reception</li> <li>1. 6.57</li> <li>2. 6.33</li> </ol>	Dantson Dareus Lucky Whitehead Thomas Parker ns/game (minimun A.Crissinger-Hill Lucky Whitehead	(6-127) (9-190) (20-406) <b>15 games)</b> (7 games) (12 games)	2001 2013 2001 2004 2014
<ol> <li>3. 21.17</li> <li>4. 21.11</li> <li>5. 20.30</li> <li>Reception</li> <li>1. 6.57</li> <li>2. 6.33</li> <li>3. 5.67</li> </ol>	Dantson Dareus Lucky Whitehead Thomas Parker ns/game (minimun A.Crissinger-Hill Lucky Whitehead Kalib Woods	(6-127) (9-190) (20-406) <b>15 games)</b> (7 games) (12 games) (12 games)	2001 2013 2001 2004 2014 2016
<ol> <li>3. 21.17</li> <li>4. 21.11</li> <li>5. 20.30</li> <li>Reception</li> <li>1. 6.57</li> <li>2. 6.33</li> <li>3. 5.67</li> <li>4. 5.42</li> </ol>	Dantson Dareus Lucky Whitehead Thomas Parker ns/game (minimun A.Crissinger-Hill Lucky Whitehead	(6-127) (9-190) (20-406) <b>15 games)</b> (7 games) (12 games) (12 games) (12 games)	2001 2013 2001 2004 2014 2016 2018
<ol> <li>3. 21.17</li> <li>4. 21.11</li> <li>5. 20.30</li> <li>Reception</li> <li>1. 6.57</li> <li>2. 6.33</li> <li>3. 5.67</li> </ol>	Dantson Dareus Lucky Whitehead Thomas Parker ns/game (minimun A.Crissinger-Hill Lucky Whitehead Kalib Woods Jovon Durante	(6-127) (9-190) (20-406) <b>15 games)</b> (7 games) (12 games) (12 games) (12 games) (12 games) (12 games)	2001 2013 2001 2004 2014 2016
3. 21.17 4. 21.11 5. 20.30 <b>Receptio</b> 1. 6.57 2. 6.33 3. 5.67 4. 5.42 5. 5.33 5.33	Dantson Dareus Lucky Whitehead Thomas Parker <b>ns/game (minimun</b> A.Crissinger-Hill Lucky Whitehead Kalib Woods Jovon Durante Cortez Gent	(6-127) (9-190) (20-406) <b>15 games)</b> (7 games) (12 games) (12 games) (12 games)	2001 2013 2001 2004 2014 2016 2018 2007
3. 21.17 4. 21.11 5. 20.30 <b>Receptio</b> 1. 6.57 2. 6.33 3. 5.67 4. 5.42 5. 5.33 5.33 <b>Total off</b>	Dantson Dareus Lucky Whitehead Thomas Parker <b>ms/game (minimum</b> A.Crissinger-Hill Lucky Whitehead Kalib Woods Jovon Durante Cortez Gent Lester Jean <b>ense yards</b> Rusty Smith	(6-127) (9-190) (20-406) <b>15 games)</b> (7 games) (12 games) (12 games) (12 games) (12 games) (12 games)	2001 2013 2001 2004 2014 2016 2018 2007
3. 21.17 4. 21.11 5. 20.30 <b>Receptio</b> 1. 6.57 2. 6.33 3. 5.67 4. 5.42 5. 5.33 5.33 <b>Total off</b>	Dantson Dareus Lucky Whitehead Thomas Parker <b>ms/game (minimum</b> A.Crissinger-Hill Lucky Whitehead Kalib Woods Jovon Durante Cortez Gent Lester Jean <b>ense yards</b> Rusty Smith Rusty Smith	(6-127) (9-190) (20-406) <b>15 games)</b> (7 games) (12 games) (12 games) (12 games) (12 games) (12 games) (12 games)	2001 2013 2001 2004 2014 2016 2018 2007 2010
<ol> <li>21.17</li> <li>21.17</li> <li>21.11</li> <li>20.30</li> <li>Reception</li> <li>6.57</li> <li>6.33</li> <li>5.67</li> <li>5.42</li> <li>5.33</li> <li>Total off</li> <li>3572</li> <li>3142</li> <li>2872</li> </ol>	Dantson Dareus Lucky Whitehead Thomas Parker ons/game (minimum A.Crissinger-Hill Lucky Whitehead Kalib Woods Jovon Durante Cortez Gent Lester Jean ense yards Rusty Smith Rusty Smith Graham Wilbert	(6-127) (9-190) (20-406) <b>15 games)</b> (7 games) (12 games)	2001 2013 2001 2004 2014 2016 2018 2007 2010 2007 2008 2012
<ol> <li>21.17</li> <li>21.17</li> <li>21.11</li> <li>20.30</li> <li>Reception</li> <li>6.57</li> <li>6.33</li> <li>5.67</li> <li>5.42</li> <li>5.33</li> <li>Total off</li> <li>3572</li> <li>3142</li> <li>2872</li> <li>2827</li> </ol>	Dantson Dareus Lucky Whitehead Thomas Parker <b>ms/game (minimum</b> A.Crissinger-Hill Lucky Whitehead Kalib Woods Jovon Durante Cortez Gent Lester Jean <b>ense yards</b> Rusty Smith Rusty Smith Graham Wilbert Jared Allen	(6-127) (9-190) (20-406) <b>15 games)</b> (7 games) (12 game	2001 2013 2001 2004 2014 2016 2018 2017 2010 2007 2008 2012 2003
3. 21.17 4. 21.11 5. 20.30 <b>Receptio</b> 1. 6.57 2. 6.33 3. 5.67 4. 5.42 5. 5.33 <b>Total off</b> 1. 3572 2. 3142 2. 3142 3. 2872 4. 2827 <b>5. 2751</b>	Dantson Dareus Lucky Whitehead Thomas Parker ns/game (minimum A.Crissinger-Hill Lucky Whitehead Kalib Woods Jovon Durante Cortez Gent Lester Jean ense yards Rusty Smith Rusty Smith Rusty Smith Graham Wilbert Jared Allen Chris ROBISON	(6-127) (9-190) (20-406) <b>15 games)</b> (7 games) (12 games)	2001 2013 2001 2004 2014 2016 2018 2007 2010 2007 2008 2012
3. 21.17 4. 21.11 5. 20.30 <b>Receptio</b> 1. 6.57 2. 6.33 3. 5.67 4. 5.42 5. 5.33 <b>Total off</b> 1. 3572 2. 3142 3. 2872 4. 2827 <b>5. 2751</b> <b>TDs resp</b>	Dantson Dareus Lucky Whitehead Thomas Parker <b>ns/game (minimun</b> A.Crissinger-Hill Lucky Whitehead Kalib Woods Jovon Durante Cortez Gent Lester Jean <b>ense yards</b> Rusty Smith Rusty Smith Graham Wilbert Jared Allen <b>Chris ROBISON</b> <b>consible for</b>	(6-127) (9-190) (20-406) <b>15 games)</b> (7 games) (12 game	2001 2013 2001 2004 2014 2016 2018 2007 2010 2007 2008 2012 2003 2018
3. 21.17 4. 21.11 5. 20.30 <b>Receptio</b> 1. 6.57 2. 6.33 3. 5.67 4. 5.42 5. 5.33 <b>Total off</b> 1. 3572 2. 3142 3. 2872 4. 2827 5. <b>2751</b> <b>TDs resg</b> 1. 34	Dantson Dareus Lucky Whitehead Thomas Parker <b>ns/game (minimun</b> A.Crissinger-Hill Lucky Whitehead Kalib Woods Jovon Durante Cortez Gent Lester Jean <b>ense yards</b> Rusty Smith Rusty Smith Graham Wilbert Jared Allen <b>Chris ROBISON</b> <b>ponsible for</b> Rusty Smith	(6-127) (9-190) (20-406) <b>15 games)</b> (7 games) (12 game	2001 2013 2001 2004 2014 2016 2018 2007 2010 2007 2007 2007 2003 2012 2003 2018
3. 21.17 4. 21.11 5. 20.30 <b>Receptio</b> 1. 6.57 2. 6.33 3. 5.67 4. 5.42 5. 5.33 <b>Total off</b> 1. 3572 2. 3142 3. 2872 4. 2827 5. 2751 <b>TDs resp</b> 1. 34 2. 33	Dantson Dareus Lucky Whitehead Thomas Parker <b>ms/game (minimum</b> A.Crissinger-Hill Lucky Whitehead Kalib Woods Jovon Durante Cortez Gent Lester Jean <b>ense yards</b> Rusty Smith Rusty Smith Graham Wilbert Jared Allen <b>Chris ROBISON</b> <b>onsible for</b> Rusty Smith Devin Singletary	(6-127) (9-190) (20-406) <b>15 games)</b> (7 games) (12 game	2001 2013 2001 2004 2014 2016 2018 2007 2010 2007 2008 2012 2003 2018
3. 21.17 4. 21.11 5. 20.30 <b>Receptio</b> 1. 6.57 2. 6.33 3. 5.67 4. 5.42 5. 5.33 <b>Total off</b> 1. 3572 2. 3142 3. 2872 4. 2827 <b>5. 2751</b> <b>TDs resp</b> 1. 34 2. 33 3. 26	Dantson Dareus Lucky Whitehead Thomas Parker <b>ms/game (minimum</b> A.Crissinger-Hill Lucky Whitehead Kalib Woods Jovon Durante Cortez Gent Lester Jean <b>ense yards</b> Rusty Smith Rusty Smith Graham Wilbert Jared Allen <b>Chris ROBISON</b> <b>onsible for</b> Rusty Smith Devin Singletary Rusty Smith	(6-127) (9-190) (20-406) <b>15 games)</b> (7 games) (12 game	2001 2013 2001 2004 2014 2016 2018 2007 2010 2007 2008 2012 2003 2018 2007 2017 2007
3. 21.17 4. 21.11 5. 20.30 <b>Receptio</b> 1. 6.57 2. 6.33 3. 5.67 4. 5.42 5. 5.33 <b>Total off</b> 1. 3572 2. 3142 3. 2872 4. 2827 <b>5. 2751</b> <b>TDs resp</b> 1. 34 2. 33 3. 26 4. 24	Dantson Dareus Lucky Whitehead Thomas Parker <b>ms/game (minimum</b> A.Crissinger-Hill Lucky Whitehead Kalib Woods Jovon Durante Cortez Gent Lester Jean <b>ense yards</b> Rusty Smith Rusty Smith Graham Wilbert Jared Allen Devin Singletary Rusty Smith Devin Singletary Rusty Smith Jared Allen	(6-127) (9-190) (20-406) <b>15 games)</b> (7 games) (12 game	2001 2013 2001 2004 2014 2014 2018 2007 2010 2007 2008 2012 2003 2018 2007 2017 2008 2007 2017 2008
3. 21.17 4. 21.11 5. 20.30 <b>Reception</b> 1. 6.57 2. 6.33 3. 5.67 4. 5.42 5. 5.33 <b>Total off</b> 1. 3572 2. 3142 3. 2872 4. 2827 <b>5. 2751</b> <b>TDs resp</b> 1. 34 2. 33 3. 26 4. 24 24	Dantson Dareus Lucky Whitehead Thomas Parker <b>ons/game (minimum</b> A.Crissinger-Hill Lucky Whitehead Kalib Woods Jovon Durante Cortez Gent Lester Jean <b>ense yards</b> Rusty Smith Rusty Smith Graham Wilbert Jared Allen <b>Chris ROBISON</b> <b>onsible for</b> Rusty Smith Devin Singletary Rusty Smith Jared Allen Jaquez Johnson	(6-127) (9-190) (20-406) <b>15 games)</b> (7 games) (12 game	2001 2013 2001 2004 2014 2016 2018 2007 2010 2007 2008 2012 2003 2018 2007 2017 2007
3. 21.17 4. 21.11 5. 20.30 <b>Reception</b> 1. 6.57 2. 6.33 3. 5.67 4. 5.42 5. 5.33 <b>Total off</b> 1. 3572 2. 3142 3. 2872 4. 2827 <b>5. 2751</b> <b>TDs resp</b> 1. 34 2. 33 3. 26 4. 24 24	Dantson Dareus Lucky Whitehead Thomas Parker ns/game (minimum A.Crissinger-Hill Lucky Whitehead Kalib Woods Jovon Durante Cortez Gent Lester Jean ense yards Rusty Smith Rusty Smith Graham Wilbert Jared Allen Chris ROBISON Donsible for Rusty Smith Devin Singletary Rusty Smith Jared Allen Jaquez Johnson ense/game (minimu	(6-127) (9-190) (20-406) <b>15 games)</b> (7 games) (12 game	2001 2013 2001 2004 2014 2014 2018 2007 2010 2007 2008 2012 2003 2018 2007 2017 2008 2007 2017 2008
3. 21.17 4. 21.11 5. 20.30 <b>Receptio</b> 1. 6.57 2. 6.33 3. 5.67 4. 5.42 5. 5.33 <b>Total off</b> 1. 3572 2. 3142 3. 2872 4. 2827 <b>5. 2751</b> <b>TDs resp</b> 1. 34 2. 33 3. 26 4. 24 24 <b>Total off</b>	Dantson Dareus Lucky Whitehead Thomas Parker <b>ons/game (minimum</b> A.Crissinger-Hill Lucky Whitehead Kalib Woods Jovon Durante Cortez Gent Lester Jean <b>ense yards</b> Rusty Smith Rusty Smith Graham Wilbert Jared Allen <b>Chris ROBISON</b> <b>onsible for</b> Rusty Smith Devin Singletary Rusty Smith Jared Allen Jaquez Johnson	(6-127) (9-190) (20-406) <b>15 games)</b> (7 games) (12 game	2001 2013 2001 2004 2014 2016 2018 2007 2010 2007 2008 2012 2003 2018 2007 2017 2008 2017 2008 2017 2008 2012 2007 2014
3. 21.17 4. 21.11 5. 20.30 <b>Receptio</b> 1. 6.57 2. 6.33 3. 5.67 4. 5.42 5. 5.33 <b>Total off</b> 1. 3572 2. 3142 3. 2872 4. 2827 <b>5. 2751</b> <b>TDs resp</b> 1. 34 2. 33 3. 26 4. 24 24 <b>Total off</b> 1. 274.8	Dantson Dareus Lucky Whitehead Thomas Parker ns/game (minimum A.Crissinger-Hill Lucky Whitehead Kalib Woods Jovon Durante Cortez Gent Lester Jean ense yards Rusty Smith Rusty Smith Graham Wilbert Jared Allen Chris ROBISON Donsible for Rusty Smith Devin Singletary Rusty Smith Jared Allen Jarde Allen Jarde Jean Jared Allen Jared Jeanson ense/game (minimu	(6-127) (9-190) (20-406) <b>15 games)</b> (7 games) (12 games) (12 games) (12 games) (12 games) (12 games) (12 games) (12 games) (12 games) (518-3572) (472-3142) (469-2872) (429-2827) (377-2751)	2001 2013 2001 2004 2014 2016 2018 2007 2010 2007 2008 2012 2003 2018 2007 2017 2008 2017 2003 2014
3. 21.17 4. 21.11 5. 20.30 <b>Reception</b> 1. 6.57 2. 6.33 3. 5.67 4. 5.42 5. 5.33 <b>Total off</b> 1. 3572 2. 3142 3. 2872 4. 2827 <b>5. 2751</b> <b>TDs resp</b> 1. 34 2. 33 3. 26 4. 24 24 <b>Total off</b> 1. 274.8 2. 269.7 3. 248.0 4. 241.7	Dantson Dareus Lucky Whitehead Thomas Parker ns/game (minimum A.Crissinger-Hill Lucky Whitehead Kalib Woods Jovon Durante Cortez Gent Lester Jean ense yards Rusty Smith Graham Wilbert Jared Allen Chris ROBISON ponsible for Rusty Smith Devin Singletary Rusty Smith Jared Allen Jaquez Johnson ense/game (minimu Rusty Smith Rusty Smith	(6-127) (9-190) (20-406) <b>15 games)</b> (7 games) (12 games) (12 games) (12 games) (12 games) (12 games) (12 games) (12 games) (518-3572) (472-3142) (469-2872) (429-2827) (377-2751)	2001 2013 2001 2004 2014 2016 2018 2007 2010 2007 2008 2003 2017 2008 2003 2014 2007 2007 2007
3. 21.17 4. 21.11 5. 20.30 <b>Reception</b> 1. 6.57 2. 6.33 3. 5.67 4. 5.42 5. 5.33 <b>Total off</b> 1. 3572 2. 3142 3. 2872 2. 3142 3. 2872 4. 2827 <b>5. 2751</b> <b>TDs resp</b> 1. 34 2. 33 3. 26 4. 24 24 <b>Total off</b> 1. 274.8 2. 269.7 3. 248.0 4. 241.7 5. 239.3	Dantson Dareus Lucky Whitehead Thomas Parker <b>ms/game (minimum</b> A.Crissinger-Hill Lucky Whitehead Kalib Woods Jovon Durante Cortez Gent Lester Jean <b>ense yards</b> Rusty Smith Rusty Smith Graham Wilbert Jared Allen <b>Chris ROBISON</b> <b>Jonsible for</b> Rusty Smith Devin Singletary Rusty Smith Jared Allen Jaquez Johnson <b>ense/game (minimu</b> Rusty Smith Jaquez Johnson Rusty Smith Jaquez Johnson Rusty Smith Jaquez Johnson Rusty Smith Jaquez Johnson Rusty Smith Graham Wilbert	(6-127) (9-190) (20-406) <b>15 games)</b> (7 games) (12 games) (12 games) (12 games) (12 games) (12 games) (12 games) (12 games) (518-3572) (472-3142) (469-2872) (429-2827) ( <b>377-2751</b> ) <b>10 5 games</b> (13 games) (13 games) (13 games) (13 games) (13 games) (13 games) (13 games) (13 games) (12 games)	2001 2013 2001 2004 2014 2016 2018 2007 2010 2007 2007 2003 2018 2007 2017 2008 2003 2014
3. 21.17 4. 21.11 5. 20.30 <b>Reception</b> 1. 6.57 2. 6.33 3. 5.67 4. 5.42 5. 5.33 <b>Total off</b> 1. 3572 2. 3142 3. 2872 4. 2827 <b>5. 2751</b> <b>TDs resp</b> 1. 34 2. 33 3. 26 4. 24 24 <b>Total off</b> 1. 274.8 2. 269.7 3. 248.0 4. 241.7 5. 239.3 <b>Total off</b> 1. 3274 <b>Total off</b> 1. 274.8 <b>Total off</b> 1. 239.3 <b>Total off</b>	Dantson Dareus Lucky Whitehead Thomas Parker <b>ms/game (minimum</b> A.Crissinger-Hill Lucky Whitehead Kalib Woods Jovon Durante Cortez Gent Lester Jean <b>ense yards</b> Rusty Smith Rusty Smith Graham Wilbert Jared Allen <b>Chris ROBISON</b> <b>onsible for</b> Rusty Smith Devin Singletary Rusty Smith Jared Allen Jaquez Johnson <b>ense/game (minimu</b> Rusty Smith Jaquez Johnson Rusty Smith Jaquez Johnson Rusty Smith Graham Wilbert <b>ense/play (minimum</b>	(6-127) (9-190) (20-406) <b>15 games)</b> (7 games) (12 games) (12 games) (12 games) (12 games) (12 games) (12 games) (12 games) (472-3142) (469-2872) (472-3142) (469-2872) (429-2827) ( <b>377-2751</b> ) <b>10 state</b> ( <b>13</b> games) (13 games) (12 games) (13 games)	2001 2013 2001 2004 2014 2016 2018 2007 2010 2007 2010 2003 2012 2003 2018 2007 2017 2008 2003 2014 2007 2009 2014 2008 2012
3. 21.17 4. 21.11 5. 20.30 <b>Receptio</b> 1. 6.57 2. 6.33 3. 5.67 4. 5.42 5. 5.33 <b>Total off</b> 1. 3572 2. 3142 3. 2872 4. 2827 <b>5. 2751</b> <b>TDs resu</b> 1. 34 2. 33 3. 26 4. 24 24 <b>Total off</b> 1. 274.8 2. 269.7 3. 248.0 (1. 274.8) 2. 39.3 <b>Total off</b> 1. 7.62	Dantson Dareus Lucky Whitehead Thomas Parker ns/game (minimum A.Crissinger-Hill Lucky Whitehead Kalib Woods Jovon Durante Cortez Gent Lester Jean ense yards Rusty Smith Rusty Smith Graham Wilbert Jared Allen Chris ROBISON yonsible for Rusty Smith Devin Singletary Rusty Smith Jared Allen Jaquez Johnson ense/game (minimu Rusty Smith Jaquez Johnson Rusty Smith Jaquez Johnson Rusty Smith Graham Wilbert ense/play (minimum Danny Embick	(6-127) (9-190) (20-406) <b>15 games)</b> (7 games) (12 games) (12 games) (12 games) (12 games) (12 games) (12 games) (12 games) (472-3142) (469-2872) (429-2827) (472-3142) (469-2872) (429-2827) (377-2751) <b>10 state</b> (13 games) (13 games)	2001 2013 2001 2004 2014 2016 2018 2007 2010 2007 2008 2012 2003 2018 2007 2007 2008 2003 2014 2007 2009 2014 2009 2014 2009 2014 2009 2014 2003
3. 21.17 4. 21.11 5. 20.30 <b>Reception</b> 1. 6.57 2. 6.33 3. 5.67 4. 5.42 5. 5.33 <b>Total off</b> 1. 3572 2. 3142 3. 2872 4. 2827 <b>5. 2751</b> <b>TDs resp</b> 1. 34 2. 33 3. 26 4. 24 24 <b>Total off</b> 1. 274.8 2. 269.7 3. 248.0 4. 241.7 5. 239.3 <b>Total off</b> 1. 7.62 2. 7.39	Dantson Dareus Lucky Whitehead Thomas Parker ns/game (minimum A.Crissinger-Hill Lucky Whitehead Kalib Woods Jovon Durante Cortez Gent Lester Jean ense yards Rusty Smith Rusty Smith Graham Wilbert Jared Allen Chris ROBISON onsible for Rusty Smith Devin Singletary Rusty Smith Jared Allen Jaquez Johnson ense/game (minimu Rusty Smith Jaquez Johnson Rusty Smith Jaquez Johnson Rusty Smith Jaquez Johnson Rusty Smith Graham Wilbert ense/play (minimu Danny Embick Jason Driskel	(6-127) (9-190) (20-406) <b>15 games)</b> (7 games) (12 games) (12 games) (12 games) (12 games) (12 games) (12 games) (12 games) (472-3142) (469-2872) (429-2827) (377-2751) <b>107</b> (377-2751) <b>107</b> (13 games) (13 games) (13 games) (12 games) (13 games) (12 games) (12 games) (13 games) (12 games) (12 games) (13 games) (13 games) (13 games) (12 games)	2001 2013 2001 2004 2014 2016 2018 2007 2010 2007 2008 2012 2003 2018 2007 2007 2007 2007 2007 2007 2003 2014 2007 2009 2014 2009 2014 2009 2014
3. 21.17 4. 21.11 5. 20.30 <b>Reception</b> 1. 6.57 2. 6.33 3. 5.67 4. 5.42 5. 5.33 <b>Total off</b> 1. 3572 2. 3142 <b>3.</b> 2872 <b>4.</b> 2872 <b>5.</b> 2751 <b>TDs resp</b> 1. 34 2. 33 3. 26 4. 24 24 <b>Total off</b> 1. 274.8 2. 269.7 3. 248.0 4. 241.7 5. 239.3 <b>Total off</b> 1. 7.62 2. 7.39 <b>3.</b> 7.30	Dantson Dareus Lucky Whitehead Thomas Parker <b>ns/game (minimum</b> A.Crissinger-Hill Lucky Whitehead Kalib Woods Jovon Durante Cortez Gent Lester Jean <b>ense yards</b> Rusty Smith Graham Wilbert Jared Allen <b>Chris ROBISON</b> <b>consible for</b> Rusty Smith Devin Singletary Rusty Smith Jared Allen Jaquez Johnson <b>ense/game (minimu</b> Rusty Smith Jaquez Johnson Rusty Smith Jaquez Johnson Rusty Smith Graham Wilbert <b>ense/play (minimu</b> Danny Embick Jason Driskel <b>Chris ROBISON</b>	(6-127) (9-190) (20-406) <b>15 games)</b> (7 games) (12 games) (12 games) (12 games) (12 games) (12 games) (12 games) (12 games) (12 games) (429-2827) (429-2827) (429-2827) (377-2751) <b>15 games</b> ) (13 games) (13 gam	2001 2013 2001 2004 2014 2016 2018 2007 2010 2007 2008 2012 2003 2018 2007 2017 2008 2003 2014 2007 2009 2014 2008 2012 2008 2014
3. 21.17 4. 21.11 5. 20.30 <b>Reception</b> 1. 6.57 2. 6.33 3. 5.67 4. 5.42 5. 5.33 <b>Total off</b> 1. 3572 2. 3142 3. 2872 <b>2.</b> 3142 3. 2872 <b>5. 2751</b> <b>TDs resp</b> 1. 34 2. 33 3. 26 4. 24 24 <b>Total off</b> 1. 274.8 2. 269.7 3. 248.0 4. 241.7 5. 239.3 <b>Total off</b> 1. 7.62 2. 7.39 <b>3. 7.30</b> 4. 7.18	Dantson Dareus Lucky Whitehead Thomas Parker <b>ms/game (minimum</b> A.Crissinger-Hill Lucky Whitehead Kalib Woods Jovon Durante Cortez Gent Lester Jean <b>ense yards</b> Rusty Smith Graham Wilbert Jared Allen <b>Chris ROBISON</b> <b>Jonsible for</b> Rusty Smith Devin Singletary Rusty Smith Jared Allen Jaquez Johnson <b>ense/game (minimu</b> Rusty Smith Jaquez Johnson Rusty Smith Jaquez Johnson Rusty Smith Jaquez Johnson Rusty Smith Graham Wilbert <b>ense/play (minimu</b> Danny Embick Jason Driskel <b>Chris ROBISON</b> Jared Allen	(6-127) (9-190) (20-406) <b>15 games)</b> (7 games) (12 games) (12 games) (12 games) (12 games) (12 games) (12 games) (12 games) (429-2827) (472-3142) (469-2872) (429-2827) (377-2751) (377-2751) (362-2674) (377-2751) (354-2541)	2001 2013 2001 2004 2014 2016 2018 2007 2010 2007 2007 2003 2012 2003 2012 2003 2014 2003 2014 2007 2009 2014 2008 2012 2009 2014 2008 2012 2007 2009 2014 2008 2012 2007 2009 2014 2007 2007 2007 2007 2007 2007 2007 200
3. 21.17 4. 21.11 5. 20.30 <b>Reception</b> 1. 6.57 2. 6.33 3. 5.67 4. 5.42 5. 5.33 <b>Total off</b> 1. 3572 2. 3142 <b>3.</b> 2872 <b>4.</b> 2872 <b>5.</b> 2751 <b>TDs resp</b> 1. 34 2. 33 3. 26 4. 24 24 <b>Total off</b> 1. 274.8 2. 269.7 3. 248.0 4. 241.7 5. 239.3 <b>Total off</b> 1. 7.62 2. 7.39 <b>3.</b> 7.30	Dantson Dareus Lucky Whitehead Thomas Parker <b>ns/game (minimum</b> A.Crissinger-Hill Lucky Whitehead Kalib Woods Jovon Durante Cortez Gent Lester Jean <b>ense yards</b> Rusty Smith Graham Wilbert Jared Allen <b>Chris ROBISON</b> <b>consible for</b> Rusty Smith Devin Singletary Rusty Smith Jared Allen Jaquez Johnson <b>ense/game (minimu</b> Rusty Smith Jaquez Johnson Rusty Smith Jaquez Johnson Rusty Smith Graham Wilbert <b>ense/play (minimu</b> Danny Embick Jason Driskel <b>Chris ROBISON</b>	(6-127) (9-190) (20-406) <b>15 games)</b> (7 games) (12 games) (12 games) (12 games) (12 games) (12 games) (12 games) (12 games) (12 games) (429-2827) (429-2827) (429-2827) (377-2751) <b>15 games</b> ) (13 games) (13 gam	2001 2013 2001 2004 2014 2016 2018 2007 2010 2007 2008 2012 2003 2018 2007 2017 2008 2003 2014 2007 2009 2014 2008 2012 2008 2014

1i		.V9 II	ע ו	JLUJ	- 
Al	l purp	ose yards			
		Devin Single			2017
	1761	Dilvory Edg			2007
3. 4.	1720	Lucky White Kerrith Why			2014 2018
۰.	1506	Alfred Morr	/		2018
				imum 5 game	
		Devin Single		(14 games)	2017
2.		Dilvory Edg		(12 games)	2007
		Lucky White		(12 games)	2014
	130.9 125.5	Kerrith Why Alfred Morr		(12 games) (12 games)	2018 2009
		ints scored	13	(12 games)	2007
	198	Devin Single	tary	(33 TD)	2017
2.	132	Devin Single	tary	(22 TD)	2018
	109	Greg I Josep		(64 PAT, 15 FG)	2017
· ·	101	Warley Lero	У	(44 PAT, 19 FG)	2007
	91 uchdo	Mark Myers wns scored		(31 PAT, 20 FG)	2004
1.	33	Devin Single	tarv	(32 rush, 1 rcv)	2017
2.	22	Devin Single		(22 rush)	2018
3.	13	Greg Howell		(13 rush)	2016
	13	Alfred Morr		(11 rush, 2 rcv)	2009
	12	Devin Single	etary (12	rush)	2016
	64	s made Greg I Josep	h	(64-68)	2017
2.	48	Mark Myers		(48-49)	2003
3.		Warley Lero	y .	(44-46)	2007
4.	39	Greg I Josep		(39-39)	2016
	39	Vladimir R	VAS	(39-41)	2018
		s attempted	1		
	68	Greg I Josep	h	(64-68)	2017
2.	49 46	Mark Myers Warley Lero	v	(48-49) (44-46)	2003 2007
4.		Ross Gornal		(37-43)	2009
	41	Vladimir R	A 4	(39-41)	2018
		pct (minim		empts)	· · ·
1.		Greg I Josep		(39-39)	2016
,	100.0			(28-28)	2015
	100.0 100.0	Vinny Zacca Andy Rosas	.110	(18-18) (13-13)	2011 2001
5.	98.0			(48-49)	2001
		ls made			
	20	Mark Myers	1 1	(20-28)	2004
	19	Warley Lero		(19-27)	2007
	18	Greg I Josep		(18-27)	2015
	15 14	Greg I Josep Greg I Josep		(15-21) (14-20)	2017 2014
*		als attempted		(11 20)	2011
	28	Mark Myers		(20-28)	2004
2.	27	Greg I Josep		(18-27)	2015
	27	Warley Lero		(19-27)	2007
4.	21 20	Greg I Josep		(15-21)	2017 2014
		Greg I Josep l pct (minin		(14-20) tempts)	2014
1.	80.0	Mark Myers		(12-15)	2003
2.	76.9	Warley Lero	y	(10-13)	2008
3.	75.0	Mark Myers		(9-12)	2002
4.	71.4	Greg I Josep		(15-21)	2017
D.,	71.4	Greg I Josep	h	(10-14)	2016
1.	int yar 3153	Mickey Gro	odv	(69-3153)	2010
2.	3148	Mickey Gro		(75-3148)	2010
3.		Sean Kelly		(71-3034)	2013
4.	2899	Andy Rosas		(75-2899)	2003
5.	2895	Dalton Scho	mp	(68-2895)	2016
	int atte		La	(75 2140)	2011
1.	75 75	Mickey Groe Andy Rosas	Juy	(75-3148) (75-2899)	2011 2003
3.	72	Mike Brown		(73-2899) (72-2797)	2005
4.	71	Sean Kelly		(71-3034)	2013
5.	70	Andy Rosas		(70-2734)	2002
		d blocked	11:	Que of	0.
1.	5	Andy Rosas	du	(70-2734)	2002
2.	3	Mickey Groo Mickey Groo		(75-3148) (69-3153)	2011 2010
		minerey 0100	- uj	(05 5155)	2010

		· · · · · · · · ·	
4. 2	Mike Brown	(72-2797)	2005
, .2	Sebastian RIELLA	(38-1446)	2018
2	Keegan Peterson	(62-2375)	2008
2	Mickey Groody	(46-1868)	2009
Average	vards/punt (minimu		
	Chris ROBISON	(6-328)	2018
	Dalton Schomp	(45-2160)	2015
	Mickey Groody	(69-3153)	2010
4. 45.44	Dalton Schomp	(50-2272)	2014
5. 42.73	Sean Kelly	(71-3034)	2013
	urn yards	·	
1. 311	Lucky Whitehead	(19-311)	2014
2. 310	Brittney Tellis	(35-310)	2004
3. 233	Brittney Tellis	(17-233)	2001
4. 201	Frantz Simeon	(15-201)	2006
5. 199	Tavious Polo	(21-199)	2008
Punt ret	urns		0222
1. 35	Brittney Tellis	(35-310)	2004
2. 30	Robert Lohnes	(30-184)	2013
3. 27	Matt Prudenti	(27-166)	2003 -
4. 21	Tavious Polo	(21-199)	2003
		(21-199) (20-124)	
	Brittney Tellis	(20-124)	2002
Punt ret			
1. 1	Lucky Whitehead		2014
1	Ertywn Henry		2003
1	Damian Fortner		2013
1	Tyrone Higgins		2002
: 1	Brittney Tellis		2001
1	Todd Poitier		2001
1	Casey McGahee		2003
Average	yards/punt return (r	ninimum 5 at	tempts)
	Lucky Whitehead	(19-311)	2014
2. 13.71	Brittney Tellis	(17-233)	2001
3. 13.40	Frantz Simeon	(15-201)	2006
4. 12.44	Jalen Young	(9-112)	2000
		(6-72)	
	Brittney Tellis	(0-72)	2003
	ırn yards	(	
1. 1155	Dilvory Edgecomb	(48-1155)	2007
2. 1002	Kerrith Whyte	(39-1002)	2016
3. 739	Anthony Jackson	(30-739)	2001
4. 738	Willie Floyd	(34-738)	2010
5. 684	Willie Floyd	(32-684)	2011
Kick retu	irns		
1. 48	Dilvory Edgecomb	(48-1155)	2007
2. 39	Kerrith Whyte	(39-1002)	2016
3. 34	Willie Floyd	(34-738)	2010
4. 32	Willie Floyd	(32-684)	2011
5. 30	Anthony Jackson	(30-739)	2001
3. 30	Dilvory Edgecomb	(30-739)	2001
		(30-020)	2000
Kick retu		~	2010
1. 1	Kerrith Whyte		2018
11	Kerrith Whyte	1. 1. 1.	2017
/ 0	yards/kick return (n		
	Kerrith Whyte	(19-545)	2018
2. 26.29	D'Joun Smith	(17-447)	2014
3. 25.94	Anthony Jackson	(18-467)	2003
4. 25.69	Kerrith Whyte	(39-1002)	2016
5. 24.83		(6-149)	2013
		. ,	1.

Intercep	ption return yards	1	
1. 155	Ocie Rose	(3-155)	2015
2. 147	Willie Hughley	(3-147)	2002
3. 123	Willie Hughley	(5-123)	2003
4. 121	Jalen Young	(7-121)	2017
5. 117	Corey Small	(5-117)	2007
Interce	ptions	•	
1. 7	Jalen Young	(7-121)	2017
. 7	D'Joun Smith	(7-112)	2013
- 7 .	Tavious Polo	(7-17)	2007
4. 6	Willie Hughley	(6-116)	2004
5. 5	Willie Hughley	(5-123)	2003
5	Corey Small	(5-117)	2007
5	Quincy Skinner	(5-41)	2003
5	Taheem Acevedo	(5-31)	2007
Intercep	ption return TDs		
1. 2	Willie Hughley		2003
2	Ocie Rose		2015
3. 1	16X including		1.1.1
S. 19	Jalen Young		2015
1. 6 9.3	Azeez Al-Shaair		2016
Fumble	return yards		
1. 99	Taurian Osborne	(1-99)	2001
2. 49	Johnnie Sloan	(2-49)	2003
3. 34	Michael Hancock	(1-34)	2008
4. 28	Josh Savidge	(1-28)	2009
5. 25	Willie Hughley	(1-25)	2003
	returns	(1 23)	2005
	ictuins		
1 2	Johnnie Sloan	(2-49)	2003
1. 2	Johnnie Sloan	(2-49) (2-11)	2003
2	Rashad SMITH	(2-49) ( <b>2-11</b> )	2003 2019
	Rashad SMITH 18X including	(2-11)	2019
<b>2</b> 2. 1	Rashad SMITH 18X including Chris TOOLEY		
2 2. 1 Fumble	Rashad SMITH 18X including Chris TOOLEY return TDs	(2-11)	2019 2017
2 2. 1 Fumble 1. 1	Rashad SMITH 18X including Chris TOOLEY return TDs Lee Pasick	(2-11)	2019 2017 2002
2 2. 1 Fumble 1. 1 1	Rashad SMITH 18X including Chris TOOLEY return TDs Lee Pasick Quentin Swain	(2-11)	<b>2019</b> <b>2017</b> 2002 2003
2 2. 1 Fumble 1. 1 1 1	Rashad SMITH 18X including Chris TOOLEY return TDs Lee Pasick Quentin Swain Keith Reaser	(2-11)	2019 2017 2002 2003 2012
2 2. 1 Fumble 1. 1 1 1 1	Rashad SMITH 18X including Chris TOOLEY return TDs Lee Pasick Quentin Swain Keith Reaser Johnnie Sloan	(2-11)	2019 2017 2002 2003 2012 2003
2 2. 1 Fumble 1. 1 1 1 1 1	Rashad SMITH 18X including Chris TOOLEY return TDs Lee Pasick Quentin Swain Keith Reaser Johnnie Sloan Cory Henry	(2-11)	2019 2017 2002 2003 2012 2003 2013
2 2. 1 Fumble 1. 1 1 1 1 1 1	Rashad SMITH 18X including Chris TOOLEY return TDs Lee Pasick Quentin Swain Keith Reaser Johnnie Sloan Cory Henry Ocie Rose	(2-11)	2019 2017 2002 2003 2012 2003 2013 2013
2 2. 1 Fumble 1. 1 1 1 1 1 1 1	Rashad SMITH 18X including Chris TOOLEY return TDs Lee Pasick Quentin Swain Keith Reaser Johnnie Sloan Cory Henry Ocie Rose Chris TOOLEY	(2-11)	2019 2017 2002 2003 2012 2003 2013 2013 2015 2017
2 2. 1 Fumble 1. 1 1 1 1 1 1 1 1 1	Rashad SMITH 18X including Chris TOOLEY return TDs Lee Pasick Quentin Swain Keith Reaser Johnnie Sloan Cory Henry Ocie Rose Chris TOOLEY Taurian Osborne	(2-11)	2019 2017 2002 2003 2012 2003 2013 2013
2 2. 1 Fumble 1. 1 1 1 1 1 1 1 1 1 1 1 1 1 1 1 1 1 1	Rashad SMITH 18X including Chris TOOLEY return TDs Lee Pasick Quentin Swain Keith Reaser Johnnie Sloan Cory Henry Ocie Rose Chris TOOLEY Taurian Osborne ckles	(2-11) (1-14)	2019 2017 2002 2003 2012 2003 2013 2015 2017 2001
2 2. 1 Fumble 1. 1 1 1 1 1 1 1 1 1 1 1 1 1 1 1 1 1 1	Rashad SMITH 18X including Chris TOOLEY return TDs Lee Pasick Quentin Swain Keith Reaser Johnnie Sloan Cory Henry Ocie Rose Chris TOOLEY Taurian Osborne ckles Frantz Joseph	(2-11) (1-14) (81-73)	2019 2017 2002 2003 2012 2003 2013 2015 2017 2001 2008
2 2. 1 Fumble 1. 1 1 1 1 1 1 1 1 Total ta 1. 154 2. 147	Rashad SMITH 18X including Chris TOOLEY return TDs Lee Pasick Quentin Swain Keith Reaser Johnnie Sloan Cory Henry Ocie Rose Chris TOOLEY Taurian Osborne ckles Frantz Joseph Azeez Al-Shaair	(2-11) (1-14) (81-73) (72-75)	2019 2017 2002 2003 2012 2003 2013 2015 2017 2001 2008 2017
2 2. 1 Fumble 1. 1 1 1 1 1 1 1 1 1 1 1 1 1 1 1 1 1 2. 147 3. 131	Rashad SMITH 18X including Chris TOOLEY return TDs Lee Pasick Quentin Swain Keith Reaser Johnnie Sloan Cory Henry Ocie Rose Chris TOOLEY Taurian Osborne ckles Frantz Joseph Azeez Al-Shaair Frantz Joseph	(2-11) (1-14) (81-73) (72-75) (64-67)	2019 2017 2002 2003 2012 2003 2013 2013 2015 2017 2001 2008 2017 2007
2 2. 1 Fumble 1. 1 1 1 1 1 1 1 1 1 1 1 1 1 1	Rashad SMITH 18X including Chris TOOLEY return TDs Lee Pasick Quentin Swain Keith Reaser Johnnie Sloan Cory Henry Ocie Rose Chris TOOLEY Taurian Osborne ckles Frantz Joseph Azeez Al-Shaair Frantz Joseph Michael Lockley	(2-11) (1-14) (81-73) (72-75) (64-67) (44-76)	2019 2017 2002 2003 2012 2003 2013 2013 2015 2017 2001 2008 2017 2007 2010
2 2. 1 Fumble 1. 1 1 1 1 1 1 1 1 1 1 1 1 2. 147 3. 131 4. 120 5. 118	Rashad SMITH 18X including Chris TOOLEY return TDs Lee Pasick Quentin Swain Keith Reaser Johnnie Sloan Cory Henry Ocie Rose Chris TOOLEY Taurian Osborne ckles Frantz Joseph Azeez Al-Shaair Frantz Joseph Michael Lockley Cergille Sincere	(2-11) (1-14) (81-73) (72-75) (64-67)	2019 2017 2002 2003 2012 2003 2013 2013 2015 2017 2001 2008 2017 2007
2 2. 1 Fumble 1. 1 1 1 1 1 1 1 1 1 1 1 1 1 1	Rashad SMITH 18X including Chris TOOLEY return TDs Lee Pasick Quentin Swain Keith Reaser Johnnie Sloan Cory Henry Ocie Rose Chris TOOLEY Taurian Osborne ckles Frantz Joseph Azeez Al-Shaair Frantz Joseph Michael Lockley Cergille Sincere ted tackles	(2-11) (1-14) (81-73) (72-75) (64-67) (44-76) (64-54)	2019 2017 2003 2012 2003 2013 2013 2015 2017 2001 2008 2017 2007 2010 2007
2 2. 1 Fumble 1. 1 1 1 1 1 1 1 1 1 1 1 1 1 1 1 1 1 1	Rashad SMITH 18X including Chris TOOLEY return TDs Lee Pasick Quentin Swain Keith Reaser Johnnie Sloan Cory Henry Ocie Rose Chris TOOLEY Taurian Osborne Ckles Frantz Joseph Azeez Al-Shaair Frantz Joseph Michael Lockley Cergille Sincere ted tackles Corey Small	(2-11) (1-14) (81-73) (72-75) (64-67) (44-76) (64-54) (82-21)	2019 2017 2002 2003 2012 2003 2013 2015 2017 2001 2008 2017 2007 2010 2007
2 2. 1 Fumble 1. 1 1 1 1 1 1 1 1 1 1 1 1 1 1 1 1 1 1	Rashad SMITH 18X including Chris TOOLEY return TDs Lee Pasick Quentin Swain Keith Reaser Johnnie Sloan Cory Henry Ocie Rose Chris TOOLEY Taurian Osborne ckles Frantz Joseph Azeez Al-Shaair Frantz Joseph Michael Lockley Cergille Sincere ted tackles Corey Small Frantz Joseph	(2-11) (1-14) (81-73) (72-75) (64-67) (44-76) (64-54) (82-21) (81-73)	2019 2017 2002 2003 2012 2003 2013 2015 2017 2001 2008 2017 2007 2007 2007 2008
2 2. 1 Fumble 1. 1 1 1 1 1 1 1 1 1 1 1 1 1 1 1 1 1 1	Rashad SMITH 18X including Chris TOOLEY return TDs Lee Pasick Quentin Swain Keith Reaser Johnnie Sloan Cory Henry Ocie Rose Chris TOOLEY Taurian Osborne Ckles Frantz Joseph Azeez Al-Shaair Frantz Joseph Michael Lockley Cergille Sincere ted tackles Corey Small Frantz Joseph Azeez Al-Shaair	(2-11) (1-14) (1-14) (81-73) (72-75) (64-67) (44-76) (64-54) (82-21) (81-73) (72-75)	2019 2017 2002 2003 2012 2003 2013 2013 2015 2017 2001 2007 2007 2007 2007 2007 2007
2 2. 1 Fumble 1. 1 1 1 1 1 1 1 1 1 1 1 1 1 1	Rashad SMITH 18X including Chris TOOLEY return TDs Lee Pasick Quentin Swain Keith Reaser Johnnie Sloan Cory Henry Ocie Rose Chris TOOLEY Taurian Osborne ckles Frantz Joseph Azeez Al-Shaair Frantz Joseph Michael Lockley Cergille Sincere ted tackles Corey Small Frantz Joseph Azeez Al-Shaair Jalen Young	(2-11) (1-14) (1-14) (81-73) (72-75) (64-67) (44-76) (64-54) (82-21) (81-73) (72-75) (67-33)	2019 2017 2002 2003 2012 2003 2013 2015 2017 2001 2008 2017 2007 2010 2007 2007 2007 2008 2017 2007
2 2. 1 Fumble 1. 1 1 1 1 1 1 1 1 1 1 1 1 1 1	Rashad SMITH 18X including Chris TOOLEY return TDs Lee Pasick Quentin Swain Keith Reaser Johnnie Sloan Cory Henry Ocie Rose Chris TOOLEY Taurian Osborne ckles Frantz Joseph Azeez Al-Shaair Frantz Joseph Michael Lockley Cergille Sincere ted tackles Corey Small Frantz Joseph Azeez Al-Shaair Jalen Young Frantz Joseph	(2-11) (1-14) (1-14) (81-73) (72-75) (64-67) (44-76) (64-54) (82-21) (81-73) (72-75) (67-33) (64-67)	2019 2017 2002 2003 2012 2003 2013 2015 2017 2001 2007 2007 2007 2007 2007 2007
2 2. 1 Fumble 1. 1 1 1 1 1 1 1 1 1 1 1 1 1 1	Rashad SMITH 18X including Chris TOOLEY return TDs Lee Pasick Quentin Swain Keith Reaser Johnnie Sloan Cory Henry Ocie Rose Chris TOOLEY Taurian Osborne ckles Frantz Joseph Azeez Al-Shaair Frantz Joseph Michael Lockley Cergille Sincere ted tackles Corey Small Frantz Joseph Azeez Al-Shaair Jalen Young Frantz Joseph Cergille Sincere	(2-11) (1-14) (1-14) (81-73) (72-75) (64-67) (44-76) (64-54) (82-21) (81-73) (72-75) (67-33)	2019 2017 2002 2003 2012 2003 2013 2015 2017 2001 2008 2017 2007 2010 2007 2007 2007 2008 2017 2007
2 2. 1 Fumble 1. 1 1 1 1 1 1 1 1 1 1 1 1 1 1	Rashad SMITH 18X including Chris TOOLEY return TDs Lee Pasick Quentin Swain Keith Reaser Johnnie Sloan Cory Henry Ocie Rose Chris TOOLEY Taurian Osborne ckles Frantz Joseph Azeez Al-Shaair Frantz Joseph Michael Lockley Cergille Sincere ted tackles Corey Small Frantz Joseph Azeez Al-Shaair Jalen Young Frantz Joseph Cergille Sincere datackles	(2-11) (1-14) (1-14) (1-14) (81-73) (72-75) (64-67) (44-76) (64-54) (82-21) (81-73) (72-75) (67-33) (64-67) (64-54)	2019 2017 2003 2003 2012 2003 2013 2015 2017 2001 2007 2010 2007 2010 2007 2007
2 2. 1 Fumble 1. 1 1 1 1 1 1 1 1 1 1 1 1 1 1	Rashad SMITH 18X including Chris TOOLEY return TDs Lee Pasick Quentin Swain Keith Reaser Johnnie Sloan Cory Henry Ocie Rose Chris TOOLEY Taurian Osborne Ckles Frantz Joseph Azeez Al-Shaair Frantz Joseph Michael Lockley Cergille Sincere ted tackles Corey Small Frantz Joseph Azeez Al-Shaair Jalen Young Frantz Joseph Azeez Al-Shaair Jalen Young Frantz Joseph Cergille Sincere tackles Michael Lockley	(2-11) (1-14) (1-14) (1-14) (1-14) (2-73) (72-75) (64-67) (64-54) (64-54) (64-54) (64-54) (64-54) (64-54) (64-54)	2019 2017 2003 2012 2003 2013 2013 2015 2017 2001 2007 2007 2007 2007 2007 2007
2 2. 1 Fumble 1. 1 1 1 1 1 1 1 1 1 1 1 1 1 1	Rashad SMITH 18X including Chris TOOLEY return TDs Lee Pasick Quentin Swain Keith Reaser Johnnie Sloan Cory Henry Ocie Rose Chris TOOLEY Taurian Osborne ckles Frantz Joseph Azeez Al-Shaair Frantz Joseph Michael Lockley Cergille Sincere ted tackles Corey Small Frantz Joseph Azeez Al-Shaair Jalen Young Frantz Joseph Cergille Sincere datackles	(2-11) (1-14) (1-14) (1-14) (81-73) (72-75) (64-67) (44-76) (64-54) (82-21) (81-73) (72-75) (67-33) (64-67) (64-54)	2019 2017 2003 2012 2003 2013 2013 2015 2017 2001 2007 2010 2007 2010 2007 2008 2017 2010 2007 2008 2017 2010 2007

	1	1			
L	5.	67	Frantz Joseph	(64-67)	2007
ľ			for loss		
Γ	1.	15.0	Trey Hendrickson	(12-6/89)	2015
l		15.0	Trey Hendrickson	(11-8/73)	2016
L	3.	14.5	Randell Johnson	(13-3/55)	2011
ľ	.4.	13.5	Johnnie Sloan	(8-11/36)	2003
ľ	5.	13.0	Josh Pinnick	(11-4/51)	2006
l	Ya	rds fre	om tackles for loss	1	
ŀ	1.	89	Trey Hendrickson	(12-6/89)	2015
L		73	Trey Hendrickson	(11-8/73)	2016
l	3.	61	Brandin Bryant	(9-1/61)	2013
l	4.	59	William Gray	(8-1/59)	2003
l	5.		Chris Laskowski	(10-4/58)	2004
ŀ			back sacks		
l		13.5	Trey Hendrickson	(11-5/82)	2015
ł	2.	9.5	Trey Hendrickson	(8-3/59)	2016
	. 3.		Cory Henry	(7-1/43)	2013
l	4.	6.0	Hunter Snyder	(5-2/50)	2017
		6.0	Brandin Bryant	(6-0/35)	2013
ŀ	Ya		om sacks	(0 0,00)	
L	1.	82 .	Trey Hendrickson	(11-5/82)	2015
ŀ	2.	59	Trey Hendrickson	(8-3/59)	2016
l	3.	50	Hunter Snyder	(5-2/50)	2017
ľ	4.	49	Martin Wright	(4-4/49)	2013
l		49	William Gray	(5-1/49)	2003
l	• Fu		forced	(5 1/4)	2005
l	1.	6	Cergille Sincere		2007
	2.	5	Quentin Swain		2007
ľ		5	Trey Hendrickson		2015
l	4.	4	Randell Johnson		2013
l	5.		Chris Laskowski	·	2003
l			recovered		2005
l	1.	3	Johnnie Sloan		2003
l	1.	3	Malik Eugene		2009
l		3	Frantz Joseph		2007
l		3	Quentin Swain		2007
l		3	Taurian Osborne		2003
l		3	Rashad Smith	1. N. 1. 1. 1.	2019
l	Pa		efended		. 4019
l		20	D'Joun Smith	(13 brup,7 int)	2013
ľ		17	Willie Hughley	(11 brup,6 int)	2013
I		15	Corey Small	(10 brup,5 int)	2004
ŀ		15	Cre'von LeBlanc	(10 brup, 3 int) (11 brup, 4 int)	2007
l	5.	14	Willie Hughley	(11 brup,3 int)	2013
ŀ	5.	14	Quincy Skinner	(9 brup,5 int)	2002
I	0	B hurr		() orup, o mit)	2005
l	1.		Hunter Snyder		2017
I	1.		Kevin Cyrille	the second has	2017
ŀ	3.	8	Trey Hendrickson		2011
I	3. 4.				2010
I	4. 5.	7 6	Trey Hendrickson Brandin Bryant	· · · · · · · · · · · · · · · · · · ·	2013
ľ	5.	6			2013
1		6	Cory Henry Robinson Eugene	s a lit in .	2011
ŀ	<b>D1</b>		0		2014
I		ocked		A States	2016
I	1.		Trey Hendrickson		2016
ŀ	2	4	Michael Lockley		2010
I	3.	2	5 Xs		

# 2016 2. 75 Acce Arshall (72-75) 2017 3. 2013 3. 73 Frantz Joseph (81-73) 2008 3. 4. 72 Malik Eugene (33-72) 2010 3. **2019 STARTING LINEUPS**

Offense	LWR	LT	LG	C	RG	RT	QB	TE/WR	HB	WR	TE
Ohio State	Harrison	Walton	Etienne	Diaz	Weber -	Robinson	Robison	Raine	Charles	Mitchell	Bryant
UCF	Harrison	Walton	Etienne	Diaz	Weber	Robinson	Robison	Cousart	McCammon	Mitchell	Bryant
Ball State	Harrison	Walton	Etienne	Diaz	Weber	Robinson	Robison	Raine	McCammon	Mitchell	Bryant
Wagner	Harrison	Walton	Etienne	Diaz	Weber	Robinson	Robison	Antoine	McCammon	Mitchell	Bryant
Charlotte	Harrison	Walton	Etienne	Diaz	Weber	Robinson	Robison	Antoine	McMammon	Mitchell	Bryant
MT	Harrison	Walton	Noel	Diaz	Weber	Robinson	Robison	Antoine	Davidson	Mitchell	Bryant
Marshall	Harrison	Walton	Noel	Diaz	Weber	Robinson	Robison	Antoine	Davidson	Mitchell	Bryant
		1.1									
Defense	DE	DT	DT	DE/LB	STAR	LB	LB	S	S	СВ	CB
Defense Ohio State	DE Bonner	DT Ellis	DT Davis	DE/LB McCarthy	STAR Hafiz	LB Ras. Smith	LB Leroy	S Brown	<b>S</b> Gilbert	CB Tooley	CB Pierre
	1			The second second		1			S Gilbert Gilbert		
Ohio State	Bonner	Ellis	Davis	McCarthy	Hafiz	Ras. Smith	Leroy	Brown		Tooley	Pierre
Ohio State UCF Ball State	Bonner Bonner	Ellis Ellis	Davis Davis	McCarthy McCarthy	Hafiz Hafiz	Ras. Smith Ras. Smith	Leroy Leroy	Brown Brown	Gilbert	Tooley Tooley	Pierre Pierre
Ohio State UCF	Bonner Bonner Bonner	Ellis Ellis Ellis	Davis Davis Davis	McCarthy McCarthy McCarthy	Hafiz Hafiz Hafiz	Ras. Smith Ras. Smith Ras. Smith	Leroy Leroy Leroy	Brown Brown Brown	Gilbert Gilbert	Tooley Tooley Tooley	Pierre Pierre Pierre
Ohio State UCF Ball State Wagner	Bonner Bonner Bonner Bonner	Ellis Ellis Ellis Ellis	Davis Davis Davis Davis Davis	McCarthy McCarthy McCarthy McCarthy	Hafiz Hafiz Hafiz Ross	Ras. Smith Ras. Smith Ras. Smith Ras. Smith	Leroy Leroy Leroy Leroy	Brown Brown Brown Brown	Gilbert Gilbert Gilbert	Tooley Tooley Tooley Tooley	Pierre Pierre Pierre Pierre
Ohio State UCF Ball State Wagner Charlotte	Bonner Bonner Bonner Bonner Bonner	Ellis Ellis Ellis Ellis Ellis	Davis Davis Davis Davis Davis	McCarthy McCarthy McCarthy McCarthy Barnwell	Hafiz Hafiz Hafiz Ross Ross	Ras. Smith Ras. Smith Ras. Smith Ras. Smith Ras. Smith	Leroy Leroy Leroy Leroy Leroy	Brown Brown Brown Brown Brown	Gilbert Gilbert Gilbert Gilbert	Tooley Tooley Tooley Tooley Tooley	Pierre Pierre Pierre Pierre Dotson

# **TEAM GAME RECORDS**

Ma	st carr	ico		
		at ODU		10/07/17
		at Charlotte		11/25/17
Мо	st net	yards rushing		
		at ODU	10/07/17	69 carries
2.	447	North Texas	10/21/17	48 carries
	) r -	0	1 /00	
Hig	shest a	verage gain per r	ush (20 rus	hes)
1.	9.3 8.0	North Texas at Rice	10/21/17	48-447
2.	0.0	at Rice	11/03/10	42-330
Мо	st rusł	ning TDs scored		
1.		at ODU	1	10/07/17
2.	7 ′	North Texas	· · · · ·	10/21/17
		es attempted		
1.	56	Buffalo		09/19/15
2.	55	ULM		10/27/07
Mo	st nase	es completed		
		ULM.		10/27/07
2.		Air Force		09/08/18
Hig	shest p	ercentage passes	completed	(10 passes)
1.	82.5	Air Force	08/09/18	33-40
2.	82.4	at LA Tech	11/11/17	14-17
Ma		sing yards		
1.		Air Force	et a series	09/08/18
2.	463	Minnesota	-	09/15/07
-				
		ng yards gained pe	er attempt (1	
1,	14.8	Tulsa	09/13/14	23-341
2.	14.3	N.M. State	11/23/13	23-329
			11,20,10	State of the state
M	- 1 -	Section 1.		
		ng yards gained per		
(5 c	omplet	ng yards gained per ions)	r completior	1.
(5 c 1.	omplet 25.2	ng yards gained per ions) Albany (NY)		
(5 c 1.	omplet	ng yards gained per ions) Albany (NY)	r completior 11/17/01	n 5-126
(5 c 1. 2.	omplet 25.2 22.9 st touc	ng yards gained per ions) Albany (NY) FIU chdown passes	r completior 11/17/01	n 5-126
(5 c 1. 2.	omplet 25.2 22.9 st touc 5	ng yards gained per ions) Albany (NY) FIU chdown passes Minnesota	r completior 11/17/01	5-126 11-252 09/15/07
(5 c 1. 2. Mo	omplet 25.2 22.9 st touc 5 5	ng yards gained per ions) Albany (NY) FIU chdown passes Minnesota at FIU	r completior 11/17/01	5-126 11-252 09/15/07 11/24/07
(5 c 1. 2. Mo	omplet 25.2 22.9 st touc 5 5 5	ng yards gained per ions) Albany (NY) FIU chdown passes Minnesota at FIU FIU	r completior 11/17/01	5-126 11-252 09/15/07 11/24/07 11/29/08
(5 c 1. 2. Mo	omplet 25.2 22.9 st touc 5 5 5 5	ng yards gained per ions) Albany (NY) FIU chdown passes Minnesota at FIU FIU vs Memphis	r completior 11/17/01	5-126 11-252 09/15/07 11/24/07 11/29/08 12/21/07
(5 c 1. 2. <b>Mo</b> 1.	omplet 25.2 22.9 st touc 5 5 5 5 5 5 5 5 5 5 5	ng yards gained per ions) Albany (NY) FIU chdown passes Minnesota at FIU FIU vs Memphis Wagner	r completior 11/17/01	5-126 11-252 09/15/07 11/24/07 11/29/08
(5 c 1. 2. Mo	omplet 25.2 22.9 st touc 5 5 5 5	ng yards gained per ions) Albany (NY) FIU chdown passes Minnesota at FIU FIU vs Memphis	r completior 11/17/01	5-126 11-252 09/15/07 11/24/07 11/29/08 12/21/07
(5 c 1. 2. Mo 1. 5.	omplet 25.2 22.9 st touc 5 5 5 5 5 5 4	ng yards gained per ions) Albany (NY) FIU chdown passes Minnesota at FIU FIU vs Memphis Wagner	r completion 11/17/01 11/29/13	5-126 11-252 09/15/07 11/24/07 11/29/08 12/21/07
(5 c 1. 2. Mo 1. 5. Mo 1.	omplet 25.2 22.9 st touc 5 5 5 5 5 5 4	ng yards gained per ions) Albany (NY) FIU chdown passes Minnesota at FIU FIU vs Memphis Wagner 9-times	r completion 11/17/01 11/29/13	5-126 11-252 09/15/07 11/24/07 11/29/08 12/21/07
(5 c 1. 2. Mo 1. 5.	omplet 25.2 22.9 st touc 5 5 5 5 5 5 4 st pass 5	ng yards gained per ions) Albany (NY) FIU chdown passes Minnesota at FIU FIU vs Memphis Wagner 9-times es had intercepte at FIU at Minnesota	r completion 11/17/01 11/29/13	5-126 11-252 09/15/07 11/24/07 11/29/08 12/21/07 <b>09/21/19</b> 11/26/05 09/20/08
(5 c 1. 2. Mo 1. 5. Mo 1.	omplet 25.2 22.9 st touc 5 5 5 5 5 5 4 st pass 5 4 4 4	ng yards gained per ions) Albany (NY) FIU chdown passes Minnesota at FIU FIU vs Memphis Wagner 9 times es had intercepte at FIU at Minnesota ULM	r completion 11/17/01 11/29/13	5-126 11-252 09/15/07 11/24/07 11/29/08 12/21/07 <b>09/21/19</b> 11/26/05 09/20/08 09/22/05
(5 c 1. 2. Mo 1. 5. Mo 1.	omplet 25.2 22.9 st touc 5 5 5 5 5 5 5 4 st pass 5 4 4 4 4	ng yards gained per ions) Albany (NY) FIU chdown passes Minnesota at FIU FIU vs Memphis Wagner 9 times ses had intercepte at FIU at Minnesota ULM at MT	r completion 11/17/01 11/29/13	5-126 11-252 09/15/07 11/24/07 11/29/08 12/21/07 <b>09/21/19</b> 11/26/05 09/20/08 09/22/05 11/26/16
(5 c 1. 2. Mo 1. 5. Mo 1.	omplet 25.2 22.9 st touc 5 5 5 5 5 5 4 st pass 5 4 4 4	ng yards gained per ions) Albany (NY) FIU chdown passes Minnesota at FIU FIU vs Memphis Wagner 9 times es had intercepte at FIU at Minnesota ULM	r completion 11/17/01 11/29/13	5-126 11-252 09/15/07 11/24/07 11/29/08 12/21/07 <b>09/21/19</b> 11/26/05 09/20/08 09/22/05
(5 c 1. 2. Mo 1. 5. Mo 1. 2.	omplet 25.2 22.9 st touc 5 5 5 5 5 4 4 st pass 5 4 4 4 4 4	ng yards gained per ions) Albany (NY) FIU chdown passes Minnesota at FIU FIU vs Memphis Wagner 9-times ses had intercepte at FIU at Minnesota ULM at MT at Marshall	r completior 11/17/01 11/29/13 d	5-126 11-252 09/15/07 11/24/07 11/29/08 12/21/07 <b>09/21/19</b> 11/26/05 09/20/08 09/22/05 11/26/16 10/20/18
(5 c 1. 2. Mo 1. 5. Mo 1. 2.	omplet 25.2 22.9 st touc 5 5 5 5 5 4 4 st pass 5 4 4 4 4 4 4 4	ng yards gained per ions) Albany (NY) FIU chdown passes Minnesota at FIU FIU vs Memphis Wagner 9 times ses had intercepte at FIU at Minnesota ULM at MT	r completior 11/17/01 11/29/13 d	5-126 11-252 09/15/07 11/24/07 11/29/08 12/21/07 <b>09/21/19</b> 11/26/05 09/20/08 09/22/05 11/26/16 10/20/18
(5 c 1. 2. Moo 1. 5. Moo 1. 2, Hig	omplet 25.2 22.9 st touc 5 5 5 5 4 4 4 4 4 4 4 4 260.2	ng yards gained per ions) Albany (NY) FIU chdown passes Minnesota at FIU FIU vs Memphis Wagner 9-times ses had intercepte at FIU at Minnesota ULM at MT at Marshall assing efficiency	r completior 11/17/01 11/29/13 d	5-126 11-252 09/15/07 11/24/07 11/29/08 12/21/07 09/21/19 11/26/05 09/20/08 09/22/05 11/26/16 10/20/18 attempts)
(5 c 1. 2. Mo 1. 5. Hig 1. 2.	omplet 25.2 22.9 st touc 5 5 5 5 4 4 4 4 4 4 4 2 60.2 230.4	ng yards gained per ions) Albany (NY) FIU chdown passes Minnesota at FIU FIU vs Memphis Wagner 9 times es had intercepte at FIU at Minnesota ULM at MT at Marshall assing efficiency Tulsa at LA Tech	r completior 11/17/01 11/29/13 d	5-126 11-252 09/15/07 11/24/07 11/29/08 12/21/07 <b>09/21/19</b> 11/26/05 09/20/08 09/22/05 11/26/16 10/20/18 <b>nttempts)</b> 09/13/14
(5 c 1. 2. Mo 1. 5. Hig 1. 2. Mo	omplet 25.2 22.9 st touc 5 5 5 5 4 4 4 4 4 4 4 2 60.2 230.4 st tota	ng yards gained per ions) Albany (NY) FIU chdown passes Minnesota at FIU FIU vs Memphis Wagner 9 times es had intercepte at FIU at Minnesota ULM at MT at Marshall assing efficiency Tulsa at LA Tech I offense plays	r completion 11/17/01 11/29/13 d d	5-126 11-252 09/15/07 11/24/07 11/29/08 12/21/07 <b>09/21/19</b> 11/26/05 09/20/08 09/22/05 11/26/16 10/20/18 <b>nttempts)</b> 09/13/14
(5 c 1. 2. Mo 1. 5. Hig 1. 2.	omplet 25.2 22.9 st touc 5 5 5 5 4 4 4 4 4 4 4 2 60.2 230.4	ng yards gained per ions) Albany (NY) FIU chdown passes Minnesota at FIU FIU vs Memphis Wagner 9 times es had intercepte at FIU at Minnesota ULM at MT at Marshall assing efficiency Tulsa at LA Tech	r completion 11/17/01 11/29/13 d d rating (11 a 11/05/15	5-126 11-252 09/15/07 11/24/07 11/29/08 12/21/07 <b>09/21/19</b> 11/26/05 09/20/08 09/22/05 11/26/16 10/20/18 <b>attempts)</b> 09/13/14 11/11/17
(5 c 1. 2. Mo 1. 5. Hig 1. 2. Hig 1. 2. Mo 1.	omplet 25.2 22.9 st touc 5 5 5 5 4 4 4 4 4 4 4 4 5 5 2 30.4 st tota 96	ng yards gained per ions) Albany (NY) FIU chdown passes Minnesota at FIU FIU vs Memphis Wagner 9-times es had intercepte at FIU at Minnesota ULM at MT at Marshall assing efficiency Tulsa at LA Tech l offense plays at Tulsa	r completion 11/17/01 11/29/13 d d rating (11 a 11/05/15 61 m	5-126 11-252 09/15/07 11/24/07 11/29/08 12/21/07 <b>09/21/19</b> 11/26/05 09/20/08 09/22/05 11/26/16 10/20/18 <b>nttempts)</b> 09/13/14
(5 c 1. 2. Mo 1. 5. Hig 1. 2. Mo	omplet 25.2 22.9 st touc 5 5 5 5 4 4 4 4 4 4 4 2 60.2 230.4 st tota	ng yards gained per ions) Albany (NY) FIU chdown passes Minnesota at FIU FIU vs Memphis Wagner 9 times es had intercepte at FIU at Minnesota ULM at MT at Marshall assing efficiency Tulsa at LA Tech I offense plays	r completion 11/17/01 11/29/13 d d rating (11 a 11/05/15 61 ru 09/21/13	5-126 11-252 09/15/07 11/24/07 11/29/08 12/21/07 <b>09/21/19</b> 11/26/05 09/20/08 09/22/05 11/26/16 10/20/18 <b>nttempts)</b> 09/13/14 11/11/17
(5 c 1. 2. Mo 1. 5. Hig 1. 2. Hig 1. 2. Mo 1.	omplet 25.2 22.9 st touc 5 5 5 5 4 4 4 4 4 4 4 4 5 5 2 30.4 st tota 96	ng yards gained per ions) Albany (NY) FIU chdown passes Minnesota at FIU FIU vs Memphis Wagner 9-times es had intercepte at FIU at Minnesota ULM at MT at Marshall assing efficiency Tulsa at LA Tech l offense plays at Tulsa	r completion 11/17/01 11/29/13 d d rating (11 a 11/05/15 61 ru 09/21/13	5-126 11-252 09/15/07 11/24/07 11/29/08 12/21/07 <b>09/21/19</b> 11/26/05 09/20/08 09/22/05 11/26/16 10/20/18 <b>attempts)</b> 09/13/14 11/11/17
(5 c 1. 2. Mo 1. 5. Mo 1. 2. Mo 1. 2.	omplet 25.2 22.9 st touc 5 5 5 5 5 4 st pass 5 4 4 4 4 4 4 4 5 5 4 4 4 4 5 5 5 5 5	ng yards gained per ions) Albany (NY) FIU chdown passes Minnesota at FIU FIU vs Memphis Wagner 9 times es had intercepte at FIU at Minnesota ULM at MT at Marshall assing efficiency Tulsa at LA Tech I offense plays at Tulsa MT	r completion 11/17/01 11/29/13 d d rating (11 a 11/05/15 61 ru 09/21/13 45 ru	5-126 11-252 09/15/07 11/24/07 11/29/08 12/21/07 <b>09/21/19</b> 11/26/05 09/20/08 09/22/05 11/26/16 10/20/18 <b>nttempts)</b> 09/13/14 11/11/17
(5 c 1. 2. Mo 1. 5. Mo 1. 2. Mo 1. 2.	omplet 25.2 22.9 st touc 5 5 5 5 5 4 st pass 5 4 4 4 4 4 4 4 5 5 4 4 4 4 5 5 5 5 5	ng yards gained per ions) Albany (NY) FIU chdown passes Minnesota at FIU FIU vs Memphis Wagner 9-times es had intercepte at FIU at Minnesota ULM at MT at Marshall assing efficiency Tulsa at LA Tech l offense plays at Tulsa	r completion 11/17/01 11/29/13 d d rating (11 a 11/05/15 61 ru 09/21/13 45 ru	5-126 11-252 09/15/07 11/24/07 11/29/08 12/21/07 <b>09/21/19</b> 11/26/05 09/20/08 09/22/05 11/26/16 10/20/18 <b>nttempts)</b> 09/13/14 11/11/17
(5 c 1. 2. Moo 1. 5. Moo 1. 2. Moo 1. 2. Moo 1.	omplet 25.2 22.9 st touc 5 5 5 5 4 st pass 5 4 4 4 4 4 4 4 4 5 5 5 5 5 4 4 4 4 4	ng yards gained per ions) Albany (NY) FIU chdown passes Minnesota at FIU FIU vs Memphis Wagner 9 times ces had intercepte at FIU at Minnesota ULM at MT at Marshall assing efficiency Tulsa at LA Tech l offense plays at Tulsa MT l offense yards ga North Texas	r completion 11/17/01 11/29/13 d d rating (11 a 11/05/15 61 ru 09/21/13 45 ru ined 10/21/17 447 rus	5-126 11-252 09/15/07 11/24/07 11/29/08 12/21/07 <b>09/21/19</b> 11/26/05 09/20/08 09/22/05 11/26/16 10/20/18 <b>nttempts)</b> 09/13/14 11/11/17
(5 c 1. 2. Moo 1. 5. Moo 1. 2. Moo 1. 2. Moo 1.	omplet 25.2 22.9 st touc 5 5 5 5 4 st pass 5 4 4 4 4 4 4 4 5 5 5 5 5 4 9 6 95 st tota 5 5 5 5 5 5 5 5 5 5 5 5 5 5 5 5 5 5 5	ng yards gained per ions) Albany (NY) FIU chdown passes Minnesota at FIU FIU vs Memphis Wagner 9 times es had intercepte at FIU at Minnesota ULM at MT at Marshall assing efficiency Tulsa at LA Tech I offense plays at Tulsa MT	r completion 11/17/01 11/29/13 d d rating (11 a 11/05/15 61 ru 09/21/13 45 ru ined 10/21/17 447 rus 11/05/16	5-126 11-252 09/15/07 11/24/07 11/29/08 12/21/07 09/21/19 11/26/05 09/20/08 09/22/05 11/26/16 10/20/18 attempts) 09/13/14 11/11/17 ush,35 pass ush,50 pass

336 rush,321 pass

_					
-1	Hig	hest a	verage gain per pl	ay	
]	L.	9.7	North Texas	10/21/17	83-804
		9.7	at Rice	11/05/16	68-657
1	3.	9.2	UAB	09/06/08	60-554
		9.2	at FIU	11/24/07	62-571
			utilo	11/21/07	02 371
,	Ma	t all r	ourpose yards gain	her	
			North Texas	ieu	10/21/17
	l.				10/21/17
4	2.	880	at MT		11/26/16
. 1	Mos		ourpose attempts		
]	L.	.93	at Tulsa		11/05/15
. :	2.	90	at ODU		10/07/17
		90	at MT		11/26/16
					11/20/10
1	Mos	t noir	nts scored		1. 1. 1. 1.
		69	North Texas		10/21/17
4	2.	58	at ODU		10/07/17
~		1. 1		1.1.1	
1	Mos	st touc	hdowns scored	***	
. 1	1.	9	North Texas		10/21/17
2	2.	8 .	at ODU		10/07/17
		8	New Mexico State	2	11/23/13
		8	at FIU		11/24/07
1	• •	8	at MT		11/26/16
	'	8	FIU		11/29/08
		.8	ODU		
	4 -	8	UDU.		10/06/18
			t returns		
	L	7	Morris Brown Co	ollege	11/09/02
2	2.	6	at Rice		09/28/13
		6	at WKU	·	11/06/10
		6	North Texas		11/08/08
		6	Edward Waters		11/27/04
		1. 1.			
1	Mos	st pun	t return yards	1.	· · · · · · ·
		- F			
1	È e	104	Albany (NY)	11/17/01	4 returns
	i. •	104 95	Albany (NY) Edward Waters	11/17/01	4 returns 6 returns
	l. 2.	104 95	Albany (NY) Edward Waters	11/17/01 11/27/04	4 returns 6 returns
	2.	95	Edward Waters	11/27/04	6 returns
. 1	2. Hig	95 hest a	Edward Waters verage gain per pu	11/27/04	6 returns (2 returns)
.1	2. Hig	95 <b>hest a</b> 27.5	Edward Waters verage gain per pu BCU	11/27/04 <b>int return</b> 09/15/18	6 returns (2 returns) 2-55
.1	2. Hig	95 hest a	Edward Waters verage gain per pu	11/27/04	6 returns (2 returns)
2 .1 .1 .2	2. Hig I. 2.	95 hest a 27.5 26.0	Edward Waters verage gain per pu BCU Albany (NY)	11/27/04 <b>int return</b> 09/15/18	6 returns (2 returns) 2-55
2 1 1 2 1	2. Hig I. 2. Mos	95 hest a 27.5 26.0 st kick	Edward Waters verage gain per pu BCU Albany (NY) returns	11/27/04 <b>int return</b> 09/15/18	6 returns (2 returns) 2-55 4-104
2 1 2 1 1	2. Hig I. 2. Mos	95 hest a 27.5 26.0 st kick 11	Edward Waters verage gain per pu BCU Albany (NY) returns at MT	11/27/04 <b>int return</b> 09/15/18	6 returns (2 returns) 2-55
2 1 2 1 1	2. Hig I. 2. Mos	95 hest a 27.5 26.0 st kick 11	Edward Waters verage gain per pu BCU Albany (NY) returns	11/27/04 <b>int return</b> 09/15/18	6 returns (2 returns) 2-55 4-104
2 1 2 1 1 2	2. Hig I. 2. Mos	95 hest a 27.5 26.0 st kick 11	Edward Waters verage gain per pu BCU Albany (NY) returns at MT	11/27/04 <b>int return</b> 09/15/18	6 returns (2 returns) 2-55 4-104 11/26/16
2 1 2 1 1 2	2. Hig 1. 2. Mos 1. 2.	95 hest a 27.5 26.0 st kick 11 10	Edward Waters verage gain per pu BCU Albany (NY) returns at MT at Louisville	11/27/04 <b>int return</b> 09/15/18	6 returns (2 returns) 2-55 4-104 11/26/16 10/01/05
2 1 1 2 1 1 2 3	2. Hig 1. 2. Mos 1. 2. 3.	95 hest a 27.5 26.0 st kick 11 10 9	Edward Waters verage gain per pu BCU Albany (NY) returns at MT at Louisville	11/27/04 <b>int return</b> 09/15/18	6 returns (2 returns) 2-55 4-104 11/26/16 10/01/05
1 1 1 2 1 1 2 3 1	2. Hig 1. 2. Mos 1. 2. 3.	95 hest a 27.5 26.0 st kick 11 10 9	Edward Waters verage gain per pu BCU Albany (NY) returns at MT at Louisville at UAB return yards	11/27/04 <b>int return</b> 09/15/18	6 returns (2 returns) 2-55 4-104 11/26/16 10/01/05
2 1 1 2 1 1 2 3 1 1	2. Hig 1. 2. Mos 3. Mos	95 hest ar 27.5 26.0 st kick 11 10 9 st kick	Edward Waters verage gain per pu BCU Albany (NY) returns at MT at Louisville at UAB return yards at MT	11/27/04 <b>unt return</b> 09/15/18 11/17/01	6 returns (2 returns) 2-55 4-104 11/26/16 10/01/05 11/07/09 11 returns
2 1 1 2 1 1 2 3 1 1	2. Hig 1. 2. Mos 1. 3. Mos	95 hest a 27.5 26.0 st kick 11 10 9 st kick 291	Edward Waters verage gain per pu BCU Albany (NY) returns at MT at Louisville at UAB return yards	11/27/04 <b>Int return</b> 09/15/18 11/17/01 11/26/16	6 returns (2 returns) 2-55 4-104 11/26/16 10/01/05 11/07/09
2 1 1 2 1 1 2 3 1 1 2	2. Hig 1. 2. Mos 1. 2. 3. Mos 1. 2.	95 hest ar 27.5 26.0 st kick 11 10 9 st kick 291 202	Edward Waters verage gain per pu BCU Albany (NY) returns at MT at Louisville at UAB return yards at MT at MT at Marshall	11/27/04 <b>Int return</b> 09/15/18 11/17/01 11/26/16 10/25/14	6 returns (2 returns) 2-55 4-104 11/26/16 10/01/05 11/07/09 11 returns 6 returns
2 1 1 2 2 1 1 2 2 1 1 2 2 1	2. Hig 1. 2. Mos 1. 3. Mos 1. 2. Hig	95 hest ar 27.5 26.0 st kick 11 10 9 st kick 291 202 hest ar	Edward Waters verage gain per pu BCU Albany (NY) returns at MT at Louisville at UAB return yards at MT at Marshall verage gain per ki	11/27/04 <b>Int return</b> 09/15/18 11/17/01 11/26/16 10/25/14 <b>ck return</b>	6 returns (2 returns) 2-55 4-104 11/26/16 10/01/05 11/07/09 11 returns 6 returns (2 returns)
2 1 1 2 1 1 2 1 1 2 1 1 1	2. Hig 1. 2. Mos 1. 2. 3. Mos 1. 2. Hig	95 hest ar 27.5 26.0 st kick 11 10 9 st kick 291 202 hest ar 52.0	Edward Waters verage gain per pr BCU Albany (NY) returns at MT at Louisville at UAB return yards at MT at Marshall verage gain per ki ODU	11/27/04 <b>Int return</b> 09/15/18 11/17/01 11/26/16 10/25/14 <b>ck return</b> 10/06/18	6 returns (2 returns) 2-55 4-104 11/26/16 10/01/05 11/07/09 11 returns 6 returns 6 returns (2 returns) 3-156
2 1 1 2 1 1 2 1 1 2 1 1 1	2. Hig 1. 2. Mos 1. 3. Mos 1. 2. Hig	95 hest ar 27.5 26.0 st kick 11 10 9 st kick 291 202 hest ar	Edward Waters verage gain per pu BCU Albany (NY) returns at MT at Louisville at UAB return yards at MT at Marshall verage gain per ki	11/27/04 <b>Int return</b> 09/15/18 11/17/01 11/26/16 10/25/14 <b>ck return</b>	6 returns (2 returns) 2-55 4-104 11/26/16 10/01/05 11/07/09 11 returns 6 returns (2 returns)
22 11 22 31 12 23 11 22 11 22	2. Hig 1. 2. Mos 1. 2. 3. Hig 1. 2.	95 hest a 27.5 26.0 st kick 11 10 9 st kick 291 202 hest a 52.0 45.5	Edward Waters verage gain per pr BCU Albany (NY) returns at MT at Louisville at UAB return yards at MT at Marshall verage gain per ki ODU Marist	11/27/04 <b>Int return</b> 09/15/18 11/17/01 11/26/16 10/25/14 <b>ck return</b> 10/06/18	6 returns (2 returns) 2-55 4-104 11/26/16 10/01/05 11/07/09 11 returns 6 returns 6 returns (2 returns) 3-156
22 1 1 2 2 1 1 2 2 1 1 2 2 1 1 2 2 1	2. Hig 1. 2. Mos 1. 2. Mos 1. 2. Hig 1. 2. Mos	95 hest at 27.5 26.0 t kick 291 202 t kick 291 202 hest at 52.0 45.5	Edward Waters verage gain per pr BCU Albany (NY) returns at MT at Louisville at UAB return yards at MT at Marshall verage gain per ki ODU Marist ble returns	11/27/04 <b>Int return</b> 09/15/18 11/17/01 11/26/16 10/25/14 <b>ck return</b> 10/06/18	6 returns (2 returns) 2-55 4-104 11/26/16 10/01/05 11/07/09 11 returns 6 returns 6 returns (2 returns) 3-156
22 1 1 2 2 1 1 2 2 1 1 2 2 1 1 2 2 1	2. Hig 1. 2. Mos 1. 2. Mos 1. 2. Hig 1. 2.	95 hest a 27.5 26.0 st kick 11 10 9 st kick 291 202 hest a 52.0 45.5	Edward Waters verage gain per pr BCU Albany (NY) returns at MT at Louisville at UAB return yards at MT at Marshall verage gain per ki ODU Marist	11/27/04 <b>Int return</b> 09/15/18 11/17/01 11/26/16 10/25/14 <b>ck return</b> 10/06/18	6 returns (2 returns) 2-55 4-104 11/26/16 10/01/05 11/07/09 11 returns 6 returns 6 returns (2 returns) 3-156
2 1 1 2 3 1 1 2 3 1 1 2 1 1 2 1 1 1 1 1	2. Hig 1. 2. Mos 1. 2. 3. Hig 1. 2. Hig 1. 2. Hig	95 hest at 27.5 26.0 t kick 291 202 hest at 52.0 45.5 t fum 1	Edward Waters verage gain per pr BCU Albany (NY) returns at MT at Louisville at UAB return yards at MT at Marshall verage gain per ki ODU Marist ble returns 17 times	11/27/04 <b>Int return</b> 09/15/18 11/17/01 11/26/16 10/25/14 <b>ck return</b> 10/06/18	6 returns (2 returns) 2-55 4-104 11/26/16 10/01/05 11/07/09 11 returns 6 returns 6 returns (2 returns) 3-156
2 1 1 2 3 1 1 2 1 1 2 1 1 2 1 1 2 1 1 2 1 1 2 1 1 2 1 1 2 1 2 1 1 2 2 1 1 2 2 1 1 2 1 2 1 1 2 1 2 1 1 2 1 1 2 1 1 2 1 1 2 1 1 2 1 1 2 1 1 2 1 1 1 2 1 1 2 1 1 1 1 2 1 1 1 1 1 2 1 1 1 1 1 1 2 1	2. Hig 1. 2. Mos 1. 2. 3. Mos 1. 2. Hig 1. 2. Mos	95 hest at 27.5 26.0 t kick 291 202 hest at 52.0 45.5 st fum 1	Edward Waters verage gain per pr BCU Albany (NY) returns at MT at Louisville at UAB return yards at MT at Marshall verage gain per ki ODU Marist ble returns 17 times ble return yards	11/27/04 <b>int return</b> 09/15/18 11/17/01 11/26/16 10/25/14 <b>ck return</b> 10/06/18 09/22/01	6 returns (2 returns) 2-55 4-104 11/26/16 10/01/05 11/07/09 11 returns 6 returns 6 returns (2 returns) 3-156
2 2 2 1 1 1 1 1 1 2 2 3 3 1 1 1 1 1 1 1	2. Hig 1. 2. Mos 1. 2. 3. Mos 1. 2. 2. Mos 1. 2. Mos 1.	95 hest a 27.5 26.0 t kick 11 10 9 st kick 291 202 hest at 52.0 45.5 st fum 1 st fum 99	Edward Waters verage gain per pr BCU Albany (NY) returns at MT at Louisville at UAB return yards at MT at Marshall verage gain per ki ODU Marist ble returns 17 times ble return yards at BCU	11/27/04 <b>int return</b> 09/15/18 11/17/01 11/26/16 10/25/14 <b>ck return</b> 10/06/18 09/22/01 09/08/01	6 returns (2 returns) 2-55 4-104 11/26/16 10/01/05 11/07/09 11 returns 6 returns 6 returns (2 returns) 3-156
2 2 2 1 1 1 1 1 1 2 2 3 3 1 1 1 1 1 1 1	2. Hig 1. 2. Mos 1. 2. 3. Mos 1. 2. Hig 1. 2. Mos	95 hest at 27.5 26.0 t kick 291 202 hest at 52.0 45.5 st fum 1	Edward Waters verage gain per pr BCU Albany (NY) returns at MT at Louisville at UAB return yards at MT at Marshall verage gain per ki ODU Marist ble returns 17 times ble return yards	11/27/04 <b>int return</b> 09/15/18 11/17/01 11/26/16 10/25/14 <b>ck return</b> 10/06/18 09/22/01	6 returns (2 returns) 2-55 4-104 11/26/16 10/01/05 11/07/09 11 returns 6 returns (2 returns) 3-156 4-182
2 2 2 1 1 1 1 1 1 2 2 3 3 1 1 1 1 1 1 1	2. Hig 1. 2. Mos 1. 2. 3. Mos 1. 2. 2. Mos 1. 2. Mos 1.	95 hest a 27.5 26.0 t kick 11 10 9 st kick 291 202 hest at 52.0 45.5 st fum 1 st fum 99	Edward Waters verage gain per pr BCU Albany (NY) returns at MT at Louisville at UAB return yards at MT at Marshall verage gain per ki ODU Marist ble returns 17 times ble return yards at BCU	11/27/04 <b>int return</b> 09/15/18 11/17/01 11/26/16 10/25/14 <b>ck return</b> 10/06/18 09/22/01 09/08/01	6 returns (2 returns) 2-55 4-104 11/26/16 10/01/05 11/07/09 11 returns 6 returns (2 returns) 3-156 4-182
2 2 1 1 1 1 2 2 3 3 1 1 1 1 2 2 3 3 1 1 1 1	2. Hig 1. 2. Mos 1. 2. 3. Mos 1. 2. Hig 1. 2. Mos 1. 2. Mos 1. 2.	95 hest a 27.5 26.0 t kick 11 10 9 st kick 291 202 hest ar 52.0 45.5 st fum 1 st fum 99 34	Edward Waters verage gain per pr BCU Albany (NY) returns at MT at Louisville at UAB return yards at MT at Marshall verage gain per ki ODU Marist ble returns 17 times ble return yards at BCU	11/27/04 <b>int return</b> 09/15/18 11/17/01 11/26/16 10/25/14 <b>ck return</b> 10/06/18 09/22/01 09/08/01	6 returns (2 returns) 2-55 4-104 11/26/16 10/01/05 11/07/09 11 returns 6 returns (2 returns) 3-156 4-182
22 11 12 22 11 12 22 11 11 12 22 11 11 1	2. Hig 1. 2. Mos 1. 2. 3. Mos 1. 2. Hig 1. 2. Mos 1. 2. Mos 1. 2.	95 hest a 27.5 26.0 t kick 11 10 9 st kick 291 202 hest ar 52.0 45.5 st fum 1 st fum 99 34	Edward Waters verage gain per pr BCU Albany (NY) returns at MT at Louisville at UAB return yards at MT at Marshall verage gain per ki ODU Marist ble returns 17 times ble return yards at BCU at ULM	11/27/04 <b>int return</b> 09/15/18 11/17/01 11/26/16 10/25/14 <b>ck return</b> 10/06/18 09/22/01 09/08/01	6 returns (2 returns) 2-55 4-104 11/26/16 10/01/05 11/07/09 11 returns 6 returns (2 returns) 3-156 4-182
2 2 1 1 1 1 1 2 2 3 3 1 1 1 1 1 2 2 3 3 1 1 1 1	2. Hig 1. 2. Mos 1. 2. Mos 1. 2. Mos 1. 2. Mos	95 hest ar 27.5 26.0 t kick 11 10 9 st kick 291 202 hest ar 52.0 45.5 st fum 1 st fum 99 34 st inte:	Edward Waters verage gain per pr BCU Albany (NY) returns at MT at Louisville at UAB return yards at MT at Marshall verage gain per ki ODU Marist ble returns 17 times ble return yards at BCU at ULM rceptions at Charlotte	11/27/04 <b>int return</b> 09/15/18 11/17/01 11/26/16 10/25/14 <b>ck return</b> 10/06/18 09/22/01 09/08/01	6 returns (2 returns) 2-55 4-104 11/26/16 10/01/05 11/07/09 11 returns 6 returns (2 returns) 3-156 4-182
2 2 1 1 1 1 1 2 2 3 3 1 1 1 1 1 2 2 3 3 1 1 1 1	2. Hig 1. 2. VIos 1. 2. VIos 1. 2. VIos 1. 2. VIos 1. 2. VIos 1. 2.	95 hest a 27.5 26.0 t kick 11 10 9 st kick 291 202 hest a 52.0 45.5 st fum 1 st fum 99 34 st inte: 6	Edward Waters verage gain per pr BCU Albany (NY) returns at MT at Louisville at UAB return yards at MT at Marshall verage gain per ki ODU Marist ble returns 17 times ble return yards at BCU at ULM rceptions	11/27/04 <b>int return</b> 09/15/18 11/17/01 11/26/16 10/25/14 <b>ck return</b> 10/06/18 09/22/01 09/08/01	6 returns (2 returns) 2-55 4-104 11/26/16 10/01/05 11/07/09 11 returns 6 returns (2 returns) 3-156 4-182 1 returns 1 returns 1 returns 09/26/15
2 2 1 1 1 1 1 2 2 3 3 1 1 1 1 1 2 2 3 3 1 1 1 1	2. Hig 1. 2. VIos 1. 2. VIos 1. 2. VIos 1. 2. VIos 1. 2. VIos 1. 2.	95 hest a 27.5 26.0 st kick 11 10 9 st kick 291 202 hest a 52.0 45.5 st fum 99 34 st inte: 6 5	Edward Waters verage gain per pr BCU Albany (NY) returns at MT at Louisville at UAB return yards at MT at Marshall verage gain per ki ODU Marist ble returns 17 times ble return yards at BCU at ULM rceptions at Charlotte Arkansas State	11/27/04 <b>int return</b> 09/15/18 11/17/01 11/26/16 10/25/14 <b>ck return</b> 10/06/18 09/22/01 09/08/01	6 returns (2 returns) 2-55 4-104 11/26/16 10/01/05 11/07/09 11 returns 6 returns 3-156 4-182 1 returns 1 returns 1 returns 1 returns
2 1 1 2 2 1 1 1 1 2 2 2 1 1 1 1 2 2 2 1 1 1 1 2 2 2 1 1 1 2 2 2 1 1 1 2 2 2 1 1 1 2 2 2 1 1 1 1 2 2 2 1	2. Hig I. 2. Mos I. 2. 3. Mos I. 2. Hig I. 2. Mos I. 2. Mos I. 2.	95 hest a 27.5 26.0 st kick 11 10 9 st kick 291 202 hest a 52.0 45.5 st fum 1 st fum 99 34 st inte: 6 5 5 5	Edward Waters verage gain per pr BCU Albany (NY) returns at MT at Louisville at UAB return yards at MT at Marshall verage gain per ki ODU Marist ble returns 17 times ble return yards at BCU at ULM rceptions at Charlotte Arkansas State Illinois State	11/27/04 <b>Int return</b> 09/15/18 11/17/01 11/26/16 10/25/14 <b>ck return</b> 10/06/18 09/22/01 09/08/01 10/25/08	6 returns (2 returns) 2-55 4-104 11/26/16 10/01/05 11/07/09 11 returns 6 returns 3-156 4-182 1 returns 1 returns 1 returns 1 returns
1 1 1 1 2 2 2 1 1 1 1 1 2 2 2 1 1 1 1 2 2 2 1 1 1 1 1 1 1 2 2 2 2 2 1 1 1 1 1 1 2 2 2 2 2 1	2. Hig 1. 2. Mos 1. 2. Mos 1. 2. Mos 1. 2. Mos 1. 2. Mos	95 hest a 27.5 26.0 st kick 11 10 9 st kick 291 202 hest a 52.0 45.5 st fum 1 st fum 99 34 st inte: 6 5 5 5 st inte: 6 5 5 5	Edward Waters verage gain per pr BCU Albany (NY) returns at MT at Louisville at UAB return yards at MT at Marshall verage gain per ki ODU Marist ble returns 17 times ble return yards at BCU at ULM rceptions at Charlotte Arkansas State Illinois State	11/27/04 <b>Int return</b> 09/15/18 11/17/01 11/26/16 10/25/14 <b>ck return</b> 10/06/18 09/22/01 09/08/01 10/25/08	6 returns (2 returns) 2-55 4-104 11/26/16 10/01/05 11/07/09 11 returns 6 returns (2 returns) 3-156 4-182 1 returns 1 returns 1 returns 09/26/15 10/28/06 11/20/04
1 1 1 1 2 2 2 1 1 1 1 1 2 2 2 1 1 1 1 2 2 2 1 1 1 1 1 1 1 2 2 2 2 2 1 1 1 1 1 1 2 2 2 2 2 1	2. Hig I. 2. Mos I. 2. 3. Mos I. 2. Hig I. 2. Mos I. 2. Mos I. 2.	95 hest a 27.5 26.0 st kick 11 10 9 st kick 291 202 hest a 52.0 45.5 st fum 1 st fum 99 34 st inte: 6 5 5 5	Edward Waters verage gain per pr BCU Albany (NY) returns at MT at Louisville at UAB return yards at MT at Marshall verage gain per ki ODU Marist ble returns 17 times ble return yards at BCU at ULM rceptions at Charlotte Arkansas State Illinois State	11/27/04 <b>Int return</b> 09/15/18 11/17/01 11/26/16 10/25/14 <b>ck return</b> 10/06/18 09/22/01 09/08/01 10/25/08	6 returns (2 returns) 2-55 4-104 11/26/16 10/01/05 11/07/09 11 returns 6 returns 3-156 4-182 1 returns 1 returns 1 returns 1 returns

2.	139	at Charlotte	09/26/15	6 returns
	1			
		verage gain per		
1.		UTSA	09/27/14	2-85
2.	33.0	Illinois State	11/20/04	5-165
Mo	st tack	des		
1.	110	UAB	11/01/14	32-78
2.	106	at Marshall	10/15/16	- 24-82
		rterback sacks		1.1
1.		BCU	09/07/02	3-8
2.	9.0	North Texas	12/02/17	8-2
Mo	st tack	des for loss		
		BCU	09/07/02	11-6
2.	12.0		09/18/04	12-0
	-12.0	MT	10/15/05	4-2
		bles forced		
1.	6	at Troy		10/26/02
2.	-4	at Eastern Ken	tucky	09/21/02
Me	ot fum	bles recovered		
1.	4	at BCU		09/08/01
1.	4	Albany (NY)		11/17/01
3.	3	at Clemson		09/02/06
5.	3	Minnesota		09/15/07
1.	3	USF		10/06/07
	3	at Troy	2 1	10/26/02
	3	at Ball State		09/14/19
N		hundrung		1 2 4
	10	s breakups at Hawai`i	· · · · · · · · · · · · · · · · · · ·	09/04/04
1.	10	UAB		09/04/04
2	10 9	UAB Tulsa		09/06/08
3.	9	Tuisa		09/13/14
Mo	st blog	cked kicks		1.1.1.1
1.	2	at North Texas		09/22/07
×.	2	at Northern Co		10/16/04
3.	1	36 times		_0,10,01



Graduate Student Junior Diaz

# INDIVIDUAL GAME LEADERS (CURRENT PLAYERS IN BOLD)

Most ca	rries		• • • •
	Singletary, Devin	at WKU	10/28/17
	Singletary, Devin	at MT	09/28/18
	A A A A A A A A A A A A A A A A A A A		
	t yards rushing		
1. 257	Singletary, Devin	at Rice	11/05/16
2. 244	Singletary, Devin	at WKU	24 carries 10/28/17
2. 211	Singletary, Devin	at WRO	36 carries
Highest	average gain per rush	(10 carries	)
1. 13.5	Howell, Greg	BCU	09/16/17
2 120	TAT.	LIM	13-175
2. 12.0	Warren, Jay	UM	09/11/15 11-132
		A.	11-132
Most ru	shing TDs scored		
1. 5	Singletary, Devin	BCU	09/15/18
2. 4	Driskel, Jason	at ODU	10/07/17
4	Parker, Doug	Jacksonville	
4	Singletary, Devin Singletary, Devin	MT at WKU	09/30/17
4	Singletary, Devin	at WKU	10/28/17
Longest	rush from scrimmage		Y.
	Whyte, Kerrith	NT	10/21/17
2. 80	Whitehead, Lucky	at MT	11/22/14
· ·			
	sses attempted	LID	00/10/15
1. 55 2. 54	Driskel, Jason Smith, Rusty	UB ULM	09/19/15 10/27/07
2. 34	Simul, Rusty	ULIVI	10/2//0/
Most pa	sses completed	2-6	
	Smith, Rusty	ULM	10/27/07
2. 33	<b>ROBISON</b> , Chris	Air Force	
33	ROBISON, Chris	Ball State	09/14/19
Highest	percentage passes con	npleted (10	attempts)
	percentage passes con ROBISON, Chris	npleted (10 Air Force	
	percentage passes con ROBISON, Chris		
1. 82.5			<b>09/08/18</b> <b>33-40</b> 11/11/17
1. 82.5	ROBISON, Chris	Air Force	09/08/18 33-40
<ol> <li>82.5</li> <li>82.4</li> </ol>	ROBISON, Chris Driskel, Jason	Air Force	<b>09/08/18</b> <b>33-40</b> 11/11/17
<ol> <li>82.5</li> <li>82.4</li> <li>Most pa</li> </ol>	ROBISON, Chris Driskel, Jason ssing yards	Air Force at LA Tech	09/08/18 33-40 11/11/17 14-17
<ol> <li>82.5</li> <li>82.4</li> <li>Most pa 1. 471</li> </ol>	ROBISON, Chris Driskel, Jason	Air Force at LA Tech Air Force	<b>09/08/18</b> <b>33-40</b> 11/11/17
<ol> <li>82.5</li> <li>82.4</li> <li>Most pa 1. 471</li> </ol>	ROBISON, Chris Driskel, Jason ssing yards ROBISON, Chris	Air Force at LA Tech Air Force	09/08/18 33-40 11/11/17 14-17 09/08/18
<ol> <li>82.5</li> <li>82.4</li> <li>Most pa</li> <li>471</li> <li>463</li> <li>Most pa</li> </ol>	ROBISON, Chris Driskel, Jason ssing yards ROBISON, Chris Smith, Rusty ssing yards gained per a	Air Force at LA Tech Air Force Minnesota attempt (10	09/08/18 33-40 11/11/17 14-17 09/08/18 09/08/18 09/15/07 attempts)
<ol> <li>82.5</li> <li>82.4</li> <li>Most pa <ol> <li>471</li> <li>463</li> </ol> </li> </ol>	ROBISON, Chris Driskel, Jason ssing yards ROBISON, Chris Smith, Rusty	Air Force at LA Tech Air Force Minnesota	09/08/18 33-40 11/11/17 14-17 09/08/18 09/15/07 attempts) 09/13/14
1. 82.5 2. 82.4 Most pa 1. 471 2. 463 Most pa 1. 15.9	ROBISON, Chris Driskel, Jason ssing yards ROBISON, Chris Smith, Rusty ssing yards gained per a Johnson, Jaquez	Air Force at LA Tech Air Force Minnesota Aitempt (10 Tulsa	09/08/18 33-40 11/11/17 14-17 09/08/18 09/15/07 attempts) 09/13/14 20-318
1. 82.5 2. 82.4 Most pa 1. 471 2. 463 Most pa 1. 15.9	ROBISON, Chris Driskel, Jason ssing yards ROBISON, Chris Smith, Rusty ssing yards gained per a	Air Force at LA Tech Air Force Minnesota attempt (10	09/08/18 33-40 11/11/17 14-17 09/08/18 09/15/07 attempts) 09/13/14 20-318 11/23/13
1. 82.5 2. 82.4 Most pa 1. 471 2. 463 Most pa 1. 15.9	ROBISON, Chris Driskel, Jason ssing yards ROBISON, Chris Smith, Rusty ssing yards gained per a Johnson, Jaquez	Air Force at LA Tech Air Force Minnesota Aitempt (10 Tulsa	09/08/18 33-40 11/11/17 14-17 09/08/18 09/15/07 attempts) 09/13/14 20-318
<ol> <li>82.5</li> <li>82.4</li> <li>Most pa</li> <li>471</li> <li>463</li> <li>Most pa</li> <li>15.9</li> <li>14.6</li> </ol>	ROBISON, Chris Driskel, Jason ssing yards ROBISON, Chris Smith, Rusty ssing yards gained per a Johnson, Jaquez	Air Force at LA Tech Air Force Minnesota Minnesota Tulsa N.M. State	09/08/18 33-40 11/11/17 14-17 09/08/18 09/15/07 attempts) 09/13/14 20-318 11/23/13 22-321 mpletions)
<ol> <li>82.5</li> <li>82.4</li> <li>Most pa</li> <li>471</li> <li>463</li> <li>Most pa</li> <li>15.9</li> <li>14.6</li> </ol>	ROBISON, Chris Driskel, Jason ssing yards ROBISON, Chris Smith, Rusty ssing yards gained per a Johnson, Jaquez Johnson, Jaquez	Air Force at LA Tech Air Force Minnesota Minnesota Tulsa N.M. State	09/08/18 33-40 11/11/17 14-17 09/08/18 09/15/07 attempts) 09/13/14 20-318 11/23/13 22-321 mpletions) ()11/17/01
<ol> <li>82.5</li> <li>82.4</li> <li>Most pa <ol> <li>471</li> <li>463</li> </ol> </li> <li>Most pa <ol> <li>14.6</li> </ol> </li> <li>Most pas <ol> <li>25.2</li> </ol> </li> </ol>	ROBISON, Chris Driskel, Jason ssing yards ROBISON, Chris Smith, Rusty ssing yards gained per a Johnson, Jaquez Johnson, Jaquez sing yards gained per com Allen, Jared	Air Force at LA Tech Air Force Minnesota Minnesota Tulsa N.M. State pletion (5 co Albany (NY	09/08/18 33-40 11/11/17 14-17 09/08/18 09/15/07 attempts) 09/13/14 20-318 11/23/13 22-321 mpletions) ()11/17/01 5-126
<ol> <li>82.5</li> <li>82.4</li> <li>Most pa <ol> <li>471</li> <li>463</li> </ol> </li> <li>Most pa <ol> <li>14.6</li> </ol> </li> <li>Most pas <ol> <li>25.2</li> </ol> </li> </ol>	ROBISON, Chris Driskel, Jason ssing yards ROBISON, Chris Smith, Rusty ssing yards gained per a Johnson, Jaquez Johnson, Jaquez	Air Force at LA Tech Air Force Minnesota Minnesota Tulsa N.M. State	09/08/18 33-40 11/11/17 14-17 09/08/18 09/15/07 attempts) 09/13/14 20-318 11/23/13 22-321 mpletions) ()11/17/01 5-126 10/30/04
<ol> <li>82.5</li> <li>82.4</li> <li>Most pa <ol> <li>471</li> <li>463</li> </ol> </li> <li>Most pa <ol> <li>14.6</li> </ol> </li> <li>Most pas <ol> <li>25.2</li> </ol> </li> </ol>	ROBISON, Chris Driskel, Jason ssing yards ROBISON, Chris Smith, Rusty ssing yards gained per a Johnson, Jaquez Johnson, Jaquez sing yards gained per com Allen, Jared	Air Force at LA Tech Air Force Minnesota Minnesota Tulsa N.M. State pletion (5 co Albany (NY	09/08/18 33-40 11/11/17 14-17 09/08/18 09/15/07 attempts) 09/13/14 20-318 11/23/13 22-321 mpletions) ()11/17/01 5-126
<ol> <li>82.5</li> <li>82.4</li> <li>Most pa <ol> <li>471</li> <li>463</li> </ol> </li> <li>Most pa <ol> <li>15.9</li> <li>14.6</li> </ol> </li> <li>Most pas <ol> <li>2.14.6</li> </ol> </li> <li>Most pas <ol> <li>2.2.24.9</li> </ol> </li> </ol>	ROBISON, Chris Driskel, Jason ssing yards ROBISON, Chris Smith, Rusty ssing yards gained per a Johnson, Jaquez Johnson, Jaquez sing yards gained per com Allen, Jared	Air Force at LA Tech Air Force Minnesota Minnesota Tulsa N.M. State pletion (5 co Albany (NY	09/08/18 33-40 11/11/17 14-17 09/08/18 09/15/07 attempts) 09/13/14 20-318 11/23/13 22-321 mpletions) ()11/17/01 5-126 10/30/04
<ol> <li>82.5</li> <li>82.4</li> <li>Most pa <ol> <li>471</li> <li>463</li> </ol> </li> <li>Most pa <ol> <li>15.9</li> <li>14.6</li> </ol> </li> <li>Most pasa <ol> <li>2.14.6</li> </ol> </li> <li>Most pasa <ol> <li>2.24.9</li> </ol> </li> <li>Most to <ol> <li>5</li> </ol> </li> </ol>	ROBISON, Chris Driskel, Jason Ssing yards ROBISON, Chris Smith, Rusty ssing yards gained per a Johnson, Jaquez Johnson, Jaquez sing yards gained per com Allen, Jared Allen, Jared uchdown passes Smith, Rusty	Air Force at LA Tech Air Force Minnesota Minnesota Tulsa N.M. State pletion (5 co Albany (NY	09/08/18 33-40 11/11/17 14-17 09/08/18 09/15/07 attempts) 09/13/14 20-318 11/23/13 22-321 mpletions) ()11/17/01 5-126 10/30/04 9-224
1. 82.5 2. 82.4 Most pa 1. 471 2. 463 Most pa 1. 15.9 2. 14.6 Most pas 1. 25.2 2. 24.9 Most to 1. 5 5	ROBISON, Chris Driskel, Jason Ssing yards ROBISON, Chris Smith, Rusty ssing yards gained per a Johnson, Jaquez Johnson, Jaquez sing yards gained per com Allen, Jared Allen, Jared uchdown passes Smith, Rusty Smith, Rusty	Air Force at LA Tech Air Force Minnesota Tulsa N.M. State Albany (NY at FAMU Minnesota FIU	09/08/18 33-40 11/11/17 14-17 09/08/18 09/15/07 attempts) 09/13/14 20-318 11/23/13 22-321 mpletions) ()11/17/01 5-126 10/30/04 9-224 09/15/07 11/29/08
1. 82.5 2. 82.4 Most pa 1. 471 2. 463 Most pa 1. 15.9 2. 14.6 Most pas 1. 25.2 2. 24.9 Most to 1. 5 5 5	ROBISON, Chris Driskel, Jason Ssing yards ROBISON, Chris Smith, Rusty ssing yards gained per a Johnson, Jaquez Johnson, Jaquez sing yards gained per com Allen, Jared Allen, Jared uchdown passes Smith, Rusty Smith, Rusty Smith, Rusty Smith, Rusty	Air Force at LA Tech Air Force Minnesota Aitempt (10) Tulsa N.M. State N.M. State Albany (N) at FAMU Minnesota FIU vs Memphi	09/08/18 33-40 11/11/17 14-17 09/08/18 09/15/07 attempts) 09/13/14 20-318 11/23/13 22-321 mpletions) ()11/17/01 5-126 10/30/04 9-224 09/15/07 11/29/08 s12/21/07
1. 82.5 2. 82.4 Most pa 1. 471 2. 463 Most pa 1. 15.9 2. 14.6 Most pas 1. 25.2 2. 24.9 Most to 1. 5 5 5 5 5	ROBISON, Chris Driskel, Jason Ssing yards ROBISON, Chris Smith, Rusty Ssing yards gained per a Johnson, Jaquez Johnson, Jaquez Sing yards gained per com Allen, Jared Allen, Jared Allen, Jared Smith, Rusty Smith, Rusty Smith, Rusty Smith, Rusty Smith, Rusty Smith, Rusty Smith, Rusty Smith, Rusty	Air Force at LA Tech Air Force Minnesota ttempt (10 Tulsa N.M. State N.M. State Albany (NY at FAMU at FAMU Minnesota FIU vs Memphi Wagner	09/08/18 33-40 11/11/17 14-17 09/08/18 09/15/07 attempts) 09/13/14 20-318 11/23/13 22-321 mpletions) ()11/17/01 5-126 10/30/04 9-224 09/15/07 11/29/08 s12/21/07 09/21/19
1. 82.5 2. 82.4 Most pa 1. 471 2. 463 Most pa 1. 15.9 2. 14.6 Most pas 1. 25.2 2. 24.9 Most to 1. 5 5 5	ROBISON, Chris Driskel, Jason Ssing yards ROBISON, Chris Smith, Rusty Ssing yards gained per a Johnson, Jaquez Johnson, Jaquez Sing yards gained per com Allen, Jared Allen, Jared Allen, Jared Muchdown passes Smith, Rusty Smith, Rusty	Air Force at LA Tech Air Force Minnesota Aitempt (10) Tulsa N.M. State N.M. State Albany (N) at FAMU Minnesota FIU vs Memphi	09/08/18 33-40 11/11/17 14-17 09/08/18 09/15/07 attempts) 09/13/14 20-318 11/23/13 22-321 mpletions) ()11/17/01 5-126 10/30/04 9-224 09/15/07 11/29/08 s12/21/07 09/21/19
1. 82.5 2. 82.4 Most pa 1. 471 2. 463 Most pa 1. 15.9 2. 14.6 Most pas 1. 25.2 2. 24.9 Most to 1. 5 5 5 5 4. 4	ROBISON, Chris Driskel, Jason Ssing yards ROBISON, Chris Smith, Rusty Ssing yards gained per a Johnson, Jaquez Johnson, Jaquez Sing yards gained per com Allen, Jared Allen, Jared Allen, Jared Smith, Rusty Smith, Rusty Smith, Rusty Smith, Rusty Smith, Rusty Smith, Rusty Smith, Rusty Smith, Rusty	Air Force at LA Tech Air Force Minnesota ttempt (10 Tulsa N.M. State N.M. State Albany (NY at FAMU at FAMU Minnesota FIU vs Memphi Wagner	09/08/18 33-40 11/11/17 14-17 09/08/18 09/15/07 attempts) 09/13/14 20-318 11/23/13 22-321 mpletions) ()11/17/01 5-126 10/30/04 9-224 09/15/07 11/29/08 s12/21/07 09/21/19
1. 82.5 2. 82.4 Most pa 1. 471 2. 463 Most pa 1. 15.9 2. 14.6 Most pas 1. 25.2 2. 24.9 Most to 1. 5 5 5 4. 4 4	ROBISON, Chris Driskel, Jason ssing yards ROBISON, Chris Smith, Rusty ssing yards gained per a Johnson, Jaquez Johnson, Jaquez Johnson, Jaquez didama and a space sing yards gained per com Allen, Jared Allen, Jared Allen, Jared Allen, Jared smith, Rusty Smith, Rusty	Air Force at LA Tech Air Force Minnesota ttempt (10 Tulsa N.M. State N.M. State Albany (NY at FAMU at FAMU Minnesota FIU vs Memphi Wagner	09/08/18 33-40 11/11/17 14-17 09/08/18 09/15/07 attempts) 09/13/14 20-318 11/23/13 22-321 mpletions) ()11/17/01 5-126 10/30/04 9-224 09/15/07 11/29/08 s12/21/07 09/21/19
1. 82.5 2. 82.4 Most pa 1. 471 2. 463 Most pa 1. 15.9 2. 14.6 Most pas 1. 25.2 2. 24.9 Most to 1. 5 5 5 4. 4 4	ROBISON, Chris Driskel, Jason Ssing yards ROBISON, Chris Smith, Rusty Ssing yards gained per a Johnson, Jaquez Johnson, Jaquez Johnson, Jaquez Milen, Jared Allen, Jared Allen, Jared Allen, Jared Smith, Rusty Smith, Rusty Smith	Air Force at LA Tech Air Force Minnesota ttempt (10 Tulsa N.M. State N.M. State Albany (NY at FAMU at FAMU Minnesota FIU vs Memphi Wagner	09/08/18 33-40 11/11/17 14-17 09/08/18 09/15/07 attempts) 09/13/14 20-318 11/23/13 22-321 mpletions) ()11/17/01 5-126 10/30/04 9-224 09/15/07 11/29/08 s12/21/07 09/21/19 09/14/19 II
1. 82.5 2. 82.4 Most pa 1. 471 2. 463 Most pa 1. 15.9 2. 14.6 Most pas 1. 25.2 2. 24.9 Most to 1. 5 5 5 4. 4 4 4 Most pa	ROBISON, Chris Driskel, Jason ssing yards ROBISON, Chris Smith, Rusty ssing yards gained per a Johnson, Jaquez Johnson, Jaquez Johnson, Jaquez didama and a space sing yards gained per com Allen, Jared Allen, Jared Allen, Jared Allen, Jared smith, Rusty Smith, Rusty	Air Force at LA Tech Air Force Minnesota ttempt (10 Tulsa N.M. State N.M. State Albany (NY at FAMU Minnesota FIU vs Memphi Wagner Ball State	09/08/18 33-40 11/11/17 14-17 09/08/18 09/15/07 attempts) 09/13/14 20-318 11/23/13 22-321 mpletions) ()11/17/01 5-126 10/30/04 9-224 09/15/07 11/29/08 s12/21/07 09/21/19 09/14/19 II 10/20/18

09/20/08

Hi	ghest	passing efficiency ration	ng (10 atter	npts)
		Johnson, Jaquez	Tulsa	09/13/14
		Driskel, Jason	at LA Tech	11/11/17
Lo	ngest	pass completion	1.	
		Parr, Daniel	Navy	09/01/17
	94	Johnson, Jaquez	RICE	10/10/15
2.	94	Johnson, Jaquez	RICE	10/10/15
2				
		sses caught		
1.	15	Crissinger-Hill, Anthony		
2.	12	Durante, Jovon	Air Force	09/08/18
			1	
M	ost yaı	ds receiving		
		Woods, Kalib	NT	12/02/17
1			· 61	eceptions
2	204	Dukes, William		12/01/12
5	-01			eceptions
-				cceptions
TT:	abast		4:00 (2 mas	antional
	•	average gain per recep		· · · · · · · · · · · · · · · · · · ·
1.	39.5	Tellis, Brittney	at Eastern	
			09/21/02	4-158
2.	39.3	Woods, Kalib	at LA Tech	-
			11/11/17	3-118
				· · · · · ·
M	ost TD	receptions		
1.		ANTOINE, Deangelo	Wagner	09/21/19
2.		Gent, Cortez	FIU	11/29/08
2.	3	MITCHELL, John	Ball State	09/14/19
	3	WITCHILL, John	Dall State	09/14/19
				1
	· ·	pass reception		
	95	WRIGHT, Willie	Navy	09/01/17
2.	94	Solomon, Kamrin	RICE	10/10/15
		al offense plays	· · · ·	
1.	65	Johnson, Jaquez	MT	09/21/13
			15 rus	sh,50 pass
2.	64	Driskel, Jason	UB	09/19/15
-		,,,,,,,,,,,,,,,,,,,,,,,,,,,,,,,,,,		sh,55 pass
			,	511,00 pubb
M	act tot	al offense yards gained	1	
		ROBISON, Chris		00/00/10
1.	462	RODISON, CHIIS	Air Force	
	1.			,471 pass
2.	449	Smith, Rusty	Minnesota	
			-14 rush	1,463 pass
Hi	ghest	average gain per play	(20 plays)	
1.	12.8	Smith, Rusty	at UL	10/24/09
				28-359
2.	12.6	Driskel, Jason	at Rice	11/05/16
	2.1			25-315
		· · · · · · · · · · · · · · · · · · ·		
Ň	act all	purpose yards gained		
1		Singletary, Devin		11/20/16
1.	396	0 1	at MT	11/26/16
2.	288	Singletary, Devin	at Rice	11/05/16
				1.
		-purpose attempts		
1.	38	Singletary, Devin	at WKU	10/28/17
1.0	38	Singletary, Devin	at MT	11/26/16
3.	35	Singletary, Devin	at MT	09/28/18
	35	Wallace, Jonathan	at Navy	11/03/12
	1	· · · · · · · · ·		
M	oct no	ints scored		
	-		PCU	00/15/19
1.		Singletary, Devin	BCU	09/15/18
2.	24	5 times	THE S	
28		and the start of	· Allen	
		ichdowns scored	·	
1.	5	Singletary, Devin	BCU	09/15/18
2.	4	5 times	15-27	
	60.2	a producer of	S. Mary	Sec. 1.

	AY	EK9 I	ND	ULUJ	
M	ost ext	ra points mad	le by kic	king	
		Joseph, Greg			10/21/17
2.	8 -	Joseph, Greg	I	at MT	11/26/16
		ra points atte			10/01/17
1.		Joseph, Greg	I	NT	10/21/17
2.	8	4 times	1	11, 11,	Y
M	ast noi	ints scored by	kicking		
		Joseph, Greg		NT	10/21/17
		Joseph, Greg		at ODU	11/28/15
3.		Joseph, Greg		at Tulsa	11/05/15
		1 0			
M	ost fiel	d goals attem	pted		
1.	5	Anderson, M	itch	at South Al	abama
					10/20/12
		Joseph, Greg	I.O 🍦	at ODU	11/28/15
3.	4	5 times			
		d goals made		at MAronaia	00/20/14
1.	4 4	Joseph, Greg		at Wyoming at ODU	
3.		7 times		atobu	11/20/13
5.	5	, times	0		
Lo	ngest	field goal mad	le	1	
		Joseph, Greg		Navy	09/01/17
	53	Anderson, M			11/03/12
M	ost pu	nts	0	0.	
1.	11	Groody, Mick	tey	at Troy	11/19/11
	11	Rickel, Ryan	1. 5 3.13	at Wisconsin	A
	11	Rosas, Andy		at Eastern I	
	10		11		11/16/02
4.	10	4 times	Nº LA		
M	act was	de nunting		:	
	•	ds punting Schomp, Dalt	on	WKU	10/29/16
ţ.	400	Schonip, Dan	011	WKO	10/29/10 10 punts
2.	462	Kelly, Sean		at Auburn	
					10 punts
	· · · ·				· · · · ·
Hi	ghest	average yards	per pun	t (3 punts)	
1.	64.3	Schomp, Dalt	on	ODU	11/19/16
					3-193
2.	53.5	Schomp, Dalt	on	at UTEP -	10/24/15
	1.1.1				4-214
	11.4		*		
		nts downed in			0010012
		Schomp, Dalt	on	SIU	09/03/16
2.	4	five times			
i.	ngast	nunt			
	ngest	Schomp, Dalt	on	at UTEP	10/24/15
		Groody, Mick		FIU	10/24/13
	73	Schomp, Dalt		at Tulsa	11/05/15
		- shonip, Dait		at ruisu	-1,90,10
Lo	ngest	punt return			
		Tellis, Brittne	y	Albany (NY	7)11/17/01
	73	Whitehead, L		ODU	11/29/14
		kick return	1		
		Whyte, Kerrit		ODU	10/06/18
2.	98	Whyte, Kerrit	h	at LA Tech	11/11/17
			1		10,0
		interception 1	eturn		1: /
1:	95	Rose, Ocie	1.1.3	Marshall	10/15/15
2.	07	Unghlas MU		at Ion	10/17/15
۷.	87	Hughley,Will	ie .	at James M	09/14/02
			"and and	· · · · · · · · · · · · · · · · · · ·	07/14/02

Most fumble returnsMost fumble returnsMost guarterback sacks1. 99Osborne, Taurian at ULMat BCU09/08/01 10/25/081. 117 times1. 4.5Wright, MartinFIU11/29/134.12. 34Hancock, Michaelat ULM10/25/08Image: same same same same same same same same
2. 34Hancock, Michaelat ULM10/25/08Most seturn yards19Osborne, Taurianat BCU09/08/01Most seturns14.0Most seturns111/28/154.01. 6Tellis, BrittneyMorris Brown11/09/022. 34Hancock, Michaelat ULM10/25/0814.12. 4.0Hendrickson, Treyat ODU11/28/154.06Tellis, BrittneyEdward Waters11/27/042. 34Hancock, Michaelat ULM10/25/081. 4.5Wright, MartinFIU11/29/134.13. 5five times11/27/04Hancock, Michaelat ULM10/25/081. eturns4.0Sloan, JohnnieBCU09/07/024.03. 5five times11/17/01Polo, TaviousMinnesota 09/15/073Small, CoreyArkansas State10/28/061. 2Hendrickson, TreyWKU10/18/141. 04Tellis, BrittneyAlbany (NY)11/17/014 returns3Smith, D'JounTulane11/03/172Parms, Damianat ECU09/05/132. 95Tellis, BrittneyEdward Waters3Young, JalenMarshall11/03/172Sincere, CergilleMinnesota 09/15/072. 95Tellis, BrittneyEdward Waters3Young, JalenMarshall11/03/172Sincere, CergilleMinnesota 09/15/072. 95Tellis, BrittneyEdward Waters3Young, JalenMarshall11/03/172Sincere, CergilleMinn
Most junt returnsMost furtherNorris BrownI returnsNorris BrownI returnsNorrig BrownI returnsNorrig BrownI returnsNorrig BrownI returnsI returnsNorrig BrownI returnsI returnsNorrig BrownI returnsI returnsNorrig BrownI returnsI returnsI valueI value <th< td=""></th<>
Most jurt returns       1. 99       Osborne, Taurian       at BCU       09/08/01       Most iscles for loss         1. 6       Tellis, Brittney       Morris Brown       11/09/02       2. 34       Hancock, Michael       at ULM       10/25/08       2. 4.0       Hendrickson, Trey       at ODU       11/28/15       4.0         6       Tellis, Brittney       Edward Waters       11/27/04       1       Amost interceptions       4.0       Laskowski, Chris       at MT       09/18/04       4.0         3. 5       five times       Most interceptions       1. 3       Polo, Tavious       Minnesot 09/15/07       4.0       Stoan, Johnnie       BCU       09/07/02       4.0         1. 104       Tellis, Brittney       Albany (NY)       1       10/28/06       1. 2       Hendrickson, Trey       WKU       10/18/14         2. 95       Tellis, Brittney       Albany (NY)       3       Smith, D'Joun       Tulane       11/03/17       2       Parms, Damian       at ECU       09/05/13         2. 95       Tellis, Brittney       Edward Waters       3       Young, Jalen       Marshall       11/03/17       2       Sincere, Cergille       Minmesota       09/15/07         2. 95       Tellis, Brittney       Edward Waters       5.2
1. 6Tellis, BrittneyMorris Brown 11/09/022. 34Hancock, Michael1 returns at ULM1 returns 10/25/08 1 returns1. 4.5Wright, Martin at ODUFIU11/29/134.16Tellis, BrittneyEdward Waters 11/27/0411/27/042. 34Hancock, Michaelat ULM10/25/08 1 returns2. 4.0Hendrickson, Trey 4.0at ODU11/28/154.03. 5five times11/27/04Most interceptions4.0Sloan, JohnnieBCU09/07/024.04.0St. Clair, RobertMT10/15/051-11. 3Small, CoreyArkansas StateMost furbles forced1. 104Tellis, BrittneyAlbany (NY) 11/17/014 returns3Smith, D'JounTulane11/02/132Parms, Damianat ECU09/05/132. 95Tellis, BrittneyEdward Waters 11/27/043Young, JalenMarshall11/03/172Sincere, CergilleMinnesota09/15/072Smith, D'Joun5. 2Nine times5. 2Nine times2Smith, D'Jounat USF09/14/132Swain, Quentinat Troy10/26/02112Smith, D'Jounat USF09/14/133Soung, JalenKarshall11/03/172Smith, D'Jounat USF09/14/132Smith, D'Jounat USF09/14/134Soung, Quentinat Troy10/26/02Soung, Quentinat Troy10/26/02Soung, Soung, Quentinat Troy
11/09/02       2. 34       Hancock, Michael       at ULM       10/25/08       2. 4.0       Hendrickson, Trey       at ODU       11/28/15       4.0         6       Tellis, Brittney       Edward Waters       11/27/04       1<
11/27/04Most interceptions4.0Sloan, JohnnieBCU09/07/024.03. 5five times1. 3Polo, TaviousMinnesota 09/15/074.0St. Clair, RobertMT10/15/051.1Most punt return yards3Small, CoreyArkansas StateMost furbles forced1.2Hendrickson, TreyWKU10/18/141. 104Tellis, BrittneyAlbany (NY)3Smith, D'JounTulane11/02/132Parms, Damianat ECU09/07/024.02. 95Tellis, BrittneyEdward Waters3Young, JalenMarshall11/03/172Sincere, CergilleMinnesota09/15/0711/27/046 returns5.2Nine timesImage to the times2Smith, D'Jounat USF09/14/132Swain, Quentinat Troy10/26/0210/26/02Swain, Quentinat Troy10/26/02
3. 5 five times       Most interceptions       4.0 St. Clair, Robert MT 10/15/05 1-1         Nost punt return yards       1. 3 Polo, Tavious       Minnesota 09/15/07         A. 104 Tellis, Brittney       Albany(NY)       3 Small, Corey       Arkansas State         1. 104 Tellis, Brittney       Albany(NY)       11/17/01 4 returns       3 Smith, D'Joun       Tulane 11/02/13       2 Parms, Damian       at ECU       09/05/13         2. 95 Tellis, Brittney       Edward Waters       3 Young, Jalen       Marshall 11/03/17       2 Sincere, Cergille       Minnesota 09/15/07         11/27/04 6 returns       5. 2       Nine times       2       Smith, D'Joun       at USF       09/14/13         2       Swain, Quentin       at Troy       10/26/02
Most punt return yards1. 3Polo, Tavious 3Minnesota 09/15/07 Arkansas StateMost fumbles forced1. 104Tellis, BrittneyAlbany (NY)11/17/01 4 returns3Small, CoreyArkansas State1. 2Hendrickson, TreyWKU10/18/142. 95Tellis, BrittneyEdward Waters3Smith, D'JounTulane11/02/132Parms, Damianat ECU09/05/1311/27/046 returns5. 2Nine timesMarshall11/03/172Sincere, CergilleMinnesota09/15/072Smith, D'Joun5. 2Nine times2Smith, D'Jounat USF09/14/132Swain, Quentinat Troy10/26/02
Most punt return yards3Small, CoreyArkansas StateMost fumbles forced1. 104 Tellis, BrittneyAlbany (NY)10/28/061. 2Hendrickson, TreyWKU10/18/142. 95 Tellis, BrittneyEdward Waters3Smith, D'JounTulane11/02/132Parms, Damianat ECU09/05/1311/27/04 6 returns5. 2Nine times5. 2Nine times2Smith, D'Jounat USF09/14/132Swain, Quentinat Troy10/26/02
1. 104Tellis, BrittneyAlbany (NY) 11/17/01 4 returns3Smith, D'JounTulane10/28/061. 2Hendrickson, TreyWKU10/18/142. 95Tellis, BrittneyEdward Waters 11/27/04 6 returns3Smith, D'JounTulane11/02/132Parms, Damianat ECU09/05/132Sincere, CergilleMinnesota09/15/073Young, JalenMarshall11/03/172Sincere, CergilleMinnesota09/15/07411/27/04 6 returns5. 2Nine times2Smith, D'Jounat USF09/14/132Swain, Quentinat Troy10/26/02
11/17/01 4 returns3Smith, D'JounTulane11/02/132Parms, Damianat ECU09/05/132. 95Tellis, BrittneyEdward Waters3Young, JalenMarshall11/03/172Sincere, CergilleMinnesota09/15/0711/27/04 6 returns5. 2Nine times2Smith, D'Jounat USF09/14/132Swain, Quentinat Troy10/26/02
2. 95Tellis, BrittneyEdward Waters3Young, JalenMarshall11/03/172Sincere, CergilleMinnesota09/15/0711/27/046 returns5. 2Nine times2Smith, D'Jounat USF09/14/132Swain, Quentinat Troy10/26/02
11/27/04         6 returns         5.         2         Nine times         2         Smith, D'Joun         at USF         09/14/13           2         Swain, Quentin         at Troy         10/26/02
2 Swain, Quentin at Troy 10/26/02
Highest average gain per punt return (2 returns)Most interception return yards2Young, Jalenat NT11/15/18
1. 35.5     Whitehead, Lucky     Tulsa     1. 104     Hughley, Willie     Illinois State 11/20/04
09/13/14 2-71 2 returns Most fumbles recovered
2. 30.3 Whitehead, Lucky at Wyoming2. 95 Rose, OcieMarshall10/17/151. 2Bartels, Krisat Troy12/01/07
09/20/14 3-91 1 returns 2 Joseph, Frantz NT 11/08/08
2 Osborne, Taurian at BCU 09/08/01
Most kick returnsHighest average gain per interception return (2 returns)2SMITH, RashadBall State 09/14/19
1. 7       Edgecomb, DiIvory at Troy       12/01/07       1. 52.0       Hughley, Willie       Illinois State       4. 1       23 times including
2. 6 10 times 11/20/04 2-104
2. 30.5 Milstead, Christian at Southern Miss Most pass breakups
Most kick return yards         11/16/13         2-61         1.4         Joseph, Greg         UAB         09/06/08
1. 202       Smith, D'Joun       at Marshall       4       Small, Corey       at South Carolina
10/25/14 6 returns <b>Most tackles</b> 09/23/06
2. 185     Whyte, Kerrith     at MT     1. 18     Small, Corey     at Kentucky     3. 3     13 times
11/26/16 6 returns 09/29/07 14-4
18   Terry, Jerrell   at Eastern Illinois   Most blocked kicks
Highest average gain per kick return (2 returns)       11/16/02       7-11       1.       1       39 times
1. 64.0         Whyte, Kerrith         at LA Tech         11/11/17         3. 16         7 times
2-128
2. 56.0 Jackson, Anthony Marist 09/22/01 3-168
3-100

# **GAME ATTENDANCE RECORDS**

Away

### At Home in FAU Stadium

			Sec. Sec.								
	Date	Opponent	W/L	Score	Attendance	Date	Opponent	W/L	Score A	ttendance	
	09/07/19	UCF	L	48-14	30,811	08/31/19	at Ohio State	L	21-45	103,228	
	09/11/15	Miami	L	44-20	30,321	09/22/12	at Alabama	L.	7-40	101,821	
	10/15/11 -	WKU	Ĺ	20-0	29,103	09/06/14	at Alabama	L	41-0	100,306	
	09/01/17	Navy	L	42-19	28,481	11/20/10	at Texas	L	51-17	99,799	
•	12/19/17	Boca Bowl vs Akron	W	50-3	25,912	08/30/08	at Texas	L	52-10	98,053	
	11/18/17	FIU	W	52-24	24,116	11/17/07	at Florida	L	55-23	90,107	
	09/08/18	Air Force	W	33-27	24,101	11/21/15	at Florida	L	20-14 (OT	Г) 90,107	
	10/20/18	Marshall	·L •. /	31-7	23,825	08/30/14	at Nebraska	L	55-7	91,441	
	10/07/17	ODU	W	58-28	20,118	09/03/11	at Florida	L	41-3	88,708	
	10/12/13	Marshall	L	24-23	19,760	09/01/18	at Oklahoma	L	63-14	86,402	
	09/15/18	Bethune-Cookman	W	49-28	19,017	09/03/09	at Nebraska	L	49-3	85,719	
	11/07/15	at WKU	L	35-19 -	18,421	09/24/11	at Auburn	L	30-14	82,249	
	10/06/18	ODU	W	52-33	18,204	09/09/17	at Wisconsin	L	31-14	77,542	
	11/01/14	UAB	L	31-28	17,724	09/19/09	at South Carolina	L'., '	38-16	72,017	
	10/17/15	Marshall	L	33-17	17,129	09/23/06	at South Carolina	L	45-6	70,860	•
	09/16/17	Bethune-Cookman	W	45-0	16,743	09/13/08	at Michigan State	L	17-0	70,321	
	11/11/17	at La Tech	W	48-23	16,511	09/10/11	at Michigan State	L	44-0	70,249	
4	10/31/15	FIU	W	31-17	16,432	09/29/07	at Kentucky	L	45-17	65,927	
						09/10/16	at Miami	L	38-10	57,123	

### **PROGRAM SEASON RECORDS**

		INUU	L
Rushing yards		Average yards/pass	
1. 3994 (665-3994)	2017		20
2. 2923 (566-2923)	2018		20
3. 2258 (472-2258)	2016		20
4. 2185 (499-2185) 5. 1977 (497-1977)	2013 2015		20 20
5. 15/7 (157 15/7)	2015	3. 7.7 (103 237 4) 2	
Rushing attempts		Average yards/completio	'n
1. 665 (665-3994)	2017		20
2. 566 (566-2923)	2018		20
3. 554 (554-1788)	2003		20
4. 499 (499-2185)	2013		20
5. 497 (497-1977)	2015	5. 13.6 (243-457-15) 2	20
Rushing TDs		Passing yards/game	
1. 52	2017		20
2. 35	2018		20
3. 31	2016		20
4. 21	2013		20
. 5. 17	2007	5. 254.8 (13 games) 2	20
17 17	2003	Total offence yande	
17	2009	<b>Total offense yards</b> 1. 6977 (1026-6977) 2	20
Average yards/rush			20
1. 6.01 (665-3994)	2017		20
2. 5.16 (566-2923)	2018		20
3. 4.78 (472-2258)	2016	5. 5185 (878-5185) 2	20
4. 4.43 (443-1963)	2014		
5. 4.38 (499-2185)	2013	TDs responsible for	
Duching yards/game			20
Rushing yards/game 1. 285.3 (14 games)	2017		20 20
2. 243.6 (12 games)	2018		20
3. 188.2 (12 games)	2016		20
4. 182.1 (12 games)	2013		
5. 164.8 (12 games)	2015	Total offense/game	
		1. 498.4 (14 games) 2	20
Pass attempts		2. 483.0 (12 games) 2	20
1. 502 (291-502-11)	2007		20
2. 457 (243-457-15)	2008		20
3.444(257-444-7)	2009	5. 413.0 (7 gan	ne
4. 416 (265-416-6) 5. 394 (206-394-12)	2012 2015	2019	
5. 594 (200 594 12)	2015	Total offense/play	
Pass completions	· · · ·		20
1. 291 (291-502-11)	2007		20
2. 265 (265-416-6)	-2012		20
3. 257 (257-444-7)	2009		20
4. 249 (249-385-9)	2003	5. 5.70 (838-4779) 2	20
5. 243 (243-457-15)	2008	All purpose yards	
Passing yards	· · · ·		20
1. 3784 (291-502-11)	2007		20
2. 3418 (249-385-9)	2003		20
3. 3356 (257-444-7)	2009	4. 6634 2	20
4. 3312 (243-457-15)	2008	5. 6577 2	20
5. 3212 (218-369-13)	2004		
Passing TDe		All purpose yards/game	20
Passing TDs 1. 33	2007		20 20
2. 29	2007		20
3. 26	2009		20
4. 25	2008		20
5. 21	2017	11.1	
Dessee he dine		Total points scored	
Passes had intercepted	2005	1. 568 (75 TD,	0
$\begin{array}{cccccccccccccccccccccccccccccccccccc$	2005		20
$\begin{array}{cccccccccccccccccccccccccccccccccccc$	2011 2008		20
15 (226-364-15)	2018	3. 404 (52 TD,	
5. 14 (189-352-14)	2006	50 PAT, 12 FG) 2	20
14 (193-342-14)	2010	4. 373 (50 TD,	• .
	1.	41 PAT, 10 FG) 2	20
Pass completion pct	2017	5. 329 (44 TD,	10
1. $64.8$ (234-361-7) 2. $64.7$ (240 385 0)	2017	38 PAT, 8 FG) 2	20
2. $64.7$ (249-385-9) 3. $63.7$ (265-416-6)	2003	Touchdowne scored	1
3. 63.7 (265-416-6) 4. 62.1 (226-364-15)	2012 2018	<b>Touchdowns scored</b> 1. 75 (52 rush, 21 rcv, 2 re	et)
4. 62.1 (226-364-13) 5. 59.1 (218-369-13)	2018		20
(210 505 15)		2. 52 (17 rush, 29 rcv, 6 re	
Pass efficiency			20
1. 159.4 (249-385-9)	2003	3. 50 (35 rush, 14 rcv, 1 re	et)
2. 149.5 (234-361-7)	2017	2	20
3. 141.9 (163-257-4)	2019		20
4. 140.4 (218-369-13)	2004	5. 44 (17 rush, 26 rcv, 1 re	
5. 138.6 (291-502-11)	2007	1. Stand Stand Stand	20
		and the second sec	

ards/pass			
249-385-9)	2003	PAT kicks made	
218-369-13)	2004	1. 65 (65-69)	2017
234-361-7)	2017	2. 48 (48-49)	2003
226-364-15)	2018	3. 44 (44-46)	2007
163-257-4)	2019	4. 39 (39-42)	2018
103-237-4)	2017		2016
	- 10 m	39 (39-39)	2010
ards/complet			
218-369-13)	2004	PAT kicks attempted	
116-256-11)	2001	1. 69 (65-69)	2017
122-254-8)	2002	2. 49 (48-49)	2003
249-385-9)	2003	3. 46 (44-46)	2007
243-457-15)	2008	4. 43 (37-43)	2009
243-437-13)	2000		
		5. 42 (39-42)	2018
ards/game			
13 games)	2007	PAT kick pct	
7 games)	2019	1. 100.0 (39-39)	2016
12 games)	2009	100.0 (28-28)	2015
	· · · · · · · · · · · · · · · · · · ·		
12 games)	2004	100.0 (18-18)	2011
13 games)	2008	4. 98.0 (48-49)	2003
	1.1.1	5. 97.1 (34-35)	2014
nse yards	· · · ·		
1026-6977)	2017	Field goals made	
930-5796)	2018	1. 20 (20-28)	2004
967-5422)	2007	2. 19 (19-27)	2007
939-5206)	2003	3. 18 (18-27)	2015
878-5185)	2009	4. 15 (15-21)	2017
	1.	5. 14 (14-20)	2014
onsible for		(1120)	
101010 101	2017	Field goals attameted	
	2017	Field goals attempted	000.
	2007	1. 28 (20-28)	2004
	2003	2. 27 (19-27)	2007
	2009	27 (18-27)	2015
	2008	4. 21 (15-21)	2017
	2000		
		5. 20 (14-20)	2014
nse/game	-		
14 games)	2017	Field goal pct	1
12 games)	2018	1. 80.0 (12-15)	2003
12 games)	2009	80.0 (8-10)	2019
13 games)	2007	3. 78.6 (11-14)	2008
(7 g	ames)	4. 75.0 (9-12)	2002
		5. 71.4 (15-21)	2017
	111	71.4 (10-14)	2016
nse/play		(	
	2017	Duntwords	
1026-6977)	2017	Punt yards	
930-5796)	2018	1. 3252 (72-3252)	2010
878-5185)	2009	2. 3148 (79-3148)	2011
873-5116)	2008	3. 3072 (72-3072)	2013
838-4779)	2016	4. 2959 (81-2959)	2002
030-4777)	2010	5. 2931 (69-2931)	
		3. 2931 (09-2931)	2014
se yards			
	2017	Punt attempts	
· · · · · ·	2007	1. 81 (81-2959)	2002
	2008	2. 79 (79-3148)	2011
· · · · · · · · · · · · · · · · · · ·	2018	3. 75 (75-2899)	2003
· · · · · · · · · · · · · · · · · · ·	2018		2005
	2005		
	1	5. 72 (72-3072)	2013
se yards/gam	e .	72 (72-3252)	2010
14 games)	2017	10 1 1 1 1 1 1 1 1 1 1 1 1 1 1 1 1 1 1	
		Punts had blocked	
	2007		
13 games)	2007	1 5 (81-2959)	2002
13 games) 12 games)	2018	1. 5 $(81-2959)$ 2. 4 $(79,3148)$	2002
13 games) 12 games) 12 games)	2018 2009	2. 4 (79-3148)	2011
13 games) 12 games)	2018	2. 4 (79-3148) 3. 3 (52-1969)	2011 2009
13 games) 12 games) 12 games)	2018 2009	2. 4 (79-3148) 3. 3 (52-1969) 3 (66-2373)	2011
13 games) 12 games) 12 games)	2018 2009	2. 4 (79-3148) 3. 3 (52-1969)	2011 2009
13 games) 12 games) 12 games) 12 games) nts scored	2018 2009	$\begin{array}{cccccccccccccccccccccccccccccccccccc$	2011 2009 2008
13 games) 12 games) 12 games) 12 games) <b>nts scored</b> 75 TD,	2018 2009 2016	2. 4 (79-3148) 3. 3 (52-1969) 3 (66-2373) 3 (72-3252)	2011 2009 2008
13 games) 12 games) 12 games) 12 games) <b>nts scored</b> 75 TD, , 15 FG)	2018 2009	2. 4 (79-3148) 3. 3 (52-1969) 3 (66-2373) 3 (72-3252) Average yards/punt	2011 2009 2008 2010
13 games) 12 games) 12 games) 12 games) 12 games) <b>nts scored</b> 75 TD, ; 15 FG) 50 TD,	2018 2009 2016 2017	2. 4 (79-3148) 3. 3 (52-1969) 3 (66-2373) 3 (72-3252) Average yards/punt 1. 45.17 (72-3252)	2011 2009 2008 2010 2010
13 games) 12 games) 12 games) 12 games) <b>nts scored</b> 75 TD, , 15 FG) 50 TD, , 19 FG)	2018 2009 2016	2. 4 (79-3148) 3. 3 (52-1969) 3 (66-2373) 3 (72-3252) Average yards/punt 1. 45.17 (72-3252) 2. 44.86 (56-2512)	2011 2009 2008 2010
13 games) 12 games) 12 games) 12 games) <b>nts scored</b> 75 TD, , 15 FG) 50 TD, , 19 FG)	2018 2009 2016 2017	2. 4 (79-3148) 3. 3 (52-1969) 3 (66-2373) 3 (72-3252) Average yards/punt 1. 45.17 (72-3252) 2. 44.86 (56-2512)	2011 2009 2008 2010 2010
13 games) 12 games) 12 games) 12 games) 12 games) <b>nts scored</b> 75 TD, ; 15 FG) 50 TD, ; 19 FG) 52 TD,	2018 2009 2016 2017 2007	2. 4 (79-3148) 3. 3 (52-1969) 3 (66-2373) 3 (72-3252) Average yards/punt 1. 45.17 (72-3252) 2. 44.86 (56-2512) 3. 42.67 (72-3072)	2011 2009 2008 2010 2010 2015 2013
13 games) 12 games) 12 games) 12 games) <b>nts scored</b> 75 TD, ; 15 FG) 50 TD, ; 19 FG) 52 TD, ; 12 FG)	2018 2009 2016 2017	2. 4 (79-3148) 3. 3 (52-1969) 3 (66-2373) 3 (72-3252) Average vards/punt 1. 45.17 (72-3252) 2. 44.86 (56-2512) 3. 42.67 (72-3072) 4. 42.48 (69-2931)	2011 2009 2008 2010 2010 2015 2013 2014
13 games) 12 games) 12 games) 12 games) <b>its scored</b> 75 TD, 55 TD, 50 TD, 50 TD, 52 TD, 53 TD, 54 Statesting 55 TD, 55 TD	2018 2009 2016 2017 2007 2003	2. 4 (79-3148) 3. 3 (52-1969) 3 (66-2373) 3 (72-3252) Average yards/punt 1. 45.17 (72-3252) 2. 44.86 (56-2512) 3. 42.67 (72-3072)	2011 2009 2008 2010 2010 2015 2013
13 games) 12 games) 12 games) 12 games) <b>13 scored</b> 75 TD, 50 TD, 50 TD, 51 9 FG) 52 TD, 52 TD, 52 TD, 52 TD, 52 TD, 53 19 FG) 52 TD, 54 19 FG) 52 TD, 54 19 FG) 55 TD, 54 19 FG) 55 TD, 55 10 FG)	2018 2009 2016 2017 2007	2. 4 (79-3148) 3. 3 (52-1969) 3 (66-2373) 3 (72-3252) <b>Average yards/punt</b> 1. 45.17 (72-3252) 2. 44.86 (56-2512) 3. 42.67 (72-3072) 4. 42.48 (69-2931) 5. 42.40 (47-1993)	2011 2009 2008 2010 2010 2015 2013 2014
13 games) 12 games) 12 games) 12 games) 12 games) <b>nts scored</b> 75 TD, (15 FG) 50 TD, (19 FG) 52 TD, (12 FG) 0 TD, (10 FG) 4 TD, (10 FG) 4 TD, (10 FG) (10 FG	2018 2009 2016 2017 2007 2003 2018	2. 4 (79-3148) 3. 3 (52-1969) 3 (66-2373) 3 (72-3252) Average yards/punt 1. 45.17 (72-3252) 2. 44.86 (56-2512) 3. 42.67 (72-3072) 4. 42.48 (69-2931) 5. 42.40 (47-1993) Punt return yards	2011 2009 2008 2010 2015 2013 2014 2017
13 games) 12 games) 12 games) 12 games) 12 games) <b>nts scored</b> 75 TD, (15 FG) 50 TD, (19 FG) 52 TD, (12 FG) 0 TD, (10 FG) 4 TD, (10 FG) 4 TD, (10 FG) (10 FG	2018 2009 2016 2017 2007 2003	2. 4 (79-3148) 3. 3 (52-1969) 3 (66-2373) 3 (72-3252) <b>Average yards/punt</b> 1. 45.17 (72-3252) 2. 44.86 (56-2512) 3. 42.67 (72-3072) 4. 42.48 (69-2931) 5. 42.40 (47-1993)	2011 2009 2008 2010 2010 2015 2013 2014
13 games) 12 games) 12 games) 12 games) 12 games) <b>nts scored</b> 75 TD, (15 FG) 50 TD, (19 FG) 52 TD, (12 FG) 0 TD, (10 FG) 4 TD, (10 FG) 4 TD, (10 FG) (10 FG	2018 2009 2016 2017 2007 2003 2018	2. 4 (79-3148) 3. 3 (52-1969) 3 (66-2373) 3 (72-3252) Average yards/punt 1. 45.17 (72-3252) 2. 44.86 (56-2512) 3. 42.67 (72-3072) 4. 42.48 (69-2931) 5. 42.40 (47-1993) Punt return yards 1. 367 (39-367)	2011 2009 2008 2010 2015 2013 2014 2017 2004
13 games) 12 games) 12 games) 12 games) 12 games) <b>nts scored</b> 75 TD, (15 FG) 50 TD, (19 FG) 52 TD, (12 FG) 0 TD, (10 FG) 4 TD, (8 FG)	2018 2009 2016 2017 2007 2003 2018	2. 4 (79-3148) 3. 3 (52-1969) 3 (66-2373) 3 (72-3252) Average yards/punt 1. 45.17 (72-3252) 2. 44.86 (56-2512) 3. 42.67 (72-3072) 4. 42.48 (69-2931) 5. 42.40 (47-1993) Punt return yards 1. 367 (39-367) 2. 332 (23-332)	2011 2009 2008 2010 2015 2013 2013 2014 2017
13 games) 12 games) 12 games) 12 games) 12 games) <b>nts scored</b> 75 TD, 50 TD, 50 TD, 52 TD, 52 TD, 52 TD, 52 FG) 52 TD, 52 FG) 52 TD, 52 FG) 52 FG, 52 FG, 53 FG) 52 TD, 54 FG, 55 FG, 57 FG, 5	2018 2009 2016 2017 2007 2003 2018 2009	2. 4 (79-3148) 3. 3 (52-1969) 3 (66-2373) 3 (72-3252) Average yards/punt 1. 45.17 (72-3252) 2. 44.86 (56-2512) 3. 42.67 (72-3072) 4. 42.48 (69-2931) 5. 42.40 (47-1993) Punt return yards 1. 367 (39-367) 2. 332 (23-332) 3. 304 (38-304)	2011 2009 2008 2010 2015 2013 2014 2017 2004 2014 2004 2014 2003
13 games) 12 games) 12 games) 12 games) 12 games) <b>nts scored</b> 75 TD, 50 TD, 50 TD, 52 TD, 52 TD, 52 TD, 52 FG) 52 TD, 52 FG) 52 TD, 52 FG) 52 FG, 52 FG, 53 FG) 52 TD, 54 FG, 55 FG, 57 FG, 5	2018 2009 2016 2017 2007 2003 2018 2009 ret)	2. 4 (79-3148) 3. 3 (52-1969) 3 (66-2373) 3 (72-3252) <b>Average yards/punt</b> 1. 45.17 (72-3252) 2. 44.86 (56-2512) 3. 42.67 (72-3072) 4. 42.48 (69-2931) 5. 42.40 (47-1993) <b>Punt return yards</b> 1. 367 (39-367) 2. 332 (23-332) 3. 304 (38-304) 4. 266 (25-266)	2011 2009 2008 2010 2015 2013 2014 2017 2004 2014 2004 2014 2003 2001
13 games) 12 games) 12 games) 12 games) 12 games) <b>its scored</b> 75 TD, ; 15 FG) 50 TD, ; 19 FG) 52 TD, ; 12 FG) 52 TD, ; 12 FG) 0 TD, ; 10 FG) 4 TD, ; 3 FG) <b>vns scored</b> rush, 21 rcv, 2	2018 2009 2016 2017 2007 2003 2018 2009 ret) 2017	2. 4 (79-3148) 3. 3 (52-1969) 3 (66-2373) 3 (72-3252) Average yards/punt 1. 45.17 (72-3252) 2. 44.86 (56-2512) 3. 42.67 (72-3072) 4. 42.48 (69-2931) 5. 42.40 (47-1993) Punt return yards 1. 367 (39-367) 2. 332 (23-332) 3. 304 (38-304)	2011 2009 2008 2010 2015 2013 2014 2017 2004 2014 2004 2014 2003
13 games) 12 games) 12 games) 12 games) 12 games) <b>its scored</b> 75 TD, ; 15 FG) 50 TD, ; 19 FG) 52 TD, ; 12 FG) 52 TD, ; 12 FG) 0 TD, ; 10 FG) 4 TD, ; 3 FG) <b>vns scored</b> rush, 21 rcv, 2	2018 2009 2016 2017 2007 2003 2018 2009 ret) 2017	2. 4 (79-3148) 3. 3 (52-1969) 3 (66-2373) 3 (72-3252) Average yards/punt 1. 45.17 (72-3252) 2. 44.86 (56-2512) 3. 42.67 (72-3072) 4. 42.48 (69-2931) 5. 42.40 (47-1993) Punt return yards 1. 367 (39-367) 2. 332 (23-332) 3. 304 (38-304) 4. 266 (25-266) 5. 247 (31-247)	2011 2009 2008 2010 2015 2013 2014 2017 2004 2014 2004 2014 2003 2001
13 games) 12 games) 12 games) 12 games) 12 games) <b>its scored</b> 75 TD, ; 15 FG) 50 TD, ; 19 FG) 52 TD, ; 12 FG) 52 TD, ; 12 FG) 0 TD, ; 10 FG) 4 TD, ; 3 FG) <b>vns scored</b> rush, 21 rcv, 2	2018 2009 2016 2017 2007 2003 2018 2009 ret) 2017	2. 4 (79-3148) 3. 3 (52-1969) 3 (66-2373) 3 (72-3252) <b>Average yards/punt</b> 1. 45.17 (72-3252) 2. 44.86 (56-2512) 3. 42.67 (72-3072) 4. 42.48 (69-2931) 5. 42.40 (47-1993) <b>Punt return yards</b> 1. 367 (39-367) 2. 332 (23-332) 3. 304 (38-304) 4. 266 (25-266)	2011 2009 2008 2010 2015 2013 2014 2017 2004 2014 2004 2014 2003 2001
13 games) 12 games) 12 games) 12 games) 12 games) <b>its scored</b> 75 TD, ; 15 FG) 50 TD, ; 19 FG) 52 TD, ; 12 FG) 0 TD, ; 10 FG) 4 TD, ; 8 FG) <b>vns scored</b> rush, 21 rcv, 2 rush, 29 rcv, 6	2018 2009 2016 2017 2007 2003 2018 2009 ret) 2017 ret) 2017 ret) 2003	2. 4 (79-3148) 3. 3 (52-1969) 3 (66-2373) 3 (72-3252) Average vards/punt 1. 45.17 (72-3252) 2. 44.86 (56-2512) 3. 42.67 (72-3072) 4. 42.48 (69-2931) 5. 42.40 (47-1993) Punt return yards 1. 367 (39-367) 2. 332 (23-332) 3. 304 (38-304) 4. 266 (25-266) 5. 247 (31-247) Punt returns	2011 2009 2008 2010 2015 2013 2014 2017 2004 2014 2004 2004 2001 2008
13 games) 12 games) 12 games) 12 games) 12 games) <b>its scored</b> 75 TD, ; 15 FG) 50 TD, ; 19 FG) 52 TD, ; 12 FG) 0 TD, ; 10 FG) 4 TD, ; 8 FG) <b>vns scored</b> rush, 21 rcv, 2 rush, 29 rcv, 6	2018 2009 2016 2017 2007 2003 2018 2009 ret) 2017 ret) 2003 ret)	2. 4 (79-3148) 3. 3 (52-1969) 3 (66-2373) 3 (72-3252) Average yards/punt 1. 45.17 (72-3252) 2. 44.86 (56-2512) 3. 42.67 (72-3072) 4. 42.48 (69-2931) 5. 42.40 (47-1993) Punt return yards 1. 367 (39-367) 2. 332 (23-332) 3. 304 (38-304) 4. 266 (25-266) 5. 247 (31-247) Punt returns 1. 39 (39-367)	2011 2009 2008 2010 2015 2013 2014 2017 2004 2014 2003 2001 2008 2004
13 games) 12 games) 12 games) 12 games) 12 games) 12 games) <b>th scored</b> 75 TD, (15 FG) 50 TD, (19 FG) 52 TD, (12 FG) 0 TD, (	2018 2009 2016 2017 2007 2003 2018 2009 ret) 2017 ret) 2017 ret) 2017 ret) 2018	2. 4 (79-3148) 3. 3 (52-1969) 3 (66-2373) 3 (72-3252) Average yards/punt 1. 45.17 (72-3252) 2. 44.86 (56-2512) 3. 42.67 (72-3072) 4. 42.48 (69-2931) 5. 42.40 (47-1993) Punt return yards 1. 367 (39-367) 2. 322 (23-332) 3. 304 (38-304) 4. 266 (25-266) 5. 247 (31-247) Punt returns 1. 39 (39-367) 2. 38 (38-304)	2011 2009 2008 2010 2015 2013 2014 2017 2004 2004 2003 2001 2008
13 games) 12 games) 12 games) 12 games) 12 games) 12 games) <b>nts scored</b> 75 TD, (15 FG) 50 TD, (15 FG) 52 TD, (12 FG) 52 TD, (12 FG) 52 TD, (12 FG) 52 TD, (12 FG) 52 TD, (12 FG) 52 TD, (12 FG) 53 FG) <b>vns scored</b> rush, 21 rcv, 2 rush, 22 rcv, 6 rush, 14 rcv, 1 rush, 33 rcv)	2018 2009 2016 2017 2007 2003 2018 2009 ret) 2017 ret) 2017 ret) 2017 ret) 2018 2003	2. 4 (79-3148) 3. 3 (52-1969) 3 (66-2373) 3 (72-3252) Average yards/punt 1. 45.17 (72-3252) 2. 44.86 (56-2512) 3. 42.67 (72-3072) 4. 42.48 (69-2931) 5. 42.40 (47-1993) Punt return yards 1. 367 (39-367) 2. 332 (23-332) 3. 304 (38-304) 4. 266 (25-266) 5. 247 (31-247) Punt returns 1. 39 (39-367) 2. 38 (38-304) 3. 33 (33-204)	2011 2009 2008 2010 2015 2013 2014 2017 2004 2014 2003 2001 2008 2004 2003 2013
13 games) 12 games) 12 games) 12 games) 12 games) 12 games) <b>th scored</b> 75 TD, (15 FG) 50 TD, (19 FG) 52 TD, (12 FG) 0 TD, (	2018 2009 2016 2017 2007 2003 2018 2009 ret) 2017 ret) 2017 ret) 2013 ret) 2017 ret) 2017 ret) 2017	2. 4 (79-3148) 3. 3 (52-1969) 3 (66-2373) 3 (72-3252) Average yards/punt 1. 45.17 (72-3252) 2. 44.86 (56-2512) 3. 42.67 (72-3072) 4. 42.48 (69-2931) 5. 42.40 (47-1993) Punt return yards 1. 367 (39-367) 2. 332 (23-332) 3. 304 (38-304) 4. 266 (25-266) 5. 247 (31-247) Punt returns 1. 39 (39-367) 2. 38 (38-304) 3. 33 (33-204) 4. 31 (31-247)	2011 2009 2008 2010 2015 2013 2014 2013 2014 2014 2004 2004 2003 2001 2008
13 games) 12 games) 12 games) 12 games) 12 games) 12 games) <b>nts scored</b> 75 TD, (15 FG) 50 TD, (15 FG) 52 TD, (12 FG) 52 TD, (12 FG) 52 TD, (12 FG) 52 TD, (12 FG) 52 TD, (12 FG) 52 TD, (12 FG) 53 FG) <b>vns scored</b> rush, 21 rcv, 2 rush, 22 rcv, 6 rush, 14 rcv, 1 rush, 33 rcv)	2018 2009 2016 2017 2007 2003 2018 2009 ret) 2017 ret) 2017 ret) 2017 ret) 2018 2003	2. 4 (79-3148) 3. 3 (52-1969) 3 (66-2373) 3 (72-3252) Average yards/punt 1. 45.17 (72-3252) 2. 44.86 (56-2512) 3. 42.67 (72-3072) 4. 42.48 (69-2931) 5. 42.40 (47-1993) Punt return yards 1. 367 (39-367) 2. 332 (23-332) 3. 304 (38-304) 4. 266 (25-266) 5. 247 (31-247) Punt returns 1. 39 (39-367) 2. 38 (38-304) 3. 33 (33-204)	2011 2009 2008 2010 2015 2013 2014 2017 2004 2014 2003 2001 2008 2004 2003 2013

					· ·
Punt return TDs		Tot	tal tac	kles	0.
1. 2	2003		1038	(561-477)	2003
2	2001		1026	(547-479)	2017
3. 1	2002			(510-515)	2008
$\frac{1}{1}$	2013 2014		987 979	(607-380)	2007 2010
1	2014	э.	979	(441-538)	-2010
Average yards/punt ret	urn	Un	assist	ed tackles	1 .
1. 14.43 (23-332)	2014		607	(607-380)	2007
2. 12.94 (16-207)	2006		561	(561-477)	2003
3. 10.64 (25-266)	2001		547	(547-479)	2017
4. 9.41 (39-367) 5. 9.12 (17-155)	2004 2017		531 524	(531-394) (524-366)	2011 2016
5. 5.12 (17-155)	2017	5.	524	(324-300)	2010
Kick return yards		As	sisted	tackles	
1. 1532 (69-1532)	2007	1.	538	(441-538)	2010
2. 1386 (62-1386)	2016		515	(510-515)	2008
3. 1283 (64-1283)	2011		479	(547-479)	2017
4. 1203 (55-1203) 5. 1189 (63-1189)	2014 2009		477 424	(561-477) (472-424)	2003 2015
5. 1169 (05-1169)	2009	5.	424	(4/2-424)	2015
Kick returns		Tae	ckles f	or loss	
1. 69 (69-1532)	2007		85.0	(60-50/364)	2017
2. 64 (64-1283)	2011		84.5	(58-53/295)	2003
3. 63 (63-1189)	2009			(58-46/317)	2010
4. 62       (62-1386)         5. 57       (57-1132)	2016 2008		80.0 75.0		2004 2011
5. 57 (57-1152)	2008	5.	75.0	(62-26/261)	2011
Kick return TDs		Ya	rds fro	om tackles for l	oss
1. 1	2017	1.	364	(60-50/364)	2017
1	2018		342	(63-34/342)	2004
			331	(52-30/331)	2015
Average yards/kick retu 1. 25.79 (28-722)	2018		327 317	(60-22/327) (58-46/317)	2013 2010
2. 22.38 (40-895)	2018	5.	517	(30-40/317)	2010
3. 22.35 (62-1386)	2016	Ou	arter	back sacks	
4. 22.20 (69-1532)	2007			(31-14/256)	2017
5. 21.87 (55-1203)	2014	2.	35.0	(29-12/240)	2015
			33.0	(27-12/213)	2013
Interception return yar			28.0	(24-8/184)	2004
$\begin{array}{cccccccccccccccccccccccccccccccccccc$	2015	5.	25.5	(19-13/159)	2003
3. 254 (17-254)	2004	Yai	rds fro	om sacks	-
4. 220 (13-220)	2013			(31-14/256)	2017
5. 219 (18-219)	2006	2.	240	(29-12/240)	2015
	1.1.1		213	(27-12/213)	2013
Interceptions	2015		184	(24-8/184)	2004
1. 20 $(20-190)$	2017	5.	168	(23-0/168)	2014
2. 19 (19-184) 3. 18 (18-219)	2007	Fu	mhles	forced	
4. 17 (17-254)	2000	1.		loiceu	2003
5. 16 (16-298)	2004	2.			2002
			15		2007
Interception return TD			13	· · · · · · · · · · · · · · · · · · ·	2015
1. 3	2015	5.		and the second	2010
2. 2 2	2014 2006		11 11		2006 2011
2	2013				2011
2	2003	Fu	mbles	recovered	
			16		2003
Fumble return yards	2001	2.			2007
1. 114 $(3-114)$ 2. 77 $(4.77)$	2001	3.	13 13	1	2002
2. 77 (4-77) 3. 34 (1-34)	2003 2008	5.	15		2001 2009
4. 32 (2-32)	2009	5.	11		2007
5. 21 (2-21)	2002	Pas	sses de	efended	1.1
		1.	70 .	(54 brup, 16 int)	
Fumble returns			63	(43 brup, 20 int)	
1. $4(4-77)$	2003		63	(46 brup, 17 int)	
2. $3(3-114)$ 2. $2(2,22)$	2001	4. 5.	60 . 5 0	(46 brup, 14 int)	
$\begin{array}{c} 3. \ 2 \ (2-32) \\ 2 \ (2-21) \end{array}$	2009 2002	5.	30	(39 brup, 19 int)	2007
2 (2-9)	2012	OB	8 hurr	ies	
		1.	48		2017
Fumble return TDs	10000		35		2018
1. 2	2003	3.		1	2011
2. 1	2001	4. 5.	26 25		2015
$\frac{1}{1}$	2002 2012	5.	23	·····	2012
1	2012	Blo	ocked	kicks	
i	2017	1.			2004
1	2015	2.		A Press	2007
10.6					
and the second second			4		2002
		Ni.	4 4 4		2002 2010 2016

# 2019 OFFENSIVE PLAYER GAME-BY-GAME

DAVIDSON, Malcolm		11/0	0 8-64/0	<b>Ball</b> DNP	WAGNER DNP	CLT 13-83/2	<b>MT</b> 21-149/1	
MCCAMMON, Larry CHARLES, James TRONTI, Nick	82-287/6 36-123/2 20-104/1	10-25/		25-99/1 6-24/1 DNP	13-48/0	5-24/1 13-53/1 8-39/0	4-8/1 3-0/0 4-11/0	6-38/1 DNP 4-14/0
ANTOINE, Deangelo LECONTE, Daniel		21	4-27/0		7-31/0	1-66/0 31/0	2-13/0 3-11/0 DNP	DNP
DEAN, Kelvin TISDALE, Tyrek EMMONS, BJ	2-2/0 1-1/0	DNP 1-1/0	2-2/0 DNP	2-3/0 DNP	2-8/0 DNP	DNP	DNP	DNP - DNP
WRIGHT, Willie AGNER, Justin MASON, Chauncey	2-0/0 23/0 15/0	11/0	) 5/0	1-1/0 DNP	DNP 15/0	1-2/0	DNP DNP DNP	DNP DNP DNP
Team ROBISON, Chris	411/0 5596/2	924/	0 1020/0	39/0 9-14/0	DNP 42/0	12/0 628/0	DNP 3-11/0	DNP 1447/
RECEIVING BRYANT, Harrison	No-Yds/TI 30-485/0	6-79/0	0 4-51/0	BALL 3-80/0	WAGNER 2-39/0	CLT 6-96/0	MT 4-68/0	MAR 5-72/0
MITCHELL, John ANTOINE, Deangelo	25-393/4 28-368/4		0 2-15/0	8-124/3	4-71/0 11-173/4	4-70/0 4-55/0	2-34/1 3-13/0	4-67/0 7-111/0
HARRISON, Tavaris	20-321/1			4-87/0	2-40/0	2-43/1	4-31/0	2-34/0
RAINE, John	23-199/4			3-13/1	5-41/1	2-4/1	1-4/0	1-61/0
MCCAMMON, Larry	12-86/0	3-15/0		4-23/0 5-11/0	1-7/0 1-15/0	1-16/0 1-7/0	1-6/0	
COUSART, Dante DAVIDSON, Malcolm		2-18/0	5-10/0	DNP	DNP	1-30/0	- 2-9/0	1-7/0
CHARLES, James	3-18/0	1-8/0	É ÷	2-10/0		-		DNP
BRUNSON, James	1-10/0	1 2/0	) DNP	DND	DNP	DND	DND	1-10/0
EMMONS, BJ WRIGHT, Willie	12/0 47/0	12/0 210/		DNP 1-2/0	DNP 1-1/0	DNP	DNP DNP	DNP DNP
PASSING								
#2 ROBISON, Chris		Comp II		Yards	TD Long			ffic
Ohio State UCF	34 40	22	0 64.7 1 45.0	178	$     \begin{array}{ccc}       1 & 38 \\       0 & 17     \end{array} $	4	43 -	118.4
Ball State	40.	18 33	1 45.0 0 80.5	177 366	$     \begin{array}{ccc}       0 & 17 \\       4 & 52     \end{array} $	4	27	77.2
WAGNER	36	-25	0 69.4	379	5 57	1	7	203.7
Charlotte	.27	20	1 74.1	312	2 57	3	-27	188.2
MT MAR	30 39	16 21	0 53.3 1 53.8	149 362	$     \begin{array}{ccc}       1 & 30 \\       0 & 61     \end{array} $	0 7	0 48	106.1 126.7
TOTALS	247	155	3 62.8	1923	13 61	20	155	143.1
#6 TRONTI, Nick	Att	Comp	Int Pct	Yards	TD Long	Sack	Yds	Effic
WAGNER Charlotte	2	- 2 - 1	0 100.0 0 100.0		0 7 0 9	0	0 8	133.6 175.6
MT	1	1	0 100.0		0 16	0	0	234.4
TOTALS	4	4	0 100.0	33	0 16	1	8	169.3
#14 AGNER, Justin	Att	Comp 3	Int Pct 1 60.0	Yards 30	<b>TD</b> Long 0 17	Sack	Yds 0	Effic 70.4
Ohio State TOTALS	5	3	1 60.0 1 60.0	30	0 17	1	5	70.4
#28 CHARLES, James		Comp	Int Pct	Yards	TD Long	Sack	Yds	Effic
Ohio State TOTALS	1 1 -	1	0 100.0 0 100.0		0 0 0 0	0 0	0	83.2 83.2
PUNT RETURNS	No-Yds	OSU U	CF BALL	WAGNER	CLT M	Т	MAR	
COUSART, Dante	9-12	2-5	- 11	3-5	1-1 1	-0	1-2	
DOTSON, Meiko	1-0	1-0 1	DNP -	n (*)			1.100	1
KICK RETURNS ANTOINE, Deangelo	No-Yds 8-157		UCF BALL 1-25 2-32			IT 78	MAR	-
DOTSON, Meiko	4-73		DNP	1-28	- 19 <del>-</del> 19 - 19	- 1	2-35	
PETERSON, Logan LEWIS,Rahsaan	1-16	DNP 1	DNP -	- 1-8	- D1	NP	1-16 DNP	
				1			1.1.1.1	•
INT. RETURNS DOTSON, Meiko	No-Yds 4-0		UCF BALL DNP -	WAGNI		-0	MAR	
SMITH, Rashad	2-0	1.	1 2 2 2	1-0	- 1		1.	
LEROY, Akileis	1-3	1.			1. 1. 1.	i ta na ina	1-3	21
GILBERT, Zyon PIERRE, James	12 1-3	11.	- 1-3	1.11	12 DNP		1	
FUMBLE RETURNS		OSU	UCF_BALL	WAGNE		IT	MAR	1. 7
SMITH, Rashad	2-11	1-7	- 1-4		-		-	
FUMBLE RETURNS	No-Yds	OSU	UCF BALL	WAGNE	ER CLT M	IT	MAR	12.
SMITH, Rashad	2-11	1-7	- 1-4		-			



Redshirt Junior Leighton McCarthy

# **2019 MISCELLANEOUS**

Opponent	Captain	Captain	Captain	Coin Toss	FAU's First Poss.	Game Length	Helmet	Jersey	Pants	Result
Ohio State	Rashad Smith	Harrison Bryant	Da'Von Brown	Won/Deferred	3 Plays / Punt	3:23	White	White	White	L 45-21
UCF	John Raine	Ray Ellis	Akilies Leroy	Won/Deferred	8 Plays / Punt	3:45	Red	Red	Red	L 48-14
at Ball State	Tim Bonner	Junior Diaz	Chris Tooley	Won/Received	3 Plays / Punt	3:22	White	White	White	W 41-31
Wagner	James Charles	John Mitchell	Will Davis	Won/Received	9 Plays / TD	3:11	Red	Red	Red	W 42-7
Charlotte	Zyon Gilbert	James Pierre	Deangelo Antoine	Won/Deferred	2 Plays / TD	3:27	White	White	White	W 45-27
MT	Ray Ellis	Chris Robison	Harrison Bryant	Won/Received	6 Plays / Punt	3:20	Red	Red	Red	W 28-8
Marshall	Meiko Dotson	Akleis Leroy	Brandon Walton	Lost/Defends	8 Plays / TD	. 3:44	Red	Red	Red	L 36-31

# 2019 DEFENSIVE PLAYER GAME-BY-GAME

	TOTAL TACKLES	UA-A	TOT	OSU	UCF	BALLV	VAGNEI	R CLT	MT	MAR
	LEROY, Akileis	30-19	49	5-1	• 4-4	7-1	2-3	3-1	6-2	3-7
ł	SMITH, Rashad	23-26	49	7-4	6-1	4-2	1-9	2-0	2-4	1-6
	BROWN, Da'Von GILBERT, Zyon	33-11 21-9	44 30	6-2 2-1	4-2 1-1	6-2 7-1	-2-2	6-0	8-0 6-2	1-3 2-4
	PIERRE, James	15-9	24	2-3	2-1	3-2	0-1	DNP	2-1	6-1
	HAFIZ, Quran	12-11	23	3-4	5-4	3-0	1-0	0-1	.1 =	0-2
	BARNWELL, Hosea	7-15	22	3-3	1-5	0-2	0-1	1-0	2-4	DNP
	ROSS, Ahman	17-3 11-7	20 18	1-0 3-1	2-0 0-1	4-0 3-0	2-1 0-3	5-0 1-0	2-1 2-0	1-1 2-2
	BONNER, Tim ELLIS, Ray	8-9	17	1-0	0-1	3-3	0-1	2-0	2-0	0-3
	McCARTHY, Leighton		16	1-1	0-1	2-1	0-5	2-0	0-1	1-1
	DOTSON, Meiko	11-4	15	1-0	DNP	2-2	2-2	2-0	-	4-0
	TOOLEY, Chris	9-5	14	3-1	1-2	2-0	1-1 DND		1-0	1-1
	BRICE, Caliph BELVIN, David	5-8 2-6	13 8	0-1	0-1	0-2	DNP DNP		- <u>-</u>	5-6 1-0
	DAVIS, William	2-6	. 8	1-3	1-1		-	1.1		0-2
	HELM, Jordan	6-1	7	2-0	1 - 1	1-1-	2-1	1-0	1-0	
	WILLIAMS, Eddie	6-1	7	DNP	DNP	DNP	3-1	2-0		1-0
	JEFFERSON, Noah BENNETT, Anthony	3-4 3-3	7	1-0		DNP	1-1	1-0 2-0	0-1	0-2
•	HORTON, Damian	2-3	5	1-0	0-1	0-1	1-5	2-0	1	1-1
	YOUNG, Teja	4-1	5	1-0	0-1			2-0	·	1-0
	McCRARY, Kevin	0-4	4				0-2	0-1	0-1	
	SOUTHALL, Marcel	3-1	4	1.0	1-0	1 T	0-1	2-0 1-0	1.0	DNP
	ADAMS, Armani HARRIS, Ladante	4-0 4-0	4	1-0	- <u>.</u>	2-0	1-0 1-0	1-0	1-0	DNP
	SMITH, Korel	2-1	3	2-1	1	DNP	DNP	DNP	DNP	DNP
	DELL, Collin	0-3	3	-	=	0-1	0-1 .	0-1	DNP	DNP
	TOOMBS, Dwight	3-0	3	DNP -	DNP	DNP	3-0	DNP	- 1.0	DNP
	TISDALE, Tyrek MUNGIN, Romain	2-0 1-1	2 2	DNP	1.1.5	0-1	1-0		1-0	1-0
	MOSS, Diashun	1-1	2	-	0-1		1	1-0	1.1	1-0
	ROLLE, Cecil	1-1	2	DNP	DNP	DNP	. 1-1	-	DNP	DNP
	JOYNER, Jaylen	2-0	2	1-0	1-0	-	=	DNP	DNP	DNP
	COUSART, Dante	0-1 1-0	1	-	1-0	0-1			5.00	DNP
	CHARLES, James HERRING, Chris	1-0	1	1.5	1-0	1-0	1	1.1	DNP	DINP
	LECONTE, Daniel	1-0	1			1-0	-	1.	-	DNP
	DEAN, Kelvin	1-0	1	DNP	DNP	1-0		-	DNP	DNP
	SKIPPER, Kaelen	0-1	1	DNP	DNP	DNP	0-1	DNP	DNP	DNP
	MCNEAL, Ashton JAMES, Jeff	1-0 1-0	1	DNP 1-0	DNP	DNP	DNP DNP	DNP DNP	DNP	1-0 DNP
4	VIGILLE, Malik	1-0	1	1-0		-	DNP	DNP	DNP	DNP
	The second second	1	TOT							
	SACKS BONNER, Tim	UA-A 4-0	TOT 4.0	OSU	UCF	BALLV 1.0-2	VAGNEI	1.0-5	MT 1.0-13	MAR 1.0-7
	LEROY, Akileis	3-1	3.5	1.0-5	1.0-2	1.0-2	0.5-2	- 1.0-5	-1.0-15	1.0-7
	ELLIS, Ray	3-1	3.5	-		0.5-4	1	2.0-16	1.0-6	-
	McCARTHY, Leighton		3.0	1.0-1	3 C	1.5-12			0.5-2	
	SMITH, Rashad	1-1	1.5 1.0	- 9 E	Y	1.0-8	0.5-2 DND	S 10 - 10	100	1.0-8
	BRICE, Caliph McCRARY, Kevin	1-0 0-1	0.5	· · · · ·			DNP	. D. C	0.5-3	1.0-8
			0.0	1. 1.	X				1.	
•	FUMBLES	No-Lost	OSU	UCF	BALL V	WAGNEI	RCLT	MT	MAR	
	MCCAMMON, Larry DEAN, Kelvin	2-0 1-1	1-0 DNP	1-0 DNP	1-1	~	1.5	DNP	DNP	
	COUSART, Dante	1-0	1-0	-		1.4	-	-	-	
	RAINE, John	1-0	11-11	· = .	1-0		-			
	ROBISON, Chris	1-0	1-0	· · · · ·	1351	-	1 =	-	-	
	WRIGHT, Willie	1-1	5.0		1-1	1 de 1	1000	DNP	DNP	
	FUMBLES FORCED	Number	OSU	UCF	BALL	VAGNEI	R CLT	MT	MAR	
	LEROY, Akileis	2	1	1997 - P. 19	E		1		1	
1	JEFFERSON, Noah	1.1	1 - 1 - 1	1-1	DNP	1. 17	1	1. 2. 1. 1		Sec. 1
	SMITH, Rashad	1	1		1	155		ī		
	BONNER, Tim GILBERT, Zyon	1	1 -	1.1		States"	12	1	1	
	PIERRE, James	1	·· = .		× - · ·	1.	DNP		1	
	BROWN, Da'Von	1	1	1. 7. 1	1	1 (v.=	150		. =	1
	FUMBLES RECOVER	EDNumb	erOSU	UCF	BALLY	WAGNEI	RCIT	MT	MAR	
	SMITH, Rashad	3	1	-	DALL V	-	-	-	-	
	ELLIS, Ray	1.		·· '/- · ·	11-				1 E.	
	HAFIZ, Quran	1	1		1. 1.	100		. = * /	. =	2.

# **2019 PARTICIPATION**

No	Name	GP/GS	OSU	UCF	BALLY	WAGNER	CLT	MT	MAR
30	ADAMS, Armani	6/-	XXX	XXX	XXX	XXX	XXX	XXX	
14	AGNER, Justin	3/-	XXX	XXX			XXX		
17	ANTOINE, Deangelo	7/4	XXX	XXX	XXX	START	START	START	START
54	BARNWELL, Hosea	6/1	XXX	XXX	XXX	XXX	START	XXX	
33	BELVIN, David	6/-	XXX	XXX	XXX	www	XXX	XXX	XXX
97 50	BENNETT, Anthony BIANCARDI, Ean	7/- 1/-	XXX	XXX	XXX	XXX	XXX XXX	XXX	XXX
45	BONNER, Tim	7/6	XXX	 START	START	START	START	START	START
19	BRICE, Caliph	6/1	XXX	XXX	XXX		XXX	XXX	START
3W	BROOKS-WESS, Jorda								XXX
27	BROWN, Da'Von	7/7	START	START		START	START	START	START
83	BRUNSON, James	6/-	XXX	XXX	XXX		XXX	XXX	XXX
40	BRYANT, Harrison	7/7		START	XXX	START	START	START	
28 87	CHARLES, James COUSART, Dante	6/1 7/1	START XXX	XXX START	XXX	XXX XXX	XXX XXX	XXX XXX	XXX
20	DAVIDSON, Malcolm		XXX	XXX			XXX	START	START
42	DAVIS, William	7/7	- (	START		START	START	START	START
21	DEAN, Kelvin	3/-			XXX	XXX	XXX	:	
90	DELL, Collin	5/-	XXX	XXX	XXX	XXX	XXX		
51	DIAZ, Junior	7/7		START		START	START	START	START
15 1E	DOTSON, Meiko ELLIS, Ray	6/1 7/7	XXX	START	XXX START	XXX START	START START	XXX START	XXX START
4	EMMONS, BJ	- 1/-	XXX	SIARI	SIARI	SIAKI			
76	ETIENNE, BJ	6/5	START	START	START	START	START	XXX	
24	GILBERT, Zyon	7/7		START		START	START	START	START
9	HAFIZ, Quran	7/3	START	START	START	XXX	XXX	XXX	XXX
18	HARRIS, Ladante	7/-	XXX	XXX	XXX	XXX	XXX	XXX	XXX
82	HARRISON, Tavaris	7/7		START		START	START	START	START
4P	HAYBALL, Matt	-7/-	XXX	XXX	XXX	XXX	XXX	XXX	XXX
77	HAYES, Devin	6/-7/-	vvv	XXX	XXX	XXX	XXX	XXX	XXX XXX
35 16	HELM, Jordan HERRING, Chris	6/-	XXX XXX	XXX XXX	XXX XXX	XXX XXX	XXX XXX	XXX 	XXX
55	HORTON, Damian	7/-	XXX	XXX	XXX	XXX	XXX	XXX	XXX
43	HOWARD, Diamante	1/-				XXX			
74	HUMPHREY, Deon	5/-		XXX	XXX	XXX	XXX	XXX	
34	JAMES, Jeff	3/-	XXX	XXX	XXX				
96	JEAN, Latrell	- 1/-			·	XXX			· · ·
91	JEFFERSON, Noah	6/-	XXX	XXX		XXX	XXX	XXX	XXX
72	JOHNSON, Doug	4/-	XXX	XXX	XXX	XXX		:	
71	JONES, Jake	1/- 4/-	vvv	 vvv	www	XXX			
52 37	JOYNER, Jaylen LECONTE, Daniel	6/-	XXX XXX	XXX XXX	XXX	XXX XXX	XXX	XXX	
36	LEROY, Akileis	7/7		START		START	START	START	START
25	LEWIS,Rahsaan	4/-			XXX	XXX	XXX	XXX	
41	LYNCH, Noah	1/-	XXX	· · .	1				· /
8	MASON, Chauncey	5/-	XXX	XXX	XXX	XXX	XXX		•
3	MCCAMMON, Larry	7/4	XXX	START	START		START	XXX	XXX
	McCARTHY, Guy	1/-	CTADT	CTADT	CTADT	XXX START	 vvv	CTADT	vvv
13 48	McCARTHY, Leighton McCRARY, Kevin	7/5	START START	START XXX	XXX	XXX	XXX XXX	START XXX	XXX XXX
44	MCNEAL, Ashton	2/-	SIARI	ллл	AAA	ЛЛЛ		XXX	XXX
IR	McNEAL, DeAndre	1/-					XXX		
	MERRELL, Jordan	2/-		· · · · · · · ·	XXX		XXX		· · · · · · · · · · · · · · · · · · ·
85	MITCHELL, John	7/7	START	START	START	START	START	START	START
12	MOSS, Diashun	7/-	XXX	XXX	XXX	XXX	XXX	XXX	XXX
46	MUNGIN, Romain	6/-		XXX	XXX	XXX	XXX	XXX	XXX
2C	NELSON, Deante	1/-		· · · ·		XXX	 vvv	CTADT	CTADT
53 5B	NOEL, Desmond NOURSE, Jared	4/2 1/-				XXX	XXX XXX	START	START
47	PETERSON, Logan	6/-	xxx	- XXX	xxx	xxx	XXX		XXX
23	PIERRE, James	6/6		START		START		START	START
11	POSEY, Javion	1/-		*		XXX			
10	RAINE, John	7/2	START	XXX	START	XXX	XXX	XXX	XXX
4K	RIVAS, Vladimir	7/-	XXX	XXX	XXX	XXX	XXX -	XXX	XXX
89	ROBINSON, Brandon	1/-		XXX				OTL DT	
75	ROBINSON, Marquice			START		START	START	START	START
2 5A	ROBISON, Chris ROLLE, Cecil	7/7 2/-		START.	Contraction of the second	START XXX	START	START	START
5 5	ROSS, Ahman	7/3	XXX	XXX	xxx	START	XXX XXX	START	START
4A	SHAHRIARI, Aaron	2/-						XXX	XXX
4B	SKIPPER, Kaelen	1/-				XXX			· · · · · · · · · · · · · · · · · · ·
29	SMITH, Korel	2/-	XXX	XXX	·	San 1		· · · · · · · · ·	
3C	SMITH, Rahmod	2/-	• `			XXX	XXX		
7	SMITH, Rashad	7/7	START	START		START	START	START	START
92 93	SOUTHALL, Marcel	6/- 6/-	XXX XXX	XXX XXX	XXX XXX	XXX XXX	XXX XXX	XXX XXX	1.
22	SULLIVAN, Jonathan TISDALE, Tyrek	7/-		XXX	XXX	XXX	XXX	XXX	xxx
26	TOOLEY, Chris	7/7		START		START	START	START	START
31	TOOMBS, Dwight	2/-				XXX		XXX	
6	TRONTI, Nick	4/-				XXX	XXX	XXX	XXX
94	VEINGRAD, Ryan	7/-	XXX	XXX	XXX	XXX	XXX	XXX	XXX
2A	VIGILLE, Malik	3/-	XXX	XXX	XXX				
73	WALTON, Brandon	7/7		START		START	START	START	START
63	WEBER, Nick	7/7		START		START	START	START	START
58 1	WILLIAMS, Eddie WRIGHT, Willie	4/- 5/-	XXX	XXX	XXX	XXX XXX	XXX XXX	XXX	XXX
1 32	YOUNG, Teja	5/- 7/1	XXX	XXX	XXX	XXX	START	xxx	XXX
1.1		· · · ·				A TA		2	10 mar

26

# **2019 PLAYER INDIVIDUAL CAREER HIGHS**

	LUTOIL
ADAMS, Armani	
Tackles	
· / · / · · · · · · · · · · · · · · · ·	
AGNER, Justin	· · · · · · · · · · · · · · · · · · ·
Rush attempts	1, at Charlotte, Sep 28, 2019
Rush yards 2, at Charl	otte, Sep 28, 2019 (1 carries)
Long rush	2, at Charlotte, Sep 28, 2019
Pass attempts	, at Ohio State, Aug 31, 2019
Pass completions	
Pass yards	, at Ohio State, Aug 31, 2019
Had intercepted1	, at Ohio State, Aug 31, 2019
Long pass17	, at Ohio State, Aug 31, 2019
Total offense attempts 5, at Ohio State,	Aug 31, 2019 (0 rush,5 pass)
Total offense yards 30, at Ohio State, A	ug 31, 2019 (0 rush, 30 pass)
All-purpose yards	2, at Charlotte, Sep 28, 2019
ANTOINE, Deangelo	
Points scored	d], WAGNER, Sep 21, 2019
Touchdowns	
Rush attempts	
Rush yards	otte, Sep 28, 2019 (1 carries)
Long rush	
Receptions11 [t-3r	
Receiving yards 173 [t-4th], WAGNER	
Receiving TDs	
Long reception	
Total offense attempts	
Total offense yards66, at Charlotte, S	
All-purpose yards1	
Kick returns	
Kick return yards	MT, Oct 12, 2019 (3 returns)
Long kick return	
0	
BARNWELL, Hosea	
Tackles	6.6 times
Tackles for loss	0. Air Force, 09/08/18 (1-0)
LATECH, 10/26/18	
	(10), 11(10,10(10))
BELVIN, David	
Tackles	
Sacks	
Tackles for loss	
BENNETT, Anthony	
Tackles	AGNER, Sep 21, 2019 (1-3)
Tackles for loss 1.5, W	
BONNER, Tim	
Tackles	5, at UCF, 09/21/18 (3-2)
Sacks	
Tackles for loss	
	MT, Oct 12, 2019 (2-0)
Fumbles forced	
Pass breakups	
BRICE, Caliph	
Tackles	11, MAR, Oct 18, 2019 (5-6)
Sacks	
Tackles for loss	
BROWN, Da'Von	
Tackles	hio State, Aug 31, 2019 (6-2)
at 1	
Tackles for loss	
Fumbles forced	
Pass breakups	
	A to be a solie of
BRUNSON, James	1. •
Receptions	
Receiving yards12, W	
Long reception	
All-purpose yards	
the internet of the	
BRYANT, Harrison	The Part and a
BRYAN I, Harrison Points scored Touchdowns	
Points scored Touchdowns Rush attempts	
Points scored Touchdowns	

			μu			U/i		E
Long rush								
Receptions								
Receiving yards								-
Receiving TDs								. 1
Long reception								
Total offense attemp								
Total offense yards.			2, CHA,	11/24	/18 (2	rush,0	pass)	
All-purpose yards.								
Kick returns Kick return yards								
Long kick return								1
Tackles								
-								-
CHARLES, James								
Points scored								1
Touchdowns								
								-1
Rush attempts								-
Rush yards								
Rush TDs								* •
Long rush								1
Pass attempts								
Pass completions								
Pass yards								
Receptions								
Receiving yards								
Long reception Total offense attem								۰.
Total offense yards.								
All-purpose yards.								
Tackles								
COLICART D.								
COUSART, Dante Points scored				. 2	LICE	Sept 7	2019	
Rush attempts								
1								
Rush yards								
Long rush								
Receptions Receiving yards								
Long reception								. 1
Total offense attemp								•
								1
Total offense yards.			2, BCU,	09/15	/18 (2	rush,0	pass)	
All-purpose yards Punt returns								
Punt return yards								1
Long punt return								
Tackles			1, at Ball	State,	Sep 14	4, 2019	(0-1)	
DAVIDSON, Mal	colim							
Points scored				t Cha	rlotte,	Sep 28,	2019	1
Touchdowns								
Rush attempts								
Rush yards								
Rush TDs Long rush								
Receptions								
Receiving yards								
Long reception								
Total offense attemp								
Total offense yards. All-purpose yards								
Kick returns								
Kick return yards								1
Long kick return					32, OE	OU, 10/0	)6/18	-
DAVIS William			•		•	7.		1
DAVIS, William Tackles							imes	
Sacks								. '
		at N	Aiddle Te	ennes	see, 09	/28/18	(1-0)	
T. 11. C. 1.								:
Tackles for loss	4			1		. 1.0, 41	imes	
DEAN, Kelvin		-						16
Rush attempts		1.3.4.	2, a	t Ball	State,	Sep 14,	2019	1
				WAG	NER,	Sep 21,	2019	1
Rush yards								
Long rush Total offense attern								1
total offense atterni	- w	at Dall	and, ocp	. <b>- - ,</b> <i>L</i>	517 (2	10011,0	Puss)	12

LN IIIUI	
	WAGNER, Sep 21, 2019 (2 rush,0 pass)
Total offense yards	8, WAGNER, Sep 21, 2019 (8 rush,0 pass)
All-purpose yards	
Tackles	
DELL, Collin	
Tackles	1, at Ball State, Sep 14, 2019 (0-1)
	at Charlotte, Sep 28, 2019 (0-1)
DOTCON M. I.	
DOTSON, Meiko	
Vide anterna secondo	
Interceptions	
	at Charlotte, Sep 28, 2019
	at Ball State, Sep 14, 2019 (2-2)
	1, MT, Oct 12, 2019
	at Ball State, Sep 14, 2019
ELLIS, Ray	
	at Middle Tennessee, Nov 22, 2014 (6-0)
	at Ball State, Sep 14, 2019 (3-3)
Sacks	2.0 [t-10th], at Charlotte, Sep 28, 2019 (2-0)
Tackles for loss	
	at Charlotte, Sep 28, 2019 (2-0)
Fumbles recovered	1 [t-7th], at Ball State, Sep 14, 2019
GILBERT, Zyon	
	2, at Charlotte, Sep 28, 2019
	1, at Charlotte, Sep 28, 2019
	15 [t-10th], at Buffalo, 09/23/17 (9-6)
Pass breakups	
HARTZ Owner	
HAFIZ, Quran	
Tackles for loss	
	at LATECH, 11/11/17 (1-0)
	at MARSHALL, 10/20/18
HARRIS, Ladante	
Rush yards	2, at FIU, 11/03/18 (1 carries)
Receiving yards	
Long reception	
	at WKU, 10/28/17
Total offense attempts	
All-purpose yards	
Tackles	
N. C. C.	
HARRISON, Tavaris	
	at Charlotte, Sep 28, 2019
	at Charlotte, Sep 28, 2019
Receiving TDs	1, SIU, 09/03/16
	at Charlotte, Sep 28, 2019
Kick returns	
	at WKU, 10/28/17 (1-0)
HAVDALL Matt	The second second
HAYBALL, Matt	

2

# **RETURNING PLAYER INDIVIDUAL CAREER HIGHS**

IELM, Jordan	
1	
HERRING, Chris	
Tackles	
IOPTON D 1010	
HORTON, Damian	
	at North Texas, 11/15/18 (1-1)
	1.0, MAR, Oct 18, 2019 (1-1)
AMES, Jeff	0.
EFFERSON, Noah	
	5, CHA, 11/24/18 (5-0)
OYNER, Jaylen	
Tackles	
0.0.0	
LASATER, Chase	
	WKU, 11/10/18 (1-0)
FCONTE Daniel	
LECONTE, Daniel	
	31, WAGNER, Sep 21, 2019 (7 carries)
	21, UCF, Sept. 7,2019
	WAGNER, Sep 21, 2019 (7 rush,0 pass)
	AGNER, Sep 21, 2019 (31 rush,0 pass)
	31, WAGNER, Sep 21, 2019
	1, at Ball State, Sep 14, 2019 (1-0)
and the second	A CARLON AND A CARLO
EROY, Akileis	· · · · · · · · · · · · · · · · · · ·
	at LATECH 11/11/17
	at LATECH, 11/11/17 17, at LATECH, 11/11/17 (1 returns)
	17, at LATECH, 11/11/17 (1 returns)
Sacks	1.0, at Ohio State, Aug 31, 2019 (1-0)
	at Ball State, Sep 14, 2019 (1-0)
	UCF, Sept. 7,2019 (1-0)
	1 [t-9th], at Ohio State, Aug 31, 2019
	MAR, Oct 18, 2019
NOCKEO KICKS	1 [t-1st], MT, Oct 12, 2019
EWIS, Rahsaan	· · · · · · · · · · · · · · · · · · ·
	8, WAGNER, Sep 21, 2019 (1 returns)
MASON, Chauncey	
Rush yards	-5, WAGNER, Sep 21, 2019 (1 carries)
	WAGNER, Sep 21, 2019 (1 rush,0 pass)
	VAGNER, Sep 21, 2019 (-5 rush,0 pass)
au-purpose yards	
ACCAMMON L	
MCCAMMON, Larry	
	9, at Ball State, Sep 14, 2019 (25 carries)
	9, at Dail State, Sep 14, 2019 (25 carries)
Rush TDs	
Rush TDs ong rush	
Rush TDs ong rush Receptions	
Rush TDs cong rush Receptions. Receiving yards	
Rush TDs ong rush Receptions	at Ball State, Sep 14, 2019 at Ball State, Sep 14, 2019 (4 receptions)
Rush TDs         .ong rush         Receptions	

28

	LATER INDIVIDUAL G	Å
	All-purpose yards	1
	McCAPTHY Leighton	+
	McCARTHY, Leighton All-purpose yards	
	Interceptions	1
	Long interception return	
	Tackles         8, at Buffalo, 09/23/17 (5-3)           Sacks         1.5, at Ball State, Sep 14, 2019 (1-1)	
	Tackles for loss	-
	Fumbles forced	
	Pass breakups	
		-
	McCRARY, Kevin	
	Tackles	1
	Sacks	
	Pass breakups	
1		
	MCNEAL, Ashton Tackles1, MAR, Oct 18, 2019 (1-0)	ľ.
	1444Community, 19111, Oct 10, 2019 (1.0)	
	McNEAL, DeAndre	
	Points scored	•
		-
	at Wisconsin, 09/09/17	
	Rush attempts	
	Rush yards	
	Receptions	
	Receiving yards103, at Wisconsin, 09/09/17 (3 receptions)	
	Receiving TDs	
		i.
	Total offense attempts	
	Total offense yards	
	All-purpose yards, 103, at Wisconsin, 09/09/17	
	Pass breakups	
	MITCHELL, John	•
	Points scored	•
	Touchdowns	
	Receiving yards	
	Receiving TDs	
	Long reception	e
	All-purpose yards	·
	MOSS, Diashun	
1	Tackles	
	MUNGIN, Romain	
	Tackles	
	at Ball State, Sep 14, 2019 (0-1)	
	PATTERSON, Ronald	
	Receptions 1, at Oklahoma, 09/01/18	
	Air Force, 09/08/18; BCU, 09/15/18	
	Receiving yards	
	All-purpose yards	
	PETERSON, Logan	•
	All-purpose yards	4
	Kick return yards 16, MAR, Oct 18, 2019 (1 returns)	-
	Long kick return	
	Tackles         1, WAGNER, Sep 21, 2019 (0-1)           Tackles for loss:         0.5, WAGNER, Sep 21, 2019 (0-0)	
	Turner 101 1035,	1
	PIERRE, James	
1	All-purpose yards	
	Punt return yards	
	Kick returns	
	Kick return yards	
	Long kick return	
	Interceptions	
	Tackles	
	Tackles for loss	
	Fumbles forced	
20.	Pass breakups	1

	KEEK NIUNJ	
	RAINE, John	
	Points scored	
	Touchdowns	
	Receiving yards	
	Receiving TDs	
	Long reception	
	All-purpose yards	
	RIVAS, Vladimir	
	Points scored	
	Kick PATs	
	Points by kicking10, WKU, 11/10/18	
	Field goals made	
	UCF, Sept. 7,2019	
	Longest field goal	
-	ROBISON, Chris Points scored	
	Touchdowns	
	Rush attempts	
	Rush yards	
	Rush TDs	
	Long rush	
	Pass completions	
	at Ball State, Sep 14, 2019	
	Pass yards	
	Pass TDs	
	Long pass	
	Total offense attempts	
	Total offense yards 462 [1st], Air Force, 09/08/18 (-9 rush, 471 pass)	
	All-purpose yards	
	Punt attempts	
	at North Texas, 11/15/18 Punt yards	
	Longest punt	
4	Tackles	-
	DOULD O 1	
	ROLLE, Cecil Tackles2, WAGNER, Sep 21, 2019 (1-1)	
	ROSS, Ahman	
	Tackles	
	Tackles for loss	
1		
	SKIPPER, Kaelen	
	Tackles	
	Tackles for loss	
	SMITH, Korel	
	All-purpose yards10, CHA, 11/24/18	
	Interceptions1, CHA, 11/24/18	
	Tackles	•
	Sacks	
	at FIU, 11/03/18 (1-0)	
	Pass breakups	
•	SMITH, Rashad	
	All-purpose yards	
	Long interception return	
	Tackles	
	Sacks	
	Tackles for loss         3.0 [t-8th], FIU, 11/18/17 (3-0)           Fumbles forced         1 [t-9th], FIU, 11/18/17	
	at Ball State, Sep 14, 2019	
	Fumbles recovered	
	Pass breakups2, at Buffalo, 09/23/17	
	SOUTHALL Marcal	
	SOUTHALL, Marcel Tackles2, at Middle Tennessee, 09/28/18 (1-1)	
	at Charlotte, Sep 28, 2019 (2-0)	
	Tackles for loss	
	Blocked kicks	
	TISDALE, Tyrek	
	Rush attempts	
	Rush yards	

•

# **RETURNING PLAYER INDIVIDUAL CAREER HIGHS**

Long rush 11, at Ol	d Dominion, 10/07/17; NT, 10/21/17
Total offense attempts	
Total offense yards17, at Old	Dominion, 10/07/17 (17 rush,0 pass)
All-purpose yards	
Kick returns	
Kick return yards	
Long kick return	
Tackles	1, at Old Dominion, 10/07/17 (1-0)
MT, Oct 12, 2019	9 (1-0); WAGNER, Sep 21, 2019 (1-0)

#### TOOLEY, Chris

Points scored	
Touchdowns	
Interceptions	1,5 times
Tackles	
Tackles for loss	
	BCU, 09/15/18 (1-0)
Fumbles forced	
Fumbles recovered	
Pass breakups: 2, at Charlotte,	Sep 28, 2019; UCF, Sept. 7,2019

TOOMBS, Dwight

#### TRONTI, Nick

Points scored	
Touchdowns	
Rush attempts	
Rush yards	40, WAGNER, Sep 21, 2019 (4 carries)
Rush TDs	
Long rush	
Pass attemp	
Pass completions	
Pass yards	
Long pass	
Total offense attempts	9, at Charlotte, Sep 28, 2019 (8 rush,1 pass)
Total offense yards 48,	WAGNER, Sep 21, 2019 (40 rush,8 pass)
	at Charlotte, Sep 28, 2019 (39 rush,9 pass)
All-purpose yards	
MOHIE M.PL	

VIOILLE, Main	
Tackles	
WEBER, Nick	
Tackles	1, at MARSHALL, 10/20/18 (1-0)
, rucicles	
· t · · · · · · · · · · · · · · · · · ·	· · · · · · · · · · · · · · · · · · ·
WILLIAMS, Eddie	
Tackles	4, WAGNER, Sep 21, 2019 (3-1)

WRIGHT, Willie	
Points scored	
Touchdowns	
Rush attempts	
Rush yards	
Rush TDs	
Long rush	
Receptions	
Receiving yards	
Receiving TDs	
	AKRON, 12/19/17
Long reception	AKRON, 12/19/17 
Total offense attempts	
Total offense yards	
Punt return yards	
Long punt return	

#### YOUNG, Teja



Junior Akileis Leroy



Redshirt Junior James Charles

# **2019 STATISTICAL RANKINGS**

# **ALL-TIME SERIES**

		ODU		Florid	la Atla	ntic
Catanin	Antreal	Nat.	C-USA		Nat.	C-USA
Category 3rd Down Conversion Pct.	<b>Actual</b> 0.301	Rank 123	Rank 13	<b>Actual</b> 0.439	- Rank 33	Rank 3
3rd Down Conversion Pct Def 4th Down Conversion Pct.	0.391 0.563	80 53	7 5	0.351 0.571	42 52	3 4
4th Down Conversion Pct. De		59	6	0.600	90	4 10
Blocked Kicks	2	13	2	2.	13	2
Blocked Kicks Allowed Blocked Punts	1	59	6	2	109	12
Blocked Punts Allowed	1	. 92	8	1	92	8
Completion Pct. Defensive TDs	0.544	112	13	0.634	44	4
Fewest Penalties	39	37	7	58	118	14
Fewest Penalties Per Game Fewest Penalties Yards	5.57 379	31 58	77	8.29 503	119 116	14 13
Fewest Penalty Yards Per game	54.14	58	7	71.86	116	12
First Down Defense First Downs Offense	131 108	41 125	4 13	146 155	78 46	11
Fumbles Lost	3	23	6	2	8	2
Fumbles Recovered Kickoff Return Defense	6 22.31	23 92	2 7	5 17.29	41 16	4
Kickoff Returns	29.13	5	1	18.14	106	12
Net Punting Passes Had Intercepted	37.73 7	74 91	6 10	37.42 4	86 32	93
Passes Intercepted	6	50	5	9	11	1
Passing Offense Passing Vards Allowed	147.3 215.6	120 58	13 6	283.4 262.9	24 106	3 12
Passing Yards Allowed Passing Yards per Completion	10.52	116	13	12.17	67	8
Punt Return Defense Punt Returns	5.82 5.75	52 88	57	11.36	103 128	11 14
Red Zone Defense	0.828	88 68	54	1.20 0.739	22	14
Red Zone Offense	0.800 130.6	84 41	9	0.967 162.9	5 73	1 8
Rushing Defense Rushing Offense	95.3	41 124	4 14	129.6	103	8 10
Sacks Allowed	4.57	128	14	3.14	115	12
Scoring Defense Scoring Offense	27.6 16.1	69 126	6 14	29.6 31.7	84 48	7 3
Tackles for a Loss Allowed	9.57	127	13	9.86	130	14
Team Passing Efficiency Team Passing Efficiency Defer	98.45 138.05	129 78	14 6	141.85 142.01	55 88	4 7
Team Sacks	1.29	112	10	2.43	46	5
Team Tackles for a Loss Time of Possession	5.7 30:34	77 48	10 8	7.0 29:39	31 76	2 12
Total Defense	346.1	38	3	425.7	95	13
Total Offense Turnover Margin	242.6 0.29	130 42	14 4	413.0 1.14	59 9	5 1
Turnovers Gained	12	36	3	14	13	1 1
Turnovers Lost Winning Percentage	$\begin{array}{c} 10\\ 0.143\end{array}$	57 123	8 13	6 0.571	10 49	2 4
	FAU Individu		ion's Top 100			
Player Chris Robison Co	Stat ompletion Percentage	a	Value 0.628	FBS I 48		-USA 4
Chris Robison Co	ompletions Per Game		22.14	12	7 -	2
	ield Goal Percentage ield Goals Per Game		$\begin{array}{c} 0.80\\ 1.14\end{array}$	31		7 8
Aklieis Leroy	Fumbles Forced		0.29	29	)	3
	umbles Recovered Fumbles Recovered		3.0 1	1 54		1 4
Quran Hafiz	Fumbles Recovered		1	54	4	4
Meiko Dotson Rashad Smith	Interceptions Interceptions		<b>0.7</b> 0.3	4		<b>2</b> 6
Chris Robison	Passing Efficiency		143.1	48	3	6
Chris Robison Chris Robison	Passing TDs Passing Yards		13 1923	33		3 2
Chris Robison Pa	ssing Yards Per Gam		274.7	14	4	2
	ng Yards Per Comple bints Responsible For		12.41 96	5.		6 2
Chris Robison Points	Responsible For Per		13.7	- 3!	5	2
Dante Cousart Matt Hayball	Punt Returns Punting		1.3 41.6	5.		5
Deangelo Antoine	Receiving TDs		4	6	1	4
John Řaine John Mitchell	Receiving TDs Receiving TDs		4 4	6.6		4 4
Harrison Bryant	Receiving Yards		485	5!	5	4
Harrison Bryant Rec Larry McCammon	eiving Yards Per Gan Rushing TDs	ne	69.3 6	5:		3 4
Malcolm Davidson	Rushing TDs	1.1	4	9	L	12
Tim Bonner Ray Ellis	Sacks Sacks		0.57 0.50	68 95		8 10
Ray Ellis Akileis Leroy	Sacks	·	0.50	95	5	10
Meiko Dotson	Total Interceptions	AN E	4 2	4		2 5
Chris Robison	Total Interceptions Total Offense		261.0	40	).	6
Larry McCammon	Touchdowns		6	72	2	8
	rds Per Pass Attemp lards Per Reception		7.79 16.17	49		6 12
Tavaris Harrison	ards Per Reception		16.05 15.72	80	5	14 16
joini mittellen	fards Per Reception		13.72	9.		10

		ULN	ILU	
Air Force				0
Akron				
Alabama Albany				2
Arkansas State				4
Auburn			0-2	2
Ball State				1
Bethune-Cookn Buffalo	nan			2
Central Michiga	an			õ
Charlotte				2
Clemson			0-	1
Colgate Connecticut				1
Drake	<u> </u>			1.
East Carolina			0-1	1
Eastern Illinois.				2
Eastern Kentuck Edward Waters.	су			0
FIU				
Florida			0-3	3
Florida A&M Gardner-Webb.				
Georgia				1
Hawaii			1-0	0
Illinois State				
Jacksonville James Madison.				J . 1
Kansas			0-1	1 '
Kansas State			0-2	2
Kentucky				1
Louisiana at Laf Louisiana Tech.	ayette			3
Louisville				1
Marist			1-0	0
Marshall				5
Memphis Miami			1-0 -	3
Michigan State				3
Middle Tenness	ee		5-12	2
Minnesota				
Morris Brown Navy				2.
Nebraska				2
New Mexico Sta	ate		1-	1.
Nicholls State Northern Arizo			1	1.
Northern Color				
North Texas			8-	5
Ohio State				
Oklahoma Oklahoma State				
ODU				
Rice				2
Siena Slippery Rock				)
South Alabama.				
South Carolina.				
Southern Illinoi				
Southern Miss Southern Utah				0
St. Mary's				
St. Peter's			0-1	1
Texas				
Texas State Troy				
Tulane				
Tulsa				1
Valdosta State UAB				
UCF				
ULM				
USF				
UTEP				
UTSA Wagner				
WKU				3
Wisconsin			0-	1
Wyoming Youngstown Sta	te	0		2
Toungstown Sta		Ser.		-

# 2019 FAU FOOTBALL ROSTER

No	. Name	Pos.	Ht.	Wt.	Class	Hometown (Last School)		
1,	Willie Wright	WR	5-8	160	Jr.	Jacksonville, Fla. / William M. Raines		Alphabetical Roster
2	Chris Robison	QB	6-1	200	R-So.	Mesquite, Texas / Horn (Oklahoma)	No.	
3	Larry McCammon III	RB	5-11	200	Fr.	Hoover, Ala. / Hoover	30 14	Armani-Eli Adams S Justin Agner QB
4	BJ Emmons	RB	6-0	220	R-Jr.	Morganton, N.C. / Freedom (Hutchinson CC)	32	Matthew Akuchie WR
5	Ahman Ross	S	5-11		R-So.	Jacksonville, Fla. / The Bolles School	17	Deangelo Antoine WR
6	Nick Tronti	QB	6-2	215	R-So.	Ponte Vedra Beach, Fla. / Ponte Vedra (Indiana)	54	Hosea Barnwell V LB
7 8	Rashad Smith	LB RB	6-1 5-9	220 200	Sr. R-Sr.	Florida City, Fla. / Homestead	33	David Belvin III DE
9	Chauncey Mason Quran Hafiz	S	6-0	195	Jr.	Boynton Beach, Fla. / Boynton Beach (Arkansas State) Jacksonville, Fla. / Sandalwood	97	Anthony Bennett DL
10	John Raine	TE	6-2	235	Sr.	Miami, Fla. / Westminster Christian	39	Rayquan Berry RB
11	Ray Ellis	DT	6-1	285.	Gr.	Egg Harbor Township, N.J. / Holy Spirit	50	Ean Biancardi OL
11	Javion Posey	QB/WR		185	Fr.	Greenville, Ala. / Greenville	45 95	Tim BonnerDEMarlon BradleyDE
12	Diashun Moss	ĊB	5-10	185	Jr.	Coral Springs, Fla. / Cardinal Gibbons	19	Caliph Brice LB
12	Cordel Littlejohn	QB	6-4		R-Fr.	Lincolton, N.C. / Rosswell (Ga.)	31	Jordan Brooks-Wess WR
13	Leighton McCarthy	DE	6-3	225	R-Jr.	Apopka, Fla. / Wekiva	27	Da'Von Brown S
14	Justin Agner	QB	6-2	210	Jr.	Woodstock, Ga. / Woodstock (Fort Scott)	83	James Brunson WR
13	DeAndre McNeal	WR	6-1-	215	Gr.	Mesquit, Texas / Poteet (Fullerton College)	84	Adrian Bryant WR
14	Malik Vigille	CB	5-10		R-Sr.	Miami, Fla. / Miami Central (MacMurray College)	40	Harrison Bryant TE
15 16	Meiko Dotson	CB DB	5-11 6-4		R-Jr. R-So.	Daytona Beach, Fla. / Mainland (Garden City CC)	49	Ryan Cameron TE
10	Chris Herring Deangelo Antoine	WR	5-10		Gr.	Tampa, Fla. / Robinson (Alabama) Orlando, Fla. / Oak Ridge (USF)	28 80	James Charles RB
18	Terique Owens	WR	6-3	180	So.	Pleasanton, Calif. / Bishop O'Dowd (Contra Costa)	27	Eyin Cole WR Glover Cook RB
18	Ladante Harris	DB	5-10		R-Sr.	Sebring, Fla. / Sebring	87	Dante Cousart WR
19	Trent Wessel	QB	6-2	190	R-Jr.	Tampa, Fla. / Fork Union Military Academy	20	Malcolm Davidson RB
19	Caliph Brice	LB	6-2	233	Jr.	Rock Hill, S.C. / Northwestern HS (Hutchinson CC)	42	William Davis DT
20	Malcolm Davidson	RB	5-10	205	So.	Kissimmee, Fla. / Osceola	21	Kelvin Dean, Jr. RB
21	Kelvin Dean, Jr.	RB	6-0	195	Fr.	, Chipley, Fla. / James Rickard	90	Collin Dell DT
22	Tyrek Tisdale	RB	6-2	215	R-So.	Orlando, Fla. / Oak Ridge	51	Junior Diaz OL
23	James Pierre	CB	6-2	185	Jr.	Deerfield Beach, Fla. / Deerfield Beach	69	Sampson Dorsonne OL
. 24	Zyon Gilbert	S	6-1	180	Jr.	Montgomery, Ala. / Jefferson Davis	15	Meiko Dotson CB
- 25		LB	6-2	235	R-So.	Orange Park, Fla. / Trinity Christian Academy	11	Ray Ellis DT BJ Emmons RB
25 26	Rahsaan Lewis Chris Tooley	WR CB	5-11 5-11		So. Sr.	Orlando, Fla / Windermere Prep (UCF) Orlando, Fla. / Oak Ridge	4 76	BJ Etienne OL
27	Da'Von Brown	S	6-0	192	Sr.	Belle Glade, Fla. / Royal Palm Beach	39	Emmanuel Forkuoh CB
27	Glover Cook	RB	6-0	180	Fr.	Ocala, Fla. / Vanguard	56	Jonathan Francois
	James Charles	RB	5-10	A	R-Jr.	North Lauderdale, Fla. / St. Thomas Aquinas	24	Zyon Gilbert S
	De'Ante Nelson	DB	6-0	170		Pahokee, Fla. / Pahokee	9	Quran Hafiz S
29	Korel Smith	CB/N	5-10	175	R-Jr.	Miramar, Fla. / Miramar	79	Deondrick Harper OL
30	Armani-Eli Adams	S	5-11	187	R-Fr.	St Petersburg, Fla. / Lakewood	18	Ladante Harris DB
31	Dwight Toombs	DB	6-1	200	Fr.	Fort Pierce, Fla. / St. Lucie West Centennial	82	Tavaris "Pico" Harrison WR
31	Jordan Brooks-Wess	WR	5-8	175	So.	Grapevine, Texas / Grapevine (SMU)	42 77	Matt Hayball P Devin Hayes OL
32	Teja Young	CB/N		190	R-Fr.	West Palm Beach, Fla / Palm Beach Lakes	35	Jordan Helm S
	Matthew Akuchie	WR DE	6-3 6-3	185	Fr.	Fort Lauderdale, Fla. / St. Thoas Aquinas	37	La'Darius Henry CB
33	David Belvin III Xavier Roberts-Donaldson		6- <i>5</i> 5-10	240	R-Jr. Fr.	Palmetto, Fla. / Palmetto Rome, Ga. / Rome	16	Chris Herring DB
.34	Jeff James	S	6-1		R-So.	Orlando, Fla. / Olympia (San Bernardino Valley)	55	Damian Horton DE
34	Rahmod Smith	TE	6-5	220	Fr.	Florida City, Fla. / Homestead	.43	Diamante Howard LB
35	Jordan Helm	S	6-2	182	R-Jr.	Jacksonville, Fla. / Bartram Trail	74	Deon Humphrey OL
35	Guy McCarthy	WR	6-0	175	Fr.	Boca Raton, Fla. / St. Thomas Aquinas	57	Dalton Hustad DE
36	Akileis Leroy	LB	5-11	235	Jr.	Albany, Ga. / Lee County)	99 34	Tre Jackson DE Jeff James S-
37	Daniel Leconte	RB	5-11		R-So.	Dacula, Ga. / Mill Creek	78	Kent Jasmin OL
37	La'Darius Henry	CB	6-2	160	Fr.	St. Petersburg, Fla. / Gibbs	96	Latrell Jean DL
38	Keelen Roberts	DB	1.	180	R-Jr.	Miami Gardens, Fla. / Carol City (Toledo)	. 91 -	Noah Jefferson DL
39	Emmanuel Forkuoh	CB	5-9	165	Fr.	Tampa, Fla. / Chamberlain	72	Doug Johnson, Jr. OL
39 40	Rayquan Berry Harrison Bryant	RB TE	5-6 6-5	165 240	Fr. Sr.	Coral Gables, Fla. / Northwestern Gray, Ga. / John Milledge Academy	.71	Jake Jones OL
40	Nolan Lynch	TE	6-1	240	Sr.	Naples, Fla. / Golden Gate	88	Jefftey Joseph WR
41	William Davis	DT	6-0	230	Sr.	Fort Pierce, Fla. / Fort Pierce Central	98	Dorien Josey DE
42	Matt Hayball	P	6-1	172	R-Fr.	West Adelaide, Australia	.52	Jaylen Joyner DE
43	Diamante Howard	LB	6-3	195	Fr.	Perrine, Fla. / Miami Southridge	25 37	Chase Lasater LB Daniel Leconte RB
44	Vladimir Rivas	K	5-10		R-So.	Doral, Fla. / Doral Academy	36	Akileis Leroy LB
44	Ashton McNeal	CB	5-11	170		Deerfield Beach, Fla. / Deerfield Beach (Los Angeles Harbor College)	25	Rahsaan Lewis WR
45	Tim Bonner	DE	6-5	250	R-Sr.	Demopolis, Ala. / Demopolis (East Mississippi CC)	67	Derek Lilliquist OL
46	Romain "Smoke" Mungin		5-9	155	Fr.	Tampa, Fla. / Plant	12	Cordel Littlejohn QB
46	Aaron Shahriari	K/P	6-2	200	R-Fr.	Clearwater, Fla. / Calvary Christian (Furman)	41	Nolan Lynch TE
47	Logan Peterson	TE	6-3	230	R-So.	Aledo, Texas / Aledo	64	Federico Maranges OL
47	Kaelen Skipper	S DT		165	R-Fr.	St. John's, Fla. / Bartram Trail	60	Nick Marino DL
48	Kevin McCrary	DT	6-2	285	Sr.	Daytona Beach, Fla. / Mainland	8	Chauncey Mason RB

# **2019 FAU FOOTBALL ROSTER**

48	Rhett Weidenbacher	TE	6-3	215	Sr.	Meteirie, La. / Holy Cross (Butler CC)	• • •	
49	Travon Thomas	DL	6-3	230	Fr.	Miami, Fla. / Miami Edison	3	Larry McCammon III RB
49	Ryan Cameron	TE	6-2	220	Fr.	Palm Beach Gardens, Fla. / Dwyer	35	Guy McCarthy WR
50	Ean Biancardi	OL	6-5.		R-Jr.	Lake Wales, Fla. / Lake Wales	13	Leighton McCarthy DE
50	Cecil Rolle, Jr.	LB	5-10		R-Jr.	Fort Pierce, Fla. / Fort Pierce Central	48	Kevin McCrary DT
51		OL	6-2	300	Gr.	Miami, Fla. / Miami Central (Tulane)	44	Ashton McNeal CB
52	Jaylen Joyner	DE	6-3	275	So.	Jacksonville, Fla. / Jones	13	DeAndre McNeal WR
52		OL	6-1	270	R-Jr.	Jacksonville, Fla. / Bartram Trail	81	Jordan Merrell WR
53	Desmond Noel	OL	6-3	299	R-Jr	Cincinnati, Ohio / Colerain (Fort Scott)	85	John Mitchell WR
	Hosea Barnwell V	LB	6-0	215	R-Jr.	Miami, Fla. / American Senior	12	Diashun Moss CB
55	Damian Horton	DE	6-3	250	R-Sr.	Homestead, Fla. / Miami Killian Senior (West Hills CC)	59	Antarrius Moultrie LB
56	Jonathan Francois	LB	6-1	225	R-So.	Hialeah, Fla. / Mater Academy (Charlotte)	46	Romain "Smoke" Mungin DB
57		DÈ	6-3	215	R-Fr.	Palm Beach Gardens, Fla. / Dwyer	28	De'Ante Nelson DB
	Eddie Williams	LB	6-1	200	Fr.	Goulds, Fla. / Miami Palmetto	53	Desmond Noel OL
	Antarrius Moultrie	LB	6-2	210	Fr.	Pensacola, Fla. / West Florida Tech	52	Jared Nourse OL
60	Nick Marino	C/LS	6-2	255	Fr.	Hollywood, Fla. / St. Thomas Aquinas	18	Terique Owens WR
	Nick Weber	OL	6-3	295	R-So.	Pompano Beach, Fla. / Stoneman Douglas	86	Ronald Patterson WR
	Federico Maranges	OL	6-4	285	Fr.	Miami, Fla. / Columbus	47	Logan Peterson TE
65	Adarius Tolliver	OL	6-5	333	Fr.	Prattville, Ala. / Autauga Academy	23 11	James Pierre CB
	Deshawn Richardson	OL	6-4	290	Fr.	Pahokee, Fla. / Pahokee	10	Javion Posey QB/WR
67		OL	6-2	270	Jr.	Vero Beach, Fla. / Vero Beach	10 66	John Raine TE Deshawn Richardson OL
	Warren Sapp II	DL	6-1	220	Fr.	Orlando, Fla. / Winter Garden Foundation Academy	96	
69	Sampson Dorsonne	OL	6-3	50	Jr.	Boynton Beach, Fla. / Atlantic (North Dakota SCS)	90 44	Sebastian Riella P Vladimir Rivas K
71	Jake Jones	OL	6-0	295	R-Jr.	Loxahatchee, Fla. / Seminole Ridge	38	Keelen Roberts DB
72	Doug Johnson, Jr.	OT	6-5	320	R-Fr.	Fort White, Fla. / Fort White	33	Xavier Roberts-Donaldson WR
73	Brandon Walton	OL	6-5	300	Sr.	Largo, Fla. / Seminole	89	Brandon Robinson WR
74	Deon Humphrey	OL	6-3	310	R-So.	Delray Beach, Fla. / American Heritage - Delray	75	Marquice Robinson OL
	Marquice Robinson	OL .	6-3	315	R-Fr.	Denay Deach, Ha. / American Hernage - Denay Decatur, Ala. / Austin	2	Chris Robison QB
	BJ Etienne	OL	6-3	310	R-So.	Greenacres, Fla. / St. Thomas Aquinas	50	Cecil Rolle, Jr. LB
77	A PARTICIPACION CONTRACTOR DE LA CONTRAC	OL	6-6	275	R-Fr.	Orlando, Fla. / Jones	5	Ahman Ross S
78	Kent Jasmin	OL .	6-4	250	Jr.	Delray Beach, Fla. / Palm Bay Magnet (North Dakota SCS)	68	Warren Sapp II DL
79		OL	6-4	275	Fr.	St. Petersburg, Fla. / Canterbury	46	Aaron Shahriari K/P
.80	Eyin Cole	WR	6-2	200	Fr.	Niceville, Fla. / Niceville	47	Kaelen Skipper S
81	Jordan Merrell	WR	5-9	193	R-So.	Fort Lauderdale, Fla. / St. Thomas Aquinas	29	Korel Smith CB
82	Tavaris "Pico" Harrison		6-3	187	R-Sr.	North Miami, Fla. / North Miami Senior	34	Rahmod Smith TE
83	James Brunson	WR	6-0	180	R-Sr.	Fort Myers, Fla. / Fort Myers	7	Rashad Smith LB
84	Adrian Bryant	WR	6-0	170	So.	Winter Haven, Fla. / West Lake (School of the Sequoias)	92	Marcel Southall DT
85	John Mitchell	WR	6-4	220	R-Jr.	Tallahassee, Fla. / Lawton Chiles	.93	Jonathan Sullivan LS
86	Ronald Patterson	WR	6-2	178	R-So.	Jacksonville, Fla. / William M. Raines	49	Travon Thomas DL
	Dante Cousart	WR		170	R-Sr.	Jupiter, Fla. / William T. Dwyer (Assumption College)	22	Tyrek Tisdale RB
88	Jefftey Joseph	WR	6-2	185		Pompano Beach, Fla. / Deerfield Beach (Virginia Union)	65	Adarius Tolliver OL
89	Brandon Robinson	WR	6-4	200	R-Jr.	Jacksonville, Fla. / Trinity Christian Academy (Warner)	26	Chris Tooley CB
90	Collin Dell	DT	6-2	275	Jr.	Winter Springs, Fla. / Oviedo (Mercyhurst)	31	Dwight Toombs II DB
	Noah Jefferson	DI	6-5	300	R-Sr.	Las Vegas, Nev. / Desert Oasis (Arizona Western)	6	Nick Tronti QB
	Marcel Southall	DT	6-3	270	R-Jr.	Houston, Texas / Duncanville (Tyler JC)	94	Ryan Veingrad DL
93	Jonathan Sullivan	LS	6-1	210	R-Sr.	Winter Garden, Fla. / West Orange (Oklahoma)	14	Malik Vigille CB
		DL	6-4	240	R-So.		73 .	Brandon Walton OL
94 95	Marlon Bradley	DE	6-4	240	Fr. 6	Deltona, Fla. / Spanish River (Michigan)	63	Nick Weber OL
95 96		P	5-8	* >	So.	Miami, Fla. / Coral Gables	48	Rhett Weidenbacher TE
	Latrell Jean	DL	6-3	200	50. Fr.		19	Trent Wessel QB
90 97	Anthony Bennett	DL	6-3	225	R-Sr.	Weston, Fla. / Cypress Bay	58	Eddie Williams LB
	Dorien Josey	DE	6-2	230	Fr.	Southwest Brevard County, Fla. / Rockledge	1	Willie Wright WR
98	Tre Jackson	DE	6-2	230	R-Fr.	Winter Haven, Fla. / West Orange	32	Teja Young CB
,,	iic jackson		0-2		IC-11.	winter Haven, Ha. / west Ofalige		
	1		•					

Score by Qu	arters	1	2	3.	4	Score
FAU		0 .	3.	3	15	21
Ohio State		28	0	7	10	45
Scoring Sun	nmary:					
1st						
13:07 OSU	Fields, Justi FAU 0 - OS		d run	(Hau	beil, I	Blake kick), 4-70 1:53,
11:05 OSU	Ruckert, Jer Blake kick)					ields, Justin (Haubeil, U 14
09:12 OSU	Victor, B. 3 kick), 3-58					ustin (Haubeil, Blake
06:50 OSU		is 29 ye	d pass	from	Field	s, Justin (Haubeil, Blake
2nd						
00:33 FAU	RIVAS, Vladimir 28 yd field goal, 6-15 1:06, FAU 3 - OSU 28					
3rd					1	
12:23 FAU	RIVAS, Vladimir 28 yd field goal, 10-65 2:37, FAU 6 - OSU 28					
02:37 OSU	Ruckert, Jeremy 3 yd pass from Fields, Justin (Haubeil, Blake kick), 10-52 3:27, FAU 6 - OSU 35					
4th						
13:23 ,FAU	MCCAMMON, Larry 3 yd run (MITCHELL, John pass from ROBISON, Chris), 15-75 4:14, FAU 14 - OSU 35					
10:43 OSU	Dobbins, J.K. 1 yd run (Haubeil, Blake kick), 7-40 2:40, FAU 14 - OSU 42					
08:16 FAU	RAINE, John 2 yd pass from ROBISON, Chris (RIVAS, Vladimir kick), 8-76 2:19, FAU 21 - OSU 42					
03:01 OSU						
	1			FA	U	OSU

a second second second second	FAU	OSU	•
FIRST DOWNS	17	24	
RUSHES-YARDS (NET)	33-22	48-237	
PASSING YDS (NET)	206	232	
Passes Att-Comp-Int	40-26-1	26-19-0	
TOTAL OFFENSE PLAYS-YARDS	73-228	74-469	
Fumble Returns-Yards	1-7	0-0	
Punt Returns-Yards	3-5	4-53	1
Kickoff Returns-Yards	2-30	3-67	-
Interception Returns-Yards	0-0	1-0	
Punts (Number-Avg)	9-47.2	4-43.8	
Fumbles-Lost	3-0	2-2	
Penalties-Yards	5-35	7-62	
Possession Time	27:57	32:03	
Third-Down Conversions	5 of 17	7 of 14	1
Fourth-Down Conversions	1 of 1	0 of 0	
Red-Zone Scores-Chances	4-4	2-2	
Sacks By: Number-Yards	2-6	4-43	

**RUSHING: FAU**-CHARLES, James 10-25; MCCAMMON, Larry 11-22; EMMONS, BJ 1-1; WRIGHT, Willie 1-minus 1; DAVIDSON, Malcolm 1-minus 1; ROBISON, Chris 9-minus 24. **Ohio State**-Dobbins, J.K. 21-91; Fields, Justin 12-61; Teague, Master 8-49; Crowley, Marcus 4-27; McCall, Demario 2-11; TEAM 1-minus 2.

PASSING: FAU-ROBISON, Chris 22-34-0-178; AGNER, Justin 3-5-1-30; CHARLES, James 1-1-0-minus 2. Ohio State-Fields, Justin 18-25-0-234; Chugunov, Chris 1-1-0-minus 2.

RECEIVING: FAU-BRYANT, Harrison 6-79; RAINE, John 6-29; HAR-RISON, Tavaris 4-57; MCCAMMON, Larry 3-15; COUSART, Dante 2-18; WRIGHT, Willie 2-minus 10; MITCHELL, John 1-12; CHARLES, James 1-8; EMMONS, BJ 1-minus 2. Ohio State-Olave, Chris 5-68; Ruckert, Jeremy 4-38; Hill, K.J. 3-21; Victor, B. 2-65; Mack, Austin 2-21; Dobbins, J.K. 1-14; McCall, Demario 1-7; Gill, Jaelen 1-minus 2. INTERCEPTIONS: FAU-None. Ohio State-Proctor, Josh 1-0.

FUMBLES: FAU-ROBISON, Chris 1-0; MCCAMMON, Larry 1-0; COUSART, Dante 1-0. Ohio State-Dobbins, J.K. 1-1; Fields, Justin 1-1.

SACKS (UA-A): FAU-McCARTHY, Leighton 1-0; LEROY, Akileis 1-0. Ohio State-Young, Chase 1-1; Landers, Robert 0-1; Cornell, Jashon 1-0; Harrison, Malik 1-0.

TACKLES (UA-A): FAU-SMITH, Rashad 7-4; BROWN, Da'Von 6-2; HAFIZ, Quran 3-4; LEROY, Akileis 5-1; BARNWELL, Hosea 3-3; PIERRE, James 2-3; BONNER, Tim 3-1; TOOLEY, Chris 3-1; DAVIS, William 1-3; GILBERT, Zyon 2-1; SMITH, Korel 2-1; HELM, Jordan 2-0; McCARTHY, Leighton 1-1; VIGILLE, Malik 1-0; HORTON, Damian 1-0; JEFFERSON, Noah 1-0; ADAMS, Armani-Èli 1-0; JOYNER, Jaylen 1-0; ELLIS, Ray 1-0; YOUNG, Teja 1-0; DOTSON, Meiko 1-0; ROSS, Ahman 1-0; JAMES, Jeff 1-0; BRICE, Caliph 0-1. **Ohio State**-Fuller, Jordan 4-3; Okudah, Jeff 4-2; Young, Chase 3-2; Harrison, Malik 3-2; Cornell, Jashon 3-1; Werner, Pete 3-1; Browning, Baron 2-2; Jackson, A. 3-0; Borland, Tuf 2-1; Pryor, Isaiah 2-1; White, Brendon 2-1; Landers, Robert 1-2; Olave, Chris 2-0; Wint, Jahsen 2-0; Wade, Shaun 2-0; Banks, Sevyn 2-0; Togiai, Tommy 1-1; Jean-Baptiste 1-1; Hamilton, Davon 1-0; Williams, Alex 1-0; Mitchell, T. 1-0; Riep, Amir 1-0; Garrett, H. 1-0.

Stadium: Ohio Stadium Attendance: 103228 Kickoff time: 12:01 pm End of Game: 3:24 pm Total elapsed time: 3:23 Temperature: 72 Wind: 7 mph NE Weather: Cloudy



Score	by Quai	rters 1	.2	3	4	Score	A.
UCF -	1.5	14	14	13	7	48	
FAU		0	6	3	8	14	
:0,	0.				- 1		4
Scorin	g Sumn	nary:					
1st	1.						1
13:23	UCF	MCCRAE 1:37, UCF			ARNAS,	Dylan kick	), 7-75
09:36	UCF					RIEL, Dillo CF 14 - FAU	
2nd	8 <b>.0</b> %			·			
06:01	UCF	KILLINS, 12-84 3:55			BARNA	S, Dylan ki	ck),
02:51	FAU	RIVAS, VI FAU 3	adimir 48	8 yd field g	goal, 8-4	5 3:10, UC	F 21 -
01:07	UCF	ANDERS0 4-61 1:44,			BARNAS	5, Dylan kio	ck),
00:08	FAU	RIVAS, VI FAU 6	adimir 3	1 yd field g	goal, 9-6	2 0:59, UC	F 28 -
3rd					-		
07:37	UCF					BRIEL, Di CF 35 - FAU	
03:19	UCF					, Dylan kic	
1		blocked),					
4th			4. 19				· · · ·
14:30	UCF	THOMPS 1-28 0:08,			n (BARI	NAS, Dylan	kick),
10:50	FAU				in (COU	JSART, Dar	ite pass

from ROBISON, Chris), 10-75 3:40, UCF 48 - FAU 14

	UCF	FAU
FIRST DOWNS	23	22
RUSHES-YARDS (NET)	47-312	47-137
PASSING YDS (NET)	262	177
Passes Att-Comp-Int	20-8-0	40-18-1
TOTAL OFFENSE PLAYS-YARDS	67-574	87-314
Fumble Returns-Yards	0-0	0-0
Punt Returns-Yards	2-8	0-0
Kickoff Returns-Yards	11	1-25
Interception Returns-Yards	1-0	0-0
Punts (Number-Avg)	5-38.6	10-35.8
Fumbles-Lost	0-0	1-0
Penalties-Yards	5-55	7-97
Possession Time	22:31	33:09
Third-Down Conversions	3 of 12	5 of 19
Fourth-Down Conversions	1 of 2	1 of 1
Red-Zone Scores-Chances	3-5	2-2
Sacks By: Number-Yards	5-32	1-2
		N

RUSHING: UCF-MCCRAE, Greg 14-93; THOMPSON, Ben. 7-91; ANDERSON, O. 6-75; KILLINS, Adrian 9-37; GABRIEL, Dillon 4-19; JONES, Quadry 2-1; COLES, Trillion 4-0; TEAM 1-minus 4. FAU-DAVIDSON, Malcolm 8-64; MCCAMMON, Larry 18-48; LECONTE, Daniel 4-27; CHARLES, James 4-21; TISDALE, Tyrek 2-2; AGNER, Justin 1-minus 5; ROBISON, Chris 10-minus 20.

**PASSING: UCF**-GABRIEL, Dillon 7-19-0-245; JONES, Quadry 1-1-0-17. **FAU**-ROBISON, Chris 18-40-1-177; AGNER, Justin 0-0-0.

RECEIVING: UCF-DAVIS, Gabriel 3-98; KILLINS, Adrian 1-74; HARRIS, Jacob 1-57; O'KEEFE, Ryan 1-17; HESCOCK, Jake 1-13; ANDERSON, O. 1-3. FAU-RAINE, John 5-47; BRYANT, Harrison 4-51; COUSART, Dante 3-16; HARRISON, Tavaris 2-29; MCCAMMON, Larry 2-19; MITCHELL, John 2-15.

INTERCEPTIONS: UCF-GOWAN, Tay 1-0. FAU-None.

FUMBLES: UCF-None. FAU-MCCAMMON, Larry 1-0.

SACKS (UA-A): UCF-ZAYAS, Stephon 1-0; HANCOCK, Noah 0-1; MITCHELL, Eric 1-0; WOODSON, Landon 1-0; HAYES, Brendon 1-0; CHOLEWA, Mason 0-1. FAU-LEROY, Akileis 1-0.

TACKLES (UA-A): UCF-MITCHELL, Eric 6-3; EVANS, Nate 5-3; ROBINSON, A. 6-1; GILYARD, Eriq 3-4; CHARLTON, Randy 2-4; COLLIER, A. 4-0; WOODSON, Landon 3-0; CHOLEWA, Mason 2-1; GRANT, Richie 1-2; HANCOCK, Noah 0-3; WILSON, Brandon 0-3; GAINOUS, Derek 2-0; JEAN-BAPTISTE 2-0; HAYES, Jordan 2-0; DAVIS, Kalia 1-1; GOWAN, Tay 1-1; ZAYAS, Stephon 1-1; BETHUNE, Tatum 1-0; KELLY, Josh 1-0; HAYES, Brendon 1-0; MAXWELL, Zamari 1-0; MORRIS-BRASH 0-1; GOODE, Cam 0-1; TURNIER, Kenny 0-1. FAU-HAFIZ, Quran 5-4; LEROY, Akileis 4-4; SMITH, Rashad 6-1; BROWN, Da'Von 4-2; BARNWELL, Hosea 1-5; BELVIN, David 1-4; PIERRE, James 2-1; TOOLEY, Chris 1-2; ROSS, Ahman 2-0; DAVIS, William 1-1; GILBERT, Zyon 1-1; JOYNER, Jaylen 1-0; SOUTHALL, Marcel 1-0; CHARLES, James 1-0; HORTON, Damian 0-1; MOSS, Diashun 0-1; BRICE, Caliph 0-1; MCCARTHY, Leighton 0-1; ELLIS, Ray 0-1; YOUNG, Teja 0-1; BONNER, Tim 0-1.

Stadium: FAU Stadium Attendance: 30811 Kickoff time: 7 p.m. End of Game: 10:45 Total elapsed time: 3:45 Side judge: Jake Dishaw; Alternate: Alex Amaya; Temperature: 90 Wind: SW 12mph Weather: Clear, Hot, Humid

FAU Capt: 10 Raine, 11, Ellis, 36 Leroy UCF Capt: 6 Hayes, 12 Mitchell, 16 Nixon, 27 Grant FAU won toss and deferred to 2nd Half. UCF will receive and defend north goal



	y Quart					
FAU		7 14 13 7 41				
Ball Sta	ite	14 3 7 7 31				
Scoring	g Summ	17947.				
1st	gouinn					
06:16	FAU	RAINE, John 4 yd pass from ROBISON, Chris (RIVAS, Vladimir kick), 6-31 1:37, FAU 7 - BALL 0				
01:16	BALL	WILLIAMS, J. 60 yd fumble recovery (RIMMLER, Ryan kick), FAU 7 - BALL 7				
00:59	BALL	TYLER, Yo'Heinz 14 yd pass from PLITT, Drew (RIMMLER, Ryan kick), 1-14 0:04, FAU 7 - BALL 14				
2nd						
13:57	FAU	MITCHELL, John 33 yd pass from ROBISON, Chris (RIVAS, Vladimir kick), 8-75 2:02, FAU 14 - BALL 14				
11:52	BALL	RIMMLER, Ryan 30 yd field goal, 7-62 2:05, FAU 14 - BALL 17				
00:09	FAU	MITCHELL, John 4 yd pass from ROBISON, Chris (RIVAS, Vladimir kick), 9-77 1:40, FAU 21 - BALL 17				
3rd						
07:23	FAU	MCCAMMON, Larry 1 yd run (RIVAS, Vladimir kick), 6-80 1:30, FAU 28 - BALL 17				
02:06	FAU	MITCHELL, John 24 yd pass from ROBISON, Chris (RIVAS, Vladimir kick failed), 3-25 0:48, FAU 34 - BALL 17				
00:36	BALL	DUNNER, Malik 19 yd pass from PLITT, Drew (RIM MLER, Ryan kick), 5-75 1:30, FAU 34 - BALL 24				
4th						
10:26	FAU	CHARLES, James 4 yd run (RIVAS, Vladimir kick), 6-53 2:08, FAU 41 - BALL 24				
03:52	BALL	DAVIS, Antwan 20 yd pass from PLITT, Drew (RIM MLER, Ryan kick), 2-25 0:26, FAU 41 - BALL 31				

	FAU	BALL
FIRST DOWNS	26	24
RUSHES-YARDS (NET)	46-132	36-167
PASSING YDS (NET)	366	303
Passes Att-Comp-Int	41-33-0	38-26-1
TOTAL OFFENSE PLAYS-YARDS	87-498	74-470
Fumble Returns-Yards	1-4	1-60
Punt Returns-Yards	11	1-40
Kickoff Returns-Yards	2-31	5-118
Interception Returns-Yards	1-3	0-0
Punts (Number-Avg)	6-40.7	4-29.0
Fumbles-Lost	3-2	3-3
Penalties-Yards	7-49	6-49
Possession Time	32:36	27:24
Third-Down Conversions	7 of 16	5 of 14
Fourth-Down Conversions	1 of 2	1 of 2
Red-Zone Scores-Chances	4-4	4-5
Sacks By: Number-Yards	5-29	1-3

RUSHING: FAU-MCCAMMON, Larry 25-99; CHARLES, James 6-24; ROBISON, Chris 9-14; DEAN, Kelvin 2-3; WRIGHT, Willie 1-1; Team 3-minus 9. Ball State-HUNTLEY, Caleb 14-86; HALL, Justin 2-38; PLITT, Drew 9-36; FLETCHER, W. 8-14; JONES, Will 1-4; TEAM 1-minus 2; DUNNER, Malik 1-minus 9.

PASSING: FAU-ROBISON, Chris 33-41-0-366. Ball State-PLITT, Drew 26-38-1-303.

**RECEIVING: FAU**-MITCHELL, John 8-124; COUSART, Dante 5-11; HARRISON, Tavaris 4-87; MCCAMMON, Larry 4-23; BRYANT, Harrison 3-80; ANTOINE, Deangelo 3-16; RAINE, John 3-13; CHARLES, James 2-10; WRIGHT, Willie 1-2. **Ball State**-DAVIS, Antwan 5-76; TYLER, Yo'Heinz 4-55; HALL, Justin 4-40; MILLER, Riley 3-69; DUN-NER, Malik 3-32; JONES, Will 3-8; LITTLES, Hassan 2-9; FLETCHER,

#### W. 1-15; HUNTLEY, Caleb 1-minus 1.

INTERCEPTIONS: FAU-PIERRE, James 1-3. Ball State-None.

**FUMBLES: FAU**-WRIGHT, Willie 1-1; RAINE, John 1-0; DEAN, Kelvin 1-1. **Ball State**-PLITT, Drew 1-1; DUNNER, Malik 1-1; HUNTLEY, Caleb 1-1.

SACKS (UA-A): FAU-McCARTHY, Leighton 1-1; BONNER, Tim 1-0; LEROY, Akileis 1-0; ELLIS, Ray 0-1; SMITH, Rashad 1-0. Ball State-WILLIAMS, J. 1-0.

TACKLES (UA-A): FAU-GILBERT, Zyon 7-1; LEROY, Akileis 7-1; BROWN, Da'Von 6-2; SMITH, Rashad 4-2; ELLIS, Ray 3-3; PIERRE, James 3-2; ROSS, Ahman 4-0; DOTSON, Meiko 2-2; HARRIS, Ladante 3-0; HAFIZ, Quran 3-0; BONNER, Tim 3-0; McCARTHY, Leighton 2-1; TOOLEY, Chris 2-0; BELVIN, David 0-2; BARNWELL, Hosea 0-2; DEAN, Kelvin 1-0; LEÇONTE, Daniel 1-0; DELL, Collin 0-1; MUN-GIN, Romain 0-1; COUSART, Dante 0-1; HORTON, Damian 0-1. **Ball** State-WHITE, Jacob 7-10; COSBY, Bryce 8-2; THOMAS, Jaylin 4-5; WILBORN, Ray 3-4; CRUMB, Chris 3-3; PHILLIPS, A. 3-2; JEN-NETTE, James 3-2; WILLIAMS, J. 4-0; UZODINMA, A. 3-1; HALL, Shannon 1-3; ALBRIGHT, C. 3-0; MIMS, Kyron 1-1; GRENDA, Hank 1-1; COLL, Clayton 0-2; MURRAY, D. 1-0; POTTS, Tyler 1-0; DAW, Jimmy 1-0; LEE, Malcolm 1-0; ROBINSON, M. 1-0; RAMSEY, Justen 1-0; DAVIS, Antwan 1-0; DUNNER, Malik 1-0; PLITT, Drew 1-0.

Stadium: Scheumann Stadium Attendance: 14333 Kickoff time: 2:05 pm End of Game: 5:27 pm Total elapsed time: 3:22 Temperature: 76 Wind: 3 mph NW Weather: Sunny



Score	by Quarter	s 1	2	3	4	Score
Wagn	er	0	7	0	y 0	7
FAU	-	14	14	7	7	42
0.						· · · · · · · · · · · · · · · · · · ·
Scori	ng Summar	y:				
1st	V-1 11.					· · · / · ·
12:01	FAU					SON, Chris
	1		Vladimir	kick), 9	-53 2:59,	WAGNER 0 -
0.	0	FAU 7				
00:42	FAU					om ROBISON,
				adimir k	ick), 4-54	1:26, WAGNER
1.1.1		0 - FAU	ļ4			
2nd		i) TON	· · · /	(		DODIGON
11:40	FAU					om ROBISON,
				adımır k	1CK, 6-40	1:40, WAGNER
04:25	PAIL	0 - FAU	*	1- 20	1	DODICON
04:25	FAU					om ROBISON, 2 1:23, WAGNER
		0 - FAU		аанни к	1CK, 4-02	1:25, WAGNER
01.13	WAGNER			112 32 W	1 pass fro	m
01.15	MIGITER					R, Eric kick), 8-75
			GNER 7		-	it, Life Rick), 0.75
3rd			GI (LIC)			
00:50	FAU	ANTOIN	JE, Dean	gelo 57 v	d pass fr	om ROBISON,
						1:37, WAGNER
		7 - FAU 3			14.	
4th		1 1000			1.	
11:33	FAU -	TRONT	, Nick 3	yd run (l	RIVAS, V	ladimir kick),
	×	9-69 3:06				
	/					

	WAGNER	FAU
FIRST DOWNS	14	27
RUSHES-YARDS (NET)	256	31-120
PASSING YDS (NET)	218	387
Passes Att-Comp-Int	39-22-1	38-27-0
TOTAL OFFENSE PLAYS-YARDS	64-212	69-507
Fumble Returns-Yards	0-0	0-0
Punt Returns-Yards	1-4	3-5
Kickoff Returns-Yards	2-37	2-36
Interception Returns-Yards	0-0	1-0
Punts (Number-Avg)	7-42.9	4-36.8
Fumbles-Lost	1-0	0-0
Penalties-Yards	8-67	12-95
Possession Time	36:30	23:30
Third-Down Conversions	4 of 15	11 of 15
Fourth-Down Conversions	2 of 3	0 of 0
Red-Zone Scores-Chances	0-1	3-3
Sacks By: Number-Yards	1-7	1-4

RUSHING: WAGNER-ALEXANDER-STEVE 4-6; McKENZIE, D 12-6; HALL, Prince 4-3; Ikechukwu, Ike 3-0; SIECZKOWSKI,Ben 1-minus 1; TEAM 1-minus 20. FAU-MCCAMMON, Larry 13-48; TRONTI, Nick 4-40; LECONTE, Daniel 7-31; DEAN, Kelvin 2-8; ROBISON, Chris 4-minus 2; MASON, Chauncey 1-minus 5.

PASSING: WAGNER-ALEXANDER-STEVE 22-38-1-218; Ikechukwu, Ike 0-1-0-0. FAU-ROBISON, Chris 25-36-0-379; TRONTI, Nick 2-2-0-8.

**RECEIVING: WAGNER**-DeCAMBRE, Joshu 8-124; LORICK, Jeremia 8-36; ELLISON, Noah 3-44; STEWART,Justice 1-8; McKENZIE, D 1-5; Ikechukwu, Ike 1-1. **FAU**-ANTOINE, Deangelo 11-173; RAINE, John 5-41; MITCHELL, John 4-71; HARRISON, Tavaris 2-40; BRYANT, Harrison 2-39; COUSART, Dante 1-15; MCCAMMON, Larry 1-7; WRIGHT, Willie 1-1.

INTERCEPTIONS: WAGNER-None. FAU-SMITH, Rashad 1-0.

FUMBLES: WAGNER-TEAM 1-0. FAU-None.

SACKS (UA-A): WAGNER-GRANT, Tevaughn 1-0. FAU-LEROY, Akileis 0-1; SMITH, Rashad 0-1.

TACKLES (UA-A): WAGNER-BYARD, Khaliq 3-3; LEO, Titus 4-1; BARNETT, Naseem 3-2; MALONE, Darrell 3-1; LYONS, Ahmad 3-1; NUNEZ, Edward 2-2; HUBBARD, Tre 2-2; BRUCE, Macai 0-4; GRA-HAM, Santoni 2-1; DONALDSON,D 2-1; McCLEOD, Julian 1-2; ENSLEY, Javeon 1-2; GILL, Cameron 1-2; DANIEL, Drew 2-0; HAVEN, Jordan 1-1; YOUNG, Xavier 1-1; JOHNSON, Malik 1-1; HALL, Prince 1-0; MORRIS, Myron 1-0; GRANT, Tevaughn 1-0; DeCAMBRE, Joshu 1-0; WILLIAMS, Chris 0-1. FAU-SMITH, Rashad 1-9; LEROY, Akileis 2-3; McCARTHY, Leighton 0-5; WILLIAMS, Eddie 3-1; DOTSON, Meiko 2-2; BROWN, Da'Von 2-2; BENNETT, Anthony 1-3; TOOMBS, Dwight 3-0; ROSS, Ahman 2-1; HELM, Jordan 2-1; BONNER, Tim 0-3; ROLLE, Cecil 1-1; TOOLEY, Chris 1-1; JEFFERSON, Noah 1-1; McCRARY, Kevin 0-2; HARRIS, Ladante 1-0; HAFIZ, Quran 1-0; ADAMS, Armani 1-0; TISDALE, Tyrek 1-0; SOUTHALL, Mar. 0-1; EL-LIS, Ray 0-1; DELL, Collin 0-1; PETERSON, Logan 0-1; BARNWELL, Hosea 0-1; PIERRE, James 0-1.



### Game #5

	by Quar												
FAU		14 10 14 7 45											
Charle	otte	7 7 7 6 27											
	g Sumn	nary:											
1st													
13:01	FAU	MCCAMMON, Larry 3 yd run (RIVAS, Vladimir kick failed), 2-69 0:24, FAU 6 - CLT 0											
06:10	FAU	DAVIDSON, Malcolm 3 yd run (MITCHELL, John											
03:29	CLT	pass from ROBISON, Chris), 8-80 3:00, FAU 14 - CLT 0 TUCKER, Victor 24 yd pass from REYNOLDS, Chris (CRUZ, Jonathan kick), 7-79 2:41, FAU 14 - CLT 7											
2nd													
13:26	FAU	RIVAS, Vladimir 31 yd field goal, 14-62 5:03, FAU 17 - CLT 7											
03:26	CLT	HUNT, Jacob 1 yd pass from REYNOLDS, Chris (CRUZ, Jonathan kick), 4-41 1:07, FAU 17 - CLT 14											
00:25	FAU	HARRISON, Tavaris 18 yd pass from ROBISON, Chris (RIVAS, Vladimir kick), 9-75 3:01, FAU 24 - CLT 14											
3rd	1. 1. 6												
08:39	CLT	MCALLISTER, A. 16 yd pass from REYNOLDS, Chris (CRUZ, Jonathan kick), 7-70 3:07, FAU 24 - CLT 21											
06:25	FAU	DAVIDSON, Malcolm 4 yd run (RIVAS, Vladimir kick), 6-75 2:14, FAU 31 - CLT 21											
02:12	FAU	RAINE, John 2 yd pass from ROBISON, Chris (RIVAS, Vladimir kick), 8-71 3:10, FAU 38 - CLT 21											
4th													
07:34	FAU	CHARLES, James 1 yd run (RIVAS, Vladimir kick), 5-45 2:58, FAU 45 - CLT 21											
00:13	CLT	FINGER, Ishod 5 yd run (CRUZ, Jonathan kick failed), 10-67 2:14, FAU 45 - CLT 27											

	FAU	CLT
FIRST DOWNS	22	17
RUSHES-YARDS (NET)	51-236	27-52
PASSING YDS (NET)	321	284
Passes Att-Comp-Int	28-21-1	38-19-3
TOTAL OFFENSE PLAYS-YARDS	79-557	65-336
Fumble Returns-Yards	0-0	0-0
Punt Returns-Yards	1-1	1-7
Kickoff Returns-Yards	1-2	5-69
Interception Returns-Yards	32	1-0
Punts (Number-Avg)	5-38.8	8-41.5
Fumbles-Lost	0-0	1-0
Penalties-Yards	9-80	6-45
Possession Time	33:18	26:42
Third-Down Conversions	8 of 16	4 of 14
Fourth-Down Conversions	0 of 0	1 of 1
Red-Zone Scores-Chances	7-8	3-3
Sacks By: Number-Yards	3-21	4-35

**RUSHING: FAU**-DAVIDSON, Malcolm 13-83; ANTOINE, Deangelo 1-66; CHARLES, James 13-53; TRONTI, Nick 8-39; MCCAMMON, Larry 5-24; AGNER, Justin 1-2; LECONTE, Daniel 3-minus 1; Team 1-minus 2; ROBISON, Chris 6-minus 28. **Charlotte**-LEMAY, Benny 11-46; KEAN, Brett 3-15; FINGER, Ishod 4-10; MCALLISTER, A. 1-3; TEAM 1-minus 10; REYNOLDS, Chris 7-minus 12.

**PASSING: FAU**-ROBISON, Chris 20-27-1-312; TRONTI, Nick 1-1-0-9. **Charlotte**-REYNOLDS, Chris 15-28-2-208; KEAN, Brett 3-8-1-48; TEAM 0-1-0-0; DOLLAR, Cameron 1-1-0-28.

RECEIVING: FAU-BRYANT, Harrison 6-96; MITCHELL, John 4-70; ANTOINE, Deangelo 4-55; HARRISON, Tavaris 2-43; RAINE, John 2-4; DAVIDSON, Malcolm 1-30; MCCAMMON, Larry 1-16; COUSART, Dante 1-7. Charlotte-TUCKER, Victor 6-115; DOLLAR, Cameron 4-84; MCALLISTER, A. 2-43; HUNT, Jacob 2-3; LEMAY, Benny 2-2; REYNOLDS, Chris 1-28; RINGWOOD, Tyler 1-11; ELDER, M. 1-minus 2.


**INTERCEPTIONS: FAU**-DOTSON, Meiko 2-0; GILBERT, Zyon 1-minus 2. **Charlotte**-GEMMELL, Jeff 1-0.

FUMBLES: FAU-None. Charlotte-LEMAY, Benny 1-0.

SACKS (UA-A): FAU-ELLIS, Ray 2-0; BONNER, Tim 1-0. Charlotte-HIGHSMITH, Alex 1-0; ANDERSON, DJ 1-0; SEGURA, Henry 1-0; FUGATE, Jacione 1-0.

TACKLES (UA-A): FAU-BROWN, Da'Von 6-0; ROSS, Ahman 5-0; LE-ROY, Akileis 3-1; GILBERT, Zyon 3-0; WILLIAMS, Eddie 2-0; YOUNG, Teja 2-0; McCARTHY, Leighton 2-0; SMITH, Rashad 2-0; SOUTHALL, Marcel 2-0; BENNETT, Anthony 2-0; DOTSON, Meiko 2-0; ELLIS, Ray 2-0; ADAMS, Armani 1-0; BONNER, Tim 1-0; HARRIS, Ladante 1-0; MOSS, Diashun 1-0; BARNWELL, Hosea 1-0; HELM, Jordan 1-0; JEF-FERSON, Noah 1-0; McCRARY, Kevin 0-1; DELL, Collin 0-1; HAFIZ, Quran 0-1. **Charlotte**-GIBBS, Marquavis 5-7; SEGURA, Henry 7-3; LYON, Nafees 6-3; MARTIN, Luke 2-6; FUGATE, Jacione 3-4; HORNE, Timmy 3-2; WATTS, Markees 3-2; PITMAN, Jonnie 1-3; OSBORNE, M. 3-0; HIGHSMITH, Alex 2-1; GEMMELL, Jeff 1-2; DOCTOR, Tommy 0-3; ANDERSON, DJ 2-0; CHANDLER, Taylor 2-0; SHARPE, Jaylon 1-1; MCMILLAN,Lance 1-1; DOLLAR, Cameron 1-0; STEW-ART, Demond 1-0; ROGERS, Solomon 0-1; RAY, Johnny 0-1.

Stadium: Richardson Stadium Attendance: 12334 Kickoff time: 3:33 PM End of Game: 7:00 PM Total elapsed time: 3:27 Temperature: 91 F Wind: 1 MPH N Weather: Clear



## Game #6

Score by Quarters	1		2	3	4	Score
MT	6		7	0	0	-13
FAU	• 2	1.	10	10	6	28

#### Scoring Summary:

191		
04:48	MT	WINDHAM, CJ 30 yd pass from O'HARA, Asher
	-	(HOLT, Crews kick blockd), 8-88 3:14, MT 6 - FAU 0
04:48	FAU	LEROY, Akileis PAT return, , MT 6 - FAU 2
2nd		
08:13	FAU	MITCHELL, John 4 yd pass from ROBISON, Chris
	*	(RIVAS, Vladimir kick), 12-80 4:13, MT 6 - FAU 9
04:17	MT	O'HARA, Asher 9 yd run (HOLT, Crews kick), 8-75
		3:56, MT 13 - FAU 9
02:54	FAU	RIVAS, Vladimir 37 yd field goal, 5-35 1:23, MT 13 -
		FAU 12
3rd		
09:31	FAU	RIVAS, Vladimir 26 yd field goal, 13-58 4:00, MT 13 -
		FAU 15
03:23	FAU	DAVIDSON, Malcolm 57 yd run (RIVAS, Vladimir
05.25	IAU	kick), 3-68 0:59, MT 13 - FAU 22
		RICK), 5-00 0.55, WIT 15 - TAO 22
4th		
05:08	FAU	MCCAMMON, Larry 1 yd run (RIVAS, Vladimir kick
		blockd) 8-26 1.15 MT 13 FAIL 28

	MT	FAU
FIRST DOWNS	24	19
RUSHES-YARDS (NET)	29-124	40-203
PASSING YDS (NET)	335	161
Passes Att-Comp-Int	42-24-3	31-16-0
TOTAL OFFENSE PLAYS-YARDS	71-459	71-364
Fumble Returns-Yards	0-0	0-0
Punt Returns-Yards	1-1	1-0
Kickoff Returns-Yards	2-18	3-78
Interception Returns-Yards	0-0	3-0
Punts (Number-Avg)	3-46.0	6-42.0
Fumbles-Lost	1-0	0-0
Penalties-Yards	8-69	9-74
Possession Time	30:18	29:42
Third-Down Conversions	5 of 12	8 of 17
Fourth-Down Conversions	1 of 2	1 of 1
Red-Zone Scores-Chances	1-3	4-4
Sacks By: Number-Yards	0-0	2-19

RUSHING: MT-O'HARA, Asher 17-57; DOBSON, Zack 2-32; MOBLEY, Chaton 4-20; ANDERSON, Brad 4-15; MCDONALD, Jayy 2-0. FAU-DAVIDSON, Malcolm 21-149; ANTOINE, Deangelo 2-13; LECONTE, Daniel 3-11; ROBISON, Chris 3-11; TRONTI, Nick 4-11; MCCAMMON, Larry 4-8; CHARLES, James 3-0.

**PASSING: MT**-O'HARA, Asher 24-42-3-335. **FAU**-ROBISON, Chris 15-30-0-145; TRONTI, Nick 1-1-0-16.

RECEIVING: MT-LEE, Ty 8-45; MARSHALL, Jimmy 4-70; PIERCE, Jarrin 3-82; ALI, Yusuf 2-44; DOBSON, Zack 2-38; UPTON, Isiah 2-29; ANDERSON, Brad 2-minus 3; WINDHAM, CJ 1-30. FAU-BRYANT, Harrison 4-68; HARRISON, Tavaris 3-27; ANTOINE, Deangelo 3-13; MITCHELL, John 2-34; DAVIDSON, Malcolm 2-9; MCCAMMON, Larry 1-6; RAINE, John 1-4.

INTERCEPTIONS: MT-None. FAU-DOTSON, Meiko 2-0; SMITH, Rashad 1-0.

FUMBLES: MT-O'HARA, Asher 1-0. FAU-None.

SACKS (UA-A): MT-None. FAU-ELLIS, Ray 1-0; BONNER, Tim 1-0.

TACKLES (UA-A): MT-BLANKENSHIP, R. 11-2; PHILPOTS, Trae 4-1; GRATE, G. 4-1; MOFFATT, J. 3-2; THOMAS, DQ 2-3; RENDER, Tyshun 3-1; MELTON, Chris 3-1; BROOKS, Khalil 3-0; PARKS, Wayne 3-0; SHEPHERD, Brett 3-0; SMITH, Cody 1-1; POYDRAS, R. 0-2; PAT-TERSON, D. 1-0; ALI, Yusuf 1-0; ANDERSON, D. 1-0; MANCIEL, Malik 1-0; STARLING, J. 1-0. FAU-BROWN, Da'Von 8-0; LEROY, Akileis 6-2; GILBERT, Zyon 6-2; SMITH, Rashad 2-4; BARNWELL, Hosea 2-4; ELLIS, Ray 2-1; PIERRE, James 2-1; ROSS, Ahman 2-1; BONNER, Tim 2-0; HELM, Jordan 1-0; ADAMS, Armani 1-0; TISDALE, Tyrek 1-0; TOOLEY, Chris 1-0; JEFFERSON, Noah 0-1; McCRARY, Kevin 0-1; McCARTHY, Leighton 0-1.

Stadium: FAU Stadium Attendance: 12107 Kickoff time: 4:05 p.m. End of Game: 7:25 p.m Total elapsed time: 3:20 Temperature: 83 Wind: E 15 mph Weather: Ptly cldy 65% RH FAU Captains: #2 Robison, #40 Bryant, #11 Ellis



### Game #7

Score b	oy Quart	ters 1	2	3	4	Score								
Marsha	all	10	7	5	14	-36	-							
FAU	·	. 14	3	0	14	31								
		S		· · · · · ·										
Scorin	Scoring Summary:													
1st					:		1							
11:38	MAR	ROHRWAS		30 yd field	l goal, 8-	63 3:22,								
	-	MAR 3 - FA			1									
09:03 FAU ROBISON, Chris 1 yd run (RIVAS, Vladimir kick),														
	8-75 2:35, MAR 3 - FAU 7													
01:59	FAU				un (RIVA	S, Vladimir	kick),							
		3-56 1:00, N												
01:02	MAR	LEVIAS, Ar												
		(ROHRWA	SSER, J	. kick), 3-2	/5 0:57, N	/IAR 10 - FA	U 14							
2nd		DUILOUT			1									
03:04	FAU	RIVAS, Vlao FAU 17	dimir 3	2 yd field	goal, 6-1.	2 2:14, MAR	10 -							
00:13	MAR		nden 1	vd run (R	OHRWA	SSER, J. kick								
		8-93 2:51, N			1. 1. 1.	• •								
3rd	1.5													
06:10	MAR	ROHRWAS	SER, J.	25 yd field	l goal, 11	-62 5:27, MA	AR 20							
		- FAU 17			0									
00:52	MAR	BROWN, T	yler saf	ety, MAR	22 - FAU	17								
4th ;					1. 1.									
10:09	FAU	ROBISON,	Chris 1	yd run (F	RIVAS, V	ladimir kick	), 10-							
	1.	91 3:55, MA	R 22 -	FAU 24										
09:15	MAR	JOHNSON,	Willie	60 yd pas	s from G	REEN, Isaial	1							
·				bass from	GREEN,	Isaiah), 3-75	0:54,							
	1	MAR 30 - F			1.									
03:36	FAU					AS, Vladimin								
A	1. 1	kick), 7-69												
00:36	MAR					Sheldon rush	1 · * .							
		failed), 10-7	7 3:00,	MAR 36 -	- FAU 31	· · · · · · · · · · · · · · · · · · ·								

	MAR	FAU
FIRST DOWNS	20	22
RUSHES-YARDS (NET)	44-254	36-57
PASSING YDS (NET)	206	362
Passes Att-Comp-Int	24-15-1	39-21-1
TOTAL OFFENSE PLAYS-YARDS	68-460	75-419
Fumble Returns-Yards	0-0	0-0
Punt Returns-Yards	1-12	1-2
Kickoff Returns-Yards	3-33	3-51
Interception Returns-Yards	140	1-3
Punts (Number-Avg)	7-42.7	5-41.8
Fumbles-Lost	3-0	0-0
Penalties-Yards	6-68	9-90
Possession Time	32:33	27:27
Third-Down Conversions	6 of 16	6 of 14
Fourth-Down Conversions	0 of 0	0 of 2
Red-Zone Scores-Chances	4-4	5-5
Sacks By: Number-Yards	7-48	2-15

**RUSHING: MAR**-KNOX, Brenden 23-220; EVANS, Sheldon 7-31; GREEN, Isaiah 12-3; GAINES, Xavier 1-1; TEAM 1-minus 1. **FAU**-DA-VIDSON, Malcolm 12-52; MCCAMMON, Larry 6-38; TRONTI, Nick 4-14; ROBISON, Chris 14-minus 47.

PASSING: MAR-GREEN, Isaiah 15-24-1-206. FAU-ROBISON, Chris 21-39-1-362.


**RECEIVING: MAR**-LEVIAS, Armani 4-70; GAINES, Xavier 3-12; MILLER, Devin 2-22; KNOX, Brenden 2-6; JOHNSON, Willie 1-60; GAMMAGE, Corey 1-17; RICHARDSON, T. 1-15; KEATON, Talik 1-4. FAU-ANTOINE, Deangelo 7-111; BRYANT, Harrison 5-72; MITCHELL, John 4-67; HARRISON, Tavaris 2-34; RAINE, John 1-61; BRUNSON, James 1-10; DAVIDSON, Malcolm 1-7. INTERCEPTIONS: MAR-GILMORE, Steven 1-0. FAU-LEROY, Akileis 1-3.

**FUMBLES: MAR**-MILLER, Devin 1-0; GAINES, Xavier 1-0; EVANS, Sheldon 1-0. **FAU**-None.

SACKS (UA-A): MAR-BROWN, Tyler 2-0; DRAYTON, B. 1-0; HAMES, Channing 1-0; CUMBERLANDER, K 1-0; EDWARDS, Jamare 0-1; COBB, Omari 1-0; BECKETT, T. 0-1. FAU-BRICE, Caliph 1-0; BONNER, Tim 1-0.

TACKLES (UA-A): MAR-COBB, Omari 7-4; JOHNSON, Nazeeh 8-0; DRAYTON, B. 3-3; BECKETT, T. 3-2; BROWN, Tyler 4-0; HAMES, Channing 3-1; BURTON, Sam 2-2; SILVA, Fermin 1-3; MERRELL, Kereon 2-0; NEAL, Eli 2-0; GILMORE, Steven 1-1; HODGE, Darius 1-1; ABRAHAM, Micah 0-2; COUCH, Marquis 1-0; CUMBERLANDER, K 1-0; CROOM, Rodney 1-0; MCDANIEL, K. 1-0; GAINES, Xavier 1-0; EDWARDS, Jamare 0-1. FAU-BRICE, Caliph 5-6; LEROY, Akileis 3-7; PIERRE, James 6-1; SMITH, Rashad 1-6; GILBERT, Zyon 2-4; DOT-SON, Meiko 4-0; BONNER, Tim 2-2; BROWN, Da'Von 1-3; ELLIS, Ray 0-3; ROSS, Ahman 1-1; MCCARTHY, Leighton 1-1; TOOLEY, Chris 1-1; HORTON, Damian 1-1; JEFFERSON, Noah 0-2; DAVIS, William 0-2; HAFIZ, Quran 0-2; BELVIN, David 1-0; MCNEAL, Ashton 1-0; WILLIAMS, Eddie 1-0; MUNGIN, Romain 1-0; YOUNG, Teja 1-0,

Stadium: FAU Stadium Attendance: 15138 Kickoff time: 6:32 pm End of Game: 10:16 pm Total elapsed time: 3:44 Temperature: 84 Wind: SE 10mph Weather: Cloudy, RH 79%



#### **Quick Hits**

- FAU (0-1) won the toss but deferred.
  Ohio State (1-0) needed four plays on
- the opening drive, with a 51-yard run for the score After the Owls were held to a three-and-
- out, a long punt return gave OSU a short field
- Two plays later, a 25-yard touchdown pass doubled the lead, and the next Buckeye drive ended in 31-yard passing score for to make it 21-0
- A fourth 1st quarter score for OSU came on a 29-yard pass

G #1

- Akileis Leroy smothered the Buckeyes' quarterback to eventually force a punt late in the period
- James Charles moved the chains as the Owls took possession into the 2nd quarter
- OSU was forced into a second straight punt when a Korel Smith blitz flushed the QB out of the pocket and Leighton McCarthy pushed him out of bounds for a sack
- Matt Hayball boomed a 70-yard punt to pin OSU to their own 11
- Again, Leroy continued to be a presence in the backfield, picking up the Owls' second sack of the day. On the next play, Damian Horton got pressure to earn a QB hurry
- FAU recorded with the first turnover of the game, as a backwards pass was mishandled and Quran Hafiz came up with the fumble recovery midway through the 2nd
- Jaylen Joyner was the next defensive lineman with a hurry, leading to another
   OSU punt
- The next Buckeye drive also ended in a turnover, as on a rush, Leroy forced a fumble, recovered by Rashad Smith
- That gave FAU good field position, at the OSU 25, and Chris Robison found Harrison Bryant for back-to-back completions, of six yards and seven yards, to move it to the 12
- Vladimir Rivas put the Owls on the board, splitting the uprights with a 28-yard field goal with 33 seconds left to go in the half
- FAU got the ball to start the 3rd, and picked up back-to-back 1st downs on a screen pass to Larry McCammon III (12 yards) and a catch by John Raine (14 yards)
- Robinson found Bryant on a beautiful leaping snag for 26 yards, and coupled with a roughing-the-passer penalty on the same play, the Owls had a 1st down on the OSU 12
- Four plays later, Rivas made good again, again from the same 28-yard distance
- On the ensuing drive, Da'Von Brown flew to the line of scrimmage for a tackle for no gain, and a one-yard loss, on consecutive plays
- Late in the 3rd, OSU scored for the first time in over two quarters, after the Owls had held them out of the end zone for six straight possessions
- After the TD, the Owls moved the ball downfield. Robison connected with John Mitchell and Bryant for twin 12-yard receptions, and hit Tavaris Harrison for eight yards and then six more for a 1st down
- Robison rushed for seven and James Charles for five, and Raine made a sliding catch for 12 yards and an apparent first down, but it was overturned upon review
- Heading into the quarter break, the Owls lined up for a field goal, but coming out, elected to go for it on 4th down. Robison found Charles for eight yards and the 1st
- A nine-yard Charles rush brought up 2nd-and-inches

(40)

- Two plays later, true freshman McCammon punched it from three yards, and Robison hit John Mitchell for a wide-open two-point conversion to make it 35-14
- The Owls attempted an onside kick but it went out of bounds. Beginning in FAU territory, OSU scored seven plays later
- The longest FAU gain of the afternoon came when Robison floated a pass to "Pico" Tavaris Harrison for 38 yards
- After a 9-yard run by Robison, and six yards from McCammon, a play later, Bryant hauled in a 16-yard pass to move within the 10
- Three plays after that, Robison got his first TD pass of the day, a three-yard completion to Raine. Rivas' extra point pulled the Owls back to within three scores 42-21
- With OSU milking the clock, James Pierre stuffed a QB rush for a loss of five
  The Owls' defense held the Buckeyes to a field goal attempt, which was good from 46
- · Backup quarterback Justin Agner came on for the final Owl drive, making his

FAU debut. He completed his first two passes, and three of his first four, before a diving interception gave the ball back to the Buckeyes

#### Stats and Records

- The attendance of 103,228 is the largest FAU has ever played in front of (eclipsing 101,821 at Alabama on Sept. 22, 2012)
- Bryant and Raine led all receivers on the day in catches with six, and Bryant paced all players in receiving yards with 79
- Harrison added four receptions for 57
- Robison made good on 65 percent of his past attempts (22-for-34) for 178 yards
- McCammon's score was the first of his career
- Defensively, Smith was in double digits with a game-high tally of tackles on either side, with 11, seven of which were solo
- Brown was next with eight, while Hafiz added seven
- Leroy had six stops, a sack and tackle for loss, plus the forced fumble
- Hayball averaged 47.2 yards per punt, including the long of 70
- The Owls fell behind early with the early OSU flurry, but outscored the No. 5 Buckeyes the rest of the way, 21-17 Owls

#### **Quick Hits**



- On the opening drive and aided by two FAU penalties, the Knights (2-0) went 75 yards in seven plays to take an early 7-0 lead
- After a nice kickoff return, the Owls begin their first possession at midfield.
- Chris Robison found Harrison Bryant on 4th and 5 for an FAU first down before

the Owls were forced to punt later in the possession

- The Knights quickly turned the new possession into a 57-yard touchdown pass to go up 14-0 with 9:36 left in the first quarter
- The Owls went three and out on their second possession of the game. UCF took over on their own 29-yard line
- FAU's defense forced the first three and out of the day for UCF. FAU took over at its own 25-yard line
- On the next UCF drive, the Knights advanced into the red zone, then missed a field goal attempt to keep the score 14-0
- Vladimir Rivas missed a 46-yard try of his own early in the second quarter
- An 11-yard Adrian Killins rush put UCF up 21-0 with just six minutes left in the half
- Rivas put the Owls on the board with a career-long 48-yard make at the 2:51 mark of the second quarter
- The Knights answered quickly with a four-play touchdown drive to go up 28-3
- Rivas came back with his second field goal of the quarter, this one from 31 yards out, to make the score 28-6 at the half
- The first score of the second half came at the 7:55 mark of the third quarter, when UCF's Killins scored on a 74-yard touchdown pass to make the score 35-6
- After another quick FAU drive, the Knights added to their lead, going ahead 41-6. Marcel Southall blocked the extra point attempt
- A Robison pass was picked off by the Knights, which UCF quickly converted into a 28-yard touchdown
- Larry McCammon scored his second career touchdown on a three-yard rush, followed by Robison finding Dante Cousart for a successful two-point conversion, completing the scoring for the night
- UCF was unsuccessful on a 4th-and-2 attempt from the FAU 7
- The Owls had just punted the ball back when the game was ended early due to lightning in the area

#### Stats and Records

- The game was the highest attended game in FAU Stadium history with an
- announced crowd of 30,811. The previous best was 30,321 against Miami in 2015
  Rivas' 48-yard field goal was a career-long, surpassing the 44-yarder he made against MT last season
- Larry McCammon had 69 rushing yards and a touchdown on 18 attempts to lead the Owls' ground gainers
- Malcolm Davidson had 66 yards on eight attempts, including a 32-yarder
- John Raine led the FAU receivers with five catches for 47 yards
- Harrison Bryant had 51 yards on four grabs. Dante Cousart snagged three catches for 16 yards, while McCammon and John Mitchell each recorded a pair of receptions for 19 and 15 yards, respectively

# G #3

#### Quick Hits

The first two Cardinal plays were for naught: Rashad Smith hit a receiver as soon as he caught the first pass for a loss, and he and Ray Ellis bottled up a back right at the line of scrimmage

After a completion on 3rd down from Chris

- Robison to Tavaris Harrison, the Owls went for it on their own 34. Larry McCammon III went for eight yards on 4th-and-1 to move the chains Smith continued to shine, picking up a fumble on a missed connection when Ball State was attempting a reverse
- That gave the ball to the Owls on the BSU 31. The drive began on a six-yard successful shovel pass to Deangelo Antoine; then, Robison found John Mitchell for nine yards and a first down, to the 16
- The Owls then continue to move the ball in chunks: James Charles on the ground for four yards and five; Robison got three on a keeper for the first down; and then Robison put FAU on the board with a four-yard slant to John Raine for the score
- After forcing a BSU punt, the Owls to the edge of Cardinal territory with first down catches by Raine and Dante Cousart, and across midfield on an eightyard jet sweep by Antoine
- On the next play, freshman Kelvin Dean, Jr's first collegiate carry went for a first down; however, his second saw a BSU forced fumble, scoop and score to tie the game
- The very next Owls' play also was a fumble forced and recovered by the Cardinals, giving them the ball on the FAU 14. They took the lead on a oneplay drive, a 14-yard touchdown pass
- That score held into the first quarter break; the Owls got back-to-back chainmoving gains of 13 (a rush by McCammon) and 10 (a pass to Mitchell)
- Then a wide-open connection from Robison to Mitchell, for 33 yards, knotted up the game
- The Owls' defense held firm despite a 51-yard quarterback run to take it into the red zone. A two-yard rush and two incompletions came before a 30-yard Cardinal field goal
- Facing a long 3rd down after back-to-back losses, Robison again hooked up with Mitchell in space for 22 yards. That gave the senior wideout 75 yards in the game, not just the most in a game in his career, but more than in any prior season in total
- With BSU driving late in the half, Leighton McCarthy came up with an eightyard sack, his second of the season (and the second of the day for the Owls, following Tim Bonner's a handful of plays earlier). The drive would end as the Cardinals missed a 40-yard field goal attempt
- Again the Owls got near midfield, Robison to Mitchell for 17 more (giving him 92 yards in the first half)
- An 11-yard completion to Harrison preceded an 18-yard run by McCammon, down to the BSU 26
- McCammon then went for five, and eight, the latter another first down that put the ball into the red zone, to the 13
- On 3rd-and-6 from the nine-yard line, a facemask penalty on BSU at the edge of the goal line made for an automatic first down at the four
- Robison scrambled and then again found Mitchell for his second score of the day, and gave FAU the lead heading into the locker room
- After the Owls forced a half-opening punt, Robison found Harrison Bryant in stride for a 52-yard catch-and-run on their first play
- With just over 11 minutes on the clock, Robison went to Mitchell for four yards, giving him exactly 100 on the day
- The Owls fell a yard short on a 4th down conversion attempt, turning it over to the Cardinals
- BSU was on the precipice of regaining the lead, but Da'Von Brown punched out the ball from the running back inside the five, and Smith fell on it in the end zone for his second recovery of the day
- FAU went deep on the first play, Robison to Harrison for 48 yards, and five plays later, McCammon punched it in from the one for an 11-point lead at 28-17
  The Owls' defense continued to succeed, as Akileis Leroy notch the Owls' third
- sack of the day, the very play before James Pierre picked off the BSU QBAnother sack by McCarthy pinned the Cardinals back and forced another punt
- Robison and Mitchell extended the lead, with Mitchell outleaping his defender and pulling it away from him for his third score, a 24-yard touchdown
- FAU had scored 20 straight points, but BSU put together a quick five-play drive and touchdown to cut it to 34-24 with 0.36 left in the 3rd
- Smith came up with a crucial sack early in the 4th, forcing a fumble on the hit as well, recovered by Ellis to force the Cardinals' fourth turnover of the day
- First down passes to Bryant (10 yards) and Harrison (22) set up Charles' first touchdown of his FAU career, a four-yard score for a 17-point lead
- The Cardinals cut back into the deficit late, scoring with 3:52 to go to make it 41-31

• After that, the Owls were able to run out the clock, including McCammon getting the final first down. He finished a yard shy of the century mark on the ground in the win

#### Stats and Records

- Mitchell's stat line for the day read: eight catches, 124 yards and three touch downs (he was at 6-96 and two scores at the half)
- His first touchdown was the first since his freshman year ironically, a 33-yard score as well, on Nov. 5, 2016 against Rice – and second, at that point, of his career
- When he hit the century mark for the first time in his career, he became the first receiver for the Owls to do so since Oct. 15 of last year (Harrison Bryant against North Texas, 138 yards)
- The senior wideout tied the school mark, becoming just the second FAU receiver with three catches for scores in a game (Cortez Gent vs. FIU on Nov. 29, 2008)
- Smith became just the fourth Owl ever with two fumble recoveries in a game (the last was Frantz Joseph on Nov. 8, 2008)
- Overall, the Owls' defense picked up five sacks among 10 tackles for loss and the four turnovers (Smith's two fumble recoveries, and his forced fumble pounced on by Ellis, and the interception by Pierre)
- Brown, Leroy and Zyon Gilbert led the way with eight tackles apiece, while Ellis and Smith each had six
- At 366 yards in the air, Robison notched the third 300-yard passing game of his young career (slotting in between 471 vs. Air Force and 339 vs. Old Dominion, both last season). He was 33-for-41 on Saturday for 80.5 percent
- Robison's four touchdown passes set a new career high and finished one away from the school record
- After Mitchell amongst the receivers was Harrison (4 catches, 87 yards) and Bryant (3 for 80)
- McCammon set a new career best with 99 rushing yards on 25 carries and scored for the third straight game (one each in all three career games for the freshman). He added four receptions for 23 yards out of the backfield as well

#### Quick Hits

- FAU won the coin toss and chose to start on offense
  - After a nice kickoff return by Meiko Dotson, the Owls marched downfield for a quick nine-play drive to open the scoring. Robison found John Raine for a five-yard touchdown
- The Owls' defense forced a three-and-out on their first drive
- An exchange of possessions produced several defensive highlights, including two Tim Bonner tackles for loss and a Rashad Smith interception
- FAU capitalized on the turnover, as Robison and Antoine hooked up on a 37-yard touchdown pass to put the Owls up 14-0 just before the end of the first guarter
- Robison and Antoine connected on another scoring pass early in the second, this one from 17 yards out, giving FAU a 21-0 lead
- Robison and Antoine collaborated on yet another touchdown reception for the Owls' final score of the half and stretching the margin to 28-0
- Wagner's only score of the night came on a 32-yard pass on 4th-and-nine with just over a minute left in the first half
- The score didn't change again until Antoine snagged another touchdown pass from Robison late in the third quarter, as the Owls went up 35-7
- Nick Tronti saw his first action of the season and marched the FAU offense down the field, capping a 69-yard drive with a three-yard scamper to round out the scoring for the game
- Wagner answered with an extended drive of its own, but the Owls' defense turned away a 4th-and goal from the two

#### Stats and Records

G #4

- Robison ended the night with 379 passing yards, his second straight 300-yard game
- He completed 25-of-36 passes and became just the second player in school history to throw five touchdown passes, joining Rusty Smith, who accomplished the feat three times
- Antoine's four TD catches broke the previous school record of three, originally set by Cortez Gent against FIU on Nov. 29, 2008 and tied last week by John Mitchell
- Antoine became just the eighth player in Conference USA history to catch at least four TD passes in a game and the first since 2016. He finished with 11 receptions for 173 yards on the night
- Larry McCammon III had 48 rushing yards, once again leading the team
  Tronti rushed for 40 yards and a touchdown, in addition to completing both of
- his pass attempts for eight total yardsSmith recorded a team-high 10 tackles, his second double-digit tackle game of
- Smith recorded a team-high 10 tackles, his second double-digit tackle game of the season, and picked off his first pass of the year



#### Quick Hits

FAU (3-2, 1-0 C-USA) won the toss, and chose to defer. On the very first play of the game, Rashad Smith posted a tackle for loss, of three yards, and a quarterback hurry by Tim Bonner made for a long 3rd

down opportunity for the 49ers (2-3, 0-1 C-USA)

A three-yard rush made for a three-and-out on the opening drive

- The Owls wasted no time getting on the board, as on their first play, Deangelo Antoine took a reverse 66 yards – the team's longest play of the year thus far – to the CLT 3, and Larry McCammon punched it in on the very next snap
- The extra point attempt went off the upright, but FAU held the early 6-0 lead
  The Owls' defense forced another three-and-out, with Bonner notching a sack on 3rd down
- Charlotte regained the ball two plays later on an interception
- After a high snap for a loss of 10, another high snap resulted in a sack for Ray Ellis, pushing the 49ers six more yards back. That would eventually lead to the third 49er punt in as many possessions
- Chris Robison's first completion of the day went over the middle to a wideopen Harrison Bryant for 33 yards
- Malcolm Davidson rushed for 12 yards to make it 3rd-and-1. A penalty pushed the Owls back 15 yards, but McCammon tip-toed the sideline on a screen pass for 16 to move the chains
- A swing pass to Davidson went for 30 yards down to the three, and Davidson was rewarded with the carry for the score, the first of his collegiate career
- Robison then found John Mitchell for the successful conversion and a 14-0 lead midway through the first
- Charlotte cut the FAU lead in half with a 79-yard drive, ending in a 24-yard pass, making it 14-7 with 3:29 to go in the opening period
- Coming out of the quarter break, Nick Tronti took over behind center and rushed for back-to-back gains of 23 and six yards. Two plays later, Vladimir Rivas' field goal attempt from 31 yards was good and extended the lead to 17-7
- The Owls' defense held on the 49ers' first drive of the second, again coming up with a three-and-out. Just before the punt was a four-yard TFL by Leighton McCarthy
- On second down, FAU recorded their fourth play of 30 or more yards of the day, a 47-yard connection from Robison to Mitchell. That marked 10 completions in a row for Robison
- The drive ended on a missed field goal from 31 yards
- Charlotte was on the move, but an overthrown pass into the end zone resulted in the first interception for Meiko Dotson in his FAU career
- The 49ers cut it to three late in the half on a one-yard touchdown pass
  After the Owls took over, on 3rd-and-long, Davidson found a hole and gained
- 19 on the ground to keep a late-in-the-half drive alive
- The next snap saw Robison and Tavaris Harrison team up for 25 yards on a catch-and-run to take it into the red zone
- And with just 25 seconds left in the half, Robison fired a bullet into the end zone, to Harrison again, for an 18-yard score
- Zyon Gilbert came up with the Owls' second pickoff of the day with the clock ticking down in the half
- FAU punted on their first series after the break; Charlotte scored to cut it to three once again
- The Owls responded with a 57-yard quick strike, Robison to Bryant, to take it to the CLT 6. Two plays later, Davidson rumbled in for his second touchdown of the day
- The team's sixth play over 30 yards was Robison to Antoine for 41, putting them on the doorstep again. That also put Robison up and over 300 yards on the day
- Ellis recorded his second sack of the day to force a long third down for the 49ers; a series later, Dotson picked off his second pass
- Midway through the period, the Owls marched downfield while taking nearly three minutes off the clock. A five-play drive, all rushes, culminated in a oneyard score by James Charles. Coupled with Rivas' extra point, the lead bal looned to 45-21
- Charlotte put in a touchdown with 13 seconds left to cap a 10-yard drive for the final score

#### Stats and Records

(42)

- Saturday marked Robison's third straight 300-yard pass game, and fifth in two seasons
- The redshirt sophomore was an efficient 20-for-27 for 312 yards and two scores Just five games into his second season, he has already equaled his touchdown passing total of 12 from a year ago
- Bryant was tops among eight different FAU receivers that caught a pass, both in receptions (six) and yards (96)
- Mitchell and Antoine each caught four passes, for 70 and 55 yards, respectively.

Coupled with his 66-yard rush, Antoine paced the squad with 123 all-purpose yards

- Davidson blitzed past his career high in rushing (64 against UCF earlier this season) with a game-high 83 on 13 carries, for an average of 6.4 per. He was right behind Antoine with 113 yards from scrimmage
- After Davidson and Antoine on the ground, it was Charles (53 yards) and Tronti (39)
- The Owls' defense filled up the stat sheet with eight tackles for loss, three sacks, nine quarterback hurries, three interceptions and five pass breakups. They also held Charlotte's vaunted rushing attack to just 52 yards on the day (and 1.9 yards per carry). C-USA's leading rusher, Benny Lemay, gained only 46 yards on 11 carries
- Defensive backs Da'Von Brown and Ahman Ross led the way with six and five tackles, respectively. For Ross, that represents a new career high

#### **Quick Hits**



FAU (4-2, 2-0 C-USA) and MT (2-4, 1-1 C-USA) traded punts, and on the Blue Raiders' second possession, they scored first, on a 30-yard pass

• However, on the extra point attempt, the Owls' Akileis Leroy got the block, scoop and score, going the distance the other way to make it 6-2

- Later in the opening frame, Meiko Dotson picked off his third pass of the year The Owls' offense found some rhythm early in the second. Chris Robison found Harrison Bryant for 25 yards down to the 3-yard line, and two plays later, he connected with John Mitchell from four yards out for the score and the lead
- MT regained the advantage, 13-9, on a quarterback keeper, but FAU responded with a 37-yard field goal by Vladimir Rivas to cut it to one. That was the score at the half
- On that drive, Mitchell again hauled in a long pass of his own, going for 30
- After the FAU defense forced a three-and-out and punt on the first MT series of the second half, they marched into the red zone on the legs of Malcolm Davidson, with carries of 25 and 10 yards
- The drive stalled, but Rivas gave the Owls the lead back (for what would be for good) with a field goal from 26 yards
- It was again another three-play drive on the next MT series, ending on a sack by Ray Ellis
- After getting the ball back, the Blue Raiders went for it on 4th down, but Rashad Smith batted away a pass in the end zone for a turnover on downs
- Nick Tronti saw his first action as the Owls took over, kept it himself for two carries and 11 yards, then handed off to Davidson for a 57-yard touchdown run and the game's biggest lead (22-13, 3:23 left to go in the third)
- Early in the fourth, a key tackle for loss for five yards by Kevin McCrary pushed MT back, and their field goal attempt from 38 yards missed wide left
- Again, the Owls' defense continued to shine, with a Rashad Smith interception snuffing out a Blue Raider drive and giving the offense possession at the MT 27
   Owle were able to bleed 4415 off the clock with Lerry McCammon III.
- Owls were able to bleed 4:15 off the clock, with Larry McCammon III
   punching it in from one yard out for a 28-13 lead
   Time Research and a father for a large file of the large file
- Tim Bonner picked up FAU's second sack of the day, for a loss of 13, and four plays later, Dotson snagged his second interception of the day on the next-to-last MT drive
- The Owls gave up just 185 yards in the second half, and 99 of those came on the final two defensive possessions when FAU had a more forgiving formation **Stats and Records**
- Davidson's 149 yards came on 21 carries for an average of 7.1 per, and marked the first time the sophomore eclipsed the century mark in his career
- He became the first Owl back to achieve that plateau since current Buffalo Bill Devin Singletary's 148 against WKU on Nov. 10 last year
- Bryant paced seven receivers with four catches for 68 yards
- The trio of Da'Von Brown, Zyon Gilbert and Akileis Leroy led the way with eight tackles apiece
- Ellis had two of the team's six tackles for loss, and now has 3.5 sacks on the year. Bonner's sack gave him three
- Dotson doubled his season total to now have a team-high four interceptions
- Special teams starred as well, besides the Leroy block and conversion. Deangelo Antoine had a 48-yard kickoff return, and four of Matt Hayball's punts were
- inside the 20, while he had an average of 42.0 per
  Leroy's XP return was the second in program history, with the other coming in
- Leroy's XP return was the second in program history, with the other coming in 2008, when Darian Thomas pulled off the feat against North Texas on Nov. 8

# G #7

Quick Hits

- After winning the toss, Marshall took the opening kickoff and finished the drive with a 30-yard FG
- The Owls responded with an eight play, 75yard drive, capped off by Robison's first TD

rush of the night to take a 7-3 lead

- A Caliph Brice sack ended a Thundering Herd possession and on the ensuing FAU drive, Robison hooked up with John Raine, followed by a one-yard Larry McCammon III-rush to extend its lead to 14-3 with less than two minutes remaining in the first quarter
- The Herd wasted no time in responding, taking just 57 seconds to score a touchdown of its own to cut the deficit to 14-10
- Both defenses stood tall, preventing any side from scoring for most of the second quarter
- Akileis Leroy had his first career interception late in the second quarter
- FAU was able to convert the turnover into points, when Vladimir Rivas drilled a 32-yard field goal to extend the Owls' lead to 17-10
- Marshall answered on its next drive and scored a touchdown just 13 seconds before halftime to even the score at 17
- The first score off the second half came at the 6:10 mark of the third quarter when the Herd connected on a 25-yard field goal attempt, taking a 20-17 edge
  Marshall's defense put the next points on the board, converting a safety to
- Marshan's defense put the next points on the board, converting a safety to stretch the Herd's cushion to 22-17 late in the stanza
- The Owls' defense stopped the Marshall offense on the next possession, then the FAU offense answered with a scoring drive, ending on Robison's second TD rush of the night and allowing the Owls to retake a 24-22 lead
- Marshall once again immediately answered with a touchdown of its own, then made a two-point conversion to go back up 30-24
- The two teams exchanged empty possessions, then a two-yard Malcolm
- Davidson TD run finished a 69-yard drive, and Rivas' extra point gave FAU a 31-30 lead with 3:29 to go in the game
- The Herd were able to overcome an unsportsmanlike conduct penalty and scored a touchdown with 36 ticks remaining in the game. This time, the two-point try was unsuccessful
- Meiko Dotson's kickoff return gave the Owls respectable starting positon for a potential game-winning drive, but the Herd was able to pick off an FAU pass attempt, sealing the win for Marshall

#### Stats and Records

- Chris Robison finished 21-of-39 for 362 yards, his fourth 300-yard passing game of the season
- Robison also had a pair of rushing touchdowns, a career-high for the sophomore
- Robison's 61-yard connection to John Raine was the longest pass play of the season for the Owls
- D'Angelo Antoine finished with seven receptions for 111 yards, passing the 100-yard mark for the second time this season
- Caliph Brice led the Owls with 11 tackles, his most as an Owl
- Akileis Leroy's interception was the first of his career, to go along with a careerhigh 10 tackles
- There were seven lead changes in the game

# **2019 Season Statisitics**

	-		2.0.0			
TEAM STATISTICS	FAU		OPP			
SCORING	222		207			
Points Per Game	31.7		29.6			
Points Off Turnovers	54		21			
FIRST DOWNS	155		146			
Rushing	50		55			
Passing	94		71			
Penalty	11		20			
RUSHING YARDAGE	907		1140			
Yards gained rushing	1179		1345			
Yards lost rushing	272		205			
Rushing Attempts	284		256			
Average Per Rush	3.2		1.5			
Average Per Game	129.6	1	62.9			
TDs Rushing	15	1	1.			
PASSING YARDAGE	1984		840			
Comp-Att-Int	163-257	-4 1	33-227	-9		
Average Per Pass	7.7	8	3.1			
Average Per Catch	12.2	1	3.8			
Average Per Game	283.4	- 2	262.9			
TDs Passing	13	.1	6			
TOTAL OFFENSE	2891	2	2980			
Total Plays	541	. 4	183			
Average Per Play	5.3	6	5.2			
Average Per Game	413.0	4	125.7			
KICK RETURNS: #-Yards	14-254	. 2	21-363			
PUNT RETURNS: #-Yards	10-12	1	1-125			
INT RETURNS: #-Yards	9-4	4	1-0			
KICK RETURN AVERAGE	18.1	. 1	7.3			
PUNT RETURN AVERAGE	1.2	1	1.4			
INT RETURN AVERAGE	0.4	. (	.0.			
FUMBLES-LOST	7-2	1 1	1-5			
PENALTIES-Yards	58-503	4	46-415			
Average Per Game	71.9	5	59.3			
PUNTS-Yards	45-1829	. 3	38-1553			
Average Per Punt	40.6	. 4	40.9			
Net punt average	37.4	4	40.0			
KICKOFFS-Yards	43-2417	3	38-1952			
Average Per Kick	56.2	5	51.4			
Net kick average	40.8	- 1 3	35.5			
TIME OF POSSESSION/Game	29:40	1	29:43	19.15		
3RD-DOWN Conversions	50/114		34/97			
3rd-Down Pct	44%	1.1.13	35%			
4TH-DOWN Conversions	4/7		5/10	t and a		
4th-Down Pct	57%	1 .	50%			
SACKS BY-Yards	17-101		22-168			
MISC YARDS	0	. (				
TOUCHDOWNS SCORED	28		28			
FIELD GOALS-ATTEMPTS	8-10	· / ·	1-7			
ON-SIDE KICKS	0-1		)-1	1.4.1		
RED-ZONE SCORES	(29-30)			74%		
RED-ZONE TOUCHDOWNS						
PAT-ATTEMPTS	(22-25)		(14-23) 61% (23-26) 88%			
ATTENDANCE	72266		(23-26) 88%			
Games/Avg Per Game	4/18066		3/43298			
Neutral Site Games	1,10000		0/0			
	•					
SCORE BY QUARTERS 1st	2nd	3rd	4th	Total		
FAU 51	60	47	64	222		
Opponents 79	45	39	44	207		
11			1. 1.	•		



Senior John Raine

1			2019	Sea	1501	. Sta	tisit	ics			
RUSHING DAVIDSON, Malcolm MCCAMMON, Larry CHARLES, Jaines TRONTI, Nick ANTOINE, Deangelo LECONTE, Daniel DEAN, Kelvin TISDALE, Tyrek EMMONS, BJ WRIGHT, Willie AGNER, Justin MASON, Chauncey Team ROBISON, Chris Total Opponents	GP 5 7 6 4 7 6 3 7 1 5 3 5 4 7 7 7 7 7	Att 55 82 36 20 3 17 4 2 1 2 2 1 4 55 284 256	Gain 358 320 130 115 79 73 14 6 1 1 1 2 0 0 0 80 1179 1345	Loss 11 33 7 11 0 5 3 4 0 1 5 5 11 176 272 205	Net 347 287 123 104 79 68 11 2 1 0 -3 -5 -11 -96 907 1140	Avg 6.3 3.5 3.4 5.2 26.3 4.0 2.8 1.0 1.0 0.0 -1.5 -5.0 -2.8 -1.7 3.2 4.5	<b>TD</b> 4 6 2 1 0 0 0 0 0 0 0 0 2 15 11	Long 57 20 13 35 66 21 6 6 6 1 1 2 0 0 11 66 51	Avg/G 69.4 41.0 20.5 26.0 11.3 11.3 3.7 0.3 1.0 0.0 -1.0 -1.0 -1.0 -2.8 -13.7 129.6 162.9		
PASSING ROBISON, Chris AGNER, Justin TRONTI, Nick CHARLES, James Total Opponents	G 7 3 4 6 7 7	Effic 143,09 70.40 169.30 83.20 141.85 142.01	Cmp-Att-Int 155-247-3 3-5-1 4-4-0 1-1-0 163-257-4 133-227-9	Pct 62.8 60.0 100.0 100.0 63.4 58.6	Yds 1923 30 33 -2 1984 1840	TD 13 0 0 0 13 16	Lng 61 17 16 0 61 74	Avg/G 274.7 10.0 8.2 -0.3 283.4 262.9		0	
RECEIVING BRYANT, Harrison ANTOINE, Deangelo MITCHELL, John RAINE, John HARRISON, Tavaris MCCAMMON, Larry COUSART, Dante DAVIDSON, Malcolm WRIGHT, Willie CHARLES, James BRUNSON, James EMMONS, BJ Total Opponents	G 7 7 7 7 7 7 7 7 7 7 7 7 7 5 5 6 6 6 1 7 7 7	No. 30 28 25 23 20 12 12 4 4 4 3 1 163 133	Yds 485 368 393 199 321 86 67 46 -7 18 10 -2 <b>1984</b> 1840	Avg 16.2 13.1 15.7 8.7 16.0 7.2 5.6 11.5 -1.8 6.0 10.0 -2.0 12.2 13.8	TD 0 4 4 4 1 0 0 0 0 0 0 0 0 0 13 16	Long 57 57 47 61 48 16 17 30 4 8 10 0 61 74	Avg/G 69.3 52.6 56.1 28.4 45.9 12.3 9.6 9.2 -1.4 3.0 1.7 -2.0 283.4 262.9				
PUNT RETURNS COUSART, Dante DOTSON, Meiko Total Opponents	No. 9 1 10 11	Yds 12 0 12 125	Avg 1.3, 0.0 1.2 11.4	TD 0 0 0 0	Long 5 0 5 40		202.9				
INTERCEPTIONS DOTSON, Meiko SMITH, Rashad PIERRE, James GILBERT, Zyon LEROY, Akileis Total Opponents	No. 4 2 1 1 1 9 4	Yds 0 3 -2 3 4 0	Avg 0.0 0.0 3.0 -2.0 3.0 0.4 0.0	TD 0 0 0 0 0 0 0 0	Long 0 0 3 0 3 3 3 0						
KICK RETURNS ANTOINE, Deangelo DOTSON, Meiko LEWIS, Rahsaan PETERSON, Logan Total Opponents	No. 8 4 1 1 1 14 21	Yds 157 73 8 16 254 363	Avg 19.6 18.2 8.0 16.0 18.1 17.3	TD 0 0 0 0 0 0	Long 38 28 8 16 38 30						
FUMBLE RETURNS SMITH, Rashad Total Opponents	No. 2 2 1	Yds 11 11 60	Avg 5.5 5.5 60.0	TD 0 0 1	Long 7 7 60						
SCORING RIVAS, Vladimir MCCAMMON, Larry MITCHELL, John DAVIDSON, Malcolm ANTOINE, Deangelo RAINE, John CHARLES, James ROBISON, Chris	<b>TD</b> 0 6 4 4 4 4 2 2	PA FGs 8-10 0-0 0-0 0-0 0-0 0-0 0-0 0-0 0-0	Kick           22-25           0-0           0-0           0-0           0-0           0-0           0-0           0-0           0-0           0-0           0-0           0-0           0-0	Rush 0-0 0-0 0-0 0-0 0-0 0-0 0-0 0-0 0-0	Rcv 0 2 0 0 0 0 0 0	Pass 0-0 0-0 0-0 0-0 0-0 0-0 0-0 3-3	DXP 0 0 0 0 0 0 0 0 0 0 0	Saf 0 0 0 0 0 0 0 0 0	Points 46 36 28 24 24 24 24 12 12		

# **2019 Season Statisitics**

HARRISON, Tavaris	.1.	0-0	0-0	0-0	0	0-0	0	0	6	
TRONTI, Nick	1 .	0-0	0-0	0-0	0	0-0	0	0	6	
LEROY, Akileis	0	0-0	0-0	0-0	0	0-0	1	0	2	
COUSART, Dante	0	0-0	0-0	0-0	1	0-0	0	0	2	
Total	28	8-10	22-25	0-0	3 '	3-3	1	0	222	
Opponents	28	4-7	23-26	0-1	1	1-1	0	.1	207	
TOTAL OFFENSE	G	Plays	Rush	Pass	Total	Avg/G	1. 1. 2.			
ROBISON, Chris	7	302	-96	1923	1827	261.0				
DAVIDSON, Malcolm	•5	55	347	0	347	69.4	a state			· · · ·
MCCAMMON, Larry	7	82	287	0	287	41.0		5, 10		
TRONTI, Nick	4	24	104	33	137	34.2				
CHARLES, James	6	37	123	-2	121	20.2				1
ANTOINE, Deangelo	7	3	. 79	0	79	11.3				1
LECONTE, Daniel	6	17	68	0	68	11.3		9		· · .
AGNER, Justin	3	7	-3	30	27	9.0		h		
DEAN, Kelvin	3	4	11	0	11	3.7				
TISDALE, Tyrek	7	2	2	0	2	0.3				
EMMONS, BJ	1 5	1	1 -5	0 0	1 -5	1.0 -1.0				
MASON, Chauncey Team	4	4	-11	0	-11	-2.8				-
Total	7	541	907	1984	2891	413.0				
Opponents	7	483	1140	1840	2980	425.7				
-11		5. 66		1.1.1		1.1.1.1.1.1				
FIELD GOALS	FGM-FG	GA	Pet	01-19	20-29	30-39	40-49	50-99	Lg	Blk
RIVAS, Vladimir	8-10	80.0	0-0	3-3	4-5	1-2	0-0	48	0	
			and a start of the	- 1						
FG SEQUENCE	FAU	OPPONE	INTS							
Ohio State	(28),(28)		27		· · · ·					
UCF	46,(48),(		37		1. 1. 1					
Ball State WAGNER	100	(30),40								1.1
Charlotte	(31),31	-							· · · · ·	
MT	-(37),(26)							1. 1. 4		
MAR	(32)	(30),(25)								
		2								
Numbers in (parentheses) in	dicate field	goal was m	nade.						-// .	Service .
	7		in the							• • • •
PUNTING	No.	Yds	Avg	Long	TB	FC	I20	50+	Blkd	
HAYBALL, Matt	44	1829	41.6	70	1	19	10	2	0	
Team	1	0	0.0	0	0	0	0	0	0	
ROBISON, Chris Total	0 45	0 1829	0.0 40.6	0 70	0 1	0 19	0 10	0 2	1	
Opponents	45 38	1553	40.9	59	1	15	9	7	0	
opponents	50	1000	10.5			10		· X.		
KICKOFFS	No.	Yds	Avg	ТВ	OB	Retn	Net	YdLn	· · · · · · · ·	. 1
RIVAS, Vladimir	32	1829	57.2	9	0					1.1.1
SHAHRIARI, Aaron	10	544	54.4	3	0					
HAYBALL, Matt	1	44	44.0	0	.0					
Total	43	2417	56.2	12	0	363	40.8	24		1.
Oppoents	38	1952	51.4	14	2	254	35.5	29		
ALL PURPOSE	G	Rush	Rec	PR	KOR	IR	Tot	Avg/G		
ANTOINE, Deangelo	7	79	368	0	157	0	604	86.3		
BRYANT, Harrison	7	0	485	0	0	0	485	69.3		
DAVIDSON, Malcolm	5	347	46	0	0	0 '	393	78.6		
MITCHELL, John	7	0 ;	393	0	0	0 %	393	56.1	-	
MCCAMMON, Larry	7	287	86	.0	0	0 *	373	53.3		
HARRISON, Tavaris	7	0	321	0	0	0	321	45.9	1.	
RAINE, John	7	0	199	0	0	0	199	28.4		
CHARLES, James	6	123	18	0	0	0	141	23.5		
TRONTI, Nick	4 7	104	0 67	0	0	0	104 79	26.0		
COUSART, Dante DOTSON, Meiko	6	0	0,	12 0	73	-0	73	11.3 12.2		
LECONTE, Daniel	6	68	0	0	0	0	68	11.3		
PETERSON, Logan	6	.0.	0	0	16	0 .	16	2.7		
DEAN, Kelvin	3	11	0	0	0	0	11	3.7		
BRUNSON, James	6	0	10	0	0	0	10	1.7		
LEWIS,Rahsaan	4	0	0	0	8	,0	8	2.0		
LEROY, Akileis	. 7	0	0	0	0	3	3	0.4		.16
PIERRE, James	6	0	0	0	0	3	.3	0.5		230
TISDALE, Tyrek	7	2	0	0	0	0	2	0.3	and.	-
EMMONS, BJ	1	1	-2 0	0	0	0	-1 -2	-1.0 -0.3	1.1.	
CUDEDT 7				0	0	-2	-/ .	-11 5		
GILBERT, Zyon	7.	0				0	3			
AGNER, Justin	7. 3	-3	0	-0	0	0	-3	-1.0	1.	
AGNER, Justin MASON, Chauncey	7 3 5	-3 -5	0 0	- 0 0-	0	0	-3	-1.0 -1.0	120	17
AGNER, Justin	7. 3	-3	0	-0	0		-3 -5 -7 -11	-1.0		
AGNER, Justin MASON, Chauncey WRIGHT, Willie	7 3 5 5 4 7	-3 -5 0 -11 -96	0 0 -7 0 0	0 0 0 <b>0</b> 0	0 0 0 0 0	0	-3 -5 -7	-1.0 -1.0 -1.4		
AGNER, Justin MASON, Chauncey WRIGHT, Willie <b>Team</b>	7 3 5 5 4	-3 -5 0 -11	0 0 -7 0	0 0 0 0	0 0 0 0	0 0 <b>0</b>	-3 -5 -7 -11	-1.0 -1.0 -1.4 - <b>2.8</b>		

46

# **2019 Season Statisitics**

Opponents	7	1	1140	1840	 125	363	0	3468	495.4
LEROY, Akileis	0	. 1	0-0	0-0	 0-0	0	0-0	1	0 , 2
ROBISON, Chris	0		0-0	0-0	0-0	0	3-3	0	0 0
Total	24		7-9	18-21	0-0	3	3-3	1	0 191
Opponents	24		2-5	21-24	 0-0	0	0-0	0	0 171

				Tack	des	-1		-Sacks-	Pas	ss Def	-1	-Fumbles	-	Blkd	
		<b>DEFENSIVE LEADERS</b>	GP	Solo	Ast			No-Yards				Rcv-Yds	FF	Kick	Saf
	7	SMITH, Rashad	7	23	26	49	4.0-15	1.5-10	2-0	1	1.	3-11	1		
	36	LEROY, Akileis	7	30	19	49	8.5-20	3.5-12	1-3		5		2	1	
	27	BROWN, Da'Von	7	33	11	.44	4.0-7			2.36			1		
	24	GILBERT, Zyon	7	21	9	30	110 /		12	4	1. 1. 1	1.1.1	1.		1.15
	23	PIERRE, James	6	15	. 9	24	2.0-9		1-3		1		1	0.0	
	)	HAFIZ, Quran	7	12	11	23	2.0 9	34. ·				1-0	1		
	54	BARNWELL, Hosea	6	7	15	22					2	10			
	5	ROSS, Ahman	7	17	3	20	1.0-1			1. 1.4				0 0	
	15	BONNER, Tim	7	11	7	18	6.5-30	4.0-27			.1		1		
	ιE	ELLIS, Ray	7	8	9	17	6.0-30	3.5-26			2	1-0	1.		
	13	McCARTHY, Leighton	7	6	10	16	6.0-22	3.0-15			_3	1-0	63.	0.240	
	15	DOTSON, Meiko	6	11	4	15	1.0-2	5.0-15	4-0	2					
	26	TOOLEY, Chris	7	9	5	14	0.5-1		4-0					0, ; ; 0	
	19					14		100		. 4	1				1
		BRICE, Caliph	6	5	8		1.0-8	1.0-8		•			· · · · ·		
	12	DAVIS, William	7	2	6	8			•	• • •	1	1. 2. 4. 1		•	
	33	BELVIN, David	6	2	6	8	1.0-0				1				•
	01	JEFFERSON, Noah	6	3	4	7	1.5-3			11	1	1	. · · · · ·	0.00	
	58	WILLIAMS, Eddie	4	6	1	7				1			····-	· · · ·	
	35	HELM, Jordan	7	6	1	7								1.11	· · · · ·
	97	BENNETT, Anthony	7	3	3	6	2.5-6	·	Y		• •				
	32	YOUNG, Teja	7	4	1	5	•	1		. 1 .		4		1	A
	55	HORTON, Damian	7	2	3	5	1.5-5				2	•	• • •	S	
	30	ADAMS, Armani	6	4	•	. 4	1.	102 34	•		1-1				1. 9. 20
	18	McCRARY, Kevin	7		. 4	4	0.5-3	0.5-3			2		· •	1. 1.	
	92	SOUTHALL, Marcel	6	3	1 1	4	1.0-2	1	•					1-	
- 9	18,	HARRIS, Ladante	7	4	1.1.1	4		· · · ·							
	29	SMITH, Korel	2	2	1	3			• •				•	· · · · ·	
	31	TOOMBS, Dwight	2	- 3		3	• 1						. ••*		• 1
	90	DELL, Collin	5		3	3			•				•	20 - 10	÷.;
4	16	MUNGIN, Romain	6	1	1	2						1			
	52	JOYNER, Jaylen	4	2	1.1.1.	2			····		1				
!	5A	ROLLE, Cecil	2	.1	./ 1	2			1.					•	
	2	MOSS, Diashun	7	1	1	2		1.14	-				•		N
1	22	TISDALE, Tyrek	. 7	2		2	28 8					• • •			
	16	HERRING, Chris	6	. 1		1									
4	4B	SKIPPER, Kaelen	1		1	1	0.5-0						•		
. 1	21	DEAN, Kelvin	3	1 .	· · · · · ·	1		1		• -		1			
-	34	JAMES, Jeff	.3	1	1.	1							•		
8	37	COUSART, Dante	7		1	-1				1					
-	37	LECONTE, Daniel	6.	1		1					1.1.				
	28	CHARLES, James	6	1	2.4	1		- 1.	3.4.				· · · ·		
	14	MCNEAL, Ashton	2	1		1	S. 1. 2.				1.				
	2A	VIGILLE, Malik	3	1		. 1				1.1.1	·				
	94	VEINGRAD, Ryan	7		10			· · · · · · · · · · · · · · · · · · ·		1	1				•
		Total	7	266	185	451	49-164	17-101	9-4	12	25	5-11	8	2	
		Opponents	7	312	188	500	69.0-284	22-168	4-0	23	14	2-60	5	. 2	1
							•	1000			- 11				Sinch)

# **OWLS IN A BOWL RECORDS**

#### FAU TEAM RECORDS

First Downs	
Rushing Attempts	
Rushing Yards	312 vs. Akron (2017 Cheribundi Tart Cherry Boca Raton Bowl)
Pass Attempts	
Pass Completions	
Pass Yards	
Touchdown Passes	
Total Offensive Plays	

#### **OPPONENT TEAM RECORDS**

First Downs	
Fewest First Downs	11 by Akron (2017 Cheribundi Tart Cherry Boca Raton Bowl)
Rushing Attempts	37 by Akron (2017 Cheribundi Tart Cherry Boca Raton Bowl)
Rushing Yards	
Fewest Rushing Yards	69 by Akron (2017 Cheribundi Tart Cherry Boca Raton Bowl)
Pass Attempts	
Interceptions Thrown	
Passing Yards	
Fewest Passing Yards	77 by Akron (2017 Cheribundi Tart Cherry Boca Raton Bowl)
Touchdown Passes	
Total Offensive Plays	
	ds
· · · · · · · · · · · · · · · · · · ·	. 146 by Akron (2017 Cheribundi Tart Cherry Boca Raton Bowl)
Touchdowns	
3 by Memphis (2007 Ne	w Orleans Bowl) 3 by Central Michigan (2008 Motor City Bowl)

#### INDIVIDUAL RECORDS

Rushing Attempts ....

.... 26 by Devin Singletary vs. Akron (2017 Cheribundi Tart Cherry Boca Raton Bowl) Rushing Yards .... ..... 124 by Devin Singletary vs. Akron (2017 Cheribundi Tart Cherry Boca Raton Bowl) Longest Run ..... ...... 26 by Devin Singletary vs. Akron (2017 Cheribundi Tart Cherry Boca Raton Bowl) Consecutive Passes Completed Longest Pass ......7 by Willie Wright vs. Akron (2017 Cheribundi Tart Cherry Boca Raton Bowl) Total Offensive Yards ...... Dilvory Edgecomb vs Central Michigan (2008 Motor City Bowl) Punts..... Punting Average (Minimum 3 punts) ...

#### INDIVIDUAL OPPONENT RECORDS

Rushing Yards ...... 100 by Joseph Doss of Memphis (2007 New Orleans Bowl) Consecutive Passes Completed 7 by Martin Hankin of Memphis (2007 New Orleans Bowl) Longest Pass 41 Martin Hankin to Carlos Singleton of Memphis (2007 New Orleans Bowl) Total Offensive Yards . 224 by Antonio Brown of Central Michigan (2008 Motor City Bowl) Punts......7 by Nick Gasser of Akron (2017 Cheribundi Tart Cherry Boca Raton Bowl) Punting Average (Minimum 3 punts) ... 



# FLORIDA ATLANTIC UNIVERSITY - MAKING WAVES

Founded in 1961, Florida Atlantic University is a comprehensive public university that is currently serving more than 30,000 undergraduate and graduate students at sites strategically located along the state's southeastern coastline. Long known as an outstanding teaching institution, FAU is undergoing rapid development as a center of cutting-edge research, particularly in the biomedical arena. The process has been accelerated by the University's partnerships with two internationally known biomedical research organizations: The Scripps Research Institute and the Max Planck Florida Institute for Neuroscience. Additionally, FAU's Charles E. Schmidt College of Medicine

recently welcomed its fourth class of students.

Through a well-developed network of partner campuses, FAU serves students at locations and sites throughout its six-county service region in southeast Florida as well as through distance learning FAU's student body, which ranks as the most ethnically and culturally diverse in Florida's State University System, includes men and women in both traditional and non-traditional age. Modern student housing is available on the Boca Raton and Jupiter campuses, and all campuses offer attractive and varied dining facilities. The University community is served by an excellent library system that has more than 374,000 full-text electronic books and 18,000 full-text electronic journals, plus access to several hundred proprietary databases.

A member of Conference USA, FAU has 19 men's and women's intercollegiate teams, including the NCAA Division I football team that has won two bowl games. The Boca Raton campus is home to a 30,000-seat football stadium.

FAU's 10 academically distinguished colleges are the Dorothy F. Schmidt College of Arts and Letters, the College of Business, the College of Design and Social Inquiry, the College of Education, the College of Engineering and Computer Science, the Graduate College, the Harriet L. Wilkes Honors College, the Charles E. Schmidt College of Medicine, the Christine E. Lynn College of Nursing and the Charles E. Schmidt College of Science.

The University currently offers more than 180 undergraduate and graduate degree programs and is accredited by the Southern Association of Colleges and Schools. Additionally, the University holds membership in the National Association of State Universities and Land-Grant Colleges and the Council of Graduate Schools.

FAU has fully funded Eminent Scholar Chairs in disciplines that include the arts of humanities, brain science, community education, engineering, growth management, Holocaust and Judaic studies, international business, marine biology, nursing, philosophy and social science.

FAU is committed to serving the educational needs of persons of retirement age through non-credit courses offered by the Lifelong Learning Society, which is believed to be the largest and most successful organization of its kind in the United States. For more information on Florida Atlantic University, visit www.fau.edu.

