

OLD DOMINION

2020-21 WOMEN'S BASKETBALL

3 NATIONAL CHAMPIONSHIPS /// 1000+ PROGRAM WINS /// 25 NCAA APPEARANCES

2020-21 SCHEDULE/RESULTS

20	020-21 SCHEDULE/RE	SULTS
N28	at George Washington	L, 55-37
D03	vs. WILLIAM & MARY	W, 70-47
D06	vs. VCU	W, 81-76 OT
D11	vs. NORTH DAKOTA	Canceled
D13	vs. USC UPSTATE	W, 73-39
D20	at Drexel	Postponed
D29	at Delaware State	Canceled
J01	vs. FIU *	L, 92-85
J02	vs. FIU *	L, 81-80
J08	at Florida Atlantic *	W, 71-56
J09	at Florida Atlantic *	W, 77-72
J15	vs. RICE*	L, 77-67
J16	vs. RICE*	L, 67-59
J22	at North Texas *	Postponed
J23	at North Texas *	Postponed
J29	vs. WKU *	Postponed
J30	vs. WKU *	Postponed
F05	at Marshall *	W, 80-70
F06	at Marshall *	L, 73-68 OT
F10	vs CHARLOTTE *	L, 102-95 2OT
F13	at Charlotte *	L, 87-80 OT
F19	vs. UAB *	L, 74-61
F20	vs. UAB *	W, 70-47
F26	at Middle Tennessee *	W, 74-57
F27	at Middle Tennessee *	L, 74-70
M04	vs. WKU *	W, 55-53
M05	vs. WKU *	W, 57-55
M09-13	at C-USA Tournament (Frise	co, Tex.)

All times Eastern & subject to change

5 PM

Home games in ALL CAPS

vs. WKU %

* Denotes C-USA Contest

% C-USA Tournament

ODU Athletic Communications

Women's Basketball Contact: Rebecca Gaona Email: rgaona@odu.edu

Phone: 908-907-5515 (C) | 757-683-3395 (O)

ODUSPORTS.COM



M09

@ODUSports @ODUWBB @DelishaMJones



@odusports @oduwbasketball @delishamiltonjones



@ODUSports @ODUWBB

OLD DOMINION (10-10, 7-9 C-USA) vs. **WKU** (7-15, 6-10 C-USA)

2021 C-USA CHAMPIONSHIP PRELIMINARY ROUND

MARCH 9 // 5 P.M. ET // ESPN+ // FORD CENTER AT THE STAR // COURT A



OLD DOMINION MONARCHS (NO. 6 SEED)

Head Coach: DeLisha Milton-Jones

Record at ODU: 10-10

Career Record: 42-42 (3rd season) Last Game: W, 57-55 vs. WKU

Ranking: N/A





WESTERN KENTUCKY (NO. 7 SEED)

Head Coach: Greg Collins Record at WKU: 51-37

Career Record: 51-37 (3rd season) Last Game: L, 57-55 vs. WKU

Ranking: N/A

SERIES HISTORY

All-Time: WKU leads 17-11 **Last Meeting:** W, 57-55 (3/5/21) at ODU **First Meeting:** W, 78-67 (3/11/83) at ODU

Streak: W3

BROADCAST INFORMATION

Stream: ESPN+ PXP: Ron Thulin, Analyst: Fred Williams Radio: ESPN Radio 94.1

PXP: Doug Ripley Analyst: Susan Montgomery

GAMEDAY NOTES

- ODU will be facing WKU for the third-straight game following back-to-back contests in Norfolk, where ODU won both games to close out the regular season. The Monarchs won by a combined four points over the Lady Toppers last week.
- Three Monarchs are averaging double-figure scoring: Victoria Morris (15.8), Amari Young (13.7) and Ajah Wayne (13.5).

Morris and Young were just named to the All- C-USA Second Team. Young also picked up All-Defensive Team honors.

- Young recorded her eighth double-double of the season on March 5 in the Monarchs' win over WKU. The junior is coming off C-USA Player of the Week honors
- Following ODU's game on March 5, Morris jumped up to the 23rd spot on the ODU all-time scoring list, passing Ticha Penicheiro with 1,318 points. She is now 64 points away from catching Lucienne Berthieu (1,382) in the 22nd spot
- ODU has won 22 Conference Championships: 17 CAA (2008, 2007, 2006, 2005, 2004, 2003, 2002, 2001, 2000, 1999, 1998, 1997, 1996, 1995, 1994, 1993, 1992); 5 Sun Belt (1990, 1987, 1985, 1984, 1983)

PROJECTED STARTERS

#1	Mariah Adams	PPG	RPG	APG	MPG
	Jr. G 6-0	7.9	4.0	4.1	32.5
#3	Ajah Wayne	PPG	RPG	APG	MPG
	Jr. G/F 5-10	13.5	9.4	1.8	29.1
#5	Victoria Morris	PPG	RPG	APG	MPG
	Sr. G 5-8	15.8	3.7	2.9	35.1
#20	Maggie Robinson	PPG	RPG	APG	MPG
	Gr. F 6-0	8.0	5.4	0.9	28.4
#23	Amari Young	PPG	RPG	APG	MPG
	Jr. F 5-11	13.7	11.4	1.6	32.7

QUICK FACTS

General Information

Location: Norfolk, Va. (23529) Nickname: Monarchs

Founded: 1930

(as the Norfolk Division of The College

of William & Mary) Enrollement: 24,670

School Colors: Slate Blue (PMS 540)

Silver (PMS 877) Light Blue (PMS 283)

Home Court: Chartway Arena (8,472)

Surface: Wood

Conference: Conference USA

President: John R. Broderick (Northeastern) Athletic Director: Dr. Wood Selig (Washington & Lee)

A.D. Office Phone: 757-683-3369

Sr. Woman Administrator: Carolyn Crutchfield Faculty Representative: Stacie Raymer Athletic Department Phone: 757-683-3375 Official Website: ODUSports.com

Ticket Office Phone: 757-683-4444 Ticket Office Website: ynottix.com

Program History

First Year: 1969-79 All-Time: 1094-469 (.699)

NCAA Appearances: 25 (Last, 2008)

NCAA Record: 34-24

WNIT Appearances: 8 (Last, 2019)

WNIT Record: 7-8

2020-21 Coaching & Support Staff

Head Coach: DeLisha Milton-Jones

Record at ODU: 10-10 Overall Record: 42-42

Asst. Coach & Recruiting Coord.: Brandy Manning

Assistant Coach: Roneeka Hodges

Director of Basketball Operations: Roland Jones

Video Coordinator: Kyle Weakland Athletic Trainer: Andilynn Beadles Sports Performance Coach: Ryan Hardie Academic Advisor: Kristin Eden Sport Administrator: Carolyn Crutchfield Student Manager: Marcus Gear Office Phone Number: 757-683-3401

2019-20 Season In Review

Overall Record: 24-6 C-USA Record: 14-4 Postseason: N/A * C-USA Tournament: N/A * Letterwinners Returning/Lost: 10/2 Starters Returning/Lost: 3/2 Newcomers: 3 (3 freshman)

2020-21 Opt-Outs: (2) Vanessa Blagmon, Marie

Reichert

* The remainder of all 2019-20 NCAA winter and spring Championships was canceled due to COVID-19. (March 12, 2020) *

Radio Information

Radio Station: 94.1 WVSP-FM / 1310 WGH-AM

PBP: Doug Ripley

Analyst: Susan Montgomery (at home)

ROSTER BREAKDOWN

NUMERICAL

No. 0 1 2 3 4 5 11 12 14 20 23 34	Vanessa Blagmon Mariah Adams Lanay Wheaton Ajah Wayne Aziah Hudson Victoria Morris Ash'a Thompson Amaya Register Dejah Carter Maggie Robinson Amari Young Markenzie Smith	POS. G G G G G G G F F F G	CL. RJr. Jr. Fr. Jr. Sr. Fr. Jr. Sr. Fr. Jr. Sr. Fr. RFr	HT. 5-8 6-0 5-7 5-10 5-6 5-8 5-10 5-4 6-3 6-0 5-11	HOMETOWN (HS/PREV. SCHOOL) Atlanta, Ga. / Norcross / South Florida Little Rock, Ark. / eStem Hope, Ark. / Holmes (TX) Birmingham, Ala. / Ramsay Baldwin, N.Y. / Balwdin Cincinnati, Ohio / North College Hill Desoto, Texas / Desoto Conyers, Ga. / Wesleyan Chesterfield, Va. / Cosby Mobile, Ala / W.P. Davidson / Shelton State CC North Augusta, S.C. / North Augusta
	00				•

AL DUADETICAL

ALPH	ALPHABETICAL				
No.	NAME	POS.	CL.	HT.	HOMETOWN (HS/PREV. SCHOOL)
1	Mariah Adams	G	Jr.	6-0	Little Rock, Ark. / eStem
0	Vanessa Blagmon	G	RJr.	5-8	Atlanta, Ga. / Norcross / South Florida
14	Dejah Carter	F	Sr.	6-3	Chesterfield, Va. / Cosby
4	Aziah Hudson	G	Jr.	5-6	Baldwin, N.Y. / Balwdin
5	Victoria Morris	G	Sr.	5-8	Cincinnati, Ohio / North College Hill
12	Amaya Register	G	Jr.	5-4	Conyers, Ga. / Wesleyan
31	Marie Reichert	F	So.	6-2	Kassel, Germany / Albert-Schweitzer-Schule
20	Maggie Robinson	F	Gr.	6-0	Mobile, Ala. / W.P. Davidson / Shelton State CC
24	Mackenzie Smith	G	RFr.	5-8	Syracuse, N.Y. / West Genesee
11	Ash'a Thompson	G	Fr.	5-10	Desoto, Texas / Desoto
25	Skylah Travis	С	Fr.	6-3	Weldon, N.C. / Weldon
3	Ajah Wayne	G/F	Jr.	5-10	Birmingham, Ala. / Ramsay
2	Lanay Wheaton	G	Fr.	5-7	Hope, Ark. / Holmes (TX)
23	Amari Young	F	Jr.	5-11	North Augusta, S.C. / North Augusta

2020-21 Opt-Outs: Vanessa Blagmon, Marie Reichert

COACHES & STAFF

Head Coach

Asst. Coach & Recruiting Coord.

Assistant Coach

Director of Basketball Operations

Video Coordinator

Sports Performance Coach

Athletic Trainer

DeLisha Milton-Jones **Brandy Manning** Roneeka Hodges Roland Jones Jr. Kyle Weakland Ryan Hardie

PRONUNCIATION GUIDE

#3 Ajah Wayne	Asia
#4 Aziah Hudson	Asia
#11 Ash'a Thompson	Asia
#12 Amaya Register	Uh-MY-Yuh
#14 Dejah Carter	DAY-zhuh
#25 Skylah Travis	SKY-luh
#31 Marie Reichert	rye-SHIRT

BY STATE/COUNTRY

ALABAMA (2) #20 Maggie Robinson #3 Ajah Wayne

ARKANSAS (2)

#1 Mariah Adams #2 Lanay Wheaton

GEORGIA (2)

#0 Vanessa Blagmon #12 Amaya Register

NEW YORK (2)

#24 Mackenzie Smith #4 Aziah Hudson

VIRGINIA (1)

#14 Dejah Carter

NORTH CAROLINA (1)

#25 Skylah Travis

SOUTH CAROLINA (1)

#23 Amari Young

OHIO (1)

#5 Victoria Morris

TEXAS (1)

#11 Ash'a Thompson

GERMANY (1)

#31 Marie Reichert

BY POSITION GUARD (9)

Andilynn Beadles

#0 Vanessa Blagmon

#1 Mariah Adams

#2 Lanah Wheaton

#3 Aiah Wavne

#4 Aziah Hudson

#5 Victoria Morris

#11 Ash'a Thompson

#12 Amaya Register

#24 Mackenzie Smith

FORWARD (4)

#14 Deiah Carter #20 Maggie Robinson #23 Amari Young

#31 Marie Reichert

CENTER (1) #25 Skylah Travis

BY CLASS

GRADUATES (1) #20 Maggie Robinson

SENIORS (2)

#5 Victoria Morris #14 Dejah Carter

JUNIORS (6)

#0 Vanessa Blagmon (RS)

#1 Mariah Adams

#3 Ajah Wayne

#4 Aziah Hudson

#12 Amaya Register

#23 Amari Young

SOPHOMORES (1) #31 Marie Reichert

FRESHMAN (4)

#2 Lanay Wheaton #11 Ash'a Thompson #24 Mackenzie Smith (RS) #25 Skylah Travis



DELISHA MILTON-JONES

Experience: First Season at ODU (third season overall)

Alma Mater: Florida, '97

All-Time Record: 42-42 (.500)

ODU Record: 10-10 C-USA Record: 7-9

CAREER TIMELINE

COACHING HISTORY

OLD DOMINION, Head Coach (2020-present)

SYRACUSE, Assistant Coach (2019-20)

- Helped recruit No. 4 class in the nation
- Wins over No. 5 Louisville and No. 8 Florida State

PEPPERDINE, Head Coach (2017-19)

- WNIT Sweet 16 in '19
- Finished 22-10 in 2018-19, one of the best turnarounds in the country
- 22 wins marked the program's most wins since 2002

PEPPERDINE, Assistant Coach (2016-17)

PLAYING HISTORY

WNBA (1999-2016)

- Fourth pick in the '99 Draft
- 2x WNBA Champion
- 3x WNBA All-Star
- Retired in '16 with most games played in league history with 499

USA BASKETBALL (1998, 1995-96, 1998-00)

- 2x Gold Medalist in '00 & '08
- 2x FIBA World Champion in '98 & '02

FLORIDA (1991-95)

- Florida Gator Hall Of Fame Inductee (2007)
- 1997 Wade Trophy Winner
- 1997 All-American
- 1,858 points scored

EDUCATION

University of Florida ('97)

DeLisha Milton-Jones, the two-time Olympic gold medalist and former head coach at Pepperdine University, has been selected as the new head coach of the Old Dominion women's basketball program, as announced by Director of Athletics Dr. Camden Wood Selig on April 17, 2020.

Milton-Jones, who also had a decorated professional career in the WNBA and overseas, spent the past season as an assistant coach and recruiting coordinator for Syracuse University.

Milton-Jones has excelled at every stop of her basketball career. She started her college coaching career as an assistant at Pepperdine in 2016-17. After one season, she moved into the head coaching role and led the program to unprecedented success. In the 2017-18 season, she guided Pepperdine to 10 wins, the most at the Malibu school since 2012. In her second year, the Waves won 12 more games than the previous year by finishing 22-10, one of the best turnarounds in the country. The Waves 22 victories in 2018-19 also marked the program's most wins since 2002. Pepperdine earned a WNIT bid, the program's first postseason tournament, and then advanced to the Sweet 16 with wins over St. Mary's and Cal Baptist.

She left Pepperdine for the assistant coaching role at Syracuse following the 2019 WNIT run. Milton-Jones joined the staff of veteran head coach Quentin Hillsman. This past season, the Orange put together a 16-15 mark, highlighted by wins over No. 5 Louisville and No. 8 Florida State.

Milton-Jones is the eighth head coach in ODU's storied women's basketball history, replacing Nikki McCray-Penson, who left the role last week to become the head coach at Mississippi State. Milton and McCray were both members of the USA team that won the gold medal in the 2000 Olympics.


Milton-Jones's coaching career followed a long and successful professional and international basketball career. Drafted fourth in the 1999 WNBA draft, she played 17 years in the league, retiring from the WNBA in 2016 after setting the record for most games played in league history with 499, which was later broken by WNBA great Sue Bird. She helped lead the Los Angeles Sparks to back-to-back WNBA Championships in 2001 and 2002. She was selected to the WNBA All-Star team in 2000, 2004 and 2007. In all, Milton-Jones played for Atlanta, New York, Washington and San Antonio, in addition to Los Angeles. Her 5,571 career points still ranks ninth in WNBA history. She also made stops in Spain, Italy, Turkey, South Korea, the Czech Republic and Russia to play professionally.

On the international stage, Milton-Jones helped the United States win Olympic gold medals in 2000 and 2008. In the latter, she was coached by former ODU legend, Anne Donavan. She missed the 2004 Olympics with an injury. While playing for the national team, Milton-Jones also helped Team USA win FIBA Championships in 1998 and 2002.

Milton-Jones's first venture into coaching came when she was named interim coach of the Los Angeles Stars midway through the 2005 American Basketball Association. She became just the second woman to coach a men's professional basketball team.

Milton-Jones, who played for four years for Carol Ross at Florida, had one of the most remarkable college careers at Florida, capped off her senior year when she was named the 1997 Wade Trophy Winner, the 1997 Honda Award Winner, the 1997 SEC Player of the Year, a First Team All-American selection amongst other highly-touted accolades. She scored 1,858 points during her career, helping the Gators to four straight NCAA tournament appearances. Ironically, her final collegiate game was a 53-51 loss to Old Dominion in the 1997 NCAA Elite Eight. She was named to the Florida Gator Hall of Fame in 2007.

Milton-Jones takes over a program with a storied history that has returned to the national spotlight in recent years. The Monarchs' 1,084 wins ranks top-10 in the NCAA all-time wins category. ODU also owns three national championships, 25 NCAA Tournament appearances, 17 conference championships and 55 All-Americans.



VANESSA BLAGMON 5-8 | RJr. | Guard Atlanta, Ga. I Norcross





AJAH WAYNE 5-10 | Jr. | Guard/Forward Birmingham, Ala. I Ramsay



MARIAH ADAMS 6-0 | Jr. | Guard Little Rock, Ark. I eStem



AZIAH HUDSON 5-6 | Jr. | Guard Baldwin, N.Y. I Baldwin



LANAY WHEATON 5-7 | Fr. | Guard Hope, Ark. I Holmes (TX)



VICTORIA MORRIS 5-8 | Sr. | Guard Cincinnati, Ohio I North College Hill



ASH'A THOMPSON 5-10 | Fr. | Guard Desoto, Texas I Desoto



AMAYA REGISTER 5-4 | Jr. | Guard Conyers, Ga. I Wesleyan



DEJAH CARTER 6-3 | Sr. | Forward Chesterfield, Va. I Cosby



MAGGIE ROBINSON 6-0 | Gr. | Forward Mobile, Ala. I W.P. Davidson Shelton State CC



AMARI YOUNG 5-11 | Jr. | Forward North Augusta, S.C. I North Augusta




MACKENZIE SMITH 5-8 | RFr. | Guard Syracuse, N.Y. I West Genesee



SKYLAH TRAVIS 6-3 | Fr. | Center Weldon, N.C. I Weldon



MARIE REICHERT 6-2 | So. | Forward Kassel, Germany I Albert



DELISHA MILTON-JONES
HEAD COACH
First Year at ODU; Third Overall



BRANDY MANNING ASST. COACH & RECRUITING COORD. First Year at ODU



RONEEKA HODGES ASSISTANT COACH First Year at ODU



ROLAND JONES JR
DIRECTOR OF OPERATIONS
First Year at ODU



KYLE WEAKLAND VIDEO COORDINATOR Fifth Year at ODU



ANDILYNN BEADLES
ATHLETIC TRAINER
Second Year at ODU



RYAN HARDIE SPORTS PERFORMANCE Third Year at ODU

RESERVES #2 Lanay Wheaton PPG RPG APG MPG					
Lanay Wheaton	PPG	RPG	APG	MPG	
Fr. G 5-7	3.5	1.1	0.3	9.6	
Aziah Hudson	PPG	RPG	APG	MPG	
Jr. G 5-6	9.1	1.8	0.9	28.6	
Ash'a Thompson	PPG	RPG	APG	MPG	
Fr. G 5-10	1.9	2.1	0.2	9.4	
	Lanay Wheaton Fr. G 5-7 Aziah Hudson Jr. G 5-6 Ash'a Thompson	Lanay Wheaton PPG Fr. G 5-7 3.5 Aziah Hudson PPG Jr. G 5-6 9.1 Ash'a Thompson PPG	Lanay Wheaton PPG RPG Fr. G 5-7 3.5 1.1 Aziah Hudson PPG RPG Jr. G 5-6 9.1 1.8 Ash'a Thompson PPG RPG	Lanay Wheaton PPG RPG APG Fr. G 5-7 3.5 1.1 0.3 Aziah Hudson PPG RPG APG Jr. G 5-6 9.1 1.8 0.9 Ash'a Thompson PPG RPG APG	

2020-21	MONARCH I	DOUBLE-DOUBLE	S
DATE	PLAYER	DOUBLE-DOUBLE	OPPONENT
11/28/20	Amari Young	10 pts - 11 rebs	George Washington
12/3/20	Ajah Wayne	21 pts - 15 rebs	William & Mary
12/6/20	Amari Young	15 pts - 11 rebs	VCU
12/13/20	Amari Young	11 pts - 10 rebs	USC Upstate
12/13/20	Ajah Wayne	12 pts - 10 rebs	USC Upstate
1/2/21	Amari Young	23 pts - 15 rebs	FIU
1/8/21	Ajah Wayne	23 pts - 14 rebs	FAU
1/9/21	Ajah Wayne	19 pts - 12 rebs	FAU
2/6/21	Dejah Carter	17 pts - 11 rebs	Marshall
2/10/21	Amari Young	24 pts - 24 rebs	Charlotte
2/20/21	Amari Young	12 pts - 14 rebs	UAB
2/26/21	Ajah Wayne	18 pts - 12 rebs	MTSU
2/26/21	Amari Young	14 pts - 13 rebs	MTSU
2/27/21	Ajah Wayne	14 pts - 15 rebs	MTSU
3/4/21	Ajah Wayne	17 pts - 12 rebs	WKU
3/5/21	Amari Young	16 pts - 24 rebs	WKU

RECOR POINTS	D WATCH		
RANK	NAME	YEARS	POINTS
1	Anne Donovan	1979-1983	2,719
			
21	Tiffany Green	2004-2009	1,398
22	Lucienne Berthieu	1998-2002	1,382
23	Victoria Morris	2017-present	1,318
24	Ticha Penicheiro	1994-98	1,304
25	Kim McQuarter	1985-89	1,275

MEDIA INFORMATION

Players and coaches are generally available following practice via Zoom. Please coordinate all coach/player interview requests through the Assistant Director of Athletic Communications, Rebecca Gaona. She can be reached at 908-907-5515 or by email at rgaona@ odu.edu. Please allow at least 24 hours of advanced notice in scheduling an interview.

Post-game interviews will be conducted through Zoom this season with Coach DeLisha Milton-Jones and select players. These interviews will be conducted only after the 10-minute cooling off period. Zoom link will be provided to working media via email the week of the game. The Zoom press conferences will be recorded and posted on ODUSports.com. They will be emailed out upon request.

CREDENTIAL REQUESTS

Requests for media credentials should be made through email at rgaona@odu.edu. Please note that due to COVID-19 we are distributing credentials on an extremely limited basis this season. Credentials must be visible at all times.

MEDIA ROOM

Due to COVID-19 restrictions, the Carol R. Hudson Press Room will not be available for members of the working media. Media must remain in the designated work area, the Constant Club.

PHOTOGRAPHERS

Only working photographers are allowed in the Constant Club. Credentials must be secured at least two days in advance. All photographers must display their badge at all times. Photographers and videographers will be able to obtain footage from the seventh row of the bleachers in the end zone below the Constant Club.

GAMEDAY SERVICES

Games will be paperless, with all box scores, statistics and game notes being made available online at odusports.com. Live stats will also be made available at odusports.com.

JUST MONARCHS, PLEASE

Although the women's basketball team used to be referred to as the Lady Monarchs, they now should be referred to as the Monarchs. Additionally, Old Dominion University is our official title but ODU will work just fine when abbreviating the school. Old Dom, Old Domin and other variations are incorrect.

STATS COMPARISON





CATEGORY

10-10	7-13
70.4	63.3
67.7	68.2
40.5	39.1
+1.15	-1.59
41.0	38.4
41.1	40.5
30.9	28.4
29.8	28.1
61.2	63.5
13.15	13.7
12.9	18.2
2.7	2.4
7.2	8.7
	70.4 67.7 40.5 +1.15 41.0 41.1 30.9 29.8 61.2 13.15 12.9 2.7

NCAA STATISTICAL RANKINGS

AS OF 3/6

INDIVIDUAL			
PLAYER Mariah Adams	CATEGORY Ast TO Ratio	1.80	NCAA RANK
Marian Adams	Assists	81	134
	APG	4.0	119
Amari Young	BSPG DRPG FG PCT Rebounds RPG SPG	1.11 8.1 45.8 205 11.4 1.89	185 20 137 46 16 174
Victoria Morris	FGA Final Points MPG PPG 3 PT FGA 3 PT FGM 3 PT FG PCT	306 316 35.09 15.8 138 48 34.8	87 189 98 152 60 74 115

NCAA STATISTICAL RANKINGS

TEAM RANKINGS (TOP 100)

STAT	NCAA RANK
1.02	74
258	60
40.55	48
70.5	88
29.8	98
2.40	74
12.9	30
	258 40.55 70.5 29.8 2.40

2020-21 C-USA Preseason Poll (first-place votes)

Middle Tennessee (8)

Rice (3)
Old Dominion (3)

Charlotte WKU **UTEP** UAB North Texas Louisiana Tech Florida Atlantic Southern Miss Marshall

UTSA FIU

2020-21 C-USA Preseason Team

Mariah Linney, Charlotte Amber Dixon, Louisiana Tech Amber Dixon, Louisiana Tech
Savannah Wheeler, Marshall
Aislynn Hayes, Middle Tennessee
*Anastasia Hayes, Middle Tennessee
*Nancy Mulkey, Rice
Amari Young, Old Dominion
Ajah Wayne, Old Dominion
Katia Gallegos, UTENESSEE

*Co. Processee Players of the Your

*Co-Preseason Players of the Year

SITUATIONAL RECORDS

STAT	Record (last year)
Home	6-6 (14-1)
Home (C-USA)	3-6 (8-1)
Home (Non-Conference)	3-0 (6-0)
Away	4-4 (9-5)
Away (C-USA)	4-3 (6-3)
Away (Non-Conference)	0-1 (4-2)
Neutral	0-0 (1-0)
Leading after 1Q	6-7 (21-1)
Trailing after 1Q	2-3 (3-4)
Tied after 1Q	2-0 (1-0)
Leading at Half	6-4 (21-2)
Trailing at Half	4-5 (2-3)
Tied at Half	0-1 (2-0)
Leading after 3Q	8-4 (22-2)
Trailing after 3Q	2-6 (1-4)
Tied after 3Q	0-0 (1-0)
Scores < 50	0-1 (1-1)
Scores 50-59	2-1 (5-1)
Scores 60-69	0-3 (11-2)
Scores 70-79	6-1 (7-1)
Scores 80-89	2-3 (2-0)
Scores 90-99	0-1 (0-0)
Scores >100	0-0 (0-0)
Allows < 50	3-0 (9-0)
Allows 50-59	4-1 (9-0)
Allows 60-69	0-1 (5-3)
Allows 70-79	3-4 (1-2)
Allows 80-89	0-2 (0-0)
Allows 90-99	0-1 (0-0)
Allows >100	0-1 (0-0)
FG% > 40	7-5 (14-1)
FG% < 40	3-5 (11-5)
Opp. FG% > 40	2-7 (4-5)
Opp. FG% < 40	8-3 (19-1)
FG% > Opp.	9-2 (21-0)
FG% = Opp.</td <td>1-8 (4-6)</td>	1-8 (4-6)
3PT Made > Opp.	6-4 (18-2)
3PT Made = Opp.</td <td>4-6 (5-4)</td>	4-6 (5-4)
FT% >/= 70	1-1 (6-2)
FT% < 70	9-9 (18-4)
FT ATT > Opp.	9-2 (15-2)
FT ATT = Opp.</td <td>1-8 (9-3)</td>	1-8 (9-3)
Rebounds > Opp.	9-2 (16-2)
Rebounds = Opp.</td <td>1-8 (6-4)</td>	1-8 (6-4)
Assists > Opp.	6-4 (17-1)
Assists = Opp.</td <td>4-6 (7-5)</td>	4-6 (7-5)
Turnovers > Opp.	3-4 (5-0)
Turnovers = Opp.</td <td>7-5 (19-6)</td>	7-5 (19-6)
Overtime OT at Hama	1-3 (1-2)
OT at Home	1-1 (1-1)
OT on Road	0-2 (0-1)
Top 25	0-0 (0-0)
Top 25 at Home	0-0 (0-0) 0-0 (0-0)
Top 25 on Road	0-0 (0-0)

MONARCH NOTES

SERIES HISTORY

All-Time: WKU leads 17-11 **Last Meeting:** W, 57-55 (3/5/21) at

ODU

First Meeting: W, 78-67 (3/11/83) at

ODU Streak: W3

In Norfolk: ODU leads, 10-5 In Bowling Green: WKU leads, 9-1 Neutral Sites: WKU leads, 3-0 Last Meeting in C-USA Tournament:

2019, C-USA Quarterfinals. ODU falls,

74-60

In the C-USA Tournament: WKU leads. 2-0

SCOUTING THE LADY TOPPERS

Raneem Elgedawy leads the Lady Toppers in scoring (20.9 ppg) and was named to the All-Conference USA First Team. In their games against ODU, Eldegawy led in scoring both nights. Junior Meral Abdelgawad has compiled the second-most steals in the league (60), averaging 2.7 steals per game. Abdelgawad was named to the C-USA All-Defensive Team.

ODU'S LAST TIME OUT

The Old Dominion women's basketball team swept its last series against the Lady Toppers.

On Thursday, March 4, ODU rallied back from a double-digit deficit, to survive WKU, 55-53 Chartway Arena. Senior Victoria Morris and junior Ajah Wayne led the way for ODU, scoring 17 points each. Wayne notched her seventh double-double of the season, grabbing 12 boards.

On Friday, ODU closed out the regular season with a 57-55 win over WKU on Friday night at Chartway Arena. ODU held WKU back with a 5-2 run in the final two minutes of play to pull away for its 11th all-time win over the Lady Toppers.

2020-21 ALL-CONFERENCE

All-Conference First Team:
Jada McMillian, Charlotte
Octavia Jett-Wilson, Charlotte
Iggy Allen, Florida Atlantic
Anastasia Hayes, Middle Tennessee
Quincy Noble, North Texas
Nancy Mulkey, Rice
Katia Gallegos, UTEP
Raneem Elgedawy, WKU

All-Conference Second Team:
Jiselle Thomas, FIU
Keiunna Walker, LA Tech
Savannah Wheeler, Marshall
Aislynn Hayes, Middle Tennessee
Amari Young, Old Dominion
Victoria Morris, Old Dominion
Margaret Whitley, UAB
Zakyia Weathersby, UAB

All-Freshman Team:
Jacee Busick, Charlotte
Molina Williams, Charlotte
Melyia Grayson, Southern Miss
Caitlynn Daniels, UAB
Hope Sivori, WKU

All-Defensive Team:
Jada McMillian, Charlotte
Iggy Allen, Florida Atlantic
Amari Young, Old Dominion
Nancy Mulkey, Rice
Meral Abdelgawad, WKU

DOUBLE-DOUBLES

- Leading the way for ODU is *Amari Young* who currently owns eight double-doubles this season (GW, VCU, Upstate, FIU, CLT, UAB, MTSU, WKU). She currently has 16 career double-doubles. - Right alongside of Young is junior *Ajah Wayne* who put together seven double-doubles this season (WM, Upstate, FAU, FAU, MTSU, MTSU, WKU). She currently has 16 career double-doubles. - Young and Wayne currently hold the third and fourth-most double-doubles in the league this season, respectively.

LOOKING AT THE NET

Following ODU's back-to-back wins against the Lady Toppers, ODU sits at the 132nd spot in the March 5 NET Rankings.

ODU HISTORY AT THE C-USA TOURNAMENT

2020: Canceled due to COVID-19 2019: 1-1, lost in quarterfinals (#5 seed) 2018: 0-1, lost in first round (#12 seed) 2017: 1-1, lost in quarterfinals (#6 seed) 2016: 3-1, lost in championship (#5 seed)

2015: 2-1, lost in semifinals (#5 seed) 2014: 1-1, lost in guarterfinals (#7 seed)

C-USA UTLIZIZES DIVISIONAL STANDINGS FOR 20-21 SEASON

Conference USA men's and women's basketball will move to a divisional standings format for the 2020-21 season, as approved by the league's Board of Directors.

C-USA will feature East and West divisions and will crown divisional champions at the conclusion of conference play in March. Standings will be based on overall conference winning percentage. In addition, divisional seeding will be utilized for the C-USA Men's and Women's Championships. A cross-divisional bracket will be used to determine first-round matchups.

The East Division will be comprised of Charlotte, FIU, Florida Atlantic, Marshall, Middle Tennessee, *Old Dominion* and WKU. Louisiana Tech, North Texas, Rice, Southern Miss, UAB, UTEP and UTSA will make up the West Division.

THE LAST TIME...

TEAM SCORING

1EAW SCORING	
100+	W, 105-62 vs. Hofstra (2/14/04)
90+	L, 102-95 2OT vs. CLT (2/10/21)
<40	L, 37-55 at GW (11/28/20)
Allowed 100+	L, 102-95 2OT vs. CLT (2/10/21)
	5-34 vs. Mount St. Mary's (12/21/19)
5 plyrs w/ 10+ Pts	(5) L, 102-95 2OT vs. CLT (2/10/21)
6 plyrs w/ 10+ Pts	(6) W, 95-68 vs. FIU (1/12/19)
TEAM STATS	
60%+	61.4% at Southern Miss (2/10/18)
60%+3PT	69.2% at Southern Miss (2/10/18)
10+3PT	10 vs. FAU (1/8/21)
100% FT	5-5 at George Mason (11/17/17)
40+ FT ATT	42 vs. William & Mary (12/8/18)
10+ REB MARG.	
20+ REB MARG.	
30+ REB MARG	
20+ OFF REBS	20 vs. WKU (3/5/21)
20+ OFF REDS	20 VS. VVKO (3/3/21)
OVERTIME	
Game	L, 87-80 vs. CLT (2/13/21)
	W, 81-76 vs. VCU (12/6/20)
Win	
Loss	L, 87-80 vs. CLT (2/13/21)
Road Game	L, 87-80 vs. CLT (2/13/21)
INIDA/IDI IAI	
INDIVIDUAL	A D (50)
50+ Points	Anne Donovan (50)
	vs. Norfolk State (12/11/80)
40+ Points	Jennie Simms (41)
	at Florida Atlantic (2/4/17)
30+ Points	Victoria Morris (31)
	vs. VCU (12/6/20)
Triple-Double	Ticha Penicheiro (22p/15r/14s)
	vs. St. Francis, PA (3/13/98)
Double-Double (P.	/R) Amari Young (16p/24r)
	vs. WKU (3/5/21)
Double-Double (P.	
	vs. Jacksonville (11/24/18)
2 players with D/D	A. Young / A. Wayne
	vs. MTSU (1/26/21)
10+3PT	TJ Jordan (10)
	vs. Northeastern (2/8/07)
20+ FT ATT	Ajah Wayne (20)
	at Cincinnati (11/12/18)
15+ REB	Amari Young (24)
TOTINED	vs. WKU (3/5/21)
20+ REB	Amari Young (24)
ZUT KED	vs. CLT (2/10/21)
101 OEE DED	Ashley Scott (11)
10+ OFF REB	
40 · AOTO	vs. Florida Atlantic (3/13/19)
10+ ASTS	Taylor Edwards (10)
	vs. Jacksonville (11/24/18)
5+ BLKS	Marie Reichert (5)
	vs. Campbell (11/8/19)
5+ STLS	Amari Young (5)
	vs. GW(12/28/20)

MONARCH NOTES CONTINUED..

Men's and women's conference competition begins Friday, leading up to the 2021 Air Force Reserve C-USA Basketball Championships presented by Baylor, Scott & White Sports Performance Center at The Star, scheduled for March 10-13 in Frisco, Texas. This will be the fourth year that the event will be held in Frisco.

A NEW COACH IN TOWN

Milton-Jones was introduced at the Monarchs eighth women's basketball head coach in program history on April 17, 2020. Milton-Jones joined ODU after serving one season at Syracuse as Assistant Coach/Recruiting Coordinator where she helped bring in the No. 4 recruiting class in the nation. She earned her first win as head coach of ODU on Dec. 3, 2020 with a 70-47 win over William & Mary.

A BRAND NEW STAFF

DeLisha Milton-Jones brought on three new faces to her inagural staff. First, *Brandy Manning* serves as assistant coach and recruiting coordinator. He comes to ODU from Georgia Tech, where he was an assistant coach for the last year. Manning has 14 years of Division I college coaching experience, which includes stops at Murray State, Central Florida, Arizona, Southern California, Texas State and Cal State Northridge.

Milton-Jones' second coaching hire was *Roneeka Hodges*. Hodges spent the 2019-20 season in an advisor role with LSU following her extensive playing career. Competing both internationally and in the WNBA, Hodges was drafted 15th overall in the 2005 WNBA Draft. Hodges played college hoops at LSU for three years before completing her eligibility at Florida State. Her senior season, Hodges earned 2004-05 Kodak Region II All-American honors and was selected to play in the Women's Basketball Coaches Association (WBCA) All-Star Challenge.

Joining the support staff as director of basketball operations, *Roland Jones Jr* spent the last two seasons as an assistant coach at Etiwanda High School in California, a top-25 nationally ranked program. Prior to that, Jones served as assistant coach on Milton-Jones' staff at Pepperdine for the 2017-18 season. Before coaching, Jones played both collegiately and professionally

2020-21 PRESEASON ALL-CONFERENCE

Juniors Amari Young and Ajah Wayne have been named to the C-USA Preseason All-Conference Team, the league announced Wednesday. The Monarchs, who received three first-place votes were picked to finish third by the C-USA coaches.

CHARTWAY ARENA ATTENDANCE

In accordance with Virginia Executive Order 67 and Order of Public Health Emergency temporarily limiting the number of people that can gather in entertainment venues, such as Chartway Arena, the maximum capacity is set to 250.

'GET IN THE GAME'

Old Dominion athletics is providing Monarch Nation two opportunities to be involved in the 2020-21 basketball season virtually, as the athletic department is creating a virtual ticket, presented by the Virginia Lottery, that will allow fans to win various prizes, as well as the opportunity to purchase fan cutouts to be placed in Chartway Arena throughout the 2020-21 season, brought to you by Chartway Federal Credit Union. Proceeds from the sale of fan cutouts and virtual tickets will assist with paying for student-athlete scholarships.

With the purchase of a \$20 virtual ticket, fans will receive one Virginia Lottery digital scratcher with the possibility to win, among other things, two season tickets for all ODU sports in 2021-22, use of a Chartway Arena suite for a basketball game in 2021-22, a \$500 Harris Teeter gift card, a \$500 Under Armour shopping spree, free Papa John's pizza, or Moe's Bucks to Moe's Southwest Grill.

The "Monarch Cutouts", presented by Chartway, are available for \$59 and will be placed in camera-view seats. The cutouts will be in attendance at all ODU men's and women's basketball games during the 2020-21 season. Be on the lookout during games because your Monarch Cutout could be featured on the game broadcast or ODU Basketball social media.

ODU GAME STREAMING

The Monarchs have been selected for two home games on ESPN+, starting with the Jan. 16 contest against Rice and Feb. 12 versus Charlotte. The Monarchs road game at Florida Atlantic on Jan. 8 will be an ESPN+ broadcast. Additionally, ODU will travel to Marshall and Middle Tennessee on Feb. 10 and Feb. 27, respectively, which have also been picked up by ESPN+. The remainder of ODU's game will be streamed on CUSA.TV.

2019-20 POSTSEASON ACCOLADES

Amari Young captured spots on the Second Team All-C-USA and the All-Defensive Team and Ajah Wayne tabbed a spot on the Second Team All-C-USA as announced by the league.

Young was been a force for the Monarchs in 2019-20 packing the stat sheets. The South Carolina native led the Monarchs in rebounding with 8.2 per game, which was

SITUATIONAL RECORDS

STAT	Record (last year)
3 points or less	2-1 (1-3)
4-9 points	2-6 (6-1)
10-19 points	3-3 (13-1)
20+ points	3-0 (5-0)
Night	6-4 (12-2)
Day	4-6 (13-3)
November	0-1 (5-1)
December	3-0 (5-1)
January	2-4 (7-1)
February	3-5 (7-1)
March	2-0 (0-2)
Sunday	2-0 (1-2)
Monday	0-0 (0-0)
Tuesday	0-0 (0-0)
Wednesday	0-1 (2-0)
Thursday	2-0 (9-2)
Friday	4-3 (3-0)
Saturday	2-6 (9-2)

GAME STATS

CATEGORY	STATS
Most Pts	95 vs. CLT (2/10)
Low Pts	37 vs. GW
Most Opp. Pts	102 vs. CLT (2/10)
Low Opp. Pts	39 vs. USC Upstate
Largest Lead	34 vs. USC Upstate
Largest Deficit	22 vs. GW
Most Lead Changes	16 vs. Marshall (2/6)
Most ODU led	39:07 vs. FAU
Least ODU led	38:44 vs. GW
Most 1Q Pts	27 vs. FIU (1/1)
Low 1Q Pts	10 vs. MTSU (2/26)
Most Opp. 1Q Pts	26 vs. FIU (1/1)
Low Opp. 1Q Pts	8 vs. FAU
Most 2Q Pts	26 vs. USC Upstate
Low 2Q Pts	1 vs. GW
Most Opp. 2Q Pts	27 vs. FAU (1/9)
Low Opp. 2Q Pts	7 vs. VCU
Most 1st Half Pts	51 vs. FIU (1/1)
Low 1st Half Pts	13 vs. GW
Most Opp. 1st Half Pts	50 vs. FIU (1/1)
Low Opp. 1st Half Pts	22 vs. USC Upstate
Most 3Q Pts	30 vs. MTSU (2/26)
Low 3Q Pts	9 vs. UAB (2/20)
Most Opp. 3Q Pts	26 vs. FIU (1/1)
Low Opp. 3Q Pts	11 vs. Rice (1/16)
Most 4Q Pts	25 vs. Marshall (2/5)
Low 4Q Pts	9 vs. Marshall (2/6)
Most Opp. 4Q Pts	24 vs. MTSU (2/27)
Low Opp. 4Q Pts	4 vs. USC Upstate
Most 2nd Half Pts	50 vs. MTSU (2/26)
Low 2nd Half Pts	24 vs. GW
Most Opp. 2nd Half Pts	47 vs. MTSU (2/27)
Low Opp. 2nd Half Pts	17 vs. USC Upstate
	•

MONARCH NOTES CONTINUED..

good for seventh in the league. Young averaged 10.6 ppg and picked up 63 steals this season, which was second-most in the league. She compiled four double-doubles and was the only sophomore to be named on the Defensive Team.

A three-time C-USA Player of the Week, Wayne opened her season with a career-high 35 points to take down Auburn, the Monarchs first win over a Power 5 opponent since March 2015. Missing three games due to an ankle injury, Wayne averaged 10.7 points per game and 6.9 rebounds per game. The sophomore put together five double-doubles this season.

Hudson was the Monarchs leading scorer off the bench in 2019-20, averaging 6.5 ppg. The New York native drained 48 triples, which was good for 14th-most in the league. Hudson put together five double digit performances, leading the Monarchs in three of those contests.

MAX WITH MINIUM

Harry Minium spent over 40 years in journalism. Minium writes features and profiles for ODU's web site, odu.edu, as well as Monarch Magazine. Adding to that, he writes columns for odusports. com, which often features the ODU Women's basketball team.

CHARTWAY ARENA

The Monarchs now have a new name for their home in the Chartway Arena. This change comes thanks to a 10-year, \$4.25 million branding and sponsorship agreement between Old Dominion University and Chartway Federal Credit Union. As part of the agreement, Chartway will also contribute \$25,000 annually in scholarships for ODU student athletes.

TOP 25 POLLS

AP (As of 2/28/21)

Rank	Team	Record	Prev. Rank
1	UConn	20-1	1
2	Texas A&M (2)	22-1	3
3	NC State	17-2	2
4	Stanford (1)	22-2	4
5	Louisville	21-2	6
6	Baylor	19-2	7
7	South Carolina	19-4	3 2 4 6 7 5 8
8	Maryland	19-2	
9	UCĹA	14-4	10
1 2 3 4 5 6 7 8 9 10	Indiana	16-4	11
11	Arizona	15-4	9
12	Michigan	13-3	12
13	Arkansas	19-7	16
14	Tennessee	15-6	20
15	South Florida	14-2	13
16	Georgia	18-5	17
17	Kentucky	16-7	19
18	Gonzaga	21-3	21
19	Oregon	13-7	14
20	West Virginia	18-4	18
21	West Virginia South Dakota State	21-2	22
22	Ohio State	13-6	15
23	Missouri State	18-2	23
24		12-3	25
25	Rutgers DePaul	14-6	24

USA TODAY/WBCA COACHES (As of 3/2/21)

Rank Team Record Prev. R	alin
1 Connecticut 21-1 1	
2 Texas A&M 22-1 3 3 Stanford 22-2 2 4 North Carolina State 17-2 4 5 Louisville 21-2 5 6 Baylor 20-2 7 7 South Carolina 19-4 6 8 Maryland 19-2 8 9 UCLA 14-4 10 10 Indiana 16-4 11	
3 Stanford 22-2 2	
4 North Carolina State 17-2 4	
5 Louisville 21-2 5	
6 Baylor 20-2 7	
7 South Carolina 19-4 6	
8 Maryland 19-2 8	
9 UCĹA 14-4 10	
10 Indiana 16-4 11	
11 Arizona 15-4 9	
12 Michigan 13-3 12	
13 Arkansas 19-7 16	
14 South Florida 14-2 13	
15 Gonzaga 21-3 19	
16 Tennessee 15-6 21	
17 Missouri State 18-2 19	
18 Oregon 13-7 15	
19 Kentucky 16-7 17	
20 Ohio State 13-6 14	
21 Georgia 18-5 18	
22 South Dakota State 21-2 24	
23 West Virginia 18-4 22	
24 Florida Gulf Coast 21-2 26	
25 Northwestern 13-6 25	

NFT (As of 3/6/21)

	NEI	(As of 3/6/21)	
Rank	Team	Record	Prev. Rank
1	Stanford	24-2	1
2		22-1	2
3			4
4	Baylor		3
5	Maryland		5
6	Louisville		2 4 3 5 6 7
7	UCLA NC Ctata		7
0			8 9
10			10
11	Rutgere		12
12	Texas A&M		11
13			15
14	Arizona	16-5	14
15	Tennessee	16-7	13
16	Gonzaga	21-3	16
	SFA		17
	Michigan		18
	Kentucky		19
			20
21			21
22	Unio St.		22
	Oldshams St		23 24
			25
20	IUwa	10-0	20
	1 2 3 4 5 6 7 8 9 10 11 12 13 14	RankTeam1Stanford2UConn3South Carolina4Baylor5Maryland6Louisville7UCLA8NC State9Indiana10Oregon11Rutgers12Texas A&M13Georgia14Arizona15Tennessee16Gonzaga17SFA18Michigan19Kentucky20Arkansas21Missouri St.22Ohio St.23West Virginia24Oklahoma St.	1 Stanford 24-2 2 UConn 22-1 3 South Carolina 21-4 4 Baylor 21-2 5 Maryland 21-2 6 Louisville 23-2 7 UCLA 16-4 8 NC State 19-2 9 Indiana 18-4 10 Oregon 13-8 11 Rutgers 14-3 12 Texas A&M 23-2 13 Georgia 20-5 14 Arizona 16-5 15 Tennessee 16-7 16 Gonzaga 21-3 17 SFA 20-2 18 Michigan 14-4 19 Kentucky 17-8 20 Arkansas 19-8 21 Missouri St. 19-2 20 Ohio St. 13-7 23 West Virginia 19-4 24 Oklahoma St.<

PLAYER NOTES

#1 MARIAH ADAMS

- Made just her seventh career start at GW
- Led the team against William & Mary with three steals.
- Helped lead ODU past VCU in OT with
- eight points, two steals and five assists. Played 31 minutes against USC Upstate, the
- most for the Monarchs, adding eight points. Grabbed eight boards against Marshall on
- Feb. 6, recording a career high.
 Recorded a career-high 16 points in the Monarchs 2OT loss to Charlotte.
- Poured in a career-high 24 points against Charlotte. Additionally, she added a career-high 9 boards.

#2 LANAY WHEATON

- Made her first collegiate appearance with 17 minutes of action at GW
- Scored her first points as a Monarch against GW, knocking in two field goals.
- Recorded a season-high nine points against William & Mary, shooting 66 percent.
- Made an appearance against FIU on 1/2, where she put together four points with two boards in eight minutes of action.
- Named Conference USA Freshman of the Week on Feb. 8.

#3 AJAH WAYNE

- Nearly notched a double-double at GW with 11 points and 9 boards
- Notched her first double-double of the season in the Monarchs 70-47 win over William & Mary on Dec. 3 with 21 points and 15 rebounds.
- Sat out both games against FIU due to contact tracing protocols and out of an abundance of caution
- Recorded back-to-back double-doubles at FAU to earn C-USA Player of the Week honors.
- Notched back-to-back double-digit scoring against UAB after missing three games. Recorded a double-double in the Monarchs nailbiter against WKU on March 4.

#4 AZIAH HUDSON

- Saw 24 minutes of action at GW.
- Came up with six key points in 31 minutes of play against VCU. Also matched her careerhight three assists.
- Made her first starts of the season on 1/1 and 1/2 against FIU, where she flourished, compiling 31 points through two games.
- Has been a key offensive presence, scoring double-digits in four consecutie games (FIU, FIU, FAU, FAU).
- Made back-to-back starts at Marshall, averaged 18 points over the weekend playing the Herd.

#5 VICTORIA MORRIS

- Sunk two triples at GW, the only Monarch to notch a trey in the season opener.
- Recorded a career-high 31 points against VCU (12/6)
 - Sunk 7 triples against VCU
- Became the 17th Monarch to score 30+ points in one game.
- Led the team offensively once again on Dec. 13 with 19 points
- Has consistently moved up the all-time scoring list and currently sits at the 23rd spot.
- Had recorded 15 double-digit performances through 20 games.

#11 ASH'A THOMPSON

- DNP at GW
- Made her collegiate debut against William & Mary, sinking one free throw.
- Recorded a season-high four points against USC Upstate.

- Notched a new career-high 7 points on the road against Charlotte.

#14 DEJAH CARTER

- Saw action at GW playing in eight minutes, grabbing one rebound.
- Played a major role in the Monarchs win over VCU, playing 35 minutes with nine points and
- eight boards.
 Recorded her second-straight game scoring 8+ points with the Monarchs win over USC Upstate.
- -Notched her first career double-double against Marshall

#20 MAGGIE ROBINSON

- Made her first start at GW since suffering a season-ending injury last season
- · Recorded three key points in OT against former CAA rival VCU.
- Notched a season-high six points against USC Upstate.
- Upped her season-high at FAU by recording 13 points, 11 of those points came in the first quarter alone.
- Recorded four-straight games compiling double-digit performances (FAU, Rice, Rice, Marshall).
- Notched a career-high four steals against Charlotte on Feb. 13.
- Grabbed nine boards three times this season.

#23 AMARI YOUNG

- Recorded her ninth career double-double at GW with 10 points and 11 boards
- Collected her second double-double of the season with 15 points and 11 rebounds against VCII
- Recorded her third double-double of the season with 11 points and 10 rebounds against USC Upstate.
- Notched her fourth double-double of the season by matching her career-high 23 points and compiling 15 boards against FIU on 1/2.
- Put together a career night against Charlotte on 2/10, recording both a career-high 24 points and 24 rebounds, just four rebounds shy of Inge Nissen's 28 rebounds in 1977 and 78. The achievement also marked the fifth-most boards tallied in a contest by a Monarch.
- On March 5, recorded a second 24 boards against WKU.
- Named C-USA Player of the Week on March 7.

#24 MACKENZIE SMITH

- Saw action in her first collegiate game after suffering a season-ending injury last season.
- Recorded her first-ever points as a Monarch draining a triple against USC Upstate.
- Scored the game-tying two points in the Monarchs overtime loss to Marshall on Feb. 6.

#0 VANESSA BLAGMON

5-8 | REDSHIRT JUNIOR | GUARD | ATLANTA, GA. | USF | NORCROSS

*2020-21 OPT-OUT

SINGLE GAME CAREER HIGHS

PTS: 11, Mount St. Mary's - 12/21/19

RBS: 3, Richmond - 12/19/19

AST: 1, 2x, last vs. Mount St. Mary's - 12/21/19

STL: 11, Mount St. Mary's - 12/21/19

BLK: --

MIN: 19, Mount St. Mary's - 12/21/19 FG: 4, Mount St. Mary's - 12/21/19 FGA: 8, Mount St. Mary's - 12/21/19 3FG: 1, Mount St. Mary's - 12/21/19 3FGA: 4, Mount St. Mary's - 12/21/19 FT: 2, Mount St. Mary's - 12/21/19 FTA: 2, Mount St. Mary's - 12/21/19



			Total		3-Point		F-Throws Rebounds										Scorii	ng		
Season	gp-gs	min/avg	fg-fga	pct	fg-fga	pct	ft-fta	pct	off	def	tot	avg	pf	fo	ast	to	blk	stl	pts	avg
2019-20	3-0	35/11.7	6-13	.462	1-5	.200	2-6	.333	0	5	5	1.7	0	0	2	1	0	0	15	5.0
TOTAL	3-0	35/11.7	6-13	.462	1-5	.200	2-6	.333	0	5	5	1.7	0	0	2	1	0	0	15	5.0

#1 MARIAH ADAMS

6-0 | JUNIOR | GUARD | LITTLE ROCK, ARK. | ESTEM

SINGLE GAME CAREER HIGHS

PTS: 24, Charlotte 2/13/21 2020-21: 24, Charlotte 2/13/21 RBS: 9, Charlotte 2/13/21 2020-21: 9, Charlotte 2/13/21 AST: 7, 3x, last vs. UAB - 2/20/21 2020-21: 7, 3x, last vs. UAB - 2/20/21 STL: 4, 3x last vs. FIU - 1/2/21

2020-21: 4, FIU - 1/2/21

2020-21: 4, FIO - 1/2/21
BLK: 3, Norfolk State - 11/9/18
2020-21: 2, Charlotte 2/13/21
MIN: 47, Charlotte 2/10/21
2020-21: 47, Charlotte 2/10/21
FG: 10, Charlotte 2/13/21
2020-21: 10, Charlotte 2/13/21
FGA: 16, Charlotte 2/10/21
2020-21: 16, Charlotte 2/10/21
3FG: 4, Charlotte 2/13/21
2020-21: 4, Charlotte 2/13/21
3FGA: 9, Saint Mary's - 12/22/18
2020-21: 5, Charlotte 2/10/21

FT: 6, WM - 12/5/19

2020-21: 5, UAB - 2/20/21

FTA: 6, 4x last vs. UAB - 2/20/21 2020-21: 6, 2x, last vs. UAB - 2/20/21



GAME-BY-GAME STATISTICS

				Total		3-Pointers Free throws														
Opponent	Date	gs	min	fg-fga	pct	3fg-fga	pct	ft-fta	pct	off	def	tot	avg	pf	а	t/o	blk	stl	pts	avg
at George Washington	11/28/20	*	25	0-7	.000	0-2	.000	0-0	.000	0	2	2	2.0	1	0	2	1	1	0	0.0
WILLIAM & MARY	12/3/20	*	27	1-2	.500	0-0	.000	1-2	.500	- 1	0	1	1.5	3	4	0	0	3	3	1.5
VCU	12/6/20	*	37	2-4	.500	1-2	.500	3-6	.500	0	1	1	1.3	1	5	4	0	2	8	3.7
USC UPSTATE	12/13/20	*	31	4-8	.500	0-3	.000	0-0	.000	0	1	1	1.3	2	3	0	1	3	8	4.8
FIU	01/01/21	*	22	1-3	.333	1-1	1.000	2-2	1.000	2	1	3	1.6	4	4	3	0	0	5	4.8
FIU	01/02/21	*	36	2-8	.250	0-2	.000	2-2	1.000	- 1	2	3	1.8	4	7	4	1	4	6	5.0
at Fla. Atlantic	01/08/21	*	28	2-8	.250	1-2	.500	0-0	.000	- 1	5	6	2.4	0	2	5	1	1	5	5.0
at Fla. Atlantic	01/09/21	*	28	2-7	.286	0-1	.000	1-2	.500	- 1	3	4	2.6	3	3	3	0	2	5	5.0
RICE	01/15/21	*	38	3-8	.375	1-1	1.000	0-0	.000	- 1	4	5	2.9	4	6	0	0	1	7	5.2
RICE	01/16/21	*	33	3-4	.750	0-1	.000	0-0	.000	0	0	0	2.6	4	4	3	0	1	6	5.3
at Marshall	2/5/21	*	32	4-7	.571	0-0	.000	1-2	.500	2	3	5	2.8	3	7	1	0	2	9	5.6
at Marshall	2/6/21	*	29	3-12	.250	0-1	.000	0-0	.000	- 1	7	8	3.3	5	3	1	1	0	6	5.7
CHARLOTTE	02/10/21	*	47	5-16	.313	3-5	.600	3-4	.750	1	1	2	3.2	4	5	3	0	2	16	6.5
at Charlotte	02/13/21	*	39	10-14	.714	4-4	1.000	0-0	.000	5	4	9	3.6	4	3	0	2	0	24	7.7
UAB	2/19/21	*	36	3-9	.333	1-1	1.000	0-0	.000	4	2	6	3.7	1	2	1	0	1	7	7.7
UAB	02/20/21	*	33	5-9	.556	0-0	.000	5-6	.833	2	4	6	3.9	2	7	1	1	2	15	8.1
at Middle Tenn.	02/26/21	*	24	3-5	.600	0-1	.000	2-4	.500	- 1	3	4	3.9	3	4	2	0	1	8	8.1
at Middle Tenn.	02/27/21	*	38	7-14	.500	1-3	.333	1-1	1.000	2	4	6	4.0	4	4	3	0	0	16	8.6
WKU	03/04/21	*	34	1-8	.125	0-1	.000	0-0	.000	0	3	3	3.9	1	4	6	0	0	2	8.2
WKU	03/05/21	*	33	0-5	.000	0-3	.000	1-2	.500	1	4	5	4.0	4	4	3	0	0	1	7.9
Totals		20	650	61-158	.386	13-34	.382	22-33	.667	26	54	80	4.0	57	81	45	8	26	157	7.9

Games played: 20 Minutes/game: 32.5 Points/game: 7.9 FG Pct: 38.6 3FG Pct: 38.2 FT Pct: 66.7 Rebounds/game: 4.0 Assists/game: 4.1 Turnovers/game: 2.3 Assist/turnover ratio: 1.8 Steals/game: 1.3 Blocks/game: 0.4

			Total		3-Point		F-Throw	s	Rebounds									Scori	ng	
Season	gp-gs	min/avg	fg-fga	pct	fg-fga	pct	ft-fta	pct	off	def	tot	avg	pf	fo	ast	to	blk	stl	pts	avg
2018-19	32-4	739/23.1	52-168	.310	22-90	.244	29-39	.744	19	74	93	2.9	71	1	60	43	7	24	155	4.8
2019-20	28-2	655/23.4	62-156	.397	13-50	.260	29-39	.744	28	71	99	3.5	52	0	62	52	7	28	166	5.9
2020-21	20-20	650/32.5	61-158	.386	13-34	.382	22-33	.667	26	54	80	4.0	57	1	81	45	8	26	157	7.9
TOTAL	80-26	2044/25.6	175-482	.363	48-174	.276	80-111	.721	73	199	272	3.4	180	2	203	140	22	78	478	6.0

#2 LANAY WHEATON

5-7 | FRESHMAN | GUARD | HOPE, ARK. | HOLMES (TX)

OVERVIEW

PREP: Named District MVP and First Team All-District.. Averaged 15 points, 5 rebounds and 4 assists per game in 2019.. Also named Class 6A First Team All-District in 2019.

PERSONAL: Daughter of Iziar and Phelencia Wheaton.. Has one older brother, Dramone.. Chose ODU because it felt like family and could learn a lot from the coaching staff.. Likes to read poems, make Tik Toks, joke around with friends and eating.. Studying leadership.



GAME-BY-GAME STATISTICS

SINGLE GAME HIGHS

PTS: 11, Marshall - 2/5/21 2020-21: 11, Marshall - 2/5/21 RBS: 5, Marshall - 2/6/21 2020-21: 5, Marshall - 2/6/21 AST: 2, GW - 11/28/20 2020-21: 2, GW - 11/28/20 STL: 2, Rice - 1/16/21 2020-21: 2, Rice - 1/16/21

BLK: n/a **2020-21**: n/a

MIN: 22, Marshall - 2/6/21 2020-21: 22, Marshall - 2/6/21 FG: 4, 3x, last vs. Charlotte 2/13/21 2020-21: 4, 3x, last vs. Charlotte 2/13/21 FGA: 9, Marshall - 2/6/21

2020-21: 9, Marshall - 2/6/21

3FG: n/a **2020-21:** n/a

3FGA: 2, Marshall - 2/6/21 **2020-21:** 2, Marshall - 2/6/21 **FT:** 5, Marshall - 2/6/21 **2020-21:** 5, Marshall - 2/6/21 **FTA:** 6, Marshall - 2/6/21 **2020-21:** 6, Marshall - 2/6/21

HONORS:

- 2/8 C-USA Freshman of the Week

				Total		3-Point	ers	Free throws			Rebou	nds	- 1							
Opponent	Date	gs	min	fg-fga	pct	3fg-fga	pct	ft-fta	pct	off	def	tot	avg	pf	а	t/o	blk	stl	pts	avg
at George Washington	11/28/20		16	2-6	.333	0-1	.000	0-0	.000	1	1	2	2.0	4	2	2	0	1	4	4.0
WILLIAM & MARY	12/3/20		16	4-6	.667	0-0	.000	1-2	.500	0	1	1	1.5	1	0	0	0	0	9	6.5
VCU	12/6/20		4	1-3	.333	0-1	.000	0-0	.000	0	0	0	1.0	0	0	- 1	0	1	2	5.0
USC UPSTATE	12/13/20		14	1-2	.500	0-1	.000	0-0	.000	0	1	1	1.0	1	0	0	0	1	2	4.3
FIU	01/01/21		dnp	-	-	-	-	-	-	-	-	-	-	-	-	-	-	-	-	-
FIU	01/02/21		8	2-4	.500	0-0	.000	0-0	.000	0	2	2	1.2	0	0	0	0	0	4	4.2
at Fla. Atlantic	01/08/21		3	1-2	.500	0-0	.000	0-0	.000	0	0	0	1.0	0	0	0	0	1	2	3.8
at Fla. Atlantic	01/09/21		1	0-0	.000	0-0	.000	0-0	.000	0	0	0	0.9	0	0	- 1	0	0	0	3.3
RICE	01/15/21		11	2-3	.667	0-1	.000	0-0	.000	1	0	1	0.9	0	0	1	0	2	4	3.4
RICE	01/16/21		dnp	-	-	-	-	-	-	-	-	-	-	-	-	-	-	-	-	-
at Marshall	2/5/21		17	4-6	.667	0-0	.000	3-3	1.000	2	0	2	1.0	1	1	- 1	0	1	11	4.2
at Marshall	2/6/21		22	1-9	.111	0-2	.000	5-8	.625	3	2	5	1.4	5	1	2	0	0	7	4.5
CHARLOTTE	02/10/21		18	2-8	.250	0-1	.000	0-0	.000	0	2	2	1.5	2	1	0	0	0	4	4.5
at Charlotte	02/13/21		21	4-8	.500	0-0	.000	2-3	.667	0	0	0	1.3	1	0	2	0	1	10	4.9
UAB	2/19/21		4	1-2	.500	0-0	.000	0-0	.000	0	0	0	1.2	0	0	0	0	0	2	4.7
UAB	02/20/21		9	1-3	.333	0-0	.000	0-0	.000	0	2	2	1.3	2	0	0	0	0	2	4.5
at Middle Tenn.	02/26/21		1	0-1	.000	0-0	.000	0-0	.000	0	0	0	1.2	0	0	- 1	0	0	0	4.2
at Middle Tenn.	02/27/21		3	0-2	.000	0-0	.000	0-0	.000	1	0	1	1.2	0	0	0	0	0	0	3.9
WKU	03/04/21		4	0-2	.000	0-0	.000	0-0	.000	0	0	0	1.1	0	0	0	0	0	0	3.7
WKU	03/05/21		1	0-0	.000	0-0	.000	0-0	.000	0	0	0	1.1	1	0	-1	0	0	0	3.5
Totals	Ţ	0	173	26-67	.388	0-7	.000	11-16	.688	8	11	19	1.1	18	5	12	0	8	63	3.5

Games played: 18 Minutes/game: 9.6 Points/game: 3.5 FG Pct: 38.8 3FG Pct: 0.0 FT Pct: 68.8 Rebounds/game: 1.1 Assists/game: 0.3 Turnovers/game: 0.7 Assist/turnover ratio: 0.4 Steals/game: 0.4

			Total		3-Point	:	F-Throw	s	Rebounds									Scori	ng	
Season	gp-gs	min/avg	fg-fga	pct	fg-fga	pct	ft-fta	pct	off	def	tot	avg	pf	fo	ast	to	blk	stl	pts	avg
2020-21	18-0	173/9.6	26-67	.388	0-7	.000	11-16	.688	8	11	19	1.1	18	1	5	12	0	8	63	3.5
TOTAL	18-0	173/9.6	26-67	.388	0-7	.000	11-16	.688	8	11	19	1.1	18	1	5	12	0	8	63	3.5

#3 AJAH WAYNE

5-10 | JUNIOR | GUARD/FORWARD | BIRMINGHAM, ALA. | RAMSAY

SINGLE GAME CAREER HIGHS

PTS: 35, Auburn - 11/14/19 2020-21: 23, FAU - 1/8/21 RBS: 16, Cincinnati - 11/12/18

2020-21: 15, 2x, last vs. MTSU - 2/27/21 AST: 7, Florida Atlantic - 1/10/19 2020-21: 4, 3x, last vs. WKU - 3/4/21 STL: 6, Jacksonville - 11/24/18

2020-21: 4, Rice - 1/16/21

BLK: 2, 5x last vs. Southern Miss - 1/30/20

2020-21: n/a

MIN: 40, 2x last vs. Villanova - 3/22/19

2020-21: 39, MTSU - 2/26/21 **FG:** 14, Auburn - 11/14/19 **2020-21:** 9, FAU - 1/8/21

FGA: 20, 2x, last vs. FAU - 1/8/21

2020-21: 20, FAU - 1/8/21 3FG: 6, Auburn - 11/14/19 2020-21: 2, FAU - 1/8/21 3FGA: 9, Marshall - 3/2/19 2020-21: 5, GW - 11/28/20 FT: 14, Cincinnati - 11/12/18 2020-21: 10, WM - 12/3/20 FTA: 20, Cincinnati - 11/12/18 2020-21: 15, WM - 12/3/20

HONORS:


- 1/11 C-USA Player of the Week

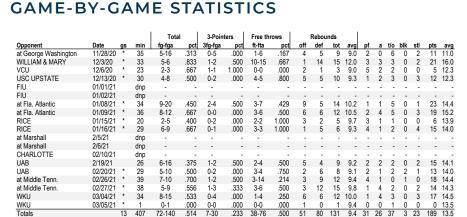
- 2020 C-USA Second Team

- 3x C-USA Player of the Week in 19-20

- 2019 C-USA All-Freshman Team - 2019 C-USA All-Defensive Team

- 3x C-USA Freshman of the Week in 18-19





Games played: 14 Minutes/game: 29.1 Points/game: 13.5 FG Pct: 51.4 3FG Pct: 23.3 FT Pct: 50.0 Rebounds/game: 9.4 Assists/game: 1.9 Turnovers/game: 2.6 Assist/turnover ratio: 0.7 Steals/game: 1.6 Blocks/game: 0.2

		- 1	Total		3-Point		F-Throw	s		Rebo	unds								Scori	ng
Season	gp-gs	min/avg	fg-fga	pct	fg-fga	pct	ft-fta	pct	off	def	tot	avg	pf	fo	ast	to	blk	stl	pts	avg
2018-19	31-30	899/29.0	125-349	.358	18-74	.243	101-154	.656	82	163	245	7.9	81	2	65	59	10	53	369	11.9
2019-20	27-27	723/26.8	110-287	.383	15-70	.214	55-91	.604	57	128	185	6.9	52	1	33	54	5	30	290	10.7
2020-21	14-13	407/29.1	72-140	.514	7-30	.233	38-76	.500	51	80	131	9.4	31	1	26	37	3	23	189	13.5
TOTAL	72-70	2029/28.2	307-776	.396	40-174	.230	194-321	.604	190	371	561	7.8	164	4	124	150	18	106	848	11.8

#4 AZIAH HUDSON

5-6 | JUNIOR | GUARD | BALDWIN, N.Y. | BALDWIN

SINGLE GAME CAREER HIGHS

PTS: 23, 2x, last vs. Marshall - 2/6/21

2020-21: 23, Marshall - 2/6/21

RBS: 4, 3x, last vs. Charlotte 2/13/21 **2020-21:** 4, 2x, last vs. Charlotte 2/13/21

AST: 3, 5x last vs. FIU - 1/1/21 **2020-21:** 3, FIU - 1/1/21 **STL:** 4, Florida Atlantic - 2/26/20

2020-21: 3, FIU - 1/2/21

BLK: 2, 2x, last vs. FAU - 1/8/21

2020-21: 2, FAU - 1/8/21 MIN: 46, Charlotte 2/10/21 2020-21: 46, Charlotte 2/10/21 FG: 7, LA Tech - 2/1/20 2020-21: 6, FUL - 1/1/21

2020-21: 6, FIU - 1/1/21 FGA: 16, FIU - 1/1/21 2020-21: 16, FIU - 1/1/21 3FG: 4, Marshall - 2/6/21 2020-21: 4, Marshall - 2/6/21 3FGA: 14, Marshall - 3/2/19 2020-21: 9, WKU - 3/5/21 FT: 7, Campbell - 11/6/18 2020-21: 5, Charlotte 2/10/21 FTA: 7, Campbell - 11/6/18 2020-21: 5, Charlotte 2/10/21

HONORS:

- 2020 C-USA Co-Sixth Player of the Year



GAME-BY-GAME STATISTICS

				Tota	1	3-Poin	ters	Free th	rows		Rebou	nds								
Opponent	Date	gs	min	fg-fga	pct	3fg-fga	pct	ft-fta	pct	off	def	tot	avg	pf	а	t/o	blk	stl	pts	avg
at George Washington	11/28/20		24	2-6	.333	0-4	.000	0-0	.000	1	1	2	2.0	1	1	4	0	1	4	4.0
WILLIAM & MARY	12/3/20		21	2-5	.400	0-1	.000	0-0	.000	1	1	2	2.0	0	1	1	0	1	4	4.0
VCU	12/6/20		31	2-6	.333	0-4	.000	2-2	1.000	1	2	3	2.3	1	3	- 1	0	1	6	4.7
USC UPSTATE	12/13/20		dnp	-	-	-	-	-	-	-	-	-	-	-	-	-	-	-	-	-
FIU	01/01/21	*	35	6-16	.375	3-8	.375	1-1	1.000	2	0	2	2.3	3	3	1	1	0	16	7.5
FIU	01/02/21	*	29	5-12	.417	2-6	.333	3-3	1.000	0	1	1	2.0	5	1	0	0	3	15	9.0
at Fla. Atlantic	01/08/21		25	5-7	.714	3-5	.600	0-0	.000	2	0	2	2.0	1	2	1	2	1	13	9.7
at Fla. Atlantic	01/09/21		25	4-7	.571	4-7	.571	0-0	.000	1	3	4	2.3	3	0	1	0	0	12	10.0
RICE	01/15/21		24	1-4	.250	1-3	.333	0-2	.000	0	1	1	2.1	2	1	0	0	2	3	9.1
RICE	01/16/21		22	0-4	.000	0-3	.000	0-0	.000	0	0	0	1.9	0	1	0	0	1	0	8.1
at Marshall	2/5/21	*	31	4-4	1.000	3-3	1.000	2-4	.500	0	0	0	1.7	1	0	1	0	0	13	8.6
at Marshall	2/6/21	*	39	8-13	.615	4-6	.667	3-3	1.000	1	2	3	1.8	4	1	2	0	1	23	9.9
CHARLOTTE	02/10/21	*	46	7-12	.583	2-6	.333	5-5	1.000	1	1	2	1.8	2	2	0	0	1	21	10.8
at Charlotte	02/13/21	*	33	3-6	.500	1-3	.333	2-2	1.000	0	4	4	2.0	3	0	1	0	1	9	10.7
UAB	2/19/21	*	29	0-4	.000	0-3	.000	0-0	.000	0	0	0	1.9	2	0	0	0	0	0	9.9
UAB	02/20/21		22	2-9	.222	0-2	.000	0-0	.000	0	0	0	1.7	0	0	0	0	0	4	9.5
at Middle Tenn.	02/26/21		25	4-8	.500	2-6	.333	1-2	.500	0	1	1	1.7	1	0	0	0	0	11	9.6
at Middle Tenn.	02/27/21		28	3-9	.333	1-6	.167	0-0	.000	1	1	2	1.7	4	1	1	0	0	7	9.5
WKU	03/04/21		17	1-5	.200	0-3	.000	1-2	.500	2	1	3	1.8	0	0	1	0	0	3	9.1
WKU	03/05/21		38	2-12	.167	2-9	.222	3-4	.750	1	1	2	1.8	1	1	0	0	0	9	9.1
Totals		7	544	61-149	.409	28-88	.318	23-30	.767	14	20	34	1.8	34	18	15	3	13	173	9.1

Games played: 19 Minutes/game: 28.6 Points/game: 9.1 FG Pct: 40.9 3FG Pct: 31.8 Rebounds/game: 1.8 Assists/game: 0.9 Turnovers/game: 0.8 Assist/turnover ratio: 1.2 Steals/game: 0.7

			Total		3-Point	:	F-Throw	s		Rebo	unds								Scori	ng
Season	gp-gs	min/avg	fg-fga	pct	fg-fga	pct	ft-fta	pct	off	def	tot	avg	pf	fo	ast	to	blk	stl	pts	avg
2018-19	32-12	818/25.6	87-249	.349	55-181	.304	41-59	.695	6	29	35	1.1	46	0	21	36	5	24	270	8.4
2019-20	30-2	647/21.6	66-183	.361	48-141	.340	16-18	.889	7	22	29	1.0	37	0	24	12	1	13	196	6.5
2020-21	19-7	544/28.6	61-149	.409	28-88	.318	23-30	.767	14	20	34	1.8	34	1	18	15	3	13	173	9.1
TOTAL	81-21	2009/24.8	214-581	.368	131-410	.320	80-107	.748	27	71	98	1.2	117	1	63	63	9	50	639	7.9

#5 VICTORIA MORRIS

5-8 | SENIOR | GUARD | CINCINNATI, OHIO | NORTH COLLEGE HILL

SINGLE GAME CAREER HIGHS

PTS: 31, VCU - 12/6/20 2020-21: 31, VCU - 12/6/20 RBS: 8, Marshall - 2/22/20 2020-21: 7, Charlotte - 2/10/21 AST: 7, Charlotte - 2/10/21 2020-21: 7, Charlotte - 2/10/21

STL: 4, UAB - 2/20/21 **2020-21:** 4, UAB - 2/20/21

BLK: 1, 7x last vs. VCU - 12/6/20

2020-21: 1, VCU - 12/6/20 MIN: 42, Charlotte 2/13/21 2020-21: 42, Charlotte 2/13/21 FG: 11, 2x, last vs. UAB - 2/19/21 2020-21: 11, UAB - 2/19/21

FGA: 26, 2x, last vs. UAB - 2/19/21 2020-21: 26, 2x, last vs. UAB - 2/19/21

3FG: 8, Virginia - 11/24/19 **2020-21:** 7, VCU - 12/6/20 **3FGA:** 18, Virginia - 11/24/19 **2020-21:** 14, VCU - 12/6/20

FT: 7, FIU - 1/1/21 2020-21: 7, FIU - 1/1/21 FTA: 8, FIU - 1/1/21 2020-21: 8, FIU - 1/1/21

HONORS:

- 2021 C-USA Second Team
- 2019 C-USA Second Team
- 2018 C-USA All-Freshman Team



GAME-BY-GAME STATISTICS

				Total	- 1	3-Point	ers	Free th	rows		Rebou	nds								
Opponent	Date	gs	min	fg-fga	pct	3fg-fga	pct	ft-fta	pct	off	def	tot	avg	pf	а	t/o	blk	stl	pts	avg
at George Washington	11/28/20	*	30	3-8	.375	2-5	.400	0-0	.000	0	2	2	2.0	2	1	4	0	0	8	8.0
WILLIAM & MARY	12/3/20	*	27	6-11	.545	0-1	.000	2-2	1.000	0	3	3	2.5	1	2	3	0	0	14	11.0
VCU	12/6/20	*	41	10-21	.476	7-14	.500	4-6	.667	1	3	4	3.0	2	3	3	1	1	31	17.7
USC UPSTATE	12/13/20	*	28	7-15	.467	4-9	.444	1-1	1.000	0	2	2	2.8	1	3	2	0	0	19	18.0
FIU	01/01/21	*	35	6-14	.429	2-6	.333	7-8	.875	1	4	5	3.2	2	6	1	0	1	21	18.6
FIU	01/02/21	*	40	5-14	.357	4-8	.500	6-7	.857	2	2	4	3.3	2	4	2	0	0	20	18.8
at Fla. Atlantic	01/08/21	*	37	4-12	.333	4-8	.500	4-6	.667	0	4	4	3.4	1	3	0	0	1	16	18.4
at Fla. Atlantic	01/09/21	*	32	2-9	.222	0-3	.000	5-7	.714	0	5	5	3.6	3	3	2	0	3	9	17.3
RICE	01/15/21	*	35	4-13	.308	1-6	.167	3-5	.600	1	0	1	3.3	2	3	1	0	0	12	16.7
RICE	01/16/21	*	32	3-18	.167	0-6	.000	2-2	1.000	4	0	4	3.4	3	3	2	0	0	8	15.8
at Marshall	2/5/21	*	39	7-12	.583	2-5	.400	5-5	1.000	0	4	4	3.5	0	- 1	2	0	2	21	16.3
at Marshall	2/6/21	*	27	2-6	.333	1-4	.250	1-2	.500	0	3	3	3.4	5	2	3	0	2	6	15.4
CHARLOTTE	02/10/21	*	39	5-26	.192	2-8	.250	3-3	1.000	6	1	7	3.7	5	7	3	0	0	15	15.4
at Charlotte	02/13/21	*	42	5-21	.238	2-8	.250	2-5	.400	0	1	1	3.5	3	2	4	0	1	14	15.3
UAB	2/19/21	*	36	11-26	.423	3-8	.375	1-2	.500	0	2	2	3.4	1	1	1	0	0	26	16.0
UAB	02/20/21	*	33	5-16	.313	3-4	.750	2-2	1.000	2	1	3	3.4	1	2	1	0	4	15	15.9
at Middle Tenn.	02/26/21	*	35	3-12	.250	1-6	.167	0-0	.000	2	4	6	3.5	0	5	4	0	0	7	15.4
at Middle Tenn.	02/27/21	*	38	6-16	.375	3-6	.500	2-4	.500	1	4	5	3.6	2	1	0	0	1	17	15.5
WKU	03/04/21	*	37	6-17	.353	3-12	.250	2-3	.667	0	4	4	3.6	1	2	2	0	0	17	15.6
WKU	03/05/21	*	39	8-19	.421	4-11	.364	0-0	.000	2	3	5	3.7	1	3	2	0	2	20	15.8
Totals		20	702	108-306	.353	48-138	.348	52-70	.743	22	52	74	3.7	38	57	42	1	18	316	15.8

Games played: 20 Minutes/game: 35.1 Points/game: 15.8 FG Pct: 35.3 3FG Pct: 34.8 FT Pct: 74.3 Rebounds/game: 3.7 Assists/game: 2.9 Turnovers/game: 2.1 Assist/turnover ratio: 1.4 Steals/game: 0.9 Blocks/game: 0.1

			Total		3-Point		F-Throw	s		Rebo	ounds								Scori	ing
Season	gp-gs	min/avg	fg-fga	pct	fg-fga	pct	ft-fta	pct	off	def	tot	avg	pf	fo	ast	to	blk	stl	pts	avg
2017-18	31-30	1017/32.8	115-353	.326	79-249	.317	31-40	.775	19	54	73	2.4	64	1	42	36	4	17	340	11.0
2018-19	24-21	609/25.4	104-297	.350	60-174	.345	40-61	.656	8	47	55	2.3	48	1	32	35	2	16	308	12.8
2019-20	30-29	822/27.4	120-330	.364	83-207	.401	31-48	.646	3	93	96	3.2	45	0	44	38	0	16	354	11.8
2020-21	20-20	702/35.1	108-306	.353	48-138	.348	52-70	.743	22	52	74	3.7	38	2	57	42	1	18	316	15.8
TOTAL	105-100	3150/30.0	447-1286	.348	270-768	.352	154-219	.703	52	246	298	2.8	195	4	175	151	7	67	1318	12.6

#11 ASH'A THOMPSON

5-10 | FRESHMAN | GUARD | DESOTO, TEXAS | DESOTO

OVERVIEW

PREP: Helped lead her high school to a state championship game appearance.. Was a member of the Lady Drive EYBL team.

PERSONAL: Daughter of Jeff and Tamara Thompson.. Has two siblings, one brother, Jalon and one sister, Ayanna.. Enjoys skateboarding, eating and being in the weight room.. Chose ODU for its family base team and diversity.. Majoring in dental hygiene.



SINGLE GAME HIGHS

PTS: 7, Charlotte 2/13/21 **2020-21:** 7, Charlotte 2/13/21

RBS: 7, WM - 12/3/20 **2020-21:** 7, WM - 12/3/20

AST: 1, 3x, last vs. UAB - 2/19/21 **2020-21:** 1, 3x, last vs. UAB - 2/19/21

STL: 1, Marshall - 2/5/21 2020-21: 1, Marshall - 2/5/21 BLK: 1, 2x, last vs. UAB - 2/19/21

2020-21: 1, 2x, last vs. UAB - 2/19/21 2020-21: 1, 2x, last vs. UAB - 2/19/21 MIN: 18, Marshall - 2/5/21

2020-21: 18, Marshall - 2/5/21 FG: 2, Charlotte - 2/10/21 2020-21: 2, Charlotte - 2/10/21 FGA: 7, Marshall - 2/5/21 2020-21: 7, Marshall - 2/5/21 3FG: 1, 3x, last vs. UAB - 2/20/21 2020-21: 1, 3x, last vs. UAB - 2/20/21

3FGA: 4, Upstate - 12/13/20 **2020-21:** 4, Upstate - 12/13/20 **FT:** 2, 2x, last vs. MTSU - 2/26/21 **2020-21:** 2, last vs. MTSU - 2/26/21 **FTA:** 2, 4x, last vs. Marshall - 2/6/21 **2020-21:** 2, 4x last vs. Marshall - 2/6/21

GAME-BY-GAME STATISTICS

			Total		3-Point	ers	Free th	rows		Rebou	nds								
Opponent	Date gs	min	fg-fga	pct	3fg-fga	pct	ft-fta	pct	off	def	tot	avg	pf	а	t/o	blk	stl	pts	avg
WILLIAM & MARY	12/3/20	9	0-2	.000	0-1	.000	1-2	.500	2	5	7	7.0	0	0	2	1	0	1	1.0
VCU	12/6/20	dnp	-		-	-	-	-	-		-	-	-	-	-	-	-	-	-
USC UPSTATE	12/13/20	16	1-5	.200	0-4	.000	2-2	1.000	0	3	3	5.0	2	0	0	0	0	4	2.5
FIU	01/01/21	dnp	-		-	-	-	-	-	-	-	-	-	-	-	-	-	-	-
FIU	01/02/21	7	0-1	.000	0-1	.000	0-0	.000	0	2	2	4.0	0	0	0	0	0	0	1.7
at Fla. Atlantic	01/08/21	3	0-0	.000	0-0	.000	0-0	.000	0	0	0	3.0	0	0	0	0	0	0	1.3
RICE	01/15/21	dnp	-	-	-	-	-	-	-	-	-	-	-	-	-	-	-	-	
RICE	01/16/21	3	0-1	.000	0-0	.000	0-0	.000	0	0	0	2.4	0	0	0	0	0	0	1.0
at Marshall	2/5/21	18	1-7	.143	1-3	.333	0-2	.000	0	2	2	2.3	0	1	0	0	1	3	1.3
at Marshall	2/6/21	13	0-3	.000	0-1	.000	1-2	.500	1	0	1	2.1	2	0	0	0	0	1	1.3
CHARLOTTE	02/10/21	9	2-5	.400	1-3	.333	0-0	.000	2	2	4	2.4	5	1	0	0	0	5	1.8
at Charlotte	02/13/21	14	3-4	.750	1-2	.500	0-0	.000	0	0	0	2.1	1	0	1	0	0	7	2.3
UAB	2/19/21	10	0-1	.000	0-1	.000	0-0	.000	0	1	1	2.0	2	1	1	1	0	0	2.1
UAB	02/20/21	13	1-4	.250	1-3	.333	0-0	.000	0	2	2	2.0	0	0	- 1	0	0	3	2.2
at Middle Tenn.	02/26/21	4	0-0	.000	0-0	.000	2-2	1.000	0	3	3	2.1	0	0	1	0	0	2	2.2
at Middle Tenn.	02/27/21	7	0-1	.000	0-0	.000	0-0	.000	1	1	2	2.1	2	0	1	0	0	0	2.0
WKU	03/04/21	5	0-0	.000	0-0	.000	0-0	.000	0	3	3	2.1	0	0	1	0	0	0	1.9
WKU	03/05/21	10	1-4	.250	0-1	.000	0-0	.000	1	0	1	2.1	0	0	0	0	0	2	1.9
Totals	0	141	9-38	.237	4-20	.200	6-10	.600	7	24	31	2.1	14	3	8	2	1	28	1.9

Games played: 15 Minutes/game: 9.4 Points/game: 1.9 FG Pct: 23.7 3FG Pct: 20.0 FT Pct: 60.0 Rebounds/game: 2.1 Assists/game: 0.2 Assist/turnovers/game: 0.5 Assist/turnover ratio: 0.4 Steals/game: 0.1 Blocks/game: 0.1

			Total		3-Point		F-Throw	s		Rebo	unds								Scori	ng
Season	gp-gs	min/avg	fg-fga	pct	fg-fga	pct	ft-fta	pct	off	def	tot	avg	pf	fo	ast	to	blk	stl	pts	avg
2020-21	15-0	141/9.4	9-38	.237	4-20	.200	6-10	.600	7	24	31	2.1	14	1	3	8	2	1	28	1.9
TOTAL	15-0	141/9.4	9-38	.237	4-20	.200	6-10	.600	7	24	31	2.1	14	1	3	8	2	1	28	1.9

#12 AMAYA REGISTER

5-4 | JUNIOR | GUARD | CONYERS, GA. | WESLEYAN

SINGLE GAME CAREER HIGHS

PTS: 16, Winthrop - 11/20/19 **RBS:** 4, LA Tech - 2/1/20

AST: 3, 2x last vs. Florida Atlantic - 1/25/20

STL: 2, 4x last vs. Marshall - 1/18/20

BLK: --

MIN: 26, LA Tech - 2/1/20 FG: 6, Winthrop - 11/20/19 FGA: 10, Winthrop - 11/20/19 3FG: 4, Winthrop - 11/20/19 3FGA: 8, Winthrop - 11/20/19 FT: 5, 2x last vs. FIU - 1/23/20 FTA:6, 2x last vs. FIU - 1/23/20



			Total		3-Point		F-Throw	s		Rebo	unds								Scori	ng
Season	gp-gs	min/avg	fg-fga	pct	fg-fga	pct	ft-fta	pct	off	def	tot	avg	pf	fo	ast	to	blk	stl	pts	avg
2019-20	21-5	327/15.6	28-72	.389	17-46	.370	26-31	.839	8	14	22	1.0	29	0	20	31	0	13	99	4.7
TOTAL	21-5	327/15.6	28-72	.389	17-46	.370	26-31	.839	8	14	22	1.0	29	0	20	31	0	13	99	4.7

#14 DEJAH CARTER

6-3 | SENIOR | FORWARD | CHESTERFIELD, VA. | COSBY

Immens 14

SINGLE GAME CAREER HIGHS

PTS: 20, Tennessee Tech - 11/25/18 2020-21: 17, Marshall - 2/6/21 RBS: 11, Marshall - 2/6/21 2020-21: 11, Marshall - 2/6/21 AST: 2, 2x, last vs. FIU - 1/2/21 2020-21: 2, 2x last vs. FIU - 1/2/21 STL: 3, 2x last vs. Longwood - 3/4/19

2020-21: 2, FIU - 1/2/21 **BLK:** 4, Rice - 1/28/18

2020-21: 2, 3x last vs. FIU - 1/2/21

MIN: 38, Marshall - 2/6/21 2020-21: 38, Marshall - 2/6/21 FG: 8, 2x last vs. Longwood - 3/4/19 2020-21: 7, Marshall - 2/6/21

2020-21: 9, 2x, last vs. Marshall - 2/6/21

3FG: 1, Marshall - 3/2/19

FGA: 10, Longwood - 3/4/19

2020-21: n/a

3FGA: 1, 4x last vs. FIU - 1/1/21

2020-21: 1, FIU - 1/1/21 FT: 6, Southern Miss - 1/19/19 2020-21: 5, VCU - 12/6/20 FTA: 8, Southern Miss - 1/19/19

2020-21: 7, 2x, last vs.Marshall - 2/6/21

GAME-BY-GAME STATISTICS

				Total		3-Point	ers	Free th	rows		Rebou	nds								
Opponent	Date	gs	min	fg-fga	pct	3fg-fga	pct	ft-fta	pct	off	def	tot	avg	pf	а	t/o	blk	stl	pts	avg
at George Washington	11/28/20		8	0-1	.000	0-0	.000	0-0	.000	0	1	1	1.0	1	0	0	0	0	0	0.0
WILLIAM & MARY	12/3/20		8	0-1	.000	0-0	.000	2-2	1.000	0	0	0	0.5	5	0	0	2	0	2	1.0
VCU	12/6/20		35	2-4	.500	0-0	.000	5-7	.714	4	4	8	3.0	2	2	2	0	0	9	3.7
USC UPSTATE	12/13/20		22	4-6	.667	0-0	.000	0-1	.000	2	5	7	4.0	2	0	0	2	0	8	4.8
FIU	01/01/21		27	3-5	.600	0-1	.000	1-2	.500	3	5	8	4.8	3	0	2	0	0	7	5.2
FIU	01/02/21		25	3-7	.429	0-0	.000	0-0	.000	2	1	3	4.5	2	2	0	2	2	6	5.3
at Fla. Atlantic	01/08/21		6	1-3	.333	0-0	.000	0-0	.000	1	0	1	4.0	1	0	0	0	0	2	4.9
at Fla. Atlantic	01/09/21		3	0-0	.000	0-0	.000	0-0	.000	0	0	0	3.5	0	0	1	0	0	0	4.3
RICE	01/15/21		8	1-3	.333	0-0	.000	0-0	.000	0	0	0	3.1	0	1	0	0	0	2	4.0
RICE	01/16/21		9	0-3	.000	0-0	.000	0-0	.000	0	2	2	3.0	2	0	0	0	0	0	3.6
at Marshall	2/5/21	*	28	2-9	.222	0-0	.000	1-2	.500	0	6	6	3.3	4	0	2	1	1	5	3.7
at Marshall	2/6/21	*	38	7-9	.778	0-0	.000	3-7	.429	4	7	11	3.9	4	0	7	0	0	17	4.8
CHARLOTTE	02/10/21		dnp	-	-	-	-	-	-	-	-	-	-	-	-	-	-	-	-	-
UAB	2/19/21		dnp			-	-	-	-			-	-	-	-	-	-		-	-
Totals		2	217	23-51	.451	0-1	.000	12-21	.571	16	31	47	3.9	26	5	14	7	3	58	4.8

Games played: 12 Minutes/game: 18.1 Points/game: 4.8 FG Pct: 45.1 3FG Pct: 0.0 FT Pct: 57.1 Rebounds/game: 3.9 Assists/game: 0.4 Turnovers/game: 1.2 Assist/turnover ratio: 0.4 Steals/game: 0.3

			Total		3-Point		F-Throw	s		Rebo	ounds								Scori	ng
Season	gp-gs	min/avg	fg-fga	pct	fg-fga	pct	ft-fta	pct	off	def	tot	avg	pf	fo	ast	to	blk	stl	pts	avg
2017-18	29-0	256/8.8	12-30	.400	0-0	.000	10-18	.556	17	31	48	1.7	47	1	0	19	8	5	34	1.2
2018-19	31-28	480/15.5	70-112	.625	1-2	.500	19-27	.704	65	69	134	4.3	66	2	6	31	23	15	160	5.2
2019-20	30-0	208/6.9	18-35	.514	0-1	.000	4-6	.667	19	36	55	1.8	41	0	3	18	13	4	40	1.3
2020-21	12-2	217/18.1	23-51	.451	0-1	.000	12-21	.571	16	31	47	3.9	26	1	5	14	7	3	58	4.8
TOTAL	102-30	1161/11.4	123-228	.539	1-4	.250	45-72	.625	117	167	284	2.8	180	4	14	82	51	27	292	2.9

#20 MAGGIE ROBINSON

6-0 | REDSHIRT SENIOR | FORWARD | MOBILE, ALA. SHELTON STATE CC | W.P. DAVISON

SINGLE GAME CAREER HIGHS

PTS: 19, Rice - 1/16/21 2020-21: 19, Rice - 1/16/21 RBS: 11, Cincinnati - 11/12/18 2020-21: 9, 3x, last vs. WKU - 3/5/21

AST: 4, Charlotte - 2/23/19

2020-21: 3, 2x, last vs. WKU - 3/5/21

STL: 4, Charlotte 2/13/21 2020-21: 4, Charlotte 2/13/21 BLK: 3, UAB - 2/19/21 2020-21: 3, UAB - 2/19/21 MIN: 41, Marshall - 2/6/21 2020-21: 41, Marshall - 2/6/21 FG: 8, Marshall - 2/5/21 2020-21: 8, Marshall - 2/5/21

FGA: 15, Charlotte - 2/16/19

2020-21: 14, 2x, last vs. MTSU - 2/26/21

3FG: 4, Charlotte - 2/16/19

2020-21: 3, 2x, last vs.MTSU - 2/26/21

3FGA: 13, Charlotte - 2/16/19 **2020-21:** 7, MTSU - 2/26/21 **FT:** 5, William & Mary - 12/8/18 **2020-21:** 3, UAB - 2/19/21 **FTA:** 8, William & Mary - 12/8/18 **2020-21:** 4, UAB - 2/19/21



GAME-BY-GAME STATISTICS

				Tota	al	3-Poin	ters	Free th	rows		Rebou	nds								
Opponent	Date	gs	min	fg-fga	pct	3fg-fga	pct	ft-fta	pct	off	def	tot	avg	pf	а	t/o	blk	stl	pts	avg
at George Washington	11/28/20	*	20	0-4	.000	0-0	.000	0-0	.000	0	5	5	5.0	2	0	2	0	1	0	0.0
WILLIAM & MARY	12/3/20	*	24	0-5	.000	0-0	.000	0-2	.000	3	2	5	5.0	0	0	1	0	0	0	0.0
VCU	12/6/20	*	13	2-3	.667	0-0	.000	1-1	1.000	0	0	0	3.3	0	0	0	0	0	5	1.7
USC UPSTATE	12/13/20	*	12	3-5	.600	0-0	.000	0-0	.000	2	1	3	3.3	5	0	0	0	0	6	2.8
FIU	01/01/21	*	21	4-6	.667	1-2	.500	0-0	.000	1	1	2	3.0	2	2	1	0	0	9	4.0
FIU	01/02/21	*	19	2-2	1.000	0-0	.000	0-0	.000	2	2	4	3.2	1	- 1	1	1	0	4	4.0
at Fla. Atlantic	01/08/21	*	23	0-2	.000	0-0	.000	0-0	.000	2	2	4	3.3	2	2	0	0	1	0	3.4
at Fla. Atlantic	01/09/21	*	23	5-6	.833	1-1	1.000	2-2	1.000	1	1	2	3.1	2	0	1	0	3	13	4.6
RICE	01/15/21	*	23	3-7	.429	2-5	.400	2-3	.667	1	2	3	3.1	2	- 1	0	0	0	10	5.2
RICE	01/16/21	*	31	7-13	.538	3-5	.600	2-3	.667	3	5	8	3.6	5	0	1	0	0	19	6.6
at Marshall	2/5/21	*	33	8-14	.571	2-5	.400	0-0	.000	0	4	4	3.6	1	- 1	1	1	0	18	7.6
at Marshall	2/6/21	*	41	3-9	.333	0-2	.000	0-0	.000	2	6	8	4.0	4	- 1	1	2	0	6	7.5
CHARLOTTE	02/10/21	*	35	4-11	.364	0-2	.000	2-2	1.000	4	4	8	4.3	5	- 1	0	1	0	10	7.7
at Charlotte	02/13/21	*	37	3-8	.375	1-5	.200	0-0	.000	1	6	7	4.5	3	- 1	2	0	4	7	7.6
UAB	2/19/21	*	37	1-5	.200	0-2	.000	3-4	.750	4	5	9	4.8	0	0	1	3	2	5	7.5
UAB	02/20/21	*	29	2-6	.333	0-3	.000	2-2	1.000	3	6	9	5.1	2	- 1	1	0	0	6	7.4
at Middle Tenn.	02/26/21	*	37	5-14	.357	3-7	.429	1-1	1.000	4	1	5	5.1	3	0	2	0	0	14	7.8
at Middle Tenn.	02/27/21	*	35	4-8	.500	2-5	.400	0-0	.000	2	3	5	5.1	1	3	1	0	1	10	7.9
WKU	03/04/21	*	35	4-7	.571	0-2	.000	0-0	.000	3	4	7	5.2	4	- 1	1	0	1	8	7.9
WKU	03/05/21	*	39	4-9	.444	1-2	.500	0-0	.000	5	4	9	5.4	2	3	3	1	1	9	8.0
Totals		20	567	64-144	.444	16-48	.333	15-20	.750	43	64	107	5.4	46	18	20	9	14	159	8.0

Games played: 20 Minutes/game: 28.4 Points/game: 8.0 FG Pct: 44.4 3FG Pct: 33.3 FT Pct: 75.0 Rebounds/game: 5.4 Assists/game: 0.9 Turnovers/game: 1.0 Assist/turnover ratio: 0.9 Steals/game: 0.7 Blocks/game: 0.5

			Total		3-Point		F-Throw	s		Rebo	ounds								Scori	ng
Season	gp-gs	min/avg	fg-fga	pct	fg-fga	pct	ft-fta	pct	off	def	tot	avg	pf	fo	ast	to	blk	stl	pts	avg
2018-19	32-31	791/24.7	77-230	.335	40-149	.268	32-46	.696	48	84	132	4.1	71	0	31	41	6	18	226	7.1
2020-21	20-20	567/28.4	64-144	.444	16-48	.333	15-20	.750	43	64	107	5.4	46	3	18	20	9	14	159	8.0
TOTAL	52-51	1358/26.1	141-374	.377	56-197	.284	47-66	.712	91	148	239	4.6	117	3	49	61	15	32	385	7.4

#23 AMARI YOUNG

5-11 | JUNIOR | FORWARD | NORTH AUGUSTA, S.C. | NORTH AUGUSTA

SINGLE GAME CAREER HIGHS

PTS: 24, Charlotte - 2/10/21 2020-21: 24, Charlotte - 2/10/21 RBS: 24, 2x, last vs. WKU - 3/5/21 2020-21: 24, 2x, last vs. WKU - 3/5/21 AST: 4, 3x, last vs. MTSU - 2/26/21 2020-21: 4, 3x, last vs. MTSU - 2/26/21 STL: 5, 4x last vs. GW - 11/28/20

2020-21: 5, GW - 11/28/20 **BLK:** 4, WM - 12/5/19

2020-21: 2, 4x, last vs. Charlotte - 2/10/21

MIN: 47, Charlotte - 2/10/21 2020-21: 47, Charlotte - 2/10/21

FG: 10, 3x last vs. Charlotte - 2/10/21

2020-21: 10, 2x, last vs. Charlotte - 2/10/21

FGA: 19, 2x, last vs. Rice - 1/15/21 **2020-21:** 19, 2x, last vs. Rice - 1/15/21

3FG: 1, 7x last vs. Rice - 3/7/20

2020-21: n/a

3FGA: 2, 6x last vs. Rice - 3/7/20

2020-21: 1, GW - 11/28/20 **FT:** 10, Campbell - 11/8/19

2020-21: 5, 2x, last vs. FAU - 1/9/21

FTA: 12, Campbell - 11/8/19

2020-21: 9, 3x, last vs. WKU - 3/5/21

HONORS:

- 2021 C-USA Second Team
- 2021 C-USA All-Defensive Team
- 2020 C-USA Second Team
- 2020 C-USA All-Defensive Team



GAME-BY-GAME STATISTICS

				Total	- 1	3-Point	ers	Free th	rows		Rebou	ınds	- 1							
Opponent	Date	gs	min	fg-fga	pct	3fg-fga	pct	ft-fta	pct	off	def	tot	avg	pf	а	t/o	blk	stl	pts	avg
at George Washington	11/28/20	*	36	3-8	.375	0-1	.000	4-6	.667	5	6	11	11.0	0	1	0	0	5	10	10.0
WILLIAM & MARY	12/3/20	*	25	6-13	.462	0-0	.000	4-5	.800	1	7	8	9.5	4	1	4	0	2	16	13.0
VCU	12/6/20	*	36	5-12	.417	0-0	.000	5-9	.556	3	8	11	10.0	5	1	2	0	4	15	13.7
USC UPSTATE	12/13/20	*	29	5-11	.455	0-0	.000	1-4	.250	3	7	10	10.0	0	4	1	1	4	11	13.0
FIU	01/01/21	*	36	9-13	.692	0-0	.000	3-8	.375	2	5	7	9.4	2	4	3	2	0	21	14.6
FIU	01/02/21	*	29	10-19	.526	0-0	.000	3-4	.750	2	13	15	10.3	2	3	2	2	0	23	16.0
at Fla. Atlantic	01/08/21	*	32	4-12	.333	0-0	.000	0-0	.000	2	5	7	9.9	2	1	0	0	1	8	14.9
at Fla. Atlantic	01/09/21	*	32	6-15	.400	0-0	.000	5-9	.556	3	5	8	9.6	4	1	7	2	2	17	15.1
RICE	01/15/21	*	38	9-19	.474	0-0	.000	1-3	.333	2	5	7	9.3	4	1	2	1	1	19	15.6
RICE	01/16/21	*	34	5-13	.385	0-0	.000	1-4	.250	2	7	9	9.3	3	0	3	1	2	11	15.1
at Marshall	2/5/21		dnp	-	-	-	-	-	-	-	-	-	-	-	-		-	-	-	-
at Marshall	2/6/21		dnp	-		-	-	-	-	-	-	-	-	-	-		-	-	-	
CHARLOTTE	02/10/21	*	47	10-17	.588	0-0	.000	4-8	.500	5	19	24	10.6	3	0	1	2	3	24	15.9
at Charlotte	02/13/21	*	39	4-9	.444	0-0	.000	1-2	.500	- 1	13	14	10.9	4	2	5	1	2	9	15.3
UAB	2/19/21	*	22	2-10	.200	0-0	.000	2-2	1.000	4	2	6	10.5	4	0	3	0	1	6	14.6
UAB	02/20/21	*	32	6-14	.429	0-0	.000	0-2	.000	5	9	14	10.8	3	1	0	1	2	12	14.4
at Middle Tenn.	02/26/21	*	35	6-10	.600	0-0	.000	2-3	.667	5	8	13	10.9	1	4	3	1	1	14	14.4
at Middle Tenn.	02/27/21	*	13	2-5	.400	0-0	.000	2-2	1.000	2	5	7	10.7	5	2	3	1	1	6	13.9
WKU	03/04/21	*	34	4-11	.364	0-0	.000	0-2	.000	4	6	10	10.6	2	1	2	2	1	8	13.5
WKU	03/05/21	*	39	7-14	.500	0-0	.000	2-9	.222	9	15	24	11.4	3	3	5	3	2	16	13.7
Totals		18	588	103-225	.458	0-1	.000	40-82	.488	60	145	205	11.4	51	30	46	20	34	246	13.7

Games played: 18 Minutes/game: 32.7 Points/game: 13.7 FG Pct: 45.8 3FG Pct: 0.0 FT Pct: 48.8 Rebounds/game: 11.4 Assists/game: 1.7 Turnovers/game: 2.6 Assist/turnover ratio: 0.7 Steals/game: 1.9 Blocks/game: 1.1

			Total		3-Point		F-Throw	rs		Rebo	unds								Scori	ng
Season	gp-gs	min/avg	fg-fga	pct	fg-fga	pct	ft-fta	pct	off	def	tot	avg	pf	fo	ast	to	blk	stl	pts	avg
2018-19	32-3	726/22.7	104-215	.484	6-16	.375	52-102	.510	82	127	209	6.5	82	0	27	45	14	50	266	8.3
2019-20	30-30	859/28.6	129-289	.446	1-19	.053	60-121	.496	88	157	245	8.2	70	1	32	71	24	63	319	10.6
2020-21	18-18	588/32.7	103-225	.458	0-1	.000	40-82	.488	60	145	205	11.4	51	2	30	46	20	34	246	13.7
TOTAL	80-51	2173/27.2	336-729	.461	7-36	.194	152-305	.498	230	429	659	8.2	203	3	89	162	58	147	831	10.4

#24 MACKENZIE SMITH

5-8 | REDSHIRT FRESHMAN | GUARD | SYRACUSE, N.Y. | WEST GENESEE

SINGLE GAME HIGHS

PTS: 6, FIU - 1/1/21 2020-21: FIU - 1/1/21 RBS: 4, FIU - 1/1/21 2020-21: 4, FIU - 1/1/21

AST: 5, 2x, last vs. FAU - 1/9/21 **2020-21:** 5, 2x, last vs. FAU - 1/9/21

STL: 2, GW - 11/28/20 2020-21: 2, GW - 11/28/20 BLK: 1, FIU - 1/1/21 2020-21: 1, FIU - 1/1/21 MIN: 24, FIU - 1/1/21 2020-21: 24, FIU - 1/1/21 FG: 3, FIU - 1/1/21 2020-21: 3, FIU - 1/1/21 FGA: 9, FIU - 1/1/21 2020-21: 9, FIU - 1/1/21

3FG: 1, 2x, last vs. Rice 1/15/21 **2020-21:** 1, 2x, last vs. Rice 1/15/21

3FGA: 4, FIU - 1/1/21 **2020-21:** 4, FIU - 1/1/21

FT: n/a 2020-21: n/a FTA: n/a 2020-21: n/a



GAME-BY-GAME STATISTICS

				Tota	ıl	3-Poin	iters	Free th	rows		Rebou	nds	- 1							
Opponent	Date	gs	min	fg-fga	pct	3fg-fga	pct	ft-fta	pct	off	def	tot	avg	pf	а	t/o	blk	stl	pts	avg
at George Washington	11/28/20		6	0-1	.000	0-1	.000	0-0	.000	0	1	1	1.0	0	0	0	0	2	0	0.0
WILLIAM & MARY	12/3/20		10	0-0	.000	0-0	.000	0-0	.000	0	2	2	1.5	0	2	1	0	0	0	0.0
VCU	12/6/20		5	0-1	.000	0-1	.000	0-0	.000	0	0	0	1.0	0	0	0	0	0	0	0.0
USC UPSTATE	12/13/20		18	1-3	.333	1-2	.500	0-0	.000	2	0	2	1.3	1	5	2	0	1	3	0.8
FIU	01/01/21		24	3-9	.333	0-4	.000	0-0	.000	1	3	4	1.8	0	2	1	- 1	1	6	1.8
FIU	01/02/21		7	1-2	.500	0-1	.000	0-0	.000	0	2	2	1.8	0	1	0	0	0	2	1.8
at Fla. Atlantic	01/08/21		9	1-1	1.000	0-0	.000	0-0	.000	0	0	0	1.6	0	3	0	0	0	2	1.9
at Fla. Atlantic	01/09/21		20	1-4	.250	0-1	.000	0-0	.000	0	2	2	1.6	2	5	2	0	1	2	1.9
RICE	01/15/21		3	1-2	.500	1-1	1.000	0-0	.000	0	0	0	1.4	1	0	0	0	0	3	2.0
RICE	01/16/21		7	0-2	.000	0-2	.000	0-0	.000	1	0	1	1.4	0	0	0	0	0	0	1.8
at Marshall	2/5/21		2	0-1	.000	0-0	.000	0-0	.000	1	0	- 1	1.4	0	0	0	0	0	0	1.6
at Marshall	2/6/21		16	1-4	.250	0-2	.000	0-0	.000	0	1	- 1	1.3	0	2	0	0	0	2	1.7
CHARLOTTE	02/10/21		dnp	-	-	-	-	-	-			-	-	-	-	-	-	-		
UAB	2/19/21		dnp	-	-	-	-	-	-	-	-	-	-	-	-	-	-	-	-	-
Totals		0	127	9-30	.300	2-15	.133	0-0	.000	5	11	16	1.3	4	20	6	1	5	20	1.7

Games played: 12 Minutes/game: 10.6 Points/game: 1.7 FG Pct: 30.0 3FG Pct: 13.3 Rebounds/game: 1.3 Assists/game: 1.7 Turnovers/game: 0.5 Assist/turnover ratio: 3.3 Steals/game: 0.4 Blocks/game: 0.1

			Total		3-Point	:	F-Throw	/S		Rebo	unds								Scori	ng
Season	gp-gs	min/avg	fg-fga	pct	fg-fga	pct	ft-fta	pct	off	def	tot	avg	pf	fo	ast	to	blk	stl	pts	avg
2020-21	12-0	127/10.6	9-30	.300	2-15	.133	0-0	.000	5	11	16	1.3	4	0	20	6	1	5	20	1.7
TOTAL	12-0	127/10.6	9-30	.300	2-15	.133	0-0	.000	5	11	16	1.3	4	0	20	6	1	5	20	1.7

#25 SKYLAH TRAVIS

6-3 | FRESHMAN | CENTER | WELDON, N.C. | WELDON

OVERVIEW

PREP: In 2019, led her team to the North Carolina Girls Basketball State Tournament, where she averaged 17 points, 10 rebounds, 4 steals and 3 blocks.

PERSONAL: Daughter of James Travis.. Has one brother, Jordan and one sister, Shaquille.. Chose ODU because it felt like home, felt like family and it was close to home.. Studying criminal justice.



#31 MARIE REICHERT

6-2 | SOPHOMORE | FORWARD | KASSEL, GERMANY. ALBERT-SCHWEITZER-SCHULE

*2020-21 OPT-OUT



SINGLE GAME CAREER HIGHS

PTS: 12, 3x last vs. UAB - 3/5/20

RBS: 8, UMES - 12/8/19

AST: 1, 9x last vs. Marshall - 2/22/20 **STL:** 3, 2x last vs. UAB - 3/5/20 **BLK:** 5, Campbell - 11/8/19

MIN: 35, UAB - 3/5/20 FG: 6, LA Tech - 2/1/20

FGA: 7, 3x last vs. Rice - 3/7/20

3FG: 2, Rice - 2/13/20 **3FGA:** 4, Rice - 2/13/20 **FT:** 4, UMES - 12/8/19 **FTA:** 7, Winthrop - 11/20/19

			Total		3-Point		F-Throw	s		Rebo	unds								Scori	ng
Season	gp-gs	min/avg	fg-fga	pct	fg-fga	pct	ft-fta	pct	off	def	tot	avg	pf	fo	ast	to	blk	stl	pts	avg
2019-20	30-0	547/18.2	57-116	.491	5-20	.250	24-45	.533	61	50	111	3.7	73	1	9	31	39	18	143	4.8
TOTAL	30-0	547/18.2	57-116	.491	5-20	.250	24-45	.533	61	50	111	3.7	73	1	9	31	39	18	143	4.8

2020-21 OVERALL SEASON STATS

Old Dominion Women's Basketball OLD DOMINION Combined Team Statistics (as of Mar 05, 2021) All games

RECORD:	OVERALL	HOME	AWAY	NEUTRAL
ALL GAMES	10-10	6-6	4-4	0-0
CONFERENCE	7-9	3-6	4-3	0-0
NON-CONFERENCE	3-1	3-0	0-1	0-0

					Total		3-Poir	nt	F-Thro	W		Rebou	ınds									
##	Player	gp-gs	min	avg	fg-fga	fg%	3fg-fga	3fg%	ft-fta	ft%	off	def	tot	avg	pf	dq	а	to	blk	stl	pts	avg
05	Victoria Morris	20-20	702	35.1	108-306	.353	48-138	.348	52-70	.743	22	52	74	3.7	38	2	57	42	1	18	316	15.8
23	Amari Young	18-18	588	32.7	103-225	.458	0-1	.000	40-82	.488	60	145	205	11.4	51	2	30	46	20	34	246	13.7
03	Ajah Wayne	14-13	407	29.1	72-140	.514	7-30	.233	38-76	.500	51	80	131	9.4	31	1	26	37	3	23	189	13.5
04	Aziah Hudson	19-7	544	28.6	61-149	.409	28-88	.318	23-30	.767	14	20	34	1.8	34	1	18	15	3	13	173	9.1
20	Maggie Robinson	20-20	567	28.4	64-144	.444	16-48	.333	15-20	.750	43	64	107	5.4	46	3	18	20	9	14	159	8.0
01	Mariah Adams	20-20	650	32.5	61-158	.386	13-34	.382	22-33	.667	26	54	80	4.0	57	1	81	45	8	26	157	7.9
14	Dejah Carter	12-2	217	18.1	23-51	.451	0-1	.000	12-21	.571	16	31	47	3.9	26	1	5	14	7	3	58	4.8
02	Lanay Wheaton	18-0	173	9.6	26-67	.388	0-7	.000	11-16	.688	8	11	19	1.1	18	1	5	12	0	8	63	3.5
11	Ash'a Thompson	15-0	141	9.4	9-38	.237	4-20	.200	6-10	.600	7	24	31	2.1	14	1	3	8	2	1	28	1.9
24	Mackenzie Smith	12-0	127	10.6	9-30	.300	2-15	.133	0-0	.000	5	11	16	1.3	4	0	20	6	1	5	20	1.7
	Team										33	34	67					13				
	Total	20	4116		536-1308	.410	118-382	.309	219-358	.612	285	526	811	40.5	319	13	263	258	54	145	1409	70.4
	Opponents	20	4125		505-1230	.411	103-346	.298	241-322	.748	240	548	788	39.4	347	-	275	306	67	118	1354	67.7

TEAM STATISTICS	ODU	OPP
SCORING	1409	1354
Points per game	70.4	67.7
Scoring margin	+2.8	-
FIELD GOALS-ATT	536-1308	505-1230
Field goal pct	.410	.411
3 POINT FG-ATT	118-382	103-346
3-point FG pct	.309	.298
3-pt FG made per game	5.9	5.2
FREE THROWS-ATT	219-358	241-322
Free throw pct	.612	.748
F-Throws made per game	11.0	12.1
REBOUNDS	811	788
Rebounds per game	40.5	39.4
Rebounding margin	+1.2	-
ASSISTS	263	275
Assists per game	13.2	13.8
TURNOVERŠ	258	306
Turnovers per game	12.9	15.3
Turnover margin	+2.4	-
Assist/turnover ratio	1.0	0.9
STEALS	145	118
Steals per game	7.3	5.9
BLOCKS	54	67
Blocks per game	2.7	3.4
ATTENDANCE	3000	3457
Home games-Avg/Game	12-250	8-432
Neutral site-Avg/Game	-	0-0
Neutral site-Avg/Game	-	0-0

Score by Periods	1st	2nd	3rd	4th	OT	OT2	Totals
OLD DOMINION	374	308	355	324	43	5	1409
Opponents	323	325	338	306	50	12	1354

	Date	Opponent		Score	Att.
	11/28/20	at George Washington	L	37-55	0
	12/3/20	WILLIAM & MARY	W	70-47	250
	12/6/20	VCU	Wot	81-76	250
	12/13/20	USC UPSTATE	W	73-39	250
*	01/01/21	FIU	L	85-92	250
*	01/02/21	FIU	L	80-81	250
*	01/08/21	at Fla. Atlantic	W	71-56	177
*	01/09/21	at Fla. Atlantic	W	77-72	180
*	01/15/21	RICE	L	66-77	250
*	01/16/21	RICE	L	59-67	250
*	2/5/21	at Marshall	W	80-70	381
*	2/6/21	at Marshall	Lot	68-73	410
*	02/10/21	CHARLOTTE	Lo2	95-102	250
*	02/13/21	at Charlotte	Lot	80-87	0
*	2/19/21	UAB	L	61-74	250
*	02/20/21	UAB	W	70-47	250
*	02/26/21	at Middle Tenn.	W	74-57	1159
*	02/27/21	at Middle Tenn.	L	70-74	1150
*	03/04/21	WKU	W	55-53	250
*	03/05/21	WKU	W	57-55	250

^{* =} Conference game

2020-21 C-USA ONLY STATS

Old Dominion Women's Basketball OLD DOMINION Combined Team Statistics (as of Mar 05, 2021) Conference games only

RECORD:	OVERALL	HOME	AWAY	NEUTRAL
ALL GAMES	7-9	3-6	4-3	0-0
CONFERENCE	7-9	3-6	4-3	0-0
NON-CONFERENCE	0-0	0-0	0-0	0-0

					Total		3-Poir	nt	F-Thro	w		Rebou	ınds									
##	Player	gp-gs	min	avg	fg-fga	fg%	3fg-fga	3fg%	ft-fta	ft%	off	def	tot	avg	pf	dq	а	to	blk	stl	pts	avg
05	Victoria Morris	16-16	576	36.0	82-251	.327	35-109	.321	45-61	.738	21	42	63	3.9	32	2	48	30	0	17	244	15.3
03	Ajah Wayne	10-9	286	28.6	56-107	.523	5-20	.250	23-50	.460	39	55	94	9.4	20	0	19	23	3	16	140	14.0
23	Amari Young	14-14	462	33.0	84-181	.464	0-0	.000	26-58	.448	48	117	165	11.8	42	1	23	39	19	19	194	13.9
04	Aziah Hudson	16-7	468	29.3	55-132	.417	28-79	.354	21-28	.750	11	16	27	1.7	32	1	13	9	3	10	159	9.9
20	Maggie Robinson	16-16	498	31.1	59-127	.465	16-48	.333	14-17	.824	38	56	94	5.9	39	2	18	17	9	13	148	9.3
01	Mariah Adams	16-16	530	33.1	54-137	.394	12-27	.444	18-25	.720	25	50	75	4.7	50	1	69	39	6	17	138	8.6
14	Dejah Carter	8-2	144	18.0	17-39	.436	0-1	.000	5-11	.455	10	21	31	3.9	16	0	3	12	3	3	39	4.9
02	Lanay Wheaton	14-0	123	8.8	18-50	.360	0-4	.000	10-14	.714	7	8	15	1.1	12	1	3	9	0	5	46	3.3
24	Mackenzie Smith	8-0	88	11.0	8-25	.320	1-11	.091	0-0	.000	3	8	11	1.4	3	0	13	3	1	2	17	2.1
11	Ash'a Thompson	13-0	116	8.9	8-31	.258	4-15	.267	3-6	.500	5	16	21	1.6	12	1	3	6	1	1	23	1.8
	Team										30	25	55					9				
	Total	16	3291		441-1080	.408	101-314	.322	165-270	.611	237	414	651	40.7	258	9	212	196	45	103	1148	71.8
	Opponents	16	3300		425-999	.425	91-287	.317	196-269	.729	198	445	643	40.2	272	-	228	238	52	91	1137	71.1

TEAM STATISTICS	ODU	OPP
SCORING	1148	1137
Points per game	71.8	71.1
Scoring margin	+0.7	-
FIELD GOALS-ATT	441-1080	425-999
Field goal pct	.408	.425
3 POINT FG-ATT	101-314	91-287
3-point FG pct	.322	.317
3-pt FG made per game	6.3	5.7
FREE THROWS-ATT	165-270	196-269
Free throw pct	.611	.729
F-Throws made per game	10.3	12.3
REBOUNDS	651	643
Rebounds per game	40.7	40.2
Rebounding margin	+0.5	-
ASSISTS	212	228
Assists per game	13.3	14.3
TURNOVERS	196	238
Turnovers per game	12.3	14.9
Turnover margin	+2.6	-
Assist/turnover ratio	1.1	1.0
STEALS	103	91
Steals per game	6.4	5.7
BLOCKS	45	52
Blocks per game	2.8	3.3
ATTENDANCE	2250	3457
Home games-Avg/Game	9-250	7-494
Neutral site-Avg/Game	-	0-0

Score by Periods	ist	zna	3ra	4tn	UI	UIZ	lotais
OLD DOMINION	309	242	305	257	30	5	1148
Opponents	260	284	282	257	42	12	1137

	Date	Opponent		Score	Att.
_					
*	01/01/21	FIU	L	85-92	250
*	01/02/21	FIU	L	80-81	250
*	01/08/21	at Fla. Atlantic	W	71-56	177
*	01/09/21	at Fla. Atlantic	W	77-72	180
*	01/15/21	RICE	L	66-77	250
*	01/16/21	RICE	L	59-67	250
*	2/5/21	at Marshall	W	80-70	381
*	2/6/21	at Marshall	Lot	68-73	410
*	02/10/21	CHARLOTTE	Lo2	95-102	250
*	02/13/21	at Charlotte	Lot	80-87	0
*	2/19/21	UAB	L	61-74	250
*	02/20/21	UAB	W	70-47	250
*	02/26/21	at Middle Tenn.	W	74-57	1159
*	02/27/21	at Middle Tenn.	L	70-74	1150
*	03/04/21	WKU	W	55-53	250
*	03/05/21	WKU	W	57-55	250

^{* =} Conference game

GAME ONE



Old Dominion at George Washington

62.59

5-17 1-5 2-2 6-15 0-1 4-4 29.4%

M FG% 21-58 36.2% 11.1%

3PT% FT%

				FG	3P	FT	Re	eboι	ınds	Fo	uls	ТР		то	СТ	Blo	cks	. ,	Shooti	ng By P	eriod
NO.	Name		Min	M-A	M-A	M-A	OR	DR	тот	PF	FD	IP	AS	10	SI	BS	ВА	+/-	1st FG%	5-18	27.8%
20	Maggie Robinson	F	19:34	0-4	0-0	0-0	0	5	5	2	1	0	0	2	1	0	1	-1	3PT%	0-3	0.0%
23	Amari Young	F	36:06	3-8	0-1	4-6	5	6	11	0	4	10	1	0	5	0	0	-20	FT%	2-2	100%
1	Mariah Adams	G	25:02	0-7	0-2	0-0	0	2	2	1	0	0	0	2	1	1	2	-18	2 nd FG%	0-13	0.0%
3	Ajah Wayne	G	34:57	5-16	0-5	1-6	4	5	9	2	5	11	0	6	2	0	2	-13	3PT%	0-7	0.0%
5	Victoria Morris	G	29:29	3-8	2-5	0-0	0	2	2	2	1	8	1	4	0	0	0	-20	FT%	1-2	509
14	Dejah Carter		08:00	0-1	0-0	0-0	0	1	-1	1	0	0	0	0	0	0	0	-9	3rd FG%	4-15	26.79
4	Aziah Hudson		24:06	2-6	0-4	0-0	1	1	2	1	0	4	1	4	1	0	0	-1	3PT%	0-6	0.09
2	Lanay Wheaton		17:06	2-6	0-1	0-0	1	1	2	4	1	4	2	2	1	0	0	0	FT%	1-4	25%
24	Mackenzie Smith		05:40	0-1	0-1	0-0	0	1	1	0	0	0	0	0	2	0	0	-8	4th FG%	6-11	54.59
Tear	n						1	2	3			0		2					3PT%	2-3	66.7%
Tota	ls			15-57	2-19	5-12	12	26	38	13	12	37	5	22	13	1	5	-18	FT%	1-4	25%
						•							T	echr	nical	Fou	ls::N	ONE	GM FG%	15-57	26.3%
																			3PT%	2-19	10.5%
																			FT%	5-12	41.7%
200re	ne Washington - 55		Por	ord: 24	n														Dead	Ball Reb	ounds: 6

																					0 12
Georg	e Washington - 55		Red	ord: 2-0)															Dead	Ball Rebou
				FG	3P	FT	Re	bou	ınds	Fo	uls	тп	AS	то	ст	Blo	cks	+/-		Shooti	ng By Per
NO.	Name		Min	M-A	M-A	M-A	OR	DR	TOT	PF	FD	11	АЗ	10	31	BS	BA	+/-	1 st	FG%	5-8
23	Faith Blethen	T	27:42	2-7	1-4	0-0	1	6	7	4	0	5	1	4	2	2	0	7		3PT%	0-0
30	Neila Luma	F	33:21	8-13	0-0	2-2	1	4	5	3	2	18	2	1	1	0	0	15		FT%	6-6
0	Jasmine Whitney	G	37:59	1-8	0-0	4-4	1	7	8	0	6	6	4	3	5	1	0	19	2 nd	FG%	5-18
22	Maddie Loder	G	26:33	2-10	0-2	2-2	0	2	2	1	2	6	3	2	1	0	1	14		3PT%	0-3
32	Essence Brown	G	21:05	1-3	0-0	0-0	0	2	2	3	0	2	2	2	0	0	0	6		FT%	0-0
31	Mayowa Taiwo		16:09	0-2	0-0	4-4	2	5	7	0	2	4	0	2	3	0	0	14	3rd	FG%	5-17
3	Aurea Gingras		19:40	2-6	0-2	0-0	1	0	1	0	1	4	1	1	1	0	0	11	ľ	3PT%	1-5
1	Ali Brigham		17:31	5-9	0-1	0-0	5	1	6	1	0	10	0	2	0	2	0	4		FT%	2-2
Tear	n						0	4	4			0		1					4th	FG%	6-15
Tota	ls			21-58	1-9	12-12	11	31	42	12	13	55	13	18	13	5	1	18	ľ	3PT%	0-1
													Te	echn	ical	Fou	ls::N	ONE		FT%	4-4

	ODU	GW	
Biggest lead	0 (1 st 10:00)	22 (4 th 2:20)	
Best Scoring Run	6(4 th 7:00)	14(3 rd 8:19)	
Lead Changes	-	Ó	
Times Tied)	
Time with Lead	00:00	38:44	

Points from	ODU	GW		Perio	d b	y Pe	riod	Sco	ring
Turnovers	12	8	ľ		1st	2nd	3rd	4th	TOT
Paint	16	28					٠	,	37
Second Chance	5	10	ĺ	ODU	12	1	9	15	37
Fast Breaks	4	8	1	GW	16	10	12	16	
Bench	8	18	Ι.	5	10	10	2	9	33

GAME TWO

Official Basketball Box Score -- Game Totals -- Final Statistics William & Mary vs OLD DOMINION 12/3/20 6:32 pm at Chartway Arena

William & Mary 47 • 0-1

			Total	3-Ptr		Rel	ooun	ds .							
##	Player		FG-FGA	FG-FGA	FT-FTA	Off	Def	Tot	PF	TP	Α	TO	Blk	Stl	Min
21	Eichner, Bailey	f	2-3	0-0	0-2	3	11	14	4	4	3	1	2	1	23
25	Rogers, Gabby	С	3-11	0-1	3-3	1	3	4	2	9	1	0	0	0	25
01	Wagner,Sydney	g	5-14	0-5	4-4	0	2	2	3	14	4	7	0	1	32
11	Pollard, Nyla	g	2-6	0-2	0-0	0	3	3	2	4	0	0	0	1	33
20	Bellamy,Bre	g	2-6	1-1	0-0	0	0	0	5	5	2	1	0	0	16
03	Beckwith, Kayla		0-2	0-0	0-0	0	1	1	0	0	0	1	1	0	11
04	Brown,Lanni		1-6	1-4	0-0	2	0	2	2	3	0	1	0	0	12
05	Gilliam, Chanigwa		0-6	0-2	2-2	1	1	2	2	2	0	4	0	0	27
14	Frisby-Smith,Rebekah		0-5	0-3	0-2	0	2	2	1	0	0	0	0	1	9
15	Krause,Emma		2-5	1-3	1-2	3	0	3	4	6	0	1	0	0	12
	Team					3	3	6							
	Totals		17-64	3-21	10-15	13	26	39	25	47	10	16	3	4	200
1st		1-16 1-7 2-2	25.0% 14.3% 100.0%	3rd: 6-14 2-4 4-4	42.9% 50.0% 100.0%	4th	2-1 0-7 1-4		0.5% 0.0% 5.0%	Game	2: 17- 3-2 10-	21	26.6% 14.3% 66.7%		Deadball ebounds 3

OLD DOMINION 70 • 1-1

			Total	3-Ptr		Reb	ooun	ds							
##	Player		FG-FGA	FG-FGA	FT-FTA	Off	Def	Tot	PF	TP	Α	TO	Blk	Stl	Min
20	Maggie Robinson	f	0-5	0-0	0-2	3	2	5	0	0	0	1	0	0	24
23	Amari Young	f	6-13	0-0	4-5	1	7	8	4	16	1	4	0	2	25
01	Mariah Adams	g	1-2	0-0	1-2	1	0	1	3	3	4	0	0	3	27
03	Ajah Wayne	g	5-6	1-2	10-15	1	14	15	3	21	3	3	0	2	33
05	Victoria Morris	g	6-11	0-1	2-2	0	3	3	1	14	2	3	0	0	27
02	Lanay Wheaton		4-6	0-0	1-2	0	1	1	1	9	0	0	0	0	16
04	Aziah Hudson		2-5	0-1	0-0	1	1	2	0	4	1	1	0	1	21
11	Ash'a Thompson		0-2	0-1	1-2	2	5	7	0	1	0	2	1	0	9
14	Dejah Carter		0-1	0-0	2-2	0	0	0	5	2	0	0	2	0	8
24	Mackenzie Smith		0-0	0-0	0-0	0	2	2	0	0	2	1	0	0	10
	Team					0	1	1							
	Totals		24-51	1-5	21-32	9	36	45	17	70	13	15	3	8	200
1st	- FG %: 11-19 57.9% 3FG %: 0-1 0.0% FT %: 2-3 66.7%	2nd: 2-8 1-3 9-14	25.0% 33.3% 64.3%	3rd: 5-11 0-0 5-10	45.5% 0.0% 50.0%	4th:	6-13 0-1 5-5	. (5.2% 0.0% 0.0%	Game	24- 1- 21-	5 3	47.1% 20.0% 65.6%		Deadball ebounds 3

Officials: Jennifer Rezac, Starr Jefferson, Gerda Gatling Technical fouls: William & Mary-None. OLD DOMINION-TEAM. Attendance: 250

ODU admin. technical foul at start of game (lineup not in book).

Score by periods	1st	2nd	3rd	4th	Total
William & Mary	13	11	18	5	47
OLD DOMINION	24	14	15	17	70

GAME THREE

Official Basketball Box Score -- Game Totals -- Final Statistics VCU vs OLD DOMINION 12/6/20 2:02 PM at Chartway Arena

VCU 76 • 2-3

Plaver														
		FG-FGA	FG-FGA	FT-FTA	Off	Def	Tot	PF	TP	Α	TO	Blk	Stl	Min
Archie,Sydnei	f	8-9	0-0	1-1	2	6	8	2	17	2	6	1	0	33
Bloom,Chloe	С	4-10	0-0	1-1	1	4	5	3	9	1	2	0	0	25
Te-Bisasu,Sarah	g	6-13	4-8	2-2	1	3	4	3	18	4	2	0	2	38
Robinson, Taya	g	4-11	1-5	2-2	0	6	6	5	11	2	1	0	2	30
Hattix-Covington,Mad	g	0-3	0-3	4-4	2	0	2	4	4	1	3	2	1	34
Griffith-Wallace,Jan		0-2	0-1	0-0	0	1	1	0	0	0	1	0	0	12
Petrova,Olga		0-0	0-0	0-0	0	0	0	0	0	0	0	0	0	0+
Reed,Tera		4-11	1-3	6-6	4	0	4	5	15	4	1	1	1	34
Robinson,Samantha		1-4	0-0	0-0	0	1	1	4	2	0	1	0	0	19
Геаm					2	3	5							
Totals		27-63	6-20	16-16	12	24	36	26	76	14	17	4	6	225
FG %: 0-1 0.0%	1-5	15.4% 20.0% 100.0%	3rd: 4-13 2-7 2-2	30.8% 28.6% 100.0%	4th:	3-6	50	0.0%	Game	6-2	20 :	30.0%		Deadball ebounds
I	Robinson, Taya lattix-Covington, Mad artix-Covington, Mad artix-Covington, Mad artix-Covington, Mad artix-Covington, Olga leed, Tera kobinson, Samantha eam otals 65 %: 9-14 64.3% 2nd: 2 65 %: 9-14 0.0%	Robinson, Taya g lattix-Covington, Mad g striffith-Wallace, Jan Petrova, Olga keed, Tera kobinson, Samantha eam Totals 16 %: 9-14 64.3% 2nd: 2-13 16 %: 0-1 0.0% 2nd: 2-13 1-5	Robinson, Taya 9 Jattix-Covington, Mad alattix-Covington, Mad petrova, Olga 9 Petrova, Olga 0-2 Reed, Tera 4-11 Lobinson, Samantha 1-4 Jean 27-63 Fig. 16 - 16 - 16 - 16 - 16 - 16 - 16 - 16	Robinson, Taya 9 4-11 1-5 atattix-Covington, Mad shiffith-Wallace, Jan eterova, Olga 0-2 0-1 eterova, Olga 0-0 0-0 0-0 sobinson, Samantha eam 1-4 0-0 octals 27-63 6-20 6% %: 9-14 64.3% 2nd: 2-13 15.4% 3rd: 4-13 6% %: 9-14 60.0% 2-7 3-7 3rd: 4-13 2-7	Robinson, Taya 9 dattix-Covington, Mad selffith-Wallace, Jan eterova, Olga 4-11 o-0	Robinson, Taya 9 4-11 1-5 2-2 0 dattix-Covington, Mad 9 0-3 0-3 4-4 2 siffith-Wallace, Jan 0-2 0-1 0-0 0 0 eterova, Olga 0-0 0-0 0-0 0-0 0 0 seed, Tera 4-11 1-3 6-6 4 4 0 <	Robinson, Taya 9 4-11 1-5 2-2 0 6 atattix-Covington, Mad 9 0-3 0-3 4-4 2 0 affifth-Wallace, Jan 0-2 0-1 0-0 0	Robinson, Taya 9 4-11 1-5 2-2 0 6 6 dattix-Covington, Mad 9 0-3 0-3 4-4 2 0 2 affifth-Wallace, Jan 0-2 0-1 0-0 1 1 1 3 3 6 4 0 0 0 1 1 2 3 5 5 6 5	Robinson, Taya g 4-11 1-5 2-2 0 6 5 atattix-Covington, Mad g 0-3 0-3 4-4 2 0 2 4 affifth-Wallace, Jan 0-2 0-1 0-0 0 1 1 0 1 1 4 0 0 0 1 1 4 0 0 0 1 1 4 0 0 0 1 1 4 0 0	Robinson, Taya g 4-11 1-5 2-2 0 6 6 5 11 atattix-Covington, Mad g 0-3 0-3 4-4 2 0 2 4 4 affifth-Wallace, Jan 0-2 0-1 0-0 0 1 1 0 1 1 4 2 2 3 5 0 0 0 1 1 4 2 2 3	Robinson, Taya g 4-11 1-5 2-2 0 6 6 5 11 2 atattix-Covington, Mad g 0-3 0-3 4-4 2 0 2 4 4 1 affiffth-Wallace, Jan 0-2 0-1 0-0 0 1 1 0 1 1 4 2 0 0 0	Robinson, Taya g 4-11 1-5 2-2 0 6 6 5 11 2 1 atattix-Covington, Mad g 0-3 0-3 4-4 2 0 2 4 4 1 3 affiffth-Wallace, Jan 0-2 0-1 0-0 1 4 4 2 0 1	Robinson, Taya g 4-11 1-5 2-2 0 6 6 5 11 2 1 0 atattix-Covington, Mad g 0-3 0-3 4-4 2 0 2 4 4 1 3 2 affiffth-Wallace, Jan 0-2 0-1 0-0 0 1 1 0 1 1 4 2	Robinson, Taya g 4-11 1-5 2-2 0 6 5 11 2 1 0 2 atattix-Covington, Mad g 0-3 0-3 4-4 2 0 2 4 4 1 3 2 1 affiffth-Wallace, Jan 0-2 0-1 0-0 0 1 1 0 1 1 4

OLD DOMINION 81 • 2-1

		Total	3-Ptr		D - I	ooun								
# Player		FG-FGA	FG-FGA	FT-FTA	Off	Def	Tot	PF	TP	Α	TO	Blk	Stl	Min
Maggie Robinson	f	2-3	0-0	1-1	0	0	0	0	5	0	0	0	0	13
Amari Young	f	5-12	0-0	5-9	3	8	11	5	15	1	2	0	4	36
Mariah Adams	g	2-4	1-2	3-6	0	1	1	1	8	5	4	0	2	37
Ajah Wayne	g	2-3	1-1	0-0	2	1	3	5	5	2	2	0	0	23
5 Victoria Morris	g	10-21	7-14	4-6	1	3	4	2	31	3	3	1	1	41
2 Lanay Wheaton		1-3	0-1	0-0	0	0	0	0	2	0	1	0	1	4
4 Aziah Hudson		2-6	0-4	2-2	1	2	3	1	6	3	1	0	1	31
4 Dejah Carter		2-4	0-0	5-7	4	4	8	2	9	2	2	0	0	35
4 Mackenzie Smith		0-1	0-1	0-0	0	0	0	0	0	0	0	0	0	5
Team					2	5	7				2			
Totals		26-57	9-23	20-31	13	24	37	16	81	16	17	1	9	225

4th: 5-11 45.5% 4-7 57.1% 4-6 66.7% 1st - FG %: 6-14 42.9% 2nd: 8-15 53.3% 3FG %: 2-6 33.3% 1-5 20.0% FT %: 0-1 0.0% 8-10 80.0%

Officials: Josh Howell, Xiomara Cruz, Priscilla Herring Technical fouls: VCU-None. OLD DOMINION-None. Attendance: 250

Score by periods	1st	2nd	3rd	4th	ОТ	Total
VCU	25	7	12	24	8	76
OLD DOMINION	14	25	11	18	13	81

Last FG - VCU OT-00:10, ODU OT-00:53. Largest lead - VCU by 11 1st-00:15, ODU by 10 4th-06:01. VCU led for 13:00. ODU led for 27:46. Game was tied for 04:14.

2nd Fast Chance Break Bench 19 2 17 17 9 17

Score tied - 7 times. Lead changed - 8 times.

GAME FOUR

Official Basketball Box Score -- Game Totals -- Final Statistics USC UPSTATE vs OLD DOMINION 12/13/20 2:02 PM at Chartway Arena

> Total 3-Ptr

USC UPSTATE 39 ● 2-3

			Total	3-Ptr		Reb	oun	ds							
##	Player		FG-FGA	FG-FGA	FT-FTA	Off	Def	Tot	PF	TP	Α	TO	Blk	Stl	Min
21	Prudent, Marnicha	f	0-2	0-0	4-4	0	1	1	3	4	1	0	0	0	9
34	Coleman, Molly	f	5-13	0-0	0-0	1	3	4	1	10	1	3	2	1	38
00	McCaughan, Dakota	g	1-2	1-2	0-0	1	1	2	2	3	1	2	1	0	21
01	Wilson, Denijsha	g	3-13	0-3	3-4	0	4	4	0	9	4	5	0	1	37
25	Timberlake ,Maya	g	1-5	0-0	0-2	1	4	5	2	2	0	1	0	2	32
03	Sampson,Gift		2-5	0-0	0-0	0	2	2	0	4	0	1	0	0	15
15	Kuzmina,Anda		1-3	1-3	0-0	0	3	3	0	3	2	2	0	0	22
23	Flantos ,Lillian		2-2	0-0	0-0	1	3	4	4	4	1	1	0	0	17
33	Gibbons, Michaela		0-1	0-1	0-0	0	0	0	0	0	0	0	0	0	9
	Team					2	1	3				2			
	Totals		15-46	2-9	7-10	6	22	28	12	39	10	17	3	4	200
1st	- FG %: 3-13 23.1% 2nd 3FG %: 1-4 25.0% FT %: 2-2 100.0%	1: 4-10 1-2 4-4	40.0% 50.0% 100.0%	3rd: 6-12 0-2 1-2	50.0% 0.0% 50.0%	4th:	2-1 0-1 0-2	. (8.2% 0.0% 0.0%	Game	2: 15- 2- 7-	9 2	32.6% 22.2% 70.0%		Deadball ebounds 2

OLD DOMINION 73 • 3-1

		· IOCAI	. 3=PU		. Rei	Jour	ius ,							
##	Player	FG-FGA	FG-FGA	FT-FTA	Off	Def	Tot	PF	TP	Α	TO	Blk	Stl	Min
20	Maggie Robinson f	3-5	0-0	0-0	2	1	3	5	6	0	0	0	0	12
23	Amari Young f	5-11	0-0	1-4	3	7	10	0	11	4	1	1	4	29
01	Mariah Adams g	4-8	0-3	0-0	0	1	1	2	8	3	0	1	3	31
03	Ajah Wayne g	4-8	0-2	4-5	5	5	10	1	12	2	3	0	3	30
05	Victoria Morris g	7-15	4-9	1-1	0	2	2	1	19	3	2	0	0	28
02	Lanay Wheaton	1-2	0-1	0-0	0	1	1	1	2	0	0	0	1	14
11	Ash'a Thompson	1-5	0-4	2-2	0	3	3	2	4	0	0	0	0	16
14	Dejah Carter	4-6	0-0	0-1	2	5	7	2	8	0	0	2	0	22
24	Mackenzie Smith	1-3	1-2	0-0	2	0	2	1	3	5	2	0	1	18
	Team				0	1	1							
	Totals	30-63	5-21	8-13	14	26	40	15	73	17	8	4	12	200

Rehounds

1st - FG %: 6-16 37.5% 3FG %: 1-5 20.0% FT %: 2-6 33.3% 2nd: 11-18 61.1% 2-7 28.6% 2-3 66.7% 3rd: 6-14 42.9% 1-5 20.0% 2-2 100.0% 4th: 7-15 46.7% 1-4 25.0% 2-2 100.0% Game: 30-63 47.6% 5-21 23.8% 8-13 61.5% Officials: Maria Gearhart, Sarah Williams, Tammy Holman Technical fouls: USC UPSTATE-None. OLD DOMINION-None. Attendance: 250

1st 2nd 3rd 4th Total Score by periods 9 13 13 4 **39** 15 26 15 17 **73** USC UPSTATE

Last FG - UPSTATE 4th-04:29, ODU 4th-01:07. Largest lead - UPSTATE None, ODU by 34 4th-01:07. UPSTATE led for 00:00. ODU led for 38:46. Game was tied for 01:14.

Off 2nd Fast T/O Chance Break Bench 6 4 2 11 20 16 6 17 In Paint 22 32 Points UPSTATE ODU

GAME FIVE

Official Basketball Box Score -- Game Totals -- Final Statistics FIU vs OLD DOMINION 01/01/21 2:02 PM at Chartway Arena

FIU 92 • 4-3, 1-0

			Total	3-Ptr		Reb	ooun	ds							
##	Player		FG-FGA	FG-FGA	FT-FTA	Off	Def	Tot	PF	TP	Α	TO	Blk	Stl	Min
12	Ekpiteta,Emerald	f	10-14	0-0	2-3	4	4	8	3	22	4	3	0	3	34
23	Danielsson, Alma	f	2-5	0-2	1-2	0	4	4	5	5	0	2	1	2	33
01	Ferrer-Bernad,Raquel	g	3-4	3-3	2-2	1	2	3	2	11	6	1	1	0	32
15	Nelson,Kyla	g	8-13	3-6	8-10	1	4	5	4	27	2	1	0	1	31
30	Thomas, Jiselle	g	7-14	2-3	2-2	0	5	5	3	18	5	3	0	0	37
05	Nimmo,Fujika		1-5	0-2	1-2	0	3	3	4	3	1	2	0	0	18
21	Diane, Diene		1-1	0-0	2-2	0	0	0	1	4	1	0	0	0	8
24	Wykoff,Alexus		0-1	0-0	0-0	0	1	1	2	0	0	0	0	0	4
25	Bongiorno, Giulia		1-1	0-0	0-0	0	0	0	0	2	0	1	0	1	3
	Team					2	1	3							
	Totals		33-58	8-16	18-23	8	24	32	24	92	19	13	2	7	200
1st	3FG %: 2-3 66.7%	3-14 2-4 6-7	57.1% 50.0% 85.7%	3rd: 7-12 2-4 2-4	58.3% 50.0% 50.0%	4th:	8-15 2-5 6-7	4	3.3% 0.0% 5.7%	Game	8: 33- 8- 18-	16 5	56.9% 50.0% 78.3%	R	Peadball ebounds 3

OLD DOMINION 85 • 3-2, 0-1

			Total	3-Ptr		Reb	oun	ds .							
##	Player		FG-FGA	FG-FGA	FT-FTA	Off	Def	Tot	PF	TP	Α	TO	Blk	Stl	Min
20	Maggie Robinson	f	4-6	1-2	0-0	1	1	2	2	9	2	1	0	0	21
23	Amari Young	f	9-13	0-0	3-8	2	5	7	2	21	4	3	2	0	36
01	Mariah Adams	g	1-3	1-1	2-2	2	1	3	4	5	4	3	0	0	22
04	Aziah Hudson	g	6-16	3-8	1-1	2	0	2	3	16	3	1	1	0	35
05	Victoria Morris	g	6-14	2-6	7-8	1	4	5	2	21	6	1	0	1	35
14	Dejah Carter		3-5	0-1	1-2	3	5	8	3	7	0	2	0	0	27
24	Mackenzie Smith		3-9	0-4	0-0	1	3	4	0	6	2	1	1	1	24
	Team					1	0	1							
	Totals		32-66	7-22	14-21	13	19	32	16	85	21	12	4	2	200
1s	t - FG %: 11-18 61.1% 3FG %: 3-9 33.3% FT %: 2-4 50.0%	2nd: 9-17 1-3 5-6	52.9% 33.3% 83.3%	3rd: 8-17 1-2 5-7	47.1% 50.0% 71.4%	4th:	4-14 2-8 2-4	25	8.6% 5.0% 0.0%	Game	e: 32- 7- 14-	22	48.5% 31.8% 56.7%		Deadball ebounds 4

Officials: Mark Zents, Nykesha Thompson, Natasha Camy Technical fouls: FIU-None. OLD DOMINION-None. Attendance: 250

Score by periods	1st	2nd	3rd	4th	Total
FIU	26	24	18	24	92
OLD DOMINION	27	24	22	12	85

Last FG - FIU 4th-01:09, ODU 4th-00:54. Largest lead - FIU by 8 1st-04:16, ODU by 8 4th-08:04. FIU led for 16:28. ODU led for 17:10. Game was tied for 06:22.

2nd Fast Chance Break Bench 7 16 9 16 5 13

Score tied - 10 times. Lead changed - 14 times.

3PT% FT% 1-6 2-2 21-56 8-26 6-7

GAME SIX

Official Basketball Box Score -- Game Totals -- Final Statistics FIU vs OLD DOMINION 01/02/21 2:02 PM at Chartway Arena

FIU 81 • 5-3, 2-0

				Total	3-Ptr		Rel	ooun	ds .							
i	##	Player		FG-FGA	FG-FGA	FT-FTA	Off	Def	Tot	PF	TP	Α	то	Blk	Stl	Min
-	12	Ekpiteta,Emerald	f	7-17	0-0	1-2	9	6	15	3	15	1	1	0	0	35
2	23	Danielsson,Alma	f	6-11	6-9	0-0	1	5	6	4	18	2	2	1	1	30
(01	Ferrer-Bernad,Raquel	g	1-2	1-2	0-0	0	1	1	4	3	1	3	0	0	19
	15	Nelson,Kyla	g	4-11	3-6	0-2	1	6	7	4	11	0	3	0	0	37
2	30	Thomas, Jiselle	g	7-18	1-3	3-3	1	5	6	3	18	2	5	0	2	38
(05	Nimmo,Fujika		4-8	3-4	1-2	1	4	5	1	12	8	1	0	1	23
- 2	21	Diane, Diene		1-3	0-0	2-2	1	2	3	2	4	2	1	0	0	10
- 2	24	Wykoff,Alexus		0-2	0-0	0-0	1	0	1	0	0	0	0	0	0	8
		Team					2	1	3							
		Totals		30-72	14-24	7-11	17	30	47	21	81	16	16	1	4	200
	1st	- FG %: 8-18 44.4% 2nd: 3FG %: 1-3 33.3% FT %: 5-5 100.0%	9-19 4-5 1-1	47.4% 80.0% 100.0%	3rd: 9-18 7-11 1-2	50.0% 63.6% 50.0%	4th:	4-1 2-5 0-3	41	3.5% 0.0% 0.0%	Gam	e: 30- 14- 7-:	24	41.7% 58.3% 63.6%		eadball ebound:

OLD DOMINION 80 • 3-3, 0-2

			Total	3-Ptr		Re	bour	ds .							
##	Player		FG-FGA	FG-FGA	FT-FTA	Off	Def	Tot	PF	TP	Α	TO	Blk	Stl	Min
20	Maggie Robinson	f	2-2	0-0	0-0	2	2	4	1	4	1	1	1	0	19
23	Amari Young	f	10-19	0-0	3-4	2	13	15	2	23	3	2	2	0	29
01	Mariah Adams	g	2-8	0-2	2-2	1	2	3	4	6	7	4	1	4	36
04	Aziah Hudson	g	5-12	2-6	3-3	0	1	1	5	15	1	0	0	3	29
05	Victoria Morris	g	5-14	4-8	6-7	2	2	4	2	20	4	2	0	0	40
02	Lanay Wheaton		2-4	0-0	0-0	0	2	2	0	4	0	0	0	0	8
11	Ash'a Thompson		0-1	0-1	0-0	0	2	2	0	0	0	0	0	0	7
14	Dejah Carter		3-7	0-0	0-0	2	1	3	2	6	2	0	2	2	25
24	Mackenzie Smith		1-2	0-1	0-0	0	2	2	0	2	1	0	0	0	7
	Team					1	1	2							
	Totals		30-69	6-18	14-16	10	28	38	16	80	19	9	6	9	200

Officials: Angelica Suffren, Jennifer Rezac, An-Jamilah Gregory Technical fouls: FIU-None. OLD DOMINION-None. Attendance: 250

Score by periods	1st	2nd	3rd	4th	Total
FIU	22	23	26	10	81
OLD DOMINION	21	1/1	2/	21	80

2nd Fast Chance Break 7 13 11 25 Off T/O 18 21 Points FIU ODU | 21 | 14 | 24 | 21 | 80

Last FG - FIU 4th-02:54, ODU 4th-03:14. Largest lead - FIU by 13 3rd-08:47, ODU by 7 1st-06:13. FIU led for 27:20. ODU led for 10:41. Game was tied for 01:46.

GAME SEVEN



Old Dominion at Fla. Atlantic

44.4% 66.7%

1009 41.7% 40.0% 100% 41.7% 16.7%

Old Dominion at Fla. Atlantic

Old D	ominion - 71		Re	cord: 4-	3 (1-2)																
				FG	3P	FT	Re	bou	nds	Fo	uls	ΤP	•	то	СТ	Blo	cks	+/-	Shooti	ng By Pe	eriod
NO.	Name		Min	M-A	M-A	M-A	OR	DR	TOT	PF	FD	IP	AS	10	31	BS	BA	+/-	1st FG%	9-17	52.9%
20	Maggie Robinson	F	22:33	0-2	0-0	0-0	2	2	4	2	2	0	2	0	1	0	0	11	3PT%	4-6	66.7%
23	Amari Young	F	31:57	4-12	0-0	0-0	2	5	7	2	2	8	1	0	1	0	-1	18	FT%	3-4	75%
1	Mariah Adams	G	28:01	2-8	1-2	0-0	1	5	6	0	0	5	2	5	1	1	0	11	2 nd FG%	7-16	43.8%
3	Ajah Wayne	G	34:18	9-20	2-4	3-7	9	5	14	1	6	23	1	5	1	0	-1	10	3PT%	2-4	50.0%
5	Victoria Morris	G	36:38	4-12	4-8	4-6	0	4	4	1	6	16	3	0	1	0	0	17	FT%	1-4	25%
4	Aziah Hudson		24:52	5-7	3-5	0-0	2	0	2	1	1	13	2	1	1	2	0	9	3 rd FG%	4-15	26.7%
14	Dejah Carter		06:37	1-3	0-0	0-0	1	0	1	1	0	2	0	0	0	0	0	-2	3PT%	0-3	0.0%
24	Mackenzie Smith		08:40	1-1	0-0	0-0	0	0	0	0	0	2	3	0	0	0	0	8	FT%	3-5	60%
2	Lanay Wheaton		03:22	1-2	0-0	0-0	0	0	0	0	0	2	0	0	1	0	0	-2	4th FG%	7-19	36.8%
11	Ash'a Thompson		03:02	0-0	0-0	0-0	0	0	0	0	0	0	0	0	0	0	0	-5	3PT%	4-6	66.7%
Tear	n						4	4	8			0		1					FT%	0-0	0%
Tota	ls			27-67	10-19	7-13	21	25	46	8	17	71	14	12	7	3	2	15	GM FG%	27-67	40.3%
										_			Te	echn	ical	Foul	s::N	ONE	3PT%	10-19	52.6%
																			FT%	7-13	53.8%

																			De	au D
la. A	tlantic - 56		Rec	ord: 2-5	(0-3)															
				FG	3P	FT	Re	bou	nds	Fo	uls	TP	40	то	ст	Blo	cks	+/-	Sho	otin
NO.	Name		Min	M-A	M-A	M-A	OR	DR	TOT	PF	FD	11	АЗ	10	31	BS	BA	+/-	1 st FG9	6
32	Amber Gaston	F	16:05	2-3	0-0	0-0	0	2	2	4	2	4	0	1	0	0	0	-10	3PT	%
1	Rita Pleskevich	G	36:23	5-8	2-3	0-0	0	2	2	1	0	12	1	3	0	0	0	-8	FT%	•
2	Iggy Allen	G	32:15	8-21	2-5	6-7	3	11	14	2	6	24	4	4	2	0	2	-12	2 nd FG ⁹	6
12	Allie Tylka	G	27:12	2-8	1-6	0-0	1	1	2	4	0	5	2	3	2	0	0	-14	3РТ	%
34	Alexa Zaph	G	23:16	1-4	1-2	0-0	1	0	1	2	0	3	2	2	0	0	1	-15	FT%	
15	Sofia Galeron		36:20	3-10	2-8	0-0	3	5	8	1	0	8	1	0	3	2	0	-13	3rd FG9	6
5	Nikola Ozola		17:57	0-2	0-2	0-0	0	0	0	3	0	0	4	0	1	0	0	-3	3РТ	%
Tear	n						2	0	2			0		1					FT%	6
Tota	ls			21-56	8-26	6-7	10	21	31	17	8	56	14	14	8	2	3	-15	4 th FG9	6
										•			T	echr	nical	Fou	ls::N	ONE	ЗРТ	%

	ODU	FAU	Points from	ODII	FAU	_				_	_
Biggest lead	20 (2 nd 9:28)	0 (48) 40 00)			_	Perio	d b	y Pe	riod	Sco	ring
			Turnovers	22	19		1st	2nd	3rd	4th	TOT
Best Scoring Run	15(4th 5:22)	8(4 th 3:01)	Paint	22	14	ODU	0.5				7.
Lead Changes	C)	Second Chance	18	5	ODU	25	17	11	18	/1
Times Tied	C		Fast Breaks	6	9	FAU	٥	21	1.4	12	56
Time with Lead	39:07	00:00	Bench	19	8	FAU	0	21	14	13	30

GAME EIGHT



Old D	lominion - 77		Re	cord: 5-	3 (2-2)																	
				FG	3P	FT	Re	bou	nds	Fo	uls	тп	AS	то	ет	Blo	cks	+/-		Shootin	ng By Pe	eriod
NO.	Name		Min	M-A	M-A	M-A	OR	DR	TOT	PF	FD	11-	AS	10	31	BS	BA	+/-	1 st	FG%	10-16	62.59
20	Maggie Robinson	Т	22:53	5-6	1-1	2-2	1	1	2	2	2	13	0	1	3	0	0	3		3PT%	2-3	66.79
23	Amari Young	F	31:33	6-15	0-0	5-9	3	5	8	4	7	17	1	7	2	2	0	13		FT%	4-4	1009
1	Mariah Adams	G	27:00	2-7	0-1	1-2	1	3	4	3	3	5	3	3	2	0	1	7	2 nd	FG%	5-14	35.79
3	Ajah Wayne	G	35:57	8-12	0-0	3-6	6	6	12	2	5	19	4	5	3	0	-1	6		3PT%	1-3	33.39
5	Victoria Morris	G	32:06	2-9	0-3	5-7	0	5	5	4	6	9	3	2	3	0	1	12		FT%	1-2	509
4	Aziah Hudson		25:58	4-7	4-7	0-0	1	3	4	3	0	12	0	1	0	0	0	7	3rd	FG%	7-14	50.0
24	Mackenzie Smith		20:19	1-4	0-1	0-0	0	2	2	2	1	2	5	2	1	0	0	-12	Γ.	3PT%	0-2	0.09
14	Dejah Carter		03:19	0-0	0-0	0-0	0	0	0	0	0	0	0	1	0	0	0	-7		FT%	4-8	509
2	Lanay Wheaton		00:55	0-0	0-0	0-0	0	0	0	0	0	0	0	1	0	0	0	-4	⊿ th	FG%	6-16	37.59
Tear	n						3	2	5			0		0					Ι,	3PT%	2-5	40.09
Tota	ls			28-60	5-13	16-26	15	27	42	20	24	77	16	23	14	2	3	5		FT%	7-12	58.39
					•					•			Te	echn	ical	Fou	ls::N	ONE	GM	FG%	28-60	46.79
																				3PT%	5-13	38.59
																				FT%	16-26	61.59
																				Dead	Ball Rebo	ounds: 6

Fla. A	Itlantic - 72	Re	cord: 2-	6 (0-4)																	
			FG	3P	FT	Re	bou	ınds	Fo	uls	ΤP	40	то	СТ	Blo	cks	+/-		Shooti	ng By Pe	eriod
NO.	Name	Min	M-A	M-A	M-A	OR	DR	TOT	PF	FD	IP	AS	10	51	BS	ВА	+/-	15	t FG%	7-17	41.2%
15	Sofia Galeron F	31:56	1-4	1-1	0-0	2	4	6	4	1	3	1	2	1	1	0	-2		3PT%	1-6	16.7%
1	Rita Pleskevich G	36:20	5-13	2-7	3-4	0	4	4	2	1	15	1	5	0	0	1	-9		FT%	1-1	100%
2	Iggy Allen G	35:28	7-16	0-3	2-2	1	4	5	4	3	16	4	5	6	0	0	-3	21	nd FG%	9-18	50.0%
12	Allie Tylka G	24:51	2-6	2-3	0-0	2	2	4	3	1	6	0	2	1	0	0	-4		3PT%	1-3	33.3%
34	Alexa Zaph G	19:18	4-10	0-5	5-6	0	2	2	4	5	13	4	5	1	0	1	5		FT%	8-10	80%
5	Nikola Ozola	29:39	0-1	0-0	3-6	0	1	1	3	5	3	4	2	1	0	0	-6	31	d FG%	7-13	53.8%
32	Amber Gaston	22:28	7-11	0-0	2-4	4	3	7	4	4	16	0	3	0	2	0	-6	Г	3PT%	1-4	25.0%
Tear	n					2	1	3			0		0						FT%	3-7	42.9%
Tota	ls		26-61	5-19	15-22	11	21	32	24	20	72	14	24	10	3	2	-5	4 ^t	h FG%	3-13	23.1%
												Te	echn	ical	Foul	s::N	ONE		3PT%	2-6	33.3%
																			FT%	3-4	75%
																		G	M FG%	26-61	42.6%
																			3PT%	5-19	26.3%
																		1	FT%	15-22	68.2%
																			Dead	Ball Rebo	unds: 4, 0

	ODU	FAU	Points from	ODII	FAU	Perio		_		^	-
Biggest lead	10 (1st 0:12)	o cord a sou			_	Perio	oa b	y Pe	rioa	Scc	ring
	,	- (/	Turnovers	25	27		1st	2nd	3rd	4th	TOT
Best Scoring Run	14(4 th 1:39)	10(2 nd 7:47)	Paint	32	30				40		77
Lead Changes		7	Second Chance	6	10	ODU	26	12	18	21	//
Times Tied		3	Fast Breaks	23	23	FAU	16	27	10	11	70
Time with Lead	13:09	24:06	Bench	14	19	FAU	10	21	10		12

GAME NINE

Official Basketball Box Score -- Game Totals -- Final Statistics Rice vs OLD DOMINION 01/15/21 6:32 PM at Chartway Arena

Rice 77 • 9-1, 5-0

			Total	3-Ptr		Reb	oun	ds							
##	Player		FG-FGA	FG-FGA	FT-FTA	Off I	Def	Tot	PF	TP	Α	TO	Blk	Stl	Min
15	Schwartz,Lauren	f	4-7	1-3	3-3	0	3	3	1	12	3	0	0	0	36
32	Mulkey, Nancy	С	10-13	0-0	1-5	1	7	8	3	21	4	3	2	0	26
02	Wiggins,Sydne	g	3-6	0-1	4-5	2	2	4	4	10	2	4	0	2	34
03	Crosthwait, Katelyn	g	1-3	1-1	0-0	0	4	4	0	3	4	2	0	0	28
10	Smith, Jasmine	g	6-8	2-2	4-5	0	3	3	3	18	4	3	0	2	37
11	Swayze, Haylee		4-7	0-1	1-1	0	3	3	0	9	3	1	0	0	25
21	McCurry, Arianna		2-4	0-0	0-0	1	3	4	1	4	0	2	0	0	12
22	Austin, Ashlee		0-1	0-0	0-0	0	1	1	0	0	0	1	0	0	2
	Team					2	5	7				1			
	Totals		30-49	4-8	13-19	6	31	37	12	77	20	17	2	4	200
1st	:- FG %: 8-12 66.7% 3FG %: 1-3 33.3% FT %: 0-0 0.0%	2nd: 11-14 3-4 1-1	78.6% 75.0% 100.0%	3rd: 7-12 0-0 6-10	0.0%	4th:	4-1 0-1 6-8		5.4% 0.0% 5.0%	Gam	e: 30- 4- 13-	8	51.2% 50.0% 58.4%	R	Deadball ebounds

OLD DOMINION 66 • 5-4,2-3

			Total	3-Ptr		Reb	oun	ds .							
##	Player		FG-FGA	FG-FGA	FT-FTA	Off I	Def	Tot	PF	TP	Α	TO	Blk	Stl	Min
20	Maggie Robinson	f	3-7	2-5	2-3	1	2	3	2	10	1	0	0	0	23
23	Amari Young	f	9-19	0-0	1-3	2	5	7	4	19	1	2	1	1	38
01	Mariah Adams	g	3-8	1-1	0-0	1	4	5	4	7	6	0	0	1	38
03	Ajah Wayne	g	2-5	0-2	2-2	3	2	5	3	6	1	1	0	0	20
05	Victoria Morris	g	4-13	1-6	3-5	1	0	1	2	12	3	1	0	0	35
02	Lanay Wheaton		2-3	0-1	0-0	1	0	1	0	4	0	1	0	2	11
04	Aziah Hudson		1-4	1-3	0-2	0	1	1	2	3	1	0	0	2	24
14	Dejah Carter		1-3	0-0	0-0	0	0	0	0	2	1	0	0	0	8
24	Mackenzie Smith		1-2	1-1	0-0	0	0	0	1	3	0	0	0	0	3
	Team					1	1	2							
	Totals		26-64	6-19	8-15	10	15	25	18	66	14	5	1	6	200
1st	- FG %: 7-16 43.8% 3FG %: 2-5 40.0%	2nd: 6-15 3-5	40.0% 60.0%	3rd: 10-15	66.7%	4th:	3-18 0-8		5.7%	Game	e: 26-		40.6% 31.6%		Deadball
	FT %: 4-6 66.7%	0-0	0.0%	0-0	0.0%		4-9		1.4%		8-		53.3%	К	ebounds 4

Officials: Natasha Camy, Roy Gulbeyan, Jaclyn Watson Technical fouls: Rice-None. OLD DOMINION-None. Attendance: 250

Score by periods	1st	2nd	3rd	4th	Total
Rice	17	26	20	14	77
OLD DOMINION	20	15	21	10	66

Last FG - RICE 4th-04:30, ODU 4th-01:27. Largest lead - RICE by 13 3rd-05:54, ODU by 7 1st-01:16. RICE led for 28:23. ODU led for 05:46. Game was tied for 05:51.

Score tied - 8 times. Lead changed - 4 times.

GAME TEN

Official Basketball Box Score -- Game Totals -- Final Statistics Rice vs OLD DOMINION 01/16/21 4:01 PM at Chartway Arena

Rice 67 • 10-1, 6-0

			Total	3-Ptr		Rel	oour	ıds							
##	Player		FG-FGA	FG-FGA	FT-FTA	Off	Def	Tot	PF	TP	Α	TO	Blk	StI	Min
15	Schwartz,Lauren	f	3-13	0-5	0-0	2	7	9	3	6	6	6	0	0	37
32	Mulkey, Nancy	С	10-16	0-0	5-5	1	4	5	3	25	1	4	3	0	27
02	Wiggins,Sydne	g	2-5	0-1	5-6	3	3	6	1	9	1	1	0	0	36
03	Crosthwait, Katelyn	g	4-9	3-6	0-0	1	8	9	1	11	1	4	0	1	29
10	Smith, Jasmine	g	3-6	1-1	1-2	0	4	4	3	8	4	2	0	2	36
11	Swayze, Haylee		0-3	0-0	2-2	0	2	2	0	2	0	2	0	0	22
21	McCurry,Arianna		3-4	0-0	0-0	2	2	4	2	6	1	2	0	0	13
	Team					2	2	4							
	Totals		25-56	4-13	13-15	11	32	43	13	67	14	21	3	3	200
1st	- FG %: 7-15 46.7% 2 3FG %: 1-3 33.3% FT %: 7-7 100.0%	nd: 6-11 2-3 2-3	54.5% 66.7% 66.7%	3rd: 5-15 0-3 1-1	33.3% 0.0% 100.0%	4th:	7-1 1-4 3-4	2	6.7% 5.0% 5.0%	Gam	e: 25- 4- 13-	13	44.6% 30.8% 86.7%		Deadball ebound:

OLD DOMINION 59 • 5-5, 2-4

		, -	-												
			Total	3-Ptr		Reb	oun	ds							
##	Player		FG-FGA	FG-FGA	FT-FTA	Off	Def	Tot	PF	TP	Α	TO	Blk	Stl	Min
20	Maggie Robinson	f	7-13	3-5	2-3	3	5	8	5	19	0	1	0	0	31
23	Amari Young	f	5-13	0-0	1-4	2	7	9	3	11	0	3	1	2	34
01	Mariah Adams	g	3-4	0-1	0-0	0	0	0	4	6	4	3	0	1	33
03	Ajah Wayne	g	6-9	0-1	3-3	1	5	6	4	15	1	2	0	4	29
05	Victoria Morris	g	3-18	0-6	2-2	4	0	4	3	8	3	2	0	0	32
04	Aziah Hudson		0-4	0-3	0-0	0	0	0	0	0	1	0	0	1	22
11	Ash'a Thompson		0-1	0-0	0-0	0	0	0	0	0	0	0	0	0	3
14	Dejah Carter		0-3	0-0	0-0	0	2	2	2	0	0	0	0	0	9
24	Mackenzie Smith		0-2	0-2	0-0	1	0	1	0	0	0	0	0	0	7
	Team					1	2	3							
	Totals		24-67	3-18	8-12	12	21	33	21	59	9	11	1	8	200
1st	- FG %: 8-14 57.1% 3FG %: 1-2 50.0% FT %: 0-0 0.0%	2nd: 4-15 2-6 1-2	26.7% 33.3% 50.0%	3rd: 6-16 0-3 6-9	37.5% 0.0% 66.7%	4th:	6-22 0-7 1-1		7.3% 0.0% 0.0%	Game	24- 3- 8-	18	35.8% 16.7% 56.7%		Deadball ebounds 3

Officials: Jennifer Rezac, Neonta Williams, David Jenkins Technical fouls: Rice-None. OLD DOMINION-None. Attendance: 250

Score by periods	1st	2nd	3rd	4th	Total
Rice	22	16	11	18	67
OLD DOMINION	17	11	18	13	59

Last FG - RICE 4th-01:49, ODU 4th-00:59. Largest lead - RICE by 14 2nd-03:27, ODU by 1 4th-07:07. RICE led for 36:32. ODU led for 00:58. Game was tied for 02:30. In Paint 38 28 Off 2nd Fast T/O Chance Break Bench 9 13 0 8 19 9 10 0

Score tied - 1 time. Lead changed - 6 times.

GAME ELEVEN

Official Basketball Box Score -- Game Totals -- Final Statistics
Old Dominion vs Marshall 2/5/21 6 p.m. at Huntington, W.Va. (Cam Henderson Center)

Rebounds

Old Dominion 80 • 6-5, 3-4 C-USA Total 3-Ptr

##	Player		FG-FGA	FG-FGA	FT-FTA	Off	Def	Tot	PF	TP	Α	TO	Blk	Stl	Min
01	Adams, Mariah	*	4-7	0-0	1-2	2	3	5	3	9	7	1	0	2	32
04	Hudson, Aziah	*	4-4	3-3	2-4	0	0	0	1	13	0	1	0	0	31
05	Morris, Victoria	*	7-12	2-5	5-5	0	4	4	0	21	1	2	0	2	39
14	Carter,Dejah	*	2-9	0-0	1-2	0	6	6	4	5	0	2	1	1	28
20	Robinson, Maggie	*	8-14	2-5	0-0	0	4	4	1	18	1	1	1	0	33
02	Wheaton, Lanay		4-6	0-0	3-3	2	0	2	1	11	1	1	0	1	17
11	Thompson, Ash'a		1-7	1-3	0-2	0	2	2	0	3	1	0	0	1	18
24	Smith, Mackenzie		0-1	0-0	0-0	1	0	1	0	0	0	0	0	0	2
	Team					4	2	6							
	Totals		30-60	8-16	12-18	9	21	30	10	80	11	8	2	7	200
1st	- FG %: 9-21 42.9% 3FG %: 1-4 25.0% FT %: 1-1 100.0%	2nd: 8-16 3-4 2-4	50.0% 75.0% 50.0%	3rd: 5-11 1-2 3-6	45.5% 50.0% 50.0%	4th:	8-1 3-6 6-7	5	6.7% 0.0% 5.7%	Gam	e: 30- 8- 12-	16	50.0% 50.0% 66.7%		Deadball ebounds 4

Marshall 70 • 4-7, 3-6 C-USA

			Total	3-Ptr		Ret	oun	ds .							
##	Player		FG-FGA	FG-FGA	FT-FTA	Off	Def	Tot	PF	TP	Α	TO	Blk	Stl	Min
03	CC Mays	*	0-3	0-0	0-0	2	1	3	3	0	2	2	0	0	20
04	Savannah Wheeler	*	6-17	1-6	5-6	1	3	4	3	18	3	0	0	0	39
20	Taylor Pearson	*	3-8	1-4	2-2	0	2	2	1	9	5	3	0	1	37
24	Kennedi Colclough	*	4-6	0-1	2-2	1	2	3	2	10	1	1	1	0	25
34	Lorelei Roper	*	6-9	0-0	0-0	2	4	6	1	12	2	0	4	0	28
21	Sarah Liberatore		0-0	0-0	0-0	0	0	0	1	0	0	1	0	0	1
23	Alexis Johnson		9-11	0-1	0-0	2	6	8	4	18	2	4	1	0	25
25	Mahogany Matthews		1-1	1-1	0-0	0	0	0	2	3	0	0	0	1	3
32	Paige Shy		0-7	0-3	0-0	2	2	4	1	0	3	2	0	0	22
	Team					3	3	6							
	Totals		29-62	3-16	9-10	13	23	36	18	70	18	13	6	2	200
1st	- FG %: 8-15 53.3% 2nd:	5-16	31.3%	3rd: 9-14	64.3%	4th:	7-17	7 4	1.2%	Game	29-	62	46.8%	ı	Deadball
	3FG %: 2-6 33.3%	0-4	0.0%	0-1	0.0%		1-5	2	0.0%		3-1	16	18.8%		ebounds

Officials: Tina Napier, Angie Enlund, Natosha Harris Technical fouls: Old Dominion-None. Marshall-None. Attendance: 381

Score by periods	1st	2nd	3rd	4th	Total
Old Dominion	20	21	14	25	80
Marshall	20	12	19	19	70

Last FG - ODU 4th-01:13, MAR 4th-01:00. Largest lead - ODU by 13 2nd-02:05, MAR by 3 1st-01:45. ODU led for 30:10. MAR led for 02:27. Game was tied for 07:20.

	In	Off	2nd	Fast	
Points	Paint	T/O	Chance	Break	Bench
ODU	22	15	13	2	14
MAR	46	4	11	0	21

Score tied - 9 times. Lead changed - 10 times.

GAME TWELVE

Official Basketball Box Score -- Game Totals -- Final Statistics Old Dominion vs Marshall 2/6/21 3 p.m. at Huntington, W.Va. (Cam Henderson Center)

Old Dominion 68 • 6-6, 3-5 C-USA

			. I Otal	J-FU			Journ	us .							
##	Player		FG-FGA	FG-FGA	FT-FTA	Off	Def	Tot	PF	TP	Α	TO	Blk	Stl	Min
01	Adams, Mariah	*	3-12	0-1	0-0	1	7	8	5	6	3	1	1	0	29
04	Hudson, Aziah	*	8-13	4-6	3-3	1	2	3	4	23	1	2	0	1	39
05	Morris, Victoria	*	2-6	1-4	1-2	0	3	3	5	6	2	3	0	2	27
14	Carter,Dejah	*	7-9	0-0	3-7	4	7	11	4	17	0	7	0	0	38
20	Robinson, Maggie	*	3-9	0-2	0-0	2	6	8	4	6	1	1	2	0	41
02	Wheaton,Lanay		1-9	0-2	5-8	3	2	5	5	7	1	2	0	0	22
11	Thompson, Ash'a		0-3	0-1	1-2	1	0	1	2	1	0	0	0	0	13
24	Smith, Mackenzie		1-4	0-2	0-0	0	1	1	0	2	2	0	0	0	16
	Team					1	4	5				1			
	Totals		25-65	5-18	13-22	13	32	45	29	68	10	17	3	3	225
1st	FG %: 7-14 50.0% 3FG %: 3-7 42.9% FT %: 2-4 50.0%	2nd: 3-13 0-2 4-5	23.1% 0.0% 80.0%	3rd: 10-16 1-3 1-5	5 62.5% 33.3% 20.0%	4th	3-1- 0-4 3-4		1.4% 0.0% 5.0%	Game	e: 25- 5- 13-	18	38.5% 27.8% 59.1%		Deadball ebounds 3

Marshall 73 • 5-7, 4-6 C-USA

			local	3-PU		. Reb	ound	us.							
##	Player		FG-FGA	FG-FGA	FT-FTA	Off I	Def '	Tot	PF	TP	Α	TO	Blk	Stl	Min
03	CC Mays	*	3-8	0-1	2-5	0	7	7	4	8	3	2	0	4	39
04	Savannah Wheeler	*	8-16	4-7	15-18	1	5	6	3	35	1	5	0	0	43
20	Taylor Pearson	*	2-8	1-5	1-2	0	3	3	0	6	3	2	0	1	39
24	Kennedi Colclough	*	1-7	0-0	1-3	1	1	2	3	3	1	2	0	0	24
34	Lorelei Roper	*	4-7	0-0	1-2	2	11	13	4	9	1	2	1	0	34
23	Alexis Johnson		2-6	0-0	1-4	3	5	8	0	5	2	1	0	1	22
25	Mahogany Matthews		1-2	0-0	1-2	0	0	0	2	3	0	0	2	0	10
32	Paige Shy		1-4	1-3	1-2	0	0	0	2	4	1	0	0	0	14
	Team					2	1	3							
	Totals		22-58	6-16	23-38	9	33	42	18	73	12	14	3	6	225
1st	: - FG %: 7-16 43.8% 2nd: 3FG %: 2-4 50.0% FT %: 2-2 100.0%	6-17 2-5 2-4	35.3% 40.0% 50.0%	3rd: 4-10 1-5 10-17	20.0%	4th:	2-12 0-1 3-5		5.7% 0.0% 0.0%	Game	22- 6-: 23-	16	37.9% 37.5% 50.5%		Deadball ebounds 10

Officials: Marla Gearhart, Jennifer Rezac, Carla Roberts-Jeter Technical fouls: Old Dominion-Adams, Mariah, Marshall-None, Attendance: 410

Score by periods	1st	2nd	3rd	4th	ОТ	Total	1
Old Dominion	19	10	22	9	8	68	Points
Marshall	18	16	19	7	13	73	MAR

Last FG - ODU OT-01:49, MAR OT-01:31. Largest lead - ODU by 6 1st-03:12, MAR by 8 3rd-05:11. ODU led for 09:15. MAR led for 31:22. Game was tied for 04:23.

Score tied - 8 times. Lead changed - 16 times

Off 2nd Fast T/O Chance Break Bench 11 11 6 10 20 5 2 12

GAME THIRTEEN

Official Basketball Box Score -- Game Totals -- Final Statistics Charlotte vs OLD DOMINION 02/10/21 6:31 PM at Chartway Arena

Charlotte 102 • 7-7, 6-3

			Total	3-Ptr		Reb	ooun	ds .							
##	Player		FG-FGA	FG-FGA	FT-FTA	Off	Def	Tot	PF	TP	Α	TO	Blk	Stl	Min
24	Williams, Molina	f	3-10	0-0	3-4	5	12	17	2	9	0	2	1	0	48
34	Pearson,Dara	f	8-8	0-0	1-2	6	7	13	4	17	0	1	2	1	35
04	Davis,Tamia	g	4-9	1-5	0-0	0	4	4	4	9	1	2	0	2	47
12	Busick,Jacee	g	1-6	0-1	6-6	3	2	5	3	8	3	1	1	0	49
13	Jett-Wilson,Octavia	g	11-32	2-7	18-21	6	8	14	3	42	6	6	0	3	47
00	Howard,Imani		0-0	0-0	0-0	0	0	0	0	0	0	0	0	0	1
40	Harris,Jazmin		6-19	0-0	5-8	6	5	11	4	17	1	0	0	0	23
	Team					1	5	6							
	Totals		33-84	3-13	33-41	27	43	70	20	102	11	12	4	6	250
1st	- FG %: 5-14 35.7% 2nd: 3FG %: 1-3 33.3% FT %: 2-2 100.0%	6-18 0-2 6-8	33.3% 0.0% 75.0%	3rd: 5-23 1-4 9-10	25.0%	4th:	6-1: 0-0 12-1	1 (\$.5% 0.0% 5.7%	Game	a: 33- 3- 33-	13 2	39.3% 23.1% 80.5%	R	Deadball ebounds 2

OLD DOMINION 95 • 6-7, 3-6

			Total	3-Ptr		Rel	oour	ıds							
##	Player		FG-FGA	FG-FGA	FT-FTA	Off	Def	Tot	PF	TP	Α	TO	Blk	Stl	Min
20	Maggie Robinson	f	4-11	0-2	2-2	4	4	8	5	10	1	0	1	0	35
23	Amari Young	f	10-17	0-0	4-8	5	19	24	3	24	0	1	2	3	47
01	Mariah Adams	g	5-16	3-5	3-4	1	1	2	4	16	5	3	0	2	47
04	Aziah Hudson	g	7-12	2-6	5-5	1	1	2	2	21	2	0	0	1	46
05	Victoria Morris	g	5-26	2-8	3-3	6	1	7	5	15	7	3	0	0	39
02	Lanay Wheaton		2-8	0-1	0-0	0	2	2	2	4	1	0	0	0	18
11	Ash'a Thompson		2-5	1-3	0-0	2	2	4	5	5	1	0	0	0	9
	Team					1	0	1							
	Totals		35-95	8-25	17-22	20	30	50	26	95	17	7	3	6	241
1st	- FG %: 10-20 50.0% 3FG %: 0-3 0.0% FT %: 2-2 100.0%	2nd: 8-23 1-5 4-8	34.8% 20.0% 50.0%	3rd: 5-20 1-5 3-3	25.0% 20.0% 100.0%	4th:	5-1 3-8 5-5	3	3.3% 7.5% 0.0%	Game	2: 35- 8-: 17-	25 3	36.8% 32.0% 77.3%		Deadball ebounds 2

Officials: Carla Fountain, Jennifer Rezac, Molly Caldwell Technical fouls: Charlotte-None. OLD DOMINION-None. Attendance: 250

Score by periods							Total
Charlotte	13	18	20	24	15	12	102
OLD DOMINION	22	21	14	18	15	5	95

Last FG - CLT OT2-00:17, ODU OT2-02:38. Largest lead - CLT by 7 OT2-00:17, ODU by 14 2nd-01:17. CLT led for 08:23. ODU led for 37:51. Game was tied for 03:46.

GAME FOURTEEN



To

Off T/O 12 11 2nd Chance 34 16 Fast Break 6 12

Score tied - 7 times. Lead changed - 7 times.

Old Dominion at Charlotte

Old L	ominion - 80		не	cora: 6-	8 (3-7)													
				FG	3P	FT	Re	bou	ınds	Fo	uls	TP	40	то		Blo	cks	+/-
NO.	Name		Min	M-A	M-A	M-A	OR	DR	TOT	PF	FD	IP	AS	10	31	BS	BA	+/-
20	Maggie Robinson	F	37:14	3-8	1-5	0-0	1	6	7	3	1	7	1	2	4	0	0	ģ
23	Amari Young	F	39:08	4-9	0-0	1-2	1	13	14	4	3	9	2	5	2	1	1	-6
1	Mariah Adams	G	40:04	10-14	4-4	0-0	5	4	9	4	1	24	3	0	0	2	0	-4
4	Aziah Hudson	G	31:50	3-6	1-3	2-2	0	4	4	3	2	9	0	1	1	0	0	-12
5	Victoria Morris	G	41:33	5-21	2-8	2-5	0	1	1	3	3	14	2	4	1	0	1	-8
2	Lanay Wheaton		21:33	4-8	0-0	2-3	0	0	0	1	3	10	0	2	1	0	2	3
11	Ash'a Thompson		13:38	3-4	1-2	0-0	0	0	0	1	1	7	0	1	0	0	0	-5
Tear	n						0	1	1			0		0				
Tota	ıls			32-70	9-22	7-12	7	29	36	19	14	80	8	15	9	3	4	-7

Technical Fouls: Team 1st 10:00

nd FG% 5-12 41.79 3PT% FT% d FG% 3PT% FT% th FG% 5-12 2-5 1-2 8-17 1-4 2-5 7-17 41.29 3PT% FT% :OT FG% 3PT% FT% 60.09 1009 42.99 33.39 3-5 2-2 3-7 1-3 0-0

	Shooti	ng By Pe	riod
1 st	FG%	10-19	52.6%
	0070		0.00/

			FG	3P	FT	Re	bou	nds	Fo	uls	ΤP	40	то	ст	Blo	cks	+/-
VO.	Name	Min	M-A	M-A	M-A	OR	DR	TOT	PF	FD	11-	АЗ	10	31	BS	BA	+/-
24	Molina Williams F	41:46	5-14	0-2	0-0	0	10	10	2	2	10	1	0	0	0	0	7
34	Dara Pearson F	27:39	1-5	0-0	2-2	1	3	4	2	2	4	0	0	1	1	0	9
12	Jacee Busick G	42:31	2-7	0-3	0-0	0	1	1	2	1	4	0	0	0	1	0	13
13	Octavia Jett-Wilson G	41:54	12-22	0-3	10-10	2	6	8	2	6	34	3	3	3	0	0	11
15	Jada McMillian G	43:05	10-15	1-1	3-6	2	3	5	3	5	24	4	5	1	0	2	5
40	Jazmin Harris	17:21	4-7	0-0	3-4	5	1	6	3	2	11	0	1	0	2	1	-2
4	Tamia Davis	10:44	0-1	0-1	0-0	1	2	3	0	1	0	1	2	0	0	0	-8
ear	n				•	0	0	0			0		0				
ota	ls		34-71	1-10	18-22	11	26	37	14	19	87	9	11	5	4	3	7

+/-		Snooti	ng By P	erioa
	1 st	FG%	10-19	52.6%
7	П	3PT%	0-4	0.0%
9		FT%	2-2	100%
13	2 nd	FG%	4-14	28.6%
11		зрт%	0-3	0.0%
5		FT%	0-0	0%
-2	3 rd	FG%	9-18	50.0%
-8		3PT%	0-2	0.0%
	П	FT%	4-5	80%
7		FG%	8-14	57.1%
NE		3PT%	0-0	0.0%
		FT%	5-8	62.5%
	:01	FG%	3-6	50.0%
		3PT%	1-1	100.0%
		FT%	7-7	100%
	GM	FG%	34-71	47.9%
		3PT%	1-10	10.0%
		FT%	18-22	81.8%
		D	Dall Dak	

	ODU	CLT	Б
Biggest lead	9 (2 nd 4:23)	8 (1 ^{st OT} 1:31)	ľ
Best Scoring Run	8(2 nd 4:23)	10(1 ^{st OT} 1:31)	lf
Lead Changes		8	ı
Times Tied		8	ı
Time with Lead	36:31	04:20	ΙĪ

Points from	ODU	CLT	Pe	rioc	l by l	Perio	od S	corir	ng
Turnovers	5	17		1st	2nd	3rd	4th	OT1	TOT
Paint	38	52	ODU	00		-	4	-	
Second Chance	9	13	ODU	22	13	19	19	/	80
Fast Breaks	9	9	CLT	3	۰	22	21	14	87
Ranch	17	11	CLI	~~	0	~~	21	14	07

GAME FIFTEEN

Official Basketball Box Score -- Game Totals -- Final Statistics UAB vs OLD DOMINION 2/19/21 6:32 PM at Chartway Arena

UAB 74 • 8-11,3-10

			lotal	3-Ptr		. Rei	bour	ıds							
##	Player		FG-FGA	FG-FGA	FT-FTA	Off	Def	Tot	PF	TP	Α	TO	Blk	Stl	Min
21	Walsh,Maddie	f	3-9	3-7	0-0	0	1	1	1	9	0	3	1	0	35
55	Weathersby, Zakyia	С	12-15	0-0	3-3	6	15	21	3	27	1	4	4	0	33
01	Whitley, Margaret	g	2-9	2-6	0-0	0	1	1	3	6	5	1	0	0	39
04	Daniels, Caitlynn	g	2-10	1-4	5-6	0	5	5	2	10	9	2	1	3	39
15	Dullard, Lindsey	g	7-9	4-6	0-0	0	3	3	4	18	4	3	1	0	30
02	Mitchell,Sam		0-0	0-0	0-0	0	0	0	0	0	0	0	0	1	4
10	Rosenfeldt,Sara		0-1	0-0	0-0	2	2	4	0	0	0	0	1	0	11
12	Sims,LaMiracle		2-5	0-0	0-0	3	3	6	2	4	0	1	0	0	6
32	Schneringer, Kylee		0-0	0-0	0-0	0	0	0	0	0	0	0	0	0	3
	Team					1	1	2				1			
	Totals		28-58	10-23	8-9	12	31	43	15	74	19	15	8	4	200
1st	- FG %: 4-14 28.6% 2nd: 10- 3FG %: 1-7 14.3% 1- FT %: 2-2 100.0% 0-	3	52.6% 33.3% 0.0%	3rd: 7-12 4-7 0-0	58.3% 57.1% 0.0%	4th	7-1 4-6 6-7	6	3.8% 6.7% 5.7%	Game	e: 28- 10- 8-	23	48.3% 43.5% 88.9%		Deadball ebounds

OLD DOMINION 61 • 6-9,3-8

			lotal	3-Ptr		Reb	oun	ids į							
##	Player		FG-FGA	FG-FGA	FT-FTA	Off	Def	Tot	PF	TP	Α	TO	Blk	Stl	Min
20	Maggie Robinson	f	1-5	0-2	3-4	4	5	9	0	5	0	1	3	2	37
23	Amari Young	f	2-10	0-0	2-2	4	2	6	4	6	0	3	0	1	22
01	Mariah Adams	g	3-9	1-1	0-0	4	2	6	1	7	2	1	0	1	36
04	Aziah Hudson	g	0-4	0-3	0-0	0	0	0	2	0	0	0	0	0	29
05	Victoria Morris	g	11-26	3-8	1-2	0	2	2	1	26	1	1	0	0	36
02	Lanay Wheaton		1-2	0-0	0-0	0	0	0	0	2	0	0	0	0	4
03	Ajah Wayne		6-16	1-2	2-4	5	4	9	2	15	2	2	0	2	26
11	Ash'a Thompson		0-1	0-1	0-0	0	1	1	2	0	1	1	1	0	10
	Team					2	2	4							
	Totals		24-73	5-17	8-12	19	18	37	12	61	6	9	4	6	200
1st	:- FG %: 6-17 35.3% 3FG %: 1-2 50.0% FT %: 3-4 75.0%	2nd: 7-16 2-3 0-0	43.8% 66.7% 0.0%	3rd: 5-21 0-2 3-4	23.8% 0.0% 75.0%	4th:	6-19 2-10 2-4	0 20	1.6% 0.0% 0.0%	Game	: 24- 5- 8-:	17	32.9% 29.4% 66.7%		Deadball ebounds

Officials: Maj Forsberg, Josh Howell, Natasha Carny Technical fouls: UAB-Whitley,Margaret 2. OLD DOMINION-Aziah Hudson. Attendance: 250

Score by periods	1st	2nd	3rd	4th	Total
UAB	11	21	18	24	74
OLD DOMINION	16	16	13	16	61

Last FG - UAB 4th-01:27, ODU 4th-00:49. Largest lead - UAB by 13 4th-06:44, ODU by 7 1st-03:42. UAB led for 17:26. ODU led for 16:33. Game was tied for 06:01.

Score tied - 4 times. Lead changed - 9 times.

GAME SIXTEEN

Official Basketball Box Score -- Game Totals -- Final Statistics UAB vs OLD DOMINION 02/20/21 4:02 PM at Chartway Arena

UAB 47 • 8-12, 3-11

			Total	3-Ptr		Reb	oun	ıds							
##	Player		FG-FGA	FG-FGA	FT-FTA	Off	Def	Tot	PF	TP	Α	TO	Blk	Stl	Min
10		f	3-6	0-0	0-2	4	2	6	1	6	1	0	0	0	20
21	Walsh,Maddie	f	1-7	1-4	0-0	0	3	3	4	3	1	3	1	0	33
55	Weathersby, Zakyia	С	5-7	0-0	2-2	2	8	10	2	12	0	1	3	0	27
01	Whitley, Margaret	g	3-17	1-12	0-0	0	3	3	0	7	5	4	0	0	34
04	Daniels, Caitlynn	g	4-10	3-7	0-0	0	4	4	0	11	1	2	0	1	33
02	Mitchell,Sam		0-1	0-1	0-0	0	0	0	0	0	0	1	0	0	9
11	Klaczek, Emily		0-2	0-1	0-0	0	0	0	4	0	1	2	0	1	13
12	Sims,LaMiracle		4-6	0-0	0-0	4	7	11	3	8	1	1	0	0	13
13	Armato, Claudia		0-0	0-0	0-0	0	0	0	0	0	0	0	0	0	3
22	Schloss,Summer		0-2	0-0	0-0	1	0	1	0	0	0	0	1	0	3
32	Schneringer, Kylee		0-4	0-0	0-0	0	1	1	0	0	1	1	0	0	12
	Team					2	0	2				2			
	Totals		20-62	5-25	2-4	13	28	41	14	47	11	17	5	2	200
1:	st - FG %: 6-14 42.9% 2nd: 3FG %: 2-7 28.6% FT %: 0-0 0.0%	6-14 2-5 0-0	42.9% 40.0% 0.0%	3rd: 4-17 1-7 0-2	23.5% 14.3% 0.0%	4th:	4-1 0-6 2-2		3.5% 0.0% 0.0%	Gam	e: 20- 5-: 2-	25	32.3% 20.0% 50.0%		Deadball ebounds 1

OLD DOMINION 70 • 7-9, 4-8

		-, -, .	_												
			Total	3-Ptr		Reb	oun	ds							
##	Player		FG-FGA	FG-FGA	FT-FTA	Off I	Def	Tot	PF	TP	Α	TO	Blk	Stl	Min
20	Maggie Robinson	f	2-6	0-3	2-2	3	6	9	2	6	1	1	0	0	29
23	Amari Young	f	6-14	0-0	0-2	5	9	14	3	12	1	0	1	2	32
01	Mariah Adams	g	5-9	0-0	5-6	2	4	6	2	15	7	1	1	2	33
03	Ajah Wayne	g	5-10	0-2	3-4	2	6	8	2	13	1	2	2	1	29
05	Victoria Morris	g	5-16	3-4	2-2	2	1	3	1	15	2	1	0	4	33
02	Lanay Wheaton		1-3	0-0	0-0	0	2	2	2	2	0	0	0	0	9
04	Aziah Hudson		2-9	0-2	0-0	0	0	0	0	4	0	0	0	0	22
11	Ash'a Thompson		1-4	1-3	0-0	0	2	2	0	3	0	1	0	0	13
	Team					5	0	5				2			
	Totals		27-71	4-14	12-16	19	30	49	12	70	12	8	4	9	200
1st	- FG %: 4-21 19.0% 3FG %: 0-5 0.0% FT %: 6-7 85.7%	2nd: 9-18 2-3 1-3	50.0% 66.7% 33.3%	3rd: 9-21 1-5 2-2	42.9% 20.0% 100.0%	4th:	5-11 1-1 3-4	100	5.5% 0.0% 5.0%	Game	: 27- 4-: 12-	14 2	38.0% 28.6% 75.0%		Deadball ebounds 1

Officials: Dawn Marsh, Kylie Galloway, Molly Caldwell Technical fouls: UAB-None. OLD DOMINION-None. Attendance: 250

Score by periods	1st	2nd	3rd	4th	Total
UAB	14	14	9	10	47
OLD DOMINION	14	21	21	14	70

Points UAB ODU Last FG - UAB 4th-02:58, ODU 4th-01:45. Largest lead - UAB by 5 1st-07:29, ODU by 23 4th-00:45.

Score tied - 6 times. Lead changed - 7 times

GAME SEVENTEEN



NO. Name

20 Maggie Robinson

23 Amari Young

1 Mariah Adams

3 Ajah Wayne

5 Victoria Morris

4 Aziah Hudson

11 Ash'a Thompson

2 Langu Whepson

2 Laney Wheaton

Official Basketball Box Score - Final Old Dominion at Middle Tenn. 02/26/21 Murphy Center, Murfreesboro, TN 2020-21 Women's Basketball

	Re	cord: 8	-9 (5-8)															
		FG	3P	FT	Re	bou	nds	Fo	uls	ΤP	۸0	то	ет	Blo	cks	+/-	Shooti	ing By Pe	riod
	Min	M-A	M-A	M-A	OR	DR	TOT	PF	FD	11	~	10	31	BS	BA	+/-	1st FG%	4-13	30.8%
F	37:22	5-14	3-7	1-1	4	1	5	3	1	14	0	2	0	0	1	19	3PT%	0-5	0.0%
F	34:47	6-10	0-0	2-3	5	8	13	1	3	14	4	3	1	1	0	12	FT%	2-4	50%
G	23:52	3-5	0-1	2-4	1	3	4	3	2	8	4	2	1	0	1	13	2nd FG%	6-13	46.2%
G	38:33	7-10	1-2	3-14	3	9	12	4	10	18	1	0	0	1	0	20	3PT%	1-5	20.0%
G	35:35	3-12	1-6	0-0	2	4	6	0	1	7	5	4	0	0	0	16	FT%	1-6	16.7%
	24:50	4-8	2-6	1-2	0	1	1	1	1	11	0	0	0	0	0	5	3rd FG%	11-19	57.9%
	03:34	0-0	0-0	2-2	0	3	3	0	1	2	0	1	0	0	0	1	3PT%	4-6	66.7%
	01:27	0-1	0-0	0-0	0	0	0	0	0	0	0	1	0	0	0	-1	FT%	4-9	44.4%
	-		•		1	3	4			0		1					4 th FG%	7-15	46.7%
		28-60	7-22	11-26	16	32	48	12	19	74	14	14	2	2	2	17	3PT%	2-6	33.3%
											т	echr	nical	Fou	le: N	ONE	FT%	4-7	57.1%
																O	GM FG%	28-60	46.7%
																	3PT%	7-22	31.8%

L		3PT%	1-5	20.0%	
1		FT%	1-6	16.7%	
L	3rd	FG%	11-19	57.9%	
1		3PT%	4-6	66.7%	
L		FT%	4-9	44.4%	
1	4 th	FG%	7-15	46.7%	
1		3PT%	2-6	33.3%	
		FT%	4-7	57.1%	
=	GM	FG%		46.7%	
		3PT%	7-22	31.8%	
		FT%	11-26	42.3%	
		Dead	Ball Rebo	unds: 8. 0	

				FG	3P	FT	D.	hou	ınds	Fο	ule					RIA	cks	
NO	Name		Min	M-A	M-A	M-A			TOT		FD	TP	AS	то	ST	BS	BA	+/-
					_		_			_			_			_	ы	
33	Courtney Whitson	F	35:17	3-9	3-9	0-0	2	6	8	4	2	9	1	3	0	0	1	-13
1	Anastasia Hayes	G	38:14	11-22	2-5	8-12	1	5	6	2	7	32	3	5	4	1	1	-18
11	Aislynn Hayes	G	40:00	2-8	0-4	1-2	1	2	3	1	2	5	2	2	1	0	0	-17
23	Alexis Whittington	G	26:38	1-7	1-4	0-0	2	3	5	3	1	3	2	1	0	1	0	-14
31	Deja Cage	G	39:23	1-10	0-6	0-0	2	2	4	4	0	2	0	1	2	0	0	-16
32	Kesniia Kozlova		06:47	1-1	0-0	0-0	0	2	2	2	0	2	0	0	0	0	0	2
30	Rellah Boothe		13:41	2-4	0-0	0-0	1	2	3	3	0	4	0	0	0	0	0	-9
Tear	n			•		•	2	1	3			0		1				
Tota	ıls			21-61	6-28	9-14	11	23	34	19	12	57	8	13	7	2	2	-17

Shooti	ng By Pe	eriod
1st FG%	5-18	27.8%
3PT%	1-9	11.1%
FT%	2-2	100%
2 nd FG%	4-18	22.2%
3PT%	2-10	20.0%
FT%	2-4	50%
3rd FG%	7-12	58.3%
3PT%	2-3	66.7%
FT%	5-7	71.4%
4th FG%	5-13	38.5%
3PT%	1-6	16.7%
FT%	0-1	0%
GM FG%	21-61	34.4%
3PT%	6-28	21.4%
FT%	9-14	64.3%

	ODU	MTS	Г
Biggest lead	17 (4 th 0:16)	4 (2 nd 5:33)	ŀ
Best Scoring Run	8 (4 th 8:24)	6 (1 st 1:27)	li
Lead Changes	9)	ı
Times Tied	6	ì	
Time with Lead	22:31	13:03	l

Points from	ODU	MTS	Period by Period Scorin										
Turnovers	13	10			1st	2nd	3rd	4th	TOT				
Paint	34	30		ODU									
Second Chance	17	7		ODU	10	14	30	20	74				
Fast Breaks	14	7		MTS	40	40	04	44	F7				
Bench	13	6		WIIS	2	12	21	11	57				

GAME EIGHTEEN



Old Dominion at Middle Tenn.

JIa L	d Dominion - 70 Record: 8-10 (5-9)																
			FG	3P	FT	Rebounds Foul			uls	тр	۸۵	то	ет	Blo	cks	+/-	
NO.	Name	Min	M-A	M-A	M-A	OR	DR	TOT	PF	FD	11	~3	10	31	BS	BA	+/-
20	Maggie Robinson F	34:28	4-8	2-5	0-0	2	3	5	1	0	10	3	1	1	0	0	-2
23	Amari Young F	13:18	2-5	0-0	2-2	2	5	7	5	3	6	2	3	1	1	0	-9
1	Mariah Adams G	38:30	7-14	1-3	1-1	2	4	6	4	2	16	4	3	0	0	0	0
3	Ajah Wayne G	37:56	5-9	1-3	3-6	3	12	15	1	5	14	4	2	2	0	0	-8
5	Victoria Morris G	38:30	6-16	3-6	2-4	1	4	5	2	3	17	1	0	1	0	2	0
4	Aziah Hudson	28:44	3-9	1-6	0-0	1	1	2	4	0	7	1	1	0	0	0	2
11	Ash'a Thompson	06:28	0-1	0-0	0-0	1	1	2	2	0	0	0	1	0	0	0	0
2	Lanay Wheaton	02:06	0-2	0-0	0-0	1	0	1	0	0	0	0	0	0	0	0	-3
Tear	n					3	0	3			0		3				
Tota	ils		27-64	8-23	8-13	16	30	46	19	13	70	15	14	5	1	2	-4
												Т	echr	nical	Foul	s: N	ONE

1		3PT%	2-9	22.2%
L		FT%	0-0	0%
L	2 nd	FG%	7-15	46.7%
L		3РТ%	1-3	33.3%
1		FT%	1-2	50%
L	3 rd	FG%	8-13	61.5%
L		зрт%	3-6	50.0%
		FT%	3-5	60%
1	4 th	FG%	4-14	28.6%
1		3PT%	2-5	40.0%
		FT%	4-6	66.7%
	GM	FG%	27-64	42.2%
		3PT%	8-23	34.8%
		FT%	8-13	61.5%
		Dead	Ball Rebo	ounds: 2.0

Middl	e Tenn 74	R	cord: 1	3-6 (11	-3)													
NO.	Name	Min	FG M-A	3P M-A	FT M-A		bou DR	inds TOT	Fo PF	uls FD	ΤP	AS	то	ST	Blo BS	CKS BA	+/-	
33	Courtney Whitson F	35:43	2-7	2-6	0-0	3	4	7	4	0	6	0	4	2	0	0	1	l
1	Anastasia Hayes G	39:55	6-16	0-2	6-11	1	6	7	3	10	18	5	4	3	0	0	4	l
11	Aislynn Hayes G	40:00	5-11	2-6	3-4	0	8	8	1	2	15	5	1	1	0	1	4	l
23	Alexis Whittington G	40:00	4-10	3-8	0-0	3	3	6	3	4	11	2	1	0	1	0	4	l
45	Deja Cage G	39:24	7-13	2-6	1-2	2	1	3	1	1	17	0	1	0	1	0	5	l
32	Kesniia Kozlova	00:00	0-0	0-0	0-0	0	0	0	0	0	0	0	0	0	0	0	0	l
3	Taylor Lewis	00:05	0-0	0-0	0-0	0	0	0	0	0	0	0	0	0	0	0	0	l
22	Rellah Boothe	04:53	3-3	0-0	1-2	0	1	1	1	2	7	0	0	0	0	0	2	l
Tear	n					0	1	1			0		0					l
Tota	ıls		27-60	9-28	11-19	9	24	33	13	19	74	12	11	6	2	1	4	l
												T	echr	nical	Fou	ls: N	ONE	:

	Shooti	ng By Pe	eriod
1st	FG%	6-17	35.3%
	3PT%	2-8	25.0%
	FT%	1-2	50%
2 nd	FG%	4-16	25.0%
	3PT%	2-10	20.0%
	FT%	2-2	100%
3rd	FG%	8-17	47.1%
	3PT%	2-6	33.3%
	FT%	4-6	66.7%
4 th	FG%	9-10	90.0%
	3PT%	3-4	75.0%
	FT%	4-9	44.4%
GM	FG%	27-60	45.0%
ĺ	3PT%	9-28	32.1%
ĺ	FT%	11-19	57.9%
	Dead	Ball Rebo	ounds: 2, 0

	ODU	MTS	Points from
Biggest lead	9 (2 nd 1:03)	6 (4 th 0:10)	Turnovers
Best Scoring Run	9 (3 rd 2:55)	8 (4 th 0:10)	Paint
Lead Changes	7		Second Ch
Times Tied	4		Fast Break
Time with Lead	33:09	02:57	Bench

DU	MTS	Perio	od b	y Pe	riod	Sco	ring
7	17		1st	2nd	3rd	4th	TOT
30	34	ODU	4	40	9		70
9	8	ODU	18	16	22	14	70
10	9	MTS	45	40	22	o.e.	74
7	7	IVIIO	10	12	22	25	74

Rebounds

GAME NINETEEN

Official Basketball Box Score -- Game Totals -- Final Statistics WKU vs OLD DOMINION 03/04/21 6:32 PM at Chartway Arena

WKU 53 • 7-14, 6-9

			Total	3-Ptr		Reb	oun	ds							
##	Player		FG-FGA	FG-FGA	FT-FTA	Off	Def	Tot	PF	TP	Α	TO	Blk	Stl	Min
12	Pouye,Fatou		f 4-9	0-2	0-0	4	2	6	2	8	1	2	0	2	30
15	Elgedawy, Raneem	l	7-24	0-1	2-4	5	9	14	4	16	2	7	2	3	34
00	Haywood, Myriah		2-7	0-0	0-0	0	3	3	1	4	1	2	0	0	21
01	Sivori, Hope		1-8	0-3	0-0	0	5	5	2	2	8	2	0	4	38
40	Abdelgawad, Mera		6-12	0-2	0-0	2	4	6	3	12	3	1	0	2	36
03	Collett,Ally		3-7	3-5	0-0	0	0	0	2	9	0	0	0	0	29
05	Landsiedel, Megan		0-0	0-0	0-0	0	0	0	0	0	0	0	0	0	2
21	Hunter,Tori		1-1	0-0	0-0	0	2	2	0	2	1	0	0	0	6
25	Smith, Jordan		0-0	0-0	0-0	0	0	0	0	0	0	0	0	0	4
	Team					4	2	6							
	Totals		24-68	3-13	2-4	15	27	42	14	53	16	14	2	11	200
1st	- FG %: 6-18 33.3% 3FG %: 0-1 0.0% FT %: 1-2 50.0%	2nd: 7-1 1-3 0-0	33.3%	3rd: 7-19 1-4 0-0	36.8% 25.0% 0.0%	4th:	4-1 1-5 1-2	21	3.5% 0.0% 0.0%	Gam	e: 24- 3- 2-	13	35.3% 23.1% 50.0%		Deadball tebounds 2

OLD DOMINION 55 • 9-10, 6-9 Total 3-Ptr

##	Player		FG-FGA	FG-FGA	FT-FTA	Off	Def	Tot	PF	TP	Α	TO	Blk	Stl	Min
20	Maggie Robinson	f	4-7	0-2	0-0	3	4	7	4	8	1	1	0	1	35
23	Amari Young	f	4-11	0-0	0-2	4	6	10	2	8	1	2	2	1	34
01	Mariah Adams	g	1-8	0-1	0-0	0	3	3	1	2	4	6	0	0	34
03	Ajah Wayne	g	8-15	0-4	1-4	6	6	12	1	17	4	3	0	3	34
05	Victoria Morris	g	6-17	3-12	2-3	0	4	4	1	17	2	2	0	0	37
02	Lanay Wheaton		0-2	0-0	0-0	0	0	0	0	0	0	0	0	0	4
04	Aziah Hudson		1-5	0-3	1-2	2	1	3	0	3	0	1	0	0	17
11	Ash'a Thompson		0-0	0-0	0-0	0	3	3	0	0	0	1	0	0	5
	Team					2	2	4				1			
	Totals		24-65	3-22	4-11	17	29	46	9	55	12	17	2	5	200
1st	- FG %: 7-18 38.9% 3FG %: 1-7 14.3% FT %: 0-0 0.0%	2nd: 5-20 0-7 0-0	25.0% 0.0% 0.0%	3rd: 5-13 1-6 2-4	38.5% 16.7% 50.0%	4th:	7-1- 1-2 2-7	51	0.0% 0.0% 8.6%	Gam	e: 24- 3- 4-	22	36.9% 13.6% 36.4%		Deadball ebounds 4

Rebounds

Officials: Bill Larance, Marla Gearhart, Starr Jefferson Technical fouls: WKU-None, OLD DOMINION-None Attendance: 250
Intentional foul called on WKU #01 at 3Q 1:00.

Score by periods	1st	2nd	3rd	4th	Total
WKU	13	15	15	10	53
OLD DOMINION	15	10	13	17	55

Last FG - WKU 4th-01:48, ODU 4th-02:03. Largest lead - WKU by 10 3rd-02:15, ODU by 8 1st-04:45. WKU led for 19:20. ODU led for 19:55. Game was tied for 00:45.

Points	In Paint	Off T/O	2nd Chance	Fast Break	Bench
WKU	36	14	9	12	11
ODU	26	10	13	2	3

Score tied - 2 times. Lead changed - 6 times.

GAME TWENTY

Official Basketball Box Score -- Game Totals -- Final Statistics WKU vs OLD DOMINION 03/05/21 6:32 PM at Chartway Arena

Total 3-Ptr

WKU 55 • 7-15, 6-10

##	Player		FG-FGA	FG-FGA	FT-FTA	Off	Def	Tot	PF	TP	Α	TO	Blk	StI	Min
12	Pouye,Fatou	f	1-1	0-0	0-0	0	0	0	2	2	1	0	0	0	12
15	Elgedawy, Raneem	f	6-23	0-1	2-2	7	9	16	2	14	2	5	1	2	31
00	Haywood, Myriah	g	0-7	0-1	0-0	0	0	0	0	0	0	2	0	1	16
01	Sivori,Hope	g	3-10	1-2	4-4	1	2	3	4	11	6	1	0	1	35
40	Abdelgawad, Meral	g	6-9	0-2	0-1	0	9	9	2	12	4	3	0	2	37
02	Kallenberg, Jenna		0-0	0-0	0-0	0	1	1	0	0	0	0	0	0	5
03	Collett, Ally		3-6	1-3	2-2	0	1	1	3	9	1	1	0	0	24
21	Hunter,Tori		2-4	0-0	1-2	2	3	5	2	5	1	1	1	0	22
30	Kulo,Selma		1-3	0-0	0-0	1	0	1	2	2	0	0	1	0	18
	Team					4	3	7							
	Totals		22-63	2-9	9-11	15	28	43	17	55	15	13	3	6	200
1st	- FG %: 4-13 30.8% 3FG %: 0-1 0.0% FT %: 2-2 100.0%	2nd: 8-15 2-5 1-2	53.3% 40.0% 50.0%	3rd: 3-19 0-2 4-4	15.8% 0.0% 100.0%	4th:	7-10 0-1 2-3	. (3.8% 0.0% 5.7%	Game	2: 22: 2: 9-	9	34.9% 22.2% 31.8%		Deadball ebounds 0

OLD DOMINION 57 • 10-10, 7-9

			Total 3-Ptr		Rebounds										
##	Player		FG-FGA	FG-FGA	FT-FTA	Off	Def	Tot	PF	TP	Α	TO	Blk	StI	Min
20	Maggie Robinson	f	4-9	1-2	0-0	5	4	9	2	9	3	3	1	1	39
23	Amari Young	f	7-14	0-0	2-9	9	15	24	3	16	3	5	3	2	39
01	Mariah Adams	g	0-5	0-3	1-2	1	4	5	4	1	4	3	0	0	33
03	Ajah Wayne	g	0-1	0-0	0-0	1	0	1	0	0	0	1	0	0	1
05	Victoria Morris	g	8-19	4-11	0-0	2	3	5	1	20	3	2	0	2	39
02	Lanay Wheaton		0-0	0-0	0-0	0	0	0	1	0	0	1	0	0	1
04	Aziah Hudson		2-12	2-9	3-4	1	1	2	1	9	1	0	0	0	38
11	11 Ash'a Thompson			0-1	0-0	1	0	1	0	2	0	0	0	0	10
Team					0	1	1								
Totals		22-64	7-26	6-15	20	28	48	12	57	14	15	4	5	200	
1s	t - FG %: 7-20 35.0% 3FG %: 3-7 42.9% FT %: 0-2 0.0%	2nd: 3-14 1-6 0-0	21.4% 16.7% 0.0%	3rd: 9-15 2-6 3-9	60.0% 33.3% 33.3%	4th:	3-1 1-7 3-4	1	0.0% 4.3% 5.0%	Game	22- 7-: 6-:	26	34.4% 26.9% 40.0%		eadball ebounds 3

Officials: Frank Steratore, Neonta Williams, David Jenkins Technical fouls: WKU-None. OLD DOMINION-None. Attendance: 250

Score by periods	1st	2nd	3rd	4th	Total		1
WKU	10	19	10	16	55	Points	Pa
OLD DOMINION	17	7	23	10	57	WKU ODU	- 3

Last FG - WKU 4th-00:37, ODU 4th-01:14. Largest lead - WKU by 5 2nd-01:30, ODU by 9 1st-01:27.

Off 2nd Fast T/O Chance Break Bench 10 9 8 16 7 12 7 11 Score tied - 7 times. Lead changed - 8 times

2021 CONFERENCE USA TOURNAMENT BRACKET

