OLD DOMINION UNIVERSITY (4-23/2-13) **HOFSTRA PRIDE** (6-22/3-12)

FEBRUARY 24, 2013

MONARCH PROBABLE STARTERS

- G 25 Donte Hill, 6-4, Jr, Virginia Beach, VA., 8.0 ppg/ 4.1 rpg.
- F 23 Richard Ross, 6-7, R-So. Wichita Falls, TX. 7.1 ppg/ 5.4 rpg.
- F 11 DeShawn Painter, 6-9, Sr. Norfolk, VA, 12.9 ppg/ 8.3 rpg.
- G 3 Keenan Palmore, 6-1, Fr., Stone Mountain, GA. 7.9 ppg/4.4 rpg.
- G 2 Aaron Bacote, 6-5, Fr., Hampton, VA. 8.0 ppg/ 2.5 rpg.

OFF THE BENCH

- G 4 Dimitri Batten, 6-3, R-So. Newport News, VA./ 10.0 ppg/ 2.7 rpg.
- F 1 Nick Wright, 6-8, R-Sr., Suffolk, VA. 6.6 ppg/ 4.1 rpg.
- G 15 Deion Clark, 6-3, Fr. Naples, FL. 5.6 ppg/ 1.6 rpg.
- F 40 Anton Larsen, 7-0, R-Jr., Copenhagen, Denmark 1.8 ppg/2.0 rpg.
- F 21 Stuart McEwen, 6-9, Fr., Sydney, Australia 0.2 ppg/0.4 rpg.
- G 10 Martin Shaw, 6-0, Fr., Hampton, VA. 0.0 ppg/0.0 rpg.

GENERAL INFORMATION

LOCATION: Norfolk, Va. 23529 NICKNAME: Monarchs FOUNDED: 1930 (as the Norfolk Division of The College of William & Mary) ENROLLMENT: 24,753 SCHOOL COLORS: Slate Blue (PMS 540), Silver (PMS 877), & Light Blue (PMS 283) HOME COURT: Ted Constant Convocation Center (8,472) SURFACE: Wood **CONFERENCE:** Colonial Athletic Association PRESIDENT: John Broderick (Northeastern) ATHLETIC DIRECTOR: Dr. Wood Selig (Washington & Lee) OFFICE PHONE: 757-683-3369 SR. WOMEN'S ADMINISTRATOR: Deb Polca ATHLETIC DEPARTMENT PHONE: 757-683-3375 TICKET OFFICE PHONE: 757 -683-4444

ATHLETIC TRAINER: Jason Mitchell

OFFICIAL WEBSITE: www.odusports.com

ODU ON TV / RADIO

ODU ON TV/RADIO

Radio-ESPN94.1 - Ted Alexander, Billy Mann and Rick Kiefner Comcast SportsNet- Joe Beninati and John Feinstein

NOTE: Freshman Deion Clark injured his left knee and will be out indefinitely.

M	ONAF	RCH 2012-13 S	SCHEDU	LE
Thu.	Nov. 1	Mount Olive (exh.)	7:00	W,102-65
Mon.	Nov. 5	Virginia State (exh.)	7:00	W, 95-51
Fri.	Nov. 9	Holy Cross %	7:15	L, 45-46
Sat.	Nov. 10	Morgan State %	7:15	W, 72-61
Sun.	Nov. 11	Texas-San Antonio%	2:00	L, 70-79
Sat.	Nov. 17	at Cleveland State	2:00	L, 67-55
Wed.	Nov. 21	VMI	7:00	L, 76-71
Sat.	Nov. 24	at Murray State	8:00	L, 79-72
Sat.	Dec. 1	at W&M *	7:00	L, 71-62
Tue.	Dec. 4	Richmond	7:00	L, 80-53
Fri.	Dec. 7	VCU	9:00	L, 83-70
Fri.	Dec. 14	Central Florida	7:00	L, 71-75
Tue.	Dec. 18	at College of Charleston	7:30	L, 65-76
Sat.	Dec. 22	Virginia#	5:30	W, 63-61
Sat.	Dec. 29	Fairfield	7:00	L, 54-55
Wed.	Jan. 2	James Madison*	7:00	L, 55-58
Sat.	Jan. 5	Delaware*	12 noon	L, 72-84
Thu.	Jan. 10	at George Mason*	7:00	L, 46-71
Wed.	Jan. 16	at UNCW*	7:00	L, 65-60
Sat.	Jan. 19	Georgia State*	7:00	L, 69-54
Sat.	Jan. 26	at James Madison*	4:00	L, 56-46
Wed.	Jan. 30	Towson*	7:00	L, 68-66
Sat.	Feb. 2	at Georgia State*	2:00	L, 83-63
Mon.	Feb. 4	George Mason*	7:00	L, 85-74
Thur.	Feb. 7	at Drexel*	7:00	W, 78-66
Sat.	Feb. 9	Northeastern*	4:00	L, 79-74
Mon.	Feb. 11	at Delaware*	7:00	L, 75-73
Sat.	Feb. 16	William & Mary*	12 noon	L, 62-74
Wed.	Feb. 20	UNCW*	7:00	W, 84-61
Sun.	Feb. 24	at Hofstra*	7:00	
Thu.	Feb. 28	Drexel*	7:00	
Sat.	Mar. 2	at Northeastern *	12 noon	

*CAA Games #Governor's Invitational in the Richmond Coliseum %Liberty Tax Classic at ODU's Ted Constant Center

Note: Dates and times are subject to change



11 NCAA APPEARANCES 8 STRAIGHT NATIONAL POST SEASON APPEARANCES **2009 CIT CHAMPIONS 2006 NIT SEMIFINALS**



OLD DOMINION UNIVERSITY

SERIES VS. HOFSTRA

ODU leads, 15-8. The Monarchs have won five straight against the Pride, including a 69-61 win at home last year. HU last beat ODU in 2008-09 season. This is the first meeting of the season between the two teams.

COMPARE AND CONTRAST

	ODU	HOFSTRA
Scoring:	64.1	58.1
OPP Scoring:	70.5	67.4
FG PCT	.402	.379
FG DEF	.455	.441
3PT PCT	.274	.280
FT PCT:	.658	.623
REB AVG:	36.9	34.8
REB MRG:	+2.7	-0.7
ASST AVG:	12.6	9.5
TO AVG:	13.4	14.7
STLS:	7.3	6.3
BLKS:	4.5	3.6

NOTE: Eight Monarchs who have played thus far have started atleast eight games with junior Donte Hill being the only Monarch who has started 25 of 27 games this season.

LAST GAME

ODU shot a blistering .589 from the field as five players scored in double figures to lead the Monarchs over the Seahawks of UNC Wilmington, 84-61 Wednesday night. The six Monarchs scoring in double figures were led by senior forward DeShawn Painter with 18, red-shirt sophomore Dimitri Batten with 15 while forward Richard Ross and freshmen guards Aaron Bacote and Keenan Palmore chipped in with 12 points each. The 84 points for the Monarchs was the most this season as was the .589 field goal percentage along with the 23 assists. Bacote, Palmore and junior guard Donte Hill each dished out six assists on the evening. The victory gave ODU Its first home win since Nov. 10th against Morgan State, and gave interim head Coach Jim Corrigan his second collegiate win of the season.

STATISTICAL LEADERS

Points AVG: REBS AVG: Ast. AVG: FGPCT: FT PCT: HOFSTRA Taran Buie (12.9) Stephen Nwaukoni (7.9) Stevie Mejia (3.9) Jordan Allen (.535) David Imes (.762) ODU DeShawn Painter (12.9) DeShawn Painter (8.3) Keenan Palmore (3.2) Richard Ross (.550) Nick Wright: (.758)

MONARCHS CAPTAINS

Senior Forward Nick Wright and Junior Guard Donte Hill are co-captains for the 2012-13 season.

HOW ARE FUTURE C-USA TEAMS DOING

Memphis	12-0	23-3
Southern Miss.	10-2	21-6
UCF	8-5	18-9
UTEP	7-5	14-11
East Carolina	6-6	15-10
Tulsa	6-7	14-13
Marshall	5-7	12-15
Houston	4-8	15-9
Tulane	5-6	17-9
SMU	3-8	13-13
UAB	4-7	12-14
Rice	1-10	5-20



Memphis, Central Florida, Houston and SMU join the BIGEAST Next season, while ECU and Tulane are scheduled to join in 2014.

2013-14 New Members with ODU

Middle Tenn. St.	23-4
Louisiana Tech	24-3
Charlotte	18-7
Florida International	14-12
Florida Atlantic	12-16
UT San Antonio	6-19
North Texas	10-18

NOTE: ODU spring sports of M&W tennis, M&W golf and W.Rowing will compete in C-USA Championships.

KENT BAZEMORE NBA UPDATE

The two-time CAA Defensive Player of the Year, Kent Bazemore has appeared in 37 games thus far for the Golden State Warriors. He is currently averaging 1.5 points per game. He scored a career high 11 points against OKC on Feb. 6. He scored 9 points (4-8 FG) along with 2 rebounds, 3 assts and two steals in a career high 30 minutes in a win over Cleveland. He also played 30 minutes with six points against Houston. Kent scored six points, four rebounds with five assists against Miami on Jan. 16 in 18 minutes. Bazemore is averaging 1.3 ppg.

KENT'S NBA STATS									
GP	FG	3PT	FT	REBS/AV	AST	STL	BLK	TPS	AVG
37	25-74	5-18	18-30	18/0.5	16	8	3	73	2.0



JIM CORRIGAN - Interim Head Coach



Experience: **19th at ODU** College: **Duke '80 Coaching Record: 2-3**

The consistent rise of the Monarch program has been due in large part to the tireless efforts of veteran Jim Corrigan who just completed his 18th year on the Monarchs staff and his 25th overall on the collegiate level.

In 2012, Bleacher Report named Corrigan as one of the nation's top 15 assistant coaches.

Fox Sports Jeff Goodman recently named Corrigan as the top assistant in the Colonial Athletic Association and RecruitDirt.com ranked him in their top five.

Jim is involved in every aspect of the Monarch program including recruiting, scouting, scheduling, player development, and academic monitoring of the team members. In all, his extensive experience has helped lead the Monarchs to eight straight post season tournaments. Collegeinsider.com rated Corrigan as one of the five top Mid-Major Assistant Coaches in the nation.

During his tenure, Corrigan has helped the Monarchs win three CAA championships, make four trips to the NCAA Tournament as well as two NIT tournament appearances, and a CBI post season appearance. The Monarchs captured the inaugural College Basketball Insider.com title. The 2006 Monarchs reached the NIT semi-finals with a trip to Madison Square Garden. In the last five years, ODU has won more games than (119) any Virginia Division I program.

Under Corrigan's leadership 19 Monarchs have been named All-Conference, two were Rookies of the Year, three players of the year, two defensive players of the year and ten to the CAA All-Defensive squad. Nine freshman were named to the CAA All-Rookie team.

Corrigan put together a schedule that allowed Old Dominion to receive an at-large bid to the 2007 NCAA Tournament for the first time in 21 years.

Corrigan has an extensive international recruiting experience, with players from Australia, Lithuania, The Ivory Coast, Canada, Finland and Denmark. Four of those student athletes earned All-Conference honors and one was the CAA Player of the Year and Tournament MVP.

The student athletes he has recruited have also been outstanding in the classroom as two were named CAA Scholar Athletes of the Year.

Jim began his coaching career at Northern High School in Durham, NC., where he served as an assistant for two years under head coach Kevin Billerman. From there he moved to his alma mater, Bishop McGuinness High School in Winston-Salem, NC. After one season as the junior varsity and varsity assistant, Jim was elevated to head coach.

During his four years as head coach at McGuinness, he achieved several milestones. His teams compiled a record of 90-42, and reached the North Carolina State Finals each of the last three years he was the head coach, culminating in the 1987 state championship. During that run, McGuinness twice set school records for wins in a season with 26 in 1984-85, and 27

in 1985-86. Twice his teams were invited to the prestigious Alhambra Invitational Tournament, and finished with a 77-25 record those last three seasons.


Corrigan was named Coach of the Year in the conference and on the state level in North Carolina three times. From there, Jim moved to William and Mary where he was an assistant coach from 1987-94.

In high school, Jim was named All-City and All-County as a senior at McGuinness and led the city in scoring at 26 points per game. He turned down numerous scholarships to attend Duke University where he walked on to the team and earned a scholarship under head coach Bill Foster. While at Duke, the Blue Devils won two Atlantic Coast Tournament championships and played in three NCAA tournaments, including the 1978 A Final Four.

As a senior at Duke, the Blue Devils were ranked number one in the country as well as the number one amateur team in the world. That year, Corrigan received the Ted Mann award as the non-starter who contributed the most to team morale. Duke reached the NCAA quarterfinals.

Jim is currently president of the assistant coaches committee of the National Association of Basketball Coaches.

Jim has a daughter, Keenan (23), a graduate of Duke, and sons Cole (19), a sophomore at ODU, and Drew (17). Jim graduated from Duke in 1980 with a degree in management science.



OLD DOMINION UNIVERSITY

CAREER HIGHS

AARON BACOTE

Points: 20 vs. W&M (2-16-13) FGM: 8 vs. W&M (2-16-13) FGA: 13 vs. W&M (2-16-13) 3PT FGM: 6 vs. UCF (12-14-12) 3PT FGA:8 vs. UCF (12-14-12) & W&M (2-16-13) FTM: 3 vs. UTSA (11-11-12) REBS: 6 vs. UTSA (11-11-12) & UVA (12-22-12) AST: 6 vs. Mason (2-4-13) & UNCW (2-20-13) STLS: 4 vs. UNCW (2-20-13) MINS: 39 vs. Northeastern (2-9-13)

DIMITRI BATTEN

Points: 25 vs. Northeastern (2-9-13) FGM: 9 vs. Northeastern (2-9-13) FGA: 20 vs. Northeastern (2-9-13) 3PT FGM: 5 vs. UVA (12-22-12) 3PT FGA: 9 vs. UVA (12-22-12) FTM:6 vs. Northeastern (2-9-13) FTA:8 vs. Northeastern (2-9-13) REBS: 9 vs. ECU (11-29-11) AST: 6 vs. Mason (2-4-13) STLS: 5 at Northeastern (12-3-11) MINS: 31 vs. LIU (11-14-11)

DEION CLARK

Points: 12 vs. Murray State (11-24-12) FGM: 5 vs. Murray State (11-24-12) FGA: 8 vs. VMI (11-21-12) 3PT FGM: 2 vs. Murray State (11-24-12) FTM: 2 at Cleveland State (11-17-12) FTA: 2 at Cleveland State (11-17-12) Assts: 3 vs. Coll. of Charleston (12-18-12) MINS: 32 vs. Delaware (1-5-13)

ANTON LARSEN

Points: 9 vs. UMES (12-9-10) & LIU (11-14-11) FGM: 4 vs. LIU (11-14-11) FGA: 5 vs. LIU (11-14-11) 3PT FGM: 2, vs. UMES (12-9-10) FTM: 1 vs. UMES (12-9-10) FTA: 2 vs. UMES (12-9-10) REBS: 7 vs. VCU (12-7-12) AST: 1 vs. LIU (11-14-11) BLKS: 1 vs. LIU (11-14-11) STLS: 1 vs. LIU (11-14-11) MINS: : 22 at Coll. of Charleston (12-18-12)

STUART MCEWEN

Points: 2 vs. UNCW (2-20-13) FGM: 1 vs. UNCW (2-20-13) FGA: 3 vs. UNCW (2-20-13) 3PT M: FTM: FTA: REBS: 1 vs. Towson (1-30-13) AST: 1 vs. Mason (2-4-13) STLS: MINS: : 12 at GSU (2-2-13)

DESHAWN PAINTER

Points: 26 vs. VCU (12-7-12) FGM: 7 vs. Fairfield (12-9-12) & Northeastern (2-9-13) FGA: 23 at UD (2-11-13) 3PT FGM: 3 vs. Drexel (2-7-13) 3PT FGA:6 vs. Delaware (2-11-13) FTM: 11 vs. VCU (12-7-12) FTA: 14 vs. VCU (12-7-12) REBS: 16 vs. Northeastern (2-9-13) AST: 2 vs. three teams BLKS: 4 vs. Fairfield (12-29-12) STLS: 2 vs. Murray State (11-24-12) MINS: 35 vs. Towson (1-30-16)

KEENAN PALMORE

Points: 17 vs. at W&M (12-1-12) FGM: 6 at W&M (12-1-12) FGA: 10 at W&M (12-1-12) FTM: 7 vs. Mason (1-10-13) FTA: 8 vs. Morgan State (11-10-12) & Mason (1-10-13) REBS: 9 vs. Holy Cross (11-9-12) AST: 8 vs. Towson (1-30-13) STLS: 4 vs. Morgan State (11-10-12) MINS: 37 vs. Towson (1-30-13)

DONTE HILL

Points: 16 vs. Murray State (11-24-12) FGM: 6 vs. Murray State (11-24-12) FGA: 16 vs. Murray State (11-24-12) 3PT FGM: 3 vs.VMI (11-21-12) and Delaware (2-11-13) 3PT FGA: 9 vs. Murray State (11-24-12) FTM: 6 vs. VMI (12-22-11) FTA: 8 vs. VMI (12-22-11) REBS: 9 vs. VMI (12-22-11) STLS: 5 at VCU (12-22-11) STLS: 5 at VCU (1-21-12) AST: 6 vs. UNCW (2-14-12), VCU (12-7-12), & JMU (1-2-13) BLKS: 2 vs. UVA (12-22-12) MINS: 40 at JMU (1-26-13)

RICHARD ROSS

Points: 19 vs. Coastal Carolina (3-13-12) FGM: 8 vs. Coastal Carolina (3-13-12) FGA: 10 at Delaware (1-11-12) FTM: 3 vs. USC Upstate (3-18-12) & Fairfield (12-29-12) FTA: 3 vs. VMI (12-22-11), USC Upstate (3-18-12), Fairfield (12-29-12) REBS: 10 vs. Towson (1-30-13) STLS: 5 vs. Towson (1-7-12) AST: 4 vs. UNCW (1-25-12) BLKS: 5 vs. Georgia St (1-19-13) & Towson (1-30-13) & Mason(2-4-13) MINS: 36 at JMU (1-26-13) & Mason (2-4-13)

NICK WRIGHT

Points: 24 vs. Vermont (11-23-11) FGM: 9 vs. Vermont (11-23-11) FGA: 12,vs. Vermont (11-23-11) FTM: 8 vs. ECU (11-29-11) & Northeastern (12-3-11) FTA: 14 v. ECU (11-29-11) REBS: 10 vs. Vermont (11-23-11) AST: 1 at Liberty (11-19-09) & UNCW (1-13-10) BLKS: 4 vs. ECU (11-29-11) STLS: 2 vs. Towson (3-6-10) & Kentucky (11-20-11) MINS: 39 vs. Vermont (11-23-11)



OLD DOMINION UNIVERSITY

ODU IN POST SEASON PLAY

NCAA	NIT
1979-80	1976-77
1981-82	1978-79
1984-85	1980-81
1985-86*	1982-83
1991-92	1983-84
1994-95*	1987-88
1996-97	1992-93
2004-05	1993-94
2006-07	1998-99
2009-10*	2005-06*
2010-11*	(Reached semifinals)
* Advanced to 2nd round	,
	CIT
CBI	2008-09 (Champions)
2007-08	2011-12 (Quarter Finals)

ODU ACADEMIC SUCCESS

Old Dominion University student athletes continue to excel in the classroom during the 2012 fall semester with 133 student athletes, cheerleaders and dance team members earning Dean's List honors with a 3.4 grade point average or higher. Junior Stuart McEwen earned Dean's List honors in the Fall. Anton Larsen along with Trian Iliadis were named to the CAA's All-Academic squad.

ODU student athletes top majors are: Physical Education (includes Exercise Science, H&PE and Sports Management), Biology, Communications and Business.

ODU'S CAA SCHOLAR ATHLETES OF THE YEAR

2005	Alex Loughton
2007	Jonathan Adams
2011	Trian Iliadis

MONARCH'S 2012-13 TV SCHEDULE

Sun.	11/11	2 p.m.	UT San Antonio	Cox 11/Comcast Sportsnet
Sat.	11/24	8 p.m.	at Murray State	ESPN3.com
Tue.	12.4	7 pm.	Richmond	NBCSN
Fri.	12/7	9 pm.	VCU	NBCSN
Tues.	12/18	7:30 p.m.	at College of Charleston	ESPN3.com
Sat.	12/22	5:30 pm.	Virginia	(Gov. Inv.) NBCSN
Sat.	1/5	12 Noon	Delaware	Comcast Sportsnet
Thu.	1/10	7 p.m.	at George Mason	NBCSN
Sat.	1/26	4 p.m.	at JMU	Comcast Sportsnet
Mon.	2/4	7 p.m.	George Mason	NBCSN
Thu.	2/7	7 p.m.	at Drexel	NBCSN
Sat.	2/9	4 p.m.	Northeastern	Comcast
Mon.	2/11	7 p.m.	at Delaware	NBCSN
Sat.	2/16	12 noon	W&M	Comcast Sportsnet
Sun.	2/24	7 p.m.	at Hofstra	Comcast Sportsnet
Thu.	2/28	7 p.m.	Drexel	NBCSN
Sat.	3/2	12 noon	at Northeastern	Comcast Sportsnet

Networks:

CSN	COMCAST SPORTSNET MID-ATLANTIC
CSN+	COMCAST SPORTSNET MID-ATLANTIC PLUS
CSN NE	COMCAST SPORTSNET NEW ENGLAND
CSN P	COMCAST SPORTSNET PHILADELPHIA
TCNP	THE COMCAST NETWORK PHILADELPHIA
TCN MA	THE COMCAST NETWORK MID-ATLANTIC
CSS	COMCAST SPORTS SOUTHEAST
NBCSN	NBC SPORTS NETWORK

ODU CAA STARTS

Best CAA Starts 8-0 in 2004-05 9-1 in 2009-10 7-0 in 1994-95 6-1 in 2005-06 Worst CAA Starts 0-10 in 2012-13 1-5 in 1999-00



OLD DOMINION UNIVERSITY

ODU CAA STATISTICAL RANKINGS

Scoring Offense:	64.1	8th	
Scoring Defense:	70.5	11th	
FG PCT:	.402	10th	
FGPCT DEF:	.455	11th	
FT PCT:	.658	8th	
3PT FG PCT:	.274	11th	
REBS:	36.9	2nd	
REBS Margin:	+2.7	3rd	
AST:	12.6	5th	
STLS:	7.3	5th	
BKLS:	4.5	5th	

ODU HAS MADE EIGHT STRAIGHT POST SEASON APPEARANCES

2005 – NCAA (28-6) 2006 – NIT Semi-finals (24-10) 2007 – NCAA at large (24-9) 2008 - CBI Quarterfinals (18-16) 2009 - CIT CHAMPIONS (25-10) 2010 - NCAA 2nd Round (27-9) 2011 - NCAA 2nd Round (27-7) 2012 - CIT Tournament (22-14)

ODU'S TOP RPI'S

March 8, 2011 March 15, 2011 Jan. 15, 2006 #23 (NCAA) #29 (NCAA) #20 (Realtime)

MONARCHS SIGN TWO CAGERS

ODU announced two standout recruits who will be joining the Monarch family after signing National Letters of intent today for the 2013 14 season. They are: 6-7 forward Denzell Taylor (Toronto, Canada), and 6-2 guard Jordan Baker (Hampton, VA.) from nearby AAA State Champion Hampton High School.

Baker averaged 9.1 points, 5.2 rebounds and 3.2 steals per game last year for Hampton's AAA State Championship team. A clutch performer, Baker's three-pointer put the Crabbers in the lead late in its quarterfinal win over Nansemond River, then he scored 10 points in the fourth quarter against Petersburg High in the State Championship game.

Denzell Taylor's High School team, St. Benedict's Prep in Newark, NJ. went 35-3 last year. He averaged 10.6 points and led the team with an 11.4 rebounds per game average. He also played for CIA Bounce, a Toronto based AAU squad who reached the Nike's Elite Youth Basketball League Summer league championship.

INDIVIDUAL CAA RANKINGS

Scoring: REBS:	Painter Painter	12.9 8.3	16th 4th
FT:	Wright	o.s .755	401 13th
AST:	Palmore	3.1	8th
STLS:	Palmore	1.8	2nd

EXTRA MONARCH NOTES:

ODU shot a season best .589 and scored a season best 84 points Jim Corrigan won his first game as a Collegiate Head Coach vs. Drexel Richard Ross has blocked 30 shots the past 10 games(5 vs. GSU,Towson & Mason).

Dimitri Batten and Aaron Bacote dished out career high six assists vs. Mason. Donte Hill played 40 minutes at JMU and four Monarchs played 30 or more in that game.

DeShawn Painter has nine double-doubles this year

Dimitri Batten scored 25 vs. Northeastern and 23 vs. Virginia.

2012 NATIONALLY RANKED MONARCHS

Chris Cooper	20th - Rebounding 10.1
Chris Cooper	14th - Double-Doubles 17
Kent Bazemore	26th - Steals 2.1
Team	30th - FG PCT Defense 40.2
Team	50th - Scoring Defense 62.1
Team	T-20th - Rebound Margin +6.1
Team	10th - Steals 8.8

ODU'S TOP SENIOR CLASSES BY CAREER WINS

• 2012	101	• 2010	94
• 2011	97	• 2007	93
• 2008	94		

CONNECT WITH ODU BASKETBALL

Facebook: www.facebook.com/ODUBasketball

Twitter: www.twitter.com/ODUMBB www.twitter.com/ODUsports

Connect with all other ODU Athletic teams at www.odusports.com/social



OLD DOMINION UNIVERSITY

MONARCH BASKETBALL ROSTER

ALPHABETICAL

No.	Name	POS	CL	HT	WT	Hometown/ High School
12	Ekene Anachebe	С	FR	6-9	265	Fayetteville County, GA/Fayette County
2	Aaron Bacote	G	FR	6-5	175	Hampton, VA/Bethel HS
4	Dimitri Batten	G	RS SO	6-3	190	Newport News, Va./Kecoughtan HS
15	Deion Clark	G	FR	6-3	198	Naples, FL/Barron Collier
25	Donte Hill	G	JR	6-4	205	Virginia Beach, Va./Norfolk Collegiate HS
40	Anton Larsen	C/F	RS SO	7-0	240	Copenhagen, Denmark/Oster Farimagsgades
21	Stuart McEwen	F	FR	6-9	201	Sydney, Australia/St. Thomas Moore Prep
10	Ambrose Mosley*	G	FR	6-1	166	Jacksonville, FL/First Coast
11	DeShawn Painter	С	SR	6-9	235	Norfolk, VA/Booker T. Washington
3	Keenan Palmore	С	FR	6-1	174	Stone Mountain, GA/Paideia School
23	Richard Ross	F	RS SO	6-7	210	Hirschi HS/Wichita Falls, TX.
10	Martin Shaw	G	FR.	6-0	170	Hampton, VA/Kecoughtan HS
1	Nick Wright	F	RS SR	6-8	208	Suffolk, VA/Nansemond River HS
* Redshirt						
NUM	NUMERICAL					

No.	Name	POS	CL	HT	WT	Hometown/ High School
1	Nick Wright	F	RS SR	6-8	208	Suffolk, VA/Nansemond River HS
2	Aaron Bacote	G	FR	6-5	175	Hampton, VA/Bethel
3	Keenan Palmore	G	FR	6-1	174	Stone Mountain, GA/Paideia School
4	Dimitri Batten	G	RS SO	6-3	190	Newport News, VA./Kecoughtan HS
10	Martin Shaw	G	Fr.	6-0	170	Hampton, VA/Kecoughtan HS
10	Ambrose Mosley*	G	FR	6-1	166	Jacksonville, FL/First Coast
11	DeShawn Painter	С	SR	6-9	235	Norfolk, VA/Booker T. Washington
12	Ekene Anachebe	С	FR	6-9	265	Fayetteville County, GA/Fayette County
15	Deion Clark	G	FR	6-3	198	Naples, FL/Barron Collier
21	Stuart McEwen	F	FR	6-9	201	Sydney, Australia/St. Thomas Moore Prep
23	Richard Ross	F	RS SO	6-7	210	Hirschi HS/Wichita Falls, TX.
25	Donte Hill	G	JR	6-4	205	Virginia Beach, VA./Norfolk Collegiate HS
40 * Redshi	Anton Larsen	CF	RS JR	7-0	240	Copenhagen, Denmark/Oster Farimagsgades

Coaching Staff

INTERIM HEAD COACH: Jim Corrigan (Duke '80) 19th season ASSISTANTS: Rob Wilkes 10th season (Stetson '93) John Richardson 6th season (Elizabeth City St. '95) DIR. OF BASKETBALL OPERATIONS: Drew Williamson (ODU '07) 2nd season

Pronunciation Guide

Dimitri Batten Aaron Bacote Ekene Anachebe Deion Clark Da-Mee-Tree Bay coe Eck-Ah-Nay Ah-notch-Ah-Bay Dee-on



OLD DOMINION UNIVERSITY





JIM Corrigan

Interim Head Coach Duke '80 19th season at Old Dominion




R-Sr., Forward, 6-8, 208, Suffolk, VA



R-So., Guard, 6-3, 190, Newport News, Va.



Fr., Center, 6-9, 265, Fayettville County, GA



R-So., Forward, 6-7, 210, Wichita Falls, TX



AMBROSE MOSLEY

Fr., Guard, 6-1, 166, Jacksonville, FL



Fr., Guard, 6-3, 198, Naples, FL



Jr., Guard, 6-4, 205, Virginia Beach, VA





DESHAWN
PAINTERImage: Sr. Center, 6-9, 235, Norfolk, VA





R-Jr., Center/Forward, 7-0, 240, Copenhagen, Denmark

OLD DOMINION UNIVERSITY

CAA ALL-CONFERENCE TEAMS

FIRST TEAM ALL-CAA

Kent Bazemore, Old Dominion Bradford Burgess, VCU Frantz Massenat, Drexel Ryan Pearson, George Mason Keith Rendleman, UNCW	CL. Sr. So. Sr. Jr.	POS. G G/F F F	6-5 6-6	
SECOND TEAM ALL-CAA	CI.	Pos.	Ht.	
Chris Cooper, Old Dominion Samme Givens, Drexel Jamelle Hagins, Delaware Mike Moore, Hofstra Devon Saddler, Delaware	Sr. Sr. Jr. Sr. So.	F F G G	6-9 6-5 6-9 6-5 6-2	
CAA ALL-DEFENSIVE TEAM	CI.	Pos.	Ht.	
Kent Bazemore, Old Dominion* Eric Buckner, Georgia State Jamelle Hagins, Delaware Robert Nwankwo, Towson Briante Weber, VCU	Sr. Sr. Jr. Sr. Fr.	G F	6-5 6-10 6-9 6-8 6-3	
CAA ALL-ACADEMIC FIRST T	EAM Cl.	Pos.	Ht.	
Jihad Ali, Georgia State Trian Iliadis, Old Dominion Quinn McDowell, William & Mary Dwan McMillan, Hofstra Tim Rusthoven, William & Mary	Sr. Sr. Sr. Sr. So.	F0S. G G G/F G F	6-5 6-3	

* Defensive Player of the Year

ODU BENCH SCORING / OPP

Holy Cross	12/16	Georgia State	13/8
Morgan State	16/21	George Mason	24/18
UTSĂ	36/3	Drexel	24/13
Cleveland State	24/3	Northeastern	35/0
VMI	16/21	Delaware	19/15
Murray St.	38/5	W&M	14/6
W&M	19/10	UNCW	21/14
Richmond	12/25		
VCU	19/11		
UCF	14/8		
Coll. of Charleston	10/14		
Virginia	23/24		
Fairfield	5/14		
JMU	20/12		
Delaware	14/8		
George Mason	9/58		
UNCW	20/11		
GSU	19/7		
JMU	13/14		
Towson	15/14		1

ODU'S RECORD WHEN

ODU scores 40-49 points ODU scores 50-59 points ODU scores 60-69 points	0-3 0-5 1-5
ODU scores 70-79 points	2-8
ODU scores 80-89 points	1-0
ODU scores 90 or more	
OPP score less than 40	0-0
OPP score 40-49 points	0-1
OPP score 50-59 points	0-3
OPP score 60-69 points	4-3
OPP score 70-79 points	1-10
OPP score 80-89 points	1-5
OPP score 90 or more	0-0
ODU Leads At Halftime	3-2
Tied at Halftime	0-2
ODU Trailing at Haltime	1-19

FIELD G	GOALS
ODU shoots 50% or better	1-1
ODU shoots 40-49%	2-10
ODU shoots 39% or lower	1-12

REBO	UNDS	
ODU Outrebounds OPP OPP Outrebound ODU	3-14 1-8	
Even	0-2	

DAYS OF THE WEEK

0-2
0-1
1-4
1-1
0-3
2-10
0-1
3-12

CAREER STARTS BY YEAR

	11	12	13
Batten	-	9	8
Wright	-	28	11
Ross	-	2	16
Hill	-	23	25
Bacote	-	-	19
Palmore	-	-	20
Painter	-	-	24
Clark	-	-	8
Larsen	0	1	3

OLD DOMINION UNIVERSITY

TED CONSTANT CENTER RECORDS

TED CONSTANT CENTER MILESTONES

Groundbreaking: June 19, 1999 Arena opens on: Oct. 25, 2002 First Concert Event: Roberta Flack & Norfolk Symphony (Nov. 17, 2002) First Basketball Game: Blue-White Exhibition (Oct. 26, 2002) First Regular Season Men's game: Nov. 24, 02 vs. North Carolina First Basket: 19:16 by Ricardo Marsh dunk vs. UNC First Trey: 16:25 by Jawad Williams of UNC First ODU Frey: 15:00 by John Walle First Free Throw Made: 14:39 by Sean May of UNC First Free Throw Made: 14:22 Rasheed Wright Longest Game: Two overtimes (ODU vs. Charlotte) Dec. 6, 03 100th win at the Ted: 1-16-10 vs. Drexel, 71-48

ODU CONSTANT CENTER INDIVIDUAL RECORDS

Points: 45, by Alex Loughton vs. Charlotte (20t), Dec. 6, 2003 Field Goals Made: 17, by Alex Loughton vs. Charlotte, Dec. 6, 03 Field Goals ATT: 23, by Alex Loughton vs. Charlotte, Dec. 6, 03 Three Point FG Made: 6/8, by Brian Henderson vs. Marist, Feb. 18, 06 Three Point FG ATT: 9 by Marsharee Neely vs. UAB (11-22-08) Three Point FG PCT: 100(5-5) by Alex Loughton vs. Charlotte, Dec. 6, 03 Free Throws Made: 12(12-14) by Isaiah Hunter vs. Delaware, Feb. 14, 04 Free Throws ATT: 15, by Kent Bazemore vs. Drexel, Feb. 25, 2012 Best Free Throw PCT: 1000(10-10) by Alex Loughton vs. Liberty, Dec 18, 03 Rebounds: 22, by Chris Cooper vs. JMU, Feb. 2, 2012 Assists: 11, by Troy Nance vs. Delaware (1-15-03), & by Kent Bazemore vs. Northeastern (1-5-11) Steals: 8 by Brandon Johnson vs. George Mason (1-6-07) Blocked Shots: 7, by Sam Harris vs. VMI (12-1-04) & Toledo (11-16-07)

ODU CONSTANT CENTER TEAM RECORDS

Points: 102 vs. Charlotte (12-6-03) in overtime; vs. Longwood 98 (11-17-09) (regulation); & vs. 88 in regulation vs. Towson (1-31-04) Fewest Points: 42 vs. Northeastern (1-24-09) Field Goals Made: 40, vs. Charlotte (12-06-03) Field Goals ATT: 77 vs. Charlotte (12-06-03) FG PCT: .627 (32-51) vs. Towson (1-29-11) Three Point FG Made: 13 (13-26) vs. Charlotte (12-6-03) & (13-25) vs. JMU (2-2-12) Three Point FG Made in One Half: 9, in 1st vs. Hofstra (3-1-03) Three Point FG ATT: 26 vs. Charlotte (12-6-03) Three Point FG PCT: .625 (10-16) vs. DePaul (12-17-05) & vs. GAST (1-13-09) Free Throws Made: 29 (29-46) vs. VMI (12-22-11) Free Throws ATT: 46, vs VMI (12-22-11) Best Free PCT: .933 (14-15) vs. St. Joseph's (11-29-03) Rebounds: 64, vs. UMES (12-9-10) Assists: 31 vs. Charlotte (12-06-03) Steals: 16, vs St. Joseph's (12-22-04) Turnovers: 25, vs. Charlotte (12-6-03) Blocked Shots: 17, vs. VMI (12-1-04)

OPPONENT CONSTANT CENTER INDIVIDUAL RECORDS

Points: 35, by Norris Cole of Cleveland State (2-20-11)

Three Point FG Made: 8, by Robert Vaden of UAB (11-22-08), Norris Cole of Cleveland State (2-20-11), & Troy Daniels (12-7-12)

Best Opponent FT PCT: 1000(6-6) by Keith Waleskowski of Dayton(12-20-02)

Rebounds: 17, by Jason Tomphson of Rider (3-18-08/CBI) and Jerrelle Benimon of Towson (1-30-13)

Assists: 10, by Demon Brown of Charlotte (12-6-03) & Jose Juan Barea of NE (1-7-06) Blocked Shots: 9, by Sean James of NE (1-7-06) and Damian Sanders of Duquesne (12-30-09) Free Throws Made:19 by Jarvis Threatt of Delware (1-5-13) Free Throws ATT: 20 by Jarvis Threatt of Delaware (1-5-13)

NO PLACE LIKE THE TED

2002-03	8-6	
2003-04	11-4	
2004-05	14-1	
2005-06	14-1	
2006-07	15-2	〒1173131777F
2007-08	13-4	CONCTANT
2008-09	16-3	CONSIANI
2009-10	15-0	CONVOCATION CENTER
2010-11	14-2	OLD DOMINION UNIVERSITY
2011-12	10-7	
Totals:	130-30	0 (.818)

OPPONENT CONSTANT CENTER TEAM RECORDS

Points: 105 by Charlotte (12-6-03) in overtime Regulation: 76 by William & Mary (2-25-04) Fewest Points: 34 by Northeastern (1-5-11) Field Goals Made: 41 by Charlotte (12-6-03) Best Field Goal PCT: 662 (28-42) by JMU (1-7-09) Lowest OPP FG PCT: 217 (13-60) by Toledo (11-16-07) Three Point FG Made: 12 by Belmont (3-23-09). Cleveland State (2-20-11), & UTSA (11-11-12) Three Point FG Attempted: 38 by Belmont (3-23-09) Best 3PT FG PCT: 533 (8-15) by William & Mary (2-25-04) Free Throws Adae: 41 by Delaware (1-5-13) Free Throws Attempted: 50 by Delaware (1-5-13) Best FT PCT: 100 (9-9) by Towson (1-2-03) Rebounds: 49 by Drexel (1-3-04) & towson (1-30-13) Fewest Rebounds: 12 by Towson (1-29-11) Assists: 22 by Charlotte (12-6-03) Steals: 15 by UNC Williamigton (1-7-06) Turnovers: 26 by VMI (12-1-04)

TOP SINGLE GAME CROWDS

1. 8474 vs. UNC Wilmington (1-22-05) 2. 8472 vs. JMU (2-2-12) 8472 vs. VCU (2-11-12) 8472 vs. Drexel (2-25-12) 5. 8460 vs. Missouri (12-30-11) 8460 vs. William & Mary (1-28-12) 7. 8457 vs. Virginia Commonwealth (1-22-11) 8457 vs. James Madison (1-19-11) 8457 vs. Georgetown (11-12-10) 8457 vs. Richmond (12-1-10) 8457 vs. Wiiliam & Mary (2-26-11) 12. 8438 vs. Virginia Commonwealth (2-12-05) 13. 8424 vs. North Carolina (11-24-02) 8424 vs. Virginia Tech (12-30-05) 8424 vs. Virginia Commonwealth (1-14-06) 8424 vs. James Madison (2-4-06) 8424 vs. Virginia Commonwealth (2-10-07) 8424 vs. Georgetown (11-28-07) 8424 vs. Virginia Tech (12-16-07) 8424 vs. Virginia Commonwealth (1-19-08) 8424 vs. George Mason (1-31-09) 8424 vs. Virginia Commonwealth (2-14-09) 8424 vs. George Mason (2-13-10) 8424 vs. Virginia Commonwealth (2-27-10) 25. 8418 vs. Virginia Commonwealth (2-1-03) 26. 8344 vs. George Mason (1-8-11) 27. 8328 vs. Cleveland State (2-20-11) 28. 8209 vs. George Mason (2-9-08) 29. 8181 vs. Towson (1-29-11) 30. 8080 vs. VCU (12-7-12) . 8050 vs. Hofstra 2-23-05 31 32. 8042 vs. Delaware (2-2-11) 33. 8041 vs. George Mason (2-28-04) 34. 8022 vs. Bucknell (2-23-08) 35, 8015 vs. William and Mary (2-3-10) 36. 8005 vs. Marist (2-18-06)

SPORTS INFORMATION

Asst. AD For Athletic Communications: Carol Hudson, Jr. OFFICE PHONE: 757-683-3372 E-MAIL: chudson@odu.edu HOME PHONE: 757-625-2061 ASST Communications Dir.: Eric Bohannon E-Mail Address: ebohanno@odu.edu ASST AD creATIVE SERVICES: Tina Price E-Mail: bwaring@odu.edu ASST AD CREATIVE SERVICES: Tina Price E-MAIL ADDRESS: tprice@odu.edu DIRECTOR OF CREATIVE SERVICES: Chrisie H. Brown E-Mail Address: chenn@odu.edu FAX NUMBER: 757-683-3119 DIRECTOR OF BROADCASTING: Ted Alexander E-Mail Address: tzlaexan@odu.edu MAIL ADDRESS: m. 1102/ Jim Jarrett Athletic Admin. Bldg/Norfolk, Va. 23529-0201 PRESS ROW NUMBERS: 757-683-5596 ATHLETIC TICKET OFFICE: 757-683-4444 RADIO STATIONS OF THE MONARCHS: WXEZ 94.1/ESPN1310 PHONE: 757-434-0746 STATION PHONE: 757-671-1000 STATION FAX: 757-671-1313 CONSTANT CENTER CONTACT: Mike Fryling OFFICE PHONE: 757-683-5762

OLD DOMINION UNIVERSITY

ODU 1,000 CAREER PT. CLUB

1. Valentine, Ronnie	101	976-80	2,204	21.8
2. Anthony, Leo	82	1957-61	2,181	26.6
3. Hodge, Odell	128	1992-97	2,117	16.5
4. Sessoms, Petey	123	1991-95	1,985	16.1
5. Carver, Anthony	110	1986-90	1,958	17.8
6. Gatling, Chris	85	1988-91	1,811	21.3
7. McAdoo, Ronnie	118	1978-82	1,776	15.1
8. Twardzik, Dave	82	1969-72	1,660	20.2
9. Copeland, Joel	81	1970-74	1,657	20.5
10. Loughton, Alex	124	2002-06	1,646	13.3
11. Lee, Gerald	137	2007-10	1,624	11.9
12. Gattison, Kenny	122	1982-86	1,623	13.3
13. Jackson, Keith	117	1989-93	1,592	13.6
14 McDonald, Darrin	113	1985-90	1,564	13.8
15. Thomas, Keith	121	1982-86	1,530	12.6

ODU ALL TIME REBOUNDERS

1. Leddy, Randy	90	4	1962-66	1,153	12.8
2. West, Mark	117	4	1979-83	1,113	9.5
3. Hodge, Odell	128	4+	1992-97	1,086	8.5
4. Washington, Wilson	81	3	1975-77	1,011	12.5
5. Gattison, Kenny	122	4	1982-86	963	7.9
6. McAdoo, Ronnie	118	4	1978-82	953	8.1
7. Loughton, Alex	124	4	2002-06	952	7.7
8. Valentine, Ronnie	101	4	1976-80	949	9.4
9. Copeland, Joel	81	4	1970-74	939	11.6
10. Hassell, Frank	138	4	2008-11	909	6.6
11. Gatling, Chris	85	3	1988-91	859	10.1

ALL TIME GAMES PLAYED

1.	Kent Bazemore	2008-12	140
2.	Ben Finney	2008-11	139
3.	Frank Hassell	2008-11	138
	Darius James	2008-11	138
5.	Gerald Lee	2007-10	137
6.	Jonathan Adams	2006-09	135
7.	Brian Henderson	2005-08	134
8.	Marquel DeLancey	2009-12	132
9.	Drew Williamson	2004-07	130
10.	Valdas Vasylius	2004-07	129
	Arnaud Dahi	2004-07	129
12.	E.J. Sherod	1993-97	128
	Odell Hodge	1992-97	128
14.	Brandon Johnson	2005-08	127
15.	Keyon Carter	2008-11	127

ODU ALL TIME STEALS LEADERS

1. Smith, Frank 2. Bazemore, Kent 3. Brandon Johnson 4. Drew Williamson T5.Byers, Mike T5.Finney, Ben 7. Caruthers, Joey 8. Robinson, Grant 9. Swann, Kevin 10. McDonald, Darrin 11. Thomas, Keith	1984-88 2009-pres. 2005-08 2004-07 1995-99 2008-11 1973-77 1979-83 1989-94 1985-90 1982-86	295 250 238 215 189 189 188 184 179 165 160
11. Thomas, Keith	1982-86	160

ODU IN THE CAA

ODU has won more CAA Titles than any other current member.

- ODU (1992,1995,1997, 2005, 2010, 2011) • 6
- VCU • 5
- George Mason UNCW • 4
- 4

ODU ALL TIME CAA RECORD

1991-92 1992-93 1993-94 1994-95 1995-96 1996-97 1997-98 1998-99 1999-00 2000-01 2001-02 2002-03 2002-03 2003-04 2004-05 2005-06 2006-07 2007-08 2008-09 2009-10 2010-11 2011-12	8-6 11-3 10-4 12-2 12-4 10-6 8-8 10-6 6-10 7-9 7-11 9-9 11-7 15-3 13-5 15-3 15-3 12-6 15-3 14-4 13-5	4th* 2nd 1st 1st* 2nd 1st* 2nd 6th 5th 6th 6th 6th 4th 2nd 4th 2nd 4th 2nd 4th 2nd 4th 2nd 4th 2nd 4th 2nd 4th 2nd 4th 2nd 4th 2nd 4th 2nd 4th 2nd 4th 2nd 4th 2nd 6th 4th 2nd 6th 4th 2nd 6th 4th 2nd 6th 4th 2nd 6th 4th 2nd 6th 4th 2nd 6th 4th 2nd 6th 4th 2nd 6th 4th 2nd 6th 4th 2nd 6th 4th 2nd 6th 4th 2nd 6th 4th 2nd 6th 4th 2nd 6th 4th 2nd 6th 2nd 8th 2nd 8th 2nd 8th 2nd 8th 2nd 8th 2nd 8th 2nd 8th 2nd 8th 2nd 8th 2nd 8th 2nd 8th 2nd 8th 2nd 8th 2nd 8th 2nd 8th 2nd 8th 2nd 8th 2nd 8th 2nd 8th 2nd 8th 2nd 8th 2nd 8th 2nd 8th 2nd 8th 8th 2nd 8th 2nd 8th 2nd 8th 2nd 8th 2nd 8th 2nd 8th 2nd 8th 2nd 8th 2nd 8th 2nd 8th 2nd 8th 2nd 8th 2nd 8th 2nd 8th 2nd 8th 2nd 8th 2nd 8th 2nd 8th 2nd 8th 2nd 8th 2nd 8th 2nd 8th 2nd 8th 2nd 8th 8th 8th 8th 8th 8th 8th 8th 8th 8th
------------------------------------------------------------------------------------------------------------------------------------------------------------------------------------------------------------------------------------------------	------------------------------------------------------------------------------------------------------------------------------------------------------------------	-------------------------------------------------------------------------------------------------------------------------------------------------------------------------------------------------------------------------------------------------------------------------------------------------------------------------------------------------------------------------------------------------------------------------------------------------------------------------------------------------------------------------------------------------------------------------------------------------------------------------------------------------------------------------------------------------------------------------------------------------------------------------------------------------------------------------------------------------------------------------------------------------------------------------------------------------------------------------------------------------------------------------------------------------------------------------------------------------------------------------------------------------------------------------------------------------------------------------------------------------------------------------------------------------------------------------------------------------------------------------------------------------

ODU WINS OVER NATIONALLY RANKED TEAMS

Since 1976-77 ODU has beaten 10 nationally ranked teams in 37 games.

2009-10	W	at #11 Georgetown, 61-57
2006-07	W	at #8 Georgetown, 75-62
1994-95	W	#9 Villanova, 89-81 (3 ot)-NCAA 1st Round
1993-94	W	#22 Virginia, 76-69 (Norfolk Scope)
1985-86	W	at #19 Richmond, 62-59
	W	at #20 Western Kentucky, 62-59
	W	#19 Western Kentucky, 74-61 (Norfolk Scope)
1984-85	W	at #20 UAB, 59-58
1980-81	W	at #1 DePaul, 63-62
1979-80	W	#3 Syracuse, 68-67 (Norfolk Scope)



OLD DOMINION UNIVERSITY

ALL-TIME SERIES WITH CAA TEAMS

Delaware

Series Record: ODU leads, 14-8 Last UD Win: 2-11-13; 75-73(A) Last ODU Win: 3-3-12: 88-74 (CAA Tournament)

Drexel

Series Record: ODU Leads, 12-8 Last Drexel Win: 3-4-12; 78-51 (CAA Tournament) Last ODU Win: 2-7-13; 78-66 (A)

George Mason

Series Record: ODU Leads, 34-21 Last Mason win: 2-4-13; 85-74 (H) Last ODU Win: 1-8-11; 69-65 (H)

Hofstra

Series Record: ODU Leads, 15-8 Last Hofstra win: 2-10-9; 60-51 (A) Last ODU Win: 1-14-12; 69-61 (H)

James Madison

Series Record: ODU leads, 55-25 Last JMU Win: 1-26-13; 56-46(A) Last ODU Win: 2-2-12 ; 80-71 (H)

UNCW

Series Record: ODU leads, 30-18 Last UNCW Win: 1-16-13; 65-50(A) Last ODU Win: 2-20-13; 84-61 (H)

Towson

Series Record: ODU leads, 26-2 Last TU Win: 1-30-13; 68-66 (H) Last ODU Win: 1-18-12; 71-41 (A)

William & Mary Series Record: ODU leads 66-18 Last W&M Win: 2-16-13; 74-62(H) Last ODU Win: 2-22-12; 65-60(ot) H

Georgia State

Series Record: ODU leads, 15-4 Last GSU Win: 2-2-13; 83-63 (A) Last ODU Win: 2-22-12; 65-60 (OT) (A)

Northeastern

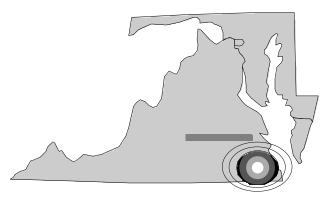
Series Record: ODU leads, 7-5 Last NU Win: 2-9-13; 79-74(ot) H Last ODU Win: 1-23-12; ODU, 69-57(H)

DID YOU KNOW

- ESPN Sportscenter anchor Jay Harris is a 1987 ODU graduate.
- Of the nine Monarchs who have played in the NBA, two were first round draft picks. Chris Gatling (16^{th} overall in 1991 by Golden State) and Cal Bowdler (17^{th} overall in 1999 by Atlanta). Gatling played in the 1997 NBA all-star game.
- The nickname of the state of Virginia is the "Old Dominion."
- Baseball pitcher Justin Verlander (2012) helped the Detroit Tigers • reach the World Series and was named AL Rookie of the Year. In 2011. Verlander was named AL MVP and Cy Young Winner
- Former ODU cheerleader, Mary Maniscalco-Theberge ('78) is the first female to hold the position of Chief of Surgery at Walter Reed Army Medical Center.

ABOUT NORFOLK / HAMPTON ROADS AREA

- . The Hampton Roads area is comprised of seven cities and has a combined population of approximately 1.5 million, making it the 27th largest metropolitan area in the United States.
- · Virginia Beach is the world's largest resort city and largest populated city in Virginia.
- Virginia Beach has the longest stretch of beach in the World (approx. 27 miles) and has more hotels than any other city its size.
- Norfolk, 1998 Best Big City in the South by Money Magazine, is home to the world's largest Naval installation.
- Norfolk is home to the Norfolk Tides, the Baltimore Orioles AAA affiliate and resides in Norfolk's 12,000 seat Harbor Park in downtown Norfolk.



HISTORY

FIRST YEAR OF BASKETBALL: 1930-31 OVERALL ALL-TIME RECORD: 1240-857 (.591) (82 years) FIRST YEAR OF DIV. I. BASKETBALL: 1976-77 DIVISION I ALL-TIME RECORD: 683-430 (.608) (36 yrs) NO. YRS IN NCAA TRN/LAST: 11/ 2011, lost to #8 seed Butler, 60-58 NO. YRS IN NIT TRN/LAST: 10/ 2006 semi-finals, lost to Michigan, 66-43



OLD DOMINION UNIVERSITY

TRACKING THE MONARCHS

ON THE INTERNET

The official Old Dominion athletics website at www.odusports.com carries the most up-to-date information on the Monarchs. Bios, game stories, stats, and box scores can be found along with game notes the morning of the scheduled contest. Live play-by-

play statistics from Gametracker is available for all Monarch home games at the Ted Constant Convocation Center and selected road games.



ON THE RADIO

The Monarch games are aired on ESPN 94.1 FM, a 40,000 watt station with a signal strength that stretches to the Northern Neck and Eastern Shore, west to Richmond and south to northeastern North Carolina.



STREAMING THE GAME

All fans can now watch and listen to the Monarchs over the internet with MonarchTV Access to all Old Dominion's contests both home and away. All home games will be videostreamed live from the Constant Center. Fans can enjoy both for a monthly fee of \$7.95 or \$54.95 for the 2011-12 athletic season. Users may have to install Microsoft Silverlight.

ODU SETS SCHOOL ATTENDANCE MARK

SEASON TICKETS SOLD OUT

The second year in a row, ODU has sold out of its 5,000 season tickets for the lower bowl of the Constant Center.

During the 2010-11 season, ODU sold out five home games and nine were crowds of over 8,000 to bring the season attendance average to 7,745 breaking the previous mark of 7,492 in the 1979-80 season.

TOP SEVEN ODU HOME ATTENDANCES

1.	2010-11	7,745
2.	2011-12	7,629
3.	1979-80	7,492
4.	1977-78	7,317
5.	1980-81	7,002
6.	2009-10	6,995
7.	2007-08	6,756

MEET THE MONARCHS

Old Dominion Athletic Foundation Breakfast at the Ted Constant Convocation Center Big Blue Room.

7:30 a.m. - 9:00 a.m. • \$5.00

Jan. 4, 2013 Jan. 18 , 2013 Feb. 15, 2013

ATHLETICS

Old Dominion University's athletic program is among the most successful in the United States, boasting 32 team and individual national championships, including three in women's basketball, nine in field hockey, 15 in sailing, a men's basketball Division II title, three individual wrestling Division II national championships, and one women's tennis clay court national crown.

The Department of Intercollegiate Athletics is home for Old Dominion University's 18 varsity programs for men and women. ODU offers competitive programs for studentathletes in the following sports: men's and women's soccer, field hockey, men's and women's sailing, men's and women's basketball, wrestling, men's and women's golf, men's and women's tennis, baseball, and women's rowing. Football began in the fall of 2009, and in just its third year advanced to the FCS Playoffs. ODU also plans to begin softball and women's volleyball in the near future.

Old Dominion University is a Division I member of the National Collegiate Athletic Association (NCAA) and the Colonial Athletic Association (CAA). The 12 teams of the Colonial Athletic Association include: The University of Delaware in Newark, DE, Drexel University in Philadelphia, PA, George Mason University in Fairfax, VA., Georgia State University in Atlanta, GA, Hofstra University in Hempstead, NY, James Madison University in Harrisonburg, VA, the University of North Carolina at Wilmington in Wilmington, NC., Northeastern University in Boston, MA, Towson University in Towson, MD., and the College of William and Mary in Williamsburg, VA.

TICKET INFORMATION

Season tickets may be purchased through the Old Dominion University Ticket Office for all home games. Prices are \$210 for adults. University Faculty/Staff, Military, Young Alumni, and senior citizens (55 or older) can purchase season tickets for \$192. Family Plan tickets allow a family of two adults and two children (17 years and younger) to purchase season tickets for only \$420. Individual games are \$16 for adults and \$13 for children, University faculty/staff and military. For additional information, contact the ticket office at 757-683-4444 or the website at WWW.ODUSPORTS.COM.

2011-12	Dec. 30	vs. Missouri	ESPNU
2010-11	Jan. 13	at Drexel	ESPNU
	Jan. 29	vs Towson	ESPNU
	Feb. 12	at VCU	ESPN2
	Feb. 20	vs. Cleveland State	ESPN2
	Feb. 24	at JMU	ESPNU
	Mar. 7	vs. VCU	ESPN
2005-06	Wisconsi	0 1	s - Paradise Jam Final
			(NIT), Michigan (NIT)
1985-86	Un ESPN	6 times and CBS onc	e (vs. Duke in NCAA 2nd

round)



OLD DOMINION UNIVERSITY PROPOSED ODU PRACTICE FACILITY GETS GENEROUS GIFT

The proposed basketball practice facility at Old Dominion University is one step closer to reality with the announcement today of a generous gift from Elza Mitchum of Chesapeake, VA., and the Mitchum family to the Old Dominion Athletic Foundation to name the practice facility in honor of their parents.

"The Mitchum Family has been a part of the ODU family for quite some time. Several family members have attended the university, and sports have played a significant role in our family's lives," says Elza Mitchum. "We have been blessed with sustained business growth, and now wish to share in our success with a gift to ODU, in honor of our parents, Bernett & Blanche Mitchum for The Bernett & Blanche Mitchum Basketball Practice Facility. We are extremely pleased and proud that the facility will be of major importance to the ODU Basketball Program for years to come."

The basketball support complex will be adjacent to the Ted Constant Convocation Center on Monarch Way, and will be home for both the men's and women's basketball programs. The state of the art facility will include practice courts, offices, locker rooms, a lounge and weight training room.

"We are extremely grateful for Elza Mitchum, his family and their business C & M Industries for their support of this critical basketball practice facility project. Their generosity will positively impact future generations of ODU men's and women's basketball student athletes and coaches", remarks director of athletics Dr. Wood Selig. "Not only is the Mitchum family supporting ODU, but they are creating an everyday reminder of Bernett and Blanche Mitchum that will memorialize the significant role they served within their family. What a wonderful gesture for their family and our ODU community," says Dr. Wood Selig, the Old Dominion University director of athletics.

The basketball programs are currently housed in the Jim Jarrett Athletic Administration Building, where they have resided since 1991. The completion of the new facility will allow both teams to be located adjacent to their playing facility at the Constant Center.



OLD DOMINION UNIVERSITY

2012-13 OPTIMA HEALTH CHALLENGE STANDINGS

For the second consecutive year, William and Mary and Old Dominion have partnered with title sponsor, Optima Health, for the Optima Health Challenge.

The Optima Health Challenge is a running score of all the direct competitions between the two schools, with a champion being named at the end of the 2012-13 athletic season and receiving the Optima Health Trophy.

The scoring system awards 10 points for the overall winner in every regular season ODU-W&M athletic competition (for instance, in football, the winner of the Nov. 12th matchup will receive 10 points; in baseball, the winner of the regular season three-game series will receive 10 points).

A total of 120 points (10 points for Football, 10 points for MBB, 10 points for WBB, and 10 points per nine Olympic Sports) will be awarded for 2012-13. The winning school will be the first to tally 65 points.

2012-13 Optima Health Challenge Final Standings

Sport Football M. Soccer W. Soccer Field Hockey	Pts. Remaining 0 0 0 0	W&M 10 10	ODU 10 10
M. Basketball W. Basketball M. Swimming W. Swimming Baseball Lacrosse M. Tennis W. Tennis Totals	10 10 10 10 10 10 10 10 85	5 5 10 40	5 10 35

School needs 65 points to win.





November 9, 2012 Constant Center * Norfolk, VA	November 10, 2012 Constant Center * Norfolk, VA	November 11, 2012 Constant Center * Norfolk, VA	November 17, 2012 Wolstein Center * Cleveland, OH
HOLY CROSS46 OLD DOMINION45	MORGAN STATE 61 OLD DOMINION	UTSA	OLD DOMINION
HOLY CROSS	MORGAN STATE	UTSA	OLD DOMINION
FG FT MIN M-A Reb A Dudzinski 30 3-12 0-0 6 0 Barnel 29 6-13 0-1 4 0 6 Burrell 29 6-13 0-1 6 1 15 Miller 28 1-3 0-0 3 4 3 Goens 10 0-1 0-0 1 3 0 Goens 10 0-1 0-0 1 3 0 Hamilton 28 4-9 5-7 4 1 15 Morgan 3 0-0 0-0 1 3 0 Baker 7 0-0 1-2 1 0 1 Team TOTALS 200 16-54 6-11 30 12 46 Percentages: FC: .266 FT: .545 376 .333 (Bears 2.5 Burrell 3.7, Miller 1.5 (Bears 2.1 (Dudzinsi5, Bears 3.8 urrell 1.4 (Miller 1.5 Bears 5.1 (Morgan 1) Steals - 5 (Dudzinsi5, Bears 3.8 urrell 1.4 (Miller 1.5 Be	FG FT MIN M-A M-A Reb A TP Heath 12 1-1 0-0 3 0 2 Jackson 20 5-10 1-5 5 1 13 Chiles 3 3 9 0-1 5 1 3 Bozeman 30 2-8 0-0 5 2 13 Bozeman 30 2-8 0-0 2 6 Pretiow 3 0-0 0 2 0 Black 31 6-11 4-9 5 3 16 Bailey 5 0-0 0-0 2 0 0 3 Blossom 5 0-1 0-0 1 0 3 0 Duncan 24 1-4 0-2 4 1 2 Team 3 Totals 200 25-58 5-17 36 15 61	FG FT MIN M-A Mea Reb A TP Hill 38 6-12 0-0 9 3 14 Sims 33 3-7 0-2 5 0 9 Wilkins 23 1-1 2-2 2 4 Hale III 28 10-14 5-6 3 29 Burrage 36 6-15 5-6 6 3 20 Price 11 0-1 0-0 0 1 0 Thomas 13 0-1 1-20 2 2 1 Wood 2 0-1 0-0 1 0 0 Team 3 3 7 0-0 1 0 0 Team 3 3 14 79 Percentages: F6-500 FF.722 \$FG-462 (HIH 2.5, \$Ims 3.6, Hale 14/7, Burrage 3.7, Price 0.1, Thomas 2.1, Wiod 0.1) Turnovers -18(Hill 6, \$Ims 2. Vilkins 1, Burrage 3, Thomas 2, McGregor 2, Wiod 1) Steals -2 (Sims 1, Hale III 1) Blocks -1 (Hill 2)	FG FT MIN M-A M-A Reb A TP Wright 27 0-7 2-2 6 1 2 Ross 27 3-6 1-1 8 1 7 Larsen 16 3-9 0-0 3 0 6 Batten 26 3-5 3-4 4 0 9 Hill 30 1-6 5-8 1 3 7 Bacote 15 1-1 2-2 0 1 4 Palmore 23 2-4 5-5 3 1 9 Painter 22 2-6 3-4 1 7 Clark 14 1-3 2-2 4 3 4 Team 6 Totals 20 16-45 23-28 36 11 55 Percentages: FG-366 FT.821 3FG-000 31-165 1.55 1.94 1.92
Hin M-A M-A Reb A TP Wright 33 1-4 0-0 6 1 2 Painter 32 5-12 2-2 8 0 12 Bacote 33 1-4 1-4 6 1 3 Palmore 23 4-6 1-3 9 3 9 Hill 28 2-7 3-5 4 0 7 Batten 21 2-7 2-4 6 1 6 16 Clark 14 1-3 0-0 1 0 2 Ross 8 2-2 0-0 1 0 4 Larsen 8 0-1 0-0 0 0 0 0 Team 2 Totals 6 45 Ferontages 7 Winght 1, States -0, Stacote 4, Palmore 2, Blocks -7 1/Winght 1, States -1, Hill 3, Laters 0, Takes 1, States 2, Takes 2, Stacote 4, Palmore 2,	OLD DOMINION FG FT Min M-A M-A Reb A TP Wright 7 3-7 5-7 5 1 12 Painter 29 5-11 0-1 8 1 12 Painter 29 5-11 0-1 8 1 12 Paintore 4 3-6 6-8 7 4 12 Hill 33 3-8 3-6 5 1 10 Batten 1 3-8 3-6 5 1 10 Clark 8 1-1 0-0 1 2 2 Ross 15 2-4 0-0 3 0 1 Larsen 8 0-2 0-0 3 0 1 Totals 200 25-54 17-28 38 14 72 Percentages: FG-483 FT-607 376-313 Minter 3 1 3 1 <	Min Mi-A Mi-A Reb A TP Wright 29 2-7 2-2 6 1 7 Painter 1 2-7 2-4 4 0 6 Painter 1 7 2-7 2-4 4 0 6 Painter 1 1-5 0-0 1 1 2 1 1 1 1 1 1 1 1 1 1 1 1 1 1 1 1 1 1 1 1 1 1 1 1 1 1 1 1 1 1 1 1 1 1 1 1 1 1 1 1 1 1 1 1 1 1 1 1 1 1 1 1 1 1 1 1 1 1 1 1 1 1 1 1 1	Hin M-A M-A Reb A TP Grady 32 4-9 5-6 6 2 13 Mason 35 6-10 5-6 3 0 17 Kamczyc 33-7 3-3 1 7 10 Douglass 29 5-10 1-3 5 2 11 Lee 32 5-13 2-3 2 2 13 lvory 12 0-2 0-2 1 0 0 Forbes 9 1-3 0-0 2 0 3 Veira 1 0-0 0 0 Kamczyc 0 0 0 0 13 Scales 1 0-0 0 0 0 0 0 15 Scales 1 0-0 0 0 0 16 7 Precentage: Fc. 438 FF 50 0 0 0 14 Scales 10 0 1 Scales 10 <
Nevember 01, 0010	Officials: Potter, Smith, & Dorsey	December 1, 2012	December 4, 2012
November 21, 2012 Constant Center * Norfolk, VA	November 24, 2012 CFSB Center * Murray, KY	December 1, 2012 Kaplan Arena * Willamsburg, VA	December 4, 2012 Constant Center * Norfolk, VA
VMI76 OLD DOMINION	OLD DOMINION	OLD DOMINION	RICHMOND 80 OLD DOMINION
VMI FG FT MIN M-A M-A Reb A TP Okoye 30 9-18 3-5 7 3 22 Gore 33 1-6 0-2 6 5 2 Covington 37 4-10 5-7 10 1 13 Glasgow 35 5-10 2-4 1 5 13 Brown 16 2-2 0 1 1 5 Stephenson 10 2-3 2-2 1 0 6 Albritton 15 3-5 0-0 1 2 9 Anglade 18 3-5 0-0 1 0 0 0 17 76 Grasport-16, Bown 1-1, Stephenson 1-4, Maprenson 1-4, Maprenson 1-4, Mapren	OLD DOMINION FG FT Min M-A M-A Reb A TP Ross 17 3-3 1-2 4 1 7 Larsen 11 0-3 0-0 0 0 0 Palmore 1 2-5 0-0 3 4 3 14 Batten 18 3-7 0-2 1 7 14 11 35 6-16 2-2 8 1 16 Wright 24 3-11 3-3 5 19 Bacote 20 1-3 1-2 3 4 4 Painter 28 6-11 0-0 1 1 13 Clark 26 5-6 0-0 3 1 12 Team 3 7 Painter 28 6-11 0-0 1 1 13 13 12 Team 3 7 7 7 14 13 72 Resto 14	OLD DOMINION FG FT Min M-A Reb A TP Wright 26 5-12 0-0 3 0 12 Ross 17 0-3 0-0 3 1 0 Palmore 28 6-10 4.4 6 5 17 Batten 28 6-10 1 9 9 Hill 34 2-7 0-0 6 4 5 Bacote 14 1-7 2-2 1 5 6 1 14 14 14 14 14 14 14 14 14 14 14 14 14 14 14 14 14 14 14 14 <td>RICHMONDD FG FT MIN M-A M-A Reb A TP Robbins 25 6-9 0-0 3 2 14 Williams 23 3-6 2-3 4 1 8 Nebon-Ododa 24 0-2 0-1 8 1 1 13 Indsay 28 8-11 1-2 0 7 13 Brothers 22 5-7 2-2 3 2 5 Anthony 17 2-7 2-2 0 6 Sparrow 21 3-5 0-0 4 2 9 Davis 10 1-0 0 1 6 1 1 Potrowski 2 0-0 0 0 1 1 1 1 1 1 1 1 1 1 1 1 1 1 1 1 1 1 1 1 1 <t< td=""></t<></td>	RICHMONDD FG FT MIN M-A M-A Reb A TP Robbins 25 6-9 0-0 3 2 14 Williams 23 3-6 2-3 4 1 8 Nebon-Ododa 24 0-2 0-1 8 1 1 13 Indsay 28 8-11 1-2 0 7 13 Brothers 22 5-7 2-2 3 2 5 Anthony 17 2-7 2-2 0 6 Sparrow 21 3-5 0-0 4 2 9 Davis 10 1-0 0 1 6 1 1 Potrowski 2 0-0 0 0 1 1 1 1 1 1 1 1 1 1 1 1 1 1 1 1 1 1 1 1 1 <t< td=""></t<>
OLD DOMINION FG FT Min M-A M-A Reb A TP	MURRAY STATE FG FT	WILLIAM & MARY FG FT	1, Nelson-Ododa 1, Lindsay 2, Brothers 2, Anthony 1, Sparrow 2) Blocks - 3 (Nelson-Ododa 1, Sparrow 1, Davis 1)
Ross 30 5-8 0-0.9 9 1 10 Painter 19 1-6 0-0.9 0 2 Batten 22 7-14 3-4 4 4 21 Clark 23 4-8 1-2 0 2 9 Hill 33 5-11 0-2 2 9 Hill 33 5-11 0-2 7 4 13 Wright 19 1-6 0-0 4 0 2 Bacote 21 3-11 0-0 2 3 4 Larsen 11 2-3 0-0 3 1 4 Team 6 7 7 7 1 1 12 23 0-0 3 1 4 Team 6 7 1 1 1 1 1 1 1 1 1 1 1 1 1 1 1 1 1 <td< td=""><td>Min M-A M-A Reb A TP Daniel 36 5-9 5-9 15 0 15 Garrett 28 6-6 1-4 4 21 3 Wilson 25 3-11 0-0 1 1 7 Canaan 38 10-18 4-5 1 30 5 Fields 29 3-6 0-0 3 5 9 Ford 21 1-4 0-0 1 3 McCree 0 0 0 Micree 0 10 0-0 2.2 0 2 Tetan 70 Perentages: Ford -2.43 (Wison +6.423 (Wison +6. Canaan 6.14, Pields +1.2, Canaan 6.14, Pields +1) Bocks -5 (Daniel 2, Canaan 1, Fields +1) Canaan 6.14, Pields +1) Socks -1 (Daniel 2, Canaan 1, Fields +1) Murrary State 40 39 79 ATT: 4,745 Officials: Smith, Jarrrett, & Devine 35 37 72</td><td>Min M-A M-A Reb A TP Rusthoven 23 5-7 5-8 7 4 15 Gaillard 2 5-1 3 6 2 6 Thornton 35 8-16 2-2 3 4 23 Rum 24 0-4 2-2 1 5 2 Britt 31 6-12 0-1 3 1 15 Boatner 13 0-1 0-0 1 0 0 Pavloff 4 0-0 0-0 1 0 1 16 Heidring 18 0-0 1 2 1 1 Tarpey 18 4-5 1 1 5 2 9 Team 4 Tedee 40 0-0 1 10 1 10 16 16 15 6 6 5 9 17 1 71 Pecentages: F.o0 00 25 50</td><td>OLD DOMINION FG FT Min M-A M-A Reb A TP Wright 21 5-12 6-8 5 1 16 Painter 26 3-12 2-7 10 0 8 Bacote 21 1-5 0-0 1 2 3 Paimore 30 3-7 2-2 4 1 8 Hill 32 2-3 2-4 4 16 6 Batten 20 1-5 0-0 1 4 3 Clark 0-4 0-0 0 0 0 Kewen 0+ 0-0 0-0 0 0 0 Ross 19 1-7 0-0 6 2 2 Larsen 12 3-5 0-0 3 0 7 Team 3 7 14 53 Percentages FG-371 FF-571 3FG-300 Bacote 1, Hill 0-1, Bacote 5, Palmore 3, Hill 1, Batter 1, Baco</td></td<>	Min M-A M-A Reb A TP Daniel 36 5-9 5-9 15 0 15 Garrett 28 6-6 1-4 4 21 3 Wilson 25 3-11 0-0 1 1 7 Canaan 38 10-18 4-5 1 30 5 Fields 29 3-6 0-0 3 5 9 Ford 21 1-4 0-0 1 3 McCree 0 0 0 Micree 0 10 0-0 2.2 0 2 Tetan 70 Perentages: Ford -2.43 (Wison +6.423 (Wison +6. Canaan 6.14, Pields +1.2, Canaan 6.14, Pields +1) Bocks -5 (Daniel 2, Canaan 1, Fields +1) Canaan 6.14, Pields +1) Socks -1 (Daniel 2, Canaan 1, Fields +1) Murrary State 40 39 79 ATT: 4,745 Officials: Smith, Jarrrett, & Devine 35 37 72	Min M-A M-A Reb A TP Rusthoven 23 5-7 5-8 7 4 15 Gaillard 2 5-1 3 6 2 6 Thornton 35 8-16 2-2 3 4 23 Rum 24 0-4 2-2 1 5 2 Britt 31 6-12 0-1 3 1 15 Boatner 13 0-1 0-0 1 0 0 Pavloff 4 0-0 0-0 1 0 1 16 Heidring 18 0-0 1 2 1 1 Tarpey 18 4-5 1 1 5 2 9 Team 4 Tedee 40 0-0 1 10 1 10 16 16 15 6 6 5 9 17 1 71 Pecentages: F.o0 00 25 50	OLD DOMINION FG FT Min M-A M-A Reb A TP Wright 21 5-12 6-8 5 1 16 Painter 26 3-12 2-7 10 0 8 Bacote 21 1-5 0-0 1 2 3 Paimore 30 3-7 2-2 4 1 8 Hill 32 2-3 2-4 4 16 6 Batten 20 1-5 0-0 1 4 3 Clark 0-4 0-0 0 0 0 Kewen 0+ 0-0 0-0 0 0 0 Ross 19 1-7 0-0 6 2 2 Larsen 12 3-5 0-0 3 0 7 Team 3 7 14 53 Percentages FG-371 FF-571 3FG-300 Bacote 1, Hill 0-1, Bacote 5, Palmore 3, Hill 1, Batter 1, Baco
		Officials: Comer, Bostic, & Casady	ATT: 6,797 Officials: Hull, Rutecki, & Kelly

December 7, 2012 Constant Center * Norfolk, VA	December 4, 2012 Constant Center * Norfolk, VA	December 18, 2012 TD Arena * Charleston, S.C.	December 22, 2012 Richmond Coliseum * Richmond, VA
VCU	UCF75 OLD DOMINION71	Coll. of Charleston75 OLD DOMINION65	Virginia61 OLD DOMINION63
VCU		OLD DOMINION	VIRGINIA
FG FT MIN M-A M-A Reb A P Reddic 25 3-7 2-2 5 0 8 Granham 32 7-13 8-12 9 2 23 Weber 31 1-4 6-8 9 10 8 Brandenberg 24 3-7 2-2 4 9 Daniels 26 8-16 0-0 1 0 Quereafor 5 1-2 0-0 0 1 3 Theus 16 0-1 0-0 1 0 Guest 10 1-3 0 2 Tuoyo 9 0-0 0 0 0 10 Johnson 11 0-2 0 0 10 Johnson 11 0-2 0 0 10 10 Johnson 11 0-2 0 0 10 Johnson 11 0-2 0 0 10 10 2	FG FT MIN M-A M-A Reb A TP Spurlock 34 1-4 5-6 8 3 7 Wilson 31 4-7 2-2 6 1 14 Clanton 25 4-6 7 7 14 Newel 37 6-9 1-2 2 17 Walker 9 0-1 0-0 1 1 Days 0+ 0-0 0 0 0 Williams 6 0-1 0-0 0 0 Williams 6 0-1 0-0 0 0 Karell 9 2-2 0-0 1 0 Bair 10 2-2 0-0 0 0 Fearmant 1 1 1 1 1 Percentage: F.6.45FT: 7038'G- (Spurdock bc, Wilson 4-5, Clanton 2, Syles 1 75 Percentage: F.6.454FT: 7038'G- (Spurdock bc, Wilson 4-5, Clanton 2, S	FG FT Mim M-A M-A Reb A TP Painter 28 6-9 3-4 7 1 15 Hill 37 5-10 1-4 1 5 11 Bacote 62 2-7 4-4 3 2 9 Palmore 31 3-10 4-4 5 4 10 Clark 28 4-5 0-0 1 0 10 Batten 13 0-2 0-0 1 0 0 Ross 15 2-3 0-0 2 1 4 Larsen 2 3-8 0-0 4 1 6 Team 7 Totals 200 25-54 12-16 31 14 65 Percentages: FC-483 FT-750 3FG-Painter 0.1, Hill 0-4, Bacote 1.2, Rost 0.1, Rost 0.1 1 Turrowers -13 (Painter 3, Hill 2, Bacote 2, Painnore 3, Clark 3, Larsen 0.1 1 Turrowers -13 (Painter 3, Hill 2, Bacote 2, Painnore 3, Clark 3, Larsen 1.9	FG FT Min M-A Reb A TP Jesperson 33 1-5 0-0 4 2 3 Jones 25 1-2 2-2 4 3 4 Harris 33 6-15 2-2 2 18 8 Mitchell 33 3-10 2-3 9 2 8 Atkins 22 2-6 0-0 4 0 4 Bowman 0+ 0-0 0 0 0 0 Bowman 0+ 0-0 0-0 0 0 15 Anderson 11 0-1 0-0 2 0 15 Anderson 11 0-1 0-0 2 0 15 Parentages: FC. 30 & FIT-76 & Stef FT-76 & Stef FT-76 & Stef FT-66 & Stef (Legenson 13, Jones 0-1, Harris 2, Mitchell 1, Atkins 2, Hoble 3-6 Homeyers 1-8, Jones 1-6, Harris 2, Hitchell 1, Atkins 2, Hoble 3-6 Homeyers 1-8, Jones 0-1, Harris 2, Hitchell 1, Atkins 2, Hoble 3-6 Homeyers 1-8, Jones 0-1, Harris 2, Hitchell 1, Atkins 2, Hoble 3-6 Homeyers 1-8, Jones 0-1, Harris
OLD DOMINION FG FT Min M-A M-A Reb A Painter 34 7-15 11-14 10 1 26 Larsen 20 2-8 0-1 7 0 4 Batten 14 0-3 0-1 2 10 0 Clark 19 3-6 0-0 2 18 11 Hill 33 6-9 1-2 2 6 13 Wright 71 1-6 2-4 3 0 4 Bacote 30 2-7 1-2 4 1 5 Palmore 21 2-4 2-4 8 1 6 Ross 12 2-2 0-0 2 1 4 Team 3 7 74 3 70 Patmore 2, Rub 0, Winght 3, Bacote 2, Patmore 3, Stable -9 (Larsen 1, Hill 4, Bacote 2, Hill 4, Winght 3, Bacote 2, Patmore 3, Stable -9 (Larsen 1, Hill 4,	Winght Wi-A Wi-A Heb A IP Wright 21 1-3 4-4 5 1 6 Painter 25 6-10 0-0 5 0 13 Bacote 30 6-11 1-2 1 3 19 Palmore 24 2-7 1-2 2 5 14 Batten 30 6-34 2 0 3 14 Batten 13 0-4 3-4 2 0 3 Clark 18 1-4 1-2 2 3 5 Hold 36 5-10 2-2 3 5 14 Batten 13 0-4 4 0 3 3 14 Batter 13 0-4 1-2 1 3 13 14 14 14 14 14 14 14 14 14 14 14 14 14 14	Baru 33 8-8 4-5 9 1 20 Thomas 29 5-7 1-3 2 4 13 Hall 2-5 2-2 7 3 6 Lawrence 35 4-10 6-9 4 6 17 Stitt 3 4-28 0-0 2 3 6 Sudberg 3 0-0 0-0 1 0 0 Branin 1 1-1 0-0 0 0 3 Benton 0 2 0 0 0 3 Benton 0 0 0 0 0 0 0 0 0 0 0 0 0 0 0 0 0 0 0 0 0 0 0 0 0 0 0 0 0 0 0 0 0 0 0 0 0 0 0 0 0	Bacote Max Fill 4-5 6 4 17 Painter 34 4-11 3-6 11 1 11 Clark 31 0-4 0-0 0 10 Ross 24 0-3 0-0 9 0 0 Hill 38 3-11 5-6 5 3 12 Batten 28 8-13 2-2 2 1 23 McEwen 2 0-0 0-0 0 0 1 1-15, Batten 91 0-0 0 0 0 1 1-5, Batten 591 10-0 0 0 0 0 1 1-15, Batten 591 10-0 0.45 1-11 1-16, 1-11 1-5, Batten 591 10-0 10 0 3 0 63 Parcentages: If6-asiter, 1-1, Hill, Batten 1, Blocks - 3 (Ross 1, Hill 2) 120 43 63
Officials: Gladden, Walton, & Clinton		Officials: Shows, Nestor, & Tuitt	
December 29, 2012 Constant Center * Norfolk, VA	January 2, 2013 Constant Center * Norfolk, VA	January 5, 2013 Constant Center * Norfolk, VA	January 10, 2013 Patriot Center * Fairfax, VA
FAIRFIELD55 OLD DOMINION54	JMU 58 OLD DOMINION 55	DELAWARE 84 OLD DOMINION 72	OLD DOMINION
FAIRFIELD	l		
FG FT mIN M-A M-A Reb A TP Gilbert 32 3-4 1-1 10 0 8 Sidibe 24 5-6 0-0 1 0 10 Matthews 23 3-9 1-1 4 2 7 Needham 28 3-12 0-2 1 2 8 Nickerson 32 3-7 2-4 3 8 Jenkins 4 0-0 0 0 0 Wade 24 1-5 0-0 2 3 3 Barrow 8 3-5 1-1 1 0 7 Johnson 10 1-1 0-1 0 2 Team 3 5 TOTALS 200 25-51 5-10 26 9 55 Percentages: FG-461 17. Wold 1-3. Miduic-10. Turrows-7. Weicht 12. Johnson 11. Nickerson 1. Jenkins 1. Johnson 11 Nickerson 1. Jenkins 1. Johnson 11 Steals 6. Nickerson 3. Gi	JMU FG FT MIN M-A M-A Reb A TP Semenov 19 1-9 0-0 2 1 3 Goins 37 6-15 3-6 9 1 16 Curry 33 7 6-15 3-6 9 1 16 Diouf 29 4-5 1-3 5 0 9 Nation 33 1-6 2-4 4 4 5 Davis 16 2-7 0-0 1 0 0 Cooke 2 0-1 0-0 1 0 0 Cooke 1 0 0 Cooke 1 0 0 1-2 0 1 0 0 Cooke 1 0 0 1 0 0 Cooke 1 0 0 Cooke 1 0 0 1 0 0 Cooke 1 0 0 Cooke 1	$\begin{array}{c c c c c c c c c c c c c c c c c c c $	OLD DOMINION FG FT MIN M-A M-A Reb A TP Painter 20 1-5 3-4 6 0 5 Wight 22 4-8 5-6 3 0 14 Painore 29 4-8 5-6 3 0 1 Rainore 29 3-7 7-8 5 1 13 Clark 28 2-6 1-3 2 0 5 Hil 18 0-3 0-0 1 0 0 Baotle 22 0-7 0-0 1 0 0 Ross 9 0-2 0-0 1 0 0 Teame 6 TOTALS 200-1 10 0 1 Ross 9 0-2 0-0 1 0 0 1 Baotle Statin Statings 4/tight 1-famore 4.0akt 14/tight 1-famore 4.0akt 1
FG FT mIN M-A M-A Reb A TP Gilbert 32 3-4 1-1 10 0 8 Sidibe 24 5-6 0-0 1 0 10 Matthews 23 3-9 1-1 4 2 7 Needham 28 3-12 0-2 1 2 8 Nickerson 32 3-7 2-4 3 8 Jenkins 4 0-0 0 0 0 Wade 24 1-5 0-0 2 3 3 Barrow 8 3-5 1-1 1 0 7 Johnson 10 1-1 0-2 0 0 0 2 Team 3 TOTALS 200 25-51 50 7 55 Percentages: FG-451 FT-500 3FG - (Gilbert 1-2, Needham 1, Ventoon 1, Jenkins 1, Johnson 1, Jenkins 4, Johnson 1, Jenkins 4, Johnson 1, Jenkins 4,	FG FT MIN M-A Reb A TP Semenov 19 1-9 0-0 2 1 3 Goins 37 6-15 3-6 9 1 16 Curry 33 5-10 1-2 2 4 13 Diouf 29 4-5 1-3 5 0 9 Nation 33 1-6 2-4 4 4 5 Davis 16 2-7 0-0 1 1 5 Hood 2 0-1 0-0 1 0 Cooke 1 0 Cooke 2 0-0 1 0 2 Team 6 1 2 Totals 200 20-55 9-15 37 12 58 Pecentages: F0-384 F1-571 3FG- (Semenov 1-4, Goins 1-1, Coins 2, Curry 1, Diouf 1, Nation 2, Davis 3, Steals - 8 (Semenov 2, Curry 1, Diouf 1, Nation 2, Davis 3, Cole 1) Diouf 2, Nation 2, Davis 3, Steals - 8 (Semenov 2, Curry 1, Diouf 1, Nation 2, Davis 1, Cooke 1	FG FT miln M-A M-A Reb A TP Brinkley 33 2-5 7-10 5 0 11 Hagins 27 4-6 3-4 16 1 11 Threatt 29 0-4 19-20 6 5 19 Saddler 40 7-13 10-10 5 3 27 Anderson 31 3-7 0-13 2 8 Rogers 13 0-2 1 2 Savage 6 1 1 0-1 3 2 8 Rogers 13 0-7 0-1 3 2 8 Rogers 13 0-7 0 3 2 8 Rogers 1 0 2 1 2 2 Savage 6 1-1 0 2 1 2 2 1 1 2 1 2 2 1 2 2 1 <t< td=""><td>FG FT MIN M-A M-B Reb A TP Painter 20 1-5 3-4 6 0 5 Widgit 29 4-8 5-6 3 0 14 Paintore 29 3-7 7-8 5 1 13 Clark 28 2-6 1-3 2 0 5 Hil 8 0-3 0-0 1 0 0 Bacton 22 2-7 2-4 2 1 6 Battern 22 0-7 0-0 1 0 0 Ross 22 0-3 3-4 8 0 3 Larsen 9 0-2 0-0 1 0 0 Roomber 200 12-46 21-99 35 2 46 Boonteologit Batterin 20-3 10-00-1 Hometed, Cark 1, Hill Baboode 6-40-He02, Houted, Cark 1, Hille, Babode 6-40-</td></t<>	FG FT MIN M-A M-B Reb A TP Painter 20 1-5 3-4 6 0 5 Widgit 29 4-8 5-6 3 0 14 Paintore 29 3-7 7-8 5 1 13 Clark 28 2-6 1-3 2 0 5 Hil 8 0-3 0-0 1 0 0 Bacton 22 2-7 2-4 2 1 6 Battern 22 0-7 0-0 1 0 0 Ross 22 0-3 3-4 8 0 3 Larsen 9 0-2 0-0 1 0 0 Roomber 200 12-46 21-99 35 2 46 Boonteologit Batterin 20-3 10-00-1 Hometed, Cark 1, Hill Baboode 6-40-He02, Houted, Cark 1, Hille, Babode 6-40-
$\begin{array}{c c c c c c c c c c c c c c c c c c c $	$\begin{array}{c c c c c c c c c c c c c c c c c c c $	FG FT MIN M-A M-A Reb A TP Brinkley 33 2-5 7-10 5 0 11 Hagins 27 4-6 3-4 16 1 11 Threatt 29 0-4 19-20 6 5 19 Saddler 40 7-13 10-10 5 3 27 Anderson 31 3-7 0-1 3 2 8 Rogers 13 0-2 2 1 2 Bayage 6 1-1 0-0 3 0 2 King-Davis 14 1-3 0-2 0 1 2 Baptiste 7 1-1 0-1 2 0 2 Team 2 2 Team 2 1 2 0 2 Team 2 0 2 Team 2 0 2 Edges/10 10 3 4 84	FG FT MIN M-A M-B Reb A TP Painter 20 1-5 3-4 6 0 5 Wight 29 4-8 5-6 3 0 14 Paintore 29 3-7 7-8 5 1 13 Clark 28 2-6 1-3 2 0 5 Hill 80 0-0 1 0 0 Bacote 23 2-7 24 2 1 6 Batten 22 0-7 0-0 1 0 0 1 Poss 22 0-3 3-4 8 0 3 Larsen 9 0-2 0-0 1 0 0 Reame 6 TOTALS 200 12-468 21-99 35 2 46 Pacetaper C-205 2-16 Fr.2458-01 Hult Hult Hult Hult Hult Hult <
$\begin{array}{c c c c c c c c c c c c c c c c c c c $	FG FT MIN M-A M-A Reb A TP Semenov 19 1-9 0-0 2 1 3 Goins 37 6-15 3-6 9 1 16 Curry 33 5-10 1-2 2 4 13 Diouf 29 4-5 1-3 5 0 9 Nation 33 1-6 2-4 4 4 5 Hood 2 0-1 0-0 1 5 1-35 100 Cooke 10 0 2 Team 6 TOTALS 200 20-55 9-15 37 12 58 Precentages: Chury 1, Notont 2, Davis 1, Otiod 1, Nation 2, Davis 3, Steals - 8 (Bemenov 2, Cury 1, Diouf 1, Nation 2, Davis 3, Code 1) 1 Diouz 2, Cury 1, Diouf 1, Nation 2, Davis 3, Code 1) 1 Mation 2, Davis 3, Code 1) 1 14	$\begin{array}{c c c c c c c c c c c c c c c c c c c $	FG FT MIN M-A M-A Reb A TP Painter 20 1-5 3-4 6 0 5 Wight 29 4-8 5-6 3 0 14 Paintore 29 3-7 7-8 5 1 13 Clark 28 2-7 7-8 5 1 0 0 Bacote 23 2-7 7-4 2 1 6 Batten 22 0-7 0-0 1 0 0 Ross 22 0-3 3-4 8 0 3 Larsen 9 0-2 0-0 1 0 0 Ross 200 12-46 21-29 35 2 46 Parontages: R6-201Fr-/24/3-G111Mixight Painter-/Ukight Painter-4 (Jark frames-4 (Ja
FG FT mIN M-A M-A Reb A TP Gilbert 32 3-4 1-1 10 0 8 Sidibe 24 5-6 0-0 1 0 10 Matthews 23 3-9 1-1 4 2 7 Neecham 28 3-12 0-2 1 2 8 Nickerson 32 3-7 2-4 3 8 Jenkins 4 0-0 0-0 0 0 Wade 24 1-5 0-0 2 3 3 Barrow 18 3-5 1-1 1 0 7 Johnson 10 1-1 0 2 Mikulic 5 1-2 0-0 0 0 2 Team 3 5 TOTALS 200 25-51 5 10 26 9 5 5 5 10 26 9 5 5 5 <td>$\begin{array}{c c c c c c c c c c c c c c c c c c c$</td> <td>$\begin{array}{c c c c c c c c c c c c c c c c c c c$</td> <td>FG FT MIN M-A M-A Reb A TP Painter 20 1-5 3-4 6 0 5 Widgit 29 4-8 5-6 3 0 14 Paintore 29 3-7 7-8 5 1 13 Clark 28 2-6 1-3 2 0 5 Hill 80 0-0 1 0 0 Baozte 23 2-7 24 2 1 6 Batten 22 0-7 0-0 1 0 0 Ress 22 0-3 3-4 8 0 3 Larsen 9 0-2 0-0 1 0 0 Ress 22 0-3 3-4 8 0 3 Larsen 9 0-2 0-0 1 0 0 Ress 2 0-6 Ress 2 0-6 Ress 2 0-6</td>	$\begin{array}{c c c c c c c c c c c c c c c c c c c $	$\begin{array}{c c c c c c c c c c c c c c c c c c c $	FG FT MIN M-A M-A Reb A TP Painter 20 1-5 3-4 6 0 5 Widgit 29 4-8 5-6 3 0 14 Paintore 29 3-7 7-8 5 1 13 Clark 28 2-6 1-3 2 0 5 Hill 80 0-0 1 0 0 Baozte 23 2-7 24 2 1 6 Batten 22 0-7 0-0 1 0 0 Ress 22 0-3 3-4 8 0 3 Larsen 9 0-2 0-0 1 0 0 Ress 22 0-3 3-4 8 0 3 Larsen 9 0-2 0-0 1 0 0 Ress 2 0-6 Ress 2 0-6 Ress 2 0-6

January 16, 2013 Track Coliseum * Wilmington, N.C.	January 19, 2013 Constant Center * Norfolk, VA	January 26, 2013 Convocation Center * Harrisonburg, VA	January 30, 2013 Constant Center * Norfolk, VA
OLD DOMINION 60 UNCW65	GEORGIA STATE	OLD DOMINION	TOWSON68 OLD DOMINION
OLD DOMINION	GEORGIA STATE	OLD DOMINION	TOWSON
FG FT MIN M-A M-A Reb A TP Painter 30 8-21 2-2 8 1 18 Wright 22 4-6 0-0 2 0 8 Bacote 32 1-6 0-0 2 1 2 Palmore 26 2-9 5-7 4 0 9 Hill 37 1-4 1-4 7 4 3 Batten 24 3-7 0-0 4 0 9 McEwen 5 0-0 0-0 0 0 Ross 20 5-8 1-1 5 0 11 Team 4 7 7 4 6 60 60 Peortages/R-338/F-633/G2/4-/Pairter02_Baote04/Pairter02_Baote04/Pairter02_Baote04/Pairter02_Baote04/Pairter02_Baote04/Pairter02_Baote04/Pairter02_Baote04/Pairter 2Baote1,Pross 1)	FG FT mIN M-A M-A Reb A TP Atkins 33 6-12 5-5 5 1 21 Vincent 30 1-6 0-0 12 1 2 White 36 5-14 4-8 4 7 15 Hunter 33 6-12 6-7 4 2 20 Richardson 32 2-6 0-0 2 2 4 Smith 6 0-1 1-2 1 0 1 Green 1 0-0 0-0 0 0 0 0 Shaw 0 0-0 0 0 0 0 1 2 Shipes 4 0-0 0 0 0 1 2 Shipes 4 0-0 0 0 1 0 4 Team 6 7 16-22 37 14 69 <td>FG FT MIN M-A M-A Reb A TP Painter 34 3-12 3-4 9 1 9 Ross 36 4-7 1-4 5 0 9 Bacote 31 3-8 2-2 5 2 10 Batten 25 0-4 0-1 0 2 0 Hill 40- 2-8 1-2 7 1 5 Wright 5 0-1 0-0 1 0 0 Paimore 24 4-9 5-9 3 0 13 McEwen 0 0-0 0 0 0 0 TotALS 200 16-50 2-14 3 6 46 Perortages FG-30FF 56376.143-Painter(1, Ross 1, Bacole 25.Batien 1, Ho5, McSwol 1, Hu1 1, Harore 1)Bacole, 5-Ross 1, Hu1 1, Harore 1, Bacole, 2, HBSWolds,</td> <td>FG FT MIN M-A M-A Reb A TP Damas 32 6-11 3-5 5 3 15 Benimon 37 7-17 5-10 17 1 21 Dixon 29 1-4 2-2 10 0 4 Hairston 23 3-8 2-2 6 0 10 Walden 17 0-2 0-0 0 3 0 Parker-Rivera 9 0-1 0-0 1 0 0 Guthrie 25 6-11 1 4 1 14 Flash 5 0-0 0 0 0 0 TotALS 200 24-61 14-22 49 10 68 Percentages: FG-335 FG-335 36-33 3.0mainton 3.3minton 3.4minton 3.1minton -3.4 histron 1-5 Journel -4 Jourel -4 4.4defan 1.4defan</td>	FG FT MIN M-A M-A Reb A TP Painter 34 3-12 3-4 9 1 9 Ross 36 4-7 1-4 5 0 9 Bacote 31 3-8 2-2 5 2 10 Batten 25 0-4 0-1 0 2 0 Hill 40- 2-8 1-2 7 1 5 Wright 5 0-1 0-0 1 0 0 Paimore 24 4-9 5-9 3 0 13 McEwen 0 0-0 0 0 0 0 TotALS 200 16-50 2-14 3 6 46 Perortages FG-30FF 56376.143-Painter(1, Ross 1, Bacole 25.Batien 1, Ho5, McSwol 1, Hu1 1, Harore 1)Bacole, 5-Ross 1, Hu1 1, Harore 1, Bacole, 2, HBSWolds,	FG FT MIN M-A M-A Reb A TP Damas 32 6-11 3-5 5 3 15 Benimon 37 7-17 5-10 17 1 21 Dixon 29 1-4 2-2 10 0 4 Hairston 23 3-8 2-2 6 0 10 Walden 17 0-2 0-0 0 3 0 Parker-Rivera 9 0-1 0-0 1 0 0 Guthrie 25 6-11 1 4 1 14 Flash 5 0-0 0 0 0 0 TotALS 200 24-61 14-22 49 10 68 Percentages: FG-335 FG-335 36-33 3.0mainton 3.3minton 3.4minton 3.1minton -3.4 histron 1-5 Journel -4 Jourel -4 4.4defan 1.4defan
UNCW FG FT	White 3, Hunter 1, Richardson 2, Smith 1, Crider 1) Steals - 6 (Vin- cent 3, Hunter 2, Crider 1) Blocks - 6 (Vincent 4, Smith 1, Crider 1)	JMU	(Damas 1, Benimon 5, Dixon 2)
Min M-A M-A Reb A TP Rendleman 24 6-8 2-4 13 0 14 Williams 29 3-7 3-3 4 0 9 Dixon 27 5-11 2-4 3 2 14 Jackson 28 1-4 2-2 4 2 4 Ponder 32 3-7 6-7 4 2 13 Graham 9 0-3 0-0 1 0 0 Milson 9 1-4 0-0 1 3 Hager 16 1-3 1-3 2 2 3 Reybold 17 1-1 0-0 4 1 2 Team 2 Team 2 Team 2 Team 2 Totals 200 22-51 16-23 39 10 65 Feoratages: FG-431F-Feoratages: FG-431F-Feoratages: The 23 and 12, Burnous 2-1 Feoratages: Houters 1, Jacteson 1, Hager 1, Jacteson 1, Hager 1, Sherwood 1) </td <td>$\begin{array}{c c c c c c c c c c c c c c c c c c c$</td> <td>FG FT Min M-A M-A Reb A TP Bessick 13 1-2 0-0 3 0 2 Goins 26 2-7 0-1 6 0 4 Curry 34 5-9 2-3 4 3 12 Nation 32 4-9 6-7 8 1 10 Davis 17 3-8 0-0 3 2 7 Hood 8 0-0 1 2 0 Cooke 2 2 1 1 Team 7 Totals 20 20-40 1 6 92 More/1.406/18/30144 40/42/31/2014241 1 56 Parerages fC-408FT-768/376/3</td> <td>OLD DOMINION FG FT Min M-A Reb A TP Painter 35 9-18 1-2 9 1 20 Ross 35 5-8 2-2 10 1 13 Bacote 31 2-7 2-2 0 4 7 Palmore 37 4-10 0-1 9 8 8 Hill 5 1-8 1-1 1 3 Wright 11 0-2 0-0 0 0 Batten 29 4-10 6-7 0 1 15 Shaw 0-0 0 0 0 Batten 29 4-10 0-0 1 0 0 1 15 Shaw 4 0-0 0-0 0 0 0 1 15 Shaw 4 0-0 0-0 1 0 0 1 15 Shaw 4 0-0</td>	$\begin{array}{c c c c c c c c c c c c c c c c c c c $	FG FT Min M-A M-A Reb A TP Bessick 13 1-2 0-0 3 0 2 Goins 26 2-7 0-1 6 0 4 Curry 34 5-9 2-3 4 3 12 Nation 32 4-9 6-7 8 1 10 Davis 17 3-8 0-0 3 2 7 Hood 8 0-0 1 2 0 Cooke 2 2 1 1 Team 7 Totals 20 20-40 1 6 92 More/1.406/18/30144 40/42/31/2014241 1 56 Parerages fC-408FT-768/376/3	OLD DOMINION FG FT Min M-A Reb A TP Painter 35 9-18 1-2 9 1 20 Ross 35 5-8 2-2 10 1 13 Bacote 31 2-7 2-2 0 4 7 Palmore 37 4-10 0-1 9 8 8 Hill 5 1-8 1-1 1 3 Wright 11 0-2 0-0 0 0 Batten 29 4-10 6-7 0 1 15 Shaw 0-0 0 0 0 Batten 29 4-10 0-0 1 0 0 1 15 Shaw 4 0-0 0-0 0 0 0 1 15 Shaw 4 0-0 0-0 1 0 0 1 15 Shaw 4 0-0
ÚNĊW 28 37 65	Georgia State 29 40 69 ODU 25 29 54	ATT: 3,848	Towson 40 28 68 ODU 26 40 66
ATT: 3,832 Officials: Ebersole, Robinson, & Tyburski	ATT: 6,493	Officials: Tyburski, Marotta, & Humes	ATT: 5,971
	Officials: Armstrong, Andrakakos, & Covington, Jr.		Officials: Andrakakos, Pucino, & Testa
	Technical fouls: GSU-White. ODU-Batten.		
February 2, 2013 GSU Sports Arena * Atlanta, GA.	February 4, 2013 Constant Center * Norfolk, VA	February 7, 2013 Daskalakis Athletic Center * Philadelphia, PA.	February 9, 2013 Constant Center * Norfolk, VA
OLD DOMINION63 GEORGIA STATE	GEORGE MASON 85 OLD DOMINION	OLD DOMINION	NORTHEASTERN
$\begin{tabular}{ c c c c c } \hline FG FT$ \\ \hline MIN $M-A$ $Reb A TP \\ \hline $Painter 34 $5-15 $5-7$ 14 2 15 \\ \hline $Ross 35 $6-10 $3-4$ 9 1 15 \\ \hline $Ross 35 $6-10 $3-4$ 9 1 15 \\ \hline $Ross 35 $6-10 $3-4$ 9 1 15 \\ \hline $Ross 35 $6-10 $3-4$ 9 1 15 \\ \hline $Ross 35 $6-10 $3-4$ 9 1 15 \\ \hline $Ross 35 $6-10 $3-4$ 9 1 15 \\ \hline $Ross 35 $6-10 $3-4$ 9 1 15 \\ \hline $Ross 35 $6-10 $3-4$ 9 1 15 \\ \hline $Ross 35 $6-10 $3-4$ 1 0 13 \\ \hline $Ratten 30 $3-8$ $2-3$ 4 3 9 \\ \hline $Wright 18 $5-13 $1-3$ 4 0 13 \\ \hline $Ratten $10 $-0-0 0 0 0 \\ \hline $McEwen 12 $0-2$ $-00 1 0 0 \\ \hline $McEwen 12 $0-2$ $-00 1 0 0 \\ \hline $McEwen 12 $0-2$ $-00 1 0 0 \\ \hline $McEwen 12 $0-2$ $-00 1 0 0 \\ \hline $McEwen 12 $0-2$ $-00 1 0 0 \\ \hline $McEwen 12 $0-2$ -2 0 100 1 \\ \hline $Mcmoe2, $Raten $1, $Wight23, $McEwen0, $Hos3 1 \\ \hline $Mores-13phare $2, $Ross $1, $Ross $1, $Ross $0, Ros	$ \begin{array}{c} \textbf{GEORGE MASON} \\ \hline \textbf{FG} & \textbf{FT} \\ \hline \textbf{MIN} \textbf{M-A} \textbf{M-A} Reb A TP \\ Arledge 30 & 6-11 9-9 & 7 & 2 & 21 \\ Copes 27 & 4-7 & 2-2 & 5 & 0 & 10 \\ Allen & 26 & 2-4 & 6-6 & 5 & 8 & 10 \\ Wright 28 & 2-10 & 5-7 & 9 & 1 & 9 \\ Edwards 26 & 4-7 & 0-0 & 0 & 5 & 11 \\ Bennett 6 & 1-1 & 0-0 & 0 & 0 & 2 \\ Holloway 20 & 4-6 & 2-2 & 2 & 0 & 13 \\ Vaughns 15 & 2-3 & 0-1 & 0 & 0 & 5 \\ Okoloji 5 & 0-1 & 0-0 & 2 & 0 & 0 \\ Gujanicic 17 & 2-4 & 0-0 & 4 & 0 & 4 \\ Team & 5 \\ \textbf{TOTALS} & \textbf{200} & \textbf{27-54} & \textbf{24-27} & \textbf{39} & \textbf{16} & \textbf{85} \\ \textbf{Ferentages FG-500 FT- 80 & 3G-6.56 (Edwards 3-4, Holloway 3-4, Vaughns 1-1, Okoloj 1-0, Gujanicic -1) Turrovers - 17 (Arledge 1, Allen 1, Wright 3, Edwards 1, Holloway 1, Vaughns 1, Okoloj 1, Gujanicic 3) Steats - 7 (Allen 1, Wright 3, Edwards 1, Holloway 1, Vaughns 1, Bocks - 4 (Arledge 2, Allen 1, Okoloj 1) \\ \textbf{OLD DOMINION} \\ \textbf{FG} & \textbf{FT} \\ \textbf{Min} \textbf{M-A} \textbf{M-A} Reb A TP \\ Painter 23 & 6-10 & 2-5 & 6 & 0 & 14 \\ Ross 36 & 5-13 & 3-4 & 4 & 0 & 13 \\ Bacote 28 & 2-6 & 7-8 & 2 & 6 & 12 \\ Palmore 29 & 3-7 & 2-2 & 2 & 6 & 8 \\ Batten 31 & 3-7 & 2-3 & 2 & 0 & 9 \\ Wright 16 & 2-7 & 4-4 & 6 & 0 & 8 \\ McEwen 4 & 0-0 & 0-0 & 0 & 1 & 0 \\ Hill 26 & 2-5 & 2-2 & 1 & 2 & 7 \\ Larsen 7 & 1-2 & 0-0 & 1 & 1 & 3 \\ Team & 2 & 7 \\ \textbf{Totals 200} & 24-57 & 22-38 & 26 & 16 & 74 \\ Pecentages FG-421 FT-76 & 3FG-267 (Ross 0-1, Bacote 1-2, Palmore 1, Palmore 2, Satten 4, Larsen 1) \\ Hill 26 & 2-5 & 2-2 & 1 & 2 & 7 \\ Larsen 7 & 1-2 & 0-0 & 1 & 1 & 3 \\ Team & 2 & 7 \\ \textbf{Totals 200} & 24-57 & 22-38 & 26 & 16 & 74 \\ Pecentages FG-421 FT-76 & 3FG-267 (Ross 0-1, Bacote 1-2, Palmore 1, Palmore 3, Bacote 1, Palmore 2, Batten 4, Larsen 1) \\ Hill 20 & Bacote 1, Palmore 2, Batten 4, Larsen 1) \\ Bocks - 8 (Ross 5, Bacote 1, Batten 2, Hill 1) \\ \textbf{Georgia Mason 43 } 42 & 85 \\ \textbf{ODU} & 31 & 43 & 74 \\ \textbf{ATT: 6, 290} \\ \textbf{Officials: Kersey, Jones, & Clougherty \\ \end{array}$	OLD DOMINION FG FT MIN M-A M-A Reb A TP Painter 31 5-14 2-4 4 0 15 Ross 26 5-8 4-7 6 0 14 Bacote 33 3-5 1-4 4 3 9 Hill 36 4-7 0-0 2 5 9 Wright 22 2-5 5-5 7 0 9 Batten 30 4-9 4-4 5 2 15 Larsen 3 0-0 0 1 0 0 Totals 200 26-55 18-26 3 14 78 Totals 200 26-55 18-26 3 14 78 Totals 200 26-55 18-26 1 7 15 13-113 13 13 13 14 78 14 36	$\begin{array}{c c c c c c c c c c c c c c c c c c c $

	5 1 10 0010	E 1 00 0010	
February 11, 2013 Bob Carpenter Center * Newark, DE	February 16, 2013 Constant Center * Norfolk, VA	February 20, 2013 Constant Center * Norfolk, VA	
OLD DOMINION73 DELAWARE75	WILLIAM & MARY74 OLD DOMINION62	UNCW61 OLD DOMINION	
OLD DOMINION FG FT	WILLIAM & MARY FG FT	UNCW FG FT	
FG FT WIN MA MA Reb A TP Painter 33 10-23 0-4 12 3 22 Ross 33 2-4 1-2 6 2 5 Bacote 34 4-7 2-2 2 1 10 Palmore 27 1-6 0-0 6 1 2 Hill 35 6-13 0-0 4 3 15 Wright 12 1-5 2-2 2 1 4 Batten 25 4-12 5-5 3 0 15 Larsen 1 0-0 0 0 0 0 0 Totas 200 28-70 10-15 38 11 73 Perentages FG FT Min M-A Ad 1 10 14 14 14 14 16 10 JHid S Min<	FG FT MIN M-A M-A Reb A TP Rusthoven 25 4-8 0-0 6 5 8 Gaillard 37 4-9 0-0 5 1 8 Thornton 6 7.1 11-12 0 32 Rum 30 1-2 0-0 7 6 2 Britt 32 5-11 6-8 3 4 18 Dather 11 1-2 0-0 0 0 1 3 Heldring 8 0-1 0-0 0 0 0 1 Schalk 7 0-0 0-0 1 0 0 0 Tarpey 11<1-1	$\begin{tabular}{ c c c c c c c } \hline FG & FT \\ \hline Fractional Fractional Scheme (1,1,1,1,1,1,1,1,1,1,1,1,1,1,1,1,1,1,1,$	

Old Dominion Men's Basketball Old Dominion Combined Team Statistics (as of Feb 20, 2013) All games

RECORD:	OVERALL	HOME	AWAY	NEUTRAL
ALL GAMES	4-23	2-14	1-9	1-0
CONFERENCE	2-13	1-7	1-6	0-0
NON-CONFERENCE	2-10	1-7	0-3	1-0

					Total		3-Poir	nt	F-Thro	w		Rebou	inds									
##	Player	gp-gs	min	avg	fg-fga	fg%	3fg-fga	3fg%	ft-fta	ft%	off	def	tot	avg	pf	dq	а	to	blk	stl	pts	avg
11	Painter, DeShawn	27-24	772	28.6	138-321	.430	12-32	.375	59-98	.602	98	126	224	8.3	64	0	23	52	25	10	347	12.9
04	Batten, Dimitri	27-8	641	23.7	88-240	.367	41-129	.318	49-71	.690	15	58	73	2.7	74	2	32	34	11	22	266	9.9
25	Hill, Donte	27-25	832	30.8	75-201	.373	19-87	.218	48-81	.593	37	74	111	4.1	67	2	76	64	14	37	217	8.0
02	Bacote, Aaron	26-19	704	27.1	69-174	.397	29-98	.296	41-59	.695	21	45	66	2.5	64	0	69	67	3	28	208	8.0
03	Palmore, Keenan	26-20	688	26.5	70-176	.398	1-10	.100	64-93	.688	44	71	115	4.4	77	1	83	45	3	46	205	7.9
23	Ross, Richard	27-16	658	24.4	83-151	.550	2-7	.286	24-38	.632	65	82	147	5.4	63	2	19	33	47	24	192	7.1
01	Wright, Nick	25-11	513	20.5	53-159	.333	9-42	.214	50-66	.758	46	55	101	4.0	46	0	12	26	12	11	165	6.6
15	Clark, Deion	16-9	358	22.4	34-81	.420	10-33	.303	11-17	.647	11	14	25	1.6	37	1	20	20	2	10	89	5.6
40	Larsen, Anton	22-3	206	9.4	17-51	.333	2-13	.154	3-7	.429	10	33	43	2.0	21	0	5	8	5	8	39	1.8
21	McEwen, Stuart	10-0	46	4.6	1-7	.143	0-5	.000	0-0	.000	0	4	4	0.4	6	0	2	2	0	0	2	0.2
10	Shaw, Martin	3-0	7	2.3	0-0	.000	0-0	.000	0-0	.000	0	0	0	0.0	0	0	0	0	0	0	0	0.0
	Team										51	36	87					12				
	Total	27	5426		628-1561	.402	125-456	.274	349-530	.658	398	598	996	36.9	519	8	341	363	122	196	1730	64.1
	Opponents	27	5425		655-1441	.455	194-509	.381	399-567	.704	295	628	923	34.2	476	-	388	369	122	164	1903	70.5

TEAM STATISTICS	ODU	OPP		Date	Opponent		Score	Att.
SCORING	1730	1903	_	11-9-12	HOLY CROSS	L	45-46	7283
Points per game	64.1	70.5		11-10-12	MORGAN STATE	W	72-61	6993
Scoring margin	-6.4	-		11-11-12	UTSA	L	70-79	6233
FIELD GOALS-ATT	628-1561	655-1441		11/17/12	at Cleveland State	L	55-67	1289
Field goal pct	.402	.455		11-21-12	VMI	L	71-76	6801
3 POINT FG-ATT	125-456	194-509		11/24/12	at Murray State	L	72-79	4745
3-point FG pct	.274	.381	*	12/1/12	at William & Mary	L	62-71	3106
3-pt FG made per game	4.6	7.2		12-4-12	RICHMOND	L	53-80	6797
FREE THROWS-ATT	349-530	399-567		12-7-12	VCU	L	70-83	8080
Free throw pct	.658	.704		12-14-12	UCF	L	71-75	6313
F-Throws made per game	12.9	14.8		12/18/12	at Coll. of Charleston	L	65-76	3418
REBOUNDS	996	923		12/22/12	vs Virginia	W	63-61	6944
Rebounds per game	36.9	34.2		12-29-12	FAIRFIELD	L	54-55	6032
Rebounding margin	+2.7	-	*	1-2-13	JMU	L	55-58	6094
ASSISTS	341	388	*	1-5-13	DELAWARE	L	72-84	6126
Assists per game	12.6	14.4	*	1/10/13	at George Mason	L	46-71	4011
TURNOVERS	363	369	*	01/16/13	at UNCW	L	60-65	3832
Turnovers per game	13.4	13.7	*	1-19-13	GEORGIA STATE	L	54-69	6493
Turnover margin	+0.2	-	*	01/26/13	at James Madison	L	46-56	3848
Assist/turnover ratio	0.9	1.1	*	1-30-13	TOWSON	L	66-68	5971
STEALS	196	164	*	2/2/13	at Georgia State	L	63-83	2140
Steals per game	7.3	6.1	*	2-4-13	GEORGE MASON	L	74-85	6290
BLOCKS	122	122	*	2-7-2013	at Drexel	W	78-66	1953
Blocks per game	4.5	4.5	*	2-9-13	NORTHEASTERN	Lot	74-79	6532
ATTENDANCE	105861	37643	*	2/11/13	at Delaware	L	73-75	2357
Home games-Avg/Game	16-6616	10-3070	*	2-16-13	WILLIAM & MARY	L	62-74	7872
Neutral site-Avg/Game	-	1-6944	*	2-20-13	UNCW	W	84-61	5951
Score by Periods 1st	2nd OT To	otals	*	- Conference	game			

Score by Periods	1st	2nd	ОТ	Totals
Old Dominion	765	957	8	1730
Opponents	871	1019	13	1903

f - Conference game

Old Dominion Men's Basketball Old Dominion Combined Team Statistics (as of Feb 20, 2013) **Conference games**

RECORD:	OVERALL	HOME	AWAY	NEUTRAL
ALL GAMES	2-13	1-7	1-6	0-0
CONFERENCE	2-13	1-7	1-6	0-0
NON-CONFERENCE	0-0	0-0	0-0	0-0

					Total		3-Poi	nt	F-Thro	w	I	Rebou	nds									
##	Player	gp-gs	min	avg	fg-fga	fg%	3fg-fga	3fg%	ft-fta	ft%	off	def	tot	avg	pf	dq	а	to	blk	stl	pts	avg
11	Painter, DeShawn	15-14	447	29.8	82-197	.416	9-25	.360	33-55	.600	59	70	129	8.6	33	0	16	36	13	5	206	13.7
04	Batten, Dimitri	15-4	400	26.7	56-149	.376	26-81	.321	30-40	.750	12	26	38	2.5	44	1	17	21	9	16	168	11.2
03	Palmore, Keenan	15-13	415	27.7	44-112	.393	1-10	.100	40-61	.656	20	43	63	4.2	43	1	53	27	1	24	129	8.6
23	Ross, Richard	15-11	419	27.9	48-92	.522	2-7	.286	19-32	.594	31	54	85	5.7	40	2	12	14	36	18	117	7.8
02	Bacote, Aaron	14-12	398	28.4	36-96	.375	12-53	.226	24-32	.750	9	27	36	2.6	34	0	37	36	2	16	108	7.7
15	Clark, Deion	4-3	107	26.8	10-29	.345	3-10	.300	6-9	.667	4	4	8	2.0	12	1	5	4	0	3	29	7.3
01	Wright, Nick	15-5	286	19.1	36-93	.387	7-27	.259	26-36	.722	28	27	55	3.7	31	0	5	12	7	5	105	7.0
25	Hill, Donte	15-13	437	29.1	35-100	.350	10-47	.213	13-26	.500	22	38	60	4.0	40	1	43	37	4	16	93	6.2
40	Larsen, Anton	10-0	64	6.4	4-13	.308	1-4	.250	3-6	.500	3	11	14	1.4	8	0	2	0	2	3	12	1.2
21	McEwen, Stuart	8-0	44	5.5	1-7	.143	0-5	.000	0-0	.000	0	4	4	0.5	4	0	2	2	0	0	2	0.3
10	Shaw, Martin	3-0	7	2.3	0-0	.000	0-0	.000	0-0	.000	0	0	0	0.0	0	0	0	0	0	0	0	0.0
	Team										24	19	43					3				
	Total	15	3025		352-888	.396	71-269	.264	194-297	.653	212	323	535	35.7	289	6	192	192	74	106	969	64.6
	Opponents	15	3025		355-795	.447	99-265	.374	256-346	.740	170	379	549	36.6	266	-	212	218	69	88	1065	71.0

TEAM STATISTICS	ODU	OPP		Date	Opponent		Score	Att.
SCORING	969	1065	*	12/1/12	at William & Mary	L	62-71	3106
Points per game	64.6	71.0	*	1-2-13	JMU	L	55-58	6094
Scoring margin	-6.4	-	*	1-5-13	DELAWARE	L	72-84	6126
FIELD GOALS-ATT	352-888	355-795	*	1/10/13	at George Mason	L	46-71	4011
Field goal pct	.396	.447	*	01/16/13	at UNCW	L	60-65	3832
3 POINT FG-ATT	71-269	99-265	*	1-19-13	GEORGIA STATE	L	54-69	6493
3-point FG pct	.264	.374	*	01/26/13	at James Madison	L	46-56	3848
3-pt FG made per game	4.7	6.6	*	1-30-13	TOWSON	L	66-68	5971
FREE THROWS-ATT	194-297	256-346	*	2/2/13	at Georgia State	L	63-83	2140
Free throw pct	.653	.740	*	2-4-13	GEORGE MASON	L	74-85	6290
F-Throws made per game	12.9	17.1	*	2-7-2013	at Drexel	W	78-66	1953
REBOUNDS	535	549	*	2-9-13	NORTHEASTERN	Lot	74-79	6532
Rebounds per game	35.7	36.6	*	2/11/13	at Delaware	L	73-75	2357
Rebounding margin	-0.9	-	*	2-16-13	WILLIAM & MARY	L	62-74	7872
ASSISTS	192	212	*	2-20-13	UNCW	W	84-61	5951
Assists per game	12.8	14.1						
TURNOVERS	192	218	*	- Conference	game			
Turnovers per game	12.8	14.5			5			

Turnover margin

Steals per game

Blocks per game

Home games-Avg/Game Neutral site-Avg/Game

ATTENDANČE

Score by Periods

Opponents

STEALS

BLOCKS

Assist/turnover ratio

+1.7

1.0

106

7.1

74

4.9

-

969

1065

51329

8-6416

1st 2nd OT Totals

8

13

430 531

473 579

-1.0

88

5.9

69

4.6

21247

7-3035 0-0