

Old Dominion Football "One Team, One Year, One Shot"

NCAA FCS PLAYOFFS

NO. 4 SEED OLD DOMINION (11-1, 7-1 CAA) VS. No. 5 Seed Georgia Southern (9-3, 6-2 SoCon) Saturday, Dec. 8 • Noon

Foreman Field at S.B. Ballard Stadium (20,068) • Norfolk, Va.

Old Dominion Schedule/Results:

Sat.	Sept. 1	Duquesne	W, 57-23
Sat.	Sept. 8	at Hampton	W, 45 - 7
Sat.	Sept. 16	Campbell	W, 70-14
Sat.	Sept. 22	New Hampshire *	W, 64-61
Sat.	Sept. 29	at Richmond *	W, 45 - 37
Sat.	Oct. 13	Villanova *	L, 14-38
Sat.	Oct. 20	at Towson *	W, 31 - 20
Sat.	Oct. 27	Delaware (Oyster Bowl) *	W, 31-26
Sat.	Nov. 3	at Georgia State *	W, 53 - 27
Sat.	Nov. 10	William & Mary *	W, 41-31
Sat.	Nov. 17	at James Madison	W, 38-28
Sat.	Dec. 1	Coastal Carolina	W, 63-35
Sat.	Dec. 8	Georgia Southern	Noon

CAA CHAMPION OLD DOMINION

• Old Dominion has won six-straight games including a 63-35 win over Coastal Carolina in the second round of the FCS playoffs last week. No. 4 seed Old Dominion hosts No. 5 seed Georgia Southern in the quarterfinals of the FCS playoffs.

• Georgia Southern defeated Central Arkansas 24-16 last Saturday to advance in the playoffs. The two teams met last year in Statesboro, with Georgia Southern winning 55-48.

• Taylor Heinicke set an FCS Playoff record with 542 yards of total offense in ODU's 63-35 win over Coastal Carolina. Heinicke passed for 497 yards and rushed for 45 yards. He tied the playoff record of six touchdown passes. He tied Mike Smith of Northern Iowa (1987) and Clemente Gordon of Grambling (1989).

• With his 497 passing yards against Coastal, Heinicke now has 4,655 passing yards this season, just 208 from tying Steve McNair's (Alcorn State) single-season passing yardage record of 4,863 yards that he set in 1994.

• The Monarchs lead all FCS schools in Total Offense (549.42), passing offense (391.58) and in scoring offense (46.00).

• Sophomore quarterback Taylor Heinicke was named one of three finalists invited to Philadelphia for the Walter Payton Award. Joining Heinicke are Wofford fullback Eric Breitenstein and Stony Brook running back Miguel Maysonet.

• Heinicke leads the nation in passing yards per game with 387.92, passing yards, 4,655, total offense, 423.08, points responsible for, 26.17 and touchdown passes with 41.



TV:	
TV: Network	ESPN
Play-by-Play	Clay Matvick
Color Analyst	Matt Stinchcomb

All home games in **bold** and played at Foreman Field at S.B.

RADIO

Network: ESPN Radio 94.1 FM, WZEX EZ100.5
Play-By-Play:
Color Analyst: Andy Mashaw
Sideline:
Pre-Game: Rick Kiefner
(Pre-game show begins 1 hour prior to kick)

IN	TI	ER	N	E	Г

Audio:	orts.Com
Livestats:ODÚ	In-Game

SOCIAL MEDIA

Facebook:	Facebook.com/MonarchFootball
Twitter	. @ODUFootball, @ODUSports
	YouTube.com/ODUSports





HEAD COACH Bobby Wilder





HEAD COACH Jeff Monken

THIS WEEK'S OPPONENT: Georgia Southern



Quick Facts

Location Statesboro, Ga.
Enrollment
NicknameEagles
Website www.GeorgiaSouthernEagles.com
StadiumAllen E. Paulson
Stadium Capacity
Stadium Surface Bermuda Tift
PresidentDr. Brooks A. Keel
Athletics Director
Football Contact Barrett Gilham, Drector of Media Relations
Football Contact Office Phone/Email912-478-5448/bgilham@georgiasouther.edu
Offensive Starters Returning/Lost
Defensive Starters Returning/Lost

	2011 Schedule/Results
9/3	at SamfordW, 31-17
9/10	TusculumW, 62-21
9/24	Western Carolina W, 52-20
10/1	at ElonW, 41-14
10/8	ChattanoogaW, 28-27
10/15	FurmanW, 50-20
10/22	PresbyterianW, 48-14
10/29	at Appalachian StL, 17-24
11/5	The CitadelW, 14-12
11/12	at WoffordW, 31-10
11/19	at AlabamaL, 21-45
12/3	Old DominionW, 55-48
12/10	MaineW, 35-23
12/17	at North Dakota StL, 7-35



HEAD COACH Jeff Monken

Career Record: 30-11 (.667) 3rd season Record at GSU: 30-11 (.667) 3rd season

Coaching Staff	
Brent Davis	Offensive Coordinator/Offensive Line
Jack Curtis	Defensive Coordinator/Safeties
Victor Cabral	Defensive Line
Kevin Corless	Linebackers
Brett Gilliland	Wide Receivers/Recruiting Coordinator
Orlando Mitjans Jr	Cornerbacks
Sean Saturino	Tight Ends
John Scott Jr.	Defensive Line/Special Teams
Lamont Seward	Running Backs
Mitch Ware	Associate Head Coach/Quarterbacks

All-Time vs. Georgia Southern: 0-1 **ODU NCAA FCS Playoff History**

This is ODU's second-straight playoff appearance in just its fourth year of football

ODU All-time in the Playoffs First Round Nov. 26, 2011 - ODU 35 Norfolk State 18 Second Round Dec. 3, 2011 - Georgia Southern 55 ODU 48 Dec. 1, 2012 - ODU 63 Coastal Carolina 35

ODU quarterback Taylor Heinicke has been outstanding in the FCS playoffs. In just three games he has thrown for 1,112 yards and 16 touchdown passes. He tied the FCS single-game playoff record with six TD passes last week in the win over Coastal Carolina.

Taylor Heinicke

Taylor HeinickePlayoff TotalsPlayoff Totals78-of-118-0, 1,12 yards, 16 TDHeinicke vs. Norfolk State (11/26/11)21-of-30-0, 274 yards, 5 TD8 rushes for 25 yardsHeinicke at Georgia Southern (12/3/11)25-of-44-0, 341 yards, 5 TD7 rushes for 75 yards, 1 TDHeinicke vs. Coastal Carolina (12/1/12)32-of-44-0, 497 yards, 6 TD7 rushes for 45 yards, 2 TD*FCS playoff record with 542 yards of total offense

Nick Mayers - Wide Receiver Playoff Totals - 17 rec. for 208 yards, 3 TD ys. Norfolk State (11/26/11) 6 rec. for 70 yards, 2 TD at Georgia Southern (12/3/11) 5 rec. for 35 yards vs. Coastal Carolina (12/1/12) 6 rec. for 103 yards, 1 TD

Larry Pinkard - Wide Receiver Playoff Totals - 12 rec. for 235 yards, 5 TD vs. Norfolk State (11/26/11) 3 rec. for 56 yards, 1 TD at Georgia Southern (12/3/11) 3 rec. for 25 yards, 1 TD vs. Coastal Carolina (12/1/12) 6 rec. for 154 yards, 3 TD

Antonio Vaughan - Wide Receiver Playoff Totals - 8 rec. for 142 yards vs. Norfolk State (11/26/11) 2 rec. for 18 yards at Georgia Southern (12/3/11) 3 rec. for 58 yards, 1 TD vs. Coastal Carolina(12/1/12) 2 rec. for 66 unet 3 rec. for 66 yards

Rushing

Colby Goodwyn Playoff Totals 33 car. for 123 yards, 1 TD vs. Norfolk State (11/26/11) 15 car. for 36 yards Goodwyn at Georgia Southern (12/3/11) 10 car. for 52 yards Goodwyn vs. Coastal Carolina (12/1/12) 9 car. for 25 yards (1 TD 8 car. for 35 yards, 1 TD

Tyree Lee vs. Coastal Carolina 14 car. for 89 yards

ODU Playoff Game Highs
Rushes - 15 - Colby Goodwyn vs Norfolk State (11/26/11)
15 - Angus Harper vs. Norfolk State (11/26/11)

Rushing yards - 89 - Tyree Lee vs. Coastal Carolina (12/1/12)
Longest Rush - 31 - Antonio Vaughan at Georgia Southern (12/3/11)
Passing Yards - 497 - Taylor Heinicke vs. Coastal Carolina (12/1/12)
Pass Att. - 44 - Taylor Heinicke at Georgia Southern (12/3/11)
44 - Taylor Heinicke vs. Coastal Carolina (12/1/12)
Pass comp. - 32 - Taylor Heinicke vs. Coastal Carolina (12/1/12)
TD Passes - 6 - Taylor Heinicke vs. Coastal Carolina (12/1/12)
Receptions - 8 - Prentice Gill at Georgia Southern (12/3/11)
154 - Larry Pinkard vs. Coastal Carolina (12/1/12)
Longest rec. - 73 - Larry Pinkard vs. Coastal Carolina (12/1/12)
Longest Punt - 64 - Jonathan Plisco vs. Norfolk State (11/26/11)
Tackles - 12 - Caleb Taylor vs. Coastal Carolina (12/1/12)

Tackles - 12 - Caleb Taylor vs. Coastal Carolina (12/1/12)

ODU Quick Facts:

SCHOOL	
Location:	Norfolk, VA 23529
Nickname:	Monarchs
Founded:	
Enrollment:	
School Colors:	
	Light Blue (PMS 283)
Stadium Name:	Foreman Field at S.B. Ballard Stadium
Capacity:	
	Astroturf GameDay Grass 3D
Affiliation:	NCAA Division I Championship Subdivision (FCS)
Conference:	
Athletic Ticket Office:	
Press Box Phone:	

ADMINISTRATION

President:	John R. Broderick
Alma Mater:	Northeastern
Athletic Director:	Dr. Camden Wood Selig
Alma Mater:	Washington & Lee '83
Faculty Athletic Rep .:	Dr. Tim Seibles
Senior Associate A.D. /Football:	Bruce Stewart

SUPPORT STAFF

Associate Head Strength & Conditioning Coach:	Ryan Martin
Assistant Strength & Conditioning Coach:	Joe Makovec
Assistant Athletic Director - Facilities & Equipment:	Tommy Rapier
Assistant Equipment Manager:	Daniel Cornier
Video Coordinator:	Wendell Mitchem

FOOTBALL COACHING STAFF

Head Coach:	Bobby Wilder (Maine '87)
Record at ODU:	
Overall Record:	
CAA Record:	· · · · · · · · · · · · · · · · · · ·
	· · · · · · · · · · · · · · · · · · ·

Defensive Backs:	
Wide Receivers:	Zohn Burden (VMI '06)
Asst. Head Coach/Defensive Line:	
Defensive Coordinator:	Bill Dee (Mansfield '75)
Defensive Run Game/Linebackers:	Corey Hetherman (Fitchburg State '06)
Asst/ Defensive Coordinator/Defensive Ba	acks:Keita Malloy (Delaware '95)
Assoc HC/Offensive Coordinator/Offensive	ve Line:Brian Scott (Maine '00)
Running Backs:	Bradley Watkins (Ohio Northern '06)
Pass Game/Quarterbacks/Recruiting Coord	dinator:Ron Whitcomb (Maine '06)
Special Teams/Offensive Line:	Michael Zyskowski (Maine '06)

AHLETIC COMMUNICATIONS

Assoc. Communications Dr. (FB Contact):	Eric Bohannon
Email:	ebohanno@odu.edu
Office/Cell:	
ODU Athletic Communications Office:	
ODU Athletic Communications Fax:	
ODU Communications Address:	Jim Jarrett Athletic Admin. Bldg.
	Norfolk, VA 23529

SOCIAL MEDIA

ODU Athletics Website:	
Facebook:	Old Dominion Athletics/ODU Football
Twitter:	
YouTube:	

ODU Quarterback Taylor Heinicke:

Heinicke Lights up Record Books

ODU sophomore quarterback Taylor Heinicke is on the verge of becoming the FCS single-season passing yardage leader and record holder in several other categories.

Heinicke has passed for 300 yards eight times and 400 yards four times this year. He has tossed three TD passes eight times, four TD's six times and five or more three times, including an FCS playoff record tying six in last week's win over Coastal Carolina.

The sophomore is a finalist for the Walter Payton Award given to the top player in the FCS. He is invited to Philadelphia for the awards ceremony along with Wofford fullback Eric Breitenstein and Stony Brook running back Miguel Maysonet.

He is also a finalist for the Dudley Award, given to the best Division I Player in the state of Virginia. The other two finalists are James Madison linebacker Stephen Robertson and Virginia linebacker Steve Greer. If he wins, Heinicke would become just third FCS player to win the award, joining JMU's Rodney Landers in 2008 and Richmond's Marc Megna in 1998.

Record

- Completions 1. Brett Gordon - Villanova - 385 - 2002
- 2. Taylor Heinicke ODU 367 2012
- **Passing Yards**
- 1. Steve McNair Alcorn State 4,863 1994
- 2. Taylor Heinicke ODU 4,655 2008

Passing Yards Per Game

- 1. Willie Totten Mississippi Valley State 455.7 1984
- 2. Steve McNair Alcorn State 442.1 1994
- 3. Taylor Heinicke ODU 387.9 2012

Most Games 200 Yards or more in a season

- 1. Jeremy Moses Stephen F. Austin 13 2009
- Chris Lum Lehigh 2011
- 3. Taylor Heinicke ODU 12 2012

Total Touchdowns

- 1. Willie Totten Mississippi Valley State 61 1984
- 2. Bruce Eugene Grambling 59 2005
- 3. Steve McNair Alcorn State 53 1994
- 4. Taylor Heinicke ODU 51 2012

Passing Touchdowns

- 1. Willie Totten Mississippi Valley State 56 1984 Bruce Eugene - Grambling - 56 - 2005
- 3. Steve McNair Alcorn State 44 1994 4. Bruce Eugene Grambling 43 2002 Josh Johnson - San Diego - 43 - 2007
- 6. Brian Ah Yat Montana 42 1996
- 7. Taylor Heinicke ODU 41 2012 Jeremy Moses - Stephen F. Austin - 2008

Attempts

- 1. Jeremy Moses Stephen F. Austin 598 2008
- 2. Taylor Heinicke ODU 535 2012

Old Dominion vs. Georgia Southern







46.0	<u>Scoring</u>	
28.9	<u>Scoring Defense</u>	
157.8	<u>Rushing</u>	
163.6	<u>Rushing Defense</u>	
4.2	<u>Avg./Rush</u>	6.5
32	<u>Rush TDs</u>	46
372-542-13	<u>Comp Att Int.</u>	
391.6	<u>Passing</u>	
238.8	<u>Passing Defense</u>	
41		8
549.4	<u>Total Offense</u>	
402.3	<u>Total Defense</u>	
6593-988		5474-800
20.5	<u>Kickoff Return Avg</u>	
15-82	<u>Interceptions</u>	
29:09	<u>Time of Possession</u>	
96-182 (53%)	<u>3rd-Down Conv.</u>	62-140 (44%)
23-30 (77%)	<u>4th-Down Conv.</u>	10-17 (59%)
38-283	<u>Sacks By-Yards</u>	
10-12 (83%)	<u>Field Goals - Att.</u>	
70-70 (100%)	<u>PATs - Attempts</u>	48-51 (94%)

INDIVIDUAL

Taylor Heinicke - 387.9Passing Yards Jerick McKinnon - 40.9
Taylor Heinicke - 41 Passing TDs Jerick Mckinnon- 6
Tyree Lee - 70.0 Rushing Yards Jerick McKinnon- 123.2
Taylor Heinicke - 10 Rushing TDs Jerick McKinnon - 15
Nick Mayers - 69
Nick Mayers - 90.2
Nick Mayers - 14
Craig Wilkins - 82 <u>Tackles</u> John Stevenson - 98
Craig Wilkins - 6.5
Craig Wilkins - 13.0 <u>Tackles For Loss</u> Javon Mention - 9.5
Craig Wilkins - 3 <u>Interceptions</u> L. Westbrook/V. Cooper - 2
Antonio Vaughan - 13.1 Punt Return Avg Darreion Robinson - 6.8
Colby Goodwyn - 21.4 Kick Return Avg

"The Quick Hits"

• ODU sophomore quarterback was named the CAA's Offensive Player of the Year. Heinicke led the way for ODU as the Monarchs had 10 players on the all-conference squad.

• Heinicke was named first-team quarterback, while Nick Mayers joined him on the first-team as a wide receiver. Defensive tackle Chris Burnette earned first-team accolades as did kicker Jarod Brown and punter Jonathan Plisco.

• Wide receiver Antonio Vaughan, offensive lineman David Born and linebacker Craig Wilkins earned second-team honors while left tackle Jack Lowney and defensive tackle Dominique Guinn-Bailey received third-team honors.

ODU All-CAA Honorees

First-Team QB - Taylor Heinicke WR - Nick Mayers DL - Chris Burnette PK - Jarod Brown P - Jonathan Plisco Second-Team WR - Antonio Vaughan OL - David Born LB - Craig Wilkins Third-Team OL - Jack Lowney DL - Dominique Guinn-Bailey Offensive Player of the Year Taylor Heinicke

Heinicke Making History

• ODU quarterback Taylor Heinicke leads the nation in passing yards per game, passing yards, total offense, points responsible for and touchdown passes.

• His high accolades don't stop there, his 4,655 passing yards and 5,077 yards of toal offense are the second most in a single-season in FCS history. He needs just 209 yards passing to surass Steve McNair for the single-season record.

Single-Season Passing Yards		
PLAYER, TEAM	YEAR	YARDS
1. Steve McNair, Alcorn State	1994	4,863
2. Taylor Heinicke, Old Dominion	2012	4,655
3. Dustin Long, Sam Houston St.	2004	4,588
4. Willie Totten, Miss. Valley St.	1984	4,557
5. Bruce Eugene, Grambling	2002	4,483
6. Cameron Higgins, Weber St.	2008	4,460
7. Chris Lum, Lehigh	2011	4,378
8. Bruce Eugene, Grambling	2005	4,360
9. Brett Gordon, Villanova	2002	4,305
10. Joe Flacco, Delaware	2007	4,264
11. Martin Hankins, SE Louisiana	2004	4,240
12. Dave Dickenson, Montana	1995	4,176
13. Joe Lee, Towson	1999	4,168
14. Jamie Martin, Weber St.	1991	4,125
15. Jeremy Moses, SF Austin	2009	4,124
16. Neil Lomax, Portland St.	1980	4,094
17. John Friesz, Idaho	1989	4,041
18. Jeremy Moses, SF Austin	2008	4,026
19. Bo Levi Mitchell	2011	4,009
20. Erik Meyer, Eastern Washington	2005	4,003
Single-Season Passing Yards Per G	Jame	
PLAYER, TEAM	YEAR	YARDS PER GAME
1. Willie Totten, Miss. Valley St.	1984	455.7
2. Steve McNair, Alcorn St.	1994	442.1
3. Taylor Heinicke	2012	387.9
4. Martin Hankins, SE Louisiana	2004	385.5
5. Dave Dickenson, Montana	1995	379.6
6. Joe Lee, Towson	1999	378.9
Circle Course Table (Circle)		
Single-Season Total Offense PLAYER, TEAM	YEAR	YARDS
1. Steve McNair, Alcorn St.	1994	5,799
2. Taylor Heinicke, Old Dominion	2012	5,077
3. Bruce Eugene, Grambling	2002	5,018
4. Dustin Long, Sam Houston St.	2002	4,576
5. Willie Totten, Miss. Valley St.	1984	4,572
5. While forceri, Wilss. Valley St.	1901	1,572
Single-Season Total Offense Yards		
PLAYER, TEAM	YEAR	YARDS PER GAME
 Steve McNair, Alcorn St. 	1994	527.2
2. Willie Totten, Miss. Valley St.	1984	457.2
3. Taylor Heinicke, Old Dominion	2012	423.1
4. Jamie Martin, Weber St.	1991	394.3
5. Bruce Eugene, Grambling	2002	394.3

2012 - "One Team, One Year, One Shot" - Quarterfinals FCS Playoffs - Georgia Southern - December 8, 2012

2011 Post-Season Honors

CAA Defensive Player of the Year Ronnie Cameron, DT

First Team All-CAA Nick Mayers, WR Ronnie Cameron, DT Craig Wilkins, LB Jonathan Plisco, P

Second Team All-CAA Eriq Lewis, CB

Third Team All-CAA Taylor Heinicke, QB Reid Evans - WR/PR Jeremy Hensley, OL Jarod Brown, PK Chris Burnette, DT

College Sports Madness All-American Jonathan Plisco, P, Second Team

AFCA All-American Ronnie Cameron, DT

Associated Press All-American Ronnie Cameron, DT, Second Team Jonathan Plisco, P, Second Team

Sports Network All-American Ronnie Cameron, DT, First Team Jonathan Plisco, P, Second Team

Phil Steele All-American Ronnie Cameron, DT, Second Team Jonathan Plisco, P, Second Team

Beyond College Sports Network All-American Ronnie Cameron, DT, First Team Jonathan Plisco, P, First Team

<u>College Sports Network All-American</u> Ronnie Cameron, DT, Honorable Mention

CFPA National Player of the Year Taylor Heinicke, QB

<u>CFPA National Freshman of the Year</u> Taylor Heinicke, QB

CFPA Quarterback Award Taylor Heinicke, QB

CFPA Elite Defensive Tackle Award Ronnie Cameron, DT

FCS Athletic Directors's All-Star Team Ronnie Cameron, DT

Roanoke Times Defensive Player of the Year Ronnie Cameron, DT

Roanoke Times First Team All-State Jarod Brown, PK Ronnie Cameron, DT Jonathan Plisco, P

Roanoke Times Second Team All-State Eriq Lewis, CB Craig Wilkins, LB

Casino Del Sol All-Star Game Ronnie Cameron, DT

<u>FCS Senior Scout Bowl</u> Chad King, DE Edmon McClam, DT

RISING UP THE RANKS:

It took the ODU Football Monarchs until year three and 27 games to receive its first Top 25 ranking on October 3, 2011, coming in at No. 21 in The Sports Network Poll. Looking at other recent start-up programs, it took Coastal Carolina 32 games to achieve a national ranking when they came in at No. 24 in The Sports Network Poll in their third year on Nov. 8, 2005. That season the Chanticleers finished 9-2 and were the Big South co-champions. The Monarchs enter Saturday ranked No. 5 in the FCS Coaches Poll and No. 5 in The Sports Network Poll.

WELCOME TO THE TOP 25:

The Football Monarch have been a member of the Top-25 for the last 18 weeks in the The Sports Network Poll and the last 17 weeks of the FCS Coaches Poll dating back to last season. ODU has been a member of the Top-10 for the last 14 weeks dating back to last season.

ODU FOOTBALL IN THE POLLS

<u>The S</u>	ports Netwo	<u>ork</u> <u>FCS</u>	Coaches
Week One:	RV		NR
Week Two:	RV		NR
Week Three:	RV		NR
Week Four:	RV		RV
Week Five:	RV		RV
Week Six:	21		RV
Week Seven:	18		.22
Week Eight:	21		.22
Week Nine:	15		.16
Week Ten:	12		.12
Week Eleven:	11		. 11
Week Twelve:	10		9
Post-Season/Final	l 10		.10

2012 Preseason	8	6
Week Two:	7	5
Week Three:	6	4
Week Four:		5
Week Five:	4	4
Week Six:	4	4
Week Seven:		3
Week Eight:	7	8
Week Nine		
Week 10		
Week 11	4	4
Week 12		
Week 13		

In another first for the ODU Football program, the Monarchs were ranked in the Top-25 for the first time in school history coming in at No. 21 in The Sports Network/Fathead.com FCS Top-25 College Football Poll following a 48-33 win over then-#20 UMass, the Monarchs first ever CAA and Top-25 victory. Following ODU's 31-23 victory over Rhode Island the next weekend, ODU made its FCS Coaches Poll debut during week seven coming in at No. 22. ODU steadily moved up the ranks until it cracked the Top-10 at the conclusion of the season with a 35-31 win at nearby William & Mary to end the regular season on a four-game win streak and a 9-2 overall and a 6-2 record in its inaugural season of CAA play.

MOST AND LEAST:

The 70 points scored by the Monarchs in week three against Campbell set a record for most points in a game. The 70 points surpassed the previous record of 57 tied in week one in the 57-23 victory over Duquesne along with the Monarchs' 57-9 victory over Savannah State on November 6, 2010. ODU added to the list in the week four CAA opener with 64 points against New Hampshire.

1......70, Campbell, Sept. 15, 2012
 2.....64, New Hampshire, Sept. 22, 2012
 3.....63, Coastal Carolina, Dec. 1, 2012
 4.....57, Duquesne, Sept. 1, 2012
 57, Savannah State, Nov. 6, 2010
 6....53, Georgia State, Nov. 3, 2011
 7.....49, Virginia Union, Sept. 12, 2009
 8.....48, at #3/2 Georgia Southern, Dec. 3, 2011
 48, #20 UMass, Oct. 1, 2011

In week two, the seven points scored by Hampton tied the record for fewest points in a game scored by an opponent along with the Monarchs' 14-7 win over Gardner-Webb on Oct. 2, 2010.

1
29, Savannah State, Nov. 6, 2010
3 10, Georgetown, Oct. 31, 2009
413, at Campbell, Sep. 11, 2010
5 14, at Hampton, Oct. 30, 2010

Total No. of Starters Returning: 15

Offense: 7

OL - David Born
OL - Robbie Duncan
QB - Taylor Heinicke
OL - Jack Lowney
WR - Nick Mayers
WR - Larry Pinkard

Defense: 6

DL - Chris Burnette
LB - John Darr
S - Carvin Powell
S - Devon Simmons
LB - Craig Wilkins

Special Teams: 2

PK - Jarod Brown
P - Jonathan Plisco

Total No. of Starters Lost: 9

Offense: 4

WR - Reid Evans
WR – Prentice Gill
OL – Jeremy Hensley
OL – Ryan Jensen

Defense: 5

DL – Ronnie Cameron
DL – Chad King
DL – Edmon McClam
LB – J.J. Williams
CB - Markell Wilkins

Special Teams: 0

BY THE QUARTERS:

Old Dominion is currently outscoring its opponents 552-347. The Monarchs have outscored its opponents 141-68 in the first quarter, 139-79 in the third, 122-70 in the fourth and 150-130 in the second quarter.

ACTIVE TOUCHDOWN CAREER LEADERS:

With his 41 touchdowns on the year, sophomore Taylor Heinicke is currently 10th among active quarterbacks in career touchdowns. Heinicke is the youngest member of the list.

Name, School:	Year	Career TDs
1. Mike Piatkowski, Drake	Sr.	76
2. Matt Brown, Illinois St.*	Sr.	76
3. Zach Lewis, Morehead St.	Sr.	72
4. Casey Brockman, Murray St.	Sr.	71
5. DeNarius McGhee, Montana St.*	Jr.	69
6. Derek Carr, TennMartin	Sr.	69
7. Taylor Heinicke, Old Dominion*	So.	66
8. Jimmy Garoppolo, Eastern Ill.	Jr.	65
9. Sean Patterson, Duquesne	Sr.	63
10. Brad Sorensen, Southern Utah	Sr.	61
* Team in FCS Playoffs		

ACTIVE TACKLE CAREER LEADERS:

Redshirt senior linebacker Craig Wilkins captured five tackles in last weekend's victory over the Dukes and is 10th on the all-time active career tackle leaders list and 12th on the all-time active career solo tackles list.

TOTAL TACKLE CAREER LEADERS

Name, School, Pos:	Year	Tackles
1. Matt Evans, New Hampshire, LB	Sr.	460
2. Aaron Archie, Indiana St., LB	Sr.	424
3. Jordan Ridley, Butler, LB	Sr.	407
Robert McCabe, Georgetown, LB	Sr.	407
5. Jacolby Washington, Indiana St., LB	Sr.	388
6. Paul Worrilow, Delaware, LB	Sr.	377
7. Blake Peiffer, Southeast Mo. St., LB	Sr.	359
8. Keith Pough, Howard, LB	Sr.	349
9. Jody Owens, Montana St., DB*	Sr.	334
10. Craig Wilkins, Old Dominion*	Sr.	332
11. Darius McMillan, Richmond	Sr.	325
12. Rock Williams, Western Carolina, LB	Sr.	319
* Team in ECS Playoffs		

Team in FCS Playoffs

ACTIVE SOLO TACKLE CAREER LEADERS:

Name, School, Pos:	Year	Solo Tackles
1. Matt Evans, New Hampshire, LB	Sr.	266
2. Darnell Taylor, Sam Houston St., DB*	Sr.	219
3. Keith Pough, Howard, LB	Sr.	209
4. Paul Worrilow, Delaware	Sr.	195
5. Robert McCabe, Georgetown, LB	SR	188
6. Michael Martin, Fordham, LB	Sr.	182
7. Jody Owens, Montana St., DB*	Sr.	184
8. Aaron Archie, Indiana St., LB	Sr.	179
9. Derek Rose, Northwestern St., LB	Sr.	178
10. Kenneth Jenkins, Sam Houston St., DB*	Sr.	177
11. Craig Wilkins, Old Dominion, LB*	Sr.	174
12. Jacolby Washington, Indiana State, LB	Sr.	173
13. Blake Peiffer, SE Mo. State	Sr.	171

* Team in FCS Playoffs

R LEADERS:	
Sr.	72.0
Sr.	53.0
Sr.	45.0
Sr.	41.0
Sr.	40.0
Sr.	39.5
Sr.	38.0
Sr.	37.5
Sr.	36.5
Sr.	36.5
	Sr. Sr. Sr. Sr. Sr. Sr. Sr. Sr. Sr.

REWRITING THE RECORD BOOKS:

Taylor Heinicke put his name all over the game passing records in the week one win over Duquesne.

- Heinicke's 492 yards passed the previous high of 407 yards by Thomas DeMarco at Monmouth on September 25, 2010 and his previous high of 373 against Richmond back on November 5, 2011.

- Heinicke's 41 completions passed the previous high of 34 which he had set against Richmond on November 5, 2011.

- Heinicke's 63 attempts replaced the previous high of 57 attempts made by Thomas DeMarco against Cal Poly in 2010 and his own previous high of 47 against Richmond on November 5, 2011.

- Henicke also set school mark with 530 yards of total offense (492 pass, 38 rush) with a record 74 plays. He surpasses his previous record of 421 yards of total offense against Richmond back on November 5, 2011 and the previous high of 73 plays set by former Monarch Thomas DeMarco against Cal Poly on October 9, 2010.

In week three against Campbell, Heinicke found another place to put his name.

- Heinicke reset his own school record for touchdown passes in a game with seven in the victory over Campbell. Heinicke surpassed the previous record of five TD passes in both of last year's playoff games vs. Norfolk State on Nov. 26, 2011 and at Georgia Southern on Dec. 3, 2011.

- The quarterback's passing yards were the 10th-highest total in CAA Football history, while his seven TD-passes were one shy from equaling the league mark last done in 2004.

Then in week four against New Hampshire in the CAA Opener, the ODU, FCS, and Division I record books blew up.

PASSING YARDS IN A QUARTER: Heinicke's 293-yard fourth quarter eclipsed the FCS record of 284 set by Western Illinois' Sam Clemons in the second quarter versus Indiana State in 2001.

PASSING YARDS IN A HALF: Heinicke's 480-yard second half dismantled the FCS record of 383 set by Marshall's Michael Payton in the first half against VMI in 1991. The Division I record is 517 by Houston's Andre Ware against SMU in 1989.

PASSING YARDS IN A GAME: As noted Saturday, Heinicke's 730 yards bests the Division I record of Houston's David Klingler, who threw for 716 against Arizona State in 1990, but just misses the all-division record of 736 by Sam Durley of Eureka College (DII) in a 62-55 comeback win over Knox College earlier this season. The FCS record was 624 by Weber State's Jamie Martin against Idaho State in 1991.

PASSES IN A GAME WITHOUT AN INTERCEPTION: Heinicke's 79 breaks the all-division record of 77 set by Justin Peery of Division III Westminster of Missouri against MacMurray in 1998. The Division I record of 76 was shared by Eastern Michigan's Andy Schmitt (versus Temple in 2008) and Houston's Case Keenum (against UTEP in 2009).

TOTAL OFFENSE IN A QUARTER: Heinicke's 293 yards in the fourth, all through the air, breaks the FCS record of 278 set by Mississippi Valley State's Willie Totten in the second quarter against Kentucky State in 1984.

TOTAL OFFENSE IN A HALF: Heinicke had 496 after intermission (480 passing, 16 rushing), lapping the FCS record of 404 set by Stephen F. Austin's Todd Hammel in the first quarter against Louisiana-Monroe in 1989.

TOTAL OFFENSE IN A GAME: Also as noted Saturday, Heinicke's 791 yards (730 passing, 61 rushing) are an NCAA record, besting Klingler's 732 (716 pass-ing, 16 rushing) versus Arizona State in 1990. The FCS record was 668 by Jackson State's Robert Kent (595 passing, 73 rushing) against Alabama State in 2001.

A RECORD NOT TO BE OVER LOOKED EITHER:

Blair Roberts' three touchdown receptions against the Camels in week three were the most by a Monarch in a game in ODU's 38-game history and Nick Mayers tied the record in week four with a trio of TDs in the win over New Hampshire.

Mayers and redshirt sophomore Antonio Vaughan also tied the school record with 12 receptions in the week four game with New Hampshire.

AND LET'S NOT FORGET THESE RECORDS TOO:

These were also records set in week four against New Hampshire:

FIRST DOWNS PASSING: The Monarchs' 37 breaks the Division I record of 33 set by Idaho against Middle Tennessee State in 2001. Montana owned the FCS record, with 32 versus Weber State in 1999.

COMBINED FIRST DOWNS: ODU (39) and New Hampshire (35) had 74, breaking the FCS record of 72 set by Bethune-Cookman (40) and Howard (32) in 1987. Houston (40) and Louisiana Tech (48) set the Division I record of 78 two weeks ago.

COMBINED TOTAL OFFENSE: The Monarchs (825) and Wildcats (724) teamed for 1,529 yards, crushing the FCS mark of 1,423 held by Murray State (816) and Missouri State (607) since 2010. But Murray State and Missouri State set their record in a mere 134 plays (10.6 yards per snap), while ODU and New Hampshire had 195 (7.8 yards per play). The all-divisions record is 1,640 yards set by San Jose State (849) and Nevada (791) in 2001.

BLOCK THAT KICK: Special teams has 25 blocks to its credit in its four seasons, including a pair of blocked PATs this season.

GETTING A GROUND GAME

Sophomore tailback Tyree Lee has produced a rushing attack the last three games that ODU had not previously had. He rushed for 128 yards against Delaware, 126 at Georgia State and set a new career-best in the win over W&M with 166. He is the first ODU runner to rush for 100 yards in three-straight games.

TYREE LEE CAREER 100-YARD GAMES

OPPONENT	CARRIES	YARDS	TD'S
Duquesne	9	113	2
Delaware	21	128	1
Georgia State	25	126	2
William and Mary	28	166	1

MAYERS LEADING THE RECEIVING

Nick Mayers has led the way on the outside for the Monarchs this season, grabbing a team-best 63 passes for 980 yards and a CAA-high 13 TD's. The senior also set has the ODU record for consecutive games with a catch at 21. Mayers has four games with 100 or more yards receiving and holds every ODU record by a wide receiver

NICK MAYERS 100-YARDS GAMES

OPPONENT	CATCHES	YARDS	TD'S
Duquesne	6	134	2
New Hampshire	12	271	3
Delaware	11	131	0
William and Mary	9	131	2
Coastal Carolina	6	103	1

UNDER THE RADAR

Sophomore defensive tackle Dominique Guinn-Bailey has started the last five gaems at tackle for ODU and has helped the Monarchs stop the run. With Guinn-Bailey starting inside, it allowed Erik Saylor to move outside to end where he has helped with the pass rush.

The CAA coaches noticed Guinn-Bailey's solid play as he was selected to the All-CAA third-team.

DEFENSIVE LEADERS

Seniors Craig Wilkins and Chris Burnette once again had solid seasons on the defensive front seven.

Wilkins led the team with 77 sacks, tied for second in the CAA with 5.5 sacks and third in the league with 12.0 tackles for loss.

Burnette led all CAA defensive linemen with 66 tackles and is second on the team with four sacks.

Burnette earned first-team All-CAA honors while Wilkins received second-team accolades.

HOME/AWAY:

Old Dominion is currently 22-6 all-time and 6-1 this season on its home turf of Foreman Field at S.B. Ballard Stadium. The Monarchs had won six-straight on its home turf until last week's homecoming loss to Villanova.

ODU is 16-3 all-time on the road. Last season , the Monarchs went 4-2 on the road in 2011 with losses at Delaware and Georgia Southern, with both teams being ranked in the nation's top-10 at the time of play.

The Monarchs improved to 2-0 all-time against Hampton at Armstrong Stadium in the week two 45-7 win over the Pirates. ODU will also be returning to the

Georgia Dome where they defeated the Panthers last season, 40-17.

ANOTHER IT'S A MOST MOMENT:

In last season's contest with the Pirates, Craig Wilkins led the ODU defense with 17 tackles replacing his previous high of 11 stops in the 2010 game with nationally-ranked Cal Poly. It still stands as a record for stops by a Monarch defender in a game

Making Their Marks

- Junior Marquel Thomas recorded career hihs with six catches and 72-yards receiving in last week's win at Georgia State. The junior also caught his third TD of the season.

- Sophomore Tyree Lee ran for 100-yards for the second-straight game and third time this season. He registered a career-best 25 carries and was just two-yards shy of his career-high last of 128 against Delaware, rushing for 126 and two scores.

- Nick Mayers caught five passes for 52-yards and a TD at GSU, pushing his school record for consecutive games with a catch to 19.

MONARCHS MAKING A DEBUT: Those making their ODU debut in week one vs. Duquesne included:

Redshirt Junior - D.J. Morrell

Redshirt Sophomore Transfer - Andre Simmons

Redshirt Freshmen - Brandon Bacchus, Akil Jones, Rob Mahan, Connor Mewbourne, Kirk Spellman, and Caleb Taylor;

True Freshman - Troy Butler, Galen Evans, Andrew Everett, Anderson Miller, and Harvey Taylor

Those making their ODU debut in week two vs. Hampton included: Redshirt Freshamn: Aquante Thornton True Freshmen: Phil Dickens, Fellonte Misher

Those making their ODU debut in week three against Campbell included: True Freshmen: Malique Johnson

ADDING FOOTBALL:

Old Dominion is just one of a handful of programs that have brought football to its campuses the last few years. Here are some recent start-up programs:

School:	FCS/FBS:	Conference:	Year Starting:
Georgia State	FCS	CAA	2010
Lamar	FCS	Southland	2010
South Alabama	FCS	Independent	2010
	FBS	Sun Belt	2014
UT-San Antonio	FCS	Independent	2011
	FBS	Conference USA	2013
Charlotte	FCS	Conference USA	2013
Mercer	FCS	Pioneer	2013
Stetston	FCS	Pioneer	2013
Houston Baptist	FCS	Southland	2014
Kennessaw State	FCS	TBA	2014
New Orleans	FCS	TBA	TBA

START-UP SUCCESS:

Here is a look at schools that have started football programs over the last few vears:

YEAR ONE:

School:	FCS/FBS:	Year One:	First Season:
South Alabama	FCS	2010	10-0 *
Old Dominion	FCS	2009	9-2
Robert Morris	FCS	1994	7-1-1
Coastal Carolina	FCS	2003	6-5
Georgia State	FCS	2010	6-5
FIU	FBS	2002	5-6
South Florida	FBS	1997	5-6
Lamar	FCS	2010	5-6
Florida Atlantic	FBS	2001	4-6
Jacksonville	FCS	1998	4-5
Bryant	FCS	1999	3-6
Campbell	FCS	2008	1-10

(* - Six games against non-Division I opponents)

YEAR TWO:

School:	FCS/FBS:	Year Two:	Second Season:
Coastal Carolina	FCS	2004	10-1
Old Dominion	FCS	2010	8-3
South Florida	FBS	1998	8-3
Robert Morris	FCS	1995	6-4
Bryant	FCS	2000	5-5
Campbell	FCS	2009	3-8
Jacksonville	FCS	1999	3-6
Florida Atlantic	FBS	2002	2-9
FIU	FBS	2003	2-10

YEAR THREE:			
School:	FCS/FBS:	YearThree:	Third Season:
Old Dominion	FCS	2011	10-3
Coastal Carolina	FCS		9-2
South Florida	FBS		7-4
Robert Morris	FCS	1996	9-2
Bryant	FCS	2001	7-2
Campbell	FCS	2010	3-8
Jacksonville	FCS	2000	3-8
Florida Atlantic	FBS	2003	11-3
FIU	FBS	2004	3-7

ODU Across the Nation:

ODU is ranked at, or near the top, in several FCS categories. Below is a list of areas where the Monarchs are in the top-10.

INDIVIUDAL PASSING YARDS

Name, School,	Yards Per Game
1. Taylor Heinicke, Old Dominion	387.92
2. Jeff Matthews, Cornell	355.11
3. Casey Brockman, Murray State	339.00
Kevin Yost, Idaho State	335.45
5. Brady Attaway, Stephen F. Austin	333.73

INDIVIDUAL TOTAL OFFENSE

Name, School,	Yards Per Game
1. Taylor Heinicke, Old Dominion	423.08
2. Casey Brockman, Murray State	345.64
3. Jeff Matthews, Cornell	338.44
4. Kevin Yost, Idaho State	329.18
5. Michael Colvin, Lehigh	326.64

INDIVIDUAL COMPLETIONS PER GAME

Name, School,	Comp. Per Game
1. Casey Brockman, Murray State	32.64
2. Kevin Yost, Idaho State	31.73
3. Taylor Heinicke, Old Dominion	30.58
4. Brady Attaway, Stephen F. Austin	30.36
5. Jonathan Carkhuff, Davidson	28.18

TOUCHDOWN PASSES

Name, School,	Touchdown Passes
1. Taylor Heinicke, Old Dominion	41
Derek Carr, Tennessee-Martin	31
Jimmy Garoppolo, Eastern Illinois	31
Wynrick Smothers, Central Arkansas	31
5. Brady Attaway, Stephen F. Austin	29

PUNTING AVERAGE

PUNTING AVERAGE	
School	Punting Avg.
1. Andy Wilder, Northern Arizona	46.33
Patrick Murray, Fordham	45.96
Bobby Wenzig, Alabama State	45.77
4. Sam Martin, Appalachian State	45.53
5. Jonathan Plisco, Old Dominion	45.10

TEAM TOTAL OFFENSE

School	Yards Per Game
1. Old Dominion	549.42
2. Stephen F. Austin	503.73
3. Harvard	487.50
4. Colgate	486.42
5. Murray State	484.36

TEAM SCORING OFFENSE

School	Points Per Game
1. Old Dominion	46.00
2. Sam Houston State	42.33
3. Colgate	39.42
4. Harvard	39.40
5. Murray State	39.18

FOURTH DOWN PERCENTAGE

School	Fourth Down Pct.
1. North Dakota State	13-16 (84.62)
Albany	13-16 (81.25)
Central Arkansas	15-19 (78.95)
4. Old Dominion	23-30 (75.86)
5. Cal Poly	15-21 (71.43)

RECORDS SET

- MOST PASSES ATTEMPTED (GAME)
- 79, Taylor Heinicke; New Hampshire; Sep 22, 2012
- 63, Taylor Heinicke; Duquesne; Sep 01, 2012
- 57, Thomas DeMarco; Cal Poly; Oct 09, 2010 47, Taylor Heinicke; Richmond; Nov 05, 2011
- 47, Thomas DeMarco; at Monmouth; Sep 25, 2010
- MOST PASSES COMPLETED (GAME)
- 55, Taylor Heinicke; New Hampshire; Sep 22, 2012
- 41, Taylor Heinicke; Duquesne; Sep 01, 2012
- 34, Taylor Heinicke; Richmond; Nov 05, 2011
- 30, Taylor Heinicke; at William and Mary; Nov 12, 2011
- 29, Thomas DeMarco; CAMPBELL; Sep 03, 2011

MOST PASSING YARDS (GAME)

- 730, Taylor Heinicke; New Hampshire; Sep 22, 2012
- 492, Taylor Heinicke; Duquesne; Sep 01, 2012
- 486, Taylor Heinicke; Campbell; Sep 15, 2012
- 407, Thomas DeMarco; at Monmouth; Sep 25, 2010
- 373, Taylor Heinicke; Richmond; Nov 05, 2011

MOST TD RECEPTIONS (GAME)

- 3, Blair Roberts; Campbell; Sep 15, 2012
- 3, Nick Mayers; New Hampshire; Sep 22, 2012
- 2, Larry Pinkard; 3 times
- 2, Marquel Thomas; 2 times 2, Nick Mayers; 5 times
- 2, Prentice Gill; 4 times
- 2, Reid Evans; at Campbell; Sep 11, 2010

LONGEST PASS RECEPTION (GAME):

- 93, Nick Mayers; Towson; Oct 15, 2011
- 84, Angus Harper; Campbell; Sep 15, 2012
- 75, Nick Mayers; Duquesne; Sep 01, 2012
- 62, Nick Mayers; New Hampshire; Sep 22, 2012
- 62, Prentice Gill; Cal Poly; Oct 09, 2010

MOST TOUCHDOWN PASSES (GAME)

- 7, Taylor Heinicke; Campbell; Sep 15, 2012
- 5, Taylor Heinicke; at Georgia Southern; Dec 03, 2011
- 5, Taylor Heinicke; Norfolk State; Nov 26, 2011
- 5, Taylor Heinicke; New Hampshire; Sep 22, 2012
- 4, Taylor Heinicke; Duquesne; Sep 01, 2012
- 4, Thomas DeMarco; Cal Poly; Oct 09, 2010
- 4, Thomas DeMarco; at Campbell; Sep 11, 2010
- 4, Thomas DeMarco; at Monmouth; Sep 25, 2010

MOST PASSES CAUGHT:

- 12, Antonio Vaughan; New Hampshire; Sep 22, 2012
- 12, Nick Mayers; New Hampshire; Sep 22, 2012
- 12, Reid Evans; Richmond; Nov 05, 2011
- 9, Jakwail Bailey; New Hampshire; Sep 22, 2012
- 9, Monty Smalley; Georgia State; Oct 23, 2010
- 9, Nick Mayers; at William and Mary; Nov 12, 2011

MOST YARDS RECIEVING:

271, Nick Mayers; New Hampshire; Sep 22, 2012 (12 receptions)

- 166, Nick Mayers; Towson; Oct 15, 2011 (7 receptions)

- 154, Prentice Gill; at Georgia Southern; Dec 03, 2011 (8 receptions) 154, Prentice Gill; at Monmouth; Sep 25, 2010 (6 receptions) 149, Reid Evans; Richmond; Nov 05, 2011 (12 receptions)
- 143, Antonio Vaughan; New Hampshire; Sep 22, 2012 (12 receptions)

MOST TOTAL OFFENSE PLAYS (GAME)

- 90, Taylor Heinicke; New Hampshire; Sep 22, 2012 (11 rush,79 pass)
- 74, Taylor Heinicke; Duquesne; Sep 01, 2012 (11 rush,63 pass)
- 73, Thomas DeMarco; Cal Poly; Oct 09, 2010 (16 rush, 57 pass)
- 59, Thomas DeMarco; at Delaware; Sep 24, 2011 (13 rush,46 pass)
- 57, Thomas DeMarco; at Monmouth; Sep 25, 2010 (10 rush, 47 pass)

MOST TOTAL OFFENSE YARDS GAINED (GAME)

- 791, Taylor Heinicke; New Hampshire; Sep 22, 2012 (61 rush,730 pass)
- 530, Taylor Heinicke; Duquesne; Sep 01, 2012 (38 rush,492 pass)
- 527, Taylor Heinicke; Campbell; Sep 15, 2012 (41 rush,486 pass)
- 421, Taylor Heinicke; Richmond; Nov 05, 2011 (48 rush, 373 pass)
- 418, Thomas DeMarco; at Monmouth; Sep 25, 2010 (11 rush,407 pass)

MOST EXTRA POINTS BY KICKING (GAME)

- <u>10, Jarod Brown; Campbell; Sep 15, 2012</u> 7, Drew Hareza; Virginia Union; Sep 12, 2009 2. 7, Jarod Brown; Duquesne; Sep 01, 2012
- MOST ALL-PURPOSE YARDS (GAME) 356, Colby Goodwyn; Cal Poly; Oct 09, 2010
- 317, Antonio Vaughan; New Hampshire; Sep 22, 2012
- 272, Nick Mayers; New Hampshire; Sep 22, 2012
- 224, Thomas DeMarco; N.C. Central; Nov 07, 2009
- 222, Colby Goodwyn; at Georgia State; Sep 10, 2011

MOST POINTS SCORED:

- 24, Thomas DeMarco; N.C. Central; Nov 07, 2009
- 20, Nick Mayers; New Hampshire; Sep 22, 2012
- 18, Angus Harper; at William and Mary; Nov 12, 2011
- 18, Blair Roberts; Campbell; Sep 15, 2012 18, Drew Hareza; Chowan; Sep 05, 2009
- 18, Thomas DeMarco; at VMI; Nov 21, 2009
- 18, Thomas DeMarco; Georgetown; Oct 31, 2009
- 18, Thomas DeMarco; Virginia Union; Sep 12, 2009
 - RECORDS WATCH

RUSHIN	<u>G YARDS (CAREER)</u>
1.	1456 - Thomas DeMarco (346-1456) - 2009-11
2.	1105 - Mario Crawford (231-1105) - 2009-11
3.	1059 - Colby Goodwyn (226-1059) - 2010-12
4.	937 - Tyree Lee (190-937) - 2011-12

<u> 895 - Angus Harper (215-895) - 2010-12</u>

RUSHING ATTEMPTS (CAREER)

<u>1.</u>	346 - Thomas DeMarco (346-1456) - 2009-11
<u>2</u> .	231 - Mario Crawford (231-1105) - 2009-11
3.	216 - Colby Goodwyn (226-1059) - 2010-12
4.	215 - Angus Harper (215-895) - 2010-12
5.	190 - Tyree Lee (190-937) - 2011-12

RUSHING TDS (CAREER)

1.	30 - Thomas DeMarco - 2009-11
2.	15 - Angus Harper - 2010- 12
3.	14 - Taylor Heinicke - 2011-12
4.	12 - Mario Crawford - 2009-11

PASS RECEPTIONS (CAREER)

<u>1.</u>	180 - Nick Mayers (174-2435) - 2009-12
<u>2.</u>	152 - Reid Evans (152-1811) - 2009-11
3.	101 - Antonio Vaughan (98-1193) - 2010-12
4.	85 - Larry Pinkard (79-1081) - 2010-12
5.	83 - Prentice Gill (83-1277) - 2010-11

PASS RECEPTION YARDS (CAREER)

1.	2538 - Nick Mayers (171-2414) - 2009-12
2.	1811 - Reid Evans (152-1811) - 2009-11
3.	1277 - Prentice Gill (83-1277) 2010-11
4.	1359 - Antonio Vaughan (98-1293) 2010-12
5.	1236 - Larry Pinkard (79-1082) 2010-12

PASS RECEPTION TDS (CAREER)

<u>1.</u>	<u> 28 - Nick Mayers - 2009-12</u>
<u>2.</u>	16 - Larry Pinkard - 2010-12
3.	13 - Reid Evans - 2009-11
4.	12 - Prentice Gill - 2010-11
5.	11 - Antonio Vaughan - 2010-12

PASSING COMPLETIONS (CAREER)

PASSING TOUCHDOWNS (CAREER)

TOTAL TACKLES (CAREER)

PASSING YARDS (CAREER)

ODUSports.Com * Facebook.com/MonarchFootball * Twitter.com/ODUFootball * Youtube.com/ODUSports

1.	327 - Craig Wilkins (171-156) - 2009-12
2.	191 - Devon Simmons (106-85) - 2009-12
3.	190 - Chris Burnette (65-125) - 2009-12
4.	150 - Carvin Powell (97-53) - 2009-12
5.	149 - John Darr (62-87) - 2009-12

578 - Taylor Heinicke - 2011-12

471 - Thomas DeMarco - 2009-11

7040 - Taylor Heinicke - 2011-12 5732 - Thomas DeMarco - 2009-11

66 - Taylor Heinicke - 2011-12 51 - Thomas DeMarco - 2009-11

The Polls

The Sports Network Poll Top 25

1. North Dakota State Bison (126)	10-1	1
2. Montana State Bobcats (12)	10-1	
3. Old Dominion Monarchs (6)	10-1	
4. Eastern Washington Eagles		
5. Sam Houston State Bearkats (3)		
6. Georgia Southern Eagles		6
7. Appalachian State Mountaineers		
8. Central Arkansas Bears		
9. Wofford Terriers		
10 Stony Brook Seawolves		1953 12
11. New Hampshire Wildcats		
12. Cal Poly Mustangs		
13. Lehigh Mountain Hawks	10-1	1802 14
14. Villanova Wildcats		
15. Towson Tigers		
16. Illinois State Redbirds		
17. James Madison Dukes		129013
18. Richmond Spiders		
19. South Dakota State Jackrabbits		1178
20. Northern Arizona Lumberjacks		1073 15
21. Eastern Kentucky Colonels		
22. Bethune-Cookman Wildcats	9-2	
23. Indiana State Sycamores		
24. Colgate Raiders		
25. Eastern Illinois Panthers		

Others receiving votes: UT Martin 244, Albany 204, Youngstown State 167, Samford 99, Harvard 91, Tennessee State 71, Arkansas-Pine Bluff 70, Wagner 49, The Citadel 29, McNeese State 22, Penn 21, Sacramento State 21, Southern Illinois 17, Coastal Carolina 15, Northern Iowa 10, Drake 8, North Dakota 8, **Delaware 4**, Howard 3, Chattanooga 2, North Carolina A&T 1, Liberty 1

1. North Dakota State (24)		
2. Montana State		
3. Old Dominion (1)		
4. Eastern Washington		556 5
5. Sam Houston State (1)		3
6. Appalachian State		503 8
7. Georgia Southern		
8. Central Arkansas		
9. Wofford		
10. Lehigh		
11. Stony Brook		
12. Cal Poly		
13. New Hampshire		
14. Towson		
15. Illinois State		
16. Eastern Kentucky		
17. Richmond		
18. Villanova		
19. Northern Arizona		
20. James Madison		
21. South Dakota State		
22. Bethune-Cookman		
23. Harvard		
24. Indiana State		
25. Colgate		
Others Receiving Votes: Eastern		
Others Acceiving votes. Eastern	11111015 (+0), Alban	y (20), 01 Martin (10)

FCS Coaches Poll Top 25

Others Receiving Votes: Eastern Illinois (40), Albany (28), UT Martin (16), The Citadel (14), Samford (12), Youngstown State (10), Wagner (10), Tennessee State (9), Pennsylvania (4), Jackson State (2), Arkansas Pine Bluff (2), Tennessee Tech (1).

12TH MONARCH MOMENTS

There may be 11 Monarchs on the field, but the 12th Monarch is in the stands. Thanks to all the noise of being "Loud and Proud" from the 12th Monarchs at Foreman Field at S.B. Ballard Stadium, the opposition was charged with 18 penalties so far this season, 58 in 2011, 51 in 2010, and 41 in 2009 for a total of 165 penalties.

2012 12th Monarch Stats:

Duquesne	Six Penalties
Campbell	Three Penalties
New Hampshire	
Villanova	
Delaware	Four Penalties
William and Mary	Five Penalties
Coastal Carolina	
27 Total Penalties	

2011 12th Monarch Stats:

Campbell:	Six Penalties
Hampton:	
UMass:	
Towson:	Three Penalties
James Madison:	Six Penalties
Richmond:	
Norfolk State:	
58 Total Penalties	0

2010 12th Monarch Stats:

Jacksonville:	Seven Penalties
William & Mary:	Eight Penalties
Gardner-Webb:	
Cal Poly:	Seven Penalties
Georgia State:	
51 Toal Penalties	

2009 12th Monarch Stats:

Chowan:	Seven Penalties
Virginia Union:	Eight Penalties
Monmouth:	Three Penalties
Presbyterian:	Four Penalties
Campbell:	Eight Penalties
Georgetown:	Five Penalties
N.C. Central:	Six Penalties
41 Total Penalties	

HONORED MONARCHS

<u>CAA OFFENSIVE PLAYER OF THE WEEK:</u> TSN NATIONAL OFFENSIVE PLAYER OF THE WEEK:

<u>9/3 - Quarterback - Taylor Heinicke</u> Sophomore Taylor Heinicke accounted for 530 of Old

Dominion's 723 total yards in a 57-23 win over Duquesne. The sophomore eclipsed personal game highs with 492 passing yards and 41 completions while also helping the Monarchs equal a program mark for 57 points in a game. Heinicke ended the night with four touchdown passes and 38 rushing yards.

<u>CAA OFFENSIVE PLAYER OF THE WEEK:</u> <u>CSN NATIONAL ALL-STAR</u> CFPA NATIONAL PERFORMER & OB OF THE WEEK:

9/17 - Quarterback - Taylor Heinicke

Sophomore quarterback Taylor Heinicke passed for 486 yards and a school record seven touchdowns in Old Dominion's 70-14 win over Campbell to finish out non-conference play at 3-0. Heinicke's 486 passing yards, six yards shy of his career mark, were the 10th-highest total in CAA Football history, while his seven TD passes were one shy from equaling the league mark last done in 2004.

CAA OFFENSIVE PLAYER OF THE WEEK: TSN Co-OFFENSIVE NATIONAL PLAYER OF THE WEEK CSN NATIONAL ALL-STAR CFPA NATIONAL PERFORMER & OB OF THE WEEK:

COLLEGE SPORTS JOURNAL CO-OFFENSIVE PLAYER OF THE WEEK: 9/24- Quarterback - Taylor Heinicke

Sophomore quarterback Taylor Heinicke set a slew of records completing 55-of-79 passes for 730 yards and five touchdowns to go with 61 rushing yards and a score on the ground. With the performance, the Monarch sophomore now owns Division I records with 791 yards of total offense and 730 yards passing while coming up just six yards shy of breaking college football's slngle-game passing mark. Heinicke also established new school records with 79 pass attempts, 55 completions, 730 passing yards and 791 total offensive yards.

CAA SPECIAL TEAMS PLAYER OF THE WEEK

11/10 - Punt Returner - Antonio Vaughan

Sophomore wide receiver Antonio Vaughan became the first Monarch in school history to return a punt for a touchdown, doing so in ODU's 41-31 win over William and Mary. He picked up a bouncing punt and went 70 yards for a score to give the Monarchs a 20-14 lead at the time. He also had three catches for 29 yards and a TD in the win.



CAPTAINS:

The captains for the Football Monarchs for the upcoming 2012 season include redshirt senior linebacker Craig Wilkins, redshirt senior defensive lineman Chris Burnette, and sophomore quarterback Taylor Heinicke.

Wilkins is serving his fourth term as team captain, while Burnette and Heinicke are in their first seasons as captains.

"Our captains are selected based on their leadership skills on and off the field," said Wilder. "We evaluate their leadership in the community, on our campus, in the classroom, in the weight room, on the practice field, and finally during our games. All three of these student-athletes have displayed tremendous leadership skills and playing ability for our football program. They will be required to be leaders in all areas of our program."

A fourth captain (game captain) will also be selected each week based on leadership skills displayed leading up to game day.

Game Captains:

Duquesne - #6 - Alex Arain - DE - Sr-r. Hampton - #10 - Devon Simmons - S - Sr-r. Campbell - #7 - Nick Mayers - WR - Sr-r. New Hampshire - #57 - Robbie Duncan - OL - Sr-r. Richmond - None Villanova - #27 Carvin Powell - S - Sr. Towson - #55 Erik Saylor - DT - Sr. Delaware - #83 Kai Blanco - DT - Sr. Delaware - #83 Kai Blanco - DT - Sr. Georgia State - #16 Fred Credle - DB - Sr. William and Mary - #51 Michael Colbert - Sr. James Madison - #70 Brandon Carr - Sr. Coastal Carolina - #11 Nate Ong - Sr.

2012 - "One Team	, One Year, One Shot	" - Quarterfinals FCS Playoffs	- Georgia Southern	- December 8, 2012
	,,,			

			Old	Dom	inio	n Dep	oth (Chart			
OFF I	ENSE					DEFE	ENSE	2			
QB	14 11	Taylor Heinicke Nate Ong	So. Sr-r.	6-1 6-2	195 190	DE	55 6	Erik Saylor Alex Arain	Sr-r. Sr-r.	6-2 6-4	270 235
нв	33 36	Tyree Lee Colby Goodwyn	So. Jr.	5-10 5-10	190 195	DT	90 95	Chris Burnette Nate Barnes	Sr-r. Jr-r.	6-4 6-5	290 285
WR	1 29	Jakwail Bailey Phil Dickens	So. Fr.	5-11 5-11	185 175	DT	54 83	D. Guinn-Bailey Kai Blanco	So-r. Srr.	6-4 6-3	280 265
WR	7 9	Nick Mayers Larry Pinkard	Sr-r. So-r.	5-7 6-0	175 180	DE	48 91	Preston Smith Andrew Everett	So-r. Fr.	6-2 6-5	255 205
WR	8 3	Blair Roberts Marquel Thomas	So. Jr-r.	6-2 6-3	190 180	WLB	12 44	Craig Wilkins Rodney Hunter	Sr-r. So-r.	6-2 6-2	235 200
WR	5 2	Antonio Vaughan Kirk Spellman	So-r. Fr-r.	5-8 5-10	170 170	MLB	96 52	Caleb Taylor Xavier Duckett	Fr-r. Sr-r.	6-3 6-0	240 235
LT	73 79	Jack Lowney Mike Justice	Jr-r. So-r.	6-4 6-7	285 285	SLB	46 45	John Darr Rob Mahan	Jr-r. Fr-r.	6-0 6-2	235 225
LG	77 65	David Born Perry Owens	Jr-r. Jr-r.	6-8 6-3	320 270	СВ	22 15	T.J. Cowart Aaron Evans	Jr-r. Jr.	5-9 5-9	190 185
С	60 66	Josh Mann Troy Butler	So. Fr.	6-4 6-3	300 285	СВ	26 23	Eriq Lewis Reggie Owens	So-r. So.	6-0 6-0	180 190
RG	78 71	D.J. Morrell Connor Mewbourne	Jr-r. Fr-r.	6-6 6-4	300 285	FS	21 25	Paul Morant Andre Simmons	Jr. Jr.	6-0 6-0	205 205
RT	57 70	Robbie Duncan Brandon Carr	Sr-r. Sr-r.	6-4 6-2	285 305	SS	38 27	Malique Johnson Carvin Powell	Fr. Sr.	6-2 6-1	195 205

Specialists

РК	39 64	Jarod Brown Ricky Segers	Jr-r. Fr.	5-11 5-11	210 185	KR	36 15	Colby Goodwyn Aaron Evans	Jr. Jr.	5-10 5-9	195 185
Р	31 64	Jonathan Plisco Ricky Segers	Sr-r. Fr.	6-0 5-11	210 185	PR	7 5	Nick Mayers Antonio Vaughan	Sr-r. So-r.	5-7 5-8	175 170
н	11 14	Nate Ong Taylor Heinicke	Sr-r. So.	6-2 6-1	190 195	LS	49 55	Rick Lovato Erik Saylor	So. Sr.	6-2 6-2	220 270

GAME ONE: DUQUESNE - SEPT. 1

Football Puts Up 47 Points in Second Half, Storms Past Duquesne, 57-23

NORFOLK, Va. -- The #8/6 Football Monarchs scored 47 second half points as Taylor Heinicke threw for a school record 492 yards and tossed four touchdowns to lead the Monarchs to a 57-23 victory over Duquesne in front of a sold out crowd Saturday night at Foreman Field at S.B. Ballard Stadium.

The Dukes took a 20-10 advantage at halftime but ODU stormed out of the locker room to open the second half with 17-straight points. The Monarchs outscore Duquesne 37-3 in the second half.

Angus Harper capped a 12-play, 69-yard drive with a two-yard score to cut the Duquesne lead to 20-17.

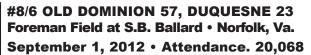
Jarod Brown tied the score with a 31-yard field goal and Nick Mayers gave ODU the lead for good with an 11-yard pass from Heinicke.

Charlie Leventry kicked an 18-yard field goal to cut the ODU lead to 27-23 but the Monarchs got a 75-yard catch and run touchdown from Heinicke to Mayers and two Tyree Lee touchdown runs to put the game away.

Defensively, the Monarchs were led by Erik Saylor with six tackles (1 solo, 5 assisted). Saylor also had a blocked PAT midway through the second quarter for the Monarchs' 24th blocked kick in its four-year history. Chris Burnette and Devon Simmons each had five stops in the win



Quarterback Taylor Heinicke set school records for passing yards (492), completions (41), and pass attempts (63) in the Monarchs season opening victory over Duquesne.



SCORE BY QUARTERS:

	1st	2nd	3rd	4th	Final
Duquesne	0	20	0	3	23
Old Dominion	3	7	7	30	57

SCORING SUMMARY:

Q	Time		Play	Score
1st	07:25	0		
		-	14 plays, 45 yards, TOP 4:43	0 - 3
2nd	10:35	D		
	07:59	D	10 plays, 84 yards, TOP 3:47 McCOY, Larry 2 yd run (LEVENTRY, C kick blockd)	7 - 3
	07.59	D	1 play, 2 yards, TOP 0:05	13 - 3
	05:16	0	Antonio Vaughan 14 yd pass from Taylor Heinicke (Jarod Brown	
	00.10	0	9 plays, 82 yards, TOP 2:35	13 - 10
	00:38	D		
				20 - 10
3rd	10:31	0	Angus Harper 2 yd pass from Taylor Heinicke (Jarod Brown kick	
		_	12 plays, 69 yards, TOP 4:29	20 - 17
	05:41	0		~ ~ ~
	01:37	~	12 plays, 57 yards, TOP 2:42	20 - 20
	01.37	0	Nick Mayers 11 yd pass from Taylor Heinicke (Jarod Brown kick 5 plays, 62 yards, TOP 1:45) 20 - 27
4th	11:50	D		20 - 21
-101	11.00	D	7 plays, 20 yards, TOP 3:40	23 - 27
	11:22	0	Nick Mayers 75 yd pass from Taylor Heinicke (Jarod Brown kick)
			3 plays, 75 yards, TOP 0:28	23 - 34
	09:40	0	Tyree Lee 5 yd run (Jarod Brown kick)	
			5 plays, 47 yards, TOP 1:26	23 - 41
	08:54	0	TEAM safety	
	00.04	~	Turree Lee Quid run (lered Dreum kield)	23 - 43
	06:04	0	Tyree Lee 8 yd run (Jarod Brown kick) 9 plays, 51 yards, TOP 2:44	23 - 50
	00:54	0	Harvey Taylor 6 yd run (Jarod Brown kick)	23 - 50
	00.04	0	8 plays, 82 yards, TOP 2:58	23 - 57

SCORING SUMMARY:

	DUQ	ODU
FIRST DOWNS	8	37
NET YARDS RUSHING	57	231
NET YARDS PASSING	94	492
TOTAL OFFENSE YARDS	151	723
Fumbles: Number-Lost	2-0	0-0
Penalties: Number-Yards	6-26	8-80
PUNTS-YARDS	8-317	2-74
KICKOFFS-YARDS	6-286	10-640
Kickoff returns: Number-Yds-TD	7-193-0	4-45-0
Interceptions: Number-Yds-TD	3-117-1	2-6-0
Fumble Returns: Number-Yds-TD	0-0-0	0-0-0
Miscellaneous Yards	0	0
Possession Time	25:15	34:45
Third-Down Conversions	4 of 13	9 of 19
Fourth-Down Conversions	0 of 0	4 of 4
Red-Zone Scores-Chances	2-2	7-8
Sacks By: Number-Yards	2-21	3-22
PAT Kicks	2-3	7-7
Field Goals	1-1	2-3

INDIVIDUAL STATISTICS:

RUSHING: Duquesne-McCOY, Larry 15-49; HO, Ryan 4-21; DOUGLAS, Jason 4-3; PATTERSON, Sean 8-0; Team 1-minus 16. Old Dominion-Tyree Lee 9-113; Colby Goodwyn 9-49; Taylor Heinicke 11-38; Harvey Taylor 7-27; Angus Harper 5-23; Nick Mayers 1-1; Antonio Vaughan 1-minus 20.

PASSING: Duquesne-PATTERSON, Sean 9-21-2-94. Old Dominion-Taylor Heinicke 41-63-3-492.

RECEIVING: Duquesne-BRADY, Sean 3-52; CARTER, Gianni 3-25; RAHMING, Devin 1-6; ODUHO, Noel 1-6; HO, Ryan 1-5. Old Dominion-Blair Roberts 8-104; Nick Mayers 6-134; Larry Pinkard 6-76; Antonio Vaughan 6-76; Kirk Spellman 5-25; Colby Goodwyn 3-21; Angus Harper 3-10; Marquel Thomas 1-21; Tyree Lee 1-11; Chris Lovitt 1-8; Jakwail Bailey 1-6.

TACKLE LEADERS: Duquesne-KUNTZ, C 3-9; LATIMER, Horvin 2-9; KOSEC, E.J. 2-7; KONA, Serge 3-4; MARTELLO, Sam 3-4; LAKINS, Derrick 4-2; GARTLAND, Ben 3-3; MARTIN, Brandon 3-3; PIEKARSKI, Rich 3-3; RUCKER, Logan 2-4; OPARANOZIE, C 1-5; HALL, Brian 1-5; RICHERT, Zach 2-3; CLOPTON, Adam 3-0; EILAND, Old Dominion-Erik Saylor 1-5; Chris Burnette 1-4; Devon Simmons 1-4; D. Guinn-Bailey 2-2; Andrew Everett 1-3; John Darr 3-0; T.J. Cowart 3-0; Carvin

Kicker Jarod Brown tied his career-high and school record with a 51-yard field goal for the Monarchs' first score of the 2012 season.

GAME TWO: HAMPTON - SEPT. 8

Football Monarchs Take Rain Shortened 45-7 Victory over Hampton

HAMPTON, Va. -- #7/5 Old Dominion rattled off 31 unanswered points and held Hampton to just one touchdown score in the Football Monarchs' 45-7 victory over the Pirates in a rain shorten game on Saturday night at Armstrong Stadium.

The win improved the Monarchs to 2-0 on the year, while the Pirates fell to 0-2 overall.

The game was called in the fourth quarter with 11:43 remaining as inclement weather entered the area.

Old Dominion went up 14-0 by the end of the first quarter on a touchdown run by Tyree Lee in the Monarchs' opening drive and followed on its next possession with a four-yard touchdown reception by Blair Roberts.

Hampton got onto the scoreboard with 11:34 in the second quarter with Jeremiah Schwartz punching the ball into the end zone. However, the Pirates would never get any closer than 14-7.

The Monarchs captured another pair of scores before the half going into the intermission ahead 28-7. Quarterback Taylor Heinicke connected on a 40-yard pass to Larry Pinkard with just under five minutes remaining in the second quarter and Angus Harper helped close out the half on an 11-yard run over the end line.

Pinkard's touchdown was set up by Dominique Guinn-Bailey as he recovered a fumble on the Monarchs' 44 and three plays later ODU was in the end zone. Harper's touchdown was set up as the Monarch defense prevented the Pirates from scoring on fourth and five at the ODU's own seven and returning possession back to the Monarchs.

ODU put up 21 more points in the third quarter. The quarter kicked off with Mayers scoring on a 15-yard pass from Heinicke and two plays later John Darr intercepted the ball at the Pirate's nine-yard line setting up a 35-yard Jarod Brown field goal.

The Monarchs managed to capitalize on another interception late in the third quarter. Rodney Hunter collected the turnover and Colby Goodwyn ran the ball in six plays later for the 45-7 advantage.

Defensively, the Monarchs were led by Craig Wilkins with nine tackles, including three for loss, and both Chris Burnette and Alex Arain with four tackles. Burnette's total also included a nine-yard sack forcing a fumble. Collectively, they held the Pirates to just 28 yards rushing.



Redshirt sophomore Rodney Hunter (wearing #47) captured his second straight game with an INT.

#7/5 OLD DOMINION 45, HAMPTON 7Armstrong Stadium • Hampton, Va.September 8, 2012 • Attendance. 5,500

SCORE BY QUARTERS:

	1st	2nd	3rd	4th	Final						
Old Dominion	14	14	17	0	45						
Hampton	0	7	0	0	7						

SCORING SUMMARY:

Q	Time		Play	Score
1st	09:18	0	Tyree Lee 2 yd run (Jarod Brown kick)	
			14 plays, 71 yards, TOP 4:49	7 - 0
	01:17	0	Blair Roberts 4 yd pass from Taylor Heinicke (Jarod Brown kick)	
			14 plays, 68 yards, TOP 5:20	14 - 0
2nd	11:34	Н		
			11 plays, 92 yards, TOP 4:38	14 - 7
	04:54	0	(
			3 plays, 56 yards, TOP 0:44	21 - 7
	00:40	0	· · · · · · · · · · · · · · · · · · ·	
			11 plays, 95 yards, TOP 2:11	28 - 7
3rd	12:06	0	Nick Mayers 15 yd pass from Taylor Heinicke (Jarod Brown kick)	
			9 plays, 60 yards, TOP 2:48	35 - 7
	10:05	0	Jarod Brown 35 yd field goal	
			4 plays, -9 yards, TOP 1:18	38 - 7
	00:46	0	Colby Goodwyn 6 yd run (Jarod Brown kick)	
			6 plays, 18 yards, TOP 1:46	45 - 7

SCORING SUMMARY:

	ODU	HU
FIRST DOWNS	25	16
NET YARDS RUSHING	137	28
NET YARDS PASSING	213	217
TOTAL OFFENSE YARDS	350	245
Fumbles: Number-Lost	0-0	4-2
Penalties: Number-Yards	15-114	7-79
PUNTS-YARDS	5-215	5-209
KICKOFFS-YARDS	8-482	2-126
Punt returns: Number-Yards-TD	34-0	3-21-0
Kickoff returns: Number-Yds-TD	2-43-0	3-59-0
Interceptions: Number-Yds-TD	2-12-0	0-0-0
Fumble Returns: Number-Yds-TD	0-0-0	0-0-0
Miscellaneous Yards	0	0
Possession Time	28:10	31:50
Third-Down Conversions	4 of 14	4 of 13
Fourth-Down Conversions	3 of 3	0 of 2
Red-Zone Scores-Chances	6-6	1-3
Sacks By: Number-Yards	2-16	1-8
PAT Kicks	6-6	1-1
Field Goals	1-1	0-0

INDIVIDUAL STATISTICS:

RUSHING: <u>Old Dominion-</u>Taylor Heinicke 11-55; Colby Goodwyn 12-40; Angus Harper 12-24; Tyree Lee 9-18. <u>Hampton-</u>McCLOUDE,Antoni 7-19; CHISHOLM,Antwon 4-17; SCHWARTZ,Jeremi 5-7; TYLER,Najee 1-2; HAYES,Blake 3-2; CHAMPION,Travis 5-minus 19.

PASSING:<u>Old Dominion-</u>Taylor Heinicke 20-32-0-213. <u>Hampton-</u>CHAMPION,Travis 18-31-2-221; TYLER,Najee 1-5-0-minus 4.

RECEIVING: <u>Old Dominion</u>-Blair Roberts 5-53; Larry Pinkard 4-63; Tyree Lee 4-37; Marquel Thomas 3-26; Colby Goodwyn 3-19; Nick Mayers 1-15. <u>Hampton</u>-WASHINGTON,Jorr 4-84; MIXSON,Twarn 4-21; GRIFFIN,Andre 2-26; RIDDICK,Rashad 2-17; BROWN,Javaris 2-15; SCHWARTZ,Jeremi 2-7; CHISHOLM,Antwon 2-2; HAYES,Blake 1-45.

TACKLE LEADERS: <u>Old Dominion</u>-Craig Wilkins 7-2; Chris Burnette 3-1; Alex Arain 3-1; John Darr 2-2; Andre Simmons 1-2; Carvin Powell 0-3; Rodney Hunter 2-0; Aaron Evans 2-0; Caleb Taylor 2-0; Kai Blanco 1-1; Devon Simmons 1-1; Erik Saylor 1-1; Fred Credle 1-1; T.J. Cowart 1-1; Galen Evans 0-2; Anderson Miller 0-2; TEAM 1-0; Brandon Bacchus 1-0; D. Guinn-Bailey 1-0; Antonio Vaughan 1-0; Reggie Owens 1-0; Rick Lovato 1-0; Phil Dickens 1-0; James Faircloth 1-0; Rob Mahan 0-1; Terrell Reid 0-1; Eriq Lewis 0-1; Andrew Everett 0-1. <u>Hampton</u>-HAWKINS,DeVante 5-11; GIBSON,Lyndell 6-5; JOHNSON,Carvin 6-3; JERMIN,Jeremy 3-4; WALKER,Daryell 3-2; WADE,Marcus 2-2; TYLER,Delbert 2-2; BUTTS,James 2-1; DOUGHERTY,John 1-2; DAVIS,Matthew 0-3; MATTHEWS,Aaron 2-0; WILLIAMS,Scott 2-0; SCHWARTZ,Jeremi 2-0; BOOKER,Norman 1-0; HILL,Jordan 1-0; KOROMA,Alhaji 1-0; McCLOUDE,Antoni 1-0; HEATH,Denzel 1-0; HAYES,Blake 0-1.

GAME THREE: CAMPBELL - SEPT. 15

#6/4 Football Monarchs Handle Campbell, 70-14 ODU Puts Up 782 Total Yards on the Night

NORFOLK, Va. -- Taylor Heinicke threw for 486 yards and a school record seven touchdown passes to lead #6/4 Old Dominion to a 70-14 thrashing over Campbell Saturday night at Foreman Field at S.B. Ballard Stadium.

ODU stormed out to a fast start scoring 28 first guarter points as Heinicke was a part of all four touchdowns. Heinicke started the scoring on a 13-yard run and threw touchdown passes to Antonio Vaughan, Angus Harper and Blair Roberts for the 28 point lead.

Campbell got on the board to start the second guarter when Isaac Scott sacked Heinicke to force a fumble and Taurean Lynch returned it to the three yard line to set up a scoring run for Kurt Odom.

ODU added two more scores before the half, an 11-yard strike from Heinicke to Roberts and a Colby Goodwyn six-yard run. Sandwiched between the two scores was a 27-yard scamper from Dakota Wolf as ODU took a 49-14 halftime lead.


The Monarchs shutout Campbell in the second half and added four more scores as Roberts hit paydirt for a third time while Larry Pinkard, Tyree Lee and Nate Ong all scored. Roberts' trio of touchdowns were also a school record.

Heinicke was 21-of-29 on the night and also finished with 41 yards rushing. Harvey Taylor led ODU on the ground with 76 yards as the Monarchs ran the ball late. Goodwyn added 59 yards. Nick Mayers, Roberts and Lee all had four catches for ODU.

Wolf carried 22 times for 101 yards for the Camels and was 8-of-16 in the air for 56 yards.



Wide receiver Blair Roberts captured a trio of touchdowns in the Monarchs' highest scoring contest to date. Roberts' three touchdowns receptions were the most by any Monarch in a game





#6/4 OLD DOMINION 70. CAMPBELL 14 Foreman Field at S.B. Ballard • Norfolk, Va. September 15, 2012 • Attendance. 20,068

SCORE BY QUARTERS:

	1st	2nd	3rd	4th	Final
Campbell	0	14	0	0	14
Old Dominion	28	14	21	7	70

SCORING SUMMARY:

0	Time		Plav	Score
1st	12:25	0	Taylor Heinicke 13 yd run (Jarod Brown kick)	00010
		-	7 plays, 58 yards, TOP 2:35	0 - 7
	09:45	0		kick) 0 - 14
	07:43	0	Angus Harper 84 yd pass from Taylor Heinicke (Jarod Brown kic	k)
			1 play, 84 yards, TOP 0:15	0 - 21
	05:08	0	Blair Roberts 7 yd pass from Taylor Heinicke (Jarod Brown kick)	
		~	3 plays, 44 yards, TOP 1:01	0 - 28
2nd	14:14	С	ODOM, Kurt 3 yd run (EBERWEIN, Sam kick)	7 00
	44.00	~	1 play, 3 yards, TOP 0:06	7 - 28
	11:32	0	Blair Roberts 11 yd pass from Taylor Heinicke (Jarod Brown kick	
	09:13	C	6 plays, 61 yards, TOP 2:34 WOLF, Dakota 27 yd run (EBERWEIN, Sam kick)	7 - 35
	09.15	0	7 plays, 75 yards, TOP 2:19	14 - 35
	08:09	0	Colby Goodwyn 6 yd run (Jarod Brown kick)	14 - 55
	00.00	0	4 plays, 70 yards, TOP 1:03	14 - 42
3rd	13:59	0	Larry Pinkard 21 vd pass from Taylor Heinicke (Jarod Brown kick	0
			2 plays, 26 yards, TOP 0:27	14 - 49
	11:20	0		.)
			3 plays, 48 yards, TOP 0:38	14 - 56
	07:34	0	Tyree Lee 14 yd pass from Taylor Heinicke (Jarod Brown kick)	
			8 plays, 61 yards, TOP 1:56	14 - 63
4th	04:34	0		
			11 plays, 88 yards, TOP 6:25	14 - 70

SCORING SUMMARY:

	CU	ODU
FIRST DOWNS	14	30
NET YARDS RUSHING	214	252
NET YARDS PASSING	56	530
TOTAL OFFENSE YARDS	270	782
Fumbles: Number-Lost	1-1	1-1
Penalties: Number-Yards	3-30	12-92
PUNTS-YARDS	9-356	0-0
KICKOFFS-YARDS	3-150	11-735
Punt returns: Number-Yards-TD	0-0-0	6-42-0
Kickoff returns: Number-Yds-TD	4-77-0	2-66-0
Interceptions: Number-Yds-TD	1-0-0	0-0-0
Fumble Returns: Number-Yds-TD	1-35-0	0-0-0
Miscellaneous Yards	0	0
Possession Time	33:47	26:13
Third-Down Conversions	3 of 14	7 of 10
Fourth-Down Conversions	1 of 2	2 of 3
Red-Zone Scores-Chances	1-3	6-8
Sacks By: Number-Yards	1-6	5-36
PAT Kicks	2-2	10-10
Field Goals	0-1	0-0

INDIVIDUAL STATISTICS:

RUSHING: Campbell-WOLF, Dakota 22-101; ODOM, Kurt 12-53; DILLON, Dalton 8-27; BOLLING, Ben 2-12; POTTS, Nick 1-8; DAVIS, Ryan 1-7; Williams, Josh 6-6. Old Dominion-Harvey Taylor 9-76; Colby Goodwyn 6-59; Taylor Heinicke 8-41; Angus Harper 5-25; Nate Ong 6-22; Jakwail Bailey 1-18; Tyree Lee 3-11.

PASSING: Campbell-WOLF, Dakota 8-16-0-56. Old Dominion-Taylor Heinicke 21-29-1-486; Nate Ong 5-6-0-44.

RECEIVING: Campbell-ODOM, Kurt 3-16; GREEN, Alex 2-6; ROGERS, J. 1-33; HILDRETH, J. 1-1; Williams, Josh 1-0. Old Dominion-Nick Mayers 4-87; Tyree Lee 4-78; Blair Roberts 4-69; Angus Harper 3-92; Marquel Thomas 3-52; Jakwail Bailey 3-33; Larry Pinkard 2-68; Antonio Vaughan 2-47; Colby Goodwyn 1-4

TACKLE LEADERS: Campbell-SMITH, Lucas 1-8; FARRIS, Matt 2-6; BURRIS, Colten 4-3; MONROE, Steth 3-4; PIZZUTI, Paul 3-4; HANSHAW, Dwan 3-3; WALKER, Justice 3-1; YOST, Andrew 2-2; NICHOLS, Aaron 1-3; HILL, Luke 1-3; Old Dominion-Alex Johnson 1-5; Caleb Taylor 4-1; Craig Wilkins 1-4; John Darr 0-5; Rodney Hunter 2-2; Reggie Owens 2-2; Michael Colbert 1-3; D. Guinn-Bailey 1-3; Chris Burnette 3-0; Galen Evans 2-1; Preston Smith 1-2; Rob Mahan 1-2; Devon Simmons 1-2; Andre Simmons 1-2; Nate Barnes 1-2; Kai Blanco 0-3; Alex Arain 0-3; James Faircloth 0-3;

GAME FOUR: NEW HAMPSHIRE - Sept. 22

RECORD BOOKS SHATTERED: #5 ODU With 64-61 Victory Over #18/19 UNH Taylor Heinicke Throws for an NCAA Division I **Record 730 yard**

NORFOLK, Va. -- #5 Old Dominion Univerity quarterback Taylor Heinicke threw for a Division I record 730 yards and five touchdowns as Jarod Brown kicked a 25-yard field goal with 41 seconds left and Andre Simmons intercepted a pass to clinch the 64-61 win over #18/19 New Hampshire Saturday afternoon.

Heinicke's 730 yards are an NCAA Division I record and just one yard shy of the all-division record set by Zamir Amin of Menlo (Div. III) who passed for 731 yards against Cal Lutheran in 2000. Heinicke's 730yards passes the previous Division I record of 716 yards by David Kilnger of Houston in 1990 against Arizona State. The previous FCS high was 624 set by Weber State's Jamie Martin against Idaho State in 1991.

Passing yards weren't the only Division I record set by Heinicke either. The sophomore signal caller who also ran the ball 11 times for a teamleading 61 yards totaled 791 yards of total offense surpassing the FBS record of 732 by David Klingler of Houston against Arizone State in 1990 and the FCS record 668 by Robert Kent of Jackson State vs. Alabama in 2001.

ODU, which trailed by as many as 20 and was behind 40-24 at the break, scored three-straight touchdowns to start the fourth guarter. Two touchdowns from Nick Mayers and a two-yard run from Angus Harper gave ODU its first lead of the game, 61-54, with 4:39 left in the game.

Less than a minute later, the Wildcats knotted the game at 61-61 with Andy Vailas on a 45-yard pass to R.J. Harris.

On the Monarchs following drive, ODU traveled 74 yards in 11 plays to set up Brown's game-winning field goal.

Mayers collected a school record 271 yards receiving with a trio of touchdowns also tying the mark for catches in a game with 12. Antonio Vaughan also tied the school record with his 12 catches for 143 yards.

For the Wildcats. Nico Steriti ran the ball for 201 vards on 21 carries. while quarterback Andy Vailas connected on 23 of his 38 attempts for 336 yards.



Heinicke set a slew of records completing 55-of-79 passes for 730 yards and five touchdowns to go with 61 rushing yards and a score on the ground.

#5/5 OLD DOMINION 64. #18/19 New Hampshire 61 Foreman Field at S.B. Ballard • Norfolk, Va. September 22, 2012 • Attendance. 20,068

SCORE BY QUARTERS:

	1st	2nd	3rd	4th	Final					
New Hampshire	16	24	14	7	61					
Old Dominion	3	21	14	26	64					

SCORING SUMMARY:

Q	Time		Play	Score
1st	14:46	Ν	Orlando, Joey 25 yd pass from Vailas, Andy (MacArthur, Mike kick 1 play, 25 yards, TOP 0:05	⁽⁾ 7 - 0
	10:04	0	Jarod Brown 22 yd field goal	
	00.00	NI	13 plays, 72 yards, TOP 3:24	7 - 3
	09:06	Ν	Steriti, Nico 1 yd run (Setian, Chris rush failed) 4 plays, 76 yards, TOP 0:52	13 - 3
	00:48	Ν	MacArthur, Mike 38 yd field goal	
		~	13 plays, 65 yards, TOP 4:24	16 - 3
2nd	12:42	0		16 - 10
	10:15	Ν	2 plays, 60 yards, TOP 0:43 Setian, Chris 15 yd pass from Vailas, Andy (MacArthur, Mike kick)	
	10.15	IN	2 plays, 27 yards, TOP 0:29	23 - 10
	06:56	Ν		20 .0
			3 plays, 80 yards, TOP 0:51	30 - 10
	04:02	0	Antonio Vaughan 15 yd pass from Taylor Heinicke (Jarod Brown k	
			9 plays, 56 yards, TOP 2:46	30 - 17
	02:50	Ν		
	00.05	~	5 plays, 75 yards, TOP 1:12	37 - 17
	02:25	0	Taylor Heinicke 9 yd run (Jarod Brown kick)	37 - 24
	00:00	Ν	1 play, 9 yards, TOP 0:07 MacArthur, Mike 32 yd field goal	37 - 24
	00.00	IN	11 plays, 61 yards, TOP 2:25	40 - 24
3rd	12:25	Ν	Orlando, Joey 15 vd pass from Vailas, Andy (MacArthur, Mike kick	
			7 plays, 75 yards, TOP 2:35	47 - 24
	07:10	0)
			11 plays, 90 yards, TOP 2:33	47 - 31
	01:38	0	Colby Goodwyn 7 yd run (Jarod Brown kick)	
			8 plays, 98 yards, TOP 2:06	47 - 38
	01:05	N	Vailas, Andy 67 yd run (MacArthur, Mike kick)	54 00
4th	13:04	~	2 plays, 75 yards, TOP 0:33 Nick Mayers 12 yd pass from Taylor Heinicke (Nick Mayers pass from Ta	54 - 38
401	13.04	0	12 plays, 81 yards, TOP 2:56	54 - 46
	10:09	0		
	10.00	0	3 plays, 75 yards, TOP 0:30	54 - 54
	04:39	0	Angus Harper 2 yd run (Jarod Brown kick)	
			10 plays, 89 yards, TOP 2:27	54 - 61
	03:22	Ν	Harris, R.J. 45 yd pass from Vailas, Andy (MacArthur, Mike kick)	
		-	3 plays, 60 yards, TOP 1:12	61 - 61
	00:41	0		
			11 plays, 74 yards, TOP 2:37	61 - 64

SCORING SUMMARY:

	UNH	ODU
FIRST DOWNS	35	39
NET YARDS RUSHING	389	94
NET YARDS PASSING	336	730
TOTAL OFFENSE YARDS	725	824
Fumbles: Number-Lost	2-1	4-2
Penalties: Number-Yards	6-40	12-103
PUNTS-YARDS	6-217	4-193
KICKOFFS-YARDS	10-619	11-602
Punt returns: Number-Yards-TD	2-22-0	2-1-0
Kickoff returns: Number-Yds-TD	3-24-0	7-198-0
Interceptions: Number-Yds-TD	0-0-0	1-4-0
Fumble Returns: Number-Yds-TD	0-0-0	0-0-0
Miscellaneous Yards	0	0
Possession Time	29:22	30:38
Third-Down Conversions	9 of 17	9 of 19
Fourth-Down Conversions	0 of 0	3 of 4
Red-Zone Scores-Chances	5-6	8-9
Sacks By: Number-Yards	1-4	4-29
PAT Kicks	7-7	6-6
Field Goals	2-2	2-2

INDIVIDUAL STATISTICS:

RUSHING: New Hampshire-Steriti, Nico 21-201; Vailas, Andy 14-80; Setian, Chris 10-70; Harris, R.J. 1-23; Owens, Jimmy 2-20; Allison, Jared 1-0; TEAM 2-minus 5. Old Dominion-Taylor Heinicke 11-61; Tyree Lee 7-22; Colby Goodwyn 4-10; Angus Harper 3-4; Jakwail Bailey 1-3; TEAM 1-minus 6.

PASSING:New Hampshire-Vailas, Andy 23-38-1-336. Old Dominion-Taylor Heinicke 55-79-0-730.

RECEIVING: New Hampshire-Harris, R.J. 8-191; Orlando, Joey 7-81; Setian, Chris 3-28; Steriti, Nico 3-21; Spears, Harold 1-12; Mello, Justin 1-3. Old Dominion-Nick Mayers 12-271; Antonio Vaughan 12-143; Jakwail Bailey 9-89; Blair Roberts 6-82; Larry Pinkard 5-44; Angus Harper 4-28; Colby Goodwyn 3-30; Kirk Spellman 2-15; Tyree Lee 1-19; Marquel Thomas 1-9.

GAME FIVE: RICHMOND - SEPT. 29

Q 1st

2nd

3rc

4th

#4/4 ODU Footballs Runs to 45-37 Win Over Richmond Head into Bye Week Undefeated at 5-0

RICHMOND, Va. -- Old Dominion improved to 5-0 overall and 2-0 in CAA play with a 45-37 victory over the Richmond Spiders at Robins Stadium.

Seven different Monarchs got the nation's No. 1 scoring offense into the scoring mix as Old Dominion led by as many as 28 points entering the fourth quarter. Although the Spiders managed to score 20 points in the span of 3:21 in the fourth quarter to cut their deficit to eight, Old Dominion methodically wound down the clock over the game's final six minutes and 40 seconds for the win.

Old Dominion struck first covering 52 yards in four plays in a matter of 48 seconds on their second drive of the game. Junior running back Colby Goodwyn, one of three running backs to score for the Monarchs, lit up the scoreboard with a 27-yard touchdown run.

The Spiders tied the game on their ensuing possession. Richmond quarterback John Laub connected with Ben Edwards for a 39-yard touchdown with 9:14 left in the opening quarter.

However, just as the Monarchs have done all season, they struck back fast and furious going ahead 24-7 by the opening minutes of the second quarter.

Following the Richmond score, ODU ran 10 plays in under three minutes capped by signal caller Taylor Heinicke needing just five yards to cross into the end zone to give ODU the 14-7 lead.

The Monarch defense kept Richmond from moving past its own seven on the next drive. The Spiders were forced to punt giving ODU field position in Richmond territory resulting in a 26-yard field goal for Jarod Brown.

Nick Mayers put the Monarchs up 24-7 in the third play of second quarter. Mayers, tying his season-high in TD receptions at seven in just ODU's fifth game of the season, caught the seven-yard pass at the left corner of the goal line.

The Spiders put their second touchdown of the game up on the board at the 10 minute mark of the second half. Laub lobbed the ball over the Monarch defense to back of the end zone and into the hand of Kevin Finney.

However, the Monarchs weren't finished scoring and added a pair of touchdowns before the intermission.

A 46-yard reception by Larry Pinkard managed to get the Monarchs back onto the Richmond side of the field at the Spiders' own nine. Running back Tyree Lee helped ODU inch closer and closer to a score until Heinicke connected with Marquel Thomas on a short 1-yard pass. Sophomore running back Angus Harper later punched the ball in on a 12-play 80-yard drive with less than a minute left in the second quarter for the 38-14 advantage.

Alex Arain closed out the first half of action forcing a fumble resulting in an 11-yard sack.

The Spiders had a chance to cut into the deficit early in the third quarter, but a pair of Laub passes to Edwards and Stephen Barnette were incomplete in the end zone. Richmond would settle for the field goal with sophomore Remington Hinshaw putting a career-high 38 thru the uprights, but it still had his squad trailing the Monarchs 38-17 with nine minutes remaining in the third quarter.

Old Dominion responded immediately with another scoring drive to surpass last year's total of 42 against Richmond. Sophomore Tyree Lee got into the scoring mix with a trio of carries including a 14 yard rush to bring the Monarchs into the red zone and a sevenyard touchdown for a 45-17 edge with just over five minutes left in third quarter.

Richmond kept it interesting in outscoring the Monarchs 20-0 in the fourth quarter. The Spider's Doug Howell intercepted a Heinicke pass and returned it 22 yards for a score in the early moments of the final quarter. On their next possession, Richmond managed to move down field 94-yards in seven plays ending with a seven-yard touchdown run for Jovan Smith. The Spiders' extra point, however, was blocked by Chris Burnette, the Monarchs' second blocked PAT of the season.

It was four and out for the Monarchs next followed by Richmond needing only four plays to pull within single digits, 45-37. Edwards got in a 25-yard return to get the Spiders to mid-field and later tore down field 33 yards, setting up Laub to cross into the end zone.

Old Dominion took its time moving down field running out the final 6:40 left in the game.

#4/4 OLD DOMINION 45, Richmond 37Robins Stadium • Richmond, Va.September 29, 2012 • Attendance. 8,700

SCORE BY QUARTERS:

	1st	2nd	3rd	4th	Final
Old Dominion	17	21	7	0	45
Richmond	7	7	3	20	37

SCORING SUMMARY:

	Time		Play	Score
t	10:38	0	Colby Goodwyn 27 yd run (Jarod Brown kick)	
			4 plays, 52 yards, TOP 0:48	7 - 0
	09:14	R		
			5 plays, 65 yards, TOP 1:24	7 - 7
	06:29	0		
		-	10 plays, 81 yards, TOP 2:45	14 - 7
	03:24	0		
			6 plays, 26 yards, TOP 1:47	17 - 7
ıd	14:06	0	······································	
		_	8 plays, 52 yards, TOP 2:49	24 - 7
	09:59	R		
	07.04	~	10 plays, 60 yards, TOP 4:07	24 - 14
	07:04	0	····· (····	
		~	11 plays, 78 yards, TOP 2:55	31 - 14
	00:41	0	· · · · · · · · · · · · · · · · · · ·	38 - 14
4	00.00	Б	12 plays, 80 yards, TOP 3:39	30 - 14
d	09:00	R	R. Hinshaw 38 yd field goal 11 plays, 55 yards, TOP 3:19	38 - 17
	05:40	0	Tyree Lee 7 yd run (Jarod Brown kick)	30 - 17
	03.40	0	9 plays, 75 yards, TOP 3:20	45 - 17
h	14:21	R	Doug Howell 22 vd interception return (R. Hinshaw kick)	45 - 17
	14.21	п	Doug nowell 22 yu interception return (R. minshaw kick)	45 - 24
	08:48	R	Jovan Smith 7 yd run (R. Hinshaw kick blockd)	43 - 24
	00.40	1	7 plays, 94 yards, TOP 1:59	45 - 30
	06:40	R		40 - 50
	00.40		4 plays, 53 yards, TOP 1:14	45 - 37
			· piajo, co jaido, · c· · · · ·	01

SCORING SUMMARY:

	ODU	UR
FIRST DOWNS	34	23
NET YARDS RUSHING	232	54
NET YARDS PASSING	360	348
TOTAL OFFENSE YARDS	592	402
Fumbles: Number-Lost	0-0	2-0
Penalties: Number-Yards	11-115	1-15
PUNTS-YARDS	3-143	4-147
KICKOFFS-YARDS	8-510	7-409
Punt returns: Number-Yards-TD	1-12-0	1-25-0
Kickoff returns: Number-Yds-TD	5-94-0	7-152-0
Interceptions: Number-Yds-TD	1-0-0	2-22-1
Fumble Returns: Number-Yds-TD	0-0-0	0-0-0
Miscellaneous Yards	0	0
Possession Time	33:23	26:37
Third-Down Conversions	9 of 15	6 of 13
Fourth-Down Conversions	1 of 1	1 of 2
Red-Zone Scores-Chances	6-7	3-4
Touchdowns	5-7	3-4
Field goals	1-7	0-4
Sacks By: Number-Yards	1-11	2-10
PAT Kicks	6-6	4-5
Field Goals	1-1	1-1

INDIVIDUAL STATISTICS:

RUSHING: <u>Old Dominion</u>-Angus Harper 16-97; Tyree Lee 11-70; Colby Goodwyn 7-46; Taylor Heinicke 14-42; Jakwail Bailey 1-2; TEAM 3-minus 25. **Richmond**-John Laub 14-24; Kendall Gaskins 4-16; Jovan Smith 5-9; Jacobi Green 2-5.

PASSING:<u>Old Dominion-</u>Taylor Heinicke 32-42-2-360. <u>Richmond-</u>John Laub 27-44-1-339; Michael Strauss 1-1-0-9.

RECEIVING:<u>Old Dominion</u>-Larry Pinkard 6-96; Nick Mayers 5-49; Angus Harper 5-43; Antonio Vaughan 4-67; Marquel Thomas 4-27; Tyree Lee 2-26; Blair Roberts 2-25; Kirk Spellman 2-14; Jakwail Bailey 1-10; Colby Goodwyn 1-3. <u>Richmond</u>.-Ben Edwards 11-182; S. Barnette 5-68; Kendall Gaskins 5-35; Rashad Ponder 2-22; Jovan Smith 2-20; Kevin Finney 2-16; Reggie Diggs 1-5.

TACKLE LEADERS:<u>Old Dominion-</u>John Darr 5-3; Chris Burnette 0-8; Devon Simmons 4-2; Carvin Powell 4-1; Caleb Taylor 2-3; Craig Wilkins 0-5; Reggie Owens 1-3; D. Guinn-Bailey 0-4; Paul Morant 2-1; Fellonte Misher 2-1; Galen Evans 1-2; Malique Johnson 1-2; Andrew Everett 0-3; **Richmond**-Cooper Taylor 7-5; Evan Kelly 2-10; Doug Howell 4-5; Aaron Roane 3-6; Eric Wright 0-9; Reggie Barnette 3-4; Jacob Pierce 2-5; Darius McMillan 1-6; Darryl Hamilton 6-0; Wayne Pettus 5-1;

GAME SIX: VILLANOVA - OCT. 13

Villanova Spoils Homecoming, 38-14 Wildcats Score 38 Unanswered Points and Keep Monarchs Scoreless After the First Quarter

NORFOLK, Va. -- The Villanova Wildcats handed the #3/3 Football Monarchs their first loss of the 2012 campaign with a 38-14 win over ODU on its Homecoming.

The Monarchs, who had won nine of their last 10 games dating back to October 22nd of last season and were riding a six-game home win streak, fall to 5-1 on the year and 2-1 in Colonial Athletic Association action.

The Wildcats, winners of the 2009 FCS National Championship, improve to 5-2 overall and 3-1 in league action.

Old Dominion struck fast needing only four plays to get on the scoreboard and tying the school mark for fastest touchdown. The Monarchs' four-play, 88-yard opening drive took just 1:07 capped by a 17-yard reception by Nick Mayers.

The Football Monarchs took a 14-0 lead at just under the five minute mark on a 47-yard pass to Kirk Spellman for his first career touchdown.

The Monarchs went up 14-0 with just under five minutes remaining in the first quarter, but Villanova would go on to score 31 unanswered points behind three rushing touchdowns by quarterback John Robertson.

The Wildcats got onto the scoreboard on their next drive, right before the end of the opening quarter. Mark Hamilton connected on a 26-yard field goal after missing a 32-attempt midway through the first quarter.

Villanova started off the second quarter from its own seven, but found its way downfield field with Robertson hitting Norman White for a 44-yard touchdown reception with 10 minutes remaining in the second quarter and Old Dominion leading 14-10 at the half.

Robertson found his way into the end zone in back-to-back drives to kick off the third quarter with 25 and 15 yard runs.

A Monarch fumble at the end of the third quarter set up another scoring drive for the Wildcats with Robertson punching in his third touchdown of the game to start the fourth quarter.

ODU's opening drive of the final stanza saw the Monarchs get down to the Wildcats' 18 at fourth and three, but quarterback Taylor Heinicke's pass was incomplete to Nick Mayers turning the ball back over Villanova.

Just like what the Monarchs did to Richmond two weeks ago, Villanova methodically wore down the clock and using nearly eight minutes to run 14-plays and go 82-yards for its final score of the contest on a 25-yard run by Kevin Monangai. Monangai finished the game with 188 yards on 26 carries.

Robertson finished the game with 151 yards passing and a game-high 189 yards rushing.

Monarch signal caller Taylor Heinicke threw for 239 yards completing 16 of his 32 passes with one interception.

The Football Monarchs return to action at Towson, last year's CAA Champion, on Saturday October 20th. Kick-off is set for 7:00 p.m.



Redshirt freshman Kirk Spellman scored his first career touchdown against Villanova.

Villanova 38, #3/3 OLD DOMINION 14 Foreman Field at S.B. Ballard Stadium • Norfolk, Va. October 13, 2012 • Attendance. 20,068

SCORE BY QUARTERS:

	1st	2nd	3rd	4th	Final
Villanova	3	7	14	14	38
Old Dominion	14	0	0	0	14

SCORING SUMMARY:

Q	Time	Play	Score
1st	13:53	O Nick Mayers 17 yd pass from Taylor Heinicke (Jarod Brown kic	
		4 plays, 88 yards, TOP 1:07	0 - 7
	04:59	O Kirk Spellman 47 yd pass from Taylor Heinicke (Jarod Brown k	kick)
		5 plays, 80 yards, TOP 1:45	0 - 14
	00:25	V Mark Hamilton 26 yd field goal	
		10 plays, 67 yards, TOP 4:34	3 - 14
2nd	09:59	V Norman White 44 yd pass from John Robertson (Mark Hamilto	on kick)
		8 plays, 93 yards, TOP 3:13	10 - 14
3rd	11:18	V John Robertson 25 yd run (Mark Hamilton kick)	
		9 plays, 75 yards, TOP 3:42	17 - 14
	08:28	V John Robertson 15 yd run (Mark Hamilton kick)	
		6 plays, 53 yards, TOP 2:02	24 - 14
4th	13:08	V John Robertson 8 yd run (Mark Hamilton kick)	
		7 plays, 29 yards, TOP 3:02	31 - 14
	02:18	V Kevin Monangai 25 yd run (Mark Hamilton kick)	
		14 plays, 82 yards, TOP 7:45	38 - 14

SCORING SUMMARY:

	VU	ODU
FIRST DOWNS	30	15
NET YARDS RUSHING	376	111
NET YARDS PASSING	151	239
TOTAL OFFENSE YARDS	527	350
Fumbles: Number-Lost	0-0	1-0
Penalties: Number-Yards	3-25	5-50
PUNTS-YARDS	3-118	5-184
KICKOFFS-YARDS	7-436	3-174
Punt returns: Number-Yards-TD	1-10-0	1-1-0
Kickoff returns: Number-Yds-TD	1-12-0	6-130
Interceptions: Number-Yds-TD	1-1-0	0-0-0
Fumble Returns: Number-Yds-TD	0-0-0	0-0-0
Miscellaneous Yards	0	0
Possession Time	39:56	20:04
Third-Down Conversions	8 of 16	5 of 13
Fourth-Down Conversions	2 of 2	1 of 2
Red-Zone Scores-Chances	3-4	1-2
Touchdowns	2-4	1-2
Field goals	1-4	0-2
Sacks By: Number-Yards	3-14	2-14
PAT Kicks	5-5	2-2
Field Goals	1-2	0-0

INDIVIDUAL STATISTICS:

RUSHING: Villanova-John Robertson 24-189; Kevin Monangai 26-118; Austin Medley 12-53; Gary Underwood 3-19; Aaron Wells 1-4; Norman White 1-minus 7. Old Dominion-Colby Goodwyn 5-39; Taylor Heinicke 9-32; Tyree Lee 6-28; Angus Harper 6-12.

PASSING: Villanova-John Robertson 10-18-0-151; Norman White 0-0-0-0. Old Dominion-Taylor Heinicke 16-32-1-239.

RECEIVING: Villanova-Norman White 3-85; Earnest Pettway 3-20; Austin Medley 2-21; Joe Price 1-16; Poppy Livers 1-9. **Old Dominion**-Antonio Vaughan 5-103; Kirk Spellman 3-63; Nick Mayers 2-29; Blair Roberts 2-23; Colby Goodwyn 2-9; Tyree Lee 1-8; Larry Pinkard 1-4.

GAME SEVEN: Towson- OCT. 20

No. 7/8 Monarchs Handle No. 18/19 Towson, 31-20

ODU stormed out to 10-0 lead in first six minutes of the game.

TOWSON, Md. - Old Dominion University football raced out to a 10-0 lead and pushed its lead to as big as 31-6 en route to a 31-20 victory at Towson Saturday night.

With the win, the Monarchs improve to 6-1 overall and 3-1 in CAA play while the Tigers drop to 3-4 overall and 2-2 in conference play.

ODU took the first lead of the game, taking the opening kickoff and driving 61 yards in 13 plays capped off by a 27-yard Jarod Brown field goal for the 3-0 Monarch advantage.

The ensuing kickoff Fred Credle forced a fumble that Malique Johnson recovered to give the Monarchs the ball at the 22-yardline and ODU cashed in the turnover as Taylor Heinicke hit Vaughan for an 11-yard strike to put ODU up 10-0.

D.J. Soven kicked a 30-yard field goal to cut the ODU lead to 10-3 before the Monarchs responded with a nine play, 78-yard drive capped off by a Heinicke six-yard scamper to give ODU a 17-3 lead.

Soven kicked his second field goal of the game, this one a 40-yarder with seven seconds left in the first half as ODU took a 17-6 lead into the break.

The Monarchs' defense forced a three and out on the first possession of the second half and ODU increased its lead to 24-6 on a 36-yard run from Heinicke, his second rushing TD of the night.

Midway through the third quarter Towson failed to convert a fourth down at its own 43 and the Monarchs took over and scored as Angus Harper fumbled at the one but Blair Roberts was there to recover the ball in the end zone to put ODU on top 31-6.

Grant Enders capped a a 71-yard drive for Towson with a one-yard score to cut the ODU lead to 31-13.

Enders tossed a touchdown pass to Cory Kirby in the fourth quarter to make the final score 31-20.

Heinicke finished the night 26-of-39 passing for 264 yards and a touchdown while rushing for a season-best 71 yards and a single-game best two rushing scores.

Jakwail Bailey caught eight passes for 79 yards with Nick Mayers catching six passes for 60 yards.



Erik Saylor forced an interception early in the game to give the Monarchs a huge boost in the 31-20 victory

> Fred Credle forced a fumble on ODU's kickoff after scoring on their opening drive. ODU scored a touchdown after recovering the fumble.



#7/8 OLD DOMINION 31, #18/19 Towson 20Unitas Stadium • Towson, Md.October 20, 2012 • Attendance. 7,817

SCORE BY QUARTERS:

	1st	2nd	3rd	4th	Final
Old Dominion	10	7	14	0	31
Towson	0	6	7	7	20

SCORING SUMMARY:

-				-
Q	Time		Play	Score
1st	10:48	0	Jarod Brown 27 yd field goal	
			13 plays, 61 yards, TOP 4:20	3 - 0
	09:44	0	Antonio Vaughan 11 yd pass from Taylor Heinicke (Jarod Brov	vn kick)
			4 plays, 22 yards, TOP 0:56	10 - 0
2nd	08:30	Т	D.J. Soven 30 yd field goal	
			16 plays, 67 yards, TOP 7:56	10 - 3
	05:47	0	Taylor Heinicke 6 yd run (Jarod Brown kick)	
			9 plays, 78 yards, TOP 2:38	17 - 3
	00:07	Т	D.J. Soven 40 yd field goal	
			13 plays, 69 yards, TOP 5:35	17 - 6
3rd	11:27	0	Taylor Heinicke 36 yd run (Jarod Brown kick)	
			5 plays, 60 yards, TOP 1:32	24 - 6
	02:28	0	Blair Roberts 0 yd fumble recovery (Jarod Brown kick)	
			10 plays, 43 yards, TOP 2:54	31 - 6
	00:31	Т	Grant Enders 3 yd run (D.J. Soven kick)	
			5 plays, 71 yards, TOP 1:50	31 - 13
4th	10:42	Т	Cory Kirby 11 yd pass from Grant Enders (D.J. Soven kick)	
			5 plays, 66 yards, TOP 1:33	31 - 20

SCORING SUMMARY:

	ODU	Towson
FIRST DOWNS	23	26
NET YARDS RUSHING	140	165
NET YARDS PASSING		
	264	290
TOTAL OFFENSE YARDS	404	455
Fumbles: Number-Lost	1-0	1-1
Penalties: Number-Yards	3-20	5-23
PUNTS-YARDS	2-75	1-36
KICKOFFS-YARDS	6-374	4-200
Punt returns: Number-Yards-TD	0-0-0	0-0-0
Kickoff returns: Number-Yds-TD	4-46-0	6-120
Interceptions: Number-Yds-TD	1-9-0	1-0-0
Fumble Returns: Number-Yds-TD	0-0-0	0-0-0
Miscellaneous Yards	0	0
Possession Time	30:18	29:42
Third-Down Conversions	9 of 17	4 of 12
Fourth-Down Conversions	3 of 4	2 of 4
Red-Zone Scores-Chances	4-6	4-6
Touchdowns	3-6	2-6
Field goals	1-6	2-6
Sacks By: Number-Yards	0-0	2-4
PAT Kicks	4-4	2-2
Field Goals	1-2	2-2
	1-2	2-3

INDIVIDUAL STATISTICS:

RUSHING: Old Dominion-Taylor Heinicke 10-71; Tyree Lee 14-58; Angus Harper 12-14; Colby Goodwyn 2-9; TEAM 2-minus 12; Blair Roberts 0-0. Towson Univ.-Grant Enders 7-94; Domin. Booker 10-38; Sterlin Phifer 8-24; Spencer Wilkins 1-9.

PASSING: Old Dominion-Taylor Heinicke 26-39-1-264; Antonio Vaughan 0-1-0-0. Towson Univ.-Grant Enders 26-41-1-290.

RECEIVING: Old Dominion-Jakwail Bailey 8-79; Nick Mayers 5-60; Blair Roberts 4-40; Tyree Lee 3-25; Angus Harper 2-19; Marquel Thomas 2-15; Kirk Spellman 1-15; Antonio Vaughan 1-11. **Towson Univ.-**Ger. Sheppard 7-86; Tom Ryan 5-66; Spencer Wilkins 4-50; James Oboh 2-38; Domin. Booker 2-15; Alex Blake 2-9; Leon Kinnard 2-4; Erron Banks 1-11; Cory Kirby 1-11.

GAME EIGHT: Delaware- OCT. 27

Monarchs Win Rain Soaked Oyster Bowl Over Delaware, 31-26

Tyree Lee ran for a career-best 128 yards.

NORFOLK, Va. - Taylor Heinicke threw for 375 yards and ran for three touchdowns while Tyree Lee rushed for a career-high 128 yards and a touchdown as No. 6/7 Old Dominion University football defeated No. 20/16 Delaware 31-26 on a windy Saturday afternoon at Foreman Field at S.B. Ballard Stadium.

At the end of the first quarter the rain picked up but both teams were able to move the ball offensively, with ODU picking up 499 total yards while Delaware finished with 370.

After a Tyree Lee touchdown put ODU on top 28-17 midway through the third quarter, the Blue Hens pulled to within 28-26 on a Sean Baner 28-yard field goal and a Nihja White 13-yard TD pass. After White's touchdown, UD went for two but Hurley was sacked by Erik Saylor. ODU responded with a key 12-play 32-yard drive to lead to a 32-yard field goal from Jarod Brown to put the Monarchs on top 31-26 with just 1:17 to play.

The Monarchs answered with an 11 play 80-yard drive finished off with an 22-yard run by Heinicke to tie the score at seven.

Hurley and the Blue Hens retook the lead a minute into the second quarter with a 16-yard TD pass to Mike Milburn for a 14-7 UD lead.

ODU came back with a 13 play, 75-yard drive as Heinicke faked a handoff and ran around the left side for one yard for his second rushing score of the game and eighth in the last six games.

After an ODU interception, Delaware drove to the ODU eight before the drive stalled and Sean Baner connected on a 27-yard field goal for a 17-14 UD lead.

The Monarchs got the ball with 3:38 on the clock and promptly drove 78-yards in 11 plays capped off by another one-yard Heinicke run, his third rushing score of the day to give the Monarchs a 21-17 halftime lead.

Delaware got the ball out of the break and drove to the ODU 15 before a fumble on a bad snap knocked UD to the 30 and forced them to punt to force the Monarchs to start on their own 10.

On third and two at the 18 Lee busted off a 50-yard run to get ODU out of their own end and finished off the drive with a nine-yard score to give the Monarchs a 28-17 lead.

Heinicke was 36-for45 in the air for 375 yards and ran for three scores while Nick Mayers caught 11 passes, one short of tying his career-high, for 131 yards while Blair Roberts had six catches for 52 yards and Larry Pinkard caught five for 75.

Heinicke was named the MVP of the Oyster Game.

Andrew Pierce ran for 72 yards on 12 carries while Julian Laing had 64 yards on 10 rushes.

Hurley was 12-of-20 for 134 yards and two touchdowns with Michael Johnson grabbing five catches for 36 yards.

Caleb Taylor led ODU with 12 tackles while Craig Wilkins had 10 tackles and 1.5 sacks.

The Monarchs are on the road next weekend to face Georgia State.



#6/7 OLD DOMINION 31, #20/16 Delaware 26 Foreman Field at S.B. Ballard Stadium • Norfolk, Va. October 27, 2012 • Attendance. 20,068

SCORE BY QUARTERS:

	1st	2nd	3rd	4th	Final
Delaware	7	10	3	6	26
Old Dominion	7	14	7	3	31

SCORING SUMMARY:

Q	Time		Play	Score
1st	07:06	D	Johnson, Michael 9 yd pass from Donnelly, Tim (Baner, Sean kid	:k)
			6 plays, 75 yards, TOP 2:15	7 - 0
	03:34	0	Taylor Heinicke 22 yd run (Jarod Brown kick)	
			11 plays, 80 yards, TOP 3:26	7 - 7
2nd	14:15	D	Milburn, Mike 16 yd pass from Hurley, Trent (Baner, Sean kick)	
			9 plays, 75 yards, TOP 4:19	14 - 7
	09:08	0		
			13 plays, 75 yards, TOP 5:00	14 - 14
	03:39	D		
			8 plays, 29 yards, TOP 3:20	17 - 14
	00:14	0		
		-	11 plays, 78 yards, TOP 3:18	17 - 21
3rd	06:50	0	Tyree Lee 9 yd run (Jarod Brown kick)	
		-	7 plays, 90 yards, TOP 2:32	17 - 28
	03:22	D		
		-	9 plays, 67 yards, TOP 3:23	20 - 28
4th	12:21	D	White, Nihja 13 yd pass from Hurley, Trent (Hurley, Trent rush fa	
		~	6 plays, 80 yards, TOP 3:08	26 - 28
	01:17	0		~ ~ ~ ~ ~
			12 plays, 32 yards, TOP 4:25	26 - 31

SCORING SUMMARY:

	DELAWARE	ODU
FIRST DOWNS	21	23
RUSHES-YARDS (NET)	38-160	38-124
PASSING YDS (NÉT)	210	375
Passes Att-Comp-Int	26-15-1	45-36-1
TOTAL OFFENSE PLAYS-YARDS	64-370	83-499
Fumble Returns-Yards	0-0	0-0
Punt Returns-Yards	0-0	0-0
Kickoff Returns-Yards	5-107	6-94
Interception Returns-Yards	1-0	1-0
Punts (Number-Avg)	4-37.2	3-48.7
Fumbles-Lost	1-0	2-1
Penalties-Yards	4-20	8-80
Possession Time	29:31	30:29
Third-Down Conversions	7 of 13	11 of 18
Fourth-Down Conversions	0 of 0	2 of 2
Red-Zone Scores-Chances	5-6	4-4
Sacks By: Number-Yards	4-45	3-26

INDIVIDUAL STATISTICS:

RUSHING: DELAWARE - Pierce, Andrew 12-72; Laing, Julian 10-64; Hurley, Trent 13-47; Donnelly, Tim 1-minus 8; TEAM 2-minus 15. **Old Dominion** - Tyree Lee 21-128; Angus Harper 4-16; Taylor Heinicke 11-minus 9; TEAM 2-minus 11.

PASSING: DELAWARE - Hurley, Trent 12-20-1-134; Donnelly, Tim 3-6-0-76. Old Dominion - Taylor Heinicke 36-45-1-375.

RECEIVING: DELAWARE - Johnson, Michael 5-36; White, Nihja 3-80; Clark, Stephen 3-43; Milburn, Mike 2-38; Cobb, Ryan 1-7; Pierce, Andrew 1-6. **Old Dominion** - Nick Mayers 11-131; Blair Roberts 6-52; Larry Pinkard 5-75; Antonio Vaughan 5-42; Jakwail Bailey 4-48; Angus Harper 4-24; Tyree Lee 1-3.

GAME NINE: GEORGIA STATE - Nov. 3

Monarchs Hammer Georgia State, 53-27 ODU scored 32-straight to open the game.

ATLANTA, Ga. - Old Dominion stormed out to a 32-0 halftime lead on the way to a 53-27 victory Saturday evening at the Georgia Dome.

ODU put up two touchdowns in the first quarter and two more in the second to go along with a Jarod Brown field goal to the half.

The Monarchs drove the opening kickoff down the field with ease, going 67 yards in nine plays capped by a Taylor Heinicke to Marquel Thomas nine-yard touchdown pass. Heinicke rolled to the right and found Thomas just across the goal line for the score. Nate Ong flipped a pass to Kai Blanco for the two-point conversion to put ODU on top 8-0.

After Alex Johnson forced and recovered a GSU fumble, Tyree Lee capped a 34 yard drive in just four plays on an 11-yard rush to give ODU a 15-0 lead.

ODU started the second quarter with a one-yard Angus Harper TD run, capping off a 69 yard drive in just five plays, as the drive was highlighted by a Heinicke to Larry Pinkard 34-yard pass play.

Pinkard increased ODU's lead to 29-0 at the five minute mark of the first half after Devon Simmons intercepted a Ben McLane pass at the GSU 29. Heinicke hit Pinkard from four-yards out with a lob pass over the defender.

The Monarchs ended the half with three more points as Craig Wilkins picked off a McLane pass at the 50 and returned it all the way to the GSU 16 to set up a Jarod Brown 28-yard field goal to give ODU its 32-0 halftime advantage.

Georgia State drove the opening kickoff of the second half 80 yards in 11 plays capped by a Rosevelt Watson score to get on the board but ODU responded with a Heinicke to Mayers score to increase the lead to 39-14.

Tyree Lee pushed ODU's lead to 46-14 but Albert Wilson returned the ensuing kickoff 100 yards to make the score 46-21.

Angus Harper added a seven-yard TD run with two minutes to go for the final margin.

Heinicke was 28-of-42 in the air with three touchdowns while Marquel Thomas caught a career-high six passes for 72-yards and a TD while Larry Pinkard had six catches for 92-yards and a score.

Tyree Lee carried a career-high 25 times for 126 yards, just two yards shy of his career-high that he set just last week.

McLane was 13-of-32 for GSU for 226 yards and a TD.

John Darr had a team-best six tackles while Devon Simmons and Craig Wilkins recorded interceptions. Simmons' INT was his second-straight game with one and he is ODU's all-time leader with nine.

Old Dominion returns home next week to host William and Mary. The Monarchs will honor their 18 seniors in a pregame ceremony.

#5/5 OLD DOMINION 53, Georgia State 27Georgia Dome • Atlanta, Ga.November 3, 2012 • Attendance. 12,293

SCORE BY QUARTERS:

	1st	2nd	3rd	4th	Final
Old Dominion	15	17	7	14	53
Georgia State	0	0	14	13	27

SCORING SUMMARY:

Q	Time		Play	Score
1st	12:08	0	Marquel Thomas 9 yd pass from Taylor Heinicke (Kai Blanco pass	
			9 plays, 67 yards, TOP 2:52	8 - 0
	04:10	0	Tyree Lee 11 yd run (Jarod Brown kick)	
. .	44.00	~	4 plays, 34 yards, TOP 1:20	15 - 0
2nd	11:06	0	Angus Harper 1 yd run (Jarod Brown kick)	
	05.14	~	5 plays, 69 yards, TOP 1:30	22 - 0
	05:14	0	Larry Pinkard 4 yd pass from Taylor Heinicke (Jarod Brown kick) 8 plays, 29 yards, TOP 2:52	29 - 0
	00:02	0		29 - 0
	00.02	0	4 plays, 5 yards, TOP 0:46	32 - 0
3rd	08:54	G	Watson, R. 3 yd run (Lutz, Wil kick)	02 0
		-	11 plays, 80 yards, TOP 6:01	32 - 7
	06:40	0	Nick Mayers 4 yd pass from Taylor Heinicke (Jarod Brown kick)	
			6 plays, 81 yards, TOP 2:07	39 - 7
	06:24	G	Wilson, Albert 100 yd kickoff return (Lutz, Wil kick)	39 - 14
4th	10:38	0	Tyree Lee 1 yd run (Rick Segers kick)	
		-	13 plays, 74 yards, TOP 5:42	46 - 14
	10:18	G	Wilson, Albert 93 yd pass from McLane, Ben (Lutz, Wil kick)	10 01
	04.00	~	1 play, 93 yards, TOP 0:14	46 - 21
	04:06	G	Smith, Malcolm 1 yd run	46 07
	01:45	0	10 plays, 80 yards, TOP 4:24 Angus Harper 7 yd run (Rick Segers kick)	46 - 27
	01.40	0	7 plays, 46 yards, TOP 2:19	53 - 27
			1 piayo, 40 yalao, 101 2.10	55 - 21

SCORING SUMMARY:

	ODU	GSU
FIRST DOWNS	27	18
RUSHES-YARDS (NET)	47-205	31-52
PASSING YDS (NET)	351	303
Passes Att-Comp-Int	42-28-3	38-17-2
TOTAL OFFENSE PLAYS-YARDS	89-556	69-355
Fumble Returns-Yards	0-0	0-0
Punt Returns-Yards	2-10	1-2
Kickoff Returns-Yards	4-84	7-225
Interception Returns-Yards	2-31	3-77
Punts (Number-Avg)	4-47.5	4-44.8
Fumblès-Lost	0-0	3-2
Penalties-Yards	11-120	6-51
Possession Time	32:06	27:54
Third-Down Conversions	11 of 18	4 of 14
Fourth-Down Conversions	1 of 1	0 of 2
Red-Zone Scores-Chances	8-9	2-4
Sacks By: Number-Yards	3-35	4-26

INDIVIDUAL STATISTICS:

RUSHING: Old Dominion - Tyree Lee 25-126; Angus Harper 10-45; Nate Ong 3-21; Taylor Heinicke 9-13. Georgia State - Evans, Travis 14-87; Watson, R. 2-5; Smith, Malcolm 5-5; Lee, Parris 2-5; Bell, Ronnie 3-minus 11; Wilson, Albert 1-minus 11; McLane, Ben 4-minus 28.

PASSING: Old Dominion - Taylor Heinicke 28-42-3-351. Georgia State - McLane, Ben 13-32-2-226; Bell, Ronnie 3-5-0-35; Williams, Danny 1-1-0-42.

RECEIVING: Old Dominion - Larry Pinkard 6-92; Marquel Thomas 6-72; Nick Mayers 5-52; Blair Roberts 3-73; Antonio Vaughan 3-32; Kirk Spellman 3-11; Angus Harper 1-11; Tyree Lee 1-8. **Georgia State** - Wilson, Albert 6-149; Williams, Danny 4-33; Ogbuehi, E. 3-108; Blair, Lynquez 2-11; Lee, Parris 1-2; Evans, Travis 1-0.

GAME 10: WILLIAM AND MARY- Nov. 10

Monarchs Rally to Retain Silver Mace, Defeat W&M, 41-31

NORFOLK, Va. - Tyree Lee ran for a career-high 166 yards while Taylor Heinicke threw four touchdown passes as No. 4 Old Dominion came from behind to defeat William and Mary 41-31 Saturday afternoon at Foreman Field at S.B. Ballard Stadium.

ODU moves to 9-1 on the year and 6-1 in the CAA while the Tribe fall to 2-8 overall and 1-6 in league play

After a high scoring first half that finished with a 28-27 W&M lead, all that was on the board in the third quarter was a 19-yard field goal by John Carpenter to give the Tribe a 31-27 lead.

The Monarchs came through in the fourth quarter as Heinicke tossed his fourth TD pass of the game, this one an 18-yarder to Antonio Vaughan to complete a nine play, 79-yard drive and give ODU a 34-31 lead.

On the following drive, senior defensive back picked off William and Mary's Michael Graham in the end zone and the Monarch offense drove 80 yards in eight plays and scored on a Lee 16-yard run to push the lead to 41-31. The Monarch defense came up with one more stop to ice the game.

The Tribe got on the board first as Michael Graham hit Sean Ballard down the middle of the field for a 51-yard touchdown pass.

Old Dominion returned the favor quickly going 70-yards in just five plays capped by a 39-yard TD strike from Taylor Heinicke to Nick Mayers. Mayers broke free down the left sideline and Heinicke hit Mayers in stride for the score.

William and Mary retook the lead on the ensuing possession needing just one play, as Graham found Tre McBride down the left sideline for a 72-yard catch and run for a 14-7 Tribe lead.

The Monarchs struck back again as Heinicke hit Mayers for a 19-yard score to make the score 14-13, but ODU went for two and failed. After the Monarchs forced a W&M punt, Antonio Vaughan picked up a rolling boot from Drake Kuhn at the ODU 30, bounced out to the left and raced 70 yards for an ODU score and the first punt return TD in school history to put the Monarchs on top 20-14.

The ODU came up big again as Craig Wilkins picked off Michael Graham on the Tribe's next possession and returned it to the 16 and the Monarchs capitalized as Heinicke connected with Blair Roberts for six yards to give ODU a 27-14 advantage.

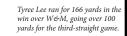
The Tribe came back to score the final 14 points of the first half with a seven and four yard TD passes from Graham to Tre McBride.

Lee finished his career day with 166 yards on a career- best 28 carries and a score while Heinicke had 43 yards on the ground as well as going 28-of-43 through the air for 291 yards and four touchdowns.

Mayers caught nine passes for 131 yards and two touchdowns while Lee had four receptions for 44 yards and Larry Pinkard had four catches for 34 yards.

Craig Wilkins, Carvin Powell and Paul Morant all had interceptions for ODU while John Darr had a team-best nine tackles.

The Monarchs are on the road next week for the final regular season game of the season as they travel to James Madison for a 7 p.m. kick-off





#4/4 OLD DOMINION 41, William and Mary 31 Foreman Field at S.B. Ballard Stadium • Norfolk, Va. November 10, 2012 • Attendance. 20,068

SCORE BY QUARTERS:

	1st	2nd	3rd	4th	Final
W&M	14	14	3	0	31
Old Dominion	14	13	0	14	41

SCORING SUMMARY:

Q	Time		Play Score
1st	08:22	W	Sean Ballard 51 yd pass from Michael Graham (John Carpenter kick)
			6 plays, 73 yards, TOP 2:45 7 - 0
	05:51	0	Nick Mayers 39 yd pass from Taylor Heinicke (Jarod Brown kick) 5 plays, 70 yards, TOP 2:24 7 - 7
	05:34	W	Tre McBride 72 yd pass from Michael Graham (John Carpenter kick) 1 play, 72 yards, TOP 0:11 14 - 7
	02:37	0	Nick Mayers 18 yd pass from Taylor Heinicke (Nate Ong rush failed)
			9 plays, 75 yards, TOP 2:57 14 - 13
2nd	12:29	0	Antonio Vaughan 70 yd punt return (Jarod Brown kick)
			14 - 20
	10:35	0	Blair Roberts 6 yd pass from Taylor Heinicke (Jarod Brown kick)
			3 plays, 16 yards, TOP 1:04 14 - 27
	06:54	W	Tre McBride 7 yd pass from Michael Graham (John Carpenter kick)
			8 plays, 78 yards, TOP 3:34 21 - 27
	00:48	W	Tre McBride 4 yd pass from Michael Graham (John Carpenter kick)
			10 plays, 63 yards, TOP 2:33 28 - 27
3rd	01:06	W	John Carpenter 19 yd field goal
			11 plays, 53 yards, TOP 4:24 31 - 27
4th	13:32	0	Antonio Vaughan 18 yd pass from Taylor Heinicke (Jarod Brown kick)
			9 plays, 79 yards, TOP 2:29 31 - 34
	06:51	0	Tyree Lee 16 yd run (Jarod Brown kick)
			8 plays, 80 yards, TOP 2:27 31 - 41

SCORING SUMMARY:

	W&M	ODU
FIRST DOWNS	19	28
RUSHES-YARDS (NET)	34-124	42-197
PASSING YDS (NÈT)	353	291
Passes Att-Comp-Int	39-19-3	43-28-0
TOTAL OFFENSE PLAYS-YARDS	73-477	85-488
Fumble Returns-Yards	0-0	0-0
Punt Returns-Yards	0-0	3-75
Kickoff Returns-Yards	2-40	5-102
Interception Returns-Yards	0-0	3-20
Punts (Number-Avg)	3-43.7	3-46.0
Fumbles-Lost	1-0	1-0
Penalties-Yards	5-45	7-60
Possession Time	30:51	29:09
Third-Down Conversions	5 of 16	7 of 14
Fourth-Down Conversions	3 of 5	1 of 4
Red-Zone Scores-Chances	3-3	4-4
Sacks By: Number-Yards	2-13	2-4

INDIVIDUAL STATISTICS:

RUSHING: William and Mary - Keith McBride 16-83; Darnell Laws 8-29; M. Abdul-Saboor 5-6; Tre McBride 1-5; Sean Ballard 1-4; Michael Graham 3-minus 3. Old Dominion - Tyree Lee 28-166; Taylor Heinicke 11-43; Colby Goodwyn 1-minus 1; TEAM 2-minus 11.

PASSING: William and Mary - Michael Graham 19-39-3-353. **Old Dominion** - Taylor Heinicke 28-43-0-291.

RECEIVING: William and Mary - Sean Ballard 7-133; Tre McBride 5-123; Nolan Kearney 3-52; A. Weidinger 1-25; M. Abdul-Saboor 1-11; Joey Brady 1-8; Keith McBride 1-1. Old Dominion - Nick Mayers 9-131; Tyree Lee 4-44; Larry Pinkard 4-34; Antonio Vaughan 3-29; Blair Roberts 3-23; Jakwail Bailey 3-19; Marquel Thomas 1-6; Colby Goodwyn 1-5.

GAME 11: JAMES MADISON - Nov. 17

Huge Second Half Propels Monarchs Over James Madison, 38-28

HARRISONBURG, Va. - Taylor Heinicke threw for 357 and four second half touchdowns as Old Dominion University football scored 28 second half points to come back from a 21-10 halftime deficit to defeat James Madison 38-28 Saturday night in Harrisonburg.

Old Dominion improves to 10-1 overall and 7-1 in the CAA, and stands alone atop the conference standings. With his 357 passing yards, Heinicke finished the regular season with 4,158 yards, ranking him 13th on the single-season passing yards list in FCS history.

After gaining just 117 yards at halftime and trailing 21-10, ODU exploded for 21 points in the second half.

The Monarchs completed a four play, 41-yard drive in just 1:23 to close the gap to 21-17 on a Heinicke to Nick Mayers nine-yard score.

Justin Thorpe recorded his third rushing TD of the night, this a five-yard run, to put the Dukes on top 28-17, but Old Dominion bounced right back with a quick strike from Heinicke to Vaughan to make the score 28-24. This was the play Heinicke went over 4,000 yards on the year.

ODU took the lead and never gave it back just four minutes later, when after another defensive stop, Heinicke hit Larry Pinkard down the seam for 17 yards and a 31-28 lead for ODU.

The Monarchs capped the scoring with a 50-yard drive that took just 1:50 as Heinicke hit Mayers for another nine-yard score to make the score 38-28.

Old Dominion finishes atop the CAA with a 7-1 mark, but is ineligible for the leagues automatic bid.

James Madison took the opening drive 73 yards in 13 plays to take a 7-0 lead capped off with a nine-yard run from Thorpe.

The Monarchs also put points on the board with their opening drive, using a 43-yard kickoff return from Aaron Evans and a 19-yard pass from Heinicke to Tyree Lee to help set up a 47-yard field goal from Jarod Brown.

Thorpe added his second rushing touchdown of the day to give JMU a 14-3 lead, going in from a yard out. He had the big play in the drive with a 45-yard run to get the Dukes to the ODU 15.

Colby Goodwyn pulled the Monarchs back to within four as he capped off an eight play, 48-yard drive with a five yard run up the middle to make the score 14-10.

James Madison struck back quickly with a 50-yard pass from Thorpe to Dae'Quan Scott. Scott wheeled out of the left side of the backfield and Thorpe hit him in stride down the left sideline for the score.

Heinicke finished the day 32-of-45 through the air for 357 yards and four touchdowns. Vaughan caught 10 passes for 123 yards and a score while Tyree Lee caught a career-high seven passes with Blair Roberts grabbing six for 82 yards.

Caleb Taylor and Paul Morant each had a game-high 11 tackles, while Taylor and Craig Wilkins had 1.5 sacks. Chris Burnette, Alex Johnson and Erik Saylor all recorded sacks.

Taylor Heinicke became the 18th FCS quarterback to throw for 4,000 yards in a season in the win over JMU.

Caleb Taylor had a team-best 11 tackles in



#4/4 OLD DOMINION 38, #13/14 James Madison, 28 Bridgeforth Stadium • Harrisonburg, Va. November 17, 2012 • Attendance. 23,051

SCORE BY QUARTERS:

	1st	2nd	3rd	4th	Final
Old Dominion	3	7	21	7	38
James Madison	14	7	7	0	28

SCORING SUMMARY:

Q	Time	Play	Score
1st	08:14	J Justin Thorpe 9 yd run (Cameron Starke kick)	
		13 plays, 73 yards, TOP 6:46	0 - 7
	05:39	O Jarod Brown 47 yd field goal	
		7 plays, 21 yards, TOP 2:35	3 - 7
	02:17	J Justin Thorpe 1 yd run (Cameron Starke kick)	
		7 plays, 60 yards, TOP 3:22	3 - 14
2nd	10:18	O Colby Goodwyn 5 yd run (Jarod Brown kick)	
		8 plays, 48 yards, TOP 3:18	10 - 14
	07:36	J Dae'Quan Scott 50 yd pass from Justin Thorpe (Cameron Starke	
		5 plays, 74 yards, TOP 2:42	10 - 21
3rd	08:43	O Nick Mayers 9 yd pass from Taylor Heinicke (Jarod Brown kick)	
		4 plays, 41 yards, TOP 1:23	17 - 21
	05:21	J Justin Thorpe 5 yd run (Cameron Starke kick)	
		3 plays, 22 yards, TOP 0:59	17 - 28
	04:34	O Antonio Vaughan 59 yd pass from Taylor Heinicke (Jarod Brown	
		2 plays, 65 yards, TOP 0:42	24 - 28
	00:30	O Larry Pinkard 17 yd pass from Taylor Heinicke (Jarod Brown kicl	
		7 plays, 45 yards, TOP 3:02	31 - 28
4th	12:26	O Nick Mayers 9 yd pass from Taylor Heinicke (Jarod Brown kick)	
		5 plays, 50 yards, TOP 1:50	38 - 28

SCORING SUMMARY:

	ODU	JMU
FIRST DOWNS	17	16
RUSHES-YARDS (NET)	17-(-4)	50-156
PASSING YDS (NET)	357	155
Passes Att-Comp-Int	45-32-1	17-10-0
TOTAL OFFENSE PLAYS-YARDS	62-353	67-311
Fumble Returns-Yards	0-0	0-0
Punt Returns-Yards	0-0	1-2
Kickoff Returns-Yards	5-135	6-144
Interception Returns-Yards	0-0	1-19
Punts (Number-Avg)	5-38.2	6-38.0
Fumbles-Lost	0-0	0-0
Penalties-Yards	6-30	4-45
Possession Time	27:34	32:26
Third-Down Conversions	4 of 11	4 of 13
Fourth-Down Conversions	1 of 1	1 of 3
Red-Zone Scores-Chances	4-4	3-4
Sacks By: Number-Yards	6-46	2-20

INDIVIDUAL STATISTICS:

RUSHING: Old Dominion - Tyree Lee 7-11; Colby Goodwyn 2-6; Taylor Heinicke 6-(-10); TEAM 2-(-11).

James Madison - Justin Thorpe 26-85; Dae'Quan Scott 18-41; Hykeem Brodie 3-26; DeAndre' Smith 1-3; Jordan Anderson 2-1

PASSING: Old Dominion - Taylor Heinicke 32-45-1-357 James Madison - Justin Thorpe 10-17-0-155

RECEIVING: Old Dominion - Antonio Vaughan 10-123; Tyree Lee 7-56; Blair Roberts 6-82; Larry Pinkard 3-41; Marquel Thomas 3-34; Nick Mayers 3-21. James Madison- DeAndre' Smith 4-47; DaeQuan Scott 3-68; Brian Barlow 3-40

GAME 12: Coastal Carolina- Dec. 1

ODU Scores 28 Unanswered Points To Put Away Coastal Carolina, 63-35

Norfolk, Va.- Taylor Heinicke broke the single-game NCAA FCS Playoff record for total offense with 542 yards as No. 4 seed Old Dominion defeated Coastal Carolina 63-35 in the second round of the FCS Playoffs.

Heinicke threw for 497 yards and tied a playoff record with six touchdown passes, three to Larry Pinkard who recorded a career-high 154 yards receiving on six catches.

Heinicke broke Todd Hammel's (Stephen F. Austin) record of 539 yards of total offense that he set in 1989 against Grambling. Heinicke was 32-of-44 passing for 497 yards and six TD's and also added 45 yards on the ground.

The Monarchs took a huge surge of momentum into halftime as the Monarch defense stopped Coastal from on the one-yard line three times in the final minute, the final time Chris Burnette forced and recovered a Marcus Whitener fumble at the one as ODU took a 28-21 half-time lead.

ODU came out of the break and drove 69 yards in six plays as Heinicke hit Pinkard for a 50-yard pass to increase the lead to 35-21.

Coastal came back to tie the score as Aramis Hillary hit DeMario Bennett for an 11-yard score and after an ODU fumble the Chanticleers tied the score as Travis Small ran from 18-yards out.

That was the final time CCU got on the board, as ODU tallied the final 28 points of the night. It started with a six-yard TD pass to Pinkard to put ODU on top 42-35. The drive was highlighted by a 39-yard pass from Heinicke to Mayers.

After the Monarchs forced a Coastal punt, Heinicke hit Pinkard down the middle of the field on the first play of the fourth quarter for 73 yards to give ODU a 49-35 advantage.

Aramis Hillary ran in from three yards out to put Coastal on the board first, capping a 71-yard drive highlighted by a Jeremy Height 28-yard run and 29-yard completion from Hillary to Matt Hazel.

The Monarchs struck right back as Taylor Heinicke connected with Blair Roberts on fourth and one for a two-yard touchdown pass to knot the score at seven.

Reggie Owens intercepted Hillary on fourth and one at the ODU eight yard line. The Monarchs responded by going 92-yards in 14 plays capped off with a six-yard run by Heinicke to give ODU a 14-7 lead.

ODU intercepted Hillary for the second-straight series as Craig Wilkins picked off Hillary on a pass over the middle. The Monarchs went 48 yards in eight plays as Heinicke ran in again for a score, this time from eight yards out to give ODU a 21-7 advantage.

The Chanticleers responded with an 81-yard scoring drive as Hillary hit Matt Hazel for a 15-yard touchdown pass to cut the lead to 21-14.

Coastal forced an ODU punt and followed with an 80-yard scoring drive as Hillary hit Hazel for a one-yard pass on fourth and goal from the one to tie the score at 21.

The Monarchs responded in just three plays as Heinicke hit Roberts for 35-yards down the right sideline to give ODU the lead back. Tyree Lee had a big 28-yard run to get the drive started.

Larry Pinkard had a career-best 154 receiving yards in the win over Coastal,



#3/3 OLD DOMINION 63, Coastal Carolina, 35 Foreman Field at S.B. Ballard Stadium • Norfolk, Va. December 1, 2012 • Attendance. 20,068

SCORE BY QUARTERS:

	1st	2nd	3rd	4th	Final
Coastal Carolin	a7	14	14	0	35
Old Dominion	14	14	14	21	63

SCORING SUMMARY:

Q	Time			core
1st	11:48	С	HILLARY, Aramis 3 yd run (CATRON, Alex kick)	
			7 plays, 71 yards, TOP 3:12	7 - 0
	08:16	0	= · · · · · · · · · · · · · · · · · · ·	
			9 plays, 56 yards, TOP 3:25	7 - 7
	01:01	0		
		-	14 plays, 92 yards, TOP 5:07	7 - 14
2nd	12:22	0		
			8 plays, 48 yards, TOP 2:31	7 - 21
	09:39	С	HAZEL, Matt 14 yd pass from HILLARY, Aramis (CATRON, Alex ki	
		-	9 plays, 81 yards, TOP 2:38	14 - 21
	04:34	С	HAZEL, Matt 1 yd pass from HILLARY, Aramis (CATRON, Alex kicl	
	~~~~	~	10 plays, 80 yards, TOP 4:06	21 - 21
	03:29	0	(	o
<u> </u>	10.00	~	3 plays, 66 yards, TOP 0:57	21 - 28
3rd	12:39	0	====;; :	21 - 35
	00.00	~	6 plays, 69 yards, TOP 2:21	
	06:28	C	BENNETT, D. 11 yd pass from HILLARY, Aramis (CATRON, Alex k	
	03:00	С	15 plays, 76 yards, TOP 6:06	28 - 35
	03.00	C	SMALL, Travis 18 yd run (CATRON, Alex kick) 5 plays, 45 yards, TOP 2:16	35 - 35
	01:01	0	Larry Pinkard 6 yd pass from Taylor Heinicke (Jarod Brown kick)	30 - 30
	01.01	0	6 plays, 74 yards, TOP 1:52	35 - 42
4th	14:50	0		55 - 42
401	14.50	0	3 plays, 75 yards, TOP 0:49	35 - 49
	11:01	0		33 - 49
	11.01	0	6 plays, 50 yards, TOP 1:46	35 - 56
	06:37	0		00 00
	00.01	0	9 plays, 86 yards, TOP 3:09	35 - 63
				00 00

#### **SCORING SUMMARY:**

	CCU	ODU
FIRST DOWNS	28	29
RUSHES-YARDS (NET)	49-188	32-175
PASSING YDS (NÈT)	352	497
Passes Att-Comp-Int	39-21-2	44-32-0
TOTAL OFFENSE PLAYS-YARDS	88-540	76-672
Fumble Returns-Yards	1-5	0-0
Punt Returns-Yards	1-2	0-0
Kickoff Returns-Yards	8-190	5-92
Interception Returns-Yards	0-0	2-0
Punts (Number-Avg)	2-40.5	2-41.5
Fumbles-Lost	1-1	2-1
Penalties-Yards	3-24	5-30
Possession Time	33:04	26:56
Third-Down Conversions	10 of 19	11 of 14
Fourth-Down Conversions	3 of 6	1 of 1
Red-Zone Scores-Chances	5-7	6-6
Sacks By: Number-Yardss	1-7	6-29

#### **INDIVIDUAL STATISTICS:**

**RUSHING: Coastal Carolina** - HEIGHT, Jeremy 12-89; HILLARY, Aramis 20-45; WHITENER, M. 11-30; SMALL, Travis 3-17; TALIAFERRO, L. 3-7. **Old Dominion**-Tyree Lee 14-89; Taylor Heinicke 7-45; Colby Goodwyn 8-35; Nate Ong 1-5; Harvey Taylor 2-1.

PASSING: Coastal Carolina - HILLARY, Aramis 21-39-2-352. Old Dominion - Taylor Heinicke 32-44-0-497.

RECEIVING: Coastal Carolina - HAZEL, Matt 9-155; MASTROMATTEO, N 4-71; PRESLEY, Chris 2-40; BENNETT, D. 2-20; BLANKS, Tyrell 2-8; HEIGHT, Jeremy 1-59; JONES, Kenny 1-minus 1. Old Dominion - Larry Pinkard 6-154; Nick Mayers 6-103; Blair Roberts 4-54; Colby Goodwyn 4-36; Antonio Vaughan 3-66; Tyree Lee 3-31; Kirk Spellman 3-27; Marquel Thomas 3-26.

# **Old Dominion Roster**

# Alphabetical

<u>No:</u> 

•	-	•	1
Ν	um	eric	al

	1 N		No	Nama	Pos.	Cl.	Ht.	Wt.	Hometown/High School/Transfer
<u>):</u>	<u>Name:</u> Larry Alston III	<u>Pos:</u> LB	<u>No.</u>	Name Jakwail Bailey	WR	So.	5-11	185	Haddonfield, N.J./Paul VI
	Johnel Anderson	ТВ	$\frac{1}{2}$	Kirk Spellman	WR	Fr-r.	5-10	170	Chesapeake, Va./Indian River
	Alex Arain	DE	3	Marguel Thomas	WR	Jr-r.	6-3	180	Virginia Beach, Va./Bayside/N.C. Tech
	Brandon Bacchus	S	5	Antonio Vaughan	WR	So-r.	5-8	170	Ahoskie, N.C./Hertford County
	Jakwail Bailey	WR	6	Alex Arain	DE	Sr-r.	6-4	235	Virginia Beach, Va./Kempsville
	Nate Barnes	DT	7	Nick Mayers	WR	Sr-r.	5-7	175	Virginia Beach, Va./Landstown
	Kai Blanco	DT	8	Blair Roberts	WR	So.	6-2	190	Rochester, N.Y./Bishop Kearney
	Jagger Blehm	DT	9	Larry Pinkard	WR	So-r.	6-0	190	Washington, D.C./Ballou
	David Born	OL	10	Devon Simmons	S	Sr-r.	6-2	205	Newport News, Va./Denbigh
	C.J. Bradshaw	RB	10	Nate Ong	QB	Sr-r.	6-2	190	Escondido, Calif./San Pasqual/Palomar
	Jarod Brown	К	11	Craig Wilkins	LB	<u>Sr-r.</u>	6-2	235	Washington, D.C./H.D. Woodson
	Dustin Burdick	К			QB		6-3		
	Troy Butler	OL	<u>13</u>	Tyler Clark	-	Fr-r.		210	Cheseapeake, Va./Grassfield
	Chris Burnette	DT	<u>14</u>	Taylor Heinicke	QB	So.	6-1	195	Atlanta, Ga./Collins Hill
	Brandon Carr	OL	<u>15</u>	Aaron Evans	CB	Jr.	5-9	185	Newport News, Va./Woodside
	Mitch Castleberry	TE	<u>16</u>	Fred Credle	S	Sr-r.	5-11	170	Chesapeake, Va./Deep Creek
	Tyler Clark	QB	<u>17</u>	Colin McElroy	QB	Fr.	6-0	185	Alpharetta, Ga./Milton
	Michael Colbert	DE	<u>18</u>	David Washington	~	Fr.	6-3	195	Raleigh, N.C./Southeast Raleigh
	Tyler Compton	OL	<u>19</u>	Akil Jones	CB	Fr-r.	5-10	155	Fairfax, Va./Oakton
	Calvert Cook	LB	20	C.J. Bradshaw	RB	Fr.	5-10	185	Kinston, N.C./Kinston
	T.J. Cowart	СВ	21	Paul Morant	S	Jr.	6-0	205	Hampton, Va./Phoebus
	Fred Credle	S	22	T.J. Cowart	CB	Jr-r.	5-9	190	Virginia Beach, Va./Ocean Lakes
	John Darr	LB	23	Reggie Owens	CB	So.	6-0	190	Virginia Beach, Va./Ocean Lakes
	Phillip Dickens	СВ	<u>24</u>	Fellonte Misher	S	Fr.	6-2	190	Washington, D.C./Coolidge
	Xavier Duckett	LB	25	Andre Simmons	S	So-r.	6-0	205	Lorton, Va./South County/Vanderbilt
	Robbie Duncan	OL	<u>26</u>	Eriq Lewis	СВ	So-r.	6-0	180	Washington, D.C./Coolidge
	Aaron Evans	СВ	27	Carvin Powell	S	Sr.	6-1	205	Chesapeake, Va./Great Bridge
	Galen Evans	DT	<u>29</u>	Phillip Dickens	CB	Fr.	5-11	175	Washington, D.C./Friendship Collegiate
	Andrew Everett	DE	<u>30</u>	Neal-Anthony Hale		So.	5-9	175	Norfolk, Va./Maury
	James Faircloth	LB	<u>31</u>	Jonathan Plisco	Р	Sr-r.	6-0	210	Newport News, Va./Woodside
	Colby Goodwyn	RB	32	Angus Harper	RB	So-r.	6-0	215	Alexandria, Va./Edison
	Jacob Green	DT	<u>33</u>	Tyree Lee	RB	So.	5-10	190	Hampton, Va./Phoebus
	Dominique Guinn-Bailey	DT	<u>34</u>	Johnel Anderson	RB	Fr.	5-8	180	Sicklerville, N.J./Paul VI
	Neal-Anthony Hale	LB	<u>35</u>	Larry Alston III	LB	Fr.	6-1	240	Aberdeen, N.J./Matawan
	Angus Harper	RB	<u>36</u>	Colby Goodwyn	RB	Jr.	5-10	195	Hampton, Va./Phoebus
	Taylor Heinicke	QB	<u>37</u>	Harvey Taylor	RB	Fr.	5-9	175	Ridgeway, Va./Magna Vista
	Rodney Hunter	LB	<u>38</u>	Malique Johnson	DB	Fr.	6-2	195	Glen Burnie, Md./Annapolis Area Christian
	Alex Johnson	DE	<u>39</u>	Jarod Brown	Κ	Jr-r.	5-11	210	Yorktown, Va./Grafton/West Virginia
	Malique Johnson Akil Jones	DB	<u>40</u>	B.J. McLaughlin	DE	Sr-r.	5-11	230	Columbia, Va./Goochland
	Mike Justice	CB	<u>41</u>	Brandon Bacchus	S	Fr-r.	5-11	180	Hampton, Va./Kecoughtan
	Tyree Lee	OL RB	<u>42</u>	Keenen Terry II	CB	Jr.	6-0	170	Hampton, Va./Hampton Christian
	Mike Lennox	кь LB	<u>43</u>	Terrell Reid	LB	Fr.	6-2	225	Washington, D.C./McKinley Tech
	Eriq Lewis	СВ	44	Rodney Hunter	LB	So-r.	6-2	200	Miami, Fla./Etowah
	DI U DOWIN	-CD-	45	Rob Mahan	LB	Fr-r.	6-2	225	Pennsauken, N.J./Winslow Township
		1.5	<u> </u>						
	Rick Lovato	LS WR	<u>46</u>	John Darr	LB	Jr-r.	6-0	235	Forestville, Md./Suitland
		LS WR		John Darr TJ Ricks	LB LB	Jr-r. Fr.	6-0 6-0	235 230	Forestville, Md./Suitland Hampton, Va./Kecoughtan

Alphabetical

# **Old Dominion Roster**

# Numerical

No.	Name	Pos.	Cl.	Ht.	Wt.	Hometown/High School/Transfer	lo:	Name:	Pos:
49	Rick Lovato	LS	So.	6-2	220	Middletown, N.J./Middletown 7	3	Jack Lowney	OL
<u>50</u>	Jacob Green	DT	Fr.	6-4	250	Greensboro, N.C./Page	8	Andrew Maddox	OL
<u>51</u>	Michael Colbert	DE	Sr-r.	6-1	230	Tayettevine, N.C./L.L. Billiti	5	Rob Mahan	LB
<u>52</u>	Xavier Duckett	LB	Jr-r.	6-0	235	Roanoke, va./Northiside	0	Josh Mann	OL
<u>53</u>	Calvert Cook	LB	Fr.	6-0	250	Norioik, va./Booker I. wasnington	4	Connor Martin	TE
<u>54</u>	Dominique Guinn-Bailey	DT	So-r.	6-4	280	Portsmouth, Va./Churchland		Nick Mayers	WR
<u>55</u>	Erik Saylor	DT	Sr-r.	6-2	270	ljamsville, Md./Urbana	7	Colin McElroy	QB
<u>56</u>	James Faircloth	LB	So.	5-11	210	Chesapeake, Va./Grassfield	0	B.J. McLaughlin	DE
<u>57</u>	Robbie Duncan	OL	Sr-r.	6-4	285	Sterling Va /Park View	8 1	Jonathan McLean Connor Mewbourne	DT OL
<u>58</u>	Jonathan McLean	DT	Frr	6-3	230	Hampton Va /Phoebus	1 3	Anderson Miller	DE
<u>59</u>	Galen Evans	DT	Fr.	6-3	305	Annapolis Md /Annapolis Area Christian	4	Fellonte Misher	S
<u>60</u>	Josh Mann	OL	So.	6-4	300	Virginia Reach Va /Ocean Lakes	1	Paul Morant	S
<u>61</u>	Wes Moulton	OL	So-r.	6-3	270	Virginia Reach Va /Ocean Lakes	8	D.J. Morrell	OL
<u>62</u>	Shane Palmateer	LS	Fr.	5-10	205	Charlottaguilla Va /Saint Annas Dalfield	1	Wes Moulton	OL
<u>63</u>	Joe Pulisic	K/P	Fr.	5-9	155	Machanicsvilla Va /Atlaa	1	Nate Ong	QB
<u>64</u>	Ricky Segers	K/P	Fr.	5-11	185	Glen Allen, Va./Henrico 66	5	Perry Owens	OL
<u>65</u>	Perry Owens	OL	Jr-r.	6-3	270	Eductor N.C. (Labor A. Halman	3	Reggie Owens	СВ
<u>66</u>	Troy Butler	OL	Fr.	6-3	285	Chesapeake, Va./Hickory 6	2	Shane Palmateer	LS
<u>67</u>	Dustin Burdick	Κ	Fr-r.	5-9	185	Staunton, Va./Robert E. Lee 8	0	Zach Pascal	WR
<u>68</u>	Andrew Maddox	OL	Fr.	6-5	280	Woodbridge, Va./Woodbridge 8	1	Rashawn Proctor	WR
70	Brandon Carr	OL	Sr-r.	6-2	305	Chesapeake, Va./Western Branch/Fork Union 9		Larry Pinkard	WR
71	Connor Mewbourne	e OL	Fr-r.	6-4	285	Virginia Beach, Va./First Colonial 3	1	Jonathan Plisco	Р
72	Kyle Lawrence	Κ	Fr-r.	5-6	150	Hampton, Va./Kecoughtan. 2	7	Carvin Powell	S
73	Jack Lowney	OL	Jr-r.	6-4	285	Narberth, Pa./Archbishop Carroll	3	Joe Pulisic	K/P
74	Jason Rexroad	OL	Fr-r.	6-3	275		3	Terrell Reid	LB
75	Tony Williams	OL	Fr.	6-2	285	Chesupeake, va./ Great Dilage	4	Jason Rexroad	OL
76	Tyler Compton	OL	Fr.	6-4	320	virginia Deach, va./Timeess Anne	7	TJ Ricks	LB
77	David Born	OL	Jr-r.	6-8	320	Bakersfield, Calif./West/Bakersfield 8		Blair Roberts	WR
78	D.J. Morrell	OL	Jr-r.	6-6	300	Norwark, Conn./Norwark/Dean JC	5	Erik Saylor	DT
79	Mike Justice	OL	So-r.	6-7	285	Springheid, va./ west Springheid	4	Ricky Segers	K/P
80	Zach Pascal	WR	Fr.	6-2	195	Opper Mariboro, Mu./ wise	5	Andre Simmons	S
81	Rashawn Proctor	WR	Fr.	6-1	185	Hampton, Va./Bethel	0	Devon Simmons	S
<u>83</u>	Kai Blanco	DT	Srr.	6-3	265	Alexandria, va./Mount vernon	8	Preston Smith Kirk Spellman	DE WR
<u>84</u>	Connor Martin	TE	Fr.	6-2	190	Richmond, Va./Deep Run	6	Caleb Taylor	wк ТВ
<u>85</u>	Chris Lovitt	WR	Sr-r.	5-9	195	Stafford, Va./Colonial Forge		Harvey Taylor	RB
86	Mike Lennox	LB	Fr-r.	6-2	210	Bristow, Va./Brenstville	2	Keenen Terry II	CB
88	Mitch Castleberry		So.	6-5	220	Herndon, Va./Westfield		Marquel Thomas	WR
<u>89</u>	Aquante Thornton		Fr-r.	5-9	160	Chesapeake, Va./Indian River8	9	Aquante Thornton	WR
<u>90</u>	Chris Burnette	DT	Sr-r.	6-4	290	Baltimore, Md./Gilman School 5		Antonio Vaughan	WR
<u>91</u>	Andrew Everett	DE	Fr.	6-5	205	Lawrenceville, Ga./Collins Hill 1	8	David Washington	QB
<u>93</u>	Anderson Miller	DE	Fr.	6-2	220	Virginia Beach, Va./First Colonial 1	2	Craig Wilkins	LB
<u>94</u>	Jagger Blehm	DT	So-r.	6-3	240		7	Darius Wilkins	DE
<u>95</u>	Nate Barnes	DT	Jr-r.	6-5	285		5	Tony Williams	OL
<u>96</u>	Caleb Taylor	LB	Fr-r.	6-3	240	Hampton, Va./Phoebus/Virginia			
<u>97</u>	Darius Wilkins	DE	Fr.	6-3	250	Apex, N.C./Middle Creek			
<u>98</u>	Alex Johnson	DE	Jr-r.	6-3	225	New Canton, Va./Buckingham County/Fork Union			

# Old Dominion By-Quarter Statistics (as of Dec 02, 2012) All games

**3rd-Down Conversions** 

Date	Opponent		Score	Overa	all	1st C	Qtr	2nd (	Qtr	3rd (	Qtr	4th C	Qtr	Overtim	e
Sep 01, 2012	DUQUESNE	W	57-23	9-19	47.4	1-5	20.0	1-4	25.0	1-4	25.0	6-6	100.0		
Sep 08, 2012	at Hampton	W	45-7	4-14	28.6	3-5	60.0	1-4	25.0	0-4	0.0	0-1	0.0		
Sep 15, 2012	CAMPBELL	W	70-14	7-10	70.0	0-1	0.0	4-4	100.0	2-4	50.0	1-1	100.0		
Sep 22, 2012	NEW HAMPSHIRE	W	64-61	9-19	47.4	3-7	42.9	1-3	33.3	1-3	33.3	4-6	66.7		
Sep 29, 2012	at Richmond	W	45-37	9-15	60.0	2-3	66.7	4-5	80.0	1-2	50.0	2-5	40.0		
Oct 13, 2012	VILLANOVA	L	14-38	5-13	38.5	2-2	100.0	2-5	40.0	1-4	25.0	0-2	0.0		
Oct 20, 2012	at Towson Univ.	W	31-20	9-17	52.9	2-6	33.3	1-1	100.0	3-5	60.0	3-5	60.0		
Oct 27, 2012	DELAWARE	W	31-26	11-18	61.1	2-5	40.0	6-6	100.0	2-3	66.7	1-4	25.0		
Nov 03, 2012	at Georgia State	W	53-27	11-18	61.1	2-5	40.0	3-5	60.0	3-3	100.0	3-5	60.0		
Nov 10, 2012	WILLIAM AND MARY	W	41-31	7-14	50.0	2-4	50.0	2-4	50.0	1-3	33.3	2-3	66.7		
Nov 17, 2012	at James Madison	W	38-28	4-11	36.4	1-3	33.3	1-3	33.3	1-3	33.3	1-2	50.0		
Dec 01, 2012	COASTAL CAROLINA	W	63-35	11-14	78.6	4-5	80.0	2-3	66.7	3-3	100.0	2-3	66.7		
	Old Dominion			96-182	52.7	24-51	47.1	28-47	59.6	19-41	46.3	25-43	58.1	0-0	0.0
	Opponents			68-173	39.3	17-40	42.5	24-52	46.2	15-45	33.3	12-36	33.3	0-0	0.0

#### 4th-Down Conversions

Date	Opponent		Score	Over	all	1st (	Qtr	2nd	Qtr	3rd (	Qtr	4th C	Qtr	Overtim	e
Sep 01, 2012	DUQUESNE	W	57-23	4-4	100.0	2-2	100.0	0-0	0.0	2-2	100.0	0-0	0.0		
Sep 08, 2012	at Hampton	W	45-7	3-3	100.0	2-2	100.0	0-0	0.0	1-1	100.0	0-0	0.0		
Sep 15, 2012	CAMPBELL	W	70-14	2-3	66.7	1-1	100.0	0-0	0.0	1-2	50.0	0-0	0.0		
Sep 22, 2012	NEW HAMPSHIRE	W	64-61	3-4	75.0	0-1	0.0	1-1	100.0	1-1	100.0	1-1	100.0		
Sep 29, 2012	at Richmond	W	45-37	1-1	100.0	0-0	0.0	1-1	100.0	0-0	0.0	0-0	0.0		
Oct 13, 2012	VILLANOVA	L	14-38	1-2	50.0	0-0	0.0	0-0	0.0	1-1	100.0	0-1	0.0		
Oct 20, 2012	at Towson Univ.	W	31-20	3-4	75.0	2-2	100.0	0-0	0.0	1-1	100.0	0-1	0.0		
Oct 27, 2012	DELAWARE	W	31-26	2-2	100.0	1-1	100.0	0-0	0.0	0-0	0.0	1-1	100.0		
Nov 03, 2012	at Georgia State	W	53-27	1-1	100.0	0-0	0.0	0-0	0.0	0-0	0.0	1-1	100.0		
Nov 10, 2012	WILLIAM AND MARY	W	41-31	1-4	25.0	1-2	50.0	0-1	0.0	0-1	0.0	0-0	0.0		
Nov 17, 2012	at James Madison	W	38-28	1-1	100.0	0-0	0.0	0-0	0.0	1-1	100.0	0-0	0.0		
Dec 01, 2012	COASTAL CAROLINA	W	63-35	1-1	100.0	1-1	100.0	0-0	0.0	0-0	0.0	0-0	0.0		
	Old Dominion			23-30	76.7	10-12	83.3	2-3	66.7	8-10	80.0	3-5	60.0	0-0	0.0
	Opponents			13-28	46.4	2-4	50.0	4-6	66.7	3-4	75.0	4-14	28.6	0-0	0.0

#### **Time of Possession**

Date	Opponent		Score	Overall	1st Qtr	2nd Qtr	3rd Qtr	4th Qtr	Overtime
Sep 01, 2012	DUQUESNE	W	57-23	34:45	8:49	8:28	9:46	7:42	
Sep 08, 2012	at Hampton	W	45-7	28:10	10:09	6:27	9:11	2:23	
Sep 15, 2012	CAMPBELL	W	70-14	26:13	5:58	6:32	6:39	7:04	
Sep 22, 2012	NEW HAMPSHIRE	W	64-61	30:38	8:46	6:43	7:29	7:40	
Sep 29, 2012	at Richmond	W	45-37	33:23	8:51	7:28	5:25	11:39	
Oct 13, 2012	VILLANOVA	L	14-38	20:04	4:30	5:23	4:48	5:23	
Oct 20, 2012	at Towson Univ.	W	31-20	30:18	9:01	2:50	7:02	11:25	
Oct 27, 2012	DELAWARE	W	31-26	30:29	7:26	9:03	5:25	8:35	
Nov 03, 2012	at Georgia State	W	53-27	32:06	8:21	8:03	6:15	9:27	
Nov 10, 2012	WILLIAM AND MARY	W	41-31	29:09	9:49	6:18	5:35	7:27	
Nov 17, 2012	at James Madison	W	38-28	27:34	4:38	7:26	8:11	7:19	
Dec 01, 2012	COASTAL CAROLINA	W	63-35	26:56	8:39	4:35	6:11	7:31	
	Old Dominion		Total	349:45	94:57	79:16	81:57	93:35	0:00
			Avg.	29:08	7:54	6:36	6:49	7:47	0:00
	Opponents		Total	360:52	85:03	100:44	98:03	77:02	0:00
			Avg.	30:04	7:05	8:23	8:10	6:25	0:00

# **TAKEAWAYS & TURNOVERS**

ODU TAKEAW	AYS				ODU TURNOV	ERS			
Opponent	Takeaway	Qtr.	YdLine	Result	Opponent	Takeaway	Qtr.	YdLine	Result
Duquesne	INT by Cowart	3rd	O26	Interception	Duquesne	INT by Richert	2nd	D31	Touchdown
Duquesne	INT by Hunter	4th	O50	Touchdown	Duquesne	INT by Kuntz	2nd	O49	Touchdown
Hampton	FR by Saylor	2nd	H32	Punt	Duquesne	INT by Gartland	3rd	022	Field Goal
Hampton	FR by Guinn-Bailey	2nd	O44	Touchdown	Campbell	FR by Lynch	2nd	O44	Touchdown
Hampton	INT by Darr	3rd	H19	Field Goal	Campbell	INT Řudisill	2nd	C00	Missed FG
Hampton	INT by Hunter	3rd	H20	Touchdown	UNH	FR by Anderson	1st	O25	Touchdown
Campbell	FR by Guinn-Bailey	3rd	C26	Touchdown	UNH	FR by Vailas	2nd	O27	Touchdown
UNH	FR by Wilkins	3rd	02	Touchdown	Richmond	INT by Pettus	1st	R04	Punt
UNH	INT by A. Simmons	4th	O45	End of Game	Richmond	INT by Howell	4th	022	Touchdown
Richmond	INT by Powell	1st	O48	Touchdown	Villanova	INT by Loper	1st	V40	Missed FG
Towson	FR by Johnson	1st	T22	Touchdown	Villanova	FR by Loper	3rd	O29	Touchdown
Towson	INT by Burnette	1st	O44	Missed FG	Towson	INT by Smith	4th	T00	Turnover on downs
Delaware	INT by D. Simmons	4th	O49	End of Game	Delaware	FR by Burley	1st	D25	Touchdown
Georgia State	FR by A. Johnson	1st	G34	Touchdown	Delaware	INT by Tunstall	2nd	O39	Field Goal
Georgia State	INT by D. Simmons	2nd	G29	Touchdown	Georgia State	INT by Skelton	2nd	G50	Missed FG
Georgia State	INT by Wilkins	2nd	G16	Field Goal	Georgia State	INT by Skelton	2nd	G15	Interception
Georgia State	FR by Saylor	3rd	O26	Touchdown	Georgia State	INT bý Gunn	3rd	O26	Fumble
William and Mary		2nd	W16	Touchdown	James Madison	INT by Jackson	3rd	O22	Touchdown
William and Mary		4th	O20	Touchdown	Coastal Carolina	FR by Johnson	3rd	O45	Touchdown
William and Mary		4th	O24	Punt		2			
Coastal Carolina	INT by Owens	1st	08	Touchdown					
Coastal Carolina	INT by Wilkins	2nd	C48	Touchdown					
Coastal Carolina	FR by Burnette	2nd	01	End of Half					

# Old Dominion Red-Zone Results (as of Dec 02, 2012) All games

Old Dominion Inside Opponent Red-Zone

				Times	Times	Total		Rush	Pass	FGs		Failed	to sco	re inside	RZ	
Date	Opponent		Score	In RZ	Scored	Pts	TDs	TDs	TDs	Made	FGA	Down	Int	Fumb	Half	Game
Sep 01, 2012	DUQUESNE	W	57-23	8	7	45	6	3	3	1	1	0	0	0	0	0
Sep 08, 2012	at Hampton	W	45-7	6	6	38	5	3	2	1	0	0	0	0	0	0
Sep 15, 2012	CAMPBELL	W	70-14	8	6	42	6	3	3	0	0	1	1	0	0	0
Sep 22, 2012	NEW HAMPSHIRE	W	64-61	9	8	50	6	3	3	2	0	1	0	0	0	0
Sep 29, 2012	at Richmond	W	45-37	7	6	38	5	3	2	1	0	0	0	0	1	0
Oct 13, 2012	VILLANOVA	L	14-38	2	1	7	1	0	1	0	0	1	0	0	0	0
Oct 20, 2012	at Towson Univ.	W	31-20	6	4	24	3	2	1	1	1	0	1	0	0	0
Oct 27, 2012	DELAWARE	W	31-26	4	4	24	3	3	0	1	0	0	0	0	0	0
Nov 03, 2012	at Georgia State	W	53-27	9	8	53	7	4	3	1	0	0	1	0	0	0
Nov 10, 2012	WILLIAM AND MARY	W	41-31	4	4	27	4	1	3	0	0	0	0	0	0	0
Nov 17, 2012	at James Madison	W	38-28	4	4	28	4	1	3	0	0	0	0	0	0	0
Dec 01, 2012	COASTAL CAROLINA	W	63-35	6	6	42	6	3	3	0	0	0	0	0	0	0
	Totals			73	64	418	56	29	27	8	2	3	3	0	1	0

64 of 73 (87.7%)

## **Opponents Inside Old Dominion Red-Zone**

				Times	Times	Total		Rush	Pass	FGs		Failed	to sco	re inside	RZ	
Date	Opponent		Score	In RZ	Scored	Pts	TDs	TDs	TDs	Made	FGA	Down	Int	Fumb	Half	Game
Sep 01, 2012	DUQUESNE	W	57-23	2	2	9	1	1	0	1	0	0	0	0	0	0
Sep 08, 2012	at Hampton	W	45-7	3	1	7	1	1	0	0	0	1	0	0	1	0
Sep 15, 2012	CAMPBELL	W	70-14	3	1	7	1	1	0	0	1	1	0	0	0	0
Sep 22, 2012	NEW HAMPSHIRE	W	64-61	6	5	26	3	1	2	2	0	0	0	1	0	0
Sep 29, 2012	at Richmond	W	45-37	4	3	20	3	2	1	0	0	1	0	0	0	0
Oct 13, 2012	VILLANOVA	L	14-38	4	3	17	2	2	0	1	1	0	0	0	0	0
Oct 20, 2012	at Towson Univ.	W	31-20	6	4	20	2	1	1	2	1	1	0	0	0	0
Oct 27, 2012	DELAWARE	W	31-26	6	5	26	3	0	3	2	0	1	0	0	0	0
Nov 03, 2012	at Georgia State	W	53-27	4	2	13	2	2	0	0	0	1	0	1	0	0
Nov 10, 2012	WILLIAM AND MARY	W	41-31	3	3	17	2	0	2	1	0	0	0	0	0	0
Nov 17, 2012	at James Madison	W	38-28	4	3	21	3	3	0	0	0	1	0	0	0	0
Dec 01, 2012	COASTAL CAROLINA	W	63-35	7	5	35	5	2	3	0	0	1	0	1	0	0
	Totals			52	37	218	28	16	12	9	3	8	0	3	1	0

37 of 52 (71.2%)

# **STARTING LINE-UPS**

OFFENS	E											
	Opponent	QB	HB	<u>WR</u>	WR	<u>WR</u>	WR	<u>LT</u>	<u> </u>	<u> </u>	<u>RG</u>	<u>RT</u>
Sept. 1 Sept. 8	Duquesne Hampton	Heinicke Heinicke	Harper Goodwyi	Pinkard Pinkard	Mayers Mayers	Roberts Roberts	Vaughan Vaughan	Lowney Lowney	Born Born	Mann Mann	Morrell Morrell	Duncar Duncar
Sept. 15	Campbell	Heinicke	Harper	Pinkard	Mayers	Roberts	Vaughan	Lowney	Born	Mann	Morrell	Duncar
Sept. 22	UNH	Heinicke	Goodwy		Mayers	Roberts	Vaughan	Lowney	Born	Mann	Morrell	Duncar
Sept. 29	Richmond	Heinicke	Harper	Pinkard	Mayers	Bailey	Vaughan	Lowneý	Born	Mann	Morrell	Duncar
	Villanova	Heinicke	Goodwyr		Mayers	Roberts	Vauğhan	Lowney	Born	Mann	Morrell	Duncar
Oct. 20 Oct. 27	Towson Delaware	Heinicke Heinicke	Harper [*] Lee	Bailey Bailey	Mayers Mayers	Roberts Roberts	Vauğhan Vaughan	Lowney Lowney	Born Born	Mann Mann	Morrell Morrell	Duncar Duncar
	Georgia State	Heinicke	Lee	Bailey	Mayers	Roberts	Vaughan	Lowney	Born	Mann	Morrell	Duncar
Nov. 10	William and Mary	Heinicke	Lee	Baileý	Mayers	Roberts	Vaughan	Lowney	Born	Mann	Morrell	Duncar
	James Madison	Heinicke	Lee	Bailey	Mayers	Roberts	Vauğhan	Lowney	Born	Mann	Morrell	Duncar
Dec. 1	Coastal Carolina	Heinicke	Lee	Bailey	Maýers	Roberts	Vauğhan	Lowneý	Born	Mann	Morrell	Duncar
DEFENS	E											
	Opponent	DE		<u>DT</u>	DE	WLB	MLB	<u>SLB</u>	CB	CB	FS	<u>SS</u>
Sept. 1	Duquesne	Arain	Burnette	Saylor	Smith Smith	Hunter	Wilkins	Darr	Cowart	Lewis	Simmons	Powell
Sept. 8 Sept. 15	Hampton Campbell	Arain Arain	Burnette S Burnette (	Saylor Suinn-Bailey	Smith	Hunter Hunter	Wilkins Wilkins	Darr Darr	Cowart Cowart	Lewis Lewis	Simmons Simmons	Powell Morant
Sept. 22	UNH	Arain	Burnette S	Saylor	Smith	Hunter	Wilkins	Darr	Cowart	Lewis	Simmons	Morant
Sept. 29	Richmond	Everett	Burnette (	Guinn-Bailey	Smith	Wilkins	Taylor	Darr	Cowart	Misher	Simmons	Powell
Oct. 13	Villanova	Everett	Burnette	Saylor	Johnson	Wilkins	Taylor	Darr	Cowart	Owens	Simmons	Powell
Oct. 20 Oct. 27	Towson Delaware	Saylor Saylor		Guínn-Bailey Guinn-Bailey		Wilkins Wilkins	Taylor Taylor	Darr Darr	Cowart Cowart	Owens Owens	Simmons Simmons	Powell Powell
	Georgia State	Saylor	Burnette (	Suinn-Bailey	Smith	Wilkins	Taylor	Darr	Cowart	Lewis	Simmons	Johnson
Nov. 10	William and Mary	Saylor Saylor	Burnette (	Suinn-Bailey	Smith	Wilkins	Taylor	Darr	Cowart	Lewis	Simmons	Powell
Nov. 17	James Madison	Saylor	Burnette (	Guinn-Baileý	Smith	Wilkins	Taylor	Darr	Cowart	Lewis	Johnson	Powell
Dec. 1	Coastal Carolina	Johnson	Burnette S	Saylor	Smith	Wilkins	Taýlor	Darr	Cowart	Lewis	Johnson	Powell

ODUSports.Com * Facebook.com/MonarchFootball * Twitter.com/ODUFootball * Youtube.com/ODUSports

Old Dominion Games Played (as of Dec 02, 2012) All games

#	PLAYER	GP-GS	DUQ	HAM	CAM	UNH	RICHMO	VU	TOWSON	DELAWA	GSU	W&M	JMU	COASTA
	Alex Arain	10/4	START	START	START	START	XXX	XXX			XXX	XXX	XXX	XXX
1	Brandon Bacchus	8/-	XXX	XXX	XXX				XXX		XXX	XXX	XXX	XXX
_	Jakwail Bailey	12/6	XXX	XXX	XXX	XXX	START	XXX	XXX	START	START	START	START	START
5	Nate Barnes	11/-	XXX	XXX	XXX	XXX		XXX	XXX	XXX	XXX	XXX	XXX	XXX
3	Kai Blanco	11/-	XXX	XXX	XXX	XXX		XXX	XXX	XXX	XXX	XXX	XXX	XXX
4	Jagger Blehm	1/-			XXX									
7	David Born	12/12	START	START	START	START	START	START	START	START	START	START	START	START
9	Jarod Brown	12/-	XXX	XXX	XXX	XXX	XXX	XXX	XXX	XXX	XXX	XXX	XXX	XXX
7	Dustin Burdick	1/-						 0TADT				XXX		
)	Chris Burnette	12/12	START	START	START	START	START	START	START	START	START	START	START	START
5	Troy Butler	4/-	XXX	XXX	XXX						XXX			
)	Brandon Carr	5/-	XXX	XXX	XXX	XXX					XXX			
	M. Castleberry	4/-	XXX	XXX	XXX								XXX	
	Tyler Clark	1/-			XXX									
	Michael Colbert	5/-	XXX	XXX	XXX				XXX		XXX			
	T.J. Cowart	12/12	START	START	START	START	START	START	START	START	START	START	START	START
	Fred Credle	12/-	XXX	XXX	XXX	XXX	XXX	XXX	XXX	XXX	XXX	XXX	XXX	XXX
	John Darr	12/12	START	START	START	START	START	START	START	START	START	START	START	START
	Phil Dickens	9/-		XXX	XXX	XXX	XXX		XXX	XXX	XXX	XXX		XXX
	Xavier Duckett	9/-	XXX		XXX	XXX	XXX	XXX	XXX	XXX	XXX		XXX	
	Robbie Duncan	12/12	START	START	START	START	START	START	START	START	START	START	START	START
	Aaron Evans	10/-		XXX	XXX	XXX		XXX	XXX	XXX	XXX	XXX	XXX	XXX
	Galen Evans	11/-	XXX	XXX	XXX	XXX	XXX	XXX	XXX	XXX	XXX	XXX	XXX	
	Andrew Everett	12/2	XXX	XXX	XXX	XXX	START	START	XXX	XXX	XXX	XXX	XXX	XXX
	James Faircloth	8/-	XXX	XXX	XXX					XXX	XXX	XXX	XXX	XXX
	Colby Goodwyn	10/3	START	XXX	XXX	START	XXX	START	XXX			XXX	XXX	XXX
	D. Guinn-Bailey	11/6	XXX	XXX	START	XXX	START	XXX	XXX	START	START	START	START	
	Angus Harper	9/6	START	START	START	XXX	START	XXX	START	START	XXX			
	Taylor Heinicke	12/12	START	START	START	START	START	START	START	START	START	START	START	START
	Rodney Hunter	8/4	START	START	START	START	XXX					XXX	XXX	XXX
	Alex Johnson	12/3	START	XXX	XXX	XXX	XXX	START	XXX	XXX	XXX	XXX	XXX	START
	Malique Johnson	10/3			XXX	XXX	XXX	XXX	XXX	XXX	START	XXX	START	START
	Akil Jones	4/-	XXX	XXX	XXX						XXX			
	Mike Justice	6/-	XXX	XXX	XXX	XXX					XXX	XXX		
	Tyree Lee	12/4	XXX	XXX	XXX	XXX	XXX	XXX	XXX	XXX	START	START	START	START
	Mike Lennox	12/-	XXX	XXX	XXX	XXX	XXX	XXX	XXX	XXX	XXX	XXX	XXX	XXX
	Erig Lewis	10/6	START	START	XXX	XXX		XXX		XXX	START	START	START	START
	Rick Lovato	12/-	XXX	XXX	XXX	XXX	XXX	XXX	XXX	XXX	XXX	XXX	XXX	XXX
	Chris Lovitt	2/-	XXX									XXX		
	Jack Lowney	12/12	START	START	START	START	START	START	START	START	START	START	START	START
	Rob Mahan	5/-	XXX	XXX	XXX	XXX					XXX			
	Josh Mann	12/12	START	START	START	START	START	START	START	START	START	START	START	START
	Nick Mayers	12/12	START	START	START	START	START	START	START	START	START	START	START	START
	B.J. McLaughlin	5/-	XXX	XXX	XXX						XXX			XXX
	Jonathan McLean	1/-				XXX								
	C. Mewbourne	9/-	XXX	XXX	XXX		XXX	XXX		XXX	XXX	XXX	XXX	
	Anderson Miller	10/-	XXX	XXX	XXX		XXX	XXX	XXX	XXX	XXX	XXX		XXX
4 1	Fellonte Misher Paul Morant		9/1 10/2	 XXX	XXX XXX	XXX START	XXX STAR		XX X	XXX XXX	XXX XXX	XXX XXX	XXX XXX	XXX XXX
	D.J. Morrell		0/10	START	START	START	STAR				START	START	START	STAF
				XXX		XXX	XXX			XXX	XXX	XXX		
	Nate Ong		10/-		XXX		777		XX X	~~~	~~~	~~~	XXX	XX
	Perry Owens		5/-	XXX	XXX	XXX							XXX	XX
	Reggie Owens		10/5	XXX	XXX	START	STAR	т х	XX ST	FART S	START	START	XXX	XX
	Zach Pascal		1/-										XXX	
					OT A DT	 CTADT	0740		 ADT 01					 VV
	Larry Pinkard		9/5	XXX	START	START	STAR			TART		XXX	XXX	XX
	Jonathan Plisco		10/-	XXX	XXX	XXX	XXX	К Х	XX X	XXX	XXX	XXX	XXX	XX
	Carvin Powell		10/7	START	START	XXX	XXX	( ST	ART ST	TART S	START	START	XXX	STAF
	Rashawn Proctor		1/-										XXX	
					OT A DT	 0TADT	0TAD		 XX 01		 • T A D T			
	Blair Roberts		10/9	START	START	START	STAR				START	START	START	
	Erik Saylor		9/8	START	START		STAR	т х	XX ST	fart s	START	START	START	STAF
	Rick Segers		1/-										XXX	
			7/1	XXX	XXX	XXX	 XXX	/ V	 XX S1	 FART	XXX			
	Andre Simmons													
	Devon Simmons		10/9	START	START	START	STAR				START	START	START	
	Preston Smith		10/8	XXX	START	START	STAR	T ST	ART 2	XXX S	START	START	START	STAF
	Kirk Spellman		10/-	XXX	XXX	XXX	XXX			XXX	XXX	XXX	XXX	XXX
	Caleb Taylor		10/6	XXX	XXX	XXX	XXX	ST/	ART ST	FART S	START	START	START	STAF
			2/-	XXX		XXX								
	Harvey Taylor		2/-			7000								
	Keenan Terry		1/-	XXX					XX Y	 XXX	 XXX	 XXX	 XXX	 XX
	Keenan Terry Marquel Thomas		1/- 10/-	XXX XXX	XXX	XXX	XXX			XXX	XXX	XXX	XXX	
7 2	Keenan Terry Marquel Thomas A. Thornton		1/- 10/- 2/-	XXX XXX	XXX XXX	XXX XXX	 XXX	(X	XX 2	XXX 	XXX 	XXX	XXX 	XX) 
	Keenan Terry Marquel Thomas	1	1/- 10/-	XXX XXX	XXX	XXX	XXX  STAR	K X	XX X  ART ST	XXX  TART S	XXX	XXX	XXX	XX STA

12 Craig Wilkins

10/10 START START START START START START START START START START

# Old Dominion Passing Game-by-Game (as of Dec 02, 2012) All games

#14 Taylor Heinicke	Comp	Att	Int	Pct	Yards	TD	Long	Sacked	Effic
Duquesne	41	63	3	65.1	492	4	75	2-21	142.11
Hampton	20	32	0	62.5	213	3	40	1-8	149.35
Campbell	21	29	1	72.4	486	7	84	1-6	285.94
New Hampshire	55	79	0	69.6	730	5	62	1-4	168.13
Richmond	32	42	2	76.2	360	2	46	2-10	154.38
Villanova	16	32	1	50.0	239	2	68	3-14	127.11
Towson Univ.	26	39	1	66.7	264	1	24	2-4	126.86
DELAWARE	36	45	1	80.0	375	0	38	4-45	145.56
Georgia State	28	42	3	66.7	351	3	62	4-26	146.15
William and Mary	28	43	0	65.1	291	4	39	2-13	152.66
James Madison	32	45	1	71.1	357	4	59	2-20	162.64
Coastal Carolina	32	44	0	72.7	497	6	73	1-7	212.61
TOTALS	367	535	13	68.6	4655	41	84	25-178	162.12
#11 Nato One	Comp	A ++	Test	Det	Varda	тр	lang	Sackad	Effic
#11 Nate Ong	Comp	Att	Int	Pct	Yards		Long	Sacked	Effic
Campbell	5	6	0	83.3	44	0	14	0-0	144.93
TOTALS	5	6	0	83.3	44	0	14	0-0	144.93
#5 Antonio Vaughan	Comp	Att	Int	Pct	Yards	TD	Long	Sacked	Effic
Towson Univ.	0	1	0	0.0	0	0	0	0-0	0.00

# Old Dominion Rushing/Receiving Game-by-Game (as of Dec 02, 2012) All games

0

1

0

TOTALS

RUSHING	No-Yds/TD	DUQ	HAM	CAM	UNH	RICHMO	VU	TOWSON	DELAWA	GSU	W&M	JMU	COASTA
Tyree Lee RB	154-840/8	9-113/2	9-18/1	3-11/0	7-22/0	11-70/1	6-28/0	14-58/0	21-128/1	25-126/2	28-166/1	7-11/0	14-89/0
Taylor Heinicke QB	118-422/10	11-38/0	11-55/0	8-41/1	11-61/1	14-42/1	9-32/0	10-71/2	119/3	9-13/0	11-43/0	610/0	7-45/2
Colby Goodwyn RB	56-292/6	9-49/0	12-40/1	6-59/1	4-10/1	7-46/1	5-39/0	2-9/0	DNP	DNP	11/0	2-6/1	8-35/1
Angus Harper RB	74-262/5	5-23/0	12-24/1	5-25/0	3-4/1	17-99/1	6-12/0	12-14/0	4-16/0	10-45/2	DNP	DNP	DNP
Harvey Taylor RB	18-104/1	7-27/1	DNP	9-76/0	DNP	DNP	DNP	DNP	DNP	DNP	DNP	DNP	2-1/0
Nate Ong QB	10-48/1	-	-	6-22/1	-	-	-	-	-	3-21/0	-	-	1-5/0
Jakwail Bailey WR	2-21/0	-	-	1-18/0	1-3/0	-	-	-	-	-	-	-	-
Nick Mayers WR	1-1/0	1-1/0	-	-	-	-	-	-	-	-	-	-	-
Antonio Vaughan WR	120/0	120/0	-	-	-	-	-	-	-	-	-	-	-
TEAM	1276/0	-	-	DNP	16/0	325/0	DNP	212/0	211/0	DNP	211/0	211/0	DNP

0.0

0

0

0

0-0

0.00

RECEIVING	No-Yds/TD	DUQ	HAM	CAM	UNH	RICHMO	VU	TOWSON	DELAWA	GSU	W&M	JMU	COASTA
Nick Mayers WR	69-1083/14	6-134/2	1-15/1	4-87/0	12-271/3	5-49/1	2-29/1	5-60/0	11-131/0	5-52/1	9-131/2	3-21/2	6-103/1
Larry Pinkard WR	48-747/7	6-76/0	4-63/1	2-68/1	5-44/0	6-96/0	1-4/0	DNP	5-75/0	6-92/1	4-34/0	3-41/1	6-154/3
Antonio Vaughan WR	54-739/6	6-76/1	-	2-47/1	12-143/1	4-67/0	5-103/0	1-11/1	5-42/0	3-32/0	3-29/1	10-123/1	3-66/0
Blair Roberts WR	53-680/7	8-104/0	5-53/1	4-69/3	6-82/0	2-25/0	2-23/0	4-40/0	6-52/0	3-73/0	3-23/1	6-82/0	4-54/2
Tyree Lee RB	32-346/1	1-11/0	4-37/0	4-78/1	1-19/0	2-26/0	1-8/0	3-25/0	1-3/0	1-8/0	4-44/0	7-56/0	3-31/0
Marquel Thomas WR	27-288/2	1-21/0	3-26/0	3-52/0	1-9/0	4-27/1	-	2-15/0	-	6-72/1	1-6/0	3-34/0	3-26/0
Jakwail Bailey WR	29-284/1	1-6/0	-	3-33/0	9-89/1	1-10/0	-	8-79/0	4-48/0	-	3-19/0	-	-
Angus Harper RB	22-227/2	3-10/1	-	3-92/1	4-28/0	5-43/0	-	2-19/0	4-24/0	1-11/0	DNP	DNP	DNP
Kirk Spellman WR	19-170/1	5-25/0	-	-	2-15/0	2-14/0	3-63/1	1-15/0	-	3-11/0	-	-	3-27/0
Colby Goodwyn RB	18-127/0	3-21/0	3-19/0	1-4/0	3-30/0	1-3/0	2-9/0	-	DNP	DNP	1-5/0	-	4-36/0
Chris Lovitt WR	1-8/0	1-8/0	DNP	DNP	DNP	DNP	DNP	DNP	DNP	DNP	-	DNP	DNP

## Old Dominion All-Purpose Yards Game-by-Game (as of Dec 02, 2012) All games

ALL-PURPOSE YARDS	Total	DUQ	HAM	CAM	UNH	RICHMO	VU	TOWSON	DELAWA	GSU	W&M	JMU	COAS
Antonio Vaughan	1211	86	-2	66	317	117	130	28	87	89	104	123	66
Tyree Lee	1186	124	55	89	41	96	36	83	131	134	210	67	120
Nick Mayers	1171	177	13	110	272	61	30	60	131	62	131	21	103
Colby Goodwyn	889	74	102	129	64	93	151	34	DNP	DNP	85	31	126
Larry Pinkard	747	76	63	68	44	96	4	DNP	75	92	34	41	154
Blair Roberts	680	104	53	69	82	25	23	40	52	73	23	82	54
Angus Harper	489	33	24	117	32	142	12	33	40	56	DNP	DNP	DNP
Taylor Heinicke	422	38	55	41	61	42	32	71	-9	13	43	-10	45
Jakwail Bailey	305	6	-	51	92	10	-	79	48	-	19	-	-
Marquel Thomas	288	21	26	52	9	27	-	15	-	72	6	34	26
Aaron Evans	236	DNP	-	-	-	DNP	-	-	49	27	21	102	37
Kirk Spellman	170	25	-	-	15	14	63	15	-	11	-	-	27
Harvey Taylor	104	27	DNP	76	DNP	DNP	DNP	DNP	DNP	DNP	DNP	DNP	1
Craig Wilkins	51	-	-	-	-	-	-	-	-	31	20	-	-
Nate Ong	48	-	-	22	-	-	-	-	-	21	-	-	5
Mike Lennox	12	-	-	-	-	-	-	4	-	-	-	8	-
John Darr	10	-	10	-	-	-	-	-	-	-	-	-	-
Chris Burnette	9	-	-	-	-	-	-	9	-	-	-	-	-
Chris Lovitt	8	8	DNP	DNP	DNP	DNP	DNP	DNP	DNP	DNP	-	DNP	DNP
Rodney Hunter	5	3	2	-	-	-	DNP	DNP	DNP	DNP	-	-	-
Andre Simmons	4	-	-	-	4	-	-	-	DNP	DNP	DNP	DNP	-
T.J. Cowart	3	3	-	-	-	-	-	-	-	-	-	-	-
TEAM	-76	-	-	-	-6	-25	-	-12	-11	-	-11	-11	-

# Old Dominion Fumbles Game-by-Game (as of Dec 02, 2012) All games

FUMBLES	No-Lost	DUQ	HAM	CAM	UNH	RICHMO	VU	TOWSON	N DELAWA	GSU	W&M	JMU	COASTA
Nick Mayers WR	3-2	-	-	-	2-1	-	-	-	1-1	-	-	-	-
Colby Goodwyn RB	3-2	-	-	-	2-1	-	1-1	-	DNP	DNP	-	-	-
Tyree Lee RB	2-1	-	-	-	-	-	-	-	-	-	-	-	2-1
Taylor Heinicke QB	2-1	-	-	1-1	-	-	-	-	-	-	1-0	-	-
Angus Harper RB	1-0	-	-	-	-	-	-	1-0	-	-	DNP	DNP	DNP
Aaron Evans	1-0	DNP	-	-	-	DNP	-	-	1-0	-	-	-	-
FUMBLES FORCED	Number	DUQ	HAM	CAM	UNH	RICHMO	VU	TOWSON	DELAWA	GSU	W&M	JMU	COASTA
Chris Burnette	3	-	2	-	-	-	-	-	-	-	-	-	1
Alex Johnson	1	-	-	-	-	-	-	-	-	1	-	-	-
Malique Johnson	1	DNP	DNP	-	-	1	-	-	-	-	-	-	-
Fred Credle	1	-	-	-	-	-	-	1	-	-	-	-	-
Craig Wilkins	1	-	1	-	-	-	-	-	-	-	-	-	-
Alex Arain	1	-	-	-	-	1	-	DNP	DNP	-	-	-	-
Andrew Everett	1	1	-	-	-	-	-	-	-	-	-	-	-
FUMBLES RECOVERED	Number	DUQ	НАМ	CAM	UNH	RICHMO	VU	TOWSON	DELAWA	GSU	W&M	JMU	COASTA
Erik Saylor	2	-	1	DNP	-	-	-	-	-	1	-	-	-
D. Guinn-Bailey	2	-	1	1	-	-	-	-	-	-	-	-	DNP
Craig Wilkins	1	-	-	-	1	-	-	-	-	-	-	-	-
Chris Burnette	1	-	-	-	-	-	-	-	-	-	-	-	1
Alex Johnson	1	-	-	-	-	-	-	-	-	1	-	-	-
Malique Johnson	1	DNP	DNP	-	-	-	-	1	-	-	-	-	-

#         Defensive Leaders         gp         ua         a         tot//yd         in-yds         in-yds					Т	ackles		Sacks	Pass d	efense		Fumbles		blkd	
12       Carele Wikkins       12       3       47       62       13.0-62       6.5-46       3-51       2       5       1       0       1          96       Caleb Txis Burnette       12       23       37       12.5-42       3.0-25       1.0       2       3       1                                                                                    <	#	<b>Defensive Leaders</b>	gp	ua	а	tot	tfl/yds	no-yds	int-yds l	brup c	bh	rcv-yds	ff	kick	saf
90       Chris Burmette       12       23       37       68       10.0-23       2.0-9       1-10       2       3       .       .         46       John Darr       12       31       37       68       10.0-25       2.0-9       1-10       2       3       .       .       .       .       .       .       .       .       .       .       .       .       .       .       .       .       .       .       .       .       .       .       .       .       .       .       .       .       .       .       .       .       .       .       .       .       .       .       .       .       .       .       .       .       .       .       .       .       .       .       .       .       .       .       .       .       .       .       .       .       .       .       .       .       .       .       .       .       .       .       .       .       .       .       .       .       .       .       .       .       .       .       .       .       .       .       .       .       .       .       .	12	Craig Wilkins		35	47	82		6.5-46				1-0	1		<u> </u>
46 John Darr       12       31       37       68       10.0-25       2.0-9       1-10       2       3          54 D. Guinn-Bailey       11       17       33       50       6.0-23       2.5-17        4       2.0           55 Fik Saylor       11       16       31       47       6.0-36       3.5-30        1       3       2.0        1         57 Carvin Powell       12       29       17       46       2.5        1-0       3            21 Paul Morant       12       25       14       39       1.5-3        1-3       3       1            23 Regio Wors       12       25       6       32       5.0-38       30.35        1       3	96	Caleb Taylor	12	36	37	73	12.5-42	3.0-25		1	7				
54 D. Guinn-Bailey       11       17       33       50       6.0-23       2.5-17         4       2-0           10 Devon Simmons       10       25       24       49       10.68       1.0-8       2-0       4           27 Carvin Powell       12       29       17       46       2.5-5        1-0       3                                                                           <	90	Chris Burnette	12	23	47	70	7.0-33	4.0-29	1-9		5	1-0	3	1	
54 D. Guinn-Bailey         11         17         33         50         6.0-23         2.5:17          4         2-0             10 Devon Simmons         10         25         24         49         10.08         1.0.8         2.0         4	46	John Darr	12	31	37	68	10.0-25	2.0-9	1-10	2	3				
10       Devon Simmons       10       25       24       49       1.0-8       1.0-8       2-0       4       .       .       .         55       Erik Saylor       11       16       31       47       6.0-36       3.5-30       .       1       3       2-0       .       1         27       Carvin Powell       12       29       17       46       2.5-5       .       1-0       3       .       .       .       .       .       .       .       .       .       .       .       .       .       .       .       .       .       .       .       .       .       .       .       .       .       .       .       .       .       .       .       .       .       .       .       .       .       .       .       .       .       .       .       .       .       .       .       .       .       .       .       .       .       .       .       .       .       .       .       .       .       .       .       .       .       .       .       .       .       .       .       .       .       .       .	54	D. Guinn-Bailey	11	17	33	50	6.0-23	2.5-17			4	2-0			
27 Carvin Powell       12       29       17       46       2.5-5       1-0       3       .       .       .       .         21 Paul Morant       12       18       24       42       1.0-2       .       .       .       .       .       .       .       .       .       .       .       .       .       .       .       .       .       .       .       .       .       .       .       .       .       .       .       .       .       .       .       .       .       .       .       .       .       .       .       .       .       .       .       .       .       .       .       .       .       .       .       .       .       .       .       .       .       .       .       .       .       .       .       .       .       .       .       .       .       .       .       .       .       .       .       .       .       .       .       .       .       .       .       .       .       .       .       .       .       .       .       .       .       .       .       .       .	10		10	25	24	49	1.0-8	1.0-8	2-0	4					
27 Carvin Powell       12       29       17       46       2.5-5       1-0       3       .       .       .       .         21 Paul Morant       12       18       24       42       1.0-2       3       .       .       .       .       .       .       .       .       .       .       .       .       .       .       .       .       .       .       .       .       .       .       .       .       .       .       .       .       .       .       .       .       .       .       .       .       .       .       .       .       .       .       .       .       .       .       .       .       .       .       .       .       .       .       .       .       .       .       .       .       .       .       .       .       .       .       .       .       .       .       .       .       .       .       .       .       .       .       .       .       .       .       .       .       .       .       .       .       .       .       .       .       .       .       .       .	55	Erik Saylor	11	16	31	47	6.0-36	3.5-30		1	3	2-0		1	
48       Preston Smith       12       14       26       40       4.0-12       3.0-11		-	12	29	17	46			1-0	3					
48       Preston Smith       12       14       26       40       4.0-12       3.0-11	21	Paul Morant	12	18	24	42	1.0-2		1-0	3					
22 T.J. Cowart       12       25       14       39       1.5-3       .       1-3       3       1       .       .       .         98       Alex Johnson       12       25       6       31       3.0-35       .       1       1       .       .       .       .       .       .       .       .       .       .       .       .       .       .       .       .       .       .       .       .       .       .       .       .       .       .       .       .       .       .       .       .       .       .       .       .       .       .       .       .       .       .       .       .       .       .       .       .       .       .       .       .       .       .       .       .       .       .       .       .       .       .       .       .       .       .       .       .       .       .       .       .       .       .       .       .       .       .       .       .       .       .       .       .       .       .       .       .       .       .       .       . <t< td=""><td></td><td></td><td></td><td></td><td></td><td></td><td></td><td>3.0-11</td><td></td><td></td><td>4</td><td></td><td></td><td></td><td></td></t<>								3.0-11			4				
98       Alex Johnson       12       8       24       32       50-38       3.0-35       .       1       3       1-0       1       .       .       .       .       .       .       .       .       .       .       .       .       .       .       .       .       .       .       .       .       .       .       .       .       .       .       .       .       .       .       .       .       .       .       .       .       .       .       .       .       .       .       .       .       .       .       .       .       .       .       .       .       .       .       .       .       .       .       .       .       .       .       .       .       .       .       .       .       .       .       .       .       .       .       .       .       .       .       .       .       .       .       .       .       .       .       .       .       .       .       .       .       .       .       .       .       .       .       .       .       .       .       .       .	22	T.J. Cowart		25			1.5-3		1-3	3	1				
23 Reggie Owens       12       25       6       31       3.0-17       2.0-14       1-0       1       .       .       .       .         25 Andre Simmons       8       11       16       27       .       .       1-4       .       1       .       .       .       .       .       .       .       .       .       .       .       .       .       .       .       .       .       .       .       .       .       .       .       .       .       .       .       .       .       .       .       .       .       .       .       .       .       .       .       .       .       .       .       .       .       .       .       .       .       .       .       .       .       .       .       .       .       .       .       .       .       .       .       .       .       .       .       .       .       .       .       .       .       .       .       .       .       .       .       .       .       .       .       .       .       .       .       .       .       .       .       .	98	Alex Johnson			24			3.0-35		1	3	1-0	1		
25       Andre Simmons       8       11       16       9       25       2.5-13       .       1-0       1       .       .       .       .         26       Eriq Lewis       10       14       9       25       2.5-13       .       .       .       .       .       .       .       .       .       .       .       .       .       .       .       .       .       .       .       .       .       .       .       .       .       .       .       .       .       .       .       .       .       .       .       .       .       .       .       .       .       .       .       .       .       .       .       .       .       .       .       .       .       .       .       .       .       .       .       .       .       .       .       .       .       .       .       .       .       .       .       .       .       .       .       .       .       .       .       .       .       .       .       .       .       .       .       .       .       .       .       .       .									1-0	1					
26       Eriq Lewis       10       16       9       25       2.5-13        1-0       1           38       Mailque Johnson       10       14       10       24         2        3       3        1           91       Andrew Everett       12       6       12       18       2.0-21       2.0-21        1       1											1				
38 Malique Johnson       10       14       10       24       .       1.       2.       1.0       1       1          6 Alex Arain       10       11       12       23       7.0-34       3.5-22        1       1           59 Galen Evans       11       6       10       16       3.0-17       2.0-21        1                                                                             <				16	9	25	2.5-13		1-0	1					
6 Alex Arain       10       11       12       23       7.0-34       3.5-22       .       3       3       .       1       .       .       .       .       .       .       1       .       .       .       .       .       .       .       .       .       .       .       .       .       .       .       .       .       .       .       .       .       .       .       .       .       .       .       .       .       .       .       .       .       .       .       .       .       .       .       .       .       .       .       .       .       .       .       .       .       .       .       .       .       .       .       .       .       .       .       .       .       .       .       .       .       .       .       .       .       .       .       .       .       .       .       .       .       .       .       .       .       .       .       .       .       .       .       .       .       .       .       .       .       .       .       .       .       .       .												1-0	1		
91       Andrew Everett       12       6       12       18       2.0-21       .       1       1       .       1       .       .       .       .       .       1       .       .       .       .       .       .       .       .       .       .       .       .       .       .       .       .       .       .       .       .       .       .       .       .       .       .       .       .       .       .       .       .       .       .       .       .       .       .       .       .       .       .       .       .       .       .       .       .       .       .       .       .       .       .       .       .       .       .       .       .       .       .       .       .       .       .       .       .       .       .       .       .       .       .       .       .       .       .       .       .       .       .       .       .       .       .       .       .       .       .       .       .       .       .       .       .       .       .       .       . <td></td> <td></td> <td></td> <td></td> <td></td> <td></td> <td>7.0-34</td> <td>3.5-22</td> <td></td> <td></td> <td>3</td> <td>_ 0</td> <td>_</td> <td></td> <td></td>							7.0-34	3.5-22			3	_ 0	_		
59 Galen Evans       11       6       10       16       3.0-17       2.0-16       .       .       1       .       .       .       .       .       .       .       .       .       .       .       .       .       .       .       .       .       .       .       .       .       .       .       .       .       .       .       .       .       .       .       .       .       .       .       .       .       .       .       .       .       .       .       .       .       .       .       .       .       .       .       .       .       .       .       .       .       .       .       .       .       .       .       .       .       .       .       .       .       .       .       .       .       .       .       .       .       .       .       .       .       .       .       .       .       .       .       .       .       .       .       .       .       .       .       .       .       .       .       .       .       .       .       .       .       .       .															
44 Rodney Hunter       8       7       8       15       .       2-5       .       .       .       .       .       .       .       .       .       .       .       .       .       .       .       .       .       .       .       .       .       .       .       .       .       .       .       .       .       .       .       .       .       .       .       .       .       .       .       .       .       .       .       .       .       .       .       .       .       .       .       .       .       .       .       .       .       .       .       .       .       .       .       .       .       .       .       .       .       .       .       .       .       .       .       .       .       .       .       .       .       .       .       .       .       .       .       .       .       .       .       .       .       .       .       .       .       .       .       .       .       .       .       .       .       .       .       .       .       .       .										-			-		
24 Fellonte Misher       11       8       6       14       .							510 17	210 10	2-5	•	-			•	
16       Fred Credle       12       5       8       13       2.5-12       .       .       .       .       1       1       .       .       .       .       .       .       .       .       .       .       .       .       .       .       .       .       .       .       .       .       .       .       .       .       .       .       .       .       .       .       .       .       .       .       .       .       .       .       .       .       .       .       .       .       .       .       .       .       .       .       .       .       .       .       .       .       .       .       .       .       .       .       .       .       .       .       .       .       .       .       .       .       .       .       .       .       .       .       .       .       .       .       .       .       .       .       .       .       .       .       .       .       .       .       .       .       .       .       .       .       .       .       .       .       .		-							23	3		•		•	
83 Kai Blanco       11       2       7       9       0.5-0       .       .       .       .       .       .       .       .       .       .       .       .       .       .       .       .       .       .       .       .       .       .       .       .       .       .       .       .       .       .       .       .       .       .       .       .       .       .       .       .       .       .       .       .       .       .       .       .       .       .       .       .       .       .       .       .       .       .       .       .       .       .       .       .       .       .       .       .       .       .       .       .       .       .       .       .       .       .       .       .       .       .       .       .       .       .       .       .       .       .       .       .       .       .       .       .       .       .       .       .       .       .       .       .       .       .       .       .       .       .       .       .							2 5-12		•	5		•	1	•	
15 Aaron Evans       10       7       2       9       .       .       3       1       .       .       .         45 Rob Mahan       5       3       4       7       1.0-1       .       .       .       .       .       .       .       .       .       .       .       .       .       .       .       .       .       .       .       .       .       .       .       .       .       .       .       .       .       .       .       .       .       .       .       .       .       .       .       .       .       .       .       .       .       .       .       .       .       .       .       .       .       .       .       .       .       .       .       .       .       .       .       .       .       .       .       .       .       .       .       .       .       .       .       .       .       .       .       .       .       .       .       .       .       .       .       .       .       .       .       .       .       .       .       .       .       .					-				•	•	•	•	-	•	•
45 Rob Mahan       5       3       4       7       1.0-1       .       .       .       .       .       .       .       .       .       .       .       .       .       .       .       .       .       .       .       .       .       .       .       .       .       .       .       .       .       .       .       .       .       .       .       .       .       .       .       .       .       .       .       .       .       .       .       .       .       .       .       .       .       .       .       .       .       .       .       .       .       .       .       .       .       .       .       .       .       .       .       .       .       .       .       .       .       .       .       .       .       .       .       .       .       .       .       .       .       .       .       .       .       .       .       .       .       .       .       .       .       .       .       .       .       .       .       .       .       .       .       .							0.5-0	•	•	3	1	•	•	•	
52 Xavier Duckett       9       2       5       7       .       .       .       .       .       .       .       .       .       .       .       .       .       .       .       .       .       .       .       .       .       .       .       .       .       .       .       .       .       .       .       .       .       .       .       .       .       .       .       .       .       .       .       .       .       .       .       .       .       .       .       .       .       .       .       .       .       .       .       .       .       .       .       .       .       .       .       .       .       .       .       .       .       .       .       .       .       .       .       .       .       .       .       .       .       .       .       .       .       .       .       .       .       .       .       .       .       .       .       .       .       .       .       .       .       .       .       .       .       .       .       .       .							101	•	•	J	1	•	•	•	•
51 Michael Colbert       5       2       3       5       .       .       .       .       .       .       .       .       .       .       .       .       .       .       .       .       .       .       .       .       .       .       .       .       .       .       .       .       .       .       .       .       .       .       .       .       .       .       .       .       .       .       .       .       .       .       .       .       .       .       .       .       .       .       .       .       .       .       .       .       .       .       .       .       .       .       .       .       .       .       .       .       .       .       .       .       .       .       .       .       .       .       .       .       .       .       .       .       .       .       .       .       .       .       .       .       .       .       .       .       .       .       .       .       .       .       .       .       .       .       .       .       .							1.0-1	•	•	•		•	•	•	
56 James Faircloth       8       2       3       5       .       .       .       .       .       .       .       .       .       .       .       .       .       .       .       .       .       .       .       .       .       .       .       .       .       .       .       .       .       .       .       .       .       .       .       .       .       .       .       .       .       .       .       .       .       .       .       .       .       .       .       .       .       .       .       .       .       .       .       .       .       .       .       .       .       .       .       .       .       .       .       .       .       .       .       .       .       .       .       .       .       .       .       .       .       .       .       .       .       .       .       .       .       .       .       .       .       .       .       .       .       .       .       .       .       .       .       .       .       .       .       .       .							•		•	•	•	•	•	•	•
29 Phil Dickens       9       2       3       5       .       .       .       .       .       .       .       .       .       .       .       .       .       .       .       .       .       .       .       .       .       .       .       .       .       .       .       .       .       .       .       .       .       .       .       .       .       .       .       .       .       .       .       .       .       .       .       .       .       .       .       .       .       .       .       .       .       .       .       .       .       .       .       .       .       .       .       .       .       .       .       .       .       .       .       .       .       .       .       .       .       .       .       .       .       .       .       .       .       .       .       .       .       .       .       .       .       .       .       .       .       .       .       .       .       .       .       .       .       .       .       .       .							•		•	•	•	•	•	•	
95 Nate Barnes       11       4       5       1.5-3       .       .       1       .       .       .         93 Anderson Miller       10       2       3       5       .       .       .       .       .       .       .       .       .       .       .       .       .       .       .       .       .       .       .       .       .       .       .       .       .       .       .       .       .       .       .       .       .       .       .       .       .       .       .       .       .       .       .       .       .       .       .       .       .       .       .       .       .       .       .       .       .       .       .       .       .       .       .       .       .       .       .       .       .       .       .       .       .       .       .       .       .       .       .       .       .       .       .       .       .       .       .       .       .       .       .       .       .       .       .       .       .       .       .       . <td></td> <td></td> <td></td> <td></td> <td></td> <td></td> <td>•</td> <td></td> <td>•</td> <td>•</td> <td>•</td> <td>•</td> <td>•</td> <td>•</td> <td>•</td>							•		•	•	•	•	•	•	•
93 Anderson Miller       10       2       3       5       .       .       .       .       .       .       .       .       .       .       .       .       .       .       .       .       .       .       .       .       .       .       .       .       .       .       .       .       .       .       .       .       .       .       .       .       .       .       .       .       .       .       .       .       .       .       .       .       .       .       .       .       .       .       .       .       .       .       .       .       .       .       .       .       .       .       .       .       .       .       .       .       .       .       .       .       .       .       .       .       .       .       .       .       .       .       .       .       .       .       .       .       .       .       .       .       .       .       .       .       .       .       .       .       .       .       .       .       .       .       .       .       .							1 5 2		•	•		·	•	•	•
41       Brandon Bacchus       8       3       .       3       .       .       .       .       .       .       .       .       .       .       .       .       .       .       .       .       .       .       .       .       .       .       .       .       .       .       .       .       .       .       .       .       .       .       .       .       .       .       .       .       .       .       .       .       .       .       .       .       .       .       .       .       .       .       .       .       .       .       .       .       .       .       .       .       .       .       .       .       .       .       .       .       .       .       .       .       .       .       .       .       .       .       .       .       .       .       .       .       .       .       .       .       .       .       .       .       .       .       .       .       .       .       .       .       .       .       .       .       .       .       .       .							1.5-5		•	•	T	•	•	•	•
9       Larry Pinkard       11       2       .       2       .       .       .       .       .       .       .       .       .       .       .       .       .       .       .       .       .       .       .       .       .       .       .       .       .       .       .       .       .       .       .       .       .       .       .       .       .       .       .       .       .       .       .       .       .       .       .       .       .       .       .       .       .       .       .       .       .       .       .       .       .       .       .       .       .       .       .       .       .       .       .       .       .       .       .       .       .       .       .       .       .       .       .       .       .       .       .       .       .       .       .       .       .       .       .       .       .       .       .       .       .       .       .       .       .       .       .       .       .       .       .       .					3				•	•	•	·	•	•	•
94 Jagger Blehm       1       1       1       2       1.0-1       .       .       .       .       .       .       .       .       .       .       .       .       .       .       .       .       .       .       .       .       .       .       .       .       .       .       .       .       .       .       .       .       .       .       .       .       .       .       .       .       .       .       .       .       .       .       .       .       .       .       .       .       .       .       .       .       .       .       .       .       .       .       .       .       .       .       .       .       .       .       .       .       .       .       .       .       .       .       .       .       .       .       .       .       .       .       .       .       .       .       .       .       .       .       .       .       .       .       .       .       .       .       .       .       .       .       .       .       .       .       .       .					•		•		•	•	•	•	•	•	•
49 Rick Lovato       12       2       .       2       .       .       .       .       .       .       .       .       .       .       .       .       .       .       .       .       .       .       .       .       .       .       .       .       .       .       .       .       .       .       .       .       .       .       .       .       .       .       .       .       .       .       .       .       .       .       .       .       .       .       .       .       .       .       .       .       .       .       .       .       .       .       .       .       .       .       .       .       .       .       .       .       .       .       .       .       .       .       .       .       .       .       .       .       .       .       .       .       .       .       .       .       .       .       .       .       .       .       .       .       .       .       .       .       .       .       .       .       .       .       .       .       .		-					101		•	•	•	•	•	•	•
7       Nick Mayers       12       1       1       2       .       .       .       .       .       .       .       .       .       .       .       .       .       .       .       .       .       .       .       .       .       .       .       .       .       .       .       .       .       .       .       .       .       .       .       .       .       .       .       .       .       .       .       .       .       .       .       .       .       .       .       .       .       .       .       .       .       .       .       .       .       .       .       .       .       .       .       .       .       .       .       .       .       .       .       .       .       .       .       .       .       .       .       .       .       .       .       .       .       .       .       .       .       .       .       .       .       .       .       .       .       .       .       .       .       .       .       .       .       .       .       . <t< td=""><td>-</td><td></td><td></td><td></td><td>T</td><td></td><td>1.0-1</td><td></td><td>•</td><td>•</td><td>•</td><td>•</td><td>•</td><td>•</td><td></td></t<>	-				T		1.0-1		•	•	•	•	•	•	
86 Mike Lennox       12       1       .       1       .       .       .       .       .       .       .       .       .       .       .       .       .       .       .       .       .       .       .       .       .       .       .       .       .       .       .       .       .       .       .       .       .       .       .       .       .       .       .       .       .       .       .       .       .       .       .       .       .       .       .       .       .       .       .       .       .       .       .       .       .       .       .       .       .       .       .       .       .       .       .       .       .       .       .       .       .       .       .       .       .       .       .       .       .       .       .       .       .       .       .       .       .       .       .       .       .       .       .       .       .       .       .       .       .       .       .       .       .       .       .       .       .									•	•	•	•	•	•	•
58 Jonathan McLean       1       1       0.5-1       .       .       .       .       .       .       .       .       .       .       .       .       .       .       .       .       .       .       .       .       .       .       .       .       .       .       .       .       .       .       .       .       .       .       .       .       .       .       .       .       .       .       .       .       .       .       .       .       .       .       .       .       .       .       .       .       .       .       .       .       .       .       .       .       .       .       .       .       .       .       .       .       .       .       .       .       .       .       .       .       .       .       .       .       .       .       .       .       .       .       .       .       .       .       .       .       .       .       .       .       .       .       .       .       .       .       .       .       .       .       .       .       .       . <td></td> <td></td> <td></td> <td>_</td> <td>1</td> <td></td> <td>•</td> <td></td> <td>•</td> <td>•</td> <td>•</td> <td>•</td> <td>•</td> <td>•</td> <td></td>				_	1		•		•	•	•	•	•	•	
2       Kirk Spellman       12       .       1       1       .       .       .       .       .       .       .       .       .       .       .       .       .       .       .       .       .       .       .       .       .       .       .       .       .       .       .       .       .       .       .       .       .       .       .       .       .       .       .       .       .       .       .       .       .       .       .       .       .       .       .       .       .       .       .       .       .       .       .       .       .       .       .       .       .       .       .       .       .       .       .       .       .       .       .       .       .       .       .       .       .       .       .       .       .       .       .       .       .       .       .       .       .       .       .       .       .       .       .       .       .       .       .       .       .       .       .       .       .       .       .       .				T					•	•	•	•	•	•	•
14 Taylor Heinicke       12       1       .       1       .       .       .       .       .       .       .       .       .       .       .       .       .       .       .       .       .       .       .       .       .       .       .       .       .       .       .       .       .       .       .       .       .       .       .       .       .       .       .       .       .       .       .       .       .       .       .       .       .       .       .       .       .       .       .       .       .       .       .       .       .       .       .       .       .       .       .       .       .       .       .       .       .       .       .       .       .       .       .       .       .       .       .       .       .       .       .       .       .       .       .       .       .       .       .       .       .       .       .       .       .       .       .       .       .       .       .       .       .       .       .       .       .				•			0.5-1		•	•	•	•	•	•	
42 Keenan Terry       1       .       1       1       .       .       .       .       .       .       .       .       .       .       .       .       .       .       .       .       .       .       .       .       .       .       .       .       .       .       .       .       .       .       .       .       .       .       .       .       .       .       .       .       .       .       .       .       .       .       .       .       .       .       .       .       .       .       .       .       .       .       .       .       .       .       .       .       .       .       .       .       .       .       .       .       .       .       .       .       .       .       .       .       .       .       .       .       .       .       .       .       .       .       .       .       .       .       .       .       .       .       .       .       .       .       .       .       .       .       .       .       .       .       .       .       .		-			1				•	•	•	•	•	•	•
8       Blair Roberts       12       1       1       .       .       .       .       .       .       .       .       .       .       .       .       .       .       .       .       .       .       .       .       .       .       .       .       .       .       .       .       .       .       .       .       .       .       .       .       .       .       .       .       .       .       .       .       .       .       .       .       .       .       .       .       .       .       .       .       .       .       .       .       .       .       .       .       .       .       .       .       .       .       .       .       .       .       .       .       .       .       .       .       .       .       .       .       .       .       .       .       .       .       .       .       .       .       .       .       .       .       .       .       .       .       .       .       .       .       .       .       .       .       .       .       .				T	•		•		•	•	•	•	•	•	
40       B.J. McLaughlin       5       .       1       1       .       .       .       .       .       .       .       .       .       .       .       .       .       .       .       .       .       .       .       .       .       .       .       .       .       .       .       .       .       .       .       .       .       .       .       .       .       .       .       .       .       .       .       .       .       .       .       .       .       .       .       .       .       .       .       .       .       .       .       .       .       .       .       .       .       .       .       .       .       .       .       .       .       .       .       .       .       .       .       .       .       .       .       .       .       .       .       .       .       .       .       .       .       .       .       .       .       .       .       .       .       .       .       .       .       .       .       .       .       .       .       .				•	1				•	•	•	•	•	•	•
1       Jakwail Bailey       12       .       1       1       .       .       .       .       .       .       .       .       .       .       .       .       .       .       .       .       .       .       .       .       .       .       .       .       .       .       .       .       .       .       .       .       .       .       .       .       .       .       .       .       .       .       .       .       .       .       .       .       .       .       .       .       .       .       .       .       .       .       .       .       .       .       .       .       .       .       .       .       .       .       .       .       .       .       .       .       .       .       .       .       .       .       .       .       .       .       .       .       .       .       .       .       .       .       .       .       .       .       .       .       .       .       .       .       .       .       .       .       .       .       .       .	-			1	•				•	•	•	•	•	•	
32 Angus Harper       9       1       .       1       .       .       .       .       .       .       .       .       .       .       .       .       .       .       .       .       .       .       .       .       .       .       .       .       .       .       .       .       .       .       .       .       .       .       .       .       .       .       .       .       .       .       .       .       .       .       .       .       .       .       .       .       .       .       .       .       .       .       .       .       .       .       .       .       .       .       .       .       .       .       .       .       .       .       .       .       .       .       .       .       .       .       .       .       .       .       .       .       .       .       .       .       .       .       .       .       .       .       .       .       .       .       .       .       .       .       .       .       .       .       .       .       .		_		•						•	•		•	•	•
39 Jarod Brown       12       1       1       .       .       .       .       .       .       .       .       .       .       .       .       .       .       .       .       .       .       .       .       .       .       .       .       .       .       .       .       .       .       .       .       .       .       .       .       .       .       .       .       .       .       .       .       .       .       .       .       .       .       .       .       .       .       .       .       .       .       .       .       .       .       .       .       .       .       .       .       .       .       .       .       .       .       .       .       .       .       .       .       .       .       .       .       .       .       .       .       .       .       .       .       .       .       .       .       .       .       .       .       .       .       .       .       .       .       .       .       .       .       .       .       .       .				•	1					•	•		•	•	
88 M. Castleberry       4       1       .       1       .       .       .       .       .       .       .       .       .       .       .       .       .       .       .       .       .       .       .       .       .       .       .       .       .       .       .       .       .       .       .       .       .       .       .       .       .       .       .       .       .       .       .       .       .       .       .       .       .       .       .       .       .       .       .       .       .       .       .       .       .       .       .       .       .       .       .       .       .       .       .       .       .       .       .       .       .       .       .       .       .       .       .       .       .       .       .       .       .       .       .       .       .       .       .       .       .       .       .       .       .       .       .       .       .       .       .       .       .       .       .       .       .									•				•		•
33 Tyree Lee       12       1       1       .       .       .       .       .       .       .       .       .       .       .       .       .       .       .       .       .       .       .       .       .       .       .       .       .       .       .       .       .       .       .       .       .       .       .       .       .       .       .       .       .       .       .       .       .       .       .       .       .       .       .       .       .       .       .       .       .       .       .       .       .       .       .       .       .       .       .       .       .       .       .       .       .       .       .       .       .       .       .       .       .       .       .       .       .       .       .       .       .       .       .       .       .       .       .       .       .       .       .       .       .       .       .       .       .       .       .       .       .       .       .       .       .       .       <				_	•					•	•		•	•	
TM TEAM       8       .       .       .       .       .       .       .       .       .       .       .       .       .       .       .       .       .       .       .       .       .       .       .       .       .       .       .       .       .       .       .       .       .       .       .       .       .       .       .       .       .       .       .       .       .       .       .       .       .       .       .       .       .       .       .       .       .       .       .       .       .       .       .       .       .       .       .       .       .       .       .       .       .       .       .       .       .       .       .       .       .       .       .       .       .       .       .       .       .       .       .       .       .       .       .       .       .       .       .       .       .       .       .       .       .       .       .       .       .       .       .       .       .       .       .       .       . </td <td></td> <td>•</td> <td></td> <td>•</td>													•		•
19 Akil Jones       4       .       .       .       .       1       .       .       .       .       .       .       .       .       .       .       .       .       .       .       .       .       .       .       .       .       .       .       .       .       .       .       .       .       .       .       .       .       .       .       .       .       .       .       .       .       .       .       .       .       .       .       .       .       .       .       .       .       .       .       .       .       .       .       .       .       .       .       .       .       .       .       .       .       .       .       .       .       .       .       .       .       .       .       .       .       .       .       .       .       .       .       .       .       .       .       .       .       .       .       .       .       .       .       .       .       .       .       .       .       .       .       .       .       .       .       .       <				1		1									
Total 12 425 499 924 94-409 38-283 15-82 35 38 8-0 9 2 1													•		1
Total       12       425       499       924       94-409       38-283       15-82       35       38       8-0       9       2       1         Opponents       12       481       548       1029       59-291       25-178       13-236       54       24       6-40       9       .       .	19														
Opponents 12 481 548 1029 59-291 25-178 13-236 54 24 6-40 9													9	2	1
		Opponents	12	481	548	1029	59-291	25-178	13-236	54	24	6-40	9		

# Old Dominion Overall Defensive Statistics (as of Dec 02, 2012) All games

# Old Dominion Overall Individual Statistics (as of Dec 02, 2012) All games

Rushing	gp	att	gain	loss	net	avg	td	lg	avg	l/g
Tyree Lee	12	154	867	27	840	5.5	8	50	70	0.0
Taylor Heinicke	12	118	605	183	422	3.6	10	36	35	.2
Colby Goodwyn	10	56	302	10	292	5.2	6	34	29	.2
Angus Harper	9	74	310	48	262	3.5	5	22	29	
Harvey Taylor	3	18	106	2	104	5.8	1	22	34	.7
Nate Ong	12	10	48	0	48	4.8	1	18	4	.0
Jakwail Bailey	12	2	21	0	21	10.5	0	18	1	.8
Nick Mayers	12	1	1	0	1	1.0	0	1	0	.1
Blair Roberts	12	0	0	0	0	0.0	1	0	0	.0
Antonio Vaughan	12	1	0	20	-20 -	-20.0	0	0	-1	.7
TEAM	8	12	0	76	-76	-6.3	0	0	-9	.5
Total	12	446	2260	366	1894	4.2	32	50	157	
Opponents	12	480	2399	436	1963	4.1	21	67	163	.6
Passing	gp		ic com				yds	td	lg	avg/g
Taylor Heinicke	12		2 367				655	41	84	387.9
Nate Ong	12	144.9		5-6-0	83		44	0	14	3.7
Antonio Vaughan	12	0.0		)-1-0		.0	0	0	0	0.0
Total	12		3 372				699	41	84	391.6
Opponents	12	130.9	0 205	-373-1	5 55	.0 2	865	22	93	238.8
Receiving	gp	no.	yds	avg		lg	avg			
Nick Mayers	12	69	1083	15.7		75	90			
Antonio Vaughan	12	54	739	13.7		68	61			
Blair Roberts	12	53	680	12.8		62	56			
Larry Pinkard	11	48	747	15.6		73	67			
Tyree Lee	12	32	346	10.8		40	28			
Jakwail Bailey	12	29	284	9.8		32	23			
Marquel Thomas	12	27	288	10.7		26	24			
Angus Harper	9	22	227	10.3		84	25			
Kirk Spellman	12	19	170	8.9		47	14			
Colby Goodwyn	10	18	127	7.1		29	12			
Chris Lovitt	2	1	8	8.0		8		.0		
Total	12	372	4699	12.6		84	391			
Opponents	12	205	2865	14.0	22	93	238	.8		

Punt Returns	no.	yds	avg	td	lg
Nick Mayers	14	76	5.4	0	20
Antonio Vaughan	7	92	13.1	1	70
Total	21	168	8.0	1	70
Opponents	11	85	7.7	0	25
Interceptions	no.	yds	avg	td	lg
Craig Wilkins	3	51	17.0	0	31
Devon Simmons	2	0	0.0	0	0
Rodney Hunter	2	5	2.5	0	3
Paul Morant	1	0	0.0	0	0
T.J. Cowart	1	3	3.0	0	3
Reggie Owens	1	0	0.0	0	0
Andre Simmons	1	4	4.0	0	4
Eriq Lewis	1	0	0.0	0	0
John Darr	1	10	10.0	0	10
Chris Burnette	1	9	9.0	0	9
Carvin Powell	1	0	0.0	0	0
Total	15	82	5.5	0	31
Opponents	13	236	18.2	2	73
Kick Returns	no.	yds	avg	td	lg
Colby Goodwyn	22	470	21.4	0	47
Antonio Vaughan	20	400	20.0	0	83
Aaron Evans	10	236	23.6	0	46
Mike Lennox	2	12	6.0	0	8
Nick Mayers	1	11	11.0	0	11
Total	55	1129	20.5	0	83
Opponents	59	1343	22.8	1	100
Fumble Returns	no.	yds	avg	td	lg
Total	0	0	0.0	0	0
Opponents	2	40	20.0	0	35

## Old Dominion Tackle For Loss Game-by-Game (as of Dec 02, 2012) All games

TACKLES FOR LOSS	UA-A	Total	DUQ	HAM	CAM	UNH	RICHMO	VU	TOWSON	DELAWA	GSU	W&M	JMU	COASTA
Craig Wilkins LB	10-6	13.0	1.0-8	3.0-9	-	-	0.5-1	1.0-3	2.0-3	1.5-13	0.5-6	0.5-1	2.0-13	1.0-5
Caleb Taylor LB	9-7	12.5	-	-	2.0-14	-	1.0-2	1.5-3	1.0-1	0.5-2	-	0.5-0	3.0-13	3.0-7
John Darr LB	7-6	10.0	2.0-9	1.0-1	0.5-1	-	2.5-6	-	-	0.5-1	-	1.0-2	1.5-4	1.0-1
Alex Arain LB	6-2	7.0	-	-	0.5-1	-	1.0-11	1.0-5	DNP	DNP	-	-	-	4.5-17
Chris Burnette DT	4-6	7.0	1.0-2	1.0-9	2.0-11	-	1.5-2	-	-	-	-	-	1.5-9	-
D. Guinn-Bailey DT	3-6	6.0	-	-	1.0-7	0.5-1	0.5-1	0.5-1	-	-	2.0-11	1.0-2	0.5-0	DNP
Erik Saylor DT	4-4	6.0	1.0-2	1.0-1	DNP	1.0-6	-	-	-	1.0-15	-	-	1.5-7	0.5-5
Alex Johnson DE	3-4	5.0	-	-	-	1.5-8	-	-	-	-	1.0-15	-	2.0-14	0.5-1
Preston Smith DE	2-4	4.0	-	-	-	1.0-1	-	-	-	0.5-5	-	0.5-1	-	2.0-5
Galen Evans DT	3-0	3.0	-	-	2.0-6	-	-	-	-	-	1.0-11	-	-	DNP
Reggie Owens CB	3-0	3.0	-	-	-	-	-	3.0-17	-	-	-	-	-	-
Fred Credle SAF	2-1	2.5	-	1.5-5	-	-	-	-	-	-	-	-	-	1.0-7
Carvin Powell SAF	2-1	2.5	-	-	-	-	1.0-2	-	-	-	-	-	1.0-1	0.5-2
Eriq Lewis CB	2-1	2.5	-	-	1.0-2	-	DNP	-	DNP	1.0-6	0.5-5	-	-	-
Andrew Everett DE	2-0	2.0	1.0-7	-	-	1.0-14	-	-	-	-	-	-	-	-
T.J. Cowart CB	1-1	1.5	-	-	-	0.5-1	-	-	-	-	1.0-2	-	-	-
Nate Barnes DT	1-1	1.5	-	-	1.0-1	-	DNP	-	-	-	-	0.5-2	-	-
Paul Morant SAF	1-0	1.0	-	-	1.0-2	-	-	-	-	-	-	-	-	-
Devon Simmons SAF	1-0	1.0	-	-	-	-	-	-	-	1.0-8	-	-	DNP	DNP
Jagger Blehm DT	1-0	1.0	DNP	DNP	1.0-1	DNP	DNP	DNP	DNP	DNP	DNP	DNP	DNP	DNP
Rob Mahan LB	1-0	1.0	-	-	-	1.0-1	DNP	DNP	DNP	DNP	-	DNP	DNP	DNP
Kai Blanco DT	0-1	0.5	-	0.5-0	-	-	DNP	-	-	-	-	-	-	-
Jonathan McLean DT	0-1	0.5	DNP	DNP	DNP	0.5-1	DNP	DNP	DNP	DNP	DNP	DNP	DNP	DNP

# Old Dominion Sacks Game-by-Game (as of Dec 02, 2012) All games

SACKS	UA-A	Total	DUQ	HAM	CAM	UNH	RICHMO	VU	TOWSON	DELAWA	GSU	W&M	JMU	COASTA
Craig Wilkins LB	5-3	6.5	1.0-8	1.0-7	-	-	-	-	-	1.5-13	-	0.5-1	1.5-12	1.0-5
Chris Burnette DT	4-0	4.0	-	1.0-9	2.0-11	-	-	-	-	-	-	-	1.0-9	-
Alex Arain LB	3-1	3.5	-	-	-	-	1.0-11	-	DNP	DNP	-	-	-	2.5-11
Erik Saylor DT	3-1	3.5	-	-	DNP	1.0-6	-	-	-	1.0-15	-	-	1.0-4	0.5-5
Preston Smith DE	2-2	3.0	-	-	-	1.0-1	-	-	-	0.5-5	-	-	-	1.5-5
Alex Johnson DE	3-0	3.0	-	-	-	1.0-8	-	-	-	-	1.0-15	-	1.0-12	-
Caleb Taylor LB	2-2	3.0	-	-	1.0-13	-	-	-	-	-	-	-	1.5-9	0.5-3
D. Guinn-Bailey DT	2-1	2.5	-	-	1.0-7	-	-	-	-	-	1.0-9	0.5-1	-	DNP
Galen Evans DT	2-0	2.0	-	-	1.0-5	-	-	-	-	-	1.0-11	-	-	DNP
John Darr LB	2-0	2.0	1.0-7	-	-	-	-	-	-	-	-	1.0-2	-	-
Andrew Everett DE	2-0	2.0	1.0-7	-	-	1.0-14	-	-	-	-	-	-	-	-
Reggie Owens CB	2-0	2.0	-	-	-	-	-	2.0-14	-	-	-	-	-	-
Devon Simmons SAF	1-0	1.0	-	-	-	-	-	-	-	1.0-8	-	-	DNP	DNP

# Old Dominion Team Game-by-Game (as of Dec 02, 2012) All games

## **TEAM STATISTICS**

		I	F	Rushing		I	Receivin	a	I	Pa	ssing		I	Kic	k Retu	irne	. 1	Pu	nt Ret	urne	I	tot
Date	Opponent		no.		d lg			•	lg c	mp-att-int	yds	td	lg	no.	yds	td	lg	no.	yds	td	lg	off
Sep 01	DUQUESNE		43	231	3 50		492		75	41-63-3	492	4	75	4	45	0		3	31	0	20	723
Sep 08	at Hampton		44	137	3 14		213		10	20-32-0	213	3	40	2	43	0	25	3	-4	0	0	350
Sep 15	CAMPBELL		38	252	3 34		530		34	26-35-1	530	7	84	2	66	0		6	42	0	16	782
Sep 22	NEW HAMPSHIRE		27	94	3 13		730		52	55-79-0	730	5	62	7	198	0		2	1	0	0	824
Sep 29	at Richmond		52		4 27		360		16	32-42-2	360	2	46	5	94	0	24	1	12	0	12	592
Oct 13	VILLANOVA		26	111	0 16		239		58	16-32-1	239	2		6	130	0		1	1	0	1	350
Oct 20	at Towson Univ.		40	140	3 36		264		24	26-40-1	264	1	24	4	46	0	25	0	0	0	Ó	404
Oct 27	DELAWARE		38		4 50		375		38	36-45-1	375	0	38	6	94	0		0	0	0	0	499
Nov 03	at Georgia State		47		4 34		351		52	28-42-3	351	3	62	4	84	0	27	2	10	0	9	556
Nov 10	WILLIAM AND MARY		42		1 19		291		39	28-43-0	291	4	39	5	102	0		3	75	1	70	488
Nov 17	at James Madison		17	-4	1 12		357		59	32-45-1	357	4	59	5	135	0	46	Õ	0	0	0	353
Dec 01	COASTAL CAROLINA		32	175	3 28		497		73	32-44-0	497	6	73	5	92	0		0	Ő	0	0	672
Old Dom					2 50					2-542-13	4699	41	84		129	0		21	168	1	70	6593
ola Dolli					1 67					5-373-15	2865		93	59 1			100	11	85	0	25	4828
						1 -00		•												•	-•1	.020
Games	blayed: 12																					
	rush: 4.2																					
01	catch: 12.6																					
01	ciency: 161.63																					
	avg: 20.5																					
Punt ret																						
	ose avg/game: 664.3																					
	ense avg/gm: 549.4																					
			т	ackles			Sac	ks	Fun	nble	Pas	s De	fense		Blk	d	PA	Γ Atte	mpts			
Date	Opponent	ua	a	total		tfl-yds	no-y		ff	fr-yds	int-yds		qbh	brup	kic			ck ru	•	cv	saf	pts
	DUQUESNE	27	34	61		6.0-28	3.0-		1	0-0	2-6		3	0		1	7.		0	0	1	57
	at Hampton	35	24	59		8.0-25	2.0-		3	2-0	2-12		2	5		0	6	•	0	0	0	45
	CAMPBELL	32	54	86		2.0-46	5.0-	_	0	1-0	0-0		0	0		0	10-1		0	0	0	70
	NEW HAMPSHIRE	39	56	95		7.0-33	4.0-		0	1-0	1-4		3	6		0	6		0	2	0	64
	at Richmond	28	46	74		8.0-25	1.0-	_	2	0-0	1-0	)	3	3		1	6		0	0	0	45
	VILLANOVA	43	58	101		7.0-29	2.0-	_	0	0-0	0-0		3	4		0	2		0	0	0	14
	at Towson Univ.	38	28	66		3.0-4	0.0		1	1-0	1-9		5	1		0		-4	Õ	0	Õ	31
	DELAWARE	29	50	79		6.0-50	4.0-		0	0-0	1-0		5	2		0	4		0	0	0	31
	at Georgia State	46	12	58		6.0-50	3.0-		1	2-0	2-31		Õ	3		0	6		Õ	1	Õ	53
	WILLIAM AND MARY	16	60	76		4.0-8	2.0		0	0-0	3-20		8	5		0	5		0	0	0	41
	at James Madison	34	55	89		3.0-61	6.0-		Õ	0-0	0-0		Õ	Ő		0	5		Õ	Õ	Õ	38
	COASTAL CAROLINA	58	22	80		4.0-50	6.0-		1	1-0	2-0		6	6		0	9.		0	0	0	63
Old Dom		425	499	924		.0-409	38.0-2		9	8-0	15-82		38	35		2	70-7	-	0	3	1	552
0.0 2 0		481	548	1029		.0-291	25.0-1		9	6-40	13-236		24	54		0	41-4		0	0	0	347
			0.0				_0.0	. •]	•					• •		•			•	•1	•	•
						Pur	ting						Field	d Goa	ls				Kicko	ffs		
Date	Opponent	no.	yd	s av	a	long	blkd	tb	<b>)</b>	fc 50+	i20	n	nd-att			d	no.	yds		avg	tb	ob
	DUQUESNE	2	74			42	0	1		0 0	1		2-3			0	10	640		64.0	2	
	at Hampton	5	21			54	0	1		1 1	2		1-1			0	8	482		60.2	3	
	CAMPBELL	0		) ()	0	0	0	0		0 0	0		0-0			0	11	735		6.8	7	
	NEW HAMPSHIRE	4	193	3 48	2	61	0	1		0 2	1		2-2			0	11	602		64.7	6	1
	at Richmond	3	143		7	56	0	0	)	0 1	2		1-1			0	8	510		3.8	0	
	VILLANOVA	5	184			46	0	0		1 0	3		0-0			0	3	174		0.86	2	
	at Towson Univ.	2	75			41	0	0		1 0	0		1-2			0	6	374		52.3	0	
	DELAWARE	3	146			52	Ő	1		1 2	1		1-1			0	6	362		60.3	1	
	at Georgia State	4	190			54	0	1		1 2	2		1-1			0	9	553		61.4	2	
	WILLIAM AND MARY	3	138			60	Ő	2		0 1	0		0-0			0	7	445		3.6	5	
	at James Madison	5	19			43	0	1		0 0	3		1-1			0	7	437		52.4	1	0
	COASTAL CAROLINA	2	8			43	0	1		0 0	0		0-0			0	10	607		50.7	0	
Old Dom		38	1632			61	0	9		5 9	15	1	0-12			0	96	592		61.7	29	
		55	2168			55	0	1		22 5			0-12			0	66	3763		57.0	8	
		55	2100		r	00	U			5	14		0 10	4	0	9	00	0100			0	

# Old Dominion Opponent Game-by-Game (as of Dec 02, 2012) All games

**OPPONENT STATISTICS** 

			F	Rushing		Receiving		1	Pas	ssing	1	Kick	Return	s	Punt	Returns	;	tot
Date	Opponent		no.	yds td	lg no.	yds td	lg	g cmp	-att-int		td Ig	no.	yds to	d Ig	no. y	vds td	lg	off
Sep 01	DUQUESNE		32	57 1	15 9	94 1	33	3	9-21-2	94	1 33	7	193 (	) 59	1	1 0	1	151
Sep 08	at Hampton		25	28 1	13 19	217 0	45	5 1	9-36-2	217	0 45	3	59 (	) 27	3	21 0	10	245
Sep 15	CAMPBELL		52	214 2	48 8	56 0	33	3	8-16-0	56	0 33	4	77 (	) 27	0	0 0	0	270
Sep 22	NEW HAMPSHIRE		51	389 3	67 23	336 5	73	3 2	3-38-1	336	5 73	3	24 (	) 20	2	22 0	19	725
Sep 29	at Richmond		25	54 2	10 28	348 2	45	5 2	8-45-1	348	2 45	7	152 (	) 32	1	25 0	25	402
Oct 13	VILLANOVA		67	376 4	31 10	151 1	44	1 1	0-18-0	151	1 44	1	12 (	) 12	1	10 0	10	527
Oct 20	at Towson Univ.		26	165 1	40 26	290 1	36	6 2	6-41-1	290	1 36	6	120 (	) 28	0	0 0	0	455
Oct 27	DELAWARE		38	160 0	42 15	210 3	50	) 1	5-26-1	210	3 50	5	107 (	28	0	0 0	0	370
Nov 03	at Georgia State		31	52 2		303 1	93	3 1	7-37-2	303	1 93			1 100	1	2 0	2	355
Nov 10	WILLIAM AND MARY		34	124 0	22 19	353 4	72	2 1	9-39-3	353	4 72	2		) 21	0	0 0	0	477
Nov 17	at James Madison		50	156 3	45 10	155 1	50	) 1	0-17-0	155	1 50	6	144 (	) 37	1	2 0	2	311
Dec 01	COASTAL CAROLINA		49	188 2	29 21	352 3	59		1-39-2	352	3 59	8	190 (	) 55	1	2 0	2	540
Opponent			480	1963 21	67 205	2865 22	93	_	373-15		22 93			1 100	11	85 0		4828
				1894 32		4699 41	84		542-13		41 84	55 1		) 83		68 1		6593
					•			•			·						•	
Games p	blayed: 12																	
Avg per r	rush: 4.1																	
	catch: 14.0																	
	ciency: 130.90																	
Kick ret a	•																	
Punt ret a																		
	se avg/game: 541.0																	
Total offe	ense avg/gm: 402.3																	
			Т	ackles		Sacks		Fumble	e	Pass	Defense	•	Blkd	PAT	Attemp	ots		
Date C	Opponent	ua	а	total	tfl-yds	no-yds		ff f	r-yds	int-yds	qbh	brup	kick	kick	rush	rcv	saf	pts
Sep 01 E	DUQUESNE	41	80	121	5.0-44	2.0-21		0	0-0	3-117	4	4	0	2-3	8 0	0	0	23
Sep 08 a	at Hampton	41	36	77	8.0-34	1.0-8		0	0-0	0-0	2	7	0	1-1	0	0	0	7
Sep 15 (	CAMPBELL	37	44	81	2.0-12	1.0-6		1	1-35	1-0	0	3	0	2-2	2 0	0	0	14
Sep 22 N	NEW HAMPSHIRE	48	50	98	5.0-13	1.0-4		1	2-0	0-0	2	6	0	7-7	0	0	0	61
Sep 29 a	at Richmond	38	66	104	5.0-18	2.0-10		0	0-0	2-22	4	2	0	4-5	i 0	0	0	37
Oct 13 \	VILLANOVA	24	38	62	6.0-25	3.0-14		1	1-0	1-1	1	2 5	0	5-5	i 0	0	0	38
Oct 20 a	at Towson Univ.	45	36	81	5.0-14	2.0-4		1	0-0	1-0	4	4	0	2-2	2 0	0	0	20
Oct 27 D	DELAWARE	39	64	103	5.0-49	4.0-45		2	1-0	1-0	1	3	0	2-2	2 0	0	0	26
Nov 03 a	at Georgia State	65	14	79	8.0-34	4.0-26		0	0-0	3-77	0	5	0	3-3	3 0	0	0	27
	WILLIAM AND MARY	33	66	99	4.0-15	2.0-13		1	0-0	0-0	4	5	0	4-4	0	0	0	31
Nov 17 a	at James Madison	27	32	59	4.0-23	2.0-20		0	0-0	1-19	2	4	0	4-4	0	0	0	28
Dec 01 (	COASTAL CAROLINA	43	22	65	2.0-10	1.0-7		2	1-5	0-0	0	6	0	5-5	i 0	0	0	35
Opponent		481	548	1029	59.0-291	25.0-178		9	6-40	13-236	24	54	0	41-43	3 0	0	0	347
		425	499	924	94.0-409	38.0-283		9	8-0	15-82	38	35	2	70-70	) 0	3	1	552
	<b>.</b> .					ting						d Goal	-			ckoffs		
-	Opponent	no.	yds 24-		long	blkd	tb	fc	50+	i20	md-att		-	no.	yds	avg	tb	ob
		8	317		50	0	0	2	1	1	1-1			6	286	47.7	1	0
	at Hampton	5	209		52	0	0	0	1	1	0-0			2	126	63.0	0	0
	CAMPBELL	9	356		49	0	0	1	0	1	0-1			3	150	50.0	0	0
	NEW HAMPSHIRE	6	217		48	0	0	3	0	2	2-2			10	619	61.9	3	0
	at Richmond	4	147		41	0	0	3	0	0	1-1			7	409	58.4	2	
	VILLANOVA	3	118		46	0	1	1	0	2	1-2			7	436	62.3	1	
	at Towson Univ.	1	36		36	0	0	1	0	0	2-3			4	200	50.0	0	
	DELAWARE	4	149			0	0	3	1	3	2-2			6	362	60.3	0	
	at Georgia State	4	179		55	0	0	1	2	2	0-1			4	221	55.2	0	0
	WILLIAM AND MARY	3	131		46	0	0	0	0	0	1-2		9 0	6	372	62.0	1	0
Nov 17 a	at James Madison	6	228		45	0	0	5	0	1	0-0			5	263	52.6	0	0
Dec 01 (	COASTAL CAROLINA	2	8		45	0	0	2	0	1	0-0		) ()	6	319	53.2	0	1
~ .			~ ~ ~ ~ ~ ~ ~ ~ ~ ~ ~ ~ ~ ~ ~ ~ ~ ~ ~ ~	004		^	4	~~~	-	أدد	40.45	10	<u> </u>	~~	~~~~	^	^	4

## 2012 - "One Team, One Year, One Shot" - Quarterfinals FCS Playoffs - Georgia Southern - December 8, 2012

		·····, ·····, ·····, ·····,
Rushes	28	Tyree Lee vs William and Mary (Nov 10, 2012)
Yards Rushing	166	Tyree Lee vs William and Mary (Nov 10, 2012)
TD Rushes	3	Taylor Heinicke vs DELAWARE (Oct 27, 2012)
Long Rush	50	Tyree Lee vs Duquesne (Sep 01, 2012)
Long Rush	50	Tyree Lee vs DELAWARE (Oct 27, 2012)
Pass attempts	79	Taylor Heinicke vs New Hampshire (Sep 22, 2012)
		, , , , , , , , , , , , , , , , , , , ,
Pass completions	55	Taylor Heinicke vs New Hampshire (Sep 22, 2012)
Yards Passing	730	Taylor Heinicke vs New Hampshire (Sep 22, 2012)
TD Passes	7	Taylor Heinicke vs Campbell (Sep 15, 2012)
Long Pass	84	Taylor Heinicke vs Campbell (Sep 15, 2012)
Receptions	12	Nick Mayers vs New Hampshire (Sep 22, 2012)
	12	Antonio Vaughan vs New Hampshire (Sep 22, 2012)
Yards Receiving	271	Nick Mayers vs New Hampshire (Sep 22, 2012)
TD Receptions	3	Blair Roberts vs Campbell (Sep 15, 2012)
	3	Nick Mayers vs New Hampshire (Sep 22, 2012)
	3	Larry Pinkard vs Coastal Carolina (Dec 01, 2012)
Long Reception	84	Angus Harper vs Campbell (Sep 15, 2012)
Field Goals	2	Jarod Brown vs Duquesne (Sep 01, 2012)
	2	Jarod Brown vs New Hampshire (Sep 22, 2012)
Long Field Goal	51	Jarod Brown vs Duquesne (Sep 01, 2012)
Punts	5	Jonathan Plisco at Hampton (Sep 08, 2012)
	55.0	
Punting Avg		Taylor Heinicke vs New Hampshire (Sep 22, 2012)
Long Punt	61	Jonathan Plisco vs New Hampshire (Sep 22, 2012)
Punts inside 20	3	Taylor Heinicke at James Madison (Nov 17, 2012)
Long Punt Return	70	Antonio Vaughan vs William and Mary (Nov 10, 2012)
Long Kickoff Return	83	Antonio Vaughan vs New Hampshire (Sep 22, 2012)
Tackles	13	Chris Burnette vs Villanova (Oct 13, 2012)
Sacks	2.5	Alex Arain vs Coastal Carolina (Dec 01, 2012)
Tackles For Loss	4.5	Alex Arain vs Coastal Carolina (Dec 01, 2012)
Interceptions	1	T.J. Cowart vs Duquesne (Sep 01, 2012)
-	1	Rodney Hunter vs Duquesne (Sep 01, 2012)
	1	Rodney Hunter at Hampton (Sep 08, 2012)
	1	John Darr at Hampton (Sep 08, 2012)
	1	Andre Simmons vs New Hampshire (Sep 22, 2012)
	1	Carvin Powell at Richmond (Sep 29, 2012)
	1	Chris Burnette at Towson Univ. (Oct 20, 2012)
	1	Devon Simmons vs DELAWARE (Oct 27, 2012)
	1	Devon Simmons at Georgia State (Nov 03, 2012)
	1	Craig Wilkins at Georgia State (Nov 03, 2012)
	1	Craig Wilkins vs William and Mary (Nov 10, 2012)
	1	Paul Morant vs William and Mary (Nov 10, 2012)
	1	Eriq Lewis vs William and Mary (Nov 10, 2012)
	1	Craig Wilkins vs Coastal Carolina (Dec 01, 2012)
	1	Reggie Owens vs Coastal Carolina (Dec 01, 2012)
Rushes	52	at Richmond (Sep 29, 2012)
Yards Rushing	252	vs Campbell (Sep 15, 2012)
Yards Per Rush	6.6	vs Campbell (Sep 15, 2012)
TD Rushes	4	at Richmond (Sep 29, 2012)
	4	vs DELAWARE (Oct 27, 2012)
	4	at Georgia State (Nov 03, 2012)
Pass attempts	79	vs New Hampshire (Sep 22, 2012)
Pass completions	55	vs New Hampshire (Sep 22, 2012)
Yards Passing	730	vs New Hampshire (Sep 22, 2012)
Yards Per Pass	15.1	vs Campbell (Sep 15, 2012)
TD Passes	7	vs Campbell (Sep 15, 2012)
Total Plays	106	vs Duquesne (Sep 01, 2012)
	106	vs New Hampshire (Sep 22, 2012)
Total Offense	824	vs New Hampshire (Sep 22, 2012)
Yards Per Play	10.7	vs Campbell (Sep 15, 2012)
Points	70	vs Campbell (Sep 15, 2012)
Sacks By	5	vs Campbell (Sep 15, 2012)
First Downs	39	vs New Hampshire (Sep 22, 2012)
Penalties	15	at Hampton (Sep 08, 2012)
Penalty Yards	120	at Georgia State (Nov 03, 2012)
Turnovers	3	vs Duquesne (Sep 01, 2012)
	3	at Georgia State (Nov 03, 2012)
Interceptions By	3	vs William and Mary (Nov 10, 2012)
Punts	5	at Hampton (Sep 08, 2012)
	5	vs Villanova (Oct 13, 2012)
Punting Avg	48.7	vs DELAWARE (Oct 27, 2012)
Long Punt	61	vs New Hampshire (Sep 22, 2012)
Punts inside 20	3	vs Villanova (Oct 13, 2012)
Long Punt Return	70	vs William and Mary (Nov 10, 2012)

# 2012 - "One Team, One Year, One Shot" - Quarterfinals FCS Playoffs - Georgia Southern - December 8, 2012

Rushes	26	Kevin Monangai, vs Villanova (Oct 13, 2012)
Yards Rushing	201	Steriti, Nico, vs New Hampshire (Sep 22, 2012)
TD Rushes	3	John Robertson, vs Villanova (Oct 13, 2012)
Long Rush	67	Vailas, Andy, vs New Hampshire (Sep 22, 2012)
Pass attempts	44	John Laub, at Richmond (Sep 29, 2012)
Pass completions	27	John Laub, at Richmond (Sep 29, 2012)
Yards Passing	339	John Laub, at Richmond (Sep 29, 2012)
TD Passes	5	Vailas, Andy, vs New Hampshire (Sep 22, 2012)
Long Pass	93	McLane, Ben, at Georgia State (Nov 03, 2012)
Receptions	11	Ben Edwards, at Richmond (Sep 29, 2012)
Yards Receiving	191	Harris, R.J., vs New Hampshire (Sep 22, 2012)
TD Receptions	2	Harris, R.J., vs New Hampshire (Sep 22, 2012)
	2	Orlando, Joey, vs New Hampshire (Sep 22, 2012)
Long Reception	93	Wilson, Albert, at Georgia State (Nov 03, 2012)
Field Goals	2	MacArthur, Mike, vs New Hampshire (Sep 22, 2012)
	2	D.J. Soven, at Towson Univ. (Oct 20, 2012)
	2	Baner, Sean, vs DELAWARE (Oct 27, 2012)
Long Field Goal	40	D.J. Soven, at Towson Univ. (Oct 20, 2012)
Punts	9	LUTZ, Adam, vs Campbell (Sep 15, 2012)
Punting Avg	44.8	Hubbard, Matt, at Georgia State (Nov 03, 2012)
Long Punt	55	Zaragoza, Rauley, vs DELAWARE (Oct 27, 2012)
Long runc	55	Hubbard, Matt, at Georgia State (Nov 03, 2012)
Punts inside 20	3	Zaragoza, Rauley, vs DELAWARE (Oct 27, 2012)
Long Punt Return	25	Ben Edwards, at Richmond (Sep 29, 2012)
-		
Long Kickoff Return	100	Wilson, Albert, at Georgia State (Nov 03, 2012)
Tackles	16	HAWKINS, DeVante, at Hampton (Sep 08, 2012)
Sacks	2.0	RICHERT, Zach, vs Duquesne (Sep 01, 2012)
	2.0	Williams, Jeff, vs DELAWARE (Oct 27, 2012)
Tackles For Loss	2.0	RICHERT, Zach, vs Duquesne (Sep 01, 2012)
	2.0	JERMIN, Jeremy, at Hampton (Sep 08, 2012)
	2.0	McCann, Sean, vs New Hampshire (Sep 22, 2012)
	2.0	Jacob Pierce, at Richmond (Sep 29, 2012)
	2.0	Williams, Jeff, vs DELAWARE (Oct 27, 2012)
	2.0	Peterson, J., at Georgia State (Nov 03, 2012)
Interceptions	2	Skelton, D., at Georgia State (Nov 03, 2012)
Rushes	67	vs Villanova (Oct 13, 2012)
Yards Rushing	389	vs New Hampshire (Sep 22, 2012)
Yards Per Rush	7.6	vs New Hampshire (Sep 22, 2012)
TD Rushes	4	vs Villanova (Oct 13, 2012)
Pass attempts	45	at Richmond (Sep 29, 2012)
Pass completions	28	at Richmond (Sep 29, 2012)
Yards Passing	348	at Richmond (Sep 29, 2012)
Yards Per Pass	8.8	vs New Hampshire (Sep 22, 2012)
TD Passes	5	vs New Hampshire (Sep 22, 2012)
Total Plays	89	vs New Hampshire (Sep 22, 2012)
Total Offense	725	vs New Hampshire (Sep 22, 2012)
Yards Per Play	8.1	vs New Hampshire (Sep 22, 2012)
Points	61	vs New Hampshire (Sep 22, 2012)
Sacks By	4	vs DELAWARE (Oct 27, 2012)
Suchs by	4	at Georgia State (Nov 03, 2012)
First Downs	35	vs New Hampshire (Sep 22, 2012)
Penalties	7	at Hampton (Sep 08, 2012)
Penalty Yards	79	at Hampton (Sep 08, 2012) at Hampton (Sep 08, 2012)
	79 4	at Hampton (Sep 08, 2012) at Hampton (Sep 08, 2012)
Turnovers		
Intercontions Di	4	at Georgia State (Nov 03, 2012)
Interceptions By	3 3	vs Duquesne (Sep 01, 2012)
Dunto		at Georgia State (Nov 03, 2012)
Punts	9	vs Campbell (Sep 15, 2012)
Punting Avg	44.8	at Georgia State (Nov 03, 2012)