GREENPEACE







#break tree trom plastic

Waste Coalition



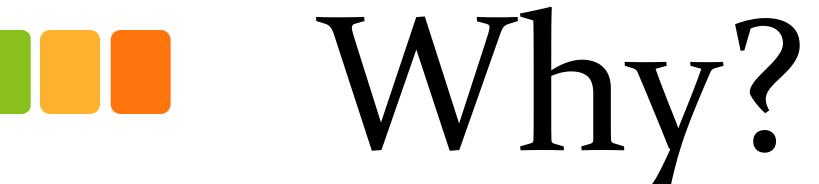
#BreakFreeFromPlastic is a global movement envisioning a future free of plastic pollution.

Since its launch in September 2016, over 900 non-governmental organizations from across the world have joined the movement to demand massive reductions in single-use plastics and to push for lasting solutions to the plastic pollution crisis.

These organizations share the common values of environmental protection and social justice, which guide their work at the community level and represent a global, unified vision.

www.breakfreefromplastic.org










Put a spotlight on the role of companies and corporations in perpetuating this crisis through their use of single use plastics as well as zero to low-value packaging (e.g. sachets) that typically end up polluting the environment;





HOW?

NOT YOUR TYPICAL BEACH CLEANUP!

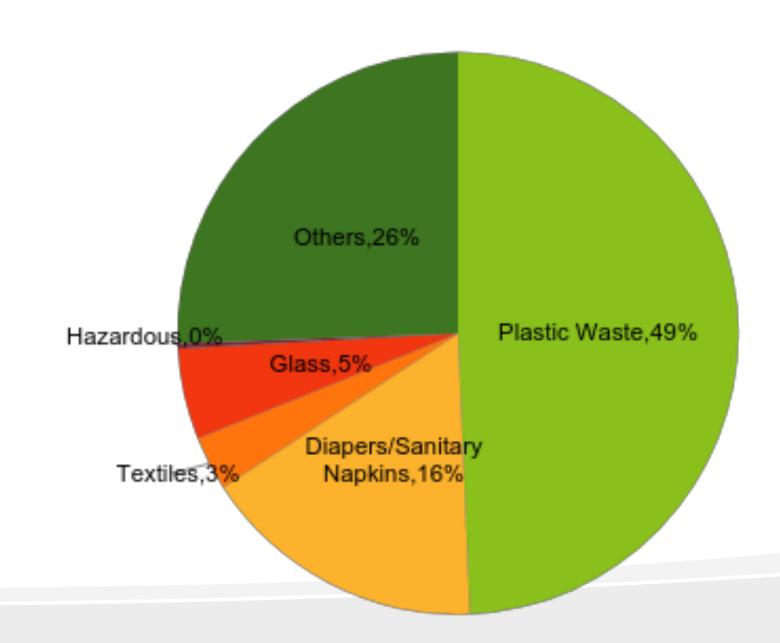
- Waste Audit: We looked at the composition and percentages of waste materials polluting beaches like Freedom Island allowing us to identify the most problematic materials;
- We then performed a Brand Audit of the non-recyclable plastic packaging that we found in the collected waste, to surface and identify the companies with the most number of branded plastic products polluting Freedom Island.



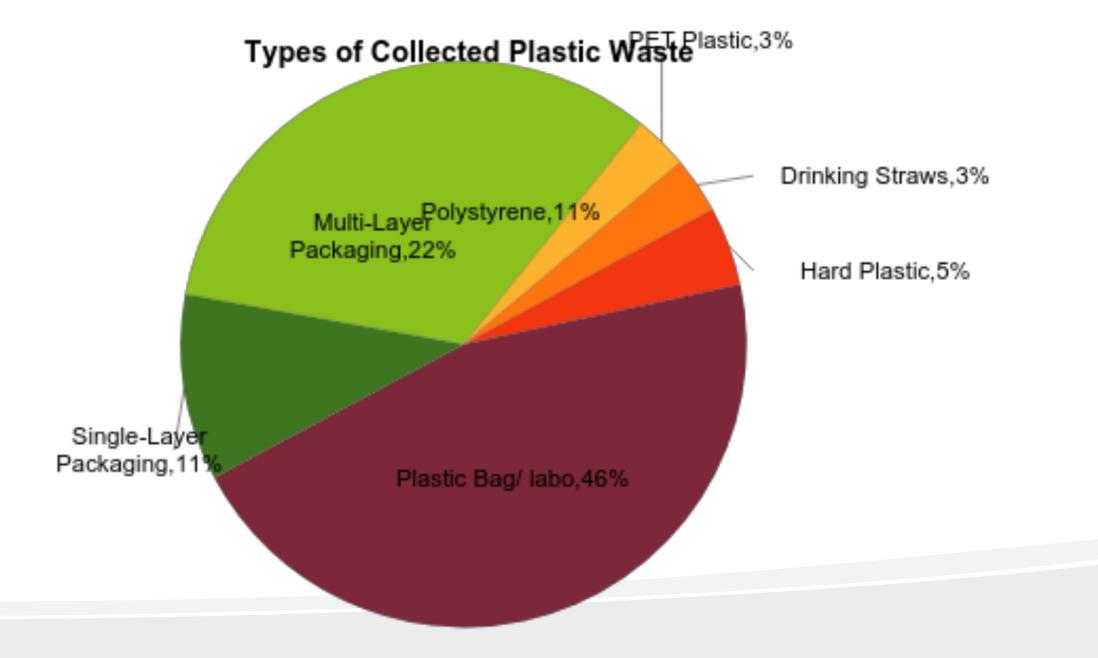
FREEDOM ISLAND 2017 WASTE AUDIT RESULTS

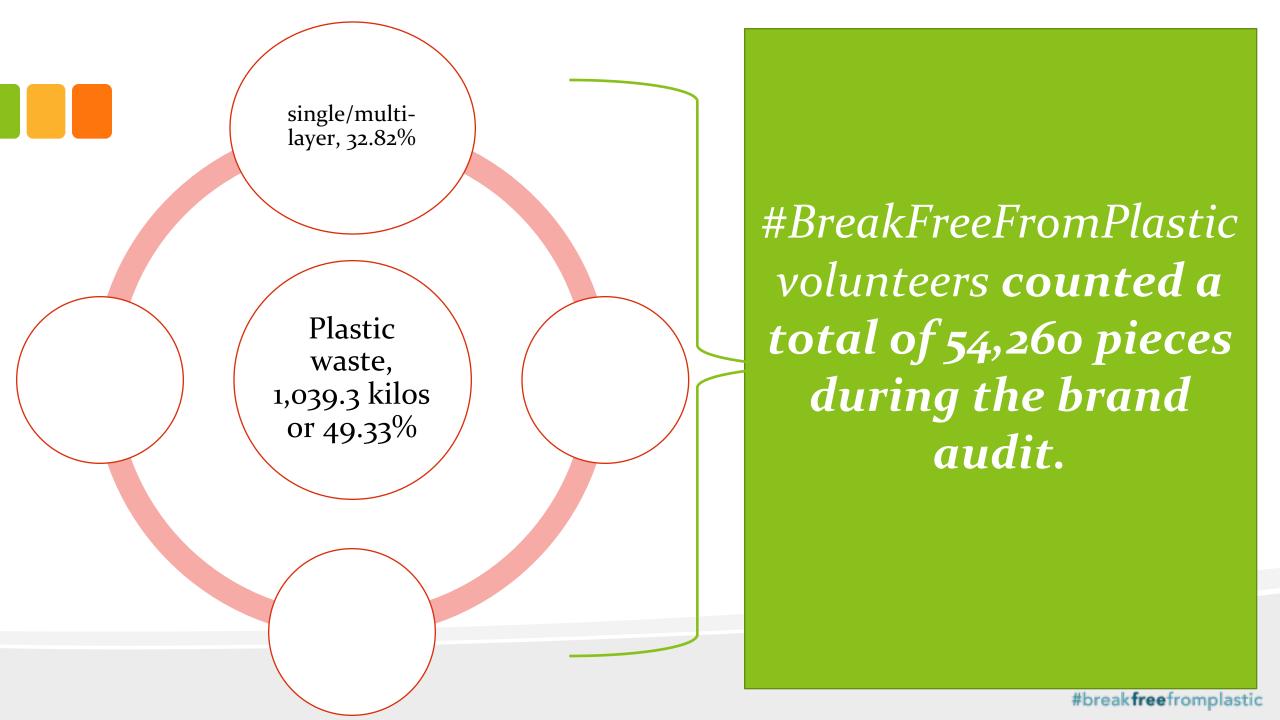
#BreakFreeFromPlastic volunteers collected 2,106.89 kilos of inorganic waste.

Collected Waste in %



Trypes off Collected Plastic Waste







http://plasticpolluters.org/

PLASTICPOLLUTERS

Plastic pollution is a nightmare. Globally, 300 million tons of plastic are produced annually, and approximately 8 million tons of plastic waste enter the sea each year. In some places around the world, plastic pollution has been extremely severe with catastrophic effects on the environment and people.





	Final Manufacturer Ranking			Popular Bra	nus		
1	Nestle	9084	16.74%	Nescafe, Bea	ar Brand, Milo,	Maggi Magic Sar	ар
2	Unilever	5869	10.82%	Cream Silk, Surf, Dove, Lady's Choice, Close-up, Sunsilk			
3	PT Torabika	5519	10.17%	Kopiko, Energen			
4	Universal Rob	5293	9.75%	Great Taste,	Jack & Jill		
5	P&G	3899	7.19%	Downy, Head & Shoulders, Joy, Ariel, Tide			
6	Nutri Asia	2571	4.74%	Mang Tomas, Datu Puti, UFC,			
7	Monde Nissin	2645	4.87%	Lucky Me			
8	Zesto	2411	4.44%	Big 250, Plus			
9	Colgate Palmo	2307	4.25%	Colgate toothpaste, Palmolive Shampoo			
10	Liwayway	1555	2.87%	Oishi, Rinbee, Pillows			
11	Peerless	1052	1.94%	Champion			
12	Mondelez	895	1.65%	Tang			
	Others	11160	20.57%				
	Total	54260	100.00%				
	2 3 4 5 6 7 8 9 10		2 Unilever 5869 3 PT Torabika 5519 4 Universal Rob 5293 5 P&G 3899 6 Nutri Asia 2571 7 Monde Nissin 2645 8 Zesto 2411 9 Colgate Palmo 2307 10 Liwayway 1555 11 Peerless 1052 12 Mondelez 895 Others 11160	2 Unilever 5869 10.82% 3 PT Torabika 5519 10.17% 4 Universal Rob 5293 9.75% 5 P&G 3899 7.19% 6 Nutri Asia 2571 4.74% 7 Monde Nissin 2645 4.87% 8 Zesto 2411 4.44% 9 Colgate Palmo 2307 4.25% 10 Liwayway 1555 2.87% 11 Peerless 1052 1.94% 12 Mondelez 895 1.65% Others 11160 20.57%	2 Unilever 5869 10.82% Cream Silk, S 3 PT Torabika 5519 10.17% Kopiko, Energy 4 Universal Rob 5293 9.75% Great Taste, 5 P&G 3899 7.19% Downy, Head 6 Nutri Asia 2571 4.74% Mang Tomas 7 Monde Nissin 2645 4.87% Lucky Me 8 Zesto 2411 4.44% Big 250, Plus 9 Colgate Palmo 2307 4.25% Colgate tooth 10 Liwayway 1555 2.87% Oishi, Rinbee 11 Peerless 1052 1.94% Champion 12 Mondelez 895 1.65% Tang Others 11160 20.57%	2 Unilever 5869 10.82% Cream Silk, Surf, Dove, Lac 3 PT Torabika 5519 10.17% Kopiko, Energen 4 Universal Rob 5293 9.75% Great Taste, Jack & Jill 5 P&G 3899 7.19% Downy, Head & Shoulders, 6 Nutri Asia 2571 4.74% Mang Tomas, Datu Puti, UF 7 Monde Nissin 2645 4.87% Lucky Me 8 Zesto 2411 4.44% Big 250, Plus 9 Colgate Palmo 2307 4.25% Colgate toothpaste, Palmoli 10 Liwayway 1555 2.87% Oishi, Rinbee, Pillows 11 Peerless 1052 1.94% Champion 12 Mondelez 895 1.65% Tang Others 11160 20.57%	2 Unilever 5869 10.82% Cream Silk, Surf, Dove, Lady's Choice, Close 3 PT Torabika 5519 10.17% Kopiko, Energen 4 Universal Rob 5293 9.75% Great Taste, Jack & Jill 5 P&G 3899 7.19% Downy, Head & Shoulders, Joy, Ariel, Tide 6 Nutri Asia 2571 4.74% Mang Tomas, Datu Puti, UFC, 7 Monde Nissin 2645 4.87% Lucky Me 8 Zesto 2411 4.44% Big 250, Plus 9 Colgate Palmo 2307 4.25% Colgate toothpaste, Palmolive Shampoo 10 Liwayway 1555 2.87% Oishi, Rinbee, Pillows 11 Peerless 1052 1.94% Champion 12 Mondelez 895 1.65% Tang Others 11160 20.57%

30, 218 pieces or 55.69% of the total count were international brands/manufacturers

10,275 or 18.93% of the total count were local brands/manufacturers

Manufacturer	Count
Nestle	9084
Unilever	5869
PT Torabika	5519
P&G	3899
Monde Nissin Corp	2645
Colgate Palmolive	2307
Mondelez	895

Manufacturer	Count
iviaiiuiactuiei	Count
Universal Robina Corp	5293
Nutri Asia	2571
Zesto	2411



OUR DEMANDS!



Mainstream Zero waste programs in all our barangays and faithfully implement the law as per the provisions of Republic Act 9003;









#break free from plastic