





### **Applications**









Roads

**Parks** 

**Viaducts** 







**Residential Areas** 

**Pedestrian Zones** 

Cycle lanes



**Certifications** 











Car parks



Prilux guarantees a ± 10% tolerance in light flux measurements.

#### **Specifications (Series luminaires)** 4 $\longleftrightarrow$ Voltage (V) 220-240V Measures 478x478x590mm O kg Hz Frecuency (Hz) 50-60Hz Weight 8Kg Current (A) 1.000mA **Wind Resistance** 0,187m2 φ Power factor (Cos fi) 0.98 **LED** number Operating temperature -40~+50°C 8N - DALI **Dimming** $\varphi_{_{\text{LUM}}}$ Comm. Prot. for reprogr. CMR Flux (lm) 4.222lm **IP Tightness index** IP66 **Electrical isolation IK Impact resistance** IK09 L90 B10 >200.000h $\bigcirc$ **Body color** 9007 Lifetime 11/ VT-T **Diffuser Material** φ**/**W **Efficacy** 109lm/W Body AL iap

3.000K

VA00K0M

>70

### Dimensions

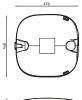
Optical

K

Ø

777.





**Colour temperature** 

**CRI Colour rendering index** 

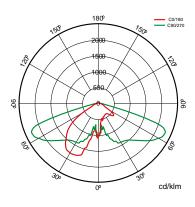


References												
	<b>V</b> LED	W		ф	ф	ф	φ⁄W	- <u>'</u>	K			
574419	36W	38,8W	1000mA	5.700lm	5.555lm	4.222lm	109lm/W	12	3.000K			



### **Photometry**





### On request







K	
PCAmbar	
>70 2.700K	
>80 3.000K	
>80 4.000K	
>70 2.700K	

<b>©</b>
Available RAL colors (Consult)

深
S150L0M
VA00IOP
VAOOLOM
VAOILOM
VA02L0M
VA03D0P
VA04D0P
VA0510P
VA0610P
VA07L0P
VA08L0M

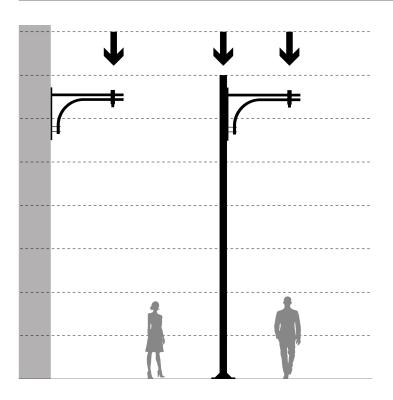


### Light packages



		PCA		722		727		730		827		830		840		
W	-\		ф	φ⁄W	ф	φ⁄W	Ф	φ <b>/</b> W	ф	φ <b>/</b> W	ф	<b>∳</b> /W	ф	φ⁄W	ф	φ <b>/</b> W
38,8W	12	1.000mA	2.091lm	57lm/W	3.418lm	88lm/W	3.972lm	102lm/W			3.640lm	94lm/W	3.640lm	94lm/W	3.837lm	99lm/W

Mounting





Accessories

3 \*\*\*

3 ...

3 "

666

586573

KIT ADAP. A POSTE Ø33MM ARISA TOP 581417

KIT ADAP. A POSTE Ø42MM ARISA TOP 579827

KIT ADAP. A POSTE Ø50MM ARISA TOP 501743

KIT ADAP. A POSTE Ø76MM POLIVALENTE TECN. RAL9007T



Technologies ###





#### **Overstorm**



### SystemShield



OVERSTORM technology is designed for those luminaires that normally face electrically aggressive environments. It provides the product with three spheres of protection: In the outer sphere, an independent surge protector suppresses eventual voltage surges, in the intermediate sphere the drivers are prepared to withstand voltage peaks of up to 6 kV and 10kV. In the nuclear sphere, the protection in the LED module is provided both at its input, for small surges that have not been filtered by the external spheres.

SYSTEMSHIELD technology is designed to guarantee the hours of useful life of luminaires installed in environments where exceeding the maximum operating temperature is possible and even probable. Using thermal probes, the luminaire knows its operating temperature at all times.



#### **CMR**



CMR (CORA MANAGER READY) identifies the prilux luminaires compatible with the CORA MANAGER system that provides the luminaires with control, regulation and programming.


## Arisa Top 4



S Solutions



### description





### description



One of the key pieces to achieve the pathtowards smart cities is lighting. Lighting management systems are advancing by leapsand bounds, prioritizing primary objectives such as service quality, cost reduction and care for the environment. CORA Manager is the control system developedby Prilux that, together with our compatible luminaires that provides intelligent management of public lighting, maintaining harmony between sustainable development and quality of life forcitizens, while promoting safety and saving.

### Info



For more information on the different solutions compatible with this luminaire, consult the following BIDI codes or on the web www.prilux.es