
## **Austin Moore Hip Stem System**

Surgical Technique



Biotech GmbH Hauptstraße 113. 56598 Rheinbrohl Germany Tel: +49 2635 92221-0 Email: office-de@biotech-medical.net

Email: office-de@biotech-medical.net

www.biotech-medical.com



REF: VB-001-PROSP-ST-08-EN-00

Revision
2
Publication date:
01.04.2022

(€1011

"Movement is Life"

#### The philosophy

- -proximal fixation of the implant is crucial in the success of the surgery
- -a tigth fixation gives mechanical stability and allow the grafts in the fenestration to consolidate, making it a self-locking device
- -this prevents over-loading of calcar no subsidence, no loosening, no failure

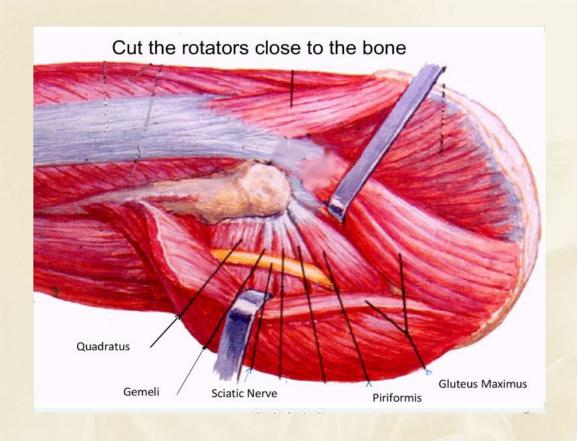
#### **Proximal fixation**

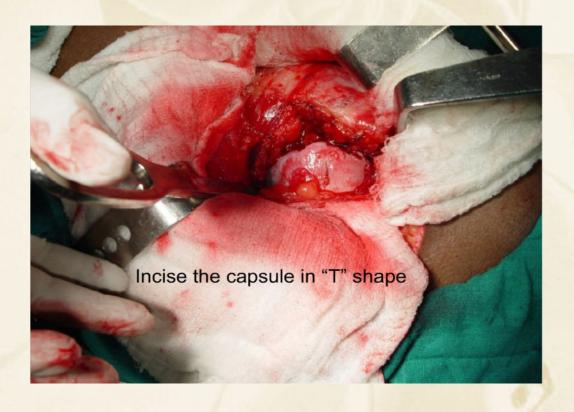
#### Impaction grafting:

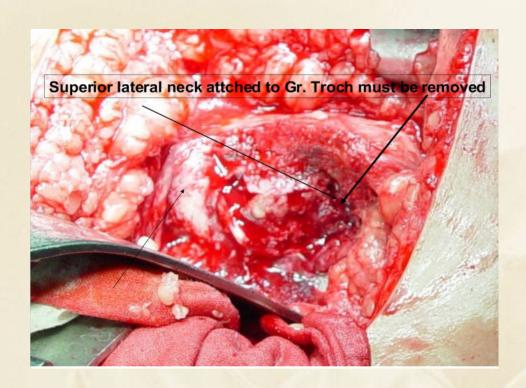
- -the most important area is the medial side near calcar. Graft should be inserted when nearly half of the prosthesis has gone inside
- -fill the fenestrations of the prosthesis with bone grafts, as the prosthesis advances into the canal
- -the collar of the implant should not over-hang ont he calcar
- -if done properly, it should rest ont he neck kand will compress the grafts

#### Posterio-lateral incision





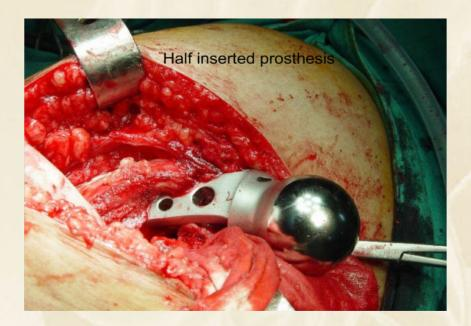


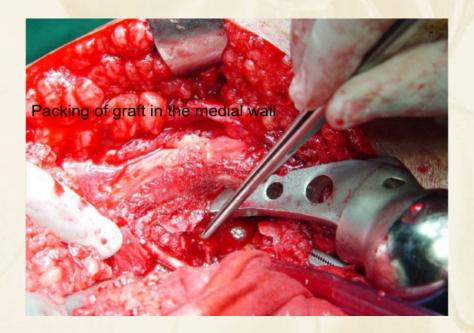


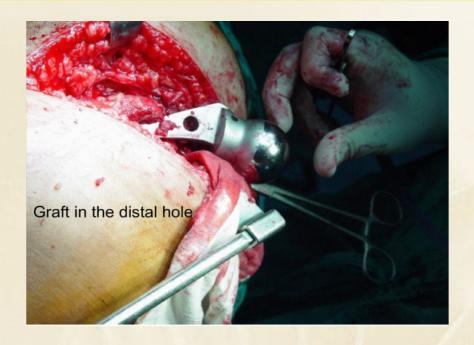


### **Selection of Implant**

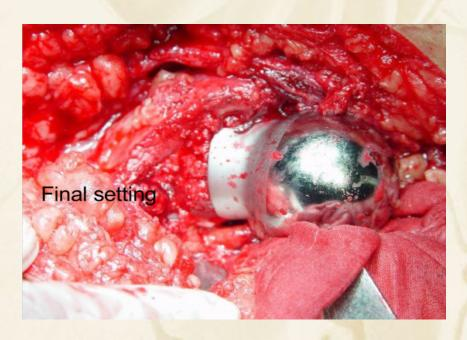
- -Pre operative planning
- -Intra-operative planning
- -Correct head diameter
- -Correct stem width
- -Correct length of collar
- -Cement
- -Tension band wiring

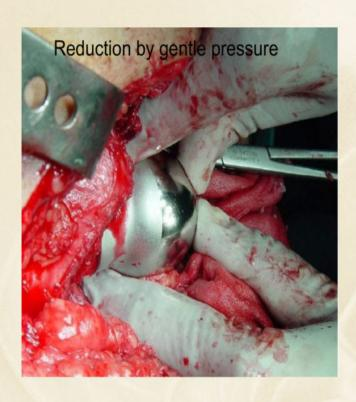


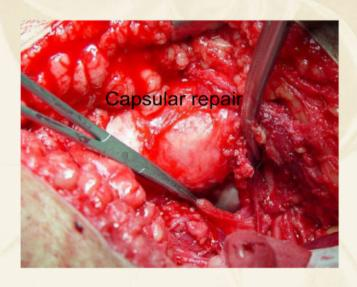














# "Movement is Life"

Biotech GmbH Hauptstraße 113. 56598 Rheinbrohl Germany Tel: +49 2635 92221-0

Email: office-de@biotech-medical.net

www.biotech-medical.com

REF: VB-001-PROSP-ST-08-EN-00

Revision
2
Publication date:
01.04.2022.

(€1011