

LED SPORTS LIGHTING - DIRECT & IN-DIRECT







2707 Satsuma Dr. I Dallas, TX 75229 I Ph: 800.225.0727 Techlight@Techlight.com I www.techlight.com

CASE STUDY & TESTIMONIALS

Cliff Drysdale Tennis Announces Exclusive Partnership with Techlight

Cliff Drysdale Tennis, a Troon Company, has announced an exclusive partnership with industry leading lighting company Techlight. The partnership makes Techlight Cliff Drysdale Tennis and Troon's preferred lighting vendor for all tennis, pickleball and paddle lighting structures.

CLIFF DRYSDALE TEN US A Troon Company

> "This is a fantastic partnership for our clubs and partners," said Scott McCulloch, Chief Operations Officer for Cliff Drysdale Tennis. "Techlight's products are always high quality and provide facilities with the best lighting structures in the industry. As we take on new contracts and build new courts, Techlight will be a major asset in our growth."

Joey Hanf Cliff Drysdale Tennis Media Contact

TECHLIGHT indoor LED sport fixtures enhance the game experience for both players & spectators. Their rugged construction and engineered performance provides energy efficiency and extended service life. Not only will you be saving on energy bills by decreasing your electric consumption by half vs. Metal Halide and traditional fluorescent fixtures, your long term maintenance cost savings will also be appreciated by utilizing these LED fixtures.

HAT TO EXPECT

The outstanding lighting technology within both fixtures, at >80 CRI in 4000K or 5000K, provides superior visibility on the courts. The ability to see the ball clearly is critical to your members and guests. The superb light distributions from our fixtures will allow you to see the speed and spin of the ball, critical to a professional style match. Mounted at the correct heights, which our in-house experts will assist you with, and that appropriate light distribution, you will also eliminate any possible glare issues which other fixtures don't solve.

With minimal noise pollution, unlike the constant buzzing of typical Metal Halide ballasts, our fixture is quiet and does not distract from the concentration of the players. Our State of The Art LED High Bays, will allow your club to get a remarkably notable, first-class, high-performing fixture.

STILL NOT CONVINCED ABOUT THE LONG TERM SAVINGS?

Labor Savings:

48 LAMPS X \$82.50 =

\$3,960

to change twice every year. Over

the life of the LED @ 10-12 years

(960 lights) =

\$79,200

(@ current labor rate of \$165/hr)

kWH Reduction:

Aprox.

\$1,677.30 kWh (based on new LED light portion of utility bill)

Annual Savings with New LEDs

were calculated on an avg. use of 4 hrs/day, 7 day/wk, 52 weeks/year for tennis court lighting multiplied by the national average of 0.10 kWh.

Maintenance Savings: 48 LAMPS X \$75/LAMP =

<u>48 LAMPS X \$75/LAMP =</u>

\$3,600

per re-lamp every 3 years. Over life of the LED @ 10-12 years (FOUR re-lamps) =

> (does not include lift or electrician)

48 BALLASTS X \$200


\$9,600

per ballast every 6-7 years. Over the life of the LED @ 10-12 years = (TWO re-ballasts) =

> (does not include lift or electrician)



10 year Combined Savings: LAMPS = \$14,400 BALLASTS = \$19,200 LABOR = \$79,200 10 years = \$112,800 1 year = \$11,280 1 month = \$940



8- 6-Brick Scimitars vs 8 Metal Halides

* You can see by the pictures above how our LEDs produce such a clearer and more even distribution of light across the playing surface giving you the best playability on the market, with tremendous energy and maintenance savings!

4- 4-Brick Scimitars vs. 8 Metal Halides

WHY IS THE HOLH THE DIRECT LIGHTINIG SOLUTION FOR YOUR SPORTS FACILITY...?

ABOUT THE HOLH

Others claim it, but we will PROVE it!

At 150 lumens to watt (140 lumens per watt for larger modules) we have proven time and time again, to be the best in the Sports Lighting business! Our 52L 346 Watt module uses Class II long life LEDs and high efficiency drivers that produce 150 Lumens per watt. Premium grade components make this an industrial grade LED High Bay for your Sporting Complex.

It is built with 0-10V dimming standard, producing a wide range of output options; from 52,000 to 96,000 lumens. LEDs available in 4000K and 5000K with a CRI >80.

Our HOLH is the latest in LED technology. More efficient, smaller, longer lasting, and brighter. At 340 watt and 4ft x 1ft in size, the new 4D design is compact without sacrificing performance. It projects a very wide light from a very small body.

With Bluetooth and PIR options available, this Stem Mounted, Direct Light, High Output, Highbay fixture has all the latest and greatest of technology! Plus superior performance, in a time tested, proven, safe, and efficient package. WHY IS THE TIHB THE INDIRECT LIGHTING SOLUTION FOR YOUR SPORTS FACILITY...?

ABOUT THE TIHB

Drop the Cord, we've got you covered!

With 3 different mounting options, this Indirect Sports Lighting Fixture will surely fit your needs while exceeding your expectations!

Our TIHB 4D module is almost 190 lumens to watt (160 for larger modules). In 2 module configurations (4D and 6D) it exceeds most others lumen output at a Max of 99,000 lumens. 2 color temperature options of Neutral White, 4000K or Cool White, 5000K with a CRI >80

The TIHB also has built with 0-10V dimming standard, with Class II long life LEDs with exceptional horizontal and vertical performance. Engineered for exceptional thermal performance using lightweight aluminum thermal LED heat sinks, it meets US and Canadian safety standards, -40°C to 50°C ambient operation. Open structure design allows for natural convective cooling.

With the Internal Fast-Blow Fuse and LED Battery Pack options, you will never be left in the dark. Modular wiring drop cord may be factory installed (contact your sales representative for details).

HOW WE PROVE IT

Photometerics

Our Project Management Teams support Photometry Experts, Mechanical and Technical Engineers. Every luminaire designed, built or shipped from our warehouse is pretested for optimal performance. Our photometry experts can determine how a certain fixture will look in any setting. IES files are created to hold this data and share with the end customer, project manager or lighting designer for specified projects. We get these IES files and light radiation/photometry renderings from our in-house Goniophotometer and Integrating Sphere (shown below).

1000



Once all angles and light distribution have been measured (and these take hundreds of measurements), a map of the fixture is drawn up, offering a graphical representation of its performance. Besides the obvious problems of such as burning extra watts, costing money, and the risk of putting out too much light, there can be dramatic differences between fixtures in their lighting patterns and distribution.

Accounting for these subtle (or not so subtle) differences is what makes photometric concepts and drawings so important for a lighting project of any size. But it is a must for projects that demand precise lighting for security or efficiency reasons. And our in-house experts are able to provide cutting edge optical and light measurement data for your projects.



For more information or Specification Info go to our website at <u>www.techlight.com</u> or call 1-800-225-0727.

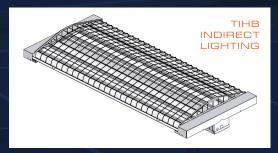
HOW WE DELIVER


TIHB LUMINAIRE CHARACTERISTICS

Hime

With a variety of output options and color temperatures to choose from, the TIHB will provide exceptional performance for any level of play.

1	Lumen outputs shown are the same for either the 4000K or 5000K CCT.										
	# of LED Modules	Delivered Lumens	System	LPW	L70 @ 25°C	Amperage Draw					
		VWD	Wattage	LPW		120V	208V	240V	277V	347V	480V
	4D	50,460	267	189	>50K	0.45	0.78	0.90	1.04	1.30	1.80
	4D	55,505	307	181	>50K	0.39	0.68	0.78	0.90	1.13	1.56
	4D	60,372	352	172	>50K	0.34	0.59	0.68	0.79	0.99	1.36
	4D	66,206	415	160	>50K	0.29	0.50	0.58	0.67	0.84	1.16
	6D	69,837	359	195	>50K	0.33	0.58	0.67	0.77	0.97	1.34
	6D	75,689	401	189	>50K	0.30	0.52	0.60	0.69	0.87	1.20
-	6D	79,507	430	185	>50K	0.28	0.48	0.56	0.64	0.81	1.12
	6D	85,108	477	178	>50K	0.25	0.44	0.50	0.58	0.73	1.01
	6D	90,559	527	172	>50K	0.23	0.39	0.45	0.53	0.66	0.91
-	6D	95,859	582	165	>50K	0.21	0.36	0.41	0.48	0.60	0.82
	6D	99,309	622	160	>50K	0.19	0.33	0.39	0.45	0.56	0.77





HOLH LUMINAIRE CHARACTERISTICS

With a variety of output options and color temperatures to choose from, the HOLH performance will not go unnoticed.

	Lumen outputs shown are the same for either the 4000K or 5000K CCT.										
	# of LED Modules	Delivered Lumens	System	LDW/	>50K L70	Amperage Draw					
		VWD	Wattage	LPW	@ 25°C	120V	208V	240V	277V	347V	480V
	4D	51,552	346	149.10	>50K	2.9	1.7	1.4	1.2	1.0	0.7
	4D	53,776	366	146.80	>50K	3.1	1.8	1.5	1.3	1.1	0.8
	4D	56,120	386	145.40	>50K	3.2	1.9	1.6	1.4	1.1	0.8
	4D	58,664	407	144.30	>50K	3.4	2.0	1.7	1.5	1.2	0.8
	4D	61,200	427	143.30	>50K	3.6	2.1	1.8	1.5	1.2	0.9
	4D	63,820	448	142.50	>50K	3.7	2.2	1.9	1.6	1.3	0.9
	4D	66,360	467	142.00	>50K	3.9	2.2	1.9	1.7	1.3	1.0
	5D	70,150	483	145.40	>50K	4.0	2.3	2.0	1.7	1.4	1.0
	5D	73,330	509	144.20	>50K	4.2	2.4	2.1	1.8	1.5	1.1
	5D	76,500	534	143.30	>50K	4.4	2.6	2.2	1.9	1.5	1.1
	5D	79,775	560	142.50	>50K	4.7	2.7	2.3	2.0	1.6	1.2
	6D	84,180	579	145.30	>50K	4.8	2.8	2.4	2.1	1.7	1.2
	6D	87,996	610	144.30	>50K	5.1	2.9	2.5	2.2	1.8	1.3
	6D	91,800	640	143.40	>50K	5.3	3.1	2.7	2.3	1.8	1.3
	6D	95,730	671	142.70	>50K	5.6	3.2	2.8	2.4	1.9	1.4



For additional information, please contact us at **800.225.0727** or find your local sales representative at www.techlight.com



Our Lights are DesignLights Consortium® Qualified.

The DesignLights Consortium™ promotes quality, performance and energy efficient commercial sector lighting solutions through collaboration among its federal, regional, state, utility, and energy efficiency program members, luminaire manufacturers, lighting designers, and other industry stakeholders throughout the US and Canada. Please go to www.designlights.org or the current Qualified Products List. Further details about qualified models may be found under Family Models.

All of Techlight's products meet Federal ARRA (American Recovery and Reinvestment Act) Guidelines and are proudly engineered and manufactured in the USA.



TECHLIGHT • 2707 SATSUMA DR. • DALLAS, TX 75229 • PH: 800.225.0727 • FX: 214.350.0591