INSIDE

VIEW FROM THE CAB

MODELING WATER

MALLERY AWARD !

SPRING JOINT MEET

DIVISON UPDATES

GSD 50TH MILEPOST

GSD 50TH BASH

TIMETABLE

GSD'S WINTER MEET

2

3

The HISTLE POST

The Official Publication of the Garden State Division of the NMRA Northeastern Region

STATEN ISLAND, PART 2!

10 The Garden State Division's winter meet marks two meets in a row where weather had an im-11 pact. The fall meet was nearly disrupted by Hurricane Sandy and the winter meet was 12 postponed due to snow. Fortunately, the new date worked for the 40-50 members that attended.

This is the second year in a row that Staten Island played host to the division. And, 2013 was just as successful as 2012.

New officers to the division were voted in. the Mallery Award was presented to Bruce DeYoung for his outstanding modeling in 2012, clinics on operations and stained glass were presented by Joe Calderone and Chuck Diljak and were well received, and we had time left over for Bring 'n Brag, where members brought in models to talk about as "mini-clinics".



Bruce DeYoung (left) is presented with the 2012 Mallery Award by Ciro Compagno, GSD President, for his trio of HOn3 scratch built cars. Photo by Chuck Diljak



NER T NMRA

Spring Issue 2013

The afternoon was just as busy as the morning,

with three HO layouts open for tours. Everyone had an oppor- It took many people to make this event a success. And, your tunity to see the developing New York Central layout of Bob division officers are working hard to make each GSD event Schmidt, the very large and very sceniced Pennsy layout of memorable and fun for the members. So, no matter what Joe D'Agostino, and another well-sceniced D&RGW layout by mother nature throws at the division, it still seems to find the Frank Russo. sunshine.

Photographs of the meet are on Page 6



Who is this guy?

me. I hope to prove to you and everyone in Divisions webpage. I have a local division to an all-new high.

trains?" I paused for a few seconds, and Whistle Post. responded, "I have a Lionel Train Set in my As a Manager for a insurance company, I do wrong? Why does it derail repeatedly? I be pleasantly surprised how we are a fun abandoned the layout and started over and very knowledgeable bunch of guys As we look at the last few meets we are this area into a full blown paper mill. I again by successfully building a small dio- that cares and want to help you be a better encouraged to see that attendance has had relocated some track but basically rama with just straight track. Was this how I model railroader. Look, it happened to me! was going to learn? While browsing the W

our Division that I represent you. I thank interesting. I sent an e-mail to webmaster summer meets. As with the changing of the Lately work on my own free-lanced

by President Ciro Compagno

attic that I take out once and while." He lead a team of engineers to delivery timely, Our primary goal is to keep on improv- way to represent the prototype. Well then explained, with great passion, his high-quality consulting services to clients. It ing the division meets which is our main one thing lead to another and as I operbrass locomotive collection, models he built is no different a mission: as a President for deliverable to you the division member. ated the area I kept adding to the interover the years, and the history of railroads. the world's greatest hobby, lead the Board The meet is where we can share our change and then considered extending My interest grew, as I learned more about of Directors to deliver timely, efficient and talents and enthusiasm for a hobby I the track to a branch line that would model railroading. That co-worker eventu- high-quality volunteer services for the ben-|know we all love so much. So as always extend from the back of the layout and ally moved on. However, I continued my efft of our membership. Working in a volun-11 ask you reach out myself at the email up and around my backdrop to a new quest and built my first 5 x 9 ft. layout using teer organization is very different and even listed on the left panel; or anyone else area which is about 14 feet by about a an Atlas track plan. I spent months building more challenging. It is only by the hard on the board to see how you help. We foot and half wide. My concept was to the benchwork, roadbed, track work, etc. I work of the Board and learning from our are always in need of locations to host have this as a small town off the main bought my first locomotive, and put it on the successes and failures that we have grown meets, clinicians, models etc. It is no with runaround track and several industrack to test run. When it hit the first turnout, to where we are today. I am confident we small task to bring these events togeth- tries. After running this area for a while I it derailed. After an hour of frustration to will continue to grow and accomplish great | er a meet so any help is greatly appre- had decided that this just did not work keep it on the track, I gave up. What did I things. So, join the Board and me. You will ciated.



by Editor Joe Calderone

GSD and other musings!

First, thanks members for supporting for internet, I found the NMRA Regions and With the winter meet well behind us its port the division! now time to look forward to the spring and

Norman, and the entire Board of Directors, with my diorama photos in 2005. That web- seasons so to we have seen our division D&H Susquehanna division HO scale for raising the bar and bringing this Division master was the past-President Tom Wort- change and grow. We have new team RR, work has slowed down guite a bit mann. Tom saw potential, and reached out members on the board and changes in but overall I have been happy with the Now, who am I? I started, like many, wak- to meet with me. I have been an active the leadership of the division which progress. One section of the railroad ing up one Christmas morning in the late Board member including the Division Sec-should position us well for the future. It that I have focused on is my branch 1970s with a Tyco General set. It was a retary for the past eight years. My is not with out thanks to Norman line. When I had originally started the simple figure eight. Nevertheless, the seed knowledge of the hobby and NMRA is ex-Frowley and Tom Wortmann who help layout I had wanted to put in a static was planted. The interest continued for a ponential since my first talk with Tom. In get the division on the right track interchange in Sidney NY. On the protocouple of years until abruptly halted by pu- addition, the friends I have made are unbe- (pardon the pun!). We are continuing to type the NYOW crossed the D&H douberty. Then, one morning in 2001, a co-lievable. Today, I am actively building my reach out to you the members to get ble track mainline until the NYOW went worker saw a NYC subway map posted on second HO scale layout Richmond Harbor involved bring others in to the grouped defunct in the late 50's. The intermy office wall. He asked me, "Do you like Railroad, which you may have seen in the and help us expand what we can deliver change was added as I been reading to the division.

been picking up and we are enjoying kept the same track but now have one the turnouts so come on out and sup- big industry to switch. More to follow!

about having one in the model railroad press so I thought it would be a good and after talking with some fellow modelers I came up with the idea of turning

WHISTLE POST

AT THE THROTTLE

MODELING WATER- WITH CRAFT VARNISH

President Ciro Compagno richmondharbor@verizon.net

Vice President Chuck Diljak nj_jerryd@yahoo.com

Treasurer Bob Dennis maurrob@hotmail.com

Secretary and Youth Program Chair Anthony Piccirillo anthony13trains@ptd.net

Director and Public Relations Chair Andrew Brusgard ajb1102@comcast.net

Director , Editor and New Jersey Division Liaison Joe Calderone gsdwhistlepost@yahoo.com

Director and Membership Chair Tom Casey tcasey@co.bergen.nj.us

Director and Achievement Program Chair Bruce De Young bdeyoung@optonline.net

Director Tom Wortmann miskyrails@msn.com

Director Jim Fawcett jimfawcett@comcast.net

Director Jim Homoki heavyelectric@netscape.net I recently brought my Staten Island Railroad Travis Branch diorama to the Garden State Division winter meet which took place on Feb. 16th on Staten Island. The N scale scene is a fairly accurate representation of the marshlands around Prall's creek on Staten Island's West Shore. The main scenic element of the scene is "water." Many meet attendees wanted to know how I modeled the realistic water.

When I started scenery work on my home layout I needed an inexpensive and effective way to model a glossy, wet marsh. I've used two-part resins, such as Enviro-tex and Chemco casting resin, in the past. Most mixtures were smelly and messy and had a very long drying time. Chemco was notorious for melting my foam scenery base, making a base coat of plaster a necessity for waterway scenes. I did not want to use these products on my most recent projects. I needed to find an alternative.

I always like browsing the craft-paint section of my local Michaels or A.C. Moore store for scenery colors. One day when I was looking for earth-tones for my N scale Staten Island themed bookcase layout at home I stumbled across Outdoor Gloss Sealer distributed by Plaid Paints in their Folk Art line. I was intrigued by this 8 oz. bottle of polyurethane varnish. I took it home and tried it on a 2 inch by 3 foot section of NY harbor on my layout. I painted the foam base with Delta Ceramacoat Black Green craft paint. I created a dam with styrene and masking tape. I let the first coat dry for a day and added light green dabs of paint by the pier wall to represent algae growth. When the paint dried I poured another 8 oz bottle of the varnish. After letting the surface coat dry for 48 hours, I had realistic algae growth in between the two coats. I was very happy with high gloss, reflective surface.

I was so pleased with the acrylic varnish that I decided to use the same product on my newest diorama project. Over 60% of my

This photo shows a sliver of New York Harbor at St. George Yard on my N scale Staten Island Rapid Transit North Shore layout.



▲ The photo above shows a trash train crossing Prall's Creek on my N scale Staten Island Railroad Travis Branch diorama.



by Marc Pitanza

(Continued from page 3)	Learning Points:	The Paul Mallery Trephy Award		
	\Rightarrow Use Plaid Folk Art Outdoor Gloss	The Paul Mallery Trophy Award		
	Sealer #861 to model water scenes			
	on your diorama or layout	by Bruce De Young A.P. Chairman		
	\Rightarrow It is virtually odorless and water	by Bruce be roung A.r. onannan		
and the second second second second	based	De chama an d		
PLAID*	\Rightarrow Paint foam or wood base a dark	Background:		
fölkfirt SOR	shade of green or blue. Black would	The Summit-New Providence HO Railroad Club, Inc. created the Delaware Tro-		
GLOSS SEALER BDILLER	work well to represent very deep	phy II as an Award to recognize Ingenuity in Model Building in the Northeastern		
SOLANT EXTERIBUR	bodies of water	Region of the NMRA. The first recipient was in 1974 and the last was in 1988.		
PARA EXTERIORES	\Rightarrow Let primary coat dry for 48 hours	After that, the award lay dormant for two decades. In 2008, the Garden State		
* Durable, Polyurethait * Nen-Yellowint	before adding another coat (thinner,	Division (GSD) of the Northeastern Region (NER) revived this trophy and re-		
* Durable, polyarethne * Non-jamissant * Dura-jamissant	brushed on coats dry within 2 hours)	named it the Paul Mallery Trophy in honor of the late Paul Mallery (1918-2004).		
No se marillenta Net 8 ft. oz./236 mt	\Rightarrow While wet, the top coat can be	Paul was not only one of the early icons of model railroading, but also a prolific		
		author of over 300 modeling articles and books, a founder of The Model Rail-		
	screwdriver to create movement or	···· · · · · · · · · · · · · · · · · ·		
	"waves." You can use a brush to	was Master Model Railroader No 4.		
▲ Plaid Folk Art Outdoor Gloss	create texture on the surface.	Purpose:		
Sealant 861. Available at Michaels	After dry, eit heal, and enjoy your realistic	-		
and AC Moore for about \$6 a bottle.	After dry, sit back and enjoy your realistic body of water.	The Directors of the GSD revived the award for two reasons: to encourage		
Travis Branch diorama uses "water"	body of water.	members of the GSD to build quality models, thereby advancing the art of mod-		
scenery. On this diorama I painted the		el railroad model building; and to encourage members to enter contest quality		
marsh areas with Black Green craft		models in the modeling contests offered at the Annual National Convention of		
paint. I then added Vallejo Panzer Aces		the NMRA or at the Annual Conventions at the Region Level. So, only models		
337 Highlight German Black and 302		that have been entered in one of these contests within the past year can be		
Dark Rust to the edges of the landforms		submitted for consideration for the Award.		
to represent the muddy banks. Before		The detailed rules of the Paul Mallery Trophy Award can be found on the GSD		
pouring the varnish, I installed details like		website at this link: <u>http://www.nergsd.com/docs/Paul_Mallery.pdf</u>		
branches, low lying grasses and even		website at the link. <u>http://www.herged.com/doco/r_ddi_i/iditery.pdr</u>		
rusty shopping carts. I wiped the base		Recent History:		
with a damp paper towel to lift up any	♦ Carl Fuchs, Glen Rock, NJ			
dust or dirt that was left from the initial	◆Thomas E. Digby, Newton, NJ	Since its rebirth in 2008, the Award has been presented to a GSD member		
scenery work. The Travis Branch diora-	♦ Andrew Plank, Bridgewater, NJ	each year. A summary follows.		
ma took three 8oz bottles of the Folk Art				
varnish to fill. The coats were especially		Year Winner Category Scale		
thick, so I waited 3 days between each coat. The wet varnish has a cloudy,	 Emil Walerko, Hackensack, NJ 	2008Norman Frowley, MMRStructuresHO2009Chuck DiljakStructuresHO		
milky tint to it but it dries completely		2010 Norman Frowley, MMR Structures HO		
clear. The only realistic element missing		2011 Tom Piccirillo, MMR Structures O		
from my scene was the signature swamp	♦ Rocco Maley, Haskell, NJ	2012 Bruce De Young Cars HOn3		
smell!	♦ George D. Aue, Hopatcong, NJ	, , , , , , , , , , , , , , , , , , ,		
	♦ Joseph Stypulkowski, Somerset, NJ			
		(Continued on page 5)		

THE CLUB CAR

Garden State Model Railway Club 575 High Mountain Road North Haledon, NJ 07508 www.gsmrrclub.org

The Model Railroad Club 295 Jefferson Avenue Union, NJ 07083 www.tmrci.com

New York Society of Model Engineers 341 Hoboken Road Carlstadt, NJ 07072 www.modelengineers.org

Pacific Southern Railway Club 26 Washington Street Rocky Hill, NJ 08553 www.pacificsouthern.org

Ramapo Valley Railroad Club 620 Cliff Street Ho-Ho-Kus, NJ 07423 ramapovalleyrailroad.com

Bound Brook Presbyterian Railroad Club (BBPRR) Bound Brook Cemetery Office Building 500 Mountain Avenue, Bound Brook, NJ 08805 <u>Riley1644@verizon.net</u>

SEND CLUB INFORMATION TO MEMBERSHIP AND CLUB CONTACT: TOM CASEY tcasey@co.bergen.nj.us (Mallery Award Continued from page 4)

As stated above, this year I won the award for scratch building three pieces of HOn3 rolling stock and then entering them in regional competitions. I actually showed them at the MER Convention in Cary, N.C. in October 2011 and again in the SER Convention in Gatlinburg, TN in May 2012.



▲ Scratch built HOn30 gondola by Bruce DeYoung which qualified for the Mallery award.

I would encourage members of the GSD to prepare a model for consideration for the Mallery Award. You might already have completed such a model and have it sitting on the layout or on a shelf. In broad strokes, you have to build a model, and have it entered in a contest at either the National Convention or a Regional Convention within the year of the award for it to be considered. To qualify, the model must have been substantially completed by the member within two years of its entry in the contest. To be considered, the model does not even have to earn a "Merit Award" in the contest. (Check the rules for complete details.) Not going to one of the Conventions? I'll bet some other member of the GSD is, and would be willing to transport your model and paperwork for entry in the contest. Not comfortable with completing the paper work? I would be happy to help. For help with the paperwork or help in finding someone heading to a Regional or the National Convention, just contact me at bdevoung@optonline.net.



▲ This HOn3 car is based on a photo found in the series of books covering the Logging Railroad Era in Pennsylvania and was called a "Provisions Car" (Think of a Company Store on rails.)



▲ Bruce's two award winning cars an HOn30 caboose and gondola.

WINTER MEET PHOTOGRAPHS



▲ This is one of the gondolas brought by Jim Homoki to show how a stripwood floor can easily improve a model. Jim presented the car during the Bring-n-Brag session

▼ A scene on Joe D'Agostino's HO scale Pennsy layout.



▲ Tom Griffiths discussing his HO scale combined store front and home, typical of Staten Island, during Bring 'n Brag.

▼ A scene on Frank Russo's HO scale D&RGW layout.





WHISTLE POST

SPRING MEET

MAY 4 2013 9:00 AM

LOCATION

Lakewood Public Library, 301 Lexington Avenue, Lakewood NJ 08701 DIRECTIONS



AGENDA; 9:00-12:00 NOON CLINICS, WORKS IN PROGRESS WHITE ELEPHANT TABLES, , **DOOR PRIZES,** 1:00 PM TO 5:00PM **OPEN HOUSE LAYOUT TOURS**

SRPING JOINT MEET, WITH THE NEW JERSEY DIVISON, LOCATION: LAKEWOOD NJ

Clinics, Works in Progress,


The clinics program for the May joint meet with the New Jersey Division will follow the Works in Progress [WIP] format. For those members and guests not familiar with this format of clinics, and those needing a refresher/review, here is how the meet will be organized.

FOR A GOOGLE MAP, CLICK ON Most meets follow a single program of one or two clinics or presentations for all in attendance. This "one size fits all" works and our attendance figures tell us you like that format. However, many model railroaders need or would like to have an instruction and demonstration in a variety of modeling areas. On occasion, we follow the WIP format of multiple simultaneous clinics covering a variety of modeling areas. You get to choose the topics of greatest value or need. There will be 9 sessions to choose each session will take between 15 to 30 minutes.


Find More at; http://www.nergsd.com/upcoming.html	Table #	Clinic Pre- senter	Clinic Topic	Sessions
Layout tour maps will be provided at the meet!	1	Steve Lang	Scratchbuilding Structures	1 - 4
	2	Bob Judge	Styrofoam Scenery Tech- niques	1 - 4
B Howell Allaire Allaire State Park	3	Mike Pro- kop	Cobblestone Streets	1 – 4
	4	Jim Homo- ki [GSD]	Adding Stripwood Floors to Gondola Cars	1-4
Admin Rd Spring Meadow Bel-A Golf Course Golf Course Allenwood	5	Herb Gish- lick MMR	Detailing Autos and Trucks for Layouts	1 – 4
2 IN AN 2 2	6	Frank Neufeld	Repeat of Building Brass Signals	1 – 2
Ramtown	6	Frank Neufeld	Make Your Signals Work	3 - 4
akewood	7	Glyn Thomas	Resin Casting Techniques	1-4
buntry Club Lakew A E 7% st Ridge Ave (88) Woodlake y 70	8	Chuck Diljak [GSD]	Tricks with Bricks – Acrylic Painting with Makeup Sponges	1 – 4
Lakewood Township	9	George Duve [GSD]	Tortoise Switch Machine Installation	1 - 4

SPRING MEET, LAKEWOOD NJ

Just a teaser of some of the layouts that will be open in the New Jersey Division for the meet. There will be 6 railroads open! Maps will be available at the meet. 0



▲ Industrial area on Jack Menaker's HO scale railroad. ▼





- ▲ Ken Stockton's HO scale railroad.
- ▼ Port scene on Joe Garsiick's HO scale layout.



WHISTLE POST

ABOUT THE

WHISTLE POST

EDITOR JOE CALDERONE gsdwhistlepost@yahoo.com

Associate Editors Circo Compagno richmondharbor@verizon.net

BRUCE DEYOUNG bdeyoung@optonline.net

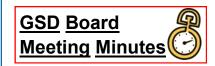
CHUCK DILJAK NJ_JERRYD@YAHOO.COM

PHOTO EDITOR TOM WORTMANN miskyrails@msn.com

SUBSCRIPTION COST: \$10 PER CALENDAR YEAR

SEND ADDRESS CORRECTIONS AND <u>SUBSCRIPTION PAYMENTS TO:</u> ANTHONY PICCIRILLO 748 WEST SHORE TRAIL SPARTA, NJ 07871 anthony13trains@ptd.net <u>COPYRIGHT:</u> © 2013 GARDEN STATE DIVISION. ALL RIGHTS RESERVED. THIS NEWSLETTER MAY NOT BE REPRODUCED IN PART OR IN WHOLE WITHOUT WRITTEN PERMISSION BY THE EDITOR.

The Meeting Minutes and Infonet have now been moved to the GSD website. Clickable links provided below. Also links have been inserted for the hobby dealers on the right panel. Please click on any of the pictures to link to the dealers.







Daily 10AM - 6PM Wed and Fri 10AM - 9PM Sun Closed

www.themodelrailroadshop.com

THE BIG LITTLE RAILROAD SHOP

63 West Main Street, Somerville, NJ 08876 Hours: Tuesday-Friday 11:00 am-7:00 pm Saturday 11:00 am-5:00 pm Sunday 12:00 pm-4:00 pm

"NOT JUST TRAINS" Slot Cars, Plastic Kits, Modeling & Diorama Supplies Too!

> **908.685.8892** www.biglittle.com e-mail: jan@biglittle.com

We seek members who would like to give a clinic at our Division Meets. If you can present a clinic, <u>ANY topic, prototype, modeling or general</u> <u>interest</u>, you will be helping your fellow model railroaders enjoy their hobby and have fun while doing it! A video projector and screen will be available to assist your presentation. Fancy graphics are not required, just be prepared to demonstrate and explain the topic. We'll even help you set up your presentation to get you started. Did you know Clinics count towards Author and Volunteer AP credit?

We are currently looking for more clinics to fill up our meet schedule for the year. In addition we need new meet locations! Please contact Jim Homoki at heavyelectric@netscape.net Thanks!

Not getting the bi-monthly NMRA eBULLETIN?

The new **NMRA eBulletin** comes out every other month near the 1st of the month. Either your SPAM filter is blocking it, or you need to update your email address with us. Go to

http://www.nmra.org/member/content/member-info-update



COME CELEBRATE OUR 50TH!

Start Planning! Mark July 27th on your calendar! This is the day that the Garden State Division will celebrate its 50th anniversary. And what a celebration we are planning. After all, this is a major milestone for the Garden State Division! So, reserve your afternoon for it.

The two main events for the afternoon are presentations by Tony Koester and Rob Pisani. Tony's presentation will cover "Tales of Well Known Model Railroaders." Tony has crossed the paths of probably all of the well known model railroaders based on his model railroad careers at Carstens Publications, Kalmbach Publications, and the NMRA.. From those experiences, alone, he should be able to delight attendees with all of the tales he has to tell.

Rob is the Vice President of product development for both Atlas and Atlas O. Rob will be giving a presentation on "Manufacturing in China." Given the issues model railroaders have had in recent years on getting products from the major manufacturers, this presentation should be very enlightening. Rob's presentation should provide a unique insight into what has been going on with manufacturing in China.

We also expect officers from the NMRA National Headquarters and Northeastern Region to be on hand for the event. And, we will give them an opportunity to greet those in attendance.

But the afternoon won't just be presentations. We are also going to have a popuar vote the categors So, bring all the na STATE STATE lar vote on models. Space will be set aside for models brought by attendees in the categories of structures, cars, steam locomotives, and diesel locomotives. So, bring all the models you can!

In between the festivities, a dinner is also planned. A catered buffet is planned for the festivities!

> How much, do you ask? If you reserve ahead of time, it will only cost \$15. And, if you are uncertain about attending, you can always purchase at the door for \$18.

In the next few weeks, we will be sending out more information about the event. We hope you join us on our 50th! 🖤

See our web site for updates!



▲ The exterior of the VFW Hall in Sparta NJ, the site of the GSD's 50th anniversary celebration.

A view of the VFW Hall's interior.



STORY BY CHUCK DILJAK **PHOTOS BY ANTHONY PICCIRILLO**

1963 I 2013



1968⁶⁰ people attended the passed away. Jersey Division in Camden. The division's "Little Convention" was held in Newark. 50 members attended the June Branch. meet at the Watchung Valley Model Railroad Club at the Iselin station. Attendees watched the passing of Robert F. Kennedy's funeral train during the meet. A pic- Union to tour the club's new facility. And, nic was held at the New Hope & Ivyland the division's "Little Convention" was Railroad. The fall meet was organized by held in Asbury Park. a teen club and held in Hackettstown. There were 280 members as of March. Charles Gerow Jr. became chairman of the division. Rix Beals replaced Paul bury Park. The Watchung Valley Model Mallery as editor of the Whistle Post. A Railroad Club in Rahway and the Model new award, the Whistle Post Award, was Railroad Club in Union hosted meets. awarded to Pete Huggar. The division Workshops were held at the meets on attempts to bid for the national conven- track layout and weathering. tion in Newark. The presenters did not make it to the San Francisco convention in time to present the bid. The 1971 convention was awarded to Great Britain, Union, Morristown, and Scotch Plains. A instead.

UNew Jersey Division was held. The division's "Little Convention" Garden State Division/Sunrise Trail Diviwas held in Asbury Park and the sum- sion was also held in Union, NJ. mer meet is held in Morristown. The division's annual picnic was held in North Arlington at Riverside Park, home of the Eastern Live Steamers. The NER's fall The Model Railroad Club in Union hosted convention was hosted by the division in a workshop meet on making trees, brush East Orange at the Hotel Suburban.

The division held meets at the Ramapo Valley club in Ramsey, the Cherry Hill Model Railroad club in Merchantville and New Providence. Ernie Mikus, former chairman of the division and a founding member,

72 The division held meets in Advertision Long

A meet was held at the ✓ Model Railroad Club in

The division's "Little Convention" was held in As-

Meets were held at the Model Railroad Club in couple of the meets featured workshops on home casting, building an all brass OGOA joint meet with the new tank car, and printed circuit boards. A tridivision meet of the New Jersey Division/

> The division hosted a meet in East Brunswick. and grass. The division hosted a workshop in Scotch Plains on structures.



It's taken us 50 years to make this car.

It's the official GSD 50th Anniversary car inspired by the Central Railroad of New Jersey's "Coast Guard" scheme from the 1960's. By basing it on the CNJ, this car will easily blend with your existing car fleet. This special HO scale 40 foot single door steel box car by Accurail features the GSD logo and car markings. The kit also includes a second number, 2013, as a decal.

Order your limited run car today. Just \$25 plus \$6 shipping or save the shipping and buy it at a GSD meet. We expect this car to sell out fast!

Make checks payable to the NMRA Garden State Division. Mail your check and this form Tom Wortmann, 68 Carmel Avenue, to: Staten Island, NY 10314

Name	
Address	
City	
State	Zip
Quantity	Amount Enclosed:





THE TIMETABLE

Saturday, May 4th. GSD/NDJ joint meet Lakewood NJ. WIP clinics, layout tours

http://www.nergsd.com/upcoming.html

Saturday-Sunday, 4/13-14/13, Great Scale Model Train Show, Maryland State Fairgrounds, 2200 York Rd, Timonium, MD. Saturday, 9AM -4PM. Sunday 10AM-4PM. General admission \$9, children under 15 Free, Family \$18. For more information: www.gsmts.com

Friday-Saturday, 5/31-6/1/13, New England/Northeast Prototype Modelers Meet, Canton Community Center, 40 Dyer Avenue, Collinsville, CT. For more information: www.neprototypemeet.com

Saturday-Sunday, 6/22-23/13, Great Scale Model Train Show, Maryland State Fairgrounds, 2200 York Rd, Timonium, MD. Saturday, 9AM -4PM, Sunday 10AM-4PM. General admission \$9, children under 15 Free, Family \$18. For more information: www.gsmts.com

Saturday, 7/27 GSD Summer meet and 50th Anniversary 2:00 - 6:30 p.m. Veterans of Foreign War Hall 66 Main Street Sparta, NJ 07871 \$15 with advanced registration and \$18 at the door. More info can be found at; http://www.nergsd.com/upcoming.html

Sunday-Saturday, 7/14-20/13, NMRA Convention. National "Peachtree Express," Atlanta, GA. For more information: www.nmra2013.org

Thursday-Sunday, 10/17-20/13, NER Regional Convention, "Tracks to Lakeport 2013", Laconia, NH. For more information: http://seacoastnmra.org/seacoast/Welcome.html



11

date in the mailing label corner identifies when your subscription ends \rightleftharpoons 1/12 32 Hillside Ave Monmouth Jct NJ 08852

Calderone