

ESCAPE X AANGE









#### THE ESCAPE X AANGE

Discover the ESCAPE X & XR models, the ultimate dirt bikes! Because of its unique and special design (small size, feather-weight, longest range, excellent power delivery, and handling), X and XR answer the needs of riders looking for a high-performance motorcycle that's simple and easy to ride.

Particularly proficient at technical riding, it has incredible usability in the nastiest terrain and is easy to use for every skill-level and style of riding.

**READY FOR ADVENTURE?** 







# 







# 



#### ALWAYS FUATHER...

EM equipped the Escape X with a huge 3.5 KWh battery paired with a powerful but energy-efficient powertrain. This combination delivers the farthest range in the off-road market!

# en enviveet

#### THE ESCAPE X RANGE IS FITTED WITH THE MOBILE CONNECTI-VITY APPLICATION

- All-new connectivity via the EM mobile app (ios & Android, depending on the list of compatible devices).
- Access to all important information about your EM motorcycle and your rider profile.
- Customize the settings of your EM motorcycle with an engine behavior configurator to adapt the performance of your EM to the type of terrain, your riding style and your skill level.
- Lock and unlock your EM motorcycle.
- Contact interface, EM news and real-time diagnostics









/h speed while off-road on private land. wing EU registration test No 134/2014. and speed depend on the usage conditions and the motorcycle's configurat


MAX SPEED
85km/h\*

RANGE 80km\*\*

WEIGHT 87kg TORQUE 600<sub>NM</sub>

HOMOLOGATION
125cm<sup>3</sup>

# 



#### ADBUSTNESS

Discover Escape X, the modern-age explorer's motorcycle! This bike was built to offer you even more Off-Road possibilities; ready to welcome new enthusiasts into the world of technical enduro, but also capable of delivering satisfaction and performance to more experienced riders.

At ease on all types of terrain, it offers rock-solid toughness and mountain-goat capability. Because of its unique and special design (small size, feather-weight, longest range, excellent power delivery, and handling), X and XR answer the needs of riders looking for a high-performance motorcycle that's simple and easy to ride.

Particularly proficient at technical riding, it has incredible usability in the nastiest terrain and is easy to use for every skill-level and style of riding.

Made in France, Escape X comes with the last EM technology: TFT Screen, EM Connect, Anti-Reverse, Traction Control, PRB (Progressive, Regenerative Brake)...

Ready for adventure?





# EQUIPMENTS

#### **250MM INVERTED FORK**

- With 250mm travel, the suspension is ready to face even the most extreme conditions; feel confident in your suspension even on fast and rough trails!

#### **NEW DESIGN**

- Escape X introduces new EM colors. A deeper blue and a brighter orange. All with a satin finish.

#### MICHELIN ENDURO TIRES

- The Escape X is fitted with enduro-type tires, the cleats will make your bike efficient in any situation!

# EQUIPMENTS





#### **NEW GENERATION BATTERY**

- New 3.5KWh battery for one of the best off-road ranges on the market today.



### NISSIN 260MM FRONT BRAKE SYSTEM

 The 260mm front and 220mm rear rotors paired with Nissin brakes offer huge braking power and exceptional feel.







Enduro type front mudguard

#### TRACTION CONTROL

Traction Control is standard on Escape X

#### MAPS OFF-ROAD

3 available maps (green, blue, red) Infinitely adjustable maps via EM Connect app





## **DIMENSIONS**

SEAT HEIGHT
WHEELBASE
GROUND CLEARANCE
FOOTREST HEIGHT
WIDTH
850mm
330mm
380mm
825 mm

## **CYCLE PARTS**

FRONT BRAKE

REAR BRAKE

FRONT RIM

REAR RIM

TIRES

FRONT SUSPENSION

REAR SUSPENSION

Disque 260mm / 4 pistons Nissin

Disque 220mm / 2 pistons Nissin

Morad 1.6"x21"

Morad 1.85"x18"

Michelin ENDURO MEDIUM

UPD inverted 35mm

R16V

### **BATTERY**

Li-ion **ENERGY VOLTAGE** 50,4V 3500Wh **CAPACITY** 16kg **WEIGHT** 15A **CHARGER** 4h20 **CHARGIGN TIME** LIFE CYCLE 1000 MIN CHARGING TEMPERATURE 0°C





# **ENGINE**

NOMINAL POWER
PEAK POWER
MAPS

6 Kw 11 Kw 3 (unlimited with EM Connect)

# **EQUIPMENT**

PRB
TRACTION CONTROL (TC)
EM CONNECT
CHARGER CASE
ANTIREVERSE
TFT DISPLAY
GEARED TRANSMISSION

# **OPTIONS**

FLYWHEEL
CLUTCH
25A CHARGER (2H30)
EM HANGUARD
DISC PROTECTOR









/h speed while off-road on private land. wing EU registration test No 134/2014. and speed depend on the usage conditions and the motorcycle's configu

MAX SPEED
85km/h\*

RANGE 80km\*\* WEIGHT 88kg TORQUE 700<sub>NM</sub>

HOMOLOGATION
125cm<sup>3</sup>



# 



#### AN IARESISTIBLE POWERHAUSE!

Discover the Escape XR - an irresistible powerhouse! Designed with a specific goal in mind, this motorcycle offers limitless riding possibilities and ease of handling for all levels and riding styles.

Equipped with a hydraulic diaphragm clutch, this version is more cross-country and enduro-oriented than any EM model before it. It will please the most experienced and demanding riders, but it's also an excellent bike for newcomers to build their skills on.


Thanks to their special design (smaller size, featherweight, greater range, sporty performance, and excellent handling), the X and XR models are

ideal for riders looking for a high-performance motorcycle that's easy and simple to ride.

With 700NM of torque, the Escape XR is the most powerful motorcycle in the EM range, so you're sitting on our ultimate power-to-weight ratio. To make the fun last, the Escape XR is also equipped with our latest long-range 3.5 kWh battery. Made in France, the Escape X comes with the very latest EM technology: TFT screen, EM Connect, TKO, Anti Reverse, FRB (Fixed Regenerative Brake).

Ready for adventure?





THE XA IS 15% MOAE POUEACULTHANTHE X!



# EQUIPMENTS

250MM INVERTED FORK

- With 250mm travel, the suspension is ready to face even the most extreme conditions; feel confident in your suspension even on fast and rough trails!

- Escape X introduces new EM colors. A deeper blue and a brighter orange.

- The XR features a rim strip exclusive to this

# EQUIPMENTS







Fixed Regenerative Brake, is a system that recovers battery charge capacity by slowing the rear wheel and delivering an "engine brake" effect. This braking system is very safe in extreme conditions; braking is controlled and accurate. Or you can go for even greater feel and control with the optional PRB "R"upgrade.

## TKO (ENGINE RPM)

This innovation provides the ideal feel for both beginners and experienced riders. TKO delivers a constant engine RPM ("idle") even when the throttle is closed. It helps control power at low revs. Whatever your level, you can enable or disable the TKO as you wish, using the EM Connect app (TKO can only be activated via your EM Connect app).

## **DIMENSIONS**

SEAT HEIGHT
WHEELBASE
GROUND CLEARANCE
FOOTREST HEIGHT
WIDTH
850mm
330mm
380mm
825 mm

### **CYCLE PARTS**

FRONT BRAKE
REAR BRAKE
Disque 260mm / 4 pistons Nissin
Disque 220mm / 2 pistons Nissin
Morad 1.6"x21"
REAR RIM
TIRES
Michelin ENDURO MEDIUM
FRONT SUSPENSION
REAR SUSPENSION
R16V Racing

### **BATTERY**

Li-ion **ENERGY VOLTAGE** 50,4V 3500Wh **CAPACITY** 16kg WEIGHT 25A **CHARGER** 2h30 **CHARGIGN TIME** LIFE CYCLE 1000 MIN CHARGING TEMPERATURE 0°C





# **ENGINE**

NOMINAL POWER
PEAK POWER
MAPS

6 Kw 12 Kw 3 (unlimited with EM Connect)

# **EQUIPMENT**

CLUTCH
FRB
EM CONNECT
CHARGER CASE
ANTIREVERSE
TFT DISPLAY

# **OPTIONS**

PRBR
FLYWHEEL
EM HANGUARD
DISC PROTECTOR







FRONT BRAKE

REAR BRAKE

FRONT RIM

REAR RIM

TIRES

FRONT SUSPENSION

260mm Disc / 4 pistons Nissin
220mm Disc / 2 pistons Nissin
Morad 1.6"x21"

Morad 1.85"x18"

Michelin ENDURO MEDIUM
UPD inverted 35mm
RI6V

#### **BATTERY**

ENERGY
VOLTAGE
CAPACITY
Solve
WEIGHT
CHARGER
CHARGING TIME
MIN CHARGING TEMPERATURE
Li-ion
50,4V
3500Wh
16kg
15kg
4h20

#### **ENGINE**

NOMINAL POWER

PEAK POWER

11 Kw

MAPS

3 (unlimited with EM Connect)

**OPTIONS** 

#### **EQUIPMENT**

PRB
TRACTION CONTROL (TC)
EM CONNECT
EM CONNECT
CHARGER CASE
ANTIREVERSE
TFT DISPLAY
GEARED TRANSMISSION

FLYWHEEL
25A CHARGER
EM HANDGUARD
EM HANDGUARD
DISC PROTECTOR

#### **CYCLE PARTS**

FRONT BRAKE
REAR BRAKE
220mm Disc / 4 pistons Nissin
220mm Disc / 2 pistons Nissin
Morad 1.6"x21"
REAR RIM
Morad 1.85"x18"
TIRES
Michelin ENDURO MEDIUM
FRONT SUSPENSION
UPD inverted 35mm
REAR SUSPENSION
R16V Racing

#### **BATTERY**

ENERGY
VOLTAGE
CAPACITY
Solve
WEIGHT
CHARGER
CHARGING TIME
MIN CHARGING TEMPERATURE
Li-ion
50,4V
3500Wh
16kg
25A
25A

#### **ENGINE**

NOMINAL POWER

PEAK POWER

12 Kw

MAPS

3 (unlimited with EM Connect)

#### **EQUIPMENT**

**TFT DISPLAY** 

CLUTCH
FRB
FRB
FLYWHEEL
EM CONNECT
EM HANGUARD
CHARGER CASE
ANTIREVERSE
DISC PROTECTOR

**OPTIONS** 



# OUR SPONSORS






#### **ELECTRIC MOTION**

86 impasse de la pépinière 34670 Saint-Brès, **FRANCE** 

www.em-motorcycles.com info@electric-motion.fr

Landline: 04 67 41 10 90 Mobile: 06 51 05 51 69





#### **EXCLUSION OF LIABILITY**

Please note that this brochure contains photos taken on private property and/or abroad.

The use of these vehicles in a similar environment in your jurisdiction may be prohibited by the legislation and/or regulations in force in your region, including article L.362-1 and following of the Environment Code.

The photos do not contain any contractual information and the potential buyer of this vehicle will remain solely responsible for the use of the vehicles, as well as for the respect of the legislation and regulations in force.

Example not to be followed. The drivers shown are professionals.

Electric Motion draws the attention of all motorcyclists to the importance of wearing the prescribed protective equipment (approved helmet, gloves, jacket, trousers and boots) and the need to ride responsibly,

in accordance with the highway code.

The purchase and use of a motorbike requires compliance with the instructions and warnings

ne purchase and use of a motorbike requires compliance with the instructions and warning of the user's manual.

The motorbikes shown in the photos may differ from the standard model in some details and some are equipped with optional accessories.

All information on appearance, performance, dimensions and weights of the motorbikes is not binding and may contain typing errors or errors in the information provided.

May contain typing or printing errors. They are therefore subject to change.

Please note that model specifications may vary from country to country.