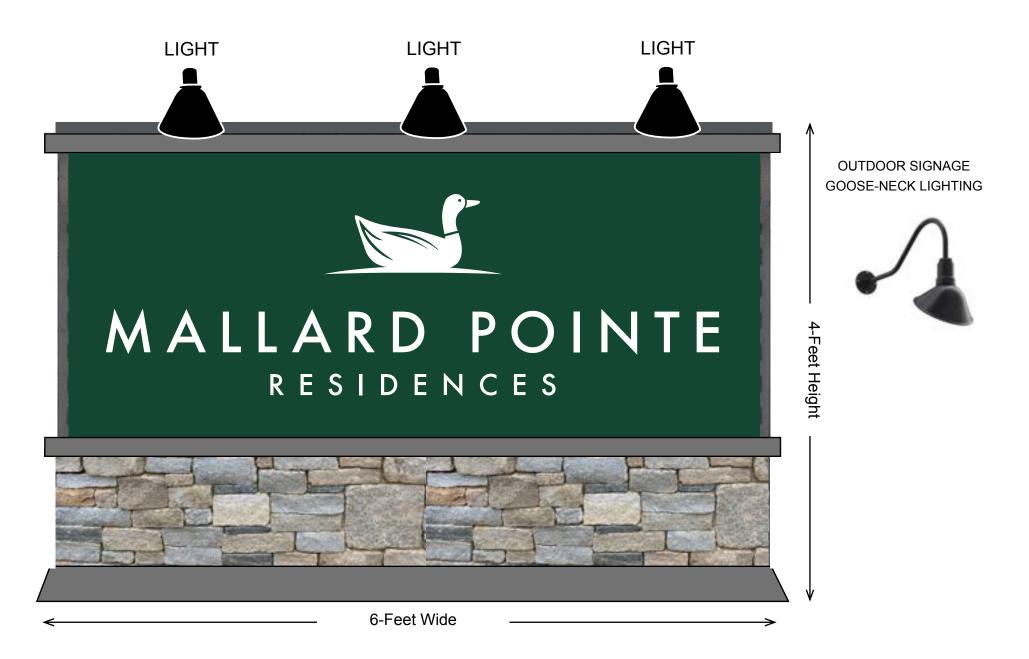
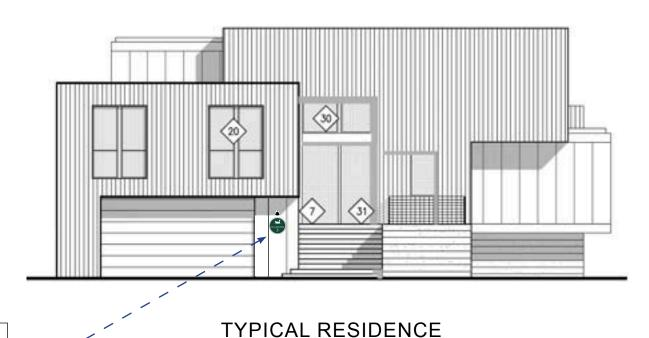

DEVELOPMENT LOCATION SIGN AND LIGHTING EXAMPLES FOR MALLARD POINTE RESIDENCES.



MALLARD POINTE 1951, LLC • 12-02-2021 MALLARD POINTE RESIDENCE ADDRESS PLATE.





^{*} Belvedere Fire Department Regulation.

MALLARD POINTE 1951, LLC • 12-02-2021

MALLARD POINTE RESIDENCE ADA PARKING AND LOADING SIGNAGE OPTIONS.



ADA Handicapped Sign: Reserved Parking 18 X 18 inches



Reserved Parking 12 X 18 inches



Reserved Parking 12 X 18 inches



Loading Zone Sign: 18 X 18 inches

MALLARD POINTE 1951, LLC • 12-02-2021

MALLARD POINTE APARTMENT RESIDENCES **BUILDING SIGNAGE** (EXTERIOR)



North Elevation



Note: Signage shown for placement only. See Sheet MF7 for Architectural Building Elevations

East Elevation

