

### CITY OF MUNFORD BOARD OF MAYOR AND ALDERMEN

### **AGENDA**

City of Munford Board of Mayor and Aldermen – Regular Monthly Meeting – Monday, February 26, 2024, 7:00 p.m.

Municipal Building, 70 College Street, Munford, Tennessee

### I. CALL TO ORDER

- A. Invocation
- B. Pledge of Allegiance to the flag
- C. Establishment of Quorum
- D. Approve the minutes from the
  - a. Regular Monthly Meeting January 22, 2024
  - b. Special Called Meeting February 15, 2024
- E. Public Forum
- F. Proclamation and Award Presentation

### II. PUBLIC HEARING

• ORDINANCE 2024-01-01 An Ordinance to amend the Municipal Zoning Map to rezone property on McLaughlin Drive (River of Life Assembly of God property) from B-1 (Neighborhood Business) District to R-1 (Low Density Residential) District.

\*Ordinance 2024-01-01 comes with a positive recommendation from City of Munford Planning Commission

### III. MONTHLY DEPARTMENTAL REPORTS

A. Public Works Dir. Sherry Bennard

B. Public Safety Chief Randal Baskin

Chief Jeremy Reeves

C. Parks & Recreation Dir. Griff Fisher

D. Building Inspector/ Code Enforcement Insp. Glenn Stringfellow

E. Mayor's Report

Mayor Dwayne Cole

- 1. Report
- 2. Appointments/Announcements/Acknowledgements

### IV. OLD BUSINESS

### V. <u>NEW BUSINESS</u>

Ordinance – Resolutions – Motions

### Second Reading

• ORDINANCE 2024-01-01 An Ordinance to amend the Municipal Zoning Map to rezone property on McLaughlin Drive (River of Life Assembly of God property) from B-1 (Neighborhood Business) District to R-1 (Low Density Residential) District.

\*Ordinance 2024-01-01 comes with a positive recommendation from City of Munford Planning Commission

### First Reading

• **ORDINANCE 2024-02-01** An Ordinance to amend Ordinance 2021-03-06 adopting the 2018 edition of the International Residential Code.

### First Reading

• ORDINANCE 2024-02-02 An Ordinance to amend Title 14, Chapter 2 of the Munford Municipal Code by readopting Munford Municipal Zoning Ordinance in its Entirely.

### First Reading

• ORDINANCE 2024-02-03 An Ordinance to amend Munford Municipal Zoning Map to rezone property at the intersection of Joe Joyner Road and McCormick Road (REI Capital LLC Property) district from FAR (Forestry, Agriculture, Residential) District to R (Residential) District.

### First Reading

• **ORDINANCE 2024-02-04** An Ordinance to amend the General Operating Budget for the fiscal year beginning July 1, 2023, and ending June 3, 2024.

### First Reading

• ORDINANCE 2024-02-05 An Ordinance to create the Scholarship Fund budget for the the fiscal year beginning July 1, 2023 and ending June 3, 2024.

### VI. <u>FINANCIAL REPORT</u>

- A. Checks over \$10,000.
- B. Financials 01-31-2024

Adjourn-



#### CITY OF MUNFORD BOARD OF MAYOR AND ALDERMEN

### MINUTES – January 22, 2024

# Regular Monthly Meeting – Monday January 22, 2024, 7:00 p.m. Municipal Building, 70 College Street, Munford, Tennessee.

Members present: Mayor Dwayne Cole, Alderman Jack Bomar, Steve Childress, Richard Cramer, Ray Deneka, Deborah Reed, and Lonnie Glass

#### Absent:

Department Heads in Attendance: Chief Randal Baskin, Chief Jeremy Reeves, Director Sherry Bennard, Director Griff Fisher, and Code Enforcement Officer Alan Patton

### I. CALL TO ORDER

Mayor Cole called the January 22, 2024, regular meeting of the Board of Mayor and Aldermen of the City of Munford to order at 7:00 pm. Mayor Dwayne Cole gave the invocation.

### II. ESTABLISH A QUORUM

Mayor Cole noted the Board had a quorum with six (6) aldermen and the mayor present.

### **III. APPROVE MINUTES**

Mayor Cole presented the minutes from the Re-scheduled Meeting of December 26, 2023, for approval. *With no corrections, minutes approved as distributed.* 

### IV. PUBLIC FORUM

No one present to speak.

### V. PUBLIC HEARING

No one present to speak for or against.

### VI. MONTHLY DEPARTMENTAL REPORTS:

• Public Works – Director Sherry Bennard presented the monthly report. See attached sheet.

- Public Safety
  - a. Police: Chief Randal Baskin presented the monthly report. See attached sheet.
  - b. Fire: Chief Jeremy Reeves presented the monthly report. See attached sheet.
- Parks & Recreation –Director Griff Fisher presented the monthly report. See attached sheet.
- Building Inspector –Reference report as written.
- Library Reference report as written.
- Mayor's Report and Comments Mayor Cole presented his monthly report.
- Appointments/Announcements/Acknowledgements
  - Mayor Cole appointed Dr. Mitch Parker to the City of Munford Planning Commission.
  - Mayor Cole re-appointed David Keeton, Vernon Pairmore, and Terry Waits to the City of Munford Planning Commission.

### VI. OLD BUSINESS -

No Old Business.

### VII. <u>NEW BUSINESS</u> –

- Mayor Cole presented for a <u>second reading **ORDINANCE 2023-12-01**</u> An Ordinance to amend the text of the Munford Municipal Zoning Ordinance to adopt standards for CBD stores. *Motion was made by Alderman Childress to approve <u>ORDINANCE 2023-12-01</u>. <i>Motion was seconded by Alderman Deneka. Motion carried; all members present voting aye.*
- Mayor Cole presented for a <u>second</u> reading <u>ORDINANCE 2023-12-02</u> An Ordinance to amend the text of the Munford Municipal Zoning Ordinance to adopt standards for Mini Storage Facilities. *Motion was made by Alderman Cramer to approve <u>ORDINANCE 2023-12-02</u>. <i>Motion was seconded by Alderman Glass. Motion carried; all members present voting aye.*
- Mayor Cole presented for a <u>second reading **ORDINANCE 2023-12-03**</u> An Ordinance to amend the text of the Munford Regional Zoning Ordinance to adopt standards for Campgrounds and Recreational Vehicle Parks. *Motion was made by Alderman Bomar to approve <u>ORDINANCE 2023-12-03</u>. <i>Motion was seconded by Alderman Cramer. Motion carried; all members present voting aye.*
- Mayor Cole presented for a <u>second</u> reading <u>ORDINANCE 2023-12-04</u> An Ordinance to amend the Title 1 of the Munford Municipal Code. *Motion was made by Alderman Reed to approve <u>ORDINANCE 2023-12-04</u>. <i>Motion was seconded by Alderman Bomar. Motion carried; all members present voting aye.*

- Mayor Cole presented for a <u>second</u> reading <u>ORDINANCE 2023-12-05</u> An Ordinance to amend the Title 18 and Title 19 of the Munford Municipal Code. *Motion was made by Alderman Reed to approve <u>ORDINANCE 2023-12-05</u>. <i>Motion was seconded by Alderman Childress. Motion carried; all members present voting aye.*
- Mayor Cole presented for a <u>second</u> reading <u>ORDINANCE 2023-12-06</u> An Ordinance to establish new gas rate calculations. *Motion was made by Alderman Deneka to approve* <u>ORDINANCE 2023-12-06</u>. *Motion was seconded by Alderman Glass. Motion carried; all members present voting aye.*
- Mayor Cole recused himself due to church membership from the presentation, discussion and voting on Ordinance 2024-01-01. Vice-Mayor Ray Deneka presented for a <u>first</u> reading **ORDINANCE 2024-01-01** An Ordinance to amend the Municipal Zoning Map to rezone property on McLaughlin Drive (River of Life Assembly of God property) from B-1 (Neighborhood Business) District to R-1 (Low Density Residential) District. *Motion was made by Alderman Bomar to approve <u>ORDINANCE 2024-01-01</u>. Motion was seconded by Alderman Cramer. Motion carried; all members present voting aye.*
- Mayor Cole presented <u>RESOLUTION 2024-01-01</u> A Resolution to adopt a schedule of permit fees for the Munford Municipal Planning Region. *Motion was made by Alderman Deneka to approve <u>RESOLUTION 2024-01-01</u>. Motion was seconded by Alderman Childress. Motion carried; all members present voting aye.*
- Mayor Cole presented <u>RESOLUTION 2024-01-02</u> A Resolution to authorize the signing of a lease agreement for Toshiba copier. *Motion was made by Alderman Reed to approve* <u>RESOLUTION 2024-01-02</u>. Motion was seconded by Alderman Childress. Motion carried; all members present voting aye.

### VIII. <u>FINANCIAL REPORT</u> –

- <u>Checks over \$10,000</u> Mayor Cole presented the checks over \$10,000 for December. A motion was made by Alderman Childress to accept all checks over \$10,000 as presented. Alderman Reed seconded motion. Motion carried; all members present voting aye.
- <u>Financials 12-31-2023</u> Mayor Cole presented the financials for 12-31-2023. *A motion was made by Alderman Bomar to accept the financials as presented. Alderman Glass seconded motion. Motion carried; all members present voting aye.*

With no further discussion,	Vice-Mayor Deneka made a motion to adjourn at 7:47.	
Dwayne Cole, Mayor	Sherry Yelvington, City Recorder	



#### CITY OF MUNFORD BOARD OF MAYOR AND ALDERMEN

### MINUTES – February 15, 2024

# Special Called Meeting – Thursday February 15, 2024, 4:00 p.m. Municipal Building, 70 College Street, Munford, Tennessee.

Members present: Mayor Dwayne Cole, Alderman Jack Bomar, Steve Childress, Richard Cramer, Ray Deneka, Lonnie Glass, and Deborah Reed.

Absent:

### I. CALL TO ORDER

Mayor Cole called the February 15, 2024, special called meeting of the Board of Mayor and Aldermen of the City of Munford to order at 4:00 pm.

### II. ESTABLISH A QUORUM

Mayor Cole noted the Board had a quorum with all aldermen and the mayor present.

### **III. NEW BUSINESS:**

• Mayor Cole presented <u>RESOLUTION 2024-02-01</u> A Resolution authorizing Rosemary Bridges, as Director of the South Tipton Chamber of Commerce, to submit an application on behalf of the City of Munford to participate in the Tennessee Downtowns program, a downtown revitalization, education and grant program offered by the Tennessee Main Street Program and the Tennessee Department of Economic and Community Development. Motion was made by Alderman Deneka to approve <u>RESOLUTION 2024-02-01</u> Motion was seconded by Alderman Childress. Motion carried, all members present voting aye.

With no further discussion the meeting	was adjourned at 4:07 pm.
Dwayne Cole, Mayor	Sherry Yelvington, City Recorder

CITY	$H \Lambda I I$	MONT	HIVD	<b>FDODT</b>

Accounts    Comparison   Compar	CITT HALL WONTHLY KEPOKT		l I						I	I	I			
Name   Customer Acts   State   Customer		Feb-23	Mar-23	Apr-23	May-23	Jun-23	Jul-23	Aug-23	Sep-23	Oct-23	Nov-23	Dec-23	Jan-24	TOTAL
Water Customers Total   3500   3515   3507   3529   3540   3541   3577   3580   3579   3582   3586   3588   42,024   3249   3241   2240   2245   2250														
Revener Customers Total			ı						T	ı				
National Coly Limins   2571   2571   2570   2570   2571   2571   2573   2574   2573   2575   2576   2577   30.872     Out of Alfack Coly Limins   242   244   224   294   293   293   292   293   292   293   292   293   292   293   294   294   294   294   294   296     Frash Customer Adjustments   1837   1844   1853   1860   1860   1877   1882   1896   1906   1906   1913   1927   20.664     Data Connects   46   68   46   77   70   64   85   72   68   79   53   54   782     Eminds   45   69   54   81   59   61   84   73   73   62   46   51   758     Here's Sets   9   11   11   14   26   16   3   5   2   10   6   9   122     Arwaments   24   24   24   24   24   24   24   2	Sewer Customers Total													•
Out of Ankaba City Limins   294   294   293   293   292   293   292   293   294   294   294   3,519   20,519													_	
Trash Customers   1837   1844   1853   1860   1869   1877   1882   1896   1906   1913   1927     20,664   20,66														
Company   Comp	Out of Atoka City Limits		294										294	
Connects   46   68   46   77   70   64   85   72   68   79   53   54   782	Trash Customers	1837	1844	1853	1860	1869	1877	1882	1896	1906	1913	1927		20,664
Connects   46   68   46   77   70   64   85   72   68   79   53   54   782														
Finals	Customer Adjustments													
Weter Sets 9 1 1 1.1 1.4 26 16 3 5 2 10 6 9 122  AVMENTS  Ayments  Allity paid on line  Lift paid on line  L	Connects	46	68	46	77	70	64	85	72	68	79	53	54	782
Aryments on line    2363   3032   2927   2753   2736   2484   2718   2751   2538   2816   2891   3010   33,019	Finals	45	69	54	81	59	61	84	73	73	62	46	51	758
Payments	Meter Sets	9	11	11	14	26	16	3	5	2	10	6	9	122
Delity paid on line   2363   3032   2927   2753   2736   2484   2718   2751   2538   2816   2891   3010   33,019	PAYMENTS													
ACH Payments   1745   1746   1774   1796   1857   1816   1934   1847   1852   1862   1874   1896   21,999	Payments on line													
-Bills	Utility paid on line	2363	3032	2927	2753	2736	2484	2718	2751	2538	2816	2891	3010	33,019
Payments Received Lobby/Mark  27 C Payments   527   598   386   488   370   386   432   496   558   432   431   443   5,547    28 C Payments   527   598   386   488   370   386   432   496   558   432   431   443   5,547    28 C Payments   622   590   564   683   637   655   659   654   684   667   576   612   7,603    28 C Payments   6,240   2,172   2,113   2,067   1,964   1,898   1,872   1,790   1,944   1,908   2,034   2,051   24,215    28 C Payments   0   0   0   0   0   0   0   0   0	ACH Payments	1745	1746	1774	1796	1857	1816	1934	1847	1852	1862	1874	1896	21,999
Payments Received Lobby/Mail   Payments   Service   Se	E-Bills	1734	1748	1766		1805	1813	1838	1839	1848	1866	1882	1891	
Cash Payments   Cash Payment	Payments Received Lobby/M	ail	,							,				
Cash Payments   Cash Payment	CC Payments	527	598	386	488	370	386	432	496	558	432	431	443	5,547
Check Payments   Chec	Cash Payments	622	590	564	683	637	655	659	654	684	667	576	612	7,603
Money Order Payments   0	Check Payments													
Deliquent Accounts    135	•													
Deliquent Penalty  135  131  132  230  135  131  233  31  95  90  60  88  74  98  116  129  1,330  130  131  131  123  91  95  90  60  88  74  98  116  129  1,330  131  131  132  131  123  91  95  90  60  88  74  98  116  129  1,330  120  121  135  131  122  91  92  135  131  123  91  95  90  60  88  74  98  116  129  1,330  76  6,912  88ERVICE  Water Service Orders  10  10  10  10  10  10  10  10  10  1													-	
Second Colifs   135	•	135	131	223	206	124	165	132	176	128	99	170	197	1.886
Prince Calls 588 603 1202 412 427 506 395 470 521 436 762 590 6,912 SERVICE VALUE VA	Cut Offs													,
Nater Service Orders														
Nater / Sewer Water Service Orders Water Service Orders Value Order Order Orders Value Service Orders Value Order Ord		300	000	1202		,	300	333		322	.55	702	330	0,512
Water Service Orders   O   22   1   18   3   10   2   6   7   3   1   4   77														
Sewer Service Orders (Sewer Service Orders (	•	n	22	1	18	3	10	2	6	7	3	1	4	77
Second   S														
Amount Billed Sewer Sp2,107 \$86,951 \$98,428 \$94,683 \$102,390 \$99,791 \$103,304 \$105,583 \$99,715 \$102,598 \$125,261 \$137,588 \$1,248,399 \$20 \$20 \$28 \$6 \$396 \$20 \$20 \$20 \$28 \$26 \$21 \$24 \$18 \$17 \$247 \$20 \$20 \$20 \$28 \$26 \$21 \$24 \$18 \$17 \$247 \$20 \$20 \$20 \$20 \$20 \$20 \$20 \$20 \$20 \$20			-				,		_				_	
Damaged/Stuck Meters 16 32 46 19 5 1 10 158 5 70 28 6 396 396 396 396 396 396 396 396 396 3														
Cans Delivered 5 6 11 8 14 8 9 12 7 16 11 17 124 Missed pickup 32 5 19 3 24 17 10 6 5 6 8 4 139 Damaged Cans 2 1 1 1 1 1 2 0 1 3 0 3 3 3 18 Damaged Cans 5 2 0 0 0 1 5 9 3 2 1 2 1 2 1 3 18 Discontinued Service 8 6 3 6 8 4 11 4 6 4 3 7 70 Damaged Service Orders														
Cans Delivered 5 6 11 8 14 8 9 12 7 16 11 17 124 139 139 14 17 10 6 5 6 8 4 139 14 139 15 15 19 15 15 19 15 15 19 15 15 15 19 15 15 15 15 15 15 15 15 15 15 15 15 15		10	32	40	13	3		10	130		70	20	Ü	330
Missed pickup 32 5 19 3 24 17 10 6 5 6 8 4 139   Damaged Cans 2 1 1 1 1 1 1 2 0 1 1 3 0 3 18   Define complaints 5 2 0 0 0 1 5 9 3 2 1 2 1 31   Discontinued Service 8 6 3 6 8 4 11 4 26 15 3 37 22 1 152 20 24 32 414   Damaged / StuckMeters 68 14 26 15 3 37 22 1 152 20 24 32 414   Damaged / StuckMeters 68 14 26 15 3 37 22 1 152 20 24 32 414   Damaged / StuckMeters 68 14 26 15 3 37 22 1 152 20 24 32 414   Damaged / StuckMeters 68 14 26 15 3 37 22 1 152 20 24 32 414   Damaged / StuckMeters 68 14 26 15 3 37 22 1 152 20 24 32 414   Damaged / StuckMeters 68 14 26 15 3 37 22 1 152 20 24 32 414   Damaged / StuckMeters 68 14 26 15 3 37 22 1 152 20 24 32 414   Damaged / StuckMeters 68 14 26 15 3 37 22 1 152 20 24 32 414   Damaged / StuckMeters 68 14 26 15 3 37 22 1 152 20 24 32 414   Damaged / StuckMeters 68 14 26 15 3 37 22 1 152 20 24 32 414   Damaged / StuckMeters 68 14 26 15 3 37 22 1 152 20 24 32 414   Damaged / StuckMeters 68 14 26 15 3 37 22 1 152 20 24 32 414   Damaged / StuckMeters 68 14 26 15 3 37 22 1 152 20 24 32 414   Damaged / StuckMeters 68 14 26 15 3 37 22 1 152 20 24 32 414   Damaged / StuckMeters 68 14 26 15 3 37 22 1 152 20 24 32 414   Damaged / StuckMeters 68 14 26 15 3 37 22 1 152 20 24 32 414   Damaged / StuckMeters 68 14 26 15 3 37 22 1 152 20 24 32 414   Damaged / StuckMeters 68 14 26 15 3 37 22 1 152 20 24 32 414   Damaged / StuckMeters 68 14 26 15 3 3 37 22 1 3 3 1 2 455    Damaged / StuckMeters 68 14 7 6 4 4 7 6 4 4 7 2 1 3 3 1 2 455    Damaged / StuckMeters 68 14 7 7 6 4 4 4 2 1 3 3 1 2 455    Damaged / StuckMeters 68 14 7 7 6 4 4 4 2 1 3 3 1 2 455    Damaged / StuckMeters 68 14 7 7 6 4 4 4 2 1 3 3 1 2 455    Damaged / StuckMeters 68 14 7 7 6 4 4 4 2 1 3 3 1 2 455    Damaged / StuckMeters 68 14 7 7 6 4 4 4 2 1 3 3 1 2 455    Damaged / StuckMeters 68 14 7 7 6 4 4 4 2 1 3 3 1 2 455    Damaged / StuckMeters 68 14 7 7 6 4 4 4 2 1 3 3 1 2 455    Damaged / StuckMeters 68 14 7 7 6 4 4 4 2 1 3 3 1 2 455    Damaged / StuckMeters 68 14 7 7 6 4 4 4 2 1 3 3 1 3 1 2 455    Damaged / StuckMeters 68 14 7 7 6		5	6	11	Q.	1/1	Q	٥	12	7	16	11	17	12/
Damaged Cans														
State   Complaints   State														
New Customers  18														
Discontinued Service 8 6 3 6 8 4 11 4 6 4 3 7 70  Amount Billed \$39,686 \$39,762 \$39,968 \$40,258 \$40,538 \$40,582 \$40,838 \$40,933 \$41,171 \$41,504 \$50,721 \$51,009 \$506,969  Gas  Odor Complaints 2 10 9 6 2 1 6 3 5 3 1 14 62  Damaged / StuckMeters 68 14 26 15 3 37 22 1 152 20 24 32 414  Amount Billed \$657,955 \$436,425 \$177,956 \$115,760 \$98,263 \$88,781 \$92,085 \$95,050 \$107,079 \$377,822 \$616,491 \$1,592,290 \$4,455,956  Wisc Service Orders  Other complaints 2 9 4 7 6 4 4 4 2 1 3 3 1 2 45	•			_										
Amount Billed \$39,686 \$39,762 \$39,968 \$40,258 \$40,538 \$40,582 \$40,838 \$40,933 \$41,171 \$41,504 \$50,721 \$51,009 \$506,969 \$638 \$2 10 9 6 2 1 6 3 5 3 1 14 62 0 20 0 24 32 414 0 2 1 3 3 1 2 445 \$100 \$100 \$100 \$100 \$100 \$100 \$100 \$10			_									_		
Dodor Complaints 2 10 9 6 2 1 6 3 5 3 1 14 62 Damaged / StuckMeters 68 14 26 15 3 37 22 1 152 20 24 32 414 Amount Billed \$657,955 \$436,425 \$177,956 \$115,760 \$98,263 \$88,781 \$92,085 \$95,050 \$107,079 \$377,822 \$616,491 \$1,592,290 \$4,455,956  Wisc Service Orders Other complaints 2 9 4 7 6 4 4 2 1 3 1 2 45												_		
Odor Complaints         2         10         9         6         2         1         6         3         5         3         1         14         62           Damaged / StuckMeters         68         14         26         15         3         37         22         1         152         20         24         32         414           Amount Billed         \$657,955         \$436,425         \$177,956         \$115,760         \$98,263         \$88,781         \$92,085         \$95,050         \$107,079         \$377,822         \$616,491         \$1,592,290         \$4,455,956           Wisc Service Orders           Other complaints         2         9         4         7         6         4         4         2         1         3         1         2         45		ססס,כככ	\$39,762	אסצ,ככּנ	\$4U,Z38	\$4U,D38	34U,38Z	۶ <del>4</del> 0,838	۶ <del>4</del> 0,933	341,1/1	341,3U4	<b>350,721</b>	\$31,009	\$300,909
Damaged / StuckMeters 68 14 26 15 3 37 22 1 152 20 24 32 414  Amount Billed \$657,955 \$436,425 \$177,956 \$115,760 \$98,263 \$88,781 \$92,085 \$95,050 \$107,079 \$377,822 \$616,491 \$1,592,290 \$4,455,956  Wisc Service Orders  Other complaints 2 9 4 7 6 4 4 2 1 3 1 2 45			10	6	-	2				I -	2		14	62
Amount Billed \$657,955 \$436,425 \$177,956 \$115,760 \$98,263 \$88,781 \$92,085 \$95,050 \$107,079 \$377,822 \$616,491 \$1,592,290 \$4,455,956 \$00 \$100 \$100 \$100 \$100 \$100 \$100 \$100	•													
Misc Service Orders           Other complaints         2         9         4         7         6         4         4         2         1         3         1         2         45														
Other complaints         2         9         4         7         6         4         4         2         1         3         1         2         45		\$657,955	\$436,425	\$1/7,956	\$115,760	\$98,263	\$88,781	\$92,085	\$95,050	\$107,079	\$377,822	\$616,491	\$1,592,290	\$4,455,956
					_		_							
Total Utility/Trash Billing \$885,701 \$656,298 \$414,993 \$349,341 \$347,732 \$333,083 \$349,880 \$354,978 \$355,136 \$629,946 \$891,109 \$1,892,361 \$7,460,55	Other complaints	2	9	4	7	6	4	4	2	1	3	1	2	45
otal Utility/Trash Billing \$885,701 \$656,298 \$414,993 \$349,341 \$347,732 \$333,083 \$349,880 \$354,978 \$355,136 \$629,946 \$891,109 \$1,892,361 \$7,460,55	<b>-</b>	Ance es	Agraga	444	Anco occ	An	Anna ar-	40.00.00	Annan	Anna as a	4000	Anc	44.000.00	Am 4-2-
	Total Utility/Trash Billing	\$885,701	\$656,298	\$414,993	\$349,341	\$347,732	\$333,083	\$349,880	\$354,978	\$355,136	\$629,946	\$891,109	\$1,892,361	\$7,460,559

	City of Munford													
	Public Works Monthly Report													
		- 1											2024	PY
	Jan-24	Feb-24	Mar-24	Apr-24	May-24	Jun-24	Jul-24	Aug-24	Sep-24	Oct-24	Nov-24	Dec-24	Totals	Totals
Calls	48												48	744
Water Calls/Leaks	23												23	130
Sewer Calls/Leaks	4												4	144
Gas Calls/Leaks	14												14	124
Street/Yard/Drainage Calls	32												32	626
Water Samples	10												10	110
Cut-Offs	129												129	1195
Locates	150												150	2855
Unread Meters	31												31	1909
Meters Repairs	63												63	811
Sewer Taps	0												0	1
Water Sets	1												1	80
Gas Sets	6												6	125
Munford	3												3	98
Atoka	2												2	19
Brighton	1												1	8
Closed Work Orders	649												649	9220
Water Pumped (millions)	31												31	292
Treated Pumped to River	48												48	426

					of Munfo Departm									
													2024	PY
	Jan-24	Feb-24	Mar-24	Apr-24	May-24	Jun-24	Jul-24	Aug-24	Sep-24	Oct-24	Nov-24	Dec-24	Totals	Totals
CITATIONS ISSUED	216												216	2853
COURTESY CITATIONS ISSUED	72												72	920
TRAFFIC STOPS	489												489	6884
SPEEDING	82												82	1290
SEAT BELT	6												6	26
ARREST	40												40	695
ADULT - MALE	25												25	428
ADULT - FEMALE	12												12	215
JUVENILE - MALE	1												1	38
JUVENILE - FEMALE	2												2	14
WARRANT ARREST	2												2	76
DRUG ARREST	8												8	132
ALCOHOL ARREST	2												2	106
INCIDENT REPORTS	106												106	1287
OFFICER INITIATED INCIDENTS	1525												1525	18330
ACCIDENT REPORTS	18												18	126
MILES PATROLLED	18225												18225	188626
CALLS FOR SERVICE	944												944	13196



## **Munford Fire Department**

### **Monthly Board Report - January 2024**

Incidents	Jan	Feb	Mar	Apr	May	Jun	July	Aug	Sept	Oct	Nov	Dec	Total	Total
	2024	2024	2024	2024	2024	2024	2024	2024	2024	2024	2024	2024	2024	2023
Structure Fires - Munford	0	-					-	-	-				0	5
Structure Fires - County	2												2	14
Grass Fire - Munford	0												0	4
Grass Fires - County	0												0	10
Vehicle Fires - Munford	0												0	4
Vehicle Fires - County	0												0	2
Vehicle Accidents - Munford	6												6	55
Vehicle Accidents - County	1												1	6
EMS Calls - Munford	67												67	713
EMS Calls - County	6												6	40
Other Incidents - Munford	18												18	209
Other Incidents - County	7												7	49
Mutual Aid Calls	16												16	101
Burn Permits	0												0	16
Total Calls - Munford	91												91	999
Total Calls - County	16												16	122
Total Calls - Department	107	0	0	0	0	0	0	0	0	0	0	0	107	1121

Department Staffing	Allocated	Filled	Vacant	On Leave
Full Time Positions	13	13	0	0
Part Time Positions	1	1	0	0
Reserves	30	4	26	0
Total Department Staffing	44	18	26	0
Vehicle Fleet Status	Days out of Service		Com	ments
Unit #1 ( Chief)				
Unit # 2 (Captain)				
Inspector # 1 (Inspector)				
Med 8	7	Oil leak		
Engine 81				
Engine 88	7	Intake valv	e leak	
Brush Truck 81				
Brush Truck 82				

Payment Plan	23-Feb	23-Mar	23-Apr	23-May	23-Jun	23-Jul	23-Aug	23-Sep	23-Oct	23-Nov	23-Dec	24-Jan
Current	40 / 5,080	13 / 855	10 / 810	12 / 935	13 / 1210	35 / 3785	9 / 525	29 / 2970	52 / 5,930	33 / 3,260	35 / 3,4175	32 / 4,225
Past Due	40 / 3,080	13 / 855	10 / 810	12 / 933	13 / 1210	33 / 3783	9 / 323	23   23   10	32 / 3,330	33 / 3,200	33 / 3,4173	32 / 4,223
rasi Due												
RENTALS												
Friday Night Skate	181	159	163	161	152	165	171	203	203	177	159	152
Skate Parties	28 / 28	28 / 28	32 / 32	25 /25	18 / 28	16/28	18 / 28	22 / 28	28 /32	28 /28	21/22	23 / 23
Band Room	6	8	7	6	5	1	1	1	4	3	8	3
Community Room	3	4	5	5	6	0	1	2	3	2	3	2
Valentine Park Gazebo		2	2	3	5	1	1	3	1	1	0	
SENIOR SERVICES												
Congregate Meals	383			453	453	570			693	621	297	297
Home Delivery	140			180			738	925	968	1365	1297	1235
Vahiala Ballaa												
Vehicle Miles P&R - 2020 Chevy 1500	50148	50614	52350	53117	53697	55073	55648	56491	56927	57817	58088	58717
			43,792	44095	44315			44620	44794	44801	44805	
P&R - 2010 Chevy 3500 Du P&R-2008 Chevy Ext. Cab	43,679 115462	43,773 116217	116384	116533	116659	44486 116817	44539 116917	117000	117023	117243		44870 118166
P&R-2008 Chevy Ext. Cab	106852	107135	110384	107869	108124	108482	108713	109131	109651	117243	11/348	110403
CP-2015 Chevy 4Door	54354	54422	55639	56600	56754	57969	58956	59626	60715	63207	65558	69155
P&R-01' Expedition	176384	176421	178679	178930	179202	179469	179642	180084	180760	181299	181885	182425
T GIT OF EXPEDITION	170304	170421	170075	170330	175202	175405	173042	100004	100700	101233	101003	102423
Equipment Hours												
Jacobsen Truckster	553	559	564	569	571	576	580	591	608	609	609	612
ToroInfield Drag	1822	1846	1861	1880	1887	1892	1914	1934	1949	1949		1962
2014-61" Snapper	1022	1022	1022	1022	1022	1024	1028	1028	1028	1034	1034	1034
2015-72" Snapper	771	785	802	802	803	821	839	851	860	860		860
2015-61" Snapper-CP	976	981	994	1014	1034	1056	1073	1078	1078	1082	1082	1085
2022-72" Xmark	208	230	250	283	321	360	385	404	412	416	416	417
Bad Boy	1076	1084	1088	1098	1105	1117	1121	1135	1136	1137	1137	1138
JD4700 Tractor	3854	3854	3854	3855	3856	3856	3856	3856	3856	3856	3856	3856
2021 Snapper61"	325	350	367	405	440	466	491	501	501	501	501	505
Polaris SXS	1064	1283	989 hrs.			5440 miles	5662 miles	5800	5861	5864	5864	5864
	-					•	•	-			-	
Sports Registration												
Basketball								267	448	448		448
Cheerleading								31	47	47	47	47
Flag Football	206	206										
Soccer	268	268				218	218					
Baseball	347	347				334	334					

	Permit #	DATE	LOCATION	R-C	NAME	TYPE OF PROJECT	Sq.Ft.	PROJECT VALUE	PERM	T FEE
1	1855	01/03/24	18 CHARLES	С	DONNA BOURLAND	ACC. BLDG.	N/A	N/A	\$200.00	
2	1856	01/03/24	135 WALKER MEADOWS LN.	С	ROBERT SPRADLEY	FENCE	N/A	N/A	\$25.00	
3	1857	01/05/24	270 WALKER MEADOWS LN.	С	DAVID JUSTICE	FENCE	N/A	N/A	\$25.00	100
4	1858	01/05/24	1364 MUNFORD AVE.	С	HAYDEN EDMONSON	ALTERATION	N/A	\$20,000.00	\$100.00	10000
5	1859	01/11/24	5932 CAMPGROUND	R	DYLAN WHITMORE	GARAGE	800	\$20,000.00		\$100.00
6	1860	01/12/24	15 FRANCES	С	RICHARD JUSTICE	ACC. BLDG.	120	N/A	<u>\$100.00</u>	( 4 / St. 27)
7	1861	01/23/24	3668 BEAVER	R	CHRIS COTHRAN	MANUFACTURED HOME	1,216	\$80,000.00		\$320.00
8	1862	01/24/24	145 WALKER MEADOWS LN.	С	FRANKLIN LOVELL	FENCE	N/A	N/A	\$25.00	- F. May 14
9	1826	01/04/24	124 GRETA GREEN	С	MARY KING	ADDITION	360	N/A	\$100.00	
0	1832	01/03/24	15 BIGHAM CV.	С	D&D	NEW S.F. DWELLING	2,903	\$262,000.00	\$624.00	
1	1833	01/11/24	ANTIOC CHURCH RD.	R	JIMMY FERGUSON	MANUFACTURED HOME	2,400	\$216,000.00		\$532.00
2	1834	01/11/24	ANTIOC CHURCH RD.	R	JIMMY FERGUSON	ACC. BLDG.	320	N/A		\$100.00
3	1835	01/25/24	PRITCHETT CV.	С	D&D	NEW S.F. DWELLING	3,059	\$276,000.00	\$652.00	
4				9.73						
5										
6										
17										
8										
9										4.3726
20									,	
21				7.3%						
22				West.						
23										
24										
25										
26										
27										
28										
29										
30										
31		March 1								
32										
33										
34				V 458					SECTION S	
35										
36										
37										
38									CAN A WAR	
39										李定等并且
40										() 值"名录—)
41										1. 37 图像
42										
									\$1,851.00	\$1,052.00
_							Total	\$874,000.00	/\$2,90	03.00

8			
11			
	\$1,300.00	\$3,500.00	\$1,450.0
_	Ψ1,000.00	ψο,σσσ.σσ	41,100.0
	\$1,300.00	\$3,500.00	\$1,450.0
1			
100			
-			
	#0.000.00	67,000,00	#0.000 O
	\$2,600.00	\$7,000.00	\$2,900.0

Water

Sewer

Gas

C - CITY LIMITS R - REGION Complaints 12 Building Permits 13
Inspections 45 Sign permits
Certificate Of Occupancy 4 Use & Occupancy Permits
PREFORMANCE BOND WALKER MEADOWS NORTH 2022

 WALKER MEADOWS NORTH
 2022

 WALKER MEADOWS II
 2020

 VGM 4A
 2023

Man Aleh

Building Inspector



### Munford-Tipton County Memorial Library 1476 Munford Avenue Munford, TN 38058 (901) 837-2665 www.munford.com



### **January 2024 Library Report**

### **Overview:**

- The library has sold \$84.86 in books with the ongoing book sale.
- The library has collected \$59.70 in library fines, overdue fees, and lost items.
- The monthly collection for copies and faxing was \$219.70.
- The Library had **178** people use our computers and **59** requiring computer help. In addition we had **212** use the Wi-Fi. The library had **337** reference questions asked and answered.
- Library staff provided 15 one-on-one technology device sessions lasting more than 10 minutes.
- The Library has gained **44** new users, with **2,373** materials checked out (including books, movies, audio, R.E.A.D.S circulation, etc.). We have a total of **5,567** patrons.
- Through Interlibrary Loan **24** books were loaned out, and **52** were borrowed.
- Tennessee R.E.A.D.S. had **1,055** books checked out.
- Lindsey was used as a Notary Public 3 times.
- The Library had 4 volunteers.
- The adult book club met, there were **10** people in attendance.
- Through in-person and passive programming we had 9 programs with 142 attendees.
  - o LEGO Club met twice with 18 in attendance.
  - Story Time was cancelled due to weather.
  - o 1,000 Books before Kindergarten had 2 children sign up to begin the program.
  - Passive Programs included: Staff Recommendations, Book Spotlight, Most Checked out books of 2023, Blind Date with a Book, Red Flags, Conversation Hearts, Be My Valentine, and Goodreads Best Choice.
  - The library served as a tutoring location 2 times.
- We continue to offer curbside services to patrons. 2 patrons were assisted curbside.
- The library was closed on January 16<sup>th</sup> and 18<sup>th</sup> for ice/snow.

### January 2024

### **Munford-Tipton County Monthly Report**

ILL - Loaned

					LOCAL CO (Adv	Current Balance							
Material Type		Beginning	Added	Deleted	Balance		Beginning	Added	Deleted	Balance		E-books	75
Print Materials		7,550	22	1	7,571		10,705	15	6	10,714	Locally	Audio Downloadable	156
Audio Materials	Locally	361	0	0	361	Regionally	1,576	0	0	1,576	Owned	Video Downloadable	0
Video Materials	Owned	379	0	0	379	Owned	534	0	0	534		TOTAL	231
Other Materials		0	0	0	0		0	0	0	0			
TOTAL		8,290	22	1	8,311	TOTAL	12,815	15	6	12,824	TOTAL PHY	SICAL COLLECTION	21,135

Electronic Ci includes READS Advar e-collect	ntage & other local	Physical Circulation  Book & Non-Book (Audio, Video, Serials)		Other Physical Items Circulation  Hotspots, sewing machines, tools, cake pans, telescopes, board games, video games, etc.		TOTAL FOR ALL CIRCULATED ITEMS Auto Fill (Electronic, Physical & Other Physical)		TOTAL PHYSICAL ITEM
Adult **	994	Adult	615	Adult	37	Adult Total	1,646	CIRCULATION
Children **	61	Children	666	Children	0	Children's Total	727	(no Electronic formats)
Total	1,055	Total	1,281	Total	37	Total for All Circulation	2,373	1,318

183 Unique Users

Unique Osers	00									
Title VI Survey Information		Library Servic	<u>es</u>				<u>Programs</u>			
White	25	Library Visits	1,850		Inside the Library	# of Programs	Attendance	Outside the Library	# of Programs	Attendance
Black	0	Reference Transactions	337		Adult	1	10	Adult	0	0
American Indian-Alaska Native	0	Computer Users	178		Young Adult	0	0	Young Adult	0	0
Hispanic or Latino of any race	0	Wireless Sessions	212	In-Person	Children 0-5	2	10	Children 0-5	0	0
Native Hawaiian/Pacific Islander	1	Website Visits	0	Programs	Children 6-11	4	12	Children 6-11	0	0
Asian	0	Databases Owned	0		General Interest	0	0	General Interest	0	0
Other	0	Local Database Usage	0		Inside Total	7	32	Outside Total	0	0
Two or more races	1	TEL Usage (June only)	0	Total (Insid	le & Outside)	7	32			
Total	27	ILL -Borrowed	52							

Number of Live Virtual Programs

On-Demand Views of Live Programs

Views of Live Virtual Programs

Meeting Room Use Number of Events Not Sponsored by the Library 0 Attendance at These Events 0

<u>Borrowers</u>	Balance
Adult Borrowers >14 yrs old	4,261
Children Borrowers <14 yrs old	1,479
Total Borrowers	5,740

Live

Virtual

**Programs** 

24

<u>Borrowers</u>	Current Balance
Adult Borrowers >14 yrs old	4,261
Children Borrowers <14 yrs old	1,479
Total Borrowers	5,740

	# of Programs	Views/ Attendance
Recorded Programs	0	0
<b>Total</b> On-Demand Views of Live Progr Recorded Programs	0	

Children's

0

0

Attendance/

Views

32

Total

0

0

0

Young Adult

0

0

# of Programs

7

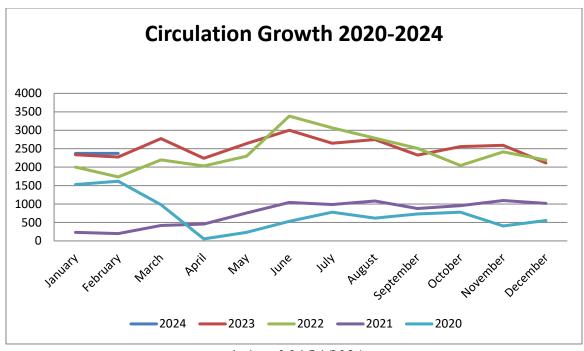
Adult

0

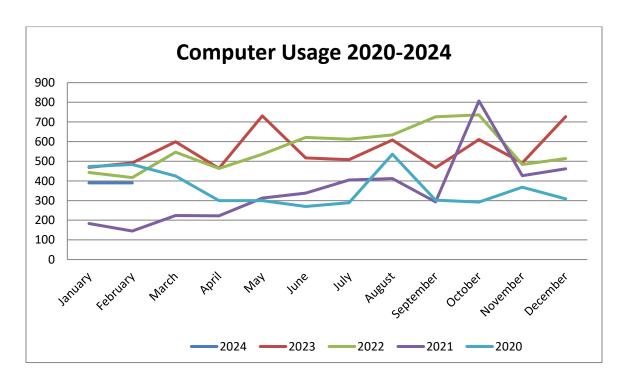
Total of All In-Person and

Live Virtual Programs

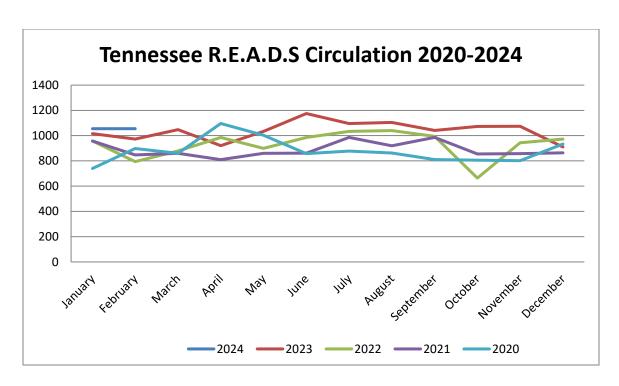
Programs Attendance Self-directed/Passive Activities 4 110 (activity that does not meet program definition)



\* As of 01/31/2024



\* As of 01/31/2024



\* As of 01/31/2024

### **ORDINANCE 2024-01-01**

# AN ORDINANCE TO AMEND THE MUNFORD MUNICIPAL ZONING MAP TO REZONE PROPERTY ON MCLAUGHLIN DRIVE (RIVER OF LIFE ASSEMBLY OF GOD PROPERTY) FROM B-1 (NEIGHBORHOOD BUSINESS) DISTRICT TO R-1 (LOW DENSITY RESIDENTIAL) DISTRICT

- WHEREAS, Sections 13-7-201 through 13-7-210 of the *Tennessee Code Annotated* empowered the City of Munford to enact the Munford Zoning Ordinance and Official Zoning Map, and provide for its administration and enforcement; and,
- WHEREAS, the Board of Mayor and Aldermen deems it necessary, for the purpose of promoting the health, safety, prosperity, morals, and general welfare of the City to amend the Official Zoning Map; and,
- WHEREAS, the Munford Planning Commission has reviewed said proposed zoning amendment pursuant to Sections 13-7-203 and 13-7-204 of the *Tennessee Code Annotated*; and,
- WHEREAS, the Munford Board of Mayor and Aldermen has given due public notice on said amendment and has held public hearing; and,
- WHEREAS, all the requirements of Section 13-7-201 through 13-7-210 of the Tennessee Code Annotated, with regard to the amendment of the Munford Municipal Zoning Ordinance by the Planning Commission and subsequent action of the Munford Board of Mayor and Aldermen, have been met.

## NOW, THEREFORE, BE IT ORDAINED BY THE BOARD OF MAYOR AND ALDERMEN OF THE CITY OF MUNFORD:

That the following described property be rezoned from B-1 (Neighborhood Business) Property to R-1 (Low Density Residential) District:

### 2.14 acres of Parcel 12.06 on Tipton County Tax Map 111:

Being a part of the RIVER OF LIFE ASSEMBLY OF GOD CHURCH tract recorded in Record Book 1967, Page 152 in the Tipton County Register's Office, (Assessor's Map 111 Parcel 12.06), lying on the south side of McLaughlin Road in the Sixth Civil District of Tipton County, Tennessee, being more particularly described as follows:

Beginning at a capped iron pin found at the northwest corner of the RIVER OF LIFE ASSEMBLY OF GOD CHURCH 17.76-acre tract recorded in Record Book 1967,

Page 152, of which this partition is a part, said point being on the south right-of-way line of McLaughlin Road (25' south of the physical centerline). Then along the said right-of-way line and the north line of this partition the following four courses: North 83° 01′ 37″ East, 71.92 feet along the chord of a 1462.40-foot radius curve to the left an arc length of 71.93 feet to a point of tangency; North  $80^{\circ}$  58' 27" East, 40.72 feet to a point; North 79° 35′ 06″ East, 83.58 feet to a point; North 79° 31′ 31″ East, 298.09 feet to an iron pin set; Then leaving the road, and running South 10° 54′ 55″ East, 180.00 feet along the east line of this partition to an iron pin set; Then along the south line of this partition the following two courses: South  $79^{\circ}$  40' 53" West, 400.00 feet to an iron pin set; South 84° 05′ 22″ West, 146.58 feet to a point; Then North 05° 50′ 37″ East, 180.00 feet along the west line of the RIVER OF LIFE ASSEMBLY OF GOD CHURCH tract recorded in Record Book 1967, Page 152, and the east line of The Highlands Subdivision Section C recorded in Plat Cabinet C, Slide 83 to the Point of Beginning. **SECTION 2.** BE IT FURTHER ORDAINED that this Ordinance shall become effective immediately upon its passage after second and final reading, this ordinance shall take effect from and after its passage, the welfare of the city requiring it." Passed First Reading Mayor

City Recorder

Passed Second Reading

### **ORDINANCE 2024-02-01**

## AN ORDINANCE OF THE CITY OF MUNFORD, TENNESSEE AMENDING ORDINANCE 2021-03-06 THE 2018 EDITION OF THE INTERNATIONAL RESIDENTIAL CODE

WHEREAS, regulating and governing the construction, alteration, movement, enlargement, replacement, repair, equipment, location, removal, and demolition of detached one- and two-family dwellings and multiple single-family dwellings (townhouses) not more than three stories in height with separate means of egress in the City of Munford, Tennessee: and

WHEREAS, providing for the issuance of permits and collection of fees; therefore, and

**WHEREAS**, fee amounts for permits are periodically changed and adopted by Resolution; therefore, and

**WHEREAS,** an amendment to change what permits are required by the City of Munford is necessary, and

# NOW, THEREFORE BE IT ORDAINED BY THE BOARD OF MAYOR AND ALDERMEN OF THE CITY OF MUNFORD, THAT:

**Section 1.** That a certain document, one (1) copy of which are on file in the office of the City Recorder of City of Munford, Tennessee, being marked and designated as the *International Residential Code*, 2018 edition, including Appendix Chapters A, B, C, J, P and Q (see *International Residential Code* Section R102.5, 2018 edition), as published by the International Code Council, be and is hereby adopted as the Residential Code of the City of Munford, in the State of Tennessee for regulating and governing the construction, alteration, movement, enlargement, replacement, repair, equipment, location, removal and demolition of detached one- and two-family dwellings and multiple single-family dwellings (townhouses) not more than three stories in height with separate means of egress as herein provided; providing for the issuance of permits and collection of fees therefor; and each and all of the regulations, provisions, penalties, conditions and terms of said Residential Code on file in the office of the City Recorder are hereby referred to, adopted, and made a part hereof, as if fully set out in this ordinance, with the additions, insertions, deletions and changes, if any, prescribed in Section 2 of this ordinance.

**Section 2.** The following sections are hereby revised:

**Section R105.2** Work Exempt from Permit shall be amended as follows:

Building: Is amended by deleting numbers 1. Accessory Buildings, 2. Fences and 10. Decks and inserting building permits are required for 1. Accessory Buildings, 2. Fences and 10. Decks.

**Section 3.** That if any section, subsection, sentence, clause, or phrase of this legislation is, for any reason, held to be unconstitutional, such decision shall not affect the validity of the remaining portions of this ordinance. The City of Munford, Tennessee Mayor and Board of Alderman hereby declares that it would have passed this law, and each section, subsection, clause, or phrase thereof, irrespective of the fact that any one or more sections, subsections, sentences, clauses, and phrases be declared unconstitutional.

**Section 4.** That nothing in this legislation or in the Residential Code hereby adopted shall be construed to affect any suit or proceeding impending in any court, or any rights acquired, or liability incurred, or any cause or causes of action acquired or existing, under any act or ordinance hereby repealed as cited in Section 3 of this law; nor shall any just or legal right or remedy of any character be lost, impaired, or affected by this legislation.

**Section 5.** That the City Recorder is hereby ordered and directed to cause this legislation to be published.

**Section 6.** The ordinance shall take effect from and after its passage, the welfare of the city requiring it.

Passed First Reading	Mayor Dwayne Cole
rasseu riist neauiiig	Mayor Dwayne Cole
Passed Second Reading	City Recorder

### **ORDINANCE 2024-02-02**

# AN ORDINANCE AMEND TITLE 14, CHAPTER 2 OF THE MUNFORD MUNICIPAL CODE BY READOPTING THE MUNFORD MUNICIPAL ZONING ORDINANCE IN ITS FNTIRFTY

- WHEREAS, Sections 13-7-201 through 13-7-210 of the *Tennessee Code Annotated* empowered the City of Munford to enact the Munford Zoning Ordinance and Official Zoning Map, and provide for its administration and enforcement; and,
- WHEREAS, the Board of Mayor and Aldermen deems it necessary, for the purpose of promoting the health, safety, prosperity, morals, and general welfare of the City to amend the Municipal Zoning Ordinance; and,
- WHEREAS, the Munford Planning Commission has reviewed said proposed zoning amendment pursuant to Sections 13-7-203 and 13-7-204 of the *Tennessee Code Annotated* and recommends such amendment to the Munford Board of Mayor and Aldermen; and,
- WHEREAS, the Munford Board of Mayor and Aldermen has given due public notice on said amendment and has held public hearing; and,
- WHEREAS, all the requirements of Section 13-7-201 through 13-7-210 of the Tennessee Code Annotated, with regard to the amendment of the Munford Municipal Zoning Ordinance by the Planning Commission and subsequent action of the Munford Board of Mayor and Aldermen, have been met.

# NOW, THEREFORE, BE IT ORDAINED BY THE BOARD OF MAYOR AND ALDERMEN OF THE CITY OF MUNFORD:

**SECTION 1.** That the entire text of the Munford Municipal Zoning Ordinance be deleted in its entirety and replaced with the following:

### Section 153 Effective Date

This Ordinance shall take effect and welfare requiring it.	be in force immediately after adoption, the public
Recommended for Adoption by the M	lunford Municipal-Regional Planning Commission
Date	
Secretary, Munford Municipal - Regional Planning Commission	
======================================	
immediately upon its pa	AINED that this Ordinance shall become effective assage after second and final reading, this ect from and after its passage, the welfare of the
Passed First Reading	 Mayor
Passed Second Reading	City Recorder

### **ORDINANCE 2024-02-03**

AN ORDINANCE TO AMEND THE MUNFORD MUNICIPAL ZONING MAP TO REZONE PROPERTY AT THE INTERSECTION OF JOE JOYNER ROAD AND MCCORMICK ROAD (REI CAPITAL LLC PROPERTY) DISTRICT FROM FAR (FORESTRY, AGRICULTURE, RESIDENTIAL) DISTRICT TO R (RESIDENTIAL) DISTRICT

- WHEREAS, Sections 13-7-201 through 13-7-210 of the *Tennessee Code Annotated* empowered the City of Munford to enact the Munford Zoning Ordinance and Official Zoning Map, and provide for its administration and enforcement; and,
- WHEREAS, the Board of Mayor and Aldermen deems it necessary, for the purpose of promoting the health, safety, prosperity, morals, and general welfare of the City to amend the Official Zoning Map; and,
- WHEREAS, the Munford Planning Commission has reviewed said proposed zoning amendment pursuant to Sections 13-7-203 and 13-7-204 of the *Tennessee Code Annotated*; and,
- WHEREAS, the Munford Board of Mayor and Aldermen has given due public notice on said amendment and has held public hearing; and,
- WHEREAS, all the requirements of Section 13-7-201 through 13-7-210 of the Tennessee Code Annotated, with regard to the amendment of the Munford Municipal Zoning Ordinance by the Planning Commission and subsequent action of the Munford Board of Mayor and Aldermen, have been met.

## NOW, THEREFORE, BE IT ORDAINED BY THE BOARD OF MAYOR AND ALDERMEN OF THE CITY OF MUNFORD:

SECTION 1. That the following described property be rezoned from B-1 (Neighborhood Business) Property to R-1 (Low Density Residential) District:

Parcel 16.13 on Tipton County Tax Map 126 and a portion of Parcels 4.00 and 6.00 on Tipton County Tax Map 126E, Group A:,

Beginning at a point, said point being the intersection of the eastern right of way of Joe Joyner Road, the southern right of way of McCormick Road, and the northern most corner of Parcel 16.13 on Tipton County Tax Map 126; thence moving in a southeasterly direction along the southern right of way of McCormick Road to a

point, said point being the intersection of the southern right of way of McCormick Road and the eastern most corner of Parcel 16.13; thence moving in a westerly direction along the southern boundary of Parcel 16.13 to a point, said point being the intersection of the southern boundary of Parcel 16.13 and the northeastern most corner of Parcel 6.00 on Lauderdale County Tax Map 126E; thence moving in a southerly direction along the eastern boundary of Parcel 6.00 to a point, said point being the intersection of the eastern boundary of 6.00 and the FAR (Forestry, Agricultural, Residential) District boundary on the Munford Municipal-Regional Zoning Map; thence moving in an westerly direction along the southern FAR Zoning district boundary to a point, said point being the intersection of the FAR zoning district and the eastern right of way of Joe Joyner Road; thence moving in a northeastern direction along the eastern right of way of Joe Joyner Road to the Point of Beginning.

**SECTION 2.** BE IT FURTHER ORDAINED that this Ordinance shall become effective immediately upon its passage after second and final reading, this ordinance shall take effect from and after its passage, the welfare of the city requiring it."

•		
Passed First Reading	Mayor	
Passed Second Reading	City Recorder	

### **ORDINANCE: 2024-02-04**

# AN ORDINANCE OF THE CITY OF MUNFORD, TENNESSEE AMENDING THE ANNUAL OPERATING BUDGET FOR THE FISCAL YEAR BEGINNING JULY 1, 2023, AND ENDING JUNE 30, 2024

WHEREAS,	the City of Munford adopted the fiscal Ordinance: 2023-06-01; and	al year 2023-2024 budget by passage o			
WHEREAS,	Tennessee State Constitution Section 24 be expended except pursuant to appropriate the control of the control o	of Article 11, states no public monies shal priations made by law; and			
WHEREAS,	revenues due to deferment of prior year and general obligation bond drawdow \$1,100,209. Expenses have increase finalization, vehicles for Police, addition	rating Fund has experienced increased ar grant funds, award of additional grants was, this increases revenues in total or down \$871,275 to include STP Grants to paving line, purchase of bucket truck The net result is an additional surplus or e fund balance.			
WHEREAS,	the revenues for the General Fund will be higher and expenses for the same w be higher than anticipated; now				
•	BE IT ORDAINED BY THE BOARD OF MAYO				
SECTION 1.	ORDINANCE: 2023-06-01 is hereby amen by \$1,100,209 and increasing General F	nded by increasing General Fund revenues und expenses by \$871,275.			
SECTION 2.	The Board of Mayor and Aldermen of Recorder to make said changes in the ac	the City of Munford authorize the City ccounting system.			
	ANCE SHALL TAKE EFFECT IMMEDIATELY UREQUIRING IT.	JPON THE FINAL PASSAGE, THE WELFARE			
Passe	ed First Reading	Mayor Dwayne Cole			
Passe	ed Second Reading	City Recorder			

### City of Munford 2023-2024 Operating Budget General Fund - Revenues

### 1st

Department	Fund	Original Budget	Amended Budget	Change	Comment
Taxes	31000	\$3,423,400	\$3,376,776	(\$46,624)	inc local and local option sales tx
License & Permits	32000	\$47,000	\$61,800	\$14,800	building permits increased
Intergovernmental	33000	\$1,034,777	\$1,808,978	\$774,201	ARPA-STP-SRO Grant funds
Charges for Services	34000	\$489,600	\$488,305	(\$1,295)	
Fines & Forfeitures	35000	\$180,750	\$188,250	\$7,500	increased court revenue
Miscellaneous	36900-37900	\$12,400	\$364,027	\$351,627	loan drawdown-generator/bucket truck
Total		\$5,187,927	\$6,288,136	\$1,100,209	_

### City of Munford 2023-2024 Operating Budget General Fund - Expenses

### 1st

Department	Fund	Original Budget	Amended Budget	Change	Comment
Legislative	41110	\$44,479	\$47,528	\$3,049	conference fees/travel
Finance & Administration	41500	\$63,560	\$66,634	\$3,074	Single audit
Code Enforcement	41700	\$98,152	\$97,417	(\$735)	
					(2) police vehicles, liability/WC insurance,
Police Department	42100	\$1,892,988	\$2,038,111	\$145,123	vehicle repairs
Fire Department	42200	\$1,382,886	\$1,412,167	\$29,281	equipment repairs
Street Department	43100	\$291,225	\$779,297	\$488,072	\$190k paving, bucket truck, STP final exp
Parks & Recreation	44000	\$966,037	\$1,125,508	\$159,471	generator, façade Tipton Plaza and annex
Library	44800	\$128,356	\$128,356	\$0	
Community Development	46500	\$27,163	\$68,439	\$41,276	Chirstmas tree-veterans plaza
Debt Service		\$209,260	\$211,924	\$2,664	interest rate increases
		\$5,104,106	\$5,975,381	\$871,275	<del>-</del>

### **ORDINANCE: 2024-02-05**

# AN ORDINANCE OF THE CITY OF MUNFORD, TENNESSEE TO CREATE A BUDGET FOR THE CITY OF MUNFORD SCHOLARSHIP FUND JULY 1, 2023, AND ENDING JUNE 30, 2024

WHEREAS,	the City of Munford a Ordinance: 2023-06-01	•	ar 2023-2024 budget by passage o	of		
WHEREAS,	the City of Munford had not created the Scholarship Fund and no budget created or passed in Ordinance: 2023-06-01; and					
WHEREAS,	Tennessee State Constitution be expended except pu		rticle 11, states no public monies sha ons made by law; and	all		
WHEREAS,	and Donation for the Expenses for fundraisi	Scholarship fund h	ship Fund had no budget. Fundraising ave expected revenues of \$5,020 ship payments, are expected to bus of \$1,579, now a gain of \$1,579 to \$1,579	0. oe		
•			ND ALDERMEN OF THE CITY OF FISCAL YEAR 2023-2024 BUDGET AS			
SECTION 1.	Ordinance 2024-02-05 revenues expected of \$	•	dget for the Scholarship Fund. Fur of \$3,415.	ıd		
SECTION 2.	The Board of Mayor a Recorder to make said		City of Munford authorize the Citner	ty		
THIS ORDINAI OF THE CITY R		IMMEDIATELY UPON	N THE FINAL PASSAGE, THE WELFAF	₹E		
Passed First Reading			Mayor Dwayne Cole			
Passed	Second Reading		City Recorder			

### City of Munford 2023-2024 Operating Budget Scholarship Fund Revenues

### 1st

Department	Fund	Original Budget	Amended Budget	Change		Comment
Fundraising/Donations	34000	\$0	\$4,944	\$4,944	new fund	
Other Rev-Interest	36000	\$0	\$50	\$50	new fund	
Total		\$0	\$4,994	\$4,994	_	

### City of Munford 2023-2024 Operating Budget Scholarship Fund Expenses

### 1st

Department	Fund	Original Budget	Amended Budget	Change	Comment
Bruce Potter Fundraising Exp	44210	\$0	\$2,000	\$2,000 new f	und
Nick Smith Fundraising Exp	44220	\$0	\$1,415	\$1,415 new f	und
Total		\$0	\$3,415	\$3,415	



### **CHECKS OVER \$10,000**

### January 2024

PAYABLE TO	CHECK#	<u>AMOUNT</u>	DESCRIPTION
Cigna Healthcare	23484	\$ 73,948.16	Insurance (70,010.60) and HRA (3,937.56)
Mastercard	23450	\$ 12,461.04	2 mth of Public Works, Cheer Supplies, Misc.
Sensus	23465	\$ 40,626.57	Annual Support Fee
Southwest TN Electric	23470 23537	\$ 26,065.52 	Electrical Service (November-December) Electrical Service (November-December)
	Total Southwest Elect	\$ 33,939.18	
TN Energy Acquisition Corp	Total Southwest Elect 23478	<b>\$ 33,939.18</b> \$257,777.23	Natural Gas Purchase/Transport
TN Energy Acquisition Corp Waste Pro		. ,	Natural Gas Purchase/Transport Solid Waste
	23478	\$257,777.23	

Total \$ 464,116.57

### City of Munford Balance Sheet Summary For the Period Ended January 31, 2024

ASSETS	Cash	Accounts Rec, net of bad debt allowance	Due From Other Funds	Inventories Other Assets	Capital Assets net of depreciation	Total Assets
General Fund	\$2,271,835	\$536,697	\$73,440	\$0	\$0	\$2,881,973
State Street Aid Fund	\$562,146	\$0	\$0	\$0	\$0	\$562,146
Drug Fund	\$31,641	\$0	\$0	\$0	\$0	\$31,641
Scholarship Fund	\$1,555	\$0	\$0	\$0	\$0	\$1,555
Solid Waste Fund	\$121,147	\$59,221	\$0	\$0	\$0	\$180,368
Water-Sewer Fund	\$282,052	\$316,958	\$0	\$0	\$10,921,904	\$11,520,913
Gas Fund	\$4,124,425	\$1,538,568	\$0	\$112,901	\$7,696,307	\$13,472,201
- -	\$7,394,802	\$2,451,445	\$73,440	\$112,901	\$18,618,211	\$28,650,798

LIABILITIES	Accounts Payable	Customer Deposits	Due to Other Funds		Outstanding Debt	Total Liabilities
General Fund	\$47,559	\$1,200	\$0		\$0	\$48,759
State Street Aid Fund	\$2,266	\$0	\$0		\$0	\$2,266
Drug Fund	\$3,291	\$0	\$0		\$0	\$3,291
Scholarship Fund	\$0	\$0	\$0		\$0	\$0
Solid Waste Fund	\$34,888	\$0	\$14,054		\$0	\$48,942
Water-Sewer Fund	\$56,451	\$112,025	\$26,882		\$3,541,793	\$3,737,152
Gas Fund	\$438,362	\$63,562	\$32,504		\$1,088,564	\$1,622,992
- -	\$582,818	\$176,787	\$73,440	\$0	\$4,630,358	\$5,463,402

FUND BALANCE OR EQUITY	Beginning Fund Balance	Revenues over Expenses: Surplus	Revenues over Expenses: Loss	Ending Fund Balance
General Fund	\$2,351,894	\$481,320		\$2,833,214
State Street Aid Fund	\$526,335	\$33,545		\$559,880
Drug Fund	\$25,939	\$2,411		\$28,350
Scholarship Fund	\$0	\$1,555		\$1,555
Solid Waste Fund	\$93,488	\$37,938		\$131,426
Water-Sewer Fund	\$7,621,158	\$162,605		\$7,783,763
Gas Fund	\$11,025,645	\$823,563		\$11,849,208
	\$21,644,459	\$1,542,937	\$0	\$23,187,396

Fund Analysis	Total Assets	Total Liabilities	Beginning Fund Balance or Equity	Increase from FY 2024 Activity	Decrease from FY 2024 Activity	Ending Fund Balance or Equity
Government Funds	3,477,316	55,871	2,904,168	518,831	0	3,422,999
Enterprise Funds	25,173,482	5,409,086	18,740,291	1,024,106	0	19,764,397
	28,650,798	5,464,957	21,644,459	1,542,937	0	23,187,396

	Percentage of Budg	get Yr Complete		58.33%
		BUDGET	ACTUAL	% MET
REVENUES				
	LOCAL TAXES	3,423,400.00	2,350,238.00	68.65%
	LICENSES & PERMITS	47,000.00	48,644.00	103.50%
	INTERGOVERNMENTAL	1,034,777.00	1,189,437.00	114.95%
	CHARGES FOR SERVICE			
	POLICE SERVICES	2,200.00	4,919.00	223.59%
	FIRE PROTECTION	4,000.00	4,319.00	107.98%
	FEES & COMMISIONS	7,500.00	3,408.00	45.44%
	P&R - PROGRAMS	129,150.00	84,366.00	65.32%
	P&R - CONCESSIONS	23,000.00	9,727.00	42.29%
	P&R - CENTENNIAL	136,500.00	98,525.00	72.18%
	RENTAL FEES	173,500.00	97,262.00	56.06%
	LIBRARY SERVICES	5,600.00	3,613.00	64.52%
	COMMUNITY DEV	8,150.00	1,859.00	22.81%
		489,600.00	307,998.00	62.91%
	FINES & FORFEITURES	180,750.00	107,137.00	59.27%
	OTHER REVENUES	12,400.00	21,850.00	176.21%
	TOTAL REVENUES	5,187,927.00	4,025,304.00	77.59%
EXPENSES				
	GENERAL GOVERNMENT			
	LEGISLATIVE	26,020.00	14,311.00	55.00%
	JUDICIAL	18,459.00	10,538.00	57.09%
		44,479.00	24,849.00	55.87%
	FINANCE & ADMINISTRATION	63,560.00	38,060.00	59.88%
	CODE ENFORCEMENT	98,152.00	48,928.00	49.85%
	PUBLIC SAFETY			
	POLICE	1,892,988.00	1,273,751.00	67.29%
	FIRE	1,382,886.00	835,843.00	60.44%
		3,275,874.00	2,109,594.00	64.40%
	STREETS			
	STREETS	291,225.00	713,694.00	245.07%
	PARKS & RECREATION			
	P & R ADMIN	446,549.00	264,812.00	59.30%
	P & R PROGRAMS	107,270.00	41,668.00	38.84%
	CENTENNIAL	334,768.00	141,106.00	42.15%
	PARKS	40,600.00	30,565.00	75.28%
	TIPTON PLAZA	36,850.00	26,957.00	73.15%
		966,037.00	505,108.00	52.29%
	LIBRARY	128,356.00	72,956.00	56.84%
	COMMUNITY DEVELOPMENT	27,163.00	20,052.00	73.82%
	DEBT SERVICE	209,260.00	10,743.00	5.13%
	TOTAL EXPENSES	5,104,106.00	3,543,984.00	69.43%
				<del></del>
	RESERVE	0.00	0.00	
	Net Surplus/(loss)	83,821.00	481,320.00	

Budget Update	01/2024
State Street Aid	

	Percentage	of Budget Yr Complete		58.33%
		BUDGET	ACTUAL	% MET
<b>REVENUES</b>				
	STATE - FUND BALANCE	0	0	0.00%
	STATE - GAS & MOTOR FUEL TAX	112,365	48,146	42.85%
	STATE - \$0.03 GASOLINE TAX	34,330	14,042	40.90%
	STATE - 1989 GASOLINE TAX INCREASE	17,690	7,605	42.99%
	STATE - GAS 2017 TAX	56,185	24,231	43.13%
	STATEST - INTEREST EARNINGS	3,900	3,214	82.41%
	STATEST - OTHER FINANCING SOURCES	0	0	0.00%
	TOTAL REVENUES	224,470	97,238	43.32%
<b>EXPENSES</b>				
	STATE ST - ELECTRIC	26,000	14,393	55.36%
	STATE ST - PROFESSIONAL SERVICES	0	0	0.00%
	STATE ST - REP/MT STORM DRAINS	0	0	0.00%
	STATE ST - REP/MT STREETS/ROADS	125,000	0	0.00%
	STATE ST - MAJOR PROJECT - PAVING	0	0	0.00%
	STATE ST - GRAVEL & SAND	0	0	0.00%
	STATE ST - ASPHALT & FILTER	0	0	0.00%
	STATE ST - CONCRETE	0	0	0.00%
	STATE ST - DEBT TML#5	41,350	41,350	100.00%
	STATE ST - INTEREST TML#5	19,284	7,950	41.23%
	STATE ST - CAPITAL OUTLAY	0	0	0.00%
	TOTAL EXPENSES	211,634	63,693	30.10%
	Net Surplus/(loss)	12,836	33,545	

Budget Update	01/2024
Drug Fund	
	Parcentage of Pudget Vr Complete

	Net Surplus/(loss)	3,230	2,411	
	TOTAL EXPENSES	1,750	2,319	132.51%
	DRUG - CAPITAL OUTLAY	0	1,621	0.00%
	DRUG - OPERATING SUPPLIES	0	0	0.00%
	DRUG - DOG SUPPLIES	500	50	10.00%
	DRUG - TRAVEL/LODGING	0	0	0.00%
	DRUG - REPAIR/MT VEHICLE	0	0	0.00%
	DRUG - PROF SERV TRAINING	500	200	40.00%
	DRUG - MEDICAL/VET	600	253	42.17%
	DRUG - MEMBERSHIPS	150	195	130.00%
EXPENSES			·	
	TOTAL REVENUES	4,980	4,730	94.98%
	OR - INTEREST EARNINGS	180	157	87.22%
	DRUG - FORFEITS (from seizure acct)	3,500	2,000	57.14%
	DRUG - OTHER MISC REV	0	0	0.00%
	DRUG - CIRCUIT COURT	700	119	17.00%
	DRUG - GENERAL SESSIONS	600	2,454	409.00%
	DRUG - FUND BALANCE			
REVENUES				
		BUDGET	ACTUAL	% MET
	Percentage of	of Budget Yr Complete		58.33%

<b>Budget Update</b>	01/2024
Scholarship Fund	

	Percentage of Budget Yr Complete			58.33%
		BUDGET	ACTUAL	% MET
<b>REVENUES</b>				
	SCH - BRUCE POTTER SCHOLARSHIP	0	3,052	0.00%
	SCH - NICK SMITH SCHOLARSHIP	0	1,918	0.00%
	TOTAL REVENUES	0	4,970	0.00%
<b>EXPENSES</b>				
	SCH - BRUCE POTTER SCHOLARSHIP	0	2,000	0.00%
	SCH - NICK SMITH SCHOLARSHIP	0	1,415	0.00%
	TOTAL EXPENSES	0	3,415	0.00%
	Net Surplus/(loss)	0	1,555	

Budget Update	01/2024
Solid Waste Fund	

	Percentage of Budg		get Yr Complete		58.33%
			BUDGET	ACTUAL	% MET
<b>REVENUES</b>					
	TRASH COLLECTION - RESIDENTIAL		534,000	306,704	57.44%
	TRASH COLLECTION - POPLAR GROVE		28,000	13,815	49.34%
	TRASH COLLECTION- LATE PENALTIES		7,500	5,314	70.85%
	TRASH COLLECTION - INTEREST REVENUE	_	500	472	94.40%
	TOTAL SOLID WASTE REVENUES		570,000	326,305	57.25%
<b>EXPENSES</b>		-			
	TRASH -VENDOR SERVICES		322,000	183,919	57.12%
	TRASH - OTHER PROFESSIONAL SRVS		0	155	0.00%
	TRASH - OTHER OPERATING SUPPLIES		0	200	0.00%
	TRASH - CAPITAL OUTLAY MISC		0	0	0.00%
	Legisl	ative	16,262	8,944	55.00%
	Finance & Administration		158,899	95,149	59.88%
	<u></u>		175,161	104,093	59.43%
	TOTAL SOLID WASTE COLLECTION		497,161	288,367	58.00%
	Surplus/(loss)	-	72,839	37,938	

Duaget Op	date 01/2	.024		
Water - Se	wer Fund			
	Percentage of Bu	dget Yr Complete		58.33%
		BUDGET	ACTUAL	% MET
REVENUES				
	Sales	2,570,546	1,558,763	60.64%
	Rent Revenue	4,000	4,000	100.00%
	Service Charges	479,629	211,373	44.07%
	Other Revenues	5,800	8,682	149.69%
	TOTAL WATER-SEWER REVENUES	3,059,975	1,782,818	58.26%
<b>EXPENSES</b>				
	Water - Treatment	538,995	310,678	57.64%
	Water - Distribution	76,750	34,772	45.31%
	Sewer - Treatment	439,321	309,816	70.52%
	Sewer - Collection	243,755	141,995	58.25%
	Personnel	869,729	415,006	47.72%
	Contract Services	80,775	50,457	62.47%
	Supplies	107,480	93,742	87.22%
	Fixed Charges	78,501	18,419	23.46%
	Rebates/Debt Service	119,693	49,655	41.49%
		2,554,999	1,424,540	55.76%
	Legislativ	16,262	8,944	55.00%
	Finance & Administration	n 254,239	152,239	59.88%
	Code Enforcemen	t 49,076	24,464	49.85%
	Community Developmen	t 13,581	10,026	73.82%
		333,158	195,673	58.73%
	TOTAL WATER-SEWER EXPENSES	2,888,157	1,620,213	56.10%
	Net Surplus/(loss)	171,818	162,605	
<b>Budget Up</b>	date 01/2	024		
		.024		
Gas Fund				
	Percentage of Bu	dget Yr Complete		58.33%
Gas Fund	Percentage of Bu		ACTUAL	58.33% <b>% MET</b>
	Percentage of Bu	dget Yr Complete BUDGET		% MET
Gas Fund	Percentage of Bu	dget Yr Complete  BUDGET  4,600,000	2,967,092	<b>% MET</b> 64.50%
Gas Fund	Percentage of Bu Sales Service Charges	dget Yr Complete <b>BUDGET</b> 4,600,000  259,500	2,967,092 135,527	<b>% MET</b> 64.50% 52.23%
Gas Fund	Percentage of Bu Sales Service Charges Other Revenues	dget Yr Complete  BUDGET  4,600,000  259,500  29,800	2,967,092 135,527 19,400	<b>% MET</b> 64.50% 52.23% 65.10%
REVENUES	Percentage of Bu Sales Service Charges	dget Yr Complete <b>BUDGET</b> 4,600,000  259,500	2,967,092 135,527	<b>% MET</b> 64.50% 52.23%
Gas Fund	Sales Service Charges Other Revenues TOTAL GAS REVENUES	4,600,000 259,500 29,800 4,889,300	2,967,092 135,527 19,400 <b>3,122,019</b>	% MET  64.50% 52.23% 65.10%  63.85%
REVENUES	Sales Service Charges Other Revenues TOTAL GAS REVENUES  Personnel	dget Yr Complete  BUDGET  4,600,000 259,500 29,800 4,889,300  950,078	2,967,092 135,527 19,400 <b>3,122,019</b> 498,133	% MET  64.50% 52.23% 65.10% 63.85%
REVENUES	Sales Service Charges Other Revenues TOTAL GAS REVENUES  Personnel Contract Services	dget Yr Complete  BUDGET  4,600,000 259,500 29,800 4,889,300  950,078 244,705	2,967,092 135,527 19,400 <b>3,122,019</b> 498,133 166,960	% MET  64.50% 52.23% 65.10% 63.85%  52.43% 68.23%
REVENUES	Sales Service Charges Other Revenues TOTAL GAS REVENUES  Personnel Contract Services Materials/Supplies	dget Yr Complete  BUDGET  4,600,000 259,500 29,800 4,889,300  950,078 244,705 2,652,500	2,967,092 135,527 19,400 <b>3,122,019</b> 498,133 166,960 1,077,294	% MET  64.50% 52.23% 65.10%  63.85%  52.43% 68.23% 40.61%
REVENUES	Sales Service Charges Other Revenues TOTAL GAS REVENUES  Personnel Contract Services Materials/Supplies Fixed Charges	dget Yr Complete  BUDGET  4,600,000 259,500 29,800 4,889,300  950,078 244,705 2,652,500 585,500	2,967,092 135,527 19,400 <b>3,122,019</b> 498,133 166,960 1,077,294 253,464	% MET  64.50% 52.23% 65.10%  63.85%  52.43% 68.23% 40.61% 43.29%
REVENUES	Sales Service Charges Other Revenues TOTAL GAS REVENUES  Personnel Contract Services Materials/Supplies Fixed Charges Rebates/Debt Service	dget Yr Complete  BUDGET  4,600,000 259,500 29,800  4,889,300  950,078 244,705 2,652,500 585,500 28,873	2,967,092 135,527 19,400 <b>3,122,019</b> 498,133 166,960 1,077,294 253,464 14,829	% MET  64.50% 52.23% 65.10% 63.85%  52.43% 68.23% 40.61% 43.29% 51.36%
REVENUES	Sales Service Charges Other Revenues TOTAL GAS REVENUES  Personnel Contract Services Materials/Supplies Fixed Charges Rebates/Debt Service  Legislativ	dget Yr Complete  BUDGET  4,600,000 259,500 29,800 4,889,300  950,078 244,705 2,652,500 585,500 28,873 22,767	2,967,092 135,527 19,400 <b>3,122,019</b> 498,133 166,960 1,077,294 253,464 14,829 12,522	% MET  64.50% 52.23% 65.10%  63.85%  52.43% 68.23% 40.61% 43.29% 51.36% 55.00%
REVENUES	Sales Service Charges Other Revenues TOTAL GAS REVENUES  Personnel Contract Services Materials/Supplies Fixed Charges Rebates/Debt Service  Legislativ Finance & Administration	dget Yr Complete  BUDGET  4,600,000 259,500 29,800  4,889,300  950,078 244,705 2,652,500 585,500 28,873 22,767 317,799	2,967,092 135,527 19,400 <b>3,122,019</b> 498,133 166,960 1,077,294 253,464 14,829	% MET  64.50% 52.23% 65.10%  63.85%  52.43% 68.23% 40.61% 43.29% 51.36% 55.00% 59.88%
REVENUES	Sales Service Charges Other Revenues TOTAL GAS REVENUES  Personnel Contract Services Materials/Supplies Fixed Charges Rebates/Debt Service  Legislativ Finance & Administratio Code Enforcement	dget Yr Complete  BUDGET  4,600,000 259,500 29,800  4,889,300  950,078 244,705 2,652,500 585,500 28,873 22,767 317,799 49,076	2,967,092 135,527 19,400 <b>3,122,019</b> 498,133 166,960 1,077,294 253,464 14,829 12,522 190,299 24,464	% MET  64.50% 52.23% 65.10%  63.85%  52.43% 68.23% 40.61% 43.29% 51.36% 55.00% 59.88% 49.85%
REVENUES	Sales Service Charges Other Revenues TOTAL GAS REVENUES  Personnel Contract Services Materials/Supplies Fixed Charges Rebates/Debt Service  Legislativ Finance & Administration	dget Yr Complete  BUDGET  4,600,000 259,500 29,800  4,889,300  950,078 244,705 2,652,500 585,500 28,873 22,767 1317,799 1449,076 13,581	2,967,092 135,527 19,400 <b>3,122,019</b> 498,133 166,960 1,077,294 253,464 14,829 12,522 190,299 24,464 10,026	% MET  64.50% 52.23% 65.10% 63.85%  52.43% 68.23% 40.61% 43.29% 51.36% 55.00% 59.88% 49.85% 73.82%
REVENUES	Sales Service Charges Other Revenues TOTAL GAS REVENUES  Personnel Contract Services Materials/Supplies Fixed Charges Rebates/Debt Service  Legislativ Finance & Administratio Code Enforcement Community Development	dget Yr Complete  BUDGET  4,600,000 259,500 29,800  4,889,300  950,078 244,705 2,652,500 585,500 28,873 22,767 317,799 49,076 41 13,581 403,223	2,967,092 135,527 19,400 <b>3,122,019</b> 498,133 166,960 1,077,294 253,464 14,829 12,522 190,299 24,464 10,026 237,311	% MET  64.50% 52.23% 65.10% 63.85%  52.43% 68.23% 40.61% 43.29% 51.36% 55.00% 59.88% 49.85% 73.82% 58.85%
Gas Fund REVENUES	Sales Service Charges Other Revenues TOTAL GAS REVENUES  Personnel Contract Services Materials/Supplies Fixed Charges Rebates/Debt Service  Legislativ Finance & Administratio Code Enforcement	dget Yr Complete  BUDGET  4,600,000 259,500 29,800  4,889,300  950,078 244,705 2,652,500 585,500 28,873 22,767 1317,799 1449,076 13,581	2,967,092 135,527 19,400 <b>3,122,019</b> 498,133 166,960 1,077,294 253,464 14,829 12,522 190,299 24,464 10,026	% MET  64.50% 52.23% 65.10% 63.85%  52.43% 68.23% 40.61% 43.29% 51.36% 55.00% 59.88% 49.85% 73.82%
Gas Fund REVENUES EXPENSES	Sales Service Charges Other Revenues TOTAL GAS REVENUES  Personnel Contract Services Materials/Supplies Fixed Charges Rebates/Debt Service  Legislativ Finance & Administratio Code Enforcement Community Development  TOTAL GAS EXPENSES Net Surplus/(loss)	dget Yr Complete  BUDGET  4,600,000 259,500 29,800  4,889,300  950,078 244,705 2,652,500 585,500 28,873 22,767 317,799 49,076 41 13,581 403,223	2,967,092 135,527 19,400 <b>3,122,019</b> 498,133 166,960 1,077,294 253,464 14,829 12,522 190,299 24,464 10,026 237,311	% MET  64.50% 52.23% 65.10% 63.85%  52.43% 68.23% 40.61% 43.29% 51.36% 55.00% 59.88% 49.85% 73.82% 58.85%
Gas Fund REVENUES EXPENSES	Sales Service Charges Other Revenues TOTAL GAS REVENUES  Personnel Contract Services Materials/Supplies Fixed Charges Rebates/Debt Service  Legislativ Finance & Administration Code Enforcement Community Development  TOTAL GAS EXPENSES Net Surplus/(loss)	dget Yr Complete  BUDGET  4,600,000 259,500 29,800  4,889,300  950,078 244,705 2,652,500 585,500 28,873 22,767 317,799 49,076 13,581 403,223 4,864,879 24,421	2,967,092 135,527 19,400 <b>3,122,019</b> 498,133 166,960 1,077,294 253,464 14,829 12,522 190,299 24,464 10,026 237,311 <b>2,247,991</b>	% MET  64.50% 52.23% 65.10% 63.85%  52.43% 68.23% 40.61% 43.29% 51.36% 55.00% 59.88% 49.85% 73.82% 58.85%
Gas Fund REVENUES EXPENSES	Sales Service Charges Other Revenues TOTAL GAS REVENUES  Personnel Contract Services Materials/Supplies Fixed Charges Rebates/Debt Service  Legislativ Finance & Administratio Code Enforcement Community Development  TOTAL GAS EXPENSES Net Surplus/(loss)  IOMIC DEVELOPMENT Econ Dev - Engineering/Architect Service	dget Yr Complete  BUDGET  4,600,000 259,500 29,800  4,889,300  950,078 244,705 2,652,500 585,500 28,873 22,767 317,799 49,076 13,581 403,223 4,864,879	2,967,092 135,527 19,400 <b>3,122,019</b> 498,133 166,960 1,077,294 253,464 14,829 12,522 190,299 24,464 10,026 237,311 <b>2,247,991</b>	% MET  64.50% 52.23% 65.10% 63.85%  52.43% 68.23% 40.61% 43.29% 51.36% 55.00% 59.88% 49.85% 73.82% 58.85%
Gas Fund REVENUES EXPENSES	Sales Service Charges Other Revenues TOTAL GAS REVENUES  Personnel Contract Services Materials/Supplies Fixed Charges Rebates/Debt Service  Legislativ Finance & Administratio Code Enforcement Community Development  TOTAL GAS EXPENSES Net Surplus/(loss)  IOMIC DEVELOPMENT Econ Dev - Engineering/Architect Service Econ Dev - Grant Funding to IDB	dget Yr Complete  BUDGET  4,600,000 259,500 29,800  4,889,300  950,078 244,705 2,652,500 585,500 28,873 22,767 317,799 49,076 13,581 403,223 4,864,879 24,421	2,967,092 135,527 19,400 3,122,019 498,133 166,960 1,077,294 253,464 14,829 12,522 190,299 24,464 10,026 237,311 2,247,991 874,028	% MET  64.50% 52.23% 65.10% 63.85%  52.43% 68.23% 40.61% 43.29% 51.36% 55.00% 59.88% 49.85% 73.82% 58.85%
REVENUES  EXPENSES	Sales Service Charges Other Revenues TOTAL GAS REVENUES  Personnel Contract Services Materials/Supplies Fixed Charges Rebates/Debt Service  Legislativ Finance & Administratio Code Enforcement Community Development  TOTAL GAS EXPENSES Net Surplus/(loss)  IOMIC DEVELOPMENT Econ Dev - Engineering/Architect Service	dget Yr Complete  BUDGET  4,600,000 259,500 29,800  4,889,300  950,078 244,705 2,652,500 585,500 28,873 22,767 317,799 49,076 13,581 403,223 4,864,879 24,421	2,967,092 135,527 19,400 3,122,019 498,133 166,960 1,077,294 253,464 14,829 12,522 190,299 24,464 10,026 237,311 2,247,991 874,028	% MET  64.50% 52.23% 65.10% 63.85%  52.43% 68.23% 40.61% 43.29% 51.36% 55.00% 59.88% 49.85% 73.82% 58.85%



#### STATE OF TENNESSEE DEPARTMENT OF REVENUE

### **County Local Option**

February 16, 2024

Letter ID:

L0788687168

Collection Month:

31-Jan-2024

Dear Tipton County Trustee:

The Department of Revenue has collected and allocated the amounts below during January, 2024 from Local Option Sales Tax as follows:

County/City Name	<b>Total Collections</b>	Less Admin. Costs	Net Collections
Tipton County	-\$281,990.51	\$3,172.39	-\$278,818.12
Covington	-\$825,888.21	\$9,291.24	-\$816,596.97 🇸
Atoka	-\$424,630.63	\$4,777.09	-\$419,853.54
Brighton	-\$61,389.31	\$690.63	-\$60,698.68 🗸
Burlison	-\$11,510.48	\$129,49	-\$11,380.99
Garland	-\$11,853.37	\$133.35	-\$11,720.02
Mason	-\$20,990.37	\$236.14	-\$20,754.23
Munford	-\$190,080.33	\$2,138.40	-\$187,941.93
Gilt Edge	-\$5,515.02	\$62.04	-\$5,452.98
•	-\$1,833,848.23	\$20,630.77	-\$1,813,217.46

(Collections are shown as negative amounts)

Note that we have deducted 1.125% state cost of administration leaving the net collections. The Department of Finance and Administration has been notified to issue a payment to the Trustee of your county in the amount of the net collections.

Please be aware that normal Local Option Sales Tax collections may fluctuate. This could be due to additional collections on assessments or reductions as a result of taxpayer refunds or returned checks. Should your collection amount increase significantly, it might be the result of an audit assessment.

For additional information regarding the allocation you may call the Division of Financial Control at 615-532-8944 between 7:30 a.m. and 4:00 p.m. central time, Monday through Friday, holidays excepted.



### STATE OF TENNESSEE DEPARTMENT OF REVENUE

### Local Option Out of State Sales Distribution

County Situs:

8400 - Tipton County

Total County Out of State Amount:

-\$28,007.73

Less Admin. Costs:

\$315.09

Net County Out of State Amount:

-\$27,692.64

Situs	Reporting Period	Total Local Option Amount by Destination Rate	Local Option Percentage
8400 - Tipton County	31-Jan-2024	-\$195,976.82	34.26%
8401 - Covington	31-Jan-2024	-\$102,389.30	17.90%
8402 - Atoka	31-Jan-2024	-\$130,694.85	22.85%
8403 - Brighton	31-Jan-2024	-\$35,298.14	6.17%
8404 - Burlison	31-Jan-2024	-\$10,727.29	1.88%
8405 - Garland	31-Jan-2024	-\$2,530.98	0.44%
8406 - Mason	31-Jan-2024	-\$8,658.69	1.51%
8407 - Munford	31-Jan-2024	-\$83,541.38	14.60%
8408 - Gilt Edge	31-Jan-2024	-\$2,227.60	0.39%
		-\$572,045.05	

# Upcoming Meeting Dates and Events March 2024

### March 3-5 TML Conference

### March 7 (Thursday)

4:00 Public Works/General Welfare Committee

### March 12 (Tuesday)

6:30 Planning Commission

### March 21 (Thursday)

4:00 Parks & Rec/Public Safety Committee

### March 25 (Monday)

6:30 BOMA Meeting

### March 29 (Friday)

\*\*\*All City Offices Closed in Observance of Good Friday"

### **Upcoming Budget Meetings:**

March 28, Thursday	4:00	Department Head Presentation to Board
April 4, Thursday	4:00	Budget Session
April 11, Thursday	4:00	Budget Session, if needed
April 18, Thursday	4:00	Budget Session, if needed
April 22, Monday	6:30	First Reading Budget Ordinance



City of Munford, Tennessee 1397 Munford Avenue Munford, TN 38058 City Hall (901) 837-0171 www.munford.com Dwayne Cole, Mayor

### <u>Munford Municipal-Regional Planning Commission</u> February 13 2024

The regular monthly meeting of the Munford Municipal-Regional Planning Commission met on Tuesday, February 13, 2024, at 6:30 p.m. with the following:

<u>PRESENT:</u> Chairman Terry Waits, Vice-Chairman David Keeton, Mayor Dwayne Cole, Vernon Pairmore, Secretary John Moren, Aldermen Steve Childress and Mitchell Parker

ABSENT- N/A

<u>ALSO, PRESENT</u>- Ron May, Lance Lander, Josh Pittman, Yajahira Rosas, Jose Rosas, Code Enforcement Officer Alan Patton, Building Inspector/Code Enforcement Officer Glenn Stringfellow, Planner Will Radford and Recording Secretary Barbara Younger.

The meeting was called to order at 6:30 p.m. by Chairman Terry Waits. There was a quorum present.

### I. APPROVAL OF MINUTES – December 12, 2023

There was a motion by David Keeton, seconded by John Moren to approve the minutes from January 9, 2024 as presented. Motion carried all present voting aye.

### II. OLD BUSINESS – None

### III. NEW BUSINESS

#### A. Rosas Subdivision - Minor Subdivision Plat

#### Background

A minor subdivision plat has been submitted on behalf of Jose Rosas to create three lots from a 3.79 acre parent tract. The property is located on 12259 U.S. Highway 51 South. The property can be further identified as Parcels 85.03 on Tipton County Tax Map 111. The property is zoned R-1 (Low Density Residential) District. The properties do not appear to be located in a federally identified flood hazard area.

### **Analysis**

The new lot meets the lot area and setback requirements for the R-1 District.

The Plat has the necessary certificates for approval.

### Recommendation

Staff recommends approval of the plat for the Rosas Subdivision – Minor Subdivision Plat.

There was a motion by Steve Childress, seconded by Mitch Parker to approve the Rosas Subdivision -Minor Subdivision Plat as presented. Motion carried, all present voting aye.

### **B. REI Capital Rezoning Request**

#### Background

A rezoning request has been submitted on behalf of REI Capital. The property is located at the intersection of Joe Joyner Road and McCormick Road. The property can be further identified as Parcel 16.13 on Tipton County Tax Map 126. The rezoning request is to rezone the parcel from FAR (Forestry, Agricultural, Residential) to R (Residential). The property does not appear to be located in a federally identified flood hazard area.

#### **Analysis**

The request to rezone .79 acres of the property to R is to make it a buildable lot per the zoning ordinance.

The Munford Future Land Use Map designates the area as Forestry, Agriculture, Residential.

There was a motion by John Moren, seconded by Vernon Pairmore to send a positive recommendation to the Munford Board of Mayor and Aldermen for the approval of the REI Capital Rezoning Request from FAR to R Motion carried, all present voting aye.

### C. Readoption of the Munford Municipal Zoning Ordinance

### Background/Staff

Staff has completed an update of the Municipal Zoning Ordinance incorporating previously passed amendments into the Main Zoning Ordinance Document. A definition of "CBD Stores" has been added to the Ordinance. All other updates reflect previously adopted language.

There was a motion by David Keeton, seconded by Steve Childress to send a positive recommendation to the Munford Board of Mayor ad Aldermen for the approval of the Readoption of the Munford Municipal Zoning Ordinance as distributed. Motion carried, all present voting aye.

### IV. REPORTS

### **Mayor Comments:**

- The downtown improvements have begun on the facade of local businesses along Tipton Road. These improvements are part of the Downtown Development Committee grant for downtown improvements.
- The Mayor appreciation dinner will be help on 2-22-2024 at the Balcony and all members and their spouses are invited to attend.
- Mayor told the Planning Commission members how much he appreciated all that they do for the City of Munford.

### **Building Inspector – Permitting and Enforcement Report**

There was a motion by Steve Childress seconded by Vernon Pairmore to accept the Building Inspector-Permitting and Enforcement Report as presented. Motion carried, all present voting aye.

There being no further business, the meeting was adjourned at 6:52 pm.		
Chairman Terry Waits	Secretary John Moren	
Barbara Younger, Recording Secretary		