
ALLEGED EMPLOYEE MISCONDUCT REPORT

March 2022



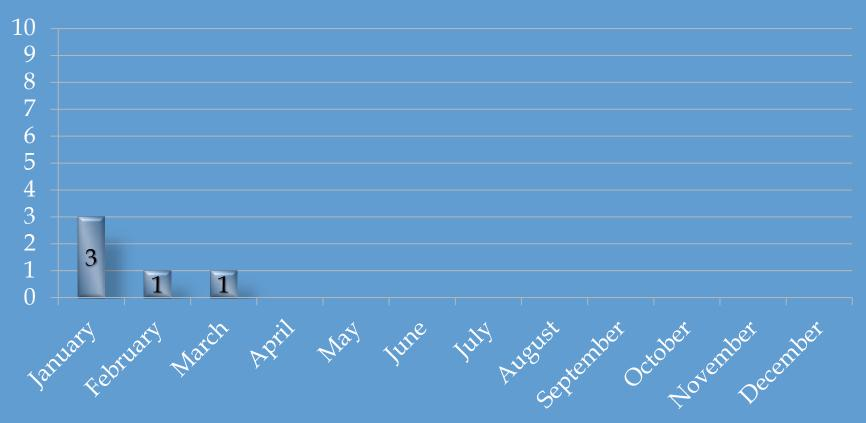
Santa Ana Police Department Chief David Valentin

Community Complaint* Total 2022



* Figure represents Community Complaint total by month as of 04/06/2022


Internal Complaint* Total 2022



Total Complaints – 5

* Figure represents Internal Complaint total by month as of 04/06/2022

Calls for Service (CFS) Compared to Total Complaints Regarding Alleged Misconduct 2022



To date, SAPD handled 44,221 CFS. Of those CFS, SAPD received 9 alleged employee misconduct complaints. Alleged employee misconduct is <u>less than a ¼ of percent *** of the total CFS handled.</u>

^{*}Graph represents numbers of monthly CFS

^{**}Graph represents number of total monthly complaints

^{***}Percentage was obtained by dividing the total number of CFS by the number of complaints.