

MATCH NOTES

PVF Semifinal Omaha Supernovas (16-8) vs. San Diego Mojo (13-11)

Wednesday | May 15 | 8:30 p.m. CDT Supernovas Radio Network on 93.7 The Ticket CHI HEALTH CENTER, OMAHA, NEB.

 SAN DIEGO MOJO

SERIES NOTES: This is the fifth meeting between the Omaha Supernovas and San Diego Mojo. Wednesday's contest will be the rubber match as the teams are 2-2 in the previous four meetings. Omaha came away with a sweep for its first win in franchise history on Feb. 7 which was followed by a 3-1 loss in San Diego on April 2. The Supernovas sneaked by the Mojo a few weeks later on April 20, winning a five-set thriller. San Diego responded with a five-set win of its own three days later on April 23 in San Diego.

RADIO INFORMATION



Saturday's match will be the 25th match broadcasted on the Supernovas Radio Network highlighed by the flagship station 93.7 The Ticket. It can also be heard on The Boss 95.7 (Omaha), KRVN [Lexington], KOLT [Scottsbildf] and KTIC [West Point]. Broadcast Crew: Derrick Pearson [PxP] and Renee Saunders (Color Analyst).

BROADCAST INFORMATION



Wednesday's match will be nationally televised with CBS Sports Network providing coverage This marks the fourth appearance for the Supernovas on CBS Sports Network. Broadcast Crew: Paul Sunderland (PxP) and Holly McPeak (Color Analyst)

WELCOME TO PROFESSIONAL VOLLEYBALL

The Omaha Supernovas are one of seven teams taking the court in the inaugural season of Pro Volleyball Federation. Below are a few facts about Omaha and Pro Volleyball Federation.

- ⇒ Pro Volleyball Federation head coaches have combined for more than 2,500 career victories.
- ➡ The League boasts 17 players from the United States who have played with the National Team. Overall, there are 35 players who have been part of an Olympic or National Team.
- ➡ Natalia Valentín-Anderson (Puerto Rico), Bethania de la Cruz (Dominican Republic) and Tori Dixon (U.S.A.) represent the three Olympians for the Supernovas.

SUPERNOVAS-CALIFRONIA CONNECTIONS

There are a few connections between the Supernovas and Mojo as they face off in the PVF semifinal Wednesday night at CHI.

- Assistant coach John Corbelli graduated from the University of Santa Barbara
 - and later coached for San Jose State University from 1985-1993
- Supernovas' assistant coach John Xie assisted the USC men's and women's volleyball team from 2005-2015.



OMAHA SUPERNOVAS COMMUNICATIONS GEOFF EXSTROM Director of Communications & Media Relations gexstrom@supernovas.com 308.627.8140



– 2024 SCHEDULE -

Date		Opponent	Time/Result
01.24		Atlanta	L, 2-3
02.03		San Diego	W, 3-0
02.07		Vegas	L, 2-3
02.12	at	Grand Rapids	W, 3-1
02.15	at	Vegas	W, 3-1
02.18		Orlando	W, 3-1
02.21	at	Columbus	L, 3-1
02.25	at	Orlando	W, 3-1
02.29	at	Atlanta	W, 3-0
03.09	at	Orlando	W, 3-2
03.14		Atlanta	L, 3-1
03.16		Orlando	W, 3-1
03.28		Grand Rapids	W, 3-1
03.30		Vegas	W, 3-0
04.02	at	San Diego	L, 3-1
04.04		Columbus	W, 3-1
04.13	at	Atlanta	L, 3-1
04.20		San Diego	W, 3-2
04.23	at	San Diego	L, 3-1
04.26		Grand Rapids	W, 3-2
05.04	at	Columbus	W, 3-1
05.06	at	Vegas	W, 3-0
05.09		Columbus	W, 3-0
05.12	at	Grand Rapids	L, 3-2
05.15		San Diego	8:30 p.m.



THIS WEEK FOR THE OMAHA SUPERNOVAS

05.13	05.14	05.15	05.16	05.17	05.18	05.19
Travel Day	Open Practice & Media Availability			Open Practice & Media Availability	PVF CHAMPIONSHIP TBD vs. TBD 3:30 p.m. CDT	PVF Offseason Begins

BRINGING HOME THE HARDWARE

The Supernovas are home to three NCAA National Champions with middle blocker Danielle Hart (Wisconsin), Sydney Hilley (Wisconsin) and Gabby (Curry) Thompson (Kentucky). Hart and Hilley were teammates when the Badgers won their first national title in school history in 2021. Thompson was the starting libero for Kentucky's first national title in the 2021 spring NCAA Tournament that took place in Omaha.

IF YOU WANT SOFT SERVE, GO GET ICE CREAM

The Supernovas finished the PVF regular season as the best serving team in the league putting up monster numbers.

- ➡ Omaha outside hitter Bethania de la Cruz led the league with 32 aces through 24 regular season matches.
- De la Cruz has set the Pro Volleyball Federation record for most aces in a single match (6) twice this season. Once against Vegas on February 7 and again on February 12 at Grand Rapids.
- The Supernovas rank first in the league in aces per match (4.08) while totaling a league-high 98 aces through 24 matches.
- ⇒ The Supernovas are also tied with Orlando for the league record for most team aces in one match with 10 against Grand Rapids on February 12.
- San Diego finished the season ranked fifth in the PVF with three aces per match. The season total for the Mojo stands at 72 aces in 24 contests.
- ➡ Middle blocker Ronika Stone leads the Mojo with 13 aces on the season.

OLYMPIC EXPERIENCE

Natalia Valentín-Anderson (Puerto Rico), Bethania de la Cruz (Dominican Republic) and Tori Dixon (U.S.A.) mark the three Olympians on the Supernovas roster. Valentín-Anderson was the setter for Puerto Rico in Rio 2016 as they finished 11th. De la Cruz is a two-time Olympian aiding the Dominican Republic to a fifthplace finish in London 2012 and eighth place in Tokyo 2020. She'll also play for the D.R. in Paris 2024. Dixon was an alternate for the U.S. in 2016 and 2020.

BIG TEN TERRITORY

The Big Ten conference has a strong presence on the Supernovas roster with numerous players who attended B1G schools.

- ⇒ Nine of the 19 players on Omaha's roster attended Big Ten schools for their college careers.
- ➡ Those players include Tori Dixon (Minnesota), Stephanie Samedy, (Minnesota) Danielle Hart (Wisconsin), Sydney Hilley (Wisconsin), Nia Reed (Penn State), Gina Mancuso-Prososki (Nebraska), Brooke Nuneviller (Dregon), Kendall White (Penn State) and Kyla Swanson (Illinois).
- ➡ Omaha's roster has combined for 20 All-Big Ten selections and 11 Big Ten titles.

ACE ME IF YOU CAN

The Supernovas have receieved 1,916 serves in 24 matches and have only allowed 60 aces on the year. Omaha hasn't allowed more than six aces in any match this season which includes three contests with zero opponent serves hitting the floor. Only four other teams have accomplished that feat. San Diego has done it twice while Atlanta, Orlando and Grand Rapids have achieved that once. The Supernovas allow a league-low average of 2.5 aces per match with Atlanta coming closest at 2.88 per match.

I LIKE BIG BLOCKS AND I CANNOT LIE

Supernovas Hristina Vuchkova and Tori Dixon have formed into a lethal combo in the middle for Omaha. Vuchkova ended the season leading the PVF in blocks with 70 in 21 matches, averaging 3.33 blocks per match. She was also second in blocks per set with 0.85. Dixon isn't too far behind finishing tied for fourth in the league with 62 blocks while being fourth in blocks per set (0.71). The Mojo counter with Alison Bastianelli who finished tied fourth with Dixon, but leads the league with 1.07 blocks per set in 24 fewer sets than Vuchkova.

BOUNCING BACK

The Supernovas have shown a resilience to bouning back after losses during their inaugural seaosn. Omaha is the only team in the PVF to not have lost back-to-back matches this season. In fact, the Supernovas have fired back with four multi-match winning streaks following losses which includes the franchise record four-straight wins after losing to San Diego on April 23 in California.

BETTY CHANNELING HER MOJO

Supernovas outside hitter and Olympian Bethania de la Cruz has had some of her best performances of the season come against the Mojo. That includes posting a franchise-record 26 kills on a .418 clip on April 2 in San Diego. In total, the Dominican Republic native has recorded 74 kills on a .323 clip with 54 digs, five blocks and four aces in the four contests against San Diego during the regular season.

DON'T FORGET THE LIBEROS

- Supernovas libero Kendall White leads the team with 289 digs which equates to 3.48 per set for fifth in the PVF.
- Brooke Nuneviller earned 279 digs this season which was seventh in the league and second among non-liberos. Her 3.32 digs per set mark sixth just behind White.
- San Diego libero Shara Marie Venegas Medina was fourth in the PVF in both digs per set (3.63) and total digs (345).

TEAMMATE REUNIONS

Between the Supernovas and Mojo, there will be a few teammate reunions when they hit the court Wednesday night.

- ➡ Kendall White and Nia Reed were teammates during their time at Penn State, which includes a B1G title in 2017, and reunite in Omaha.
- ➡ Mojo outside hitter Lindsey Vander Weide was on the Supernovas roster during Training Camp before being traded for a 2025 second round draft pick.
- Nuneviller reunites with five members of the Mojo which includes Vander Weide, setter August Raskie, middle blocker Ronika Stone, as well as opposites Morgan Lewis and Willow Johnson. All spent time at Oregon in some capacity.
- Sydney Hilley and Danielle Hart enjoyed historic success during their careers at Wisconsin, leading the Badgers to their first national title in 2021. Mojo hitter Grace Loberg was also part of that historic team.



PROJECTED STARTERS





Valentín-Anderson Samedv





FA = Free Agency DR = Draft TR = Trade





White

NUMERICAL ROSTER * - Franchise Tagged Players NO. NAME POS ΗT EXP HOMETOWN COLLEGE ACOUIRED INSTAGRAM Natalia Valentín-Anderson* S 5-8 13 Caguas, Puerto Rico FIU FA nvale09 1 2 S 6-N FA Sydney Hilley 1 Brooklyn Park, Minnesota Wisconsin sydneyhilley З Kendall White 5-7 З L Zionsville, Indiana Penn State FA kbaby10 5 Brooke Nuneviller OH 5-10 1 Chandler, Arizona Oregon FA brooke_nuneviller 7 6 Tori Dixon MB 6-4 Burnsville, Minnesota Minnesota FA toridixon06 7 7 Gina Mancuso-Prososki* OH 6-1 Omaha, Nebraska Nebraska FA qmancusopro7 Jess Schaben-Lansman 6-2 Defiance, Iowa 10 OH R Iowa State / LSU FA jesslansman 11 Hristina Vuchkova MB 6-2 16 Sofia, Bulgaria Southwest U. Neophyte FA ruseva R 13 Paige Briggs OH 5-10 Ortonville, Michigan Western Kentucky DR / TR paigebriggs Nia Reed OPP 6-2 5 Fort Lee, New Jersey Penn State FA niakai96 14 15 Allison Mayfield OH 6-1 7 Kansas FA Overland Park, Kansas amayf OH 6-2 22 N/A FA thebigbeth 18 Bethania de la Cruz Santa Domingo, Dominican Republic 21 Stephanie Samedy OPP 6-2 3 Clermont, Florida Minnesota FA stephaniesamedy 23 Gabby Thompson L 5-7 R Buford, Georgia Kentuckv FA gabbythompson__ 24 Sophie Davis MB 6-2 R Fort Lauderdale, Florida DR sophiedavis James Madison R 25 Maggie Cartwright OPP 5-11 Kimberly, Wisconsin Arkansas DR mcartwrightt

PRACTICE SOUAD

Maggie King, OH, W. Michigan Kyla Swanson, MB, Auburn

ALPHABETICAL

- 13 Paige Briggs
- 25 Maggie Cartwright
- Bethania de la Cruz 18
- Τοτί Πίχου 6
- 81 Danielle Hart
- 2 Sydney Hilley
- 15 Allison Mayfield
- 5 Brooke Nuneviller
- 14 Nia Reed
- 10 Jess Schaben-Lansman
- 21 Stephanie Samedy
- 23 Gabby Thompson
- Natalia Valentín-Anderson 1
- 11 Hristina Vuchkova
- З Kendall White

COACHING STAFF

Interim Head Coach: Laura 'Bird' Kuhn (Georgia Tech. 2004) Assistant Coach: John Xie (Ohio State, 1999) Assistant Coach: John Corbelli (Santa Barbara, 1979) Technical Coordinator: Thomas Robson (Viterbo, 2021) Assistant Coach & Operations Assistant: Jazz Schmidt (Creighton, 2022)

Strength & Conditioning: Laura Pilakowski Buttermore (UNL, 2002)

SEASON-ENDING IR

Gina Mancuso-Prososki, OH. Nebraska Danielle Hart, MB, Wisconsin

SHORT-TERM IR

Nia Reed. OPP. Penn State

HUMAN PERFORMANCE TEAM

Head Team Phycisian: Jaime Seeman Head Athletic Trainer: Becca Himes Team Nutritionist: Brooke Snyder Mindset Coach: Larry Widman

FRUM WHERE?	Neme
Puerto Rico1	Name
Dominican Republic	Natalia Valentín-And
Minnesota2	Brooke Nuneviller
Indiana1	Gina Mancuso-Proso
Wisconsin1	Jess Schaben-Lansn
lowa1 Michigan1	Nia Reed
New Jersey1	Bethania De La Cruz
Kansas 1	

PRONUNCIATION GUIDE

Pronunciation

lerson.....Val-Len-TeenNun-Uh-Vill-Err oski ..Gee-Nah / Man-Que-So / Pro-Sauce-Key nan Shav-Ben / Lands-MenNee-AhBah-Thawn-Yah Hristina Vuchkova Her-Steen-Nah / Vooch-Cove-Va Laura "Bird" KuhnKoon John XieShay

Instagram Comahasupernovas

TikTok omahasupernovas

Florida.....2

California.....

Bulgaria

Kans

Georgia....

X (Twitter) @OmahaSupernovas

Facebook	YouTube
/NeProVB	OmahaSupernovas



INTERIM HEAD COACH LAURA "BIRD" KUHN

Interim Head Coach Laura "Bird" Kuhn comes to Omaha with valuable coaching and playing experiences that span across multiple levels. A four-year standout at Georgia Tech University from 2001 through 2004, Kuhn led the Yellow Jackets to their first Elite Eight appearance in school history as well as three ACC titles. That also included making the NCAA Tournament in every season that Kuhn was on campus. Kuhn soon went into coaching, becoming a first-time assistant coach in 2007 at Appalchian State. Kuhn helped the Mountaineers to a 19-14 record, including a 14-4 conference mark. Kuhn left for an assistant coach job at Miami University one year later. While in Coral Gables, Bird aided the Hurricanes to a 67-28 record in three seasons including NCAA Tournament berths in two of her three years. Next came seven seasons as an assistant and associate head coach at Kansas University, lifting the Jayhawks to unprecedented heights. In 2015, Kuhn was named the AVCA National Assistant Coach of the Year after Kansas



reached its first-ever Final Four that took place in Omaha. Following the 2017 season, Kuhn was hired as the sixth head coach in the history of the Texas A&M Volleyball program. Bird spent five seasons in College Station, finishing with a 76-60 overall record which included a Sweet 16 appearance in the 2019 NCAA Tournament. She was also named the SEC Coach of the Year that same season. Kuhn was hired as a Supernovas assistant in August 2023.

The Kuhn File

Alma MaterGeorgia Tech University (2004				
Hometown	Tiffin, Ohio			
High School	Calvert High School			
Birth Date	November 17, 1982			
Nickname	Laura "Bird" Kuhn			

Coaching History

2023-present	Omaha Supernovas (Interim Head Coach)
2018-22	Texas A&M (Head Coach)
2011-17	Kansas (Associate Head Coach)
2008-10	Miami (Assistant Coach)
2007	Appalachian State (Assistant Coach)

Year	School	Overall	Conference	Postseason
2007	App. State	19-14	14-4	-
2008	Miami	26-6	14-6	-
2009	Miami	18-13	11-9	NCAA First Round
2010	Miami	23-9	13-7	NCAA First Round
2011	Kansas	15-14	4-14	-
2012	Kansas	26-7	12-4	NCAA Second Round
2013	Kansas	25-8	12-4	NCAA Regional Semis
2014	Kansas	22-9	10-6	NCAA First Round
2015	Kansas	30-3	14-2	NCAA Final Four
2016	Kansas	27-3	15-1*	NCAA Second Round
2017	Kansas	22-8	11-5	NCAA First Round
2018	Texas A&M	17-13	10-8	-
2019	Texas A&M	23-8	13-5	NCAA Regional Semis
2020-21	Texas A&M	9-9	9-9	-
2021	Texas A&M	14-14	7-11	-
2022	Texas A&M	13-16	5-13	-
Totals		76-60 (Head Coach)	44-46	

DID YOU KNOW?

Coach Kuhn's father came up with "Bird" after seeing her bird-like legs in early childhood.



CHI Health Center

455 N. 10th Street Omaha, Nebraska 68102 402-341-1500

Built for \$291 million and finished in the fall of 2003, CHI Health Center Omaha is a key element in the continued renovation and development of Omaha's riverfront. In addition to the Omaha Supernovas, it is also home to the Creighton Men's basketball team.

The facility formerly known as Qwest Center Omaha (2003-11) and CenturyLink Center Omaha (2011-18) has a capacity that holds over 17,000. CHI has seven locker rooms, five dressing rooms and a media interview room. A \$6 million Daktronics, Inc. scoreboard hangs from the arena. The CHI Health Center has hosted some of America's top sporting events including the NCAA Men's Basketball Championships, NCAA Volleyball Championships and U.S. Olympic Team Trails for Swimming.



Location	Omaha, Nebraska
Population	
First Season	
Colors	Amaranth, Purple, Light Blue, Navy Blue
Home Arena	CHI Health Center (Omaha, NE)
Capacity	
Website	Supernovas.com
Ownership Group	Danny White
	Chris Erickson
	Jason Derulo

OMAHA SUPERNOVAS OUICK FACTS

Dresident	
President	
VP, Organizational Development	Grant Gallo
Senior Director of Ticketing	Jacob Rockoff
Director, Communications & Media Relations	Geoff Exstrom
Director, Digital Strategy & Content Creation	
Director, Fan Experience	Andrew Rosenau
Director, Corporate Partnerships	
Director of Operations	Rick Pruett
Special Operations	Melissa Hansen
Ticket Sales Associate	Nicole Meyer
Ticket Sales Associate	Dylan Boyte
Ticket Sales Associate	Trevor Stephens
Ticket Sales Associate	Rachel Magdanz
Ticket Sales Associate	Hannah Pham

SUPERNOVAS BREAK PROFESSIONAL VOLLEYBALL U.S. ATTENDANCE RECORD FOR THIRD TIME

The Omaha Supernovas, Nebraska's major professional volleyball team, as part of Pro Volleyball Federation, have reset the attendance record for an indoor women's professional volleyball match in the United States for the third time this season as **12,090 fans** filled the CHI Health Center on Saturday, March 16.

The Supernovas now hold four of the top five U.S. attendance records, to include the top three. The Supernovas have now hosted at least 11,000 fans in four of their six home matches this season, which includes the two previous records. Omaha broke its last attendance mark of 11,918 fans when the Supernovas defeated the Orlando Valkyries 3-1 on February 18, 2024.

"The athletes and fans of the Omaha Supernovas are continuing to lead the way to show that the dream of the highest level of professional volleyball is now a reality in the United States," co-owner Danny White said. "Beyond the relentless dedication of the athletes, it takes a tremendous lift from staff behind-the-scenes to reach fans in dozens of states and set these national records. We will continue to grow and expand with the support of our fans."

Fellow Supernovas co-owner Chris Erickson said, "We are thankful to help continue to grow the sport and create opportunities for these athletes, which allows them to experience the tremendous support for the Supernovas throughout Nebraska and nationally. The quality and level of play on the court is truly world-class and it's great for us to have this in Nebraska. You can only fully appreciate it by seeing these athletes live, in person and in action."



PRO VOLLEYBALL^{**}

PRO VOLLEYBALL FEDERATION



Pro Volleyball Federation is REAL PRO VOLLEYBALL and the premier women's professional volleyball league in North America. Pro Volleyball Federation will begin play in January 2024 with world class players and coaches, including some of America's

greatest volleyball players and elite players from around the world. Our entire focus is on ensuring that our level and quality of play, our treatment of players, the quality of our event presentations, and our day-to-day fan experience is world class and the very best offered in North America.

2024 Pro Volleyball Federation Standings

	W	L	PCT.	Home	Away
Atlanta Vibe*	19	5	.792	10-2	9-3
Omaha Supernovas*	16	8	.667	9-3	7-5
San Diego Mojo*	13	11	.542	7-5	6-6
Grand Rapids Rise*	12	12	.500	7-5	5-7
Columbus Fury	8	16	.333	6-6	2-10
Orlando Valkyries	8	16	.333	4-8	4-8
Vegas Thrill	8	16	.333	3-9	5-7
* - Clinched Playoff Spot					

UPCOMING PRO VOLLEYBALL FEDERATION SCHEDULE

Thursday, May 9	Sunday, May 12
San Diego at OrlandoSD, 3-2	Omaha at Grand RapidsGR, 3-2
Thursday, May 9	Wednesday, May 15 (PVF Semifinals)
Columbus at OmahaOMA, 3-0	Atlanta vs. Grand Rapids6 p.m. CT
Saturday, May 11	Wednesday, May 15 (PVF Semifinals)
Vegas at OrlandoORL, 3-0	Omaha vs. San Diego8:30 p.m. CT
Saturday, May 11	Saturday, May 18 (PVF Championship)
San Diego at ColumbusSD, 3-1	TBD vs. TBD3:30 p.m. CT



Dallas

Indianapolis

Kansas City



				JIAI				
Date	Kills E	rrors Attacl	ks Attack%	Assists	Digs	Blocks	Aces	Errors
01.24 ATL 26 25 17 19 15-3	62	29 203	.163	58	97	16	2	9
L [2-3] OMA 24 23 25 25 13 - 2	65	23 195	.215	53	94	12	5	11
02.03 OMA 25 25 25 - 3	44	6 102	.373	41	44	8	5	8
W(3-0)SD 17 18 22-0	42	14 112	.250	38	39	D	2	9
02.07 LV 19 25 25 18 15-3	64	21 195	.221	58	79	15	1	16
L (2-3) OMA 25 23 20 25 12 - 2	58	25 176	.188	54	90	10	8	9
02.12 OMA 21 33 30 25-3	60	24 182	.198	56	77	12	10	12
W [3-1] GR 25 31 28 21 - 1	62	26 179	.201	58	84	13	3	10
02.15 OMA 25 24 25 25 - 3	60	22 154	.247	54	62	11	5	4
W (3-1) LV 15 26 22 19 - 1	54	21 148	.223	51	66	13	0	10
02.18 OMA 25 25 21 25-3	52	11 137	.299	46	64	13	4	9
W (3-1) ORL 13 21 25 20 - 1		26 155		46	64	6	2	14
W [3-1] URL 13 21 23 20-1	51	20 133	.101	40	04	0	2	14
							_	-
02.21 COL 25 25 23 25-3		20 168		58	77	12	0	7
L <mark>(3-1)</mark> OMA 12 21 25 23 - 1	47	20 160	.169	43	64	6	2	10
02.25 OMA 30 17 25 25-3	56	24 176	.182	51	82	8	3	7
W [3-1] ORL 28 25 23 18 - 1		23 174		56	80	14	3	, 12
W (3-1) UKL 20 23 23 10-1	50	23 1/4	.201	50	00	14	3	IC
02.29 OMA 25 25 25 - 3	42	14 146	.192	36	59	9	7	5
W (3-0)ATL 22 20 22-0	42	17 133	.188	39	74	5	2	3
03.09 OMA 25 17 25 18 15-3	62	19 171	.251	55	87	11	5	11
W(3-2)ORL 19 25 18 25 6-2				51	72	7	4	11
W(3-2)URL 19 23 10 23 0-2	55	20 183	.191	51	12	/	4	11
03.14 ATL 25 15 25 25-3	57	24 139	.237	54	69	13	3	10
L (3-1) OMA 20 25 21 12 - 1	38	20 140	.129	33	49	12	3	6
03.16 ORL 23 25 22 20-1	57	27 173	.173	53	87	8	4	9
W [3-1] OMA 25 22 25 25 - 3		17 168		49	76	12	4	11
W (3-1)OMA 23 22 23 23-3	55	1/ 100	.214	40	70	16	4	
							_	_
03.28 GR 25 25 28 22-1		23 175		53	67	11	6	8
W [3-1] OMA 27 20 30 25 - 3	68	24 179	.246	59	79	9	2	10
03.30 LV 19 17 21-0	28	21 114	.061	28	48	13	2	6
W(3-0)OMA 25 25 25 - 3		17 115	.209	39	53	10	2	9
		., 10	.200	00	50	10	L	5
	50	15 464	004	40	00	10	~	-
04.02 OMA 25 21 23 22-1		15 181		49	88	13	3	5
L (3-1) SD 20 25 25 25 - 3	67	26 200	.205	64	101	10	6	9
04.04 COL 20 22 25 22-1	57	17 146	.274	53	52	9	1	7
W (3-1)OMA 25 25 21 25 - 3	66	18 155		60	59	5	2	8
		100				5	-	_
	40	17 101	100	A A	E 4	10	1	7
04.13 OMA 17 25 16 18-1		17 161	.193	44	54	13	1	7
L <mark>(3-1)</mark> ATL 25 21 25 25-3	66	22 151	.291	62	70	8	3	4
04.20 SD 23 25 20 25 12-2	72	26 197	.234	66	90	14	0	10
W (3-1) OMA 25 21 25 23 15 - 3	68	21 196		64	85	19	4	7
			0	51			•	,
	60		165		10.4	10	-	0
04.23 OMA 25 17 22 25 8-2		30 207		59	104	10	3	8
L (3-2) SD 19 25 25 21 15 - 3	61	23 206	.184	59	97	20	З	6



SUPERNOVAS.COM

٦

2024 MATCH-BY-MATCH STATISTICS

								_	_
Date	Kills	Errors	Attacks	Attack%	Assists	Digs	Blocks	Aces	Errors
04.26 GRR 22 25 20 25 7-2	65	21	198	.222	59	86	11	1	7
W[3-2]OMA 25 23 25 20 15-3	70	21	194	.253	65	94	9	2	11
05.04 OMA 24 25 25 25 - 3	62	21	179	.229	61	87	8	7	14
W (3-1)COL 26 22 18 20-1	50	18	166	.193	47	74	10	1	11
05.06 OMA 25 25 25 - 3	38	9	105	.276	36	56	7	2	6
W(3-0) LV 16 23 16 - 0	34	22	120	.100	32	47	5	3	9
05.09 COL 25 23 21-0	41	17	111	.216	39	40	10	4	11
W (3-1) OMA 27 25 25 - 3	44	17	105	.257	39	40	7	5	7
05.12 OMA 16 25 25 24 10 - 2	61	22	185	.211	56	78	8	4	12
L [3-2] GRR 25 23 23 26 15-3	72	21	185	.276	65	83	9	4	11

FRANCHISE FIRSTS —

STAT	FIRST
Serve	Sydney Hilley, Setter
Dig	Bethania de la Cruz, Outside Hitter
Set	Sydney Hilley, Setter
Assist	Sydney Hilley, Setter
Block	Danielle Hart, Middle Blocker
Ace	Tori Dixon, Middle Blocker
Kill	Brooke Nuneviller, Outside Hitter
Set Win	vs. Atlanta (1/24)
Set Loss	vs. Atlanta (1/24)
Three-Set Win	vs. San Diego (2/3)
Four-Set Win	at Grand Rapids (2/12)
Five-Set Win	at Orlando (3/9)
Home Victory	vs. San Diego (2/3)
Road Victory	at Grand Rapids (2/12)

THE LAST TIME A SUPERNOVA... –

STAT	PLAYER / OPPONENT
25 or More Kill in Single Match	Bethania de la Cruz (26) vs. COL (4/02)
50 or More Attacks in Single Match	Paige Briggs (53) at GRR (5/12)
50 or More Assists in Single Match	Natalia Valentín-Anderson (55) at COL (5/4)
20 or More Digs in Single Match	Kendall White (20) at COL (5/4)
5 or More Blocks in Single Match	Tori Dixon (6) vs. GRR (4/26)
3 or More Aces in Single Match	Stephanie Samedy (3) at COL (5/4)
Hit .400+ (min. 10 attacks)	Tori Dixon (.438) vs. COL (5/9)
Double-Digit Kills 5+ Straight Matches	Bethania de la Cruz (7), from 4/2 through 5/4
Double-Digit Digs 5+ Straight Matches	Brooke Nuneviller (10), from 2/12 through 3/28
Double-Double 5+ Straight Matches	Brooke Nuneviller (7), from 2/12 through 3/14
Ace in 3+ Straight Matches	Bethania de la Cruz (6), from 1/24 through 2/18
3+ Blocks in 3+ Straight Matches	Hristina Vuchkova (5), from 2/29 to 3/28

Omaha Attendance Numbers

DATE	OPPONENT	FANS
Wednesday, Jan. 24	vs. Atlanta	11,624
Saturday, Feb. 3	vs. San Diego	11,403
Wednesday, Feb. 7	vs. Vegas	9,076
Sunday, Feb. 18	vs. Orlando	11,918
Thursday, March 14	vs. Atlanta	8,114
Saturday, March 16	vs. Orlando	12,090
Thursday, March 28	vs. Grand Rapids	7,505
Saturday, March 30	vs. Vegas	10,315
Thursday, April 4	vs. Columbus	7,411
Saturday, April 20	vs. San Diego	11,303
Friday, April 26	vs. Grand Rapids	7,107
Thursday, May 9	vs. Columbus	8,009
12 Matches	Total (12)	115,875
	Average	9,656

REG	DRD WHEN ———
STAT	FIRST
Match Goes Three Sets	5-0
Match Goes Through Four Sets	8-4
Match Goes Five Sets	3-4
Kills: More / Same / Less	10-2 / 2-0 / 4-6
Assists: More / Same / Less	9-0 / 2-1 / 5-7
Aces: More / Same / Less	11-3 / 3-3 / 2-2
Blocks: More / Same / Less	7-2 / 0-0 / 8-7
Digs: More / Same / Less	9-2 / 2-0 / 5-6
Scores First Point of Match	11-2
Wins First Set	14-3
First to Two Set Wins	16-1
Home	9-3
Away	7-5

DECODD WILLEN



Sydney Hilley

Career Highlights

.

.

Atlanta

San Diego

Setter, 6-0, Brooklyn Park, Minnesota / Wisconsin

SP K

5 2

З 1 5 PCT SA

П

.180

.000 1

TA

11

AST

39

26

Member of 2023 USA National Team

Five-Time AVCA All-American

MATCH-BY-MATCH STATISTICS

Three-time B1G Setter of the Year

2021 National Champion at Wisconsin

Natalia Valentín-Anderson

Setter, 5-10, Caguas, Puerto Rico / Florida International **Career Highlights**

- Puerto Rican National Team Member
- Four-time Best Setter of the Year in Puerto Rican League . •
- 2009 AVCA All-American at FIU

MATCH-BY-MATCH STATISTICS

		100						
	SP	Κ	TA	PCT	SA	AST	DIG	BLK
Atlanta	5	1	1	1.000	0	8	З	0
San Diego	2	0	0	-	1	9	2	0
Vegas	З	0	0	-	0	5	7	0
At Grand Rapids	4	4	6	.500	0	50	19	0
At Vegas	2	1	2	.500	0	20	З	0
Orlando	1	-	-	-	0	1	1	0
At Columbus	4	1	З	.333	0	36	12	0
At Orlando	4	2	4	.250	0	47	17	2
At Atlanta	З	З	8	.375	1	34	12	0
At Orlando	2	0	1	.000	0	15	8	0
Atlanta	2	1	1	1.000	0	5	3	0
Orlando				DNP				
Grand Rapids				DNP				
Vegas				DNP				
At San Diego	2	0	0	-	0	0	D	0
Columbus	4	2	4	.500	1	57	4	1
at Atlanta	3	1	7	.143	0	28	12	1
San Diego				DNP				
At San Diego	3	1	1	1.000	0	29	9	0
Grand Rapids				DNP				
at Columbus	4	1	4	.000	2	55	17	1
at Vegas	3	1	З	.000	0	31	15	0
Columbus	З	1	2	.500	2	33	12	2
At Grand Rapids	1	0	2	.000	0	10	2	0
TOTALS	55	20	49	.327	7	473	158	7
PER MATCH	2.9	1.1	2.6	-	.37	24.9	8.34	.37

-Kendall White

Libero, 5-7, Zionsville, Indiana / Penn State **Career Highlights**

- Member of 2023 USA National Team .
- . Three-time AVCA All-American
- . Two-time B1G Defensive Player of the Year

MATCH-BY-MATCH STATISTICS

	SP	K	TA	PCT	SA	AST	DIG	BLK
Atlanta	5	0	0	-	0	0	23	0
San Diego	з	0	0	-	0	4	10	0
Vegas	5	0	0	-	0	5	12	0
At Grand Rapids	4	0	0	-	0	5	18	0
At Vegas	4	0	0	-	0	2	11	0
Orlando	4	0	0	-	0	З	15	0
At Columbus	2	0	0	-	0	2	7	0
At Orlando	4	0	0	-	0	1	16	0
At Atlanta	З	0	0	-	0	1	10	0
At Orlando	5	0	0	-	0	5	16	0
Atlanta	4	0	0	-	0	4	8	0
Orlando	4	0	0	-	0	4	21	0
Grand Rapids	4	0	0	-	0	6	18	0
Vegas	1	0	0	-	0	0	2	0
At San Diego	З	0	0	-	0	6	12	0
Columbus				DNP				
at Atlanta	1	0	0	-	0	2	0	0
San Diego	5	0	0	-	0	З	19	0
At San Diego	5	0	0	-	0	6	14	0
Grand Rapids	5	0	0	-	0	З	16	0
at Columbus	4	0	0	-	0	4	20	0
at Vegas	З	0	0	-	0	0	12	0
Columbus	З	0	0	-	0	4	7	0
At Grand Rapids	2	0	0	-	0	1	2	0
TOTALS	83	-	-	-	-	71	289	0
PER MATCH	3.6	-	-	-	-	3.1	12.6	-

Brooke Nuneviller Outside Hitter, 5-10, Chandler, Arizona / Oregon

Career Highlights Member of 2023 USA National Team

- Three-time AVCA All-American
- All-American as both a libero and outside hitter
- Four-time All-Pac 12 selection
- MATCH-BY-MATCH STATISTICS

	SP	K	TA	PCT	SA	AST	DIG	BLK
Atlanta	5	16	48	.208	0	0	21	0
San Diego	1	5	7	.710	0	0	1	0
Vegas				DNP				
At Grand Rapids	4	18	50	.240	1	0	10	1
At Vegas	4	15	42	.214	2	0	13	1
Orlando	4	14	41	.268	1	2	14	1
At Columbus	4	13	54	.170	0	0	16	0
At Orlando	4	15	50	.08	0	1	14	1
At Atlanta	З	11	41	.195	2	0	13	0
At Orlando	5	20	48	.313	1	1	18	1
Atlanta	4	9	36	.167	1	1	12	1
Orlando	4	15	52	.173	0	1	12	0
Grand Rapids	4	24	63	.270	1	0	22	0
Vegas	З	11	29	.276	1	1	8	2
At San Diego	4	6	21	.095	0	0	10	0
Columbus	4	14	50	.120	0	0	16	2
at Atlanta	4	9	38	.105	0	0	9	0
San Diego	З	5	20	.050	1	0	З	0
At San Diego	5	10	26	.308	0	0	10	1
Grand Rapids	5	20	63	.206	0	1	16	1
at Columbus	4	15	51	.176	0	1	16	2
at Vegas	З	9	27	.222	0	0	14	1
Columbus	З	4	20	100	0	2	8	1
At Grand Rapids	1	2	7	.000	0	0	З	0
TOTALS	84		884	.192	12	11	279	16
PER MATCH	3.7	12.2	38.4	-	.52	.48	12.1	.70



BLK

П

0

DIG

15

8



No second s	-			.000		40		1
Vegas	5	0	2	.000	0	40	20	1
At Grand Rapids				DNP				
At Vegas	3	1	4	.250	0	31	6	1
Orlando	4	2	5	.200	1	38	14	З
At Columbus	1	2	3	.667	0	3	3	0
At Orlando				DNP				
At Atlanta				DNP				
At Orlando	4	4	4	.750	2	33	7	0
Atlanta	4	0	5	200	0	23	4	0
Orlando	4	1	3	.333	1	41	15	1
Grand Rapids	4	5	7	.714	0	51	15	0
Vegas	3	1	6	.000	0	35	11	0
At San Diego	4	0	0	-	2	39	12	0
Columbus				DNP				
at Atlanta	2	1	4	.250	0	11	1	0
San Diego	5	2	4	.500	1	61	19	1
At San Diego	4	1	2	.500	0	22	11	0
Grand Rapids	5	1	4	.250	0	56	18	0
at Columbus				DNP				
at Vegas				DNP				
Columbus				DNP				
At Grand Rapids	4	З	7	.429	0	43	10	0
TOTALS	64	26	85	.259	8	592	180	7
PER MATCH	3.8	1.5	5.0	-	.47	34.8	10.59	.41



DI 1/

-Tori Dixon

Middle Blocker, 6-4, Burnsville, Minnesota / Minnesota Career Highlights

- 10-year veteran of USA National Team
- Alternate on USA's Olympic Team in 2016 & 2020
- Three-time AVCA All-American at Minnesota
- Four-time All-Big Ten Selection

MATCH-BY-MATCH STATISTICS

		100						
	SP	K	TA	PCT	SA	AST	DIG	BLK
Atlanta	5	9	24	.380	1	1	1	4
San Diego	З	6	11	.550	1	2	4	З
Vegas	5	5	23	.087	0	1	1	2
At Grand Rapids	2	4	6	.667	0	0	0	3
At Vegas	4	9	18	.333	2	0	1	3
Orlando	4	7	12	.500	0	0	1	5
At Columbus	2	1	9	111	0	0	0	0
At Orlando	4	8	21	.333	2	0	З	2
At Atlanta	З	З	13	.154	1	0	4	3
At Orlando	5	8	22	.273	0	1	З	4
Atlanta	4	6	18	.167	0	1	2	3
Orlando	4	7	20	.300	0	1	З	3
Grand Rapids	4	8	18	.222	0	0	З	1
Vegas	З	5	14	.143	0	1	1	5
At San Diego	4	З	17	.118	0	0	4	1
Columbus	4	З	12	.167	0	0	2	0
at Atlanta	4	9	20	.350	0	0	2	4
San Diego	4	2	15	133	0	0	2	З
At San Diego	З	1	12	167	0	1	2	1
Grand Rapids	5	6	14	.214	0	1	6	6
at Columbus	4	7	14	.429	0	1	2	2
at Vegas	З	7	16	.375	1	З	4	2
Columbus	З	8	16	.438	1	0	0	2
At Grand Rapids	1	2	2	1.000	0	0	З	0
TOTALS	87	134	367	.253	9	14	55	62
PER MATCH	3.6	5.6	15.3	-	.38	.58	2.3	2.6

Jess Schaben-Lansman

Outside Hitter, 6-2, Defiance, Iowa / Iowa State

- Career Highlights
- Three-time AVCA All-American
 Three-time All-Big 12 selection
- Three-time All-Big 12 selection
- Member of the 2018 USA Collegiate National Beach Team
- Head Volleyball Coach for Blair High School in Nebraska

MATCH-BY-MATCH STATISTICS

	SP	Κ	TA	PCT	SA	AST	DIG	BLK
Atlanta	5	12	30	.270	1	0	7	3
San Diego	З	З	15	.133	0	0	З	2
Vegas	5	15	36	.250	0	1	14	4
At Grand Rapids	4	17	46	.260	0	0	15	З
At Vegas	4	11	31	.194	0	0	12	1
Orlando	4	8	27	.148	0	0	12	З
At Columbus	4	9	33	.090	2	0	7	2
At Orlando	2	7	27	.148	1	0	7	1
At Atlanta	З	12	35	.257	2	0	5	0
At Orlando	2	2	17	.000	0	0	6	0
Atlanta	1	0	5	.000	0	0	7	2
Orlando				DNP				
Grand Rapids	4	13	44	.136	0	0	8	З
Vegas	2	З	13	.000	0	0	З	0
At San Diego	1	0	2	.000	0	0	2	0
Columbus				DNP				
at Atlanta	4	11	39	.179	1	1	8	2
San Diego	5	16	44	.227	1	0	11	3
At San Diego	З	7	38	.008	1	0	11	0
Grand Rapids				DNP				
at Columbus				DNP				
at Vegas				DNP				
Columbus				DNP				
At Grand Rapids	З	6	24	.208	0	D	7	1
TOTALS	59	152	504	.175	9	2	145	30
PER MATCH	3.3	8.4	28.0	-	.50	.11	8.06`	1.67



Gina Mancuso-Prososki

Dutside Hitter, 6-1, Omaha, Nebraska / Nebraska Career Highlights

- 7 years of professional volleyball experience
- Two-time AVCA All-American at Nebraska
- 2008 Gatorade National Player of the Year



MATCH-BY-MATCH STATISTICS

	SP	K	TA	PCT	SA	AST	DIG	BLK
Atlanta	5	0	5	400	0	Ο	Ο	Ο
San Diego	2	1	1	1.000	0	Ο	Ο	0
Vegas	З	Ο	Ο	-	Ο	Ο	2	0
At Grand Rapids				HORT-T				
At Vegas				HORT-T				
Orlando				HORT-T				
At Columbus				HORT-T				
At Orlando				HORT-T				
At Atlanta				HORT-T				
At Orlando				HORT-T				
Atlanta				EASON				
Orlando Orrando				EASON				
Grand Rapids				EASON				
Vegas				EASON				
At San Diego Columbus				EASON EASON				
at Atlanta				EASON				
San Diego				EASON				
At San Diego				EASON				
Grand Rapids				EASON				
at Columbus				EASON				
at Vegas				EASON				
Columbus				EASON				
At Grand Rapids				EASON				
TOTALS	10	1	6	.293	0		2	Ο
PER MATCH		0.33	2	-	ŏ	ŏ	0.6	-
			-		-	-		

0.4

AOT

-Hristina Vuchkova

Middle Blocker, 6-2, Sofia Bulgaria / Bulgarian National Team <u>Career Highlights</u>

- Professional since 2008.
- Two-time Best Blocker in Chinese League

• Named Best Blocker at 2021 European Championships



	SP	Κ	TA	PCT	SA	AST	DIG	BLK
Atlanta			E	XEMP	Т			
San Diego			E	XEMP	Т			
Vegas			E	XEMP	Т			
At Grand Rapids	4	8	21	.238	1	1	1	З
At Vegas	4	9	24	.208	0	0	З	5
Orlando	З	5	12	.417	0	0	1	1
At Columbus	З	З	10	.200	0	1	2	0
At Orlando	4	5	13	.385	0	1	2	1
At Atlanta	З	4	11	.273	0	1	1	5
At Orlando	5	9	20	.350	0	1	З	5
Atlanta	4	5	17	059	0	1	З	5
Orlando	4	6	14	.357	0	1	5	4
Grand Rapids	4	З	13	.008	0	1	З	5
Vegas	З	7	13	.540	0	0	4	2
At San Diego	4	6	17	.176	0	0	З	6
Columbus	4	5	13	.231	1	0	З	1
at Atlanta	4	6	15	.267	0	0	З	4
San Diego	5	10	19	.474	0	0	З	6
At San Diego	5	6	14	.143	0	0	З	4
Grand Rapids	4	5	13	.231	0	0	1	1
at Columbus	4	8	16	.438	1	0	2	2
at Vegas	З	5	8	.500	0	0	0	4
Columbus	З	5	11	.090	0	0	0	2
At Grand Rapids	5	6	16	.250	0	0	10	4
TOTALS	82		310	.271	3	8	57	70
PER MATCH	3.9	6.0	14.8	-	.14	.38	2.7	3.3



Paige Briggs

Outside Hitter, 5-10, Ortonville, Michigan / W. Kentucky **Career Highlights**

- Drafted No. 5 overall in 2023 U.S. College Player Draft Three-time AVCA All-American .
- Five-time All-Conference USA First-Team Member .

MATCH-BY-MATCH STATISTICS

Allison Mayfield

MATCH-BY-MATCH STATISTICS

Finished Kansas career fourth in kills with 1.282

Career Highlights

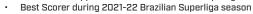
.

	SP	κ	TA	PCT	SA	AST	DIG	BLK
Atlanta	З	0	0	-	0	0	0	0
San Diego	З	8	16	.437	1	0	9	0
Vegas	5	14	40	.225	2	1	19	1
At Grand Rapids	З	-	-	-	2	0	0	0
At Vegas	1	-	-	-	0	0	1	0
Orlando	2	-	-	-	0	0	0	0
At Columbus	2	-	-	-	0	0	0	0
At Orlando	2	-	-	-	0	0	З	0
At Atlanta				DNP				
At Orlando	2	-	-	-	0	0	0	0
Atlanta	2	2	7	.286	0	0	0	0
Orlando	З	-	-	-	0	0	1	0
Grand Rapids	З	11	20	.500	1	1	6	0
Vegas	З	8	22	.091	1	0	10	0
At San Diego	2	6	32	.125	0	0	14	1
Columbus	2	-	-	-	0	0	2	0
at Atlanta	2	-	-	-	0	0	0	0
San Diego	4	12	29	.310	0	0	14	2
At San Diego	5	8	28	.071	1	0	12	1
Grand Rapids	З	-	-	-	0	0	2	0
at Columbus	2	-	-	-	0	0	0	0
at Vegas	1	-	-	-	0	0	0	0
Columbus	2	-	-	-	0	0	0	0
At Grand Rapids	4	17	53	.208	2	0	13	0
TOTALS	61	86	247	.227	10	2	106	5
PER MATCH	2.7	3.7	10.7	-	.43	.09	4.61	.22

Nia Reed

Outside Hitter, 6-2, Fort Lee, New Jersey / Penn State **Career Highlights**

- U.S. senior national team debut in 2022
- Named Best Opposite in 2021-22 Brazilian Superliga



MATCH-BY-MATCH ST	ATIST	ICS						
	SP	Κ	TA	PCT	SA	AST	DIG	BLK
Atlanta	2	2	8	.000	0	0	0	0
San Diego	1	0	1	.000	0	0	0	0
Vegas	З	4	11	.272	0	0	1	0
At Grand Rapids				DNP				
At Vegas				DNP				
Orlando	1	1	2	.500	0	0	0	0
At Columbus				DNP				
At Orlando				DNP				
At Atlanta				DNP				
At Orlando	2	2	4	.500	0	0	З	0
Atlanta	4	9	19	.421	1	0	5	0
Orlando	4	11	41	.122	1	O	11	2
Grand Rapids	_	_		DNP	_	_	_	_
Vegas	2	3	13	.154	0	0	6	1
At San Diego	4	5	28	.107	0	0	8	2
Columbus	4	16	35	.314	0	1	9	1
at Atlanta				IORT-T				
San Diego				IORT-T				
At San Diego				IORT-T				
Grand Rapids				IORT-T				
at Columbus				IORT-T IORT-T				
at Vegas Columbus				IORT-T				
At Grand Rapids				IORT-T				
TOTALS	27	53	162	.216	2	1	43	6
PER MATCH	2.7		16.20		.2	.1	4.3	.60
	E./	0.0	10.60	-	- 2		J	

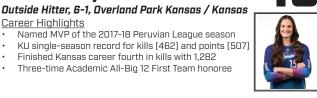
Bethania de la Cruz

Outside Hitter, 6-2, Santa Domingo, Distrito, Domincan Republic Career Highlights

- Two-time Olympian for the Dominican Republic
- 22 years of professional experience
- Named Best outside hitter at Pan American Cup four times Named MVP a the NORCECA Olympic Qualification in 2021

	SP	Κ	TA	PCT	SA	AST	DIG	BLK
Atlanta	5	10	42	.095	З	0	15	2
San Diego	З	13	27	.444	1	0	6	0
Vegas	5	13	41	.170	6	1	7	0
At Grand Rapids	4	8	39	.08	6	0	12	0
At Vegas	4	14	33	.303	1	1	12	0
Orlando	4	13	35	.314	2	1	4	0
At Columbus	2	1	10	200	0	0	4	0
At Orlando	4	9	32	.156	0	1	16	0
At Atlanta	З	9	38	.079	1	0	14	0
At Orlando	2	З	17	.000	0	0	7	1
Atlanta	З	5	25	.080	1	0	5	0
Orlando	4	13	38	.263	2	0	8	2
Grand Rapids	2	4	14	.007	0	0	4	0
Vegas	1	1	З	.333	0	0	0	0
At San Diego	4	26	55	.418	1	1	13	3
Columbus	4	26	41	.585	0	0	14	0
at Atlanta	4	10	34	.206	0	0	7	1
San Diego	5	20	63	.270	1	0	14	1
At San Diego	5	15	47	.213	1	0	21	1
Grand Rapids	5	17	46	.304	2	4	17	0
at Columbus	4	21	56	.268	1	0	12	0
at Vegas	З	7	23	.261	1	1	8	0
Columbus	З	10	23	.304	1	0	7	0
At Grand Rapids	1	З	7	.429	1	0	0	0
TOTALS	84		789	.245	32	10	227	11
PER MATCH	3.5	11.3	32.9	-	1.33	.42	9.46	.46





MAIGH-DI-MAIGH 31	Alia	163						
	SP	Κ	TA	PCT	SA	AST	DIG	BLK
Atlanta				DNP				
San Diego	1	2	5	.400	0	0	1	1
Vegas				DNP				
At Grand Rapids				DNP				
At Vegas				DNP				
Orlando				DNP				
At Columbus	З	11	26	.269	0	0	6	1
At Orlando	1	0	1	.000	0	0	0	0
At Atlanta				DNP				
At Orlando	4	12	28	.357	0	0	14	0
Atlanta	2	1	7	286	0	0	0	1
Orlando				DNP				
Grand Rapids				DNP				
Vegas				DNP				
At San Diego				DNP				
Columbus				DNP				
at Atlanta	1	1	4	.000	0	1	2	1
San Diego				DNP				
At San Diego				DNP				
Grand Rapids				DNP				
at Columbus				DNP				
at Vegas				DNP				
Columbus	1	З	4	.750	0	0	0	0
At Grand Rapids	4	8	31	.097	1	0	9	1
TOTALS	17	38	106	.208	1	1	32	5
PER MATCH	2.1	4.8	13.3	-	.12	.12	4.0	.63



Stephanie Samedy

Opposite, 6-2, Clermont, Fla. / Minnesota

- Career Highlights Five-time AVCA All-American with the Gophers
- Two-time Big Ten Player of the Year
- Collected over 2,000 kills & 1,500 digs in her five seasons
- Played overseas in both Italy and Turkey which are top leagues

MATCH-BY-MATCH ST	ATIST	rics						
	SP	Κ	TA	PCT	SA	AST	DIG	BLK
Atlanta			0\	/ERSE/	AS			
San Diego	OVERSEAS							
Vegas	OVERSEAS							
At Grand Rapids	OVERSEAS							
At Vegas			O۱	/ERSE/	AS			
Orlando			O۱	/ERSE/	AS			
At Columbus				/ERSE/				
At Orlando				/ERSE/				
At Atlanta				/ERSE/				
At Orlando				/ERSE/				
Atlanta				/ERSE/				
Orlando				ERSE/				
Grand Rapids				/ERSE/				
Vegas				/ERSE/				
At San Diego				ERSE/				
Columbus				ERSE/				
at Atlanta			UV	ERSE/	AS			
San Diego	_	10	• 4	DNP	1	_	10	_
At San Diego Grand Rapids	3 5	12 21	34 53	.206 .283	1 0	0	10 18	0 1
at Columbus	э 4	21 10	33 37	.283	3	0	18	1
	4	9	28	.250	0	1	3	0
at Vegas Columbus	3	12	28	.321	2	Ö	6	0
At Grand Rapids	1	3	8	.250	0	0	0	0
TOTALS	19	67	188	.234	6	1	55	2
PER MATCH	3.2		31.3		1.0	.17	9.17	.33
	0.2		00			,	0.17	

Gabby Thompson

Libero, 5-7, Buford, Georgia / Kentucky

- Career Highlights

 A member of Team USA that won gold at 2019 Pan Am Cup
- Three-time SEC Libero of the Year
- 2020 National Champion with Kentucky
- Four-time SEC champion under Head Coach Craig Skinner

MATCH-BY-MATCH S	TATIST	CS						OMR
	SP	Κ	TA	PCT	SA	AST	DIG	BLK
Atlanta				DNP				
San Diego	1	-	-	-	-	-	-	-
Vegas				DNP				
At Grand Rapids				DNP				
At Vegas				DNP				
Orlando				DNP				
At Columbus	2	-	-	-	-	1	7	-
At Orlando				DNP				
At Atlanta				DNP				
At Orlando				DNP				
Atlanta				DNP				
Orlando				DNP				
Grand Rapids	-			DNP		_	_	
Vegas	2	-	-	-	-	3	8	-
At San Diego	2	-	-	-	-	3	10	-
Columbus	2	-	-	-	-	2	9	-
at Atlanta	4	-	-	-	-	1	12	-
San Diego				DNP				
At San Diego				DNP				
Grand Rapids at Columbus				DNP				
				DNP DNP				
at Vegas Columbus				DNP				
Columbus At Grand Rapids	4					Ο	16	
TOTALS	4 17	-	-	-	-	10	62	-
PER MATCH	2.43	_		-	-	1.43	8.86	_
FER MAIGH	c.4J	-	-	-	-	1.40	0.00	-

Sophie Davis Middle Blocker, 6-2, Fort Lauderdale, Florida / James Madison

Drafted No. 24 overall by Omaha in the U.S. College Draft

2023 AVCA All-American Honorable Mention

MATCH-BY-MATCH STATISTICS

JMU leader in career blocks (583) and hit percentage (.372)

Recorded triple-digit blocks in four of five seasons at JMU

SP Κ

> 2 2

2 1 2

2

2

1 1 1

4 9 19

13

2.2

TA

Career Highlights

.

Atlanta

Vegas

San Diego

At Vegas

At Columbus

At Orlando

At Atlanta

At Orlando Atlanta

Grand Rapids

At San Diego

At San Diego

Grand Rapids

at Columbus

At Grand Rapids

at Vegas

TOTALS

Columbus

PER MATCH

Columbus

at Atlanta

San Diego

Orlando

Vegas

Orlando

At Grand Rapids



DIG

BLK

PCT SA AST

PRACTICE PLAYER

PRACTICE PLAYER

PRACTICE PLAYER

PRACTICE PLAYER

PRACTICE PLAYER

PRACTICE PLAYER

PRACTICE PLAYER

PRACTICE PLAYER

0

0

0

0

0

1

1

.17

0

0

1

0

0

З

4

.67

0

2 2

0

0

1

5

.83

DNP DNP

DNP

DNP

DNP

.500 0

DNP

DNP

DNP

.500 0

.000 0

.000 Ο

DNP

DNP

1.000 0

.316 Ο

.313 0

4

5

1

0 1

14 32


2.3 5.3

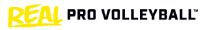
Maggie Cartwright

Opposite Hitter, 5'11, Kimberly, Wisconsin / Arkansas

- Career Highlights
- Drafted No. 22 by Omaha in the 2023 U.S. College Draft Five seasons at Arkansas from 2019-2023
- Totaled 1,267 kills, 909 digs, 303 blocsk and 103 aces in 2023

		100						
	SP	K	TA	PCT	SA	AST	DIG	BLK
Atlanta				ACTIC				
San Diego				ACTIC				
Vegas			PR	ACTIC	E PL/	AYER		
At Grand Rapids				DNP				
At Vegas				DNP				
Orlando				DNP				
At Columbus				DNP				
At Orlando	2	10	28	.250	0	0	4	1
At Atlanta				DNP				
At Orlando	З	З	10	.000	2	0	2	0
Atlanta				DNP				
Orlando				DNP				
Grand Rapids				DNP				
Vegas				DNP				
At San Diego				DNP				
Columbus				DNP				
at Atlanta				DNP				
San Diego	2	0	0	-	0	0	0	0
At San Diego				DNP				
Grand Rapids				DNP				
at Columbus				DNP				
at Vegas				DNP				
Columbus		_	_	DNP	_		_	_
At Grand Rapids	1	2	9	.000	0	1	3	0
TOTALS	8	15	47	.149	2	1	9	1
PER MATCH	2.0	3.8	11.8	-	.50	.25	2.25	.25







-Danielle Hart

Middle Blocker, 6-3, Virginia Beach, Virginia / Wisconsin Career Highlights

- Member of the 2023 USA National Team
 2021 National Champion at Wisconsin
- Two-time All-Big Ten selection



MATCH-BY-MATCH ST	ATIST	ICS						
	SP	Κ	TA	PCT	SA	AST	DIG	BLK
Atlanta	5	13	26	.384	0	0	9	3
San Diego	З	5	14	.214	0	0	0	1
Vegas	5	7	23	.130	0	0	5	2
At Grand Rapids	З	1	14	214	0	0	2	2
At Vegas				DNP				
Orlando	1	2	З	.667	0	1	2	0
At Columbus	4	6	12	.500	0	0	0	З
At Orlando				DNP				
At Atlanta			SH	IORT-T	ERM	IR		
At Orlando			SH	IORT-T	ERM	IR		
Atlanta			SH	ORT-T	ERM	IR		
Orlando			SH	ORT-T	ERM	IR		
Grand Rapids						ING IR		
Vegas						ING IR		
At San Diego						ING IR		
Columbus						ING IR		
at Atlanta						ING IR		
San Diego						ING IR		
At San Diego						ING IR		
Grand Rapids						ING IR		
at Columbus						ING IR		
at Vegas						ING IR		
Columbus						ING IR		
At Grand Rapids					-END	ING IR		
TOTALS	21	34		.228	-	1	18	11
PER MATCH	3.5	5.7	15.3	-	-	.17	3	1.8

