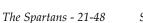
Schedule/Table of Contents






Coaches & Staff - 3-20







Spartans A to Z - 49-74



2007 In Review - 83-100



Record Book - 101-163

2008 Football Schedule

AUG. 30	UC DAVIS	SPARTAN STADIUM	5:00 p.m.
Sept. 6	Nebraska	Lincoln, Neb.	11:30 a.m.
SEPT. 13	SAN DIEGO STATE	SPARTAN STADIUM	5:00 p.m.
Sept. 20	Stanford	Stanford, Calif.	6:00 p.m.
	(Bill Walsh Legacy Gam	e)	
Sept. 27	*Hawai'i	Honolulu, Hawaii	6:00 p.m
OCT. 11	*UTAH STATE	SPARTAN STADIUM	5:00 p.m.
	(Homecoming)		
Oct. 18	*New Mexico State	Las Cruces, N.M.	6:00 p.m.
OCT. 24	*BOISE STATE	SPARTAN STADIUM	6:00 p.m.
	(ESPN2)		
Nov. 1	*Idaho	Moscow, Idaho	2:00 p.m.
NOV. 8	*LOUISIANA TECH	SPARTAN STADIUM	5:00 p.m.
Nov. 15	*Nevada	Reno, Nev.	1:05 p.m.
NOV. 21	*FRESNO STATE	SPARTAN STADIUM	6:30 p.m.
	(ESPN2)		

* - Western Athletic Conference game local time listed for all games

The San Jose State University 2008 Football Fact Book is a publication of the school's sports information office. Editorial content by Tom Hastings and Lawrence Fan. Assistance from Amy Villa, Tom Bowen, Richard Stern, Josh Weaver, Doga Gur and Dick Tomey.

Photography by Terrell Lloyd, Wayne Salvatore, Ron Fried, Gerome Wright, Damon Tarver, Steve Hermann, Brian Blank, Summer Haines, Richard Stern, Silicon Valley Sports Entertainment, Washington Redskins, Miami Dolphins, New York Jets and selected National Football League teams.

All names, nicknames, logos and other indicia referring to San Jose State University are trademarked and protected by the university. Any unauthorized use is prohibited.

To obtain a CD-ROM copy by mail, mail a check for \$10.00 to cover handling and first class postage to: Sports Information Office, San Jose State University, One Washington Square, San Jose, CA 95192-0062.

San Jose State University does not discriminate on the basis of race, color, religion, national origin, sex, sexual orientation, marital status, pregnancy, age, disability, disabled veteran's or Vietnam veteran's status. This policy applies to all San Jose State University student, faculty and staff programs and activities. Questions regarding this policy should be directed to the Director of the Office of Equal Employment/Affirmative Action, San Jose State University, (408) 924-1115.

Table of Contents

Fast Facts
Future Schedules
Coaching Staff
Football Staff
Roster Information
The Spartans
2008 Opponents
2007 In Review
All-Star Game Players & All-Americas
Spartans in the Pros105-114
SJSU Sports Hall of Fame
Spartan Stadium Ring of Honor116
All-Coast Selections & Letterwinners117-125
Academic All-Stars
Individual & Team Records
Career & Season Leaders, Top Performances 135-144
Year-by-Year Leaders145-148
Series Records, Game Scores, Homecoming 149-158
Coaching History
Spartan Stadium
The Last Time
City of San Jose
San Jose State University
University & Athletics Administration
Contact Directory
Network TV Games & Broadcast Information173
Notes to the Media
Media Directory
Composite Schedule
1

SPARTIANS San Jose State Spartans On the Internet www.sjsuspartans.com is the official website of San Jose State University athletics. Press releases, game stories, schedules, results, live and in-season statistics, coach and student-athlete profiles and press conferences for the university's 16 NCAA sponsored sports are available here. The site also provides



premium and video content through The Gold Zone.



Football Fast Facts

LocationSan Jose, CA 95192	Offense
Founded (Enrollment)	David Richmond, WR, 6-4, 200, SR, 1V, 55 rec., 852 yds., 3 TDs
ColorsGold, White & Blue	Fred Koloto, OT, 6-3, 290, SO, 1V
ConferenceWestern Athletic Conference	Isaac Leatiota, OG, 6-4, 295, SO, 1V
Football Facility (Capacity)Spartan Stadium (30,456)	Ronnie Castillo, C, 6-0, 292, JR, two-year starter
PresidentDr. Jon S. Whitmore	Brian Elledge, TE, 6-3, 230, SR, 2V, 16 rec., 106 yds., 1 TD
Director of AthleticsTom Bowen	Kevin Jurovich, WR, 6-0, 183, SR, 1V, 2007 second-team
Head Football CoachDick Tomey (DePauw, 1960)	All-WAC, 85 rec., 1,183 yds., 9 TDs
Record, Years at School	Defense
Overall Record, Years175-129-7, 27 seasons	Jarron Gilbert, DL, 6-6, 280, SR, 3V, 2007 second-team All-WAC three-year starter, 38 tackles, 7.5 tackles for loss, 4 QB sach
2007 Season Record5-7	Justin Cole, DE, 6-3, 240, JR, 2V, two-year starter, 35 tackles,
2007 WAC Record, Finish4-4, 4th tied	3.5 tackles for loss
	Adonis Davis, DT, 6-1, 290, JR, 2V, 15 tackles, 3.0 tackles for los
Co-Offensive Coordinator/Quarterbacks Coach	Carl Ihenacho, DE, 6-3, 245, JR, 2V, 30 tackles, 6.0 tackles for
Marcus Arroyo (San Jose State, 2003), 5th season	loss, 5.0 QB sacks
Linebackers Coach	Christopher Owens, CB, 5-10, 171, SR 3V, 2007 second-team
Kent Baer (Utah State, 1973), 1st season	All-WAC, 6 interceptions, 75 tackles
Receivers Coach/Special Teams Coordinator	Duke Ihenacho, S, 6-1, 200, SO, 1V, 32 tackles, 2.0 tackles for
Brent Brennan (UCLA, 1996), 3rd season	loss, 4 QB sacks
Defensive Coordinator/Defensive Backs Coach	Kickers
Keith Burns (Arkansas, 1984), 5th season	Jared Strubeck, 5-8, 176, SR, 3V, 52 pts., 22-22 PAT, 10-20 FG
Defense Ends Coach	
	Starters Lost11 (5 offense, 5 defense, 1 kicker
Wide Receivers Coach	Offense
	John Booker, OT, 2007 second-team All-WAC
Offensive Coordinator / Offensive Line Coach	Moa Ngatuvai, OG, serving church mission
Steve Morton (Washington State, 1977), 4th season	Adam Tafralis, QB, Indianapolis Colts free agent
Running Backs Coach	Jacob French, RB, 331 rushing yards, 1 TD
Charles Nash (Arizona, 1976), 7th season Defensive Line Coach	James T. Callier, RB, 163 rushing yards, 3 TDs Defense
Joe Salave'a (Arizona, 1997), 1st season	Jerome Pulu, DT, 18 tackles, 2.0 tackles for loss
Graduate Assistant - Offense	Matt Castelo, LB, 2007 1st team All-WAC, Seattle Seahawks fre
Bryan McGinnis (San Jose State, 2007), 4th season	agent, 141 tackles, 12.5 tackles for loss
Graduate Assistant - Defense	Demetrius Jones, LB, 110 tackles, 3.5 tackles for loss
Ezekiel Staples (San Jose State, 2008), 2nd season	Dwight Lowery, CB, two-time 1st team All-America,
Coordinator of Football Operations	4th round draft choice of the New York Jets
Wendy Dunn (Miami, Ohio, 2000), 4th season	Jonathan Harris, S, 81 tackles, 3.5 tackles for loss, 3 interception Kickers
Returning Lettermen45 (20 offense, 24 defense, 1 kicker)	Waylon Prather, P, New Orleans Saints free agent

All-WAC, 85 rec., 1,183 yds., 9 TDs Defense on Gilbert, DL, 6-6, 280, SR, 3V, 2007 second-team All-WAC, three-year starter, 38 tackles, 7.5 tackles for loss, 4 QB sacks in Cole, DE, 6-3, 240, JR, 2V, two-year starter, 35 tackles, 3.5 tackles for loss onis Davis, DT, 6-1, 290, JR, 2V, 15 tackles, 3.0 tackles for loss Ihenacho, DE, 6-3, 245, JR, 2V, 30 tackles, 6.0 tackles for loss, 5.0 QB sacks istopher Owens, CB, 5-10, 171, SR 3V, 2007 second-team All-WAC, 6 interceptions, 75 tackles e Ihenacho, S, 6-1, 200, SO, 1V, 32 tackles, 2.0 tackles for loss, 4 QB sacks **Kickers** d Strubeck, 5-8, 176, SR, 3V, 52 pts., 22-22 PAT, 10-20 FG ters Lost11 (5 offense, 5 defense, 1 kicker) Offense n Booker, OT, 2007 second-team All-WAC a Ngatuvai, OG, serving church mission m Tafralis, QB, Indianapolis Colts free agent b French, RB, 331 rushing yards, 1 TD es T. Callier, RB, 163 rushing yards, 3 TDs Defense me Pulu, DT, 18 tackles, 2.0 tackles for loss t Castelo, LB, 2007 1st team All-WAC, Seattle Seahawks free agent, 141 tackles, 12.5 tackles for loss netrius Jones, LB, 110 tackles, 3.5 tackles for loss ight Lowery, CB, two-time 1st team All-America, 4th round draft choice of the New York Jets than Harris, S, 81 tackles, 3.5 tackles for loss, 3 interceptions **Kickers** aylon Prather, P, New Orleans Saints free agent

San José State University future schedules (tentative and subject to change)

2009 Non-conference opponents Cal Poly Southern California Stanford Utah Western Athletic Conference games HAWAI'I **IDAHO NEVADA** NEW MEXICO STATE @Boise State @Fresno State @Louisiana Tech @Utah State


2010 Non-conference opponents Arizona State Stanford Utah TBA Western Athletic Conference games BOISE STATE FRESNO STATE LOUISIANA TECH UTAH STATE @Hawai'i @Idaho @Nevada @New Mexico State

Non-conference opponents Colorado State Navy Stanford UCLA Western Athletic Conference games HAWAI'I **IDAHO NEVADA** NEW MEXICO STATE @Boise State @Fresno State @Louisiana Tech @Utah State

2011

San Jose State University 2008 Football Fact Book








Dick Tomey

Head Coach



ne of the most respected and accomplished men in college football, Dick Tomey enters his fourth season as the head coach of the San Jose State Spartans. Named the 26th head coach in school history December 29, 2004, Tomey resurrected the Spartans football program with the support and vision of athletics director Tom Bowen.

In his first three seasons, San Jose State has a bowl title, the 2006 New Mexico Bowl, and 17 wins - more victories than any three-season span at the university since 1990 through 1992. He has infused a successful home-field culture into the Spartans with 12 wins in their last 14 games. Among the seven FBS (Football Bowl Subdivision/I-A) schools in California, only the University of Southern California is better for the same number of games.




Leading the program steadily and progressively with a stabilizing influence, Tomey, under contract through 2010, has turned San Jose State into a Western Athletic Conference championship contender. The 2006 and 2007 teams are the first two at San Jose State to post back-to-back conference marks of .500 or better since the university joined the WAC in 1996.

Tomey's "team first" belief paved the way for San Jose State's finest season of the 21st century in 2006. The Spartans posted a 9-4 win-loss record, its best since 1990, and snapped a 16-year bowl drought. A plus-six turnaround in the win column included victories over Stanford, San Diego State and conference rival Fresno State. The school's first winning record in six years resulted in home attendance increasing 300 percent since he took over as head coach.

With the New Mexico Bowl win, Tomey joined a select group of head coaches to reach nine victories in a season at three different NCAA FBS institutions. He enters the 2008 season as the only coach in the WAC with a winning record in bowl games and is among the top-10 active FBS coaches for bowl victories and postseason winning percentage.

Tomey's instruction and leadership seamlessly integrates player accomplishments. Cornerback Dwight Lowery became the university's first two-time, first-team All-America selection as a member of the 2006 and 2007 American Football Coaches

Association teams. Lowery, chosen in the fourth round (113th overall) of the 2008



Dick Tomey among active NCAA Division I Football Bowl Subdivision head coaches Head coaching victories in FBS games

5
Wins
372
342
183
175
167
163
147
te
126
122
122

Coaching longevity among FBS head coaches

0 0 2	0
Coach, School	Games as a head coach
Joe Paterno, Penn State	500 games
Bobby Bowden, Florida State	496 games
Frank Beamer, Virginia Tech	321 games
Dick Tomey, San Jose State	311 games

Sources: The Official 2007 NCAA I-A & I-AA Football Records Book and espn.com

WAC	Pac-10
Winningest Coaches	Winningest Coaches
(By conference wins onl	y) (By conference wins only)
Coach (Seasons) Wins	Coach (Seasons) Wins
1. LaVell Edwards (27) 166	1. Terry Donahue (20) 98
2. Fisher DeBerry (15) 74	2. Don James (18) 97
3. Frank Kush (16) 71	3. John McKay (16) 70
4. Pat Hill (11) 60	4. Howard Jones (16) 65
5. Ken Hatfield (13) 49	5. Mike Belotti (13) 64
6. Dick Tomey (11) 44	6. O.E. Hollingbery (17) 64
7. Ron McBride (9) 43	7. John Robinson (12) 63
8. Dan Hawkins (5) 37	8. Larry Smith (13) 63
9. Dennis Franchione (9) 37	9. Dick Tomey (14) 60
10. Sonny Lubick (6) 36	10. Rich Brooks (18) 56





National Football League draft by the New York Jets, is the third Spartan picked in the two most recent NFL drafts. Wide receivers James Jones and John Broussard, respectively, went in the third round to Green Bay (78th overall) and in the seventh round to Jacksonville (229th overall). Sixteen seniors have participated in post-season all-star football games since 2006, the Spartans' largest group for any three-year span.

AMONG THE BEST

At the start of the 2008 season, his 175 career victories, all in the Football Bowl Subdivision, rank fourth among active coaches. Only Joe Paterno, Bobby Bowden and Mack Brown have more wins in FBS/Division I-A games. His overall head coaching record from his years at San Jose State University (2005-07), the University of Arizona (1987-2000) and the University of Hawai'i (1977-86) is 175-129-7. Tomey is the only head coach who ranks in the top-10 for conference coaching victories in both the WAC and the Pacific-10 Conference.

The 2008 season is his 45th year coaching football. His impact, dedication and love for the game are evident in his role as First Vice President of the 10,000-member American Football Coaches Association. His standing within the coaching profession led to USA Football selecting San Jose State University as its summer training home in preparation for the 2007 World Championship of American Football in Japan.


Tomey's presence also fostered the Spartans return to ABC-TV. This year, for the first time since 1987, San Jose State has two national television appearances in a season and both originate from Spartan Stadium – another first for the program. Additionally, he is a voting participant in the ESPN/USA Today coaches poll.

In his San Jose State debut season of 2005, the Spartans posted a winning home record for the first time since 2000, were the Division I-A category leader in home attendance increase

Dick Tomey year-by-year as a football coach						
Year	Team	Assignment	Record (Con			
2007	San Jose State	Head coach	5-7 (4-4)			
2006	San Jose State		9-4 (5-3)	New Mexico Bowl winner		
2005	· · · · · · · · · · · · · · · · · · ·	San Jose State Head coach				
	, , , , , , , , , , , , , , , , , , ,		3-8 (2-6) 17-19 (.472)			
2004	Texas	Asst. head coach	11-1-0	Rose Bowl winner		
2003	S.F. 49ers	Asst. coach	7-9			
2000	Arizona	Head coach	5-6-0 (3-5-0)			
1999	Arizona	Head coach	6-6-0 (3-5-0)			
1998	Arizona	Head coach		Holiday Bowl winner		
1997	Arizona	Head coach	7-5-0 (5-3-0)	Insight.com Bowl winner		
1996	Arizona	Head coach	5-6-0 (3-5-0)			
1995	Arizona	Head coach	6-5-0 (4-4-0)			
1994	Arizona	Head coach	8-4-0 (6-2-0)	Freedom Bowl		
1993	Arizona	Head coach	10-2-0 (6-2-0)	Fiesta Bowl winner		
1992	Arizona	Head coach	6-5-1 (4-3-1)	John Hancock Bowl		
1991	Arizona	Head coach	4-7-0 (3-5-0)			
1990	Arizona	Head coach	7-5-0 (5-4-0)	Aloha Bowl		
1989	Arizona	Head coach	8-4-0 (5-3-0)	Copper Bowl winner		
1988	Arizona	Head coach	7-4-0 (5-3-0)			
1987	Arizona	Head coach	4-4-3 (2-3-3)			
	Totals (14 sease	ons)	95-64-4 (.595)			
	Pac-10 totals (1	4 seasons)	60-49-4 (.549)			
1986	Hawai'i	Head coach	7-5-0 (4-4-0)			
1985	Hawai'i	Head coach	4-6-2 (4-3-1)			
1984	Hawai'i	Head coach	7-4-0 (5-2-0)			
1983	Hawai'i	Head coach	5-5-1 (3-3-1)	1)		
1982	Hawai'i	Head coach	6-5-0 (4-4-0)			
1981	Hawai'i	Head coach	9-2-0 (6-1-0)			
1980	Hawai'i	Head coach	8-3-0 (4-3-0)			
1979	Hawai'i	Head coach	6-5-0 (3-4-0)			
1978	Hawai'i	Head coach	6-5-0			
1977	Hawai'i	Head coach	5-6-0			
	Totals (10 seas	ons)	63-46-3 (.576)			
	WAC totals (11	seasons)	44-37-2 (.542)			
	Career totals (2		175-129-7 (.5)	74)		
1976	UCLA	Asst. coach	9-2-1	Liberty Bowl		
1975	UCLA	Asst. coach	9-2-1	Rose Bowl winner		
1974	UCLA	Asst. coach	6-3-2			
1973	UCLA	Asst. coach	9-2-0			
1972	UCLA	Asst. coach	8-3-0			
1971			2-7-0			
1970	Kansas	Asst. coach	5-6-0			
1969	Kansas	Asst. coach	1-9-0			
1968	Kansas	Asst. coach	9-2-0	Orange Bowl		
1967	Kansas	Asst. coach	5-5-0			
1966	Davidson	Asst. coach	4-5-0			
1965	Davidson	Asst. coach	6-4-0			
		_				
1964	No. Illinois	Asst. coach	7-2-0			
1963	Miami (O.)	Grad. assistant	5-3-2			
1962	Miami (O.)	Grad. assistant	8-2-1			

Coaching Staff





with a 95-percent yearover-year upgrade and were one of 11 teams whose defense allowed more than 100 fewer points (112) than it did in 2004. San Jose State reduced the number of times its quarterback was sacked from 29 to 14.

Before joining San Jose State, Tomey spent the 2004 season as the University of Texas assistant head coach. His enthusiasm for the game and encouragement of the Longhorn players contributed to a 2005 Rose Bowl win and carried over to Texas' national champi-

onship the following season. The Longhorns were one of the nation's top defensive units ranking in the top-30 nationally or higher in every major statistical category.

A REVERED FIGURE IN HAWAII


His first head coaching job came at the University of Hawai'i in 1977. He remains a revered figure in the Islands and, in February 2006, he was inducted into the University of Hawaii Sports Circle of Honor.

Tomey was the first coach at Hawai'i to lead the Rainbows to an in-season national ranking when the 1981 team cracked the top-20 in both the Associated Press and United Press International polls. The 1981 Western Athletic Conference Coach of the Year also produced Hawai'i's first Associated Press firstteam All-America player in defensive lineman Al Noga, a 1986 selection. Home attendance, averaging 20,236 the season prior to his arrival, grew to 44,651 in his final year at Hawai'i (1986). His teams fashioned a 63-46-3 win-loss record and eight .500 or better finishes in 10 seasons.



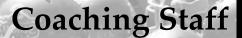
Then-University of Hawai'i director of athletics Herman Frazier congratulates Dick Tomey at the 2006 Sports Circle of Honor ceremonies at the Stan Sheriff Center. Tomey's wife, Nanci Kincaid, is by his side.

Bowl Game Victories By Active FBS	Head Coaches
Coach, School	Wins
Joe Paterno, Penn State	23
Bobby Bowden, Florida State	20
Mack Brown, Texas	10
Phillip Fulmer, Tennessee	8
Steve Spurrier, South Carolina	7
Tommy Tuberville, Auburn	7
Tom O'Brien, North Carolina State	6
Frank Beamer, Virginia Tech	6
Dick Tomey, San Jose State	5
Howard Schnellenberger, Florida Atlantic	5
Pete Carroll, Southern California	5
Mike Bellotti, Oregon	5
Dennis Erickson, Arizona State	5
Mark Richt, Georgia	5
Mike Leach, Texas Tech	5
Bowl Game Win-Loss Percentage (5	or more wins)
Coach, School Games as	a head coach
Howard Schnellenberger, Florida Atlantic	5-0 (1.000)
Tom O'Brien, North Carolina State	6-1 (.857)
Mark Richt, Georgia	5-2 (.714)
Pete Carroll, Southern California	5-2 (.714)
Tommy Tuberville, Auburn	7-3 (.700)
Joe Paterno, Penn State	23-10-1 (.691)
Bobby Bowden, Florida State	20-10-1 (.641)
Mack Brown, Texas	10-6 (.625)
Dick Tomey, San Jose State	5-3 (.625)
Mike Leach, Texas Tech	5-3 (.625)



Active FBS Head Coaches Who Have Won Nine or More Games in a Season at Three or More Universities

Bobby Bowden	Samford, West Virginia, Florida State
Dennis Erickson	Idaho, Washington State, Miami (Fla.), Oregon State, Arizona State
Nick Saban	Toledo, Michigan State, LSU
Howard Schnellenberger	Miami (Fla.), Louisville, Florida Atlantic
Dick Tomey	Hawai'i, Arizona, San Jose State







PAC-10 SUCCESS

Moving to Arizona in 1987, his Wildcat teams were the second winningest Pacific-10 Conference program in the decade of the '90's, trailing only the University of Washington. Arizona, with just one bowl win in 85 seasons prior to his arrival, appeared in seven postseason bowls over a 14-season span and won the 1989 Copper, 1994 Fiesta, 1997 Insight.com and 1998 Culligan Holiday Bowls. The 1994 Fiesta Bowl win over then-No. 10 Miami (Fla.), 29-0, was the first shutout victory in the bowl game's history. The 1998 Culligan Holiday Bowl triumph was a 23-20 victory over then-14th-ranked Nebraska. Tomey's Wildcats were the only team to beat both Miami (Fla.) and Nebraska in bowl games in the decade of the '90's.

"Not only was it (Arizona) the most enjoyable five years of my life, Coach Tomey helped me grow into the man I am today." – Tedy Bruschi, New England Patriots All-Pro linebacker

His 1993 and 1998 Arizona teams were the first two at the school to finish as a consensus top-10 program in the final national polls. The 1993 team that had a 10-2 record was ninth in the USA Today coaches and 10th in the Associated Press final polls. The 1998 Wildcats were fourth in both polls' final balloting. The 1989 (25th) and 1994 (20th) teams also finished the season nationally ranked.

At Arizona, the Wildcats accumulated a 95-64-4 win-loss record covering 14 seasons and his 60 Pacific-10 head coaching triumphs still ranks ninth best on the all-time conference list. The 1992 Pacific-10 Coach of the Year coached five National Football League firstround draft choices, 20 All-Americas and 43 first-team All-Pacific-10 selections. His defensive units trademarked the Desert Swarm nick-

Active Coaches Who Worked with Dick Tomey

Texas assistant head coach/defensive backs Duane Akina Pete Alamar California special teams coordinator/tight ends Robert Anae BYU offensive coordinator **Dino Babers** Baylor outside receivers John Baxter Fresno State special teams coordinator/wide receivers **Clarence Brooks** Baltimore Ravens defensive line Dan Dorazio British Columbia Lions co-offensive coordinator Charlie Dickey Utah offensive line **Rich Ellerson** Cal Poly head coach Gary Emanuel Rutgers defensive line San Francisco 49ers assistant special teams Dave Fipp Tom Freeman Central Florida offensive line Jeff Hammerschmidt Arizona special teams coordinator/defensive ends Fresno State head coach Pat Hill Rob Ianello Notre Dame receivers June Jones SMU head coach Arizona Rattlers offensive line Kani Kauahi Columbus Destroyers head coach Doug Kay Lawrence Livingston Delaware State offensive line Marty Long Northwestern defensive line George Lumpkin Hawai'i assistant head coach/linebackers Johnny Lynn San Francisco 49ers secondary Ron McBride Weber State head coach Todd Middleton Southern linebackers Brian Norwood Baylor defensive coordinator **Buzz** Preston Georgia Tech wide receivers Tom Quinn New York Giants special teams **Rip Scherer** Cleveland Browns assistant head coach/quarterbacks Joe Seumalo Oregon State defensive line Al Simmons California defensive backs Houston Texans defensive coordinator **Richard Smith** Eric Studesville Buffalo Bills running backs Kenwick Thompson California linebackers Ted Williams Philadelphia Eagles running backs Tom Williams Jacksonville Jaguars special teams/defensive assistant Jeff Woodruff UTEP assistant head coach/tight ends

Current NFL Players Who Played For Dick Tomey (as of 7/1/08)

	Current NFL Flay	els villo i layet	I FOI DICK	(as 01 //1/00)	
Lance Briggs, LB, Chicago			Josh Miller, P, Tennessee		
John Broussard, WR, Jacksonville			Edwin M	Edwin Mulitalo, OG, Detroit	
	Tedy Bruschi, LB, New E	England	Dennis N	orthcutt, WR, Jacksonville	
	Matt Castelo, LB, Seattle		Antonio I	Antonio Pierce, LB, New York Giants	
	James Jones, WR, Green	Bay	Waylon P	Waylon Prather, P, New Orleans	
	Dwight Lowery, CB, New	w York Jets	Adam Tai	fralis, QB, Indianapolis	
	Chris McAlister, CB, Bal		Joe Tafoya	a, DE, Arizona	
	Brandon Manumaleuna,	TE, San Diego	Bobby Wa	ade, WR, Minnesota	
	Retired	NFL Players - 5	or more l	NFL seasons	
	Michael Bates, KR (11)	Sean Harris, LB (7)	Niko Noga, LB (8)	
	Brant Boyer, LB (10)	George Hinkle, D	DT (6)	Ty Parten, DT (7)	
	Trung Canidate, RB (5)	Kani Kauahi, OL	(11)	DaShon Polk, LB (7)	
	Chuck Cecil, S (7)	Darryll Lewis, Cl	B (10)	Joe Salave'a, DT (9)	
	John Fina, OT (12)	Dana Mclemore,	CB (6)	Jesse Sapolu, OL (13)	
	Leo Goeas, OL (8)	Rich Miano, DB	(11)	Mike Scurlock, DB (5)	
	Rich Griffith, TE (7)	Frank Middleton	, OG (9)	Anthony Smith, DL (7)	
	Ron Hall, TE (9)	Al Noga, DT (7)		Joe Tofflemire, C (6)	
				Mark Tuinei, OL (15)	
	(#) – seasons in the NFL			I IVI	
	Chris McAlister, CB, Bal Brandon Manumaleuna, Retired I Michael Bates, KR (11) Brant Boyer, LB (10) Trung Canidate, RB (5) Chuck Cecil, S (7) John Fina, OT (12) Leo Goeas, OL (8) Rich Griffith, TE (7) Ron Hall, TE (9)	timore TE, San Diego NFL Players – 5 Sean Harris, LB (George Hinkle, E Kani Kauahi, OL Darryll Lewis, Cl Dana Mclemore, Rich Miano, DB (Frank Middleton Al Noga, DT (7)	Joe Tafoya Bobby Wa or more I 7) DT (6) (11) B (10) CB (6) (11)	a, DE, Arizona ade, WR, Minnesota NFL seasons Niko Noga, LB (8) Ty Parten, DT (7) DaShon Polk, LB (7) Joe Salave'a, DT (9) Jesse Sapolu, OL (13) Mike Scurlock, DB (5) Anthony Smith, DL (7) Joe Tofflemire, C (6)	



name in the early 1990's leading the nation in scoring defense in 1992 and rushing defense in 1993.

FORMATIVE YEARS & FAMILY

The native of Bloomington, Ind., is a 1960 graduate of DePauw University where he played football and baseball. He began his coaching career in 1962 at Miami University (Ohio) as a graduate assistant coach first under Johnny Pont and then Bo Schembechler in 1963. Tomey was an assistant coach at Northern Illinois (1964), Davidson (1965-66), Kansas (1967-70) and UCLA (1971-76). While at Kansas and UCLA, he worked for Pepper Rodgers, San Jose State graduate and Super Bowl winning coach Dick Vermeil, and Terry Donahue.

In addition to his Coach of the Year honors, he was inducted into the DePauw University Hall of Fame in 1994. Tomey was a 1999 recipient of a Provost Award as the University of Arizona's 'Outstanding Teacher' – the only coach in school history to be so honored by the university faculty.

After leaving the University of Arizona, he was a broadcast analyst for University of Hawai'i football telecasts in 2001 and 2002. He returned to coaching in 2003 as a San Francisco 49ers defensive assistant coach.

"...He's the type of guy who can help you through hard times and really makes you want to win," – Adam Tafralis, former San Jose State quarterback

Tomey's wife, Nanci Kincaid, is a contemporary fiction author. Her latest book title, "Eat, Drink and Be From Mississippi," is a Little, Brown and Co., publication forthcoming in the second half of 2008. "Balls," "Pretending the Bed is a Raft," "Crossing Blood," "Verbena," and "As Hot as it Was You Ought to Thank Me," established her place among modern-day novelists. Sony Pictures released the movie "My Life without Me" in 2003 as an adaptation from her novel, "Pretending the Bed is a Raft."

They are the parents of four adult children and grandparents of four. Rich Tomey, a business development manager for the NFL's Arizona Cardinals, and his wife, Rachelle, and daughter, Taylor, and son, Ryan, live in Phoenix, Ariz. Ali Bergthold, her husband, Eric, employed by Research Triangle Institute, and sons, Caid and Coby, completed an assignment by USA International Development to Kiev, Ukraine in June 2008. Presently residing in Hawaii, Ali and Eric await the birth of their third child in September 2008 and subsequent USA International Development assignment. Leigh Kincaid is the Managing Director of Programs for Teach for America in Hawaii. Angie Tomey, a yoga teacher and organic farmer, lives in North Columbia, Calif. She opened a farmer's market in Nevada City, Calif. in the summer of 2008.

Dick Tomey facts

Born: June 20, 1938 in Bloomington, Ind.
Head coaching record: 175-129-7, 27 seasons
5 teams ranked in the top-25 at the end of a season in a nationally-recognized poll (1989, 25th, writers; 1993, 9th coaches, 10th writers; 1994, 20th; 1997 - 18th; 1998 - 4th)
1981 Western Athletic Conference 'Coach of the Year'
1992 Pacific-10 Conference 'Coach of the Year'

Tomey's NFL Pro Bowl Players

Michael Bates, KR, Carolina Panthers Lance Briggs, LB, Chicago Bears Tedy Bruschi, LB, New England Patriots Chuck Cecil, S, Green Bay Packers Chris McAllister, CB, Baltimore Ravens Antonio Pierce, LB, New York Giants Jesse Sapolu, OL, San Francisco 49ers Mark Tuinei, OG, Dallas Cowboys


Past NFL 1st round draft choices

Trung Canidate, TB, 2000 St. Louis Rams John Fina, OT, 1992 Buffalo Bills Chris McAlister, CB, 2000 Baltimore Ravens Chris Singleton, LB, 1990 New England Patriots Anthony Smith, DT, 1990 Oakland Raiders

Major National Award Winners

Michael Bates, KRNFL 199Tedy Bruschi, LB2005 AFChris McAlister, CB1998 McSteve McLaughlin, PK1994 LoRob Waldrop, DT1993 OuDarryll Lewis, CB1990 Jin

NFL 1990s All-Decade Team 2005 AP Comeback Player of the Year 1998 Mosi Tatupu Award 1994 Lou Groza Award 1993 Outland Trophy 1990 Jim Thorpe Award



Above: Nanci Kincaid and Dick Tomey. Below: The Tomey Family.





Marcus Arroyo Co-Offensive Coordinator/ Quarterbacks Coach



former starting quarterback for the Spartans, Marcus Arroyo is in his fifth season as a member of the San Jose State coaching staff, his third as quarterbacks coach and second as co-offensive coordinator. Arroyo heads into 2008 as the play-caller for the Spartans' offense – his key game-day role since 2006. Truly a rising force in college coaching circles, he is among a select group of under-30-year-old Football Bowl Subdivision (FBS) coordinators or co-coordinators.

His influence and impact were evident the last three seasons in the development of record-setting quarterback Adam Tafralis. Under Arroyo's guidance, Tafralis set San Jose State career passing records for most completions, passing yardage and total offense. Tafralis set a school single-season record completing 65.9 percent of his passes in 2006 and followed up with a 62.8 percent mark in 2007 to become the university's first quarterback to complete 60 percent or more of his attempts in two different seasons. Contrast that to 2005 in which Tafralis completed 49.7 percent of his passes.

A graduate assistant in 2005 at San Jose State, Arroyo is in his sixth season of major college coaching. He entered the coaching field in 2003 as a San Jose State undergraduate assistant, and in 2004, he was the offensive coordinator at Prairie View A&M University in Prairie View, Texas.

Arroyo was a signal caller for the 1998 and the 2000 through 2002 Spartan teams. He became just the second true freshman to start a game at quarterback at San Jose State. Arroyo was a starter five times in 1998 and directed the Spartans to conference wins over New Mexico and Rice.

In 2000, Arroyo enjoyed his best statistical season passing for 2,334 yards and 15 touchdowns. The Spartans won four times on the road that season including a win over Pacific-10 Conference foe Stanford for the third consecutive year. Arroyo went on to lead the San Jose State offense to a 27-24 come-frombehind upset triumph over #9-ranked and then-unbeaten Texas Christian in front of an ESPN audience.

During his career, he led the Spartan offense to some of its highest scoring games. The most memorable may have been his NCAA record-setting performance in a 64-45 victory over the University of Nevada in 2001. Arroyo recorded a single-game passing efficiency rating of 298.02 throwing for 476 yards and five touchdowns in the triumph.

On the San Jose State career lists, Arroyo ranks ninth in passing yards (4,603), pass completions (348) and total offense (4,525 yards), and tenth in passing efficiency (115.6). He still holds the school records for single-game passing efficiency and average yards per completion.

The 2003 graduate majored in kinesiology.

Marcus Arroyo facts

Born: January 23, 1980, in Sacramento, Calif. 2007 San Jose State University co-offensive coordinator/ guarterbacks coach

2006 San Jose State University quarterbacks coach 2005 San Jose State University graduate assistant 2004 Prairie View A&M University offensive coordinator 2003 San Jose State University undergraduate assistant




He played for Coach Arroyo Adam Tafralis, QB – Indianapolis Colts 2008 free agent



Marcus Arroyo progressed from a record-setting quarterback to the San Jose State University co-offensive coordinator in just five years.


Bowl Game Participation 2006 New Mexico Bowl (coach)





Kent Baer Linebackers Coach





ent Baer joins the San Jose State University football coaching staff in 2008 as the linebackers coach. Baer adds more than 30 years of college experience to the Spartans' staff.

In a distinguished career, the new San Jose State assistant coach has been a defensive coordinator at six Football Bowl Subdivision (FBS) universities, participated in eight bowl games and the 1986 NCAA Division I-AA playoffs with the University of Idaho. He was the interim head coach of the

University of Notre Dame in its 2004 Insight Bowl appearance. Three teams - Notre Dame in 2002 (17th), California in 1991 (8th) and Idaho in 1986 (16th) finished a season ranked in the Top-20 by the Associated Press.

As a defensive coordinator, Baer molded several outstanding groups that excelled in stopping the run. At Notre Dame in 2004, the Fighting Irish yielded just five rushing touchdowns and was third nationally in rushing defense. The 2002 Notre Dame team was ninth nationally in scoring defense, 10th in pass efficiency defense and rushing defense, and 13th in total defense. Baer was recognized for the Irish's accomplishments that season as a finalist for the Frank Broyles Award, given annually to the nation's most outstanding assistant coach.

While at Stanford, the Cardinal played in four bowl games and made its first Rose Bowl appearance in 28 years during his seven seasons on the staff. The 2001 Cardinal led the Pac-10 Conference in rushing defense - just the second Stanford unit to top the conference in that category.

Arizona State ranked seventh nationally in total defense in 1992. California won 17 of 23 games in his final two seasons at his first Pac-10 coaching assignment.

The last 21 years, he has coached and coordinated the New Era Bowl in Japan. The game annually integrates top Japanese college players with selected American players and coaches.

Baer was a standout linebacker at Utah State during the 1969 through 1972 seasons. He established a school record for total tackles, 116, a record that stood for 10 years. Baer graduated from Utah State in 1973 as a physical education and recreation major.


He has three adult sons – Brian, Aaron James, and Steven Blake. Baer also has three grandchildren through his son, Brian, and wife Kristen - girls, Alex and Isabella, and a boy, Max.

Kent Baer facts

Born: May 2, 1951 in Logan, Utah 2005-07 University of Washington defensive coordinator 2002-04 University of Notre Dame defensive coordinator 1995-2001 Stanford University defensive coordinator/ linebackers coach

1992-94 Arizona State University defensive coordinator 1987-91 University of California defensive coordinator 1986 University of Idaho defensive coordinator 1983-85 Utah State University defensive coordinator/ defensive backs coach

1977-82 Utah State University outside linebackers coach 1973-76 Yokouska Seahawks (U.S. Navy) head coach 2002 Broyles Award top-five finalist



Bowl Game & **Post-Season Participation** 2004 Insight Bowl (interim head coach) 2003 Gator Bowl (coach) 2001 Seattle Bowl (coach) 2000 Rose Bowl (coach) 1996 Sun Bowl (coach) 1995 Liberty Bowl (coach) 1991 Citrus Bowl (coach) 1990 Copper Bowl (coach) 1986 NCAA I-AA playoffs (coach)

They played for Coach Baer

Derek Smith, LB – San Diego Chargers, 11 NFL seasons Chris Draft, LB - St. Louis Rams, 10 NFL seasons Tank Williams, LB – New England Patriots, six NFL seasons Coy Wire, LB – Buffalo Bills, six NFL seasons Justin Tuck, DE - New York Giants, three NFL seasons Dashon Goldson, DB – San Francisco 49ers, two NFL seasons Riall Johnson, LB - Toronto Argonauts (CFL), eight professional seasons Patrick Allen, CB - Played seven NFL seasons Eddie Cade, DB - Played one NFL season Shante Carver, LB – Played four NFL seasons Hal Garner, LB – Played six NFL seasons Mike Hamby, DT - Played one NFL season Jon Haskins, LB - Played two NFL seasons Willie Howard, DL – Played two NFL seasons Paul Lavine, DB - Played one NFL season Craig Newsome, DB – Played five NFL seasons Derrick Rodgers, LB - Played eight NFL seasons Aaron Smith, LB – Played one NFL season Al Smith, LB – Played nine NFL seasons Shawn Swayda, DT - Played four NFL seasons **Pat Tillman**, **LB** – Played four NFL seasons Scott Von der Ahe, LB – Played one NFL season Brett Wallerstetdt, LB - Played five NFL seasons Courtney Watson, LB – Played two NFL seasons Jerrott Willard, LB - Played two NFL seasons



Brent Brennan Receivers Coach/ Special Teams Coordinator



B rent Brennan is in his fourth year with the Spartans coaching staff. In 2008, he will coach the San Jose State receivers corps and coordinate the special teams. Last season, Brennan served as the tight ends coach and recruiting coordinator. In 2005 and 2006, Brennan was the wide receivers coach and directly responsible for the development NFL draft choices: James Jones (3rd, Round, Green Bay) and John Broussard (7th Round, Jacksonville). In two seasons, Jones and Broussard combined for 168 receptions and 20 touchdowns.

Brennan has a track record of nurturing players who attract attention from pro teams. Rufus Skillern led the Spartans in pass receiving in 2005 and is with the British Columbia Lions of the CFL. At Cal Poly, Brennan tutored Adam Herzing who has spent time with the Indianapolis Colts, San Francisco 49ers and Rhein Fire of NFL Europa. Brennan also coached Tampa Bay Buccaneers tight-end Jerramy Stevens at the University of Washington.

Brennan joined the Spartans as a member of Dick Tomey's coaching staff in January 2005, after being named San Diego State's quarterbacks coach. From 2001 through 2004, he was the receivers coach and recruiting coordinator at Cal Poly.

As the recruiting coordinator, Brennan directs the efforts for San Jose State football in attracting high-caliber student-athletes. He has been instrumental in expanding the Spartans' presence.

A native of Redwood City, Calif., Brennan began his coaching career at Woodside (Calif.) High School in 1996. He served as a graduate assistant at Hawai'i in 1998, Washington in 1999 and Arizona in 2000.

As a college player, Brennan was a wide receiver for the 1991 through 1995 UCLA teams and lettered on the Bruins' 1993 Rose Bowl squad. He graduated from UCLA in 1996.

Brennan is a second-generation Spartan. His dad, Steve Brennan, was an end who lettered in the 1967 season. Brent and his wife, Courtney, have two daughters, Blake and Casey, and a son, Scott.


Brent Brennan facts

Born: March 20, 1973, in San Jose, Calif.
2007 San Jose State University tight ends coach/ recruiting coordinator
2005-06 San Jose State University wide receivers coach/ recruiting coordinator
2001-04 Cal Poly assistant coach
2000 University of Arizona graduate assistant
1999 University of Washington graduate assistant
1998 University of Hawaii graduate assistant
1996-97 Woodside (Calif.) High School assistant coach

They played for Coach Brennan


James Jones, WR – Green Bay Packers, one NFL season John Broussard, WR – Jacksonville Jaguars, one NFL season Rufus Skillern, WR – British Columbia Lions, two professional seasons Jerramy Stevens, TE – Tampa Bay Buccaneers, six NFL seasons Kassim Osgood, WR – San Diego Chargers, five NFL seasons Adam Herzing, WR – Played one NFL season Darrell Jones, WR – Played two ARENA seasons





Bowl Game Participation 2006 New Mexico Bowl (coach) 1998 Holiday Bowl (coach) 1993 Rose Bowl (player) 1991 John Hancock Sun Bowl (player)

Brent's dad, Steve Brennan, was an end for the 1967 Spartans.



Brent, Casey, Blake, Courtney and Scott Brennan




Keith Burns Defensive Coordinator/ Defensive Backs Coach



eith Burns is in his fifth season as a Spartan assistant football coach and his second as defensive coordinator. Besides managing the overall defense, Burns will coach the defensive backfield.

Burns coached the cornerbacks and directed special teams play in 2006 and 2007. He was instrumental in cornerback Dwight Lowery becoming San Jose State University's first twotime, first-team All-America player. Lowery and returning senior Christopher Owens combined for 23 interceptions in 25 games played and became just the second pair of Spartan cornerbacks to receive all-conference honors in the same season. Lowery was a first team All-WAC pick in 2007 and Owens was a second-team choice. Punter Waylon Prather and kicker Jared Strubeck earned All-WAC honors under his guidance in 2006.



Bowl & All-Star Game Participation Coach

2007 Inta-Juice Classic 2006 New Mexico Bowl 2000 Cotton Bowl 1999 Citrus Bowl 1996 Rose Bowl 1995 Cotton Bowl 1993 Freedom Bowl 1984 Liberty Bowl Player 1982 Bluebonnet Bowl 1981 Gator Bowl 1980 Hall of Fame Bowl 1980 Sugar Bowl Burns served the Spartan program as the defensive coordinator in 2004 and the tight ends coach and special teams coordinator in 2005.

In his 24th season as a football coach, Burns was the head coach at the University of Tulsa (2000-02). His teams formed the basis for Tulsa's 2003 Humanitarian Bowl appearance.

He has coordinated defenses at San Jose State, Arkansas, Southern California and Pacific. At Rice, he was the defensive pass coordinator and special teams coach. Burns also was the offensive coordinator in his final season at Pacific. In 1998, he was one of five finalists for the Frank Broyles Award given annually to the nation's number-one assistant coach.

The native of Hurst, Texas, was a three-time letterwinner at the University of Arkansas (1980-82). He and his wife, Yvonne, have three sons, K.C., Tanner and Davis. Tanner is a freshman at San Jose State and a safety on the 2008 football team.

Keith Burns facts

Born: September 26, 1960, in Hurst, Texas Head coaching record: 7-28, 3 seasons 2007 San Jose State University associate head coach/

special teams coordinator/cornerbacks coach

2006 San Jose State University special teams coordinator/ cornerbacks coach

2005 San Jose State University special teams coordinator / tight ends coach

- 2004 San Jose State University defensive coordinator/ defensive backs coach
- 2000-02 University of Tulsa head coach

1998-99 University of Arkansas defensive coordinator 1994-97 University of Southern California

defensive coordinator/defensive backs coach

- 1993 University of Southern California defensive backs coach
- 1991-92 Rice University defensive pass coordinator
- 1989-90 Rice University defensive backs/special teams coach
- 1988 University of the Pacific offensive coordinator
- 1987 University of the Pacific defensive coordinator/ defensive backs coach
- 1986 University of the Pacific co-defensive coordinator/ defensive backs coach
- 1985 University of the Pacific defensive backs coach/ special teams coach
- 1984 University of Arkansas graduate assistant
- 1998 Broyles Award top-five finalist

They played for Coach Burns

Dwight Lowery, CB – New York Jets 4th round draft choice in 2008

Waylon Prather, P – New Orleans Saints, free agent Trestin George, CB – San Jose SaberCats, two ARENA seasons Brian Kelly, CB – Tampa Bay Buccaneers, 10 NFL seasons Kenoy Kennedy, S – Detroit Lions, eight NFL seasons David Barrett, CB – New York Jets, eight NFL seasons Kevin Shaffer, OT – Cleveland Browns, six NFL seasons Kenny Hamlin, S – Dallas Cowboys, five NFL seasons Caleb Miler, LB – Cincinnati Bengals, four NFL seasons Jason Sehorn, CB – Played nine NFL seasons Sammie Knight, S – Played nine NFL seasons Daylon McCutcheon, CB – Played eight NFL seasons Sam Rayburn, NG – Played four NFL seasons




Back: Keith, Yvonne, and K.C. Front: Davis and Tanner Burns.



Bowl & All-Star Participation

2006 New Mexico Bowl (operations assistant)2006 Hula Bowl (player)





Kinji Green earned All-WAC and academic All-WAC honors. Since 1996, he is one of only eight WAC football players to earn academic All-WAC awards in four consecutive seasons.

Kinji Green Defensive Ends Coach





Kinji Green is in his third season working with the San Jose State University football coaching staff. One of the youngest full-time coaches in the Football Bowl Subdivision at age 25, he begins his first season coaching the defensive ends.

One of two Spartan alums on the coaching staff, Green was a fouryear starting defensive lineman on the San Jose State teams (2002-05). As a

senior, he was named a co-captain, the team's Most Valuable Player and was a second team All-Western Athletic Conference selection. Originally, a walk-on offensive lineman in 2001, he received the Outstanding Scout Team award as he learned the defensive tackle position during his redshirt season. In 2002, The Sporting News named him to its Western Athletic Conference (WAC) all-freshman team.

He completed his college career playing in the 2006 Hula Bowl and went on to earn a spot on the San Jose SaberCats and the Chicago Rush practice rosters for the 2006 Arena Football League season.

Green returned to college football in the fall as an operations assistant at San Jose State. In 2007, he moved into coaching as the Spartans' graduate assistant working with the defense.

A member of the American Football Coaches Association (AFCA), he accepted an invitation to participate in the 2007 AFCA Future Coaches Academy designed to assist recent graduates with the professional tools to pursue a coaching career.

The 2005 San Jose State University graduate majored in kinesiology. He was a four-time San Jose State University Scholar-Athlete and the program's first four-time WAC All-Academic team honoree. In addition, Green was a two-time CoSIDA Academic All-District VIII football selection in 2004 and 2005. Kinji completed master's degree in kinesiology with an emphasis in exercise physiology in 2008.

Kinji Green facts

Born: November 11, 1982 in Sonoma, Calif. 2007 San Jose State University graduate assistant 2006 San Jose State University football operations assistant



Ken Margerum Wide Receivers Coach



en Margerum, who has coached at every level of organized football, is in his fourth season as a Spartan assistant coach and his second as wide receivers coach. The 2007 season marked the second year in a row San Jose

State produced a pair of wide receivers with at least 50 receptions and 800 receiving yards. Kevin Jurovich set a school single-season record with 85 receptions for 1,183 yards and David Richmond added 55 catches for 852 yards.

In 2006, he served as the co-offensive coordinator and running backs coach. The top six backs each averaged at least 4.0 yards per carry and two-time all-conference choice Yonus Davis became the program's first 1,000-yard rusher since 2000.

Following an All-American career at Stanford, Margerum became a third-round draft choice of the Chicago Bears. He was named to the league's 1981 All-Rookie team and was a member of Chicago's Super Bowl XX championship team. Margerum finished his career playing for the San Francisco 49ers (1986-87).

Margerum joined the Spartans' staff after serving one season as the Stanford University wide receivers coach (2004). He was the wide receivers coach at the University of California (2000-01); the tight ends coach at Laney College in Oakland, Calif., (2002); and the offensive coordinator for the Scottish Claymores of NFL Europe (2003). The Claymores set a NFL Europe record for most yards per game (417.3) and averaged 30.3 points per game.

The 1981 graduate of Stanford was a two-time first-team All-America, three-time first-team All-Pac-10 and an academic All-America selection. Margerum held the conference's career record for touchdown receptions (32) for 25 years. He finished his college career with 141 receptions for 2,430 yards. The twosport star also was an outstanding high hurdler. He had a college best time of 14.3 in the 110-meter high hurdles, and was a member of the Cardinal's all-time best 4x100 meter relay team.

His wife, Joy, was an All-American in track and field at Cal State Hayward. They have two daughters, Sunny and Windy.

They played for Coach Margerum

Adam Tafralis, QB – Indianapolis Colts free agent Edell Shepherd, WR – Denver Broncos, four NFL seasons Nate Jackson, WR – Denver Broncos, five NFL seasons Craig Nall, QB – Played six NFL seasons Chase Lyman, WR – Played two NFL seasons Ken Simonton, RB – Played two NFL seasons Evan Moore, WR – Green Bay Packers free agent Mark Bradford, WR – Dallas Cowboys free agent

Ken Margerum facts

Born: October 5, 1958 in Atlantic City, N.J.
2007 San Jose State University wide receivers coach
2006 San Jose State University co-offensive coordinator/ running backs coach
2005 San Jose State University offensive coordinator/ quarterbacks coach
2004 Stanford University assistant coach
2003 Scottish Claymores (NFL Europe) offensive coordinator
2002 Laney College assistant coach
2000-01 University of California assistant coach

1997-99 Menlo College head coach


1996 University of Hawai'i assistant coach

1993-95 Hawaii Prep Academy assistant coach



Post-Season &				
Bov	vl Participation			
2006	New Mexico Bowl			
	(coach)			
1987	NFC divisional			
	playoffs (player)			
1986	NFC divisional			
	playoffs (player)			
1985	Super Bowl XX			
	(player)			
1984	NFC Champion-			
	ship (player)			
1978	Bluebonnet Bowl			
	(player)			
1977	Sun Bowl (player)			





Sunny, Windy, Joy and Ken Margerum



Steve Morton Offensive Coordinator/ Offensive Line Coach



S teve Morton is in his fourth season at San Jose State and his 34th season coaching at the major college level. Throughout his distinguished career, Morton has coached many players who have realized success at the college level and enjoyed long NFL careers.

He returns in 2008 for his third season as the offensive coordinator and offensive line coach. Under his direction, the Spartans made numerous strides in total offense, points scored and, specifically, offensive line play.

Prior to his arrival, San Jose State allowed 29 sacks in 2004. The last three years, the Spartans surrendered an average of 16 sacks. Consistent blocking helped the Spartans produce their first 1,000-yard rusher since 2000. Tackles Matt Cantu (2006) and John Booker (2007) became the team's first offensive linemen since 2003 to receive all-conference recognition.



Morton began his coaching career in 1975 as a Washington State University graduate assistant. He was promoted to a fulltime assistant coach at his alma mater in 1977 where he spent the next 10 seasons. Then, Morton moved to Iowa State University for five seasons (1987-91).

He returned to the Pac-10 in 1992, joining the University of Washington staff as offensive line coach. After seven seasons and five bowl appearances, he moved to the University of Southern California (1999-2000). He was at the University of Nevada (2001) before completing three seasons (2002-2004) as the Stanford University offensive line coach.

Morton has coached five Pac-10 Morris Trophy winners, signifying the conference's best lineman; four first-team All-America players, and NFL first-round draft choices Kwame Harris of Stanford and Lincoln Kennedy of Washington.

As a player, he was a center and offensive guard on the 1973 and 1974 Washington State teams. He graduated in 1977 as a physical education major.

Steve and his wife, Karen, have two adult children. Their son, Beau, lives in the Seattle area as does their daughter, Bethany, and son-in-law, Zechariah Bordon.

Steve Morton facts

Born: October 19, 1953, in Chehalis, Wash. 2006-07 San Jose State University offensive coordinator/ offensive line coach

2005 San Jose State University offensive line coach 2002-04 Stanford University offensive line coach 2001 University of Nevada offensive line coach 1999-2000 University of Southern California assistant coach 1992-98 University of Washington offensive line coach 1987-91 Iowa State University offensive line coach 1977-86 Washington State University assistant coach 1975-76 Washington State University graduate assistant

They played for Coach Morton

John Booker, OT – San Francisco 49ers free agent Kwame Harris, OT – Oakland Raiders, five NFL seasons Olin Kreutz, C – Chicago Bears, 10 NFL seasons Kirk Chambers, OT – Buffalo Bills, three NFL seasons Will Svitek, OT – Kansas City Chiefs, three NFL seasons Harvey Dahl, OT – Atlanta Falcons, three NFL seasons Mike Utley, OL - consensus first-team All-American Lincoln Kennedy, OT - Played 11 NFL seasons Keith Sims, OL - Played 11 NFL seasons Pat Beach, TE – Played 11 NFL seasons Frank Garcia, OL – Played 10 NFL seasons Benji Olson, OG – Played 10 NFL seasons Gene Williams, OG - Played 10 NFL seasons Jacob Rogers, OT – Played two NFL seasons Drew Caylor, C - Played one NFL season Dan Lynch, OL - 1984 Morris Trophy Award winner Bob Sapp, OL - 1996 Morris Trophy Award winner

Bowl & All-Star Participation

- 2006 New Mexico Bowl (coach)
- 1998 Oahu Bowl (coach)
- 1997 Aloha Bowl (coach)
- 1996 Holiday Bowl (coach)
- 1995 Sun Bowl (coach)
- 1993 Rose Bowl (coach)
- 1991 Blue-Gray All-Star Classic (coach)
- 1981 Holiday Bowl (coach)



Steve and Karen Morton



Charles Nash Running Backs Coach



harles Nash enters his eighth season working with the San Jose State University football team. He is in his seventh season as running backs coach for the Spartans. In 2006, Nash served as the assistant football strength and conditioning coach. In his first five seasons at San Jose State, he coached four all-conference selections. Tyson Thompson enters 2008 in his fourth season with the Dallas Cowboys. Yonus Davis returns for his senior year with the Spartans. Deoncé Whitaker played two seasons in the Canadian Football League.

Nash joined the San Jose State staff in 2001 after coaching football and track and field and serving as a high school athletics director in the Los Angeles area. In 2000, his Inglewood High team set a state of California record rushing for 7,003 yards in 14 games. Nash also coached at Serra High in Gardena, Calif., Beverly Hills (Calif.) High and Fremont High in Beverly Hills.

The Spartan coach earned his bachelor's degree from the University of Arizona majoring in business administration. He went on to earn a master's degree in educational administration from National University.

As a wide receiver at Arizona (1974-76), he was a secondteam All-Western Athletic Conference choice. The Cleveland Browns chose him in the 11th round of the 1977 NFL Draft. He played for the Browns in 1978 and the Washington Redskins in 1979.

He and his wife, Shirley, are the parents of two adult children. Charles, Jr., a graduate of Northern Arizona University, is working towards completion of his M.B.A. at NAU. Living in Tucson, Ariz., he is cemployed by Zimmer Holdings, Inc. Nadra, their daughter, earned a master's degree in biomedical science from Barry University in Miami Shores, Fla. She is currently employed as a toxicologist at the Broward County Medical Examiner's Office in Fort Lauderdale, Fla.

Charles Nash facts

Born: August 30, 1954, in Dallas, Texas 2007 San Jose State University running backs coach 2006 San Jose State University football

strength & conditioning assistant coach 2001-05 San Jose State University running backs coach 1999-2000 Inglewood (Calif.) High School

- head football coach/director of athletics
- 1994-1998 Junipero Serra High School (Gardena, Calif.) head football coach/director of athletics

1992-93 Beverly Hills (Calif.) High School receivers coach 1989-1991 Fremont High School (Beverly Hills, Calif.) running backs coach

They played for Coach Nash

Tyson Thompson, TB – Dallas Cowboys, three NFL seasons
Lawrence Jackson, DE – Seattle Seahawks, 2008 1st round draft choice
Kris Richard, CB – Played five NFL seasons
Jashon Sykes, LB – Played two NFL seasons
Deoncé Whitaker, TB – Played two CFL seasons
Jemeel Powell, DB – Played one NFL season
Jarmar Julien, RB – Played one NFL season

Bowl Participation 2006 New Mexico Bowl



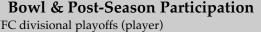






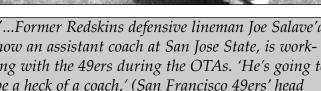
Charles and Shirley Nash

...Redskins Coach Joe Gibbs said he had coached 'no greater person' than Salave'a..." – Leonard Shapiro, Washington Post, August 29, 2007.



2005 NFC divisional playoffs (player) 2000 AFC divisional playoffs (player) 1999 Super Bowl (player) 1998 Hula Bowl (player) 1998 East-West Shrine Game (player) 1997 Insight.com Bowl (player) 1997 Hula Bowl (player) 1997 East-West Shrine Game (player) 1994 Freedom Bowl (player)

"...Former Redskins defensive lineman Joe Salave'a, now an assistant coach at San Jose State, is working with the 49ers during the OTAs. 'He's going to be a heck of a coach,' (San Francisco 49ers' head coach Mike) Nolan said." – Daniel Brown, San Jose Mercury News, June 18, 2008.







Joe Salave'a



oe Salave'a, one of American Samoa's foremost ambassadors promoting the game of American football, embarks on a college football coaching career with San Jose State University. He will be coaching the defensive line in 2008.

Salave'a's venture into coaching also reunites him with Dick Tomey, who recruited him to the University of Arizona in 1993. He became one of the mainstays of the Wildcats' defenses of the 1990's. An often immovable defensive tackle, Salave'a accumulated 29 tackles for loss in his last two seasons at Arizona. He was a second team All-Pacific-10 Conference

selection in 1996 and first-team choice in 1997. He was selected as a team captain and named his team's Most Valuable Player for the 1996 season. Salave'a has the unique distinction of being invited to both the East-West Shrine and Hula Bowl All-Star Games after his junior and senior seasons.

His professional football career spanned nine years (1998-2007) with four different teams and 100 games. Salave'a was a fourth pick (#107 overall) by Tennessee in 1998. He played four seasons with Tennessee and was a member of the Titans' Super Bowl XXXIV team that lost to St. Louis, 23-16. Salave'a spent the 2003 season with Baltimore and San Diego. His final three seasons were with the Washington Redskins.

He founded the Joe Salave'a Foundation in 2001. The foundation specializes in free football clinics for youngsters in American Samoa and Hawai'i. His work was recognized by Congressman Eni Faleomavaega in a 2005 White House ceremony hosted by President George W. Bush and celebrated Asian-Pacific American Heritage Month.

Salave'a is a 1997 graduate of the University of Arizona who majored in sociology. He and his wife, Josephine, have a daughter, Katalina Elizabeth, and a son, Joseph Fatuimoana, Jr.

Joe Salave'a facts Born: March 23, 1975 in Leone, American Samoa



Bryan McGinnis Graduate Assistant – Offense



B ryan McGinnis, who has worked at the high school, college and professional football levels, is in his fourth season as a San Jose State University football staff member. In 2008, he is the graduate assistant working with the offense.

In his first three seasons with the Spartans, McGinnis worked as an operations assistant in the areas of video services, equipment, recruiting and learned the college game from the defensive coaches.

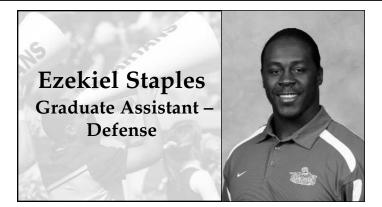
McGinnis began his coaching career in 2002 as the offensive coordinator and wide receivers coach at Harbor High School in San Cruz, Calif. In 2003, he returned to Harbor High in



the same capacity and joined the San Francisco 49ers staff as a player personnel intern for the start of a two-year stint in the National Football League (NFL). He worked on the league's advanced scouting plan for the 49ers in 2003 and concentrated on the college scouting plan in 2004 that led to the selection of quarterback Alex Smith of Utah as the first overall pick in the 2005 NFL draft.

The 2007 graduate of San Jose State University majored in kinesiology. As a player, he was a wide receiver and a defensive back at Harbor High during the 1996 through 1999 seasons and a wide receiver at Cabrillo College in 2000 and 2001.


The 27-year-old native of Santa Cruz, Calif. was born on June 22, 1981. He is a member of the American Football Coaches Association and is a certified speed training coach by Speed, Agility and Conditioning USA/Canada. McGinnis is a master's degree student majoring in hospitality, tourism and recreation management at San Jose State.



Zekiel Staples is in his second season working with the San Jose State University football coaching staff. In 2008, he is the graduate assistant working with the defense. Staples was a football operations assistant in 2007 following a four-year career with the Spartans.

His trademarks as a player (2002-05) were his versatility and adaptability. He was a running back his first two seasons and a middle linebacker as a junior and a senior. Staples, who scored a touchdown against Washington on his first major-college rushing attempt, was the Spartans' 2002 Freshman of the Year. He was fifth on the 2003 team in pass receiving with 25 receptions.

As a linebacker, he was credited with 209 tackles and 11.0 tackles for loss in his two seasons in a starting role.



Staples, a 2005 co-captain, was second on the 2004 team in tackles and tops on the 2005 squad. His most amazing statistical performance came in the 2004 win over Rice in which he played more than 100 snaps and was credited with a game-high 24 tackles in a 70-63 victory. He concluded his career playing in the 2006 Hula Bowl All-Star Game.

The three-time academic All-Western Athletic Conference honoree is a member of the American Football Coaches Association (AFCA). He participated in the 2008 AFCA Future Coaches Academy designed to assist recent graduates with the professional tools to pursue a coaching career. The Lynwood, Calif., native born on September 27, 1984, is a 2008 graduate and is pursuing his master's degree in kinesiology with an emphasis in sports management.

www.sjsuspartans.com

19

Shaw is certified by the National Athletic Trainers Association (NATA) and is an examiner for the NATA Board of certification. He is also certified by the American Red Cross in first aid and CPR as an instructor and professional rescuer.

Since 2002, he has served on the board of directors of the California State University Risk Management Authority Athletic Injury Medical Expenses Committee. Shaw is the current vicechairman.

He resides in San Jose.

of the NCAA Division I-AA playoffs in 2005. Six Mustang football players were named to 2005 Division I-AA All-American teams.

of strength and conditioning in April 2007. A staff mem-

ber since January 2006, he originally joined the Spartans' athletics staff as the director of football strength and condition-

ing. His impact was noticeable in the team's New Mexico Bowl-

winning season. The highly-conditioned Spartans shut out five

opponents in the second half and recorded four comeback victo-

ries in 2006. In 2007, San Jose State's fitness helped produce two

In his ninth year as a strength and conditioning coach, he began his professional career at Eastern Kentucky University in January 2000 as an intern working with the football and volleyball teams. Holder moved to Cal Poly in May 2000 as a strength and conditioning coach. He was the assistant strength and conditioning coach at Appalachian State University the first half of

The 2000 graduate of Eastern Kentucky University majored in physical education and earned a master's degree in kinesiology from Cal Poly in 2005. He was a starting center for the Colonels' 1997 and 1999 football teams. The 1997 Eastern

Kentucky team was the Ohio Valley Conference champion. Holder is certified by the National Strength and Conditioning Association and is a Russian Kettlebell certified

instructor. In 2007, he was promoted to RKC-Team Leader, the second highest distinction a Russian Kettlebell certified instructor can achieve. Only 27 people in the world have reached this level of achievement. He also is certified in CPR (cardiopulmonary resuscitation) and first aid by the American Red Cross.

He and his wife, Jessie, reside in Campbell, Calif.

Grand Prix Motorcycle Circuit. The 1989 graduate of Washington State University

Gate Fields horse racing track

in Albany, Calif., and the World


majored in physical education with an athletic training emphasis. He earned a master's degree in physical education and recreation from Saint Mary's College in 1995.

(Calif.) College for nine years (1992-2001). He has worked as an athletic trainer at a vaiety of major events. Most recently, he was

cott Shaw was appointed San Jose State University's head athletic trainer in February 2008 after serving the university as the associate head athletic trainer for two years.

Shaw has 16 years of athletic training experience at the major college level and three more in the high school ranks. Shaw joined the San Jose State staff after five years as the head

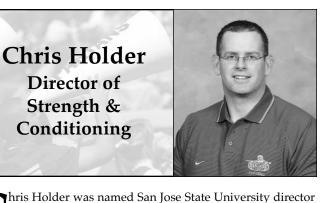
athletic trainer at Cal State Northridge (2001-2006). His first college position was as an assistant athletic trainer at Saint Mary's



Scott Shaw

Head Athletic Trainer





Holder came to San Jose

State after spending four foot-

Poly as the strength and condi-

tioning head coach. He and his

two-person staff designed and

implemented the strength and

conditioning programs for the 500-member Mustang student-

progress was most notable in

three consecutive winning sea-

football. Cal Poly produced

sons in football (2003-05) for

the first time in 25 years and

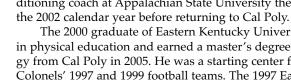
advanced to the second round

athlete population. The

ball seasons (2002-05) at Cal

Chris Holder Director of Strength & Conditioning

fourth-quarter comeback wins.





Football Staff

Mike Lane Football Equipment Manager

ike Lane has served as the San Jose State University football equipment manager since 2001. Now in his 15th season with the Spartans, he was an assistant equipment manager for three years and a student assistant for four seasons.

Lane has worked for the San Jose Sharks as a stick boy and for the Northern California "Offense-Defense" football camps that served players from ages 6 to 18. With the Sharks, he was responsible for player stick repair, bench set-up at practice and games and locker room facilities at home games.

A member of the Athletic Equipment Managers Association since 1998, he earned his equipment manager's certification (E.M.,C.) in 2002. He also worked at several East-West Shrine Games and for the Silicon Valley Football Classic.



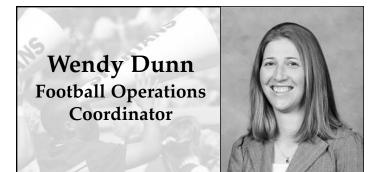
oug Osumi, who has 17 years of experience in college and professional video production, is in his fourth season as the San Jose State University athletics' video coordinator.

Osumi came to the Spartans after serving five seasons as the video director/producer for the University of California athletics department. Besides his work at Cal, Osumi has worked for the San Francisco 49ers as a video assistant during minicamps and training camps.

The 1992 graduate of California State University, Chico, began his career in athletics as an assistant football coach at Chico (Calif.) High School in 1990. He moved on to a similar position at Marin Catholic High School in 1991.

His first foray into video production was in 1992 when he was appointed an assistant football coach at San Francisco State University. Three seasons later, he returned to Chico State in 1995 as an assistant coach and video coordinator.

Osumi earned his master's degree from Chico State in 1996 and went on to become video coordinator at the University of Hawai'i for the 1997 and 1998 school years.



www.endy.com was named San Jose State University's football operations coordinator in July, 2007. She is in her fourth season working with the football program. Dunn had served as an administrative support coordinator for the team from August 2005 until accepting her current position.

Her football work experience includes four seasons (2001-04) with the San Jose SaberCats of the Arena Football League. She was involved in player contract preparation, compliance, payroll, team travel and special events. The SaberCats won Arena Bowl championships in 2002 and 2004.

The graduate of Miami University was a double major in health and sport studies and business. As an undergraduate, she worked in sports marketing and with the Redhawks' women's basketball program. Dunn went on to earn her master's degree from San Jose State in sports management.

Dunn also worked as a business manager for the San Jose Giants minor league baseball team and was a band and cheer coordinator at the 2007 NCAA Division I Men's Basketball Championship San Jose Regional.



Mayur Chaudhari

Football Operations

Assistant



Lisa Vlay Administrative Assistant



Mercedes Mapua Student Assistant



John Ralston Special Assistant to the Football Staff



Dan Unruh Equipment Room Assistant





Team Rosters

No.	. Name	Pos.	Ht.	Wt.	Class	Hometown/Previous Schools	Numerical
63	Amar Albassam	OG	6-2	315	FR	San Diego, Calif./La Jolla HS	Roster
7	Jay Atkins	S	6-0	185	SO	Mountain View, Calif./Homestead HS	
	Marquis Avery	WR	6-4	195	JR	Anaheim, Calif./Fullerton College,	1 Josh Harrison, WR 2 Sean Flynn, QB
						Savannah HS	2 Duke Ihenacho, S
7	Michael Avila	WR	5-9	165	FR	Seaside, Calif./Seaside HS	3 Terrance Williams, WR
88	**Jalal Beauchman	WR	6-4	220	JR	San Jose, Calif./Bellarmine Prep	4 Michael Avila, WR
5	Chad Bozzo	QB	6-0	215	JR	Salinas, Calif./Palma HS	4 Coye Francies, CB
54	Keenan Brown	DE	6-3	230	FR	San Bernardino, Calif. / Arroyo Valley HS	5 Chad Bozzo, QB
59	Eric Bucholz	LB	6-1	225	SO	San Francisco, Calif./Lowell HS	6 Kevin Jurovich, WR
25	Tanner Burns	S	6-1	185	FR	San Jose, Calif./Valley Christian HS	7 Jay Atkins, S
43	*James Callier, Jr.	RB	6-0	225	SR	Los Angeles, Calif./Warren HS	7 Kyle Reed, QB
	Daniel Carrillo, Jr.	DB	6-1	180	FR	San Jose, Calif./Valley Christian HS	8 David Richmond, WR
20	*Austin Carter	CB	5-10	170	JR	Pomona, Calif./Mt. San Antonio College,	8 Kyle Flynn, S
						San Jose State U., Claremont HS	9 Jeff Clark, TE
79	**Ronnie Castillo	С	6-0	292	JR	Santa Fe Springs, Calif./Saint Paul HS	10 Jared Strubeck, PK
31	**Dimitrous Chattmar	n LB	6-0	190	Grad	San Diego, Calif./Mission Bay HS	11 Myles Eden, QB
9	*Jeff Clark	TE	6-5	250	SR	Torrance, Calif./L.A. Harbor College,	12 Jordan LaSecla, QB 13 Kyler O'Neal, LB
						South Torrance HS	14 Travis Jones, LB
93	**Justin Cole I	DE/LB	6-3	240	JR	Chino Hills, Calif. / Chino Hills HS	15 Brandon Rutley, RB
94	**Kalvin Cressel	DT	6-4	282	JR	Los Angeles, Calif./Franklin HS	16 Jerrayl Hamilton, CB
	Darryll Crummie	RB	5-8	167	JR	Los Angeles, Calif./Los Angeles Southwest	17 Jeff Schweiger, DE
						College, Dominguez HS	18 A.J. Moosa, LB
96	**Adonis Davis	DT	6-1	295	JR	Lynwood, Calif./Crenshaw HS	18 Shaheen Pourfallah, P
34	***Yonus Davis	RB	5-7	185	SR	Oakland, Calif./Skyline HS	19 Peyton Thompson, CB
11	*Myles Eden	QB	6-1	205	JR	Canyon Lake, Calif./Temescal Canyon HS	20 Austin Carter, CB
73	*Ailao Eliapo	OG	6-2	320	SO	South San Francisco, Calif./	21 Patrick Perry, RB
						South San Francisco HS	22 Andrew Ryan, S
89	**Brian Elledge	TE	6-3	230	SR	Newhall, Calif./Hart HS	23 Will Johnson, PK
62	Garrett Faulconer	OG	6-7	360	JR	Anaheim, Calif./Fullerton College,	24 Devin Newsome, CB
						Orange Lutheran HS	25 Tanner Burns, S 26 Mohamed Marah, LB
32	*Pompey Festejo	S	6-0	200	SO	Benicia, Calif./Benicia HS	27 Billy Ring, S
8	*Kyle Flynn	S	6-2	205	SR	Torrance, Calif./L.A. Harbor College,	28 Chris Reese, RB
						South Torrance HS	29 Christoper Owens, CB
2	Sean Flynn	QB	6-4	220	JR	Torrance, Calif./L.A. Harbor College,	30 Ralph Johnson, CB
						South Torrance HS	31 Dimitrous Chattman,
4	Coye Francies	CB	6-1	185	SR	Sacramento, Calif./Oregon State U.,	LB
						American River College, Cordova HS	32 Pompey Festejo, S
92	Pablo Garcia	DT	6-2	290	FR	San Jose, Calif./Archbishop Mitty HS	33 Dominique
38	Alex Germany	CB	5-9	160	FR	Palm Desert, Calif./Palm Desert HS	Hunsucker, RB
97	**Aaron Gilbert	DT	6-3	290	JR	Half Moon Bay, Calif./Half Moon Bay HS	34 Yonus Davis, RB
90	***Jarron Gilbert	DT	6-6	280	SR	Chino, Calif./Chino HS	35 Philip Zavala, P 36 Colin Maher, S
48	**Ryno Gonzalez	LB	6-1	230	JR	Loomis, Calif./Maidu HS, Del Oro HS	37 Antonio Walker, CB
16	*Jerrayl Hamilton	CB	5-11	195	SO	Carson, Calif./San Bernardino HS, St. John	38 Alex Germany, CB
						Bosco HS	39 Cameron Island, RB
85	Julian Harris	TE	6-2	250	JR	Salinas, Calif./U. of San Diego, Palma HS	40 Tiuke Tuipulotu, S
1	Josh Harrison	WR	5-11	170	FR	Oxnard, Calif./Rio Mesa HS	41 Ryan McHale, DE
81	Patrick Horan-Walker	WR	6-1	215	JR	Monterey, Calif./	41 Philip Knight, RB
						Monterey Peninsula College, Palma HS	42 Ina Liaina, FB/LB
33	**Dominique Hunsucke		5-10	194	JR	San Jose, Calif./Valley Christian HS	43 James Callier, Jr., RB
95	**Carl Ihenacho	DE	6-3	245	JR	Los Angeles, Calif./Serra HS	44 Wade O'Neill, LB
2	*Duke Ihenacho	LB	6-1	200	SO	Los Angeles, Calif./Serra HS	45 John Smith, LB
39	**Cameron Island	RB	5-9	187	JR	Oakland, Calif./Skyline HS	46 Raymond Rodriguez,
30	Ralph Johnson	CB	5-10	175	FR	Oakland, Calif./McClymonds HS	DE 47 Retired number
23	Will Johnson	PK	5-8	180	JR	Ridgecrest, Calif./Bakersfield College,	47 Retired number
						Burroughs HS	48 Ryno Gonzalez, LB 49 Marcus Keli, DE
14	**Travis Jones	LB	6-1	220	JR	Atascadero, Calif./Atascadero HS	17 marcus Ixell, DE

Team Rosters



			10AC-1				
No	. Name	Pos.	Ht.	Wt.	Class	Hometown/Previous Schools	50 Tracy Pugh, DE
6	**Kevin Jurovich	WR	6-0	183	SR	San Jose, Calif. / Valley Christian HS	51 Matt Wigley, LS
49	Marcus Keli	DE	6-2	250	JR	Oceanside, Calif./Santa Rosa College,	52 Retired number
1/	Marcus Ren		0 -	200	jit	Chaparral HS	54 Keenan Brown, DE
11	Philip Knight	RB	6-1	225	JR	Long Beach, Calif./Long Beach City College,	56 Braden Storaasli, LB
41	Philip Knight	KD	0-1	225	JK		57 Rodrick Smally, LB
	*5 11/1	OT	()	200	60	Carson HS	58 Retired number
65	*Fred Koloto	OT	6-3	290	SO	Palo Alto, Calif./Palo Alto HS	59 Eric Bucholz, LB
66	*John Konye	OT	6-4	270	SO	Hermosa Beach, Calif./Redondo Union HS	60 Ben Zorn, OG
12	Jordan LaSecla	QB	6-3	198	SO	Newbury Park, Calif./Newbury Park HS	62 Garrett Faulconer, OT
72	*Isaac Leatiota	OG	6-4	295	SO	Sunnyvale, Calif./Wilcox HS	63 Amar Albassam, OG
42	Ina Liaina	FB/LB	6-1	225	FR	Oxnard, Calif./Rio Mesa HS	64 Joe Zusin, OT
75	Steve Lightsy	OG	6-4	370	JR	Hauula, Hawaii/Fresno City College	65 Fred Koloto, OT
						Kahuku HS	66 John Konye, OT
36	*Colin Maher	S	6-1	192	JR	Morgan Hill, Calif. / Valley Christian HS,	67 Norman Romero, OL
						Bellarmine Prep	68 Justin Paysinger, C
26	*Mohamed Marah	LB	6-0	245	JR	San Jose, Calif./Oak Grove HS	70 Robbie Reed, C
77	**Bradis McGriff	OT	6-6	340	SR	Vallejo, Calif./Arizona State U., Vallejo HS	71 Nathaniel Timo, OG
41	Ryan McHale	DE	6-1	220	SR	Fountain Valley, Calif./Long Beach State U.,	72 Isaac Leatiota, OG
						Fountain Valley HS	73 Ailao Eliapo, OG
18	A.J. Moosa	LB	6-0	190	FR	Winnetka, Calif./Cleveland HS	75 Steve Lightsy, OG
59	Jon Moreno	OT	6-4	280	JR	Whittier, Calif./Cerritos College,	77 Bradis McGriff, OT
39	Joh Woleno	01	0-4	200	JK	John Glenn HS	78 Andres Vargas, OT
24	*Darrig Maria and a	C	E 10	1(5	60		79 Ronnie Castillo, C
24	*Devin Newsome	S	5-10	165	SO	North Highlands, Calif./Roseville HS	80 Chris Ward, WR
91	Joe Nigos	DE	6-2	260	FR	San Jose, Calif./Oak Grove HS	81 Patrick Horan-Walker,
13	Kyler O'Neal	LB	6-0	213	FR	Oakland, Calif./McClymonds HS	WR
44	Wade O'Neill	LB	6-1	225	FR	Chino Hills, Calif./Chino Hills HS	82 Ryan Otten, TE
82	Ryan Otten	TE	6-5	215	FR	Loomis, Calif/Del Oro HS	83 Khalil Paden, WR
29	***Christopher Owe		5-10	170	SR	Los Angeles, Calif./Dorsey HS	85 Julian Harris, TE
83	Khalil Paden	WR	6-1	165	FR	Chatsworth, Calif./Cleveland HS	86 Andrew Reyes, WR
68	**Justin Paysinger	С	6-1	298	Grad	Los Angeles, Calif./Beverly Hills HS	88 Jalal Beauchman, WR
21	**Patrick Perry	RB	5-10	205	SR	Los Angeles, Calif./Banning HS	89 Brian Elledge, TE
18	Shaheen Pourfallah	PK	5-11	200	FR	San Diego, Calif./Scripps Ranch HS	90 Jarron Gilbert, DT
50	Tracy Pugh	DE	6-4	235	FR	Chino Hills, Calif. / Chino Hills HS	91 Joe Nigos, DE
7	Kyle Reed	QB	6-3	215	JR	Oakland, Calif./U. of California,	92 Pablo Garcia, DT
	•					McClymonds HS	93 Justin Cole, DE
70	Robbie Reed	С	6-3	290	SO	Claremont, Calif./Cheshire Academy,	94 Kalvin Cressel, DT
						Claremont HS	95 Carl Ihenacho, DE
28	**Chris Reese	RB	5-9	205	JR	East Palo Alto, Calif./St. Francis HS	96 Adonis Davis, DT
86	Andrew Reyes	WR	6-1	180	FR	Salinas, Calif./Palma HS	97 Aaron Gilbert, DT
8	*David Richmond	WR	6-4	200	SR	Anaheim, Calif./Santa Ana College,	98 Liam Smith, DE
Ũ			01	_00	011	Garden Grove HS	99 Justin Willis, DT
27	Billy Ring	S	5-8	185	JR	Portola Valley, Calif./College of San Mateo,	
27	Diny King	0	00	100	jix	U. of Arizona, St. Francis HS	
16	Raymond Rodriguez	z DE	6-1	245	FR	Boyle Heights, Calif./Los Altos HS	
46 67	Norman Romero	DT	6-1	245 265	SO	South Gate, Calif./South Gate HS	
67 15					FR	Martinez, Calif./ Alhambra HS	
15	Brandon Rutley	RB	5-10	190			
22	*Andrew Ryan	S	6-0	195	SR	Belmont, Calif./College of San Mateo,	
	T 1 0 1	0	6.0	• • • •		Serra HS	
	Louis Schuman	S	6-0	200	FR	Vallejo, Calif./St. Ignatius Prep	
17	Jeff Schweiger	DE	6-5	276	SR	San Jose, Calif./U. of Southern California,	
						Valley Christian HS	
57	Rodrick Smally	LB	5-9	205	FR	Fairfield, Calif./Fairfield HS	
45	*John Smith	LB	6-0	232	JR	Richmond, Calif./DeAnza HS	
98	*Liam Smith	DE	6-5	250	JR	Los Gatos, Calif./Santa Monica College,	
						Los Gatos HS	
56	*Braden Storaasli	LB	6-0	213	SO	Kapolei, Hawaii/Damien Memorial HS	
10	***Jared Strubeck	РК	5-8	176	SR	Camarillo, Calif./Rio Mesa HS	
19	Peyton Thompson	CB	5-11	170	FR	Granite Bay, Calif./Granite Bay HS	
	, I						



Roster Information/Pronunciation Guide

71	Nathaniel Timo	OG	6-0	335	JR	Seaside, Calif./Monterey Peninsula College, Seaside HS
42	Tiuke Tuipulotu	S	5-10	185	FR	Menlo Park, Calif./Serra HS
78	Andres Vargas	OT	6-4	280	FR	San Carlos, Calif./St. Francis HS
37	Antonio Walker	CB	5-8	175	FR	San Bernardino, Calif./Pacific HS
80	Chris Ward	WR	5-11	175	JR	San Jose, Calif./San Jose City College, Oak Grove HS
51	Matt Wigley	LS	6-2	230	JR	Stockton, Calif./City College of San Francisco, Lincoln HS
3	*Terrance Williams	WR	6-5	225	JR	Miami, Fla./City College of San Francisco,
						Eastern Illinois U., Noland HS
99	**Justin Willis	DT	6-1	305	JR	San Jose, Calif./Valley Christian HS
35	Philip Zavala	Р	6-1	200	JR	San Bruno, Calif./City College of San Francisco, Capuchino HS
60	Ben Zorn	OG	6-3	270	FR	Berkeley, Calif./George Mason HS
64	Joe Zusin	OT	6-5	310	JR	Petaluma, Calif./Casa Grande HS

* - Letters earned

HEAD COACH: Dick Tomey

ASSISTANT COACHES: Marcus Arroyo, Kent Baer, Brent Brennan, Keith Burns, Kinji Green, Ken Margerum, Steve Morton, Charles Nash, Joe Salave'a

GRADUATE ASSISTANTS: Bryan McGinnis, Ezekiel Staples

Pronunciation Guide

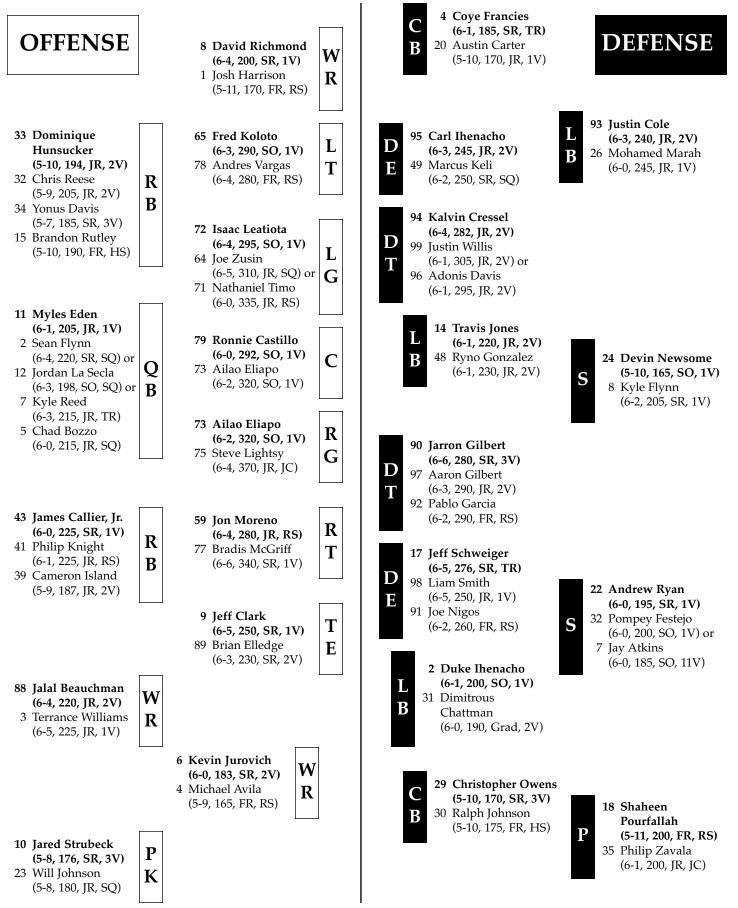
Michael Avila	AH will ah
Jalal Beauchman	
Chad Bozzo	
Eric Bucholz	
James Callier	
Ronnie Castillo	
Yonus Davis	
Ailao EliapoEY	
Garrett Faulconer	FALL-con-err
Pompey Festejo	FEH-stay-on
Coye Francies	FKAN-cease
Jarron Gilbert	JAH-ron Gilbert
Carl & Duke Ihenacho	
Kevin Jurovich	
Fred Koloto	
John Konye	KAHN-nee
Isaac LeatiotaI	
Ina LiainaE	
Colin Maher	
Mohamed Marah	
Bradis McGriff	
A.J. Moosa	
Joe Nigos	KNEE-goes
Khalil Paden	
Shaheen Pourfallah	POUT-fah-lah
Tracy Pugh	PEW
Jeff Schweiger	SCHWHY-gurr
Joe Salave'a	Sa-ah-lah-VAY-uh
Liam Smith	LEE-um
Braden Storaasli	STORES-lee
Jared Strubeck	STREW-beck
Nathaniel Timo	
Tiuke Tuipulotu	TWO-kay
ТО	O-ee-pooh-low-too
Dick Tomey	
Joe Zusin	
,	ont

Returning

Returning	Christopher Owens, CB	Joe Nigos, DE
Letterwinners (45)	Justin Paysinger, C	Khalil Paden, WR
Jay Atkins, S	Patrick Perry, RB	Shaheen Pourfallah, PK
Jalal Beauchman, WR	Chris Reese, RB	Andrew Reyes, WR
James Callier, Jr., RB	David Richmond, WR	Rodrick Smally, LB
Austin Carter, CB	Andrew Ryan, S	Nathaniel Timo, OG
Ronnie Castillo, C	John Smith, LB	Andres Vargas, OT
Dimitrous Chattman,	Liam Smith, DE	Antonio Walker, CB
LB	Braden Storaasli, LB	
Jeff Clark, TE	Jared Strubeck, PK	Newcomers (24)
Justin Cole, LB/DE	Terrance Williams, WR	Marquis Avery, WR
Kalvin Cressel, DT	Justin Willis, DT	Keenan Brown, DE
Adonis Davis, DT		Tanner Burns, S
Yonus Davis, RB	Squad Members (10)	Daniel Carrillo, Jr., DB
Myles Eden, QB	Chad Bozzo, QB	Coye Francies, CB
Ailao Eliapo, OG	Eric Bucholz, LB	Patrick
Brian Elledge, TE	Sean Flynn, QB	Horan-Walker, WR
Pompey Festejo, S	Julian Harris, TE	Ralph Johnson, CB
Kyle Flynn, S	Will Johnson, PK	Ina Liaina, FB/LB
Aaron Gilbert, DT	Jordan La Secla, QB	Steve Lightsy, OG
Jarron Gilbert, DT	Ryan McHale, DE	Kyler O'Neal, LB
Ryno Gonzalez, LB	Robbie Reed, C	Wade O'Neill, LB
Jerrayl Hamilton, CB	Norman Romero, DL	Ryan Otten, TE
Dominique	Joe Zusin, OT	Tracy Pugh, DE
Hunsucker, RB		Kyle Reed, QB
Carl Ihenacho, DE	Returning Redshirts	Billy Ring, S
Duke Ihenacho, LB	(18)	Raymond Rodriguez,
Cameron Island, RB	Amar Albassam, OG	DE/TE
Travis Jones, LB	Michael Avila, WR	Brandon Rutley, RB
Kevin Jurovich, WR	Garrett Faulconer, OG	Louis Schuman, S
Fred Koloto, OT	Pablo Garcia, DT	Jeff Schweiger, DE
John Konye, OT	Alex Germany, CB	Peyton Thompson, CB
Isaac Leatiota, OG	Josh Harrison, WR	Tiuke Tuipulotu, S
Colin Maher, S	Marcus Keli, DE	Chris Ward, WR
Mohamed Marah, LB	Philip Knight, RB	Matt Wigley, LS
Bradis McGriff, OT	A.J. Moosa, LB	Philip Zavala, P
Devin Newsome, S	Jon Moreno, OT	Ben Zorn, OG
L		

Opening Fall Depth Chart







Season Outlook

an Jose State University seeks its second winning season in three years and an unprecedented third straight .500 or better record in Western Athletic Conference action with **Dick Tomey's** most balanced accumulation of talent since he took the Spartan reins in December 2004.

With 43 returning letter winners including 13 with starting experience from 2007, the Spartans have a core group that has realized success. In the last two seasons, 32 freshmen contributed to 14 victories, the most by any two San Jose State teams in the last 16 years. Many of those freshmen from the Spartans' 2006 New Mexico Bowl winning season are upperclassmen in 2008. Still, it's a team with just 19 seniors.

"This is a much more experienced team than we've had and there is much more experience throughout the team. We have more guys who have played. It will be much harder team for a true freshman to play on, because we have a lot more quality depth," says Tomey as he embarks on his fourth season with the Spartans. "I think we also have better incoming freshmen than we've had. It will be interesting to see how that plays out to see if some of the more capable incoming freshmen can fight their way into the lineup."

OFFENSE

The youth movement in the 2007 offensive line carries over into this season with returning starters Ronnie Castillo (6-0, 292, JR, 2V), Isaac Leatiota (6-4, 295, SO, 1V) and Fred Koloto (6-3, 290, SO, 1V). None of the three started at their respective positions for the Spartans prior to 2007. Castillo anchors the line at center;. Leatiota, left guard; and Koloto, left tackle. Ailao Eliapo (6-2, 320, SO, 1V), who moved from defense to offense for the second half of last season, is number one at right guard and can fill in at center. Jon Moreno (6-4, 280, JR, RS), a left tackle at the start of 2007, is at right tackle with Bradis McGriff (6-6, 355, SR, 1V), the only senior in the group. McGriff has seven starts in his two seasons as a Spartan. Steve Lightsy (6-4, 350, JR, JC), Andres Vargas (6-4, 280, FR, RS) and Nathaniel Timo (6-1, 335, JR, RS) can figure into the mix, too.

These linemen are charged with making the offense potent and effective for a new number-one quarterback with

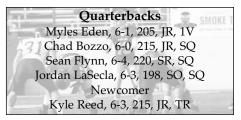


"This is a much more experienced team than we've had and there is much more experience throughout the team." -- San Jose State head coach Dick Tomey about the 2008 Spartans.

Offensive Line

Ronnie Castillo (C/G), 6-0, 292, JR, 2V Isaac Leatiota (G), 6-4, 295, SO, 1V Fred Koloto (T), 6-3, 290, SO, 1V Bradis McGriff (T), 6-6, 340, SR, 2V Justin Paysinger (C), 6-1, 298, Grad, 2V Ailao Eliapo (G), 6-2, 320, SO, 1V John Konye (T), 6-4, 270, SO, 1V Joe Zusin (G/T), 6-5, 310, JR, SQ Robbie Reed (C), 6-3, 290, SO, SQ Jon Moreno (T), 6-4, 280, JR, RS Nathaniel Timo (G), 6-0, 335, JR, RS Amar Albassam (G), 6-2, 315, FR, RS Andres Vargas (T), 6-4, 280, FR, RS Newcomers Steve Lightsy (G), 6-4, 350, JR, JC Ben Zorn (G), 6-3, 270, FR, HS

the graduation of school-record setter Adam Tafralis. Myles Eden (6-1, 205, JR, 1V), the number-two signal caller the last two seasons, tops the depth chart after a solid spring. Sean Flynn (6-4, 220, SR, SQ), Jordan La Secla (6-3, 198, SO, SQ) and Kyle Reed (6-3, 215, JR, TR) plan to re-state their case when fall camp commences. Flynn was in line for the number-one job in 2006 before injuries sidelined his efforts. Reed was the numbertwo quarterback at the University of California as recently as 2007. Tomey also hopes Chad Bozzo (6-0, 215, JR, SQ), who played in three 2005 games, can join the competition.



"Myles Eden is considerably ahead at this point. We're looking to see who will be the ones most competitive with him," says Tomey. "After the first week (of preseason practice), we have to have it down where we're working with 2.5 guys. Our first scrimmage will be all about who gets the next reps. To me, unless something very unforeseen happens, Myles will be our starter (in the opener)."

The quarterbacks will benefit from proven pass catchers. San Jose State returns three players who each caught at least 30 passes in 2007. Second-team All-WAC

selection **Kevin Jurovich** (6-0, 183, SR, 2V) made the move from safety to wide receiver a success setting a single-season school record with 85 receptions for 1,183 yards and nine touchdowns. **David Richmond** (6-4, 200, SR, 1V) hauled in 55 passes for 852 yards and three scores in his first season at the major college level. **Jalal Beauchman** (6-4, 220, JR, 2V) had 36 receptions, a 400 percent increase over

Wide Receivers
Kevin Jurovich, 6-0, 183, SR, 2V
Jalal Beauchman, 6-4, 220, JR, 2V
David Richmond, 6-4, 200, SR, 1V
Terrence Williams, 6-5, 225, JR, 1V
Michael Avila, 5-9, 165, FR, RS
Josh Harrison, 5-11, 170, FR, RS
Khalil Paden, 6-1, 165, FR, RS
Andrew Reyes, 6-1, 180, FR, RS
Newcomers
Marquis Avery, 6-4, 195, JR, JC
Patrick Horan-Walker, 6-1, 215, JR, JC
Chris Ward, 5-11, 175, JR, JC

2006."I expect our receiver corps will be the best receiver corps we've had. With Kevin Jurovich, David Richmond, Jalal Beauchman and the others, we have a very deep and good group," assesses the Spartans' coach who has had two straight seasons of a pair of receivers gaining 800



David Richmond (left) and Kevin Jurovich (right) combined for 140 receptions, 2,035 receiving yards and 12 touchdowns in 2007.

or more yards each. "Having **Jeff Clark** back at tight end is a real plus for us. Jeff has been one of our most consistent players for two years. Unfortunately, he was hurt and lost for the season last year."

Returnee **Terrance Williams** (6-5, 225, JR, 1V) and redshirt freshmen **Josh Harrison** (5-11, 170, FR, RS) and **Michael Avila** (5-9, 165, FR, RS) figure prominently in the receiver rotation.

Tight Ends	a Ci
Jeff Clark, 6-5, 250, SR, 1V	V
Brian Elledge, 6-3, 230, SR,	2V
Julian Harris, 6-2, 250, JR, 9	5Q
Newcomers	- C.
Ryan Otten, 6-5, 215, FR, H	IS

Clark (6-5, 250, SR, 1V) and **Brian Elledge** (6-3, 230, SR, 2V), the starters at tight end in 2006 and 2007, respectively, top the Spartans here. Clark missed most of 2007 due to injury and Elledge, a converted linebacker, admirably filled the void coming up with 16 receptions including a touchdown grab.

Running Backs

Yonus Davis, 5-7, 185, SR, 3V Patrick Perry, 5-10, 205, SR, 2V Cameron Island, 5-9, 187, JR, 2V Dominique Hunsucker, 5-10, 194, JR, 2V James Callier, Jr., 6-0, 225, SR, 1V Chris Reese, 5-9, 205, JR, 2V Philip Knight, 6-1, 225, JR, RS Newcomers Darryll Crummie, 5-8, 167, JR, JC Ina Liaina, 6-1, 225, FR, HS Brandon Rutley, 5-10, 190, FR, HS

Perhaps the most interesting competition when fall camp commences will be at the running back spots. **Dominique Hunsucker** (5-10, 194, JR, 2V), one of the Spartans' most versatile players, and **James Callier, Jr.** (6-0, 225, SR, 1V) top the opening fall depth chart. **Chris Reese** (5-9, 205, JR, 2V) spent his redshirt year adapting to a running back role after two seasons as a reserve linebacker. **Cameron Island** (5-9, 187, JR, 2V) hopes 2008 is his breakthrough season.

Philip Knight (6-1, 225, JR, RS) made a positive impression in the spring. Brandon Rutley (5-10, 195, FR, HS) is a promising threat. Yonus Davis (5-7, 185, SR, 3V), who rushed for 1,007 yards in 2006, but only had three carries in 2007, and Patrick Perry (5-10, 205, SR, 2V) both hope to flash their form of two years ago. Our running back position with the return of Yonus Davis, gives us a very experienced player. We have some players who have competed very well for us, but have not been a dominant running back," states Tomey who prefers using a corps of backs to last an entire season. "We're going to have several running backs that we think we can win with including Brandon Rutley, who I think will open some eyes."

DEFENSE

Among WAC teams, San Jose State has more starting experience in its defensive line than any of the others and hopes this group sets the standard for the rest of the defense. Three moves, potentially, can produce one of the best Spartan units in years. Jarron Gilbert (6-6, 280, SR, 3V), a 2007 second-team All-WAC pick, transitioned from end to tackle midway through last season. No conference player has more than Gilbert's 20.0 career tackles for loss heading into 2008. Justin Cole (6-3, 240, JR, 2V), a starting defensive end his first two seasons, is an outside linebacker still capable of playing at end in the Spartans' scheme. Jeff Schweiger (6-5, 276, SR, TR), a University of Southern California transfer, is in line to take Gilbert's spot at end.

Defensive Ends Justin Cole, 6-3, 240, JR, 2V Carl Ihenacho, 6-3, 245, JR, 2V Liam Smith, 6-5, 250, JR, 1V Ryan McHale, 6-1, 220, SR, SQ Marcus Keli, 6-2, 250, SR, SQ Joe Nigos, 6-2, 260, FR, RS Newcomers Jeff Schweiger, 6-5, 276, SR, TR Keenan Brown, 6-3, 230, FR, HS Tracy Pugh, 6-4, 235, FR, HS Raymond Rodriguez, 6-1, 245, FR, HS **Defensive Tackles** Jarron Gilbert, 6-6, 280, SR, 3V Adonis Davis, 6-1, 295, JR, 2V Kalvin Cressel, 6-4, 282, JR, 2V Justin Willis, 6-1, 305, JR, 2V Aaron Gilbert, 6-3, 290, JR, 2V Norman Romero, 6-1, 265, SO, SQ Pablo Garcia, 6-2, 290, FR, RS

Carl Ihenacho (6-3, 245, JR, 2V), the 2007 team leader with 5.0 sacks, **Kalvin Cressel** (6-4, 282, JR, 2V), **Justin Willis** (6-1, 305, JR, 2V) and **Adonis Davis** (6-1, 295, JR, 2V) are part of the 2006 freshman





class that earned starting calls and turned them into San Jose State wins the last two seasons.

"The defensive front is the best defensive front that we've had. We've been able to move Jarron Gilbert to tackle. (Ends) Jeff Schweiger and Carl Ihenacho and a number of candidates at the other tackle position give us a real opportunity to have our best defensive front. We have some depth with Marcus Keli, Kalvin Cressel and Adonis Davis, Justin Willis and Aaron Gilbert. We have some guys who are very capable," according to Tomey.



#90 Jarron Gilbert (left) and #93 Justin Cole (right) begin the 2008 season at defensive tackle and linebacker, respectively.

"Moving Justin Cole to linebacker gives us a lot of experience, a lot of quickness and a lot of leadership. He can jump down and play in the defensive front on passing downs."

Arguably, the biggest change on defense takes place at the linebacker positions. Cole occupies one outside spot. **Travis Jones** (6-1, 220, JR, 2V), the Spartans' top special teams defender the last two seasons, takes over inside for

Linebackers

Justin Cole, 6-3, 240, JR, 2V Ryno Gonzalez, 6-1, 230, JR, 2V Travis Jones, 6-1, 220, JR, 2V Duke Ihenacho, 6-1, 200, SO, 1V Dimitrous Chattman, 6-0, 190, SR, 2V Braden Storaasli, 6-0, 213, SO, 1V Mohamed Marah, 6-0, 245, JR, 1V John Smith, 6-0, 232, JR, 1V Eric Bucholz, 6-1, 225, SO, SQ A.J. Moosa, 6-0, 190, FR, RS Rodrick Smally, 5-9, 205, FR, RS Newcomers Wade O'Neill 6-1, 225, FR, HS Kyler O'Neal 6-0, 213, FR, HS



Season Outlook

Matt Castelo, a two-time All-WAC choice. **Duke Ihenacho (6-1, 200, SO, 1V)**, Carl's younger brother and a safety in his first season with the Spartans, is opposite Cole as an outside linebacker. **Mohamed Marah** (6-0, 245, JR, 1V), originally recruited as a linebacker is back at here again after stints at defensive end and running back. **Dimitrous Chattman** (6-0, 190, Grad, 2V) is another productive player when he has seen game action.

"Travis Jones, in the spring, was a tremendous leader for our defense and our linebacker position. We can't discount Mo Marah. He's made tremendous progress so far. And, we're hoping to get Ryno Gonzalez back," says the San Jose State head coach whose team is only one of three schools to rank in the top-20 nationally in turnover margin each of the last two seasons.

The previous cornerback tandem of **Christopher Owens** (5-10, 170, SR, 3V) and Dwight Lowery contributed greatly to the takeaway total intercepting 23 passes in 25 games and earned numerous post-season honors. Lowery completed his career as the Spartans' first two-time, first-team All-America football. Owens, a 2007 second-team All-WAC choice with 12 career interceptions, gets a new running mate in **Coye Francies** (6-1, 185, SR, TR), a transfer from Oregon State.

Cornerbacks

Christopher Owens, 5-10, 170, SR, 3V Austin Carter, 5-10, 170, JR, 1V Devin Newsome, 5-10, 165, SO, 1V Jerrayl Hamilton, 5-11, 195, SO, 1V Alex Germany, 5-9, 160, FR, RS Antonio Walker, 5-8, 175, FR, RS Newcomers Cove Francies, 6-1, 185, SR, TR Daniel Carrillo, Jr., 6-1, 180, FR, HS Ralph Johnson, 5-10, 175, FR, HS Peyton Thompson, 5-11, 170, FR, HS **Safeties** Andrew Ryan, 6-0, 195, SR, 1V Devin Newsome, 5-10, 165, SO, 1V Pompey Festejo, 6-0, 200, SO, 1V Jay Atkins, 6-0, 185, SO, 1V Kyle Flynn, 6-2, 205, SR, 1V Colin Maher, 6-1, 192, JR, 1V Newcomers Tanner Burns, 6-1, 185, FR, HS Billy Ring, 5-8, 185, JR, JC Louis Schuman, 6-0, 200, FR, HS Tiuke Tuipulotu, 5-10, 185, FR, HS

Devin Newsome (5-10, 165, SO, 1V), the team's top reserve cornerback last year, heads into 2008 at a safety position. In the pass-oriented WAC, **Austin Carter** (5-10, 170, JR, 1V) should see considerable playing time, too, like he did in 2007. **Andrew Ryan** (6-0, 195, SR, 1V), fifth on last year's team in tackles with 51, tops the opening fall depth chart at the other safety position.

"Our corner position has been really good the last two years and I think it will be as good or better this year. Coye and Chris are really outstanding players. Austin Carter has done some good things. Devin Newsome is our starting free safety. If a corner gets hurt, Devin's probably our next corner. Our top three corners are in the game to start with Devin being at free safety," Tomey states.

SPECIAL TEAMS

Jared Strubeck (5-8, 176, SR, 3V) returns as the number-one placekicker with Will Johnson (5-8, 180, JR, SQ) pushing at his heels. In 2007, Strubeck was perfect with his extra-point tries (22of-22), made eight of his last 10 field goals and remained the nation's most creative onside kick specialists. Community college transfers Matt Wigley (6-1, 230, JR, JC), a long snapper and punter Philip Zavala (6-1, 200, JR, JC) figure prominently in special teams play. Shaheen Pourfallah (5-11, 200, FR, RS) opens the fall in a battle with Zavala for the punting duties. Strubeck also did some punting in 2008 spring practice as the Spartans seek a replacement for 2006 first-team All-WAC punter Waylon Prather. Brian Elledge, originally recruited for his snapping skills four years ago, is competing with Wigley for the snapping responsibilities.





Cornerback Christopher Owens (left) and kicker Jared Strubeck (right) have earned secondteam All-WAC honors at San Jose State.

"Jared Strubeck rebounded from a really tough stretch where he couldn't make one (field goal). We've all had those stretches. The great news is he worked through it. He's a lot more confident for having done that," says the San Jose State head coach.

Specialists Jared Strubeck (PK), 5-8, 176, SR, 3V Will Johnson (PK), 5-8, 180, JR, SQ Shaheen Pourfallah (P), 5-11, 200, FR, RS Newcomers Matt Wigley (LS), 6-2, 230, JR, JC Philip Zavala (P), 6-1, 200, JR, JC

THE 2008 SEASON

Unlike a year ago when the Spartans played their first four games on the road and were the last team in the Football Bowl Subdivision to play a home game, San Jose State has back-to-back road contests only once in 2008. Tomey has infused a winning culture into the team, particularly at home in Spartan Stadium where the Spartans have won 12 of their last 14.

Two years ago, the Spartans had road breakthroughs in WAC action at New Mexico State and Idaho. San Jose State also seeks road success at Nevada and Hawaii, two places where the Spartans last won in 2000, for the possibility of an unprecedented third consecutive .500 or better record in WAC play.

"The schedule has more home and away balance. We get to start out at home and we play in the Bay Area seven times," reflects the Spartans' coach on having six home games and one 20 miles away at Stanford. "It's a good schedule. It's fair and it's tough as opposed to last year's. This year's schedule gives us a chance. It's not easy. It's very difficult. It will be hard to win any week, but we're going into it thinking we can."

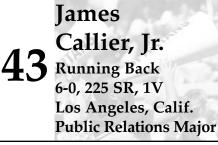
Did You Know?

San Jose State, Air Force and Wake Forest are the only FBS schools to finish in the top-20 in turnover margin in 2006 and 2007. The Spartans were seventh in 2007 and 13th in 2006. Southern California (2000-05) is the last team to finish in th top-20 in turnover margin more than two seasons in a row.









Game-by-Game in 2007							
Rushing Receiving							
Opponent	No.	Yds.	No. Y	ds.			
Stanford	-	-	-	-			
Utah State	-	-	3	26			
Fresno State	-	-	-	-			
Game-b	y-Ga	me in	2006				
	Rus	shing	Receiv	ing			
Opponent	No.	Yds.	No. Y	ds.			
Stanford	-	-	-	-			
Cal Poly	-	-	-	-			
San Diego State	-	-	-	-			
Utah State	-	-	-	-			
Nevada	-	-	-	-			
Louisiana Tech	2	10	1	5			
New Mexico Sta	ite -	-	-	-			
Boise State	-	-	-	-			
Hawaii	-	-	-	-			
Idaho	-	-	-	-			
New Mexico	1	1	-	-			

ames tops the opening fall depth chart at one of the running back positions...Callier, Jr., played in three games last season and had his most productive contest for San Jose State in the Utah State win (9/22)...Caught three passes for 26 yards including a 2-yard touchdown reception to open the game's scoring ... Also saw action in the Stanford and Fresno State games in 2007...Played in 11 games in 2006, rushing three


times for 11 yards and catching one pass for five yards and one touchdown...His touchdown reception came in the Louisiana Tech victory...At New Mexico State, he caught a pass for the Spartans' only two-point conversion on the season...His scoring play and his brother's 8-yard touchdown reception in the New Mexico State win marked the first time since 1979 that a pair of brothers scored points in the same game for San Jose State.

allier Jr., did not see any game action in 2005...A redshirt in 2004 who worked out at linebacker and running back with the Spartans... Callier Jr. was a football (Coach Joe Biagioni) and track and field letterwinner at Warren High in Downey, Calif...Active in San Jose State campus activities, he has served on the Campus Village Council...His brother, James T. Callier, was a running back from 2004 through 2007 and started during his sophomore through senior seasons...James T. graduated in May 2008 majoring in sociology with an emphasis in criminology...Callier, Jr., expects to complete his bachelor's degree requirements in December 2008...The Los Angeles native was born on July 22, 1986.

Did You Know?

Before the Calliers, the last set of brothers to score points in a San Jose State football game was Jewerl and Ken Thomas in 1979. And, they did it twice that season.
September 8, 1979 – Jewerl scores on a 7-yard pass reception and 31-yard run while Ken returns an interception 89 yards in a then-NCAA record-setting game for highest scoring tie, 48-48, against Utah State.

• October 27, 1979 – Jewerl scores on a 4-yard run and Ken on a 27-yard interception return in a 53-42 win over Cal State Long Beach.



CALLIER'S MAJOR COLLEGE STATISTICS									
RUSHING									
YEAR	G	NO.	YDS.	AVG.	TD				
2004Redshirt									
2005FR	0	0	0	0.0	0				
2006SO	11	3	11	3.7	0				
2007JR	<u>3</u>	<u>0</u>	<u>0</u>	<u>0.0</u>	<u>0</u>				
CAREER	14	3	11	3.7	0				
RECEIVING									
YEAR	G	NO.	YDS.	AVG.	TD				
2004Reds	shirt								
2005FR	0	0	0	0.0	0				
2006SO	11	1	5	5.0	1				
2007JR	<u>3</u>	<u>3</u>	<u>26</u>	<u>8.7</u>	<u>1</u>				
CAREER	14	4	31	7.7	2				
		S	CORINO	G					
YEAR	G	TD	2XP	PTS.					
2006SO	11	1	1	8					
2007JR	<u>3</u>	<u>1</u>	<u>0</u> 1	<u>6</u>					
CAREER	14	2	1	14					



31 Dimitrous Chattman Linebacker 6-0, 190, Grad, 2V San Diego, Calif. Kinesiology Major



Game-by-Game in 2007 Tackles Opponent Solo Assist Arizona State 0 Kansas State Stanford 0 UC Davis 3 Idaho 1 Hawai'i 0 Fresno State New Mexico State 0 Louisiana Tech Nevada Game-by-Game in 2006 Tackles Assist Opponent Solo Washington Stanford 1 Cal Poly San Diego State 0 Utah State 0 Nevada Fresno State New Mexico Game-by-Game in 2005 Tackles Opponent Solo Assist Illinois San Diego State Nevada Hawai'i New Mexico State

imitrous enters the 2008 season as a linebacker candidate and a key special teams member...Can play at linebacker or safety in the Spartans' defensive scheme...Had his most productive season at the major college level in 2007...Was credited with 13 tackles, 3.0 tackles for loss and a quarterback sack...Had his best game for San Jose State in the Idaho win (10/6) with four tackles (3 solo, 1 assist) that included 2.0 tackles for loss and a quarterback sack...Also had a tackle for loss against Stanford (9/15)...Had a season high 5 tackles (2 solo, 3 assisted) in the UC Davis victory (9/29)...In 2006, Chattman appeared in eight games and recorded six special teams stops...Saw action in five games as a redshirt

freshman in 2005...Was not credited with any tackles...Chattman was a 2004 redshirt.

hattman prepped at San Diego's Mission Bay High (Coach Dennis Pugh)...A two-time all-league selection...A dual-purpose performer at Mission Bay, he recorded seven interceptions defensively and caught four touchdown passes on offense...A member of Mission Bay's student government and African American Student Union...Earned his bachelor's degree in May 2008 majoring in communication studies and is in his first semester as a graduate student in the kinesiology program with an emphasis in sports management...The San Diego native was born on December 20, 1986.



CHATTMAN'S CAREER DEFENSIVE STATISTICS									
YEAR	G	UT	AT	TOTAL	TFL/YDS.	SK			
2004Reds	2004Redshirt								
2005FR	5	0	0	0	0.0/0	0			
2006SO	8	2	4	6	0.0/0	0			
2007JR	<u>10</u>	<u>9</u>	<u>4</u>	<u>13</u>	<u>3.0/9</u>	<u>1</u>			
CAREER	23	11	8	19	3.0/9	1			



Jeff Clark Tight End 6-5, 250, SR, 1V Torrance, Calif. Sociology Major



Game-by-Game in 2007 Receiving							
Opponent	No.	Yds.					
Arizona State	-	-					
Stanford	4	31					
Utah State	2	21					
Idaho	2	18					

Game-by-Game in 2006									
Receiving									
Opponent	No.	Yds.							
Washington	-	-							
Stanford	1	5							
Cal Poly	1	-3							
San Diego State	1	21							
Utah State	-	-							
Nevada	3	18							
Louisiana Tech	-	-							
New Mexico State	1	14							
Boise State	-	-							
Hawai'i	1	30							
Idaho	-	-							
Fresno State	-	-							
New Mexico	-	-							


eff, the starting tight end in 2006, returns after missing most of the 2007 season...Injury limited him to four games...Started the Stanford (9/15) and Idaho (10/6) games...Had his San Jose State high of four receptions for 31 yards at Stanford...Caught two passes in the Utah State (9/22) and Idaho wins...Snared his first major college touchdown pass, a 13-yard play in the Idaho victory...In 2006, Clark played in all 13 games and started seven times... Finished with eight receptions for 85

yards...Averaged 10.6 yards per reception... Scored his first San Jose State touchdown by recovering a blocked punt with a 2-yard return into the end zone in the New Mexico State triumph (11/4).

lark joined San Jose State after earning All-American honors from JC Grid Wire at Los Angeles Harbor College (Coach Andrew Alvillar)...Caught 45 passes for 561 yards and one touchdown...Teamed with current Spartans quarterback Sean Flynn for one year at L.A. Harbor...Clark prepped at South Torrance High (Torrance, Calif.) where he lettered in football (Coach Brett Peabody) and basketball...As a senior, was a first-team all-league tight end...Enjoys listening to Garth Brooks and Dashboard Confessional...The Mission Hills, Calif., native was born on July 24, 1986.

Did You Know?

In 2007, San Jose State and LSU were the national leaders for fewest fumbles lost. Each team lost just three fumbles. The Spartans ran 835 offensive plays a year ago and did not lose a fumble until the sixth game of the season.



CLARK'S MAJOR COLLEGE STATISTICS RECEIVING								
PUNT RETURNS								

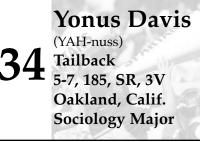
repped at Skyline High (Oakland, Calif.) and lettered in

football (Coach John Beam), baseball and track...The San

Francisco Chronicle 2002 Alameda County Player of the Year

pose yards and scoring a touchdown in a 29-0 win.






Game-by-Game in 2007							
	Rus	shing	Recei	Receiving			
Opponent	No.	Yds.	No.	Yds.			
Arizona State	1	1	-	-			
Idaho	2	0	-	-			
Game-b			2006				
	Rus	shing	Recei	ving			
Opponent	No.	Yds.	No.	Yds.			
Washington	9	33	1	4			
Stanford	23	184	1	2			
Cal Poly	16	81	-	-			
San Diego State	7	27	1	21			
Utah State	12	60	1	33			
Nevada	11	100	-	-			
Louisiana Tech	13	199	-	-			
New Mexico St.	25	177	1	7			
Boise State	11	51	1	10			
Hawaii	14	29	1	9			
Idaho	9	6	-	-			
Fresno State	5	37	-	-			
New Mexico	8	23	-	-			
Game-b	v-Ga	me in	2005				
		shing	Recei	ving			
Opponent	No.	Yds.		Yds.			
E. Washington	13	98	_	_			
Illinois	4	2	2	12			
San Diego State	8	19	1	9			
Nevada	2	17					
Utah State	4	16	-	-			
Hawai'i	11	66	1	25			
Louisiana Tech	14	86	1	5			
Fresno State	16	136	-	U			
New Mexico St.	16	150	2	6			
Idaho	7	52	1	-4			
	Game-by-Game in 2004						
Rushin			Receiving	p-			
Opponent		Yds.		5 Yds.			
SMU	3	-4	-	-			
Rice	-	-	-	-			
	v-Ga	me in	2003				
Game-by-Game in 2003 Rushing Receiving							
Opponent		Yds.	No.				
Grambling State		69	6	69			
Florida	7	17	2	6			
Stanford	7	-3	-	-			
Nevada	1	-5					
	1	1	-	_			
	0	27	4	22			
Rice	9 1	37	4	22			
	9 1	37 -2	4	22			



2006 second-team All-WAC 2005 second-team All-WAC

onus returns for his senior campaign a second time after being granted a hardship exemption ... Played only in the 2007 games at Arizona State (9/1) and against Idaho (10/6)...Injured on his first carry at Arizona State...Two rushes against Idaho...Two-time All-WAC honoree...First San Jose State back to average more than 6.0 yards per carry in successive seasons...First Spartan since 2000 to rush for 1,000 yards, finishing 2006 with 1,007 yards on 163 carries and a 6.2 yards per carry average...Six career 100-yard rushing games, including Stanford, Nevada, Louisiana Tech and New Mexico State in 2006...Career-best 199-yard effort against Louisiana Tech, including a 90-yard scoring run – the third longest in school history...Seven receptions for 86 yards, including a 33yard touchdown.

Seventh best among the top-100 Division I-A rushers in 2005 with his 6.7 yards per carry average... 89th nationally with 638 yards on 95 carries...Averaged 7.4 yards per carry over the final five games of the season...Second career 100-yard game was a 16-carry, 136-yard effort at Fresno State...First runner to break 100-yard mark against Bulldogs in 2005...Named WAC Offensive Player of the Week after rushing for a then single-game best of 150 yards and one touchdown against New Mexico State...In 2004, Davis appeared in two games in his redshirt season...Made an immediate impression in the 2003 opener against Grambling State, compiling 138 all-pur-



YONUS DAVIS' MAJOR COLLEGE STATISTICS

RUSHING									
YEAR	G	NO.	YDS.	AVG.	TD				
2003FR	6	41	119	2.9	2				
2004Redshirt	2	3	-4	-1.3	0				
2005SO	10	95	638	6.7	4				
2006JR	13	163	1,007	6.2	6				
2007	<u>2</u>	<u>3</u>	<u>1</u>	<u>0.3</u>	<u>0</u>				
CAREER	33	305	1,761	5.8	12				
RECEIVING									
YEAR		NO.	YDS.	AVG.	TD				
2003FR		12	97	8.1	0				
2005SO		7	48	6.9	0				
2006JR		<u>Z</u>	<u>86</u>	<u>12.3</u>	<u>1</u>				
CAREER		26	231	8.9	1				
KICKOFF RETURNS									
YEAR		NO.	YDS.	AVG.	TD				
2005SO		3	59	19.7	0				
2006JR		<u>5</u>	<u>69</u>	<u>13.8</u>	<u>0</u>				
CAREER		8	128	16.0	0				



Yds.

7

5

6

23

6

16

21

7

14

6

0

0

4

4

2

Assists

Assists



Opponent

Stanford

Idaho

Hawai'i

Nevada

Opponent

Opponent

Illinois San Diego State

Nevada

Hawai'i

Utah State

Boise State

Louisiana Tech

New Mexico State

Fresno State

Louisiana Tech

E. Washington

Stanford

Fresno State

New Mexico State

Louisiana Tech

Boise State

Utah State UC Davis

Arizona State Kansas State

Game-by-Game in 2007

Receiving

Game-by-Game in 2006

Tackles

Game-by-Game in 2005

Tackles

Solo

Solo

No.

Brian Elledge 6-3, 230, SR, 2V Newhall, Calif. **Business Marketing**




2007 San Jose State Scholar-Athlete

rian is the returning starter at tight end and the number-one long snapper heading into the 2008 season...Originally a linebacker, he moved to tight end during 2007 fall camp with positive results...Was fifth on the team in pass receiving with 16...First major college touchdown came in the season-ending win against Nevada (11/24) on a 3-yard play that ignited a 17-point second-half comeback...Caught at least one pass in nine of 12 games and enters the 2008 season with a catch in seven consecutive games...Had three receptions in the Kansas State (9/8), New Mexico State (11/10)and Nevada games... In

2006, he appeared in two games and made one start at outside linebacker...Posted a career-best eight tackles in the win over Stanford...Also played in the Louisiana Tech game...In 2005, Elledge was a reserve linebacker and special teams contributor...Credited with 16 tackles and one fumble recovery...Most productive game statistically was against Boise State, posting six tackles...Recovered a fumble against Nevada, leading to a Spartan touchdown...A 2004 redshirt...Bounced between inside and outside linebacker when playing on defense.

lledge prepped at Hart High in Newhall, Calif...Lettered in football (Coach Mike Herrington) and basketball...Named 2003 C.I.F. Southern Section Co-Defensive Player of the Year for Division II schools and Foothill League Linebacker of the Year...Set single-season school records for total tackles as a junior (131) and senior (136)...Interested in a pharmaceutical sales career...Learned to long snap one-handed...The Granada Hills, Calif., native was born on August 10, 1986.



ELLEDGE'S CAREER STATISTICS								
RECEIVING								
YEAR	G	NO.	YDS.	AVG.	TD			
2006JR	12	16	105	6.6	1			
DEFENSIVE STATISTICS								
YEAR	G	UT	AT	TOTAL	TFL/YDS.	FUM		
2004Redshirt								
2005FR	10	6	10	16	1.0/1	1		
2006SO	2	2	6	8	0.0/0	0		
2007JR	<u>12</u>	<u>3</u>	<u>4</u>	<u>7</u>	0.0/0	<u>1</u>		
CAREER	24	11	20	31	1.0/1	2		



Kyle Flynn Safety 6-2, 205, SR, 1V Torrance, Calif. Health Sciences Major

8




Game-by-Game in 2007 Receiving							
Opponent	No.	Yds.					
Arizona State	1	10					
Kansas State	-	-					
Stanford	1	8					
Utah State	2	28					
UC Davis	1	16					
Idaho	-	-					
Hawai'i	1	11					
Fresno State	1	6					
Boise State	1	5					
Rushing							
Opponent	No.	Yds.					
UC Davis	1	10					
Fresno State	1	12					

yle Flynn made the move to safety from wide receiver prior to 2008 spring practice...Played in nine 2007 games and caught at least one pass in seven of the nine contests...Hauled in a season-high two receptions in the Utah State win (9/22)...Both receptions came during the team's final offensive possession in the game that led to a touch-

down and a victory...Finished 2007 tied for sixth on the team with 8 receptions...Was on the field at the same time as his older brother, quarterback Sean Flynn against Arizona State (9/1) and Kansas State (9/8)...The brother combination did not hook up on a pass completion...Came to San Jose State as a wide receiver candidate from Los Angeles Harbor College (Coach Andrew Alvillar)...The 2006 all-conference selection averaged 16.9 yards per reception during his community college career...Caught 44 passes for 682 yards and six touchdowns in just nine games as a sophomore...Fifth on the team in receiving with 20 receptions for 401 yards and three touchdowns as a freshman.

The graduate of South High School in Torrance, Calif., lettered in football (Coach Josh Waybright) and soccer...Had 64 receptions and scored 19 touchdowns in his final two varsity seasons and set a school record with 10 pass interceptions his junior season...A two-time first-team all-league pick. First played with his brother, Sean, at South High School during Kyle's freshman and sophomore seasons, at Los Angeles Harbor College in 2004 and at San Jose State in

2007...Kyle enjoys bowling and has a single-game best of 263...Likes the music of Motley Crue, Iron Maiden and Ozzy Osbourne... Flynn is interested in a real estate career... The Torrance, Calif., native was born on April 24, 1987.



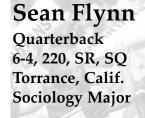
FLYNN'S CAREER STATISTICS								
RECEIVING								
YEAR	G	NO.	YDS.	AVG.	TD			
2006JR	9	8	884	10.5	0			

Did You Know?

San Jose State has two pairs of brothers on the 2008 roster.

- Safety Kyle and quarterback Sean Flynn.
- Defensive end **Carl** and linebacker **Duke Ihenacho**.







Game-by-Game in 2007 Passing Opponent Att. Comp. Int. Yds. Arizona State 0 19 6 4 0 Kansas State 5 4 31 Stanford 0 1 3 1 Boise State 3 0 5 Rushing Opponent No. Yds. Arizona State 3 -11 Kansas State 5 0 Stanford -12 Boise State 5 Game-by-Game in 2006 Passing Opponent Att. Comp. Int. Yds. Stanford 0 5 1 1 Cal Poly Rushing Opponent No. Yds. Stanford 6


ean returns for his third year with the SpartansSaw action in four games in 2007...Completed 58.8 percent of his passes...Was most accurate at Kansas State (9/8), completing 4of-5 for 31 yards in the second half...One of four signal callers used at Kansas State...Just the third time in San Jose State football history four quarterbacks are known to have played in the same game...Flynn was competing with Adam Tafralis for the starting job in 2006 before a groin

injury derailed his season...Saw limited action in two games (Stanford, Cal Poly) and completed his only pass attempt. n 2005, Flynn ranked third among California community college players in total offense, averaging 292.1 yards per game of total offense at Los Angeles Harbor (Coach Andrew Alvillar)...A second-team All-Western States Conference selection...Los Angeles Harbor averaged 426.5 yards of total offense per game under his direction...In eight games, Flynn passed for 2,006 yards and 20 touchdowns...Rushed for 331 yards and six touchdowns...A JC GridWire Academic All-American choice...Prepped at South Torrance High in Torrance, Calif...Lettered in football (Coach Brett Peabody), basketball, baseball and track and field...Flynn was a two-time all-league pick in football and basketball...The 2003 first-team All-C.I.F. basketball pick was offered a basketball scholarship by then-NCAA Division II powerhouse Cal State Bakersfield...Is interested in a sports management career...Older brother of San Jose State safety Kyle Flynn...Attempted one pass to his brother in the Arizona State game (8/31) that fell incomplete...The Torrance, Calif., native was born on April 2, 1985.

Did You Know?

Sean Flynn is the third known lefthanded quarterback to play for San Jose State.

Doug Allen (1984-85) and **Kevin Brown** (2005) are other lefthanded quarterbacks to see game action for the Spartans.



_									
FLYNN'S MAJOR COLLEGE STATISTICS									
				PASSIN	NG				
	YEAR	G	ATT.	COMP.	INT	Pct.	YDS.	TD	
	2006Redshirt	2	1	1	0	100.0	5	0	
	2007JR	4	17	10	0	58.8	56	0	
	CAREER	6	18	11	0	61.1	61	0	
RUSHING									
	YEAR	C	G NC). YD	S. A	AVG.	TD		
	2006Redshirt	2	2	1	6	6.0	0		
	2007JR	4	4 1	2 -1	8	-1.5	0		
	CAREER	(61	3 -1	2	-0.9	0		



Coye Francies Cornerback 6-1, 185, SR, TR Rancho Cordova, Calif. Behavioral Science & Sociology Major



Game-by-G	Game in 2	006					
Tackles							
Opponent	Solo	Assist					
Eastern Washington	1	0					
Boise State	4	1					
Idaho	1	0					
California	2	1					
Washington State	1	0					
Washington	2	3					
Arizona	0	2					
Southern California	2	4					
Arizona State	-	-					
UCLA	2	0					
Stanford	2	0					
Ooregon	2	0					
Hawai'i	2	1					
Missouri	2	2					

ove tops the opening fall depth chart at a cornerback position...In line to return punts and kickoffs... Transfer from Oregon State University...Francies played in all 14 games and started five times for the Beavers in the 2006 season...Seventh on the team for total tackles with 39 and was credited with 4.5 tackles for loss and 2.0 quarterback sacks...Seasonhigh six tackles (2 solo, 4

assisted) against USC...Quarterback sacks came in the Stanford and Hawai'i wins - both opponents on the 2008 San Jose State schedule...Also intercepted a pass against Stanford...Led the Beavers forcing four fumbles and was third on the squad with five pass break-ups...Oregon State's primary kickoff returner who averaged 22.4 yards per return...Sixth in the Pac-10 Conference in kickoff returns in 2006.

Trancies was a 2005 California Community College All-American for American River College who led all players with 11 interceptions...Mid-Empire Conference Defensive Most Valuable Player who averaged 36.8 yards per kickoff and 17.4 yards per punt return as a sophomore...Two-time first-team all-state selection averaged 19.7 yards per punt and 28.6 yards per kickoff return as a freshman in 2004...Graduate of Cordova High in Rancho Cordova, Calif...Lettered in football (Coach Max Miller) and track and field...The Bakersfield, Calif., native was born on November 15, 1986.

Did You Know?

Former San Jose State all-conference linebacker **Damon Keeve** was a member of the 1992 and 1996 United States Olympic judo teams.

Former San Jose State world-class track greats **Ray Norton, Tommie Smith** and **John Carlos** competed in the Olympic Games before embarking on a National Football League career.

Norton, once regarded as the World's Fastest Human, was sixth in the 100 and 200 meters at the 1960 Olympics. Smith was the gold medal winner and Carlos was the bronze medalist in the 200 at the 1968 Olympics. Norton played for the San Francisco 49ers; Smith, the Cincinnati Bengals; and Carlos, the Philadelphia Eagles.



FRANCIES' CAREER STATISTICS DEFENSIVE STATISTICS								
YEAR	G	UT	AT	TOTAL	TFL/YDS.	SK		
2006JR	14	27	12	39	4.5/25	2		
	G	FF	FR	INT	Yds.	DEF		
	14	4	1	1	17	5		
YEAR 2006JR	G 14	KICI NO. 22	KOFF RE YDS. 493	TURNS AVG. 6.6	TD 0	LG 37		







Business Marketin Major Game-by-Game in 2007 Tackles Opponent Solo Assist Arizona State 1 0 Kances State 2 1


Arizona State	1	0
Kansas State	2	1
Stanford	1	0
Utah State	6	0
UC Davis	2	0
Idaho	0	2
Hawai'i	5	2
Fresno State	0	2
Boise State	1	1
New Mexico State	2	1
Louisiana Tech	1	3
Nevada	2	4
Game-by-O	Game in	2006
-	ackles	
Opponent	Solo	Assist
Washington	2	0
Stanford	1	1
Cal Poly	-	-
San Diego State	0	1
Utah State	0	5
Nevada	2	2
Louisiana Tech	3	2
New Mexico State	1	1
Boise State	0	3
Hawai'i	2	0
Idaho	1	0
Fresno State	0	1
New Mexico	2	2
Game-by	-Game i	n 2005
Ta	ckles	
Opponent	Solo	Assists
E. Washington	2	3
Illinois	1	0
San Diego State	3	1
Nevada	2	1
Utah State	5	0
Boise State	-	-
Hawai'i	0	1
Louisiana Tech	0	1
Fresno State	-	-
New Mexico State	1	1
Idaho	-	-

2007 second-team All-WAC

arron has improved every season for San Jose State...Co-leader with Hawaii's Solomon Eliminian among Western Athletic Conference players with 20.0 career tackles for loss...Once a fixture for the Spartans at defensive end, Gilbert tops the opening fall depth chart at a tackle position... The transformation to an interior defensive line role began mid-season and paid dividends the remainder of the year...Earned 2007 secondteam All-Western Athletic Conference honors leading San Jose State linemen in total tackles with 39 (23 solo, 16 assisted)...Only Spartan defensive lineman to start in every 2007 game...Second on the team in sacks with 4.0 including 2.0 sacks in the New Mexico State victory (11/10)....Productive games a year ago also included six solo stops in the Utah State win (9/22) – the most by a Spartan defensive lineman in four seasons...Single-game

career best 7 hits (5 solo, 2 assisted) versus Hawaii (10/12)...In 2006, he started 10 games and played in all 13...Finished season with 32 tackles, including 7.5 tackles for loss...Led Spartans with 5.0 sacks...Recorded a multiple-sack game against Louisiana Tech...Notched his season high of five tackles twice: against Utah State and Louisiana Tech...Posted four tackles and recorded the team's only sack in the New Mexico Bowl victory... Gilbert started four times and played in every game in 2005...Finished season with 22 tackles and three quarterback sacks... Had five-tackle games against Eastern Washington and Utah State... A 2004 redshirt.

ilbert prepped at Chino (Calif.) High...Lettered in football (Coach John Monger), basketball and track and field...Was an All-Sierra League selection in football and basketball...Father, Daren Gilbert, was a star player for Cal State Fullerton and offensive tackle for the New Orleans Saints (1985-88)...The New Orleans, La., native was born on September 30, 1986.



GILBERT'S CAREER DEFENSIVE STATISTICS								
YEAR	G	UT	AT	TOTAL	TFL/YDS.	SK	DEF	
2004Redsł	nirt							
2005FR	11	14	8	22	5.0/24	3	2	
2006SO	13	14	18	32	7.5/31	5	6	
2007JR	<u>12</u>	<u>23</u>	<u>15</u>	<u>38</u>	<u>7.5/36</u>	<u>4</u>	<u>4</u>	
CAREER	36	51	41	95	20.0/91	12	12	



Kevin Jurovich (JUR-oh-VITCH) Wide Receiver 6-0, 183, SR, 2V San Jose, Calif. Sociology Major

6



Game-by-Game in 2007 Receiving No. Yds. TD Opponent Arizona State 9 1 0 Kansas State 10 82 0 0 Stanford 2 41 Utah State 7 93 0 UC Davis 7 135 2 Idaho 10 161 1 117 2 Hawai'i 7 Fresno State 58 0 8 Boise State 4 7 1 New Mexico State 10 233 2 Louisiana Tech 11 156 0 8 91 Nevada 1 Game-by-Game in 2006 Tackles Opponent Solo Assists Washington 0 Stanford 0 3 Cal Poly 0 2 San Diego State 0 1 Utah State Game-by-Game in 2005 Tackles Opponent Solo Assists E. Washington 2 Illinois 0 1 San Diego State Nevada Utah State 0 Boise State Hawai'i Louisiana Tech Fresno State 0 New Mexico State 0 2

Idaho

2007 second-team All-WAC

evin realized a rebirth to his college football career in 2007...A safety and holder his first two seasons before moving to wide receiver in the spring of 2007...Returning secondteam All-Western Athletic Conference wide receiver who ranked in the top-15 nationally in receptions (13th) and receiving yards (9th)...Set a single-season school record for receptions with 85...Third Spartan in school history to gain at least 1,000 receiving yards in a season with 1,183 - third most at San Jose State...One of three Spartans to catch at least one pass in every 2007 game...First San Jose State player since 2004 with 10 receptions in a game and notched four double-digit efforts in 2007 including a season-best 11 for 156 yards

at Louisiana Tech (11/17) ... Also had 10 receptions at Kansas State (9/7), Idaho (10/12) and New Mexico State (11/10)...Five games with at least 100 receiving yards...233 yards in the New Mexico State victory was tops in the WAC and tied for eighth best by a Football Bowl Subdivision player...First Spartan since 2001 with a 200-plus yard receiving game... His 480 receiving yards during the three-week span from November 10-to-24 was the best among FBS players...Team scoring leader with nine touchdowns (54 points)...scored a touchdown in six of the team's 12 games and in four of the five wins...Three two-touchdown receiving games – the UC Davis (9/29) and New Mexico State triumphs and against Hawaii (10/12)...Teamed with David Richmond giving San Jose State two receivers with at least 800 receiving yards for the second year in a row.

1

0

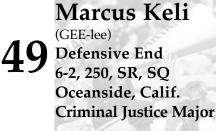
Played in five 2006 games and started at safety in the Stanford victory (9/9)...In on seven tackles for the season... Holder for kick-scoring tries...In 2005, played in every game... Started as a safety in the Louisiana Tech contest...Was credited with 14 tackles on the season...Had his season high of four tackles in the season-opening win against Eastern Washington (9/3).

urovich received 2003 honorable mention all-state, first-team All-Central Coast Section, and first-team all-league honors at Valley Christian High (Coach Mike Machado) in San Jose Scored 24 touchdowns as a senior...Played in the 2004 Santa Clara County All-Star Football Game...The Santa Clara, Calif., native was born on June 30, 1986.



JUROVICH'S CAREER STATISTICS								
			RI	ECEIVING	r			
YEAR		G	NO.	YDS.	AVG.	TD	LG	
2007JR		12	85	1,183	13.9	9	68TD	
			R	USHING				
YEAR		G	NO.	YDS.	AVG.	TD	LG	
2007JR		12	12	56	4.7	0	14	
		DEF	FENS	IVE STAT	ISTICS			
YEAR	G	UT	AT	TOTAL	TFL/YDS.	INT	DEF	
2005FR	11	6	8	14	0.5/1	0	1	
2006SO	<u>5</u>	<u>0</u>	<u>Z</u>	<u>Z</u>	<u>0.0/0</u>	<u>0</u>	<u>0</u>	
CAREER	16	6	15	21	0.5/1	0	1	








arcus is a defensive end hopeful who is number-two on the opening fall depth chart at a defensive end position...Did not see any game action in 2007... Joined the Spartans for 2007 spring practice...Keli played two seasons at Santa Rosa College (Coach Keith Simons)...Was named his team's Defensive Most Valuable Player...Graduate of Chaparral High School in Temecula, Calif., lettered in football, volleyball, baseball and track and field...Was an all-league selection in football...Has career interests in law enforcement and the ministry...Older brother, Chris Pino, was an offensive tackle on the Baltimore Ravens 2006 practice squad...A second cousin of NFL star linebacker Junior Seau...The Oceanside, Calif., native was born on August 11, 1985.


77 Offensive Tackle 6-6, 340, SR, 1V Vallejo, Calif. Sociology Major



B radis McGriff is competing for playing time at right tackle...Seven career starts in his two seasons with the team...Saw action in four games in 2007...Was the starter in the first two contests at Arizona State (8/31) and Kansas State (9/7)...Played as a reserve at Fresno State (10/20) and Boise State (11/3)... Played in eight games and made five starts in 2006 including the 2006 New Mexico Bowl victory...Originally enrolled at Arizona State University ...Redshirted the 2004 season as a freshman and then enrolled at San Jose State in 2005.

cGriff is a graduate of Vallejo (Calif.) High School (Coach Mike Wilson)...Named to the Tacoma News Tribune Western 100 in 2003...SuperPrep, rivals.com and PrepStar also ranked him among the West's top-100 players...Two-time all-state football choice...Played in the 2004 California/Florida High School All-Star Game...Dad, Bradis McGriff, played football at Tennessee State...The Vallejo, Calif., native was born on October 13, 1986.







41 Ryan McHale Defensive End 6-1, 220, SR, SQ Fountain Valley, Calif. History Major



Game-by-Game in 2007 Tackles								
Opponent	Solo	Assist						
Boise State	1	0						
New Mexico State	0	1						

yan returns to the Spartans as a defensive end candidate... Played two games in 2007... Had a tackle in the fourth quarter of the Boise State (11/3) and New Mexico State

(11/10) contests... Successful walk-on prospect in 2006 who went on to redshirt the season...Transfer from Long Beach State where he played club rugby...Graduate of Fountain Valley (Calif.) High School was an all-league selection in football (Coach Eric Johnson)...Interested in pursuing a career as a high school teacher...The Huntington Beach, Calif., native was born on October 6, 1985.

McHALE'S CAREER DEFENSIVE STATISTICS								
YEAR	G	UT	AT	TOTAL	TFL/YDS.	SK	DEF	
2006Redsh	irt							
2007JR	2	1	1	2	0.0/0	0	0	







In Memoriam – Bill Walsh (1931 -2007)

• Coached the San Francisco 49ers to victories in Super Bowls XVI, XIX and XXIII.


• A 1993 first-ballot inductee into the Pro Football Hall of Fame in Canton, Ohio.

• Named the 49ers' head coach in 1979. The innovator of the West Coast Offense. Compiled a 102-63-1 win-loss record in 10 seasons.

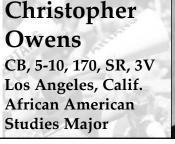
• An all-conference quarterback at the College of San Mateo who transferred to San Jose State in 1952 and played the end position on the 1952 and 1953 teams.

- Earned his bachelor's and master's degrees from San Jose State in 1955 and 1959, respectively.
- San Jose State football graduate assistant coach in 1956.
- College and professional assistant coach for 17 seasons.
- Stanford University football head coach in 1977-78 and 1992-94. Led the Cardinal to three bowl appearances.
- Inducted into the San Jose State University Sports Hall of Fame in 1980. Accorded San Jose State Sports Hall of Fame Legend status in 2005.









Int.

1

1

1

1

1

Int.

1

1

2

Int.

Game-by-Game in 2007

Opponent

Stanford

Utah State

UC Davis

Idaho

Hawai'i

Nevada

Opponent

Stanford

Cal Poly

Utah State

Nevada

Hawai'i

Fresno State

New Mexico

Opponent

Nevada

Hawai'i

Idaho

Utah State

Boise State

E. Washington Illinois

San Diego State

Louisiana Tech

New Mexico State

Fresno State

Idaho

Washington

San Diego State

Louisiana Tech

New Mexico State Boise State

Fresno State

New Mexico State

Louisiana Tech

Boise State

Arizona State

Kansas State

Tackles

6

2

5

3

2

2

0

0

Game-by-Game in 2006

Tackles

3

Solo Assists

Game-by-Game in 2005

Tackles

3

Solo Assist

Solo Assist

2

3

5

4

5

2

3

0

0

3

2

0

2

4

0

3

5

0



2007 second-team All-WAC


hristopher Owens embarks on his third season as a starting cornerback...Number-two among active FBS players for career interceptions with 12...Seventh on the San Jose State list for career interceptions and needs three in 2008 to be the new record holder...Has 26 career starts including 25 games since the start of the 2006 season...2007 second-team All-WAC selection who topped the conference with six interceptions and was 12th nationally ... Twice had interceptions in back-to-back games as a junior...Fourth on the team in tackles with 75 and had at least one tackle in every game...Single-game career high of 15 stops (8 solo, 7 assisted) with an interception against Hawai'i (10/12)...Was one-half of the top pair of cornerbacks in the category of pass interceptions in 2006...Along with firstteam All-America Dwight Lowery, combined for 13 interceptions...Had his four

interceptions in the final five games of the season... Two thefts came in the win over Fresno State (12/2).

1

1

wens finished 10th in the conference in passes defended with his five pass break-ups and four interceptions...One of three defensive backs to start in every 2006 game...In 2005, saw considerable action and started in the Nevada game...Completed the season credited with 35 tackles and tied for third on the team with two pass interceptions...His season high of 10 tackles came against Nevada in 2005...Interceptions were at Louisiana Tech and in the New Mexico State win. Played his prep football at Dorsey High in Los Angeles, Calif. (Coach Paul Knox)...As a senior, a first-team allleague choice who had five pass interceptions...Older brother, Alvin Owens, Jr., played for the San Diego Riptide team of the Arena2 Football League... Favorite novel is Kaffir Boy, written by Mark Mathabane...The Los Angeles native was born on December 1, 1986.



OWENS' CAREER DEFENSIVE STATISTICS							
YEAR	G	UT	AT	TOTAL	TFL/YDS.	INT	DEF
2005FR	11	18	17	35	0.0/0	2	4
2006SO	13	33	17	50	1.5/9	4	5
2007JR	<u>12</u>	<u>41</u>	<u>34</u>	<u>75</u>	<u>2.5/4</u>	<u>6</u>	<u>3</u>
CAREER	36	92	68	160	4.0/13	12	12










ustin Paysinger returns to the San Jose State football program in 2008 as a student assistant coach...Has the 2008 season available to him in a playing capacity, but injuries that curtailed his 2007 season may not allow him to complete his playing eligibility... Had 20 career starts for the Spartans at center...A starter for the Spartans beginning in 2005 into the 2007 season...Began 2007 as the first San Jose State player on a Rimington Trophy Watch List for the nation's best center...Played in just three games and started twice... Spearheaded a 2006 offense that upped its rushing average to 4.6 per carry – the best at San Jose State since the 2000 season...Anchored a pass protection scheme that finished in the top-20 nationally for fewest quarterback sacks (18) and produced nearly a 3-to-1 touchdown-to-interception ratio (23-to-8)...In 2005, the fulcrum of a rebuilt offensive line that jelled the second half of the season and opened holes for a ground attack that averaged 200.8 yards per game the final five contests...Pivot-point for a unit that was one of the nation's best at protecting the passer, tying for 14th in I-A football, yielding just 14 sacks in 11 games.

aysinger redshirted the 2004 season... Graduate of Beverly Hills (Calif.) High School... Lettered in football (Coach Carter Paysinger), track and field, baseball and wrestling...Named his school's 2003 Male Athlete of the Year... First-team all-league and All-C.I.F. choice in football...Shot put thrower for the track and field team...Donald Paysinger, his dad, is one-time San Jose State graduate assistant football coach ... Represented San Jose State at the 2006 NCAA Leadership Conference in Lake Buena Vista, Fla...Named the 2007-08 vicechair of the Western Athletic Conference Student-Athlete Advisory Committee...Represented San Jose State at the 2008 Western Athletic Conference Student Advisory Committee meetings in San Jose...Elected persident of the 2008-09 Western Athletic Conference Student Advisory Committee...Completed his undergraduate degree requirements majoring in child development...In his second semester of graduate school pursuing a master's degree in kinesiology...Hopes to have his master's degree in May 2009...The Los Angeles native was born on September 9, 1985.

Did You Know?

San Jose State's first bowl game was a New Year's Day contest against Utah State. The two teams met on January 1, 1947, in the second Raisin Bowl, held in Pasadena, Calif. San Jose State won the game, 20-0. All-time, the Spartans have a 5-3 record in bowl games including a win in the 2006 New Mexico Bowl.





21 Running Back 5-10, 205, SR, 2V Los Angeles, Calif. Sociology Major



Game-by-Game in 2006								
Rushing								
Opponent	No.	Yds.						
Washington	3	12						
Stanford	12	65						
Cal Poly	8	60						
San Diego State	12	60						
Utah State	9	43						
Nevada	2	6						
Louisiana Tech	14	55						
New Mexico State	6	20						
Boise State	5	14						
Hawai'i	-	-						
Idaho	15	64						
Fresno State	14	45						
Rece	eiving							
Opponent	No.	Yds.						
Washington	1	20						
Fresno State	2	-1						
Game-by-C	Game in 2	2005						
Rus	hing							
Opponent	No.	Yds.						
E. Washington	4	19						
San Diego State	10	49						
Nevada	10	16						
Utah State	0	0						
Boise State	1	1						
Hawai'i	1	1						
Louisiana Tech	15	58						
Fresno State	1	-2						
New Mexico State	14	48						
Idaho	9	49						
Rece	eiving							
Opponent	No.	Yds.						
Nevada	1	22						
Utah State	1	12						
Boise State	1	4						

atrick Perry hopes to return to form after missing the 2007 season due to injury...Was hurt two weeks prior to the start of the season...Dependable ball carrier who excels running between the hash marks...Led the Spartans with seven rushing touchdowns in 2006...Became the first San Jose State player in six years to score three or more rushing touchdowns in a game with three in the Idaho win that made the team bowl-eligible for 2006...Also scored rushing touchdowns against Stanford, San Diego State, Utah State and Louisiana Tech... Second on the team in rushing with 444 yards and a 4.5 average... Had 10 or more carries in a game five different times ... Rushed for at least 60 yards four times in 2006...His single-game personal best of 65 yards came in the Stanford victory...Was

credited with the Spartans' only blocked punt of the season in the New Mexico State victory...Result was a 2-yard touchdown run by teammate Jeff Clark for the go-ahead score...Named the WAC Special Teams Player of the Week for the punt block.

Perry was third on the team in rushing in 2005 with 239 yards and two touchdowns... Both of his rushing touchdowns came in the San Diego State game... Season-high 15 carries when he gained his season best of 58 yards at Louisiana Tech...Fifth-year player redshirted the 2004 season... Joined the Spartans after lettering in football at Banning High School (Coach Ed Lalau) in Los Angeles, Calif...Rushed for over 1,000 yards as a senior and was an all-league selection... The native of San Antonio, Texas, was born on March 29, 1986.



PERRY'S MAJOR COLLEGE STATISTICS RUSHING									
YEAR G NO. YDS. AVG. TD									
2004Redshirt									
2005FR	10	65	239	3.7	2				
2006SO	13	102	454	4.5	7				
2007JR	<u>0</u>	<u>0</u>	<u>0</u>	<u>0</u>	<u>0</u>				
CAREER	AREER 23		693	4.1	9				
RECEIVING									
YEAR		NO.	YDS.	AVG.	TD				
2005FR		3	38	12.7	0				
2006SO		<u>3</u>	<u>19</u>	<u>6.3</u>	<u>0</u>				
CAREER		6	57	9.4	0				

The Seniors



8 David Richmond Wide Receiver 6-4, 200, SR, 1V Anaheim, Calif. Health Science Major




Game-by-Game in 2007							
Recei	ving						
Opponent	No.	Yds.	TD				
Arizona State	5	32	0				
Kansas State	1	28	0				
Stanford	4	38	0				
Utah State	10	180	2				
UC Davis	5	69	1				
Idaho	4	76	0				
Hawai'i	5	49	0				
Fresno State	5	119	0				
Boise State	1	15	0				
New Mexico State	3	51	0				
Louisiana Tech	3	52	0				
Nevada	9	143	0				

avid Richmond returns for the 2008 season after making the biggest splash of any first-year wide receiver in the pass-oriented Western Athletic Conference in 2007...Caught 55 passes for 852 yards and three touchdowns...No other WAC firstyear transfer had at least 50 receptions or 650 receiving yards a year ago...Teamed with Kevin Jurovich to give

the Spartans two 800-plus yard pass catchers for the second year in a row and third time in school history...Had three 100-plus yard receiving games...Biggest game came in the Utah State victory (9/22) with season-highs of 10 receptions for 180 yards and two touchdowns including the game-winner – a 31-yard play with 0:53 left in the game...Had nine receptions for 143 yards in the Nevada victory (11/24)...119 yards on five receptions at Fresno State (10/20).

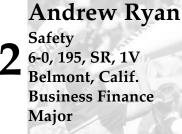
Richmond is just in his third year of organized football...A 2006 JC GridWire third-team All-American and a firstteam Region IV all-state selection for Santa Ana College (Coach Gerry Gross)...12th nationally in receptions with 54 catches for 842 yards and nine touchdowns...Touchdown total in 2006 was eighth among pass catchers in the California Community College system...Took up football when he enrolled at Santa Ana College and caught one pass in the only game he played in 2005.

Richmond is a graduate of Garden Grove (Calif.) High...Was a three-time, first-team all-league selection in basketball and the 2005 Most Valuable Player of the Garden Grove League...Led the league in scoring with a 20.9 average and was the Most Valuable Player of the 2005 Orange County All-Star Game...Interested in teaching health sciences at the high school level...The native of San Diego, Calif., was born on April 1, 1987.



RICHMOND'S CAREER STATISTICS RECEIVING								
YEAR	G	NO.	YDS.	AVG.	TD	LG		
2007JR	12	55	852	15.5	3	52		







Game-by-Game in 2007 Tackles								
Opponent	Solo	Assist						
Arizona State	1	1						
Kansas State	-	-						
Stanford	2	1						
Utah State	1	0						
UC Davis	3	2						
Idaho	2	4						
Hawai'i	3	4						
Fresno State	5	5						
Boise State	2	2						
New Mexico State	1	1						
Louisiana Tech	5	5						
Nevada	0	1						

ndrew Ryan holds down one of the top spots at safety on the opening fall depth chart...Appeared in all 12 games and started five times, all in conference play, during the 2007 sesaon...Fifth on the team in tackles with 51...Number two among returning players for tackles last season...Had at least one tackle in 11 of the Spartans' 12 games...Is the only San


Jose State player from the 2007 team to come up with two interceptions in a game...In his first FBS start, picked off two passes against nationally-ranked Hawaii (10/12) to go along with seven tackles (3 solo, 4 asissted)...Had a pair of 10-tackle games at Fresno State (10/20) and Louisiana Tech (11/17)...Joined the team for 2007 spring practice and made an immediate positive impression.

R yan is a transfer from the College of San Mateo (Coach Larry Owens)...Played on two bowl-winning teams and had a pair of interceptions in 2005 and 2006... Lettered in football (Coach Patrick Walsh) and baseball at Serra High in San Mateo, Calif...Was an honorable mention all-league and allcounty selection...Team captain his senior season...Enjoys surfing, biking and camping...Would like to work in the bio-technology field...The Palo Alto, Calif., native was born on November 27, 1985.

Did You Know?

Sports Illustrated named the 1986 San Jose State-Fresno State game as its Game of the Year. The two teams combined for 1,072 yards of total offense and eight touchdown passes.

The Spartans led, 24-0 in the second quarter, but trailed #19ranked Fresno State, 41-31, with 1:15 left in the game. San Jose State scored a touchdown with 0:42 remaining, recovered an onside kick and scored the game-winning touchdown three plays later at 0:18 for a 45-41 victory.



RYAN'S CAREER DEFENSIVE STATISTICS									
YEAR	G	UT	AT	TOTAL	TFL/YDS.	SK			
2006JR	12	25	26	51	1.0/7	1			
	G	FF	FR	INT	Yds.	DEF			
2006JR	12	1	0	2	31	3			



Jeff Schweiger 17 Defensive End 6-5, 276, SR, TR San Jose, Calif. Philosophy Major



Game-by-Game in 2006 Tackles Tackles Loss/Yds. Opponent Oregon 0/0California 0/0 Game-by-Game in 2005 Tackles Opponent Tackles Loss/Yds. Arizona 1/20/0Notre Dame Washington 0/0Washington State 0/0Stanford 0/00/0 Califronia 0/0Fresno State Game-by-Game in 2004 Tackles Tackles Loss/Yds. Opponent Virginia Tech 1/113 Colorado State 2.5/21 Arizona State 0/0 0/0 Washington 0/0Arizona Notre Dame 0/0UCLA 1/0Oklahoma 0/0

season...Credited with two tackles as a junior, 11 in his sophomore season of 2005 and 18 as a freshman...Best statistical game was in the 2004 Colorado State game when he was credited with 4.0 tackles including 2.5 for loss, one of which was a quarterback sack that resulted in a USC fumble recovery

for a touchdown...Opened his college career with a sack against Virginia Tech.

Schweiger is a graduate of San Jose's Valley Christian High (Coach Mike Machado)...Was a first-team All-American his senior season...Also named to Super Prep Elite 50, PrepStar Top-100 Dream Team, Lemming Top-100, Long Beach Press Telegram Best in the West first team, Tacoma News Tribune Western 100, Gatorade California Player of the Year, and an Orange County Register Fab 15 choice...Was credited with 140 tackles, 37 tackles for loss, 18 quarterback sacks, 15 pass break-ups and four fumble recoveries in 2003...Concluded his prep career playing in the 2004 U.S. Army All-American Bowl in San Antonio, Texas...Is a second-generation Spartan...Dad, Jeff Schweiger, was a four-year letterwinner and starting defensive end on the 1979 and 1980 San Jose State teams...The San Jose native was born on January 1, 1986.

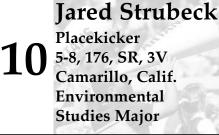
Did You Know?

Jeff Schweiger is one of two Spartans on this year's team whose dad played for San Jose State. Linebacker Rodrick Smally is the son of former Spartan running back Roy Smally. Coincidentally, Jeff Schweiger and Roy Smally were teammates on the 1980 San Jose State squad.



SCHWEIGER'S CAREER DEFENSIVE STATISTICS									
YEAR	UT	AT '	TOTAL	TFL/YDS.	SK	DEF			
2004FR	7	11	18	4.5/32	2	1			
2005SO	5	6	11	1.0/2	0	0			
2006JR	2	0	2	0.0/0	0	0			
2007Redshirt									
CAREER	14	17	31	5.5/34	2	1			







ared Strubeck is in line to challenge the San Jose State career scoring record and field goal mark with a solid performance as the Spartans' placekicker in 2008...Seventh on the career scoring list with 176 points and tied for second for most field goals made with 30 at the start of the season...Needs 61

2006 second-team All-WAC 2005 Academic All-WAC 2005 San Jose State Scholar-Athlete 2005 *The Sporting News* honorable mention Freshman All-American

points and 10 field goals to be tops in both categories...Shares the school record for field goals in a game with three and has

Game-by-C										
Kicking										
Opponent	ХР	FG								
Arizona State		(28)								
Kansas State	2-2	-								
Stanford	-	44								
Utah State	2-2	(31), 44, 50								
UC Davis	3-3	21, 32								
Idaho	3-3	52, 28								
Hawai'i	-	-								
Fresno State	-	-								
Boise State	1-1	38								
New Mexico State	6-6	(42), (41), (38)								
Louisiana Tech	2-2	(28), (20), 52, (22)								
Nevada	3-3	(20), (39), 33								
Game-by-										
Kic	king									
Opponent	XP	FG								
Washington	2-3	(40), (32), (45)								
Stanford	5-5									
Cal Poly	2-2	(46)								
San Diego State	4-4	32, (34)								
Utah State	3-3									
Nevada	1-1	42								
Louisiana Tech	4-5	(38), 36								
New Mexico State	2-3	(48)								
Boise State	2-2									
Hawai'i	2-2	(37)								
Idaho	4-4									
Fresno State	3-3	(25)								
New Mexico	2-3									
Game-by-G										
Kic	king									
Opponent	XP	FG								
E. Washington	5-5									
Illinois	1-2	(22), (36)								
San Diego State	3-3	47								
Nevada	2-2	(44), (27), (39)								
Utah State	2-2	43, 27, (46)								
Boise State	3-3									
Hawai'i	5-5	(44)								
Louisiana Tech	2-2	30, 39								
Fresno State	1-1	48								
New Mexico State	2-2	35, (22), (20)								
Idaho	2-3	(36), (20)								
(##) - field goal m	ade									


done it four times...Is the most successful San Jose State kicker for onside kicks...The Spartans have recovered 8-of-13 in the last three seasons...25 touchbacks in 161 kickoffs.

trubeck is the fourth kicker in school history to make all his PAT's in a season...22-for-22 in 2007... 10-of-20 kicking field goals...Hit 8-of-10 in the last three games offsetting an 0-for-7 run...3for-3 in the New Mexico State win (11/10) and 3for-4 in the Louisiana Tech (11/17) contest...Seasonlong 42 yarder against New Mexico State...3-for-3 in onside kicks...Successes at Utah State (9/21), New Mexico State and Nevada (11/24).

Second-team All-WAC placekicker in 2006...First Spartan in 11 years to receive allconference honors as a placekicker...75.0 percent field goal accuracy, thirdbest in the WAC, in his sophomore season and booted his career best of 48 yards in the New Mexico State win...Tied the school record for the second time making three field goals (40, 32, 45 yards) at Washington (9/2)...Was 4-of-5 for field goals of at least 40 yards...San Jose State recovered two of his five on-side kick attempts...10 touchbacks on 60 kickoffs...Second on the team in points scored with 61.

ared became the first freshman since 1991 to lead the team in scoring...61 points in 2005...Helped the Spartans tie a team record for consecutive extra points made with 58 by converting his first six PAT attempts...Became the 11th player in school history to kick three field goals in a game with 44, 27 and 39 yarders against Nevada (10/1)...Tied for third in the WAC and 64th nationally in field goal kicking making 11-of-18 with a long of 46 at Utah State...13 of his 50 attempts resulted in touchbacks...Spartans recovered three of his five onside kicks.

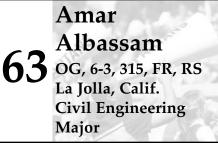
Strubeck was one of the nation's top high school placekickers in 2004...Three-sport letterwinner at Rio Mesa High in Camarillo, Calif...Named a Top National Prospect by www.prokicker.com...#16 national rating by Rivals.com...52-of-52 in PAT conversions, 16-of-23 in field goal accuracy and credited with 74 touchbacks on kickoffs his last two seasons in high school...As a senior, twice made a 47-yard field goal...First-team all-league forward in soccer... Sprinter in track and field...Enjoys fishing...Interested in working for the Highway Patrol...The native of Oxnard, Calif., was born on August 12, 1987.



STRUBECK'S MAJOR COLLEGE STATISTICS								
SCORING								
YEAR	XP-XPA	FG-FGA	PTS.					
2005FR	28-30	11-18	61					
2006SO	36-40	9-12	63					
2007JR	<u>22-22</u>	<u>10-20</u>	<u>52</u>					
CAREER	86-92	30-50	176					

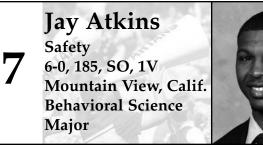








mar is competing as an offensive guard for the 2008 season...Second-season Spartan who redshirted 2007 after joining the team as a walk-on candidate...Lettered in football (Coach Dave Ponsford) and track and field at La Jolla (Calif.) High...Selected to the San Diego Union-Tribune All-Academic team for 2005...Interested in a civil engineering career...Enjoys playing the guitar...The native of Mississaga, Ontario, Canada was born on September 23, 1988.



Game-by-Game in 2007							
	Tackles						
Opponent	Solo	Assist					
Kansas State	-	-					
Stanford	-	-					
Utah State	-	-					
UC Davis	0	1					
Idaho	-	-					



ay returns to the Spartans competing for playing time at safety Saw action in five games in 2007...Credited with his only tackle of the season in the UC Davis victory (9/29)...Was the 2005 Santa Clara Valley League DeAnza Division's Outstanding Offensive Back playing for Homestead High School in Cupertino, Calif. (Coach Charley Bostic), a San Francisco Chronicle honorable mention All-Metro and an honorable mention All-Central Coast Section (CCS) pick...The two-sport letterwinner was a sprinter on the track and field team ... His dad, Jack Atkins, was a tight end for Jackson State University in the 1970's...The native of Laurel, Miss., was born on June 5, 1987.

ATKINS' CAREER DEFENSIVE STATISTICS									
G	UT	AT	TOTAL	TFL/YDS.	SK				
5	0	1	1	0.0/0	0				
	G	G UT	G UT AT	G UT AT TOTAL	G UT AT TOTAL TFL/YDS.				

Marquis Avery (Mar-keese) Wide Receiver 6-4, 195, JR, JC Anaheim, Calif. Sociology Major

arquis is projected as a wide receiver candidate when he joins the Spartans...60 receptions for 766 yards and seven touchdowns for Fullerton College (Coach Gene Murphy) in 2007...First-team All-Mission Conference pick as a sophomore...Caught 28 passes for 435 yards and seven touchdowns as a freshman in 2006...Lettered in football (Coach Tim O'Hara) and basketball at Savanna High in Anaheim, Calif....Three-time, first-team all-league pick in football...Enjoys writing poetry and won a prize in a 2004 citywide poetry contest...Has performed on stage in Orange County under the stage name, Bishop, as a rap performer...Interested in becoming a probation officer or a fire fighter. Marquis was born in Oakland, Calif., on July 9, 1987.



ichael heads into the fall as a wide receiver hopeful...Returning redshirt who played only in the season opener at Arizona State (8/31)...Had two rushing attempts for minus-2 yards.

two-sport athlete who was named the 2007 Monterey Herald's Male Athlete of the Year and the 2006 Co-Most Valuable Player of the Monterey Bay League...Set 17 school football records at Seaside (Calif.) High (Coach Alfred Avila)...As a senior, Avila accounted for 2,167 all-purpose yards and 25 touchdowns...Averaged 7.9 yards per carry and rushed for six touchdowns...Caught 48 passes for 776 yards and 10 scores...Credited with six interceptions...Returned one kickoff and three punts for touchdowns...As a junior, he caught 56 passes for 672 yards and seven touchdowns.

2007 Central Coast Section champion in the 200 meters...Competed in the 2007 California state high school championships in the 100 and 200 meters and 400 meter relay...Lifetime best of 10.76 in the 100 to finish 14th at the state championships...The native of Monterey, Calif., was born on November 3, 1988.


AVILA'S CAREER STATISTICS								
RECEIVING								
YEAR	G	NO.	YDS.	AVG.	TD	LG		
2007Re	dshirt 1	2	-2	-1.0	0	0		



Balal Beauchman Wide Receiver 6-4, 220, JR, 2V San Jose, Calif. Major – Undeclared



Game-by-Game in 2007									
Receiving									
Opponent	No.	Yds.	TD						
Arizona State	-	-	-						
Kansas State	5	40	1						
Stanford	-	-	-						
Utah State	5	44	0						
UC Davis	5	18	0						
Idaho	-	-	-						
Hawai'i	3	20	0						
Fresno State	2	30	0						
Boise State	4	33	0						
New Mexico State	1	5	0						
Louisiana Tech	6	83	0						
Nevada	5	59	0						
Game-by-G	ama i	n 2006							
Recei		11 2000	,						
Opponent	0	Yds.	TD						
Washington	-	-	-						
Stanford	-	-	-						
Cal Poly	2	16	0						
San Diego State	-	-	-						
Utah State	-	-	-						
Louisiana Tech	-	-	-						
Hawai'i	-	-	-						
Idaho	-	-	-						



Fresno State

alal tops the opening fall depth chart at one of the wide receiver posions...One of several wide receivers on the team who had a breakout season in 2007...One of four Spartans with 30 or more receptions last season as he hauled in 36 passes for 332 yards and a touchdown...Caught at least one pass in nine of the 12 games in 2007...Season best was six receptions for 83 yards at Louisiana Tech (11/17)...Also had four games (Kansas State, Utah State, UC Davis and Nevada) with five receptions...First major college touchdown was the Spartans' first touchdown of the season - a 20yard play at Kansas State (9/7).

S aw action as a reserve wide receiver and special teams player as a first-time freshman in 2006...Appeared in nine games and closed the season with two receptions for 16 yards, all coming in the win over Cal Poly.

Beauchman was a firstteam All-Central Coast Section and the West Catholic Athletic League's 2005 Receiver of the Year...Named to San Francisco Chronicle All-


Metro team after catching 49 passes for 838 yards and seven touchdowns as a senior for Bellarmine Prep (San Jose) (Coach Mike Janda)...Two-sport letterwinner qualified for the 2005 Central Coast Section Championships final in the high jump...His personal bests are 6-feet-6 in the high jump and 43feet-8 in the triple jump...Jalal's father, Leon Beauchman, was a 6-foot-6 forward on the 1971-1973 San Jose State University basketball teams...Beauchman is interested in a sports management career...Jalal is an Arabic name which means 'glorious' ...The San Jose native was born on January 19, 1988.

BEAUCHMAN'S MAJOR COLLEGE STATISTICS RECEIVING										
YEAR G NO. YDS. AVG. TD LG										
2006FR	9	2	16	8.0	0	8				
2007SO	<u>12</u>	<u>36</u>	<u>332</u>	<u>9.2</u>	<u>1</u>	<u>27</u>				
CAREER	21	38	348	9.2	1	27				
RUSHING										
YEAR	G	NO.	YDS.	AVG.	TD	LG				
2006SO	12	2	-3	-1.5	0	6				

The Spartans

Chad Bozzo (BAH-zoe) **Quarterback** 6-0, 215, SO, SQ Salinas, Calif. Sociology Major





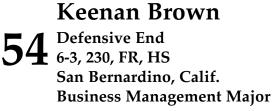
fter nearly two full years away from competition, Chad hopes to rejoin the Spartans in 2008 in a playing capacity...Enters fall camp listed as a quarterback hopeful...Last played in the 2006 Utah State game and did not accumulate any rushing or passing statistics...In 2005, he saw action in each of the first three games before an

injury ended his season...His best statistical game occurred at Illinois in which he completed 60 percent of his passes for 111 yards and was the team's leading rusher...Threw a 27-yard touchdown pass against San Diego State.

B ozzo prepped at Palma High (Coach Jeff Carnazzo) in Salinas, Calif., where he won 33 games as the starting quarterback...Palma was the 2003 Central Coast Section Division I champion and Bozzo shared his league's 2004 Most Valuable Player award...The three-sport letterwinner also lettered in baseball and track and field...He was a 2005 league champion in the 100 meters...A Salinas native, he was born on September 19, 1986.

BOZZO'S MAJOR COLLEGE STATISTICS PASSING									
YEAR	G	ATT.	COMP.	INT	Pct.	YDS.	TD		
2005FR	3	13	33	1	39.4	155	1		
2006Redshi	rt 1	0	0	0	00.0	0	0		
2007SO	-	-	-	-		-	-		
CAREER	4	13	33	1	39.4	155	1		
			RUSHI	NG					
YEAR		NC	D. YDS	S. A	NG.	TD			
2005FR		1	.2 5	55	4.6	0			
2006Redshi	rt		0	0	0.0	0			
CAREER		1	2 5	55	4.6	0			





eenan is a defensive end hopeful joining the Spartans this fall...Pass rush specialist at the high school level for Arroyo Valley High (Coach Tony DiThomas) in San Bernardino, Calif...Credited with 14 quarterback sacks, 71 total tackles and two fumble recoveries in 2007...A first-team All-C.I.F. and All-San Andreas League selection...Three-sport letter winner who also lettered in basketball and was a sprinter, high jumper and thrower for the track and field team.

Brown enjoys comedy movies and cites Bad Boyz II and The Wood as two of his favorites...Hopes to become a smoothie drink franchisee...The native of San Bernardino was born on September 21, 1990.

59 Eric Bucholz Linebacker 6-1, 225, SO, SQ San Francisco, Calif. Kinesiology Major



Fic is competing for playing time as a linebacker in 2008...Played in the Stanford (9/21) and Nevada

2007 San Jose State Scholar-Athlete

(11/24) games in 2007...Was not credited with any tackles...Joined the team for 2006 spring practice and redshirted the season...Cited as one of two Scout Team award recipients at the 2006 team awards banquet.

Bucholz prepped at Lowell High in San Francisco (Coaches Danny Chan and Jason Krolikowski)...Was a 2005 honorable mention All-Metro pick by the San Francisco Chronicle...He is interested in a firefighting career...The San Francisco native was born on December 20, 1986.

BUCHOLZ' CAREER DEFENSIVE STATISTICS									
YEAR	G	UT	AT	TOTAL	TFL/YDS.	SK			
2006Redshirt									
2007FR	2	0	0	0	0.0/0	0			

25 Tanner Burns Safety 6-1, 185, FR, HS San Jose, Calif. Communication Studies Major

Communication Studies Major

Valuable Player during his three-season career at Valley Christian High in San Jose (Coach Mike Machado)...Enjoys snowboarding and water skiing.

B state defensive coordinator and defensive backs coach Keith Burns, and pursue a football-coaching career...Younger half of the first known father-son, football coach-football player dual relationship at San Jose State...Older brother, K.C., pitched for the 2008 San Jose City College baseball team...The native of Houston, Texas, was born on November 8, 1989.

Daniel Carrillo, Jr.

Defensive Back 6-1, 180, FR, HS San Jose, Calif. Art Major

aniel starts his San Jose State football career in 2008 as a defensive back prospect...A 2007 first-team All-Central Coast Section and San Francisco Chronicle honorable mention All-Metro choice and West Catholic Athletic League Defensive Back of the Year for Valley Christian High in San Jose (Coach Mike Machado)...Intercepted seven passes and was credited with 66 tackles his senior season...A second-team all-league choice who came up with nine interceptions as a junior...Named his school's Junior Class Athlete of the Year in 2006.

arrillo also lettered in track and field...Long jump specialist who qualified for the semifinals of the 2007 Central Coast Section championships...Became interested in playing football at age 12...Enjoys sketching and collecting vinyl records featuring rap artists and 1950s performers...The San Jose native was born on August 8, 1990.

Did You Know?

Keenan Brown, Daniel Carrillo, Jr., and Peyton Thompson are three Spartans who will celebrate their 18th birthday once San Jose State begins fall drills and enters into the 2008 season. Thompson, born on September 26, 1990, is the youngest of the three.

www.sjsuspartans.com

20 Austin Carter Cornerback 5-11, 175, JR, 1V Pomona, Calif. Sociology Major

2007 Academic

All-WAC


2007 San Jose State

Scholar-Athlete

ustin heads into 2008

fall camp as a returning letter winner at

Game-by-Game in 2007						
	Tackles					
Opponent	Solo	Assist				
Arizona State	1	0				
Kansas State	1	0				
Stanford	1	0				
Utah State	-	-				
UC Davis	-	-				
Idaho	-	-				
Hawai'i	1	2				
Fresno State	2	0				



Spartans' team as a walk-on from Claremont (Calif.) High (Coach Mike Collins)...Played wide receiver and defensive back at Claremont High...Also lettered in track and field...He is interested in a teaching career...A 2007 Academic All-WAC selection...The Moreno Valley, Calif., native was born on November 27, 1987.

CARTER'S CAREER DEFENSIVE STATISTICS										
YEAR	G	UT	AT	TOTAL	INT	DEF				
2005Redshirt										
2007SO	8	6	2	8	0	0				

Did You Know?

Austin Carter is one of 15 San Jose State players from the 2007 team to earn Western Athletic Conference (WAC) All-Academic honors. To qualify for the WAC All-Academic team, a student-athlete must have a cumulative grade-point average of 3.00 or higher, be enrolled at the school at least two semesters and play in at least half a team's games. In the last three seasons, San Jose State football has 29 WAC All-Academic honors, six more than the previous nine years combined.


Ronnie Castillo C, 6-0, 292, JR, 2V

C, 6-0, 292, JR, 2V Santa Fe Springs, Calif. Communications Studies Major



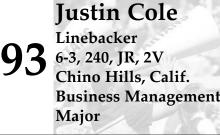
Rome returns for his second season as San Jose State's number-one center and third year as a key member of the offensive line...Castillo has 18 starts for the Spartans including all 12 games in 2007...Team has a 10-8 win-loss record with him in the starting lineup...Has the most starts of any of the 2008 San Jose State offensive linemen...Only offensive lineman on the team and one of just seven Spartans to start in every game last season...Moved into the center position on a full-time basis prior to the start of the 2007 season...Started 10 games at center and two at guard last year...Castillo started six games at guard during the 2006 season: Stanford, Cal Poly, San Diego State, Utah State, Nevada and Idaho...The Spartans won five of the six games he started...Joined the team in 2005 and redshirted the season ...Received one of the Scout Team awards at the end of the season.

astillo prepped at Saint Paul High in Santa Fe Springs, Calif...Lettered in football (Coach Marijon Ancich), basketball and track and field...An All-C.I.F. choice and Most Valuable Lineman of Mission League as senior...The Bellflower, Calif., native was born on April 19, 1987.











ustin is one of the most versatile players on the San Jose State defense...Can play as a linebacker or a defensive end...The process of turning Cole into a hybrid player began during the 2007 season and accelerated in 2008 spring practice...Eighth on the team in total tackles each of the last two seasons...20 career starts entering the 2008 season...Upped his tackle numbers from his freshman season with 36 stops as a sophomore...Had at least one tackle in every game...Notched his singlegame personal best of seven tackles (3 solo, 4 assisted), including 2.0 tackles for loss, at Louisiana Tech (11/17)...Only quarterback sack in 2007 was at Stanford (9/15)...A 2006 impact campaign earned him Freshman All-American recognition from


2006 *The Sporting News* honorable mention Freshman All-America

		Game-by-Game in 2007 Tackles							
Opponent	Solo	Assist							
Arizona State	1	1							
Kansas State	1	0							
Stanford	3	0							
Utah State	0	2							
UC Davis	0	2							
Idaho	1	0							
Hawai'i	1	0							
Fresno State	1	3							
Boise State	1	2							
New Mexico State	3	3							
Louisiana Tech	3	4							
Nevada	1	3							
Game-by-Game in 2006									
	ckles								
Opponent	Solo	Assist							
Washington	2	2							
Stanford	3	0							
Cal Poly	3	2							
San Diego State	0	4							
Utah State	0	1							
Nevada	1	2							
Louisiana Tech	1	1							
New Mexico State	1	0							
Boise State	1	2							
Hawai'i		-							
Idaho	3	0							
Fresno State	0	2							
New Mexico	1	0							

The Sporting News...32 tackles, including 9.5 tackles for loss...Second on the team with 4.0 sacks...Sacks came against Washington, New Mexico State, Boise State and Idaho...Cole's 11 starts led Spartans' defensive line...Redshirt in 2005.

ole prepped at Chino Hills (Chino Hills, Calif.) High...Earned All-Inland Empire honors as a senior with 36 tackles and four sacks...Two-sport letterwinner was a sprinter, long jumper and triple jumper for his track and field team...Interested in a career as a financial planner...The Pasadena, Calif., native was born on November 22, 1987.

COLE'S CAREER DEFENSIVE STATISTICS										
YEAR	G	UT	AT	TOTAL	TFL/YDS.	SK	FUM	DEF		
2005Redsh	irt									
2006FR	13	16	16	32	9.5/34	4	0	1		
2007SO	<u>12</u>	<u>16</u>	<u>20</u>	<u>36</u>	3.5/14	<u>1</u>	<u>1</u>	<u>0</u>		
CAREER	25	32	36	68	13.0/48	5	1	1		



94 Kalvin Cressel Defensive Tackle 6-4, 282, JR, 2V Los Angeles, Calif. Communication Studies Major



Game-by-Ga)7						
Tacl	kles							
Opponent	Solo	Assist						
Arizona State	1	1						
Stanford	1	2						
UC Davis	-	-						
Hawai'i	-	-						
Fresno State	1	0						
Boise State	1	0						
New Mexico State	1	1						
Louisiana Tech	-	-						
Nevada	-	-						
Game-by-Game in 2006								
Tacl	kles							
Opponent	Solo	Assist						
Washington	-	-						
Stanford	0	3						
Cal Poly	0	2						
San Diego State	2	4						
Nevada	2	1						
Louisiana Tech	0	3						
New Mexico State	0	1						
Boise State	2	3						
Hawaii	0	1						
Idaho	-	-						
Fresno State	-	-						
New Mexico	-	-						



alvin tops the opening fall depth chart at a defensive tackle position...Five career starts, all in 2006...In 2007, he was credited with nine tackles and 1.0 tackle for loss in his nine games played...Season

high three tackles at Stanford (9/15)...Only tackle for loss in 2007 came against New Mexico State...One of four Spartan freshman defensive linemen to play in 2006...Cressel appeared in 12 games...Recorded 24 tackles, including 2.0 tackles for loss...Has a single-game high six tackles in the San Diego State victory (9/24)...Was a 2005 redshirt.

graduate of Franklin High (Coach Eric Jaimes) in Los Angeles, Calif...Two-time all-league choice...Lists J.K. Rowling among his favorite authors...Interested in the broadcast advertising field...The native of Lynwood, Calif., was born on December 26, 1986.



CRESSEL'S CAREER DEFENSIVE STATISTICS										
YEAR	G	UT	AT	TOTAL	TFL/YDS	SK	FUM	DEF		
2005Reds	hirt									
2006FR	12	6	18	24	2.0/8	0	0	0		
2007SO	<u>9</u>	<u>5</u>	4	<u>9</u>	1.0/5	<u>0</u>	<u>0</u>	<u>0</u>		
CAREER	21	11	22	33	3.0/13	0	0	0		

Daryll Crummie RB, 5-8, 167, JR, JC Los Angeles, Calif. Justice Studies Major




aryll is a running back prospect...Joined the team for 2008 spring practice...Played for Los Angeles Southwest College (Coach Henry Washington) prior to joining the Spartans...Rushed for 517 yards and seven touchdowns in 2006...Also was a sprinter on the track and field team...Lettered in football (Coach Willie Donerson), track and field, baseball and basketball at Dominguez High in Compton, Calif....Has an eye on a career as a probation officer...The Los Angeles, Calif., native was born on May 22, 1987.

96 Adonis Davis Defensive Tackle 6-1, 295, JR, 2V Lynwood, Calif. Psychology Major



donis is a returning starter at a defensive tackle position...Davis has started 14 games in his two seasons with the Spartans...Upped his numbers as a sophomore in 2007 with nine starts in 11 games and finished with 15 tackles, including 3.0 tackles for loss...Had a season-best 1.5 tackles for loss in the Nevada win (11/24)...Was credited with three tackles each in the Stanford game (9/15) and Idaho win (10/6)...Had a strong finish to his 2006 freshman season, starting six of final seven games, including the New Mexico Bowl... Also

Game-by-Game in 2007 Tackles							
Opponent	Solo	Assist					
Arizona State	-	-					
Stanford	2	1					
Utah State	-	-					
UC Davis	0	2					
Idaho	0	3					
Hawai'i	0	2					
Fresno State	1	0					
Boise State	0	1					
New Mexico State	-	-					
Louisiana Tech	1	0					
Nevada	1	1					
Game-by-G	ame in 2	006					
Ta	ckles						
Opponent	Solo	Assist					
Utah State	-	-					
Nevada	1	1					
Louisiana Tech	1	1					
New Mexico State	1	1					
Boise State	0	1					
Hawaii	-	-					
Idaho	0	2					
Fresno State	0	1					
New Mexico	1	0					

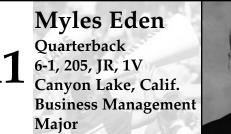


drew starting assignments in five WAC games: Louisiana Tech, New Mexico State, Boise State, Idaho and Fresno State...First start against Louisiana Tech (10/28) came one day after his 18th birthday making him one of the youngest players to start a football game at San Jose State...Appeared in nine games overall after not playing in the first four contests...Closed season with 11 tackles, including 1.0 tackle for loss.

> avis was a 2005 firstteam all-city and two-time first team

All-Coliseum League choice at Crenshaw High in Los Angeles, Calif. (Coach Robert Garrett)...Uncle is former Southern California tailback Anthony Davis...Enjoys sports movies, listing "Remember the Titans" and "Friday Night Lights" as two favorites...Is interested in a real estate career after graduation...The native of Los Angeles, Calif., was born on October 27, 1988.

DAVIS' CAREER DEFENSIVE STATISTICS											
YEAR	G	UT	AT	TOTAL	TFL/YDS.	SK	FUM	DEF			
2006FR	9	4	7	11	1.0/1	0	0	0			
2007SO	<u>11</u>	<u>5</u>	<u>10</u>	<u>15</u>	<u>3.0/7</u>	<u>0</u>	<u>0</u>	<u>1</u>			
CAREER	20	9	17	26	4.0/8	0	0	1			






yles tops the opening fall depth chart at quarterback after a steady and consistent 2008 spring practice...In 2007, Eden was the number-two quarterback and served as the punt protector on special teams...Had the best rushing average among San Jose State players who rushed for more than

2007 Academic All-WAC 2007 San Jose State Scholar-Athlete 2005 San Jose State Scholar-Athlete

100 yards in 2007 at 5.3 yards...Had the team's longest run of the season – 41 yards against New Mexico State (11/10)...Also was the team's leading rusher in the Kansas State game (9/8) with 33 yards...Threw passes in three 2007 games...Was 6-of-13 for 26 yards playing the second half of the Kansas State game...Was 1-of-1 against Nevada (11/24) and helped set up the Spartans' first touchdown in the win.





s a redshirt freshman in 2006, Eden saw action in four games, all in the second half...Threw his first touchdown pass against Louisiana Tech, a 5-yard scoring toss to James Callier, Jr...Also appeared against San Diego State, Nevada and Hawai'i.

den was a 2004 All-C.I.F. Division V honoree for Temescal Canyon High in Lake Elsinore, Calif... Completed 78-of-135 passes for 1,657 yards and 21 touchdowns as a senior...Rushed for 567 vards and six touchdowns to earn league's Most Valuable Player award ... Ran for 593 yards and six scores and threw for 1,037 yards and six touchdowns as a junior...The two-sport

Game-	Game-by-Game in 2007									
Passing										
Opponent		Comp.	Int.							
Kansas State	13	6	0	26						
Stanford	1	0	0	0						
Nevada	1	1	0	4						
	Rushi	0								
Opponent		Att.	Yd							
Kansas State		7	3	33						
Stanford		2		2						
Utah State		-		-						
UC Davis		-		-						
Idaho		-		-						
Hawai'i		-	-							
Fresno State		1	1							
Boise State		-	-							
New Mexico Sta	te	5	64							
Louisiana Tech		2	5							
Nevada		5	12							
Game-	2	me in 20	06							
	Passi	0	. .							
Opponent		Comp.	Int.							
San Diego State	1	1	0	1						
Nevada	3	1	0	9						
Louisiana Tech	1	1	0	5						
Hawai'i	2	0	1	0						
	Rushi	0								
Opponent		Att.	Yd							
San Diego State		2		15						
Nevada		3	2	25						
Louisiana Tech		-		-						
Hawai'i		2		-9						

letterwinner also was an infielder on the baseball team...Enjoys wakeboarding, playing golf and poker...Older brother, Scott, was running back and defensive back at Army (2001-2004)... The Redondo Beach, Calif., native was born on April 24, 1987.


EDEN'S MAJOR COLLEGE STATISTICS PASSING									
YEAR G ATT. COM	IP. INT	Pct.	YDS.	TD					
2005Redshirt									
2006FR 4 7	3 1	42.9	15	1					
2007SO 11 15	7 0	46.7	30	0					
CAREER 15 22	10 1	45.5	45	1					
RUSHING									
YEAR NO. YDS.	A	VG.	TD	LG					
2006FR 7 31	4	1.4	0	16					
2007SO <u>22</u> <u>117</u>	Ę	<u>5.3</u>	<u>0</u>	<u>41</u>					
CAREER 29 148	5	5.1	0	41					





ilao Eliapo tops the opening fall depth chart at right guard...Eliapo was a defensive tackle who moved to the offensive side of the ball midway through the 2007 season...Actually played defensive tackle and running back in the Fresno State game (10/20)...Was credited with six tackles for the season...Five of them came in the UC Davis victory (9/29)...Also was credited with an assisted tackle at Stanford (9/15)...Graduate of South San Francisco (Calif.) High (Coach Frank Moro)... A 2005 CalHi Sports first-team all-state and first-team All-Central Coast Section defensive lineman...Two-time league Offensive Lineman of the Year ... Also lettered in

Game-by-Game in 2007							
Tackles							
Opponent	Solo	Assist					
Arizona State	-	-					
Stanford	0	1					
UC Davis	0	5					
Idaho	-	-					
Fresno State	-	-					



track and field...Older brother, Kenape Eliapo, Jr., is a defensive tackle for the University of Utah football team who played in 23 games the last two seasons...The native of Burlingame, Calif., was born on December 13, 1988.



arrett is in his second season with the Spartans as an offensive guard candidate...Tallest player on the San Jose State team since he joined the team last fall...2007 redshirt from Fullerton College (Coach Gene Murphy) where he played two seasons of football...Lettered in football (Coach Jim Kanan) and wrestling at Orange Lutheran High in Orange, Calif...Topped his wrestling team in individual victories during the 2003 season...Interested in becoming a sports psychologist...The Anaheim, Calif., native was born on March 18, 1987.

www.sjsuspartans.com

Pompey Festejo (Pom-pay Feh-STAY-oh) 32 Safety 6-0, 200, SO, 1V Benicia, Calif. **Health Science Major**

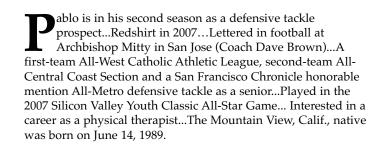
ompey is competing for playing time at a safety position...Played in six 2007 games...A starter at Fresno State (10/20) where he had his season high of two tackles...Credited with tackles at Arizona State (9/1), Hawaii (10/12) and New Mexico State (11/10)... Redshirted the 2006 season.

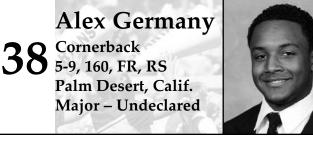
repped at Benicia (Calif.) High (Coach Craig Holden)...A twotime, first-team all-league selection...Recorded 111 tackles as senior in 2005...Named team's Most Valuable Player and to the Sac-San Joaquin Section All-Defensive team...A two-time all-region basketball guard...Interested

in a physical therapy career... His uncle, Richard Festejo, appeared in a 2006 Travel Channel episode of The World Poker Tour...The Fairfield, Calif., native was born on April 10, 1988.

FESTEJO'S CAREER DEFENSIVE STATISTICS										
YEAR	G	UT	AT	TOTAL	INT	DEF				
2006Redshirt										
2007FR	6	3	2	5	0	0				

Pablo Garcia 92 Defensive Tackle 6-2, 290, FR, RS San Jose, Calif. Major - Undeclared





The Spartans

lex is a cornerback prospect returning to the Spartans after redshirting the 2007 season...Played his high school football at Palm Desert (Calif.) High (Coach Pat Blackburn)...A 2006 first-team all-league and All-C.I.F. Southern Section wide receiver...62 catches for 1,058 yards and 12 touchdowns as a senior...Caught at least one touchdown reception in nine of his team's 12 games in 2006... As a junior, he excelled as a defensive back with 82 tackles, three interceptions and seven pass break-ups...Interested in a sports management career...The Indio, Calif., native was born on April 27, 1989.

Aaron Gilbert

Half Moon Bay, Calif.

Biochemistry Major

2007 Academic All-WAC 2006 Academic All-WAC


97 Defensive Tackle

2007 San Jose State Scholar-Athlete 2006 San Jose State Scholar-Athlete

Game-by-Game in 2007 Tackles									
Opponent	Solo	Assist							
Arizona State	2	1							
Kansas State	1	1							
Stanford	1	0							
Utah State	-	-							
UC Davis	-	-							
Fresno State	1	0							
Boise State	-	-							
New Mexico State	e -	-							
Louisiana Tech	0	2							
Nevada	-	-							

aron is in his fourth season as a San Jose State defensive lineman...Had his best statistical season as a Spartan with nine tackles in 2007...Season-best three

tackles (1 solo, 2 assisted) in the Arizona State game (8/31)...Credited with 1.5 tackles for loss at Arizona State...Two tackles at Kansas State (9/7) and at Louisiana Tech (11/17).



Game-by-Game in 2007

Opponent

Hawai'i

Arizona State

Fresno State

New Mexico State

Boise State

Tackles

Solo

Assist

0

1









ilbert spent 2006 spring drills as an offensive lineman before switching to defense in the fall...Appeared in all 13 games as a reserve defensive tackle...Credited with two tackles on the season...Used as an extra tight end in some short-yardage situations...A 2002 redshirt member of the Spartans... Spent three years (2003-05) on Latter-day Saints mission service in Spain...Prepped at Half Moon Bay (Calif.) High...Lettered in football and basketball... Long-term educational goal is to earn a Ph.D. in biochemistry...A two-time Academic All-WAC award winner...The Redwood City, Calif., native was born on June 27, 1984.

GILB	GILBERT'S CAREER DEFENSIVE STATISTICS								
YEAR	G	UT	AT	TOTAL	TFL/YDS.	SK	FUM		
2002Redsh	nirt								
2006FR	13	0	2	2	0.0/0	0	0		
2007SO	<u>10</u>	<u>5</u>	<u>4</u>	<u>9</u>	<u>1.5/2</u>	<u>0</u>	<u>0</u>		
CAREER	23	5	6	11	1.5/2	0	0		

Gonzalez 48 Linebacker 6-1, 230, JR, 2V Loomis, Calif. yno is moving from an outside to inside linebacker role for

Ryno

2008...Was a starter in five of the first six games of 2007 before an injury sidelined him the remainder of the season...Was credited with 26 tackles (12 solo, 14 assisted)...Had a personal singlegame best of nine tackles (3 solo, 6 assisted) in the UC Davis victory (9/29)...Also had seven stops (4 solo, 3 assisted) in the Utah State triumph (9/22)...As a true freshman in 2006, Gonzalez appeared in all 13 games as a reserve outside linebacker and special teams member...Recorded 28 tackles and



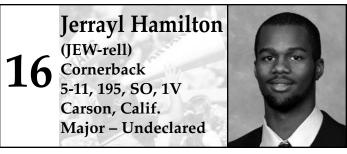
Justice Studies Major

<u></u>	2007									
Game-by-Game in 2007										
	Assist									
2	0									
3	3									
-	-									
4	3									
3	6									
0	2									
-Game i	n 2006									
Tackles										
Solo	Assist									
0	1									
0	3									
1	2									
2	2									
0	2									
0	1									
0	1									
e 0	1									
1	4									
4	0									
-	-									
1	1									
0	1									
	rackles Solo 2 3 - 4 3 0 - Game ir ackles Solo 0 0 1 2 0 0 0 0 1 2 0 0 1 2 - - - - - - - - - - - - -									

two passes defensed... Posted a season-best five tackles against Boise State...One of two passes defensed came in second-half of Stanford win...Prepped at Del Oro High (Loomis, Calif.) where he was a standout running back...Named the Sierra Foothill League Most Valuable Player as a senior...Rushed for 1,314 yards and 13 touchdowns as junior...Enjoys hunting and fishing...Participates in Brazilian jujitsu and Muay Thai kickboxing...The Carmichael, Calif., native was born on May 31, 1987.



GONZALEZ'S CAREER DEFENSIVE STATISTICS							
G	UT	AT	TOTAL	TFL/YDS.	SK	DEF	
13	9	19	28	0.0/0	0	0	
<u>6</u>	<u>12</u>	<u>14</u>	<u>26</u>	<u>1.5/6</u>	<u>0</u>	<u>1</u>	
19	21	33	54	1.5/6	0	1	
	G 13 <u>6</u>	G UT 13 9 <u>6 12</u>	G UT AT 13 9 19 6 12 14	G UT AT TOTAL 13 9 19 28 6 12 14 26	G UT AT TOTAL TFL/YDS. 13 9 19 28 0.0/0 6 12 14 26 1.5/6	G UT AT TOTAL TFL/YDS. SK 13 9 19 28 0.0/0 0 6 12 14 26 1.5/6 0	





Game-by-Game in 2007 Tackles							
Opponent	Solo	Assist					
Stanford	-	-					
UC Davis	-	-					
Idaho	-	-					
Hawai'i	-	-					
New Mexico State	1	0					
Louisiana Tech	0	2					
Nevada	-	-					

errayl is a cornerback prospect for the 2008 season...Made most of his 2007 contributions to the Spartans on special

teams...Appeared in seven games and was credited with three stops...Season-high two tackles came in the Louisiana Tech game (11/17)...The San Bernardino (Calif.) High graduate (Coach Marcus Soward) rushed for 781 yards in 2005...Also lettered in football (Coach Kiki Mendoza), basketball and track at St. John Bosco High in Bellflower, Calif...Interested in a sports medicine career...The Gardena, Calif., native was born on April 27, 1988.

HAMI	LTO	N'S CA	REER D	EFENSIVE	STATISTIC	s
YEAR	G	UT	AT	TOTAL	TFL/YDS.	DEF
2007FR	6	1	2	3	0.0/0	0

www.sjsuspartans.com

-3 26

16 0

25

18

14

2

ist

3

-

2 1

1

0

The Spartans

85 Julian Harris Tight End 6-2, 250, JR, TR Salinas, Calif. Journalism Major

ulian is competing for playing time at tight end...Has not seen any game action since transferring from the University of San Diego (Coach Jim Harbaugh) in 2006...Was a redshirt at San Diego in 2005...Graduate of Palma High in Salinas, Calif., where he lettered in football (Coach Jeff Carnazzo), basketball, track and swimming...Was a first-team all-league choice as a senior...Is interested in becoming a sportscaster...The Chicago, Ill., native was born on October 26, 1987.

WR, 6-1, 215, JR, JC Monterey, Calif. Behavioral Science Major Anterior the university 06...Was a redshirt

receiver...Horan-Walker joined the Spartans for 2008 spring practice after playing two seasons at Monterey Peninsula College (Coach Mike Rasmussen)...Lettered in football (Coach Jeff Carnazzo), basketball, volleyball and track and field at Palma High in Salinas, Calif....Was an all-league choice in football and volleyball...Named his team's Most Valuable Player in volleyball...Interested in working for the Highway Patrol...The Monterey, Calif., native was born on April 27, 1987.

Dominique

33 Hunsucker RB, 5-10, 194, JR, 2V

San Jose, Calif.

Communications Major

ominique Hunsucke has played cornerback, safety, running back and been used as a kicl off return specialist in his first two seasons with the Spartans...Enters 2008 as a running back candidate...Only player on the 2007 team to start games on either side of the ball...Started five games the Arizona State (8/31), Idaho (10/6) and Hawaii (10/12) games at safety and the Stanford (9/15) and Bois State (11/3) contests at running back...played both

ways in the Boise State and

games...had a personal sin-

New Mexico State (11/10)

er	Game-by-G		2007
	Rus	hing	
g	Opponent	No.	Ye
o k-	Kansas State	1	
К-	Stanford	10	
	Utah State	8	
	UC Davis	1	
	Fresno State	2	
	Boise State	9	
	New Mexico State	3	
	Nevada	2	
S	Ta	ckles	
5	Opponent	Solo	Ass
	Arizona State	5	
	Kansas State	-	
	Stanford	-	
	Utah State	-	
	UC Davis	-	
	Idaho	3	
se	Hawaii	3	
	Fresno State	-	
	Boise State	_	
	New Mexico State		
	Louisiana Tech	0	
	Louisiana rech	0	

gle-game best of 8 tackles (6 solo, 2 assisted) at Arizona State...team's leading rusher at Stanford with 10 carries for 26 yards...had interceptions in the Idaho and New Mexico State victories...season-long 31 yard kickoff return and five tackles to go along with his interception in the Idaho win...second on the team in kickoff return average at 20.6...Caught his only pass of the season at Boise State.

Nevada






osh returns to the San Jose State team bidding for playing time as a wide receiver and kick return specialist...Showed off his kick return skills in the 2008 Spring Game with a 96yard touchdown return...Redshirted the 2007 season...The twotime all-league football selection for Rio Mesa High in Oxnard, Calif. (Coach Bob Gregorchuk), was named to the 2006 PrepStar All-Region team...Blossomed as a pass receiver his senior season with 40 receptions for 876 yards and 10 touchdowns...His 21.9 yards per catch average was eighth best in the state for players who caught at least 40 passes...The first-team all-league and allcounty choice also averaged 27.2 yards per kickoff return and returned one of his eight kickoffs for a touchdown...Was a second-team all-league pick as a junior who excelled as a defensive back...Credited with three interceptions and six pass break-ups. arrison also had an outstanding high school track and field career...In the long jump, placed fourth in 2007 and tenth in 2006 at the California state high school championships...Best leap of 23-feet-7.75 in 2007...Ran a 21.50 in the 200 meters in a 2007 C.I.F. Southern Section Championships qualify-

ing heat...Best time of 10.68 in the 100 meters...Ran on the 4x100 meter relay teams that finished sixth in 2007 and fourth in 2006 at the state meet...Interested in a real estate career...Played in the 2007 Ventura County All-Star Game...The Oxnard, Calif., native was born on April 19, 1989.

81 Patrick Horan-Walker WR, 6-1, 215, JR, JC Monterey, Calif. Behavioral Science Major







unsucker was a special teams member and reserve cornerback in 2006...Appeared in all 13 games and recorded six tackles...Also returned one kickoff for 16 yards...A decorated high school performer, Hunsucker joined the Spartans after being named the 2005 Central Coast Section Player of the Year...Also named West Catholic Athletic League Player of the Year at Valley Christian High (Coach Mike

Game-by-Game in 2006 Tackles									
Opponent	Solo	Assist							
Washington	1	0							
Stanford	-	-							
Cal Poly	-	-							
San Diego State	1	0							
Utah State	-	-							
Nevada	1	1							
Louisiana Tech	-	-							
New Mexico State	e -	-							
Boise State	0	1							
Hawai'i	-	-							
Idaho	-	-							
Fresno State	-	-							
New Mexico	-	1							

Machado)...A second-team all-state selection by Cal-HiSports...Rushed for 1,323 yards on 169 carries, caught 16 passes for 247 yards and scored 24 touchdowns as senior in 2005...In his first season on the Valley Christian varsity, he scored 11 touchdowns, rushed for more than 900 yards and was named the 2003 WCAL Sophomore of the Year...Two-sport letterwinner won the 2006 CCS and the 2005 WCAL 100-meter dash titles...Interested in a sports medicine career...The San Jose native was born on July 31, 1988.

	HUNSUCKER'S CAREER STATISTICS								
]	RUSHIN	G				
YEAR	G	N	JO.	YDS.	AV	G.	TD	LG	
2007SO	8		36	98	2.	7	0	21	
			R	ECEIVIN	١G				
YEAR	G	N	JO.	YDS.	AV	G.	TD	LG	
2007SO	8		1	3	3.	0	0	3	
		K	ICK	OFF RET	URN	5			
YEAR	G	N	JO.	YDS.	AV	G.	TD	LG	
2006FR	13		1	16	16	.0	0	16	
2007SO	<u>12</u>		<u>16</u>	<u>329</u>	<u>20</u>	.6	<u>0</u>	<u>31</u>	
CAREER	25		17	345	20	.3	0	31	
		DEF	ENS	SIVE STA	TIST	ICS			
YEAR	G	UT	AT	TOTAL	SK	FUM	INT	DEF	
2006FR	13	3	3	6	0	0	0	0	
2007SO	<u>12</u>	<u>11</u>	<u>8</u>	<u>19</u>	<u>0</u>	<u>1</u>	<u>2</u>	<u>2</u>	
CAREER	25	32	36	68	0	1	2	2	

Carl Ihenacho (EE-ah-NAH-cho) 95 Defensive End 6-3, 245, JR, 2V Los Angeles, Calif. **Psychology Major**



arl Ihenacho enters 2007 Academic All-WAC 2008 as one of the Western Athletic Conference's top pass rushers...Just his fourth year of organized football...Versatile pass rusher with 11 career starts who can rush from the inside and outside in the defensive scheme...Spartans have won 80 percent of the games in which he was credited with a quarterback sack...5.0 quarterback sacks in 2007 led the Spartans and tied for fifth in the WAC for solo sacks...10th in overall sacks in the conference...Had 2.0 sacks against nationallyranked Hawai'i (10/12)...Also had sacks in the UC Davis (9/29), Idaho (10/6) and Nevada (11/24) wins...Third on the Spartans in tackles for loss at 6.0...Only Spartan from the 2007 season with a tackle for loss in four consecutive contests (Utah State, UC Davis, Idaho and Hawaii)...Consistent contributor with five four-tackle games (UC Davis, Hawai'i, New Mexico State, Louisiana Tech and Nevada).

2007 San Jose State Scholar-Athlete

Game-by-Game in 2007 Tackles								
	Solo	Assist						
Opponent Arizona State	0	Assist 1						
Kansas State	0	1						
Stanford	-	-						
Utah State	1	1						
	2	-						
UC Davis	2	2						
Idaho	-	1						
Hawai'i	2	2						
Fresno State	1	2						
Boise State	-	- 2						
New Mexico State	2	2						
Louisiana Tech	2	2						
Nevada	2	2						
Game-by-G Ta	ame in 2 ckles	006						
Opponent	Solo	Assist						
Washington	1	0						
Stanford	1	2						
Cal Poly	0	1						
San Diego State	1	2						
Utah State	0	2						
Nevada	5	2						
Louisiana Tech	0	2						
New Mexico State	1	2						
Boise State	0	1						
		-						
Idaho								
Idaho Fresno State	2	2						
	-							

henacho played in 12 games and drew three starting assignments as a true freshman in 2006... One of seven freshmen defensive lineman who played for San Jose State in 2006...Ihenacho's 28 tackles tied him with Ryno Gonzalez for most tackles by a true freshman in 2006...Tied for ninth on team in total tackles...Picked up lone sack in the Fresno State win...Recorded a season-high seven tackles against Nevada...In 2005, he was named a second-team all-league pick and team Rookie of the Year at Serra High (Coach Scott Altenberg) in Gardena, Calif... Younger brother, Duke Ihenacho, was a starting safety for the 2007 Spartans and is listed as a linebacker in 2008...Both Ihenacho brothers started on defense in the Kansas State (9/8), Hawai'i (10/12) and Nevada (11/24) games...First set of brothers to start in the same game for San Jose State since 1979... Ihenacho has traveled to Nigeria for family visits...A 2007 Academic All-WAC selection...The Los Angeles native was born on May 28, 1988.








IHENACHO'S CAREER DEFENSIVE STATISTICS								
YEAR	G	UT	AT	TOTAL	TFL/YDS.	SK	FUM	DEF
2006FR	12	11	17	28	3.0/9	1	0	1
2007SO	<u>12</u>	<u>14</u>	<u>16</u>	<u>30</u>	<u>6.0/39</u>	<u>5</u>	<u>0</u>	<u>1</u>
CAREER	24	25	33	58	9.0/48	6	0	2

Duke Ihenacho (EE-ah-NAH-cho) LB, 6-1, 200, SO, 1V Los Angeles, Calif. **Business Marketing** Major



Game-by-Game in 2007

Opponent

Arizona State

Kansas State Stanford

Utah State

UC Davis

Boise State

New Mexico State

Louisiana Tech

Hawai'i

Nevada

Tackles

Solo

0

Assist

2

0

1

uke and his older brother, Carl, a San Iose State defensive end, are one of the team's two brother tandems...Moving from safety to linebacker for the 2008 season...Tops the opening fall depth chart at an outside linebacker position...Played in 10 games


and his six starts were the most for any San Jose State freshman

who played defense in 2007...Ninth on the Spartans with 32 tackles...Most tackles in a season by a San Jose State freshman since the 2004 season...Season-high seven tackles (3 solo, 4 assisted) and forced a fumble in a starting role against Hawai'i (10/12)...Contributed six stops (4 solo, 2 assisted) in the Nevada win (11/24)...Tied for second on the team with four pass breakups...Was credited with the team's only punt block of the season in the UC Davis triumph (9/29).

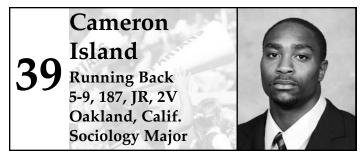
henacho joined the Spartans after two seasons at Serra High in Gardena, Calif. (Coach Scott Altenberg)...As a senior, rated #54 nationally as a safety by Scout.com...An All-West Region pick by PrepStar...Also was an All-C.I.F. and two-time all-league choice...Credited with 73 tackles, five pass break-ups and one interception on defense...Caught 17 passes for 335 yards and one touchdown as a wide receiver in 2006... As a junior, he

was fifth on the team in tackles with 50, broke up 11 passes, was credited with three fumble recoveries and intercepted two passes...Averaged 10.4 yards as a punt return specialist.

henacho was a three-sport letterwinner who played basketball his freshman and sophomore seasons...Was a long jumper and triple jumper on the track and field team...Finished second in the triple jump at the C.I.F. Southern Section meet as a senior...The first in the family to become interested in football...Just in his fourth year playing the game...Was the youngest player on the 2007 team...The native of Torrance, Calif., was born on June 16, 1989.



IHENACHO'S CAREER DEFENSIVE STATISTICS YEAR G UT AT TOTAL TFL/YDS. SK FUM DEF 20 12 32 2007...FR 10 2.0/120 0



ameron hopes 2008 can be his break-through season as a running back...Used primarily in a reserve capacity his first two seasons...Has a 4.1 yards per carry career average...Had carries in seven games in 2007...Best outing was in the New Mexico State win (11/10)scoring his only touchdown of the season on a 14-yard run

Game-by-Game in 2007 Rushing								
Opponent	No.	Yds.						
Arizona State	2	13						
Kansas State	1	2						
Stanford	2	-4						
Utah State	-	-						
Idaho	2	20						
Fresno State	1	0						
Boise State	-	-						
New Mexico State	4	20						
Louisiana Tech	-	-						
Nevada	1	-5						


and finishing with four carries for 20 yards...Longest run of the season came in the Idaho win with his 16-yard scamper...Played special teams, too, last season...One of four Spartan running backs to score a touchdown in 2006...Made his college debut in the starting backfield against San Diego State...Best statistical



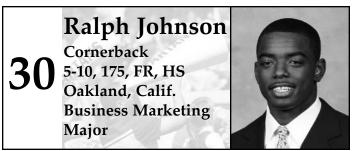
game was against Louisiana Tech, rushing for 72 yards on seven carries – both career highs...Scored his first major college touchdown on a 13-yard run in that game...Also had his only pass reception of the season in the Louisiana Tech game on a 23-yard play...Appeared in nine games overall...Saw action on special teams and was credited with three tackles.

Game-by-Game in 2006 Rushing										
Opponent	No.	Yds.								
San Diego State	6	9								
Utah State	-	-								
Louisiana Tech	7	72								
New Mexico State	7	9								
Boise State	1	3								
Hawai'i	5	38								
Idaho	2	0								
Fresno State	1	-2								
New Mexico	1	1								

I sland prepped at Skyline High (Oakland, Calif.) where he was #18 on the Contra Costa Times' Cream of the Crop list...Island rushed for 1,270 yards on 148 carries, averaged 8.9 yards per carry, and scored 12 touchdowns as a senior at Skyline...Senior year was his first as a running back...Added 237 yards and four touchdowns in a playoff game...Played defensive end as a sophomore and junior before moving to offense...Also lettered in track and field and wrestling...A sprinter, he ran the opening leg on Skyline's state championship 4x100-meter relay team in 2004...Island was the Oakland Athletic League champion in 100 and 200-meter dashes...Finished sixth at the 2005 California state high school championships meet...Reached league finals wrestling at 160 pounds as a sophomore and 171 pounds as a junior...Island is interested in becoming a firefighter...The Oakland, Calif., native was born on August 26, 1986.




ISLAND'S CAREER STATISTICS													
RUSHING													
YEAR	G	NO.	YDS.	AVG	J .	TD	LG						
2006FR	9	30	130	4.3	;	30	1						
2007SO	<u>10</u>	<u>13</u>	<u>46</u>	<u>3.5</u>	<u>.</u>	<u>16</u>	$\frac{1}{2}$						
CAREER	19	43	176	4.1		30	2						
RECEIVING													
N/T A D	~			. –	~		10						
YEAR	G	NO.	YDS.	AVO		TD	LG						
2006FR	9	1	23	23.	0	23	0						
	KICKOFF RETURNS												
YEAR	G	NO.	YDS.	AVC	.	TD	LG						
200750	10	1	3	3.0		0	3						
2007	10	1	0	0.0	·	0	0						
	Ι	DEFENSI	VE STA	TISTI	CS								
YEAR	GΙ	JT AT T	OTAL	SK	FUM	INT	DEF						
2006FR	9	3 0	3	0.0/0	0	0	0						
2007SO	<u>10</u>	<u>0 1</u>	<u>1</u>	0.0/0	<u>0</u>	<u>0</u>	<u>0</u>						
CAREER	19	$\overline{3}$ $\overline{1}$	4	0.0/0	0	0	0						



R alph embarks on the start of his college football career as a cornerback hopeful...Joined the Spartans for 2008 spring practice...Lettered in football (Coach Alonzo Carter) and track and field at McClymonds High in Oakland...Was a first-team all-league player in football...Sprinter on the track and field team...The Oakland, Calif., native was born on November 26, 1988.



ill enters the 2008 season as one of the Spartans' placekicking hopefuls...Played in five 2007 games and was the team's number-one field goal kicker in the Hawai'i and Fresno State contests...Was 7of-8 in PAT's and 0-for-3 kicking field goals...Field goal attempts of 47, 39 and 39 yards...Scored a seasonhigh 5 points against Hawai'i (10/12) making all his PAT attempts... Joined the team after one season at Bakersfield College (Coach Jeff Chudy)...6-of-9 as a field goal kicker for Bakersfield College...Lettered in football (Coach Jeff Steinberg) and soccer at Burroughs High in Ridgecrest, Calif...Was a





three-time All-Desert League selection...Enjoys fishing...The Ridgecrest, Calif., native was born on January 30, 1986.

JOHNSON'S MAJOR COLLEGE STATISTICS										
SCORING										
YEAR	YEAR XP-XPA FG-FGA PTS.									
2007SO	7-8	0-3	7							

www.sjsuspartans.com

14 Travis Jones Linebacker 6-2, 200, JR, 2V Atascadero, Calif. Health Science Major

The last two seasons, Travis earned Academic All-WAC recognition and was named the Spartans' Special Teams Player of the Year...Tops the opening fall depth chart at a linebacker position...Has played in every game the last two seasons as a reserve linebacker and special teams player...24 tackles in 2007...Had at least one tackle in 11 of 12 games...Season-high five stops (1 solo, 4 assisted) at Fresno State (10/20)... Forced a fumble at Boise State (11/3)...Redshirt freshman in 2006 who finished season with 17 total tackles... Was one of three Spartans with the last name Jones to play linebacker at the same time in second quarter of the 2006 Nevada game ... Moved from quarterback to linebacker after his 2005 redshirt season...Three-time San Jose State Scholar-Athlete.

Jones prepped at Atascadero (Calif.) High (Coach Vic Cooper) ...Rushed for 531 yards and eight touchdowns and passed for 1,245 yards and 10 scores as a senior in 2004...A two-time, first-team all-league football selection, shortstop and 171-pound wrestler...Father, Paul Jones, was a halfback at

University of California (1975-79)...Jones represents football team on the university's Student-Athlete Advisory Committee...The Templeton, Calif., native was born on September 5, 1987.

JONES' CAREER DEFENSIVE STATISTICS												
YEAR	G	UT	AT	TOTAL	TFL/YDS.	SK	FUM	DEF				
2005Redshi	irt											
2006FR	13	7	10	17	0.0/0	0	0	0				
2007SO	<u>12</u>	<u>14</u>	<u>10</u>	<u>24</u>	<u>0.0/0</u>	<u>0</u>	<u>0</u>	<u>0</u>				
CAREER	25	21	20	41	0.0/0	0	0	0				

2007 Academic All-WAC 2006 Academic All-WAC

> 2007 San Jose State Scholar-Athlete 2006 San Jose State Scholar-Athlete 2005 San Jose State Scholar-Athlete

Game-by-Game in 2007 Tackles							
Opponent	Solo	Assist					
Arizona State	3	0					
Kansas State	1	0					
Stanford	2	2					
Utah State	0	1					
UC Davis	0	2					
Idaho	1	0					
Hawai'i	-	-					
Fresno State	1	4					
Boise State	2	0					
New Mexico State	2	1					
Louisiana Tech	1	0					
Nevada	1	0					
Game-by-G	ame in 2	.006					
Tao	kles						
Opponent	Solo	Assist					
Washington	1	0					
Stanford	2	1					
Cal Poly	0	2					
San Diego State	-	-					
Utah State	0	1					
Nevada	1	1					
Louisiana Tech	0	1					
New Mexico State	-	-					
Boise State	0	1					
Hawai'i	3	0					
Idaho	-	-					
Fresno State	0	1					
New Mexico	0	2					

The Spartans

41 Philip Knight Running Back 6-1, 225, JR, RS Long Beach Calif. Health Science Major



Philip is battling for playing time as a running back...Capable of playing either running back spot in the Spartans' offensive scheme...Joined the team in the fall of 2007 and redshirted the season...Transfer from El Camino College...Two-sport letterwinner in football (Coach John Featherstone) and track and field...2006 second-team all-conference football pick...League champion in the shot put...Graduate of Carson (Calif.) High...An all-league football (Coach John Aguirre) choice and track and field letter winner...The Long Beach, Calif., native was born on February 7, 1987.


65 Fred Koloto (COE-low-tow) Offensive Tackle 6-3, 290, SO, 1V Palo Alto, Calif. Major – Undeclared

Tred Koloto tops the opening fall depth chart at offensive left tackle...Returning starter at the position who occupied the number-one spot for the last seven games of 2007...One of three freshmen who finished 2007 as an offensive line starter...Played in 11 games and had eight starts...Also started the Stanford game (9/15) at left guard...Helped San Jose State rank third in the WAC for fewest sacks allowed.

oloto joined the Spartans as a two-time all-state selection from Palo Alto (Calif.) High...Named a first-team allstate choice by *CalHiSports*, to PrepStar's All-West Region team, a first-team All-Central Coast Section and a San Francisco Chronicle first-team All-Metro pick...A *CalHiSports* second-team pick for small schools, a first-team All-Central Coast Section and second-team All-Metro choice, and his




league's Offensive Lineman of the Year as a junior...Was a shot put and discus thrower for his track and field team. Tred is the first member of his immediate family to earn a college scholarship...Spent the bulk of his childhood in Samoa and enjoyed playing basketball...Returned to the United States when he was 13-years old and was encouraged to play football by the Palo Alto High junior varsity coach...One of his uncles is Emosi Koloto, a member of the New Zealand Warriors rugby team...Interested in becoming a teacher or a coach...The native of Palo Alto, Calif., was born on May 9, 1989.



66 John Konye (KAHN-nee) OT, 6-4, 270, SO, 1V Hermosa Beach, Calif. Business Marketing Major



ohn returns for 2008 competing for playing time at offensive tackle...Was a tight end in 2007...Started in the season opener at Arizona State (8/31) and used as a reserve the remainter of the season...Did not have any receptions...2006 redshirt who moved from the offensive line to tight end prior to 2007 spring practice...Three-sport letterwinner at Redondo Union High in Redondo Beach, Calif...Second-team all-league football pick as a senior (Coach Gene Simon)...Heavyweight wrestler who qualified for 2004 and 2005 C.I.F. wrestling tournaments ...A shot put and discus thrower...Enjoys playing guitar...The native of Redondo Beach, Calif., was born on March 20, 1988.



12 Jordan LaSecla Quarterback 6-3, 198, SO, SQ Newbury Park, Calif. History Major





Game-by-Game in 2007											
Passing											
tt.	Comp.	Int.	Yds.	TD							
4	2	0	17	0							
3	2	0	29	1							
3	0	0	0	0							
8	4	0	18	0							
	0		VJ								
	A		10								
		2		1							
		2		5							
		-		-							
		1		1							
Stat	e	-		-							
	tt. 4 3 3 8	Passing tt. Comp. 4 2 3 2 3 0 8 4 Rushing	Passing tt. Comp. Int. 4 2 0 3 2 0 3 0 0 8 4 0 Rushing Att. 2 2 - - 1 1 -	Passing tt. Comp. Int. Yds. 4 2 0 17 3 2 0 29 3 0 0 0 8 4 0 18 Rushing Att. Yd 2 2 2 - 1 1							

ordan is competing for playing time at quarterback...Appeared in four games in 2007 as a reserve...Completed 44.4 percent of his passes and did not throw an interception...Tossed his first major college touchdown pass at Kansas State (9/7) – a 21yard play in the fourth quarter...Also saw action at Arizona State (8/31) going 2-for-4 for 17 yards; Fresno State (10/20), 0-for-3; and Boise State (11/3), 4for-8 for 18 yards ...Redshirt in 2006 who was a member of the traveling squad...Named 2005 Marmonte League Most Valuable Player and C.I.F. Division IV Offensive Player of the Year for Newbury Park (Calif.) High...Passed for 4,070 yards and 35 touchdowns in 2005...Public team Most Valuable Player in 2006 Shrine All-Star Classic...Three-sport letterwinner who also starred in basketball and baseball...Received second-team all-league honors as a pitcher...The native of Canoga Park, Calif., was born on September 8, 1987.

La	La SECLA'S MAJOR COLLEGE STATISTICS PASSING												
YEAR	G	ATT.	COMP.	INT	Pct.	YDS.	TD						
2006Reds	2006Redshirt												
2007FR	4	18	8	0	44.4	64	1						
	RUSHING												
YEAR	NO.		YDS.	AVC	2	TD	LG						
2007FR	4		5	7		1.4	0						

San Jose State University 2008 Football Fact Book





72 *Isaac Leatiota* (LEE-ah-TEE-oh-tah) Offensive Guard 6-4, 295 SO, 1V Sunnyvale, Calif. Major - Undeclared



saac returns as the Spartans' top left guard in 2008...One of three freshmen to start in the offensive line for San Jose State in 2007...Started 10 games including the last seven...Played in all 12 games...Enhanced his versatility learning the center position during 2008 spring practice.

eatiota was a highly-touted high school player by Rivals.com and a second-team all-state selection by CalHiSports in 2005...Rated #73 in the postseason West Regional rankings by Rivals.com and #30 in the country as an offensive guard playing for Wilcox High School in Santa Clara, Calif. (Coach Woody Freitas)...Personally counted more than 75 'pancake' blocks in his senior season...An All-Central Coast Section pick and his league's Defensive Most Valuable Player...Played in the 2006 North-South Shrine, Charlie Wedemeyer and Polynesian High School All-Star Games.

Saac's birth name, Tufoua, means 'high chief' in Samoan...Became interested in football in the sixth grade...Weighing 245 pounds, he was considered too big to play Pop Warner Football...The San Jose, Calif., native was born on December 30, 1987.



42 Ina Liaina (E-nah-LEE-ah-E-nah) Linebacker/Running Back 6-1, 225, FR, HS Oxnard, Calif. Major - Undeclared



In a is a linebacker/fullback hopeful joining the Spartans this fall...2006 second-team All-Ventura County honoree...Rushed for 1,205 yards, averaged 7.5 yards per carry, caught 41 passes and scored 19 touchdowns in his three varsity seasons as a fullback for Rio Mesa High (Coach Bob Gregorchuk) in Oxnard, Calif... As a linebacker, his best season was in 2006 as a junior

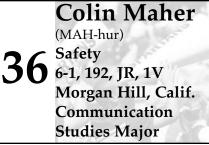
when he was in on 86 tackles (44 solo, 42 assisted) and two quarterback sacks...Also lettered in basketball one season.

iaina, a native of American Samoa, enjoyed playing rugby as a youngster...Moved to the United States when he was 11-years-old...Started playing football when he was in the seventh grade... The native of Pago Pago, American Samoa was born on January 3, 1990.






Steve is competing for playing time at an offensive guard position...In 2008 spring practice, also practiced as an offensive tackle...A 2006 JC GridWire first-team All-American and Region II all-state selection for Fresno City College (Coach Tony Caviglia)...Two-year starter helped Fresno City College share a conference title in 2004 and win the 2006 Valley Conference championship...Graduated from Kahuku (Hawaii) High School...Played on two state championship teams...Is interested in becoming a police officer...The native of Letogo, Western Samoa was born on August 15, 1985.







2006 San Jose State Scholar-Athlete

olin heads into the season as a safety prospect...Played in six 2007 games primarily on special teams...His one tackle came in the New Mexico State win (11/10) as a reserve safety...Has alternated between wide receiver and safety for the Spartans...A 2005 walk-on candidate who redshirted that year...Did not see any game

action in 2006...Graduate of Valley Christian High School in San Jose...Lettered in football (Coach Mike Machado), track and field and swimming...A 2004 first-team all-league choice in football...Also lettered in football and track and field at San Jose's Bellarmine Prep...The Santa Clara, Calif., native was born on September 27, 1986.



	MAHER'S CAREER DEFENSIVE STATISTICS											
	YEAR	G	UT	AT	TOTAL	TFL/YDS.	SK	FUM	DEF			
	2005Redshir	t										
	2006FR	0	-	-	-	-	-	-	-			
	2007SO	6	1	0	1	0.0/0	0	0	0			
L												

26 Mohamed Marah Linebacker 6-0, 245, JR, 1V San Jose, Calif. Health Science Major



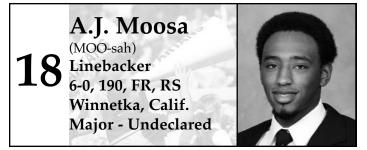
ohamed completes a circle in his major college career in 2008...Signed as a linebacker in 2006, he returns there this season after stops at defensive end and running back...Played in all 12 games in 2007 as a running back...Had a pass reception in the Arizona State (8/31) and Kansas State (9/7) games...No rushing attempts...First played running back in the 2006 New Mexico Bowl win...Saw the bulk of his 2006 action as a defensive end... Had three tackles, all assisted stops, in the San Diego State victory (9/21).

Arah was a first-team All-Central Coast Section and league Most Outstanding Defensive Player as a senior at San Jose's Oak Grove High School (Coach Ed Buller)... Named his school's Outstanding Junior and Outstanding Senior football award winner...Two-sport letterwinner was a shot put and discus thrower on the track and field team as a junior...Enjoys writing hip-hop lyrics...Composed a 20song album, 'In the Dark'... Interested in pursuing a pre-med curriculum...The San Jose native was born on August 15, 1988.



MARAH'S CAREER STATISTICS

DEFENSIVE STATISTICS											
YEAR	G	UT	AT	TOTAL	TFL/YDS.	SK	FUM	DEF			
2006FR	6	0	6	6	0.0/0	0	0	0			
2007SO	<u>12</u>	<u>0</u>	<u>0</u>	<u>0</u>	<u>0.0/0</u>	<u>0</u>	<u>0</u>	<u>0</u>			
CAREER	18	0	6	6	0.0/0	0	0	0			
			R	RECEIVIN	NG						
YEAR	G	I	NO.	YDS.	AVG.	TI	2	LG			
2007SO	12		2	8	4.0		0	8			



eturning to the Spartans after a redshirt season, A.J. is a linebacker hopeful...Joined the team in 2007 as a walk-on candidate...Lettered in football (Coach Derek Hill), track and field and wrestling at Cleveland High in Reseda, Calif....An all-league defensive end his senior season...Enjoys writing poetry... A.J. was born on September 26, 1989.


59 Jon Moreno Offensive Tackle 6-4, 280, JR, RS Whittier, Calif. Civil Engineering Major





on Moreno tops the opening fall depth chart at offensive right ackle...Making the move from left to right tackle for the 2008 season...Played in the first four games of 2007 and started at left tackle in the Kansas State (9/7), Stanford (9/14) and Utah State (9/21) games...Joined the team last fall as a defensive line prospect...Moved to offense the first week of fall camp...Did not play community college football while a student at Cerritos College...Lettered in football (Coach Joe Parra), track and field, wrestling

and basketball at John Glenn High in Norwalk, Calif....Was a two-time all-league football selection and his team's Most Valuable Player...Enjoys playing percussion instruments...The native of Santa Maria, Calif., was born on March 16, 1986.



oe Nigos heads into the 2008 season as a defensive end prospect...Joined the team last fall as a walk-on candidate and redshirted the season...Had practice time at tight end in 2007...Lettered in football (Coach Eddie Buller), wrestling and golf at Oak Grove High in San Jose ... 2007 Central Coast Section heavyweight wrestling champion...Fifth in the 2006 C.C.S. Region I golf championship with a 71...Second-team All-C.C.S. choice in football as a senior...Coached by his dad, Joe Nigos, in golf...The native of San Jose was born on June 14, 1989.

Joe Nigos

Defensive End

San Jose, Calif.

Business Marketing

(KNEE-goes)

91 6-2, 260, FR, RS

Major



yler O'Neal joins the Spartans as a linebacker hopeful...Product of McClymonds High in Oakland, Calif. (Coach Alonzo Carter)...Rated #15 in the Contra Costa Times' 2007 Cream of the Crop listing...Credited with 85 tackles, 20 tackles for loss, 8.5 quarterback sacks and two fumble recoveries as a senior...Scouts, Inc., rated O'Neal #59 among outside linebackers in the West in its February 2007 rankings...A sprinter on the track and field team...Member of the McClymonds High 4x100 relay team that participated in the 2006 state championships...His older brother, Kenny O'Neal, was a wide receiver on the 2007 University of Tennessee football team...The Oakland, Calif., native was born on December 26, 1988.



ade O'Neill begins his college career this fall as a linebacker prospect...Two-time first-team All-Inland Empire and all-league selection for Chino Hills (Calif.) High (Coach Terry Roche)...Credited with 117 tackles (73 solo, 44 assisted), 11 tackles for loss, three fumble recoveries and two

Devin Newsome 24 Safety 5-10, 165, SO, 1V N. Highlands, Calif. **Kinesiology Major**

evin Newsome tops the opening fall depth chart at a safety position...Moved to safety after playing as a cornerback in 2007

... Appeared in the first 10 games and had starting assignments in the Idaho (10/6) and New Mexico State (11/10) victories... Credited with 15 tackles as a redshirt freshman...Was in on at least one stop in seven of his 10 games...Season-high four tackles, all solo, at Arizona State (8/31)...Spent the 2006 season on the Scout Team...Some weeks, he was a running back or option quarterback; other weeks, a defensive back...Named the 2005 Sierra Foothill League's Offensive Most Valuable Player while playing for Roseville (Calif.) High School (Coach Larry Cunha)...Led the league in scoring with 16 rushing touchdowns, averaged 7.3 yards per carry and threw for 900 yards as a senior Also lettered in basketball and track and field...The native of Roseville, Calif., was born on July 22, 1988.

2007 Academic All-WAC

2007 San Jose State Scholar-Athlete

Game-by-Game in 2007 Tackles										
Opponent	Solo	Assist								
Arizona State	4	0								
Kansas State	1	0								
Stanford	2	1								
Utah State	-	-								
UC Davis	-	-								
Idaho	0	1								
Hawai'i	-	-								
Fresno State	0	1								
Boise State	3	0								
New Mexico State	2	0								



NEWSOME'S CAREER DEFENSIVE STATISTICS YEAR G UT AT TOTAL TFL/YDS. SK FUM DEF 2006...Redshirt 2007...FR 10 12 33 15 0.0/00 0 1



interceptions in 2007...In on 87 tackles (42 solo, 45 assisted), recovered one fumble and came up with an interception... A running back who averaged 4.4 yards per carry and scored 16 touchdowns in three varsity seasons.

'Neill made official visits to Oregon State, Washington and Washington State during the recruiting season...Wants to be a college football coach...Older brother, Dane O'Neill, is a defensive end embarking on his junior season at UTEP...The native of Long Beach, Calif., was born on November 19, 1989.

Ryan Otten Tight End 6-5, 215, FR, HS Loomis, Calif. Major – Undeclared



yan Otten is a tight end candidate joining the Spartans this fall...A 2007 first-team All-NorCal selection by Scout.com...Led Del Oro High in Loomis, Calif. (Coach Casey Taylor) with 40 receptions for 813 yards and six touchdowns as a senior...First-team tight end on the 2007 Sacramento Bee's All-Metro team, a first-team all-league pick, his team's Most Valuable Player and a team captain...Concluded his playing career catching three passes in the KCRA-TV Holiday Classic All-Star Game in Sacramento...An outside linebacker credited with 31 tackles, four guarterback sacks and three interceptions his senior season...Named Del Oro's 2008 Athlete of the Year...A 2007 National Football Foundation High School Scholar-Athlete Award recipient...Mother, Laurie (Cruse) Otten, played softball for Sierra College and was a 2008 inductee into the college's Sports Hall of Fame...The native of Carmichael, Calif., was born on April 7, 1990.

> Khalil Paden (Pay-den) Wide Receiver 6-1, 165, FR, RS Chatsworth, Calif. Major - Undeclared



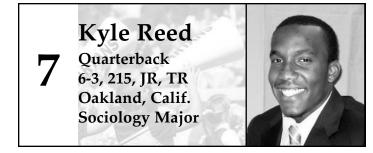
halil Paden hopes to be part of the wide receiver rotation in 2008... Joined the team last fall as a walk-on prospect and redshirted the season...Lettered in football (Coach Derek Hill), track and field and basketball at Cleveland High in Reseda, Calif...Played quarterback and running back scoring 13 touchdowns...Was an all-league defensive back in football and all-city sprinter in track and field...Is interested in becoming a coach...The Granada Hills, Calif., native was born on October 5, 1989.



S haheen Pourfallah tops the opening fall depth chart at the punting position...Joined the team last fall as a kicking specialist and redshirted the season...Lettered in football (Coach Sergio Diaz), soccer and baseball at Scripps Ranch High in San Diego...A baseball pitcher who also played right field...Had a career best 52-yard field goal during his high school career...Reached the end zone on 75 percent of his kickoffs...Interested in a banking career...The San Diego native was born on February 26, 1989.

50 Tracy Pugh Defensive End 6-4, 235, FR, HS Chino Hills, Calif. Business Management Major

Tracy Pugh is a defensive end hopeful joining the Spartans this fall...Chino Hills (Calif.) High (Coach Terry Roche) graduate...A 2006 second-team all-league pick after being credited with 45 tackles (21 solo, 24 assisted), 4.5 quarterback sacks and a fumble recovery...Two-sport letter winner was a member of the school's basketball team...Played in the 2008 East-West All-Star Game at Citrus College...The Los Angeles native was born on July 14, 1989.



yle Reed resumes his quest for playing time at quarterback when fall camp gets underway...A transfer from the University of California...Was competing for the job in spring practice, but was sidelined due to a foot injury...Enrolled at Cal in 2005 and redshirted the season...Did not see any game action in 2006...Graduate of McClymonds High in Oakland, Calif. (Coach Alonzo Carter)...One of the nation's top-ranked dual-purpose quarterbacks in 2004...A SuperPrep All-American, the #10-ranked signal caller by ESPN.com, the #5-ranked quar-

83



terback by Rivals.com and The Sporting News...2004 Contra Costa Times Cream of the Crop selection passed for 1,500 yards and 19 touchdowns as a senior, 1,100 yards and 10 touchdowns as a junior and 1,400 yards and 10 scores as a sophomore...Twosport letterwinner in track and field...Enjoys cooking as a hobby...The Oakland native was born on March 21, 1987.

70 Robbie Reed Center 6-3, 290, SO, SQ Claremont, Calif. Sociology Major

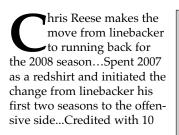


obbie Reed is competing for playing time at the center position...Appeared in three games in 2007 all in a reserve capacity...Has practiced at the guard positions...Redshirted the 2006 season... Two-sport letterwinner at Claremont (Calif.) High...Two-time all-league football selection ... Firstteam pick as a senior and a secondteam choice as a junior ... Compiled a 68-13 win-loss record in two seasons of wrestling...The Baseline League and C.I.F. heavyweight champion in 2005...Placed third at the C.I.F. Wrestling Championships his junior season...Attended Cheshire



Academy in Cheshire, Conn., before enrolling at San Jose State...Played football and was on the wrestling team...Enjoys listening to heavy metal and country music...Favorite artists include Kenny Chesney and Avenged Sevenfold...The native of Riverside, Calif., was born on June 8, 1987.

28 Running Back 5-9, 205, JR, 2V Mountain View, Calif. Radio-TV-Film Major



2006 Academic All-WAC 2005 Academic All-WAC 2006 San Jose State Scholar-Athlete



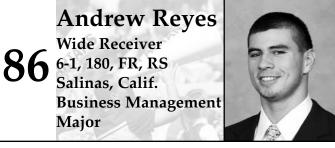
tackles as a reserve linebacker and special teams contributor in 2006...In on a tackle in six of the 11 games he played... Season high of three tackles came in the Fresno State win (12/2)...Notched six tackles in his first season at the major college level.

Game-by-Game in 2006										
Tackles										
Opponent	Solo	Assist								
Washington	1	0								
Stanford	-	-								
Cal Poly	0	2								
San Diego State	-	-								
Utah State	0	1								
Louisiana Tech	-	-								
New Mexico State	0	2								
Hawai'i	-	-								
Idaho	0	1								
Fresno State	1	2								
New Mexico	-	-								
Game-by-	Game ir	n 2005								
Ta	ckles									
Opponent	Solo	Assists								
Illinois	0	2								
San Diego State	0	1								
Nevada	1	2								
Hawai'i	-	-								
Louisiana Tech	-	-								
Fresno State	-	-								
New Mexico State	-	-								
Idaho	-	-								

Came-by-Came in 200

Rese was a 2004 honorable mention All-San Francisco Bay Area and first-team West Catholic Athletic League choice for St. Francis High in Mountain View, Calif. (Coach Mike Mitchell)...Played in the 2005 Charlie Wedemeyer All-Star Game...Enjoys movies featuring the Wayans brothers... Older brother is former University of Hawaii and Western Illinois tailback Charles Tharp...A fifth cousin of rap artist Snoop Dogg. Reese has an interest in film production or possibly high school teaching...A two-time academic All-WAC honoree...The native of Redwood City, Calif., was born on June 1, 1987.

R	REESE'S CAREER DEFENSIVE STATISTICS											
YEAR	G	UT	AT	TOTAL	SK	FUM	INT	DEF				
2005FR	8	1	5	6	0	0	0	0				
2006SO	11	2	8	10	0	1	0	0				
2007Rec	lshirt	:										
CAREER	19	3	13	16	0	1	0	0				



ndrew Reyes returns for 2008 as a wide receiver hopeful...Redshirted the 2007 season...Lettered in football (Coach Jeff Carnazzo), track and field and basketball at Palma High in Salinas, Calif....First-team all-league and allcounty pick in football...Averaged 11.6 yards every time he touched the football in 2006...Rushed 50 times for 389 yards and caught 20 passes for 426 yards...Long jumper, triple jumper and sprinter on the track and field team...The native of Salinas, Calif., was born on October 27, 1988.





illy Ring is competing for playing time as a safety...Joined the Spartans for 2008 spring practice from the College of San Mateo (Coach Larry Owens)...Enrolled at the University of Arizona in 2005 and redshirted the season...Lettered in football (Coach Mike Mitchell) at Saint Francis High in Mountain View, Calif....Dad, Bill Ring, was an Academic All-WAC honoree at Brigham Young University and played six seasons (1981-86) as a fullback for the San Francisco 49ers that won the 1982 and 1985 Super Bowls...The native of Redwood City, Calif., was born on February 6, 1987.

Raymond Rodriguez 46 Defensive End/Tight End 6-0, 245, FR, HS Boyle Heights, Calif. **Kinesiology Major**

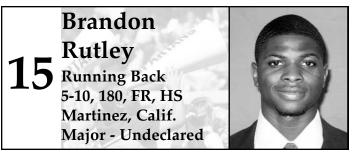
aymond Rodriguez begins his college career this fall as a defensive end and tight end candidate....Two-time All-C.I.F. choice from Los Altos High of Hacienda Heights, Calif., (Coach Greg Gano)...19 quarterback sacks (10 in 2006, nine in 2007) as a defensive end...40 pass receptions including 10 touchdown plays his junior and senior seasons...Caught 27 passes for 406 yards and scored eight touchdowns in 2006...Also lettered in basketball and swimming ... A two-year member of the school's Leadership Club... Interested in pursuing a college football coaching career...The native of Boyle Heights, Calif., was born on February 28, 1990.

> Norman Romero DL, 6-1, 265, SO, SQ South Gate, Calif. Aerospace **Engineering Major**



orman Romero returns to the Spartans as a defensive line candidate...Made his first major college appearance in the New Mexico State victory (11/10)...Redshirted the 2006 season as a walk-on...Received one of two Scout Team Player of the Year awards at the team's 2006 awards

banquet...Lettered in football and track and field at South Gate (Calif.) High ... Interested in working for an aviation company...The native of Los Angeles was born on November 11, 1987.



randon Rutley begins his college career as a running back prospect...Three-sport letter winner at Alhambra High in Martinez, Calif. (Coach Dave Silveira)...Rushed for more than 1,000 yards and scored more than 20 touchdowns in his junior and senior seasons... Rushed for 312 yards and scored three touchdowns against Acalanes High as a junior in 2005...A two-time all-league and San Francisco Chronicle All-Metro selection...The 2006 Contra Costa Times' East Bay Offensive Player of the Year....Mayor of Martinez, Calif., declared January 18, 2006 as "Brandon Rutley Day" ... Also lettered in basketball and was a sprinter on the track team...Was a youth sports coach in Martinez, Calif., for three years coaching 8-to-10 year olds in football, basketball and soccer...The Tuscaloosa, Ala., native was born on April 9, 1989.

> Louis Schuman Safety 6-0, 200, FR, HS Vallejo, Calif. **Kinesiology Major**



ouis Schuman is a safety candidate for the Spartans in 2008...Joined the team for 2008 spring practice...Lettered in football (Coach Steve Bluford), basketball and track and field at St. Ignatius Prep in San Francisco...Played running back, wide receiver and tight end in football...A sprinter in track and field...The Vallejo, Calif., native was born on July 9, 1989.

Did You Know?

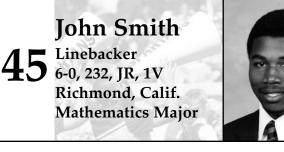
On November 12, 1955, San Jose State played at Washington State before an official paid attendance of 1. Due to a snow storm in the Pullman, Wash., area, game officials decided to let all spectators in for free. One person insisted on paying for his admission. The game ended in a 13-13 tie.








Robust of the season...Lettered in football (Coach Carlos Goni) at Fairfield (Calif.) High...Dad, Roy Smally, was a running back on the 1981 and 1982 San Jose State teams and went on to sign a free agent contract with the Denver Broncos...Twin brother, Fredrick, is a safety on the City College of San Francisco team...Interested in managing a juvenile correction facility...The native of San Jose was born on January 7, 1989.





Game-by-0 T	Game in ackles	2006
Opponent	Solo	Assist
Stanford	1	0
Cal Poly	0	2
San Diego State	-	-
Utah State	0	1
Game-by-0	Game in	2005
Г	ackles	
Opponent	Solo	Assist
Opponent E. Washington	Solo -	Assist -
	Solo - 0	Assist - 1
E. Washington	-	-
E. Washington Illinois	-0	- 1
E. Washington Illinois San Diego State	- 0 1	- 1 0
E. Washington Illinois San Diego State Hawai'i	- 0 1	- 1 0
E. Washington Illinois San Diego State Hawai'i Louisiana Tech	- 0 1	- 1 0

ohn Smith returns to the Spartans following a redshirt season in 2007...Competing for playing time at a linebacker position...Saw action in four games in 2006...Credited with four tackles...Two tackles against Cal Poly (9/23)...In 2005, played in eight games...Credited with four tackles...Received 2004 first-team All-Alameda Contra Costa League and team Most Valuable Player honors for DeAnza High in Richmond, Calif. (Coach George Pye)...Two-sport letterwinner was a sprinter and hurdler on the school's track and field team...School's Homecoming king in 2004...The San Francisco native was born on December 28, 1986.

SMITH'S CAREER DEFENSIVE STATISTICS G UT AT TOTAL INT DEF YEAR SK FUM 2005...FR 8 2 2 4 0 0 0 0 2006...SO 4 1 3 4 0 0 0 0 2007...Redshirt CAREER 12 3 5 8 0 0 0 0

The Spartans

98 Liam Smith Defensive Tackle 6-5, 250, JR, 1V Los Gatos, Calif. Philosophy Major



iam Smith is competing for playing time as a defensive end hopeful...Played in six games in 2007 and was credited with five tackles...Had 2.5 tackles for loss in 2007 and was one of five Spartans to record a tackle for loss in three consecutive games...Solo tackles for loss in the Fresno State (10/20) and Boise State (11/3) contests and an assisted stop behind the line


of scrimmage in the New

2007	Acad	lemic	All	-W.	AC

2007 San Jose State Scholar-Athlete

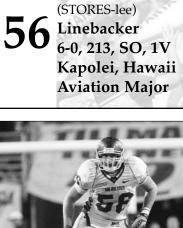
Game-by-Game in 2007 Tackles					
Opponent	Solo	Assist			
Arizona State	1	0			
Stanford	-	-			
UC Davis	0	1			
Fresno State	1	0			
Boise State	1	0			
New Mexico State	0	1			

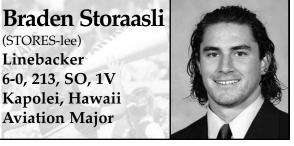
Mexico State triumph (11/10)...Spent the 2006 season at Santa Monica College (Coach Robert Taylor)...A second-team all-conference selection...Was in on 43 tackles and nine quarterback sacks...Lettered in football (Coach Butch Cattalico) and wrestling at Los Gatos (Calif.) High...Received first-team All-Central Coast Section honors and third-team all-state football recognition...2004 DeAnza Athletic League wrestling champion at 189 pounds...2007 Academic All-WAC honoree...The native of Santa Clara, Calif., was born on January 21, 1987.



SMITH'S CAREER DEFENSIVE STATISTICS								
YEAR	G	UT	AT	TOTAL	TFL/YDS.	SK	FUM	
2007SO	6	3	2	5	2.5/5	0	0	







2007 Academic

All-WAC

2007 San Jose State

Scholar-Athlete

Game-by-Game in 2007

Opponent

Arizona State

Kansas State Stanford

Utah State

UC Davis

Fresno State

New Mexico State

Louisiana Tech

Boise State

Nevada

Idaho Hawai'i Tackles

Solo Assist

2

0



B raden Storaasli returns for his second season as an outside linebacker...Played in every game in 2007 either at outside linebacker or on special teams...Starter

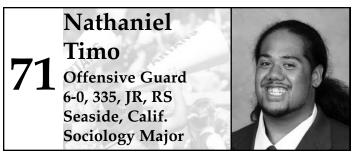
at Stanford (9/15) and contributed four tackles (2 solo, 2 assisted)...Season-best seven tackles (5 solo, 2 assisted) at Arizona State (8/31)...Joined the team as a walk-on in 2006 and redshirted the season...Lettered in football (Coaches Dean Nakagawa and Rudy Alejo), track and wrestling at Damien Memorial School in Honolulu, Hawaii...An all-league football selection ...The native of Honolulu, Hawaii, was born on April 20, 1988.

STORAASLI'S CAREER DEFENSIVE STATISTICS								
YEAR	G	UT	AT	TOTAL	SK	FUM	INT	DEF
2006Reds	shirt							
2007FR	12	8	5	13	0	0	0	1

Peyton Thompson Cornerback

5-11, 170, FR, HS Granite Bay, Calif. Kinesiology Major

Peyton Thompson is an all-purpose player joining the Spartans...A cornerback prospect...Two-time *Sacramento Bee* honorable mention All-Metro choice...Lettered in football (Coach Ernie Cooper) and track at Granite Bay (Calif.) High...Averaged 6.4 yards per carry, caught 21 passes for 292 yards, and averaged 25.7 yards a kickoff return in 2007...School record holder in the 400-yard dash with a 48.2 time...The native of Abilene, Texas, was born on September 26, 1990.



Athaniel Timo is back for 2008 as an offensive guard candidate...Joined the team in 2007 and redshirted the season...Played two seasons at Monterey Peninsula College (Coach Mike Rasmussen)...2006 first-team Region II allstate pick...Lettered in football (Coach Alfred Avila) and volleyball at Seaside (Calif.) High...All-Monterey County as a senior...Interested in a career in counseling or social work...The native of Seaside, Calif., was born on March 11, 1987.

Tiuke Tuipulotu

(Two-kay TOO-ee-pooh-low-too) Safety 5-10, 185, FR, HS Menlo Park, Calif. Kinesiology Major

Tiuke Tuipulotu is a safety hopeful joining the Spartans... A running back and safety at Serra High in San Mateo, Calif. (Coach Patrick Walsh)...A 2007 San Francisco Chronicle second-team All-Metro choice...First-team all-league honors as a senior with 49 tackles, 2.0 quarterback sacks and three pass break-ups...Second on his team with 76 tackles in his junior season...Rushed for 1,489 yards, averaged 8.7 yards per carry and scored 15 touchdowns his junior and senior seasons.

78 Andres Vargas Offensive Tackle 6-4, 280, FR, RS San Carlos, Calif. Major – Undeclared



Andres Vargas returns to the Spartans as an offensive tackle candidate...Redshirted the 2007 season...Lettered in football (Coach Mike Mitchell), wrestling and track and field at St. Francis High in Mountain View, Calif. ...First-team all-league tackle as a senior...Sixth and 15th in the shot put at the 2007 and 2006 California state high school track and field championships, respectively...2007 league wrestling champion and second at the Central Coast Section Championships at 285 pounds...Won two matches in the championship bracket at the state wrestling championships...The native of San Mateo, Calif., was born on January 23, 1989.

19

www.sjsuspartans.com

The Spartans

Antonio Walker Cornerback 5-8, 175, FR, RS

Cornerback 5-8, 175, FR, RS San Bernardino, Calif. Accounting Major

Chris Ward

San Jose, Calif.

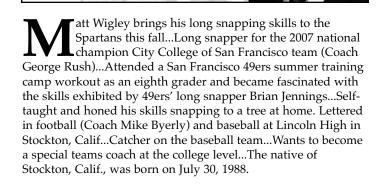
Kinesiology Major

81 Wide Receiver 5-11, 175, JR, JC

ntonio Walker is a cornerback prospect for 2008...Joined the team in the spring of 2007 and redshirted the season...Lettered in football (Coach Randy Jensen), wrestling and track and field at Pacific High in San Bernardino, Calif...All-league in football and wrestling...Captain of his wrestling team...Long jumper and triple jumper in track...The native of Los Angeles was born on August 3, 1988.

hris Ward is a wide receiver prospect in 2008...Joined the team for 2008 spring practice...Transfer from San Jose City College (Coach Carlton Connor)...Lettered in football (Coach Ed Buller) at Oak Grove High in San Jose...Credited with 36 tackles his senior season...Likes to bowl...The San Jose native was born on December 9, 1986.

51 Matt Wigley 52 Long Snapper 6-2, 230, JR, JC Stockton, Calif. Major – Undeclared







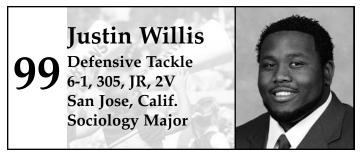
2007 Academic All-WAC 2007 San Jose State Scholar-Athlete

Game-by-Ga	nme i	in 2007	7
Recei	ving		
Opponent	No.	Yds.	TD
Arizona State	-	-	-
Kansas State	2	15	0
Stanford	-	-	-
Utah State	2	5	0
UC Davis	2	31	1
Idaho	1	12	0
Hawai'i	-	-	-
Fresno State	-	-	-
Boise State	-	-	-
New Mexico State	- 9	-	-
Louisiana Tech	1	10	0
Nevada	-	-	-

errance Williams returns for 2008 after playing his first full season of football since 2003...Starter against UC

Davis (9/29) and had his first touchdown reception, a 7-yard play, and his longest play of the season, 24 yards...Also had two receptions in the Kansas State (9/7) game and Utah State (9/21) win...Transfer from City College of San Francisco (Coach George Rush)...No playing time in 2006...Began his major college career at Eastern Illinois University in 2004 and redshirted the season... No game action as a redshirt freshman in 2005...Graduate of Noland High School in Miami, Fla...Lettered in football (Coach Nigel Dunn) and basketball...Played in the 2004 Dade County vs. Broward County All-Star Game...Interested in a high school coaching career...A 2007 academic All-WAC studentathlete...The native of Miami, Fla., was born on March 6, 1986.

	WILLIA	MS' RE	CEIVING	G STATIS	ΓICS	
YEAR	G	NO.	YDS.	AVG.	TD	LG
2007SO	12	8	73	9.1	1	24



ustin Willis is an energetic defensive lineman returning for his third season with the Spartans...Started five times in the nine games he played in 2007...Had at least one tackle in





The Spartans

eight of his nine contests...Major college high of eight tackles (1 solo, 7 assisted) in the Idaho win (10/6)...Notched his first sack for San Jose State against Hawai'i (10/12)...One of six freshman defensive lineman in the Spartans' 2006 bowl-winning season...Appeared in eight games and was credited with six tackles...Season-high two assisted tackles against Boise State (11/11)...A CalHi Sports 2004 second-team all-state pick and his league's Lineman of the Year playing for Valley Christian High in San Jose (Coach Mike Machado)...Two-sport letterwinner was a shot put and discus thrower in track and field ... A 2007 academic All-Western Athletic Conference selection...The native of Palo Alto, Calif., was born on July 19, 1987.

2007 Academic All-WAC 2007 San Jose State Scholar-Athlete

Game-by-Gar	ne in 2	007
Tack		
Opponent	Solo	Assist
Arizona State	1	3
Kansas State	0	2
Stanford	1	0
Utah State	0	2
UC Davis	-	-
Idaho	1	7
Hawai'i	1	0
Fresno State	2	1
Boise State	1	0
Game-by-Ga	me in 2	2006
Tack	des	
Opponent	Solo	Assist
Washington	-	-
Louisiana Tech	0	1
New Mexico State	1	0
Boise State	0	2
Hawai'i	0	1
Idaho	-	-
Fresno State	-	-
New Mexico	0	1

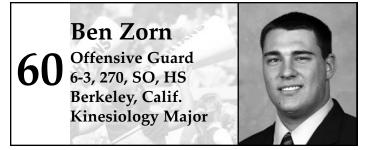


WILL	.IS′	CAR	EER	DEFEN	SIVE STAT	STI	CS	
YEAR	G	UT	AT	TOTAL	TFL/YDS.	SK	FUM	DEF
2006FR	8	1	5	6	0.0/0	0	0	0
2007SO	<u>9</u>	Z	<u>15</u>	<u>22</u>	1.0/11	<u>1</u>	<u>0</u>	<u>1</u>
CAREER	17	8	20	28	1.0/11	1	0	1

35 Philip Zavala Punter 6-1, 200, JR, JC San Bruno, Calif. Aviation Studies Major




Philip Zavala joins the Spartans this fall as a punting prospect...2006 first-team all-state choice who ranked sixth in the state with his 39.4 average for City College of San Francisco (Coach George Rush)...Averaged 37.4 yards per punt in his team's last eight games of 2007...Had nearly 25 percent of his punts called as fair catches at the community college level...Lettered in football (Coach Adam Hyndman), soccer and track at Capuchino High in San Bruno, Calif....A *San Francisco Chronicle* honorable mention All-Metro kicking specialist and the Ocean League special teams Player of the Year as a senior...Firstteam all-league selection in soccer and a sprinter and high jumper in track and field...Interested in a career as an architect or possibly joining the Air Force...The native of Redwood City, Calif., was born on January 23, 1988.



Ben Zorn is an offensive tackle prospect...Lettered in football (Coach Tom Horn) and basketball at George Mason High in Falls Church, Va....Two-time all-district and allregion selection...Served as a student trainer at George Mason High...Past recipient of the Most Outstanding Technical Award from the Arlington Career Center sports medicine course...Interested in a sports medicine career...The Vienna, Austria native was born on February 22, 1989.

64 Joe Zusin (ZOO-sin) Offensive Tackle 6-5, 310, SO, SQ Petaluma, Calif. Major - Undeclared





oe Zusin is in his fourth season as a Spartan offensive lineman...Played in five 2007 games...Starter at right tackle in the UC Davis victory (9/29)...Reserve lineman at Kansas State, at Boise State, New Mexico State win and Nevada victory...First game action was in the 2006 Louisiana Tech win (10/28)...2005 redshirt...2003 third-team all-state honors playing for Casa Grande High in Petaluma, Calif. (Coach Rick O'Brien)...A subject in the New

York Times' web site blog, 'Tierney Lab - Putting Ideas in Science to the Test,' on February 21, 2007...Subject matter dealt with faces and body language...Enjoys fixing cars...The Petaluma, Calif., native was born on June 2, 1985.





Aug. 30 at Spartan Stadium 5:00 p.m. (PDT)



Sept. 20 at Stanford Stadium TBA



Oct. 18 at Aggie Memorial Stadium 6:00 p.m. (MDT)



Nov. 8 at Spartan Stadium 5:00 p.m. (PST)



Sept. 6 at Memorial Stadium TBA



Sept. 27 at Aloha Stadium 6:00 p.m. (HST)



Oct. 24 at Spartan Stadium 6:00 p.m. (PDT) on ESPN2



Nov. 15 at Mackay Stadium 1:05 p.m. (PST)



2008 Opponents

Sept. 13 at Spartan Stadium 5:00 p.m. (PDT)



Oct. 11 at Spartan Stadium 5:00 p.m. (PDT)



Nov. 1 at the Kibbie Dome 2:00 p.m. (PDT)



Nov. 21 at Spartan Stadium 6:30 p.m. (PST) on ESPN2



2008 Opponents

GAME 1 UC DAVIS Aggies



August 30, 2008 • 5:00 p.m. (PDT) Spartan Stadium • San Jose, Calif.

QUICK FACTS

QUICK FACTS	
Location:Davis, CA 95616	,
Enrollment:	
Colors:Yale Blue & Gold	l
Conference:	l
Chancellor: Larry Vanderhoef	E
Athletics Director:Greg Warzecka	ł
Athletics Director's Phone:	7
TEAM INFORMATION	
2007 Record:	ś
2007 GWFC Record:1-3, 4th	
Offense:	
Defense:	3
Starters Returning (O/D/S):	
Lettermen Returning/Lost:	
Starters Lost (O/D/S):	
Stadium:	
COACHING STAFF	,
Und Coachi Poh Piezo	
Head Coach:Bob Biggs Alma Mater:UC Davis, 1973	, ,
Record At UC Davis:) \
Career Record:	
Football Office Phone:	
Assistant Coaches: Keith Buckley (Asst. HC/DB), Lou Bronzan	L
(DC), Greg Chapla (ST/RB), Mike Moroski (Co-OC/OL), Rich	
Scangarello (Co-OC/QB), Nevan Bergan (CB), Jason Gelber	
(DL), Eric Sanders (LB), Tres Sullivan (WR), Matt Wade (TE)	
SERIES RECORD- SJSU-3, UCD-3, 2 ties (scores on pg. 82)	
Last MeetingSpartans, 34-14; Sept. 29, 2007	7
MEDIA RELATIONS	
SID:Mike Robles	
SID Office Phone/Cell Phone:(530) 752-3680/(530) 979-1747	
Press Box Phone:	7
FAX Number:	ŀ
Email:merobles@ucdavis.edu	ι
Web site:	L
2008 Schedule	
Aug. 30@San Jose State	2
Sept. 6@Central Arkansas	3
Sept. 13PORTLAND STATE	3
Sept. 20@Montana	
Sept. 27@Northeastern	
Oct. 4NORTHERN COLORADO	
Oct. 11*SOUTHERN UTAH	
Oct. 18	
Oct. 25*NORTH DAKOTA	
Nov. 8	
Nov. 6	
Nov. 22@San Diego * - Great West Football Conference game	,
- Great West Football Conference game	

GAME 2 NEBRASKA Cornhuskers



September 6, 2008 • TBA Memorial Stadium • Lincoln, Neb.

QUICK FACTS

QUICK FACTS	
Location:Lincoln, NE 68588	
Enrollment:	
Colors:	
Conference:	
Chancellor:	
Athletics Director:	
Athletics Director's Phone:	
TEAM INFORMATION	
2007 Record:	
2007 Big 12 Record:	
Offense:	
Defense:	
Starters Returning (O/D/S):	
Lettermen Returning/Lost:	
Starters Lost $(O/D/S)$:	
Stadium:	
COACHING STAFF	
Head Coach:	
Alma Mater: Ohio State 1990	
Record At Nebraska:	
Carpor Pacard, 10 (1st season)	
Easthall Office Phone: (402) 742 2116	
Assistant Coaches: Barney Cotton (Assoc. HC/OL), Ted Gilmore	_
(Asst. HC/WR), Carl Pelini (DC/DL), Shawn Watson (OC/QB),	
Tim Beck (RB), Ron Brown (TE), Mike Ekeler (LB), John	
Papuchis (DE), Marvin Sanders (DB)	
SERIES RECORD – UN-1, SJSU-0	
Only MeetingCornhuskers, 49-13; Sept. 2, 2000 MEDIA RELATIONS	
Football SID:	
SID Office Phone/Cell Phone:(402) 472-2263/(402) 540-0274	
Press Box Phone:	
FAX Number:	
Email:	
Web site:www.huskers.com	
2008 Schedule	
Aug. 30WESTERN MICHIGAN	
Sept. 6SAN JOSE STATE	
Sept. 13 NEW MEXICO STATE	
Sept. 27VIRGINIA TECH	
Oct. 4*MISSOURI	
Oct. 11*@Texas Tech	
Oct. 18*@Iowa State	
Oct. 25*BAYLOR	
Nov. 1*@Oklahoma	
Nov. 8*KANSAS	
Nov. 15*@Kansas State	
Nov. 28*COLORADO	
* - Big 12 Conference game	
0	

GAME 3 SAN DIEGO STATE Aztecs



September 13, 2008 • 5:00 p.m. (PDT) Spartan Stadium • San Jose, Calif.

QUICK FACTS

Location:	
Enrollment:	
Colors:	Scarlet & Black
Conference:	Mountain West
President:	Dr. Stephen Weber
Athletics Director:	
Athletics Director's Phone:	
TEAM INFORMAT	
2007 Record:	
2007 MWC Record:	
Offense:	Multiple
Defense:	Multiple
Starters Returning (O/D/S):	
Lettermen Returning/Lost:	
Starters Lost $(O/D/S)$:	
Stadium:Qualcomm S	tadium (54,000 – grass)
COACHING STA	FF
Head Coach:	
Alma Mater:	
Alma Mater:Record At San Diego State:	
Career Record:	
Football Office Phone:	(619) 594-6769
Assistant Coaches: Bob Elliot (Asst. HC/	DC / ILB), Del Miller
(OC/QB), Chris Ash (DB), Jonathan Hin	nebauch (OL), Larry
Holton (RB), LeCharls McDaniel (WR),	Toby Neinas (OLB/ST),
Mike Nelson (DL), Brian Stark (TE)	2
SERIES RECORD - SJSU-17, SDSU-15,	, 2 ties (scores on pg. 82)
Last MeetingSpartar	ns, 31-10; Sept. 30, 2006
MEDIA RELATIO	
SID:	Mike May
SID Office Phone / Cell Phone:(619) 5	
Press Box Phone:	
FAX Number:	
Email:	.mmay@mail.sdsu.edu
Web site:	www.goaztecs.cstv.com
2008 Schedule	
Aug. 30	CAL POLY
Sept. 6	@Notre Dame
Sept. 13	@ San Jose State
Sept. 27	
Oct. 4	*@TCU
Oct. 11	
Oct. 18	
Oct. 25	
Nov. 1	
Nov. 8	
Nov. 15	
Nov. 22	
* - Mountain West Conference game	

GAME 4 STANFORD Cardinal



September 20, 2008 • TBA Stanford Stadium • Stanford, Calif. Bill Walsh Legacy Game

QUICK FACTS

2008 Opponents

QUICK FACTS	
Location:	Stanford, CA 94305
Enrollment:	
Colors:	Cardinal & White
Conference:	Pacific 10
President:	.Dr. John Hennessy
Athletics Director:	Bob Bowlsby
Athletics Director's Phone:	
TEAM INFORMATIO	
2007 Record:	
2007 Pacific 10 Record:	
Offense:	
Defense:	4-3
Starters Returning (O/D/S): Lettermen Returning/Lost:	
Lettermen Returning/Lost:	
Starters Lost $(O/D/S)$:	
Stadium:Stanford Stad	i_{11} (50.000 – grass)
COACHING STAFF	Gruce)
Head Coach:	Jim Harbaugh
Alma Mater:	Michigan 1986
Alma Mater: Record At Stanford: Career Record:	4-8 (1 season)
Caroor Record:	33 14 (4 soccors)
Football Office Phone:	(450) 722 4511
Assistant Coaches: Ron Lynn (Asst. HC/Co	DC Lance
Anderson (DL), Andy Buh (LB), Chris Dalr	
Drevno (TE), D.J. Durkin (ST/DE), David S	\mathbf{n} aw (UC/WK),
	···· (/ ··· //
Willie Taggart (RB), Clayton White (DB)	/
SERIES RECORD - S-47, SJSU-14, 1 tie	e (scores on pg. 82)
SERIES RECORD - S-47, SJSU-14, 1 tie Last MeetingCardinal	e (scores on pg. 82) , 37-0; Sept. 15, 2007
SERIES RECORD – S-47, SJSU-14, 1 tie Last MeetingCardinal MEDIA RELATIONS	e (scores on pg. 82) , 37-0; Sept. 15, 2007
SERIES RECORD – S-47, SJSU-14, 1 tie Last MeetingCardinal MEDIA RELATIONS SID:	e (scores on pg. 82) , 37-0; Sept. 15, 2007
SERIES RECORD – S-47, SJSU-14, 1 tie Last MeetingCardinal MEDIA RELATIONS SID: SID Office Phone/Cell Phone:(650) 721-	e (scores on pg. 82) , 37-0; Sept. 15, 2007 Jim Young 1989/(650) 644-8377
SERIES RECORD – S-47, SJSU-14, 1 tie Last MeetingCardinal MEDIA RELATIONS SID: SID Office Phone/Cell Phone:(650) 721- Press Box Phone:	e (scores on pg. 82) , 37-0; Sept. 15, 2007 Jim Young 1989/(650) 644-8377 (650) 723-4418
SERIES RECORD – S-47, SJSU-14, 1 tie Last MeetingCardinal MEDIA RELATIONS SID: SID Office Phone/Cell Phone:(650) 721- Press Box Phone: FAX Number:	e (scores on pg. 82) , 37-0; Sept. 15, 2007 Jim Young 1989/(650) 644-8377 (650) 723-4418 (650) 725-2957
SERIES RECORD – S-47, SJSU-14, 1 tie Last MeetingCardinal MEDIA RELATIONS SID: SID Office Phone/Cell Phone:(650) 721- Press Box Phone: FAX Number: Email:jfy	(scores on pg. 82) , 37-0; Sept. 15, 2007 Jim Young 1989/(650) 644-8377 (650) 723-4418 (650) 725-2957 roung@stanford.edu
SERIES RECORD – S-47, SJSU-14, 1 tie Last MeetingCardinal MEDIA RELATIONS SID: SID Office Phone / Cell Phone: (650) 721- Press Box Phone: FAX Number:	(scores on pg. 82) , 37-0; Sept. 15, 2007 Jim Young 1989/(650) 644-8377 (650) 723-4418 (650) 725-2957 roung@stanford.edu
SERIES RECORD – S-47, SJSU-14, 1 tie Last MeetingCardinal MEDIA RELATIONS SID: SID Office Phone / Cell Phone:(650) 721- Press Box Phone: FAX Number: Email:jfy Web site:w 2008 Schedule	e (scores on pg. 82) , 37-0; Sept. 15, 2007 Jim Young 1989/(650) 644-8377 (650) 723-4418 (650) 725-2957 roung@stanford.edu ww.gostanford.com
SERIES RECORD – S-47, SJSU-14, 1 tie Last MeetingCardinal MEDIA RELATIONS SID: SID Office Phone / Cell Phone: (650) 721- Press Box Phone: FAX Number: Email:jfy Web site:w 2008 Schedule Aug. 28	e (scores on pg. 82) , 37-0; Sept. 15, 2007 Jim Young 1989/(650) 644-8377 (650) 723-4418 (650) 725-2957 roung@stanford.edu ww.gostanford.com *OREGON STATE
SERIES RECORD – S-47, SJSU-14, 1 tie Last MeetingCardinal MEDIA RELATIONS SID: SID Office Phone/Cell Phone:(650) 721- Press Box Phone: FAX Number: Email:jfy Web site:w 2008 Schedule Aug. 28 Sept. 6	e (scores on pg. 82) , 37-0; Sept. 15, 2007 Jim Young 1989/(650) 644-8377 (650) 723-4418 (650) 725-2957 roung@stanford.edu ww.gostanford.com *OREGON STATE *@Arizona State
SERIES RECORD – S-47, SJSU-14, 1 tie Last MeetingCardinal MEDIA RELATIONS SID: SID Office Phone/Cell Phone:(650) 721- Press Box Phone: FAX Number: Email:jfy Web site:w 2008 Schedule Aug. 28 Sept. 6 Sept. 13	e (scores on pg. 82) , 37-0; Sept. 15, 2007 Jim Young 1989/(650) 644-8377 (650) 723-4418 (650) 725-2957 roung@stanford.edu ww.gostanford.com *OREGON STATE *@Arizona State @TCU
SERIES RECORD – S-47, SJSU-14, 1 tie Last MeetingCardinal MEDIA RELATIONS SID: SID Office Phone/Cell Phone:(650) 721- Press Box Phone: FAX Number: Email:jfy Web site:w 2008 Schedule Aug. 28 Sept. 6 Sept. 13	e (scores on pg. 82) , 37-0; Sept. 15, 2007 Jim Young 1989/(650) 644-8377 (650) 723-4418 (650) 725-2957 roung@stanford.edu ww.gostanford.com *OREGON STATE *@Arizona State @TCU
SERIES RECORD – S-47, SJSU-14, 1 tie Last MeetingCardinal MEDIA RELATIONS SID: SID Office Phone / Cell Phone:(650) 721- Press Box Phone: FAX Number:	e (scores on pg. 82) , 37-0; Sept. 15, 2007
SERIES RECORD – S-47, SJSU-14, 1 tie Last MeetingCardinal MEDIA RELATIONS SID: SID Office Phone/Cell Phone:(650) 721- Press Box Phone: FAX Number: Email:jfy Web site:w 2008 Schedule Aug. 28 Sept. 6 Sept. 13	e (scores on pg. 82) , 37-0; Sept. 15, 2007 Jim Young 1989/(650) 644-8377 (650) 723-4418 (650) 725-2957 roung@stanford.edu ww.gostanford.edu ww.gostanford.com *OREGON STATE *@Arizona State @TCU .SAN JOSE STATE *@Washington
SERIES RECORD – S-47, SJSU-14, 1 tie Last MeetingCardinal MEDIA RELATIONS SID: SID Office Phone/Cell Phone:(650) 721- Press Box Phone: FAX Number: Email:jfy Web site:w 2008 Schedule Aug. 28 Sept. 6 Sept. 13 Sept. 20 Sept. 27	e (scores on pg. 82) , 37-0; Sept. 15, 2007 Jim Young 1989/(650) 644-8377 (650) 723-4418 (650) 725-2957 roung@stanford.edu ww.gostanford.edu ww.gostanford.com *OREGON STATE *@Arizona State @TCU .SAN JOSE STATE *@Washington @Notre Dame
SERIES RECORD - S-47, SJSU-14, 1 tie Last Meeting Cardinal MEDIA RELATIONS SID: SID Office Phone/Cell Phone:(650) 721- Press Box Phone: FAX Number: Email:	e (scores on pg. 82) , 37-0; Sept. 15, 2007
SERIES RECORD - S-47, SJSU-14, 1 tie Last Meeting Cardinal MEDIA RELATIONS SID: SID Office Phone / Cell Phone:(650) 721- Press Box Phone: FAX Number: Email:	e (scores on pg. 82) , 37-0; Sept. 15, 2007 Jim Young 1989/(650) 644-8377 (650) 723-4418 (650) 725-2957 roung@stanford.edu ww.gostanford.com *OREGON STATE *@Arizona State @TCU .SAN JOSE STATE *@Washington @Notre Dame *@UCLA
SERIES RECORD - S-47, SJSU-14, 1 tie Last Meeting Cardinal MEDIA RELATIONS SID: SID Office Phone / Cell Phone: (650) 721- Press Box Phone: FAX Number:	(scores on pg. 82) , 37-0; Sept. 15, 2007 Jim Young 1989/(650) 644-8377 (650) 723-4418 (650) 725-2957 roung@stanford.edu ww.gostanford.edu ww.gostanford.com *OREGON STATE *@Arizona State @TCU .SAN JOSE STATE *@Washington @Notre Dame *@Wotre Dame *@UCLA SHINGTON STATE
SERIES RECORD - S-47, SJSU-14, 1 tie Last Meeting Cardinal MEDIA RELATIONS SID: SID Office Phone / Cell Phone:(650) 721- Press Box Phone: FAX Number: Email:	e (scores on pg. 82) , 37-0; Sept. 15, 2007 Jim Young 1989/(650) 644-8377 (650) 723-4418 (650) 725-2957 roung@stanford.edu ww.gostanford.edu ww.gostanford.com *OREGON STATE *@Arizona State @TCU .SAN JOSE STATE @Notre Dame
SERIES RECORD - S-47, SJSU-14, 1 tie Last Meeting Cardinal MEDIA RELATIONS SID: SID Office Phone / Cell Phone: (650) 721- Press Box Phone: FAX Number:	e (scores on pg. 82) , 37-0; Sept. 15, 2007
SERIES RECORD - S-47, SJSU-14, 1 tie Last Meeting Cardinal MEDIA RELATIONS SID: SID Office Phone / Cell Phone:(650) 721- Press Box Phone: FAX Number: Email:	e (scores on pg. 82) , 37-0; Sept. 15, 2007



2008 Opponents

GAME 5 HAWAI'I

Rainbow Warriors



September 27, 2008, 6:05 p.m. (HST) Aloha Stadium • Honolulu, Hawaii

QUICK FACTS

2010111	
Location:	
Enrollment:	
Colors:	
Conference:	
Chancellor:	
Athletics Director:	
Athletics Director's Phone: TEAM INFOR	
2007 Record:	
2007 WAC Record:	
Offense:	Rup & Shoot
Defense:	
Starters Returning (O/D/S):	
Lettermen Returning/Lost:	
Starters Lost (O/D/S):	14(7/7/0)
Stadium:	Stadium (50 000 – field turf)
COACHING	STAFF
Head Coach:	Greg McMackin
Alma Mater:	
Record At Hawai'i/Career Record	:
Football Office Phone:	
Football Office Phone: Assistant Coaches: Dave Aranda (I	DE), Alex Gerke (RB/OL), Cal
Lee (DC/LB), Ron Lee (OC/WR),	George Lumpkin (Asst. HC/
LB), Ikaika Malloe (DT/ST), Rich M	
Rolovich (QB), Brian Smith (OL)	TM
SERIES RECORD – SJSU-15, U	H-15, 1 tie (scores on pg. 82)
Last MeetingRainbow Warr	riors, 42-35, OT; Oct. 12, 2007
MEDIA REL	
SID:	
SID Office Phone / Cell Phone:(
Press Box Phone:	
FAX Number:	
Email:	
Web site:	
2008 Scho	
Aug. 30	
Sept. 6	
Sept. 13 Sept. 27	
Oct. 4	*@Erespo State
Oct. 11	
Oct. 17	
Oct. 25	
Nov. 1	
Nov. 8	
Nov. 22	
Nov. 29	°IDAHO
Dec. 6	WASHINGTON STATE
Dec. 6 * - Western Athletic Conference ga	WASHINGTON STATE

GAME 6 UTAH STATE Aggies



October 11, 2008 • 5:00 p.m. (PDT) Spartan Stadium • San Jose, Calif. Homecoming

QUICK FACTS

Location:	Logan, UT 84322
Enrollment:	
Colors:	Navy Blue & White
Conference:	
President:	Stan Albrecht
Athletics Director:	Scott Barnes
Athletics Director's Phone:	
TEAM INFOR	MATION
2007 Record:	
2007 WAC Record:	
Offense:	Multiple
Defense:	
Starters Returning $(O/D/S)$:	
Lettermen Returning/Lost:	
Lettermen Returning/Lost: Starters Lost (O/D/S):	
Stadium:Romney S	Stadium (25,513- sport turf)
CUACHING	JAFF
Head Coach: Alma Mater: Record At Utah State: Career Record:	Brent Guy
Alma Mater:	Oklahoma State, 1983
Record At Utah State:	
Career Record:	
Football Office Phone:	
Assistant Coaches: Jeff Copp (S), Da	
Johnson (DC/LB), Shaun Ĵoĥnson (RB), Danilo Robinson (DL),
John Rushing (CB), Tracy Smith (TH	E), Greg Stevens (WR), Vance
Vice (OL)	
SERIES RECORD – SJSU-19, US	U-10, 1 tie (scores on pg. 82)
Last MeetingSp	partans, 23-20; Sept. 22, 2007
MEDIA RELA	
Football SID:	Zach Fisher
SID Office Phone / Cell Phone:(4	
Press Box Phone:	
FAX Number:	
Email:	
Web site:wv	vw.utahstateaggies.cstv.com
2008 Sche	
Aug. 30 Sept. 6	@UNLV
Sept. 6	@Oregon
Sept. 13	
Sept. 20	*IDAHO
Oct. 3	
Oct. 11	
Oct. 18	
Oct. 25	
Nov. 1	
Nov. 8	
Nov. 15	
Nov. 29	
* - Western Athletic Conference gan	ne

GAME 7 NEW MEXICO STATE Aggies



October 18, 2008 • 6:00 p.m. (MDT) Aggie Memorial Stadium • Las Cruces, N.M.

QUICK FACTS

	Las Cruces, NM 88003
Enrollment:	
Colors:	Crimson & White
Conference:	WAC
Interim President:	Jim McDonough
Athletics Director:	Dr. McKinley Boston
Athletics Director's Phone:	
TEAM INFORMA	ATION
2007 Record:	
2007 WAC Record:	1-7, 8th
Offense:	Air Raid
Defense:	
Starters Returning (O/D/S): Lettermen Returning/Lost: Starters Lost (O/D/S):	
Lettermen Returning/Lost:	
Starters Lost (O/D/S):	
Stadium:Aggie Memorial	Stadium (30,343 – grass)
COACHING ST	TAFF
Head Coach:	Hal Mumme
Alma Mater:	
Alma Mater: Record At NMSU: Career Record:	
Career Record:	105-93-1 (17 seasons)
Football Office Phone:	(505) 646-2521
Assistant Coaches: Joe Lee Dunn (DC)	, Mike Fanoga (Assoc.
HC/DL), Gary Goff (Co-OC/WR), Ba	rris Grant (LB), Mason
Miller (Asst. HC/OL), Matt Mumme (Co-OC/QB), Kendall
Roberson (DB), Earnest Wilson (RB), E	
SERIES RECORD – SJSU-13, NM	SU-2 (scores on pg. 82)
Last MeetingSpar	
MEDIA RELAT	IONS
Football SID:	Tyler Dunkel
Football SID:	Tyler Dunkel) 646-2927/(575) 640-7270
Football SID:	Tyler Dunkel) 646-2927/(575) 640-7270
Football SID:	
Football SID:	Tyler Dunkel 646-2927/(575) 640-7270 (575) 646-2700 (575) 646-2425 tydunkel@nmsu.edu www.nmstatesports.com le NICHOLLS STATE @UTEP @UTEP @UTEP

GAME 8 BOISE STATE Broncos



October 24, 2008 • 6:00 p.m. (PDT) Spartan Stadium • San Jose, Calif.

QUICK FACTS

2008 Opponents

QUICK FACTS	
Location:	Boise, ID 83725
Enrollment:	
Colors:	Blue & Orange
Conference:	WAC
President:	.Dr. Robert Kustra
Athletics Director:	Gene Bleymaier
Athletics Director's Phone:	
TEAM INFORMATION	
2007 Record:	
2007 WAC Record:	
Offense:	Multiple
Defense:	
Starters Returning (O/D/S):	
Lettermen Returning/Lost:	
Starters Lost (O/D/S):	
Stadium:Bronco Stadium (32,000	
COACHING STAFF	,
Head Coach:	Chris Petersen
Alma Mater:	UC Davis, 1988
Record At Boise State: Career Record:	23-3 (2 seasons)
Football Office Phone:	(208) 426-1281
Assistant Coaches: Jeff Choate (RB/ST), Brya	n Harson
(OC/QB), Scott Huff (OL), Pete Kwiatkowsk	i (DL) Brent Pease
(Asst. HC/WR), Chris Strausser (TE), Viliam	
(ASSCITC/VIC), CIIIS Subussel (1L), VIIIalli	
	i iuivui (LD), jusuit
Wilcox (DC), Marcel Yates (DB)	
Wilcox (DC), Marcel Yates (DB) SERIES RECORD – BSU-8, SJSU-0 (sc	ores on pg. 82)
Wilcox (DC), Marcel Yates (DB) SERIES RECORD – BSU-8, SJSU-0 (sc Last MeetingBroncos,	ores on pg. 82)
Wilcox (DC), Marcel Yates (DB) SERIES RECORD – BSU-8, SJSU-0 (sc Last MeetingBroncos, MEDIA RELATIONS	ores on pg. 82) , 42-7; Nov. 3, 2007
Wilcox (DC), Marcel Yates (DB) SERIES RECORD – BSU-8, SJSU-0 (sc Last MeetingBroncos, MEDIA RELATIONS SID:	ores on pg. 82) , 42-7; Nov. 3, 2007 Max Corbet
Wilcox (DC), Marcel Yates (DB) SERIES RECORD – BSU-8, SJSU-0 (sc Last MeetingBroncos, MEDIA RELATIONS SID: SID Office Phone/Cell Phone:(208) 426-15	ores on pg. 82) , 42-7; Nov. 3, 2007 Max Corbet 515/(208) 859-6952
Wilcox (DC), Marcel Yates (DB) SERIES RECORD – BSU-8, SJSU-0 (sc Last MeetingBroncos, MEDIA RELATIONS SID: SID Office Phone / Cell Phone:(208) 426-15 Press Box Phone:	ores on pg. 82) , 42-7; Nov. 3, 2007 Max Corbet 515/(208) 859-6952 (208) 426-1408
Wilcox (DC), Marcel Yates (DB) SERIES RECORD – BSU-8, SJSU-0 (sc Last MeetingBroncos, MEDIA RELATIONS SID: SID Office Phone/Cell Phone:(208) 426-15 Press Box Phone: FAX Phone:	ores on pg. 82) , 42-7; Nov. 3, 2007 Max Corbet 515/(208) 859-6952 (208) 426-1408 (208) 426-1778
Wilcox (DC), Marcel Yates (DB) SERIES RECORD – BSU-8, SJSU-0 (sc Last MeetingBroncos, MEDIA RELATIONS SID: SID Office Phone/Cell Phone:(208) 426-15 Press Box Phone: FAX Phone: Email:mcord	ores on pg. 82) , 42-7; Nov. 3, 2007 Max Corbet 515/(208) 859-6952 (208) 426-1408 (208) 426-1778 pet@boisestate.edu
Wilcox (DC), Marcel Yates (DB) SERIES RECORD – BSU-8, SJSU-0 (sc Last MeetingBroncos, MEDIA RELATIONS SID: SID Office Phone/Cell Phone:(208) 426-15 Press Box Phone: FAX Phone: Email:mcorf Web site:www	ores on pg. 82) , 42-7; Nov. 3, 2007 Max Corbet 515/(208) 859-6952 (208) 426-1408 (208) 426-1778 pet@boisestate.edu
Wilcox (DC), Marcel Yates (DB) SERIES RECORD – BSU-8, SJSU-0 (sc Last MeetingBroncos, MEDIA RELATIONS SID: SID Office Phone/Cell Phone:(208) 426-15 Press Box Phone: FAX Phone: Email:mcorl Web site:www 2008 Schedule	ores on pg. 82) , 42-7; Nov. 3, 2007 Max Corbet 515/(208) 859-6952 (208) 426-1408 (208) 426-1778 pet@boisestate.edu .broncosports.com
Wilcox (DC), Marcel Yates (DB) SERIES RECORD – BSU-8, SJSU-0 (sc Last MeetingBroncos, MEDIA RELATIONS SID: SID Office Phone / Cell Phone:(208) 426-15 Press Box Phone: FAX Phone: Email:mcorf Web site:www 2008 Schedule Aug. 30	ores on pg. 82) , 42-7; Nov. 3, 2007 Max Corbet 515/(208) 859-6952 (208) 426-1408 (208) 426-1778 pet@boisestate.edu .broncosports.com IDAHO STATE
Wilcox (DC), Marcel Yates (DB) SERIES RECORD – BSU-8, SJSU-0 (sc Last Meeting MEDIA RELATIONS SID: SID Office Phone / Cell Phone: (208) 426-15 Press Box Phone: FAX Phone: Email: Web site: Www 2008 Schedule Aug. 30 Sept. 13	ores on pg. 82) , 42-7; Nov. 3, 2007 Max Corbet 515/(208) 859-6952 (208) 426-1408 (208) 426-1778 pet@boisestate.edu .broncosports.com IDAHO STATE OWLING GREEN
Wilcox (DC), Marcel Yates (DB) SERIES RECORD – BSU-8, SJSU-0 (sc Last Meeting MEDIA RELATIONS SID: SID Office Phone / Cell Phone: (208) 426-15 Press Box Phone: FAX Phone: Email:	ores on pg. 82) , 42-7; Nov. 3, 2007 Max Corbet 515/(208) 859-6952 (208) 426-1408 (208) 426-1778 pet@boisestate.edu .broncosports.com IDAHO STATE OWLING GREEN @Oregon
Wilcox (DC), Marcel Yates (DB) SERIES RECORD – BSU-8, SJSU-0 (sc Last Meeting Broncos, MEDIA RELATIONS SID: SID Office Phone / Cell Phone: 208) 426-15 Press Box Phone: FAX Phone: Email: mcorfl Web site: www 2008 Schedule Aug. 30 B Sept. 13 B Sept. 20 Cct. 1	ores on pg. 82) , 42-7; Nov. 3, 2007 Max Corbet 515/(208) 859-6952 (208) 426-1408 (208) 426-1778 pet@boisestate.edu .broncosports.com IDAHO STATE OWLING GREEN @Oregon OUISIANA TECH
Wilcox (DC), Marcel Yates (DB) SERIES RECORD – BSU-8, SJSU-0 (sc Last Meeting Broncos, MEDIA RELATIONS SID: SID Office Phone / Cell Phone: 208) 426-15 Press Box Phone: FAX Phone: Email: mcorfl Web site: www 2008 Schedule Aug. 30 B Sept. 13 B Sept. 20 Cot. 1 Oct. 11 @So	ores on pg. 82) , 42-7; Nov. 3, 2007 Max Corbet 515/(208) 859-6952 (208) 426-1408 (208) 426-1778 oet@boisestate.edu .broncosports.com IDAHO STATE OWLING GREEN @Oregon OUISIANA TECH uthern Mississippi
Wilcox (DC), Marcel Yates (DB) SERIES RECORD – BSU-8, SJSU-0 (sc Last Meeting Broncos, MEDIA RELATIONS SID: SID Office Phone / Cell Phone: (208) 426-15 Press Box Phone: FAX Phone: Email:	ores on pg. 82) , 42-7; Nov. 3, 2007 Max Corbet 515/(208) 859-6952 (208) 426-1408 (208) 426-1778 pet@boisestate.edu broncosports.com IDAHO STATE OWLING GREEN @Oregon OUISIANA TECH uthern Mississippi *HAWAI'I
Wilcox (DC), Marcel Yates (DB) SERIES RECORD – BSU-8, SJSU-0 (sc Last Meeting Broncos, MEDIA RELATIONS SID: SID Office Phone / Cell Phone: 208) 426-15 Press Box Phone: FAX Phone: Email: mcorl Veb site: www 2008 Schedule Aug. 30 B Sept. 13 B Sept. 20	ores on pg. 82) , 42-7; Nov. 3, 2007 Max Corbet 515/(208) 859-6952 (208) 426-1408 (208) 426-1408 (208) 426-1778 bet@boisestate.edu broncosports.com IDAHO STATE OWLING GREEN @Oregon OUISIANA TECH uthern Mississippi *HAWAI'I .*@San Jose State
Wilcox (DC), Marcel Yates (DB) SERIES RECORD – BSU-8, SJSU-0 (sc Last Meeting	ores on pg. 82) , 42-7; Nov. 3, 2007 Max Corbet 515/(208) 859-6952 (208) 426-1408 (208) 426-1778 bet@boisestate.edu tbroncosports.com IDAHO STATE OWLING GREEN @Oregon OUISIANA TECH uthern Mississippi *HAWAI'I .*@San Jose State
Wilcox (DC), Marcel Yates (DB) SERIES RECORD – BSU-8, SJSU-0 (sc Last Meeting	ores on pg. 82) , 42-7; Nov. 3, 2007 Max Corbet 515/(208) 859-6952 (208) 426-1408 (208) 426-1778 bet@boisestate.edu tbroncosports.com IDAHO STATE OWLING GREEN @Oregon OUISIANA TECH uthern Mississippi *HAWAI'I .*@San Jose State 'New Mexico State *UTAH STATE
Wilcox (DC), Marcel Yates (DB) SERIES RECORD – BSU-8, SJSU-0 (sc Last Meeting Broncos, MEDIA RELATIONS SID: SID Office Phone/Cell Phone: FAX Phone: Email: mcorl Web site: www 2008 Schedule Aug. 30 B Sept. 13 B Sept. 20 Cot. 1 Oct. 1 *L Oct. 17 % Nov. 1 *@ Nov. 15 Nov. 15	ores on pg. 82) , 42-7; Nov. 3, 2007 Max Corbet 515/(208) 859-6952 (208) 426-1408 (208) 426-1778 oet@boisestate.edu broncosports.com IDAHO STATE OWLING GREEN @Oregon OUISIANA TECH uthern Mississippi *HAWAI'I .*@San Jose State 'New Mexico State *UTAH STATE *@Idaho
Wilcox (DC), Marcel Yates (DB) SERIES RECORD – BSU-8, SJSU-0 (sc Last Meeting Broncos, MEDIA RELATIONS SID: SID Office Phone/Cell Phone: FAX Phone: Email: mcorl Web site: www 2008 Schedule Aug. 30 B Sept. 13 B Sept. 13 B Oct. 1 @So Oct. 17 Cot. 24 Nov. 1 *@ Nov. 15 Nov. 22	ores on pg. 82) , 42-7; Nov. 3, 2007 Max Corbet 515/(208) 859-6952 (208) 426-1408 (208) 426-1778 bet@boisestate.edu .broncosports.com IDAHO STATE OWLING GREEN @Oregon OUISIANA TECH uthern Mississippi *HAWAI'I .*@San Jose State New Mexico State *@Idaho *@Idaho *@Idaho *@Nevada
Wilcox (DC), Marcel Yates (DB) SERIES RECORD – BSU-8, SJSU-0 (sc Last Meeting Broncos, MEDIA RELATIONS SID: SID Office Phone/Cell Phone: FAX Phone: Email: mcorl Web site: www 2008 Schedule Aug. 30 B Sept. 13 B Sept. 20 Cot. 1 Oct. 1 *L Oct. 17 % Nov. 1 *@ Nov. 15 Nov. 15	ores on pg. 82) , 42-7; Nov. 3, 2007 Max Corbet 515/(208) 859-6952 (208) 426-1408 (208) 426-1778 bet@boisestate.edu .broncosports.com IDAHO STATE OWLING GREEN @Oregon OUISIANA TECH uthern Mississippi *HAWAI'I .*@San Jose State New Mexico State *@Idaho *@Idaho *@Idaho *@Nevada



2008 Opponents

GAME 9 IDAHO Vandals



November 1, 2008 • 2:00 p.m. (PST) Kibbie Dome • Moscow, Idaho

QUICK FACTS

Location:	
Enrollment:	
Colors:	Silver & Vandal Gold
Conference:	
Interim President:	Dr. Steven Daley-Laursen
Athletics Director:	Dr. Rob Spear
Athletics Director's Phone:	
TEAM INFO	
2007 Record:	
2007 WAC Record:	
Offense:	Single Back
Defense:	Multiple
Starters Returning (O/D/S):	
Lettermen Returning/Lost:	
Starters Lost $(O/D/S)$:	
Stadium:	Dome (16.000 – RealGrass Pro)
COACHIN	IG STAFF
Head Coach:	Robb Akey
Alma Mater:	
Record At Idaho:	1-11 (1 season)
Career Record:	1-11 (1 season)
Football Office Phone:	
Assistant Coaches: Steve Axman	(Asst. HC/OC), Luther Carr
(WR), Mark Criner (DC), Dan Fir	nn (OL), Al Genatone (LB),
Patrick Libey (DB), Johnny Nans	
(ST/RB), Jonathan Smith (QB)	
SERIES RECORD – SJSU-11,	UI-7, 1 tie (scores on pg. 82)
Last Meeting	
MEDIA RE	LATIONS
SID:	Becky Paull
SID Office Phone / Cell Phone:	.(208) 885-0245/(208) 669-0411
Press Box Phone:	
FAX Number:	
Email:	bpaull@uidaho.edu
Web site:	www.uiathletics.com
2008 Sci	hedule
Aug. 30	@Arizona
Sept. 6	
Sept. 13	WESTERN MICHIGAN
Sept. 20	*@Utah State
Sept. 27	
Oct. 4	
Oct. 11	
Oct. 18	*@ Louisiana Tech
Oct. 25	
Nov. 1	
Nov. 15	
Nov. 22	
* - Western Athletic Conference g	
C	



November 8, 2008 • 5:00 p.m. (PST) Spartan Stadium • San Jose, Calif.

QUICK FACTS

QUICK FACTS
Location:
Enrollment:
Colors:
Conference:WAC
President:Dr. Daniel Reneau
Athletics Director:Derek Dooley
Athletics Director's Phone:
TEAM INFORMATION
2007 Record:
2007 WAC Record:
Offense:
Defense:
Starters Returning (O/D/S):
Lettermen Returning /Lost: 41/15
Lettermen Returning/Lost:
Stadium:
COACHING STAFF
Head Coach:Derek Dooley
Alma Mater: Virginia 1990
Alma Mater:
Career Record:
Football Office Phone:
Assistant Coaches: Jimmy Brumbaugh (DL), Stan Eggen (LB),
Chino Fontenette (RB), Conroy Hines (WR), Terry Joseph (DB),
Pete Perot (OL), Eric Russell (TE/ST), Frank Scelfo (OC/QB),
Tommy Spangler (DC)
SERIES RECORD – SJSU-4, LTU-3 (scores on pg. 82)
Last MeetingBulldogs, 27-23; Nov. 17, 2007
MEDIA RELATIONS
Football SID:
SID Office Phone / Cell Phone:(318) 257-3144 / (318) 614-4513
Press Box Phone:
FAX Number:
Email:mbutler@latech.edu
Web site:www.latechsports.com
2008 Schedule
Aug. 30
Sept. 6@Kansas
Sept. 20SOUTHEASTERN LOUISIANA
Oct. 1*@Boise State
Oct. 11*@Hawai'i
Oct. 18* IDAHO
Oct. 25@Army
Nov. 1*FRESNO STATE
Nov. 8
Nov. 15*UTAH STATE
Nov. 22*@New Mexico State
Nov. 29*NEVADA
* - Western Athletic Conference game

2008 Opponents



GAME 11 NEVADA Wolf Pack



November 15, 2008 • 1:05 p.m. (PST) Mackay Stadium • Reno, Nev.

QUICK FACTS

Location: \ldots	
Enrollment:	
Colors:	
Conference:	
President:	
Athletics Director:	
Athletics Director's Phone:	
TEAM INFORM	
2007 Record:	
2007 WAC Record:	
Offense:	
Defense:	
Starters Returning (O/D/S):	
Lettermen Returning/Lost:	
Starters Lost (O/D/S):	
Stadium:Mackay St	
COACHING S	
Head Coach:	Chris Ault
Alma Mater:	Nevada, 1968
Record At Nevada:	191-85-1 (23 seasons)
Career Record:	
Football Office Phone:	
Assistant Coaches: Scott Baumgartne	
(DC/S), Jim House (DL), Chris Klena	
(RB), Cameron Norcross (TE/OL), Ba	
Ward (CB), Ken Wilson (Assoc. HC/	
SERIES RECORD – UN-12, SJSU-	
Last MeetingSpa MEDIA RELAT	
Football SID:	
SID Office Phone/Cell Phone::(775	
Press Box Phone:	
FAX Number:	
Email:	
Web site:w	
2008 Schedu	ule
Aug. 30	
Sept. 6	TEXAS TECH
Sept. 13	
Sept. 27	
Oct. 4	
Oct. 11	*NEW MEXICO STATE
Oct. 18	*UTAH STATE
Oct. 25	
Nov. 7	
Nov. 15	
Nov. 22	
Nov. 29	
* - Western Athletic Conference game	2

GAME 12 FRESNO STATE Bulldogs



November 21, 2008 • 6:30 p.m. (PST) Spartan Stadium • San Jose, Calif.

QUICK FACTS

Location:Fresno, Calif. 9	3740
Enrollment:	
Colors:Red &	
Conference:	VAC
President:Dr. John D. V	Velty
Athletics Director:Thomas	Boeh
Athletics Director's Phone:(559) 278-	3178
TEAM INFORMATION	
2007 Record:	
2007 WAC Record:	, 3rd
Offense:	tiple
Defense:	tiple
Starters Returning (O/D/S):16 (10/	6/0)
Lettermen Returning/Lost:	1/17
Starters Lost (O/D/S):	5/2)
Stadium:Bulldog Stadium (41, 031 – g	rass)
COACHING STAFF	
Head Coach:	Hill
Head Coach:Pat Alma Mater:UC Riverside,	1973
Record At Fresno State:	ons)
Career Record:	ions)
Football Office Phone:	3015
Assistant Coaches: John Baxter (Assoc. HC/ ST/WR), Dan	
Brown (DC), Derek Frazier (OL), Jeff Grady (TE), Kerry Lo	cklin
(DL), Doug Nussmeier (OC/QB), Will Plemons (LB), Tim	
Skipper (RB), Randy Stewart (DB)	
SERIES RECORD – FSU-36, SISU-33, 3 ties (scores on p	g. 82)
SERIES RECORD – FSU-36, SJSU-33, 3 ties (scores on p Last MeetingBulldogs, 30-0; Oct. 20,	
MEDIA RELATIONS	2007
	2007
SID:	2007 land
MEDIA RELATIONS SID:	land
SID Office Phone/Cell Phone: (559) 278-2509/(559) 287-	land 3304
SID Office Phone / Cell Phone: (559) 278-2509 / (559) 287- Press Box Phone:	land 3304 5951
SID Office Phone / Cell Phone:(559) 278-2509 / (559) 287- Press Box Phone:	land 3304 5951 4689
SID Office Phone / Cell Phone: (559) 278-2509 / (559) 287- Press Box Phone:	land 3304 5951 4689 .edu
SID Office Phone / Cell Phone: (559) 278-2509 / (559) 287- Press Box Phone:	land 3304 5951 4689 .edu
SID Office Phone / Cell Phone: (559) 278-2509 / (559) 287- Press Box Phone:	land 3304 5951 4689 .edu .com
SID Office Phone / Cell Phone: (559) 278-2509 / (559) 287- Press Box Phone:	land 3304 5951 4689 .edu .com
SID Office Phone / Cell Phone: (559) 278-2509 / (559) 287- Press Box Phone:	land 3304 5951 4689 edu .com tgers ISIN
SID Office Phone / Cell Phone: (559) 278-2509 / (559) 287- Press Box Phone:	land 3304 5951 4689 .edu .com tgers JSIN JEN
SID Office Phone / Cell Phone: (559) 278-2509 / (559) 287- Press Box Phone:	land 3304 5951 4689 .edu .com tgers JSIN Jedo CLA
SID Office Phone / Cell Phone: (559) 278-2509 / (559) 287- Press Box Phone:	land 3304 5951 4689 .edu .com tgers JSIN ledo CLA VAI'I
SID Office Phone / Cell Phone: (559) 278-2509 / (559) 287- Press Box Phone:	land 3304 5951 4689 .edu .com tgers JSIN ledo CLA VAI'I AHO
SID Office Phone / Cell Phone: (559) 278-2509 / (559) 287- Press Box Phone:	land 3304 5951 4689 .edu .com tgers VSIN ledo CLA VAI'I AHO State
SID Office Phone / Cell Phone: (559) 278-2509 / (559) 287- Press Box Phone:	land 3304 5951 4689 .edu .com tgers VSIN ledo CLA VAI'I AHO State Tech
SID Office Phone / Cell Phone: (559) 278-2509 / (559) 287- Press Box Phone:	land 3304 5951 4689 .edu .com tgers VSIN ledo CLA VAI'I AHO State Tech ADA
SID Office Phone / Cell Phone: (559) 278-2509 / (559) 287- Press Box Phone:	land 3304 5951 4689 .edu .com tgers VSIN ledo CLA VAI'I AHO State Tech ADA CATE
SID Office Phone / Cell Phone: (559) 278-2509 / (559) 287- Press Box Phone:	land 3304 5951 4689 .edu .com tgers JSIN ledo CLA VAI'I AHO State Tech ADA 'ATE State
SID Office Phone / Cell Phone: (559) 278-2509 / (559) 287- Press Box Phone:	land 3304 5951 4689 .edu .com tgers JSIN ledo CLA VAI'I AHO State Tech ADA 'ATE State



Opponent Series Scores

	Denis conice	0/01/57	4(7(A	10/00/00		I T	1.h	111/0/04	77 (Hama T)
	Davis series Jose State 3	9/21/57 10/31/59	46-7 (Away - L) 54-38 (Away - L)	10/28/00 11/3/01	57-48 (Away - W) 34-10 (Away - L)		laho series Jose State 11	11/3/34 11/24/39	7-7 (Home - T) 42-7 (Home - W)
	C Davis 3	10/15/60	34-20 (Away - W)	$\frac{11}{2}/01$	40-31 (Away - L)	Jan	Idaho 7	$\frac{11}{24}$	14-7 (Away - W)
	Ties 2	10/13/00	17-6 (Away - L)	$\frac{11}{2}$	13-10 (Home - L)		Ties 1	11/14/41	0-0 (Away - T)
	1103 2	11/17/62	21-9 (Away - L)	10/23/04	46-28 (Away - L)		1100 1	12/26/42	6-0 (Away - L)
1922	0-58 (L)	9/21/63	29-13 (Away - L)	10/22/05	45-38 (Home - L)	10/19/46	26-14 (Away - W)	11/2/46	13-2 (Home - W)
1929	13-0 (L)	9/26/64	10-8 (Away - L)	11/18/06	54-17 (Away - L)	10/20/51	40-7 (Away - L)	11/27/47	21-20 (Away - L)
1930	0-0 (T)	9/17/65	26-6 (Away - L)		12-35 (Home - L, OT)	9/18/53	34-6 (Home - W)	$\frac{11}{19}/48$	41-6 (Home - W)
1931	13-3 (L)	9/17/66	25-21 (Away - L)			11/2/54	38-7 (Away - W)	11/24/49	43-7 (Away - W)
11/19/32	19-7 (Home - W)	9/30/67	28-14 (Away - L)	Utah Sta	ate series (19-10-1)	11/1/58	41-6 (Away - W)	11/3/50	33-7 (Home - W)
11/11/33	20-9 (Away - W)	9/21/68	68-20 (Away - L)	1	Jose State 19	11/18/60	22-20 (Home - W)	10/6/51	32-6 (Away -W)
10/20/34	0-0 (Away - T)	9/20/69	63-21 (Away - L)	1	tah State 10	9/30/61	27-18 (Away - L)	10/10/52	40-6 (Home - W)
9/29/07	34-14 (Home - W)	9/19/70	34-3 (Away - L)		Ties 1	10/13/62	12-12 (Home - T)	10/3/53	27-21 (Away - W)
		11/13/71	13-12 (Away - W)			10/26/63	28-12 (Away - L)	11/19/54	28-0 (Home - W)
Neb	oraska series	9/16/72	44-0 (Away - L)	9/30/40	19-0 (Away - W)	9/19/64	3-0 (Home - L)	11/18/55	28-0 (Away - L)
San	Jose State 0	9/29/73	23-12 (Away - L)	9/26/41	30-0 (Home - W)	9/25/65	17-7 (Away - L)	11/22/56	30-14 (Home - L)
N	lebraska 1	9/28/74	21-21 (Away - T)	1/1/47	20-0 (Bowl - W)	11/5/66	21-7 (Home - W)	11/16/57	13-6 (Away - L)
		9/27/75	36-34 (Away - W)	9/18/54	20-0 (Home - W)	11/9/68	35-17 (Home - L)	11/15/58	48-6 (Home - W)
9/2/00	49-13 (Away - L)	9/25/76	28-23 (Away - L)	9/16/55	13-0 (Away - W)	9/9/78	31-14 (Home - W)	10/17/59	40-14 (Away - W)
		11/12/77	31-26 (Away - L)	9/15/62	29-18 (Home - L)	10/25/80	32-10 (Home - W)	11/11/60	27-12 (Home - L)
	ego State series	9/16/78	38-9 (Away - L)	10/5/63	20-0 (Away - L)	9/12/98	17-12 (Home - L)	11/18/61	36-27 (Away - L)
	Jose State 17	9/15/79	45-29 (Away - L)	10/2/65	35-8 (Home - L)	11/26/05	26-18 (Home - W)	11/10/62	20-14 (Home - L)
San I	Diego State 15	10/4/80	35-21 (Away - L)	11/12/66	27-7 (Away - L)	11/25/06	28-13 (Away - W)	11/16/63	56-27 (Home - W)
	Ties 2	9/19/81	28-6 (Away - W)	9/4/76	45-10 (Home - W)	10/6/07	28-20 (Home - W)	11/21/64	26-14 (Home - W)
11 /00 /05	24 0 (11 147)	9/18/82	35-31 (Away - W)	9/10/77	27-7 (Away - L)			11/20/65	24-18 (Away - L)
11/28/35	24-9 (Home -W)	9/24/83	23-10 (Away - W)	10/28/78	31-21 (Away - L)	1	ana Tech series	11/19/66	15-13 (Home - L)
9/24/36	14-6 (Away - L)	9/22/84	28-27 (Away - L)	9/8/79	48-48 (Home - T)		Jose State 4	11/18/67	35-30 (Away - W)
11/26/37	7-6 (Home - L)	9/14/85	41-7 (Away - L) 28-10 (Away - L)	11/22/80 10/24/81	44-38 (Home - L)	Lou	isiana Tech 3	9/28/68 11/21/70	25-21 (Home - W)
10/29/38	14-0 (Away - W)	9/20/86		10/24/81	27-24 (Away - W)	10/22/02	21 6 (Homo W)		27-19 (Home - L)
10/13/39	42-0 (Home - W)	9/26/87	24-17 (Away - W) 44-12 (Away - L)	$\frac{11}{20}$	49-26 (Home - W)	10/23/92 11/12/93	31-6 (Home - W)	9/18/71 9/30/72	14-7 (Away - L)
10/11/40 10/10/41	10-0 (Home - W)	10/8/88 9/30/89	44-12 (Away - L) 40-33 (Away - W)	11/5/83 10/6/84	22-15 (Away - L) 38-21 (Home - W)	10/6/01	27-6 (Away - W) 41-20 (Away - L)	9/15/73	23-21 (Home - L)
11/8/42	20-0 (Home - W)	9/29/90	29-23 (Away - W)	9/21/85	35-32 (Away - L)	11/9/02	41-20 (Away - L) 42-30 (Home - W)	9/13/73	24-6 (Away - W) 28-7 (Home - W)
11/16/46	26-0 (Home - W) 6-0 (Away - W)	9/26/92	37-13 (Away - V)	10/11/86	38-28 (Home - W)	10/29/05	31-14 (Away - L)	11/1/75	21-7 (Away - W)
10/25/47	32-7 (Away - W)	9/11/93	31-28 (Away - L)	10/31/87	24-14 (Away - W)	10/29/05 10/28/06	44-10 (Home - W)	10/23/76	21-7 (Home - W)
11/12/48	21-13 (Home - W)	9/17/94	51-20 (Away - L)	10/22/88	36-31 (Home - W)	11/17/07	27-23 (Away - L)	10/22/77	45-24 (Away - L)
11/12/49	40-0 (Away - W)	9/2/95	47-33 (Home - L)	11/11/89	36-31 (Away - W)	11/1/0/	27-25 (11wdy - E)	10/21/78	26-16 (Home - W)
9/29/50	26-0 (Home - W)	9/14/96	25-2 (Away - L)	10/20/90	34-27 (Home - W)	Ne	evada series	10/13/79	35-22 (Away - W*)
9/27/52	47-6 (Away -W)	9/6/97	28-12 (Away - L)	9/28/91	23-7 (Away - W)	1	Jose State 8	10/11/80	26-14 (Home - W)
10/20/56	27-27 (Away - T)	9/5/98	35-23 (Away - W)	10/24/92	27-25 (Away - W)	1	Nevada 12	10/3/81	65-33 (Away - W)
10/19/57	46-0 (Home - W)	10/2/99	44-39 (Away - W)	9/30/95	32-30 (Home - W)	-	Ties 2	10/23/82	39-27 (Home - L)
11/28/64	20-15 (Home - W)	9/9/00	40-27 (Away - W)	10/8/05	24-17 (Away - L)			10/8/83	41-23 (Away - W)
10/8/66	25-0 (Home - L)	12/1/01	41-14 (Home - L)	10/14/06	21-14 (Home - W)	1899	6-0 (L)	10/27/84	18-17 (Home - W)
10/26/68	48-6 (Away - L)	9/14/02	62-26 (Away - L)	9/22/07	23-20 (Away - W)	1900	0-0 (T)	10/12/85	37-17 (Away - L)
10/4/69	55-21 (Home - L)	9/6/03	31-10 (Away - L)			1931	18-0 (Away - L)	10/4/86	45-41 (Home - W)
10/17/70	32-6 (Away - L)	9/4/04	43-3 (Away - L)	New M	exico State series	11/5/32	0-0 (Home - T)	10/17/87	20-16 (Away - W)
11/6/71	45-7 (Home - W)	9/9/06	35-34 (Home - W)	San	Jose State 13	10/27/34	10-0 (Home - W)	10/29/88	17-15 (Home - L)
10/7/72	23-12 (Away - L)	9/15/07	37-0 (Away - L)	New	Mexico State 2	11/16/35	20-6 (Away - W)	11/4/89	31-30 (Away - L)
11/3/73	27-27 (Home - T)		-			10/7/39	28-0 (Home - W)	11/17/90	42-7 (Home - W)
10/19/74	40-14 (Away - L)	Ha	wai'i series	9/1/84	14-0 (Away - W)	11/30/40	30-7 (Home - W)	11/23/91	31-28 (Away - L)
11/15/75	31-7 (Home - W)	San	Jose State 15	9/7/85	32-3 (Home - W)	11/8/41	20-19 (Home - L)	9/3/94	45-13 (Away - L)
11/6/76	30-17 (Away - L)	I I	Hawai'i 15	11/1/86	45-7 (Away - W)	9/24/48	39-0 (Home - L)	10/12/96	28-18 (Away - L)
12/3/77	37-34 (Home - L)		Ties 1	10/10/87	57-6 (Home - W)	11/7/92	39-35 (Home - W)	11/1/97	53-12 (Home - L)
10/21/95	49-20 (Away - L)	Cai	ncellations 1	9/3/88	51-0 (Away - W)	11/6/93	46-45 (Away - L)	11/21/98	24-21 (Away - L)
11/2/96	49-20 (Home - L)			10/28/89	34-6 (Home - W)	10/22/94	42-10 (Home - L)	11/20/99	63-12 (Away - L)
11/8/97	48-21 (Away - L)	12/4/36	13-8 (Away -W)	11/10/90	56-20 (Away - W)	11/18/95	45-28 (Away - L)	11/24/00	37-6 (Home - L)
11/14/98	34-6 (Home - L)	12/4/37	7-6 (Away - W)	10/12/91	39-13 (Home - W)	11/21/00	49-30 (Away - W)	11/23/01	40-21 (Away - L)
9/24/05	52-21 (Away - L)	12/3/38	13-12 (Away - L)	11/21/92	34-24 (Home - L)	11/10/01	64-45 (Home - W)	11/23/02	19-16 (Home - L)
9/30/06	31-10 (Home - W)	12/16/41	Cancelled (Away)	10/16/93	52-13 (Away - W)	10/19/02	52-24 (Away - L)	11/15/03	41-7 (Away - L)
		9/23/55	34-0 (Home - W)	11/5/94	24-21 (Home - L)	9/18/03	42-30 (Home - L)	11/27/04	62-28 (Home - L)
	nford series	11/30/56	20-0 (Away - L)	11/5/95	38-37 (Away - W)	11/6/04	42-24 (Away - L)	11/5/05	45-7 (Away - L)
	Jose State 14	11/30/57	12-0 (Away - W)	11/19/05	27-10 (Home - W)	10/1/05	30-23 (Home - L)	12/2/06	24-14 (Home - W)
5	tanford 47	9/27/58 10/3/59	8-6 (Home - L) 44-14 (Home - W)	11/4/06	31-21 (Away - W)	10/21/06	23-7 (Away - L)	10/20/07	30-0 (Away - L)
	Ties 1	10/3/39 12/2/60	44-14 (Home - W) 48-6 (Away - W)	11/10/07	51-17 (Home - W)	11/24/07	27-24 (Home - W)	* - game fo	rfeited to Fresno
1900	35-0 (Home - L)	12/2/60	48-8 (Away - W) 19-0 (Away - W)	Boie	se State series	From	10 State series		nference action
1900	24-0 (Away - L)	11/25/72	28-14 (Away - L)		n Jose State 0	1	Jose State 33	State by con	nerence action
9/23/33	27-0 (Away - L)	11/24/73	23-3 (Away - W)		oise State 8		sno State 36		
9/22/34	48-0 (Away - L)	11/9/74	32-11 (Away - W)	"	one once o		Ties 3		
9/28/35	35-0 (Away - L)	11/29/75	30-20 (Away - L)	10/14/78	30-15 (Away - L)		11000		
9/18/48	26-20 (Away - L)	9/11/76	48-7 (Home - W)	11/17/01	56-6 (Away - L)	1921	14-2 (W)		
9/17/49	49-0 (Away - L)	11/5/77	24-14 (Home - W)	10/26/02	45-8 (Home - L)	1925	23-7 (L)		
9/23/50	33-16 (Away - L)	10/7/78	25-11 (Away - L)	10/25/03	77-14 (Away - L)	1926	34-0 (L)		
9/29/51	26-13 (Away - L)	9/17/88	36-27 (Away - L)		6-49 (Home - L, 2OT)	1927	10-7 (L)		
11/1/52	35-13 (Away - L)	11/16/91	35-35 (Home - T)	10/15/05	38-21 (Away - L)	1929	26-14 (W)		
11/14/53	54-0 (Away - L)	11/9/96	38-17 (Away - W)	11/11/06	23-20 (Home - L)	1930	27-12 (L)		
11/13/54	19-14 (Away - W)	11/15/97	38-14 (Home - W)	11/3/07	42-7 (Away - L)	1931	32-0 (L)		
10/29/55	34-18 (Away - L)	11/7/98	45-17 (Away - W)			10/22/32	0-0 (Home - T)		
10/13/56	40-20 (Away - L)	11/6/99	62-41 (Home - L)			11/18/33	18-7 (Away - W)		
		-		-		-		-	






San Jose State at Arizona State Sun Devil Stadium, Tempe, Ariz. September 1, 2007 54,405 in attendance

Tempe, Ariz.----The season-opener for San Jose State and Arizona State marked the 11th time Dick Tomey and Dennis Erickson have faced each other as head coaches. Erickson, the new Sun Devils' coach, was an assistant at San Jose State from 1979-81 and added Tomey to his San Francisco 49ers staff in 2002.

Arizona State gave Erickson his sixth headto-head win over Tomey with tailback Ryan Torain rushing for three first-half touchdowns and 123 yards total on 17 carries in a 45-3 win over San Jose State.

San Jose State's first score of the season came on a 28-yard Jared Strubeck field goal with 3:47 in the first quarter. The drive started following safety Jonathan Harris' fumble recovery. Linebacker Matt Castelo forced the fumble on tight end Ryan Miller's reception.

Arizona State controlled the football throughout the game rushing 53 times and keeping possession for 37:10. San Jose State managed just seven first downs and punted eight times against the Sun Devils.



Jared Strubeck accounted for the Spartans' scoring.

	1.00				
SCORE BY QUARTERS	1	2	3	4	TOTAL
San Jose State	3	0	0	0	3
Arizona State	10	21	7	7	45
		K.M.			
SCORING SUMMARY		50	QT	R./TIME	SJSU-ASU
ASU-Torain, 1-yard run (Weber l	kick)		1	/10:44	0-7
SJSU-Strubeck, 28-yard field goa	1	177		1/3:47	3-7
ASU-Weber, 44-yard field goal				1/1:04	3-10
ASU-Torain, 13-yard run (Weber	kick)		2	/11:29	3-17
ASU-Jones, 27-yard pass from Ca	arpenter	(Weber k	ick)	2/8:58	3-24
ASU-Torain, 3-yard run (Weber I	kick)			2/0:27	3-31
ASU-Taylor, 11-yard pass from C	kick) 3	/10:21	3-38		
ASU-Pettes, 5-yard pass from Su	llivan (V	Veber kicł	<) 4	4/8:47	3-45
TEAM STATISTICS				SJSU	ASU
First Downs				7	33
Rushes-Yards				26-40	53-250
Passing Yards				. 75	270
Passes			1	1-23-2	23-32-0
Total Offense				. 115	520
Avg. Per Play				. 2.3	6.1
Punts-Avg.				8-45.5	2-41.0
Fumbles-Lost				. 1-0	2-1
Penalties-Yards				3-30	6-45
Punt Returns-Yards				1-17	4-46
Kick Returns-Yards				8-152	1-21
Possession Time				22:50	37:10
INDIVIDUAL STATISTICS					

Rushing

San Jose State: Tafralis, 6-19; Island, 2-13; Collins, 4-10; J.T. Callier, 6-9; La Secla, 2-1; Y. Davis, 1-1; Avila, 2-(-2), S. Flynn, 3-(-11).

Arizona State: Torain, 17-123; Herring, 16-76; Jones, 13-38; Sullivan, 2-4; Carpenter, 2-1; Ptacek, 2-0; Team, 1-8.

Passing

San Jose State: Tafralis, 5-13-2-39; S. Flynn, 4-6-0-19; La Secla, 2-4-0-17. Arizona State: Carpenter, 14-20-0-197; Sullivan, 9-12-0-73.

Receiving

San Jose State: Richmond, 5-32; J.T. Callier, 2-19; K. Flynn, 1-10; Jurovich, 1-9; Marah, 1-3; French, 1-2.

Arizona State: Jones, 4-63; Williams, 3-63; Gray, 3-29; Taylor, 3-21; McGaha, 2-33; Kimbrough, 2-27; Thompson, 2-18; Torain, 1-9; Pettes, 1-5; Miller, 1-3; Herring, 1-(-1).

San Jose State at Kansas State Bill Snyder Stadium, Manhattan, Kan. September 8, 2007 45,545 in attendance

Manhattan, Kan.----Kansas State (1-1) pulled away from San Jose State (0-2) with 17-fourth quarter points en route to a 34-14 non-conference victory.

For the second game in a row, the Spartans used four quarterbacks. Starter Adam Tafralis, who completed 16-of-20 for 134 yards, hooked up with wide receiver Jalal Beauchman on a 20-yard play in the second quarter to cut the deficit to 10-7. The San Jose State drive was set up by Dwight Lowery's first interception of the season. A Lowery read on a second-half Kansas State pass play helped Christopher Owens come up with his first interception in 2007.

Tafralis would see action as a wide receiver in the second half and caught three passes. The Spartans' final score in the game came on a 21yard pass play from redshirt freshman Jordan La Secla to running back Jacob French.



Jalal Beauchman scored the Spartans' first TD in 2007.

Wide receiver Kevin Jurovich gave the first indication of big things the rest of the season with 10 receptions for 82 yards and two carries for 13 y

with 10 receptions	for 82	yards	and two	carries	for 13	yards.

SCORE BY QUARTERS	1	2	3	4	TOTAL
San Jose State	0	7	0	7	14
Kansas State	10	7	0	17	34
SCORING SUMMARY		Constraints of the	ОТ	R./TIME	SISU-KSU
KSU-Rossman, 26-yard field go	-1		~	/10:40	0-3
KSU-Murphy, 15-yard pass from		(Decema)		/ 10:40	0-3
KSO-Murphy, 13-yard pass from	n Freeman	I (ROSSIII		1/5:02	0-10
CICLI Pooushman 20 ward mass	fuore Tofu	lie (Churd		,	0-10
SJSU-Beauchman, 20-yard pass	from faire	ans (Stru		к) 2/5:46	7-10
VCU Encomen 1 yand mun (Door	man kisk		(· · ·	2/3:40	7-10
KSU-Freeman, 1-yard run (Ross	sman kick)			2/1:26	7-17
KSU-Johnson, 4-yard run (Rossi	man kick)			/14:23	7-17 7-24
KSU-Rossman, 43-yard field go				/ 14.23	7-24 7-27
KSU-Murphy, 21-yard run (Ros)		4/7:31	7-34
SJSU-French, 21-yard pass from				±/7.31	7-34
5J50-Hench, 21-yard pass from	La Secia (SHUDECK		4/4:31	14-34
				1/1.01	14.04
TEAM STATISTICS				SJSU	KSU
First Downs				20	25
Rushes-Yards				31-73	27-153
Passing Yards				220	272
Passes			2	28-41-0	25-36-2
Total Offense				293	425
Avg. Per Play				4.1	6.7
Punts-Avg				7-34.4	3-44.0
Fumbles-Lost				0-0	2-0
Penalties-Yards				10-53	9-96
Punt Returns-Yards				1-(-6)	3-27.0
Kick Returns-Yards				.5-96	3-62
Possession Time				.33:09	24:51

INDIVIDUAL STATISTICS

Rushing

San Jose State: Eden, 7-33; Tafralis, 8-20; Jurovich, 2-13; La Secla, 2-5; French, 5-3; ISland, 1-2; S. Flynn, 5-0; Hunsucker, 1-(-3).

Kansas State: Johnson, 15-111; Murphy, 1-21; Patton, 6-19; Reed, 2-6; Petrie, 1-2; Freeman, 2-(-6).

Passing

San Jose State: Tafralis, 16-20-0-134; Eden, 6-13-0-26; S. Flynn, 4-5-0-31; La Secla, 2-3-0-29.

Kansas State: Freeman, 25-36-2-272.

Receiving

San Jose State: Jurovich, 10-82; Beauchman, 5-40; Tafralis, 3-25; Elledge, 3-7; French, 2-18; Williams, 2-15; Richmond, 1-28; Marah, 1-5; J.T. Callier, 1-0. Kansas State: Nelson, 6-82; Murphy, 6-72; Mastrud, 5-49; Pooschke, 4-26; Johnson, 2-11; Gonzalez, 1-21; Wilson, 1-11.



San Jose State at Stanford Stanford Stadium, Stanford, Calif. September 15, 2007 36,144 in attendance

Stanford, Calif.----Stanford (1-1) played its best game since 2005 rushing for 276 yards as part of a 506-yard offensive output, and defeated San Jose State, 37-0, in The Bill Walsh Legacy Game.

The Spartans (0-3) kept the Cardinal out of the end zone in the first half. Three Derek Belch field goals accounted for Stanford's 9-0 halftime lead. Belch had a memorable night with kicks of 52, 37 and 50 yards.

The Cardinal cemented their claim on a victory with three touchdowns in a 5:12 span of the fourth quarter.

For the second time in three games, the Spartans were forced to punt eight times. Stanford's 37:17 possession time was the most for the Cardinal in a 2007 game.

Adam Tafralis passed for 130 yards, completing 12 of 24 tosses. Wide receiver David Richmond and tight end Jeff Clark each had four receptions. Dominique Hunsucker moved from safety to running back and finished with 26 yards on 10 carries.

SCORE BY QUARTERS

ocone bi goinnieno	-	-	0	-	TOTIL
San Jose State	0	0	0	0	0
Stanford	3	6	7	21	37
SCORING SUMMARY	PT 2		Q	TR./TIME	SJSU-S
S-Belch, 52-yard field goal	D			1/6:51	0-3
S-Belch, 37-yard field goal				2/9:54	0-6
S-Belch, 50-yard field goal				2/0:31	0-9
S-Gerhart, 13-yard run (Belch kic	ck)			3/11:04	0-16
S-Sherman, 46-yard pass from Os	strander	Belch kic	k)	4/14:52	0-23
S-Kimble, 14-yard run (Belch kic	k)			4/13:36	0-30
S-Gunder, 27-yard pass from Ost	rander (E	Belch kick)	4/9:40	0-37
	1 A M				
TEAM STATISTICS	41 J-I			SJSU	S
First Downs				10	26
Rushes-Yards				32-25	48-276
Passing Yards			<i>.</i>	131	230
Passes				.13-28-1	19-30-1
Total Offense				163	506
Avg. Per Play				2.7	6.5
Punts-Avg.				8-39.6	2-40.5
Fumbles-Lost				1-0	1-0
Penalties-Yards				4-20	6-60
Punt Returns-Yards				1-7	4-20
Kick Returns-Yards				8-165	1-27
Possession Time				22:43	37:17

Christopher Owens came up

with an interception at

Stanford.

TOTAL

INDIVIDUAL STATISTICS

Rushing

San Jose State: Hunsucker, 10-26; Jurovich, 2-20; Eden, 2-2; Tafralis, 4-1; J.T. Callier, 2-(-1); Island, 2-(-4); S. Flynn, 3-(-12).

Stanford: Gerhart, 12-140; Kimble, 19-80; Stewart, 5-19; McGraw, 3-18; Pritchard, 1-18; Evans, 4-12; Ostrander, 2-(-7); Team, 2-(-4).

Passing

San Jose State: Tafralis, 12-24-1-130; S. Flynn, 1-3-0-1; Eden, 0-1-0-0. Stanford: Ostrander, 18-28-1-220; Pritchard, 1-2-0-10.

Receiving

San Jose Štate: Richmond, 4-38; Clark, 4-31; Jurovich, 1-41; French, 1-8; K. Flynn, 1-8; Elledge, 1-5.

Stanford: Sherman, 4-71; Bradford, 4-41; Moore, 2-29; Dray, 2-19; Baldwin, 2-16; Ladner, 2-14; Gunder, 1-27; Evans, 1-10; Kimble, 1-3.

San Jose State at Utah State Romney Stadium, Logan, Utah September 22, 2007 13,685 in attendance

Logan, Utah----Adam Tafralis led San Jose State (1-3, 1-0 WAC) on a 6-play, 83-yard drive with less than two minutes to go as the Spartans posted a come-from-behind 23-20 win over Utah State in the Western Athletic Conference opener for both teams.

Tafralis completed 4-of-6 in the deciding possession hitting wide receivers Kyle Flynn for gains of 17 and 11 and Jalal Beauchman for 24 yards before teaming up with David Richmond on a 31-yard scoring play with 0:53 left in the game. The San Jose State signal caller threw for a career best 426 yards and three touchdowns and Richmond caught a season-high 10 passes for 180 yards and two touchdowns.

Utah State (0-4, 0-1 WAC) overcame a 9-0 second-quarter deficit and led 20-16 with 6:52 to go after Derrvin Speight's 1-yard run.

The San Jose State defense yielded a season-low 253 yards and stopped the Aggies on three downs late in the fourth quarter to set up the late-game heroics.



Adam Tafralis led a fourthquarter comeback.

SCORE BY OUARTERS	1	2	3	4	TOTAL
San Jose State	6	10	0	7	23
Utah State	0	13	0	7	20
			3		
SCORING SUMMARY			QTR./T	IME	SJSU-USU
SJSU-Callier, Jr., 2-yard pass from T	afralis (F	Run failed)	1/11:	42	6-0
SJSU-Strubeck, 31-yard field goal			2/13:	37	9-0
USU-Robinson, 82-yard kickoff retu	ırn (Calc	lwell kick)	2/13:	26	9-7
SJSU-Richmond, 24-yard pass from	Tafralis	(Strubeck	kick)		
			2/5:	19	16-7
USU-Caldwell, 22-yard field goal		1	2/2:4	48	16-10
USU-Caldwell, 37-yard field goal			2/1:4	40	16-13
USU-Speight, 1-yard run (Caldwell	kick)		4/6:	12	16-20
SJSU-Richmond, 31-yard pass from	Tafralis	(Strubeck	kick)		
			4/0:5	53	23-20
TEAM STATISTICS			SJS	U	USU
First Downs					15
Rushes-Yards					39-175
Passing Yards					78
Passes					11-21-2
Total Offense					253
Avg. Per Play			6.6		4.2
Punts-Avg					6-42.2
Fumbles-Lost			1-0		0-0
Penalties-Yards			8-64	1	10-86
Punt Returns-Yards					3-79
Kick Returns-Yards			2-42	2	4-194
Possession Time			33:4	0	26:20

INDIVIDUAL STATISTICS

Rushing

San Jose State: French, 15-74; Hunsucker, 8-16; Tafralis, 3-14; Beauchman, 1-6; Jurovich, 1-(-2); Team, 4-(-10). Utah State: Speight, 22-99; Robinson, 3-21; Actkinson, 3-21; Jackson, 4-18; Lesue, 4-

Utah State: Speight, 22-99; Kobinson, 3-21; Actkinson, 3-21; Jackson, 4-18; Lesue, 4-10; Marsh, 3-6.

Passing


San Jose State: Tafralis, 35-48-2-426. Utah State: Jackson, 11-21-2-78.

Receiving

San Jose Štate: Richmond, 10-180; Jurovich, 7-93; Beauchman, 5-44; French, 4-29; Callier, Jr., 3-26; K. Flynn, 2-28; Clark, 2-21; Williams, 2-5. Utah State: Robinson, 3-32; Nelson, 2-13; Bohm, 1-13; Sawyer, 1-5; Actkinson, 1-4; Speight, 1-4; Marsh, 1-4; Bowman, 1-3.



UC Davis vs. San Jose State Spartan Stadium, San Jose, Calif. September 29, 2007 17,431 in attendance



Demtrius Jones was credited with 12 tackles for the third time in four games. San Jose, Calif.-----Quarterback Adam Tafralis threw a personal single-game best four touchdowns and the San Jose State defense picked off four UC Davis passes rolling to a 34-14 victory in the 2007 home opener.

San Jose State (2-3) captured its second straight win and sixth consecutive home-opening triumph. UC Davis (2-3), meeting San Jose State for the first time since 1934, scored the game's first touchdown before Tafralis' aerial assault got going.

Kevin Jurovich, David Richmond and Terrance Williams caught touchdown passes in succession before Jurovich added his second San Jose State score on the game's longest play of 59 yards. Jurovich had his first 100-yard receiving game of the season with 135 yards on seven receptions.

Tafralis completed 25-of-34 passes for 330 yards, his second straight 300-plus yard passing effort.

Safety Jonathan Harris closed out the scoring with a 35-yard interception return.

SCORE BY QUARTERS	1	2	3	4	TOTAL
UC Davis	7	0	0	7	14
San Jose State	14	0	7	13	34
SCORING SUMMARY			QT	R./TIME	UCD-SJSU
UCD-Turner, 9-yard pass from I	Plough (Be	enjamin k	kick) 1	1/9:34	7-0
SJSU-Jurovich, 17-yard pass from	n Tafralis	(Strubec	k kick) 1	1/5:46	7-7
SJSU-Richmond, 47-yard pass fi	om Tafral	is (Strube	eck kick)	
			1	1/3:08	7-14
SJSU-Williams, 7-yard pass from	n Tafralis (Strubeck	kick) 3	3/8:03	7-21
SJSU-Jurovich, 59-yard pass from	n Tafralis	(Johnsor	n kick fai	iled)	
			4	/14:47	7-27
UCD-Rice, 20-yard pass from Pl				/13:46	14-27
SJSU-Harris, 35-yard interceptic	on return (Johnson	kick) 4	1/3:48	14-34
TEAM STATISTICS				UCD	SJSU
First Downs				19	19
Rushes-Yards				29-91	26-15
Passing Yards				195	330
Passes			2	27-45-4	25-34-0
Total Offense				286	345
Avg. Per Play				3.9	5.8
Punts-Avg.			(5-29.3	4-35.0
Fumbles-Lost				0-0	3-0
Penalties-Yards		9-52	7-40		
Punt Returns-Yards	0-0	5-58			
Kick Returns-Yards				6-127	3-54
Possession Time				32:53	27:07

INDIVIDUAL STATISTICS

Rushing

UC Davis: Trombetta, 21-76; Tucker, 4-27; Turner, 2-1; Plough, 1-(-9), Team, 1-(-4). San Jose State: French, 13-18; K. Flynn, 1-10; Jurovich, 2-7; Hunsucker, 1-0; Tafralis, 8-(-6); Team, 1-(-14).

Passing

UC Davis: Plough, 22-38-4-174; Engle, 5-6-0-21; Kirkpatrick, 0-1-0-0. San Jose State: Tafralis, 25-34-0-330.

Receiving

UC Davis: Trombetta, 8-40; Rice, 7-74; Grant, 4-21; Creadick, 3-30; Kirkpatrick, 2-14; Tucker, 2-7; Turner, 1-9.

San Jose State: Jurovich, 7-135; Richmond, 5-69; Beauchman, 5-18; French, 4-65; Williams, 2-31; K. Flynn, 1-16; J.T. Callier, 1-(-4).

Idaho vs. San Jose State Spartan Stadium, San Jose, Calif. October 6, 2007 16,289 in attendance

San Jose, Calif.-----James T. Callier ran for 93 yards and a pair of touchdowns on 31 carries leading San Jose State (3-3, 2-0 WAC) to a 28-20 victory over Idaho (1-5, 0-2 WAC) in the annual Homecoming Game.

Callier's 31 carries and 93 yards, singlegame career highs, would be the most by a Spartan running back in 2007. The Spartans' 134 rushing yards were the first time in 2007 the team surpassed the 100-yard plateau.

Adam Tafralis had another stellar day, eclipsing the 300-yard passing mark for a third consecutive game. He finished with 302 yards on 22-of-30 completions and two touchdowns.

The teams alternated Tino Amancio field goals with Callier short touchdown runs resulting in a San Jose State 14-6 second-quarter lead. Tafralis hooked up with Kevin Jurovich on a 33-yard scoring play and tight end Jeff Clark for another Spartan touchdown for a 28-6 fourth quarter advantage. Idaho battled back scoring touchdowns on a blocked punt and a 19-yard run by Brian Flowers.



James T. Callier rumbled for 93 yards and two TD's.

SCORE BY QUARTERS	1	2	3	4	TOTAL
Idaho	3	3	0	14	20
San Jose State	7	14	0	7	28
SCORING SUMMARY				R./TIME	UI-SJSU
UI-Amancio, 34-yard field		1 1	/ W	1/4:31	3-0
SJSU-J.T. Callier, 2-yard rur		ck)	// · · · · · · · · · · · · · · · · · ·	1/2:47	3-7
UI-Amancio, 27-yard field		χıν		/12:04	6-7
SJSU-J.T. Callier, 1-yard rur			- 10 I	2/5:13	6-14
SJSU-Jurovich, 33-yard pas		6-21			
SJSU-Clark, 13-yard pass fr				/13:41	6-28
UI-Shaw, 20-yard punt retu	4	4/9:13	13-28		
UI-Flowers, 19-yard run (A	mancio kick)		4	4/5:27	20-28
		lane a			
TEAM STATISTICS				UI	SJSU
First Downs				13	23
Rushes-Yards			4	43-183	48-134
Passing Yards				68	302
Passes				8-15-2	22-30-1
Total Offense				251	436
Avg. Per Play				4.3	5.6
Punts-Avg.				6-29.5	4-24.0
Fumbles-Lost				2-0	0-0
Penalties-Yards				12-95	6-40
Punt Returns-Yards				1-20	0-0
Kick Returns-Yards				5-80	3-76
Possession Time				27:15	32:45

INDIVIDUAL STATISTICS

Rushing Idaho: Jackson, 22-94; Flowers, 10-86; Ashley, 5-13; E. Williams, 1-4; Nooy, 4-(-12); Team, 1-(-2).

San Jose State: J.T. Callier, 31-93; Island, 2-20; French, 7-16; Tafralis, 4-7; Y. Davis, 2-(-2).

Passing

Idaho: Nooy, 8-15-2-68. San Jose State: Tafralis, 22-30-1-302.

Receiving

Idaho: Jackson, 3-33; E. Williams, 2-13; Bjorvik, 1-10; Shaw, 1-7; Komar, 1-5. San Jose State Jurovich, 10-161; Richmond, 4-76; French, 4-29; Clark, 2-18; T. Williams, 1-12; Elledge, 1-6.



#16/16 Hawai'i vs. San Jose State (ESPN)Spartan Stadium, San Jose, Calif.October 12, 2007 20,473 in attendance

Dwight Lowery scored two

TD's in 98 seconds.

San Jose, Calif.----With first place in the WAC at stake, 16th-ranked Hawai'i edged San Jose State, 42-35, in an overtime thriller.

The Spartans (3-4, 2-1 WAC) overcame an early 14-0 deficit with 28 unanswered points. Dwight Lowery became the first player in 2007 to score touchdowns on a punt and interception return in the same game. An 84-yard punt runback near the end of the second quarter preceded a 24-yard interception return of a Colt Brennan pass to tie the score at 14-14. Kevin Jurovich staked the Spartans to a 28-14 lead late in the third quarter with touchdown plays of 16 and 68 yards.

Brennan constantly kept the pressure on the Spartans to negate four interceptions by completing 44-of-75 for 545 yards and four scores. His 2-yard run with 31 seconds left in the fourth quarter sent the game into overtime.

Adam Tafralis finished 27-of-47 for 302 yards, his fourth 300-plus yard passing game in a row and two touchdowns.

SCORE BY QUARTERS	1	2	3	4	ОТ	TOTAL
Hawai'i	7	7	7	14	7	42
San Jose State	0	7	21	7	0	35
CODDUC CURRENT						
SCORING SUMMARY		-		QTR./TIM	lE	UH-SJSU
UH-Pilares, 6-yard run (Kelly ki				1/11:18		7-0
UH-Grice-Mullen, 16-yard pass	from B	rennan	(Kelly I			
				2/8:23		14-0
SJSU-Lowery, 84-yard punt retu				2/1:21		14-7
SJSU-Lowery, 24-yard intercepti						14-14
SJSU-Jurovich, 16-yard pass from						14-21
SJSU-Jurovich, 68-yard pass from						14-28
UH-Hawthorne, 34-yard pass fr			celly kic			21-28
SJSU-J.T. Callier, 8-yard run (Joh	inson k	tick)		4/12:33		21-35
UH-Bess, 11-yard pass from Bre	nnan (l	Kelly ki	ck)	4/3:53		28-35
UH-Brennan, 2-yard run (Kelly	kick)			4/0:31		35-35
UH-Rivers, 9-yard pass from Br	ennan	(Kelly k	ick)	1OT/15:0	0	42-35
TEAM STATISTICS				UH		SJSU
First Downs				34		18
Rushes-Yards				26-56		25-42
Passing Yards				545		302
Passes				44-75-4		27-47-3
Total Offense				601		344
Avg. Per Play				6.0		4.8
Punts-Avg.				4-40.2		7-39.4
Fumbles-Lost				2-0		2-1
Penalties-Yards				6-40		7-65
Punt Returns-Yards				3-17		2-109
Kick Returns-Yards				6-101		6-145
Possession Time				29:34		30:26
INDIVIDUAL STATISTICS						

Rushing

Hawai'i: Pilares, 10-52; Farmer, 1-5; Brennan, 15-(-1). San Jose State: J.T. Callier, 13-30; French, 5-21; Tafralis, 5-3; Jurovich, 1-(-5); Team, 1-(-7).

Passing

Hawai'i: Brennan, 44-75-4-545. San Jose State: Tafralis, 27-47-3-302.

Receiving

Hawai'i: Grice-Mullen, 14-175; Bess, 12-140; Rivers, 12-138; Hawthorne, 4-66; Pilares, 2-26.

San Jose State: French, 8-65; Jurovich, 7-117; Richmond, 5-49; Beauchman, 3-20; Elledge, 1-23; J.T. Callier, 1-12; K. Flynn, 1-11; Ngatuvai, 1-5.

San Jose State at Fresno State Bulldog Stadium, Fresno, Calif. October 20, 2007 35,494 in attendance

Fresno, Calif.----San Jose State ran the football for a then season-high, but did not cash in on its scoring opportunities in a 30-0 loss at Fresno State.

The Spartans (3-5, 2-2 WAC) gained 140 yards rushing and outgained the Bulldogs, 394-383. Five San Jose State possessions concluded inside the Fresno State 35-yard line without a score.

Like the Stanford game, San Jose State's defense did not give up a first half touchdown. Two Clint Stitser field goals gave Fresno State (5-2, 4-0 WAC) a 6-0 halftime lead. The Bulldogs pulled away in the third quarter with tailback Ryan Matthews scoring on runs of 14 and 58 yards. Teammate Lonyae Miller's 2-yard scoring play was sandwiched in between Matthews' races to the end zone.

Adam Tafralis' streak of consecutive 300yard passing games ended at four. He was a respectable 22-of-41 for 254 yards with an interception and led the Spartans in rushing with a career-best 97 yards on 15 carries.



David Richmond had his second 100-plus yard receiving game of the season.

SCORE BY QUARTERS	1	2	3	4	TOTAL
San Jose State	0	0	0	0	0
Fresno State	3	3	21	3	30
4210					
SCORING SUMMARY			QT	R./TIME	SJSU-FSU
FSU-Stitser, 35-yard field goal			1	/1:05	0-3
FSU-Stitser, 40-yard field goal	2011		2	2/0:00	0-6
FSU-Matthews, 14-yard run (Stitse	r kick)		3	/13:58	0-13
FSU-Miller, 2-yard run (Stitser kich	<)		3	8/9:24	0-20
FSU-Matthews, 58-yard run (Stitse	r kick)	57	Ma	3/4:05	0-27
FSU-Stitser, 44-yard field goal	7	11	4	/10:17	0-30
	56	4 1	66.		
TEAM STATISTICS	60	- /		SJSU	FSU
First Downs	-			.18	22
Rushes-Yards			3	30-140	43-251
Passing Yards				.254	132
Passes			2	2-44-1	16-26-0
Total Offense				.394	383
Avg. Per Play				.5.3	5.6
Punts-Avg.				3-37.7	4-49.8
Fumbles-Lost				.0-0	1-1
Penalties-Yards				12-90	4-35
Punt Returns-Yards				.0-0	1-13
Kick Returns-Yards				6-123	1-61
Possession Time				28:54	31:06

INDIVIDUAL STATISTICS

Rushing

San Jose State: Tafralis, 15-97; Hunsucker, 2-25; K. Flynn, 1-12; French, 8-7; Eden, 1-1; Island, 1-0; J.T. Callier, 2-(-2).

Fresno State: Matthews, 16-144; Miller, 11-42; Brandstater, 5-28; Harding, 8-21; Smith, 2-8; Crawley, 1-8.

Passing


San Jose State: Tafralis, 22-41-1-254; La Secla, 0-3-0-0. Fresno State: Brandstater, 16-26-0-132.

Receiving

San Jose Štate: Jurovich, 8-58; Richmond, 5-119; French, 4-21; Beauchman, 2-30; J.T. Callier, 1-14; K. Flynn, 1-6; Elledge, 1-6. Fresno State: Pascoe, 4-38; Smith, 3-38; Ajirotutu, 3-20; Moore, 2-21; Kinter, 2-13; Lang, 1-4; Crawley, 1-(-2).



San Jose State at #21/22 Boise State Bronco Stadium, Boise, Idaho November 3, 2007 30,416 in attendance



Boise, Idaho----For the third game in a row, San Jose State took on a WAC team that was undefeated in conference action. Boise State's big plays in the first three quarters led to a 42-7 victory.

The #21-Broncos (8-1, 5-0 WAC) had two punt returns for 30 or more yards, a 51-yard kickoff return and a pair of scoring plays of more than 35 yards in the victory over the Spartans (3-6, 2-3 WAC). Boise State's big-play capability was evident in the second quarter as a 37-yard Jeremy Avery run and a 44-yard Tyler Tharp to Ryan Putnam pass gave the Broncos a 14-0 lead. Adam Tafralis hooked up with wide receiver Kevin Jurovich on a 4-yard touchdown pass for the Spartans only score.

The Spartans played the game penalty-free.

Boise State then retaliated quickly scoring on Tharp's second TD pass of the quarter with 0:34 before halftime and added three secondhalf touchdowns.

Only four penalties were assessed in the game - all against Boise State. The Spartans became the first WAC team in 10 years to complete a game without a penalty.

SCORE BY QUARTERS	1	2	3	4	TOTAL
San Jose State	0	7	0	0	7
Boise State	0	21	14	7	42
SCORING SUMMARY		120	Q	FR./TIME	SJSU-BSU
BSU-Avery, 37-yard run (Brotzm	nan kick)			2/11:32	0-7
BSU-Putnam, 44-yard pass from	Tharp (B	rotzman	kick)	2/7:17	0-14
SJSU-Jurovich, 4-yard pass from	Tafralis (Strubeck	kick)	2/1:19	7-14
BSU-Pettis, 12-yard pass from T	harp (Bro	tzman ki	ck)	2/0:34	7-21
BSU-Johnson, 1-yard run (Brotzi	man kick)	5 /		3/11:11	7-28
BSU-Pettis, 5-yard pass from Th	arp (Brotz	zman kic	k)	3/6:32	7-35
BSU-Johnson, 6-yard run (Brotzi	man kick)		1 3	4/10:05	7-42
				14	
TEAM STATISTICS				SJSU	BSU
First Downs				13	23
Rushes-Yards				.32-50	31-144
Passing Yards				100	290
Passes				16-30-0	32-41-1
Total Offense				150	434
Avg. Per Play				2.4	6.0
Punts-Avg				.7-41.7	4-36.5
Fumbles-Lost				1-0	2-1
Penalties-Yards				0-0	10-86
Punt Returns-Yards				2-27	4-90
Kick Returns-Yards				.7-107	2-62
Possession Time				.29:34	30:26

INDIVIDUAL STATISTICS

Rushing

San Jose State: French, 10-37; Hunsucker, 9-18; Collins, 4-7; S. Flynn, 1-5; La Secla, 1-1; Jurovich, 1-0; Tafralis, 5-(-16); Team, 1-(-2).

Boise State: Avery, 7-58; Johnson, 12-33; Harper, 5-29; Young, 1-12; Lomax, 1-6; Tharp, 4-4; Bissell, 1-4.

Passing

San Jose State: Tafralis, 11-19-0-77; La Secla, 4-8-0-18; S. Flynn, 1-3-0-5. Boise State: Tharp, 28-35-1-259; Lomax, 3-4-0-27; Coughlin, 1-2-0-4.

Receiving

San Jose State: Beauchman, 4-33; Jurovich, 4-7; Elledge, 2-16; Hooper, 2-9; Richmond, 1-15; French, 1-12; K. Flynn, 1-5; Hunsucker, 1-3. Boise State: Pettis, 7-54; Young, 6-44; Childs, 4-28; Franklin, 3-40; Hawkins, 3-27; Putnam, 2-45; O'Neill, 2-20; Blaser, 2-9; Harper, 1-10; Johnson, 1-9, Choate, 1-4.

San Jose State vs. New Mexico State Spartan Stadium, San Jose, Calif. November 10, 2007 10,452 in attendance

San Jose, Calif.----San Jose State (4-6, 3-3 WAC) piled up a season-best 507 yards of offense, including 233 yards receiving by Kevin Jurovich, and quarterback Adam Tafralis broke the school career record for total offense in a 51-17 triumph over New Mexico State (4-7, 1-5 WAC) in WAC play.

Tafralis' 316 yards of total offense moved him ahead of Jeff Garcia for first on the alltime list, with 7,363 yards. Jurovich finished with 10 catches for a career- and Spartan season-high 233 yards, and two touchdowns.

San Jose State benefited from good starting field position throughout the first half to build a 30-10 lead. Dante Collins' 2-yard first quarter plunge preceded Jurovich's touchdown grabs of 36 and 45 yards in the second quarter. Kicker Jared Strubeck regained his touch with three first-half field goals.

In the second half, a Tafralis 1-yard dive, another Collins 2-yard plunge and Cameron Island's 14-yard dash closed out San Jose State's scoring.



Kevin Jurovich's 233 receiving yards was a national best for the week.

CODE DV OUADTEDC	T	2	3	4	TOTAL
SCORE BY QUARTERS New Mexico State	3	7	0	47	101AL 17
San Jose State	-10	20	7	14	51
SCORING SUMMARY	Bio	20	1 A 1 A 1	R./TIME	NMSU-SISU
NMSU-Young, 27-yard field goa	25	-		/ 11:17	3-0
SJSU-Collins, 2-yard run (Strube		172		/9:59	3-7
SJSU-Strubeck, 42-yard field goa			1000	/4:13	3-10
SJSU-Strubeck, 42 yard field goa			and the second s	/10:45	3-13
NMSU-Allen, 46-yard pass from		Young			10-13
SJSU-Jurovich, 36-yard pass from					10-20
SJSU-Jurovich, 45-yard pass from					10-27
SJSU-Strubeck, 38-yard field goa		(our doce		/0:02	10-30
SJSU-Tafralis, 1-yard run (Strube			Shand 20	6:00	10-37
SJSU-Collins, 2-yard run (Strube			4	/14:12	10-44
NMSU-Neiman, 24-yard pass fro		ook (You	ing kick)		
KEW M	I FX II	<u></u> S		/11:23	17-44
SJSU-Island, 14-yard run (Strube	ck kick)			/1:29	17-51
TEAM STATISTICS			N	IMSU	SJSU
First Downs				. 21	23
Rushes-Yards				25-80	44-190
Passing Yards				318	317
Passes			3	0-49-3	19-31-0
Total Offense				398	507
Avg. Per Play				. 5.4	6.8
Punts-Avg			6	5-43.3	4-42.0
Fumbles-Lost				1-1	1-0
Penalties-Yards				5-35	6-36
Punt Returns-Yards				0-0	2-50
Kick Returns-Yards			1	0-164	3-67
Possession Time				25:35	34:25

INDIVIDUAL STATISTICS

Rushing

New Mexico State: Buries, 14-62; Williams, 4-20; Neiman, 1-3; Holbrook, 6-(-5). San Jose State: Eden, 5-64; French, 13-52; Island, 4-20; J.T. Callier, 5-15; Collins, 6-14; Hunsucker, 3-14; Jurovich, 2-12; Tafralis, 6-(-1).

Passing


New Mexico State: Holbrook, 30-49-3-318. San Jose State: Tafralis, 19-31-0-317.

Receiving

New Mexico State: Cleaver, 5-46; Neiman, 5-43; Buckley, 5-28; Dubois,4-87; Allen, 4-76; Harris, 3-14; Williams, 2-15; Buckner, 1-5; Buries, 1-4. San Jose State: Jurovich, 10-233; Richmond, 3-51; Elledge, 3-21; Marchini, 1-7; Beauchman, 1-5; French, 1-0.



San Jose State at Louisiana Tech Joe Aillet Stadium, Ruston, La. November 17, 2007 13,027 in attendance



Ruston, La.----San Jose State took its bowl hopes to Louisiana Tech needing its second conference road win of the season. In a tale of two halves, the Bulldogs' first 30 minutes were better than the Spartans' second-half in a 27-23 Louisiana Tech win.

Linebacker Matt Castelo seemingly was in on every play with a single-game career best 21 tackles including 4.0 tackles for loss and 2.0 sacks for the Spartans (4-7, 3-4 WAC).

Quarterback Adam Tafralis and wide receiver Kevin Jurovich were a dynamic duo for the second week in a row. Tafralis broke the school record for career passing yardage with 369 yards and a touchdown and rushed for another score. Jurovich caught 11 passes for 156 yards, his fifth 100-yard receiving game of the season.

Matt Castelo was focused on the Louisiana Tech scheme.

Spartans trailed 24-6 at the half. San Jose State battled back on Tafralis' scoring pass to James T. Callier, his 4-yard scamper and a 22-yard ciana Tack field and leased out the scoring.

With two Jared Strubeck field goals, the

field goal from Strubeck. A Louisiana Tech field goal closed out the scoring.

SCORE BY QUARTERS 1	2	3	4	TOTAL
San Jose State 6		17	0	23
Louisiana Tech 21	3	0	3	27
SCORING SUMMARY			R./TIME	SJSU-LT
SJSU-Strubeck, 28-yard field goal			/12:47	3-0
LT-Womack, 3-yard pass from Champ	on (Horwed	el kick)1	l/9:00	3-7
SJSU-Strubeck, 20-yard field goal		1	/4:51	6-7
LT-Livas, 49-yard pass from Champic	n (Horwede	l kick) 1	/3:02	6-14
LT-Beck, 6-yard pass from Champion	(Horwedel k	ick) 1	/1:06	6-21
LT-Horwedel, 20-yard field goal		C 2	2/4:15	6-24
SJSU-J.T. Callier, 23-yard pass from Ta	farlis (Strube	ck kick)		
	10 C	3	/13:28	13-24
SJSU-Tafralis, 4-yard run (Strubeck kie	:k)	0	3/6:31	20-24
SJSU-Strubeck, 22-yard field goal		-	3/2:00	23-24
LT-Horwedel, 41-yard field goal		4	/11:13	23-27
TEAM STATISTICS			SJSU	LT
First Downs			. 23	18
Rushes-Yards		2	26-105	38-152
Passing Yards			. 369	261
Passes				22-36-1
Total Offense			. 474	413
Avg. Per Play			. 7.9	7.2
Punts-Avg.				4-42.8
Fumbles-Lost				2-1
Penalties-Yards				10-87
Punt Returns-Yards			2-16	1-52
Kick Returns-Yards				6-98
Possession Time				29:48

INDIVIDUAL STATISTICS

Rushing

San Jose State: French, 9-41; Tafralis, 7-32; Jurovich, 1-11; Collins, 4-10; J.T. Callier, 3-6; Eden, 2-5.

Louisiana Tech: P. Jackson, 16-77; Griffin, 10-63; Porter, 3-16; Champion, 6-2; Team, 3-(-6).

Passing

San Jose State: Tafralis, 28-47-0-369. Louisiana Tech: Champion, 22-36-1-261.

Receiving

San Jose State: Jurovich, 11-156; Beauchman, 6-83; French, 4-15; Richmond, 3-52; J.T. Callier, 2-46; Williams, 1-10; Elledge, 1-7.

Louisiana Tech: Livas, 4-129; Mitchell, 4-37; Harrison, 4-33; Womack, 3-26; B. Jackson, 2-21; P. Jackson, 2-3; Morris, 1-7; Beck, 1-6; Griffin, 1-(-1).

Nevada vs. San Jose State Spartan Stadium, San Jose, Calif. November 24, 2007 12,678 in attendance

San Jose, Calif.----For the third year in a row, San Jose State (5-7, 4-4 WAC) won its final game of the season. It took the Spartans' second fourth-quarter comeback and the ping of an upright for a 27-24 victory over Nevada.

The San Jose State defense threw up its only second-half shutout of the season in the win. Nevada (5-6, 3-4 WAC) used the long pass play to build a 24-10 halftime lead.

The second half belonged all to the Spartans. Tight end Brian Elledge grabbed a 3yard touchdown pass and Jared Strubeck's second field goal of the game early in the fourth quarter pulled San Jose State to within four points, 24-20. Jacob French then scored on a 13-yard gallop giving the Spartans a 27-24 lead that they would not relinquish.

San Jose State fans let out a collective sigh after Brett Jaekle's 37-yard field goal try for Nevada with 0:26 left in the game hit the left upright and landed harmlessly in the end zone. Two kneel downs later, the Spartans had their first win over the Wolf Pack in six years.



Jacob French's fourth-quarter touchdown run was the game-winner.

SCORE BY QUARTERS	1	2	3	4	TOTAL
Nevada	7	17	0	0	24
San Jose State	7	3	7	10	27
SCORING SUMMARY			QTR./		UN-SJSU
SJSU-Jurovich, 33-yard pass from Ta					0-7
UN-Mitchell, 64-yard pass from Ka	epernick	k (Jaekle ki	ick) 1/3	27	7-7
UN-Fragger, 9-yard run (Stitser kick	<)		2/9:	14	14-7
SJSU-Strubeck, 20-yard field goal		-	2/6	29	14-10
UN-Mitchell, 59-yard pass from Kae	epernick	(Jaekle ki	ick) 2/3	21	21-10
UN-Jaekle, 36-yard field goal		10/200	2/0	:00	24-10
SJSU-Elledge, 3-yard pass from Tafr	alis (Str	ubeck kicl	<) 3/7	:08	24-17
SJSU-Strubeck, 39-yard field goal	w.		4/14	:47	24-20
SJSU-French, 13-yard run (Strubeck	kick)		4/11	:42	24-27
TEAM STATISTICS			UI	V	SISU
First Downs			22	2	25
Rushes-Yards			35-1	74	40-86
Passing Yards			25	2	346
Passes			12-2	4-0	30-47-1
Total Offense			42	6	432
Avg. Per Play			7.2	2	5.0
Punts-Avg.					4-37.0
Fumbles-Lost					0-0
Penalties-Yards			8-7	6	6-51
Punt Returns-Yards			1-5	6	3-12
Kick Returns-Yards				7	3-55
Possession Time					36:24
			,	-	
INDIVIDUAL STATISTICS					

Rushing

Nevada: Lippincott, 16-74; Kaepernick, 9-72; Fragger, 10-28. San Jose State: French, 16-62; J.T. Callier, 5-13; Eden, 5-12; Tafralis, 5-11; Collins, 3-2; Hunsucker, 2-2; Island, 1-(-5), Beauchman, 1-(-9); Team, 2-(-2).

Passing

Nevada: Kaepernick, 12-22-0; Team, 0-2-0-0. San Jose State: Tafralis, 29-46-1-342; Eden, 1-1-0-4.

Receiving

Nevada: Mitchell, 4-144; Sammons, 4-45; Fragger, 2-33; Mccoy, 2-30. San Jose State: Richmond, 9-143; Jurovich, 8-91; Beauchman, 5-59; French, 4-33; Elledge, 3-14; Hooper, 1-6.




RECORD:	OVERAL		AWAY
ALL GAMES CONFERENCE	(5-7) (4-4)	(4-1) (3-1)	(1-6) (1-3)
NON-CONFERI		(1-0)	(0-3)
DATE	OPPONENT		ORE ATTEND
9/1/07	at Arizona State		3 (L) 54,405
9/8/07	at Kansas State		14 (L) 45,545
9/15/07	at Stanford		0 (L) 36,144
9/22/07	*at Utah State		0 (W) 13,685
9/29/07	UC DAVIS		4 (W) 17,431
10/6/07	*IDAHO		0 (W) 16,289
10/12/07	*(16/16) HAWA		(L-OT) 20,473
10/20/07	*at Fresno State		0 (L) 35,494
11/3/07	*(21/22) at Bois		7 (L) 30,416
11/10/07	*NEW MEXICC		7 (W) 10,452
11/17/07	*at Louisiana Te		23 (L) 13,027
11/24/07 * - Western Athl	*NEVADA letic Conference g		4 (W) 12,678
- Western Aun	lette conterence g	same	
TEAM STATIS	LICS	SJSU	OPP
SCORING		245	352
Points Per Gan		20.4	29.3
FIRST DOWNS.		229	271
Rushing		63	117
Passing		136	144
Penalty		30	10
RUSHING YAR		1005	1985
Yards gained r		1333	2216
Yards lost rush		328	231
Rushing Attem		385	437
Average Per Ru		2.6	4.5
Average Per Ga		83.8	165.4
TDs Rushing		9	19
PASSING YARD	AGE	3172	2911
Att-Comp-Int		450-276-11	430-269-20
Average Per Pa	ISS	7.0	6.8
Average Per Ca	atch	11.5	10.8
Average Per Ga	ame	264.3	242.6
TDs Passing		19	22
TOTAL OFFENS		4177	4896
Total Plays		835	867
Average Per Pl		5.0	5.6
Average Per Ga		348.1	408.0
KICK RETURNS		59-1188	50-1074
PUNT RETURN		21-300	25-474
INT RETURNS:		20-148	11-108
	AVERAGE		21.5
	AVERAGE		19.0
INT RETURN A		7.4	9.8
FUMBLES-LOST		13-3	17-7
PENALTIES-Yar		77-550	95-793
Average Per Ga PUNTS-Yards		45.8	66.1
		64-2475 38.7	52-2026 39.0
Average Per Pu			39.0 30.9
Net punt avera	ige ESSION/Game	30.3 30:11	30.9 29:39
3RD-DOWN Co		61/180	84/173
3rd-Down Pct.		34%	49%
4TH-DOWN Co		9/25	6/14
4th-Down Pct		36%	43%
SACKS BY-Yard		18-133	23-153
MISC YARDS		0	0
	S SCORED		43
	ATTEMPTS		17-20
ON-SIDE KICKS		3-3	0-2
RED-ZONE SCO		25-34 74%	41-46 89%
RED-ZONE TO	UCHDOWNS	17-34 50%	29-46 63%
PAT-ATTEMPTS	5	29-30 97%	43-43 100%
ATTENDANCE		77,323	228,716
Games/Avg Pe	er Game	5/15,465	7/32,674
SCORE BY QU		2 3	4 OT Total
San Jose State		58 59	65 0 245
Opponents	74 10	08 56	107 7 352

			N7 /			. 10
RUSHING G		ain Loss		Avg. TD		Avg/G
French, Jacob 12	101	376 45		3.3 1		27.6
Tafralis, Adam 12	76	309 128	181	2.4 2	37	15.1
Callier, James T. 11	67	187 24	163	2.4 3	9	14.8
Eden, Myles 11	22	119 2	117	5.3 0	41	10.6
Hunsucker, Dom. 12	36	111 13		2.7 0		8.2
Jurovich, Kevin 12	12	63 7		4.7 0		4.7
Island, Cameron 10	13	56 10		3.5 1		4.6
Collins, Dante 6	21	45 2	43	2.0 2	6	7.2
Flynn, Kyle 9	2	22 0	22	11.0 0	12	2.4
La Secla, Jordan 5	5	12 5	7	1.4 0	7	1.4
Davis, Yonus 2	3	1 0	-	0.3 0		0.5
,						
Avila, Michael 1	2	0 2		-1.0 0		-2.0
Beauchman, Jalal 12	2	69	-3	-1.5 0	6	-0.2
Flynn, Sean 4	12	26 44	-18	-1.5 0	13	-4.5
Team 8	11	0 37	-37	-3.4 0	0	-4.6
San Jose State 12		333 328		2.6 9		83.8
5						
Opponents 12	437 2	216 231	1985	4.5 19	58	165.4
PASSING	G Eff	. РС-Р	A-PI Pct	. Yds. 🛛	ГD LG	Avg/G
Tafralis, Adam	2 135.56	5 251-40	0-11 62.8	3022	18 68TD	251.8
La Secla, Jordan	5 92.64		18-0 44.4		1 21	12.8
Flynn, Sean	4 86.49		17-0 58.8		0 12	14.0
Eden, Myles	1 63.42	7 7-	15-0 46.7	7 30	0 10	2.7
	2 129.59	276-45	0-11 61.3	3172	19 68TD	264.3
•	2 127.0				22 64	242.6
opponents	12/.0	207-45	0-20 02.0	, 2)11	22 04	242.0
DECEMBRIC	יי ת	1/1		TD	Low-	Auclo
	P No		Avg.	TD		Avg/G
Jurovich, Kevin	2 85	5 1183	13.9	9	68TD	98.6
Richmond, David	2 55	5 852	15.5	3	52	71.0
French, Jacob	.2 38	3 297	7.8	1	31	24.8
, ,			9.2	1	27	27.7
Elledge, Brian	2 10	5 105	6.6	1	23	8.8
Callier, James T.	1 8	8 87	10.9	1	23	7.9
Flynn, Kyle	9 8	8 84	10.5	0	17	9.3
		3 73	9.1	1	24	6.1
,						
Clark, Jeff		3 70	8.8	1	17	17.5
Callier, James, Jr.	3 3	3 26	8.7	1	16	8.7
			0.7			
Tafralis, Adam	2 3	3 25	8.3	0	10	2.1
Tafralis, Adam Hooper, Michael	2 3 10 3	3 25 3 15	8.3 5.0	0 0	10 9	2.1 1.5
Tafralis, Adam Hooper, Michael	2 3 10 3	3 25 3 15 2 8	8.3	0	10 9 5	2.1
Tafralis, Adam Hooper, Michael Marah, Mohamed	2 3 10 3	3 25 3 15 2 8	8.3 5.0	0 0	10 9	2.1 1.5
Tafralis, Adam Hooper, Michael Marah, Mohamed Marchini, Nick	12 3 10 3 12 2 11 3	3 25 3 15 2 8 1 7	8.3 5.0 4.0 7.0	0 0 0 0	10 9 5 7	2.1 1.5 0.7 0.6
Tafralis, Adam Hooper, Michael Marah, Mohamed Marchini, Nick Ngatuvai, Moa	2 3 10 3 2 2 11 3 2 3	3 25 3 15 2 8 1 7 1 5	8.3 5.0 4.0 7.0 5.0	0 0 0 0	10 9 5 7 5	2.1 1.5 0.7 0.6 0.4
Tafralis, Adam Hooper, Michael Marah, Mohamed Marchini, Nick Ngatuvai, Moa Hunsucker, Dom.	2 3 10 3 11 1 2 2 2 3	3 25 3 15 2 8 1 7 1 5 1 3	8.3 5.0 4.0 7.0 5.0 3.0	0 0 0 0 0 0	10 9 5 7 5 3	2.1 1.5 0.7 0.6 0.4 0.2
Tafralis, Adam Hooper, Michael Marah, Mohamed Marchini, Nick Ngatuvai, Moa Hunsucker, Dom. San Jose State	2 3 2 2 1 3 2 4 2 4 2 4 2 4 2 4 2 4 2 4 2 4 2 4 2 4	3 25 3 15 2 8 1 7 1 5 1 3 5 3172	8.3 5.0 4.0 7.0 5.0 3.0 11.5	0 0 0 0 0 19	10 9 5 7 5 3 68TD	2.1 1.5 0.7 0.6 0.4 0.2 264.3
Tafralis, Adam Hooper, Michael Marah, Mohamed Marchini, Nick Ngatuvai, Moa Hunsucker, Dom. San Jose State	2 3 10 3 11 1 2 2 2 3	3 25 3 15 2 8 1 7 1 5 1 3 5 3172	8.3 5.0 4.0 7.0 5.0 3.0	0 0 0 0 0 0	10 9 5 7 5 3	2.1 1.5 0.7 0.6 0.4 0.2
Tafralis, Adam Hooper, Michael Marah, Mohamed Marchini, Nick Ngatuvai, Moa Hunsucker, Dom. San Jose State Opponents	2 3 0 3 2 2 11 3 2 3 2 3 2 3 2 3 2 3 2 3 2 3 2	3 25 3 15 2 8 1 7 1 5 1 3 5 3172 9 2911	8.3 5.0 4.0 7.0 5.0 3.0 11.5 10.8	0 0 0 0 0 19	10 9 5 7 5 3 68TD 64	2.1 1.5 0.7 0.6 0.4 0.2 264.3 242.6
Tafralis, Adam Hooper, Michael Marah, Mohamed Marchini, Nick Ngatuvai, Moa Hunsucker, Dom. San Jose State	2 3 0 3 2 2 11 3 2 3 2 3 2 3 2 3 2 3 2 3 2 3 2	3 25 3 15 2 8 1 7 1 5 1 3 5 3172	8.3 5.0 4.0 7.0 5.0 3.0 11.5	0 0 0 0 0 19	10 9 5 7 5 3 68TD	2.1 1.5 0.7 0.6 0.4 0.2 264.3
Tafralis, AdamHooper, MichaelMarah, MohamedMarchini, NickNgatuvai, MoaHunsucker, Dom.San Jose StateOpponentsINTERCEPTIONS	2 3 0 3 2 2 11 3 2 3 2 3 2 3 2 3 2 3 2 3 2 3 2	3 25 3 15 2 8 1 7 1 5 1 3 5 3172 9 2911	8.3 5.0 4.0 7.0 5.0 3.0 11.5 10.8	0 0 0 0 0 19 22	10 9 5 7 5 3 68TD 64	2.1 1.5 0.7 0.6 0.4 0.2 264.3 242.6
Tafralis, Adam Hooper, Michael Marah, Mohamed Marchini, Nick Ngatuvai, Moa Hunsucker, Dom. San Jose State Opponents INTERCEPTIONS Owens, Christopher	2 3 0 3 2 2 11 3 2 3 2 3 2 3 2 3 2 3 2 3 2 3 2	3 25 3 15 2 8 1 7 1 5 1 3 5 3172 9 2911	8.3 5.0 4.0 7.0 5.0 3.0 11.5 10.8 Yds 26	0 0 0 0 0 19 22 Avg 4.3	10 9 5 7 5 3 68TD 64 TD 0	2.1 1.5 0.7 0.6 0.4 0.2 264.3 242.6 LG 26
Tafralis, Adam Hooper, Michael Marah, Mohamed Marchini, Nick Ngatuvai, Moa Hunsucker, Dom. San Jose State Opponents INTERCEPTIONS Owens, Christopher Lowery, Dwight	2 3 0 3 2 2 11 3 2 3 2 3 2 3 2 3 2 3 2 3 2 3 2	3 25 3 15 2 8 1 7 1 5 1 3 5 3172 9 2911 No. 6 4	8.3 5.0 4.0 7.0 5.0 3.0 11.5 10.8 Yds 26 36	0 0 0 0 19 22 4.3 9.0	10 9 5 7 5 3 68TD 64 TD 0 1	2.1 1.5 0.7 0.6 0.4 0.2 264.3 242.6 LG 26 24TD
Tafralis, Adam Hooper, Michael Marah, Mohamed Marchini, Nick Ngatuvai, Moa Hunsucker, Dom. San Jose State Opponents INTERCEPTIONS Owens, Christopher Lowery, Dwight Harris, Jonathan	2 3 0 3 2 2 11 3 2 3 2 3 2 3 2 3 2 3 2 3 2 3 2	3 25 3 15 2 8 1 7 1 5 1 3 5 3172 9 2911	8.3 5.0 4.0 7.0 5.0 3.0 11.5 10.8 Yds 26 36 55	0 0 0 0 19 22 Avg 4.3 9.0 18.3	10 9 5 7 5 3 68TD 64 TD 0 1 1	2.1 1.5 0.7 0.6 0.4 0.2 264.3 242.6 LG 26 24TD 35TD
Tafralis, Adam Hooper, Michael Marah, Mohamed Marchini, Nick Ngatuvai, Moa Hunsucker, Dom. San Jose State Opponents INTERCEPTIONS Owens, Christopher Lowery, Dwight Harris, Jonathan Ryan, Andrew	2 3 0 3 2 2 11 5 2 5 2 5 2 5 2 5 2 5 2 5 2 5 2	3 25 3 15 2 8 1 7 1 3 5 3172 9 2911	8.3 5.0 4.0 7.0 3.0 11.5 10.8 Yds 26 36 55 31	0 0 0 0 19 22 Avg 4.3 9.0 18.3 15.5	10 9 5 7 68TD 64 TD 0 1 1 0	2.1 1.5 0.7 0.6 0.4 0.2 264.3 242.6 LG 26 24TD 35TD 16
Tafralis, Adam Hooper, Michael Marah, Mohamed Marchini, Nick Ngatuvai, Moa Hunsucker, Dom. San Jose State Opponents INTERCEPTIONS Owens, Christopher Lowery, Dwight Harris, Jonathan	2 3 0 3 2 2 11 5 2 5 2 5 2 5 2 5 2 5 2 5 2 5 2	3 25 3 15 2 8 1 7 1 5 1 3 5 3172 9 2911	8.3 5.0 4.0 7.0 5.0 3.0 11.5 10.8 Yds 26 36 55	0 0 0 0 19 22 Avg 4.3 9.0 18.3	10 9 5 7 5 3 68TD 64 TD 0 1 1	2.1 1.5 0.7 0.6 0.4 0.2 264.3 242.6 LG 26 24TD 35TD
Tafralis, Adam Hooper, Michael Marah, Mohamed Marchini, Nick Ngatuvai, Moa Hunsucker, Dom. San Jose State Opponents INTERCEPTIONS Owens, Christopher Lowery, Dwight Harris, Jonathan Ryan, Andrew Hunsucker, Dominiqu	2 3 0 3 2 2 11 5 2 5 2 5 2 5 2 5 2 5 2 5 2 5 2	3 25 3 15 2 8 1 7 1 3 5 3172 9 2911	8.3 5.0 4.0 7.0 3.0 11.5 10.8 Yds 26 36 55 31	0 0 0 0 19 22 Avg 4.3 9.0 18.3 15.5 0.0	10 9 5 7 68TD 64 TD 0 1 1 0	2.1 1.5 0.7 0.6 0.4 0.2 264.3 242.6 LG 26 24TD 35TD 16
Tafralis, Adam Hooper, Michael Marah, Mohamed Marchini, Nick Ngatuvai, Moa Hunsucker, Dom. San Jose State Opponents INTERCEPTIONS Owens, Christopher Lowery, Dwight Harris, Jonathan Ryan, Andrew Hunsucker, Dominiqu Castelo, Matt	2 3 0 3 2 2 11 5 2 5 2 5 2 5 2 5 2 5 2 5 2 5 2	3 25 3 15 2 8 1 7 1 5 1 3 5 3172 9 2911 No. 6 4 3 2 2 1 1	8.3 5.0 4.0 7.0 5.0 3.0 11.5 10.8 Yds 26 36 55 31 0 0 0	0 0 0 0 19 22 Avg 4.3 9.0 18.3 15.5 0.0 0.0	10 9 5 7 68TD 64 TD 0 1 1 0 0 0 0	2.1 1.5 0.7 0.6 0.2 264.3 242.6 LG 26 24TD 35TD 16 0 0
Tafralis, Adam Hooper, Michael Marah, Mohamed Marchini, Nick Ngatuvai, Moa Hunsucker, Dom. San Jose State Opponents INTERCEPTIONS Owens, Christopher Lowery, Dwight Harris, Jonathan Ryan, Andrew Hunsucker, Dominiqu Castelo, Matt Marrero, David	2 3 0 3 2 2 11 5 2 5 2 5 2 5 2 5 2 5 2 5 2 5 2	3 25 3 15 2 8 1 7 1 5 3 3 5 3172 9 2911 No. 6 4 3 2 2 1 1	8.3 5.0 4.0 7.0 5.0 11.5 10.8 Yds 26 36 55 31 0 0 0 0	0 0 0 0 19 22 Avg 4.3 9.0 18.3 15.5 0.0 0.0 0.0	10 9 5 7 68TD 64 TD 0 1 1 0 0 0 0 0 0	2.1 1.5 0.7 0.6 0.2 264.3 242.6 LG 24TD 35TD 16 0 0 0 0 0
Tafralis, Adam Hooper, Michael Marah, Mohamed Marchini, Nick Ngatuvai, Moa Hunsucker, Dom. San Jose State Opponents INTERCEPTIONS Owens, Christopher Lowery, Dwight Harris, Jonathan Ryan, Andrew Hunsucker, Dominiqu Castelo, Matt Marrero, David Pulu, Jerome	2 3 0 3 2 2 11 5 2 5 2 5 2 5 2 5 2 5 2 5 2 5 2	3 25 3 15 2 8 1 7 1 5 3 3172 9 2911 No. 6 4 3 2 2 1 1 1 1	8.3 5.0 4.0 7.0 3.0 11.5 10.8 Yds 26 36 55 31 0 0 0 0 0 0 0	0 0 0 0 19 22 Avg 4.3 9.0 18.3 15.5 0.0 0.0 0.0 0.0 0.0	10 9 5 7 5 3 68TD 64 TD 0 1 1 0 0 0 0 0 0 0	2.1 1.5 0.7 0.6 0.4 0.2 264.3 242.6 LG 26 24TD 35TD 16 0 0 0 0 0
Tafralis, Adam Hooper, Michael Marah, Mohamed Marchini, Nick Ngatuvai, Moa Hunsucker, Dom. San Jose State Opponents INTERCEPTIONS Owens, Christopher Lowery, Dwight Harris, Jonathan Ryan, Andrew Hunsucker, Dominiqu Castelo, Matt Marrero, David Pulu, Jerome San Jose State	2 3 0 3 2 2 11 5 2 5 2 5 2 5 2 5 2 5 2 5 2 5 2	3 25 3 15 2 8 1 7 1 3 5 3172 9 2911 No. 6 4 3 2 1 1 1 20 1	8.3 5.0 4.0 7.0 5.0 3.0 11.5 10.8 Yds 26 36 55 31 0 0 0 0 0 148	0 0 0 0 19 22 Avg 4.3 9.0 18.3 15.5 0.0 0.0 0.0 0.0 7.4	10 9 5 7 5 3 68TD 64 TD 0 1 1 0 0 0 0 0 0 0 2	2.1 1.5 0.7 0.6 0.4 0.2 264.3 242.6 LG 26 24TD 35TD 16 0 0 0 0 35TD
Tafralis, Adam Hooper, Michael Marah, Mohamed Marchini, Nick Ngatuvai, Moa Hunsucker, Dom. San Jose State Opponents INTERCEPTIONS Owens, Christopher Lowery, Dwight Harris, Jonathan Ryan, Andrew Hunsucker, Dominiqu Castelo, Matt Marrero, David Pulu, Jerome	2 3 0 3 2 2 11 5 2 5 2 5 2 5 2 5 2 5 2 5 2 5 2	3 25 3 15 2 8 1 7 1 5 3 3172 9 2911 No. 6 4 3 2 2 1 1 1 1	8.3 5.0 4.0 7.0 3.0 11.5 10.8 Yds 26 36 55 31 0 0 0 0 0 0 0	0 0 0 0 19 22 Avg 4.3 9.0 18.3 15.5 0.0 0.0 0.0 0.0 0.0	10 9 5 7 5 3 68TD 64 TD 0 1 1 0 0 0 0 0 0 0	2.1 1.5 0.7 0.6 0.4 0.2 264.3 242.6 LG 26 24TD 35TD 16 0 0 0 0 0
Tafralis, Adam Hooper, Michael Marah, Mohamed Marchini, Nick Ngatuvai, Moa Hunsucker, Dom. San Jose State Opponents INTERCEPTIONS Owens, Christopher Lowery, Dwight Harris, Jonathan Ryan, Andrew Hunsucker, Dominiqu Castelo, Matt Marrero, David Pulu, Jerome San Jose State	2 3 0 3 2 2 11 5 2 5 2 5 2 5 2 5 2 5 2 5 2 5 2	3 25 3 15 2 8 1 7 1 3 5 3172 9 2911 No. 6 4 3 2 1 1 1 20 1	8.3 5.0 4.0 7.0 5.0 3.0 11.5 10.8 Yds 26 36 55 31 0 0 0 0 0 148	0 0 0 0 19 22 Avg 4.3 9.0 18.3 15.5 0.0 0.0 0.0 0.0 7.4	10 9 5 7 5 3 68TD 64 TD 0 1 1 0 0 0 0 0 0 0 2	2.1 1.5 0.7 0.6 0.4 0.2 264.3 242.6 LG 26 24TD 35TD 16 0 0 0 0 35TD
Tafralis, Adam Hooper, Michael Marah, Mohamed Marchini, Nick Ngatuvai, Moa Hunsucker, Dom. San Jose State Opponents INTERCEPTIONS Owens, Christopher Lowery, Dwight Harris, Jonathan Ryan, Andrew Hunsucker, Dominiqu Castelo, Matt Marrero, David Pulu, Jerome San Jose State	2 3 10 3 2 3 11 5 2 5 2 2 2 27 2 269 10	3 25 3 15 2 8 1 7 1 3 5 3172 9 2911 No. 6 4 3 2 1 1 1 20 1	8.3 5.0 4.0 7.0 5.0 3.0 11.5 10.8 Yds 26 36 55 31 0 0 0 0 0 148	0 0 0 0 19 22 Avg 4.3 9.0 18.3 15.5 0.0 0.0 0.0 0.0 7.4	10 9 5 7 5 3 68TD 64 TD 0 1 1 0 0 0 0 0 0 0 2	2.1 1.5 0.7 0.6 0.4 0.2 264.3 242.6 LG 26 24TD 35TD 16 0 0 0 0 35TD
Tafralis, Adam Hooper, Michael Marah, Mohamed Marchini, Nick Ngatuvai, Moa Hunsucker, Dom. San Jose State Opponents INTERCEPTIONS Owens, Christopher Lowery, Dwight Harris, Jonathan Ryan, Andrew Hunsucker, Dominiqu Castelo, Matt Marrero, David Pulu, Jerome San Jose State Opponents PUNT RETURNS	2 3 10 3 2 3 11 5 2 5 2 2 2 27 2 269 10	3 25 3 15 2 8 1 7 1 3 5 3172 9 2911 No. 6 4 3 2 2 1 1 20 11 No. 11	8.3 5.0 4.0 7.0 5.0 3.0 11.5 10.8 Yds 26 36 55 55 31 0 0 0 148 108 Yds Yds	0 0 0 0 19 22 Avg 4.3 9.0 18.3 15.5 0.0 0.0 0.0 0.0 0.0 0.0 7.4 9.8 Avg	10 9 5 7 68TD 64 TD 0 1 1 0 0 0 0 0 0 0 0 0 0 0 0 0 0 0 0	2.1 1.5 0.7 0.6 0.4 264.3 242.6 247D 35TD 16 0 0 0 35TD 28 LG
Tafralis, Adam Hooper, Michael Marah, Mohamed Marchini, Nick Ngatuvai, Moa Hunsucker, Dom. San Jose State Opponents INTERCEPTIONS Owens, Christopher Lowery, Dwight Harris, Jonathan Ryan, Andrew Hunsucker, Dominiqu Castelo, Matt Marrero, David Pulu, Jerome San Jose State Opponents PUNT RETURNS Lowery, Dwight	2 3 10 3 2 3 11 5 2 5 2 2 2 27 2 269 10	3 25 3 15 2 8 1 7 1 3 5 3172 9 2911 No. 6 4 3 2 2 1 1 1 1 10 11 No. 19	8.3 5.0 4.0 7.0 5.0 3.0 11.5 10.8 Yds 26 36 55 31 0 0 0 0 148 108 Yds 273	0 0 0 0 19 22 Avg 4.3 9.0 18.3 15.5 0.0 0.0 0.0 0.0 0.0 7.4 9.8 Avg 14.4	10 9 5 7 68TD 64 TD 0 1 1 0 0 0 0 0 0 2 0 TD 1	2.1 1.5 0.7 0.6 0.4 0.2 264.3 242.6 LG 24TD 35TD 16 0 0 0 35TD 28 LG 84TD
Tafralis, Adam Hooper, Michael Marah, Mohamed Marchini, Nick Ngatuvai, Moa Hunsucker, Dom. San Jose State Opponents INTERCEPTIONS Owens, Christopher Lowery, Dwight Harris, Jonathan Ryan, Andrew Hunsucker, Dominiqu Castelo, Matt Marrero, David Pulu, Jerome San Jose State Opponents PUNT RETURNS Lowery, Dwight Marrero, David	2 3 10 3 2 3 11 5 2 5 2 2 2 27 2 269 10	3 25 3 15 2 8 1 7 1 3 5 3172 9 2911 No. 6 4 3 2 2 1 1 20 11 No. 19 2 2	8.3 5.0 4.0 7.0 5.0 3.0 11.5 10.8 Yds 26 36 55 31 0 0 0 0 0 148 108 Yds 273 27	0 0 0 0 19 22 Avg 4.3 9.0 18.3 15.5 0.0 0.0 0.0 0.0 0.0 7.4 9.8 Avg 14.4 13.5	10 9 5 7 5 3 68TD 64 TD 0 1 1 0 0 0 0 0 0 2 0 7 TD 1 0	2.1 1.5 0.7 0.6 0.4 0.2 264.3 242.6 LG 24TD 35TD 16 0 0 0 35TD 28 LG 84TD 22
Tafralis, Adam Hooper, Michael Marah, Mohamed Marchini, Nick Ngatuvai, Moa Hunsucker, Dom. San Jose State Opponents INTERCEPTIONS Owens, Christopher Lowery, Dwight Harris, Jonathan Ryan, Andrew Hunsucker, Dominiqu Castelo, Matt Marrero, David Pulu, Jerome San Jose State Opponents PUNT RETURNS Lowery, Dwight Marrero, David San Jose State	2 3 10 3 2 3 11 5 2 5 2 2 2 27 2 269 10	3 25 3 15 2 8 1 7 1 3 5 3172 9 2911 No. 6 4 3 2 1 1 1 20 11 No. 19 2 21	8.3 5.0 4.0 7.0 5.0 3.0 11.5 10.8 Yds 26 36 55 31 0 0 0 0 0 148 108 Yds 273 277 300	0 0 0 0 19 22 Avg 4.3 9.0 18.3 15.5 0.0 0.0 0.0 0.0 0.0 7.4 9.8 Avg 14.4 13.5 14.3	10 9 5 7 5 3 68TD 64 TD 0 1 1 0 0 0 0 0 0 0 0 0 0 0 0 0 0 0 0	2.1 1.5 0.7 0.6 0.4 0.2 264.3 242.6 LG 24TD 35TD 16 0 0 0 35TD 28 LG 84TD 22 84TD
Tafralis, Adam Hooper, Michael Marah, Mohamed Marchini, Nick Ngatuvai, Moa Hunsucker, Dom. San Jose State Opponents INTERCEPTIONS Owens, Christopher Lowery, Dwight Harris, Jonathan Ryan, Andrew Hunsucker, Dominiqu Castelo, Matt Marrero, David Pulu, Jerome San Jose State Opponents PUNT RETURNS Lowery, Dwight Marrero, David	2 3 10 3 2 3 11 5 2 5 2 2 2 27 2 269 10	3 25 3 15 2 8 1 7 1 3 5 3172 9 2911 No. 6 4 3 2 2 1 1 20 11 No. 19 2 2	8.3 5.0 4.0 7.0 5.0 3.0 11.5 10.8 Yds 26 36 55 31 0 0 0 0 0 148 108 Yds 273 27	0 0 0 0 19 22 Avg 4.3 9.0 18.3 15.5 0.0 0.0 0.0 0.0 0.0 7.4 9.8 Avg 14.4 13.5	10 9 5 7 5 3 68TD 64 TD 0 1 1 0 0 0 0 0 0 2 0 7 TD 1 0	2.1 1.5 0.7 0.6 0.4 0.2 264.3 242.6 LG 24TD 35TD 16 0 0 0 35TD 28 LG 84TD 22
Tafralis, Adam Hooper, Michael Marah, Mohamed Marchini, Nick Ngatuvai, Moa Hunsucker, Dom. San Jose State Opponents INTERCEPTIONS Owens, Christopher Lowery, Dwight Harris, Jonathan Ryan, Andrew Hunsucker, Dominiqu Castelo, Matt Marrero, David Pulu, Jerome San Jose State Opponents PUNT RETURNS Lowery, Dwight Marrero, David San Jose State	2 3 10 3 2 3 11 5 2 5 2 2 2 27 2 269 10	3 25 3 15 2 8 1 7 1 3 5 3172 9 2911 No. 6 4 3 2 1 1 1 20 11 No. 19 2 21	8.3 5.0 4.0 7.0 5.0 3.0 11.5 10.8 Yds 26 36 55 31 0 0 0 0 0 148 108 Yds 273 277 300	0 0 0 0 19 22 Avg 4.3 9.0 18.3 15.5 0.0 0.0 0.0 0.0 0.0 7.4 9.8 Avg 14.4 13.5 14.3	10 9 5 7 5 3 68TD 64 TD 0 1 1 0 0 0 0 0 0 0 0 0 0 0 0 0 0 0 0	2.1 1.5 0.7 0.6 0.4 0.2 264.3 242.6 LG 24TD 35TD 16 0 0 0 35TD 28 LG 84TD 22 84TD
Tafralis, Adam Hooper, Michael Marah, Mohamed Marchini, Nick Ngatuvai, Moa Hunsucker, Dom. San Jose State Opponents INTERCEPTIONS Owens, Christopher Lowery, Dwight Harris, Jonathan Ryan, Andrew Hunsucker, Dominiqu Castelo, Matt Marrero, David Pulu, Jerome San Jose State Opponents PUNT RETURNS Lowery, Dwight Marrero, David San Jose State	2 3 10 3 2 2 11 5 2 3 2 2 2 27 2 269 10	3 25 3 15 2 8 1 7 1 3 5 3172 9 2911 No. 6 4 3 2 1 1 1 20 11 No. 19 2 21	8.3 5.0 4.0 7.0 5.0 3.0 11.5 10.8 Yds 26 36 55 31 0 0 0 0 0 148 108 Yds 273 277 300	0 0 0 0 19 22 Avg 4.3 9.0 18.3 15.5 0.0 0.0 0.0 0.0 0.0 7.4 9.8 Avg 14.4 13.5 14.3	10 9 5 7 5 3 68TD 64 TD 0 1 1 0 0 0 0 0 0 0 0 0 0 0 0 0 0 0 0	2.1 1.5 0.7 0.6 0.4 0.2 264.3 242.6 LG 24TD 35TD 16 0 0 0 35TD 28 LG 84TD 22 84TD
Tafralis, Adam Hooper, Michael Marah, Mohamed Marchini, Nick Ngatuvai, Moa Hunsucker, Dom. San Jose State Opponents INTERCEPTIONS Owens, Christopher Lowery, Dwight Harris, Jonathan Ryan, Andrew Hunsucker, Dominiqu Castelo, Matt Marrero, David Pulu, Jerome San Jose State Opponents PUNT RETURNS Lowery, Dwight Marrero, David San Jose State Opponents KICK RETURNS	2 3 10 3 2 2 11 5 2 3 2 2 2 27 2 269 10	3 25 3 15 2 8 1 7 1 3 5 3172 9 2911 No. 6 4 3 2 2 1 1 20 11 No. 19 2 21 25 No.	8.3 5.0 4.0 7.0 5.0 3.0 11.5 10.8 Yds 26 36 55 31 0 0 0 0 148 108 Yds 273 27 300 474 Yds	0 0 0 0 19 22 Avg 4.3 9.0 18.3 15.5 0.0 0.0 0.0 0.0 7.4 9.8 Avg 14.4 13.5 14.3 19.0 Avg Avg	10 9 5 7 68TD 64 TD 0 1 1 0 0 0 0 0 0 0 0 0 0 0 0 0 0 0 0	2.1 1.5 0.7 0.6 0.4 264.3 242.6 24TD 35TD 16 0 0 0 0 35TD 28 LG 84TD 22 84TD 56TD
Tafralis, Adam Hooper, Michael Marah, Mohamed Marchini, Nick Ngatuvai, Moa Hunsucker, Dom. San Jose State Opponents INTERCEPTIONS Owens, Christopher Lowery, Dwight Harris, Jonathan Ryan, Andrew Hunsucker, Dominiqu Castelo, Matt Marrero, David Pulu, Jerome San Jose State Opponents PUNT RETURNS Lowery, Dwight Marrero, David San Jose State Opponents KICK RETURNS French, Jacob	2 3 0 3 2 2 11 3 2 3 2 2 2 270 2 269 10	3 25 3 15 2 8 1 7 1 3 5 3172 9 2911 No. 6 4 3 2 2 1 1 20 11 No. 19 2 2 21 25 No. 31	8.3 5.0 4.0 7.0 5.0 3.0 11.5 10.8 Yds 26 36 55 31 0 0 0 0 0 148 108 Yds 273 27 300 474 Yds 677	0 0 0 0 19 22 Avg 4.3 9.0 18.3 15.5 0.0 0.0 0.0 0.0 0.0 0.0 7.4 9.8 Avg 14.4 13.5 14.3 19.0 Avg 21.8	10 9 5 7 5 3 68TD 64 TD 0 1 1 0 0 0 0 0 0 0 2 0 0 TD 1 0 1 1 0 1 1 0 0 0 0 0 0 0 0 0 0 0 0	2.1 1.5 0.7 0.6 0.4 0.2 264.3 242.6 LG 24TD 35TD 16 0 0 0 0 35TD 28 LG 84TD 22 84TD 56TD
Tafralis, Adam Hooper, Michael Marah, Mohamed Marchini, Nick Ngatuvai, Moa Hunsucker, Dom. San Jose State Opponents INTERCEPTIONS Owens, Christopher Lowery, Dwight Harris, Jonathan Ryan, Andrew Hunsucker, Dominiqu Castelo, Matt Marrero, David Pulu, Jerome San Jose State Opponents PUNT RETURNS Lowery, Dwight Marrero, David San Jose State Opponents KICK RETURNS French, Jacob Hunsucker, Dominiqu	2 3 0 3 2 2 11 3 2 3 2 2 2 270 2 269 10	3 25 3 15 2 8 1 7 1 3 5 3172 9 2911 No. 6 4 3 2 1 1 1 20 11 No. 19 2 21 25 No. 31 16	8.3 5.0 4.0 7.0 5.0 3.0 11.5 10.8 Yds 26 36 55 31 0 0 0 0 0 0 148 108 Yds 273 27 300 474 Yds 273 27 300 474	0 0 0 0 19 22 Avg 4.3 9.0 18.3 15.5 0.0 0.0 0.0 0.0 0.0 7.4 9.8 Avg 14.4 13.5 14.3 19.0 Avg 21.8 20.6	10 9 5 7 5 3 68TD 64 TD 0 1 1 0 0 0 0 0 0 0 0 0 0 0 0 0 0 1 1 1 0 0 0 0 0 0 0 1 1 1 0	2.1 1.5 0.7 0.6 0.4 0.2 264.3 242.6 LG 24TD 35TD 16 0 0 0 0 35TD 28 LG 84TD 22 84TD 56TD LG 32 31
Tafralis, Adam Hooper, Michael Marah, Mohamed Marchini, Nick Ngatuvai, Moa Hunsucker, Dom. San Jose State Opponents INTERCEPTIONS Owens, Christopher Lowery, Dwight Harris, Jonathan Ryan, Andrew Hunsucker, Dominiqu Castelo, Matt Marrero, David Pulu, Jerome San Jose State Opponents PUNT RETURNS Lowery, Dwight Marrero, David San Jose State Opponents KICK RETURNS French, Jacob	2 3 0 3 2 2 11 3 2 3 2 2 2 270 2 269 10	3 25 3 15 2 8 1 7 1 3 5 3172 9 2911 No. 6 4 3 2 2 1 1 20 11 No. 19 2 21 25 No. 31 16 10 10	8.3 5.0 4.0 7.0 5.0 3.0 11.5 10.8 Yds 26 36 55 31 0 0 0 0 0 148 108 Yds 273 27 300 474 Yds 677	0 0 0 0 19 22 Avg 4.3 9.0 18.3 15.5 0.0 0.0 0.0 0.0 0.0 0.0 7.4 9.8 Avg 14.4 13.5 14.3 19.0 Avg 21.8	10 9 5 7 5 3 68TD 64 TD 0 1 1 0 0 0 0 0 0 0 0 0 0 0 0 0 0 1 1 1 0	2.1 1.5 0.7 0.6 0.4 0.2 264.3 242.6 LG 24TD 35TD 16 0 0 0 0 35TD 28 LG 84TD 22 84TD 56TD
Tafralis, Adam Hooper, Michael Marah, Mohamed Marchini, Nick Ngatuvai, Moa Hunsucker, Dom. San Jose State Opponents INTERCEPTIONS Owens, Christopher Lowery, Dwight Harris, Jonathan Ryan, Andrew Hunsucker, Dominiqu Castelo, Matt Marrero, David Pulu, Jerome San Jose State Opponents PUNT RETURNS Lowery, Dwight Marrero, David San Jose State Opponents KICK RETURNS French, Jacob Hunsucker, Dominiqu	2 3 0 3 2 2 11 3 2 3 2 2 2 270 2 269 10	3 25 3 15 2 8 1 7 1 3 5 3172 9 2911 No. 6 4 3 2 1 1 1 20 11 No. 19 2 21 25 No. 31 16	8.3 5.0 4.0 7.0 5.0 3.0 11.5 10.8 Yds 26 36 55 31 0 0 0 0 0 0 148 108 Yds 273 27 300 474 Yds 273 27 300 474	0 0 0 0 19 22 Avg 4.3 9.0 18.3 15.5 0.0 0.0 0.0 0.0 0.0 7.4 9.8 Avg 14.4 13.5 14.3 19.0 Avg 21.8 20.6	10 9 5 7 5 3 68TD 64 TD 0 1 1 0 0 0 0 0 0 0 0 0 0 0 0 0 0 1 1 1 0 0 0 0 0 0 0 1 1 1 0	2.1 1.5 0.7 0.6 0.4 0.2 264.3 242.6 LG 24TD 35TD 16 0 0 0 0 35TD 28 LG 84TD 22 84TD 56TD LG 32 31
Tafralis, Adam Hooper, Michael Marah, Mohamed Marchini, Nick Ngatuvai, Moa Hunsucker, Dom. San Jose State Opponents INTERCEPTIONS Owens, Christopher Lowery, Dwight Harris, Jonathan Ryan, Andrew Hunsucker, Dominiqu Castelo, Matt Marrero, David Pulu, Jerome San Jose State Opponents PUNT RETURNS Lowery, Dwight Marrero, David San Jose State Opponents French, Jacob Hunsucker, Dominiqu Storaasli, Braden	2 3 0 3 2 2 11 3 2 3 2 2 2 270 2 269 10	3 25 3 15 2 8 1 7 1 3 5 3172 9 2911 No. 6 4 3 2 2 1 1 20 11 No. 19 2 21 25 No. 31 16 10 1	8.3 5.0 4.0 7.0 5.0 3.0 11.5 10.8 Yds 26 36 55 31 0 0 0 0 0 148 108 Yds 273 27 300 474 Yds 677 329 179 0	0 0 0 0 19 22 Avg 4.3 9.0 18.3 15.5 0.0 0.0 0.0 0.0 7.4 9.8 Avg 14.4 13.5 14.3 19.0 Avg 21.8 20.6 17.9 0.0	10 9 5 7 5 3 68TD 64 TD 0 1 1 0 0 0 0 0 0 0 2 0 0 TD 1 0 1 1 1 0 0 0 0 0 0 0 0 0 0 0 0 0 0	2.1 1.5 0.7 0.6 0.4 0.2 264.3 242.6 LG 24TD 35TD 16 0 0 0 35TD 28 LG 84TD 22 84TD 56TD LG 32 31 24 0
Tafralis, Adam Hooper, Michael Marah, Mohamed Marchini, Nick Ngatuvai, Moa Hunsucker, Dom. San Jose State Opponents INTERCEPTIONS Owens, Christopher Lowery, Dwight Harris, Jonathan Ryan, Andrew Hunsucker, Dominiqu Castelo, Matt Marrero, David Pulu, Jerome San Jose State Opponents PUNT RETURNS Lowery, Dwight Marrero, David San Jose State Opponents KICK RETURNS French, Jacob Hunsucker, Dominiqu Marrero, David Storaasli, Braden Island, Cameron	2 3 0 3 2 2 11 3 2 3 2 2 2 270 2 269 10	3 25 3 15 2 8 1 7 1 5 3 3172 9 2911 No. 6 4 3 2 2 1 1 20 11 No. 19 2 21 25 No. 31 16 10 1 1 1	8.3 5.0 4.0 7.0 5.0 3.0 11.5 10.8 Yds 26 36 55 31 0 0 0 0 148 108 Yds 273 27 300 474 Yds 273 27 300 474 Yds 273 27 300 474	0 0 0 0 19 22 Avg 4.3 9.0 18.3 15.5 0.0 0.0 0.0 0.0 7.4 9.8 Avg 14.4 13.5 14.3 19.0 Avg 21.8 20.6 17.9 0.0 3.0	10 9 5 7 68TD 64 TD 0 1 1 0 0 0 0 0 0 0 0 0 0 0 0 0 0 0 0	2.1 1.5 0.7 0.6 0.4 0.2 264.3 242.6 LG 24TD 35TD 16 0 0 0 35TD 28 LG 84TD 22 84TD 23 31 24 84TD 22 84TD 23 31 24 84TD 24 84TD 24 84TD 24 84TD 24 84TD 24 84TD 24 84TD 24 84TD 24 84TD 24 84TD 24 84TD 24 84TD 24 84TD 32 31 24 24 84 84 84 84 84 84 84 84 84 8
Tafralis, Adam Hooper, Michael Marah, Mohamed Marchini, Nick Ngatuvai, Moa Hunsucker, Dom. San Jose State Opponents INTERCEPTIONS Owens, Christopher Lowery, Dwight Harris, Jonathan Ryan, Andrew Hunsucker, Dominiqu Castelo, Matt Marrero, David Pulu, Jerome San Jose State Opponents PUNT RETURNS Lowery, Dwight Marrero, David San Jose State Opponents KICK RETURNS French, Jacob Hunsucker, Dominiqu Marrero, David Storaasli, Braden Island, Cameron San Jose State	2 3 0 3 2 2 11 3 2 3 2 2 2 270 2 269 10	3 25 3 15 2 8 1 7 5 3172 9 2911 No. 6 4 3 2 2 1 1 10 11 No. 31 16 10 1 1 59 59	8.3 5.0 4.0 7.0 5.0 3.0 11.5 10.8 Yds 26 36 55 31 0 0 0 0 0 148 108 Yds 273 27 300 474 Yds 677 329 179 0 3 1188	0 0 0 0 19 22 Avg 4.3 9.0 18.3 15.5 0.0 0.0 0.0 0.0 0.0 0.0 0.0 7.4 9.8 Avg 14.4 13.5 14.3 19.0 Avg 21.8 20.6 17.9 0.0 3.0 20.1	10 9 5 7 5 3 68TD 64 TD 0 1 1 0 0 0 0 0 0 2 0 TD 1 0 1 1 0 1 1 0 0 0 0 0 0 0 0 0 0 0 0	2.1 1.5 0.7 0.6 0.4 0.2 264.3 242.6 LG 24TD 35TD 16 0 0 0 0 35TD 28 LG 84TD 22 84TD 56TD 56TD 56TD
Tafralis, Adam Hooper, Michael Marah, Mohamed Marchini, Nick Ngatuvai, Moa Hunsucker, Dom. San Jose State Opponents INTERCEPTIONS Owens, Christopher Lowery, Dwight Harris, Jonathan Ryan, Andrew Hunsucker, Dominiqu Castelo, Matt Marrero, David Pulu, Jerome San Jose State Opponents PUNT RETURNS Lowery, Dwight Marrero, David San Jose State Opponents KICK RETURNS French, Jacob Hunsucker, Dominiqu Marrero, David Storaasli, Braden Island, Cameron	2 3 0 3 2 2 11 3 2 3 2 2 2 270 2 269 10	3 25 3 15 2 8 1 7 5 3172 9 2911 No. 6 4 3 2 2 1 1 10 11 No. 31 16 10 1 1 59 59	8.3 5.0 4.0 7.0 5.0 3.0 11.5 10.8 Yds 26 36 55 31 0 0 0 0 148 108 Yds 273 27 300 474 Yds 273 27 300 474 Yds 273 27 300 474	0 0 0 0 19 22 Avg 4.3 9.0 18.3 15.5 0.0 0.0 0.0 0.0 7.4 9.8 Avg 14.4 13.5 14.3 19.0 Avg 21.8 20.6 17.9 0.0 3.0	10 9 5 7 68TD 64 TD 0 1 1 0 0 0 0 0 0 0 0 0 0 0 0 0 0 0 0	2.1 1.5 0.7 0.6 0.4 0.2 264.3 242.6 LG 24TD 35TD 16 0 0 0 35TD 28 LG 84TD 22 84TD 23 31 24 84TD 22 84TD 23 31 24 84TD 24 84TD 24 84TD 24 84TD 24 84TD 24 84TD 24 84TD 24 84TD 24 84TD 24 84TD 24 84TD 24 84TD 24 84TD 32 31 24 24 84 84 84 84 84 84 84 84 84 8
Tafralis, Adam Hooper, Michael Marah, Mohamed Marchini, Nick Ngatuvai, Moa Hunsucker, Dom. San Jose State Opponents INTERCEPTIONS Owens, Christopher Lowery, Dwight Harris, Jonathan Ryan, Andrew Hunsucker, Dominiqu Castelo, Matt Marrero, David Pulu, Jerome San Jose State Opponents PUNT RETURNS Lowery, Dwight Marrero, David San Jose State Opponents KICK RETURNS French, Jacob Hunsucker, Dominiqu Marrero, David Storaasli, Braden Island, Cameron San Jose State	12 2 10 3 11 7 12 27 12 27 12 269 10	3 25 3 15 2 8 1 7 1 5 3 3172 9 2911 No. 6 4 3 2 1 1 1 20 11 No. 19 2 21 25 No. 31 16 10 1 1 59 50 50	8.3 5.0 4.0 7.0 5.0 3.0 11.5 10.8 Yds 26 36 55 31 0 0 0 0 0 148 108 Yds 273 27 300 474 Yds 677 329 179 0 3 1188	0 0 0 0 19 22 Avg 4.3 9.0 18.3 15.5 0.0 0.0 0.0 0.0 0.0 0.0 0.0 7.4 9.8 Avg 14.4 13.5 14.3 19.0 Avg 21.8 20.6 17.9 0.0 3.0 20.1	10 9 5 7 5 3 68TD 64 TD 0 1 1 0 0 0 0 0 0 2 0 TD 1 0 1 1 0 1 1 0 0 0 0 0 0 0 0 0 0 0 0	2.1 1.5 0.7 0.6 0.4 0.2 264.3 242.6 LG 26 24TD 35TD 16 0 0 0 0 35TD 28 LG 84TD 22 84TD 56TD LG 32 31 24 0 33 22 82TD
Tafralis, Adam Hooper, Michael Marah, Mohamed Marchini, Nick Ngatuvai, Moa Hunsucker, Dom. San Jose State Opponents INTERCEPTIONS Owens, Christopher Lowery, Dwight Harris, Jonathan Ryan, Andrew Hunsucker, Dominiqu Castelo, Matt Marrero, David Pulu, Jerome San Jose State Opponents PUNT RETURNS Lowery, Dwight Marrero, David San Jose State Opponents KICK RETURNS French, Jacob Hunsucker, Dominiqu Marrero, David Storaasli, Braden Island, Cameron San Jose State	12 2 10 3 11 7 12 27 12 27 12 269 10	3 25 3 15 2 8 1 7 5 3172 9 2911 No. 6 4 3 2 2 1 1 10 11 No. 31 16 10 1 1 59 59	8.3 5.0 4.0 7.0 5.0 3.0 11.5 10.8 Yds 26 36 55 31 0 0 0 0 0 148 108 Yds 273 27 300 474 Yds 677 329 179 0 3 1188 1074	0 0 0 0 19 22 Avg 4.3 9.0 18.3 15.5 0.0 0.0 0.0 0.0 0.0 0.0 0.0 7.4 9.8 Avg 14.4 13.5 14.3 19.0 Avg 21.8 20.6 17.9 0.0 3.0 20.1	10 9 5 7 5 3 68TD 64 TD 0 1 1 0 0 0 0 0 0 2 0 TD 1 0 1 1 0 1 1 0 0 0 0 0 0 0 0 0 0 0 0	2.1 1.5 0.7 0.6 0.4 0.2 264.3 242.6 LG 24TD 35TD 16 0 0 0 0 35TD 28 LG 84TD 22 84TD 56TD 56TD 56TD
Tafralis, Adam Hooper, Michael Marah, Mohamed Marchini, Nick Ngatuvai, Moa Hunsucker, Dom. San Jose State Opponents INTERCEPTIONS Owens, Christopher Lowery, Dwight Harris, Jonathan Ryan, Andrew Hunsucker, Dominiqu Castelo, Matt Marrero, David Pulu, Jerome San Jose State Opponents PUNT RETURNS Lowery, Dwight Marrero, David San Jose State Opponents KICK RETURNS French, Jacob Hunsucker, Dominiqu Marrero, David Storaasli, Braden Island, Cameron San Jose State Opponents	12 2 10 3 11 7 12 27 12 27 12 269 10	3 25 3 15 2 8 1 7 1 5 3 3172 9 2911 No. 6 4 3 2 1 1 1 20 11 No. 19 2 21 25 No. 31 16 10 1 1 59 50 50	8.3 5.0 4.0 7.0 5.0 3.0 11.5 10.8 Yds 26 36 55 31 0 0 0 0 0 148 108 Yds 273 27 300 474 Yds 677 329 179 0 3 1188 1074	0 0 0 0 19 22 Avg 4.3 9.0 18.3 15.5 0.0 0.0 0.0 0.0 0.0 0.0 7.4 9.8 Avg 14.4 13.5 14.3 19.0 Xvg 21.8 20.6 17.9 0.0 3.0 20.1 21.5	10 9 5 7 5 3 68TD 64 TD 0 1 1 0 0 0 0 0 0 0 0 0 0 1 1 1 0 1 1 0 0 0 0 0 0 0 0 0 0 0 0 1 1 1 0 0 0 0 0 0 0 0 1 1 1 0	2.1 1.5 0.7 0.6 0.4 0.2 264.3 242.6 LG 26 24TD 35TD 16 0 0 0 0 35TD 28 LG 84TD 22 84TD 56TD LG 32 31 24 0 33 22 82TD
Tafralis, Adam Hooper, Michael Marah, Mohamed Marchini, Nick Ngatuvai, Moa Hunsucker, Dom. San Jose State Opponents INTERCEPTIONS Owens, Christopher Lowery, Dwight Harris, Jonathan Ryan, Andrew Hunsucker, Dominiqu Castelo, Matt Marrero, David Pulu, Jerome San Jose State Opponents PUNT RETURNS Lowery, Dwight Marrero, David San Jose State Opponents KICK RETURNS French, Jacob Hunsucker, Dominiqu Marrero, David Storaasli, Braden Island, Cameron San Jose State Opponents	12 2 10 3 11 7 12 27 12 27 12 269 10	3 25 3 15 2 8 1 7 1 5 3 3172 9 2911 No. 6 4 3 2 2 1 1 20 11 No. 19 2 21 25 No. 31 16 10 1 1 59 50 50	8.3 5.0 4.0 7.0 5.0 3.0 11.5 10.8 Yds 26 36 55 31 0 0 0 0 0 148 108 Yds 273 27 300 474 Yds 677 329 179 0 3 1188 1074 Yds Yds Yds 7 7 7 7 7 7 7 7 7 7 7 7 7	0 0 0 0 0 19 22 Avg 4.3 9.0 18.3 15.5 0.0 0.0 0.0 0.0 7.4 9.8 Avg 14.4 13.5 14.3 19.0 7.4 9.8 Avg 21.8 20.6 17.9 0.0 3.0 20.1 21.5 Avg.	10 9 5 7 5 3 68TD 64 TD 0 1 1 0 0 0 0 0 0 0 0 0 0 0 0 0 0 0 0	2.1 1.5 0.7 0.6 0.4 0.2 264.3 242.6 LG 24TD 35TD 16 0 0 0 0 35TD 28 LG 84TD 22 84TD 56TD LG 32 31 24 0 32 82TD LG




1		6
	20	ł
ł		
	1 X	5
	e e	

Jacob French



Adam Tafralis



Kevin Jurovich



Waylon Prather

		1 1 1 1 C	5 pm -			100	- <u>-</u> 2Mi		BALL DO
PUNTING	No	. Yd	s	Avg.	LG	TB I	C 12	20 B	Blkd
Prather, Waylon	62			39.5	62			24	0
Team	2			12.5	25	0		0	2
San Jose State	64			38.7	62			24	2
Opponents	52			39.0	61			4	1
-11									
FIELD GOALS	FGM-FGA	Pct	01-19	20-29	30-39	40-49	50-99	LG B	Blkd
Strubeck, Jared	10-20	50.0	0-0	5-7	3-6	2-4	0-3	42	2
Johnson,Will	0-3	0.0	0-0	0-0	0-2	0-1	0-0	0	0
San Jose State	10-23	43.4	0-0	5-7	3-8	2-5	0-3	42	2
Opponents	17-20	85.0	0-0	5-5	5-6	5-6	2-3	52	0
				1		- PATs			
SCORING	TD	FGs	Kick	Rush	Rec	Pass	DXP	Saf	Points
Jurovich, Kevin	9	0-0	0-0	0-0	0	0-0	0	0	54
Strubeck, Jared	0	10-20	22-22	0-0	0	0-0	0	0	52
Callier, James T.	4	0-0	0-0	0-0	0	0-0	0	0	24
Richmond, David	3	0-0	0-0	0-0	0	0-0	0	0	18
Lowery, Dwight	2	0-0	0-0	0-0	0	0-0	0	0	12
French, Jacob	2 2	0-0	0-0	0-0	0	0-0	0	0 0	12 12
Tafralis, Adam	2	0-0	0-0	0-0	0	0-0			
Collins, Dante	2	0-0 0-3	0-0 7-8	0-0 0-0	0 0	0-0 0-0	0 0	0 0	12 7
Johnson, Will Callier, James, Jr.	1	0-3	7-8 0-0	0-0	0	0-0	0	0	6
Elledge, Brian	1	0-0	0-0	0-0	0	0-0	0	0	6
Williams, Terrance	1	0-0	0-0	0-0	0	0-0	0	0	6
Beauchman, Jalal	1	0-0	0-0	0-0	0	0-0	0	0	6
Island, Cameron	1	0-0	0-0	0-0	0	0-0	0	0	6
Harris, Jonathan	1	0-0	0-0	0-0	0	0-0	0	0	6
Clark, Jeff	1	0-0	0-0	0-0	0	0-0	0	0	6
Team	0	0-0	0-0	0-0	0	0-0	0	0	0
San Jose State	31	10-23	29-30	0-1	0	0-0	0	0	245
Opponents	43	17-20	43-43	0-0	0	0-0	0	0	352
opponento	10	1. 20	10 10	00	Ŭ	00	U U	Ū	001
TOTAL OFFENSE	G	Plays	Rush	Pass	Total	Avg./G			
Tafralis, Adam	12	476	181	3022	3203	266.9			
French, Jacob	12	101	331	0	331	27.6			
Callier, James T.	11	67	163	0	163	14.8			
Eden, Myles	11	37	117	30	147	13.4			
Hunsucker, Dominique	12	36	98	0	98	8.2			
La Secla, Jordan	5	23	7	64	71	14.2			
Jurovich, Kevin	12	12	56	0	56	4.7			
Island, Cameron	10	13	46	0	46	4.6			
Collins, Dante	6	21	43	0	43	7.2			
Flynn, Sean	4	29	-18	56	38	9.5			
Flynn, Kyle	9	2	22	0	22	2.4			
Davis, Yonus	2	3	1	0	1	0.5			
Avila, Michael	1	2	-2	0	-2	-2.0			
Beauchman, Jalal	12 8	2 11	-3 -37	0 0	-3 -37	-0.2			
Team	8 12	835	1005	3172	-37 4177	-4.6 348.1			
San Jose State	12								
Opponents	12	867	1985	2911	4896	408.0			
ALL-PURPOSE RUNN	IING G	Rush	Rec	PR	KOR	IR	Total	Avg./G	
French, Jacob	12	331	297	0	677	0	1305	108.8	
Jurovich, Kevin	12	56	1183	0	0	0	1239	103.2	
Richmond, David	12	0	852	0	0	0	852	71.0	
Hunsucker, Dominique		98	3		329	0	430	35.8	
Beauchman, Jalal	12	-3	332	0	0	0	329	27.4	
Lowery, Dwight	12	0	0	273	0	36	309	25.8	
Callier, James T.	11	163	87	0	0	0	250	22.7	
Marrero, David	12	0	0	27	179	0	206	17.2	
Tafralis, Adam	12	181	25	0	0	0	206	17.2	
Eden, Myles	11	117	0	0	0	0	117	10.6	
Flynn, Kyle	9	22	84	0	0	0	106	11.8	
Elledge, Brian	12	0	105	0	0	0	105	8.8	
Williams, Terrance	12	0	73	0	0	0	73	6.1	
Clark, Jeff	4	0	70	0	0	0	70	17.5	
Harris, Jonathan	12	0	0	0	0	55	55	4.6	
Island, Cameron	10	46	0	0	3	0	49	4.9	
Collins, Dante	6	43	0	0	0	0	43	7.2	
Ryan, Andrew	12	0	0	0	0	31	31	2.6	
Callier, James, Jr.	3	0	26	0	0	0	26	8.7	
Owens, Christopher	12	0	0	0	0	26	26	2.2	
Hooper, Michael Marah, Mohamed	10 12	0 0	15 8	0 0	0 0	0 0	15 8	1.5 0.7	
iviaran, ivionameu	12	U	0	0	0	0	0	0.7	



ALL-PURPOSE								
RUNNING (continued)	G	Rush	Rec	PR	KOR	IR	Total	Avg./G
La Secla, Jordan	5	7	0	0	0	0	7	1.4
Marchini, Nick	11	0	7	0	0	0	7	0.6
Ngatuvai, Moa	12	0	5	0	0	0	5	0.4
Davis, Yonus	2	1	0	0	0	0	1	0.5
Avila, Michael	1	-2	0	0	0	0	-2	-2.0
Flynn, Sean	4	-18	0	0	0	0	-18	-4.5
Team	8	-37	0	0	0	0	-37	-4.6
San Jose State	12	1005	3172	300	1188	148	5813	484.4
Opponents	12	1985	2911	474	1074	108	6552	546.0

					DEFEN	SIVE STAT							
		Tacl				-Sacks-	Pass De			-Fumbles-		B1	
	GP	Solo	Assist	Total	TFL/Yds	No-Yds	Int-Yds	BrUp	QBH	Rcv-Yds	FF	Kick	Safety
35 Castelo, Matt	12	67	74	141	12.5-41	2.0-21	1-0	3	1		2		
46 Jones, Demetrius	12	44	66	110	3.5-16	1.0-7				2-0	1		
27 Harris, Jonathan	12	40	41	81	3.5-9		3-55	1		1-0	1		
29 Owens, Christopher	12	41	34	75	2.5-4		6-26	3					
22 Ryan, Andrew	12	25	26	51	1.0-7	1.0-7	2-31	3			1		
25 Lowery, Dwight	12	30	14	44			4-36	7					
53 Gilbert, Jarron	12	23	16	39	7.5-36	4.0-21		4			1		
93 Cole, Justin	12	15	20	36	3.5-14	1.0-9			1	1-0	1		
19 Ihenacho, Duke	10	20	12	32	2.0-12			4			1	1	
95 Ihenacho, Carl	12	14	16	30	6.0-39	5.0-38		1	1				
48 Gonzalez, Ryno	6	12	14	26	1.5-6			1					
14 Jones, Travis	12	14	10	24							1		
99 Willis, Justin	9	7	15	22	1.0-11	1.0-11		1	1				
57 Swisher, Jason	12	10	11	21									
33 Hunsucker, Dominique	12	11	8	19			2-0	2		1-0			
91 Pulu, Jerome	11	7	11	18	2.0-7	1.0-5	1-0		1				
96 Davis, Adonis	11	5	10	15	3.0-7			1					
24 Newsome, Devin	10	12	3	15				1					
31 Chattman, Dimitrous	10	9	4	13	3.0-9	1.0-5							
56 Storaasli, Braden	12	8	5	13				1					
54 Lomu, David	12	5	5	10	3-0-12	1.0-9							
94 Cressel, Kalvin	9	5	4	9	1.0-5				1				
97 Gilbert, Aaron	10	5	4	9	1.5-2								
18 Claxton, Steven	10	6	2	8	0.5-1			2					
30 Carter, Austin	8	6	2	8	010 1			-					
3 Marrero, David	12	3	4	7			1-0						
89 Elledge, Brian	12	4	3	7			10			1-0	1		
73 Eliapo, Ailao	9	0	6	6							-		
98 Smith, Liam	6	3	2	5	2.5-5								
6 Jurovich, Kevin	12	3	2	5	2.0 0								
32 Festejo, Pompey	6	3	2	5									
13 Eden, Myles	11	4	0	4									
20 French, Jacob	12	1	3	4									
16 Hamilton, Jerrayl	7	1	2	3							1		
10 Strubeck, Jared	12	2	1	3							1		
15 Prather, Waylon	12	3	0	3									
41 McHale, Ryan	2	1	1	2									
17 Tafralis, Adam	12	2	0	2									
8 Richmond, David	12	2	0	2									
40 Izokovic, Grant	12	1	1	2									
,	9	1	0	1									
11 Flynn, Kyle													
79 Castillo, Ronnie 26 Mahar Calin	12	1	0	1									
36 Maher, Colin	6	1 0	0	1									
39 Island, Cameron	10		1	1									
43 Callier, James, Jr.	3	0	1	1									
2 Atkins, Jay	5	0	1	1									
TEAM	12	1	0	1	(1.945	10 100	30 140		6	6.0	44	-	
San Jose State	12	479	458	937	61-243	18-133	20-148	35	6	6-0	11	1	
Opponents	12	441	500	941	84-320	23-153	11-108	45	9	3-4	7	4	



SAN JOSE STATE GAME HIGHS

Rushes
Yards Rushing
Yards Per Rush
TD Rushes
Pass attempts
Pass completions
Yards Passing
Yards Per Pass
TD Passes
Total Plays
Total Offense
Yards Per Play
Points
Sacks By
First Downs
Penalties
Penalty Yards
Turnovers
Interceptions By

48vs. Idaho (Oct. 6) 190 vs. New Mexico State (Nov. 10) 4.7 at Fresno State (Oct. 20) vs New Mexico State (Nov. 10) 4 48 at Utah State (Sept. 22) 35 at Utah State (Sept. 22) at Utah State (Sept. 22) 426 10.2 vs. New Mexico State (Nov. 10) 4 vs. UC Davis (Sept. 29) 87 vs. Nevada (Nov. 24) 524 at Utah State (Sept. 22) vs. New Mexico State (Nov. 10) 6.8 vs. New Mexico State (Nov. 10) 51 4 vs. Hawai'i (Oct. 12) 30 at Utah State (Sept. 22) 12 at Fresno State (Oct. 20) 90 at Fresno State (Oct. 20) 4 vs. Hawai'i (Oct. 12) 4 vs. UC Davis (Sept. 29) vs. Hawai'i (Oct. 12)

SAN JOSE STATE **INDIVIDUAL GAME HIGHS**

Rushes	31	James T. Callier vs. Idaho
Yards rushing 97		Adam Tafralis at Fresno State
TD rushes 2		James T. Callier vs. Idaho
		Dante Collins vs. New Mexico State
Long rush	41	Myles Eden vs. New Mexico State
Pass attempts	48	Adam Tafralis at Utah State
Pass completions	35	Adam Tafralis at Utah State
Yards passing	426	Adam Tafralis at Utah State
TD passes	4	Adam Tafralis vs. UC Davis
Long pass	68	Adam Tafralis vs. Hawai'i
Receptions	11	Kevin Jurovich at Louisiana Tech
Yards receiving	233	Kevin Jurovich vs. New Mexico State
TD receptions	2	David Richmond at Utah State
		Kevin Jurovich vs. UC Davis
		Kevin Jurovich vs. Hawai'i
		Kevin Jurovich vs. New Mexico State
Long reception	68	Kevin Jurovich vs. Hawai'i
Field goals	3	Jared Strubeck vs. New Mexico State
		Jared Strubeck at Louisiana Tech
Long field goal	42	Jared Strubeck vs. New Mexico State
Punts	8	Waylon Prather at Arizona State
		Waylon Prather at Stanford
Punting Avg.	45.5	Waylon Prather at Arizona State
Long punt	62	Waylon Prather at Arizona State
		Waylon Prather vs. New Mexico State
Long punt return	84	Dwight Lowery vs. Hawai'i
Long kickoff retur	m 32	Jacob French vs. Hawai'i
		Jacob French at Louisiana Tech
Tackles	21	Matt Castelo at Louisiana Tech
Sacks	2.0	Carl Ihenacho vs. Hawai'i
		Jarron Gilbert vs. New Mexico State
		Matt Castelo at Louisiana Tech
Tackles for loss	4.0	Matt Castelo at Louisiana Tech
Interceptions	2	Andrew Ryan vs. Hawai'i

GHS

2007 in Review

	1.1							
OPPONENT GAME HIGHS								
Rushes	53	Arizona State (Sept. 1)						
Yards rushing	276	Stanford (Sept. 15)						
Yards per rush	5.8	Fresno State (Oct. 20)						
TD rushes	3	Arizona State (Sept. 1)						
		Kansas State (Sept. 8)						
		Fresno State (Oct. 20)						
		Boise State (Nov. 3)						
Pass attempts	75	Hawaii (Oct. 12)						
Pass completions	44	Hawaii (Oct. 12)						
Yards passing	545	Hawaii (Oct. 12)						
Yards per pass	10.5	Nevada (Nov. 24)						
TD passes	4	Hawaii (Oct. 12)						
Total plays	101	Hawaii (Oct. 12)						
Total offense	601	Hawaii (Oct. 12)						
Yards per play	7.2	Nevada (Nov. 24)						
Points	45	Arizona State (Sept. 1)						
Sacks by	3	Arizona State (Sept. 1)						
		Kansas State (Sept. 8)						
		Stanford (Sept. 15)						
		Fresno State (Oct. 20)						
		Boise State (Nov. 3)						
First downs	34	Hawaii (Oct. 12)						
Penalties	12	by Idaho (Oct. 6)						
Turnovers	4	UC Davis (Sept. 29)						
		Hawaii (Oct. 12)						
	_	New Mexico State (Nov. 10)						
Interceptions	3	Hawaii (Oct. 12)						
	OPPONENT							
		UAL GAME HIGHS						
Rushes	22	Derrvin Speight, Utah State						
		Deonte Jackson, vs Idaho						
Yards rushing	144	Ryan Mathews, Fresno State						
TD rushes	3	Ryan Torain, Arizona State						
Long rush	58	Ryan Mathews, Fresno State						
Pass attempts	75	Colt Brennan, Hawai'i						
Pass completions	44	Colt Brennan, Hawai'i						
Yards passing	545	Colt Brennan, Hawai'i						
TD passes	4	Colt Brennan, Hawai'i						
Long pass	64	Colin Kaepernick, Nevada						
Receptions	14	Ryan Grice-Mullen, Hawai'i						
Yards receiving	175	Ryan Grice-Mullen, Hawai'i						
TD receptions	2	Austin Pettis, at Boise State						
		Marko Mitchell, Nevada						
Long reception	64	Marko Mitchell, Nevada						
Field goals	3	Derek Belch, Stanford						

Clint Stitser, Fresno State Derek Belch, Stanford

Leon Jackson, Utah State

Jared Kaufman, New Mexico State

Kyle Zimmerman, Fresno State Kyle Zimmerman, Fresno State

Deon Murphy, Kansas State Alex Rosenblum, Nevada

Kevin Robinson, Utah State

David Vobora, vs Idaho

by 18 different players

Chris Buck, UC Davis Dante Floyd, New Mexico State

Myron Newberry, Hawai'i

T.J. Conley, Idaho

Punts

Long field goal

Punting Avg.

Long punt return

Tackles for loss

Interceptions

Long kickoff return 82

Long punt

Tackles

Sacks

52

6

49.8

61


56

18


1.0

3.0


2




Dwight Lowery



Matt Castelo



Christopher Owens



Demetrius Jones

www.sjsuspartans.com



2007 Starting Lineups

Arizona State	Kansas State	Stanford	Utah State	UC Davis	Idaho	Hawai'i	Fresno State	Boise State	New Mexico State	Louisiana Tech	Nevada
	Offense										
Beauchman	Richmond	Richmond	Richmond	Richmond	Richmond	Richmond	Richmond	Richmond	Richmond	Marchini	Richmond
WR	WR	WR	WR	WR	WR	WR	WR	WR	WR	TE	WR
Booker	Moreno	Moreno	Moreno	Zusin	Koloto	Koloto	Koloto	Koloto	Koloto	Koloto	Koloto
OT	OT	OT	OT	OT	OT	OT	OT	OT	OT	OT	OT
Leatiota	Leatiota	Koloto	Leatiota	Castillo	Leatiota	Leatiota	Leatiota	Leatiota	Leatiota	Leatiota	Leatiota
OG	OG	OG	OG	OG	OG	OG	OG	OG	OG	OG	OG
Castillo	Castillo	Castillo	Paysinger	Paysinger	Castillo	Castillo	Castillo	Castillo	Castillo	Castillo	Castillo
C	C	C	C	C	C	C	C	C	C	C	C
Ngatuvai	Ngatuvai	Ngatuvai	Castillo	Ngatuvai	Ngatuvai	Ngatuvai	Ngatuvai	Ngatuvai	Ngatuvai	Ngatuvai	Ngatuvai
OG	OG	OG	OG	OG	OG	OG	OG	OG	OG	OG	OG
McGriff	McGriff	Booker	Booker	Booker	Booker	Booker	Booker	Booker	Booker	Booker	Giesen
OT	OT	OT	OT	OT	OT	OT	OT	OT	OT	OT	OT
Konye	Marchini	Clark	K. Flynn	K. Flynn	Elledge	K. Flynn	Elledge	Elledge	Elledge	Elledge	Elledge
TE	TE	TE	WR	WR	TE	WR	TE	TE	TE	TE	TE
Tafralis	Tafralis	Tafralis	Tafralis	Tafralis	Tafralis	Tafralis	Tafralis	Tafralis	Tafralis	Tafralis	Tafralis
QB	QB	QB	QB	QB	QB	QB	QB	QB	QB	QB	QB
Marah	J.T. Callier	Marah	Beauchman	Beauchman	Clark	Beauchman	J.T. Callier	Marchini	J.T. Callier	Marah	Hooper
RB	RB	RB	WR	WR	TE	WR	RB	TE	RB	RB	WR
Davis	French	Hunsucker	French	Williams	J.T. Callier	French	French	Hunsucker	French	French	French
RB	RB	RB	RB	WR	RB	RB	RB	RB	RB	RB	RB
Jurovich	Jurovich	Jurovich	Jurovich	Jurovich	Jurovich	Jurovich	Jurovich	Jurovich	Jurovich	Jurovich	Jurovich
WR	WR	WR	WR	WR	WR	WR	WR	WR	WR	WR	WR

					Der	clise					
J. Gilbert	J. Gilbert	Cole	J. Gilbert	J. Gilbert	Cole	J. Gilbert	J. Gilbert				
DE	DE	DE	DE	DE	DE	DE	DE	DE	DE	DE	DE
A. Davis	Pulu	Pulu	A. Davis	A. Davis	A. Davis	J. Gilbert	A. Davis	A. Davis	J. Gilbert	A. Davis	A. Davis
DT	DT	DT	DT	DT	DT	DT	DT	DT	DT	DT	DT
Willis	Willis	Willis	Pulu	Willis	Willis	Pulu	Pulu	Pulu	Pulu	Pulu	Pulu
DT	DT	DT	DT	DT	DT	DT	DT	DT	DT	DT	DT
C. Ihenacho	C. Ihenacho	C. Ihenacho	Cole	Cole	Cole	C. Ihenacho	Cole	C. Ihenacho	C. Ihenacho	C. Ihenacho	C. Ihenacho
DE	DE	DE	DE	DE	DE	DE	DE	DE	DE	DE	DE
D. Jones	D. Jones	D. Jones	D. Jones	D. Jones	D. Jones	Harris	D. Jones	D. Jones	D. Jones	D. Jones	D. Jones
LB	LB	LB	LB	LB	LB	S	LB	LB	LB	LB	LB
Castelo	Castelo	Castelo	Castelo	Castelo	Castelo	Castelo	Castelo	Castelo	Castelo	Castelo	Castelo
LB	LB	LB	LB	LB	LB	LB	LB	LB	LB	LB	LB
Gonzalez	Gonzalez	Storaasli	Gonzalez	Gonzalez	Gonzalez	D. Ihenacho	Festejo	Cole	Newsome	Cole	Cole
LB	LB	LB	LB	LB	LB	S	S	DE	CB	DE	DE
Lowery	Lowery	Lowery	Lowery	Lowery	Newsome	Lowery	Lowery	Lowery	Lowery	Lowery	Lowery
CB	CB	CB	CB	CB-	CB	CB	CB	CB	CB	CB	CB
Owens	Owens	Owens	Owens	Owens	Owens	Owens	Owens	Owens	Owens	Owens	Owens
CB	CB	CB	CB	CB	CB	CB	CB	CB	CB	CB	CB
Harris	Harris	Harris	Harris	Harris	Harris	Hunsucker	Harris	Harris	Harris	Harris	Harris
S	S	S	S	S	S	S	S	S	S	S	S
Hunsucker	D. Ihenacho	D. Ihenacho	D. Ihenacho	D. Ihenacho	Hunsucker	Ryan	Ryan	Ryan	Ryan	Ryan	D. Ihenacho
S	S	S	S	S	S	S	S	S	S	S	S

Defense

San Jose State University 2008 Football Fact Book

www.sjsuspartans.com

HONORS

John Booker, OT 2nd team All-WAC Texas vs. The Nation All-Star Game

Austin Carter, CB Academic All-WAC

Matt Castelo, LB Nagurski Award watch list FWAA All-America Checklist 1st team All-WAC Texas vs. The Nation All-Star Game

Dante Collins, RB Academic All-WAC

Myles Eden, QB Academic All-WAC

David Giesen, OG Academic All-WAC

Aaron Gilbert, DT Academic All-WAC

Jarron Gilbert, DE 2nd team All-WAC

Jonathan Harris, S WAC Defensive Player of the Week (9/24)

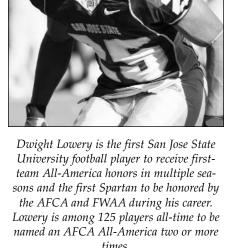
Carl Ihenacho, DE Academic All-WAC

Demetrius Jones, LB Texas vs. The Nation All-Star Game

Travis Jones, LB Academic All-WAC

Kevin Jurovich, WR WAC Offensive Player of the Week (11/12) 2nd team All-WAC

Dwight Lowery, CB Playboy All-America team FWAA All-America Checklist Bednarik Award watch list Nagurski Award watch list Jim Thorpe Award watch list Lott Trophy quarterfinalist 1st team All-WAC American Football Coaches Association (AFCA) 1st-team All-America 2008 East-West Shrine Game



Mohamed Marah, RB Academic All-WAC

Nick Marchini, TE Academic All-WAC

Devin Newsome, CB Academic All-WAC

Christopher Owens, CB 2nd team All-WAC

Justin Paysinger, C Rimington Trophy watch list

Waylon Prather, P FWAA All-Amreica Checklist 2008 Hula Bowl

Liam Smith, DE Academic All-WAC

Braden Storaasli, LB Academic All-WAC

Jared Strubeck, PK FWAA All-Amreica Checklist

Adam Tafralis, QB FWAA All-America Checklist WAC Offensive Player of the Week (9/24) Texas vs. The Nation All-Star Game

2007 In Review



Terrance Williams, WR Academic All-WAC

Justin Willis, DT Academic All-WAC

Dick Tomey, Head Coach American Football Coaches Association elected 1st vice-president for 2008

Gary Emanuel, Assistant Coach 2007 NCAA Expert Coaches Academy participant

NCAA STATISTICS

Team Scoring Offense - 103rd Total Offense - 88th Rushing Offense - 112th Passing Offense - 33rd Passing Efficiency - 50th Kickoff Returns - 86th Punting - 119th Scoring Defense - 77th Total Defense - 75th Rushing Defense - 73rd Passing Defense - 78th Passing Efficiency Defense - 67th Punt Returns - 9th Turnover Margin - 7th Passes Intercepted - 10th Fumbles Recovered - 92nd Fewest Fumbles Lost - 1st tied Turnovers Gained - 34th Fewest Yards Penalized - 22nd Sacks - 96th Sacks Allowed - 51st tied

Individuals (Top-50) Receptions - Kevin Jurovich, 13th Receiving Yards - Kevin Jurovich, 9th Passing Efficiency - Adam Tafralis, 35th Total Offense - Adam Tafralis, 35th Interceptions - Christopher Owens, 12th Punt Returns - Dwight Lowery, 13th Total Tackles - Matt Castelo, 6th Demetrius Jones, 48th Unassisted Tackles - Matt Castelo, 31st



In its 47th year, the Western Athletic Conference continues to evolve and features some of the nation's best intercollegiate competition. One thing that remains unchanged is the persistent



Karl Benson WAC Commissioner

nature of the nine schools in the WAC to advance their programs to contend at the top levels of the NCAA.

The WAC provides its student-athletes the chance to travel to scenic destinations and gain exposure in some of the nation's most diverse markets. In addition, the WAC's student-athletes work to achieve the highest levels of success with the academic support of their respective institutions.

The WAC has experienced tremendous success. Over the past six years, it has won 54.5 percent of its bowl games, the third

best winning percentage of any conference in the nation, and has sent 22 teams to bowl games. Boise State has won 76 games since joining the conference, the most in the nation during that time span (2001-07). For the second year in a row, the WAC sent a team to a BCS bowl game as Hawai'i earned a Sugar Bowl bid following Boise State's unforgettable 2007 Fiesta Bowl victory.

The WAC has sent at least two teams to the NCAA Men's Basketball Tournament in 23 of the past 25 seasons. Every current WAC school has competed in the NCAA Tournament since 1990. In baseball, the WAC boasts two national champions in the past five years.

WAC alums have made their presence felt as well. David Carr (Fresno State) was the first player selected in the 2002 NFL Draft by the Houston Texans.

In 2001, the WAC partnered with ESPN for coverage of football and basketball giving the conference national exposure. The WAC officially added WAC.tv in 2006 to give fans streaming internet access to many of its postseason championships.

The WAC is the sixth oldest among the nation's 11 Division I-A conferences. Its history traces back to July 27, 1962, when the original six-team league of Arizona, Arizona State, Brigham Young, New Mexico, Utah and Wyoming began competition.

The first championship was held in November 1962, when Arizona won the men's cross country title and New Mexico followed with the first WAC football title. Arizona finished second in the NCAA College World Series and, less than three years later, Arizona State claimed the league's first NCAA title when the Sun Devils won the College World Series. Rice was the last WAC school to earn an NCAA team title when it won the College World Series in 2003.

Since 1962, changes have occurred. UTEP and Colorado State became members in September 1967. Arizona and Arizona State withdrew on June 30, 1978.

The WAC then

added San Diego State (1978), Hawai'i (1979) and Air Force (1980). Before 1990, the WAC sponsored champi-

onships only in men's sports. However, a merger with the High Country Athletic Conference formed a single conference under one administrative structure, and the 1990-91 athletic year was the first in which both men and women competed under the WAC name.

Fresno State was added in 1992, and then in 1996, the women's programs from Air Force and Hawai'i along with six new schools (UNLV, Rice, San Jose State, SMU, TCU and Tulsa) came into the WAC. Air Force, Brigham Young, Colorado State, UNLV, New Mexico, San Diego State, Utah and Wyoming withdrew on June 30, 1999. Nevada (2000), Boise State (2001) and Louisiana Tech (2001) were added. TCU withdrew following the 2000-01 season. The current membership was established on July 1, 2005, when Idaho, New Mexico State and Utah State joined the WAC after Rice, SMU, UTEP and Tulsa withdrew.

Presently, the WAC crowns team and individual champions in 19 sports – eight men's and 11 women's. For the men,

WAC Football Champions

1962 New Mexico 1963 New Mexico 1964 Arizona, Utah & New Mexico 1965 BYU Wyoming 1966 Wyoming 1967 1968 Wyoming 1969 Arizona State 1970 Arizona State 1971 Arizona State 1972 Arizona State 1973 Arizona & Arizona State 1974 BYU 1975 Arizona State 1976 BYU & Wyoming Arizona State & BYU 1977 1978 BYU 1979 BYU 1980 BYU BYU 1981 1982 BYU 1983 BYU 1984 BYU 1985 Air Force & Fresno State 1986 San Diego State 1987 Wyoming 1988 Wyoming 1989 BYU 1990 BYU 1991 BYU 1992 Hawai'i, Fresno State & BYU 1993 BYU, Fresno State & Wyoming 1994 Colorado State 1995 Colorado State, BYU, Utah & Air Force 1996 Wyoming (Pacific Division) BYU (Mountain Division) 1997 Colorado State (Pacific Division) New Mexico (Mountain Division) 1998 BYU (Pacific Division) Air Force (Mountain Division) 1999 Hawai'i, TCU & Fresno State 2000 UTEP & TCU 2001 Louisiana Tech 2002 **Boise State** 2003 **Boise State** 2004 Boise State 2005 Nevada & Boise State 2006 Boise State 2007 Hawai'i

there are championships in baseball, basketball, cross country, football, golf, tennis, indoor track and field and outdoor track and field. Championships for women are held in basketball, cross country, golf, gymnastics, soccer, softball, swimming and diving, tennis, indoor track and field, outdoor track and field and volleyball.





	WAC GAMES			A	ALL GAN		
	W	L	Pct.	W	L	Pct.	
Hawai'i	8	0	1.000	12	1	.923	
Boise State	7	1	.875	10	3	.769	
Fresno State	6	2	.750	9	4	.692	
San Jose State	4	4	.500	5	7	.417	
Louisiana Tech	4	4	.500	5	7	.417	
Nevada	4	4	.500	6	7	.462	
Utah State	2	6	.250	2	10	.167	
New Mexico State	1	7	.125	4	9	.308	
Idaho	0	8	.000	1	11	.083	

First Team All-WAC

Wide Receivers Jeremy Childs, SO, Boise State Davonne Bess, JR, Hawai'i Ryan Grice-Mullen, JR, Hawai'i Tight End Bear Pascoe, JR, Fresno State Offensive Linemen Ryan Clady, JR, Boise State Ryan Wendell, SR, Fresno State John Estes, SO, Hawai'i Hercules Satele, SR, Hawai'i Dominic Green, SR, Nevada Quarterback Colt Brennan, SR, Hawai'i **Running Backs** Ian Johnson, JR, Boise State Luke Lippincott, JR, Nevada Down Linemen David Veikune, JR, Hawai'i Tyler Clutts, SR, Fresno State Nick Schlekeway, SR, Boise State Mike Lafaele, SR, Hawai'i Linebackers Matt Castelo, SR, San Jose State Solomon Eliminian, JR, Hawai'i David Vobora, SR, Idaho Adam Leonard, JR, Hawai'i Marcus Riley, SR, Fresno State **Defensive Backs** Dwight Lowery, SR, San Jose State Marty Tadman, JR, Boise State Antonio Baker, SO, Louisiana Tech Myron Newberry, SR, Hawai'i Placekicker: Dan Kelly, JR, Hawai'i Punter: Chris Keagle, JR, Louisiana Tech Special Teams: Kevin Robinson, SR Utah State Offensive Player of the Year: Colt Brennan, SR, Hawai'i Defensive Player of the Year: Marcus Riley, SR, Fresno State Freshman of the Year: Colin Kaepernick, QB, Nevada Coach of the Year: June Jones, Hawai'i

Second Team All-WAC Wide Receivers Kevin Jurovich, JR, San Jose State Jason Rivers, JR, Hawai'i Chris Williams, JR, New Mexico State Tight End Adam Bishop, SR, Nevada Offensive Linemen John Booker, SR, San Jose State Tad Miller, SR, Boise State Adam Korby, JR, Idaho Tyler Miller, SR, Louisiana Tech Mike Martinez, SR, New Mexico State Shawn Murphy, SR, Utah State Quarterback Taylor Tharp, SR, Boise State **Running Backs** Deonte Jackson, FR, Idaho Patrick Jackson, JR, Louisiana Tech Down Linemen Jarron Gilbert, JR, San Jose State John Muse, SR, Louisiana Tech Chris Pugh, SR, Louisiana Tech Matt Hines, SR, Nevada Linebackers Quin Harris, JR, Louisiana Tech Ezra Butler, SR, Nevada Dante Floyd, SR, New Mexico State Jake Hutton, JR, Utah State **Defensive Backs** Christopher Owens, SR, San Jose State Kyle Wilson, SO, Boise State Stanley Franks, SR, Idaho Shiloh Keo, SO, Idaho Placekicker Kyle Brotzman, FR, Boise State Punter

leon Jackon, III, SR, Utah State Special Teams A.J. Jefferson, SO, Fresno State

Shiloh Keo, SO, Idaho

PLAYERS OF THE WEEK Offense 9/3 & 9/10 Colt Brennan, Hawai'i, QB

9/17 Chris Williams, New Mexico State, WR 9/24 Adam Tafralis, San Jose State, QB 10/1 Ian Johnson, Boise State, RB 10/8 Ryan Matthews, Fresno State, RB 10/15 Ian Johnson, Boise State, RB 10/22 Luke Lippincott, Nevada, RB 10/29 Colt Brennan, Hawai'i, QB 11/5 Colin Kaepernick, Nevada, QB 11/12 Kevin Jurovich, San Jose State, WR 11/19 Tyler Graunke, Hawai'i, QB 11/26 Colt Brennan, Hawai'i, OB 12/3 Jason Rivers, Hawai'i, WR Defense 9/3 Tony Moss, Louisiana Tech, CB 9/10 Brandon Ogletree, Idaho, LB 9/17 Solomon Eliminian, Hawai'i, LB 9/24 Jonathan Harris, San Jose State, S 10/1Myron Newberry, Hawai'i, DB 10/8 Solomon Eliminian, Hawai'i, LB 10/15 Quin Harris, Louisiana Tech, LB 10/22 Davon House, New Mexico State, DB 10/29 Ezra Butler, Nevada, LB 11/5 Antonio Baker, Louisana Tech, S 11/12 Dallas Dobbs, Boise State, LB 11/19 Mark Dillard, Louisiana Tech, LB 11/26 Solomon Eliminian, Hawai'i, LB 12/3 Ezra Butler, Nevada, LB **Special Teams** 9/3 Chris Keagle, Louisiana Tech, P 9/10 Dan Kelly, Hawai'i, PK Rashaun Scott, Boise State, KR 9/17 9/24 Kevin Robinson, Utah State, KR 10/1 Dwayne Sanders, Nevada, KR 10/8 A.J. Jefferson, Fresno State, KR 10/15 Kyle Brotzman, Boise State, PK 10/22 Kyle Zimmerman, Fresno State, P 10/29 Kyle Brotzman, Boise State, PK 11/5 & 11/12 A.J. Jefferson, Fresno State, KR 11/19 Dan Kelly, Hawai'i, PK 11/26 Kyle Brotzman, Boise State, PK 12/3 Kyle Zimmerman, Fresno State, P

Academic All-WAC Spartans

Offensive LineDaWide ReceiverTeTight EndNiQuarterbackMRunning BackDaRunning BackMDefensive LineCaDefensive LineLiDefensive LineLiDefensive LineJuLinebackerTrLinebackerBrDefensive BackAaDefensive BackDaDefensive BackDaDefensive BackDaDefensive BackDaDefensive BackDaDefensive BackDaDefensive BackDaDefensive BackDaLong SnapperGa

David Giesen Terrance Williams Nick Marchini Myles Eden Dante Collins Mohamed Marah Carl Ihenacho Aaron Gilbert Liam Smith Justin Willis Travis Jones Braden Storaasli Austin Carter Devin Newsome Grant Izokovic



1936	New Mexico State (Sun - T)
1946	San Jose State (Raisin - W)
	San Jose State 20, Utah State 0
1948	Nevada (Salad - W)
1949	San Jose State (Raisin - W)
	San Jose State 20, Texas Tech 13
	Nevada (Harbor - L)
1959	New Mexico State (Sun - W)
1960	New Mexico State (Sun - W)
	Utah State (Sun - L)
1961	Fresno State (Mercy - W)
	Utah State (Gotham - L)
1971	San Jose State (Pasadena - L)
	Memphis State 28, San Jose State 9
1977	Louisiana Tech (Independence - W)
1978	Louisiana Tech (Independence - L)
1981	San Jose State (California - L)
	Toledo 27, San Jose State 25
1982	Fresno State (California - W)
1985	Fresno State (California - W)
1986	San Jose State (California - W)
	San Jose State 37, Miami (Ohio) 7
1987	San Jose State (California - L)
	E. Michigan 30, San Jose State 27
1988	Fresno State (California - W)
1989	Fresno State (California - W)
	Hawai'i (Aloha - L)
1990	San Jose State (California - W)
	San Jose State 48, C. Michigan 24
	Louisiana Tech (Independence - T)
1991	Fresno State (California - W)
1992	Fresno State (Freedom - W)
	Hawai'i (Holiday - W)

- 1995 Nevada (Las Vegas L)
 1996 Nevada (Las Vegas W)
 1997 Utah State (Humanitarian L)
 1998 Idaho (Humanitarian W)
 1999 Fresno State (Las Vegas L)
 Hawai'i (Oahu W)
 Boise State (Humanitarian W)
 2000 Fresno State (Silicon Valley L)
- Boise State (Humanitarian W) 2001 Fresno State (Silicon Valley - L) Louisiana Tech (Humanitarian - L) 2002 Hawaii (Hawai'i - L)
- Fresno State (Silicon Valley W) Boise State (Humanitarian - W) 2003 Boise State (Fort Worth - W)
- Fresno State (Silicon Valley W) Hawai'i (Hawai'i - W) Tulsa (Humanitarian - L) 2004 Hawaii (Sheraton Hawaii - W)
- 2004 Hawaii (Sheraton Hawaii W) Fresno State (MPC Computers - W) Boise State (Liberty - L) UTEP (Houston - L)
 2005 Nevada (Sheraton Hawaii - W)
 - Boise State (MPC Computers L) Fresno State (AutoZone Liberty - L)
- San Jose State (New Mexico W)
 San Jose State 20, New Mexico 12
 Boise State (Fiesta W)
 Hawai'i (Sheraton Hawaii W)
 Nevada (MPC Computers L)
 Hawai'i (Sugar L)
- Fresno State (Roady's Humanitarian W) Boise State (Sheraton Hawaii - L) Nevada (New Mexico - L)

2008 Conference Bowl Lineup





New Mexico Bowl December 20, 2008 WAC vs. Mountain West



Sheraton Hawai'i Bowl December 24, 2008 WAC vs. Pac-10



Humanitarian Bowl December 30, 2008 WAC vs. ACC




1993

Nevada (Las Vegas - L)

Fresno State (Aloha - L) Utah State (Las Vegas - W)

Mike Perez was a Most Valuable Player in the 1986 California Bowl.

Sheldon Canley was a Most Valuable Player in the 1990 California Raisin Bowl.



James Jones was the Offensive Most Valuable Player in the 2006 New Mexico Bowl.



Matt Castelo was the Defensive Most Valuable Player in the 2006 New Mexico Bowl.

1st-team All-Conference Selections



OFFENSE

OFFENSE
Jim Accinelli, C 1984
John Aimonetti, OT 1986
Stacey Bailey, WR 1980, 1981
Mike Barnard, OT 1987
John Blain, OT 1975, 1976
Lawrence Brice, RB 1971
Bryce Burnett, TE
Sheldon Canley, TB 1989, 1990
Jim Carter, OG 1987
Steve Clarkson, QB 1981, 1982
Steve DeBerg, QB 1976
David Diaz-Infante, OG 1986
Rick Dozier, OT 1979
Nathan DuPree, TB 1992
Kevin Evans, WR 1988
Chris Fe'esago, OT 2000, 2001
Tracy Franz, TE
Anthony Gallegos, OG 1990
Jeff Garcia, QB 1992
Charles Gardner, OT 1971
Pat Hinds, OT
Max Hooper, OT 1980, 1981
Peni Iosefa, OT 1990, 1991
Kenny Jackson, TB 1986, 1987
Johnny Johnson, Jr., TB 1988
Rick Kane, RB 1975, 1976
Mike Katolin, OG 1980
Tim Kearse, WR-KR 1981, 1982
Paul Kessler, C 1976
Craig Kimball, QB 1974
Dale Knott, RB 1970
Guy Liggins, WR 1987
Larry Lloyd, RB 1973
David Loverne, OT 1998
Ed Luther, QB 1978, 1979
Ike McBee, WR
Gary Maddocks, WR 1975, 1976
Lafo Malauulu, WR
Pat Markey, C
Gil Martinez, C
Ralph Martini, QB 1990
Chris Moyneur, TE
Ciaio 1.10 jiiculy 12

Oliver Newell, WR 1997
Mark Nichols, WR 1979
Charles Pauley, WR 2002
Mike Perez, QB 1986, 1987
Travis Peterson, OG 1992
Vic Rahkshani, TE 1976
Henry Ramelli, OT 1983
Tony Rice, OT 1977
Eric Richardson, WR 1983
Brian Roche, TE 1995
Jim Ruiz, OT
James Saxon, FB
Tim Stejskal, C
Carl Sullivan, TE
Jewerl Thomas, RB
Tim Toews, G
Nick Trammer, C 1992
Bryan Watje, TE 2005
Deoncé Whitaker, TB
Gerald Willhite, TB 1980, 1981
Brian Woods, C 1990

DEFENSE

Bob Bleisch, DL 1990
Kim Bokamper, DT 1975
Raymond Bowles, OLB 1991
Gill Byrd, CB 1980, 1982
Matt Castelo, LB 2007
Dave Chaney, LB 1970, 1971
K.C. Clark, CB 1986
Sherman Cocroft, S 1983
Heshimu Colar, S
Greg Cox, ROV
Nick DeLong, DL 1978
Carl Ekern, LB 1973, 1974,1975
Wilson Faumuina, DE 1974, 1975, 1976
Tony Ficklin, DE 2004
Fred Ford, DT 1976
Randy Gill, LB 1977
Dan Godfrey, LB 1993, 1994
Steve Hieber, LB 1990
Clay Jackson, DB 1973
Cody Jones, DT 1972


Barry Kidney, LB 1987
Everett Lampkins, LB 1989
Dwight Lowery, CB 2006, 2007
Glen McClaran, DB 1981
Terry McDonald, DE 1984
Steve McEnroe, DT 1981, 1982
John McMillen, DT 1971
Frank Manumaleuga, LB 1977, 1978
Bob Matheny, LB 1982
Lyneil Mayo, LB 1989, 1990
George Muraoka, DT 1989
Bob Overly, DE 1981
Yepi Pauu, LB 1987
James Richburg, DB 1978
Rayford Roberson, LB
Larry Sandson, NG 1987
Gerald Small, DB 1975, 1976, 1977
Jay Taylor, CB 1987
Ken Thomas, CB 1979,1981
Cheyenne Tuufuli, LB
Simon Vaoifi, DT
Anthony Washington, ROV 1992
Dave Wasick, DT 1973, 1974
Lyle West, S 1997, 1998
Cully Williamson, DB 1978
Frank Witherspoon, S 1984
Louie Wright, CB
Larry Zajonc, LB
KICKERS
Jim Hughes, P 1989
Tim Morgan, P 1999
Joe Nedney, PK 1992
Waylon Prather, P 2006
-

NOTE: Prior to 1970, San Jose State participated as an independent at the major college level. SJSU belonged to the Big West Conference from 1970 through 1995 and the Western Athletic Conference since the 1996 season.

Conference Players of the Year

YEAR	PLAYER, POS.
1974	Dave Wasick, DT
1975	Carl Ekern, LB
1976	Steve DeBerg, QB
1978 Fi	rank Manumaleuga, LB
1979	Ed Luther, QB
1980	Gerald Willhite, TB
1981	Gerald Willhite, TB
1986	Mike Perez, QB
1987	Mike Perez, QB
1990	Sheldon Canley, TB
1990	Lyneil Mayo, LB

Dave Wasick



Carl Ekern



Steve DeBerg



Frank Manumaleuga

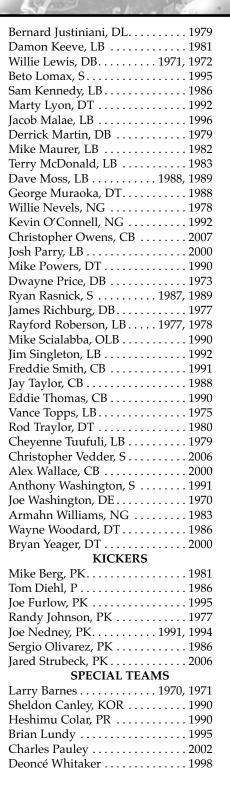


2nd-team All-Conference Selections

OFFENSE

OTTENDE	
Courtney Anderson, TE	2003
Stacey Bailey, WR	1979
Maceo Barbosa, TB	
George Beadell, C	1977
Bobby Blackmon, WR	1991
John Booker, OT	2007
Sean Brewer, TE	2000
Matt Cantu, OT.	
Kevin Cole, TB 1977,	
Ron Collins, OT	1976
Otio Cooper MP	1975
Otis Cooper, WR.	19/1
John Cotti, OT.	1993
Steve Dahl, WR.	
Yonus Davis, TB 2005,	2006
Ara Derderian, OT	1989
Jeremy Dominguez, OG	2000
Gary Dudley, WR	1976
Dave Ellis, QB	1971
Kevin Evans, WR	
Chris Fe'esago, OG	1999
Mervyn Fernandez, WR	1981
Tracy Franz, TE	1981
Mark Fredrick, OG.	1988
Anthony Gallegos, OG	1989
Jeff Garcia, QB	
Joseph Hayes, OT	2003
Windrell Hayes, WR	1996
Chris Hill, OG.	
Pat Hinds, OT.	1080
Max Hooper, OT 1978,	1070
Mike Hopkins, WR	
Bob Hughes, OT	1970
Chad Hymel, OG	1990
Bobby Johnson, TB 1982,	1983
James Jones, WR	
Steve Joyce, WR	
Jarmar Julien, TB	
Kevin Jurovich, WR	
Art Kelley, OT	1972
Craig Kimball, QB	
Bill Klump, TE	1987
Dale Knott, RB	1972
Tom Larson, OG	
Ed Luther, QB	
Manu Mulitano, OG	1986
Oliver Newell, WR.	1998
Mark Nichols, WR	1980
Rick Parma, WR	
Jeff Petkevicius, C	
Roger Profitt, QB	
Noger 1 Ioniti, QD	1970

Steven Pulley, WR	1999
Todd Ranney, OT	1992
Jerry Reese, WR	1993
Eric Richardson, WR	1982
Tony Rice, OT	1976
Brian Roche, TE	1994
Rich Sarlatte, TE	1992
Edell Shepherd, WR	
Rufus Skillern, WR	
Tony Smith, WR	
Joel Tautuaa, OG	
Don Teague, C	1987
Tyson Thompson, TB	2004
Tim Toews, OG.	1975
Nick Trammer, C	1991
Reno Vaita, C	
LaMons Walker, C	2003
Jimmy Walsh, FB	
Deoncé Whitaker, TB	1000
Jacobbi Williams, WR	199/
Tuati Wooden, WR	
DEFENSE	
Dave Albright, LB	
Emanuel Armstrong, LB	1071 1072
Bill Benjamin, OLB	1971, 1973
DIII Deniamin, ULD	
Bob Bleisch, NG	1989
Bob Bleisch, NG Marshall Blount, DE	
Bob Bleisch, NG Marshall Blount, DE Raymond Bowles, OLB	
Bob Bleisch, NG Marshall Blount, DE Raymond Bowles, OLB Bill Brown, LB	
Bob Bleisch, NGMarshall Blount, DERaymond Bowles, OLBBill Brown, LBMatt Castelo, LB	
Bob Bleisch, NGMarshall Blount, DERaymond Bowles, OLBBill Brown, LBMatt Castelo, LBDanny Clark, DT	
Bob Bleisch, NG Marshall Blount, DE Raymond Bowles, OLB Bill Brown, LB Matt Castelo, LB Danny Clark, DT Chris Clarke, LB	
Bob Bleisch, NGMarshall Blount, DERaymond Bowles, OLBBill Brown, LBMatt Castelo, LBDanny Clark, DTChris Clarke, LBHeshimu Colar, S	
Bob Bleisch, NGMarshall Blount, DERaymond Bowles, OLBBill Brown, LBMatt Castelo, LBDanny Clark, DTChris Clarke, LBHeshimu Colar, SGreg Cox, S	
Bob Bleisch, NGMarshall Blount, DERaymond Bowles, OLBBill Brown, LBMatt Castelo, LBDanny Clark, DTChris Clarke, LBHeshimu Colar, SGreg Cox, SCharles DeJurnett, DE	1989 2000 1992 1971 2006 1984 1991 1990 1986 1973
Bob Bleisch, NGMarshall Blount, DERaymond Bowles, OLBBill Brown, LBMatt Castelo, LBDanny Clark, DTChris Clarke, LBHeshimu Colar, SGreg Cox, SCharles DeJurnett, DELloyd Forrest, LB	
Bob Bleisch, NGMarshall Blount, DERaymond Bowles, OLBBill Brown, LBMatt Castelo, LBDanny Clark, DTChris Clarke, LBHeshimu Colar, SGreg Cox, SCharles DeJurnett, DELloyd Forrest, LBPaul Franklin, CB	
Bob Bleisch, NGMarshall Blount, DERaymond Bowles, OLBBill Brown, LBMatt Castelo, LBDanny Clark, DTChris Clarke, LBHeshimu Colar, SGreg Cox, SCharles DeJurnett, DELloyd Forrest, LBPaul Franklin, CBJarron Gilbert, DL	
Bob Bleisch, NGMarshall Blount, DERaymond Bowles, OLBBill Brown, LBMatt Castelo, LBDanny Clark, DTChris Clarke, LBGreg Cox, SCharles DeJurnett, DELloyd Forrest, LBPaul Franklin, CBJarron Gilbert, DLJoe Glaspie, DB	
Bob Bleisch, NGMarshall Blount, DERaymond Bowles, OLBBill Brown, LBMatt Castelo, LBDanny Clark, DTChris Clarke, LBHeshimu Colar, SGreg Cox, SCharles DeJurnett, DELloyd Forrest, LBPaul Franklin, CBJarron Gilbert, DLJoe Glaspie, DBTrestin George, DB	
Bob Bleisch, NGMarshall Blount, DERaymond Bowles, OLBBill Brown, LBMatt Castelo, LBDanny Clark, DTChris Clarke, LBHeshimu Colar, SGreg Cox, SCharles DeJurnett, DELloyd Forrest, LBPaul Franklin, CBJarron Gilbert, DLJoe Glaspie, DBTrestin George, DBVyn Goodmon, LB	
Bob Bleisch, NGMarshall Blount, DERaymond Bowles, OLBBill Brown, LBMatt Castelo, LBDanny Clark, DTChris Clarke, LBHeshimu Colar, SGreg Cox, SCharles DeJurnett, DELloyd Forrest, LBJarron Gilbert, DLJoe Glaspie, DBTrestin George, DBVyn Goodmon, LBDee Grayer, CB	
Bob Bleisch, NGMarshall Blount, DERaymond Bowles, OLBBill Brown, LBMatt Castelo, LBDanny Clark, DTChris Clarke, LBHeshimu Colar, SGreg Cox, SCharles DeJurnett, DELloyd Forrest, LBJarron Gilbert, DLJoe Glaspie, DBTrestin George, DBVyn Goodmon, LBDessie Green, NG	
Bob Bleisch, NGMarshall Blount, DERaymond Bowles, OLBBill Brown, LBMatt Castelo, LBDanny Clark, DTChris Clarke, LBHeshimu Colar, SGreg Cox, SCharles DeJurnett, DELloyd Forrest, LBJarron Gilbert, DLJoe Glaspie, DBTrestin George, DBVyn Goodmon, LBDessie Green, NGKinji Green, DL	
Bob Bleisch, NGMarshall Blount, DERaymond Bowles, OLBBill Brown, LBMatt Castelo, LBDanny Clark, DTChris Clarke, LBHeshimu Colar, SGreg Cox, SCharles DeJurnett, DELloyd Forrest, LBJarron Gilbert, DLJoe Glaspie, DBTrestin George, DBVyn Goodmon, LBDesie Green, NGKinji Green, DLBrodie Greer, DB	
Bob Bleisch, NGMarshall Blount, DERaymond Bowles, OLBBill Brown, LBMatt Castelo, LBDanny Clark, DTChris Clarke, LBHeshimu Colar, SGreg Cox, SCharles DeJurnett, DELloyd Forrest, LBJarron Gilbert, DLJoe Glaspie, DBTrestin George, DBVyn Goodmon, LBDesie Green, NGKinji Green, DLBrodie Greer, DBSteve Hines, CB	
Bob Bleisch, NGMarshall Blount, DERaymond Bowles, OLBBill Brown, LBMatt Castelo, LBDanny Clark, DTChris Clarke, LBHeshimu Colar, SGreg Cox, SCharles DeJurnett, DELloyd Forrest, LBJarron Gilbert, DLJoe Glaspie, DBTrestin George, DBVyn Goodmon, LBDee Grayer, CBJessie Green, NGKinji Green, DLSteve Hines, CBTroy Jensen, S	
Bob Bleisch, NGMarshall Blount, DERaymond Bowles, OLBBill Brown, LBMatt Castelo, LBDanny Clark, DTChris Clarke, LBHeshimu Colar, SGreg Cox, SCharles DeJurnett, DELloyd Forrest, LBPaul Franklin, CBJarron Gilbert, DLJoe Glaspie, DBVyn Goodmon, LBDessie Green, NGKinji Green, DLBrodie Greer, DBSteve Hines, CBTroy Jensen, SCody Jones, DT	
Bob Bleisch, NGMarshall Blount, DERaymond Bowles, OLBBill Brown, LBMatt Castelo, LBDanny Clark, DTChris Clarke, LBHeshimu Colar, SGreg Cox, SCharles DeJurnett, DELloyd Forrest, LBJarron Gilbert, DLJoe Glaspie, DBTrestin George, DBVyn Goodmon, LBDee Grayer, CBJessie Green, NGKinji Green, DLSteve Hines, CBTroy Jensen, S	





Ed Luther

Gerald Willhite



Mike Perez





Sheldon Canley

Lyneil Mayo

100

San Jose State University 2008 Football Fact Book

RECORD BOOK





All-Star Game Selections

 1935 Bud Hubbard, E 1940 Leroy Zimmerman, FB 1949 Bob Pifferini, C 1954 Tom Louderback, OT 1956 Bob Bronzan, Assoc. Coach 1961 Mack Burton, HB Oscar Donahue, WR 1965 Charlie Harraway, FB 1967 Danny Holman, QB 1971 Dave Chaney, LB 1972 Cody Jones, DT 1974 Dave Wasick, LB Louie Wright, DB 1975 Carl Ekern, LB Kim Bokamper, DE 1976 Wilson Faumuina, DT Rick Kane, RB 1977 Gerald Small, DB 1979 Jewerl Thomas, RB 1981 Mark Nichols, WR 1982 Jack Elway, Asst. Coach Gerald Willhite, HB 1983 Jack Elway, Head Coach Gill Byrd, CB Steve Clarkson, QB Tim Kearse, WR 1984 Eric Richardson, WR 1987 John Aimonetti, OT 1988 Claude Gilbert, Asst. Coach Kenny Jackson, TB Guy Liggins, WR Mike Perez, QB 1991 Terry Shea, Asst. Coach Sheldon Canley, TB Lyneil Mayo, LB 1993 Nick Trammer, C 1994 John Ralston, Asst. Coach Jeff Garcia, QB 1995 Dan Godfrey, LB 1996 Brian Roche, TE 1999 David Loverne, OT 2002 Deonce Whitaker, TB Chris Fe'esago, OG 2003 Tim Provost, OT 2004 Joseph Hayes, OG Neil Parry, Special Teams 	EAST-W	VEST SHRINE GAME
 Bob Pifferini, C Tom Louderback, OT Tom Louderback, OT Bob Bronzan, Assoc. Coach Mack Burton, HB Oscar Donahue, WR Charlie Harraway, FB Charlie Harraway, FB Dave Chaney, LB Dave Chaney, LB Cody Jones, DT Dave Wasick, LB Louie Wright, DB Carl Ekern, LB Kim Bokamper, DE Kim Bokamper, DE Ceral Small, DB Gerald Small, DB Steve Clarkson, QB Tim Kearse, WR Back Elway, Head Coach Gill Byrd, CB Steve Clarkson, QB Tim Kearse, WR Steve Clarkson, WR Steve Clarkson, TB Guy Liggins, WR Mike Perez, QB Terry Shea, Asst. Coach Sheldon Canley, TB Lyneil Mayo, LB Sign Roche, TE Dan Godfrey, LB Son God	1935	Bud Hubbard, E
 Bob Pifferini, C Tom Louderback, OT Tom Louderback, OT Bob Bronzan, Assoc. Coach Mack Burton, HB Oscar Donahue, WR Charlie Harraway, FB Charlie Harraway, FB Dave Chaney, LB Dave Chaney, LB Cody Jones, DT Dave Wasick, LB Louie Wright, DB Carl Ekern, LB Kim Bokamper, DE Kim Bokamper, DE Ceral Small, DB Gerald Small, DB Steve Clarkson, QB Tim Kearse, WR Back Elway, Head Coach Gill Byrd, CB Steve Clarkson, QB Tim Kearse, WR Steve Clarkson, WR Steve Clarkson, TB Guy Liggins, WR Mike Perez, QB Terry Shea, Asst. Coach Sheldon Canley, TB Lyneil Mayo, LB Sign Roche, TE Dan Godfrey, LB Son God	1940	Leroy Zimmerman, FB
 1954 Tom Louderback, OT 1956 Bob Bronzan, Assoc. Coach 1961 Mack Burton, HB Oscar Donahue, WR 1965 Charlie Harraway, FB 1967 Danny Holman, QB 1971 Dave Chaney, LB 1972 Cody Jones, DT 1974 Dave Wasick, LB Louie Wright, DB 1975 Carl Ekern, LB Kim Bokamper, DE 1976 Wilson Faumuina, DT Rick Kane, RB 1977 Gerald Small, DB 1979 Jewerl Thomas, RB 1981 Mark Nichols, WR 1982 Jack Elway, Asst. Coach Gerald Willhite, HB 1983 Jack Elway, Head Coach Gill Byrd, CB Steve Clarkson, QB Tim Kearse, WR 1984 Eric Richardson, WR 1987 John Aimonetti, OT 1988 Claude Gilbert, Asst. Coach Kenny Jackson, TB Guy Liggins, WR Mike Perez, QB 1991 Terry Shea, Asst. Coach Sheldon Canley, TB Lyneil Mayo, LB 1993 Nick Trammer, C 1994 John Ralston, Asst. Coach Jeff Garcia, QB 1995 Dan Godfrey, LB 1996 Brian Roche, TE 1999 David Loverne, OT 2002 Deonce Whitaker, TB Chris Fe'esago, OG 2003 Tim Provost, OT 2004 Joseph Hayes, OG 	1949	
 1956 Bob Bronzan, Assoc. Coach 1961 Mack Burton, HB Oscar Donahue, WR 1965 Charlie Harraway, FB 1967 Danny Holman, QB 1971 Dave Chaney, LB 1972 Cody Jones, DT 1974 Dave Wasick, LB Louie Wright, DB 1975 Carl Ekern, LB Kim Bokamper, DE 1976 Wilson Faumuina, DT Rick Kane, RB 1977 Gerald Small, DB 1979 Jewerl Thomas, RB 1981 Mark Nichols, WR 1982 Jack Elway, Asst. Coach Gerald Willhite, HB 1983 Jack Elway, Head Coach Gill Byrd, CB Steve Clarkson, QB Tim Kearse, WR 1984 Eric Richardson, WR 1987 John Aimonetti, OT 1988 Claude Gilbert, Asst. Coach Kenny Jackson, TB Guy Liggins, WR Mike Perez, QB 1991 Terry Shea, Asst. Coach Sheldon Canley, TB Lyneil Mayo, LB 1993 Nick Trammer, C 1994 John Ralston, Asst. Coach Jeff Garcia, QB 1995 Dan Godfrey, LB 1996 Brian Roche, TE 1999 David Loverne, OT 2002 Deonce Whitaker, TB Chris Fe'esago, OG 2003 Tim Provost, OT 2004 Joseph Hayes, OG 		
 1961 Mack Burton, HB Oscar Donahue, WR 1965 Charlie Harraway, FB 1967 Danny Holman, QB 1971 Dave Chaney, LB 1972 Cody Jones, DT 1974 Dave Wasick, LB Louie Wright, DB 1975 Carl Ekern, LB Kim Bokamper, DE 1976 Wilson Faumuina, DT Rick Kane, RB 1977 Gerald Small, DB 1979 Jewerl Thomas, RB 1981 Mark Nichols, WR 1982 Jack Elway, Asst. Coach Gerald Willhite, HB 1983 Jack Elway, Head Coach Gill Byrd, CB Steve Clarkson, QB Tim Kearse, WR 1984 Eric Richardson, WR 1987 John Aimonetti, OT 1988 Claude Gilbert, Asst. Coach Kenny Jackson, TB Guy Liggins, WR Mike Perez, QB 1991 Terry Shea, Asst. Coach Sheldon Canley, TB Lyneil Mayo, LB 1993 Nick Trammer, C 1994 John Ralston, Asst. Coach Jeff Garcia, QB 1995 Dan Godfrey, LB 1996 Brian Roche, TE 1999 David Loverne, OT 2002 Deonce Whitaker, TB Chris Fe'esago, OG 2003 Tim Provost, OT 2004 Joseph Hayes, OG 		
Oscar Donahue, WR Oscar Donahue, WR Oscar Donahue, WR Oscar Danny Holman, QB On Danny Holman, QB On Dave Chaney, LB On Dave Chaney, LB On Dave Chaney, LB On Dave Chaney, LB On Dave Wasick, LB Couie Wright, DB On Dave Wasick, LB Couie Wright, DB On Dave Masick, LB Couie Wright, DB On Dave Chaney, LB On Dave Wasick, LB Couie Wright, DB On Dave Masick, LB Couie Wright, DB On Dave Masick, LB On Dave Wasick, LB On Canley, TB On Godfrey, LB On Dave Mitaker, TB Chris Fe'esago, OG ON Tim Provost, OT ON Doseph Hayes, OG		
 1965 Charlie Harraway, FB 1967 Danny Holman, QB 1971 Dave Chaney, LB 1972 Cody Jones, DT 1974 Dave Wasick, LB Louie Wright, DB 1975 Carl Ekern, LB Kim Bokamper, DE 1976 Wilson Faumuina, DT Rick Kane, RB 1977 Gerald Small, DB 1979 Jewerl Thomas, RB 1981 Mark Nichols, WR 1982 Jack Elway, Asst. Coach Gerald Willhite, HB 1983 Jack Elway, Head Coach Gill Byrd, CB Steve Clarkson, QB Tim Kearse, WR 1984 Eric Richardson, WR 1987 John Aimonetti, OT 1988 Claude Gilbert, Asst. Coach Kenny Jackson, TB Guy Liggins, WR Mike Perez, QB 1991 Terry Shea, Asst. Coach Sheldon Canley, TB Lyneil Mayo, LB 1993 Nick Trammer, C 1994 John Ralston, Asst. Coach Jeff Garcia, QB 1995 Dan Godfrey, LB 1996 Brian Roche, TE 1999 David Loverne, OT 2002 Deonce Whitaker, TB Chris Fe'esago, OG 2003 Tim Provost, OT 2004 Joseph Hayes, OG 	1701	
 1967 Danny Holman, QB 1971 Dave Chaney, LB 1972 Cody Jones, DT 1974 Dave Wasick, LB Louie Wright, DB 1975 Carl Ekern, LB Kim Bokamper, DE 1976 Wilson Faumuina, DT Rick Kane, RB 1977 Gerald Small, DB 1977 Gerald Small, DB 1979 Jewerl Thomas, RB 1981 Mark Nichols, WR 1982 Jack Elway, Asst. Coach Gerald Willhite, HB 1983 Jack Elway, Head Coach Gill Byrd, CB Steve Clarkson, QB Tim Kearse, WR 1984 Eric Richardson, WR 1987 John Aimonetti, OT 1988 Claude Gilbert, Asst. Coach Kenny Jackson, TB Guy Liggins, WR Mike Perez, QB 1991 Terry Shea, Asst. Coach Sheldon Canley, TB Lyneil Mayo, LB 1993 Nick Trammer, C 1994 John Ralston, Asst. Coach Jeff Garcia, QB 1995 Dan Godfrey, LB 1996 Brian Roche, TE 1999 David Loverne, OT 2002 Deonce Whitaker, TB Chris Fe'esago, OG 2003 Tim Provost, OT 2004 Joseph Hayes, OG 	1965	
 1971 Dave Chaney, LB 1972 Cody Jones, DT 1974 Dave Wasick, LB Louie Wright, DB 1975 Carl Ekern, LB Kim Bokamper, DE 1976 Wilson Faumuina, DT Rick Kane, RB 1977 Gerald Small, DB 1977 Gerald Small, DB 1979 Jewerl Thomas, RB 1981 Mark Nichols, WR 1982 Jack Elway, Asst. Coach Gerald Willhite, HB 1983 Jack Elway, Head Coach Gill Byrd, CB Steve Clarkson, QB Tim Kearse, WR 1984 Eric Richardson, WR 1987 John Aimonetti, OT 1988 Claude Gilbert, Asst. Coach Kenny Jackson, TB Guy Liggins, WR Mike Perez, QB 1991 Terry Shea, Asst. Coach Sheldon Canley, TB Lyneil Mayo, LB 1993 Nick Trammer, C 1994 John Ralston, Asst. Coach Jeff Garcia, QB 1995 Dan Godfrey, LB 1996 Brian Roche, TE 1999 David Loverne, OT 2002 Deonce Whitaker, TB Chris Fe'esago, OG 2003 Tim Provost, OT 2004 Joseph Hayes, OG 		
 1972 Cody Jones, DT 1974 Dave Wasick, LB Louie Wright, DB 1975 Carl Ekern, LB Kim Bokamper, DE 1976 Wilson Faumuina, DT Rick Kane, RB 1977 Gerald Small, DB 1979 Jewerl Thomas, RB 1981 Mark Nichols, WR 1982 Jack Elway, Asst. Coach Gerald Willhite, HB 1983 Jack Elway, Head Coach Gill Byrd, CB Steve Clarkson, QB Tim Kearse, WR 1987 John Aimonetti, OT 1988 Claude Gilbert, Asst. Coach Kenny Jackson, TB Guy Liggins, WR Mike Perez, QB 1991 Terry Shea, Asst. Coach Sheldon Canley, TB Lyneil Mayo, LB 1993 Nick Trammer, C 1994 John Ralston, Asst. Coach Jeff Garcia, QB 1995 Dan Godfrey, LB 1996 Brian Roche, TE 1999 David Loverne, OT 2002 Deonce Whitaker, TB Chris Fe'esago, OG 2003 Tim Provost, OT 2004 Joseph Hayes, OG 		
 1974 Dave Wasick, LB Louie Wright, DB 1975 Carl Ekern, LB Kim Bokamper, DE 1976 Wilson Faumuina, DT Rick Kane, RB 1977 Gerald Small, DB 1979 Jewerl Thomas, RB 1981 Mark Nichols, WR 1982 Jack Elway, Asst. Coach Gerald Willhite, HB 1983 Jack Elway, Head Coach Gill Byrd, CB Steve Clarkson, QB Tim Kearse, WR 1984 Eric Richardson, WR 1987 John Aimonetti, OT 1988 Claude Gilbert, Asst. Coach Kenny Jackson, TB Guy Liggins, WR Mike Perez, QB 1991 Terry Shea, Asst. Coach Sheldon Canley, TB Lyneil Mayo, LB 1993 Nick Trammer, C 1994 John Ralston, Asst. Coach Jeff Garcia, QB 1995 Dan Godfrey, LB 1996 Brian Roche, TE 1999 David Loverne, OT 2002 Deonce Whitaker, TB Chris Fe'esago, OG 2003 Tim Provost, OT 2004 Joseph Hayes, OG 		
Louie Wright, DB 1975 Carl Ekern, LB Kim Bokamper, DE 1976 Wilson Faumuina, DT Rick Kane, RB 1977 Gerald Small, DB 1979 Jewerl Thomas, RB 1981 Mark Nichols, WR 1982 Jack Elway, Asst. Coach Gerald Willhite, HB 1983 Jack Elway, Head Coach Gill Byrd, CB Steve Clarkson, QB Tim Kearse, WR 1984 Eric Richardson, WR 1987 John Aimonetti, OT 1988 Claude Gilbert, Asst. Coach Kenny Jackson, TB Guy Liggins, WR Mike Perez, QB 1991 Terry Shea, Asst. Coach Sheldon Canley, TB Lyneil Mayo, LB 1993 Nick Trammer, C 1994 John Ralston, Asst. Coach Jeff Garcia, QB 1995 Dan Godfrey, LB 1996 Brian Roche, TE 1999 David Loverne, OT 2002 Deonce Whitaker, TB Chris Fe'esago, OG 2003 Tim Provost, OT 2004 Joseph Hayes, OG		Dave Wasick LB
 1975 Carl Ekern, LB Kim Bokamper, DE 1976 Wilson Faumuina, DT Rick Kane, RB 1977 Gerald Small, DB 1979 Jewerl Thomas, RB 1981 Mark Nichols, WR 1982 Jack Elway, Asst. Coach Gerald Willhite, HB 1983 Jack Elway, Head Coach Gill Byrd, CB Steve Clarkson, QB Tim Kearse, WR 1984 Eric Richardson, WR 1987 John Aimonetti, OT 1988 Claude Gilbert, Asst. Coach Kenny Jackson, TB Guy Liggins, WR Mike Perez, QB 1991 Terry Shea, Asst. Coach Sheldon Canley, TB Lyneil Mayo, LB 1993 Nick Trammer, C 1994 John Ralston, Asst. Coach Jeff Garcia, QB 1995 Dan Godfrey, LB 1996 Brian Roche, TE 1999 David Loverne, OT 2002 Deonce Whitaker, TB Chris Fe'esago, OG 2003 Tim Provost, OT 2004 Joseph Hayes, OG 	177 1	
Kim Bokamper, DE1976Wilson Faumuina, DT Rick Kane, RB1977Gerald Small, DB1979Jewerl Thomas, RB1981Mark Nichols, WR1982Jack Elway, Asst. Coach Gerald Willhite, HB1983Jack Elway, Head Coach Gill Byrd, CB Steve Clarkson, QB Tim Kearse, WR1984Eric Richardson, WR1987John Aimonetti, OT1988Claude Gilbert, Asst. Coach Kenny Jackson, TB Guy Liggins, WR Mike Perez, QB1991Terry Shea, Asst. Coach Sheldon Canley, TB Lyneil Mayo, LB1993Nick Trammer, C1994John Ralston, Asst. Coach Jeff Garcia, QB1995Dan Godfrey, LB1996Brian Roche, TE1999David Loverne, OT2002Deonce Whitaker, TB Chris Fe'esago, OG2003Tim Provost, OT2004Joseph Hayes, OG	1975	
 1976 Wilson Faumuina, DT Rick Kane, RB 1977 Gerald Small, DB 1979 Jewerl Thomas, RB 1981 Mark Nichols, WR 1982 Jack Elway, Asst. Coach Gerald Willhite, HB 1983 Jack Elway, Head Coach Gill Byrd, CB Steve Clarkson, QB Tim Kearse, WR 1984 Eric Richardson, WR 1987 John Aimonetti, OT 1988 Claude Gilbert, Asst. Coach Kenny Jackson, TB Guy Liggins, WR Mike Perez, QB 1991 Terry Shea, Asst. Coach Sheldon Canley, TB Lyneil Mayo, LB 1993 Nick Trammer, C 1994 John Ralston, Asst. Coach Jeff Garcia, QB 1995 Dan Godfrey, LB 1996 Brian Roche, TE 1999 David Loverne, OT 2002 Deonce Whitaker, TB Chris Fe'esago, OG 2003 Tim Provost, OT 2004 Joseph Hayes, OG 	1770	
Rick Kane, RB1977Gerald Small, DB1979Jewerl Thomas, RB1981Mark Nichols, WR1982Jack Elway, Asst. Coach Gerald Willhite, HB1983Jack Elway, Head Coach Gill Byrd, CB Steve Clarkson, QB Tim Kearse, WR1984Eric Richardson, WR1987John Aimonetti, OT1988Claude Gilbert, Asst. Coach Kenny Jackson, TB Guy Liggins, WR Mike Perez, QB1991Terry Shea, Asst. Coach Sheldon Canley, TB Lyneil Mayo, LB1993Nick Trammer, C1994John Ralston, Asst. Coach Jeff Garcia, QB1995Dan Godfrey, LB1996Brian Roche, TE1999David Loverne, OT2002Deonce Whitaker, TB Chris Fe'esago, OG2003Tim Provost, OT2004Joseph Hayes, OG	1976	
 1977 Gerald Small, DB 1979 Jewerl Thomas, RB 1981 Mark Nichols, WR 1982 Jack Elway, Asst. Coach Gerald Willhite, HB 1983 Jack Elway, Head Coach Gill Byrd, CB Steve Clarkson, QB Tim Kearse, WR 1984 Eric Richardson, WR 1987 John Aimonetti, OT 1988 Claude Gilbert, Asst. Coach Kenny Jackson, TB Guy Liggins, WR Mike Perez, QB 1991 Terry Shea, Asst. Coach Sheldon Canley, TB Lyneil Mayo, LB 1993 Nick Trammer, C 1994 John Ralston, Asst. Coach Jeff Garcia, QB 1995 Dan Godfrey, LB 1996 Brian Roche, TE 1999 David Loverne, OT 2002 Deonce Whitaker, TB Chris Fe'esago, OG 2003 Tim Provost, OT 2004 Joseph Hayes, OG 	1770	
 1979 Jewerl Thomas, RB 1981 Mark Nichols, WR 1982 Jack Elway, Asst. Coach Gerald Willhite, HB 1983 Jack Elway, Head Coach Gill Byrd, CB Steve Clarkson, QB Tim Kearse, WR 1984 Eric Richardson, WR 1987 John Aimonetti, OT 1988 Claude Gilbert, Asst. Coach Kenny Jackson, TB Guy Liggins, WR Mike Perez, QB 1991 Terry Shea, Asst. Coach Sheldon Canley, TB Lyneil Mayo, LB 1993 Nick Trammer, C 1994 John Ralston, Asst. Coach Jeff Garcia, QB 1995 Dan Godfrey, LB 1996 Brian Roche, TE 1999 David Loverne, OT 2002 Deonce Whitaker, TB Chris Fe'esago, OG 2003 Tim Provost, OT 2004 Joseph Hayes, OG 	1977	
 1981 Mark Nichols, WR 1982 Jack Elway, Asst. Coach Gerald Willhite, HB 1983 Jack Elway, Head Coach Gill Byrd, CB Steve Clarkson, QB Tim Kearse, WR 1984 Eric Richardson, WR 1987 John Aimonetti, OT 1988 Claude Gilbert, Asst. Coach Kenny Jackson, TB Guy Liggins, WR Mike Perez, QB 1991 Terry Shea, Asst. Coach Sheldon Canley, TB Lyneil Mayo, LB 1993 Nick Trammer, C 1994 John Ralston, Asst. Coach Jeff Garcia, QB 1995 Dan Godfrey, LB 1996 Brian Roche, TE 1999 David Loverne, OT 2002 Deonce Whitaker, TB Chris Fe'esago, OG 2003 Tim Provost, OT 2004 Joseph Hayes, OG 		
 1982 Jack Elway, Asst. Coach Gerald Willhite, HB 1983 Jack Elway, Head Coach Gill Byrd, CB Steve Clarkson, QB Tim Kearse, WR 1984 Eric Richardson, WR 1987 John Aimonetti, OT 1988 Claude Gilbert, Asst. Coach Kenny Jackson, TB Guy Liggins, WR Mike Perez, QB 1991 Terry Shea, Asst. Coach Sheldon Canley, TB Lyneil Mayo, LB 1993 Nick Trammer, C 1994 John Ralston, Asst. Coach Jeff Garcia, QB 1995 Dan Godfrey, LB 1996 Brian Roche, TE 1999 David Loverne, OT 2002 Deonce Whitaker, TB Chris Fe'esago, OG 2003 Tim Provost, OT 2004 Joseph Hayes, OG 		
Gerald Willhite, HB 1983 Jack Elway, Head Coach Gill Byrd, CB Steve Clarkson, QB Tim Kearse, WR 1984 Eric Richardson, WR 1987 John Aimonetti, OT 1988 Claude Gilbert, Asst. Coach Kenny Jackson, TB Guy Liggins, WR Mike Perez, QB 1991 Terry Shea, Asst. Coach Sheldon Canley, TB Lyneil Mayo, LB 1993 Nick Trammer, C 1994 John Ralston, Asst. Coach Jeff Garcia, QB 1995 Dan Godfrey, LB 1996 Brian Roche, TE 1999 David Loverne, OT 2002 Deonce Whitaker, TB Chris Fe'esago, OG 2003 Tim Provost, OT 2004 Joseph Hayes, OG		
 1983 Jack Elway, Head Coach Gill Byrd, CB Steve Clarkson, QB Tim Kearse, WR 1984 Eric Richardson, WR 1987 John Aimonetti, OT 1988 Claude Gilbert, Asst. Coach Kenny Jackson, TB Guy Liggins, WR Mike Perez, QB 1991 Terry Shea, Asst. Coach Sheldon Canley, TB Lyneil Mayo, LB 1993 Nick Trammer, C 1994 John Ralston, Asst. Coach Jeff Garcia, QB 1995 Dan Godfrey, LB 1996 Brian Roche, TE 1999 David Loverne, OT 2002 Deonce Whitaker, TB Chris Fe'esago, OG 2003 Tim Provost, OT 2004 Joseph Hayes, OG 	1702	Corold Willbito HB
Gill Byrd, CB Steve Clarkson, QB Tim Kearse, WR 1984 Eric Richardson, WR 1987 John Aimonetti, OT 1988 Claude Gilbert, Asst. Coach Kenny Jackson, TB Guy Liggins, WR Mike Perez, QB 1991 Terry Shea, Asst. Coach Sheldon Canley, TB Lyneil Mayo, LB 1993 Nick Trammer, C 1994 John Ralston, Asst. Coach Jeff Garcia, QB 1995 Dan Godfrey, LB 1996 Brian Roche, TE 1999 David Loverne, OT 2002 Deonce Whitaker, TB Chris Fe'esago, OG 2003 Tim Provost, OT 2004 Joseph Hayes, OG	1083	Jack Elway Hoad Coach
Steve Clarkson, QB Tim Kearse, WR 1984 Eric Richardson, WR 1987 John Aimonetti, OT 1988 Claude Gilbert, Asst. Coach Kenny Jackson, TB Guy Liggins, WR Mike Perez, QB 1991 Terry Shea, Asst. Coach Sheldon Canley, TB Lyneil Mayo, LB 1993 Nick Trammer, C 1994 John Ralston, Asst. Coach Jeff Garcia, QB 1995 Dan Godfrey, LB 1996 Brian Roche, TE 1999 David Loverne, OT 2002 Deonce Whitaker, TB Chris Fe'esago, OG 2003 Tim Provost, OT 2004 Joseph Hayes, OG	1705	Cill Burd CB
Tim Kearse, WR1984Eric Richardson, WR1987John Aimonetti, OT1988Claude Gilbert, Asst. Coach Kenny Jackson, TB Guy Liggins, WR Mike Perez, QB1991Terry Shea, Asst. Coach Sheldon Canley, TB Lyneil Mayo, LB1993Nick Trammer, C1994John Ralston, Asst. Coach Jeff Garcia, QB1995Dan Godfrey, LB1996Brian Roche, TE1999David Loverne, OT2002Deonce Whitaker, TB Chris Fe'esago, OG2003Tim Provost, OT2004Joseph Hayes, OG		Stave Clarkson OB
 1984 Eric Richardson, WR 1987 John Aimonetti, OT 1988 Claude Gilbert, Asst. Coach Kenny Jackson, TB Guy Liggins, WR Mike Perez, QB 1991 Terry Shea, Asst. Coach Sheldon Canley, TB Lyneil Mayo, LB 1993 Nick Trammer, C 1994 John Ralston, Asst. Coach Jeff Garcia, QB 1995 Dan Godfrey, LB 1996 Brian Roche, TE 1999 David Loverne, OT 2002 Deonce Whitaker, TB Chris Fe'esago, OG 2003 Tim Provost, OT 2004 Joseph Hayes, OG 		
 1987 John Aimonetti, OT 1988 Claude Gilbert, Asst. Coach Kenny Jackson, TB Guy Liggins, WR Mike Perez, QB 1991 Terry Shea, Asst. Coach Sheldon Canley, TB Lyneil Mayo, LB 1993 Nick Trammer, C 1994 John Ralston, Asst. Coach Jeff Garcia, QB 1995 Dan Godfrey, LB 1996 Brian Roche, TE 1999 David Loverne, OT 2002 Deonce Whitaker, TB Chris Fe'esago, OG 2003 Tim Provost, OT 2004 Joseph Hayes, OG 	1001	Eric Dichardson WD
 1988 Claude Gilbert, Asst. Coach Kenny Jackson, TB Guy Liggins, WR Mike Perez, QB 1991 Terry Shea, Asst. Coach Sheldon Canley, TB Lyneil Mayo, LB 1993 Nick Trammer, C 1994 John Ralston, Asst. Coach Jeff Garcia, QB 1995 Dan Godfrey, LB 1996 Brian Roche, TE 1999 David Loverne, OT 2002 Deonce Whitaker, TB Chris Fe'esago, OG 2003 Tim Provost, OT 2004 Joseph Hayes, OG 		
Kenny Jackson, TB Guy Liggins, WR Mike Perez, QB 1991 Terry Shea, Asst. Coach Sheldon Canley, TB Lyneil Mayo, LB 1993 Nick Trammer, C 1994 John Ralston, Asst. Coach Jeff Garcia, QB 1995 Dan Godfrey, LB 1996 Brian Roche, TE 1999 David Loverne, OT 2002 Deonce Whitaker, TB Chris Fe'esago, OG 2003 Tim Provost, OT 2004 Joseph Hayes, OG		John Almonetti, Ol
Guy Liggins, WR Mike Perez, QB 1991 Terry Shea, Asst. Coach Sheldon Canley, TB Lyneil Mayo, LB 1993 Nick Trammer, C 1994 John Ralston, Asst. Coach Jeff Garcia, QB 1995 Dan Godfrey, LB 1996 Brian Roche, TE 1999 David Loverne, OT 2002 Deonce Whitaker, TB Chris Fe'esago, OG 2003 Tim Provost, OT 2004 Joseph Hayes, OG	1988	
Mike Perez, QB 1991 Terry Shea, Asst. Coach Sheldon Canley, TB Lyneil Mayo, LB 1993 Nick Trammer, C 1994 John Ralston, Asst. Coach Jeff Garcia, QB 1995 Dan Godfrey, LB 1996 Brian Roche, TE 1999 David Loverne, OT 2002 Deonce Whitaker, TB Chris Fe'esago, OG 2003 Tim Provost, OT 2004 Joseph Hayes, OG		
 1991 Terry Shea, Asst. Coach Sheldon Canley, TB Lyneil Mayo, LB 1993 Nick Trammer, C 1994 John Ralston, Asst. Coach Jeff Garcia, QB 1995 Dan Godfrey, LB 1996 Brian Roche, TE 1999 David Loverne, OT 2002 Deonce Whitaker, TB Chris Fe'esago, OG 2003 Tim Provost, OT 2004 Joseph Hayes, OG 		Guy Liggins, WR
Sheldon Canley, TB Lyneil Mayo, LB 1993 Nick Trammer, C 1994 John Ralston, Asst. Coach Jeff Garcia, QB 1995 Dan Godfrey, LB 1996 Brian Roche, TE 1999 David Loverne, OT 2002 Deonce Whitaker, TB Chris Fe'esago, OG 2003 Tim Provost, OT 2004 Joseph Hayes, OG	1001	
Lyneil Mayo, LB 1993 Nick Trammer, C 1994 John Ralston, Asst. Coach Jeff Garcia, QB 1995 Dan Godfrey, LB 1996 Brian Roche, TE 1999 David Loverne, OT 2002 Deonce Whitaker, TB Chris Fe'esago, OG 2003 Tim Provost, OT 2004 Joseph Hayes, OG	1991	Terry Shea, Asst. Coach
 1993 Nick Trammer, C 1994 John Ralston, Asst. Coach Jeff Garcia, QB 1995 Dan Godfrey, LB 1996 Brian Roche, TE 1999 David Loverne, OT 2002 Deonce Whitaker, TB Chris Fe'esago, OG 2003 Tim Provost, OT 2004 Joseph Hayes, OG 		
 1994 John Ralston, Asst. Coach Jeff Garcia, QB 1995 Dan Godfrey, LB 1996 Brian Roche, TE 1999 David Loverne, OT 2002 Deonce Whitaker, TB Chris Fe'esago, OG 2003 Tim Provost, OT 2004 Joseph Hayes, OG 		
Jeff Garcia, QB 1995 Dan Godfrey, LB 1996 Brian Roche, TE 1999 David Loverne, OT 2002 Deonce Whitaker, TB Chris Fe'esago, OG 2003 Tim Provost, OT 2004 Joseph Hayes, OG		
 1995 Dan Godfrey, LB 1996 Brian Roche, TE 1999 David Loverne, OT 2002 Deonce Whitaker, TB Chris Fe'esago, OG 2003 Tim Provost, OT 2004 Joseph Hayes, OG 	1994	
 1996 Brian Roche, TE 1999 David Loverne, OT 2002 Deonce Whitaker, TB Chris Fe'esago, OG 2003 Tim Provost, OT 2004 Joseph Hayes, OG 		
 1999 David Loverne, OT 2002 Deonce Whitaker, TB Chris Fe'esago, OG 2003 Tim Provost, OT 2004 Joseph Hayes, OG 	1995	Dan Godfrey, LB
 2002 Deonce Whitaker, TB Chris Fe'esago, OG 2003 Tim Provost, OT 2004 Joseph Hayes, OG 	1996	
Chris Fe'esago, OG 2003 Tim Provost, OT 2004 Joseph Hayes, OG	1999	
2003Tim Provost, OT2004Joseph Hayes, OG	2002	
2004 Joseph Hayes, OG		
	2003	
Neil Parry, Special Teams	2004	
		Neil Parry, Special Teams



Matt Veatch, QB 1991 Blue-Gray Classic Outstanding Offensive Player



Jeff Garcia, QB 1994 East-West Shrine Game Outstanding Offensive Player

	Scott Rislov, QB
2005	Eddie Brown, DT
2008	Dwight Lowery, CB
(F) I (
	R BOWL
1971	Dave Chaney, LB
1972 1974	Cody Jones, DT Dave Wasick, DE
1974	Louie Wright, CB
1975	Kim Bokamper, DE
1976	Wilson Faumuina, DT
1977	Gerald Small, DB
1980	Jewerl Thomas, HB
1981	Mark Nichols, WR
	GRAY CLASSIC
1975	Kim Bokamper, DE
1982	Jack Elway, Head Coach
	Gill Byrd, CB
1007	Steve Clarkson, QB
1987	Guy Liggins, WR
	Mike Perez, QB
1000	James Saxon, TB
1988 1990	Jay Taylor, CB Shaldan Canlay TP
1990	Sheldon Canley, TB Ralph Martini, QB
1991	Matt Veatch, QB
2003	Scott Rislov, QB
-000	
HULA	
1965	Charlie Harraway, FB
1978	Frank Manumaleuga, LB
1989	Jay Taylor, CB
1992	Peni Iosefa, OT
1996	Brian Roche, TE
1999	David Loverne, OT
2001	Josh Parry, LB
2004	Fitz Hill, Asst. Coach
	Gerald Jones, DB Kendrick Starling, WR
2005	William Obeng, OT
2005	Dick Tomey, Asst. Coach
2000	Trestin George, DB
	Kinji Green, DL
	Rufus Skillern, WR
	Ezekiel Staples, LB
2000	Waylon Brothon B

2008 Waylon Prather, P



Deoncé Whitaker, TB 2002 East-West Shrine Game Outstanding Offensive Player



Jarmar Julien, TB 2002 Paradise Bowl Most Valuable Offensive Player

Scott Rislov, QB 2003 Blue-Gray Classic Most Outstanding Offensive Player



Gerald Jones, S 2004 Hula Bowl Outstanding Defensive Player

JAPAN	N BOWL
1985	Vyn Goodmon, LB
1986	Claude Gilbert, Asst. Coach
1987	K.C. Clark, CB
1988	Kenny Jackson, TB
	Guy Liggins, WR
	Mike Perez, QB
1991	Ralph Martini, QB
COLL	EGE ALL-STAR GAME
1955	Tom Louderback, OT
1975	Louie Wright, CB
	Dave Wasick, DT
1976	Kim Bokamper, DE
OLYM	IPIA GOLD BOWL
1982	Gerald Willhite, HB
KING	ALL-STAR CLASSIC
1990	George Muraoka, DT
PARA	DISE BOWL
2002	Jarmar Julien, TB
	Jelani Hawkins, OT
	Patrick Battle, FB
2003	Luke La Herran, LB
	Charles Pauley, WR
LAS V	'EGAS ALL-STAR CLASSIC
2004	Courtney Anderson, TE
INTA-	JUICE CLASSIC
2007	Dick Tomey, Head Coach
_00.	John Broussard, WR
	Matt Cantu, OT

James Jones, WR Freddy McCutcheon, DL Christopher Vedder, S

TEXAS vs. THE NATION

Adam Tafralis, QB 2008 John Booker, OL Matt Castelo, LB Demetrius Jones, LB








Lloyd Thomas, E 1938 A.P. 1st team



Leroy Zimmerman, FB 1939 A.P. 1st team



Dave Chaney, LB 1970 Honorable Mention 1971 A.P. 1st team



Dwight Lowery, CB 2006 AFCA 1st team 2006 FWAA 1st team 2006 A.P. 3rd team 2007 AFCA 1st team

HONORABLE MENTION ALL-AMERICAS (A-G)

John Aimonetti, OT, 1986 Johnny Allen, E, 1939 Lynn Aplanalp, QB, 1952 Stacey Bailey, WR, 1980 Mike Barnard, OT, 1987 Keith Birlem, QB, 1938 Bill Brown, LB, 1971 Bob Bronzan, T, 1939 Gill Byrd, CB, 1980 & 1982 Jim Cadile, T, 1960 Jim Carter, OG, 1987 K.C. Clark, CB, 1986 Sherman Cocroft, S, 1983 Justin Cole, DE, 2006 (freshman All-American) Kenny Cook, G, 1939 Greg Cox, S, 1987 David Diaz-Infante, OG, 1986 Oscar Donahue, E, 1961 Nathan DuPree, TB, 1992 Dick Erler, G, 1960 Kevin Evans, WR, 1989




Charles Pauley, Returns 2003 collegefootballnews. com 1st team 2003 A.P. 3rd team



Louie Wright, CB 1974 A.P. 2nd team



Frank Manumaleuga, LB 1977 Honorable Mention 1978 A.P. 3rd team



Ken Thomas, DB 1979 Honorable Mention 1981 NEA 2nd team



Sheldon Canley, TB 1989 Honorable Mention 1990 A.P. 3rd team



Eric Richardson, WR 1983 NEA 2nd team



Brian Roche, TE 1995 A.P. 2nd team



Guy Liggins, WR 1986 Honorable Mention 1987 U.P.I. 2nd team



Deoncé Whitaker, TB 2000 TSN 3rd team



All-Americas




Gerald Small, CB Honorable Mention 1976, 1977



Ed Luther, QB Honorable Mention 1978, 1979



Gill Byrd, CB Honorable Mention 1980, 1982



Max Hooper, OT Honorable Mention 1980, 1981



Gerald Willhite, TB Honorable Mention 1980, 1981



Tim Kearse, WR Honorable Mention 1981, 1982



Steve McEnroe, DT Honorable Mention 1981, 1982



Vic Rakhshani, TE 1st team freshman All-American 1976



Mike Perez, QB Honorable Mention 1986, 1987



Joe Nedney, PK 3rd team freshman All-American 1991


HONORABLE MENTION ALL-AMERICAS (H-Z)

Wilson Faumuina, DT, 1975 Tracy Franz, TE, 1980 Chon Gallegos, QB, 1961 Jeff Garcia, QB, 1992 Max Hooper, OT, 1980 & 1981 Kenny Jackson, TB, 1986 Johnny Johnson, Jr., TB, 1988 Mike Jones, QB, 1960 Rick Kane, TB, 1975 Mike Katolin, OG, 1980 Tim Kearse, WR, 1981 & 1982 Barry Kidney, LB, 1987 Ed Luther, QB, 1978 & 1979 Lafo Malauulu, WR, 1986 Ralph Martini, QB, 1990 Lyneil Mayo, DE, 1990 Terry McDonald, DE, 1984 Steve McEnroe, DT, 1981 & 1982 Walt McPherson, FB, 1938 Morris Manoogian, HB, 1939 Chris Moyneur, TE, 1972 Mark Nichols, WR, 1979 Yepi Pauu, LB, 1987 Mike Perez, QB, 1986 & 1987 Travis Peterson, OG, 1992 Don Presley, G, 1939 Henry Ramelli, OT, 1983 Harry Russell, HB, 1949 Larry Sandson, NG, 1987 James Saxon, TB, 1987 Gerald Small, CB, 1976 & 1977 Tim Stejskal, C, 1986 Jared Strubeck, PK, 2005 (freshman All-American) Carl Sullivan, TE, 1984 Jay Taylor, CB, 1987 Bob Titchenal, T, 1939 Truck Tornell, T, 1939 Dave Wasick, DT, 1974 Gerald Willhite, TB, 1981 & 1982 Frank Witherspoon, S, 1984 Jack Wool, FB, 1930 Herm Zetterquist, HB, 1939



Football, Arena Football 2, NFL Europe) Α Dave Albright, LB 1985 - Memphis (USFL), 1986-91 – Saskatchewan (CFL) Steve Alexakos, OL (18 NFL games) 1970 - Denver, 1971 - New York Giants Chris Alexander, LB 1991 - Frankfurt (WLAF), 1994-95 – Albany (ARENA) Courtney Anderson, TE (43 NFL games) 2004-06 - Oakland 2007 - Detroit, Atlanta R Martin Baccaglio, OL (14 NFL games) 1968 - San Diego (AFL), 1968-70 - Cincinnati Stacey Bailey, WR (91 NFL games) 1982-90 - Atlanta Bill Benjamin, OLB (2 NFL games) 1987 - Indianapolis Keith Birlem, QB (9 NFL games) 1939 – Washington, 1939 – Chicago Cardinals John Blain, OL 1977-87 - British Columbia (CFL) John Blake, OL 1978-80 – British Columbia (CFL) Marshall Blount, DE 2004 – Central Valley (ARENA2) Kim Bokamper, DE (127 NFL games) 1977-85 - Miami Damon Bowers, WR 1999 - New Engand (ARENA),

(NFL, CFL, USFL, AFL, AAFC, Arena



John Blain, OT 11 CFL seasons British Columbia 1977-87

1983 & 1985 All-CFL selection

British Columbia Lions' 50th season All-Time Dream Team 58

2000-01 - Houston (ARENA),

2002 - Orlando (ARENA)

1984-86 - Montreal (CFL)

1987-91 - Edmonton (CFL)

Kevin Bowman, WR (3 NFL games)

1987 – Philadelphia Sean Brewer, TE (10 NFL games)

2002 - Cincinnati,

2003 - Atlanta

2004 - Carolina

2007 - Toronto (CFL)

2007 - Jacksonville

Norman Brown, OLB

Bryce Burnett, TE

Mack Burton, WR

Howard Butler, DT

Reggie Candler, L

1987 – British Columbia (CFL)

Jamall Broussard, WR (8 NFL games)

2006 - Cologne (NFL Europe)

John Broussard, WR (8 NFL games)

1996 - Minnesota (ARENA),

1996-97 - Barcelona (WLAF)

1962-66 - British Columbia (CFL)

1996-2002 – San Jose (ARENA)

2005-06 – Bakersfield (ARENA2)

Gill Byrd, CB (149 NFL games)

Jim Cadile, OL (128 NFL games)

Sheldon Canley, TB (1 NFL game)

1983-92 – San Diego

1962-72 - Chicago

1997-98 New Jersey (ARENA)


2006 - Houston (practice squad)

2005 - Cincinnati (practice squad)

2008 – Philadelphia, San Jose (ARENA)

Trevor Bowles, OL

Kim Bokamper, DE 1st round draft pick 19th selection in 1976 Miami 1977-85 Pro Bowl Selection 1979




Spartans in the Pros

Gill Byrd, CB 1st round draft pick 22nd selection in 1983

10 NFL seasons San Diego 1983-92 2 Pro Bowl selections

San Diego Chargers Hall of Fame

Assistant coach	
St. Louis Rams	2003-05
Chicago	2006-07



Jim Cadile, OL 11 NFL seasons Chicago 1962-72

Spartan Facts:

141 Spartans have played pro football

13 have played in 10 or more seasons



Spartans in the Pros

1991-92 - San Francisco, 1992 - New York Jets, 1994 – Baltimore (CFL) John Carlos, WR 1971 - Montreal (CFL), 1972 – Toronto (CFL) Danny Clark, DE (1 NFL game) 1987 – Los Angeles Rams K.C. Clark, DB (26 NFL games) 1987-88, 90-91 - Denver, 1990 – British Columbia (CFL), Steve Clarkson, OB 1983 – Saskatchewan (CFL) Charles Clinton, CB (2 NFL games) 1987 - Houston Sherman Cocroft, S (67 NFL games) 1985-87 - Kansas City, 1988 - Buffalo, 1989 – Tampa Bay Dan Colchico, DE (78 NFL games) 1960-64, 67 - San Francisco, 1969 - New Orleans Floyd Collier 1948 - San Francisco (AAFC) Greg Cox, S (55 NFL games) 1988, 90-91 - San Francisco, 1989 - New York Giants, 1995 – San Jose (ARENA) Harold Crisler, E (53 NFL games) 1948-49 – Washington, 1950 – Baltimore (AAFC) Wardell Crutchfield, DB 2000 - Iowa (ARENA) Clarence Cunningham, WR 2007-08 - Stockton (ARENA2) D Ken Daniel, CB (32 NFL games) 1983-84 - Oakland (USFL), 1984 - New York Giants, 1986-87 - Indianapolis Rashied Davis, WR (44 NFL games) 2003-05 - San Jose (ARENA) 2005-07 - Chicago Steve DeBerg, QB (207 NFL games) 1977-80 - San Francisco,



1981-83 - Denver,

1984-87, 92-93 - Tampa Bay (NFL), 1988-91 - Kansas City, 1993 – Miami, 1998 - Atlanta Charles DeJurnett, DT (118 NFL games) 1974-75 - Southern California (WFL), 1976-80 - San Diego, 1982-86 - Los Angeles Rams David Diaz-Infante, OG (69 NFL games) 1987 – San Diego, 1991-92 - Frankfurt (WLAF), 1993-94 - Sacramento (CFL), 1996-98, 2000, 01 - Denver, 1999 - Philadelphia, 2001 – Las Vegas (XFL) Jeremy Dominguez, L 2002 - Fresno (ARENA2) Oscar Donahue, WR (13 NFL games) 1962 - Minnesota Leon Donohue, OL (84 NFL games) 1962-64 – San Francisco, 1965-67 - Dallas Harley Dow, K (12 NFL games) 1950 – San Francisco E Carl Ekern, LB (151 NFL games) 1976-88 - Los Angeles Rams Wilson Faumuina, DT (74 NFL games) 1977-82 – Atlanta Mervyn Fernandez, WR (86 NFL games) 1982-86 – British Columbia (CFL), 1987-92 - Los Angeles Raiders, 1994 – British Columbia (CFL) Tony Ficklin, DE 2007 - Green Bay (ARENA2), 2008 - Kansas City (ARENA), New York (ARENA) Paul Franklin, CB 1995-96 - Orlando (ARENA), 1997 - New York City (ARENA) Tracy Franz, TE (3 NFL games)

Chon Gallegos, QB

1977-80

1981-83

1984-87

1988-91

1992-93

1993

1998

1984-85 - Oakland (USFL),

G


1987 – San Francisco

Steve DeBerg, QB

17 NFL seasons

San Francisco Denver Tampa Bay (NFL) Kansas City Tampa Bay Miami Atlanta


Assistant Coach New York Giants 1995-96 Tampa Bay (ARENA) 2004 Spartan Stadium Ring of Honor





David Diaz-Infante, G

12 professional seasons		
San Diego	1987	
Frankfurt (WLAF)	1991-92	
Sacramento (CFL)	1993-94	
Denver 1996-98, 20	000, 2001	
Philadelphia	1999	
Las Vegas (XFL)	2001	



Carl Ekern, LB 13 NFL seasons Los Angeles Rams 1976-88 All Pro Selection 1986 Pro Bowl Selection 1986

Charles DeJurnett, DL 11 NFL seasons Southern California (WFL) 1974-75 San Diego 1976-80

1982-86


Los Angeles Rams

Spartans in the Pros



1962 - Oakland (AFL) Jeff Garcia, QB (112 NFL games) 1994-98 - Calgary (CFL), 1999-03 - San Francisco, 2004 - Cleveland, 2005 - Detroit, 2006 - Philaadelphia, 2007 - Tampa Bay Trestin George, DB 2007-08 - San Jose (ARENA) Randy Gill, LB (8 NFL games) 1978 – St. Louis, Tampa Bay Mace Gouldsby, DT 1990 – Edmonton (CFL) Dee Grayer, CB 1997 - Milwaukee (ARENA), 1998 - Portland (ARENA) н Charlie Hardy, E 1960-62 - Oakland (AFL) Charley Harraway, FB (110 NFL games) 1966-68 - Cleveland, 1969-73 - Washington Brian Hawkins, DB 1983 - Saskatchewan (CFL) Marcus Helfman, TE 2004 - Scottish Claymores (NFL-Europe), 2005 - Rhein Fire (NFL-Europe) Paul Held, QB (13 NFL games) 1954 – Pittsburgh, 1955 - Detroit, Green Bay Fred Heron, DE (79 NFL games) 1966-72 - St. Louis Pat Hinds, OT 1991-92 - Calgary (CFL), 1993 - Toronto (CFL) James Hodgins, FB (78 NFL games) 1999-2002 - St. Louis Rams, 2003 - Arizona, 2004 - Arizona (injured reserve), 2005 - Arizona 2006 - New York Jets Domingo Holmes, CB 2008 – Stockton (ARENA2) Michael Hooper, WR 2008 - Stockton (ARENA2) Bud Hubbard, E (10 NFL games) 1935 – Brooklyn Eric Hurt, DB (4 NFL games) 1980 - Cleveland, Dallas I Cass Jackson, DB 1964 - Ottawa (CFL) Bobby Johnson, TB 1986 - Saskatchewan (CFL) Johnny Johnson, TB (72 NFL games) 1990-92 - Phoenix, 1993-94 - New York Jets Marv Johnson, HB (40 NFL games) 1951-52 - Los Angeles, 1952-53 - Green Bay Cody Jones, DT (110 NFL games)

1974-78, 80-82 - Los Angeles Rams James Jones, WR (16 NFL games) 2007 – Green Bay Jarmar Julien, TB (2 NFL games) 2002 – Kansas City Chiefs Rick Kane, TB (125 NFL games) 1977-83 - Detroit, 1984 - Washington, 1985 - Detroit Mike Katolin, OL (3 NFL games) 1983 - Boston (USFL), 1984 – Oklahoma (USFL), 1985 – Arizona (USFL), 1987 - Cleveland Tim Kearse, WR (3 NFL games) 1983 – British Columbia (CFL), 1987 - Detroit, Indianapolis, 1988 – Saskatchewan (CFL) Sam Kennedy, LB (3 NFL games) 1988 – San Francisco Tom Louderback, OL (24 NFL games) 1958-59 - Philadelphia, 1958-59 - Oakland (AFL), 1962 - Buffalo (AFL) David Loverne, OG (64 NFL games) 2000-01 - New York Jets, 2002 – Washington, 2003 – St. Louis, 2004 - Detroit, 2005 – Detroit (injured reserve) Ed Luther, QB (61 NFL games) 1980-84 - San Diego, 1985 - Jacksonville (USFL), 1986 - Indianapolis Ken Lutz, QB 1991 - Columbus (ARENA), 1992 – San Antonio (ARENA) Ray Lychak, OL 1966-68 - Montreal (CFL), 1969 - Edmonton (CFL), 1970-71 - British Columbia (CFL), 1972-73 - Winnipeg (CFL) M Curtice Macfarlane, L 1998-99, 2001 - San Jose (ARENA), 2003 - Ottawa (CFL) Frank Manumaleuna, LB (35 NFL games) 1979-81 - Kansas City, 1983-84 - Oakland (USFL), 1985 – Portland (USFL) Derrick Martin, DB (3 NFL games) 1980 – Hamilton (CFL), 1983-85 - Oakland (USFL), 1987 - San Francisco Ralph Martini, QB 1992 - Sacramento (WLAF) Lyneil Mayo, OLB 1991, 1992 - British Columbia (CFL), 1992 - Frankfurt (WLAF) Keith McDonald, WR (9 NFL games) 1987 - Houston,




Wilson Faumuina, DT 1st round draft pick 20th selection in 1977 Atlanta 1977-82



Meroyn Fernandez, WR 12 professional seasons British Columbia (CFL) 1982-86 Los Angeles Raiders 1987-92 British Columbia (CFL) 1994

1985 CFL Most Outstanding Player



Johnny Johnson, TB Phoenix 1990-92 New York Jets 1993-94 1990 NFL Rookie of the Year




Spartans in the Pros

1989 - Detroit Searcy Miles 1954-56 – San Francisco Frank Minnini, HB (36 NFL games) 1947-49 - Chicago, 1949 – Pittsburgh Kenny Nash, WR (1 NFL game) 1987 - Kansas City Joe Nedney, PK (137 NFL games) 1995 - Oakland (practice squad), 1995-96 – Miami, 1997-99 - Arizona, 1999 - Baltimore, 1999 - Oakland, 2000 - Denver, 2000 - Carolina, 2001-03 - Tennessee, 2004 - Tennessee (injured reserve), 2005-07 - San Francisco Mark Nichols, WR (76 NFL games) 1981-87 - Detroit Kaiser Noa, LB 1993 - Miami (ARENA) Abdul-Salam Noah, DT 2001 - San Francisco (XFL), 2004-05 - New Orleans (ARENA), 2006 – Georgia (ARENA) Ray Norton, HB (9 NFL games) 1960-61 – San Francisco William Obeng, OL 2005 - Oakland (practice squad), 2006 – Cologne (NFL Europe) 2007-08 - San Jose (ARENA) Ron Ockimey, S 2002-03 - British Columbia (CFL), 2005-06 - Winnipeg (CFL) Dwayne O'Steen, CB (77 NFL games) 1978-79 - Los Angeles, 1980-81 - Oakland, 1982 - Baltimore, 1983 - Tampa Bay (NFL), 1983-84 - Green Bay Bob Overly, LB 1983 - Oakland (USFL) р Josh Parry, FB (37 NFL games) 2002 - Frankfurt (NFL-Europe), 2004-05 – Philadelphia Eagles 2006 - Seattle Charles Pauley, WR 2004, 2006 - San Jose (ARENA), 2005 - Chicago (ARENA), 2007 - Philaelphia (ARENA), 2008 - Georgia (ARENA) Yepi Pauu, LB 1988 - Los Angeles (ARENA), 1991-92 – Frankfurt (WLAF) Mike Perez, OB 1991 - Frankfurt (WLAF), 1991 - New York Giants, 1992 – Frankfurt (WLAF),

1994-97 - Albany (ARENA), 1998 - New York City (ARENA), 1999 - New England (ARENA) Philip Perry, FB/LB 2005-06 – Memphis (ARENA2) Bill Peterson, OL (56 NFL games) 1968-72 - Cincinnati, 1975 - Kansas City Tom Petithomme, FB 1995-96 - San Jose (ARENA), 1998 – Iowa (ARENA), 1999 - San Jose (ARENA) Bob Pifferini, OL (12 NFL games) 1949 - Detroit Art Powell, E (13 NFL games) 1957 – Montreal (CFL), 1959 – Philadelphia, 1960-62 - New York (AFL), 1963-66 - Oakland (AFL), 1967 – Buffalo (AFL), 1968 - Minnesota Tim Provost, OL 2003 - New England (practice squad) R Larnell Ransom, DL 2008 - Central Valley (ARENA2) Phil Rebboah, PK 1984 - Los Angeles Raiders, 1985-86 – San Diego Jerry Reese, WR (5 NFL games) 1995, 96 – San Jose (ARENA), 1995 – San Antonio (CFL), 1997 - Buffalo, 1998 – Scotland (NFL-Europe), 1999-2004 - San Jose (ARENA) Eric Richardson, WR (30 NFL games) 1985-86 - Buffalo Scott Rislov, QB 2005 - Nashville (ARENA), 2006 - Central Valley (ARENA2) 2007-08 - San Jose (ARENA) Walt Roberts, HB (83 NFL games) 1964-66 - Cleveland, 1967 - New Orleans, 1969-70 – Washington Brian Roche, TE (23 NFL games) 1996-97 - San Diego, 1998 - Kansas City, 2001 – San Francisco (XFL) S.T. Saffold, WR (14 NFL games) 1968 - Cincinnati James Saxon, FB (111 NFL games) 1988-91 - Kansas City, 1992-94 - Miami, 1995 - Philadelphia Travis Seaton, B 2004 - Philadelphia (ARENA) 2007 - Stockton (ARENA2) 2008 - Oklahoma City (ARENA2) Edell Shepherd, WR (25 NFL games) 2002 - Chicago (practice squad), 2003 - Scotland (NFL Europe),



Mark Nichols, WR 1st round draft pick 15th selection in 1981 Detroit 1981-87



Jerry Reese, WR 10 professional seasons

San Jose (ARENA)	1995
San Antonio (CFL)	1995
San Jose (ARENA)	1996
Buffalo	1997
Scotland (NFL-Europe)	1998
San Jose (ARENA) 199	9-2004

Spartan Facts:

6 Pro Bowl selections

2 Most Valuable Player award winners

1 NFL Rookie of the Year

Spartans in the Pros



2003, 2005 - Tampa Bay, 2004 - Tampa Bay (injured reserve), 2006 - Houston 2007 - Detroit (practice squad) Ricky Siglar, OL (100 NFL games) 1990 - San Francisco, 1993-96, 98 - Kansas City, 1997-98 - New Orleans, 1998 - Carolina Gerald Small, CB (104 NFL games) 1978-83 - Miami, 1984 - Atlanta Omarr Smith. CB 2001-02, 04-08 - San Jose (ARENA), 2003 - Tampa Bay (ARENA), Tommie Smith, WR (2 NFL games) 1969 - Cincinnati Kendrick Starling, WR (8 NFL games) 2004 - Houston, 2005 - New Orleans (practice squad), 2006 - Rhein (NFL Europe), 2007 - Edmonton (CFL) Carl Sullivan, TE (3 NFL games) 1984-85 - Oakland (USFL), 1987 - Green Bay John Sutro, OL (5 NFL games) 1962 - San Francisco Bob Sykes, FB (3 NFL games) 1952 – Washington Drew Taylor, WR 1978-79 – British Columbia (CFL), 1980 - Hamilton (CFL), 1981 - Toronto (CFL), 1982 - Montreal (CFL) Eddie Taylor, CB 1991-92 – Winnipeg (CFL), 1993 - British Columbia (CFL) Jay Taylor, CB (79 NFL games) 1989-92 - Phoenix, 1993-95 - Kansas City Tony Teresa, QB (1 NFL game) 1956-57 - British Columbia (CFL), 1958 - San Francisco, 1960 - Oakland (AFL) Eddie Thomas, CB 1991-92 - Edmonton (CFL), 1994 - Toronto (CFL), 1995, 1997 - British Columbia (CFL), 1999 – Winnipeg (CFL) Jewerl Thomas, TB (56 NFL games) 1981-82 - Los Angeles Rams, 1983 - Kansas City,

Gerald Willhite, TB 1st round draft pick 21st selection in 1982 Denver 1982-88 All-AFC Selection 1986 Spartan Stadium Ring of Honor

1984 – San Diego Ken Thomas, DB (14 NFL games) 1983 – Kansas City Gary Thompson, S (24 NFL games) 1983-84 – Buffalo Tyson Thompson, TB (30 NFL games) 2005-07 - Dallas Bob Titchenal, OL (30 NFL games) 1940-42 - Washington, 1946 - San Francisco Mel Tom, DE (113 NFL games) 1967-73 - Philadelphia, 1973-75 - Chicago Iohn Travis, HB 1966 - San Diego Mitch Ucovich (10 NFL games) 1944 - Washington, 1945 - Chicago Cardinals 1949 – Baltimore (AAFC) W Alex Wallace, DB 2002 - British Columbia (CFL), 2005-06 - Bakersfield (ARENA2) 2007 – New Orleans, Tampa Bay (ARENA) Jimmy Walsh, FB (4 NFL games) 1980 - Seattle Dave Wasick, DT 1975 – Kansas City, 1976 – New York Jets Lyle West, S (51 NFL games) 1999-2000 - New York Giants, 2002-03 - Kansas City Deoncé Whitaker, TB 2002 – British Columbia (CFL), 2003 - Montreal (CFL) Gerald Willhite, TB (78 NFL games) 1982-88 - Denver Billy Wilson, E (100 NFL games) 1951-60 - San Francisco Louie Wright, CB (167 NFL games) 1975-86 - Denver Blair Zerr, FB 1992-93 - Calgary (CFL) Leroy Zimmerman, FB (84 NFL games) 1940-42 - Washington, 1942, 1943-46 - Philadelphia, 1943 - Pittsburgh, 1947 - Detroit,

1947 – Dettoit, 1948 – Boston

Active players in boldfaced type





Billy Wilson, WR 10 NFL seasons San Francisco 1951-60 Pro Bowl & All-Pro Selection 1954, 1955, 1956, 1957, 1958, 1959 Bay Area Sports Hall of Fame



Louie Wright, CB 1st round draft pick 17th selection in 1975 12 NFL seasons 1975-86 Denver Named to the 1970's NFL All-Decade Team **Pro Bowl Selections** 1977, 1978, 1979, 1983, 1985 All-NFL Selections 1978, 1979, 1983, 1984, 1985 All-AFC Selections 1977, 1978, 1979, 1981, 1984, 1985 **Denver Broncos Ring of Fame** Spartan Stadium Ring of Honor




Active Spartans in the Pros




Jeff Garcia, QB 14 professional seasons Calgary (CFL) 1994-98 1997 CFL West Division Most Outstanding Player 1999-2003 San Francisco Cleveland 2004 Detroit 2005 Philadelphia 2006 Татра Вау 2007

Pro Bowl Selections 2001, 2002, 2003, 2007 Spartan Stadium Ring of Honor



Joe Nedney, PK 12 professional seasons Miami 1995-97 Arizona 1997-99 Baltimore 1999 Oakland 1999 Denver 2000 Carolina 2000 Tennessee 2001-03 Tennessee injured reserve 2004 San Francisco 2005-07 Most points by a Spartan in an NFL career - 858



Rashied Davis, WR San Jose (ARENA) 2003-05 Chicago 2005-07 Played in Super Bowl XLI



Courtney Anderson, TE Buffalo Bills



John Broussard, WR Jacksonville Jaguars



James Jones, WR Green Bay Packers



Edell Shepherd, WR Denver Broncos




Tyson Thompson, TB Dallas Cowboys



Jamall Broussard, WR San Jose SaberCats ARENA



Tony Ficklin, DL New York Dragons ARENA



Trestin George, DB San Jose SaberCats ARENA



William Obeng, OL San Jose SaberCats ARENA



Charles Pauley, WR Georgia Force ARENA



Scott Rislov, QB San Jose Sabercats ARENA



Omarr Smith, DB San Jose SaberCats ARENA



Rufus Skillern, WR British Columbia Lions C.F.L.

Active Spartans in the Pros/Super Bowls






Clarence Cunningham, WR Stockton Lightning ARENA2



Domingo Holmes, WR Stockton Lightning ARENA2



Michael Hooper, WR Stockton Lightning ARENA2



Larnell Ransom, DL Central Valley Coyotes ARENA2



Travis Seaton, DB Oklahoma City Dawgz ARENA2



Dwight Lowery, CB New York Jets 4th round draft pick



Matt Castelo, LB Seattle Seahawks free agent



Waylon Prather, P New Orleans Saints free agent



Adam Tafralis, QB Indianapolis Colts free agent





S	uper Bowl Spartans
XII (1/15/78)	Louie Wright, Denver Broncos
XIV (1/20/80)	Carl Ekern, Los Angeles Rams
	Cody Jones, Los Angeles Rams
XV (1/25/81)	Dwayne O'Steen, Oakland Raiders
	Dick Vermeil,
	Philadelphia Eagles head coach
	Chuck Clausen,
	Philadelphia Eagles asst. coach
XVI (1/24/82)	Bill Walsh, San Francisco 49ers
	head coach
XVII (1/30/83)	Kim Bokamper, Miami Dolphins
	Gerald Small, Miami Dolphins
XIX (1/20/85)	Bill Walsh, San Francisco 49ers
	head coach
	Kim Bokamper, Miami Dolphins
XXI (1/25/87)	Gerald Willhite, Denver Broncos
	Louie Wright, Denver Broncos
XXII (1/31/88)	Gerald Willhite, Denver Broncos
	K.C. Clark, Denver Broncos
XXIII (1/22/89)	Bill Walsh, San Francisco 49ers
	head coach
	Sam Kennedy, San Francisco 49ers
XXIV (1/28/90)	Greg Cox, San Francisco 49ers
XXV (1/27/91)	Greg Cox, New York Giants
XXXII (1/25/98)	David Diaz-Infante, Denver Bronco
XXXIII (1/31/99)	David Diaz-Infante, Denver Bronco
	Steve DeBerg, Atlanta Falcons
XXXIV (1/30/00)	Dick Vermeil, St. Louis Rams
	head coach
	Al Saunders, St. Louis Rams
	assistant coach
NANAT (4 100 101)	James Hodgins, St. Louis Rams
XXXV (1/28/01)	Lyle West, New York Giants

huck Clausen, Philadelphia Eagles asst. coach ill Walsh, San Francisco 49ers head coach im Bokamper, Miami Dolphins erald Small, Miami Dolphins ill Walsh, San Francisco 49ers head coach im Bokamper, Miami Dolphins erald Willhite, Denver Broncos ouie Wright, Denver Broncos erald Willhite, Denver Broncos .C. Clark, Denver Broncos ill Walsh, San Francisco 49ers head coach am Kennedy, San Francisco 49ers reg Cox, San Francisco 49ers reg Cox, New York Giants avid Diaz-Infante, Denver Broncos avid Diaz-Infante, Denver Broncos eve DeBerg, Atlanta Falcons ick Vermeil, St. Louis Rams head coach l Saunders. St. Louis Rams assistant coach mes Hodgins, St. Louis Rams le West, New York Giants XXXVI (1/27/02) James Hodgins, St. Louis Rams XXXIX (2/6/05)Josh Parry, Philadelphia Eagles XLI (2/4/07) Gill Byrd, Chicago Bears assistant coach Rashied Davis, Chicago Bears Super Bowl winners in bold-faced type

Spartan Fact:

San Jose State, Arkansas and Dayton are the only schools with two alums who coached Super Bowlwinning teams.

Bill Walsh and Dick Vermeil have combined for four Super Bowl victories. Arkansas' Jimmy Johnson and Barry Switzer have combined for three. Dayton's Chuck Noll and Jon Gruden have five Super Bowl wins between them.

The late Bill Walsh (left) coached the San Francisco 49ers to three Super Bowl victories. Dick Vermeil (right) coached the 1999 St. Louis Rams to victory in Super Bowl XXXIV.



Draft Selections

San Jose State football players in the National Football League draft (1940-2008), American Football League draft (1960-66)

Player Dwight Lowery, CB James Jones, WR John Broussard, WR Courtney Anderson, TE Tim Provost, OT Sean Brewer, TE

David Loverne, OT Lyle West, S Brian Roche, TE Sheldon Canley, TB Johnny Johnson, TB Tony Jeffery, WR

Jay Taylor, CB James Saxon, TB Mike Perez, QB Tony Smith, WR Eric Richardson, WR Bobby Johnson, TB Gill Byrd, CB Ken Thomas, S Brian Hawkins, S Mervyn Fernandez, WR Tim Kearse, WR Gerald Willhite, TB Stacey Bailey, WR Mark Nichols, WR Jewerl Thomas, RB Ed Luther, QB

Frank Manumaleuga, LB Gerald Small, CB Randy Gill, LB Wilson Faumuina, DT Rick Kane, TB Jim LeJay, WR Steve DeBerg, QB John Blain, T Kim Bokamper, DE Carl Ekern, LB Darryl Jenkins, RB Louie Wright, CB Dave Wasick, DT Ike McBee, WR Emmanuel Armstrong, LB Charles DeJurnett, DL Cody Jones, DT Dave Chaney, LB Eric Dahl, WR John Carlos, WR

Walt Shockley, FB Steve Alexakos, OG Mike Spitzer, DE Team New York Jets Green Bay Packers Jacksonville Jaguars Oakland Raiders Miami Dolphins Cincinnati Bengals

New York Jets New York Giants San Diego Chargers San Francisco 49ers Phoenix Cardinals Kansas City Chiefs

Phoenix Cardinals Kansas City Chiefs New York Giants New York Jets **Buffalo Bills** Kansas City Chiefs San Diego Chargers Kansas City Chiefs Denver Broncos **Oakland Raiders** San Diego Chargers **Denver Broncos** Atlanta Falcons **Detroit Lions** Los Angeles Rams San Diego Chargers

Kansas City Chiefs Miami Dolphins St. Louis Cardinals Atlanta Falcons **Detroit Lions** St. Louis Cardinals **Dallas** Cowboys New Orleans Saints Miami Dolphins Los Angeles Rams San Francisco 49ers Denver Broncos Kansas City Chiefs San Diego Chargers Green Bay Packers San Diego Chargers Los Angeles Rams Kansas City Chiefs New England Patriots Philadelphia Eagles

St. Louis Cardinals New England Patriots Detroit Lions Yr./Rnd. (Selection) 2008/4th round (113) 2007/3rd round (78) 2007/7th round (229) 2004/7th round (245) 2003/6th round (206) 2001/3rd round (66)

1999/3rd round (90) 1999/6th round (189) 1996/3rd round (81) 1991/7th round (193) 1990/7th round (169) 1990/12th round (318)

1989/6th round (150) 1988/6th round (139) 1988/7th round (175) 1985/5th round (134) 1984/2nd round (41) 1984/11th round (285) 1983/1st round (22) 1983/6th round (173) 1983/9th round (228) 1983/10th round (277) 1983/11th round (303) 1982/1st round (21) 1982/3rd round (63) 1981/1st round (16) 1980/3rd round (58) 1980/4th round (101)

1979/4th round (85) 1978/4th round (93) 1978/10th round (265) 1977/1st round (20) 1977/3rd round (69) 1977/10th round (270) 1977/10th round (275) 1977/11th round (285) 1976/1st round (19) 1976/5th round (128) 1976/17th round (473) 1975/1st round (17) 1975/6th round (139) 1975/11th round (284) 1974/13th round (324) 1974/17th round (418) 1973/5th round (129) 1972/14th round (360) 1972/16th round (400) 1970/15th round (371)

1969/5th round (108) 1969/9th round (209) 1968/6th round (148)

WAC Fact:

NFL first-round draft choices by schools:

San Jose State – 6 Utah State – 4 Louisiana Tech – 4 Fresno State – 4 Boise State – 1 Nevada – 1 Hawai'i – 1 Idaho – 1 New Mexico State – 0

Spartan Fact:

The San Francisco 49ers have drafted the most San Jose State players – 11.

Spartan Fact:

Round selections in NFL drafts

- 1st round 6
- 2nd round 1
- 3rd round 9
- 4th round 7
- 5th round 7
- 6th round 10
- 7th round 6 8th round – 1
- 9th round 4
- 10th round 6

Danny Holman, QB Roy Hall, OT Walt Blackledge, WR Tommie Smith, WR Eric Watts, CB Martin Baccaglio, T Fred Heron, DE Mel Tom, DE

S.T. Saffold, WR

Charlie Harraway, FB John Travis, FB Dave Johnson, HB Bob Bonds, HB

Brent Berry, OT

Jim Cadile, OL

Mack Burton, WR

John Sutro, OL

Oscar Donahue, WR

Leon Donohue, G

Clair Appledoom, E Mike Jones, QB

Ray Norton, HB

Ken McNeece, OL

Dan Colchico, E Art Powell, E Hal Boutte, E Bill Atkins, T Bob Reinhart, QB Jack Adams, T Clarence Wessman, E Jim Hughes, G Joe Ulm, FB Tom Louderback, G Matt Vujevich, B Charlie Allen, T George Porter, T Stan Wacholz, E Keith Carpenter, T Harley Dow, T Harry Russell, B Billy Wilson, E Junior Morgan, E

Bob Pifferini, C Frank Minini, FB Bob Ward, B Deward Tornell, T Morris Buckingham, C Leroy Zimmerman, B

Atlanta Falcons 1968/16th round (410) **Baltimore Colts** 1968/16th round (432) Los Angeles Rams **Detroit Lions** San Diego Chargers Green Bay Packers Philadelphia Eagles Oakland Raiders (AFL) San Francisco 49ers San Diego Chargers (AFL) 1966/9th round future **Cleveland Browns** San Diego Chargers (AFL) 1966/18th round (162) **Baltimore** Colts St. Louis Cardinals Kansas City Chiefs (AFL) 1965/13th round Los Angeles Rams Oakland Raiders (AFL) Chicago Bears Oakland Raiders (AFL) Chicago Bears San Diego Chargers (AFL) 1962/4th round (32) Green Bay Packers Oakland Raiders (AFL) Green Bay Packers Oakland Raiders (AFL) San Francisco 49ers Oakland Raiders (AFL) Oakland Raiders (AFL) Pittsburgh Steelers Oakland Raiders (AFL) San Francisco 49ers Denver Broncos (AFL) Denver Broncos (AFL)

Pittsburgh Steelers

San Francisco 49ers Philadelphia Eagles **Detroit Lions** Los Angeles Rams **Cleveland Browns** Philadelphia Eagles San Francisco 49ers **Cleveland Browns** Philadelphia Eagles Washington Redskins New York Giants Los Angeles Rams Philadelphia Eagles San Francisco 49ers San Francisco 49ers San Francisco 49ers Pittsburgh Steelers San Francisco 49ers Los Angeles Rams

Detroit Lions Chicago Bears Washington Redskins Washington Redskins Washington Redskins Washington Redskins 1967/9th round (226) 1967/12th round (297) 1967/15th round (355) 1966/3rd round (45) 1966/6th round (89) 1966/9th round (RS) 1966/15th round (222) 1966/18th round (273) 1965/4th round (56) 1965/5th round (68) 1965/13th round (177) 1965/10th round (RS) 1962/4th round (49) 1962/22nd round (169) 1962/5th round (57) 1962/6th round (79) 1962/20th round (153) 1962/6th round (84) 1962/12th round (94) 1961/9th round (118) 1962/29th round (225) 1961/27th round 1961/20th round (271) 1960/21st round 1960/4th round (46) 1960/1st selections 1960/1st selections

1968/8th round (201)

1959/7th round (78) 1959/11th round (123) 1958/12th round (145) 1958/25th round (296) 1957/10th round (114) 1956/21st round (246) 1956/22nd round (256) 1956/24th round (289) 1956/30th round (246) 1955/10th round (111) 1955/24th round (284) 1954/5th round (57) 1953/12th round (142) 1953/18th round (212) 1951/26th round (306) 1950/11th round (141) 1950/15th round (190) 1950/22nd round (283) 1950/28th round (363)

1949/15th round (142) 1947/3rd round (23) 1946/18th round (189) 1941/14th round (130) 1941/15th round (140) 1940/7th round (58)

Spartan Fact:

Draft Selections

Player selection in a NFL draft

Top 50 – 12 51 - 100 - 19101 - 150 - 20151 - 200 - 10

Spartan Fact:

Three times, 1983, 1977 and 1966, five San Jose State players were selected in a NFL draft.

Spartan Fact:

Player selection by position in a NFL draft

End, Wide Receiver – 25 **Running Backs – 20 Offensive Line – 20 Defensive Backs – 9 Defensive Line – 8** Ouarterbacks – 6 Linebackers – 5 Tight Ends – 3





Spartans Coaching in the Pros

Tom Bass 1964-67 – San Diego (AFL), 1968-70 – Cincinnati, 1976-81 – Tampa Bay, 1982-85 – San Diego

Ken Blue 1970 – St. Louis

Bob Bronzan 1958 – Philadelphia

Gill Byrd 2003-05 – St. Louis 2006-08 – Chicago

Jim Cadile 1984 – Denver (USFL)

K.C. Clark 1991-92 – Frankfurt (WLAF)

Chuck Clausen 1976-85 – Philadelphia, 1986-89 – Atlanta

Dan Colchico 1967 – San Francisco

Max Coley 1977 – San Diego, 1978 – Los Angeles

Steve DeBerg 1995-96 – New York Giants, 2004 – Tampa Bay (ARENA)

Claude Gilbert 1991-92 – Frankfurt (WLAF)

Fred Guidici 1995 – Oakland

Terrell Jones 2000-04 – San Francisco, 2005 – Tampa Bay Tim Kearse



James Saxon is in his ninth season as a NFL assistant.

2001-06 – Saskatchewan (CFL) 2007 – Montreal (CFL)

Lou Patrone 2008 – San Jose (ARENA)

Al Saunders 1982-88 – San Diego, 1989-98 – Kansas City, 1999-2000 – St. Louis, 2001-05 – Kansas City, 2006-07 – Washington 2008 – St. Louis

James Saxon 2000 – Buffalo, 2001-07 – Kansas City 2008 – Miami

Scott Swartz 2004 – San Francisco

Dick Vermeil 1969, 71-73 – Los Angeles, 1976-82 – Philadelphia, 1997-99 – St. Louis, 2001-05 – Kansas City

Dick Voris

1954 – Los Angeles, 1961-62 – Green Bay, 1963-67 – San Francisco, 1968-71 – St. Louis, 1972 – Detroit, 1973 – Baltimore

Bill Walsh

1966 – Oakland (AFL), 1968-75 – Cincinnati, 1976 – San Diego, 1979-88 – San Francisco

Jimmy Walsh 1997 – Arizona (ARENA), 1998 – San Jose (ARENA) Billy Wilson 1961-62, 64-67, 80 – San Francisco



Lou Patrone is in his first season as an ARENA assistant.




Gill Byrd is in his sixth season as a NFL assistant.



Dick Vermeil was a NFL head coach for 16 seasons.



The late Bill Walsh retired with the top winning percentage in NFL history.



Al Saunders has been in the NFL for 27 seasons. He was the San Diego Chargers' head coach from 1986 through 1988.



SJSU Sports Hall of Fame



-A-	
Allen, Johnny – E	1939-41
Amaral, Bob – E	1950-52
Aplanalp, Lynn – QB	1951-52
Argilla, Luke – HB	1935-36
-B-	1700 00
Bailey, Stacey – WR	1978-81
Beck, Harry – FB	1949-50
Birlem, Keith – QB	1936-38
Bokamper, Kim – DE	1974-75
Bronzan, Bob – T	1937-39
Burton, Mack – HB	1959-61
Byrd, Gill – CB	1979-82
Бута, Gin – СБ – С –	1979-02
Cadile, Jim – E	1959-61
Carmody, Doan – G	1936-39
Cementina, Al – CB	1930-39
Chagonjian, Archie – HB	1940-50
Chaney, Dave – LB Clarkson, Steve – QB	1969-71
	1979-82
Cocroft, Sherman – S	1982-83
Colchico, Dan – E	1957-58
Collins, Bart – G	1931-34
Cook, Ken – G	1938-40
-D-	1075 76
DeBerg, Steve – QB DeGroot, Dudley –	1975-76
DeGroot, Dualey –	1022 20
Head Coach	1932-39
DeJurnett, Charles – DT	1972-73
Diaz-Infante, David – OG	1982-86
Donahue, Oscar – WR	1959-61
Donohue, Leon – T	1960-61
Dow, Harley – G	1936-38
Dubose, Glenn – G	1935-36
-E-	
Ekern, Carl – LB	1972-75
Elway, Jack – Head Coach	
	1979-83
Estes, Fred – HB	1898
-F-	1016 10
Faulk, Jack – T	1946-49
Faumuina, Wilson – DT	1973-76
-G-	
Gallegos, Chon – QB	1959-61
Gilbert, Claude – Coach	1981-89

-H-	
Hardy, Charles – E	1953-54
Harraway, Charlie – FB	1963-65
Hawley, Hal	1925-27
Heston, Willie – HB	1900
Hiram, Roy – HB	1953-54
Holman, Danny – QB	1966-67
Hooper, Max – OT	1978-81
Hubbard, Bill – HB	1925-27
Head Coach	1946-49
Hubbard, Bud – E	1932-34
Hughes, Chuck – QB	1947-48
-J-	
Jackson, Cass – HB	1961-63
Johnson, Johnny – FB	1960-62
Jones, Cody – DT	1971-72
-К-	
Kane, Rick – TB	1975-76
Kearse, Tim – WR	1980-82
Kimball, Craig – QB	1972-74
Kimura, Lincoln – Trainer	1950-62
-L-	
Laws, Aubrey – FB	1925-28
Lewis, Bill – FB	1934-37
Liggins, Guy – WR	1986-87
Linn, Woody – QB/K Louderback, Tom – LB	1948-49
Louderback, Tom – LB	1953-54
Luther, Ed – QB	1976-79
- M -	
Manoogian, Morris – HB	1937-39
Manumaleuga, Frank – LB	1977-78
Marcucci, Lelio – T	1942
Matthews, Larry – HB	1951-53
McPherson, Walt – FB	1936-38
Mendonsa, Gibby – HB	1949-51
Menges, Gene – QB	1948-50
Minter, Aubrey – HB	1939-41
Morgan, Junior – E	1947-49
-N-	
Nedney, Joe – K	1991-94
Nichols, Mark – WR	1979-80
Nygren, Bud – E	1940
-0-	
Overhouse, Ray – E	1946-47
-P-	
Peregoy, Carlton – FB	1937-39

	100/ 07
Perez, Mike – QB	1986-87
Pifferini, Bob – C	1946-47
Powell, Art – E	1956
-R-	
Regli, Jess	1924-27
Rishwain, Joe – QB	1938-40
Roberts, Walt – HB	1961-63
Robinson, Bert – K	1941, 43, 46
Rocchi, Gene – HB	1936-38
Russell, Harry – HB	1947-49
- S -	
Sarkisian, Jack – QB	1938-40
Saunders, Al – CB	1966-68
Shehtanian, Dee – HB	1932-34
Simoni, Dario – T	1932-34
Small, Gerald – CB	1974-77
Steele, Willie – HB	1974-77
Stults, Dick – FB	1951-52
-T-	1054 55
Teresa, Tony – QB	1954-55
Terry, George – E	1939-41, 46
Thomas, Lloyd – E	1936-38
Titchenal, Bob – C	1937-39
-U-	
Ulm, Joe – FB	1953, 55
-V-	
Vermeil, Dick – QB	1956-57
Voris, Dick – C	1947-48
-W-	
Wacholz, Stan – E	1950-52
Walsh, Bill – E	1953-54
Wasick, Dave – DT	1972-74
Wiedenhofer, Hans – G	1941-42, 46
Willhite, Gerald – TB	1980-81
Wilson, Billy – E	1948-50
Womack, Wayne – DT	1972
Wool, Jack – FB	1929-32
Wright, Louie – CB	1973-74
-Z-	177071
Zetterquist, Herm – HB	1937-39
Zimmerman, Leroy – FI	
Zimmerman, Derby	1,00.07
-Legends	,
	ermeil, Dick
McPherson, Walt	Walsh, Bill

Joe Nedney - 2008 San Jose State University Sports Hall of Fame inductee



Joe Nedney, whose San Jose State University football kick scoring records continue to stand the test of time, is a 2008 inductee into the University's Sports Hall of Fame. Joining the Spartans in 1991, the leftfooted kicker was the national leader in field goals midway through his first season and went on to receive freshman All-American recognition.

He made a name for himself in the NCAA Record Book and established himself as a clutch performer with game-winning field goals in the 1992 triumphs at Wyoming and at Utah State. His 60-yard game winner at Wyoming still has not hit the ground after 16 years. Nedney added the punting duties as a senior in 1994. He finished his San Jose State career with 236 points – all on extrapoint and field goal conversions.

His pro career spans nine NFL teams dating back to 1995 when Green Bay signed him as a free agent. Nedney enters 2008 as a San Francisco 49er. Only two Spartans have played in more games than his 136 regular-season NFL contests. His 858 points scored are the most by a San Jose State player in the NFL.



Spartan Stadium Ring of Honor



Louie Wright (left) was the first Spartan chosen in the first round of a NFL draft.



Star quarterback Jeff Garcia (left) joined the Ring of Honor in 2001.



Bill Walsh (right) won post-season games at the college level and in the NFL.



Steve DeBerg (right) was a NFL quarterback for 17 seasons.




Gerald Willhite (right) was one of the nation's best all-purpose tailbacks in the 1980s.



Dick Vermeil coached the Philadelphia Eagles and the St. Louis Rams to the Super Bowl.



Bob Bronzan is the only known coach to have coached two Super Bowl-winning coaches – Bill Walsh and Dick Vermeil.



Jack Elway was the first coach to lead the Spartans to wins over Stanford and California in the same season.



John Ralston is a member of the College Football Hall of Fame.



Claude Gilbert (left) is the only football player to earn a varsity letter, and serve San Jose State as team captain, assistant coach and head coach.

Honorees

Bob Bronzan (1937-39 player, 1946-49 asst. coach, 1950-56 head coach, 1961-71 athletics director)

Steve DeBerg, QB (1975-76)

Coach Jack Elway (1979-83)

Jeff Garcia, QB (1991-93)

Claude Gilbert (1957-58 player, 1958 team captain, 1981-83 asst. coach, 1984-89 head coach)

Coach John Ralston (1993-96)

Dick Vermeil, QB (1956-57)

Bill Walsh, E (1952-53)

Pop Warner 1939-40 advisory coach

Gerald Willhite, TB (1980-81)

Louie Wright, CB (1974-75)

All-Coast Selections/Letterwinners



(Recognizes the top senior football player on the West Coast; awarded by the Palo Club) 1961 - Chon Gallegos, QB 1987 – Mike Perez, QB

"OFFENSIVE PLAYER OF THE YEAR"

(Named by United Press International) 1986 - Mike Perez, QB

ALL-COAST FIRST TEAM

1939 Leroy Zimmerman, B 1949 Harry Russell, HB Gene Menges, QB Johnny Johnson, Sr., FB 1960 Oscar Donahue, E 1961 1962 Johnny Johnson, Sr., FB 1970 Dave Chaney, LB 1971 Dave Chaney, LB 1977 Gerald Small, CB 1981 Gerald Willhite, TB Gill Byrd, CB 1982 Terry McDonald, LB 1984 1986 K.C. Clark, CB David Diaz-Infante, OG Guy Liggins, WR Mike Perez, QB 1987 Guy Liggins, WR Yepi Pauu, LB 1988 Kevin Evans, WR Johnny Johnson, TB

ALL-COAST SECOND TEAM

- 1952 Lynn Aplanalp, QB
- Chon Gallegos, QB 1961
- 1963 Larry Hansen, T
- 1977 Frank Manumaleuga, LB
- 1980 Gerald Willhite, TB
- 1981 Gill Byrd, CB
- 1983 Eric Richardson, WR
- 1986 John Aimonetti, OT Kenny Jackson, TB Yepi Pauu, LB Wayne Woodard, DT
- 1987 Kenny Jackson, TB Mike Perez, QB James Saxon, FB


ALL-COAST THIRD TEAM 1955 Mel Powell, E

ALL-COAST
HONORABLE MENTION


F

110	JNORADLE MIEINI
1939	John Allen, E
	Bob Bronzan, T
	Ken Cook, G
	Aubrey Minter, B
	Bob Titchenal, C
	Deward Tornell, T
1949	Harley Dow, T
	Billy Wilson, E
1960	Jim Cadile, T
1971	Bill Brown, LB
1973	Dave Wasick, DE
1974	Carl Ekern, LB
1976	Gerald Small, CB
1978	Steve Hines, CB
	Ed Luther, QB
1979	Ed Luther, QB
1982	Steve Clarkson, QB
	Tim Kearse, WR

(Note: All-coast players selected by Associated Press and United Press International.)



Chon Gallegos, QB 1961 Pop Warner Award winner



Mike Perez, QB 1987 Pop Warner Award winner

- AAA -

Abernethy, John - C (1967, 68, 70) Abernethy, Raymond - (1935) Abrew, Alli - QB (1993, 94) Accinelli, Jim - C (1983, 84) Acres, Stan - (1922, 23, 27) Ackemann, Walter - H (1955, 66) Acuna, Ron-Jon - LB (1998, 99) Adams, Charlie - FB (1992, 93, 95) Adams, Jack - T (1951, 54, 55) Adams, Willie - DB (2000, 01) Agu, K.J. - S (1997, 98) Aimonetti, John - OT (1982, 83, 84, 86) Ainuu, Tuli - LB (1982, 83) Alaimo, Dave - L (1966) Alario, Ed - H, F (1955) Albright, Dave - LB (1982, 83) Alcantara, Bill - LB (1987, 88) Alexakos, Steve - OG (1967, 68) Alexander, Chris - LB (1986, 87) Alexander, Chuck - E (1955, 56) Alexander, Larry - DL (1980, 81) Alexander, Leroy - RB (1978) Allen, Art - (1947, 48, 49) Allen, Brian - TE (1977) Allen, Dee - (1941) Allen, Doug - QB (1984, 85) Allen, Ethan - TE/LB (2001) Allen, Johnny - B (1939, 40) Allen, Marvin - DL (1987) Alley, Tim - TE (1970, 71) Alpers, Rick - C (1969, 70, 71) Amaral, Bob - E, F (1950, 51, 52) Amiwero, Ben - S (1999) Amori, Joe - (1928) Anastasia, John - H, G (1951, 52) Anderson, Courtney - TE (2002, 03) Anderson, Danny - CB (1966, 67, 68) Anderson, Don - T, G (1962, 63) Anderson, Lawrence - (1929) Andrews, Jerell - F (1967) Andrews, Ted - (1940) Angelidakis, Pete - OG (1977, 78) Anooshian, Barney - (1946) Apisaloma, Hans - G (1960) Aplanalp, Lynn - QB (1951, 52) Appledoorn, Clarion - E (1958, 59, 60) Archer, Dave - OT (1967) Arends, Bob - E (1953, 54) Argilla, Luke - (1935, 36) Arjo, Raymond - (1932, 33, 34) Armstrong, Emanual - LB (1972, 73, 74) Arnold, C.J. - DB (2001, 02) Arnold, Steve - G (1964, 65) Arrington, Justin - G (2002, 03) Arroyo, Marcus - QB (1998, 2000, 01, 02) Atkins, Bill - T, G (1957, 58) Atteberry, Les - C (1958, 59,60) Avres, Stan - (1927) Azevedo, Alfred - (1933, 34, 35) - BBB -Baccaglio, Martin - T (1965, 66) Bacci, Art - OG (1980) Bach, Bob - H (1959) Badgley, Gene - E (1960)

Bailey, Stacey - WR (1978, 79, 80, 81)



Bailey, Kenneth - (1940, 41)



Bailey, Waking - WR (1997, 98, 99, 2000) Baird, Bill - G (1963) Baker, Jeff - (1966) Baker, Mark - OG (1983, 84) Baldwin, Don - (1934, 35) Ball, Andrew - G, C (2000) Ball, Darwin - F (1965) Bandov, Boris - PK (1972) Banks, Rodney - TE (1987) Baracchi, Charles - (1932, 33, 34) Barbosa, Maceo - TB (1990, 91) Barnard, Brian - LB (1967, 69) Barnard, Mike - OT (1984, 85, 86, 87) Barnes, Larry - TE (1969, 70, 71) Barr, Dave - (1933, 34) Barrass, Lloyd - (1927) Barrera, George - G (1956) Barrett, Willard - CB (1981) Barrington, Joe - F, H (1955, 56) Bass, Bob - T, G (1960, 61, 62) Bass, Tom - G (1955) Bates, Doug - T (1960) Batinich, Bruce - CB (1973, 74)



Tom Bass was the defensive coordinator for three different NFL teams.


Battle, Patrick - LB, TB (1999, 2000, 01) Baughman, Bob - H (1962) Bayati, Ahmad - PK (1968) Beadell, George - C (1976, 77) Beams, Mike - DT (2001, 02) Bearden, Jerome - CB (1979, 80) Beasley, Bill - H (1954, 55) Beasley, Stan - H (1954, 55) Beatty, Jim - (1926) Beauchman, Jalal - WR (2006, 07) Beazell, Dick - C (1961) Beck, Harry - F (1949, 50) Becker, Henry - (1933, 34) Beecroft, Al - (1926) Begnal, Ken - OG (1989) Belikoff, George - C (1970, 71) Belnap, Ray - (1940) Beloud, Paul - H (1956) Belz, Joe - G (1898, 99, 1900) Bender, Mike - C (1989, 90) Benjamin, Bill - LB (1977, 78, 79, 80) Benner, George - (1923) Bennett, Fred - (1932, 33, 34)

Benton, Webster - (1926) Berault, Jim - E (1951) Berg, Mike - PK (1979, 80, 81, 82) Bergen, John - T (1951, 57) Berglund, Randy - OG (1974, 75) Berry, Bob - (1937, 38) Berry, Brent - T (1963, 65) Berry, Ken - QB (1963, 64, 65) Berry, Robley - (1926) Berry, Robert - (1937, 38) Biddle, David - (1933) Bienick, John - RB (1984) Biglen, Jack - T (1952, 53) Bill, Ed - T (1953) Bilotti, Richard - T (1968) Bird, Ed - DT (1984, 86) Birlem, Keith - QB (1936, 37, 38) Bishop, Gilbert - (1934, 35) Bitner, Bob - C (1978, 79, 80) Black, Bobby - H,F (1966, 68) Blackburn, Pat - LB (1976) Blackledge, Walt - OE (1966, 67) Blackmon, Bobby - WR (1990, 91) Blackshear, Ed - CB (1987) Blackwell, Charles - (1942, 46, 47) Blain, John - OT (1973, 74, 75, 76) Blake, John - OT (1974, 75, 76, 77) Blakes, David - WR (1990, 91) Blanco, Fred - F, H (1957, 58) Bleisch, Bob - NG (1989, 90) Blount, Marshall - DE (1999, 2000) Blue, Ken - (1946, 47) Blumenfeld, Jeff - G (1964, 65) Bockus, Doug - QB (1963, 64) Bodkin, Steve - C (1981, 82) Bohan, George - OG (1981, 82) Bokamper, Kim - LB (1974, 75) Bondelie, Dick - G (1949, 50, 51) Bondietti, Vico - (1947, 48, 49) Bonds, Bob - H, F, E (1961, 63, 64) Bonds, Mike - LB (1976) Bonnett, Wally - C (1993) Bonetto, Jerry - F (1963, 64, 65) Bonillas, Dave - QB (1960, 61, 62) Bonner, R.B. - CB (1994, 96) Booker, John - OL (2004, 05, 06, 07) Booth, Rick - LB (1974, 75) Boschetti, Hugo - (1935) Boucke, Robert - (1937) Boutte, Hal - E (1956) Bowen, David - PK (1990) Bowen, David - DB (2004, 05, 06) Bowers, Damon - WR (1996) Bowers, Ennis - NG (1977) Bowles, Raymond - OLB (1991, 92) Bowles, Trevor - OT (1980, 82, 83) Bowman, Bill - (1959) Bowman, Kevin - WR (1983, 84) Boyd, John - C, L (1965, 66) Boyer, Herb - G (1956, 57) Boyer, Kevin - CB (1999, 2000) Bradarich, Bob - OG (1971, 72) Bradford, Charley - H (1958) Bradford, Steve - RB (1979, 80) Brandi, Ed - S (1967, 68) Braziel, Ben - LB (1978) Brennan, Steve - OE (1967)

Brewer, Sean - TE (1998, 99, 2000) Brice, Lawrence - RB (1970, 71) Bronzan, Bob - T (1937, 38, 39) Brooks, Walter Jr. - WR (1990, 91) Broussard, Jamall - WR (2002, 03) Broussard, John - WR (2003, 04, 05, 06) Brown, Alvin - H (1953, 54) Brown, Bill - LB (1970, 71, 72) Brown, David - TE (1976) Brown, Joe - (1925, 27) Brown, Eddie - DT (2003, 04) Brown, John - (1941) Brown, LaVerne - (1927) Brown, LaVerne - LB (1977, 78) Brown, Norman - LB (1987, 88) Brown, Tony - PK (1984, 85) Browne, Tom - DB (1967) Brubaker, Jack - F, DE (1966, 67) Bruce, Steve - RB (1974, 75, 76) Bruggeman, Greg - DT (1990, 91) Bruning, Leo - (1935) Buck, John - G (1965) Buck, Wayne - H (1950) Buckingham, Don - E (1964) Buckingham, Morris - (1938, 39, 40) Buehler, Merle - (1932) Buffa, Hal - (1937, 38, 39) Buford, Sam - WR (1966) Bullian, Clive - H (1955) Bullock, James - F (1965) Burchfield, Beryl - (1922) Burk, Kenneth - F (1965) Burke, Ken - LB (1977) Burnett, Bryce - TE (1990) Burnham, Charles - LB (1989, 90) Burns, Dexter - CB (1993) Burns, Everett - S (1986, 87) Burnside, James - DL (1987) Burrough, Marcel - OG (2005, 06) Burton, Mack - H (1959, 60, 61) Bush, Pat - S (1994, 95) Busick, Bob - LB (1972) Buss, Paul - (1929, 30, 31) Butler, Dewayne - CB (1980) Butler, Howard - DT (1992, 93, 94, 95) Butler, Merle - E (1958) Byrd, Gill - CB (1979, 80, 81, 82) - CCC -Cadena, Al - G (1951) Cadile, Jim - E, T (1959, 60, 61) Cadile, Jim - E, G (1962, 63, 64) Cadreau, Shawn - S (1985, 86) Cage, Todd - WR (1985, 86) Cain, Jason - TE (2005, 06) Calcagno, Doug - S, LB (1990, 91) Callier, James T. - FB (2004, 05, 06, 07) Callier, James, Jr. - RB (2006) Calloway, Curt - (1973) Camilleri, Russ - E, G (1955, 57) Campbell, Robert - (1946) Campos, George - C, TE (2000, 01) Cancimilla, Kyle - TE (2004) Candler, Reggie - OL, TE (2002) Canley, Sheldon - TB (1989, 90) Cannell, George - (1934, 35) Canon, Rommel - WR (1996) Cantu, Matt - C, T (2003, 04, 05, 06)

Cardin, Randy - DE, K (1967) Cardinalli, Sal - T (1951, 52, 53) Carlhart, Jack - C (1951, 52) Carlson, Clint - QB (2000, 01) Carlson, Jon - OB (1983, 85) Carmen, Ken - T (1966) Carmichael, A. - (1925, 26) Carmichael, Jake - (1922, 23) Carmichael, Keith - (1930, 31) Carmichael, Pierce - (1922, 23) Carmody, Doan - G (1938, 39) Carpenter, Arthur - (1937, 38) Carpenter, Chad - DT (1991, 92) Carpenter, Keith - C (1949, 50, 51) Carpenter, Lester - (1934, 35, 36) Carr, Frank - (1898, 99, 1900) Carr, Jeff - PK (2003, 04) Carr, Michael - P (2000, 01, 02) Carsten, Chester - (1941) Carter, Albert - (1898, 99, 1900) Carter, Andre - RB (1982) Carter, Austin - CB (2007) Carter, Bill - G (1964) Carter, Jim - OG (1985, 86, 87) Carter, Rand - QB (1962, 63) Carter, Stuart - (1941, 42) Cartwright, Vern - (1942) Carylon, R. - (1925, 26) Casaborne, Rich - F (1964) Case, Bob - (1942) Casey, Bill - QB (1966) Cash, Bill - G (1953) Castellano, Ishmel - T (1955) Castelo, Matt - LB (2004, 05, 06, 07) Castillo, Ronnie - OG, C (2006, 07) Castro, Richie - OG (1997, 98) Catanese, Paul - QB (1978) Cavaretta, Robert - NG (1984, 85) Cementina, Al - H (1948, 49, 50) Centilli, Greg - QB (1988, 90) Chagonjian, Archie - H (1949, 50, 51) Chaid, Dave - E (1960, 61) Chamness, Hank - C (1959, 60, 61) Chaney, Dave - LB (1969, 70, 71) Chapman, Al - H, F (1956, 57) Chapman, Mark - RB (1977, 78) Chapple, Jason - P (1996, 1997) Charles, Mike - RB (1979) Charlton, Gary - WR (1990, 91) Chasuk, Al - (1946) Chattleton, Desmond - WR (1983, 84) Chattman, Dimitrous - S (2006, 07) Cheadle, Dan - LB (1985) Cheim, Robert - (1946, 47, 49) Childs, Derrick - OLB (1992) Christensen, Kevin - RB (1987, 88) Christensen, Michael - G (1965) Christensen, Ron - DL (1971) Cimoli, Mike - (1984) Claiborne, Robert - WR (1974, 75, 76, 77) Clanton, Dick - G (1961) Clark, Danny - DL (1984, 85) Clark, K.C. - CB (1983, 84, 85, 86) Clarke, Bruce - (1947) Clarke, Chris - LB (1990, 91) Clarkson, Steve - QB (1979, 80, 81, 82)





Danny Clark was "Nitro" on the TV show, "American Gladiators."

Claxton, Steven - CB (2007) Clay, Richard - (1929. 30, 31) Clement, Buell - (1939) Clement, Darrel - F (1954, 55) Clifton, Phil - G (1959, 61) Climons, Edwin - CB (1985, 86) Clinton, Charles - CB (1982, 83, 84) Coan, Andy - WR (1989) Coats, David - OLB, DE (1997, 98, 2000, 01) Cobarruvias, Bobby - FB (1984, 85) Cobbs, George - F (1956) Cobey, Tom - OG (1973, 74, 75) Cocroft, Sherman - S (1982, 83) Coffey, John - CB (1987) Colar, Heshimu - S (1988, 89, 90, 91) Colchico, Dan - E (1957, 58, 59) Cole, Justin - DE, LB (2006, 07) Coleman, Chester - WR (2003, 04, 06) Colletto, Jerry - H (1962, 63) Collins, Bart - G (1931, 32, 33) Collins, Dante - RB (2006, 07) Collins, John - OG (1987, 88) Collins, Kelvin - S (1984) Collins, Larry - CB (2004) Collins, Owen - (1937, 38) Collins, Ron - OT (1974, 75) Colombero, John - F (1957, 58) Comesana, Luis - PK (1983, 84) Compton, Maurice - F (1964) Compton, Stu - E (1950) Condos, Connie - C (1955) Conley, Al - E (1957, 58) Conner, Dave - OG (1976, 78, 79) Contreras, Bruno - C (1998, 99, 2000, 01) Cook, Charles - (1941, 42) Cook, Ken - (1938, 39, 40) Cook, Melvin - DB (2000, 01, 02, 03) Coolidge, Jack - G (1955, 56) Cooper, Henry - LB (1968) Cooper, Jermain - CB (2000, 01) Cooper, Ken - S (1968) Cooper, Otis - RB (1970, 71) Corbella, Theodore - (1933, 34) Cordero, Phil - H (1958) Cornell, Bruce - T (1960) Coronado, Ken - T (1954, 55) Correa, Sonny - E (1955)

Costello, Howard - (1938, 39, 40) Cotti, John - OT (1993) Coughran, Eric - OLB (1996, 97) Courtney, James - WR (1988) Courtright, Neil - G (1958) Covey, Robert - (1949) Covington, Phil - DL (1969, 70, 71) Cox, Greg - S (1986, 87) Cox, Hadley - (1930) Cox, Jamonte - LB (2002, 03, 04) Cox, Lee - (1929, 30) Cox, Noah - NG (1987) Cox, Steve - E (1965, 66) Cox, Will - (1927) Craft, Chris - LB (1997, 98) Craft, Derek - LB (2001) Cragin, Gary - TE (1975, 76) Cragin, Larry - TE (1977, 78) Craig, Jim - C (1955, 56) Crawford, Jack - T (1953, 54) Crawford, Stephen - WR (1984, 85) Creighton, Robert - (1946) Cressel, Kalvin - DT (2006, 07) Crippen, Mark - DT (1967) Crister, Porter - (1927) Cristofani, Dick - G (1957, 58) Criswell, Dave - RB (1982, 83) Crivello, John - WR (1966, 67, 68) Crone, William - T (1965) Crooks, Brennan - QB (1999, 2000) Cross, Chris - DL (1984, 85) Cross, Stan - H, F (1963, 64) Crowder, Khari - LB (1992, 93, 94, 95) Crumley, Bill - RB (1974, 75) Crutchfield, Wardell - CB (1994, 96, 97) Cruz, Dave - DL (1980, 81) Cuffe, Tom - C (1950, 51) Culver, Max - (1946) Cunningham, Clarence - TB, DB (2001, 02, 05) Cunningham, Jeff - P (1973, 74, 75, 76) Cureton, Edward - (1922) Curland, Mike - DL (1980, 81) Cushman, Bob - QB (1967) Cuterry, Oneal - H (1959) Cuthberson, Alex - T (1898, 99, 1900) DDD -Daehler, Ralph - T, E (1952, 53) Dahl, Eric - WR (1970, 71) Dahl, John - (1942) Daily, Bruce - (1934, 35, 36) Dake, Nelson - H (1959) Dakes, John - T (1958) Dambacher, Don - (1949) Daniel, Ken - CB (1980, 81) Daniels, Harry - C (1995, 96, 97, 98) Daniels, Larry - H (1966, 67) Danser, Chris - OL (2005) Darone, Vince - G (1963) David, James - (1929) Davis, Adonis - DT (2006, 07) Davis, Bob - E (1963, 64, 65) Davis, Jim - G (1954, 55) Davis, Jimmy - OLB (1991) Davis, Joe - T (1951) Davis, Kelvin - OT (1986)

Davis, Les - G (1961, 62) Davis, Rashied - WR, CB (2000, 01) Davis, Ray - CB (1984) Davis, Yonus - TB (2003, 05, 06) Dawson, Larry - DT (2000, 01) Dawson, Sam - F, H (1953, 57, 58) Dean, Alvin - LB (2000, 01) Dean, Carl - QB (1995, 96) Dean, Mark - DL (1985, 86) DeBerg, Steve - QB (1975, 76) De Bisschop, Marshall - (1946) DeFraga, Harold - (1929, 30, 31) Dehoney, Charley - OG (2001, 02) DeJurnett, Charles - DT (1972, 73) De la Flor, Raul - PK (1990) Delano, Cameron - LB (1996, 97, 98) DeLaRue, Ed - S (1971, 72) Del Buono, George - E (1951) Delgadillo, Fred - H (1954) Delgado, Ken - OT (1982, 83) Delgado, Mike - RB (1981, 83) Dellinger, Dave - F (1952) DeLong, Nick - NG (1975, 78) DeMarcus, Andy - OT (1984) DeMonner, Ron - E (1962, 63) Demos, Pete - H (1963) Denevi, Pete - (1946, 47, 48) Dennis, Jim - OG (1981, 82, 83) Derderian, Ara - OL (1988, 89) DeSalvo, Carl - G (1949, 50) DeSelle, Melvin - (1934) Devlin, Tod - (1983, 84) Diaz-Infante, David - OG (1983, 85, 86) DiCiccio, Orland - H (1950, 51) Diehl, Tom - P (1984, 85, 86, 87) Ditch, James - LB (1996, 97, 98, 99) Dieu, Joe - (1929, 30) Dixon, Dick - G, LB (1965, 66, 67) Doherty, Dan - PK (1986, 87) Dole, Dave - NG (1980, 81) Dominguez, Jeremy - OG (1999, 2000) Donahue, Oscar - E (1959, 60, 61) Donaldson, Jack - (1947, 48, 49) Donis, Randy - OT (1967) Donnelly, Bill - (1940, 41) Donohue, Leon - E, T (1958, 61) Doslak, Tom - (1961, 62) Doss, Larry - H (1960, 62) Dougherty, David - TE (1991) Dow, Harley - T (1947, 48, 49) Dovle, David - WR (1994, 96) Dozier, Ricky - OT (1978, 79) Drexel, Robert - (1937) Dubose, Glenn - (1935, 36, 37) Dudley, Gary - WR (1975, 76) DuFour, Steve - E (1951, 52) Dunasky, Al - E (1953) Dunbar, Frank - G (1964) Duncan, Phil - S (1971, 72) Dunivant, Bob - E (1955, 56, 57) DuPree, Nathan - TB (1992, 93) Duran, Jerry - LB (1976, 77) Durbin, Dan - NG (1975, 76) - EEE -Earl, Ron - C (1957, 58) Earnshaw, Matt - OT (1993) Ebey, George - (1926)

Eden, Hugh - LB (1979) Eden, Myles - QB (2007) Edmonson, Boots - G (1951) Edwards, Jerry - CB (1977, 78) Edwards, K. - (1925) Edwards, Shonte - LB (1998) Edwards, Tom - F (1955) Edwards, Walt - DL (1970, 71, 72) Ekern, Carl - LB (1972, 73, 74, 75) Elam, William - (1947) Elder, Charles - E (1961, 62) Elia, Joe - (1931) Eliapo, Ailao - OG (2007) Elias, Manuel - T (1957, 58) Elledge, Brian - LB, TE (2005, 07) Ellerbe, Shon - TB (1991, 94) Elliot, Bill - C (1959) Ellis, Butch - WR (1969, 70, 71) Ellis, Dave - QB (1971) Ellis, George - OT (1974) Ellis, Jim - E (1963) Elston, George - H (1951) Elzey, David - LB (1994, 95) Embury, George - (1932) Emerson, Herbert - (1929, 30) Engel, Fred - G (1963) Engel, Herb - F (1962, 63, 64) Engle, Paul - DL (1968, 69) Ennis, Chuck - T (1957, 58, 59) Erdelatz, Eddie - F (1960) Erickson, Darin - QB (1980) Erler, Richard - G (1958, 59, 60) Escobar, Anthony - (1926, 27, 29) Estes, Fred - (1898) Evans, Brent - QB (1992, 94) Evans, Bruce - C (1977, 78) Evans, David - T (1965) Evans, Jason - DL (1996) Evans, Jason - S (2006) Evans, Kent - H (1962) Evans, Kevin - WR (1988, 89) Evans, Lee - OG (1967) Evans, Oliver - (1929) Evans, Robert - RB (1971, 72, 73) - FFF -Faamausili, Al - DL (1998) Fagundes, Frank - OT (1967, 68, 69) Faletoi, Alten - OG (1991) Fanner, Dave - H, F (1953, 54) Farrier, Dempsey - C (1951) Farwell, Heath - LB (2000) Fasciano, Chris - (1949) Faulk, Jack - T (1946, 47, 48, 49) Faumuina, Wilson - DL (1973, 74, 75, 76) Faust, Scott - OG (1977, 78) Fe'esago, Chris - OL (1998, 99, 2000, 01) Ferguson, James - CB (1973, 74, 75) Ferguson, Lamar - TB (2001, 02, 04, 05) Fernandez, Mervyn - WR (1981) Ferreira, Joe - (1937) Ferryman, Jim - LB (1967, 68, 69) Ferryman, Pat - DT (1968) Festejo, Pompey - S (2007) Fields, Arby - RB (1979)



Ficklin, Tony - LB, DE (2002, 03, 04) Filice, Sam - (1931, 32) Fink, Ed - OG (1973, 74, 75) Fiorentino, Joe - F (1957) Firstbrook, Walt - T (1961, 62, 63) Fischer, Jay - OG, C (1968, 69) Fisher, Craig - NG (1973, 74) Fitzgerald, Charles - E (1950, 51) Fitzpatrick, Rodney - LB (1987, 88) Fitzsimmons, Mike - DL (1983, 84) Flattley, Merle - E (1953, 54) Fleeger, Dick - C (1953) Flemons, Mike - LB (1968, 69) Flores, Anthony - DT (2004, 05) Flowers, Wesley - LB (1990) Floyd, Michael - RB (1981, 82) Flynn, Kyle - WR (2007) Foote, George - (1942) Ford, Fred - NG (1975, 76) Ford, Kerry - LB (1981, 82) Foreman, Brent - G (1966) Foreman, Brian - OLB (1999, 2000, 01, 02) Forrest, Adonis - DT (2002) Forrest, Lloyd - LB (1986, 88) Forrest, Mark - LB (1989, 90) Forster, Dick - E (1954) Fortino, Mike - OG (1991, 92) Foster, Cargill - (1930) Fowler, Don - (1928, 29) Fox, Bob - T (1951) Fracisco, Pat - F (1955) Francis, Dick - G (1952) Francis, Jim - (1932, 33) Franklin, Elliot - CB (1990, 91, 92, 93) Franklin, Paul - CB (1989, 90) Franz, Tracy - TE (1978, 79, 80, 81) Frasch, Phil - CB (1986, 87) Frasco, Bob - QB (1983, 84) Frazer, Hugh - (1898) Frederiksen, Dick - F (1955) Fredrick, Mark - OG (1987, 88) French, Chris - OG (1996) French, Jacob - RB (2006, 07) Fuimaono, Mulu - DL (1988, 89) Furlow, Joe - PK (1995, 96) - GGG -Gable, John - S (1980) Gaines, Randy - CB (1970, 71) Gaines, Travelle - TB (2001) Galas, Stan - G (1953, 54) Galbreath, Marcus - S (1994) Gallagher, Bill - T (1950) Gallegos, Anthony - OG (1987, 88, 89, 90) Gallegos, Chon - QB (1960, 61) Galloni, Peter - E (1955, 56) Galvin, Jack - (1941) Garbisch, Rich - QB (1961) Garcia, Jeff - QB (1991, 92, 93) Garcia, Rudy - G (1956) Gardiner, Eli - T, G (1954, 55) Gardner, Charles - OG (1971, 72) Gardner, Mike - OG (1992, 93) Garza, Oscar - OG (1996, 97) Gaul, Rick - H (1964, 65, 66)

George, Trestin - CB, TB (2002, 03, 04, 05) Gerakos, Dick - H (1954) Gereb, Fred - C (1966) Gerrans, Art - OT (1986, 87) Ghysels, Al - WR (1970) Gibbons, Joe - T (1961, 62) Gibson, Woodrow - (1942) Gieck, Bill - LB (1970, 71) Giesen, David - OG (2005, 06, 07) Gilbert, Aaron - DT (2006, 07) Gilbert, Claude - F (1957, 58) Gilbert, Jarron - DE (2005, 06, 07) Gilcrest, Stacey - CB (1984, 85) Giles, Mike - DL (1971, 72) Gill, Mike - RB (1973) Gill, Randy - LB (1976, 77) Gillan, Monte - TE (1981) Gilliam, Nick - PK (2000, 01, 02) Gillespie, Jim - H (1950) Gilliam, Rollie - QB (1957) Gillingham, Chuck - T (1964) Glaspie, Joe - S (1975, 76) Glass, George - S (1979) Glatzhofer, Craig - S (1989, 90) Glover, Earl - (1930, 31) Godfrey, Dan - LB (1993, 94) Godinez, Bobby - S (2004, 05) Goldberg, Adam - WR (1983) Goldberg, Gene - (1951) Goldsborough, Bill - H (1962) Gomez, Jose - OG (1998, 99) Gonzalez, Ryno - LB (2006, 07) Goodell, Earl - (1930, 31) Goodmon, Vyn - LB (1983, 84) Goodrich, Joe - G (1960) Gordon, Jeff - OT (2002, 03) Goss, Bob - C (1963, 64) Gouldsby, Mace - NG (1985, 86) Graham, Frank - (1923) Granger, Todd - CB (1988) Grant, Bobby - LB (1981, 82) Gratton, Tony - DT (1993) Grauss, Brett - LB (1981, 83, 84, 85) Grauss, Bryan - LB (1981, 83, 84, 85) Gray, Don - LB (1972, 73) Grayer, Dee - CB (1991, 92, 93, 94) Gravson, Ronald - G (1965) Greco, Don - H (1955, 56) Green, Anthony - LB (1978) Green, Jessie - NG (1981, 82) Green, Kinji - DT (2002, 03, 04, 05) Green, Ron - G (1953) Green, Shawn - WR (1997, 98, 99) Greeney, Jeff - LB (1990, 91) Greer, Brodie - S (1969, 70, 71) Greer, Marquis - OL (1991) Gregory, Robert - DT (1993) Grice, Lester - CB (1991, 92) Griffin, Anthony - TE (1994) Griffith, James - (1930) Grosso, Jim - DL (1969, 70) Grootegoed, John - OG (1994, 95) Grutman, Mike - OT (1967) Guidry, Al - RB (2005, 06) Gulliford, Casey - NG (1979, 80) Gustus, Jason - DT (2003)

Guthrie, Stefen - NG (1987, 88) Guzman, Ben - H (1956)

- HHH -Hadley, Harold - OG (1983, 84) Hague Jim - C (1952, 53, 54, 55)

Hague, Jim - C (1952, 53, 54, 55) Hall, Amil - WR (1985) Hall, Roy - T (1964, 65, 66, 67) Hall, Tom - C (1952) Halladay, Bruce - G (1949, 50, 51, 52) Halsey, Tuck - H, QB (1955, 56) Hamber, John - T (1952, 53) Hamilton, Jerrayl - CB (2007) Hamilton, Jerry - QB (1951, 52) Hamilton, Paul - S (1990, 91, 93) Hamilton, Robert - F (1952)




Willie Heston is a member of the College Football Hall of Fame.

Hamilton, Bob - H, F (1965, 66, 67) Hamlow, Fred - (1937) Hammer, John - DL, OL (1998, 99, 2000) Hammill, Bob - (1939, 40, 41) Haniger, Dan - LB (1978) Hansen, Larry - T (1962, 63) Hansen, Svend - (1939, 40) Harbison, Rich - TE (1984, 85, 86, 87) Harbin, Kareeb - OLB (1992, 93) Harder, Donald - (1930) Hardiman, Harry - (1932, 33, 34) Harding, Dick - G (1948, 49, 50) Hardisty, Allen - (1941, 46) Hardy, Charles - E (1953, 54) Hardy, Jerrell - CB (2003, 04) Harkins, Bob - H (1963) Harp, George - QB (1998) Harper, Johnny - CB (1994, 95) Harper, Steve - E (1950) Harrah, Roy - G (1957, 58, 59) Harraway, Charley - F (1963, 64, 65) Harris, Al - CB (1970, 72) Harris, Jonathan - S (2007) Harrison, Bill - T (1963, 64) Hart, Steve - OG (1978, 79) Harvey, Sean - WR (1984, 85) Hatling, Paul - E (1965) Hatzenpiller, Phil - H (1951) Hawkins, Brian -S (1979, 81, 82) Hawkins, Eric - RB (1985, 87, 88) Hawkins, James - LB (1974, 75, 76)

Hawkins, Jelani - OT (2000, 01) Hawley, Hal - (1925, 26, 27, 28) Hawley, Verde - (1926, 27, 29) Hawthorne, Donnell - RB (1983, 84) Haves, Ashanti - DB (1996) Hayes, Ed - G (1951) Hayes, Joseph - OG (2000, 01, 02, 03) Hayes, Windrell - WR (1995, 96) Haygood, Edward - E (1958) Haynes, Hank - S (1978) Hearn, George - (1940, 42) Hebert, Tom - OG (1972) Helm, Doug - (1922, 23) Heilmann, John - OT (1988, 89) Helfman, Marcus - TE (2002) Hemby, Carl - LB (1979) Henderson, Ted - (1930, 31) Hendricks, Marshall - CB (2003) Henning, Richard - (1935) Henry, Al - (1925) Henry, Pierre - DL (1977) Hensill, Jack - (1928) Herdman, Ralph - (1923) Heron, Fred - T (1963, 64, 65) Herzing, Scott - OT (1995, 96) Heston, Willie - FB (1898, 99, 1900) Heydeman, John - OT (1967, 68) Hibbard, Ory - G (1965) Hicke, Bruce - G (1965, 66, 67) Hickethier, Bob - T (1954, 55) Hicks, Joe - P (1970, 71, 72) Hieber, Steve - LB (1989, 90) Hifner, Jerry - C (1957) Hill, Chris - OL (1992, 93, 94, 95) Hill, Maurice - WR (1973, 74, 75) Hill, Myron - LB (1967) Hill, Robert - WR (1973, 74, 75) Hilton, Jack - (1936, 37, 38) Hinds, Pat - OT (1989, 90) Hines, Dave - (1942) Hines, John - (1933) Hines, Steve - CB (1976, 77, 78, 79) Hiram, Roy - H (1952, 54) Hitchcock, Bob - C (1949, 50) Hixon, Norman - C (1963) Hobbs, Danny - S (1976, 77) Hodges, Shawn - WR (1987, 88) Hodgins, James - FB (1995, 96, 98) Holland, Bill - E, T (1963, 64) Holliday, Tim - FB (1994) Hollinger, Jim - LB (1984, 85) Holman, Danny - QB (1966, 67) Holman, Wayne - E (1961) Holmes, Danny - RB (1988, 89) Holmes, Domingo - CB (2006) Hooker, Doug - WR (1988, 89) Hooper, Max - OT (1978, 79, 80, 81) Hooper, Michael - WR (2007) Hopkins, Mike - WR (1972, 73, 74) Horn, Ralf - OT (1976, 77) Hornbeck, Melvin - (1933) Hornbuckle, Howard -(1927, 28, 29, 30) Hostek, Terry - DB (1967, 68) Houlihan, Max - QB (1949, 50) Houston, Larry - DL (1973, 74) Howell, Steve - H (1962)

Hubbard, Wesley "Bud" -(1930, 31, 32, 33) Hubbard, Wilbur "Bill" -(1925, 26, 27, 28) Hubbell, Dick - (1939, 40) Huck, Rick - DL (1988, 89) Hudson, Herb - (1935, 36, 38) Hughes, Bob - E (1951) Hughes, Bob - OT (1969, 70)



Darrell Jenkins works as a NFL official. He is an umpire who wears #76.

Hughes, Chuck - (1947, 48) Hughes, Jim - P (1988, 89) Hughes, Lindsay - C (1965, 66) Hughes, Ted - DL (1983) Humphrey, Eric - RB (1978, 79) Hunsaker, Larry - E (1964) Hunsucker, Dominique - S, RB (2006, 07) Hunt, Larey - T (1959, 60) Hunter, Eb - E, T (1965, 66) Hunter-Ellis, Dirk - S (1982) Hurbert, Elgin - (1925) Hurlburt, Dave - H (1958, 59) Hurt, Eric - CB (1978, 79) Huse, Ed - TE (1983, 84, 85) Hutcherson, Mike - DL (1986, 87) Hymel, Chad - OG (1989, 90) - III -Ibarra, Ernest - T (1958) Iglesias, Chris - WR (1983, 84) Ihenacho, Carl - DE (2006, 07) Ihenacho, Duke - S (2007) Ingram, Damarcus - TB (2002, 03) Iosefa, Peni - OT (1990, 91) Israel, Kevin - OG (2002, 03) Island, Cameron - RB (2006, 07) Izokovic, Grant - LS (2005, 06, 07) - JJJ -Jablonski, Scott - LB (1991) Jackson, Byron - WR (1990, 91) Jackson, Cass - H (1963) Jackson, Greg - S (1972, 73, 74) Jackson, Jim - (1946, 47) Jackson, Kenny - RB (1986, 87) Jackson, Lloyd - (1934, 35) Jackson, L.T. - OT (1977, 78) Jackson, Tim - S (1987, 88) Jackson, Tony - DE (1968, 69, 70) Jackson, Tony - LB (1989) Jackson, Trae - S, LB (2004, 05, 06)

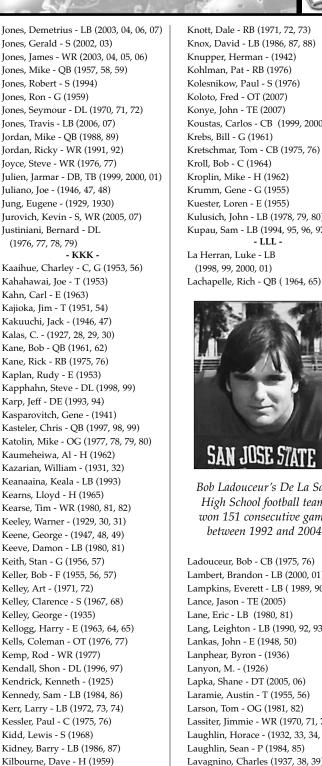
Jae, Norman - (1946, 47) James, Bill - OT (1978, 79, 81) James, Justin - DE (2002, 03, 04, 05) James, Tom - OT (1997, 98) James, Mike - LB (1983) James, Rick - S (1973, 74, 75) Jameson, Don - T (1957) Jeffery, Tony - WR (1988, 89) Jenkins, Darrell - RB (1973, 74, 75) Jenkins, Wavne - C (1971, 72, 73) Jennings, Will - (1933) Jensen, Don - G (1961) Jensen, Jeff - LB (1978) Jensen, Troy - S (1990, 91, 92, 93) Johnson, Anwar - CB (1998, 99) Johnson, Bobby - RB (1982, 83) Johnson, Charles - (1938, 39) Johnson, Clarence - TE (1986) Johnson, Cleve - WR (2004) Johnson, Dan - TE (1970, 71) Johnson, Dave - E, H (1962, 63, 64) Johnson, Doug - NG (1973, 74) Johnson, E. - (1924, 25, 26, 27) Johnson, Erle - (1946) Johnson, Floyd - S, LB (1995, 97, 98, 99) Johnson, James - RB (1977) Johnson, Jim - QB (1954, 55) Johnson, Johnny, Sr. - FB (1961, 62) Johnson, Johnny, Jr. - WR, RB (1987, 88)Johnson, Kim - S (1984, 85) Johnson, Larry - WR (1976, 77) Johnson, Marvin - (1948, 49) Johnson, Melvin - DT (2004) Johnson, Ralph - (1935) Johnson, Randy - PK (1977, 78)



Randy Johnson is a special assistant to the general manager of the Oakland A's Major League Baseball team.

Johnson, Reuben - OT (1993) Johnson, Richard - DL (1987, 88) Johnson, Russell - S (1987) Johnson, Steve - RB (1985) Johnston, Anton - DL (1980) Jones, Aaron - TE (1992, 93, 94) Jones, Cody - DL (1987, 88) Jones, Cory - OL, DL (1994, 96) Jones, Damaja - S, LB (2004, 05, 06) Jones, Darren - S (1994)

Letterwinners



Kimball, Craig - QB (1972, 73, 74)

Kimmich, Chip - DE (2001, 02)

King, Art - RB (1980, 81, 82, 83)

Kirtman, Michael - WR (1978, 79)

Knapp, Brandon - TE (1996, 97, 98)

King, John - CB (1985, 86)

Kirk, Jim - PK (1988, 89)


Kline, Terry - FL (1968)

Kluewer, Francis - C (1950)

Klump, Bill - TE (1986, 87)

Knoop, Keith - DL (1984)

Knott, Dale - RB (1971, 72, 73) Knox, David - LB (1986, 87, 88) Knupper, Herman - (1942) Kohlman, Pat - RB (1976) Kolesnikow, Paul - S (1976) Koloto, Fred - OT (2007) Konye, John - TE (2007) Koustas, Carlos - CB (1999, 2000, 02) Krebs, Bill - G (1961) Kretschmar, Tom - CB (1975, 76) Kroll, Bob - C (1964) Kroplin, Mike - H (1962) Krumm, Gene - G (1955) Kuester, Loren - E (1955) Kulusich, John - LB (1978, 79, 80) Kupau, Sam - LB (1994, 95, 96, 97) - LLL -La Herran, Luke - LB (1998, 99, 2000, 01)



Bob Ladouceur's De La Salle *High School football teams* won 151 consecutive games between 1992 and 2004.

Ladouceur, Bob - CB (1975, 76) Lambert, Brandon - LB (2000, 01) Lampkins, Everett - LB (1989, 90) Lance, Jason - TE (2005) Lane, Eric - LB (1980, 81) Lang, Leighton - LB (1990, 92, 93, 94) Lankas, John - E (1948, 50) Lanphear, Byron - (1936) Lanyon, M. - (1926) Lapka, Shane - DT (2005, 06) Laramie, Austin - T (1955, 56) Larson, Tom - OG (1981, 82) Lassiter, Jimmie - WR (1970, 71, 72) Laughlin, Horace - (1932, 33, 34, 35) Laughlin, Sean - P (1984, 85) Lavagnino, Charles (1937, 38, 39) Lavender, Ricky - DB (2001) Lavine, Al - G (1967, 68) Lawless, Harold - (1925) Laws, Awbrey - (1925, 26, 27, 28) Lawson, Chris - CB (1998, 99) Lax, Chester - RB (1969) Lazniizat, J. - (1929) Le Blanc, Casey - WR (1998, 99, 2000, 01) Leal, John - G (1955) Leatiota, Isaac - OG (2007)



Lecuyer, Bruce - NG (1969, 70, 71, 72) Leddy, Dan - T (1951) Lee, Bob - G (1966) Lee, Emmett - QB (1958, 59) Lehman, Bill - LB (1985, 86) LeJay, Jim - WR (1975, 76) Lentz, Fred - (1937) Leo, John - (1933) Lercari, Jack - (1941, 48) Lerette, Chad - OL (2004) Leslie, Robert - (1935) Lester, Larry - DL (1968, 69) Lester, Ray - (1939) Levin, Edgar R. - (1928, 29, 30) Lewis, Anthony - OLB (1992, 93, 94) Lewis, Bernie - WR (2005, 06) Lewis, Calvin - CB (1970, 71) Lewis, Dorae - CB (1999, 2000) Lewis, Hardy - WR (1976, 77, 78) Lewis, Willie - S (1971, 72) Lewis, Bill - (1935, 36, 37, 38) Lewis, Robert - WR (1988) Lewis, Roy - CB (2003) Libarle, Don - C (1962) Liberal, Dan - C (1961) Liebengood, Kelly - ROV, LB (1989, 90, 91) Liggins, Guy - WR (1986, 87) Light, Bob - G (1944, 45) Lincoln, Cecil - (1961, 62) Lindsay, Fred - (1940, 41, 48) Lindsey, Donald - TB (1991, 92, 93, 94) Linen, Aaron - DT (1992, 93) Linn, Woody - (1948, 49) Lippi, Ivan - QB (1969, 1970) Liranzo, Mike - LB (2001, 02, 03, 04) Little, Bruce - H (1954) Liua, Ulisese - DE (2005) Lobsinger, Phil - NG (1991) Locy, Tony - QB (1986, 87) Logan, Roland - C (1955, 56) Logan, Sean - LB (1985, 86) Lomax, Beto - CB,S (1992, 93, 94, 95) Lompa, Victor - (1933) Lomu, David - DE (2006, 07) Longo, Chuck - F (1955) Lopes, Merv - E (1953, 54) Lorentzen, Paul - E (1959, 60) Lott, Mark - S (1978) Louderback, Jerry - G (1959) Louderback, Tom - G (1953, 54) Love, Maurice - CB (1998) Loverne, David - OG (1996, 97, 98) Lowery, Dwight - CB (2006, 07) Lowry, Mike - G (1963, 64) Loyd, Dick - H (1955, 57, 58) Lucky, Jason - WR (1992, 93) Ludy, Jerry - T, G (1962, 63) Luehs, Rudy - OE (1967) Lundy, Brian - WR (1992, 93, 95) Luther, Ed - QB (1976, 77, 78, 79) Lutz, Ken - QB (1987, 88) Lychak, Ray - T (1963, 64, 65) Lyon, Curt - LB (1984, 85) Lyon, Marty - DT (1991, 92) Lyons, Clarence - S (1978)

- McMcMc -

McAlvain, Bruce - OT (1984, 85) McBee, Ike - WR (1972, 73, 74) McBride, Ron - G,C (1960, 61, 62) McCallum, Kirk - LB (1979, 80) McChesney, Doug - H (1958, 59) McClaran, Glen - S (1980, 81) McClatchy, Jedd - T (1964) McClendon, Melvin - DB (1996) McClintic, Ray - (1923) McCloud, Willie - WR (1986, 87) McCluskey, Jim - F (1955) McConnell, Gray - (1940, 41, 42) McCoy, Jim - (1939) McCreath, Doug - OG (1986, 87) McCredie, Gary - S (1979, 80) McCutcheon, Freddy - DT (2005, 06) McDade, Marcus - CB (1984, 85) McDermott, Frank - C (1957) McDonald, Keith - WR (1983, 84) McDonald, Terry - LB (1983, 84) McElwee, Bob - E (1967) McEnroe, Steve - DL (1981, 82) McFarland, George - E (1962) McFarlin, Kariem - CB (1998) McGrath, Bill - E, G (1960, 61) McGriff, Bradis - OT (2006) McGuire, Jim - S (1966) McIntyre, John C. - (1929, 30) McKean, Marv - QB (1956, 57) McKeay, Robert - (1927, 28, 29, 30) McKnight, Skyler - DB (2002, 03) MacLachlan, George - (1933) McLaughlin, Pat - LB (1975, 76) McMahan, Don - OG (1968, 69) McMichael, Travis - QB (1971, 72, 73)McMillen, John - E (1966) McMillen, John - DE (1970,71) McNamara, Sean - DE (2003, 04) McNeece, Ken - T (1958, 59) McPherson, Walt - F (1936, 37, 38) McSweeney, Zack - PK (1997) - MMM -Maas, Clifford - G (1955) Machutes, Tony - E, T (1961, 62, 63) Macfarlane, Curtice - OL (1994, 95, 96, 97) Mackey, John - C (1953) Maddocks, Gary - WR (1973, 74, 75, 76) Mahler, Jim - H (1955) Makela, Tim - LB (1979, 81, 82, 83) Maki, Ron - OT (1982, 83) Malae, Jacob - LB (1994, 95, 96) Malauulu, Lafo - WR (1985, 86) Mancine, Chuck - C (1951) Mandemaker, Robert - (1946, 47) Mangini, Fred - (1947, 48, 49) Manning, Mark - C (2005) Manning, Syd - E (1952) Manns, Adrian - WR (1988, 89) Manoogian, Morris - T (1937, 38, 39) Manoukian, Dirk - NG (1983, 85) Manu, Vea - FB (1988) Manumaleuga, Frank - LB (1977, 78) Marah, Mohamed - RB (2007)

March, Louis - (1922) Marchi, Val - (1946, 47) Marchini, Nick - DL, TE (2005, 06, 07) Marciel, Bob - C (1957) Marelich, Joe - (1940) Markey, Pat - C (1974, 75) Marrero, David - S (2007) Marshall, Tom - NG (1983, 84) Martin, Carwell - (1899, 1900) Martin, Derrick - CB (1978, 79) Martin, Elgin - T (1948, 49, 50) Martin, Jack - (1935, 36) Martin, James - H (1965) Martin, Lance - TB (2001, 02, 03, 04) Martini, Ralph - QB (1989, 90) Martinez, Gil - C (1977, 78) Martinson, Jeff - LB (1984) Martisius, Sam - TE (2001) Marvin, Hobart - QB (1954, 55) Mason, Al - CB (1972, 73) Massengale, Glenn - WR (1967, 68, 69) Mastelotto, Pete - OG (1977, 78) Mateialona, Bill - DL (2000) Matheny, Bob - LB (1982, 83) Mathews, Ralph - (1899, 1900) Mathewson, Tim - DL (1998, 99, 2000, 01) Matsuda, Ken - H (1956, 57) Matthews, Al - H (1950, 51) Matthews, Larry - H (1951, 52, 53) Mauga, Daniel - DL (1998, 99) Maurer, Mike - LB (1982, 83) May, Bob - (1938) Mayer, Ed - C, G (1952, 53) Mayo, Lyneil - LB (1989, 90) Meeks, Carlos - HB (1995, 96, 97, 98) Meese, William - (1898, 99, 1900) Mehas, Pete - T (1959) Melin, Mike - T (1961) Mendonsa, Gibby - H (1949, 50, 51) Menges, Gene - QB (1948, 49, 50) Mercer, Dave - FL (1966) Meredith, Mike - RB (1985) Merlini, Larry - RB (1968, 69) Mesenbrink, MIke - G (1967) Metheany, Brad - C (1972, 73, 74) Meyer, Jim - E (1968) Meyer, Walter - (1942) Meyers, Ralph - (1933, 34) Michaelis, Kevin - DL, TE (1998, 99, 2000, 01) Michalski, Zach - LB (1996, 97) Michel, Eric - DT (1993, 95) Michell, Tom - T (1956, 57) Mikacich, Jerry - C (1952) Miles, Brandon - DL, FB (2000, 01, 02)Miley, Richard - F, G (1958, 59) Milholland, Eldon - WR (1966, 67, 68) Millarke, Paul - F (1959) Miller, Bob - QB (1976, 77) Miller, Ed - T (1948, 49, 50) Miller, Jim - QB (1976, 77) Miller, Kevin - LB (1995) Miller, Mike - F (1962) Miller. Robbie - OT (1991) Miller, Theron - (1993, 94)

Milsap, Carlos - NG (1982, 83) Minini, Frank - FB FB (1941, 46) Minklein, Bob - OT (1972) Minter, Aubrey - E (1939, 40, 41) Miranda, Casey - WR (2003, 04) Mitchell, Carl - G (1960) Mitchell, Edwin - (1925) Mitchell, Jason - DL (1996, 97) Moffatt, Keith - C (1992, 93) Mohamed, Jim - DL (1997) Mohakian, C. - (1925, 26, 28) Montero, Bill - H (1955, 56) Montgomery, Dennis - RB (1972) Montoya, Dennis - E (1961) Moon, Marvin - WR (1985, 86) Moore, Anthony - (1987, 88) Moore, Bob - G (1957) Moore, Booker - WR (1984, 85) Moore, Jim - E (1956, 57) Moore, Phil - OG (1981, 82) Moore, Robert - (1930, 31) Moore, Rodger - (1929, 30, 31, 32) Moore, Steve - LB (1989) Moore, Thurmond - RB (1976, 77) Moran, Alfonso - LB (1997, 98) Morgan, Junior - E (1947, 48, 49) Morgan, Tim - P (1998, 99) Mornhinweg, Brad - WR (1990) Morning, Talmadge - LB (1983, 84) Morriss, Frank - F (1950, 51) Morrow, George - G (1954) Morton, Darian - TB (1999, 2000) Mosiman, Harold - (1938) Moss, Dave - LB (1988, 89) Moten, Terry - WR (1974) Moulton, Jim - T (1950) Moulton, Joe - T (1950) Mountain, John - FB (1992, 93) Mowreader, Dale - G (1965) Moyneur, Chris - TE (1972, 73, 74) Muldowney, Joe - T (1952, 53) Mulitalo, Manu - OG (1985, 86) Mumma, Steve - C (1961, 62, 63) Munson, Russ - QB (1966, 67, 68) Murakami, Wayne - OT (1968, 69) Muraoka, George - DL (1988, 89) Murphy, Bill - T (1960) Murphy, John - WR (1983, 84, 85) Myers, Tommy - G (1961, 62, 63) Myhre, Lee - P (1992, 93) - NNN -Nash, Kenny - WR (1985, 86) Nash, Steve - DE (2001, 02) Nakagawa, James - T (1954) Nava, Edgar - DT (1999, 2000) Neadeau, Roger - OG (1999) Nears, Kenny - WR (1999, 2000) Nedney, Joe - PK (1991, 92, 93, 94) Neel, Sean - DT (1989, 90, 91, 92) Negrey, Eric - P (1990) Nelson, John - LB (2004) Nelson, Lewis - RB (1974, 75, 76) Nerell, Karl - (1931) Netoff, Bob - T (1964) Nevels, Willie - NG (1977, 78) Newell, Oliver - WR (1997, 98)

Newsome, Devin - DB (2007)



Bart Nielsen is a past president of San Jose State University Athletics' Order of Sparta, the former athletes association.

Newton, J.L. - S (1982, 83) Ngatuvai, Moa - OG (2007) Nicholas, Bill - TE (1981, 82) Nichols, Mark - WR (1979, 80) Nielsen, Bart - OG (1978, 79, 80, 81) Niko, Maomao - OG (1978, 79, 80, 81) Nikolas, Nick - C (1957) Noa, Kaiser - LB (1988) Noah, Abdul-Salam - DL (1996, 97, 98, 99) Nomura, Babe - (1946, 47) Norton, Ray - H (1959) Norwood, Rick - OG (1979, 80) Novella, Amadeo - OL (2004 05) Nunez, Brian - DB (2002, 03, 04, 05) Nygren, Bud - (1940) - 000 -Obeng, William - OT (2003, 04) Oberg, Bobby - H (1950) O'Brien, Dick - H (1950) O'Carroll, Sean - OG (1979, 80) Ockimey, Ron - OLB (1999, 2000) Ocon, Albert - OL (1994) O'Connell, Kevin - NG (1991, 92) O'Connor, Dick - E (1955) O'Dell, Dan - QB (1994, 95, 96, 97) Office, Ken - LB (1983) Okumu, Paul - LB (2002, 03) Oleson, Dell - H (1962) Olivarez, Sergio - PK (1986, 87) Olive, Dick - T (1955, 56) Oliver, David - (1925) Olson, Eric - OG (2003) O'Meara, Steve - (1947) O'Neill, Dick - F, H (1953, 54) Orr, Clarence - E, G (1950, 51, 52) Ortiz, Javier - TB (1994, 95, 96) Osbourne, Bob - H (1950, 51, 52) Ossai, Onyeka - LB (2001, 02, 03) O'Steen, Dwayne - CB (1976, 77) O'Toole, Mike - OG (1973, 74) Ouimet, Harold - (1923) Overhouse, Ray - (1946, 47) Overly, Bob - LB (1980, 81) Overstreet, Jack - QB (1980, 81, 82) Owens, Christopher - CB (2005, 06, 07) Owens, John - H, F (1963, 64, 65) - PPP -

Pafford, Ed - T (1967, 68) Palmer, Dick - (1898, 1900) Palmer, Neil - RB (1980) Pangborn, Frank - G (1964) Papalii, Sam - RB (1979) Parham, Gus - DL (1977, 78) Paris, Joe - F (1959) Parise, Steve - DL (1980, 81) Parish, Van - H, E (1956, 57) Parker, Dennis - H (1963, 64, 65) Parker, Ronald - H (1965) Parks, Bob - F (1964) Parlasca, Bob - H (1966) Parma, Rick - WR (1977, 78, 79, 80) Parry, Josh - LB (1997, 98, 99, 2000) Parry, Neil - S (1999, 2000, 03) Parton, William - (1946, 47, 48) Partridge, Bryce - P (2001, 03) Pascoe, Mike - G (1963) Paterson, Bob - H (1963, 64) Patrone, Lou - S (1982, 84) Paugh, Randy - WR (1995) Pauley, Charles - WR (2001, 02) Pauu, Yepi - LB (1986, 87) Paviso, John - (1925, 26, 27) Paxton, Jim - LB (1968) Payne, Gabe - WR (1997, 98) Payne, John - E (1967) Paysinger, Justin - C (2005, 06) Payton, Freddie - CB (1985, 86) Peach, Charles - (1934, 35, 36) Peasley, Dick - E (1963) Pena, Ray - E (1960, 61) Pendleton, Jason - PK (1989) Peregoy, Carlton - B (1937, 38, 39) Perez, Mike - QB (1986, 87) Perez, Tom - G (1953) Perich, Jerry - E (1951) Perkins, Don - QB (1967, 68) Perren, Vernon - (1926) Perry, Jerald - DL (1994, 95, 96) Perry, Patrick - TB (2005, 06) Perry, Philip - DE (2002, 03) Perry, William - (1942, 46, 47) Persson, Jeff - FB (1997, 98) Peterson, Bill - C (1964, 65, 66) Peterson, Don - DB (1966, 67) Peterson, Gustave - (1931, 32) Peterson, Jon - T (1951, 52, 53, 54) Peterson, Marty - DL (1997) Peterson, Travis - OG (1991, 92)

Letterwinners




Petithomme, Tom - TE (1992, 93) Petkevicius, Jeff - C (1980, 81, 82, 83) Pharr, Conral - T (1967, 68) Phillips, Don - E (1955) Phillips, Greg - LB (1992, 93, 94, 95) Phillips, Russ - E (1951, 52) Phillips, Wayne - FB (1998) Pierce, Beau - QB (2002, 03, 04) Pierce, Conral - T (1967, 68) Pieri, E.E. - (1927, 28, 29, 30) Pifferini, Bob - C (1946, 47, 48) Pifferini, Roc - TE (1988, 90) Piirto, Jim - G (1955) Pineda, Rafael - LB (2004) Pinkston, Roy - (1926, 27) Pinky, Leon - TE (2003) Pitts, Paul - CB (1993) Plake, Ken - WR (1967, 68) Platt, Peter - O, G (1992, 93) Pleasant, Bobby - TB (1979, 80) Ploger, Ron - PK (1973, 74) Podesto, Ray - QB (1959) Polk, Eric - CB (1995, 96, 97) Polk, Mark - CB (1997) Pollard, Harvel - H (1956, 57) Pond, Wallace - (1931) Pors, Don - (1934) Portal, DeWitt - (1928, 29) Porter, Autrey - H (1966) Porter, Bruce - DL (1970, 71) Porter, George - G,T (1950, 51, 52) Porter, Jack - (1942) Porter, Jim - T (1963) Porter, Prentis - T (1956, 57) Powell, Art - H (1956) Powell, Josh - DB (2002, 04, 05) Powell, Mel - E (1955, 56) Powers, Mike - DL (1987, 88, 89, 90) Powers, Neil - RB (1967, 68, 69) Powers, Tom - G (1953, 54, 55) Poyer, Howard - T, G (1958, 59) Poznekoff, Ray - E (1949, 50, 51) Prager, Dan - TE (1973, 74, 75) Prater, Chris - PK (1995, 96) Prather, Ben - C (1956) Prather, Waylon - P (2004, 05, 06, 07) Pressley, Don - (1937, 38, 39, 40) Price, Dwavne - CB (1972, 73, 74) Price, Warren - (1937, 38) Pridemore, Gene - G (1964) Proctor, Bernard - WR (1978) Proffitt, Roger - QB (1973, 74, 75) Provan, Howard - (1922) Provost, Tim - OT (1999, 2000, 01, 02) Pugh, Billy - DL (1978) Pukini, John - DL (1987, 88) Pulley, Steven - WR (1998, 99) Pulu, Jerome - DT (2006, 07) Pura, Francis - (1933, 34, 35) Purcell, Rex - (1939, 40) Purvis, Tim - LB (1984) Pye, Thomas - (1922, 23) - QQQ -Quarles, Eric - DE (1993, 94, 95, 96) Quintero, Tony - OLB (1997, 98, 99) - RRR -Raby, Jim - T (1961)

Rahming, Ken - H (1954, 55) Rakhshani, Vic - TE (1976) Ramelli, Henry - OT (1983, 84) Rance, Zack - S (1999, 2000, 02, 03) Ranney, Todd - OT (1991, 92) Ransom, Katia - TB (1994) Ransom, Larnell - DL (2002, 03, 04) Rapose, Joe - (1935) Rasnick, Rick - C (1979, 80) Rasnick, Ryan - S (1986, 87, 88, 89) Ratliff, Roger - TB (1998, 99) Ratto, Frank - P (1977, 78, 79, 80) Rebboah, Phillippe - PK (1982, 83) Redman, Ronald - (1935) Redmond, Jake - DB (1996) Reed, Bob, E - (1900) Reed, Sam - (1927) Reed, Will - ROV (1989) Reeder, Kevin - LB (1983) Reese, Charles - (1922) Reese, Chris - LB (2005, 06) Reese, Jerry - WR (1991, 92, 93, 94) Resse, Scott - S (1992, 93) Reeves, George - (1948, 49) Reginato, Joe - (1938, 39) Regli, Jess - (1924, 25, 27) Reinhart, Robert - QB (1953, 56) Reis, Jim - WR (1986, 87) Reupenny, Miller - DL (1994, 95) Reynolds, Patrick - H (1965) Rhodes, John - (1965) Rhyne, Bill - (1941, 46) Rice, Tony - OT (1986, 77) Rice, Larry - QB (1951, 52, 53) Richardson, Damurius - DT (2000, 01)Richardson, Donald - DB (2003, 04, 05, 06) Richardson, Eric - WR (1982, 82) Richburg, James - S (1977, 78) Richmond, David - WR (2007) Riddle, Bob - (1940) Rigg, Oscar - TB, LB (2002, 03) Rigmaiden, Ken - OT (1972, 73, 74) Riley, E. - (1932) Riley, James - H (1956, 57) Riley, Willie - RB (1967, 68) Rippentrop, Kevan - TE (1979, 80, 82) Rishwain, Joe - (1938, 39, 40) Rislov, Scott - QB (2002, 03) Rivera, Carlos - OL (1993, 94) Roach, Stephen - LB (1996, 97) Roberson, Rayford - LB (1975, 76, 77, 78) Roberts, Frank - (1942) Roberts, Kenny - WR (1986, 87) Roberts, Walter - H (1961, 62, 63) Robinson, Al - ROV (1991, 92) Robinson, Bert - (1941, 42, 46) Robinson, Frank - RB (1983, 84) Robinson, Jarrett - DB (1995, 96) Robinson, Joe - OG (1987, 88) Robinson, Lamont - FB (2003, 04) Robinson, Randy - RB (1987) Robinson, Victor - (1942) Robinson, Walt - RB (1973, 74, 75, 76) Rocchi, Gene - (1936, 37, 38)



Rocha, Greg - E (1962) Roche, Brian - TE (1993, 94, 95) Rockholt, Kent - F (1958, 59) Rodriguez, Alex - DL (1994) Rodriguez, Lou - PK (1975, 76) Roe, Mark - OT (1996) Roe, Matt - OT (1996) Roebuck, Bob - T (1951) Rogers, Chuck - T,G (1964, 65, 66) Rogers, Dale - QB (2003, 04) Rogers, Jesse - TE (1999, 2000) Rose, Don - (1967) Rose, George - T, G (1954, 55) Rosenburg, Bruce - WR (1968, 69) Ross, Dan - LB (1976, 77) Ross, Jim - G (1964) Ross, Joe - T (1976, 77) Rowley, James - DL (1978, 79) Rozar, John - LB (1983) Ruhle, Eric - WR (1998) Ruiz, James - OT (1972) Rupp, Hugh - DL (1978, 79) Ruse, Jerry - C (1953, 54, 55) Russell, Ed - T (1968) Russell, Harry - (1946, 47, 48, 49) Ryan, Andrew - S (2007) Ryan, Tom - T (1955, 56) Ryles, Richard - RB (1983, 84) - SSS -Saffold, S.T. - FL (1966) Salvadalena, Eddie - G (1951, 52) Samperio, David - OT (1991) Sanchez, Kenny - S (1998, 99, 2000) Sanchez - Corea, Tony - LB (1983, 84) Sanders, Deene - F (1962) Sanders, Herschel - T (1960) Sanders, Norman - (1935, 36, 37) Sandholdt, Karl - (1932, 33) Sandson, Larry - NG (1986, 87) Sanford, Will - F (1955) Sanger, Nick - T (1955, 56, 57) Santini, Rafael - LB (1985) Santos, Jason - OL (1997, 98) Sarkisian, Jack - (1939, 40) Sarlatte, Rich - TE (1989, 90, 91, 92) Satterfield, Gary - WR (1985, 86) Saunders, Al - S, CB (1966, 67, 68) Saunders, Fred - (1933) Savage, Dan - LB (1987, 88, 89, 90) Saxe, Alfred - (1923) Saxon, James - RB (1986, 87) Scarbrough, Donte - HB (1996, 97, 98, 99) Scattini, Gene - QB (1964) Schell, Wendell - T (1962) Schemmel, William - (1946, 47, 48) Schmid, Jason - QB (1988) Schreiber, Paul - H, E (1959, 61) Schweiger, Jeff - LB (1977, 78, 79, 80) Scialabba, Mike - LB (1987, 88, 89, 90) Scott, Dave - DL (1971, 72) Scott, Gerald - DL (1978, 79)

Scott, Ronnie - TB (1992) Scrivner, Mike - RB (1967, 68,69) Seaton, Travis - DB (1997, 98, 99, 2000) Sekoch, Hank - G (1954, 55, 56) Sensenbaugh, Dean - QB (1949, 50) Serpa, Bob - WR (1969) Serrano, Mario - NG (1988) Session, Michael - OG (1984, 85) Severance, Dan - OT (1979, 80, 91, 82) Severino, Al - T (1954, 55, 57) Seymour, Richard - TE (1984) Shackelford, Villaurel - RB (1978) Shanley, Bob - G (1968) Sharp, Jibri - OT, RB (2006) Shaver, Landon - LB (1991, 92, 93) Shaw, Gary - H (1955) Shepherd, Edell - WR (2000, 01) Sherrod, Samson - LB (1995, 97, 98, 99) Shetanian, Dee - (1932, 33, 34) Shinn, Bill - LB (1966) Shockley, Walt - RB (1967, 68) Shove, Dick - (1942) Shuirman, Jay - E (1960) Silberstein, David - PK (1997, 98) Siegwart, Ed - LB (1977, 78) Silva, Fred - (1947, 48, 49) Silveria, Al - (1929, 30) Silveria, Robert - (1929, 30) Simoni, Dario - (1934) Simione, Joe - OG (1992, 93) Simpson, Maurice - S (1993, 94) Simmons, Gavin - DT (1995) Simone, Ryan - OL (2006) Sims, Bob - OT (1977, 78) Sims, Greg - WR (1974, 75) Singleton, Jim - LB (1992, 93) Skillern, Rufus - WR (2002, 03, 04, 05) Slaton, Frank - RB (1967, 68, 69) Sloan, Rick - QB (1982) Small, Gerald - CB (1974, 75, 76, 77) Smally, Roy - RB (1981, 82) Smith, Bob - QB (1953) Smith, Freddie - CB (1988, 89, 90, 91) Smith, Gabe - WR (1989, 90) Smith, Greg - RB (1980) Smith, Hank - H (1955) Smith, Jack - (1939) Smith, John - (1948, 49) Smith, John - LB (2005) Smith, Joshua - DT (2002) Smith, Liam - DE (2007) Smith, Merwin - E (1958)




Through 2007, Omarr Smith played for four Arena Bowl winners and was the Arena Bowl XXI Defensive MVP.

Smith, Omarr - CB (1995, 96, 97, 98) Smith, P.L. - (1927) Smith, Spencer - DL (1988, 89, 90, 91) Smith, Tony - WR (1982, 84) Smylie, George - LB (1989, 90) Snell, Mike - OL (1994, 95) Snickles, Pat - G (1966) Snyder, Jean - G (1951) Sobrero, Craig - QB (1966) Solari, Gion - S (1997) Sonnickson, G. - (1928) Soong, Clarence - G (1955) Soong, Mel - H (1954, 55) Sophia, Dean - (1946, 47, 48) Sorba, John - G (1965) Sotelo, Tom - DT (1992, 93, 94, 95) Soto, Ed - H (1963) Souza, Frank - (1935) Spalding, Charles - (1933, 34) Sparks, Aylett - (1925, 26, 27) Sparks, Napoleon - TE (1977, 78) Spikes, Doug - PK (1988) Spilholtz, Ron - T (1957) Spitzer, Mike - E, T (1964, 66, 67) Staley, Hugh - (1938, 39) Stanger, Kendall - (1940, 41) Stansfield, John - (1947) Staples, Ezekiel - FB, LB (2002, 03, 04, 05) Staples, Osmar - OT (2003, 04) Starling, Kendrick - WR (2002, 03) Stark, L. - (1926) Starks, Demitris - LB (2000) St. Denis, Joe - T (1951) Stein, Mel - (1947, 48, 49) Stejskal, Tim - C (1985, 86) Stephen, Jim - OG (1971, 72) Stephenson, Bill - G (1955) Stern, Tom - (1953) Steunenberg, Grant - LB (1990, 91, 92) Stevens, Bryan - OG (1985) Stewart, Donald - RB (1985, 86, 87) Stewart, Floyd - (1931) Stewart, Jim - G (1957) Stewart, Mary - RB (1974, 75) Stivers, Jerry - G, C (1959, 60) Stockdale, E. James - (1934, 35) Stoddard, H. - (1928) Stokes, Herman - H (1953, 54) Stone, Robert - (1935, 36) Stonebarger, Larry - CB (1969, 70) Stonebraker, Joel - T,G (1967, 68) Stoner, Dick - (1926) Storaasli, Braden - LB (2007) Stonich, Tom - C (1966) Storey, Chuck - (1947) Strathy, Tom - T (1951) Stratton, Jack - (1927, 28, 29) Strauss, Kurt - OT (1995) Strode, Chris - WR (1980) Strubeck, Jared - PK (2005, 06, 07) Stubblefield, Mike - FB (1977) Stubbs, Donny - S (1983) Stults, Dick - F (1951, 52)

Smith, Michael - LB (2000, 01, 02, 03)

Sullivan, Carl - TE (1982, 83) Sumers, Dale - G (1951, 52, 53) Sundquist, Arthur - (1927) Sutro, John - T, G (1959, 60, 61) Sutton, Chris - WR (1980, 81) Swall, Scott - OT (1986, 87, 88) Swartzell, Bernard - (1934, 35) Swisher, Jason - LB (2007) Sykes, Bob - F (1950, 51) - TTT -Tafoya, Bob - E (1951) Tafralis, Adam - QB (2004, 05, 06, 07) Takasaka, J. - (1927) Taketa, Hash - G (1952) Tallant, Stan - C (1957, 58) Tana, Shibun - F (1964) Tardieu, Jim - NG (1974, 75, 76) Tandy, Chris - DE (1999, 2000) Tarver, Damon - OT (1987, 89, 89, 90) Tatley, Richard - G, T (1963, 64) Tatum, Keith - RB (1984, 85) Tautuaa, Joel - OG (2000, 01) Tautuaa, Salofi - OT (1992, 93, 94, 95) Taylor, Andrew - DL (1973) Taylor, Doulglas - (1932) Taylor, Eddie - CB (1989) Taylor, Jay - CB (1987, 88) Taylor, Jerry - F (1953) Taylor, John - G, LB (1966, 67) Taylor, Judson - (1934) Taylor, Ken - F (1961) Taylor, Ken - WR (1981, 82) Taylor, Teddy - NG (1985) Taylor, Woody - CB (1974) Teague, Don - C (1985, 87) Teague, Eugene - RB (1972) Teames, Bob - OG (1970, 71) Teames, Jim - OG (1970, 71) Teasley, Randy - LB (1980, 81) Templeton, Dick - E (1956, 57) Teresa, Tony - QB (1954, 55) Terry, George - (1939, 40, 46) Thibodeaux, Donald - CB (1992) Thomas, Blair - QB (1975) Thomas, Charles - CB (1989, 90) Thomas, Cortez - TE (1985, 86) Thomas, Dick - T (1953) Thomas, Eddie - CB (1989, 90) Thomas, Jewerl - RB (1978, 79) Thomas, Ken - S (1979, 80, 81, 82) Thomas, Lloyd - (1936, 37, 38) Thomas, Lowell - LB (1978) Thomas, Rodney - C (1962) Thomas, Shawn - CB (1988, 89, 90) Thompsen, Bill - E (1957) Thompson, Larry - S (2000, 01) Thompson, Melvin - DB (2002) Thompson, Paul - (1922, 23, 24, 25) Thompson, Ray - OT (1970, 71) Thompson, Tyson - TB (2004) Thornburg, Ron - RB (1981, 82) Thorne, Frank - (1929) Thornton, Mario - WR (1979, 80, 81) Tillman, Terrence - DB (2001, 02, 03) Ting, Dick - T (1953) Tisby, Dexter - WR (1978) Titchenal, Bob - C (1937, 38, 39)

Titchenal, Dave - QB (1937, 38, 39) Toccagino, Giovanni - TE (1996) Toensfeldt, John - OT (2003, 04, 05) Toews, Tim - OG (1974, 75, 76) Togisala, Don - FB (1988, 89) Tognetti, Paul - (1941) Tom, Mel - LB (1965, 66) Tompkins, Mike - E (1966, 67) Toomes, Rakine - CB (2004, 06) Topps, Vance - LB (1974, 75, 76, 77) Tornell, Deward - T (1938, 39, 40) Torres, A. - (1927) Townsend, Jamie - RB (1967, 68) Traina, Buddy - H (1949, 50) Trammer, Nick - OG, C (1989, 90, 91, 92) Travis, John - H (1964, 65) Traylor, Rod - DL (1979, 80) Tribble, Ron - S (1969, 70, 71) Triplett, Bob - CB (1976)



Dick Vermeil is the only football coach to win a Rose Bowl at the college level and a Super Bowl championship.


Trujillo, Bobby - F, H (1965, 66, 67) Truong, An - WR (1999, 2000) Tsarofski, Dimitri - DT (1982, 83) Tucker, Dwight - WR (1967, 68) Tucker, James - RB (1976, 77, 78, 79) Tucker, Mark - TE (1980) Tuliau, Evile - DE (1993) Tura, Harry - F (1962) Turner, Merlin - LB (1978, 79) Turpin, Brian - DT (1994) Tuua, Buick - DT (2004) Tuufuli, Cheyenne - LB (1978, 79, 80, 81) Tuufuli, Duke - OT (1977, 78) Tyler, Kevin - WR (1980, 81, 82) - UUU -Ucovich, Mitchell - (1937, 38) Ulm, Joe - F (1953, 55) Urbalejo, Tony - OT (1988) Urenda, Paul - OG (1979, 80) Uyeda, Tom - H (1957) - VVV -Vaita, Reno - OG (1972, 73, 74) Valdez, Joe - FB (1956, 57) Vallercamp, Vern - G (1949, 50, 51) Van Druten, Arthur - (1922) Vanderhoff, Keith - PK (1984)

VanderWende, Jim - G (1957) Vandygrift, Scott - OT (1999) Vaoifi, Simon - DT (1990, 91) Varelans, Paul - OT (1989) Vargas, Chip - TB (1990) Vasquez, Billy - E , LB (1966, 68) Vaughn, Elonte - WR (1999, 2000) Veatch, Matt - QB (1989, 91) Vedder, Christopher - DB (2005) Venuta, Vic - DL (1977, 78) Vermeil, Dick - QB (1956, 57) Vernes, Jim - LB (1968, 69) Vickery, Lloyd - G (1953) Viola, Amedeo - LB (1998) Volmer, Dick - OB (1956, 57) Volmer, Phil - OT (1968, 69) Voorhees, Clyde - (1935, 36, 37) Voris, Dick - (1947, 48) Vujevich, Matt - F (1951, 54) Vuniwai, Billy - FB (1991, 95, 96, 97) Vye, Brian - QB (1997, 98)

- WWW -Wacholz, Stan - QB, H, E (1950, 51, 52) Wadood, Ghalee - CB (1997, 98) Wadsworth, Don - T (1953, 54) Wagner, George - (1940) Walden, Juan - WR (2001, 02) Walker, Bill - H (1950, 52, 53) Walker, Gary - CB (1979, 80) Walker, LaMons - OL, TE (2000, 01, 02, 03)Walker, Randy - RB (1983, 84, 85, 86) Walker, Tony - S (1983, 84) Wallace, Alex - CB (2000, 01) Wallace, Marlin - DB (1973, 74) Walsh, Bill - E (1952, 53) Walsh, Jimmy - RB (1978, 79) Walsh, Mike - T (1961) Walsh, Patrick - HB (1993, 94, 95, 96) Walters, Brad - NG (1978) Ward, Ben - F (1964) Ward, Bob - (1942) Warner, Arthur - WR (1972) Warner, William - E (1965) Warren, Tenny - E (1967) Washington, Anthony - S (1990, 91, 92) Washington, DePorres - DL (1976, 77) Washingon, LeCarter - DL (1982) Washington, Marcus - LB (1994) Washington, Quincy - DB (2002) Wasick, Dave - DL (1972, 73, 74) Wasnick, Dan - H (1958) Watje, Bryan - TE (2004, 05) Watson, Bob - (1942) Watson, Burt - (1933, 34, 35) Watson, Milton - (1923) Watson, Ron - E (1958, 59) Wattenbarger, Lloyd - (1935, 36, 37) Wattenburger, Walter - (1928, 29) Watts, Al - T, C (1954, 55) Watts, Eric - F (1966) Watts, Richard - G (1965) Watts, Rich - LB (1966, 67, 68) Webb, Paul - H (1955) Webber, Richard - G (1963) Webster, Jim - G, QB (1965, 66) Webster, Stan - WR (1978, 79)

Letterwinners

Weiland, Roger - QB (1958) Weirath, Frank - RB (1968, 69) Welch, Mike - T (1962) Weldon, Larry - S (1983, 84, 85, 86) Wells, Mike - OT (1968, 69) Wells, Scott - WR (1987, 88) Wells, Tim - LB (1986, 87) Welton, Phil - T (1961) Wenberg, Ed - (1939, 40, 41) Wessman, Clarence - E (1953, 54, 55) West, Lyle - S (1997, 98) Wetsel, William - (1932, 33, 34) Whaley, Tom - G (1951) Wharton, Mickey - C (1968, 69) Wheat, Floyd - (1942) Wheelehan, Jim - T (1948, 49, 50) Whitaker, Deoncé - TB (1998, 1999, 2000, 01) Whitaker, Jerry - (1934) White, Richard - (1926) White, William - (1926, 27) Whitehurst, Todd - P (1991) Wiedenhoffer, Hans - (1941, 42, 46) Wight, Jerold - DL (1976, 77) Will, Jay - E (1967) Willard, Rand - RB (1977, 78) Willhite, Gerald - RB (1980, 81) Williams, Armahn - NG (1982, 83, 84) Williams, Dawaine - WR (1992, 94, 95) Williams, Gary - LB (1972, 73, 74) Williams, Jacobbi - WR (1993, 94)



The late Bill Walsh is a member of the Pro Football Hall of Fame.

Williams, Michael - LB (1991) Williams, Ray - CB (1982, 83) Williams, Terrance - WR (1984, 85) Williams, Terrance - WR (2007) Williams, Willie - H (1961, 62) Williamson, Cully - S (1977, 78) Williamson, Hugh - PK (1978, 79, 80) Williamson, Josh - TE (2004) Willis, Chris - S (1993, 94) Wills, Art - H (1955) Willis, Justin - DT (2006, 07) Wilson, Billy - E (1948, 49, 50) Wilson, Chip - TE (1978) Wilson, Eric - DB, LB (2003, 04, 05) Wilson, Jack - (1932, 34) Wilson, James - (1935, 39, 40) Wilson, Jeff - DL (1971, 72)

Wilson, Jess - (1936) Wilson, Solomon - DB (1999) Wince, Craig - OG (1981) Wing, Robert - (1935, 36) Winter, Herb - (1926) Wirtz, Wilbur - (1922) Wisch, Jason - C (1987, 88) Wiseman, Merlyn - T (1950) Wiser, Loren - G (1967) Witherspoon, Frank - S (1983, 84) Witzelberger, Jack - E (1951) Woffington, John - (1940) Wolfe, Delos - (1932, 33) Wolfsmith, Dave - E (1966) Woodard, Wavne - DL (1983, 84, 85, 86) Woodburn, Ken - LB (1979, 80, 81, 82) Wooden, Trevis - LB (1996, 97) Wooden, Tuati - WR (2000, 01, 02, 03) Woods, Brian - C (1989, 90) Woods, Mark - QB (1968, 69) Woods, Nate - LB (1986) Woodward, Jack - T, G (1960, 61) Wool, Jack - (1929, 30, 31, 32) Wool, Robert - (1931, 33) Wool, Wilbur - (1940, 41, 42) Woolsey, David - F (1965) Woolverton, Ron - QB (1956, 57) Wren, Ronaldo - (1930, 31, 33, 34) Wright, Henry Jr. - WR (1992) Wright, Jim - T (1958) Wright, Louie - CB (1973, 74) Wu, Charlie - (1989, 91) Wucinich, Jeff - OLB (1998, 99) Wulfing, Howard - (1932, 33) Wylie, Dennis - S (1977, 78) - YYY -Yagi, Tom - C (1951, 52, 53, 54) Yamasaki, Herb - G (1957, 58, 59, 60) Yeager, Bryan - DL (1999, 2000) Yeyna, Chuck - H (1958, 59) York, Mel - T (1951) Yost, Fred - T (1950) Young, Bob - C (1962) Young, Ray - (1960) - ZZZ -Zachary, Ralph - E (1953) Zajonc, Larry - LB (1973, 74) Zanotto, Al - DL (1976) Zeising, Dave - OT (1989, 90, 91, 92) Zentner, Jeff - OG (1988) Zermino, Ralph - DL (1973, 74, 75) Zerr, Blair - RB (1990, 91) Zetterquist, Herman - H (1937, 38, 39) Zimmerman, Dick - E (1951) Zimmerman, Fred - (1922, 23) Zimmerman, Leroy - F (1937, 38, 39)

Additions should be sent to: Lawrence Fan, Sports Information Director, San Jose State University, San Jose, CA 95192



Academic Honors

Academic All-America selections

- 1967 Al Saunders, DB, honorable mention
- 1967 Danny Anderson, DB, honorable mention
- 1975 Tim Toews, OG, first team
- 1981 Steve Clarkson, QB, second team
- 1982 Steve Clarkson, QB, honorable mention
- 2004 Kinji Green, DT, All-District VIII team
- 2005 Kinji Green, DT, All-District VIII team

Academic all-conference selections

(1987-1996 – Big West Conference) Top male student-athlete 1987 - Wayne Woodard, DT 1991 - Paul Franklin, CB 1994 - John Cotti, OT 1996 - Carl Dean, QB

(1996-present – Western Athletic Conference) Minimum 3.00 cumulative grade-point average; One-year of academic residency; Participation in 50 percent or more of the team's contests

1996 Carl Dean, QB Joe Furlow, PK

1997 James Ditch, DE Josh Parry, LB Jason Santos, OG

1999 Josh Parry, LB Tim Provost, OT

2000 Josh Parry, LB Tuati Wooden, WR

2001 Tuati Wooden, WR


2002 Kinji Green, DT Scott Rislov, QB


2003 Jeff Carr, PK Kinji Green, DT Zack Rance, S Scott Rislov, QB Ezekiel Staples, LB

2004 Jeff Carr, PK Kinji Green, DT Ezekiel Staples, LB John Booker, OG James T. Callier, FB Matt Castelo, LB 2005 David Giesen, OG Bobby Godinez, S Kinji Green, DT Ezekiel Staples, LB Chris Reese, LB Jared Strubeck, PK

2006 Jason Cain, TE Dante Collins, RB David Giesen, OG Aaron Gilbert, DT Grant Izokovic, LS Travis Jones, LB Nick Marchini, TE Chris Reese, LB

2007 Austin Carter, CB Dante Collins, RB Myles Eden, QB David Giesen, OG Aaron Gilbert, DT Carl Ihenacho, DE Grant Izokovic, LS Travis Jones, LB Mohamed Marah, RB Nick Marchini, TE Devin Newsome, CB Liam Smith, DE Braden Storaasli, LB Terrance Williams, WR Justin Willis, DT





Al Saunders

Danny Anderson

Tim Toews



Kinji Green

Steve Clarkson



2007 Academic All-WAC honorees Front row (left to right): Travis Jones, Justin Willis, Aaron Gilbert. Back row: Devin Newsome, Carl Ihenacho, Braden Storaasli, Mohamed Marah, Austin Carter. Not pictured: Dante Collins, Myles Eden, David Giesen, Grant Izokovic, Nick Marchini, Liam Smith, Terrance Williams.

Whitaker (1998-99-00-01).

RUSHING

43 (286 yards), by Nathan DuPree at

43 (253 yards), by Sheldon Canley at

296 (1,248 yards), by Sheldon Canley

602 (3,515 yards), by Deoncé Whitaker

AVERAGE ATTEMPTS PER GAME

26.9 (296 in 11 games), by Sheldon

24.1 (530 in 22 games), by Gerald

MOST YARDS GAINED RUSHING

300 (23 attempts), by LaDainian

1,577 (224 attempts), by Deoncé

3,515 (602 attempts), by Deoncé

Tomlinson, TCU, (10-9-99).

286 (43 attempts), by Nathan DuPree

164 (23 attempts), by Sheldon Canley

vs. Central Michigan (California Raisin

MOST ATTEMPTS

UNLV, (10-31-92),

UNLV, (9-22-90).

Game:

Season:

Career:

Season:

Career:

Game[.]

(1990).

(1998-01).

Canley (1990).

Willhite (1980-81).

at UNLV, (10-31-92).

Game, Opponent:

Bowl - 12-8-90).

Whitaker (2000).

Bowl Game:

Season:

Career:

AVERAGE YARDS GAINED PER GAME

Season:

157.7 (1,577 yards in 10 games), by Deoncé Whitaker (2000). Career:

107.5 (2,364 yards in 22 games), by Gerald Willhite (1980-81).

AVERAGE YARDS PER ATTEMPT

Game: (Minimum of 10 attempts) 19.6 (196 yards on 10 attempts), by Lamar Ferguson vs. Tulsa, (10-27-01).

(Minimum of 20 attempts) 12.1 (254 yards on 21 attempts), by Deoncé Whitaker at Stanford, (9-9-00).

(Minimum of 30 attempts) 8.2 (278 yards on 34 attempts), by Deoncé Whitaker at Hawai'i, (10-28-00).

Season: (Minimum of 80 attempts), 7.24 (688 yards on 89 attempts), by Harry Russell (1949).

(Minimum of 100 attempts) 6.97 (830 yards on 119 attempts), by Harry Beck (1950).

(Minimum of 200 attempts) 7.04 (1,577 yards on 224 attempts), by Deoncé Whitaker (2000).

Career: (Minimum of 300 attempts) 5.83 (3,515 yards on 602 attempts), by Deoncé Whitaker (1998-99-00-01).

MOST TOUCHDOWNS SCORED BY RUSHING

Game:

- 4, by Lamar Ferguson, at Illinois (9-21-02), 4, by Jarmar Julien, vs. Tulsa, (10-27-01),
- at Nevada, (10-28-00), 4, by Deoncé Whitaker,
 - vs. UTEP, (10-14-00),
- vs. Saint Mary's, (9-18-99), 4, by Nathan DuPree,
- at Pacific, (11-14-92), 4, by Johnny Johnson, Jr.,
- at New Mexico State (9-3-88), 4, by Joe Ulm,
- at Brigham Young, (9-25-53), 4, by Dick Stults,
 - vs. Brigham Young, (11-7-52).
- Season:
 - 15, by Deoncé Whitaker (2000), 15, by Johnny Johnson, Jr. (1988).
- Career:
- 33, by Deoncé Whitaker (1998-99-00-01).

PASSING

MOST ATTEMPTS

Game[.]

66 (28 completions), by Scott Rislov at Stanford (9-6-03).

Game, Opponent:

75 (44 completions), by Colt Brennan, Hawai'i (10-12-07).

Bowl Game:

62 (43 completions), by Steve Clarkson vs. Toledo, (California Bowl - 12-19-81). Season:

449 (275 completions), by Scott Rislov (2002).

Career: 1,118 (600 completions), by Ed Luther (1976-77-78-79).

HIGHEST PERCENTAGE OF PASS **COMPLETIONS**

Game: (Minimum of 15 attempts) 87.5 (14 of 16), by Adam Tafralis vs. Stanford, (9-9-06).

(Minimum of 25 attempts) 80.8 (21 of 26), by Marcus Arroyo vs. Nevada (11-10-01).

(Minimum of 35 attempts) 81.8 (36 of 44), by Scott Rislov at Ohio State (10-12-02).

Game, Opponent: 82.6 (19 of 23), by Craig Krenzel, Ohio State (10-12-02).

Bowl Game: 69.3 (43 of 62), by Steve Clarkson

vs. Toledo (California Bowl - 12-19-81). Season:

65.6 (181 of 276), by Adam Tafralis (2006).

Career:

60.5 (536 of 886), by Scott Rislov (2002-03).

COMPLETING 80 PERCENT OR MORE OF ONE'S PASSES IN A GAME

Season: 3, by Adam Tafralis (2006). Career: 4 (3 in 2006, 1 in 2007), by Adam Tafralis (2004-05-06-07).

COMPLETING 60 PERCENT OR MORE OF ONE'S PASSES IN A **SEASON**

Career: 2 (2006, 2007), by Adam Tafralis (2004-05-06-07)

MOST PASSES COMPLETED Game:

36 (44 attempts), by Scott Rislov at Ohio State (10-12-02). Game, Opponent:

44 (75 attempts), by Colt Brennan, Hawai'i (10-12-07).

Bowl Game: 43 (62 attempts), by Steve Clarkson

vs. Toledo (California Bowl - 12-19-81). Season:

243 (408 attempts), by Mike Perez (1987).

Career:

603 (1,027 attempts), by Adam Tafralis (2004-05-06-07).

Individual Records



Individual Records

MOST YARDS GAINED PASSING

Game:

543 (28 of 39), by Scott Rislov at UTEP (11-8-03).

Game, Opponent: 545 (44 of 75), by Colt Brennan,

Hawai'i (10-12-07). Bowl Game:

467 (43 of 62), by Steve Clarkson

vs. Toledo (California Bowl, 12-19-81). Season:

3,260 (243 of 408), by Mike Perez (1987).

Career:

7,548 (603 of 1,027) by Adam Tafralis (2004-05-06-07).

MOST PASSING TOUCHDOWNS

Game:

7, by Scott Rislov at UTEP (11-8-03). Game, Opponent:

5, by Ryan Dinwiddie, Boise State (10-24-03),

5, by Luke McCown, Louisiana Tech (10-6-01).

Bowl Game:

3, by Steve Clarkson vs. Toledo (California Raisin Bowl - 12-19-81), 3, by Mike Perez vs. Miami (Ohio) (California Bowl - 12-13-86), 3, by Adam Tafralis vs. New Mexico (New Mexico Bowl - 12-23-06).

Season:

25, by Steve Clarkson (1981).

Career:

59, by Steve Clarkson (1979-80-81-82).

LONGEST PASSING TOUCHDOWN

95 yards, by Matt Veatch to Byron Jackson at Minnesota, (9-14-91).

MOST INTERCEPTIONS THROWN

Game: 6, by Ivan Lippi vs. Fresno State, (11-21-70), 6, by Pat Casey vs. New Mexico, (11-1-69), 6 by Kan Berry at Freeno State

6, by Ken Berry at Fresno State, (11-20-65).

Bowl Game:

5, by Steve Clarkson vs. Toledo, (California Bowl - 12-19-81).

Season:

24, by Steve Clarkson (1981),

24, by Ed Luther (1978),

24, by Craig Kimball (1972).

Career:

57, by Craig Kimball (1972-73-74).

FEWEST INTERCEPTIONS THROWN

Season: (Minimum of 100 attempts) 1 (1 in 124 attempts), by Bob Frasco (1983).

(Minimum of 400 attempts) 5 (5 in 437 attempts), by Scott Rislov (2003).

Career: (Minimum of 400 attempts) 12 (12 in 511 attempts), by Bob Frasco (1983-84).

PASSING EFFICIENCY

Game: (Minimum of 15 attempts) 298.02, by Marcus Arroyo vs. Nevada (11-10-01).

Bowl Game: (Minimum of 15 attempts) 213.63, by Adam Tafralis vs. New Mexico (New Mexico Bowl - 12-23-06).

Season: (Minimum of 15 attempts per game played)

160.12, by Jeff Garcia (1991).

Career: (Minimum of 300 passing attempts)

133.7, by Ralph Martini (1989-90).

TOTAL OFFENSE

MOST PLAYS

Game:

67 (1 rushing, 66 passing) by Scott Rislov at Stanford, (9-6-03). Bowl Game:

68 (6 rushing, 62 passing), by Steve Clarkson vs. Toledo, (California Bowl -12-19-81).

Season:

485 (98 rushing, 387 passing), by Bob Frasco (1984).

Career:

1,405 (518 rushing, 887 passing), by Jeff Garcia (1991-92-93).

MOST YARDS GAINED

Game:

536 (28 rushing, 508 passing), by Mike Perez at Pacific, (10-25-86).

Bowl Game:

464 (minus-3 rushing, 467 passing), by Steve Clarkson vs. Toledo, (California Bowl - 12-19-81).

Season: 3,213 (minus-47 rushing, 3,260

passing), by Mike Perez (1987). Career: 8,111 (563 rushing, 7,548 passing),

by Adam Tafralis (2004-05-06-07).

AVERAGE YARDS PER GAME Season:

329.9 (2,969 yards in 9 games), by Mike Perez (1986).

Career:

309.1 (6,182 yards in 20 games), by Mike Perez (1986-87).

AVERAGE YARDS GAINED PER PLAY

Game: (Minimum of 20 plays) 19.6 (333 yards on 21 plays), by Dale Rogers vs. Rice, (10-2-04).

Season: (Minimum of 1,000 yards) 7.1 (3,213 on 450 plays), by Mike Perez (1987).

Career: (Minimum of 2,000 yards) 7.1 (6,182 yards on 875 plays), by Mike Perez (1986-87).

MOST TOUCHDOWNS SCORED AND RESPONSIBLE FOR

Game:

7 (passed for 7), by Scott Rislov at UTEP, (11-8-03).

Season:

30 (scored 5 and passed for 25), by Steve Clarkson (1981).

Career:

68 (scored 12 and passed for 56), by Steve Clarkson (1979-80-81-82).

PASS RECEIVING

MOST RECEPTIONS

Game: 15 (179 yards), by Tuati Wooden, vs. Tulsa (11-22-03), 15 (255 yards), by Steven Pulley, at Stanford (10-2-99), 15 (203 yards), by Guy Liggins, vs. Fresno State, (10-4-86). Game, Opponent: 16 (133 yards), by Paul Dombrowski, New Mexico State (11-19-05). Bowl Game:

18 (124 yards), by Gerald Willhite vs. Toledo, (12-19-81).

Season:

85 (1,183 yards) by Kevin Jurovich (2007).

Career:

149 (2,191 yards) by Guy Liggins (1986-87).

MOST YARDS RECEIVING

Game: 269 (9 receptions), by Edell Shepherd vs. Nevada, (11-10-01). Game, Opponent: 326 (12 receptions), by Nate Burleson, Nevada, (11-10-01). Bowl Game: 152 (9 receptions), by Mervyn Fernandez vs. Toledo, (California Raisin Bowl, 12-19-81).

www.sjsuspartans.com

MOST 100-YARD RECEIVING GAMES Season: 7, by Edell Shepherd, (2001). Career: 10, by Edell Shepherd (2000-01), 10, by Stacey Bailey (1978-81). MOST TOUCHDOWNS RECEIVING Game: 3, by James Jones, at Washington, (9-2-06), 3, by Courtney Anderson, at UTEP, (11-8-03), 3, by Edell Shepherd, vs. Nevada, (11-10-01), 3, by Oliver Newell, at UNLV, (11-22-97), vs. Hawai'i (11-15-97), vs. Colorado State (10-11-97), 3, by Tony Smith at California, (9-29-84), 3, by Ken Taylor vs. Santa Clara, (11-16-82),3, by Tim Kearse at Stanford, (9-18-82), 3, by Stacey Bailey at Fresno State, (10-3-81), 3, by Mervyn Fernandez at Fresno State (10-3-81), 3, by Gerald Willhite at California, (9-26-81), 3, by Mark Nichols at CS Long Beach, (10-27-79), 3, by Rick Parma at Pacific, (11-11-78). Game, Opponent: 3, by Jeb Putzier, Boise State (11-17-01), 3, by Ryan Dennard, Arizona State (9-29-01), 3, by Alex Van Dyke, Nevada (11-18-95). Bowl Game: 3, by Mervyn Fernandez vs. Toledo, (12-19-81). Season: 14, by Edell Shepherd (2001). Career: 18, by Edell Shepherd (2000-01). ALL-PURPOSE RUNNING Game: 355 (80 rushing, 201 receiving, 10 punt

Season:

Career:

1,500 (82 receptions), by Edell

2,223 (123 receptions), by Stacey Bailey

Shepherd (2001).

(1978-79-80-81).

355 (80 rushing, 201 receiving, 10 punt returns, 64 kickoff returns), by Charles Pauley, vs. Nevada, (11-10-01). Bowl Game:

243 (164 rushing, 44 receiving, 35 kick-

off returns), by Sheldon Canley vs. Central Michigan, (California Raisin Bowl, 12-8-90).

Season:

2,513 (1,201 rushing, 353 receiving, 959 kickoff returns), by Sheldon Canley (1989).

Career:

5,596 (3,515 rushing, 225 receiving, 1,856 all returns), by Deoncé Whitaker (1998-01).

SCORING

MOST POINTS SCORED

Quarter: 18, by Jarmar Julien, at Nevada (10-28-00, 4th quarter), 18, by Casey Le Blanc, vs. Hawai'i (11-6-99, 4th quarter), 18, by Deoncé Whitaker, vs. Saint Mary's (9-18-99, 1st quarter). Game: 30 (5 touchdowns), by Deoncé Whitaker, vs. Saint Mary's (9-18-99). Bowl Game: 20 (3 touchdowns, 1 2-pt. PAT), by Mervyn Fernandez, vs. Toledo (California Bowl, 12-19-81). Season: 116, by Johnny Johnson, Jr. (1988). Career: 236, by Joe Nedney (1991-92-93-94). MOST TOUCHDOWNS SCORED Game: 5, by Deoncé Whitaker vs. Saint Mary's

(9-18-99). Season: 19, by Johnny Johnson, Jr. (1988). Career: 36, by Deoncé Whitaker (1998-99-00-01).

MOST WAYS TO SCORE A TOUCHDOWN

Career: 5 (rushing, receiving, kickoff return, interception return, punt return), by Trestin George (eight TD's in 2002-03-04-05), 5 (rushing, receiving, kickoff return, interception return, punt return), by Walt Roberts (13 TD's in 1961-62-63).

MOST FIELD GOALS MADE Game:

3, by Jared Strubeck at Louisiana Tech (11-17-07), vs. New Mexico State (11-10-07), at Washington (9-2-06), vs. Nevada (10-1-05),

3, by Jeff Carr vs. Grambling State, (8-23-03), 3, by Nick Gilliam vs. Fresno State, (11-23-02),3, by David Silberstein vs. New Mexico, (9-26-98), 3, by Joe Furlow vs. Pacific, (10-28-95), 3, by Joe Nedney vs. Southwestern Louisiana, (9-24-94), at UNLV, (10-31-92), at Wyoming, (10-3-92), vs. Pacific, (10-19-91), 3, by Sergio Olivarez at Utah State, (10-31-87), at UNLV, (10-18-87), vs. Utah State, (10-11-86), 3, by Tony Brown vs. CS Long Beach, (10-10-84), 3, by Randy Johnson vs. CS Fullerton, (9-24-77), 3, by Lou Rodriguez at Stanford, (9-27-75), at New Mexico, (10-12-74), 3, by Ron Ploger at Hawai'i, (11-24-73). Season: 16 (16 of 30), by Lou Rodriguez (1975). Career: 39 (39 of 70), by Joe Nedney (1991-92-

LONGEST FIELD GOAL MADE Game: 60 yards by Joe Nedney at Wyomi

93-94).

60 yards by Joe Nedney at Wyoming, (10-3-92).

MOST FIELD GOALS MADE 50 OR MORE YARDS

Game: 1, by several, last by Joe Furlow (50 yards, 10-14-95). Season:

2, by Tony Brown (1985). Career:

2, by Tony Brown (1984-85).

MOST CONSECUTIVE FIELD GOALS MADE

Game: 3, by several, last by Jared Strubeck at Washington (9-2-06). Season:

10, by Joe Nedney (1992).

MOST KICKING PAT'S

Game: 10 (10 of 10), Jeff Carr vs. Rice (10-2-04). Game, Opponent: 10 (10 of 10), Tyler Jones, Boise State (10-24-03).

Individual Records





Individual Records

Season:

43 (43 of 46), by Mike Berg (1981). Career: 139 (139 of 153), by Mike Berg (1979-

80-81-82).

MOST CONSECUTIVE KICKING PAT'S

Game:

10 (10 of 10), Jeff Carr vs. Rice (10-2-04), Game, Opponent: 10 (10 of 10), Tyler Jones, Boise State (10-24-03).

Season:

40 (40 of 40) by Jeff Carr (2004). Career:

52 (12 in 2003, 40 in 2004), by Jeff Carr (2003-04).

MOST KICK SCORING POINTS

Game:

16 (3 FG's, 7 PAT's), by Joe Nedney vs. Pacific, (10-19-91). Season:

86, by Sergio Olivarez (1986).

Career:

236, by Joe Nedney (1991-92-93-94).

PUNTING

MOST PUNTS

Game: 17 (630 yards), by Jim Vernes at Wyoming, (10-25-69).

Season:

82 (3,105 yards), by Joe Hicks (1972). Career:

249 (9,669 yards), by Jeff Cunningham (1973-74-75-76).

MOST PUNTING YARDS

Game:

630 yards (17 punts), by Jim Vernes at Wyoming, (10-25-69).

Season:

3,105 yards (82 punts), by Joe Hicks (1972).

Career:

9,747 yards (243 punts), by Waylon Prather (2004-05-06-07).

AVERAGE YARDS PER PUNT

Game: (Minimum of 5) 56.8 (341 yards on 6 punts), by Joe Furlow at Air Force, (8-31-96).

Season: (Minimum of 40) 44.0 (2,510 yards on 57 punts), by Tim Morgan (1999).

Career: (Minimum of 80) 42.7 (3,545 yards on 83 punts), by Joe Furlow (1995-96).

LONGEST PUNT

80 yards, by Leroy Zimmerman vs. UC Santa Barbara, (10-14-38).

MOST PUNTS 60 OR MORE YARDS Game:

3 (71, 74, 72), by Joe Furlow at Air Force, (8-31-96). Season: 7, by Joe Furlow (1996).

PUNT RETURNS

MOST PUNT RETURNS

Game: 9 (45 yards), by Scott Wells vs. UNLV (10-15-88). Season: 46 (265 yards), by Scott Wells (1988).

46 (265 yards), by Scott Wells (1988). Career: 83 (493 yards), by K.C. Clark (1983-84-

83 (493 yards), by K.C. Clark (1983-84-85-86).

MOST PUNT RETURN YARDAGE

```
Game:
```

150 (7 returns) by Omarr Smith at UTEP, (10-18-97).

Season:

366 yards (37 returns) by Heshimu Colar (1990).

Career:

575 (60 returns) by Jimmie Lassiter (1970-71-72).

MOST PUNTS RETURNED FOR A TOUCHDOWN

Game:

1, by several, last by Dwight Lowery vs. Hawai'i, (10-12-07).

Season:

1, last by Dwight Lowery (2007). Career:

2, by Omarr Smith (1997-98), 2, by Jimmie Lassiter (1970-72).

LONGEST PUNT RETURN FOR A TOUCHDOWN

91 yards by Jerry Colletto at Oregon, (11-2-63).

KICKOFF RETURNS

MOST KICKOFF RETURNS Game: 9 (149 yards), by Sheldon Canley at Miami (Fla.), (10-14-89).

Season: 51 (1,214 yards), by Deoncé Whitaker (1998). Career: 77 (1,800 yards), by Sheldon Canley (1988-89-90).

MOST KICKOFF RETURN YARDAGE Game:

205 yards (5 returns), by James Reed vs. Wyoming (10-5-96).

Season:

1,214 yards (51 returns), by Deoncé Whitaker (1998).

Career:

1,837 yards (74 returns), by Deoncé Whitaker (1998-99-00-01).

MOST KICKOFF RETURNS FOR A TOUCHDOWN

Season:

- 2, by Charles Pauley (2002),
- 2, by Jimmie Lassiter (1970).

Career:

- 2, by Trestin George (2002-03-04-05),
- 2, by Charles Pauley (2001-02),
- 2, by Sheldon Canley (1988-89-90),
- 2, by Jimmie Lassiter (1970-72),
- 2, by Walt Roberts (1961-63).

LONGEST KICKOFF RETURN FOR A TOUCHDOWN

102 yards by Jimmie Lassiter at California, (9-25-71), 100 yards by Tim Kearse vs. CS Long Beach, (10-16-82), 100 yards by Bob Triplett at California, (10-2-76).

INTERCEPTION RETURNS

MOST PASS INTERCEPTIONS Game:

 by Dwight Lowery vs. Cal Poly (9-23-06),
 by Josh Powell vs. Idaho (11-26-05),
 by Gerald Jones at Stanford (9-14-02),

3, by Omarr Smith vs. Hawai'i (11-15-97),

3, by Troy Jensen vs. Louisiana Tech, (10-23-93),

3, by Don Dambacher vs. Mexico (9-10-49).

Game, Opponent:

3, by Nate Kvamme, Colorado State (10-11-97).

Season:

9, by Dwight Lowery (2006).

www.sjsuspartans.com

- 14, by Gerald Jones (2002-03),
- 14, by Sherman Cocroft (1982-83),
- 14, by Ken Thomas (1979-80-81-82).

MOST CONSECUTIVE GAMES WITH AN INTERCEPTION

- 4, Dwight Lowery (2006),
- 4, Gerald Jones (2002),
- 4, Sherman Cocroft (1983).

MOST INTERCEPTION YARDAGE

Game:

Career:

- 99, by Gerald Jones vs. Nevada, (9-18-03).
- Game, Opponent: 178, by Tommy Williams, Cal State Fullerton (1988).
- Season:
- 178, by Gerald Jones (6 interceptions) (2003).

Career:

391 (14 interceptions), by Ken Thomas (1979-80-81-82).

MOST INTERCEPTIONS RETURNED FOR A TOUCHDOWN

Game:

1, by many, last by Dwight Lowery vs. Hawai'i, (10-12-07). Game, Opponent: 2, by Nate Kvamme, Colorado State (10-11-97), 2, by Tommy Williams, Cal State Fullerton (11-12-88). Season: 3, by Ken Thomas (1979). Career: 5, by Ken Thomas (1979-80-81-82).

TACKLES

MOST TOTAL TACKLES Game: 27 (15 primary & 12 assists) by Frank Manumaleuga at Colorado (9-23-78). Game, Opponent: 23 (9 unassisted, 14 assisted) by Del Lyles, Utah State (9-28-91). Bowl Game: 18 (11 primary & 7 assists) by Matt Castelo vs. New Mexico (New Mexico Bowl, 12-23-06), 18 (12 primary & 6 assists) by Yepi Pauu vs. Eastern Michigan (California Bowl, 12-12-87),

18 (14 primary & 4 assists) by Dave Chaney vs. Memphis State (Pasadena Bowl, 12-18-71).

Season:

232 (107 primary & 125 assists) by Randy Gill (1977).

Career:

527 (297 primary & 230 assists) by Dave Chaney (1969-70-71).

MOST PRIMARY TACKLES

Game: 21, by Dave Chaney vs. Fresno State, (11-21-70). Game, Opponent: 15, by Donnell Porter, UNLV, (10-31-92). Season: 125, by Dave Chaney (1970). Career: 297, by Dave Chaney (1969-70-71).

MOST ASSISTED TACKLES

Game: 18, by Ezekiel Staples vs. Rice (10-2-04),18, by Randy Gill at California (10-1-77). Game, Opponent: 16, Chris Tsangaris, Long Beach State (9-21-91). Season: 125, by Randy Gill (1977). Career: 230, by Dave Chaney (1969-70-71).

MOST TACKLES FOR LOSS Game:

6.0, by Bob Overly, vs. UNLV (9-5-81). Game, Opponent: 5.0, by Willie Howard, Stanford (10-2-99).Season: 24.5, by Bob Overly (1981). Career: 40.5, by Lyneil Mayo (1989-90).

MOST QUARTERBACK SACKS Game:

4.0, by Raymond Bowles, vs. UNLV (11-2-91), 4.0, by Lyneil Mayo, at Stanford (9-30-89). Game, Opponent: 5.0, by Danilo Robinson, Utah State (9-30-95). Season: 17.0, by Bob Overly (1981). Career: 29.5, by Lyneil Mayo (1989-90).

MOST FORCED FUMBLES

Individual Records

Game: 2, by Philip Perry at Hawai'i (11-02-02),2, by Philip Perry at Washington (9-07-02). Bowl Game: 2, by Matt Castelo (New Mexico Bowl, 12-23-06). Season: 7, by Philip Perry (2002).

MOST FUMBLES RECOVERED Season:

5, by Rayford Roberson (1976). Career: 11, by Rayford Roberson (1975-78), 11, by Carl Ekern (1972-75).

MOST PASSES DEFENSED

(Interceptions + Passes Broken Up) Game: 4, by Dwight Lowery, vs. Cal Poly (2006), 4, by Gerald Jones, vs. Stanford (2003). Game, Opponent: 4, by Kevin Millhouse, Hawai'i (11-3-01),4, by Lawson, Long Beach State (10-13-90).Season: 23, by Omarr Smith (1997). Career:

44, by Omarr Smith (1995-96-97-98).





Team Records

WINS

MOST WINS Season:

MOST CONSECUTIVE WINS

Season: 13 (1939). Two seasons: 13 (12-4-37 through 11-27-38), 13 (9-23-40 through 9-26-41).

13 (1939).

MOST HOME WINS

Season: 10 (1939).

MOST ROAD WINS Season: 7 (7 wins, 0 losses), (1940).

MOST CONSECUTIVE HOME WINS

Season: 10 (1939). Two seasons: 16 (9-23-38 through 11-30-39).

MOST CONSECUTIVE ROAD WINSSeason:7 (1940).Multiple seasons:11 (9-24-39 through 10-24-41).

RUSHING

MOST ATTEMPTS

 Game:
 71, vs. Santa Clara (10-7-50).

 Opp., game:
 81, by Rice (10-16-99).

 Season:
 509 (1971).

 Opp., season:
 606 (1998).

MOST YARDS GAINED RUSHING

 Game:
 487, vs. UC Santa Barbara (10-21-49).

 Opp., game:
 570, by Rice (10-2-04).

 Season:
 2,478 (1952).

 Opp., season:
 3,110 (1998).

AVERAGE RUSHING YARDS GAINED PER GAME

Season: 275.4 (1952). Opp., season: 259.2 (1998).

AVERAGE YARDS GAINED PER ATTEMPT

Game: 11.3 (464 yards on 41 attempts), vs. Tulsa (10-27-01). Opp., game: 9.0 (559 yards on 62 attempts), by Washington (11-16-96). Season: 5.6 (1952). Opp., season: 5.4 (1996).

MOST RUSHING TOUCHDOWNS

13, vs. Mexico (9-10-49).
8, by Rice (10-2-04),
8, by Boise State (11-13-04).
41 (1952).
45 (2005).

PASSING

MOST PASSES ATTEMPTED	
Game:	67, at Stanford (9-6-03).
Opp., game:	75, by Hawai'i (10-12-07).
Bowl game:	63, vs. Toledo (12-19-81).

Season: 483 (2002). Opp., season: 475 (2002).

MOST PASSES COMPLETED

 Game:
 36, at Ohio State (10-12-02).

 Opp., game:
 44, by Hawai'i (10-12-07).

 Bowl game:
 43, vs. Toledo (12-19-81).

 Season:
 290 (2002).

MOST PASSING YARDS

Game:547, at UTEP (11-8-03).Opp., game:565, by Nevada (11-10-01).Season:3,719 (1987).Opp., season:3,906 (2002).

AVERAGE PASSING YARDS GAINED PER GAME

Season:338.1 (1987).Opp., season:300.5 (2002).

MOST PASSING TOUCHDOWNS

7, at UTEP (11-8-03),
7, at Fresno State (10-3-81).
5, by Fresno State (11-20-99).
27, (1981, 1990).
32, (2002).

HIGHEST PERCENTAGE OF PASSES COMPLETED

(Minimum of 20 pass attempts)		
Game:	82.1 (23 of 28), vs. Nevada (11-10-01).	
Opp., game:	83.3 (20 of 24), by California (9-7-96).	
Season:	60.5 (276 of 456), (1986).	
Opp., season:	62.9 (256 of 407), (2005).	

MOST PASSES HAD INTERCEPTED

Game:	6, vs. Fresno State (11-21-70),
	6, vs. New Mexico (11-1-69),
	6, at Fresno State (11-20-65).
Season:	30 (1969).
Opp., season:	33 (1949).

FEWEST PASSES HAD INTERCEPTED

Season: 6 (2003). Opp., season: 6 (1999), (1962), (1956).

TOTAL OFFENSE

MOST PLAYS

Game:	106, at CS Long Beach (10-27-79).
Opp., game:	101, by Hawai'i (10-12-07),
	101, by California (10-6-90).
Season:	974 (1978).
Opp., season:	993 (2002).

MOST YARDS GAINED

Game:849, vs. Nevada (11-10-01).Opp., game:791, by Nevada (11-10-01).Season:5,295 (1986).Opp., season:6,414 (2002).

AVERAGE YARDS GAINED PER PLAY

Game:	10.7, at Pacific (11-13-76).
Opp., game:	9.3, by Nevada (11-10-01).

Team Records



Season: 7.6 (1986). Opp., season: 6.9 (1996, 2001).

AVERAGE YARDS GAINED PER GAME

Season: 481.4 (1986). Opp., season: 500.8 (2001).

FIRST DOWNS

MOST FIRST DOWNS

Game:	35, vs. Nevada (11-10-01),
	35, at Pacific (11-18-86).
Opp., game:	35, by Colorado (9-11-99).
Season:	265 (1986, 11 games).
Opp., season:	320 (2002, 13 games).

FEWEST FIRST DOWNS

Game:	4, at Arizona State (9-15-84).
Opp., game:	4, by UNLV (11-19-88).

SCORING

MOST POINTS SCORED

Quarter:	35 (second quarter), at UTEP (11-8-03).
Opp., quarter:	35 (first quarter), by Baylor (9-10-94).
Half:	48 (1st half, 13-35), at UTEP (11-8-03).
Opp., half:	49 (1st half, 35-14), by Baylor (9-10-94).
Game:	70, vs. Rice (10-2-04),
	103, vs. Mexico (9-10-49).
Opp., game:	79, by Stanford Frosh (1923),
	77, by Boise State (10-24-03).
Season:	390 (1987, 11 games),
	457* (1949, 12 games).
Opp., season:	469 (2005, 11 games).
	-

MOST TOUCHDOWNS SCORED

Game:	10, vs. Rice (10-2-04),
	10, at UTEP (11-8-03),
	16, vs. Mexico (9-10-49).
Opp., game:	10, by Boise State (10-24-03),
	10, by Stanford (9-21-68).
Season:	53 (24 rushing, 27 passing, 1 kickoff
	return, 1 interception return) (1990),
	71* (1949).
Opp., season:	65 (2005).

* - includes a 103-0 win over the University of Mexico

MOST TOUCHDOWNS SCORED BY RUSHING AND PASSING

Season: 51 (1990). Opp., season: 62 (2005).

HIGHEST SCORING TIE

Game: 48-48, vs. Utah State (9-10-79).

LOWEST SCORING TIE

Game: 0-0, 10 times, last at Fresno State (11-14-41).

ONE-SIDED WIN

Game: 59-0, vs. College of Idaho (9-20-37).

ONE-SIDED LOSS

Game: 79-0, by Stanford Frosh (1923).

COME-FROM-BEHIND WIN

Game: 70-63 (trailed 34-7 in the second quarter), vs. Rice (10-2-04).

MOST POINTS SCORED BY TWO TEAMS

Quarter:61 (fourth quarter - San Jose State 34, Hawai'i 27),
(11-5-99).Half:71 (second half - San Jose State 42, Rice 29),

(11-5-99).

Game: 133 (San Jose State 70, Rice 63), (10-2-04).

FEWEST POINTS ALLOWED

Season: 29 (1939).

FEWEST TOUCHDOWNS ALLOWED

Season: 3 (1939).

MOST SHUTOUTS

Season: 8 (1939).

MOST CONSECUTIVE GAMES SCORING

135 (9-23-72 through 9-8-84).

KICK SCORING

MOST FIELD GOALS MADE

Game:	3, 19 times, last at Louisiana Tech (11-17-07).
Opp., game:	5, at Utah State (9-21-85).
Season:	16 (1975).

MOST KICKING PAT'S

Game:	10, vs. Rice (10-2-04).
Opp., game:	10, by Boise State (10-24-03).
Season:	47 (1990), (1949).
Opp., season:	58 (2005).

CONSECUTIVE KICKING PAT'S

10, vs. Rice (10-2-04).
10, by Boise State (10-24-03).
40, (40 for 40), 2005.
58, (12 for 12, 40 for 40, 6 for 6), 2003-05,
58, (2 for 2, 33 for 33, 23 for 23), 1997-99.

PUNTING

MOST PUNTS

 Game:
 17 (630 yards), at Wyoming (10-25-69).

 Season:
 85 (3,228 yards), (1972).

 Opp., season:
 92 (3,677 yards), (1981).

FEWEST PUNTS

Game:	1, last at Louisiana Tech (10-6-01).
Opp., game:	0, last by Hawai'i (11-18-06).
Season:	34 (1,444 yards), (1960).
Opp., season:	33 (1,356 yards), (2001).

MOST PUNTING YARDS

Game:	630 y
Season:	3,233

630 yards (17 punts), at Wyoming (10-25-69). 3,233 (78 punts), (1971).



Team Records

KICKOFF RETURNS

MOST KICKOFF RETURNS

14 (200 yards) at BYU (11-25-67). Game: Season: 64 (1,472 yards), (1998).

MOST KICKOFF RETURN YARDAGE

220 (6 returns) vs. Wyoming (10-5-96). Game: 208 (5 returns) by UTEP (10-16-01). Opp., game: Season: 1,472 (64 returns), (1998).

PUNT RETURNS

MOST PUNT RETURNS

8 (57 yards) vs. Utah State (10-11-86). Game: 52 (293 yards), (1988). Season:

MOST PUNT RETURN YARDAGE

Game: 150 (7 returns) at UTEP, (10-18-97). 445 (51 returns), (1990). Season:

DEFENSE

FEWEST YARDS ALLOWED

Game:	Minus-11 vs. Mexico (12-4-48),
	5, vs. Texas A&I (9-18-39).
Opp., game:	39, by Wyoming (10-25-69).
Season:	927 (1939).

FEWEST YARDS ALLOWED PER GAME 71.3 (1939).

Season:

FEWEST RUSHING YARDS ALLOWED

Minus-49, vs. San Diego State (11-6-71). Game: Minus-52, by Wyoming (11-4-67). Opp., game: Season: 724 (1986).

FEWEST PASSING YARDS ALLOWED

Game: Opp., game: Season:

Minus-25, vs. Fresno State (11-24-39). 3, by Oregon (9-20-75). 727 (1953).

FEWEST PASSING YARDS ALLOWED PER GAME Season: 88 (1953).

INTERCEPTIONS

MOST INTERCEPTIONS

Game:	6, vs. Hawai'i (11-15-97),
	6, vs. Louisiana Tech (10-23-83).
Season:	33 (481 yards), (1949).

MOST INTERCEPTION YARDAGE

Game:	153, at SMU (10-7-00).
Opp., game:	205, by CS Fullerton (11-12-88).
Season:	481 (33 interceptions), (1949).

INTERCEPTIONS RETURNED FOR A TOUCHDOWN

Game:	2, several times.
Season:	6 (2000).

FEWEST INTERCEPTIONS

6 (1999), (1962), (1956). Season:

CONSECUTIVE GAMES INTERCEPTING A PASS Team: 13 (10-20-01 through 10-5-02).

OUARTERBACK SACKS

13, vs. Pacific (11-14-81). Game: Season: 58 (1986). Season, fewest: 7 (1981).

FUMBLES

MOST FUMBLES 8, vs. CS Fullerton (10-3-85). Game: 11, by Arizona State (11-7-70). Opp., game: 46 (1954). Season: Opp., season: 44 (1950).

MOST FUMBLES LOST

Game:	5, vs. CS Fullerton (11-15-80),
	5, at Stanford (9-16-78).
Opp., game:	8, by Arizona State (11-7-70).
Season:	27 (1954).
Opp., season:	27 (1969).

FEWEST FUMBLES LOST

Season: 3 (2007).

TURNOVERS

FEWEST LOST

Season: 14 (4 fumbles, 10 interceptions) (1958). MOST GAINED

44 (12 fumbles, 32 interceptions) (1939). Season:

PENALTIES

MOST PENA	LTIES
Game:	24 (199 yards), vs. Fresno State (10-4-86).
Opp., game:	21 (202 yards), by California (9-7-96),
	21 (163 yards), by San Diego State (11-14-98).
Season:	133 (999 yards), (1987).

FEWEST PENALTIES

Game: 0 at Boise State (11-3-07).

MOST PENALTY YARDAGE

Game: Opp., game: Season:

199 yards (24 penalties), vs. Fresno State (10-4-86). 202 yards (21 penalties), by California (9-7-96). 1,187 (131 penalties), (1986).



San Jose State and Rice hold the NCAA record for touchdowns (19) scored by two teams in a regulation game.

SAN, JOSE	
	!

244	21191 12 ····	100	8		-GI HU	Parent and
	RUSHING – T	OTAL	YARDS			
NO	NAME (SEASONS)	ATT.	NET	AVG.	TDs	N
1	Deoncé Whitaker (1998-01)	602	3,515	5.8	33	1
2	Sheldon Canley (1988-90)	576	2,513	4.4	25	2
3	Gerald Willhite (1980-81)	530	2,364	4.5	20	3
4	Nathan DuPree (1992-93)	372	1,976	5.3	18	4
5	Rick Kane (1975-76)	371	1,967	5.3	13	5
6	Kenny Jackson (1986-87)	448	1,935	4.3	15 25	6
7	Kevin Cole (1977-78)	404	1,909	4.7	16	
8	Yonus Davis (2003-06)	305	1,761	4.7 5.8	10	
9	Johnny Johnson, Sr. (1960-62		1,701	5.8 4.6	21	9
10	Bobby Johnson (1982-83)	356	1,558	4.0	5	10
10	bobby joinison (1982-83)	350	1,558	4.4	5	10
	PASSING – T	OTAL	YARDS			
NO	NAME (SEASONS)	ATT.	COMP.	YDS.	TDs	N
1	Adam Tafralis (2004-07)	1,027	603	7,548	52	1
2	Ed Luther (1976-79)	1,118	600	7,190	47	2
3	Steve Clarkson (1979-82)	961	509	6,842	56	3
4	Jeff Garcia (1991-93)	887	504	6,545	48	4
5	Scott Rislov (2002-03)	886	536	6,267	40	5
6	Mike Perez (1986-87)	792	471	6,194	36	6
7	Craig Kimball (1972-74)	983	485	6,139	50	7
8	Carl Dean (1995-96)	671	373	4,663	24	8
9	Marcus Arroyo (1998, 00-02)		343	4,603	28	9
10	Ralph Martini (1989-90)	505	285	3,897	30	10
				-)		11
	PASSING – NUMBER	R OF C	OMPLET	IONS		12
NO	NAME (SEASONS)		COMP.	INT.	TDs	13
1	Adam Tafralis (2004-07)	1,027	603	29	52	14
2	Ed Luther (1976-79)	1,118	600	52	47	15
3	Scott Rislov (2002-03)	886	536	19	40	16
4	Steve Clarkson (1979-82)	961	509	41	56	17
5	Jeff Garcia (1991-93)	887	504	32	48	
6	Craig Kimball (1972-74)	983	485	57	50	
7	Mike Perez (1986-87)	792	471	30	36	N
8	Carl Dean (1995-96)	671	373	22	24	1
9	Marcus Arroyo (1998, 00-02)		348	28	28	2
10	Chris Kasteler (1997-99)	584	311	23	25	3
10		001	011	20	-0	4
	PASSING EFFICIENCY (M	linimu	m 375 pa	ss attemp	ts)	5
NO	NAME (SEASONS)	ATT.	COMP.	YDS.	RTG.	6
1	Ralph Martini (1989-90)	505	285	3,897	133.7	7
2	Mike Perez (1986-87)	792	471	6,194	132.6	8
3	Adam Tafralis (2004-07)	1,027	603	7,548	131.5	9
4	Scott Rislov (2002-03)	886	536	6,267	130.5	10
5	Jeff Garcia (1991-93)	887	504	6,545	129.4	11
6	Gene Menges (1948-50)	383	180	3,081	125.8	12
7	Bob Frasco (1983-84)	511	286	3,509	123.8	
8	Steve Clarkson (1979-82)	961	509	6,842	123.4	
9	Carl Dean (1995-96)	671	373	4,663	119.2	N
10	Marcus Arroyo (1998, 00-02)		348	4,662	115.6	1
						2
		10				3
	24	THEF		-	-	4
				62	2	5
1		C.				6

1		. 19		www.	
	ΤΟΤΛΙ	OFFEN	CE		
NC	TOTAL NAME (SEASONS) 1	PLAYS	RUSH	PASS	YARDS
1	Adam Tafralis (2004-07)	1,272	563	7,548	8,111
2	Jeff Garcia (1991-93)	1,405	729	6,545	7,274
3	Steve Clarkson (1979-82)	1,124	153	6,842	6,995
4	Ed Luther (1976-79)	1,240	-209	7,190	6,981
5	Scott Rislov (2002-03)	1,011	-18	6,267	6,249
6	Mike Perez (1986-87)	875	-12	6,194	6,182
7	Craig Kimball (1972-74)	1,110	-319	6,139	5,820
8	Carl Dean (1995-96)	826	34	4,663	4,697
9	Marcus Arroyo (1998, 00-02	.) 698	-78	4,603	4,525
10	Ralph Martini (1989-90)	572	38	3,897	3,935
NO	PASS RECEIVING – NU				
	NAME (SEASONS)	NO.	YDS.	AVG.	TD
1	Guy Liggins (1986-87)	149	2,191	14.7	16
2	Tim Kearse (1980-82)	142	2,084	14.7	16
3	Tuati Wooden (2000-03)	133	1,656	13.2	7
4	James Jones (2003-06)	126	1,496	11.9	12
5	Edell Shepherd (2000-01)	125	2,207	17.7	18
6	Casey LeBlanc (1998-2001)	124	1,350	10.9	2
7	Stacey Bailey (1978-81)	123	2,223	18.1	13
8	Brian Lundy (1992-93, 95)	123	1,850	15.0	14
9	Johnny Johnson, Jr. (1987-89		1,553	12.6	10
10	Jamall Broussard (2002-03)	117	1,396	11.9	6
11	Gerald Willhite (1980-81)	107	927	8.7	8
12	Ike McBee (1972-74)	106	1,571	14.8	8
13	Waking Bailey (1997-2000)	105	1,339	12.8	4
14	Kevin Evans (1988-89)	103	1,641	15.9	11
15	John Broussard (2003-06)	103	1,566	15.2	12
16 17	Charles Pauley (2001-02) Brian Basha (1902-05)	101 101	1,473	14.6 11.6	5 7
17	Brian Roche (1993-95)	101	1,176	11.0	1
	PASS RECEIVIN	G – TOT	TAL YARI	DS	
NC	.NAME (SEASONS)	NO.	YDS.	AVG.	TD
1	Stacey Bailey (1978-81)	123	2,223	18.1	13
2	Edell Shepherd (2000-01)	125	2,207	17.7	18
3	Guy Liggins (1986-87)	149	2,191	14.7	16
4	Tim Kearse (1980-82)	142	2,084	14.7	16
5	Brian Lundy (1992-93, 95)	123	1,850	15.0	14
6	Tuati Wooden (2000-03)	133	1,656	13.2	7
7	Kevin Evans (1988-89)	103	1,641	15.9	11
8	Ike McBee (1972-74)	106	1,571	14.8	8
9	John Broussard (2003-06)	103	1,566	15.2	12
10	Johnny Johnson, Jr. (1987-89	9) 123	1,553	12.6	10
11	Oliver Newell (1997-98)	97	1,525	15.7	16
12	Eric Richardson (1982-83)	94	1,501	15.9	12
NO	ALL-PURPO NAME (SEASONS)	SE RUN RUN	NNING REC.	ргт	TOTAL
1	Deoncé Whitaker (1998-01)	3,515	225	1,856	5,596
2	Sheldon Canley (1988-90)				
	-	2,513	828 2.084	1,805	5,146 3 481
3 4	Tim Kearse (1980-82) Charles Pauley (2001-02)	284 188	2,084 1,473	1,113 1,796	3,481 3,457
4 5	Gerald Willhite (1980-81)	2,364	1,473 927	42	
6	Johnny Johnson, Jr. (1987-89		927 1,553	42 315	3,333 3,277
7	John Broussard (2003-06)	100	1,555	1,546	3,217
8	Jimmie Lassiter (1970-72)	379	515	2,181	3,212 3,075
9	Kevin Cole (1977-78)	1,909	412	642	3,073 2,963
10	Donald Lindsey (1991-93, 95		412 512	965	2,903
10	_ state 211005cy (1991 90, 90	, , , , 0 , 0	012	200	<u>_,01</u> 0

Career Leaders

Deoncé Whitaker

Ralph Martini

Ed Luther



Career Leaders

	(S. 725.30)		a second	100	4.7	- 69						
SCORING							KICKOFF RETURNS – TOTAL YARDS					
NC).NAME (SEASONS)	TD	EP1	EP2	FG	ТР	NO.NAME (SEASONS) NO. YDS. AVG.	TD				
1	Joe Nedney (1991-94)	0	119	0	39	236	1 Deoncé Whitaker (1998-01) 74 1,837 24.8	1				
2	Mike Berg (1979-82)	0	139	0	30	229	2 Sheldon Canley (1988-90) 77 1,800 23.4	2				
3	Deoncé Whitaker (1998-00)	36	0	1	0	218	3 Jimmie Lassiter (1970-72) 68 1,606 23.6	2				
4	Sheldon Canley (1988-90)	32	0	0	0	192	4 John Broussard (2003-06) 72 1,546 21.5	1				
5	Nick Gilliam (1999-2002)	0	109	0	27	190	5 Charles Pauley (2001-02) 50 1,441 28.8	2				
6	Johnny Johnson, Jr. (1987-89)		0	1	0	182	6 Frank Slaton (1967-69) 54 1,318 24.4	1				
7	Jared Strubeck (2005-07)	0	86	0	30	176	7 Stan Webster (1978-79) 54 1,197 22.2	0				
	Kenny Jackson (1986-87)	28	0	1	0	170	8 Trestin George (2002-05) 45 1,081 24.0					
8t		28 28	0	1	0	170	9 Walt Robinson (1973-76) 54 1,070 19.8	2 0				
	Sergio Olivarez (1986-87)	28	82	0	24	154	9 Walt Robinson (1973-76) 54 1,076 19.8 10 Donald Lindsey (1991-93, 95) 47 965 20.5	0				
10	Sergio Olivarez (1980-87)	0	62	0	24	134	10 Donald Lindsey (1991-95, 95) 47 905 20.5	0				
	PUNTING – T	OTAL	YARDS	5			KICKOFF RETURNS – NUMBER OF RETURNS					
NC	O.NAME (SEASONS)	NO.	YDS.		G.	BLK	NO.NAME (SEASONS) NO. YDS. AVG.	TD				
1	Waylon Prather (2004-07)	243	9,747		0.1	1	1 Sheldon Canley (1988-90) 77 1,800 23.4	2				
2	Jeff Cunningham (1973-76)	249	9,669		8.8	0	2 Deoncé Whitaker (1998-01) 74 1,837 24.8	1				
3	Frank Ratto (1977-80)	210	7,943		7.8	1	3 John Broussard (2003-06) 72 1,546 21.5	1				
4	Bob Patterson (1962-64)	136	5,519).6	0	4 Jimmie Lassiter (1970-72) 68 1,606 23.6	2				
5	Randy Cardin (1966-67)	132	5,325).3	6	5t Frank Slaton (1967-69) 54 1,318 24.4	1				
6	John McMillen (1970-71)	127	5,151).6	6	5t Stan Webster (1978-79) 54 1,197 22.2	0				
7	Tim Morgan (1998-99)	127	5,139).1	0	5t Walt Robinson (1973-76) 54 1,070 19.8	0				
8	Jim Hughes (1988-89)	120	5,040		1.7	0	8 Charles Pauley (2001-02) 50 1,441 28.8	2				
9	Lee Myhre (1991-93)	110	4,594		1.8	1	9 Donald Lindsey (1991-93, 95) 47 965 20.5	0				
10	Jason Chapple (1995, 97)	103	4,155).3	0	9 Donald Lindsey (1991-93, 95) 47 905 20.5 10 Trestin George (2002-05) 45 1,081 24.0	2				
10	Jason Chapple (1993, 97)	105	4,155	40	5.5	0	10 Hestin George (2002-03) 45 1,081 24.0	2				
	PUNTING AVERAGE ()	MININ	/UM 75	5 PUNT	FS)		PUNT RETURNS – TOTAL YARDS					
NC).NAME (SEASONS)	NO.	YDS.			BLK	NO.NAME (SEASONS) NO. YDS. AVG.	TD				
1	Joe Furlow (1995-96)	83	3,575		2.7	0	1 Jimmie Lassiter (1970-72) 60 575 9.6	2				
2	Lee Myhre (1991-93)	110	4,594		1.8	1	2 Heshimu Colar (1988-91) 71 567 7.9	1				
3	Jim Hughes (1988-89)	121	5,040		1.7	0	3 Scott Wells (1987-88) 82 562 6.8	0				
4	Bob Patterson (1962-64)	136	5,519).6	0	4 Archie Chagonjian (1949-51) 47 548 11.7	0				
5	John McMillen (1970-71)	127	5,151		0.6	6	5 K.C. Clark (1983-86) 83 493 5.9	0				
6	Kent Rockholt (1958-60)	92	3,716		0.4	1	6 Omarr Smith (1995-98) 42 472 11.2	2				
7	Randy Cardin (1966-67)	132	5,325).3	6	7 Brian Lundy (1992-93, 95) 50 444 8.9	0				
8	Jason Chapple (1995, 97)	102	4,155).3	0	8 Charles Pauley (2001-02) 37 355 9.6	0				
9	Waylon Prather (2004-07)	243	9,747).1	1	9 Billy Parton (1947-48) 25 333 13.3	1				
10	Tim Morgan (1998-99)	128	5,139).1).1	0	10 Aubrey Minter (1941) 20 200 100 10 Aubrey Minter (1941) 34 330 9.7	0				
			-,			-						
K	ICKOFF RETURNS AVERAG	GE (MI	NIMUN	A 25 R	ETUR	RNS)	PUNT RETURN AVERAGE (MINIMUM 20 RETURNS	5)				
NC).NAME (SEASONS)	NO.	YDS.	AV	G.	TD	NO.NAME (SEASONS) NO. YDS. AVG.	TD				
1	Walt Roberts (1961-63)	26	763	29	9.3	2	1 Al Cementina (1948-50) 22 296 13.5	0				
2	Charles Pauley (2001-02)	50	1,441	28	8.8	2	2 Billy Parton (1947-48) 25 333 13.3	1				
3	Deoncé Whitaker (1998-01)	74	1,837	24	4.8	1	3 Dwight Lowery (2006-07) 24 315 13.1	1				
4	Frank Slaton (1967-69)	54	1,318	24	4.4	1	4 Walt Roberts (1961-63) 22 281 12.8	1				
5	Trestin George (2002-05)	45	1,081		4.0	2	5 Archie Chagonjian (1949-51) 47 548 11.7	0				
6	Jimmie Lassiter (1970-72)	68	1,606	23	3.6	2	6 Omarr Smith (1995-98) 42 472 11.2	2				
7	Sheldon Canley (1988-90)	77	1,800	23	3.4	2	7 Larry Matthews (1951-53) 20 195 9.8	0				
8	Kevin Cole (1977-78)	28	642		3.0	0	8 Aubrey Minter (1941) 34 330 9.7	0				
9	Tim Kearse (1980-82)	37	850		2.9	1	9 Charles Pauley (2001-02) 37 355 9.6	0				
10	Kendrick Starling (2002-03)	38	856		2.5	0	10 Jimmie Lassiter (1970-72) 60 575 9.6	2				
	0. /											
0			~					-				
1	en al	CO.		201								
3 M 8		er and		N.		The		1				



Stacey Bailey



Joe Nedney







Joe Furlow

K.C. Clark

Sherman Cocroft

Ken Thomas



- 11	English in	149	6)		- 2 F.
	CAREER PUNT RETURNS	– NUN	ABER OF	RETURN	IS
NO	NAME (SEASONS)	NO.	YDS.	AVG.	TD
1	K.C. Clark (1983-86)	83	493	5.9	0
2	Scott Wells (1987-88)	82	562	6.8	0
3	Heshimu Colar (1988-91)	71	567	7.9	1
4	Jimmie Lassiter (1970-72)	60	575	9.6	2
5	Brian Lundy (1992-93, 95)	50	444	8.9	0
6	Archie Chagonjian (1949-51)	47	548	11.7	0
7	Omarr Smith (1995-98)	42	472	11.2	2
8	Waking Bailey (1997-2000)	42	322	7.7	1
9	James Jones (2003-06)	42	307	7.3	0
10	Tim Kearse (1980-82)	38	263	6.9	1
	CAREER INTER	ОСЕРТ	IONS		
	NUMBER OF IN			5	
NO	NAME (SEASONS)	NO.	YDS.	AVG.	TD
	Ken Thomas (1979-82)	14	391	27.9	5
	Gerald Jones (2002-03)	14	294	21.0	3
	Sherman Cocroft (1982-83)	14	148	10.6	0
4t	Archie Chagonjian (1949-51)	13	225	17.3	0
4t	Troy Jensen (1990-93)	13	200	15.4	0
4t	Dwight Lowery (2006-07)	13	147	11.3	1
4t	Omarr Smith (1995-98)	13	80	6.2	0
8t	Gerald Small (1975-77)	12	239	19.9	2
8t	Gill Byrd (1979-82)	12	121	10.1	1
8t	Christopher Owens (2005-07)) 12	107	8.9	0
	CAREER INTERCEPTIC	DNS -	TOTAL	VARDS	
NO	NAME (SEASONS)	NO.	YDS.	AVG.	TD
1	Ken Thomas (1979-82)	14	391	27.9	5
2	Gerald Jones (2002-03)	14	294	21.0	3
3	Dave Chaney (1969-71)	10	249	24.9	3
4	Gerald Small (1975-77)	12	239	19.9	2
5	Archie Chagonjian (1949-51)	13	225	17.3	0
6	Troy Jensen (1990-93)	13	200	15.4	0
7	K.C. Clark (1983-86)	10	193	19.3	0
8	Harry Russell (1947-49)	11	183	16.6	0
9	Dennis Parker (1963-65)	5	183	36.6	1
10	Don Peterson (1966-67)	11	180	16.4	1



Mike Perez



Scott Rislov

Jeff Garcia



Guy Liggins



Edell Shepherd



Sheldon Canley

SEASON RUSHING – TOTAL TARDS								
	NAME (SEASON)		ATT.	NET	AVG.	TDs		
1	Deoncé Whitaker (2000))	224	1,577	7.0	15		
2	Sheldon Canley (1990)		296	1,248	4.2	12		
3	Nathan DuPree (1992)		236	1,239	5.3	11		
4	Johnny Johnson, Jr. (19	88)	233	1,219	5.2	15		
5	Gerald Willhite (1980)		245	1,210	4.9	11		
6	Sheldon Canley (1989)		258	1,201	4.7	13		
7	Gerald Willhite (1981)		285	1,154	4.0	9		
8	Kevin Cole (1978)		204	1,154	5.8	7		
9	Rick Kane (1975)		210	1,144	5.7	7		
10	Kenny Jackson (1986)		262	1,117	4.3	12		
11	Yonus Davis (2006)		163	1,007	6.2	6		
	SEASON PAS	SINC	G – TOI	TAL YAR	DS			
NO	.NAME (SEASON)	PA	PC	YDS.	INT.	TD		
1	Mike Perez (1987)	408	243	3,260	22	13		
2	Scott Rislov (2002)	449	275	3,251	22	14		
3	Ed Luther (1979)	415	241	3,049	20	14		
4	Adam Tafralis (2007)	400	251	3,022	11	18		
5	Scott Rislov (2003)	437	261	3,016	5	18		
6	Mike Perez (1986)	384	228	2,934	17	14		
7	Ralph Martini (1990)	362	204	2,928	23	13		
8	Steve Clarkson (1981)	402	206	2,906	25	19		
9	Bob Frasco (1984)	387	221	2,688	20	11		
10	Jeff Garcia (1993)	356	196	2,608	21	16		
	SEASON PASSING -	NUN	ABER C	OF COMI	PLETION	s		
NO	.NAME (SEASON)	PA	PC	YDS.	INT.	TD		
1	Scott Rislov (2002)	449	275	3,251	22	.612		
2	Scott Rislov (2003)	437	261	3,016	18	.597		
3	Adam Tafralis (2007)	400	251	3,022	11	.627		
4	Mike Perez (1987)	408	243	3,260	22	.596		
5	Ed Luther (1979)	415	241	3,049	20	.581		
6	Mike Perez (1986)	384	228	2,934	14	.594		
7	Bob Frasco (1984)	387	221	2,688	20	.571		
8	Jeff Garcia (1992)	371	209	2,418	15	.563		
9	Steve Clarkson (1981)	402	206	3,373	25	.512		
10	Ed Luther (1978)	386	205	2,275	13	.531		

SEASON RUSHING – TOTAL YARDS

SEASON PASSING EFFICIENCY

	(Minimum 15 pass attempts per game played)								
NO	NAME (SEASON)	PA	PC	YDS.	INT.	TD	RTG.		
1	Jeff Garcia (1991)	160	99	1,519	5	12	160.12		
2	Adam Tafralis (2006)	276	181	2,284	7	21	155.13		
3	Gene Menges (1949)	182	99	1,490	11	16	140.10		
4	Steve DeBerg (1976)	262	141	2,084	6	19	139.98		
5	Mike Perez (1987)	408	243	3,260	13	22	138.10		
6	Ralph Martini (1990)	362	204	2,928	13	23	138.08		
7	AdamTafralis (2007)	400	251	3,022	11	18	135.56		
8	Chon Gallegos (1961)	197	117	1,480	12	14	133.76		
9	Ken Lutz (1988)	321	199	2,547	19	16	133.24		
10	Steve Clarkson (1982)	340	196	2,485	10	20	132.56		



PASSIN	PASSING ACCURACY						
(Minimum 15 pass				ved)			
NO.NAME (SEASON)		COMP.	PCT.				
1 Adam Tafralis (2006)	276	181	.656				
2 Adam Tafralis (2007)	400	251	.627				
3 Ken Lutz (1988)	321	199	.619				
4 Jeff Garcia (1991)	160	99 160	.619				
5 Danny Holman (1966)	260	160	.615				
6 Scott Rislov (2002)	449	275	.612				
7 Carl Dean (1995)	302	182	.603				
8 Scott Rislov (2003)	437	261	.597				
9 Mike Perez (1987)	408	243	.596				
10 Chon Gallegos (1961)	197	117	.594				
TOT	AL OF	FENSE					
. ,	LAYS	RUSH		YARDS			
1 Scott Rislov (2002)	521	13	3,251	3,264			
2 Mike Perez (1987)	450	-47	3,260	3,213			
3 Adam Tafralis (2007)	476	181	3,022	3,203			
4 Ed Luther (1979)	459	-52	3,049	2,997			
5 Scott Rislov (2003)	490	-31	3,016	2,985			
6 Mike Perez (1986)	425	35	2,934	2,969			
7 Jeff Garcia (1993)	475	359	2,608	2,967			
8 Steve Clarkson (1981)	459	41	2,906	2,947			
9 Ralph Martini (1990)	413	-5	2,928	2,923			
10 Bob Frasco (1984)	485	118	2,688	2,806			
PASS RECEIVING -	NUM	BER OF F	RECEPTI	IONS			
NO.NAME (SEASON)	NO.	YDS.	AVG.	TD			
1 Kevin Jurovich (2007)	85	1,183	13.9	9			
2 Edell Shepherd (2001)	83	1,500	18.1	14			
3 Guy Liggins (1987)	77	1,208	15.7	10			
4 Guy Liggins (1986)	72	983	12.8	6			
5 James Jones (2006)	70	893	12.8	10			
6 Brian Roche (1995)	66	729	11.1	5			
7 Jamall Broussard (2002)		681	11.0	5			
8t Kevin Evans (1988)	61	887	14.5	4			
8t Tim Kearse (1981)	61	842	13.8	7			
8t Tuati Wooden (2003)	61	780	12.8	2			
8t Johnny Johnson, Jr. (198	88) 61	668	10.9	4			
8t James Saxon (1987)	61	561	9.2	2			
13 Charles Pauley (2002)	60	804	13.4	4			
PASS RECEIV	ING -		ARDS				
NO.NAME (SEASON)	NO.	YDS.	AVG.	TD			
1 Edell Shepherd (2001)	83	1,500	18.1	14			
2 Guy Liggins (1987)	77	1,208	15.7	10			
3 Kevin Jurovich (2007)	85	1,183	13.9	9			
4 Guy Liggins (1986)	72	983	12.8	6			
5 Oliver Newell (1997)	58	942	16.2	11			
6 Eric Richardson (1983)	54	911	16.0	8			
7 James Jones (2006)	70	893	12.8	10			
8 Kevin Evans (1988)	70 61	893 887	12.0	4			
9 David Richmond (2007)		852	14.5	43			
10 Windrell Hayes (1996)	58	832 848	13.5 14.6	4			
10 Windfell Hayes (1990) 11t Lafo Malauulu (1986)	56	848 844	14.0	4 5			
	50 52	844 844	16.2	5 7			
11t John Broussard (2006)13 Tim Kearse (1981)	52 61	844 842	16.2	7			
	50	842 815	15.8 16.3	7 9			
14 Tony Smith (1984)15 Charles Pauley (2002)	60	815 804	16.5	9 4			
10 Charles Faulty (2002)	00	004	10.4	Ŧ			

5.0		and the	6.4	1000	1
ALL-PURPO	OSE R	UNN	ING		
NO.NAME (SEASON)	RUN		EC.	RET	YARDS
1 Sheldon Canley (1989)	1,201		353	959	2,513
2 Sheldon Canley (1990)	1,248		386	574	2,213
3 Johnny Johnson, Jr. (1988)			668	315	2,202
4 Charles Pauley (2002)	67		804	1,215	2,086
5 Deoncé Whitaker (1998)	719	· · · ·	37	1,233	1,989
6 Deoncé Whitaker (2000)	1,577		37	151	1,765
7 Gerald Willhite (1980)	1,210	4	492	42	1,744
8 Gerald Willhite (1981)	1,154		435	12	1,589
9 Kevin Cole (1977)	755		179	581	1,515
10 Nathan DuPree (1992)	1,239		191	73	1,513
10 Nathan Dui lee (17)2)	1,207		171	75	1,505
SC	ORIN	C			
		EP1	EP2	FG	ТР
1 Johnny Johnson, Jr. (1988)	19	0	1	0	116
2t Deonce Whitaker (2000)	19 16	0	1	0	98
2t Kenny Jackson (1987)			1		
	16 15	0	1	0	98 00
4t Sheldon Canley (1990) 4t Sheldon Canley (1990)	15 15	0	0	0	90 00
4t Sheldon Canley (1989)	15	0		0	90 86
6t Sergio Olivarez (1986)	0	41	0	15	86 86
6t Gerald Willhite (1980)	14	0	1	0	86
8t Gerald Willhite (1981)	14	0	0	0	84
8t Charlie Harraway (1965)	14	0	0	0	84
8t Edell Shepherd (2001)	14	0	0	0	84
		nic			
KICK					TD
	XP-XP		G-FGA		TP
1 Sergio Olivarez (1986)	41-4		15-2		86
2 Nick Gilliam (2002)	42-4		12-2		78
3 Lou Rodriguez (1975)	29-3		16-3		77
4 Mike Berg (1981)	43-4		10-1		73
5 Joe Nedney (1992)	30-3		14-1		72
6 Ron Ploger (1974)	35-3		12-2		71
7t Joe Nedney (1991)	35-4		11-1		68
7t Sergio Olivarez (1987)	41-4		9-1		68
9 Jeff Carr (2004)	40-4		8-1		64
10 Jared Strubeck (2006)	36-4	40	9-1	2	63
				_	
PERFECT PAT			ORINO	J	
	XP-XP				
1 Jeff Carr (2004)	40-4				
2 David Silberstein (1998)	33-3				
3 David Bowen (1990)	28-2				
4 Jared Strubeck (2007)	22-2	22			
PUNTING –					
	NO.	YDS		VG.	BLK
1 Joe Hicks (1972)	82	3,105		37.9	0
2 Joe Furlow (1996)	68	2,975		13.8	0
3 John McMillen (1971)	74	2,942		39.8	3
4 Waylon Prather (2005)	74	2,908		39.3	0
5 Randy Cardin (1966)	66	2,780	5 4	42.2	2
6 Waylon Prather (2006)	63	2,77	1 4	13.9	0
7 Sean Laughlin (1984)	68	2,72	7 4	40.1	0
8 Jim Hughes (1989)	63	2,673	3 4	12.4	0
9 Jim Vernes (1969)	76	2,672	2 3	35.1	0
10 Joff Cuppingham (1973)	70	2 67	n a	201	1

1

Season Leaders



M. Carlo S.		1	61.4	ALC N
DUNTING AVEDAG	ТЕ (М		EO DUNI	TC)
PUNTING AVERAC NO.NAME (SEASON)	\mathbf{JE} (IVI NO.	YDS.	AVG.	BLK
1 Tim Morgan (1999)	57	2,510	44.0	0
2 Waylon Prather (2006)	63	2,771	43.9	0
3 Joe Furlow (1996)	68	2,975	43.8	0
4 Lee Myhre (1992)	54	2,316	42.9	0
5 Jason Chapple (1997)	60	2,569	42.8	0
6 Jim Hughes (1989)	63	2,673	42.4	0
7 Randy Cardin (1966)	66	2,786	42.2	2
8 John McMillen (1970)	53	2,204	41.6	3
9 Lee Myhre (1993)	51	2,110	41.4	1
10 Jeff Cunningham (1975)	58	2,375	40.9	0
KICKOFF RETURN AVER				
NO.NAME (SEASON)	NO.	YDS.	AVG.	TD
1 Tim Kearse (1982)	11	359	32.6	1
2 Walt Roberts (1962)	10	322	32.2	1
3 Charles Pauley (2002)	31	978	31.5	2
4 Walt Roberts (1963)	12	358	29.8	1
5 Jay Taylor (1988)	10	287	28.7	0
6 Deoncé Whitaker (1999)	14	396	28.3	1
7 Kendrick Starling (2003)		562	28.1	0
8 Trestin George (2005)	16	436	27.2	1
9 Mack Burton (1961)	14	368	26.1	0
10 Stan Webster (1978)	22	573	26.1	0
KICKOFF RETU	IRNS	– TOTAL	YARDS	
NO.NAME (SEASON)	NO.	YDS.	AVG.	TD
1 Deoncé Whitaker (1998)	51	1,214	23.8	0
2 Charles Pauley (2002)	31	978	31.5	2
3 Sheldon Canley (1989)	40	959	23.9	1
4 John Broussard (2004)	34	850	25.0	1
5 Jacob French (2007)	31	677	21.8	0
6 Jimmie Lassiter (1970)	26	673	25.9	2
7 Stan Webster (1979)	32	624	19.5	0
8 Kevin Cole (1977)	25	581	24.1	0
9 Frank Slaton (1968)	24	578	23.2	0
10 Sheldon Canley (1990)	24	574	23.9	1
			E DETU	BN <i>I</i> G
KICKOFF RETURNS NO.NAME (SEASON)	$\mathbf{NO} = \mathbf{NI}$	UMBER O YDS.	AVG.	KNS TD
1 Deoncé Whitaker (1998)	51	1,214	23.8	0
2 Sheldon Canley (1989)	40	959	23.8 23.9	1
3 John Broussard (2004)	40 34	959 850	25.9 25.0	1
4 Stan Webster (1979)	32	624	19.5	0
5 Charles Pauley (2002)	31	978	31.5	2
5 Jacob French (2007)	31	677	21.8	0
7 Freddie Payton (1985)	27	535	19.8	0
8 Jimmie Lassiter (1970)	26	673	25.9	2
9t Kevin Cole (1977)	25	581	23.3	0
9t John Broussard (2005)	25	449	18.0	0
				-
PUNT RETUR				
NO.NAME (SEASON)	NO.	YDS.	AVG.	TD
1 Heshimu Colar (1990)	37	366	9.9	0
2 Aubrey Minter (1941)	34	330	9.7	0
3 Jimmie Lassiter (1970)	25	323	12.9	1
4 Scott Wells (1987)	36	282	7.8	0
5 Dwight Lowery (2007)	19	273	14.4	1
6 Scott Wells (1988)	46	265	5.8	0
7 Omarr Smith (1997)	22	246	11.2	1

1			12		Charles and the
8	Charles Pauley (2002)	21	237	11.3	0
9	Billy Parton (1947)	13	233	17.9	1
10	Archie Chagonjian (1949)		228	12.7	0
10	riferite enagorgian (1919)	10		12.7	Ū
	PUNT RETURN AVERA	GE (N		M 11 RET	URNS)
NO	.NAME (SEASON)	NO.	YDS.	AVG.	TD
1	Rich Lachapelle (1965)	11	178	16.2	1
2	Dwight Lowery (2007)	19	273	14.4	1
3	Jimmie Lassiter (1970)	25	323	12.9	1
4	Archie Chagonjian (1949)	18	228	12.7	0
5	Rich James (1975)	15	174	11.6	0
6	Omarr Smith (1998)	19	217	11.4	1
7	Charles Pauley (2002)	21	237	11.3	0
8	Omarr Smith (1997)	22	246	11.2	1
9	Al Cementina (1948)	12	135	11.2	0
10	Brian Lundy (1995)	15	157	10.5	0
	DINT DETIDNC			DETIDA	IC
NO		NUN NO.	YDS.	F RETURN AVG.	TD
1	Scott Wells (1988)	46	265	5.8	0
2	Heshimu Colar (1990)	37	366	9.9	0
3	Scott Wells (1987)	36	282	7.8	0
4	Aubrey Minter (1941)	34	330	9.7	0
5	Heshimu Colar (1991)	31	208	6.7	0
5	Eddie Thomas (1989)	31	173	5.6	0
7	K.C. Clark (1986)	29	170	6.1	0
8	Jimmie Lassiter (1970)	25	323	12.9	1
9	K.C. Clark (1983)	23 24	136	5.7	0
10	K.C. Clark (1984)	23	116	5.0	0
	INTERCEPTIONS – NU	JMBE			TIONS
NO		NO.	YDS.	AVG.	TD
1	Dwight Lowery (2006)	9	111	12.3	0
	Gerald Jones (2002)	8	116	14.5	1
	Don Peterson (1966)	8	110	13.8	0
	Leroy Zimmerman (1939)		106	13.3	2
	Harry Russell (1948)	7	153	21.9	0
	Dave Chaney (1971)	7	136	19.4	2
5t	Gerald Small (1975)	7	104	14.9	2
	Omarr Smith (1997)	7	80	11.4	0
	Sherman Cocroft (1983)	7	76	10.9	0
	Sherman Cocroft (1982)	7	72	10.3	0
	Gill Byrd (1980)	7	69	9.9	0
5t	Troy Jensen (1993)	7	60	8.6	0
	INTERCEPTIO	NS -	TOTAL	VARDS	
NO		NO.	YDS.	AVG.	TD
1	Gerald Jones (2003)	6	178	29.7	2
2	Ken Thomas (1979)	5	165	33.0	3
3	Harry Russell (1948)	7	153	21.0	0
4	Brian Barnard (1969)	4	150	37.5	1
5	John King (1986)	5	137	27.4	0
6	Dave Chaney (1971)	7	136	19.4	2
7	Jay Taylor (1987)	4	123	30.7	2
, 8t		4	125	30.3	0
	Walt Roberts (1963)	5	121	26.2	1
10	Alex Wallace (2000)	3	121	40.0	1
10	(1 000)	5	120	10.0	1



Top Performances

	RUSHING YARDS		
	PLAYER	OPPONENT (SEASON)	
1	Nathan DuPree	UNLV (1992)	
2	Deoncé Whitaker	Hawai'i (2000)	
3	Deoncé Whitaker	Stanford (2000)	
4	Sheldon Canley	UNLV (1990)	
5	Johnny Johnson, Jr.	Utah State (1988)	
6	Charley Harraway	Montana State (1965)	
7	Johnny Johnson, Jr.	Washington (1988)	
8	Kevin Cole	Montana (1978)	
9	Kevin Cole	CS Long Beach (1978)	
10t	Deoncé Whitaker	UTEP (2000)	
10t	Harry Beck	Santa Clara (1950)	
12	Sheldon Canley	New Mexico State (1989)	
13t	Tyson Thompson	Hawai'i (2004)	
13t	Deoncé Whitaker	Saint Mary's (1999)	
15t	Nathan DuPree	Pacific (1992)	
15t	Jimmy Walsh	Santa Clara (1979)	

LC	ONGEST RUNS	
PLAYER	OPPONENT (SEASON)	YARDS
Charley Harraway	Pacific (1965)	94TD
Walt Roberts	Arizona State (1961)	92TD
Yonus Davis	Louisiana Tech (2006)	90TD
Bill Walker	Montana (1952)	88TD
Billy Parton	UC Santa Barbara (1946)	87
Tyson Thompson	Hawai'i (2004)	85TD
Chip Vargas	New Mexico State (1990)	85TD
Yonus Davis	New Mexico State (2005)	84TD
Frank Slaton	New Mexico (1968)	84
Jarmar Julien	Tulsa (2001)	80TD
Deoncé Whitaker	Louisiana State (1999)	80TD
	PLAYER Charley Harraway Walt Roberts Yonus Davis Bill Walker Billy Parton Tyson Thompson Chip Vargas Yonus Davis Frank Slaton Jarmar Julien	Charley HarrawayPacific (1965)Walt RobertsArizona State (1961)Yonus DavisLouisiana Tech (2006)Bill WalkerMontana (1952)Billy PartonUC Santa Barbara (1946)Tyson ThompsonHawai'i (2004)Chip VargasNew Mexico State (1990)Yonus DavisNew Mexico State (2005)Frank SlatonNew Mexico (1968)Jarmar JulienTulsa (2001)

PASSING YARDS

	PLAYER	OPPONENT (SEASON)	YARDS
1	Scott Rislov	UTEP (2003)	543
2	Mike Perez	Pacific (1986)	508
3	Marcus Arroyo	Nevada (2001)	476
4	Scott Rislov	Tulsa (2003)	470
5	Ed Luther	CS Long Beach (1979)	467
6	Ralph Martini	CS Fullerton (1990)	442
7	Mike Perez	Pacific (1987)	437
8	Mike Perez	Fresno State (1986)	433
9t	Adam Tafralis	Utah State (2007)	426
9t	Steve Clarkson	Fresno State (1981)	426
11t	Ken Lutz	Oregon State (1988)	421
11t	Ed Luther	Pacific (1979)	421
13	Mike Perez	UNLV (1987)	409
14	Scott Rislov	Illinois (2002)	408
15	Steve DeBerg	Pacific (1976)	404



Nathan DuPree



Charley Harraway

Walt Roberts

QUARTERBACK PASSING EFFICIENCY

	QUARIERDAV	CK PASSING EFFICIENCY	
	PLAYER	OPPONENT (SEASON) I	RATING
1	Marcus Arroyo	Nevada (2001)	298.02
2	Dale Rogers	Rice (2004)	297.28
3	Steve DeBerg	Pacific (1976)	263.35
4	Scott Rislov	UTEP (2003)	247.98
5	Ed Luther	CS Long Beach (1979)	220.08
6	Steve Clarkson	UNLV (1982)	217.72
7	Dan O'Dell	UNLV (1997)	217.72
8	Mike Perez	Pacific (1986)	
			214.29
9	Jeff Garcia	Hawai'i (1991)	214.03
10	Adam Tafralis	New Mexico (2006)	213.64
11	Tony Locy	CS Fullerton (1987)	213.30
12	Dan O'Dell	Hawai'i (1997)	208.49
	Chris Kasteler	Hawai'i (1998)	208.24
	Ralph Martini	Stanford (1990)	208.24
15	Adam Tafralis	San Diego State (2006)	205.98
	NO. OF	PASS RECEPTIONS	
	PLAYER	OPPONENT (SEASON)	NO.
1t	Tuati Wooden	Tulsa (2003)	15
1t	Steven Pulley	Stanford (1999)	15
	Guy Liggins	Fresno State (1986)	15
	Doug Hooker	UNLV (1988)	12
	Kevin Evans	Utah State (1988)	12
	Kevin Bowman	Utah State (1984)	12
	Rick Parma	Pacific (1978)	12
	Kevin Jurovich	Louisiana Tech (2007)	11
	Brian Roche	San Diego State (1995)	11
	Johnny Johnson, Jr.	Pacific (1989)	11
	Kevin Evans	Oregon State (1988)	11
		Oregon State (1987)	11
	Guy Liggins		11
οι	Stacey Bailey	CS Long Beach (1979)	11
		ECEIVING YARDS	VADDO
	PLAYER	OPPONENT (SEASON)	YARDS
-1			
1	Edell Shepherd	Nevada (2001)	269
2	Edell Shepherd	Stanford (2001)	264
2 3	Edell Shepherd Steven Pulley	Stanford (2001) Stanford (1999)	264 255
2 3 4	Edell Shepherd Steven Pulley Kevin Jurovich	Stanford (2001) Stanford (1999) New Mexico State (2007)	264 255 233
2 3 4 5	Edell Shepherd Steven Pulley Kevin Jurovich Kevin Evans	Stanford (2001) Stanford (1999) New Mexico State (2007) Utah State (1988)	264 255 233 216
2 3 4 5 6t	Edell Shepherd Steven Pulley Kevin Jurovich Kevin Evans Johnny Johnson, Jr.	Stanford (2001) Stanford (1999) New Mexico State (2007) Utah State (1988) Pacific (1989)	264 255 233 216 203
2 3 4 5 6t	Edell Shepherd Steven Pulley Kevin Jurovich Kevin Evans	Stanford (2001) Stanford (1999) New Mexico State (2007) Utah State (1988)	264 255 233 216
2 3 4 5 6t	Edell Shepherd Steven Pulley Kevin Jurovich Kevin Evans Johnny Johnson, Jr.	Stanford (2001) Stanford (1999) New Mexico State (2007) Utah State (1988) Pacific (1989)	264 255 233 216 203
2 3 4 5 6t 6t	Edell Shepherd Steven Pulley Kevin Jurovich Kevin Evans Johnny Johnson, Jr. Guy Liggins	Stanford (2001) Stanford (1999) New Mexico State (2007) Utah State (1988) Pacific (1989) Fresno State (1986)	264 255 233 216 203 203
2 3 4 5 6t 6t 8	Edell Shepherd Steven Pulley Kevin Jurovich Kevin Evans Johnny Johnson, Jr. Guy Liggins Charles Pauley	Stanford (2001) Stanford (1999) New Mexico State (2007) Utah State (1988) Pacific (1989) Fresno State (1986) Nevada (2001)	264 255 233 216 203 203 201
2 3 4 5 6t 8 9	Edell Shepherd Steven Pulley Kevin Jurovich Kevin Evans Johnny Johnson, Jr. Guy Liggins Charles Pauley Walt Blackledge	Stanford (2001) Stanford (1999) New Mexico State (2007) Utah State (1988) Pacific (1989) Fresno State (1986) Nevada (2001) Brigham Young (1967) Utah State (1981)	264 255 233 216 203 203 201 188
2 3 4 5 6t 6t 8 9 10	Edell Shepherd Steven Pulley Kevin Jurovich Kevin Evans Johnny Johnson, Jr. Guy Liggins Charles Pauley Walt Blackledge Tim Kearse Mark Nichols	Stanford (2001) Stanford (1999) New Mexico State (2007) Utah State (1988) Pacific (1989) Fresno State (1986) Nevada (2001) Brigham Young (1967)	264 255 233 216 203 203 201 188 186
2 3 4 5 6t 6t 8 9 10	Edell Shepherd Steven Pulley Kevin Jurovich Kevin Evans Johnny Johnson, Jr. Guy Liggins Charles Pauley Walt Blackledge Tim Kearse Mark Nichols	Stanford (2001) Stanford (1999) New Mexico State (2007) Utah State (1988) Pacific (1989) Fresno State (1986) Nevada (2001) Brigham Young (1967) Utah State (1981) CS Long Beach (1979) NG PASS PLAYS	264 255 233 216 203 203 201 188 186
2 3 4 5 6t 8 9 10 11	Edell Shepherd Steven Pulley Kevin Jurovich Kevin Evans Johnny Johnson, Jr. Guy Liggins Charles Pauley Walt Blackledge Tim Kearse Mark Nichols LON PASSER/RECEIVER	Stanford (2001) Stanford (1999) New Mexico State (2007) Utah State (1988) Pacific (1989) Fresno State (1986) Nevada (2001) Brigham Young (1967) Utah State (1981) CS Long Beach (1979) NG PASS PLAYS OPP. (SEASON)	264 255 233 216 203 203 201 188 186 180 YDS
2 3 4 5 6t 6t 8 9 10 11	Edell Shepherd Steven Pulley Kevin Jurovich Kevin Evans Johnny Johnson, Jr. Guy Liggins Charles Pauley Walt Blackledge Tim Kearse Mark Nichols LON PASSER/RECEIVER Matt Veatch/Byron Ja	Stanford (2001) Stanford (1999) New Mexico State (2007) Utah State (1988) Pacific (1989) Fresno State (1986) Nevada (2001) Brigham Young (1967) Utah State (1981) CS Long Beach (1979) NG PASS PLAYS OPP. (SEASON) ckson Minnesota (1991)	264 255 233 216 203 203 201 188 186 180 YDS 95TD
2 3 4 5 6t 8 9 10 11	Edell Shepherd Steven Pulley Kevin Jurovich Kevin Evans Johnny Johnson, Jr. Guy Liggins Charles Pauley Walt Blackledge Tim Kearse Mark Nichols LON PASSER/RECEIVER Matt Veatch/Byron Ja Alli Abrew/Jacobbi W	Stanford (2001) Stanford (1999) New Mexico State (2007) Utah State (1988) Pacific (1989) Fresno State (1986) Nevada (2001) Brigham Young (1967) Utah State (1981) CS Long Beach (1979) NG PASS PLAYS OPP. (SEASON) Ackson Minnesota (1991) Villiams Baylor (1994)	264 255 233 216 203 203 201 188 186 180 YDS 95TD 93TD
2 3 4 5 6t 8 9 10 11 1 2 3t	Edell Shepherd Steven Pulley Kevin Jurovich Kevin Evans Johnny Johnson, Jr. Guy Liggins Charles Pauley Walt Blackledge Tim Kearse Mark Nichols LON PASSER/RECEIVER Matt Veatch/Byron Ja Alli Abrew/Jacobbi W J.P. Greco/John Brous	Stanford (2001) Stanford (1999) New Mexico State (2007) Utah State (1988) Pacific (1989) Fresno State (1986) Nevada (2001) Brigham Young (1967) Utah State (1981) CS Long Beach (1979) NG PASS PLAYS OPP. (SEASON) Ackson Minnesota (1991) Villiams Baylor (1994) sard Boise State (2005)	264 255 233 216 203 203 201 188 186 180 YDS 95TD 93TD 90TD
2 3 4 5 6t 6t 8 9 10 11 11 2 3t 3t	Edell Shepherd Steven Pulley Kevin Jurovich Kevin Evans Johnny Johnson, Jr. Guy Liggins Charles Pauley Walt Blackledge Tim Kearse Mark Nichols LON PASSER/RECEIVER Matt Veatch/Byron Ja Alli Abrew/Jacobbi W J.P. Greco/John Brous Scott Rislov/Juan Wa	Stanford (2001) Stanford (1999) New Mexico State (2007) Utah State (1988) Pacific (1989) Fresno State (1986) Nevada (2001) Brigham Young (1967) Utah State (1981) CS Long Beach (1979) NG PASS PLAYS OPP. (SEASON) Ackson Minnesota (1991) Villiams Baylor (1994) sard Boise State (2005) Iden Hawai'i (2002)	264 255 233 216 203 203 201 188 186 180 YDS 95TD 93TD 90TD 90TD
2 3 4 5 6t 6t 8 9 10 11 11 2 3t 3t 3t	Edell Shepherd Steven Pulley Kevin Jurovich Kevin Evans Johnny Johnson, Jr. Guy Liggins Charles Pauley Walt Blackledge Tim Kearse Mark Nichols LON PASSER/RECEIVER Matt Veatch/Byron Ja Alli Abrew/Jacobbi W J.P. Greco/John Brous Scott Rislov/Juan Wa	Stanford (2001) Stanford (1999) New Mexico State (2007) Utah State (1988) Pacific (1989) Fresno State (1986) Nevada (2001) Brigham Young (1967) Utah State (1981) CS Long Beach (1979) VI State (1981) CS Long Beach (1979) NG PASS PLAYS OPP. (SEASON) Additional State (2005) Iden Hawai'i (2002) Kearse Utah State (1981)	264 255 233 216 203 203 201 188 186 180 YDS 95TD 93TD 90TD 90TD 90TD 90TD
2 3 4 5 6t 6t 8 9 10 11 1 2 3t 3t 3t 6	Edell Shepherd Steven Pulley Kevin Jurovich Kevin Evans Johnny Johnson, Jr. Guy Liggins Charles Pauley Walt Blackledge Tim Kearse Mark Nichols LON PASSER/RECEIVER Matt Veatch/Byron Ja Alli Abrew/Jacobbi W J.P. Greco/John Brous Scott Rislov/Juan Wa Steve Clarkson/Tim F Matt Veatch/Tony Jeff	Stanford (2001) Stanford (1999) New Mexico State (2007) Utah State (1988) Pacific (1989) Fresno State (1986) Nevada (2001) Brigham Young (1967) Utah State (1981) CS Long Beach (1979) NG PASS PLAYS OPP. (SEASON) Ackson Minnesota (1991) Villiams Baylor (1994) sard Boise State (2005) Iden Hawai'i (2002) Kearse Utah State (1981) fery CS Long Beach (1985)	264 255 233 216 203 201 188 186 180 YDS 95TD 93TD 90TD 90TD 90TD 90TD 90TD
2 3 4 5 6t 6t 8 9 10 11 11 2 3t 3t 6 7	Edell Shepherd Steven Pulley Kevin Jurovich Kevin Evans Johnny Johnson, Jr. Guy Liggins Charles Pauley Walt Blackledge Tim Kearse Mark Nichols LON PASSER/RECEIVER Matt Veatch/Byron Ja Alli Abrew/Jacobbi W J.P. Greco/John Brous Scott Rislov/Juan Wa Steve Clarkson/Tim F Matt Veatch/Tony Jeff Marcus Arroyo/E. Sh	Stanford (2001) Stanford (1999) New Mexico State (2007) Utah State (1988) Pacific (1989) Fresno State (1986) Nevada (2001) Brigham Young (1967) Utah State (1981) CS Long Beach (1979) NG PASS PLAYS OPP. (SEASON) ckson Minnesota (1991) Villiams Baylor (1994) sard Boise State (2005) Iden Hawai'i (2002) Kearse Utah State (1981) fery CS Long Beach (1982) fery Fresno State (2001)	264 255 233 216 203 201 188 186 180 YDS 95TD 93TD 90TD 90TD 90TD 90TD 90TD 90TD
2 3 4 5 6t 6t 8 9 10 11 11 2 3t 3t 6 7 8t	Edell Shepherd Steven Pulley Kevin Jurovich Kevin Evans Johnny Johnson, Jr. Guy Liggins Charles Pauley Walt Blackledge Tim Kearse Mark Nichols LON PASSER/RECEIVER Matt Veatch/Byron Ja Alli Abrew/Jacobbi W J.P. Greco/John Brous Scott Rislov/Juan Wa Steve Clarkson/Tim F Matt Veatch/Tony Jeff Marcus Arroyo/E. Sh Adam Tafralis/John F	Stanford (2001) Stanford (1999) New Mexico State (2007) Utah State (1988) Pacific (1989) Fresno State (1986) Nevada (2001) Brigham Young (1967) Utah State (1981) CS Long Beach (1979) NG PASS PLAYS OPP. (SEASON) Ackson Minnesota (1991) Villiams Baylor (1994) Isard Boise State (2005) Iden Hawai'i (2002) Kearse Utah State (1981) fery CS Long Beach (1982) fery CS Long Beach (1983) fery Fresno State (2006) Broussard Fresno State (2006)	264 255 233 216 203 201 188 186 180 YDS 95TD 93TD 90TD 90TD 90TD 90TD 90TD 90TD 90TD 90
2 3 4 5 6t 8 9 10 11 11 2 3t 3t 6 7 8t 8t	Edell Shepherd Steven Pulley Kevin Jurovich Kevin Evans Johnny Johnson, Jr. Guy Liggins Charles Pauley Walt Blackledge Tim Kearse Mark Nichols LON PASSER/RECEIVER Matt Veatch/Byron Ja Alli Abrew/Jacobbi W J.P. Greco/John Brous Scott Rislov/Juan Wa Steve Clarkson/Tim F Matt Veatch/Tony Jeff Marcus Arroyo/E. Sh Adam Tafralis/John F Chon Gallegos/Mack	Stanford (2001) Stanford (1999) New Mexico State (2007) Utah State (1988) Pacific (1989) Fresno State (1986) Nevada (2001) Brigham Young (1967) Utah State (1981) CS Long Beach (1979) NG PASS PLAYS OPP. (SEASON) Ackson Minnesota (1991) Villiams Baylor (1994) sard Boise State (2005) Iden Hawai'i (2002) Kearse Utah State (1981) fery CS Long Beach (1982) fery Fresno State (2001) Broussard Fresno State (2006) Burton Pacific (1962)	264 255 233 216 203 203 201 188 186 180 YDS 95TD 93TD 90TD 90TD 90TD 90TD 90TD 90TD 90TD 90
2 3 4 5 6t 8 9 10 11 1 2 3t 3t 6 7 8t 8t 10 11 1 2 3t 3t 6 7 8 10 11 1 1 1 1 1 1 1 1 1 1 1 1	Edell Shepherd Steven Pulley Kevin Jurovich Kevin Evans Johnny Johnson, Jr. Guy Liggins Charles Pauley Walt Blackledge Tim Kearse Mark Nichols LON PASSER/RECEIVER Matt Veatch/Byron Ja Alli Abrew/Jacobbi W J.P. Greco/John Brous Scott Rislov/Juan Wa Steve Clarkson/Tim K Matt Veatch/Tony Jeff Marcus Arroyo/E. Sh Adam Tafralis/John E Chon Gallegos/Mack	Stanford (2001) Stanford (1999) New Mexico State (2007) Utah State (1988) Pacific (1989) Fresno State (1986) Nevada (2001) Brigham Young (1967) Utah State (1981) CS Long Beach (1979) NG PASS PLAYS OPP. (SEASON) Ackson Minnesota (1991) Villiams Baylor (1994) sard Boise State (2005) Iden Hawai'i (2002) Kearse Utah State (1981) fery CS Long Beach (1982) Broussard Fresno State (2006) Burton Pacific (1962) ith Stanford (1982)	264 255 233 216 203 201 188 186 180 YDS 95TD 93TD 90TD 90TD 90TD 90TD 90TD 90TD 90TD 90
2 3 4 5 6t 8 9 10 11 1 2 3t 3t 6 7 8t 8t 10 11t	Edell Shepherd Steven Pulley Kevin Jurovich Kevin Evans Johnny Johnson, Jr. Guy Liggins Charles Pauley Walt Blackledge Tim Kearse Mark Nichols LON PASSER/RECEIVER Matt Veatch/Byron Ja Alli Abrew/Jacobbi W J.P. Greco/John Brous Scott Rislov/Juan Wa Steve Clarkson/Tim B Matt Veatch/Tony Jeff Marcus Arroyo/E. Sh Adam Tafralis/John E Chon Gallegos/Mack Tim Kearse/Tony Smi Rand Carter/Walt Ro	Stanford (2001) Stanford (1999) New Mexico State (2007) Utah State (1988) Pacific (1989) Fresno State (1986) Nevada (2001) Brigham Young (1967) Utah State (1981) CS Long Beach (1979) NG PASS PLAYS OPP. (SEASON) Ackson Minnesota (1991) Villiams Baylor (1994) sard Boise State (2005) Iden Hawai'i (2002) Kearse Utah State (1981) fery CS Long Beach (1982) epherd Fresno State (2006) Burton Pacific (1962) ith Stanford (1982) berts Pacific (1963)	264 255 233 216 203 201 188 186 180 YDS 95TD 93TD 90TD 90TD 90TD 90TD 90TD 90TD 90TD 90
2 3 4 5 6t 8 9 10 11 1 2 3t 3t 6 7 8t 8t 10 11t 11t	Edell Shepherd Steven Pulley Kevin Jurovich Kevin Evans Johnny Johnson, Jr. Guy Liggins Charles Pauley Walt Blackledge Tim Kearse Mark Nichols LON PASSER/RECEIVER Matt Veatch/Byron Ja Alli Abrew/Jacobbi W J.P. Greco/John Brous Scott Rislov/Juan Wa Steve Clarkson/Tim F Matt Veatch/Tony Jef Marcus Arroyo/E. Sh Adam Tafralis/John E Chon Gallegos/Mack Tim Kearse/Tony Smi Rand Carter/Walt Ro	Stanford (2001) Stanford (1999) New Mexico State (2007) Utah State (1988) Pacific (1989) Fresno State (1986) Nevada (2001) Brigham Young (1967) Utah State (1981) CS Long Beach (1979) NG PASS PLAYS OPP. (SEASON) Ackson Minnesota (1991) Villiams Baylor (1994) sard Boise State (2005) Iden Hawai'i (2002) Kearse Utah State (1981) fery CS Long Beach (1982) genderd Fresno State (2006) Burton Pacific (1962) ith Stanford (1982) berts Pacific (1963) uterry Hawai'i (1959)	264 255 233 216 203 201 188 186 180 YDS 95TD 93TD 90TD 90TD 90TD 90TD 90TD 90TD 90TD 90
2 3 4 5 6t 8 9 10 11 1 2 3t 3t 6 7 8t 8t 10 11t	Edell Shepherd Steven Pulley Kevin Jurovich Kevin Evans Johnny Johnson, Jr. Guy Liggins Charles Pauley Walt Blackledge Tim Kearse Mark Nichols LON PASSER/RECEIVER Matt Veatch/Byron Ja Alli Abrew/Jacobbi W J.P. Greco/John Brous Scott Rislov/Juan Wa Steve Clarkson/Tim F Matt Veatch/Tony Jef Marcus Arroyo/E. Sh Adam Tafralis/John E Chon Gallegos/Mack Tim Kearse/Tony Smi Rand Carter/Walt Ro	Stanford (2001) Stanford (1999) New Mexico State (2007) Utah State (1988) Pacific (1989) Fresno State (1986) Nevada (2001) Brigham Young (1967) Utah State (1981) CS Long Beach (1979) NG PASS PLAYS OPP. (SEASON) Ackson Minnesota (1991) Villiams Baylor (1994) sard Boise State (2005) Iden Hawai'i (2002) Kearse Utah State (1981) fery CS Long Beach (1982) genherd Fresno State (2006) Burton Pacific (1962) ith Stanford (1982) berts Pacific (1963) uterry Hawai'i (1959) Iaddocks Pacific (1976)	264 255 233 216 203 201 188 186 180 YDS 95TD 93TD 90TD 90TD 90TD 90TD 90TD 90TD 90TD 90



LONG PUNTS					
	PLAYER	YEAR	LENGTH		
1	Leroy Zimmernan	1938	80		
2	Joe Hicks	1971	77		
3t	Tim Morgan	1998	76		
3t	Tom Diehl	1986	76		
5	Lee Myhre	1992	75		
6	Joe Furlow	1996	74		
7t	Waylon Prather	2006	72		
7t	Joe Furlow	1996	72		
7t	John McMillen	1971	72		
10t	Joe Furlow	1996	71		
10t	Lee Myhre	1992	71		
10t	Frank Ratto	1979	71		
	LO	NG FIELD GOALS			
	PLAYER	YEAR	LENGTH		
1	Joe Nedney	1992	60		
2t	Lou Rodriguez	1975	52		
2t	Ron Ploger	1974	52		
2t	Larry Barnes	1971	52		
5	Tony Brown	1985	51		
6t	Joe Furlow	1995	50		
	Tony Brown	1985	50		
	Mike Berg	1980	50		
	Joe Furlow	1996	49	1	
	Joe Nedney	1991	49		
	Tony Brown	1985	49		
	Mike Berg	1981	49		
9t	Ron Ploger	1974	49		
	LONG	KICKOFF RETURNS			
	PLAYER	OPPONENT (SEASON)			
1	Jimmie Lassiter	California (1971)	102TD		
	Tim Kearse	CS Long Beach (1982)	100TD		
	Bob Triplett	California (1976)	100TD		
	Trestin George	Nevada (2003)	99TD		
	Marv Johnson	Saint Mary's (1949)	99TD		
<i>(</i> 1	Cl. 1. D. 1.	I TTTTT (2002)	OOTD	1	

6t	Charles Pauley
6t	Frank Slaton
8t	Charles Pauley

8t Sheldon Canley

8t Jimmie Lassiter



Scott Wells



UTEP (2002)

Stanford (2002)

Fresno State (1989)

New Mexico (1970)

(1969)

Gerald Jones

Charles Pauley

98TD

98TD

97TD

97TD

97TD



Matt Veatch



Byron Jackson



Jeff Carr

	LONG PUNT RETURNS	
PLAYER	OPPONENT (SEASON)	YARDS
Jerry Colletto	Oregon (1963)	91TD
Billy Parton	San Diego State (1947)	90TD

Top Performances

1

2	2 Billy Parton	San Diego State (1947)	90TD
3	3 Garry Maddocks	CS Long Beach (1975)	89TD
4	Omarr Smith	Fresno State (1998)	88TD
5	5t Dwight Lowery	Hawai'i (2007)	84TD
5	5t Omarr Smith	UTEP (1997)	84TD
7	7 Waking Bailey	UTEP (1999)	81TD
8	Bill Foote	Pacific (1942)	80
ç	Pt Trestin George	Rice (2004)	77TD
ç	et Jamall Broussard	Tulsa (2003)	77TD

LONG INTERCEPTION RETURNS

	PLAYER	OPPONENT (SEASON)	YARDS
1	Ron Ockimey	Hawai'i (2000)	94TD
2	Ken Thomas	Utah State(1979)	89TD
3	Brian Barnard	Pacific (1969)	85TD
4	Marv Johnson	Fresno State (1949)	83TD
5	Freddie Payton	Oregon (1985)	78TD
6	Patrick Battle	SMU (2000)	77TD
7t	Dennis Parker	Oregon (1963)	75TD
7t	Don Dambacher	Mexico (1949)	75TD
7t	Bill Lewis	1937	75TD
10	Dave Chaney	San Diego State (1969)	71TD

LONG FUMBLE RETURNS (since 1977)

	PLAYER	OPPONENT (SEASON)	YARDS
1	Troy Jensen	Stanford (1992)	95TD
2	Gerald Jones	Arkansas State (2002)	72TD
3	Sam Sherrod	Hawai'i (1998)	61TD
4	Damaja Jones	New Mexico (2006)	57
5	Chris Willis	Southwest Louisiana (1994)	55TD
6	Ron Ockimey	Stanford (1999)	38TD
7	Willie Nevels	CS Long Beach (1978)	36TD
8	Marshall Blount	Hawai'i (1999)	29TD
9	Anthony Washington	Cal State Fullerton (1992)	24TD
10	Tony Ficklin	Tulsa (2004)	20TD

MOST TACKLES (since 1970)

PLAYER	OPPONENT (SEASON)	TACKLES
Frank Manumaleuga	Colorado (1978)	27 (15+12)
	Fresno State (1971)	27 (18+9)
Dave Chaney	Fresno State (1970)	26 (21+5)
Randy Gill	Pacific (1977)	25 (15+10)
Ezekiel Staples	Rice (2004)	24 (6+18)
Jacob Malae	Washington (1996)	24 (12+12)
Randy Gill	San Diego State (1977)	24 (15+9)
Dave Albright	Cal State Fullerton (1983)	23 (4+19)
Eric Wilson	Rice (2004)	22 (8+14)
Carl Ekern	Hawai'i (1975)	22 (17+5)
Dave Chaney	Fresno State (1971)	22 (7+15)
	PLAYER Frank Manumaleuga Dave Chaney Dave Chaney Randy Gill Ezekiel Staples Jacob Malae Randy Gill Dave Albright Eric Wilson Carl Ekern Dave Chaney	Frank ManumaleugaColorado (1978)Dave ChaneyFresno State (1971)Dave ChaneyFresno State (1970)Randy GillPacific (1977)Ezekiel StaplesRice (2004)Jacob MalaeWashington (1996)Randy GillSan Diego State (1977)Dave AlbrightCal State Fullerton (1983)Eric WilsonRice (2004)Carl EkernHawai'i (1975)



Jimmie Lassiter



Jerry Colletto

Troy Jensen



Top Performances

OPPONENT RUSHING YARDS

	01101121		
	PLAYER	TEAM (SEASON)	YARDS
1	LaDainian Tomlinson	TCU (1999)	300
2	Jason Cooper	Louisiana Tech (1994)	255
3t	Ron Dayne	Wisconsin (1997)	254
3t	Napoleon Kaufman	Washington (1994)	254
5	George Jones	San Diego State (1995)	253
6	Ronney Jenkins	Brigham Young (1998)	250
7	ShanDerrick Charles	SMU (2001)	243
8	Uril Parrish	Tulsa (2004)	229
9	Dick Bass	Pacific (1958)	226
10	Matt Milton	Nevada (2002)	224
11	Corey Dillon	Washington (1996)	222
12	Obie Graves	CS Fullerton (1978)	219
13	Russell White	California (1992)	216
14	Jamie Kimbrough	Fresno State (1998)	212
15	Joe Abdullah	Pacific (1995)	205
16	Marcus Rucker	Rice (2004)	201

OPPONENT LONG RUNS

	PLAYER	TEAM (SEASON)	YARDS
1	Josh Levi	Fresno State (1999)	94TD
2	Napoleon Kaufman	Washington (1994)	91TD
3	Johnny Wilson	California (1954)	90
4t	Marcus Rucker	Rice (2004)	86TD
4t	John Winesberry	Stanford (1972)	86TD
6	Corey Dillon	Washington (1996)	85TD
7	Ryan Benjamin	Pacific (1992)	84TD
8	Harold Haddock	Washington State (1960)	83TD
9	John Greene	BYU (1965)	81TD
10t	Thomas Jones	Virginia (1998)	80TD
10t	Ron Dayne	Wisconsin (1997)	80TD
10t	Russell White	California (1991)	80TD
10t	Brian Taylor	Oregon State (1987)	80TD
10t	Ollie Matson	USF (1949)	80TD

OPPONENT PASSING YARDS

	PLAYER	TEAM (SEASON)	YARDS
1	Colt Brennan	Hawai'i (2007)	545
2	Eric Bennett	Nevada (1995)	492
3	David Neill	Nevada (2001)	474
4	Troy Kopp	Pacific (1991)	471
5	Gino Torretta	Miami (Fla.) (1989)	468
6	Mike Moschetti	Colorado (1999)	465
7	Chris Vargas	Nevada (1993)	457
8	Todd Dillon	CS Long Beach (1982)	453
9	Jon Denton	UNLV (1996)	432
10	Jesse Freitas	San Diego State (1973)	427
11	Jon Beutjer	Illinois (2002)	426
12	Charles Puleri	New Mexico State (1992)	425
13	Brent Snyder	Utah State (1988)	412
14	Luke McCown	Louisiana Tech (2001)	407
15t	Timmy Chang	Hawai'i (2000)	403
15t	Nick Sellers	Pacific (1994)	403
17	Colt Brennan	Hawai'i (2006)	402

OPPONENT NO. OF PASS RECEPTIONS

PLAYER	TEAM (SEASON)	NO.
1 Paul Dombrowski	New Mexico State (2005)	16
2 Bryant Reeves	Nevada (1992)	15
3 Ryan Grice-Mullen	Hawai'i (2007)	14
4 Alex Van Dyke	Nevada (1995)	13
5t Davone Bess	Hawai'i (2007)	12
5t Jason Rivers	Hawai'i (2007)	12
5t Luke Powell	Stanford (2003)	12
5t Nate Burleson	Nevada (2001)	12
5t Donald Shoals	Tulsa (2001)	12
5t Craig Stutzmann	Hawai'i (2000)	12

OPPONENT PASS RECEIVING YARDS

	PLAYER	TEAM (SEASON)	YARDS
1	Nate Burleson	Nevada (2001)	326
2	Alex Van Dyke	Nevada (1995)	314
3	Jerry Hendren	Idaho (1968)	228
4	Aaron Turner	Pacific (1991)	222
5	Kendall Smith	Utah State (1988)	208
6	Brian Roberson	Fresno State (1996)	204
7	Lucious Davis	New Mexico State (1994)	197
8	Lynn James	Arizona State (1989)	193
9	Troy Walters	Stanford (1999)	186
10	Ryan Grice-Mullen	Hawai'i (2007)	175

OPPONENT LONG PASS PLAYS

	PASSER/RECEIVER	YEAR	TEAM	YARDS
1	Dan Neill/Nate Burleson	2001	Nevada	91
2t	Cody Pickett/Reggie Williams	2002	Washington	89TD
2t	Eric Bennett/Alex Van Dyke	1995	Nevada	89TD
4	Mike Speltz/J.J. Celestine	1988	CS Fullerton	87TD
5	Brent Snyder/Kendall Smith	1988	Utah State	86TD
6	Mike Pitz/Ron Woods	1983	Pacific	85TD
7	Oliver Cruz/Terrance Minor	2002	UTEP	83TD
8t	Ryan Dinwiddie/Jeb Putzier	2001	Boise State	80TD
8t	Paul Justin/Lynn James	1989	Arizona Stat	e 80TD
8t	Hue Jackson/Booker Guyton	1986	Pacific	80TD

OPPONENT LONG PUNTS

	PLAYER	TEAM (SEASON)	YARDS
1t	Jeff Carter	CS Long Beach (1983)	80
1t	Craig Holworthy	Fresno State (1973)	80
3	Preston Loos	Colorado State (1997)	79
4	Danny White	Arizona State (1973)	77
5t	Guy McClure	Utah State (1978)	73
5t	Joe Zuger	Arizona State (1960)	73
7	Kyle Stringer	Boise State (2004)	72
8t	Nick Coromelas	Cal Poly (2006)	70
8t	Jeff Carter	CS Long Beach (1984)	70
10	Bill Wright	BYU (1961)	69



50

50

50

50

50

50

50

OPPONENT LONG KICKOFF RETURNS

OPPONENT LONG FIELD GOALS

TEAM (SEASON)

Oregon State (1982)

Arizona State (1984)

CS Long Beach (1988)

New Mexico State (1989)

Utah State (1985)

UNLV (1994)

UNLV (1994)

Stanford (1989)

Stanford (2007)

Stanford (1994)

California (1992)

California (1989)

Arizona (1985)

Stanford (1985)

Arizona State (1984)

PLAYER

1t Dene Garner

1t Chris Mangold

3t Nick Garritano

3t John Hopkins

5t Luis Zendejas

9t Eric Abrams

9t Doug Brien

9t Robbie Keen

9t Max Zendejas

9t Luis Zendejas

9t David Sweeney

9t Curtis Goodman

9t Mike Langford

9t Dat Ly

7t Nick Garritano

7t David VanSteenkiste

5t Derek Belch

	PLAYER	TEAM (SEASON)	YARDS
1	Marion Motley	Nevada (1948)	105TD
2	Jamaal Fenner	UTEP (2001)	98TD
3	Jamie Kimbrough	Fresno State (1998)	96TD
4	Charlie Smith	Fresno State (1987)	95TD
5	David Dunn	Stanford (1995)	91TD
6	Nate Washington	New Mexico State (1990)	88TD
7t	Tony Culpepper	Pacific (1979)	85TD
7t	Willie Williams	Hawai'i	85TD
9	Kevin Robinson	Utah State (2007)	82TD
10	Howard Jackson	UTEP (2004)	80

OPPONENT LONG PUNT RETURNS

	PLAYER	TEAM (SEASON)	YARDS
1	Tony Waters	West Texas State (1964)	94TD
2	Wilton Davis	Hardin-Simmons (1947)	90TD
3	Kevin Robinson	Utah State (2005)	87TD
4	Eddie Lewis	San Diego State (1997)	79TD
5	Paul Horn	Long Beach (1974)	77
6	Robert Tomlinson	San Diego State (1948)	74
7	Chad Owens	Hawaii (2004)	71TD
8t	Michael Fletcher	Oregon (1998)	70TD
8t	Dion Frazier	BYU (1961)	70TD
10	Ron Kulm	Idaho (1962)	69

OPPONENT LONG INTERCEPTION RETURNS

	PLAYER	TEAM (SEASON)	YARDS
1	Frank Ditta	Houston (1971)	100TD
2	Thomas Williams	CS Fullerton (1988)	96TD
3	Bob Phair	Pacific (1964)	95TD
4	Thomas Williams	CS Fullerton (1988)	86TD
5	Rashad Bauman	Oregon (1998)	80TD
6	Steve Roberts	Pacific (1987)	79TD
7	Alan Grant	Stanford (1988)	78TD
8	Lenny Randle	Arizona State (1969)	76TD
9	Terrence Orr	Florida (2003)	73TD
10	Allen Branco	Washington State (1961)	69

OPPONENT YARDS DATE 58 1 Nevada Nov. 10, 2001 58 2 Tulsa Oct. 27, 2001 54 3 Pacific Oct. 25, 1986 Mexico Dec. 4, 1948 54 4 5 CS Fullerton 52 Nov. 3, 1990 6 UTEP 52 Nov. 8, 2003 7 Utah State Oct. 22, 1988 51 51 8 Louisiana Tech

9 CS Long Beach

10 CS Long Beach

11 Pacific

12 Pacific

13t UNLV

13t UNLV



616

611

609

609

TEAM	RUSHING YARDS

Oct. 19, 1991

Nov. 13, 1976

Nov. 11, 1988

Oct. 31, 1992

	OPPONENT	DATE	YARDS
1	UC Santa Barbara	Oct. 21, 1949	487
2	Fresno State	Oct. 10, 1952	486
3	Louisiana Tech	Oct. 28, 2006	476
4	Brigham Young	Nov. 7, 1952	465
5	Tulsa	Oct. 27, 2001	464
6	Mexico	Dec. 4, 1948	440
7	San Diego State	Nov. 27, 1952	435
8	Santa Clara	Oct. 7, 1950	389
9	Idaho	Sept. 18, 1953	378
10	Cal Poly-SLO	Oct. 16, 1948	360

TEAM PASSING YARDS

	DATE	OPPONENT	YARDS
1	UTEP	Nov. 8, 2003	547
2	Nevada	Nov. 10, 2001	534
3	Pacific	Nov. 13, 1976	523
4	Pacific	Nov. 25, 1986	508
5	Pacific	Nov. 7, 1987	506
6	CS Fullerton	Nov. 3, 1990	504
7	Tulsa	Nov. 22, 2003	470
8	CS Long Beach	Oct. 27, 1979	467
9	Fresno State	Nov. 23, 2001	450
10	Fresno State	Oct. 3, 1981	439
11	Fresno State	Oct. 4, 1986	433
12t	Oregon State	Sept. 10, 1988	421
12t	California	Sept. 12, 1987	421
12t	Pacific	Nov. 11, 1979	421

TEAM TOTAL DEFENSE

	OPPONENT	DATE	YARDS
1	Mexico	Dec. 4, 1948	-11
2	Texas A&I	Sept. 18, 1939	5
3	Montana State	Sept. 15, 1939	19
4	UC Santa Barbara	Oct. 27, 1939	37
5t	Loyola (Calif.)	Nov. 17, 1939	40
5t	San Diego State	Oct. 29, 1938	40
5t	Humboldt State	Oct. 7, 1938	40
8	Hawai'i	Nov. 30, 1957	41
9	Pacific	Oct. 21, 1938	49
10	San Diego State	Oct. 25, 1947	50



Top Performances

	TEAM	RUSHING DEFENS	SE	
	OPPONENT	DATE	ATT.	YARDS
1	San Diego State	Nov. 6, 1971	36	-49
2	New Mexico State	Sept. 3, 1988	26	-31
3	Utah State	Oct. 31, 1987	15	-30
4	Pacific	Nov. 14, 1981	30	-27
5	CS Long Beach	Nov. 15, 1986	26	-17
6	Mexico	Sept. 10, 1949		-16
7	Redlands	Nov. 10, 1939		-13
8t	UNLV	Nov. 23, 1996	16	-10
8t	Loyola (Calif.)	Nov. 17, 1939		-10
10	Cal Poly-SLO	Oct. 16, 1948	29	-9
	TEAM	PASSING DEFENS	E	
	OPPONENT	DATE	_	YARDS
1	Fresno State	Nov. 24, 1939		-25
2	Texas A&I	Sept. 18, 1939		-11
3	Hawai'i	Nov. 30, 1957		-9
4	Pacific	Oct. 30, 1948		-1
5t	CS Fullerton	Oct. 10, 1992		0
5t	BYU	Sept. 23, 1960		0
5t	Drake	Nov. 30, 1939		0
	Pacific	Oct. 1, 1938		0
9	Denver	Sept. 18, 1959		2
10	Puget Sound	Oct. 11, 1947		3
	0			
		ENT TOTAL OFFEN	ISE	
4	TEAM	DATE		YARDS
1	Nevada	Nov. 10, 2001		791
2	Colorado	Sept. 11, 1999		767
3	Washington	Nov. 16, 1996		734
4	Nevada	Sept. 24, 1948		708
5	Nevada	Nov. 18, 1995		696
6	Fresno State	Nov. 20, 1999		685
7	Stanford	Sept. 21, 1968		681
8	Boise State	Oct. 26, 2002		650
9	Rice	Oct. 2, 2004		634
	UTEP	Nov. 8, 2003		630
11 12	Nevada Erecene State	Nov. 6, 1993		623 621
	Fresno State Stanford	Oct. 22, 1977		
13 14	Fresno State	Sept. 9, 2000 Nov. 23, 2001		614 610
14	Arizona State	Nov. 23, 1968		607
16	Illinois	Sept. 21, 2002		602
10	minors	bepti 21/2002		002
		ENT RUSHING YAR	RDS	MARTI
4	TEAM	DATE		YARDS
1	Rice	Oct. 2, 2004		570
2	Washington	Nov. 16, 1996		559
3	Nebraska	Sept. 2, 2000		505
4	Air Force	Aug. 31, 1996		498
5	USF	Oct. 12, 1951		471
6	Pacific	Nov. 8, 1958		459
7	Virginia Arizona Stata	Oct. 3, 1998		446
8	Arizona State	Oct. 27, 1956		429
9 10	Fresno State	Oct. 22, 1977		420
10	TCU	Oct. 9, 1999		418
11	Rice	Oct. 16, 1999		413
12	Wisconsin	Sept. 13, 1997		403

	La Call			No.
	OPPONEN	T PASSING YARI	os	
	DATE	TEAM		YARDS
1	Nevada	Nov. 10, 2001		565
2	Nevada	Nov. 18, 1995		527
3	Hawai'i	Oct. 28, 2000		492
4	Pacific	Oct. 19, 1991		483
5	Colorado	Sept. 11, 1999		474
6	Miami (Fla.)	Oct. 14, 1989		468
	Hawai'i	Oct. 22, 2005		457
7t	Nevada	Nov. 6, 1993		457
9	CS Long Beach	Oct. 16, 1982		453
10	Hawai'i	Nov. 2, 2002		440
	OPPONEN	T TOTAL DEFENS	SE	
	OPPONENT	DATE		YARDS
1	UTEP	Oct. 22, 1966		-10
2	Wyoming	Oct. 25, 1969		39
3	San Diego State	Oct. 15, 1966		56
4	Arizona State	Nov. 7, 1970		78
5	Stanford	Nov. 13, 1971		80
6	Arizona State	Sept. 15, 1984		81
7	Stanford	Sept. 18, 1948		87
8	San Diego State	Oct. 17, 1970		88
9	Arizona State	Sept. 16, 1967		106
10	Utah State	Nov. 12, 1966		119
		RUSHING DEFEI		
	OPPONENT	DATE	ATT.	YARDS
1	UTEP	Oct. 22, 1966	43	-106
2	Wyoming	Nov. 4, 1967	25	-52
3	Hawai'i	Nov. 6, 1999	18	-37
4	Stanford	Sept. 14, 1985	23	-31
5	Oregon	Oct. 8, 1960	34	-29
6	Fresno State	Nov. 19, 1966	38	-26
7	Arizona State	Sept. 16, 1967	42	-22
8	CS Long Beach	Oct. 16, 1982	22	-18 15
9 10	Utah State	Sept. 21, 1985	25	-15
10	San Diego State	Oct. 4, 1969 Nov. 7, 1959	34	-14
11 12	Wyoming San Diego State	Oct. 15, 1966	24 34	-7 -5
	OPPONENT	PASSING DEFEN DATE	NJE	YARDS
1	Oregon	Sept. 20, 1975		3
2t	Pacific	Nov. 18, 1950		7
2t	Wyoming	Oct. 25, 1969		7
4	Oregon	Oct. 6, 1962		11
5	Cal Poly	Nov. 2, 1957		14
6	San Diego State	Nov. 12, 1948		18
	BYU	Sept. 25, 1953		20
7t	Stanford	Sept. 18, 1948		20
9	Washington	Oct. 9, 2004		22
10	Santa Clara	Nov. 16, 1979		28

Yds.

689

459

501

281

799

757 1,490

999

592

446

577

709

580

580 973

1,049

1,480

1,101

1,593 1,925

1,403

1,395

1,499

1,798 1,940

2,401

1,661

2,084

1,527

2,275

3,049

1,365 2,906

2,485

1,961

2,688 1,717

2,934

3,260

2,547

1,722

2,928

977

701

902 920

1,138

1,157



Rushing Leaders

Rushing Leaders				
Year	Name	Att.	Yds.	
1938	Leroy Zimmerman	88	422	
1939	Carlton Peregoy	153	514	
1940	Bud Nygren	100	624	
1941	Allen Hardisty	147	450	
1942	Not available			
1946	Not available			
1947	Jack Donaldson	89	609	
1948	Frank Mangini	85	521	
1949	Harry Russell	95	688	
1950	Harry Beck	119	830	
1951	Gibby Mendonsa	60	312	
1952	Dick Stults	118	801	
1953	Larry Matthews	67	461	
1954	Roy Hiram	61	395	
1955	Stan Beasley	107	522	
1956	Harvel Pollard	65	320	
1957	Harvel Pollard	76	313	
1958	Sam Dawson	57	339	
1959	Oneal Cuterry	100	491	
1960	Johnny Johnson, Sr.	92	523	
1961	Johnny Johnson, Sr.	124	525 597	
1962	Johnny Johnson, Sr.	124	597 579	
1962	Herb Engel	95	280	
1963 1964	Charley Harraway	93 69	280 270	
		159	270 792	
1965	Charley Harraway	139 58		
1966	Jamie Townsend		156 241	
1967	Walt Shockley Frank Slaton	85 50	341	
1968		59 109	287 423	
1969	Larry Merlini Dale Knott			
1970		136 135	409	
1971	Lawrence Brice		592 271	
1972	Dale Knott	122	271	
1973	Larry Lloyd	237 174	764 617	
1974	Walt Robinson Rick Kane			
1975		161	823	
1976	Rick Kane	210	1,144	
1977	Kevin Cole	200	755	
1978	Kevin Cole	204	1,154	
1979	Jewerl Thomas	154	825	
1980	Gerald Willhite	245	1,210	
1981	Gerald Willhite	297	1,154	
1982	Bobby Johnson	142	644	
1983	Bobby Johnson	214	914	
1984	Frank Robinson	129	546	
1985	K.C. Clark	89	429	
1986	Kenny Jackson	268	1,117	
1987	Kenny Jackson	200	870	
1988	Johnny Johnson, Jr.	233	1,219	
1989	Sheldon Canley	258	1,201	
1990	Sheldon Canley	296	1,248	
1991	Maceo Barbosa	207	999	
1992	Nathan DuPree	236	1,239	
1993	Nathan DuPree	136	737	
1994	Patrick Walsh	119	467	
1995	Donald Lindsey	164	805	
1996	Patrick Walsh	104	386	
1997	Carlos Meeks	105	504	
1998	Deoncé Whitaker	133	719	
1999	Deoncé Whitaker	137	769	

2000	Deoncé Whitaker	224	1,577
2001	Jarmar Julien	174	820
2002	Lamar Ferguson	128	634
2003	Lance Martin	119	520
2004	Tyson Thompson	151	811
2005	Yonus Davis	95	638
2006	Yonus Davis	163	1,007
2007	Jacob French	101	331

Passing Leaders

Vaar		DA	
Year	Name		PC
1938	Leroy Zimmerman	85	51 25
1939	Leroy Zimmerman	84	35
1940	Deward Tornell	89	45
1941	Allen Hardisty	81	30
1942	Not available		
1946	Not available	100	10
1947	Jim Jackson	122	49
1948	Chuck Hughes	115	47
1949	Gene Menges	182	99
1950	Gene Menges	126	56
1951	Lynn Aplanalp	95	55
1952	Lynn Aplanalp	139	71
1953	Larry Rice	78	33
1954	Benny Pierce	85	42
1955	Tony Teresa	89	39
1956	Bob Reinhart	172	90
1957	Dick Vermeil	84	43
1958	Emmett Lee	116	63
1959	Emmett Lee	150	86
1960	Mike Jones	152	71
1961	Chon Gallegos	197	117
1962	Rand Carter	168	90
1963	Rand Carter	135	74
1964	Ken Berry	188	94
1965	Ken Berry	202	94
1966	Danny Holman	260	160
1967	Danny Holman	221	110
1968	Russ Munson	110	54
1969	Ivan Lippi	301	105
1970	Ivan Lippi	241	109
1971	Dave Ellis	159	73
1972	Craig Kimball	323	145
1973	Craig Kimball	305	165
1974	Craig Kimball	355	175
1975	Roger Profitt	258	113
1976	Steve DeBerg	262	141
1977	Ed Luther	268	126
1978	Ed Luther	386	205
1979	Ed Luther	415	241
1980	Steve Clarkson	213	103
1981	Steve Clarkson	402	206
1982	Steve Clarkson	340	196
1983	Jon Carlson	290	153
1984	Bob Frasco	387	221
1985	Doug Allen	290	142
1986	Mike Perez	384	228
1980 1987	Mike Perez	408	243
1987	Ken Lutz	408 321	243 199
1988 1989	Matt Veatch	234	
1989 1990	Ralph Martini	234 362	123 204
1770		502	204

-	5			
and a	0	4		-
	-		-	4
2				
	Lar		tthan	

Larry Matthews



Rick Kane



Gene Menges



Lynn Aplanalp



Craig Kimball



1991	Matt Veatch	206 110	1,752
1992	Jeff Garcia	371 209	2,418
1993	Jeff Garcia	356 196	2,608
1994	Alli Abrew	270 135	1,743
1995	Carl Dean	302 182	2,214
1996	Carl Dean	369 191	2,449
1997	Dan O'Dell	180 87	1,130
1998	Chris Kasteler	221 115	1,505
1999	Chris Kasteler	350 193	2,239
2000	Marcus Arroyo	326 166	2,334
2001	Marcus Arroyo	$261\ 141$	1,905
2002	Scott Rislov	$449\ 275$	3,251
2003	Scott Rislov	437 261	3,016
2004	Dale Rogers	181 96	1,389
2005	Adam Tafralis	$286\ 142$	1,810
2006	Adam Tafralis	276 181	2,284
2007	Adam Tafralis	400 251	3,022

Receiving Leaders

	Receiving	Leade	rs
Year	Name	No.	Yds.
1938	Herm Zetterquist	14	136
1939	Johnny Allen	11	206
	Buell Clement	11	180
	Morris Manoogian	11	109
1940	Johnny Allen	21	373
1941	Aubrey Minter	12	55
1942	Not available		
1946	Not available		
1947	Junior Morgan	18	218
1948	Billy Wilson	11	251
1949	Junior Morgan	25	468
1950	Billy Wilson	21	369
1951	Bob Osborne	14	282
1952	Bob Amaral	18	369
1953	Larry Matthews	8	126
1954	Clarence Wessman	13	227
1955	Mel Powell	12	288
1956	Art Powell	40	583
1957	Dan Colchico	13	245
1958	Dan Colchico	23	277
1959	Oneal Cuterry	29	378
1960	Mack Burton	23	376
1961	Oscar Donahue	35	527
1962	Dave Johnson	23	352
1963	Walt Roberts	23	477
1964	Bob Bonds	17	239
1965	Steve Cox	38	513
1966	Steve Cox	54	653
1967	Dwight Tucker	20	354
1968	John Crivello	17	257
1969	Butch Ellis	46	691
1970	Al Ghysels	22	329
1971	Eric Dahl	27	563
1972	Chris Moyneur	46	559
1973	Ike McBee	43	712
1974	Ike McBee	33	466
1975	Garry Maddocks	28	452
1976	Garry Maddocks	32	557
1977	Steve Joyce	29	444
1978	Rick Parma	31	374
1979	Stacey Bailey	45	296

1980	Gerald Willhite	55	492
1981	Tim Kearse	71	946
1982	Tim Kearse	51	799
1983	Eric Richardson	54	911
1984	Kevin Bowman	54	652
1985	Randy Walker	32	253
1986	Guy Liggins	72	983
1987	Guy Liggins	77	1,208
1988	Kevin Evans	61	887
	Johnny Johnson, Jr.	61	668
1989	Sheldon Canley	42	353
1990	Bobby Blackmon	39	599
1991	Bobby Blackmon	38	590
1992	Brian Lundy	38	679
1993	Brian Lundy	46	712
		40 34	
1994	Jacobbi Williams		575
1995	Brian Roche	66	729
1996	Windrell Hayes	58	848
1997	Oliver Newell	58	942
1998	Oliver Newell	39	583
1999	Steven Pulley	54	772
2000	Edell Shepherd	42	707
2001	Edell Shepherd	83	1,500
2002	Jamall Broussard	62	681
2002	Tuati Wooden	61	780
2003	Rufus Skillern	40	
			588
2005	Rufus Skillern	36	561
2006	James Jones	70	893
2007	Kevin Jurovich	85	1,183
	Scoring Le	aders	5
Year	Name	Pts.	
		Pts. 36	
Year 1938 1939	Herm Zetterquist		
1938 1939		36	
1938 1939 1940	Herm Zetterquist Leroy Zimmerman Not available	36 58	
1938 1939 1940 1941	Herm Zetterquist Leroy Zimmerman Not available Fred Lindsey	36	
1938 1939 1940 1941 1942	Herm Zetterquist Leroy Zimmerman Not available Fred Lindsey Not available	36 58	
1938 1939 1940 1941 1942 1946	Herm Zetterquist Leroy Zimmerman Not available Fred Lindsey Not available Not available	36 58 54	
1938 1939 1940 1941 1942 1946 1947	Herm Zetterquist Leroy Zimmerman Not available Fred Lindsey Not available Not available Jack Donaldson	36 58 54 48	
1938 1939 1940 1941 1942 1946 1947 1948	Herm Zetterquist Leroy Zimmerman Not available Fred Lindsey Not available Not available Jack Donaldson Billy Wilson	36 58 54 48 55	
1938 1939 1940 1941 1942 1946 1947 1948 1949	Herm Zetterquist Leroy Zimmerman Not available Fred Lindsey Not available Not available Jack Donaldson Billy Wilson Jack Donaldson	36 58 54 48 55 72	
1938 1939 1940 1941 1942 1946 1947 1948 1949 1950	Herm Zetterquist Leroy Zimmerman Not available Fred Lindsey Not available Not available Jack Donaldson Billy Wilson Jack Donaldson Harry Beck	36 58 54 48 55 72 72 72	
1938 1939 1940 1941 1942 1946 1947 1948 1949 1950 1951	Herm Zetterquist Leroy Zimmerman Not available Fred Lindsey Not available Jack Donaldson Billy Wilson Jack Donaldson Harry Beck Frank Morris	36 58 54 48 55 72 72 36	
1938 1939 1940 1941 1942 1946 1947 1948 1949 1950 1951 1952	Herm Zetterquist Leroy Zimmerman Not available Fred Lindsey Not available Jack Donaldson Billy Wilson Jack Donaldson Harry Beck Frank Morris Dick Stults	36 58 54 48 55 72 72 36 66	
1938 1939 1940 1941 1942 1946 1947 1948 1949 1950 1951 1952 1953	Herm Zetterquist Leroy Zimmerman Not available Fred Lindsey Not available Jack Donaldson Billy Wilson Jack Donaldson Harry Beck Frank Morris Dick Stults Joe Ulm	36 58 54 48 55 72 72 36 66 66	
1938 1939 1940 1941 1942 1946 1947 1948 1949 1950 1951 1952 1953 1954	Herm Zetterquist Leroy Zimmerman Not available Fred Lindsey Not available Jack Donaldson Billy Wilson Jack Donaldson Harry Beck Frank Morris Dick Stults Joe Ulm Roy Hiram	36 58 54 48 55 72 72 36 66	
1938 1939 1940 1941 1942 1946 1947 1948 1949 1950 1951 1952 1953	Herm Zetterquist Leroy Zimmerman Not available Fred Lindsey Not available Jack Donaldson Billy Wilson Jack Donaldson Harry Beck Frank Morris Dick Stults Joe Ulm	36 58 54 48 55 72 72 36 66 66	
1938 1939 1940 1941 1942 1946 1947 1948 1949 1950 1951 1952 1953 1954	Herm Zetterquist Leroy Zimmerman Not available Fred Lindsey Not available Jack Donaldson Billy Wilson Jack Donaldson Harry Beck Frank Morris Dick Stults Joe Ulm Roy Hiram	36 58 54 48 55 72 72 36 66 66 54	
1938 1939 1940 1941 1942 1946 1947 1948 1949 1950 1951 1952 1953 1954 1955	Herm Zetterquist Leroy Zimmerman Not available Fred Lindsey Not available Jack Donaldson Billy Wilson Jack Donaldson Harry Beck Frank Morris Dick Stults Joe Ulm Roy Hiram Stan Beasley	36 58 54 48 55 72 72 36 66 66 54 40	
1938 1939 1940 1941 1942 1946 1947 1948 1949 1950 1951 1952 1953 1954 1955 1956	Herm Zetterquist Leroy Zimmerman Not available Fred Lindsey Not available Jack Donaldson Billy Wilson Jack Donaldson Harry Beck Frank Morris Dick Stults Joe Ulm Roy Hiram Stan Beasley Art Powell	36 58 54 48 55 72 72 36 66 66 54 40 30	
1938 1939 1940 1941 1942 1946 1947 1948 1949 1950 1951 1952 1953 1954 1955 1956 1957 1958	Herm Zetterquist Leroy Zimmerman Not available Fred Lindsey Not available Jack Donaldson Billy Wilson Jack Donaldson Harry Beck Frank Morris Dick Stults Joe Ulm Roy Hiram Stan Beasley Art Powell Ray Norton Sam Dawson	36 58 54 48 55 72 72 36 66 66 54 40 30 24	
1938 1939 1940 1941 1942 1946 1947 1948 1949 1950 1951 1952 1953 1954 1955 1956 1957 1958 1959	Herm Zetterquist Leroy Zimmerman Not available Fred Lindsey Not available Jack Donaldson Billy Wilson Jack Donaldson Harry Beck Frank Morris Dick Stults Joe Ulm Roy Hiram Stan Beasley Art Powell Ray Norton Sam Dawson Oneal Cuterry	36 58 54 48 55 72 72 36 66 66 66 54 40 30 24 26 44	
1938 1939 1940 1941 1942 1946 1947 1948 1949 1950 1951 1952 1953 1954 1955 1956 1957 1958 1959 1960	Herm Zetterquist Leroy Zimmerman Not available Fred Lindsey Not available Jack Donaldson Billy Wilson Jack Donaldson Harry Beck Frank Morris Dick Stults Joe Ulm Roy Hiram Stan Beasley Art Powell Ray Norton Sam Dawson Oneal Cuterry Johnny Johnson, Sr.	36 58 54 48 55 72 72 36 66 66 66 54 40 30 24 26 44 68	
1938 1939 1940 1941 1942 1946 1947 1948 1949 1950 1951 1952 1953 1954 1955 1956 1957 1958 1959 1960 1961	Herm Zetterquist Leroy Zimmerman Not available Fred Lindsey Not available Jack Donaldson Billy Wilson Jack Donaldson Harry Beck Frank Morris Dick Stults Joe Ulm Roy Hiram Stan Beasley Art Powell Ray Norton Sam Dawson Oneal Cuterry Johnny Johnson, Sr. Mack Burton	36 58 54 48 55 72 72 36 66 66 66 54 40 30 24 26 44 68 50	
1938 1939 1940 1941 1942 1946 1947 1948 1949 1950 1951 1952 1953 1954 1955 1956 1957 1958 1959 1960 1961 1962	Herm Zetterquist Leroy Zimmerman Not available Fred Lindsey Not available Jack Donaldson Billy Wilson Jack Donaldson Harry Beck Frank Morris Dick Stults Joe Ulm Roy Hiram Stan Beasley Art Powell Ray Norton Sam Dawson Oneal Cuterry Johnny Johnson, Sr. Mack Burton Johnny Johnson, Sr.	36 58 54 48 55 72 72 36 66 66 66 54 40 30 24 26 44 68 50 68	
1938 1939 1940 1941 1942 1946 1947 1948 1949 1950 1951 1952 1953 1954 1955 1956 1957 1958 1959 1960 1961 1962 1963	Herm Zetterquist Leroy Zimmerman Not available Fred Lindsey Not available Jack Donaldson Billy Wilson Jack Donaldson Harry Beck Frank Morris Dick Stults Joe Ulm Roy Hiram Stan Beasley Art Powell Ray Norton Sam Dawson Oneal Cuterry Johnny Johnson, Sr. Mack Burton Johnny Johnson, Sr.	$\begin{array}{c} 36\\ 58\\ 54\\ 48\\ 55\\ 72\\ 72\\ 36\\ 66\\ 66\\ 54\\ 40\\ 30\\ 24\\ 26\\ 44\\ 68\\ 50\\ 68\\ 46\\ \end{array}$	
1938 1939 1940 1941 1942 1946 1947 1948 1949 1950 1951 1952 1953 1954 1955 1956 1957 1958 1959 1960 1961 1962 1963 1964	Herm Zetterquist Leroy Zimmerman Not available Fred Lindsey Not available Jack Donaldson Billy Wilson Jack Donaldson Harry Beck Frank Morris Dick Stults Joe Ulm Roy Hiram Stan Beasley Art Powell Ray Norton Sam Dawson Oneal Cuterry Johnny Johnson, Sr. Mack Burton Johnny Johnson, Sr. Walt Roberts Bob Bonds	$\begin{array}{c} 36\\ 58\\ 54\\ 48\\ 55\\ 72\\ 72\\ 36\\ 66\\ 66\\ 66\\ 54\\ 40\\ 30\\ 24\\ 26\\ 44\\ 68\\ 50\\ 68\\ 46\\ 32\\ \end{array}$	
1938 1939 1940 1941 1942 1946 1947 1948 1949 1950 1951 1952 1953 1954 1955 1956 1957 1958 1959 1960 1961 1962 1963 1964 1965	Herm Zetterquist Leroy Zimmerman Not available Fred Lindsey Not available Jack Donaldson Billy Wilson Jack Donaldson Harry Beck Frank Morris Dick Stults Joe Ulm Roy Hiram Stan Beasley Art Powell Ray Norton Sam Dawson Oneal Cuterry Johnny Johnson, Sr. Mack Burton Johnny Johnson, Sr. Walt Roberts Bob Bonds Charley Harraway	$\begin{array}{c} 36\\ 58\\ 54\\ 48\\ 55\\ 72\\ 72\\ 36\\ 66\\ 66\\ 66\\ 54\\ 40\\ 30\\ 24\\ 26\\ 44\\ 68\\ 50\\ 68\\ 46\\ 32\\ 84\\ \end{array}$	
1938 1939 1940 1941 1942 1946 1947 1948 1949 1950 1951 1952 1953 1954 1955 1956 1957 1958 1959 1960 1961 1962 1963 1964 1965 1966	Herm Zetterquist Leroy Zimmerman Not available Fred Lindsey Not available Jack Donaldson Billy Wilson Jack Donaldson Harry Beck Frank Morris Dick Stults Joe Ulm Roy Hiram Stan Beasley Art Powell Ray Norton Sam Dawson Oneal Cuterry Johnny Johnson, Sr. Mack Burton Johnny Johnson, Sr. Walt Roberts Bob Bonds Charley Harraway S.T. Saffold	$\begin{array}{c} 36\\ 58\\ 54\\ 48\\ 55\\ 72\\ 72\\ 36\\ 66\\ 66\\ 66\\ 66\\ 54\\ 40\\ 30\\ 24\\ 26\\ 44\\ 68\\ 50\\ 68\\ 46\\ 32\\ 84\\ 24\\ \end{array}$	
1938 1939 1940 1941 1942 1946 1947 1948 1949 1950 1951 1952 1953 1954 1955 1956 1957 1958 1955 1956 1957 1958 1959 1960 1961 1962 1963 1964 1965 1966 1967	Herm Zetterquist Leroy Zimmerman Not available Fred Lindsey Not available Jack Donaldson Billy Wilson Jack Donaldson Harry Beck Frank Morris Dick Stults Joe Ulm Roy Hiram Stan Beasley Art Powell Ray Norton Sam Dawson Oneal Cuterry Johnny Johnson, Sr. Mack Burton Johnny Johnson, Sr. Walt Roberts Bob Bonds Charley Harraway S.T. Saffold Clarence Kelley	36 58 54 48 55 72 72 36 66 66 66 66 54 40 30 24 26 44 68 50 68 46 32 84 24 30	
1938 1939 1940 1941 1942 1946 1947 1948 1949 1950 1951 1952 1953 1954 1955 1956 1957 1958 1959 1960 1961 1962 1963 1964 1965 1966 1967 1968	Herm Zetterquist Leroy Zimmerman Not available Fred Lindsey Not available Jack Donaldson Billy Wilson Jack Donaldson Harry Beck Frank Morris Dick Stults Joe Ulm Roy Hiram Stan Beasley Art Powell Ray Norton Sam Dawson Oneal Cuterry Johnny Johnson, Sr. Mack Burton Johnny Johnson, Sr. Walt Roberts Bob Bonds Charley Harraway S.T. Saffold Clarence Kelley Russ Munson	$\begin{array}{c} 36\\ 58\\ 58\\ 54\\ 48\\ 55\\ 72\\ 72\\ 36\\ 66\\ 66\\ 66\\ 54\\ 40\\ 30\\ 24\\ 26\\ 44\\ 68\\ 50\\ 68\\ 46\\ 32\\ 84\\ 24\\ 30\\ 34\\ \end{array}$	
1938 1939 1940 1941 1942 1946 1947 1948 1949 1950 1951 1952 1953 1954 1955 1956 1957 1958 1955 1956 1957 1958 1959 1960 1961 1962 1963 1964 1965 1966 1967	Herm Zetterquist Leroy Zimmerman Not available Fred Lindsey Not available Jack Donaldson Billy Wilson Jack Donaldson Harry Beck Frank Morris Dick Stults Joe Ulm Roy Hiram Stan Beasley Art Powell Ray Norton Sam Dawson Oneal Cuterry Johnny Johnson, Sr. Mack Burton Johnny Johnson, Sr. Walt Roberts Bob Bonds Charley Harraway S.T. Saffold Clarence Kelley	36 58 54 48 55 72 72 36 66 66 66 66 54 40 30 24 26 44 68 50 68 46 32 84 24 30	




Mack Burton



S.T. Saffold



Sergio Olivarez



Merlin Turner



Everett Lampkins



1971	Eric Dahl	48
1972	Dale Knott	50
1973	Ron Ploger	53
1974	Ron Ploger	71
1975	Lou Rodriguez	77
1976	Rick Kane	54
1977	Kevin Cole	60
1978	Jewerl Thomas	48
1979	Mark Nichols	68
1980	Gerald Willhite	86
1981	Gerald Willhite	84
1982	Mike Berg	58
1983	Dave Criswell	62
1984	Tony Smith	54
1985	Tony Brown	47
1986	Sergio Olivarez	86
1987	Kenny Jackson	98
1988	Johnny Johnson, Jr.	116
1989	Sheldon Canley	90
1990	Sheldon Canley	90
1991	Joe Nedney	68
1992	Joe Nedney	72
1993	Joe Nedney	54
1994	Joe Nedney	42
1995	Joe Furlow	59
1996	Joe Furlow	51
1997	Oliver Newell	66
1998	David Silberstein	57
1999	Deoncé Whitaker	74
2000	Deoncé Whitaker	98
2001	Edell Shepherd	84
2002	Nick Gilliam	78
2003	Jeff Carr	61
2004	Jeff Carr	70
2005	Jared Strubeck	61
2006	James Jones	66
2007	Kevin Jurovich	54
	2	

Kickoff Return Leaders

Year	Name	No.	Avg.
1947	Harry Russell	6	22.9
1948	Billy Parton	7	20.3
1949	Archie Chagonjian	8	31.1
1950	Buddy Traina	7	16.3
1951	Al Matthews	14	16.8
1952	Bill Walker	7	17.7
1953	Larry Matthews	14	18.7
1954	Roy Hiram	5	20.4
1955	Stan Beasley	6	19.5
1956	Art Powell	15	23.9
1957	Sam Dawson	9	13.3
1958	Oneal Cuterry	9	21.1
1959	Oneal Cuterry	13	20.4
1960	Doug McChesney	6	24.0
1961	Mack Burton	14	26.1
1962	Jerry Colletto	16	23.4
1963	Walt Roberts	12	29.8
1964	Bob Bonds	17	19.9
1965	Rich Lachapelle	22	20.0
1966	Randy Cardin	9	13.3
1967	Frank Slaton	12	24.4

			-
1968	Frank Slaton	24	24.0
1969	Frank Slaton	18	24.8
1970	Jimmie Lassiter	26	25.9
1971	Jimmie Lassiter	22	20.9
1972	Jimmie Lassiter	23	22.9
1973	Walt Robinson	14	18.4
1974	Walt Robinson	17	21.3
1975	Walt Robinson	18	21.1
1976	Bob Triplett	15	21.9
1977	Kevin Cole	25	23.2
1978	Stan Webster	22	26.1
1979	Stan Webster	32	19.5
1980	Gary Walker	17	22.7
1981	Tim Kearse	19	19.7
1982	Tim Kearse	11	32.6
1983	Adam Goldberg	17	21.9
1984	Randy Walker	15	16.7
1985	Freddie Payton	27	19.8
1986	Freddie Payton	11	17.4
1987	James Saxon	22	24.8
1988	Jay Taylor	10	28.7
1989	Sheldon Canley	40	23.9
1990	Sheldon Canley	24	23.9
1991	Donald Lindsey	22	20.1
1992	Ronnie Scott	17	21.2
1993	Jacobbi Williams	23	20.2
1994	Jerry Reese	24	17.9
1995	Carlos Meeks	19	20.2
1996	Melvin McClendon	22	15.8
1997	Carlos Meeks	13	17.5
1998	Deoncé Whitaker	51	23.8
1999	Deoncé Whitaker	14	28.3
2000	Jarmar Julien	22	22.8
2001	Charles Pauley	19	24.4
2002	Charles Pauley	31	31.5
2003	Kendrick Starling	20	28.1
2004	John Broussard	34	25.0
2005	Trestin George	16	27.2
2006	John Broussard	11	21.5
2007	Jacob French	31	21.8
)		
	Punt Return Lea	aders	
Year	Name	No.	Avg.
1938	Morris Manoogian	10	13.9
1939	Not available		
1940	Not available		
1941	Aubrey Minter	34	9.7
1942	Not available		
1016	Not available		

1946 Not available 1947 Billy Parton

1948 Al Cementina 1949 Archie Chagonjian

1950 Bob Osborne

1954 Roy Hiram

1955 Stan Beasley

1956 Jim Riley 1957 Harvel Pollard

1951 Archie Chagonjian

1958 Clarion Appledorn

1952 Larry Matthews

1953 Larry Matthews

13 17.9

12 11.3

18 12.7

12 10.4

9 12.2

6 32.3

1 37.0

8.1

7.1

6.4 5 18.2

5.0

21

9

8

7

100 Million (1997)		And Add and the other data	-
1959	Chuck Yeyna	10	17.0
1960	Fred Blanco	13	5.3
1961	Walt Roberts	8	10.4
1962	Walt Roberts	6	19.5
1963	Jerry Colletto	8	17.4
1964	Bob Bonds	9	5.0
1965	Rich Lachapelle	11	16.2
1966	Dave Mercer	16	6.5
1967	Glenn Massengale	13	8.7
1968	Glenn Massengale	10	10.5
1969	Glenn Massengale	10	5.1
1970	Jimmie Lassiter	25	12.9
1971	Jimmie Lassiter	18	12.0
1972	Jimmie Lassiter	21	5.1
1973	Garry Maddocks	13	5.8
1974	Garry Maddocks	17	4.4
1975	Rick James	15	11.6
1976	Garry Maddocks	10	13.6
1977	James Richburg	18	6.6
1978	James Richburg	18	5.6
1979	Stan Webster	10	4.0
1980	Tim Kearse	7	7.6
1981	Tim Kearse	19	8.6
1982	Tim Kearse	12	3.8
1983	K.C. Clark	24	5.7
1984	K.C. Clark	23	5.0
1985	Freddie Payton	23 9	5.0 4.4
1986	K.C. Clark	29	4.4 6.1
1987	Scott Wells	36	7.8
1988	Scott Wells	46	5.8
1989	Eddie Thomas	31	5.6
1990	Heshimu Colar	37	9.9
1991	Heshimu Colar	31	6.7
1992	Brian Lundy	17	6.7
1993	Brian Lundy	18	9.6
1994	Jacobbi Williams	10	5.9
1995	Brian Lundy	15	10.5
1996	Jarrett Robinson	10	7.4
1997	Omarr Smith	22	11.2
1998	Omarr Smith	19	11.4
1999	Waking Bailey	21	10.6
2000	Waking Bailey	19	4.6
2000	Charles Pauley	16	7.4
2001	Charles Pauley	21	11.3
2002	Jamall Broussard	16	10.9
2003	James Jones	10	7.3
2004	James Jones	20	5.3
2005	James Jones	20 11	11.0
2000	Dwight Lowery	11	11.0
2007	2 mgn Lowery	17	11.1
	Interception Le	eaders	

Interception Leaders

Year	Name	No.	Yds.
1938	Dave Titchenal	6	33
1939	Leroy Zimmerman	8	106
1940	Not available		
1941	Aubrey Minter	6	69
1942	Not available		
1946	Not available		
1947	Babe Nomura	4	78
1948	Al Cementina	6	73
1949	Archie Chagonjian	5	103



	1950	Bob Osborne	3	65	2003	Gerald Jones	6	17
	1951	Archie Chagonjian	5	101	2004	Brian Nunez	4	
	1952	Benny Pierce	5	54	2005	Josh Powell	4	
	1953		3	47	2005	Dwight Lowery	9	1
		Larry Matthews	5	49			6	1.
	1954	Tony Teresa			2007	Christopher Owens	0	4
	1955	Tony Teresa	5	112				
	1956	Walt Ackerman	2	5		Total Tackles Le	aders	
	1957	Ron Woolverton	1	40	Year	Name	No.	
	1958	Emmett Lee	5	82	1970	Dave Chaney	206	
	1959	Mack Burton	2	44	1971	5	206	
	1960	Jim Cadile	1	46	1972	Bill Brown	127	
	1961	Walt Roberts	6	46	1973	Dave Wasick	135	
	1962	Dave Johnson	2	10	1974		142	
	1963	Walt Roberts	5	131	1974	Carl Ekern	132	
	1964	Bob Bonds	4	30	1975			
	1965	Jim McGuire	3	101		James Hawkins	102	
	1966	Don Peterson	8	110	1977	5	232	
	1967	Don Peterson	3	70	1978	Frank Manumaleuna	175	
	1968	Terry Hostek	4	45	1979	2	122	
	1969	Al Harris	- 6		1980	Rod Traylor	127	
	1909	Brodie Greer	6	86	1981	Damon Keeve	84	
					1982	Bob Matheny	76	
	1971	Dave Chaney	7	136	1983	Dave Albright	129	
	1972	Mike Hopkins	5	21	1984	Vyn Goodmon	112	
	1973	Dwayne Price	4	73	1985	Larry Weldon	98	
	1974	Clay Jackson	4	117	1986	Greg Cox	98	
	1975	Gerald Small	7	104	1987	Barry Kidney	109	
	1976	Gerald Small	4	121	1988	Dave Moss	112	
	1977	Dennis Wylie	4	43	1989	Everett Lampkins	109	
	1978	Steve Hines	5	85	1990	Steve Hieber	80	
	1979	Ken Thomas	5	165	1991	Heshimu Colar	88	
	1980	Gill Byrd	7	69	1771	Chris Clarke	88	
	1981	Ken Thomas	4	103	1992		76	
		Glen McClaren	4	50	1	Troy Jensen		
		Brian Hawkins	4	40	1993	Jim Singleton	144 126	
	1982	Sherman Cocroft	7	72	1994	Dan Godfrey	136	
	1983	Sherman Cocroft	7	76	1995	Jacob Malae	100	
	1984	Frank Witherspoon	5	22	1996	Jacob Malae	130	
	1985	Freddie Payton	3	80	1997	Lyle West	128	
	1986	John King	6	148	1998	Lyle West	122	
	1700	K.C. Clark	6	107	1999	Josh Parry	94	
	1987	Jay Taylor	4	123	2000	Josh Parry	122	
					2001	Larry Thompson	102	
	1988	Jay Taylor	3	15	2002	Luke LaHerran	120	
	1989	Paul Franklin	4	39	2003	Gerald Jones	101	
	1990	Paul Franklin	4	82	2004	Josh Powell	101	
	1991	Freddie Smith	3	17	2005	Ezekiel Staples	115	
	1992	Troy Jensen	4	91	2006	Matt Castelo	165	
		Dee Grayer	4	0	2007	Matt Castelo	141	
	1993	Troy Jensen	7	60				
	1994	Marcus Galbreath	4	75	Г	ackles for Loss L	abea	rc
		Wardell Crutchfield	4	31				
	1995	Beto Lomax	4	14	Year	Name	No.	
	1996	Jarrett Robinson	3	41	1973	Dave Wasick	10.0	
		Wardell Crutchfield	3	0	1974	Dave Wasick	7.0	
	1997	Omarr Smith	7	80	1975	Kim Bokamper	11.0	
	1998	Omarr Smith	3	0	1976	Wilson Faumuina	7.0	
	1999	Kenny Sanchez	2	11	1977	Rayford Roberson	11.0	
	2000	Alex Wallace	3	120	1978	Rayford Roberson	20.0	
	_000	Patrick Battle	3	109	1979	Not available		
ļ		Willie Adams	3	64	1980	Casey Gulliford	11.0	
	2001	Larry Thompson	3 4	61		Bob Overly	11.0	
ļ			4 8	116	1981	Bob Overly	24.5	
	2002	Gerald Jones	0	110		J		
					·			

	and the second sec	and the second se	
1982	Jesse Green	14.0	
1983	Terry McDonald	14.0	
1984	Danny Clark	16.0	
1985	Sam Kennedy	6.0	
1986	Sam Kennedy	11.5	
1987	Chris Alexander	13.0	
	George Muraoka	13.0 14.0	
1988		20.5	
1989	Lyneil Mayo		
1990	Lyneil Mayo	21.0	
1991	Raymond Bowles	19.5 0 F	
1992	Kevin O'Connell	9.5	
1993	Dan Godfrey	7.0	
1994	Greg Phillips	10.0	
100-	Dan Godfrey	10.0	
1995	Howard Butler	7.5	
1996	Jacob Malae	4.0	
	Zach Michalski	4.0	
	Jerald Perry	4.0	
1997	Zach Michalski	12.0	
1998	Sam Sherrod	8.0	
1999	Abdul-Salam Noah	10.0	
2000	Josh Parry	10.0	
2001	David Coats	8.0	
2002	Philip Perry	14.5	
2003	Philip Perry	6.5	
2004	Tony Ficklin	17.0	
2005	Justin James	16.5	
2006	Damaja Jones	10.5	
2007	Matt Castelo	12.5	
0	uarterback Sack	Leader	c
	uniterouter outer		
Year	Name	No.	9
Year	Name	No.	3
~	Name Merlin Turner	No. 7.0	3
Year 1979 1980	Name Merlin Turner Rod Traylor	No. 7.0 11.0	5
Year 1979 1980 1981	Name Merlin Turner Rod Traylor Bob Overly	No. 7.0 11.0 17.0	3
Year 1979 1980 1981 1982	Name Merlin Turner Rod Traylor Bob Overly Kerry Ford	No. 7.0 11.0 17.0 8.0	3
Year 1979 1980 1981 1982 1983	Name Merlin Turner Rod Traylor Bob Overly Kerry Ford Terry McDonald	No. 7.0 11.0 17.0 8.0 11.0	5
Year 1979 1980 1981 1982 1983 1984	Name Merlin Turner Rod Traylor Bob Overly Kerry Ford Terry McDonald Terry McDonald	No. 7.0 11.0 17.0 8.0 11.0 10.5	5
Year 1979 1980 1981 1982 1983 1984 1985	Name Merlin Turner Rod Traylor Bob Overly Kerry Ford Terry McDonald Terry McDonald Danny Clark	No. 7.0 11.0 17.0 8.0 11.0 10.5 6.0	5
Year 1979 1980 1981 1982 1983 1984 1985 1986	Name Merlin Turner Rod Traylor Bob Overly Kerry Ford Terry McDonald Terry McDonald Danny Clark Sam Kennedy	No. 7.0 11.0 17.0 8.0 11.0 10.5 6.0 10.5	5
Year 1979 1980 1981 1982 1983 1984 1985 1986 1987	Name Merlin Turner Rod Traylor Bob Overly Kerry Ford Terry McDonald Terry McDonald Danny Clark Sam Kennedy Yepi Pauu	No. 7.0 11.0 17.0 8.0 11.0 10.5 6.0 10.5 6.5	5
Year 1979 1980 1981 1982 1983 1984 1985 1986	Name Merlin Turner Rod Traylor Bob Overly Kerry Ford Terry McDonald Terry McDonald Danny Clark Sam Kennedy Yepi Pauu Dave Moss	No. 7.0 11.0 17.0 8.0 11.0 10.5 6.0 10.5 6.5 5.5	5
Year 1979 1980 1981 1982 1983 1984 1985 1986 1987 1988	Name Merlin Turner Rod Traylor Bob Overly Kerry Ford Terry McDonald Terry McDonald Danny Clark Sam Kennedy Yepi Pauu Dave Moss George Muraoka	No. 7.0 11.0 17.0 8.0 11.0 10.5 6.0 10.5 6.5 5.5 5.5	5
Year 1979 1980 1981 1982 1983 1984 1985 1986 1987 1988 1989	Name Merlin Turner Rod Traylor Bob Overly Kerry Ford Terry McDonald Terry McDonald Danny Clark Sam Kennedy Yepi Pauu Dave Moss George Muraoka Lyneil Mayo	No. 7.0 11.0 17.0 8.0 11.0 10.5 6.0 10.5 6.5 5.5 5.5 16.5	5
Year 1979 1980 1981 1982 1983 1984 1985 1986 1987 1988 1989 1990	Name Merlin Turner Rod Traylor Bob Overly Kerry Ford Terry McDonald Terry McDonald Danny Clark Sam Kennedy Yepi Pauu Dave Moss George Muraoka Lyneil Mayo Lyneil Mayo	No. 7.0 11.0 17.0 8.0 11.0 10.5 6.0 10.5 6.5 5.5 5.5 16.5 13.5	3
Year 1979 1980 1981 1982 1983 1984 1985 1986 1987 1988 1988 1989 1990 1991	Name Merlin Turner Rod Traylor Bob Overly Kerry Ford Terry McDonald Terry McDonald Danny Clark Sam Kennedy Yepi Pauu Dave Moss George Muraoka Lyneil Mayo Lyneil Mayo Raymond Bowles	No. 7.0 11.0 17.0 8.0 11.0 10.5 6.0 10.5 6.5 5.5 5.5 16.5 13.5 9.5	3
Year 1979 1980 1981 1982 1983 1984 1985 1986 1987 1988 1989 1990 1991 1992	Name Merlin Turner Rod Traylor Bob Overly Kerry Ford Terry McDonald Terry McDonald Danny Clark Sam Kennedy Yepi Pauu Dave Moss George Muraoka Lyneil Mayo Lyneil Mayo Raymond Bowles Chad Carpenter	No. 7.0 11.0 17.0 8.0 11.0 10.5 6.0 10.5 6.5 5.5 5.5 16.5 13.5 9.5 5.5	3
Year 1979 1980 1981 1982 1983 1984 1985 1986 1987 1988 1989 1990 1991 1992 1993	Name Merlin Turner Rod Traylor Bob Overly Kerry Ford Terry McDonald Terry McDonald Danny Clark Sam Kennedy Yepi Pauu Dave Moss George Muraoka Lyneil Mayo Lyneil Mayo Raymond Bowles Chad Carpenter Greg Phillips	No. 7.0 11.0 17.0 8.0 11.0 10.5 6.0 10.5 6.5 5.5 5.5 16.5 13.5 9.5 5.5 3.0	3
Year 1979 1980 1981 1982 1983 1984 1985 1986 1987 1988 1989 1990 1991 1992 1993 1994	Name Merlin Turner Rod Traylor Bob Overly Kerry Ford Terry McDonald Terry McDonald Danny Clark Sam Kennedy Yepi Pauu Dave Moss George Muraoka Lyneil Mayo Lyneil Mayo Raymond Bowles Chad Carpenter Greg Phillips Tom Sotelo	No. 7.0 11.0 17.0 8.0 11.0 10.5 6.0 10.5 6.5 5.5 5.5 16.5 13.5 9.5 5.5 3.0 3.5	3
Year 1979 1980 1981 1982 1983 1984 1985 1986 1987 1988 1987 1988 1990 1990 1991 1992 1993 1994 1995	Name Merlin Turner Rod Traylor Bob Overly Kerry Ford Terry McDonald Terry McDonald Danny Clark Sam Kennedy Yepi Pauu Dave Moss George Muraoka Lyneil Mayo Lyneil Mayo Raymond Bowles Chad Carpenter Greg Phillips Tom Sotelo Howard Butler	No. 7.0 11.0 17.0 8.0 11.0 10.5 6.0 10.5 6.5 5.5 5.5 16.5 13.5 9.5 5.5 3.0 3.5 3.5	3
Year 1979 1980 1981 1982 1983 1984 1985 1986 1987 1988 1987 1988 1990 1990 1991 1992 1993 1994 1995 1996	Name Merlin Turner Rod Traylor Bob Overly Kerry Ford Terry McDonald Terry McDonald Danny Clark Sam Kennedy Yepi Pauu Dave Moss George Muraoka Lyneil Mayo Lyneil Mayo Lyneil Mayo Raymond Bowles Chad Carpenter Greg Phillips Tom Sotelo Howard Butler Eric Coughran	No. 7.0 11.0 17.0 8.0 11.0 10.5 6.0 10.5 6.5 5.5 5.5 16.5 13.5 9.5 5.5 3.0 3.5 3.5 5.0	3
Year 1979 1980 1981 1982 1983 1984 1985 1986 1987 1988 1987 1988 1990 1991 1992 1993 1994 1995 1996 1997	Name Merlin Turner Rod Traylor Bob Overly Kerry Ford Terry McDonald Terry McDonald Danny Clark Sam Kennedy Yepi Pauu Dave Moss George Muraoka Lyneil Mayo Lyneil Mayo Lyneil Mayo Raymond Bowles Chad Carpenter Greg Phillips Tom Sotelo Howard Butler Eric Coughran	No. 7.0 11.0 17.0 8.0 11.0 10.5 6.0 10.5 6.5 5.5 10.5 13.5 9.5 5.5 16.5 13.5 9.5 5.5 3.0 3.5 3.5 5.0 5.0	3
Year 1979 1980 1981 1982 1983 1984 1985 1986 1987 1988 1987 1988 1990 1991 1992 1993 1994 1995 1996 1997 1998	Name Merlin Turner Rod Traylor Bob Overly Kerry Ford Terry McDonald Terry McDonald Danny Clark Sam Kennedy Yepi Pauu Dave Moss George Muraoka Lyneil Mayo Lyneil Mayo Raymond Bowles Chad Carpenter Greg Phillips Tom Sotelo Howard Butler Eric Coughran Eric Coughran Sam Sherrod	No. 7.0 11.0 17.0 8.0 11.0 10.5 6.0 10.5 6.5 5.5 5.5 16.5 13.5 9.5 5.5 3.0 3.5 3.5 3.5 5.0 5.0 7.0	3
Year 1979 1980 1981 1982 1983 1984 1985 1986 1987 1988 1987 1988 1990 1991 1992 1993 1994 1995 1996 1997 1998 1999	Name Merlin Turner Rod Traylor Bob Overly Kerry Ford Terry McDonald Terry McDonald Danny Clark Sam Kennedy Yepi Pauu Dave Moss George Muraoka Lyneil Mayo Lyneil Mayo Raymond Bowles Chad Carpenter Greg Phillips Tom Sotelo Howard Butler Eric Coughran Eric Coughran Sam Sherrod Sam Sherrod	No. 7.0 11.0 17.0 8.0 11.0 10.5 6.0 10.5 6.5 5.5 5.5 16.5 13.5 9.5 5.5 3.0 3.5 3.5 3.5 5.0 5.0 7.0 4.0	3
Year 1979 1980 1981 1982 1983 1984 1985 1986 1987 1988 1987 1988 1990 1991 1992 1993 1994 1995 1996 1997 1998 1999 2000	Name Merlin Turner Rod Traylor Bob Overly Kerry Ford Terry McDonald Terry McDonald Danny Clark Sam Kennedy Yepi Pauu Dave Moss George Muraoka Lyneil Mayo Lyneil Mayo Lyneil Mayo Raymond Bowles Chad Carpenter Greg Phillips Tom Sotelo Howard Butler Eric Coughran Eric Coughran Sam Sherrod Sam Sherrod Marshall Blount	No. 7.0 11.0 17.0 8.0 11.0 10.5 6.0 10.5 6.5 5.5 5.5 16.5 13.5 9.5 5.5 3.0 3.5 3.5 5.0 5.0 7.0 4.0 6.0	3
Year 1979 1980 1981 1982 1983 1984 1985 1986 1987 1988 1987 1988 1990 1991 1992 1993 1994 1995 1996 1997 1998 1999 2000 2001	Name Merlin Turner Rod Traylor Bob Overly Kerry Ford Terry McDonald Terry McDonald Danny Clark Sam Kennedy Yepi Pauu Dave Moss George Muraoka Lyneil Mayo Lyneil Mayo Lyneil Mayo Raymond Bowles Chad Carpenter Greg Phillips Tom Sotelo Howard Butler Eric Coughran Eric Coughran Eric Coughran Sam Sherrod Sam Sherrod Marshall Blount David Coats	No. 7.0 11.0 17.0 8.0 11.0 10.5 6.0 10.5 6.5 5.5 5.5 16.5 13.5 9.5 5.5 3.0 3.5 5.0 5.0 7.0 4.0 6.0 6.0	3
Year 1979 1980 1981 1982 1983 1984 1985 1986 1987 1988 1987 1988 1990 1991 1992 1993 1994 1995 1996 1997 1998 1999 2000 2001 2002	Name Merlin Turner Rod Traylor Bob Overly Kerry Ford Terry McDonald Terry McDonald Danny Clark Sam Kennedy Yepi Pauu Dave Moss George Muraoka Lyneil Mayo Lyneil Mayo Kaymond Bowles Chad Carpenter Greg Phillips Tom Sotelo Howard Butler Eric Coughran Eric Coughran Eric Coughran Sam Sherrod Sam Sherrod Marshall Blount David Coats Philip Perry	No. 7.0 11.0 17.0 8.0 11.0 10.5 6.0 10.5 6.5 5.5 5.5 16.5 13.5 9.5 5.5 3.0 3.5 5.0 5.0 7.0 4.0 6.0 7.0	3
Year 1979 1980 1981 1982 1983 1984 1985 1986 1987 1988 1987 1988 1990 1991 1992 1993 1994 1995 1996 1997 1998 1999 2000 2001 2002 2003	Name Merlin Turner Rod Traylor Bob Overly Kerry Ford Terry McDonald Terry McDonald Danny Clark Sam Kennedy Yepi Pauu Dave Moss George Muraoka Lyneil Mayo Lyneil Mayo Kaymond Bowles Chad Carpenter Greg Phillips Tom Sotelo Howard Butler Eric Coughran Eric Coughran Eric Coughran Sam Sherrod Sam Sherrod Marshall Blount David Coats Philip Perry Sean McNamara	No. 7.0 11.0 17.0 8.0 11.0 10.5 6.0 10.5 6.5 5.5 5.5 16.5 13.5 9.5 5.5 3.0 3.5 5.0 5.0 7.0 4.0 6.0 7.0 5.0	3
Year 1979 1980 1981 1982 1983 1984 1985 1986 1987 1988 1987 1988 1990 1991 1992 1993 1994 1995 1996 1997 1998 1999 2000 2001 2002 2003 2004	Name Merlin Turner Rod Traylor Bob Overly Kerry Ford Terry McDonald Terry McDonald Danny Clark Sam Kennedy Yepi Pauu Dave Moss George Muraoka Lyneil Mayo Lyneil Mayo Lyneil Mayo Kaymond Bowles Chad Carpenter Greg Phillips Tom Sotelo Howard Butler Eric Coughran Eric Coughran Eric Coughran Sam Sherrod Sam Sherrod Marshall Blount David Coats Philip Perry Sean McNamara Tony Ficklin	No. 7.0 11.0 17.0 8.0 11.0 10.5 6.0 10.5 6.5 5.5 5.5 16.5 13.5 9.5 5.5 3.0 3.5 5.0 5.0 7.0 4.0 6.0 7.0 5.0 7.0	3
Year 1979 1980 1981 1982 1983 1984 1985 1986 1987 1988 1987 1988 1990 1991 1992 1993 1994 1995 1996 1997 1998 1999 2000 2001 2002 2003 2004 2005	Name Merlin Turner Rod Traylor Bob Overly Kerry Ford Terry McDonald Terry McDonald Danny Clark Sam Kennedy Yepi Pauu Dave Moss George Muraoka Lyneil Mayo Lyneil Mayo Lyneil Mayo Kaymond Bowles Chad Carpenter Greg Phillips Tom Sotelo Howard Butler Eric Coughran Eric Coughran Eric Coughran Sam Sherrod Sam Sherrod Sam Sherrod Marshall Blount David Coats Philip Perry Sean McNamara Tony Ficklin Justin James	No. 7.0 11.0 17.0 8.0 11.0 10.5 6.0 10.5 6.5 5.5 5.5 16.5 13.5 9.5 5.5 3.0 3.5 5.0 5.0 7.0 4.0 6.0 7.0 5.0 7.0 8.0	3
Year 1979 1980 1981 1982 1983 1984 1985 1986 1987 1988 1987 1988 1990 1991 1992 1993 1994 1995 1996 1997 1998 1999 2000 2001 2002 2003 2004	Name Merlin Turner Rod Traylor Bob Overly Kerry Ford Terry McDonald Terry McDonald Danny Clark Sam Kennedy Yepi Pauu Dave Moss George Muraoka Lyneil Mayo Lyneil Mayo Lyneil Mayo Kaymond Bowles Chad Carpenter Greg Phillips Tom Sotelo Howard Butler Eric Coughran Eric Coughran Eric Coughran Sam Sherrod Sam Sherrod Marshall Blount David Coats Philip Perry Sean McNamara Tony Ficklin	No. 7.0 11.0 17.0 8.0 11.0 10.5 6.0 10.5 6.5 5.5 5.5 16.5 13.5 9.5 5.5 3.0 3.5 5.0 5.0 7.0 4.0 6.0 7.0 5.0 7.0	

Series Records



FIRST LAST SJSU OPP. TOTAL Air Force 1996 1997 25 67 2 1-1-0 Air Force 1936 1985 60 116 4 1-3-0 Arizona State 1936 2007 482 917 30 11-19-0 Arizona State 1936 2007 482 917 30 11-19-0 Baylor 1980 1994 50 76 2 1-1-0 Boise State 1978 2007 76 105 8 -8-0 California Junior Varsity 1900 1939 72 24 4 3-1-0 UC Santa Barbara 1922 206 256 115 13 9-40 Cal Poly Pomona 1942 1942 33 6 1 1-0-0 Cal Poly Pomona 1942 1943 59 219 14 58-1 Colorado 1952 201 71 156 4	Four-Year Colleges & Universities							
OPPONENT GAME GAME PTS. PTS. GAMES RECORD Air Force 1996 1997 25 60 116 4 1-1-0 Arizona State 1995 2002 482 917 30 11-19-0 Arkanass State 1995 2002 440 35 2 1-1-0 Baylor 1996 1994 50 76 2 1-1-0 Boise State 1978 2007 140 367 8 0-8-0 California 1899 1996 514 1.084 35 6-29-0 California 1917 390 110 13 12-1-0 Cal roch 1922 2007 76 105 8 3-3-2 UC Santa Barbara 1927 1942 3 6 1 1-0-0 Cal roch 1929 1938 154 6 3 3-0-0 Central Michigan 1979 1900 80	-							
Air Eroce 1996 1997 25 67 2 1-1-0 Arizona 1965 1985 60 116 4 1-3-0 Arizona State 1995 2007 482 917 30 11-19-0 Baylor 1980 1994 50 76 2 1-1-0 Boise State 1978 2007 140 367 8 0-8-0 California 1999 514 1,084 35 6-29-0 California 1992 2007 76 105 8 3-3-2 UC Davis 1922 2007 76 105 8 3-3-2 UC Santa Barbara 1927 1971 390 110 13 12-10 Cal Poly Pomona 1942 1942 33 6 1 1-0-0 Cal Poly Pomona 1942 1942 33 6 1 1-0-0 Calrody State 1990 180 58 2 1-1-0 Colorado 1952 2001 71 156 4 0-40 Colorado State </th <th>OPPONENT</th> <th></th> <th></th> <th></th> <th></th> <th></th> <th>RECORD</th>	OPPONENT						RECORD	
Arizona 1955 1985 60 116 4 1-3-0 Arizona State 1936 2007 482 917 30 11-19-0 Arkansas State 1986 2002 40 35 2 1-1-0 Baylor 1980 1994 50 76 2 1-1-0 Boise State 1978 2007 140 367 8 0-8-0 California 1899 1996 514 10.84 35 6-29-0 California 1927 1971 390 110 13 12-1-0 Cal Poly Pomona 1942 133 6 1 1-0-0 Cal Tech 1929 1938 154 6 3 3-0-0 Central Michigan 1979 1990 80 58 2 1-1-0 Colorado 1952 2001 71 156 4 0-4-0 Colorado 1952 2017 70 10 1 <td></td> <td></td> <td></td> <td></td> <td></td> <td></td> <td></td>								
Arizona State195620074429173011-1-0Arkansas State19952002403521-1-0Boylor19801994507621-1-0Boisse State1978200714036780-8-0Brigham Young19461998305327149-5-0California189919965141.084356-2-0California19201939722443-1-0California192220077610583-3-2UC Santa Barbara192719713901101312-1-0Cal PolyCale Toch19291938154611-0-0Cal Toch19291938154633-0-0Central Michigan19791990805821-1-0Colorado195220017115640-4-0Colorado State196119975010543-1-0Drake1939198638722-0-0Eastern Washington2005205352411-0-0Eastern Washington20052005352411-0-0Horida1991197120311914-5-0Grambling State1963200715663115-1-1Houston197119722011 <td></td> <td></td> <td></td> <td></td> <td></td> <td></td> <td></td>								
Arkansas State19952002403521-1-0Baylor19801994507621-1-0Boise State1978200714036780-8-0California189919965141,084356-29-0California189919965141,084356-29-0California1922200776105833-21UC Davis1922200776105833-32UC Santa Barbara192719713901101312-1-0Cal Poly Pomona1942194233611-0-0Cal Tech19291938154633-0-0Central Michigan19791990805821-1-0Chico State1901193459219145-8-1Colorado195220017115640-4-0Colorado1952200538722-0-0Eastern Michigan19871987273011-0-0Eastern Michigan19871987273011-0-0Eastern Michigan19871987273011-0-0Eastern Washington1987198724311-0-0Ferson State*192120071,5641,5317233-6-3CS Fullerton*19711992243<						_		
Baylor 1980 1994 50 76 2 1-1-1 Boise State 1978 2007 140 367 8 0-8-0 Brigham Young 1946 1998 305 327 14 9-5-0 California 1899 1996 514 1.084 35 6-2-0 California Junior Varsity 1900 1939 72 24 4 3-1-0 UC Santa Barbara 1922 2006 256 115 13 9-4-0 Cal Foly Pomona 1942 1938 154 6 3 3-0-0 Central Michigan 1979 1990 80 58 2 1-1-0 Chico State 1900 1934 59 219 14 5-8-1 Colorado 1952 2001 71 156 4 0-4-0 Colorado State 1961 1997 50 105 4 3-1-0 Derave 1956 38 7<								
boise State 1978 2007 140 367 8 0.8-0 Brigham Young 1946 1998 305 327 14 9-5-0 California Junior Varsity 1990 1999 72 24 4 3-1-0 UC Davis 1922 2007 76 105 8 3-3-2 UC Santa Barbara 1927 1971 390 110 13 12-1-0 Cal Poly Pomona 1942 33 6 1 1-00 Cal Toth Pomona 1942 9198 154 6 3 3-00 Central Michigan 1979 1990 80 58 2 1-1-0 Chico State 1900 1934 59 219 14 5-8-1 Colorado 1952 2001 71 156 4 1-3-0 Drake 1939 1987 24 3 1 1-0-0 Eastern Washington 1987 1987 24								
California California Junior Varsity1900 19001939 193972 7224 435 66-29-0 6California Junior Varsity1900 19221971 200776 76105 8 83-3-2 3-2 105UC Davis1927 19231971 2006256 256115 11513 19-0-0 100Cal Poly Pomona Cal Tech1942 19291943 19806 6 33-0-0 2006Central Michigan Colorado1952 19522001 171 15671 4 4 5858 4 4 1-3-0Colorado Calste1952 19562001 171 15671 4 4 4 3-1-0Denver Eastern Washington 1987 1987 19871987 27 203 20031 24 24 2011-0-0 1-0-0Florida Forida Hardin 1991 1991 2003 20052005 25 25 25 241 241 2441-0-0-0 1-0-0Florida Hardin Forida Hardin 1991 1991 2003 2007 2003 29 2007 29 291 2003 2007 201 2015 2015 2015 2013 2013 20141-0-0 1-0-0 1-0-0 1-0-0 1-0-0 1-0-0 1-0-0 1-1-0-0 1-1-1 1-1-0-0 1-1-1 					367			
California California Junior Varsity1900 19001939 193972 7224 435 66-29-0 6California Junior Varsity1900 19221971 200776 76105 8 83-3-2 3-2 105UC Davis1927 19231971 2006256 256115 11513 19-0-0 100Cal Poly Pomona Cal Tech1942 19291943 19806 6 33-0-0 2006Central Michigan Colorado1952 19522001 171 15671 4 4 5858 4 4 1-3-0Colorado Calste1952 19562001 171 15671 4 4 4 3-1-0Denver Eastern Washington 1987 1987 19871987 27 203 20031 24 24 2011-0-0 1-0-0Florida Forida Hardin 1991 1991 2003 20052005 25 25 25 241 241 2441-0-0-0 1-0-0Florida Hardin Forida Hardin 1991 1991 2003 2007 2003 29 2007 29 291 2003 2007 201 2015 2015 2015 2013 2013 20141-0-0 1-0-0 1-0-0 1-0-0 1-0-0 1-0-0 1-0-0 1-1-0-0 1-1-1 1-1-0-0 1-1-1 	Brigham Young	1946	1998	305	327	14	9-5-0	
UC Davis192220077610583-3-2UC Santa Barbara192719713901101312-1-0Cal Poly19232006256115139-4-0Cal Poly Pomona1942194233611-0-0Cal Tech19291938154633-0-0Central Michigan19791990805821-1-0Chico State190013459219145-8-1Colorado195220017115640-4-0Colorado State196119975010541-3-0Denver19561959947543-1-0Darke1939198724311-0-0Eastern Washington20052005352411-0-0Fersno State*192120071,5641,5317233-36-3CS Fulleton*197419925923111-1-1Hawai'i193620078156963115-15-1Houston19711971203410-10Hardin Simmons194620074123141911-7-1Hawai'i193620078156963115-15-1Houston19711971203410-10Loustana State193740011-0-0 <t< td=""><td>0</td><td>1899</td><td>1996</td><td>514</td><td>1,084</td><td>35</td><td>6-29-0</td></t<>	0	1899	1996	514	1,084	35	6-29-0	
UC Davis 1922 2007 76 105 8 3-3-2 UC Santa Barbara 1927 1971 390 110 13 12-1-0 Cal Poly 1923 2006 256 115 13 9-4-0 Cal Tech 1929 1938 154 6 3 3-0-0 Central Michigan 1979 1990 80 58 2 1-1-0 Colorado 1952 2001 71 156 4 0-4-0 Colorado 1952 2001 71 156 4 0-4-0 Colorado State 1961 1997 50 105 4 1-3-0 Denver 1956 1959 94 75 4 3-1-0 Eastern Michigan 1987 1987 24 3 1 1-0-0 Eastern Washington 2005 2005 35 24 1 1-0-0 Ferson State* 1921 2007 1,564 1,531 72 33-36-3 CS Fullerto* 1974 1992 2	California Junior Varsity	1900	1939	72	24	4	3-1-0	
$\begin{array}{c c c c c c c c c c c c c c c c c c c $		1922	2007	76	105	8	3-3-2	
Cal Poly Pomona1942194233611-0-0Cal Tech19291938154633-0-0Central Michigan19791990805821-1-0Chico State1900193459219145-8-1Colorado195220017115640-4-0Colorado State196119975010541-3-0Denver19561959947543-1-0Drake1939198724311-0-0Eastern Illinois19871987273010-1-0Eastern Washington20052005352411-0-0Florida192120071,5641,5317233-6-3CS Fullerton*197419925923131914-5-0Grambling State2003200011-0-0Hawai'i19351938872843-1-0Humboldt State19351938872843-1-0Idaho19462007303421-1-0Idava State19581980129133-3-0Lousiana Lafayette19517721-1-0Lowa State19632007303422-1-0Lousiana State19691991633892217-5-0Lousiana	UC Santa Barbara	1927	1971	390	110	13	12-1-0	
Cal Tech19291938154633-0-0Central Michigan19791990805821-1-0Chico State1901133459219145-8-1Colorado195220017115640-4-0Colorado State196119975010541-3-0Denver19561959947543-1-0Drake1939195638722-0-0Eastern Michigan1987198724311-0-0Eastern Michigan20052005352411-0-0Fresno State*192120071,5641,5311914-5-0Grambling State2003200329011-0-1Hardin Simmons194119473335331-1-1Hawai'i193620078156963115-15-1Humbold State19351938872843-1-0Idaho194620074123141911-7-1Illinois20022005577521-1-0Lowstate19332007303421-1-0Lowstate19632007303421-1-0Lousta19931971920011-0-0Loustana Tech1937193740011-0-0	Cal Poly	1923	2006	256	115	13	9-4-0	
Central Michigan19791990805821-1-0Chico State1900193459219145-8-1Colorado195220017115640-4-0Colorado State196119975010541-3-0Denver19561959947543-1-0Drake1937198724311-0-0Eastern Michigan19871987273010-1-0Eastern Washington20052005352411-0-0Forida199120032412420-2-0Fresno State*192120071,5641,5317233-36-3CS Fullerton*1971199259231311-4-0Hawai'i193620078156963115-15-1Houston19711971203410-1-0Hamboldt State19351938872843-1-0Idaho19462007303421-1-0Lows State19581980129130-3-0Kansas State19632007303421-1-0Lows State19581997193740011-0-0Louisiana-Lafayette1971193740011-0-0Louisiana-Lafayette19711991655394	Cal Poly Pomona	1942	1942	33	6	1	1-0-0	
$\begin{array}{c c c c c c c c c c c c c c c c c c c $		1929	1938	154	6	3	3-0-0	
$\begin{array}{c ccccccccccccccccccccccccccccccccccc$	Central Michigan	1979	1990	80	58	2	1-1-0	
Colorado State196119975010541-3-0Derwer19561959947543-1-0Drake1939195638722-0-0Eastern Michigan1987198724310-1-0Eastern Washington20052005352411-0-0Forida199120032412420-2-0Fresno State*192120071.5641.5317233-36-3CS Fullerton*1974199259231311-1-0Hardin Simmons19411947335331-1-1Hawai'i1936200781569631115-15-1Houston19711971203410-1-0Humboldt State19351938872843-1-0Idaho194620074123141911-7-1Illinois20022005577521-1-0Iowa State19581980129130-3-0Kansas State19632007303421-1-0Louisiana-Lafayette197119916353892217-5-0Louisiana Tech1993200720115174-3-0Louisville19901993344120-1-1Louisville1990199334412 <td>Chico State</td> <td>1900</td> <td>1934</td> <td>59</td> <td>219</td> <td>14</td> <td>5-8-1</td>	Chico State	1900	1934	59	219	14	5-8-1	
$\begin{array}{c c c c c c c c c c c c c c c c c c c $	Colorado	1952	2001	71	156	4	0-4-0	
Drake1939195638722-0-0Eastern Illinois1987198724311-0-0Eastern Michigan19871987273010-1-0Eastern Washington20052005352411-0-0Florida199120032412420-2-0Fresno State*192120071,5641,5317233-36-3CS Fullerton*197419925923131914-5-0Grambling State2003200329011-0-0Hardin Simmons19411947335331-1-1Hawai'i193620078156963115-15-1Houston19711971203410-1-0Humboldt State19351938872843-1-0Idaho194620074123141911-7-1Illinois20022005577521-1-0Iowa State19581980129130-3-0Kansas State19632007303421-1-0Long Beach State*197019916353892217-5-0Louisiana Tech1993200720115174-3-0Louisiana State19911951563942-2-0Marquette195119517210-	Colorado State	1961	1997	50	105	4	1-3-0	
Eastern Illinois1987198724311-0-0Eastern Michigan19871987273010-1-0Eastern Washington20052005352411-0-0Florida199120032412420-2-0Fresno State*192120071,5641,5317233-36-3CS Fullerton*197419925923131914-5-0Grambling State2003209011-0-0Hardin Simmons19411947335331-1-1Hawai'i193620078156963115-15-1Houston19711971203410-1-0Humboldt State19351938872843-1-0Idaho194620074123141911-7-1Illinois20022005577521-1-0Low State19581980129130-3-0Kansas State19632007303421-1-0Louisiana-Lafayette1974199415614763-3-0Louisiana-Lafayette1974199415614763-3-0Louisiana State1999212900-1-0Louisiana Tech1993344120-1-1Loyola (Calif.)1939195172110-1-0	Denver	1956	1959	94	75	4	3-1-0	
Eastern Michigan19871987273010-1-0Eastern Washington20052005352411-0-0Florida199120032412420-2-0Fresno State*192120071.5641.5317233-36-3CS Fullerton*197419925923131914-5-0Grambling State200320029011-0-0Hardin Simmons19411947335331-1-1Hawa'i193620078156963115-15-1Houston19711971203410-1-0Humboldt State19351938872843-1-0Idaho194620074123141911-7-1Illinois20022005577521-1-0Iowa State19632007303421-1-0LaVerne193740011-0-0Louisiana-Lafayette1974199415614763-3-0Louisiana-Lafayette197419916353892217-5-0Louisiana Tech199920720115174-3-0Louisiana Tech1991195172110-1-0Marquette1971195172110-1-0Minnesota1971197192810-1-	Drake	1939	1956	38	7	2	2-0-0	
Eastern Washington20052005352411-0-0Florida199120032412420-2-0Fresno State*192120071,5641,5317233-36-3CS Fullerton*197419925923131914-5-0Grambling State2003200329011-0-0Hardin Simmons19411947335331-1-1Hawai'i193620078156963115-15-1Houston19711971203410-1-0Humboldt State19351938872843-1-0Idaho194620074123141911-7-1Illinois20022005577521-1-0Iowa State19632007303421-1-0LaVerne1937193740011-0-0Loug Beach State*197019916353892217-5-0Louisiana State1999122900-1-0Louisville1993200720115174-3-0Louisville19991993344122-0-0Marquette1951195172110-1-0Marquette19511951711-0-0Minesota19911992595621-1-0Mortana	Eastern Illinois	1987	1987	24	3	1	1-0-0	
Florida199120032412420-20Fresno State*192120071,5641,5317233.36-3CS Fullerton*197419925923131914-5-0Grambling State200320029011-0-0Hardin Simmons19411947335331-1-1Hawai'i193620078156963115-15-1Houston19711971203410-1-0Humboldt State19351938872843-1-0Idaho194620074123141911-7-1Illinois20022005577521-1-0Iowa State19581980129130-3-0Kansas State19632007303421-1-0Loverne1937193740011-0-0Long Beach State*1974199415614763-3-0Louisiana Tech1993200720115174-3-0Louisville19901993344120-1-1Loyola (Calif.)19391951563942-2-0Marquette1951195172110-1-0Mimin (Fla.)198619867711-0-0Minnesota19911992595621-1-0 <td>Eastern Michigan</td> <td>1987</td> <td>1987</td> <td>27</td> <td>30</td> <td>1</td> <td>0-1-0</td>	Eastern Michigan	1987	1987	27	30	1	0-1-0	
Florida199120032412420-20Fresno State*192120071,5641,5317233.36-3CS Fullerton*197419925923131914-5-0Grambling State200320029011-0-0Hardin Simmons19411947335331-1-1Hawai'i193620078156963115-15-1Houston19711971203410-1-0Humboldt State19351938872843-1-0Idaho194620074123141911-7-1Illinois20022005577521-1-0Iowa State19581980129130-3-0Kansas State19632007303421-1-0Loverne1937193740011-0-0Long Beach State*1974199415614763-3-0Louisiana Tech1993200720115174-3-0Louisville19901993344120-1-1Loyola (Calif.)19391951563942-2-0Marquette1951195172110-1-0Mimin (Fla.)198619867711-0-0Minnesota19911992595621-1-0 <td>Eastern Washington</td> <td>2005</td> <td>2005</td> <td>35</td> <td>24</td> <td>1</td> <td>1-0-0</td>	Eastern Washington	2005	2005	35	24	1	1-0-0	
$\begin{array}{cccccccccccccccccccccccccccccccccccc$		1991	2003	24	124	2	0-2-0	
Grambling State2003200329011-0-0Hardin Simmons19411947335331-1-1Hawai'i193620078156963115-15-1Houston19711971203410-1-0Humboldt State19351938872843-1-0Idaho194620074123141911-7-1Illinois20022005577521-1-0Iowa State19632007303421-1-0LaVerne1937193740011-0-0Long Beach State*197019916353892217-5-0Louisiana-Lafayette1974199415614763-3-0Louisiana Tech1993200720115174-3-0Louisiana Tech19931951563942-2-0Marquette1951195172110-1-0Minerphis State1971197192810-1-0Miami (Ohio)1986198637711-0-0Miami (Ohio)19861978671422-0-0Miami (Ohio)19861978671422-0-0Montana19501978671422-0-0Montana State20042007477552228-12-2	Fresno State*	1921	2007	1,564	1,531	72	33-36-3	
Hardin Simmons19411947335331-1-1Hawai'i193620078156963115-15-1Houston19711971203410-1-0Humboldt State19351938872843-1-0Idaho194620074123141911-7-1Illinois20022005577521-1-0Iowa State19581980129130-3-0Kansas State19632007303421-1-0Laverne1937193740011-0-0Long Beach State*197019916353892217-5-0Louisiana-Lafayette1974199415614763-3-0Louisiana Tech1993200720115174-3-0Louisville19901993344120-1-1Loyola (Calif.)19391951563942-2-0Marquette1951195172110-1-0Miami (Fla.)19891989164810-1-0Miami (Ohio)19861978711-0-0Miami (Ohio)19861978711-0-0Miami (Ohio)19861978711-0-0Montana19501978671422-0-0Montana1950 <t< td=""><td></td><td>1974</td><td>1992</td><td>592</td><td>313</td><td>19</td><td>14-5-0</td></t<>		1974	1992	592	313	19	14-5-0	
Hawai'i193620078156963115-15-1Houston19711971203410-1-0Humboldt State19351938872843-1-0Idaho194620074123141911-7-1Illinois20022005577521-1-0Iowa State19581980129130-3-0Kansas State19632007303421-1-0LaVerne1937193740011-0-0Loug Beach State*197019916353892217-5-0Louisiana-Lafayette1974199415614763-3-0Louisiana State19991999212900-1-0Louisiana Tech1993200720115174-3-0Louisiville19901993344120-1-1Loyola (Calif.)1939195172110-1-0Marquette195119517110-1-0University of Mexico194819491741922-0-0Miami (Ohio)1986198637711-0-0Minnesota19911992595621-1-0Montana19501978671422-0-0Montana State193919651534155-0-0 </td <td>Grambling State</td> <td>2003</td> <td>2003</td> <td>29</td> <td>0</td> <td>1</td> <td>1-0-0</td>	Grambling State	2003	2003	29	0	1	1-0-0	
Houston19711971203410-1-0Humboldt State19351938 87 2843-1-0Idaho194620074123141911-7-1Illinois20022005577521-1-0Iowa State19581980129130-3-0Kansas State19632007303421-1-0LaVerne1937193740011-0-0Long Beach State*197019916353892217-5-0Louisiana-Lafayette1974199415614763-3-0Louisiana Tech1993200720115174-3-0Louisiana Tech1993200720115174-3-0Louisville19901993344120-1-1Loyola (Calif.)19391951563942-2-0Marquette1951195172110-1-0University of Mexico194819491741922-0-0Miami (Fla.)1989198637711-0-0Montana19501978671422-0-0Montana19501978671422-0-0Montana State193919651534155-0-0Morgan State20042004472811-0-0		1941	1947	33	53	3	1-1-1	
Humboldt State19351938872843-1-0Idaho194620074123141911-7-1Illinois20022005577521-1-0Iowa State19581980129130-3-0Kansas State19632007303421-1-0LaVerne1937190011-0-0Long Beach State*197019916353892217-5-0Louisiana-Lafayette1974199415614763-3-0Louisiana State1999200720115174-3-0Louisiana Tech1993200720115174-3-0Louisiville19901993344120-1-1Loyal (Calif.)1939195172110-1-0Marquette1951197192810-1-0Miami (Fla.)19891989164810-1-0Miami (Ohio)19861976711-0-0Montana19501978671422-0-0Montana19501978671422-0-0Montana19501978671422-0-0Montana19501978671422-0-0Montana19501978671422-0-0Mortana1939 <td< td=""><td>Hawai'i</td><td>1936</td><td>2007</td><td>815</td><td>696</td><td>31</td><td>15-15-1</td></td<>	Hawai'i	1936	2007	815	696	31	15-15-1	
Idaho194620074123141911-7-1Illinois20022005577521-1-0Iowa State19581980129130-3-0Kansas State19632007303421-1-0LaVerne1937193740011-0-0Long Beach State*197019916353892217-5-0Louisiana-Lafayette1974199415614763-3-0Louisiana State19991999212900-1-0Louisiana Tech1993200720115174-3-0Louisville19901993344120-1-1Loyola (Calif.)19391951563942-2-0Marquette1951195172110-1-0University of Mexico194819491741922-0-0Miami (Fla.)1986198637711-0-0Minesota19911992595621-1-0Montana19501978671422-0-0Montana19501978671422-0-0Montana19501978671422-0-0Montana19501978671422-0-0Montana19501978671422-0-0Mor		1971	1971	20	34	1	0-1-0	
Illinois20022005577521-1-0Iowa State19581980129130-3-0Kansas State19632007303421-1-0LaVerne1937193740011-0-0Long Beach State*197019916353892217-5-0Louisiana-Lafayette1974199415614763-3-0Louisiana State19991999212900-1-0Louisiana Tech1993200720115174-3-0Louisville19901993344120-1-1Loyola (Calif.)19391951563942-2-0Marquette1951195172110-1-0University of Mexico194819491741922-0-0Miami (Ohio)1986198637711-0-0Minnesota19911992595621-1-0Montana19501978671422-0-0Morgan State20042004472811-0-0Nebraska20002000134910-1-0Nevada189919651534155-0-0Morgan State200420044772811-0-0Nebraska20002000134910-1-0 <td>Humboldt State</td> <td>1935</td> <td>1938</td> <td>87</td> <td>28</td> <td>4</td> <td>3-1-0</td>	Humboldt State	1935	1938	87	28	4	3-1-0	
Iowa State1958198012913 $0-3-0$ Kansas State19632007303421-1-0LaVerne1937193740011-0-0Long Beach State*197019916353892217.5-0Louisiana-Lafayette1974199415614763-3-0Louisiana State19991999212900-1-0Louisiana Tech1993200720115174-3-0Louisville19901993344120-1-1Louisville19901993344122-0Marquette1951195172110-1-0Memphis State1971197192810-1-0University of Mexico194819491741922-0-0Miami (Ohio)1986198637711-0-0Minnesota19911992595621-1-0Montana19501978671422-0-0Morgan State20042004472811-0-0Nebraska20002000134910-1-0New Mexico195420064152761611-4-1New Mexico State198420075722111513-2-0	Idaho	1946	2007	412	314	19	11-7-1	
Kansas State19632007303421-1-0LaVerne1937193740011-0-0Long Beach State*197019916353892217-5-0Louisiana-Lafayette1974199415614763-3-0Louisiana State19991999212900-1-0Louisiana Tech1993200720115174-3-0Louisville19901993344120-1-1Loyola (Calif.)19391951563942-2-0Marquette1951195172110-1-0Memphis State1971197192810-1-0University of Mexico194819491741922-0-0Miami (Fla.)1989198637711-0-0Minnesota19911992595621-1-0Montana19501978671422-0-0Mortana State193919651534155-0-0Mortana19501978671422-0-0Mortana19501978671422-0-0Mortana19501978671422-0-0Mortana19501978671422-0-0Mortana19501978671422-0-0	Illinois	2002	2005	57	75		1-1-0	
LaVerne1937193740011-0-0Long Beach State*197019916353892217-5-0Louisiana-Lafayette1974199415614763-3-0Louisiana State19991999212900-1-0Louisiana Tech1993200720115174-3-0Louisville19901993344120-1-1Loyola (Calif.)19391951563942-2-0Marquette1951195172110-1-0Memphis State1971197192810-1-0University of Mexico194819491741922-0-0Miami (Fla.)19891989164810-1-0Minnesota19911992595621-1-0Montana19501978671422-0-0Montana193919651534155-0-0Mortana19391965153410-1-0Nevada18992007477552228-12-2UNLV*198119975623751711-5-1New Mexico195420064152761611-4-1New Mexico State198420075722111513-2-0	Iowa State		1980	12			0-3-0	
Long Beach State*197019916353892217-5-0Louisiana-Lafayette1974199415614763-3-0Louisiana State19991999212900-1-0Louisiana Tech1993200720115174-3-0Louisville19901993344120-1-1Loyola (Calif.)19391951563942-2-0Marquette1951195172110-1-0Memphis State1971197192810-1-0University of Mexico194819491741922-0-0Miami (Fla.)19891989164810-1-0Minnesota19911992595621-1-0Montana19501978671422-0-0Morgan State20042004472811-0-0Nevada18992007477552228-12-2UNLV*198119975623751711-5-1New Mexico195420064152761611-4-1New Mexico State198420075722111513-2-0	Kansas State	1963	2007	30	34	2	1-1-0	
Louisiana-Lafayette1974199415614763-3-0Louisiana State19991999212900-1-0Louisiana Tech1993200720115174-3-0Louisville19901993344120-1-1Loyola (Calif.)19391951563942-2-0Marquette1951195172110-1-0Memphis State1971197192810-1-0University of Mexico194819491741922-0-0Miami (Fla.)19891989164810-1-0Miami (Ohio)1986198637711-0-0Minnesota19911992595621-1-0Montana19501978671422-0-0Morgan State20042004472811-0-0Nevada18992007477552228-12-2UNLV*198119975623751711-5-1New Mexico195420064152761611-4-1New Mexico State198420075722111513-2-0								
Louisiana State19991999212900-1-0Louisiana Tech1993200720115174-3-0Louisville19901993344120-1-1Loyola (Calif.)19391951563942-2-0Marquette1951195172110-1-0Memphis State1971197192810-1-0University of Mexico194819491741922-0-0Miami (Fla.)19891989164810-1-0Minnesota19911992595621-1-0Montana19501978671422-0-0Montana State193919651534155-0-0Morgan State20002000134910-1-0Nevada18992007477552228-12-2UNLV*198119975623751711-5-1New Mexico195420064152761611-4-1New Mexico State198420075722111513-2-0	Long Beach State*	1970	1991	635	389	22	17-5-0	
Louisiana Tech1993200720115174-3-0Louisville19901993344120-1-1Loyola (Calif.)19391951563942-2-0Marquette1951195172110-1-0Memphis State1971197192810-1-0University of Mexico194819491741922-0-0Miami (Fla.)19891989164810-1-0Minnesota19911992595621-1-0Montana19501978671422-0-0Morgan State20042004472811-0-0Nebraska20002000134910-1-0Nevada18992007477552228-12-2UNLV*198119975623751711-5-1New Mexico195420064152761611-4-1New Mexico State198420075722111513-2-0	Louisiana-Lafayette	1974	1994	156	147	6	3-3-0	
Louisville19901993 34 41 2 $0.1-1$ Loyola (Calif.)19391951 56 39 4 $2.2-0$ Marquette195119517 21 1 $0.1-0$ Memphis State197119719 28 1 $0.1-0$ University of Mexico1948194917419 2 $2.0-0$ Miami (Fla.)1989198916 48 1 $0.1-0$ Miami (Ohio)19861986 37 71 $1-0-0$ Minnesota19911992 59 56 2 $1-1-0$ Montana19501978 67 142 $2.0-0$ Montana State19391965153 41 5 $5-0-0$ Morgan State2000200013 49 1 $0-1-0$ Nebraska20002007 477 552 22 $8-12-2$ UNLV*19811997 562 375 17 $11-5-1$ New Mexico19542006 415 276 16 $11-4-1$ New Mexico State19842007 572 21115 $13-2-0$	Louisiana State	1999	1999		29	0	0-1-0	
Loyola (Calif.)19391951563942-2-0Marquette1951195172110-1-0Memphis State1971197192810-1-0University of Mexico194819491741922-0-0Miami (Fla.)19891989164810-1-0Miami (Ohio)1986198637711-0-0Minnesota19911992595621-1-0Montana19501978671422-0-0Montana State193919651534155-0-0Morgan State20042004472811-0-0Nebraska20002000134910-1-0Nevada18992007477552228-12-2UNLV*198119975623751711-5-1New Mexico195420064152761611-4-1New Mexico State198420075722111513-2-0							4-3-0	
Marquette1951195172110-1-0Memphis State1971197192810-1-0University of Mexico194819491741922-0-0Miami (Fla.)19891989164810-1-0Miami (Ohio)1986198637711-0-0Minnesota19911992595621-1-0Montana19501978671422-0-0Montana State193919651534155-0-0Morgan State20042004472811-0-0Nebraska20002000134910-1-0Nevada18992007477552228-12-2UNLV*198119975623751711-5-1New Mexico195420064152761611-4-1New Mexico State198420075722111513-2-0								
Memphis State1971197192810-1-0University of Mexico194819491741922-0-0Miami (Fla.)19891989164810-1-0Miami (Ohio)1986198637711-0-0Minnesota19911992595621-1-0Montana19501978671422-0-0Montana State193919651534155-0-0Morgan State20042004472811-0-0Nebraska20002000134910-1-0Nevada18992007477552228-12-2UNLV*198119975623751711-5-1New Mexico195420064152761611-4-1New Mexico State198420075722111513-2-0			1951	56	39	4	2-2-0	
University of Mexico194819491741922-0-0Miami (Fla.)19891989164810-1-0Miami (Ohio)1986198637711-0-0Minnesota19911992595621-1-0Montana19501978671422-0-0Montana State193919651534155-0-0Morgan State20042004472811-0-0Nebraska20002000134910-1-0Nevada18992007477552228-12-2UNLV*198119975623751711-5-1New Mexico195420064152761611-4-1New Mexico State198420075722111513-2-0		1951			21	1	0-1-0	
Miami (Fla.)19891989164810-1-0Miami (Ohio)1986198637711-0-0Minnesota19911992595621-1-0Montana19501978671422-0-0Montana State193919651534155-0-0Morgan State20042004472811-0-0Nebraska20002000134910-1-0Nevada18992007477552228-12-2UNLV*198119975623751711-5-1New Mexico195420064152761611-4-1New Mexico State198420075722111513-2-0				9			0-1-0	
Miami (Ohio)1986198637711-0-0Minnesota19911992595621-1-0Montana19501978671422-0-0Montana State193919651534155-0-0Morgan State20042004472811-0-0Nebraska20002000134910-1-0Nevada18992007477552228-12-2UNLV*198119975623751711-5-1New Mexico195420064152761611-4-1New Mexico State198420075722111513-2-0								
Minnesota19911992595621-1-0Montana19501978671422-0-0Montana State193919651534155-0-0Morgan State20042004472811-0-0Nebraska20002000134910-1-0Nevada18992007477552228-12-2UNLV*198119975623751711-5-1New Mexico195420064152761611-4-1New Mexico State198420075722111513-2-0								
Montana19501978671422-0-0Montana State193919651534155-0-0Morgan State20042004472811-0-0Nebraska20002000134910-1-0Nevada18992007477552228-12-2UNLV*198119975623751711-5-1New Mexico195420064152761611-4-1New Mexico State198420075722111513-2-0								
Montana State193919651534155-0-0Morgan State20042004472811-0-0Nebraska20002000134910-1-0Nevada18992007477552228-12-2UNLV*198119975623751711-5-1New Mexico195420064152761611-4-1New Mexico State198420075722111513-2-0								
Morgan State20042004472811-0-0Nebraska20002000134910-1-0Nevada18992007477552228-12-2UNLV*198119975623751711-5-1New Mexico195420064152761611-4-1New Mexico State198420075722111513-2-0								
Nebraska20002000134910-1-0Nevada18992007477552228-12-2UNLV*198119975623751711-5-1New Mexico195420064152761611-4-1New Mexico State198420075722111513-2-0								
Nevada18992007477552228-12-2UNLV*198119975623751711-5-1New Mexico195420064152761611-4-1New Mexico State198420075722111513-2-0								
UNLV*198119975623751711-5-1New Mexico195420064152761611-4-1New Mexico State198420075722111513-2-0								
New Mexico195420064152761611-4-1New Mexico State198420075722111513-2-0								
New Mexico State 1984 2007 572 211 15 13-2-0								
Northern Arizona 1937 1938 55 18 2 2-0-0								
	Northern Arizona	1937	1938	55	18	2	2-0-0	

Two-Year Colleges

Iwo-Ieal Co	neges
OPPONENT	RECORD
Bakersfield	2-0-0
Hollister	2-1-0
College of Idaho	1-0-0
U	
Marin	2-0-0
Modesto	1-7-1
Sacramento	1-5-1
San Mateo	2-6-2
Santa Barbara	1-1-0
Santa Rosa	3-2-0
Sunta nosa	0 - 0
High Scho	ols
OPPONENT	RECORD
Alameda (Calif.)	1-0-0
Kamehameha (Hawaii	
Lowell (San Francisco)	
Oakland (Calif.)	1-0-0
Palo Alto (Calif.)	1-0-0
St. Matthews	1-0-0
Santa Clara (Calif.)	1-1-0
Santa Clara Prep	1-0-0
San Jose (Calif.)	0-1-2
Stockton (Calif.)	1-0-0
Stockton (Cam.)	1-0-0
Military Servic	e Teams
OPPONENT	RECORD
Alameda Coast Guard	1-0-0
Fort Ord	0-0-1
McClelland Field	1-0-0
Moffett Field	0-1-0
San Diego Marines	1-1-1
San Diego Naval Train	ing Center
0	0-1-0
Club Tea	ms
OPPONENT	RECORD
Antioch American Leg	ion 0-1-0
Fireman's Athletic Clu	
i neman s numeue elu	0-1-0
Harvaii All Stars	
Hawaii All-Stars	1-0-1
Honolulu Town	1-0-0
Leiluhua	1-0-0
McKinley of Hawaii	1-0-0
Moilili Bears	1-0-0
San Francisco Olympic	Club 0-1-0
Santa Barbara Athletic	
Santa Barbara Aunene	200

Did You Know?

Richard Nixon, the 37th president of the United States, was a thirdstring guard for the 1934 Whittier College Poets football team. In the first of three meetings between San Jose State and Whittier, the game ended in a 6-6 tie.



Series Records

Four-Year Colleges & Universities						
	FIRST	LAST	SJSU	OPP.	TOTAL	
OPPONENT	GAME	GAME	PTS.	PTS.	GAMES	RECORD
Northern Illinois	1995	1995	17	18	1	0-1-0
North Texas	1953	1981	74	61	4	2-1-1
Occidental	1942	1942	26	7	1	1-0-0
Ohio State	2002	2002	7	50	1	0-1-0
Oregon	1953	1998	221	451	18	6-12-0
Oregon State*	1979	1997	114	130	5	2-3-0
Pacific	1921	1995	1,442	1,236	68	41-23-4
Pacific (Oregon)	1938	1938	, 39	0	1	1-0-0
Pepperdine	1948	1950	158	25	3	3-0-0
Portland	1946	1946	26	19	1	1-0-0
Puget Sound	1947	1948	48	7	2	2-0-0
Redlands	1935	1939	125	25	5	4-1-0
Rice	1998	2004	150	173	5	3-2-0
Saint Mary's (Calif.)	1948	1950	72	38	3	2-1-0
San Diego State	1935	2006	745	681	34	16-16-2
San Francisco	1936	1951	71	220	10	2-8-0
San Francisco State	1932	1933	63	6	2	2-0-0
Santa Clara	1899	1982	399	226	18	12-4-2
South Dakota	1940	1940	40	7	1	1-0-0
Southern California	1995	2001	41	100	3	0-3-0
SMU	2000	2004	130	107	5	3-2-0
Southern Utah	2000	2000	47	7	1	1-0-0
Stanford	1900	2007	1,059	2,061	62	14-47-1
Stanford Frosh	1923	1929	6	104	2	0-2-0
Texas A&I	1939	1941	23	17	3	2-1-0
TCU	1999	2000	27	66	2	1-1-0
UTEP	1966	2004	300	315	10	5-5-0
Texas Tech	1949	1949	20	13	1	1-0-0
Toledo	1981	1981	25	27	1	0-1-0
Tulsa	1999	2004	219	171	6	3-3-0
Utah	1969	1998	78	128	5	1-4-0
Utah State*	1940	2007	713	568	30	19-10-1
Virginia	1998	1998	14	52	1	0-1-0
Washington	1958	2006	149	322	10	0-10-0
Washington State	1955	1996	166	334	12	4-7-1
Weber State	1932	1932	20	0	1	1-0-0
Whittier	1934	1942	32	20	3	1-1-1
Willamette	1934	1946	95	48	6	4-2-0
Wisconsin	1997	1997	10	56	1	0-1-0
Wyoming	1959	1997	104	207	7	1-6-0
ALL-TIME TOTALS	1893	2007	18,389	18,506	900	439-423-38+

Did You Know?

San Jose State was scheduled to play two games in Hawaii to end the 1941 season. The Spartans were in Honolulu when the attack on Pearl Harbor occurred on December 7, 1941. Many players immediately joined the local police force or the armed services. The games against the University of Hawai'i on December 13 and Willamette College of Oregon on December 16 were cancelled.



Did You Know?

In 1981 and 1987, San Jose State was the "mythical champion" of the San Francisco Bay Area. The Spartans defeated both California and Stanford in those two seasons.

* - record later changed by action of the conference. Only on-the-field results are counted.
 + - includes on-the-field results against all opponents



Year-by-Year Scores (1893-1936)



- 650	51		11
1893 (0-1)		1
COACH: J.E. A			
San Jose YMCA	0	18	
,,			Sar
1894			Sar
NO FORMAL COM	IPETITIO	N	Sar
			Но
1895 (0-0-1	1)		Ch
COACH: J.E. A	ddicott		UC
Pacific	6	6	Mc
			Pa
1896 & 1897 – NO	O TEAM		
1898 (4-1-1			
COACH: J.E. A			
CAPTAIN: Fre		0	
Pacific	18	0	Mo
Alameda HS San Jose HS	29 6	5 6	Sta Ca
Stockton HS	6	0	Pa
Oakland HS	16	0	Sar
Lowell HS	6	11	Ch
Lowell 115	81	22	Ch
	01		
1899 (5-2-	1)		
COACH: Jess	Woods		
Pacific	6	0	
Santa Clara HS	23	0	Ho
Palo Alto HS	17	0	Sar
Hoitts School	28	0	Mc
St. Matthews	35	12	Sar
California	0	44	Ch
Nevada	0	6	
Santa Clara College	6	6	
	115	68	
1900 (3-3-	1)		
COACHES: J.E. A			Sar
Whitemeger, Fiel			Mc
CAPTAIN: W.E	0		Fre
Stanford	0	35	Ch
Stanford	0	24	Sar
Nevada	0	0	Ca
California JC	6	0	Sac
California	0	5	
Chico	5	0	
Chico	12	0	
	23	64	
1901–190			
COACH: W.E.			Mo
NO FORMAL COM	IPETITIO	N	Bal
1002 1020 NO FOOT			Sar
1903–1920 – NO FOOT	I BALL IE	AM	Ca Ch
1921 (1-5	`		En Fre
COACH: David			Sai
CAPTAIN: Beryl I			Sac
San Jose HS	7	20	Ju
Santa Clara HS	0	48	
Pacific	0	34	
San Jose HS	0	7	
Fresno State	14	2	
Hollister JC	14	30	Ma
	35	141	Sac
			Sar
			Co.

1922 (2-5-1)				
COACH: David Wooster CAPTAIN: Louis Marsh				
San Jose HS	6	6		
San Mateo JC	3	6		
Santa Clara Prep	12	7		
Hollister JC	13	0		
Chico State UC Davis	0 0	21 58		
Modesto JC	0	58 6		
Pacific	0	23		
	34	127		
1923 (0-6-0)				
COACH: H.C. McDo				
CAPTAIN: Ralph Her Modesto JC	rman 0	28		
Stanford Frosh	0	20 79		
Cal Poly-SLO	0	14		
Pacific	0	46		
San Mateo JC	0	45		
Chico State	3	50		
	3	262		
1924 (1-4)				
COACH: E.R. Knol				
CAPTAIN: Paul Thom	-			
Hollister JC San Mateo JC	13 0	0 28		
Modesto JC	6	26 26		
Santa Rosa JC	6	7		
Chico State	0	26		
	25	87		
1925 (2-5)				
COACH: E.R. Knol				
CAPTAIN: Paul Thom	ipson 21	L 0		
Santa Rosa JC Modesto JC	21 0	16		
Fresno State	7	23		
Chico State	0	53		
San Mateo JC	14	44		
Cal Poly-SLO	20	9		
Sacramento JC	7	13		
	69	158		
1926 (1-6-1)				
COACH: E.R. Knol				
CAPTAIN: "Tiny" Ca Modesto JC	riton 0	0		
Bakersfield JC	14	0		
San Mateo JC	6	14		
Cal Poly-SLO	0	13		
Chico State	0	21		
Fresno State	0	34		
Santa Rosa JC	6	12		
Sacramento JC	0	26		
	26	120		
1927 (4-5)				
COACH: E.R. Knol CAPTAIN: Awbrey I				
Marin JC	44	0		
Sacramento JC	7	13		
Santa Barbara JC	7	13		
Santa Rosa JC	25	0		

	- 1000	1.000				
		_				
San Mateo JC	12	0				
Fresno State	7	10				
Chico State	0					
		19				
Cal Poly-SLO	12	0				
Modesto JC	7	12				
, , , , , , , , , , , , , , , , , , , ,	121	67				
	121	0/				
1928 (5-2-1)						
COACH: E.R. Knollin						
CAPTAIN: Awbrey						
Marin JC	26	0				
Santa Rosa JC	32	6				
•	6	0				
Cal Poly-SLO						
Modesto JC	6	13				
Chico State	6	0				
	6	0				
Santa Barbara JC						
San Mateo JC	14	24				
San Mateo JC	21	21				
	117	64				
1929 (3-3-1)						
COACH: Walter Crav	wford					
		.				
CAPTAIN: Howard Hor						
Cal Tech	54	0				
UC Davis	0	13				
	6	20				
Sacramento JC						
Pacific	6	6				
Stanford Grays	6	25				
Chico State	6	0				
Fresno State	26	14				
	104	78				
1020 (2.2.2)						
1930 (2-3-3)						
COACH: Walter Crav	wford					
CAPTAIN: Howard Hor	nbuc	de				
Fireman's Athletic Club	0	19				
Sacramento JC	0	0				
Pacific	0	27				
Chico State	19	0				
San Mateo JC	0	0				
UC Davis	0	0				
Fresno State	12	27				
Modesto JC	19	6				
	50	79				
1931 (1-7)						
COACH: Walter Crav						
CAPTAIN: Jack W	ool					
		8				
San Diego Marines	0	0 1				
San Diego Marines	0					
San Mateo JC	20	0				
San Mateo JC	20	0				
San Mateo JC Chico State Nevada	20 0 0	0 7 18				
San Mateo JC Chico State Nevada UC Davis	20 0 0 3	0 7 18 13				
San Mateo JC Chico State Nevada	20 0 0	0 7 18				
San Mateo JC Chico State Nevada UC Davis	20 0 0 3	0 7 18 13				
San Mateo JC Chico State Nevada UC Davis Modesto JC Pacific	20 0 0 3 0 0	0 7 18 13 9 27				
San Mateo JC Chico State Nevada UC Davis Modesto JC	20 0 3 0 0 0	0 7 18 13 9 27 32				
San Mateo JC Chico State Nevada UC Davis Modesto JC Pacific	20 0 0 3 0 0	0 7 18 13 9 27				
San Mateo JC Chico State Nevada UC Davis Modesto JC Pacific	20 0 3 0 0 0	0 7 18 13 9 27 32				
San Mateo JC Chico State Nevada UC Davis Modesto JC Pacific Fresno State 1932 (7-0-2)	20 0 3 0 0 0 23	0 7 18 13 9 27 32 114				
San Mateo JC Chico State Nevada UC Davis Modesto JC Pacific Fresno State 1932 (7-0-2) COACH: Dudley S. D	20 0 3 0 0 0 23 eGroo	0 7 18 13 9 27 32 114 t				
San Mateo JC Chico State Nevada UC Davis Modesto JC Pacific Fresno State 1932 (7-0-2)	20 0 3 0 0 0 23 eGroo	0 7 18 13 9 27 32 114 t				
San Mateo JC Chico State Nevada UC Davis Modesto JC Pacific Fresno State 1932 (7-0-2) COACH: Dudley S. D	20 0 3 0 0 0 23 eGroo	0 7 18 13 9 27 32 114 t				
San Mateo JC Chico State Nevada UC Davis Modesto JC Pacific Fresno State 1932 (7-0-2) COACH: Dudley S. D CAPTAIN: Wesley "Bud" 10/1 S.F. State	20 0 3 0 0 0 23 eGroo 7 Hubl 19	0 7 18 13 9 27 32 114 t pard 0				
San Mateo JC Chico State Nevada UC Davis Modesto JC Pacific Fresno State 1932 (7-0-2) COACH: Dudley S. D CAPTAIN: Wesley "Bud" 10/1 S.F. State 10/8 @Pacific	20 0 3 0 0 23 eGroo 7 Hubl 19 7	0 7 18 13 9 27 32 114 t t oard 0 0				
San Mateo JC Chico State Nevada UC Davis Modesto JC Pacific Fresno State 1932 (7-0-2) COACH: Dudley S. D CAPTAIN: Wesley "Bud" 10/1 S.F. State	20 0 3 0 0 0 23 eGroo 7 Hubl 19	0 7 18 13 9 27 32 114 t pard 0				
San Mateo JC Chico State Nevada UC Davis Modesto JC Pacific Fresno State 1932 (7-0-2) COACH: Dudley S. D CAPTAIN: Wesley "Bud" 10/1 S.F. State 10/8 @Pacific	20 0 3 0 0 23 eGroo 7 Hubl 19 7	0 7 18 13 9 27 32 114 t t oard 0 0				
San Mateo JC Chico State Nevada UC Davis Modesto JC Pacific Fresno State 1932 (7-0-2) COACH: Dudley S. D CAPTAIN: Wesley "Bud" 10/1 S.F. State 10/8 @Pacific 10/15 Sacramento JC 10/22 Fresno State	20 0 3 0 0 23 eGroo 7 Hubl 19 7 13 0	0 7 18 13 9 27 32 114 t bard 0 0 6 0				
San Mateo JC Chico State Nevada UC Davis Modesto JC Pacific Fresno State 1932 (7-0-2) COACH: Dudley S. D CAPTAIN: Wesley "Bud" 10/1 S.F. State 10/8 @Pacific 10/15 Sacramento JC 10/22 Fresno State 10/29 Chico State	20 0 3 0 0 23 eGroo Y Hubl 19 7 13 0 14	0 7 18 13 9 27 32 114 0 t 5 ard 0 6 0 7				
San Mateo JC Chico State Nevada UC Davis Modesto JC Pacific Fresno State 1932 (7-0-2) COACH: Dudley S. D CAPTAIN: Wesley "Bud" 10/1 S.F. State 10/8 @Pacific 10/15 Sacramento JC 10/22 Fresno State	20 0 3 0 0 23 eGroo 7 Hubl 19 7 13 0	0 7 18 13 9 27 32 114 t bard 0 0 6 0				
San Mateo JC Chico State Nevada UC Davis Modesto JC Pacific Fresno State 1932 (7-0-2) CO→CH: Dudley S. D CAPT→IN: Wesley "Bud" 10/1 S.F. State 10/8 @Pacific 10/15 Sacramento JC 10/22 Fresno State 10/29 Chico State 11/5 Nevada	20 0 3 0 0 23 eGroo Y Hubl 19 7 13 0 14	0 7 18 13 9 27 32 114 0 t 5 ard 0 6 0 7				
San Mateo JC Chico State Nevada UC Davis Modesto JC Pacific Fresno State 1932 (7-0-2) CO→CH: Dudley S. D CAPT→IN: Wesley "Bud" 10/1 S.F. State 10/8 @Pacific 10/15 Sacramento JC 10/22 Fresno State 10/29 Chico State 10/29 Chico State 11/5 Nevada 11/11 Marin JC	20 0 3 0 0 23 eeGrood 7 Hubbl 19 7 13 0 14 0 24	0 7 18 13 9 27 32 114 0 t 0 6 0 7 0 7 0 7				
San Mateo JC Chico State Nevada UC Davis Modesto JC Pacific Fresno State 1932 (7-0-2) COVCH: Dudley S. D CAPTAIN: Wesley "Bud" 10/1 S.F. State 10/8 @Pacific 10/15 Sacramento JC 10/22 Fresno State 10/29 Chico State 10/29 Chico State 11/5 Nevada 11/11 Marin JC 11/19 UC Davis	20 0 3 0 0 23 eeGrood 7 Hubbl 19 7 13 0 14 0 24 19	0 7 18 13 9 27 32 114 0 t bard 0 0 6 0 7 0 7 7 7				
San Mateo JC Chico State Nevada UC Davis Modesto JC Pacific Fresno State 1932 (7-0-2) CO→CH: Dudley S. D CAPT→IN: Wesley "Bud" 10/1 S.F. State 10/8 @Pacific 10/15 Sacramento JC 10/22 Fresno State 10/29 Chico State 10/29 Chico State 11/5 Nevada 11/11 Marin JC	20 0 3 0 0 23 eeGrood 7 Hubbl 19 7 13 0 14 0 24	0 7 18 13 9 27 32 114 0 t 0 6 0 7 0 7 0 7				
San Mateo JC Chico State Nevada UC Davis Modesto JC Pacific Fresno State 1932 (7-0-2) COVCH: Dudley S. D CAPTAIN: Wesley "Bud" 10/1 S.F. State 10/8 @Pacific 10/15 Sacramento JC 10/22 Fresno State 10/29 Chico State 10/29 Chico State 11/5 Nevada 11/11 Marin JC 11/19 UC Davis	20 0 3 0 0 23 eeGrood 7 Hubbl 19 7 13 0 14 0 24 19	0 7 18 13 9 27 32 114 0 t bard 0 0 6 0 7 0 7 7 7				

COACH: Dudley S. DeGroot CAPTAIN: Wesley "Bud" Hubbard						
9/23	@Stanford	0	27			
9/30	@Sacramento JC	8	20			
10/7	S.F. State (HC)	44	0			
10/16	Pacific	12	6			
10/21	California JV	0	12			
11/4	@Santa Barbara					
	Athletic Club	13	0			
11/11	@UC Davis	20	0			
11/18	Fresno State	18	0			
11/30	@Chico State	0	7			
		115	71			
	1934 (3-3-4)					
	COACH: Dudley S. DeGroot CAPTAIN: Dario 'Si' Simoni					
9/22	@Stanford	0	48			
9/29	Santa Barbara					
	Athletic Club	28	19			
10/6	@San Francisco					
	Olympic Club	13	19			
10/13	Chico State (HC)	6	6			
10/20	@UC Davis	0	0			
10/27	Nevada	10	0			
11/3	Fresno State	7	7			
11/12	Willamette	7	21			
11/17	@Pacific	13	0			
11/29	@Whittier	6	6			
		90	126			
	1935 (5-5-1)					
	DACH: Dudley S. D	eGroo	ot			
C	DACH: Dudley S. D APTAIN: Horace La	eGroo ughlii	ot n			
C. 9/21	DACH: Dudley S. D APTAIN: Horace La @Willamette	eGroo ughlii 0	ot n 14			
C 9/21 9/28	DACH: Dudley S. D APTAIN: Horace La @Willamette @Stanford	eGroo ughlin 0 0	ot n			
C. 9/21	DACH: Dudley S. D APTAIN: Horace La @Willamette	eGroo ughlin 0 0	ot n 14			
C 9/21 9/28	DACH: Dudley S. D APTAIN: Horace La @Willamette @Stanford	eGroo ughlin 0 0 ılu	ot n 14 35			
C 9/21 9/28 10/12	DACH: Dudley S. D APTAIN: Horace La @Willamette @Stanford McKinley of Honole	eGroo ughlin 0 1lu 19 0	ot n 14 35 0 0			
C. 9/21 9/28 10/12 10/18	DACH: Dudley S. D APTAIN: Horace La @Willamette @Stanford McKinley of Honole @Pacific	eGroo ughlin 0 1lu 19 0	ot n 14 35 0 0			
C. 9/21 9/28 10/12 10/18	DACH: Dudley S. D APTAIN: Horace La @Willamette @Stanford McKinley of Honole @Pacific	eGroo ughlin 0 1lu 19 0 Legio	ot n 14 35 0 0 0			
C 9/21 9/28 10/12 10/18 10/26	DACH: Dudley S. D APTAIN: Horace La @Willamette @Stanford McKinley of Honole @Pacific Antioch American Whittier @Redlands	eGroo ughlin 0 1lu 19 0 Legio 0	ot n 14 35 0 0 0 n 3			
C. 9/21 9/28 10/12 10/18 10/26 11/1 11/11 11/11	DACH: Dudley S. D APTAIN: Horace La @Willamette @Stanford McKinley of Honole @Pacific Antioch American Whittier @Redlands @Nevada	eGroo ughlin 0 1lu 19 0 Legio 0 6 0 20	ot n 14 35 0 0 0 m 3 14			
C. 9/21 9/28 10/12 10/18 10/26 11/1 11/11	DACH: Dudley S. D APTAIN: Horace La @Willamette @Stanford McKinley of Honole @Pacific Antioch American Whittier @Redlands	eGroo ughlin 0 1lu 19 0 Legio 0 6 0 20	ot n 14 35 0 0 0 m 3 14 7			
C. 9/21 9/28 10/12 10/18 10/26 11/1 11/11 11/11	DACH: Dudley S. D APTAIN: Horace La @Willamette @Stanford McKinley of Honole @Pacific Antioch American Whittier @Redlands @Nevada	eGroo ughlin 0 1lu 19 0 Legio 0 6 0 20	ot 14 35 0 0 0 0 0 0 14 7 6 6			
C 9/21 9/28 10/12 10/18 10/26 11/1 11/11 11/16 11/22 11/28	DACH: Dudley S. D APTAIN: Horace La @Willamette @Stanford McKinley of Honole @Pacific Antioch American Whittier @Redlands @Nevada	eGroo ughlin 0 1lu 19 0 Legio 0 6 0 20 IC)	ot n 14 35 0 0 m 3 14 7 6			
C 9/21 9/28 10/12 10/18 10/26 11/1 11/11 11/16 11/22	DACH: Dudley S. D APTAIN: Horace La @Willamette @Stanford McKinley of Honole @Pacific Antioch American Whittier @Redlands @Nevada Humboldt State (F	eGroo ughlii 0 19 0 Legio 0 6 0 20 IC) 25 24 22	ot n 14 35 0 0 m 3 14 7 6 9 7			
C 9/21 9/28 10/12 10/18 10/26 11/1 11/11 11/16 11/22 11/28	DACH: Dudley S. D APTAIN: Horace La @Willamette @Stanford McKinley of Honola @Pacific Antioch American Whittier @Redlands @Nevada Humboldt State (F San Diego State	eGroo ughlii 0 1lu 19 0 Legio 0 6 0 20 IC) 25 24	ot 14 35 0 0 0 0 0 14 7 6 9			
C 9/21 9/28 10/12 10/18 10/26 11/1 11/11 11/16 11/22 11/28	DACH: Dudley S. D APTAIN: Horace La @Willamette @Stanford McKinley of Honola @Pacific Antioch American Whittier @Redlands @Nevada Humboldt State (F San Diego State	eGroo ughlii 0 19 0 Legio 0 6 0 20 IC) 25 24 22	ot n 14 35 0 0 m 3 14 7 6 9 7			
C 9/21 9/28 10/12 10/18 10/26 11/1 11/11 11/16 11/22 11/28 12/7	DACH: Dudley S. D APTAIN: Horace La @Willamette @Stanford McKinley of Honoln @Pacific Antioch American Whittier @Redlands @Nevada Humboldt State (F San Diego State @Kamehameha	eGroo ughlii 0 19 0 Legio 0 6 0 20 IC) 25 24 22 116	ot n 14 35 0 0 0 n 3 14 7 6 9 7 101			
C 9/21 9/28 10/12 10/18 10/26 11/1 11/11 11/16 11/22 11/28 12/7	DACH: Dudley S. D APTAIN: Horace La @Willamette @Stanford McKinley of Honola @Pacific Antioch American Whittier @Redlands @Nevada Humboldt State (F San Diego State @Kamehameha	eGroo ughlii 0 19 0 Legio 0 6 0 20 IC) 25 24 22 116 eGroo	ot 14 35 0 0 0 14 7 6 9 7 101 ot			
C 9/21 9/28 10/12 10/18 10/26 11/1 11/11 11/16 11/22 11/28 12/7	DACH: Dudley S. D APTAIN: Horace La @Willamette @Stanford McKinley of Honoli @Pacific Antioch American Whittier @Redlands @Nevada Humboldt State (F San Diego State @Kamehameha 1936 (5-4-0) DACH: Dudley S. D	eGroo ughlii 0 19 0 Legio 0 6 0 20 IC) 25 24 22 116 eGroo	ot 14 35 0 0 0 14 7 6 9 7 101 ot			
C 9/21 9/28 10/12 10/18 10/26 11/1 11/11 11/16 11/22 11/28 12/7	DACH: Dudley S. D APTAIN: Horace La @Willamette @Stanford McKinley of Honoli @Pacific Antioch American Whittier @Redlands @Nevada Humboldt State (F San Diego State @Kamehameha 1936 (5-4-0) DACH: Dudley S. D APTAIN: Lester Car	eGroo ughlin 0 19 0 Legio 0 6 0 20 IC) 25 24 22 116 eGroo pente	ot n 14 35 0 0 m 3 14 7 6 9 7 101 st			

1933 (5-4-0)

		1	
9/5	San Francisco	0	13
9/10	Pacific	8	0
9/17	Santa Clara	0	20
9/24	@San Diego State	6	14
11/7	Humboldt State (H	IC)	
		0	20
11/11	Redlands	40	6
11/26	Arizona State	33	6
12/4	@Hawai'i	13	8
12/11	@Kamehameha	36	6
		136	93



Year-by-Year Scores (1937-1953)

	1937 (11-2-1)		
	DACH: Dudley S. D		
CAP	'TAIN: Glenn "Pop"	' DuBo	ose
9/20	College of Idaho	59	0
9/25	LaVerne College	40	0
10/1	@Pacific	12	7
10/8	Northern Arizona	21	6
10/16	Willamette	31	7
10/22	Cal Tech	48	6
10/30	@San Diego Marin		
		7	7
11/7	#10-Santa Clara (H		25
11/11	Redlands	12	0
11/13	@Humboldt State	13	2
11/20	@Arizona State	25	6
11/26	San Diego State	6	7
12/4	@Hawai'i	7	6
12/11	@Honolulu Town	13	0
		296	79
	1020 (11 1)		
~	1938 (11-1)	•C*~~	.
	DACH: Dudley S. D APTAIN: Walt McPł		
9/19	@Arizona State	18	7
9/19 9/23	California JV	18 39	12
9/23 9/30	Cal Tech	52	0
10/7	Humboldt State	48	0
10/14	@Pacific (Ore.)	39	0
10/14 10/21	Pacific	19	6
10/21 10/29	@San Diego State	14	0
$\frac{10}{2}$	@UC Santa Barbara		0
11/11	Redlands (HC)	21	6
$\frac{11}{120}$	@San Diego MC	6	0
$\frac{11}{20}$ $\frac{11}{27}$	Northern Arizona	34	12
12/3	@Hawai'i	12	13
12,0	of latit at 1	322	56
	1939 (13-0)		
CC	DACH: Dudley S. D	eGroo	t
	ADVISORY COAC	CH:	
G	lenn Scobie 'Pop' W	Varner	
(CAPTAIN: Bob Titch	nenal	
9/15	Montana State	35	0
9/18	Texas A&I	9	0
9/24	@San Francisco	16	6
10/1	California JV	27	0
10/7	Nevada	28	0
10/13	San Diego State	42	0
10/20	Pacific	13	3
10/27	UC Santa Barbara	23	7
11/3	@Willamette	15	0
11/10	Redlands (HC)	52	6
11/17	@Loyola (Calif.)	10	0
11/24	Fresno State	42	7
11/00			
11/30	Drake	12	0
11/30		12 324	0 29
11/30			
	Drake 1940 (11-1)	324	29
C	Drake 1940 (11-1) DACH: Ben H. Wink	324 clemai	29 1
CC ADV	Drake 1940 (11-1) DACH: Ben H. Wink ISORY COACH: 'Po	324 demai p' Wa	29 n rner
CC ADV	Drake 1940 (11-1) DACH: Ben H. Wink ISORY COACH: 'Po AINS: Ken Cook, Ed	324 demai p' Wa	29 n rner
CO ADV CAPT 9/16	Drake 1940 (11-1) DACH: Ben H. Wink ISORY COACH: 'Po AINS: Ken Cook, Ed Texas A&I	324 cleman op' Wa d Wen 0	29 n rner
CC ADV CAPT 9/16 9/23	Drake 1940 (11-1) DACH: Ben H. Wink ISORY COACH: 'Po AINS: Ken Cook, Ed Texas A&I @Montana State	324 clemar p' Wa d Wen	29 n rner berg
CC ADV CAPT 9/16 9/23 9/30	Drake 1940 (11-1) DACH: Ben H. Wink ISORY COACH: 'Po AINS: Ken Cook, Ed Texas A&I @Montana State @Utah State	324 kleman pp' Wa d Wen 0 34 19	29 n rner berg 10
CC ADV CAPT 9/16 9/23 9/30 10/4	Drake 1940 (11-1) DACH: Ben H. Wink ISORY COACH: 'Po AINS: Ken Cook, Eo Texas A&I @Montana State @Utah State @Willamette	324 cleman op' Wa d Wen 0 34 19 21	29 rner berg 10 0 0 0
CC ADV CAPT 9/16 9/23 9/30 10/4 10/11	Drake 1940 (11-1) DACH: Ben H. Wink ISORY COACH: 'Po AINS: Ken Cook, Eo Texas A&I @Montana State @Utah State @Willamette San Diego State	324 cleman op' Wa d Wen 0 34 19 21 10	29 rner berg 10 0 0 0 0
CC ADV CAPT 9/16 9/23 9/30 10/4	Drake 1940 (11-1) DACH: Ben H. Wink ISORY COACH: 'Po AINS: Ken Cook, Eo Texas A&I @Montana State @Utah State @Willamette	324 cleman op' Wa d Wen 0 34 19 21	29 rner berg 10 0 0 0

100			~ 52
40/05			
10/25	@UC Santa Barbara		
		33	6
11/1	@Loyola (Calif.)	27	12
11/8	Pacific (HC)	28	7
11/16	@Fresno State	14	7
$\frac{11}{21}$	South Dakota	40	7
11/30	Nevada	30	7
		263	62
	1941 (5-3-3)		
CC	OACH: Ben H. Wink	lema	n
	CAPTAIN: Bob Har	nill	
9/19	Texas A&I	14	7
,	Utah State		
9/26		30	0
10/3	Fort Ord	6	6
10/10	San Diego State	20	0
10/17	Hardin-Simmons	7	7
10/24	@Pacific	7	0
10/31	UC Santa Barbara (1	HC)	
10,01	e e sunta sursara (i	33	14
11 /0	NT 1		
11/8	Nevada	19	20
11/14	@Fresno State	0	0
11/22	@San Francisco	0	20
11/26	Moffett Field	13	22
12/13	@Hawai'i	Cance	elled
12/16	Willamette (@Hawa		
12/10		Cance	.111
		149	96
	1942 (7-2)		
COAG	CH: S. Glenn (Tiny)	Hartr	anft
	CAPTAIN: Wilbur V	Vool	
9/26	Cal Poly Pomona	33	6
	@Whittier	20	
10/3			0
10/10	Occidental	26	7
10/17	Pacific	29	0
10/25	@San Francisco	13	20
11/1	U.S. Coast Guard	9	0
11/8	San Diego State (H	C)	
, -		26	0
11 / 11	@M-Cl-llas J E:-14		
11/11	@McClelland Field	27	7
11/26	@Fresno State	0	6
		183	46
	1943-45		
NO	VARSITY TEAMS F	IELD	ED
	1946 (9-1-1)		
60.46			
	CH: Wilbur V. "Bill"		bard
	CAPTAIN: George T	erry	
9/28	Willamette	44	6
10/5	@Hardin-Simmons	7	34
10/10	Hawaii All-Stars	19	19
10/19	@Idaho	26	14
10/25	Brigham Young (He		11
10/23	Dirghani Tourig (Th		0
		14	0
11/1	@UC Santa Barbara	20	0
11/8	@Pacific	32	0
11/16	@San Diego State	6	0
11/22	Fresno State	13	2
11/29	Portland	26	19
	ISIN BOWL (Fresno		
1/1	Utah State	20	0
		227	94

	1947 (9-3)		
COA	CH: Wilbur V. "Bill'	' Hub	bard
	CAPTAIN: Bob Piff		
9/19	San Francisco	6	20
9/26	Hawaii All-Stars	35	18
10/3	Hardin-Simmons	19	12 0
10/11 10/17	@Puget Sound UC Santa Barbara	18 39	0
10/17 10/25	@San Diego State	32	7
10/31	Pacific (HC)	0	14
11/8	@Brigham Young	28	19
11/22	Cal Poly-SLO	47	0
11/27	@Fresno State	20	21
12/3	@Molili Bears	53	0
12/10	@Leihuhua	20	14
		327	126
	1040 (0.2)		
COA	1948 (9-3) CH: Wilbur V. "Bill'	' Hub	hard
COA	CAPTAIN: Billy Pa		Uaru
9/18	@Stanford	20	26
9/24	Nevada	0	39
10/1	Puget Sound	20	7
10/9	@Pepperdine	61	6
10/16	@Cal Poly-SLO	47	7
10/22	UC Santa Barbara ((HC)	
		43	13
10/30	@Pacific	14	7
11/5	Brigham Young	21	6
11/12	San Diego State	21	13
11/19 11/26	Fresno State Saint Mary's (Calif	41	6
11/20	Saint Mary S (Cain	.) 14	19
12/4	University of Mexi		
	,	71	19
	2		19 168
		71	
	1949 (9-4)	71 373	168
COA	1949 (9-4) CH: Wilbur V. "Bill'	71 373 ' Hub	168 bard
COA0 CAPT	1949 (9-4) CH: Wilbur V. "Bill' AINS: Jack Faulk, H	71 373 ' Hub larley	168 bard
COA	1949 (9-4) CH: Wilbur V. "Bill'	71 373 ' Hub larley	168 bard
COA0 CAPT	1949 (9-4) CH: Wilbur V. "Bill' AINS: Jack Faulk, H	71 373 ' Hub [arley 0	168 bard Dow
COA0 CAPT. 9/10	1949 (9-4) CH: Wilbur V. "Bill' AINS: Jack Faulk, H University of Mexic	71 373 ' Hub larley o 103	168 bard Dow 0
COA0 CAPT. 9/10 9/17	1949 (9-4) CH: Wilbur V. "Bill' AINS: Jack Faulk, H University of Mexic @Stanford	71 373 ' Hub (arley 0 103 0	168 bard Dow 0 49
COA4 CAPT. 9/10 9/17 9/24 10/1 10/7	1949 (9-4) CH: Wilbur V. "Bill' AINS: Jack Faulk, H University of Mexic @Stanford Santa Clara @Brigham Young Pepperdine	71 373 7 Hub (arley 0 103 0 13	168 bard Dow 0 49 14 21 12
COA4 CAPT. 9/10 9/17 9/24 10/1 10/7 10/14	1949 (9-4) CH: Wilbur V. "Bill' AINS: Jack Faulk, H University of Mexic @Stanford Santa Clara @Brigham Young Pepperdine San Francisco	71 373 7 Hub (arley 0 103 0 13 40 49 20	168 bard Dow 0 49 14 21 12 27
COA4 CAPT. 9/10 9/17 9/24 10/1 10/7 10/14 10/21	1949 (9-4) CH: Wilbur V. "Bill' AINS: Jack Faulk, H University of Mexic @Stanford Santa Clara @Brigham Young Pepperdine San Francisco UC Santa Barbara	71 373 Hub (arley 0 103 0 13 40 49 20 55	168 bard Dow 0 49 14 21 12 27 14
COA(CAPT. 9/10 9/17 9/24 10/1 10/7 10/14 10/21 10/28	1949 (9-4) CH: Wilbur V. "Bill' AINS: Jack Faulk, H University of Mexic @Stanford Santa Clara @Brigham Young Pepperdine San Francisco UC Santa Barbara Pacific	71 373 Hub (arley 0 103 0 13 40 49 20 55 7	168 bard Dow 0 49 14 21 12 27 14 45
COA4 CAPT. 9/10 9/17 9/24 10/1 10/7 10/14 10/21 10/28 11/4	1949 (9-4) CH: Wilbur V. "Bill' AINS: Jack Faulk, H University of Mexic @Stanford Santa Clara @Brigham Young Pepperdine San Francisco UC Santa Barbara Pacific @Cal Poly-SLO	71 373 Hub farley 0 103 0 13 40 49 20 55 7 47	168 bard Dow 0 49 14 21 12 27 14 45 0
COA0 CAPT. 9/10 9/17 9/24 10/1 10/7 10/14 10/21 10/28 11/4 11/12	1949 (9-4) CH: Wilbur V. "Bill' AINS: Jack Faulk, H University of Mexic @Stanford Santa Clara @Brigham Young Pepperdine San Francisco UC Santa Barbara Pacific @Cal Poly-SLO @San Diego State	71 373 Hub farley o 103 0 13 40 49 20 55 7 47 40	168 bard Dow 0 49 14 21 12 27 14 45
COA4 CAPT. 9/10 9/17 9/24 10/1 10/7 10/14 10/21 10/28 11/4	1949 (9-4) CH: Wilbur V. "Bill' AINS: Jack Faulk, H University of Mexic @Stanford Santa Clara @Brigham Young Pepperdine San Francisco UC Santa Barbara Pacific @Cal Poly-SLO	71 373 7 Hub larley 0 103 0 13 40 49 20 55 7 40 47 40 (HC)	168 bard Dow 0 49 14 21 12 27 14 45 0 0 0
COA0 CAPT. 9/10 9/17 9/24 10/1 10/7 10/14 10/21 10/28 11/4 11/12	1949 (9-4) CH: Wilbur V. "Bill' AINS: Jack Faulk, H University of Mexic @Stanford Santa Clara @Brigham Young Pepperdine San Francisco UC Santa Barbara Pacific @Cal Poly-SLO @San Diego State	71 373 Hub farley o 103 0 13 40 49 20 55 7 47 40	168 bard Dow 0 49 14 21 12 27 14 45 0
COA(CAPT. 9/10 9/17 9/24 10/1 10/7 10/14 10/21 10/28 11/4 11/12 11/18 11/24	1949 (9-4) CH: Wilbur V. "Bill' AINS: Jack Faulk, H University of Mexic @Stanford Santa Clara @Brigham Young Pepperdine San Francisco UC Santa Barbara Pacific @Cal Poly-SLO @San Diego State Saint Mary's (Calif.)	71 373 Hub farley 0 103 0 13 40 49 20 55 7 40 40 (HC) 40 43	168 bard Dow 0 49 14 21 12 27 14 45 0 0 13 7
COA(CAPT. 9/10 9/17 9/24 10/1 10/7 10/14 10/21 10/28 11/4 11/12 11/18 11/24	1949 (9-4) CH: Wilbur V. "Bill' AINS: Jack Faulk, H University of Mexic @Stanford Santa Clara @Brigham Young Pepperdine San Francisco UC Santa Barbara Pacific @Cal Poly-SLO @San Diego State Saint Mary's (Calif.) @Fresno State	71 373 Hub farley 0 103 0 13 40 49 20 55 7 40 40 (HC) 40 43	168 bard Dow 0 49 14 21 12 27 14 45 0 0 13 7
COA0 CAPT. 9/10 9/17 9/24 10/1 10/7 10/14 10/21 10/28 11/4 11/12 11/18 11/24 RA	1949 (9-4) CH: Wilbur V. "Bill' AINS: Jack Faulk, H University of Mexic @Stanford Santa Clara @Brigham Young Pepperdine San Francisco UC Santa Barbara Pacific @Cal Poly-SLO @San Diego State Saint Mary's (Calif.) @Fresno State ISIN BOWL (Fresno	71 373 ' Hub farley 0 103 0 13 40 49 20 55 7 40 (HC) 40 43), Cali	168 bard Dow 0 49 14 21 12 27 14 45 0 0 13 7 f.)
COA0 CAPT. 9/10 9/17 9/24 10/1 10/7 10/14 10/21 10/28 11/4 11/12 11/18 11/24 RA	1949 (9-4) CH: Wilbur V. "Bill' AINS: Jack Faulk, H University of Mexic @Stanford Santa Clara @Brigham Young Pepperdine San Francisco UC Santa Barbara Pacific @Cal Poly-SLO @San Diego State Saint Mary's (Calif.) @Fresno State ISIN BOWL (Fresno Texas Tech	71 373 Hub farley 0 103 0 13 40 49 20 55 7 40 40 40 40 40 43), Cali 20	168 bard Dow 0 49 14 21 12 27 14 45 0 0 13 7 f.) 13
COA0 CAPT. 9/10 9/17 9/24 10/1 10/7 10/14 10/28 11/4 11/12 11/18 11/24 RA 12/31	1949 (9-4) CH: Wilbur V. "Bill' AINS: Jack Faulk, H University of Mexic @Stanford Santa Clara @Brigham Young Pepperdine San Francisco UC Santa Barbara Pacific @Cal Poly-SLO @San Diego State Saint Mary's (Calif.) @Fresno State ISIN BOWL (Fresno Texas Tech 1950 (6-3-1)	71 373 Hub farley 0 103 0 13 40 49 20 55 7 40 40 45 7 40 (HC) 40 43 O, Cali 20 477	168 bard Dow 0 49 14 21 12 27 14 45 0 0 13 7 f.) 13 215
COAG CAPT. 9/10 9/17 9/24 10/1 10/7 10/14 10/28 11/4 11/12 11/18 11/24 RA 12/31	1949 (9-4) CH: Wilbur V. "Bill' AINS: Jack Faulk, H University of Mexic @Stanford Santa Clara @Brigham Young Pepperdine San Francisco UC Santa Barbara Pacific @Cal Poly-SLO @San Diego State Saint Mary's (Calif.) @Fresno State ISIN BOWL (Fresno Texas Tech 1950 (6-3-1) OACH: Robert T. Br	71 373 (Hub farley 0 103 0 13 40 49 20 55 7 40 40 40 40 43 0 (HC) 40 43 0, Cali 20 477 conzar	168 bard Dow 0 49 14 21 12 27 14 45 0 0 13 7 f.) 13 215
COA0 CAPT. 9/10 9/17 9/24 10/1 10/7 10/14 10/28 11/4 11/12 11/18 11/24 RA 12/31 CC 9/23	1949 (9-4) CH: Wilbur V. "Bill' AINS: Jack Faulk, H University of Mexic @Stanford Santa Clara @Brigham Young Pepperdine San Francisco UC Santa Barbara Pacific @Cal Poly-SLO @San Diego State Saint Mary's (Calif.) @Fresno State ISIN BOWL (Fresno Texas Tech 1950 (6-3-1) OACH: Robert T. Bu @Stanford	71 373 (Hub farley 0 103 0 13 40 49 20 55 7 40 40 40 40 43 0 (HC) 40 43 0, Cali 20 477 (HC) 40 7 7 40 103 13 40 40 40 40 47 40 40 40 40 55 7 7 40 40 40 40 40 40 40 40 40 40 40 40 40	168 bard Dow 0 49 14 21 12 27 14 45 0 0 13 7 f.) 13 215
COAG CAPT. 9/10 9/17 9/24 10/1 10/7 10/14 10/28 11/4 11/12 11/18 11/24 RA 12/31	1949 (9-4) CH: Wilbur V. "Bill' AINS: Jack Faulk, H University of Mexic @Stanford Santa Clara @Brigham Young Pepperdine San Francisco UC Santa Barbara Pacific @Cal Poly-SLO @San Diego State Saint Mary's (Calif.) @Fresno State ISIN BOWL (Fresno Texas Tech 1950 (6-3-1) OACH: Robert T. Br	71 373 (Hub farley 0 103 0 13 40 49 20 55 7 40 40 40 40 43 0 (HC) 40 43 0, Cali 20 477 conzar	168 bard Dow 0 49 14 21 12 27 14 45 0 0 13 7 f.) 13 215
COA0 CAPT. 9/10 9/17 9/24 10/1 10/7 10/14 10/28 11/4 11/12 11/18 11/24 RA 12/31 CC 9/23 9/29	1949 (9-4) CH: Wilbur V. "Bill' AINS: Jack Faulk, H University of Mexic @Stanford Santa Clara @Brigham Young Pepperdine San Francisco UC Santa Barbara Pacific @Cal Poly-SLO @San Diego State Saint Mary's (Calif.) @Fresno State ISIN BOWL (Fresno Texas Tech 1950 (6-3-1) OACH: Robert T. Br @Stanford San Diego State	71 373 (Hub farley 0 103 0 13 40 49 20 55 7 40 40 40 40 43 0 (HC) 40 43 0, Cali 20 477 (HC) 40 477 (HC) 20 55 7 47 40 40 40 40 20 55 7 7 40 40 40 40 20 55 7 7 40 40 40 40 40 40 40 40 40 40 40 40 40	168 bard Dow 0 49 14 21 12 27 14 45 0 0 13 7 f.) 13 215
COA0 CAPT. 9/10 9/17 9/24 10/1 10/7 10/14 10/21 10/28 11/4 11/12 11/18 11/24 RA 12/31 C 9/23 9/29 10/7 10/13 10/20	1949 (9-4) CH: Wilbur V. "Bill' AINS: Jack Faulk, H University of Mexic @Stanford Santa Clara @Brigham Young Pepperdine San Francisco UC Santa Barbara Pacific @Cal Poly-SLO @San Diego State Saint Mary's (Calif.) @Fresno State ISIN BOWL (Fresno Texas Tech 1950 (6-3-1) OACH: Robert T. Bu @Stanford San Diego State Santa Clara	71 373 7 Hub farley 0 103 0 13 40 49 20 55 7 47 40 49 20 55 7 47 40 (HC) 40 40 43 50 40 40 40 40 40 40 40 40 40 4	168 bard Dow 0 49 14 21 12 27 14 45 0 0 13 7 f.) 13 215
COA4 CAPT. 9/10 9/17 9/24 10/1 10/7 10/14 10/28 11/4 11/12 11/18 11/24 RA 12/31 CC 9/23 9/29 10/7 10/13 10/20 10/28	1949 (9-4) CH: Wilbur V. "Bill' AINS: Jack Faulk, H University of Mexic @Stanford Santa Clara @Brigham Young Pepperdine San Francisco UC Santa Barbara Pacific @Cal Poly-SLO @San Diego State Saint Mary's (Calif.) @Fresno State ISIN BOWL (Fresno Texas Tech 1950 (6-3-1) OACH: Robert T. BI @Stanford San Diego State Santa Clara Loyola (Calif.) @San Francisco @Pepperdine	71 373 7 Hub farley 0 103 0 13 40 49 20 55 7 40 40 40 20 55 7 47 40 (HC) 40 43 5, Cali 20 6 7 47 40 43 5, Cali 20 6 7 47 40 43 5, Cali 20 6 7 47 40 43 5, Cali 20 6 7 47 40 43 5, Cali 20 6 7 6 7 6 7 7 6 7 6 7 6 7 7 6 7 6 7 7 6 7 6 7 7 6 7 7 7 6 7 7 7 7 6 7 6 7 7 7 7 6 7 7 7 6 7 7 7 7 1 7 1 6 1 6 1 6 1 7 6 1 6 1 6 1 6 1 7 7 1 6 1 6 1 7 6 1 6 1 6 1 6 1 6 1 6 1 6 1 1 6 1 1 6 1 1 6 1 1 6 1 1 6 1 1 1 1 1 1 1 1	168 bard Dow 0 49 14 21 12 27 14 45 0 0 13 7 f.) 13 215 33 0 10 14 27 7
COA0 CAPT. 9/10 9/17 9/24 10/1 10/7 10/14 10/21 10/28 11/4 11/12 11/18 11/24 RA 12/31 C 9/23 9/29 10/7 10/13 10/20	1949 (9-4) CH: Wilbur V. "Bill' AINS: Jack Faulk, H University of Mexic @Stanford Santa Clara @Brigham Young Pepperdine San Francisco UC Santa Barbara Pacific @Cal Poly-SLO @San Diego State Saint Mary's (Calif.) @Fresno State ISIN BOWL (Fresno Texas Tech 1950 (6-3-1) OACH: Robert T. Bi @Stanford San Diego State Santa Clara Loyola (Calif.) @San Francisco	71 373 7 Hub farley 0 103 0 13 40 49 20 55 7 40 40 49 20 55 7 47 40 (HC) 40 40 43 50 407 407 40 40 40 40 40 40 40 40 40 40	168 bard Dow 0 49 14 21 12 27 14 45 0 0 13 7 f.) 13 215 33 0 10 14 27

11/10 Saint Mary's (Calif.) (HC)			
	2	18	6
11/18	@Pacific	7	7
11/24	Montana (@Hawai	i)	
		32	7
		201	118
	1951 (2-7-1)		
C	DACH: Robert T. Bi	onzai	1
-	PTAINS: Gibby Me		-
Ton	n Cuffe, Archie Cha	gonji	an
9/21	@San Francisco	2	39
9/29	@Stanford	13	26
10/6	@Fresno State	32	6
10/12	San Francisco	7	42
10/20	@Idaho	7	40
10/26	Loyola (Calif.)	12	13
11/3	@San Diego NTC	12	28
11/17	Santa Clara	7	7
11/23	NR-#20-Pacific (H	C) 7	0
12/1	Marquette	7	21
		106	222
	1952 (6-3)		
C	OACH: Robert T. Bi	onzai	1
C	Chern Robert I. Di	JILLAI	

CAPTAINS: Bob Amaral,						
	George Porter					
9/20	@Colorado	14	20			
9/27	@San Diego State	47	6			
10/4	@Arizona State	21	14			
10/10	Fresno State	40	6			
10/18	@Pacific	26	21			
11/1	@Stanford	13	35			
11/7	Brigham Young (H	[C)				
		44	27			
11/14	Montana State	39	20			
11/27	Santa Clara	7	15			
		251	164			

1953 (4-4-1)			
C	OACH: Robert T. Bı	onzai	ı
CA	PTAINS: Larry Ma	tthew	s,
	Sal Cardinalli		
9/18	Idaho	34	6
9/25	@Brigham Young	28	25
10/3	@Fresno State	27	21
10/10	Arizona State (HC)	
		20	35
10/17	@#16-California	14	34
10/24	@Oregon	13	26
10/31	North Texas State	13	13
11/7	Pacific	7	6
11/14	@#16-Stanford	0	54
		156	220

Year-by-Year Scores (1954-1971)



- 1043	121 21 12		1	
	1954 (7-3)			I
C	OACH: Robert T. Bro	onzai	ı	L
CA	APTAIN: Tom Loude	rbac	k	L
9/18	Utah State	20	0	L
9/25	@#17-California	0	45	L
10/2	@Idaho	38	7	L
10/9	@Arizona State	19	12	L
10/23	@Oregon	7	26	L
10/30	@North Texas State	27	20	L
11/6	@Pacific	7	13	L
11/13	@Stanford	19	14	L
11/19	Fresno State (HC) New Mexico	28 26	0 14	L
11/2/	New Mexico	26 191	14 151	l
				l
	1955 (5-3-1)			l
	OACH: Robert T. Bro		ı	L
	CAPTAIN: Jack Ada		0	L
9/16 9/23	@Utah State Hawai'i	13 34	0	L
9/23 10/8	Arizona State	34 27	0 20	L
- / -	@New Mexico	14	20	L
10/13 10/22	Pacific (HC)	14 7	0 14	I
10/22 10/29	@Stanford	18	34	L
10/2 11/5	Cal Poly-SLO	20	14	L
11/12	@Washington State		13	L
11/18	@Fresno State	13	19	L
		159	114	L
				L
	1956 (2-7-1)			L
C	OACH: Robert T. Bro	onzai	ı	L
C	APTAIN: Charlie Ka	aihu	e	L
9/22	Drake	26	7	L
9/29	@Washington State		33	L
10/13	@Stanford	20	40	L
10/20	@San Diego State	27	27	L
10/27	@Arizona State	13	47 35	L
11/3 11/10	Denver (HC) @Pacific	26 7	33 34	L
11/10 11/17	Cal Poly-SLO	35	28	L
	Fresno State	14	30	L
11/30	@Hawai'i	0	20	L
,		186	301	l
	1055 (2.5)			l
С	1957 (3-7) OACH: Robert Titch	ienal		
9/21	@Stanford	7	46	I
9/27	@Denver	27	20	
10/5	Arizona State	6	44	I
10/12	@Oregon	0	26	I
10/19	San Diego State	46	0	L
10/26	North Texas State	6	12	L
11/2	@Cal Poly-SLO	7	14	L
11/9	Pacific (HC)	6	21	L
11/16	@Fresno State	6	13	L
11/30	@Hawai'i	12	0	L
		123	196	
	1958 (4-5)			
	OACH: Robert Titch			
	APTAIN: Claude Gi			I
9/20	@Washington	6	14	
9/27	Hawai'i	6	8	
10/11	Cal Poly-SLO @Arizona State	6 21	10 20	I
10/18 10/25	@Arizona State Denver	21 27	20 7	I
$\frac{10}{23}$ 11/1	@Idaho	41	6	
, -	-		2	I

VEAL 1		7	2 - CO.
11 10			
11/8	@Pacific	13	26
11/15	Fresno State (HC)	48	6
11/21	Iowa State	6	9
	ion a blate	174	106
		1/4	100
	1959 (4-6)		
С	OACH: Robert Titch	nenal	
9/18	@Denver	14	13
9/25	Washington State	6	30
10/3	Hawai'i	42	14
10/9	Oregon	12	35
10/17	@Fresno State	40	14
		24	
10/24	Arizona State		15
10/31	@Stanford	38	54
11/7	Wyoming (HC)	7	28
11/14	@Iowa State	0	55
11/20	@Pacific	7	20
		190	278
	1960 (5-4)		
C	OACH: Robert Titcl	10m-1	
			~
9/23	Brigham Young	21	8
10/8	@Oregon	0	33
10/15	@Stanford	34	20
10/22	@Arizona State	12	7
			/
10/29	Washington State (I	HC)	
		6	29
11/5	@Pacific	20	26
11/11	Fresno State	12	27
11/18	Idaho	22	20
12/2	@Hawai'i	48	6
		175	176
	1961 (6-4)		
C	OACH: Robert Titch	nenal	
9/16	@Brigham Young	14	13
9/22	Pacific	16	0
9/30	@Idaho	18	27
10/7	Colorado State	14	0
10/14	@Stanford	6	17
10/21	@Oregon	6	21
10/28	@Washington State	21	19
11/4	Arizona State (HC)	32	26
11/11	@Pacific	29	26
11/18	@Fresno State	27	36
		183	185
	10(0 (0 0 1)		
	1962 (2-8-1)		
	OACH: Robert Titch		
9/15	Utah State	18	29
9/22	@Washington State	8	49
9/29	@California	8	25
10/6	@Oregon	0	14
10/13	Idaho	12	12
10/20	@Arizona State	8	44
10/27	New Mexico (HC)	13	25
	. ,		
11/3	@Pacific	24	22
11/10	Fresno State	14	20
11/17	@Stanford	9	21
11/30	@Hawai'i	19	0
, - 0		133	261
		155	201
	1963 (5-5)		
С	OACH: Robert Titcl	nenal	
9/21	@Stanford	13	29
	Kansas State	16	
9/28			0
10/5	@Utah State	0	20

ε.	100	201-	100	1.5	5
	10/10	@Mashington Clate	10	0	
	10/12	@Washington State	13	8	
	10/19	@California	13	34	
	10/26	@Idaho	12	28	
	11/2	@Oregon	13	7	
	11/9	Arizona State (HC)	19	21	
	11/16	Fresno State	56	27	
	11/30	Pacific	32	20	
			187	194	
		1964 (4-6)			
	C	OACH: Robert Titch	enal		
	9/19	Idaho	0	3	
	9/26	@Stanford	8	10	
	10/3	@Montana State	20	14	
	10/17	Washington State	14	16	
	10/24	@Pacific	37	13	
	10/31	@West Texas State	7	18	
	11/7	@Colorado State	3	14	
	11/14	@Arizona State	16	28	1
	11/21	Fresno State (HC)	26	14	
	11/28	San Diego State	20	15	
			151	145	
		1965 (5-5)			
	C	OACH: Harry Ande	rson		1
	9/17	@Stanford	6	26	
	9/25	@Idaho	7	17	
	10/2	Utah State	8	35	
	10/8	@Brigham Young	7	34	
	10/16	Arizona State	21	14	
	10/23	@Arizona	13	7	
	10/27	@New Mexico	27	7	
	11/6	Pacific (HC)	52	21	
		Montana State	25	7	
	11/13				
	11/20	@Fresno State	18 184	24 192	
			104	192	
		1966 (3-7)			
	C	OACH: Harry Ande	rson		
	9/17	@Stanford	21	25	
	9/24	Brigham Young	21 9	23 19	
		0 0			
	10/1	@Oregon	21	7	
	10/8	San Diego State	0	25	
	10/15	@California	24	0	
	10/22	@UTEP	0	35	1
	10/29	@Pacific	35	38	
	11/5	Idaho (HC)	21	7	1
	11/12	@Utah State	7	27	
	11/19	Fresno State	13	15	
			151	198	
		1967 (2-7)			
		OACH: Harry Ande			
	9/16	@Arizona State	16	27	1
	9/30	@Stanford	14	28	1
	10/14	@West Texas State	14	28	
	10/21	New Mexico (HC)	52	14	
	10/28	Pacific	14	34	
	11/4	#8-Wyoming	7	28	
	11/11	@California	6	30	1
		@Fresno State	35	30	
		@Brigham Young	8	67	1
	, -	0	166	286	
					1
					1

1968 (3-7) **COACH: Harry Anderson** 9/21 @Stanford 20 68 9/28Fresno State 25 21 10/5@#18-California 0 46 10/19 @New Mexico 55 24 10/26@San Diego State 6 48 11/2@Pacific 0 28 11/9 17 Idaho 35 11/16 Washington State (HC) 0 46 11/23@Arizona State 0 66 11/30Brigham Young 25 21 148 403 1969 (2-8) COACH: Joe McMullen 9/20 @#16-Stanford 21 63 9/27 @Utah 7 42 10/4San Diego State 21 55 10/11@Oregon 36 34 10/18Arizona State 11 45 7 10/25@#16-Wyoming 16 27 11/1New Mexico (HC) 24 11/8@Brigham Young 3 21 11/15@California 7 31 11/22 Pacific 15 12 152 346 1970 (2-9) COACH: Joe McMullen 9/12 UC Santa Barbara* 28 14 9/19 @#4-Stanford 3 34 9/26 @Arizona 29 30 COACH: DeWayne "Dewey" King CAPTAINS: Tony Jackson, Ivan Lippi 10/3CS Long Beach* 7 3 10/10@New Mexico 25 48 10/17@San Diego State* 6 32 @Pacific* 7 10/2448 10/31Utah (HC) 9 13 11/7@#12-Arizona State 10 46 11/14@California 28 35 11/21 Fresno State* 19 27 208 293 1971 (5-6-1) COACH: DeWayne "Dewey" King CAPTAINS: Dave Chaney, Otis Cooper, Dave Ellis 9/18 @Fresno State 7 14 9/25 @California 34 10 10/2@Houston 20 34 10/8CS Long Beach* 30 28 10/16New Mexico 21 21 10/23 @Oregon 14 34 10/30 Pacific* (HC) 18 28 11/6San Diego State* 45 7 11/13 @#10/10-Stanford 13 12 49 11/20#9-Arizona State 6

PASADENA BOWL (Pasadena, Calif.)

@UC Santa Barbara* 55

11/27

12/18 Memphis State 9 28 249 261



Year-by-Year Scores (1972-1984)

	1972 (4-7)		
COA	CH: DeWayne "Dew	ev″ ŀ	Cing
9/9	Santa Clara	33	28
	@#20-Stanford		
9/16		0	44
9/23	@California	17	10
9/30	Fresno State*	21	23
10/7	@San Diego State*	12	23
10/21	@Pacific*	28	38
10/28	CS Long Beach* (H	C)	
- / -	0	35	8
11/4	@New Mexico	14	7
11/11	@Oregon	2	27
11/18	@#11-Arizona State	21	51
11/25	@Hawai'i	14	28
		197	287
	1973 (5-4-2)		
		~~~~	
C I DT	COACH: Darryl Rog		
CAPI	AINS: Emmanuel A	rmst	rong,
	Dale Knott		
9/8	Santa Clara	14	12
9/15	@Fresno State*	24	6
9/21	@CS Long Beach*	24	6
9/29	@Stanford	12	23
10/6	Pacific*	21	21
10/13	@Arizona State	3	28
10/20	Utah	21	28
10/27	New Mexico	15	0
11/3	San Diego State* (H	IC)	
,-		27	27
11/10	@C-1:(:-	9	19
11/10	@California		
11/24	@Hawai'i	23	3
		193	173
		1,00	
C	1974 (8-3-1) COACH: Darryl Rog CAPTAINS: Clay Jacl Craig Kimball	gers	
<b>c</b> 9/7	COACH: Darryl Rog CAPTAINS: Clay Jacl	gers	10
9/7	COACH: Darryl Rog CAPTAINS: Clay Jacl Craig Kimball Santa Clara	gers kson, 47	
9/7 9/14	COACH: Darryl Rog CAPTAINS: Clay Jacl Craig Kimball Santa Clara Fresno State*	<b>gers</b> kson, 47 28	7
9/7 9/14 9/21	COACH: Darryl Rog CAPTAINS: Clay Jac Craig Kimball Santa Clara Fresno State* @#6-California	<b>gers</b> kson, 47 28 16	7 17
9/7 9/14 9/21 9/28	COACH: Darryl Rog CAPTAINS: Clay Jacl Craig Kimball Santa Clara Fresno State* @#6-California @Stanford	gers kson, 47 28 16 21	7
9/7 9/14 9/21	COACH: Darryl Rog CAPTAINS: Clay Jac Craig Kimball Santa Clara Fresno State* @#6-California	gers kson, 47 28 16 21 C)	7 17 21
9/7 9/14 9/21 9/28	COACH: Darryl Rog CAPTAINS: Clay Jacl Craig Kimball Santa Clara Fresno State* @#6-California @Stanford	gers kson, 47 28 16 21	7 17
9/7 9/14 9/21 9/28	COACH: Darryl Rog CAPTAINS: Clay Jacl Craig Kimball Santa Clara Fresno State* @#6-California @Stanford	gers kson, 47 28 16 21 C)	7 17 21
9/7 9/14 9/21 9/28 10/5	COACH: Darryl Rog CAPTAINS: Clay Jac Craig Kimball Santa Clara Fresno State* @#6-California @Stanford CS Long Beach* (H	gers kson, 47 28 16 21 C) 27	7 17 21 17
9/7 9/14 9/21 9/28 10/5 10/12 10/12	COACH: Darryl Rog CAPTAINS: Clay Jacl Craig Kimball Santa Clara Fresno State* @#6-California @Stanford CS Long Beach* (H @New Mexico	gers kson, 47 28 16 21 C) 27 13	7 17 21 17 17 11
9/7 9/14 9/21 9/28 10/5 10/12 10/19 10/26	COACH: Darryl Rog CAPTAINS: Clay Jacl Craig Kimball Santa Clara Fresno State* @#6-California @Stanford CS Long Beach* (H @New Mexico @San Diego State* Pacific*	gers kson, 47 28 16 21 C) 27 13 14 27	7 17 21 17 11 40 29
9/7 9/14 9/21 9/28 10/5 10/12 10/19 10/26 11/2	COACH: Darryl Rog CAPTAINS: Clay Jacl Craig Kimball Santa Clara Fresno State* @#6-California @Stanford CS Long Beach* (H @New Mexico @San Diego State* Pacific* @Utah	gers kson, 47 28 16 21 C) 27 13 14 27 24	7 17 21 17 11 40 29 6
9/7 9/14 9/21 9/28 10/5 10/12 10/19 10/26 11/2 11/9	COACH: Darryl Rog CAPTAINS: Clay Jacl Craig Kimball Santa Clara Fresno State* @#6-California @Stanford CS Long Beach* (H @New Mexico @San Diego State* Pacific* @Utah @Hawai'i	gers 47 28 16 21 C) 27 13 14 27 24 32	7 17 21 17 11 40 29 6 11
9/7 9/14 9/21 9/28 10/5 10/12 10/19 10/26 11/2 11/9 11/16	COACH: Darryl Rog CAPTAINS: Clay Jacl Craig Kimball Santa Clara Fresno State* @#6-California @Stanford CS Long Beach* (H @New Mexico @San Diego State* Pacific* @Utah @Hawai'i @CS Fullerton*	gers 47 28 16 21 C) 27 13 14 27 24 32 49	7 17 21 17 11 40 29 6
9/7 9/14 9/21 9/28 10/5 10/12 10/19 10/26 11/2 11/9	COACH: Darryl Rog CAPTAINS: Clay Jacl Craig Kimball Santa Clara Fresno State* @#6-California @Stanford CS Long Beach* (H @New Mexico @San Diego State* Pacific* @Utah @Hawai'i	gers kson, 47 28 16 21 C) 27 13 14 27 24 32 49 tte	7 17 21 17 11 40 29 6 11 8
9/7 9/14 9/21 9/28 10/5 10/12 10/19 10/26 11/2 11/9 11/16	COACH: Darryl Rog CAPTAINS: Clay Jacl Craig Kimball Santa Clara Fresno State* @#6-California @Stanford CS Long Beach* (H @New Mexico @San Diego State* Pacific* @Utah @Hawai'i @CS Fullerton*	gers 47 28 16 21 C) 27 13 14 27 24 32 49	7 17 21 17 11 40 29 6 11
9/7 9/14 9/21 9/28 10/5 10/12 10/19 10/26 11/2 11/9 11/16	COACH: Darryl Rog CAPTAINS: Clay Jacl Craig Kimball Santa Clara Fresno State* @#6-California @Stanford CS Long Beach* (H @New Mexico @San Diego State* Pacific* @Utah @Hawai'i @CS Fullerton*	gers kson, 47 28 16 21 C) 27 13 14 27 24 32 49 tte	7 17 21 17 11 40 29 6 11 8
9/7 9/14 9/21 9/28 10/5 10/12 10/19 10/26 11/2 11/9 11/16	COACH: Darryl Rog CAPTAINS: Clay Jacl Craig Kimball Santa Clara Fresno State* @#6-California @Stanford CS Long Beach* (H @New Mexico @San Diego State* Pacific* @Utah @Hawai'i @CS Fullerton*	gers kson, 47 28 16 21 C) 27 13 14 27 24 32 49 tte 25	7 17 21 17 11 40 29 6 11 8 22
9/7 9/14 9/21 9/28 10/5 10/12 10/19 10/26 11/2 11/9 11/16	COACH: Darryl Rog CAPTAINS: Clay Jacl Craig Kimball Santa Clara Fresno State* @#6-California @Stanford CS Long Beach* (H @New Mexico @San Diego State* Pacific* @Utah @Hawai'i @CS Fullerton*	gers kson, 47 28 16 21 C) 27 13 14 27 24 32 49 tte 25	7 17 21 17 11 40 29 6 11 8 22
9/7 9/14 9/21 9/28 10/5 10/12 10/19 10/26 11/2 11/9 11/16 11/22	COACH: Darryl Rog CAPTAINS: Clay Jac Craig Kimball Santa Clara Fresno State* @#6-California @Stanford CS Long Beach* (H @New Mexico @San Diego State* Pacific* @Utah @Hawai'i @CS Fullerton* @Louisiana Lafayet 1975 (9-2) COACH: Darryl Rog PTAINS: Carl Ekern	gers kson, 47 28 16 21 C) 27 13 14 27 24 32 49 tte 25 <b>323</b> gers , Rog	7 17 21 17 11 40 29 6 11 8 22 199
9/7 9/14 9/21 9/28 10/5 10/12 10/19 10/26 11/2 11/9 11/16 11/22 CA	COACH: Darryl Rog CAPTAINS: Clay Jac Craig Kimball Santa Clara Fresno State* @#6-California @Stanford CS Long Beach* (H @New Mexico @San Diego State* Pacific* @Utah @Hawai'i @CS Fullerton* @Louisiana Lafayet 1975 (9-2) COACH: Darryl Rog PTAINS: Carl Ekern Proffitt, Ron Colli	gers kson, 47 28 16 21 C) 27 13 14 27 24 32 49 tte 25 323 gers , Rog ns	7 17 21 17 11 40 29 6 11 8 22 199 er
9/7 9/14 9/21 9/28 10/5 10/12 10/19 10/26 11/2 11/9 11/16 11/22 CA	COACH: Darryl Rog CAPTAINS: Clay Jac Craig Kimball Santa Clara Fresno State* @#6-California @Stanford CS Long Beach* (H @New Mexico @San Diego State* Pacific* @Utah @Hawai'i @CS Fullerton* @Louisiana Lafayet 1975 (9-2) COACH: Darryl Rog PTAINS: Carl Ekern Proffitt, Ron Collit ic Coast Athletic Ass	gers kson, 47 28 16 21 C) 27 13 14 27 24 32 49 tte 25 323 gers , Rog ns	7 17 21 17 11 40 29 6 11 8 22 199 er
9/7 9/14 9/21 9/28 10/5 10/12 10/19 10/26 11/2 11/9 11/16 11/22 CA Pacif	COACH: Darryl Rog CAPTAINS: Clay Jacl Craig Kimball Santa Clara Fresno State* @#6-California @Stanford CS Long Beach* (H @New Mexico @San Diego State* Pacific* @Utah @Hawai'i @CS Fullerton* @Louisiana Lafayet 1975 (9-2) COACH: Darryl Rog PTAINS: Carl Ekern Proffitt, Ron Collit ic Coast Athletic Asta champion	gers kson, 47 28 16 21 C) 27 13 14 27 24 32 49 tte 25 323 gers , Rog ns social	7 17 21 17 11 40 29 6 11 8 22 199 er
9/7 9/14 9/21 9/28 10/5 10/12 10/19 10/26 11/2 11/9 11/16 11/22 CA Pacif 9/13	COACH: Darryl Rog CAPTAINS: Clay Jacl Craig Kimball Santa Clara Fresno State* @#6-California @Stanford CS Long Beach* (H @New Mexico @San Diego State* Pacific* @Utah @Hawai'i @CS Fullerton* @Louisiana Lafayed 1975 (9-2) COACH: Darryl Rog PTAINS: Carl Ekern Proffitt, Ron Collit ic Coast Athletic Ast champion Santa Clara	gers kson, 47 28 16 21 C) 27 13 14 27 24 32 49 tte 25 323 gers , Rog ns sociat 13	7 17 21 17 11 40 29 6 11 8 22 199 er cion 0
9/7 9/14 9/21 9/28 10/5 10/12 10/19 10/26 11/2 11/9 11/16 11/22 <b>CA</b> Pacif 9/13 9/20	COACH: Darryl Rog CAPTAINS: Clay Jacl Craig Kimball Santa Clara Fresno State* @#6-California @Stanford CS Long Beach* (H @New Mexico @San Diego State* Pacific* @Utah @Hawai'i @CS Fullerton* @Louisiana Lafayet 1975 (9-2) COACH: Darryl Rog PTAINS: Carl Ekern Proffitt, Ron Collii ic Coast Athletic Ass champion Santa Clara @Oregon	gers kson, 47 28 16 21 C) 27 13 14 27 24 32 49 25 323 gers , Rog ns social 13 5	7 17 21 17 11 40 29 6 11 8 22 199 er tion 0 0
9/7 9/14 9/21 9/28 10/5 10/12 10/19 10/26 11/2 11/9 11/16 11/22 CA Pacif 9/13	COACH: Darryl Rog CAPTAINS: Clay Jacl Craig Kimball Santa Clara Fresno State* @#6-California @Stanford CS Long Beach* (H @New Mexico @San Diego State* Pacific* @Utah @Hawai'i @CS Fullerton* @Louisiana Lafayed 1975 (9-2) COACH: Darryl Rog PTAINS: Carl Ekern Proffitt, Ron Collit ic Coast Athletic Ast champion Santa Clara	gers kson, 47 28 16 21 C) 27 13 14 27 24 32 49 25 323 gers , Rog ns social 13 5	7 17 21 17 11 40 29 6 11 8 22 199 er tion 0 0
9/7 9/14 9/21 9/28 10/5 10/12 10/19 10/26 11/2 11/9 11/16 11/22 <b>CA</b> Pacif 9/13 9/20	COACH: Darryl Rog CAPTAINS: Clay Jacl Craig Kimball Santa Clara Fresno State* @#6-California @Stanford CS Long Beach* (H @New Mexico @San Diego State* Pacific* @Utah @Hawai'i @CS Fullerton* @Louisiana Lafayet 1975 (9-2) COACH: Darryl Rog PTAINS: Carl Ekern Proffitt, Ron Collii ic Coast Athletic Ass champion Santa Clara @Oregon	gers kson, 47 28 16 21 C) 27 13 14 27 24 32 49 25 323 gers , Rog ns social 13 5	7 17 21 17 11 40 29 6 11 8 22 199 er tion 0 0
9/7 9/14 9/21 9/28 10/5 10/12 10/19 10/26 11/2 11/9 11/16 11/22 <b>CA</b> Pacif 9/13 9/20	COACH: Darryl Rog CAPTAINS: Clay Jacl Craig Kimball Santa Clara Fresno State* @#6-California @Stanford CS Long Beach* (H @New Mexico @San Diego State* Pacific* @Utah @Hawai'i @CS Fullerton* @Louisiana Lafayet 1975 (9-2) COACH: Darryl Rog PTAINS: Carl Ekern Proffitt, Ron Collii ic Coast Athletic Ass champion Santa Clara @Oregon	gers kson, 47 28 16 21 C) 27 13 14 27 24 32 49 25 323 gers , Rog ns social 13 5 3C-TV	7 17 21 17 11 40 29 6 11 8 22 199 er 199
9/7 9/14 9/21 9/28 10/5 10/12 10/19 10/26 11/2 11/9 11/16 11/22 <b>CA</b> Pacif 9/13 9/20 9/27 10/4	COACH: Darryl Rog CAPTAINS: Clay Jacl Craig Kimball Santa Clara Fresno State* @#6-California @Stanford CS Long Beach* (H @New Mexico @San Diego State* Pacific* @Utah @Hawai'i @CS Fullerton* @Louisiana Lafayet 1975 (9-2) COACH: Darryl Rog PTAINS: Carl Ekern Proffitt, Ron Collii fic Coast Athletic Ass champion Santa Clara @Oregon @#18-Stanford (AE	gers kson, 47 28 16 21 C) 27 13 14 27 24 32 49 25 323 gers , Rog ns social 13 5 3C-TV 36 24	7 17 21 17 11 40 29 6 11 8 22 199 er 199 er (ion 0 0 0 7) 34 27
9/7 9/14 9/21 9/28 10/5 10/12 10/19 10/26 11/2 11/9 11/16 11/22 <b>CA</b> Pacif 9/13 9/20 9/27	COACH: Darryl Rog CAPTAINS: Clay Jacl Craig Kimball Santa Clara Fresno State* @#6-California @Stanford CS Long Beach* (H @New Mexico @San Diego State* Pacific* @Utah @Hawai'i @CS Fullerton* @Louisiana Lafayet 1975 (9-2) COACH: Darryl Rog PTAINS: Carl Ekern Proffitt, Ron Colli ic Coast Athletic Ass champion Santa Clara @Oregon @#18-Stanford (AE	gers kson, 47 28 16 21 C) 27 13 14 27 24 32 49 25 323 gers , Rog ns social 13 5 3C-TV 36	7 17 21 17 11 40 29 6 11 8 22 199 er tion 0 0 0 7 34

100/2010	A DECEMBER OF	1.0	-
10/05	CO T 11 / *	4.1	_
10/25	CS Fullerton*	41	7
11/1	@Fresno State*	21	7
11/8	New Mexico	29	20
11/15	San Diego State*	31	7
11/15	0	51	,
	(ABC-TV)		
11/29	@Hawai'i	20	30
11/29	@nawai i	20	50
		291	152
	105( (5.4)		
	1976 (7-4)		
	COACH: Lynn Sti	les	
<b>C</b> 1 1	2		
CA	PTAINS: John Blair	1, Jam	es
H	wkins, Paul Koles	nikov	J
Pacifi	ic Coast Athletic As	socia	tion
	champion		
- / .	-		
9/4	Utah State	45	10
9/11	Hawai'i	48	7
9/18	@CS Fullerton*	20	0
9/25	@Stanford (ABC-1	<b>T</b> (7)	
9/25	@Staniord (AbC-1	( V )	
		23	28
10/2	@C-1:( '		
10/2	@California	16	43
10/9	@New Mexico	30	36
10/16	CS Long Beach*	34	7
10/23	Fresno State*	21	7
10/30	Santa Clara (HC)	50	15
11/6	@San Diego State*	17	30
11/13	@Pacific*	50	30
		354	213
		001	-10
	1977 (4-7)		
	COACH: Lynn Sti	les	
CAPT	AINS: George Bead	all R	andv
C/II II			unuy
	Gill, James Richbo	urg	
9/10	@Utah State	10	22
9/17	@Washington	3	24
9/24	CS Fullerton*	23	12
10/1	@#17-California	3	52
10/8	Santa Clara	44	22
10/15	@CS Long Beach*	33	16
10/22	@Fresno State*	24	45
10/29	Pacific* (HC)	7	24
11/5	Hawai'i	24	14
, -			
11/12	@Stanford	26	31
12/3	#16-San Diego Stat	te*34	37
12/5		IC 04	57
	(ABC-TV)		
		231	299
		201	2))
	1978 (7-5)		
	COACH: Lynn Sti	les	
ſ	APTAINS: Gil Mar	tinez	
Ray	ford Roberson, Ed S	siegw	art
Pacifi	ic Coast Athletic As	socia	tion
I uciii		socia	
	champion		
9/9	Idaho	31	14
9/16	@Stanford	9	38
9/23	@#19-Colorado	7	22
9/30	Santa Clara (HC)	17	7
10/7	@Hawai'i	11	25
10/14	@Boise State	15	30
10/21	Fresno State*	26	16
10/28	@Utah State*	21	31
11/4	CS Fullerton*	30	21
11/11	<pre>@Pacific*</pre>	33	31
11/18	Montana	35	7
12/2	CS Long Beach*	24	6
	-	259	248
		<u> 4</u> 37	<b>410</b>

	1979 (6-4-1)+		
	COACH: Jack Elw	5	
CAI	PTAINS: Ed Luther,	Derri	ck
	Martin		
9/8	Utah State*	48	48
9/15	@Stanford	29	45
9/22	@California (ABC-	TV)	
		10	13
9/29	@Arizona	18	38
10/6	CS Fullerton*	23	0
10/13	@Fresno State*	35	22
10/20	@Oregon State	24	14
10/27	@CS Long Beach* (	(HC)	
		53	42
11/10	Pacific*	32	31
11/16	Santa Clara	23	14
11/24	Central Michigan	32	34
		327	301
+ – R	ecord later changed	to 3-8	3 by
	action of the PCA	А	
	1980 (7-4)		
	COACH: Jack Elw	ay	
C	APTAINS: Rick Ra	snick,	
	Bill Benjamin		

	,	
Bill Benjamin		
Santa Clara	28	14
@Washington State		
(ABC TV)	31	26
@Iowa State	6	27
@#15-Stanford	21	35
Fresno State* (HC)		
	26	14
CS Long Beach*	21	23
Idaho	32	10
@#10/11-Baylor	30	22
@Pacific*	28	23
CS Fullerton*	33	21
Utah State*	38	44
	294	259
	Santa Clara @Washington State (ABC TV) @Iowa State @#15-Stanford Fresno State* (HC) CS Long Beach* Idaho @#10/11-Baylor @Pacific* CS Fullerton*	Santa Clara28@Washington State31@Iowa State6@#15-Stanford21Fresno State* (HC)26CS Long Beach*21Idaho32@#10/11-Baylor30@Pacific*28CS Fullerton*33Utah State*38

1981 (9-3) COACH: Jack Elway CAPTAINS: Max Hooper, Glen McClaran				
Pacif	ic Coast Athletic As	socia	tion	
	champion			
9/5	UNLV	6	16	
9/12	Santa Clara	41	7	
9/19	@Stanford	28	6	
9/26	@California (ABC-T	V)		
		27	24	
10/3	@Fresno State*	65	33	
	(ABC-TV)			
10/17	CS Fullerton* (HC)			
	(ESPN)	45	23	
10/24	@Utah State*	27	24	
11/7	@#9-Arizona State	24	31	
11/14	Pacific*	40	25	
11/21	@CS Long Beach*	25	22	
11/28	North Texas State	28	16	
	CALIFORNIA BO	WL		
12/19	Toledo (ESPN)	25	27	
		381	254	

1982 (8-3)						
	COACH: Jack Elw	ay				
CA	PTAINS: Gill Byrd,	Stev	e			
	Clarkson, Bob Math	eny				
9/11	@Oregon	18	13			
9/18	@Stanford (CBS-TV	V)35	31			
9/25	@Oregon State	17	13			
10/2	@California (ABC-7	ΓV)				
		7	26			
10/9	@CS Fullerton*	38	15			
10/16	CS Long Beach*	21	22			
10/23	Fresno State* (HC)	27	39			
10/30	@UNLV*	48	14			
11/6	Santa Clara	40	0			
11/13	@Pacific*	31	0			
11/20	Utah State*	49	26			
		331	199			

1983 (5-6) COACH: Jack Elway CAPTAINS: Mike Maurer,					
	Jeff Petkevicius				
9/10	UNLV*	31	26		
9/17	@California	9	30		
9/24	@Stanford	23	10		
10/1	Oregon	44	34		
10/8	@Fresno State*	41	23		
10/15	CS Fullerton* (HC)	11	20		
10/22	@CS Long Beach*	18	9		
11/5	@Utah State*	15	22		
11/12	Pacific*	26	30		
11/19	@Arizona State (TB	S)			
		17	24		
11/26	Louisiana Lafayette	21	25		
		256	253		

#### 1984 (6-5)+ COACH: Claude Gilbert CAPTAINS: Terry McDonald, Vyn Goodmon, Bob Frasco New Mexico State* 14 0 9/1 @UNILV* 15 20

9/8	@UNLV*	15	30		
9/15	@Arizona State	0	48		
9/22	@Stanford	27	28		
9/29	@California	33	18		
10/6	Utah State*	38	21		
10/13	@CS Fullerton*	12	21		
10/20	Southwestern Loui	siana			
		28	35		
10/27	Fresno State* (HC)	18	17		
11/10	CS Long Beach*	42	7		
11/17	@Pacific*	33	0		
		260	225		
+ – Record later changed to 7-4 by					
	action of the PCA.	A			

# Year-by-Year Scores (1985-1997)



27 6

28 15 200 377

-160	ten X F	2	-	
	1985 (2-8-1)			
	COACH: Claude Gi	lbert		
C	APTAINS: Jim Holl	inge	r,	
	Bruce McAlvair	ı		
8/31	@California	21	48	
9/7	New Mexico State*			
		32	3	
9/14	@Stanford	7	41	
9/21 10/3	@Utah State* CS Fullerton* (ESP)	32	35	
10/3	CS Fullerton (ESPI	N) 18	20	
10/12	@Fresno State*	17	37	
10/12 10/19	@Arizona	0	41	
10/19 10/26	Pacific* (HC)	34	26	
11/2	@Oregon	13	35	
11/7	@CS Long Beach*	22	37	
11,7	(ESPN)		07	
11/16	UNLV*	16	16	
,		212	339	
	1986 (10-2)			
	COACH: Claude Gi	lbert		
CAP	TAINS: John Aimor	netti,	K.C.	
C	lark, David Diaz-In	fante	2,	
	Wayne Woodard	1		
Pacif	ic Coast Athletic As	socia	ation	
	champion			
9/6	Oregon	14	21	
9/13	@Washington State	20	13	
9/20	@Stanford	10	28	
9/27	@California	35	14	
10/4	#19/18-Fresno State		C)	
		45	41	
10/11	Utah State*	38	28	
10/18	@UNLV*	23	20	
10/25	@Pacific*	44	15	
11/1	@New Mexico State @CS Fullerton*		7	
11/8		48 38	24	
11/15	CS Long Beach* ORNIA BOWL (Fre		14 Calify	
12/13	Miami (Ohio) (ESP		Calli.)	
12/15	Miann (Onio) (ESI	37	7	
		397	232	
		571	252	
	1987 (10-2)			
	COACH: Claude Gi	lbert		
	APTAINS: Mike Ba			
Ke	nny Jackson, Barry	Kidn	ey,	
	Mike Perez			
Big	West Conference ch	amp	ion	
9/5	Eastern Illinois	24	3	
9/12	@California	27	25	
9/19	@Oregon State	34	36	
9/26	@Stanford	24	17	
10/3	CS Fullerton* (HC)			
101-		46	19	
10/10	New Mexico State*	57	6	
10/17	@Fresno State*	20	16	
10/24	(ESPN)	40	~	
10/24	UNLV* (ESPN)	48	24	
10/31 11/7	@Utah State* Pacific*	24 42	14 17	
11/7		42 44	17 16	
11/14	@CS Long Beach* CALIFORNIA BO		10	
12/12	Eastern Michigan	27	30	
14/14	(ESPN)	21	50	
	(10114)	417	222	

WEAR T		1	100	1
	1988 (4-8)			Т
	COACH: Claude G	ilbert		
САР	TAINS: Richard Joh			
	utz, Scott Swall, Jay			
9/3	@New Mexico Stat	-	0	9
9/10	Oregon State	27	41	9
	e			
9/17	@Hawai'i	27	36	9
9/24	@#17-Washington	31	35	9
10/1	@California	14	21	1
10/8	@Stanford	12	44	
10/15	<pre>@Pacific*</pre>	35	17	1
10/22	Utah State* (HC)	36	31	1
10/29	Fresno State	15	17	1
11/5	CS Long Beach*	13	34	1
11/12	@CS Fullerton*	13	58	1
			0	
11/19	@UNLV*	42		1
		316	334	
	1989 (6-5)			
	COACH: Claude G	ilbert		
(	CAPTAINS: Doug H	looke	r,	
	George Muraok			9
9/16	@Arizona State	21	28	9
9/23	Pacific*	41	32	9
9/30	@Stanford	40	33	9
10/7	@California	21	26	1
10/14	@#2-Miami (Fla.)	16	48	1
10/21	@CS Long Beach*	21	10	1
10/28	New Mexico State*	(HC)		1
		34	6	1
11/4	@#25-Fresno State'	30	31	1
11/11	@Utah State*	33	7	1
,				
11/18	CS Fullerton*	14	28	
11/25	UNLV*	38	28	
		309	277	
	1990 (9-2-1)			9
	COACH: Terry S	hea		9
С	APTAINS: Sheldon		ev,	9
	Steve Hieber		<i>.</i>	9
	20th ranked by U	рī		1
264				1
	h ranked by Associa			
-	g West Conference c	-		1
9/1	Louisville	10	10	
9/8	@#20-Washington	17	20	1
9/15	@Pacific*	28	14	
9/22	@UNLV*	47	13	1
9/29	@Stanford	29	23	1
10/6	@California	34	35	1
10/13	CS Long Beach* (H		00	1
10/15	Co Long Deach (1)	46	20	
10/20	TT: 1 C: . *		29	
10/20	Utah State*	34	27	
11/3	CS Fullerton*	44	6	
11/10	@New Mexico Stat		20	
11/17	NR/#23-Fresno Sta	ate*		
		42	7	9
CA	ALIFORNIA RAISIN	N BO	WL	9
	(Fresno, Calif.)			9
12/8	Central Michigan	48	24	9
12/0	central michigali	435	228	1
		433	220	
				1
				1
				1
				1

	2.50	100 Mar 1	24 / W.W.	The second
	1991 (6-4-1)			11/12 @Louisiana Tech*
	COACH: Terry S	ihea		11/19 @Pacific*
C	APTAINS: Maceo I		a	iii, is crucine
	hris Clarke, Heshin		-	
9/7	@#6-Florida	21	59	1995 (3-8)
9/14	@Minnesota	20	26	COACH: John Ral
9/21	@CS Long Beach*	32	20	CAPTAINS: Howard Butle
9/28	@Utah State*	23	7	9/2 Stanford
10/12	@New Mexico Sta		,	9/9 @#7-USC
10/12	GIVEW MEXICO Sta	39	13	9/16 Northern Illinois*
10/19	Pacific*	64	47	9/23 @California
10/19	@#10-California	20	41	9/30 Utah State
11/2	UNLV* (HC)	55	12	10/14 UNLV* (HC)
11/2	CS Fullerton*	35	7	10/21 @San Diego State
11/16	Hawai'i	35	35	10/28 Pacific*
11/10 11/23	@Fresno State*	28	31	11/4 @Arkansas State*
11/23	Wriesho State	372	<b>298</b>	11/4 @Arkansas State 11/11 @New Mexico State
		372	290	11/18 @Nevada*
	1002 (7.4)			11/16 @Nevada
	1992 (7-4) COACH: Ron Tu			
	COACH: Non Tu CAPTAINS: Nick Tr			100( (2.0)
C			<b>r</b> ,	1996 (3-9)
9/5	Anthony Washin	0	16	COACH: John Ral
, -	@#19-California	16	46	CAPTAINS: Carl I
9/12	@Minnesota	39	30	Eric Quarles, Joe Fr
9/19	Louisiana Lafayet		13	8/31 @Air Force*
9/26	@#19-Stanford	13	37	9/7 California
10/3	@Wyoming	26	24	9/14 @Stanford
10/10	CS Fullerton* (HC		3	9/21 UTEP*
10/24	@Utah State*	27	25	9/28 @Washington State
10/31	@UNLV*	31	35	10/5 #25-Wyoming*
11/7	Nevada*	39	35	10/12 @Fresno State*
11/14	<pre>@Pacific*</pre>	28	27	10/19 @Colorado State*
11/21	New Mexico State		34	11/2 San Diego State* (I
		330	309	(ABC-TV)
				11/9 @Hawai'i*
	1993 (2-9)			11/16 @#15-Washington
	COACH: John Ra			11/23 UNLV*
	AINS: Jeff Garcia, J		•	1
9/4	@Louisville	24	31	
9/11	@#23-Stanford	28	31	1997 (4-7)
9/18	Wyoming	25	36	COACH: Dave Bal
9/25	@#20-California	13	46	CAPTAINS: Dan O'Dell, E
10/2	@#15-Washington		52	9/6 @#17-Stanford
10/16	@New Mexico Sta		13	9/13 Wisconsin
10/23	Louisiana Tech* (H	HC)		9/20 @Wyoming*
		31	6	10/4 @Oregon State
10/30	@Louisiana Lafay	ette*		10/11 Colorado State*
		13	24	10/18 @UTEP*
11/6	@Nevada*	45	46	10/25 NR/#24-Air Force
11/13	UNLV*	14	28	(ESPN2)
11/20	Pacific*	20	24	11/1 Fresno State* (HC)
		282	337	
				11/8 @San Diego State*
	1994 (3-8)			11/15 Hawai'i*
	COACH: John Ra			11/22 @UNLV* (OT)
CAI	PTAINS: Dan Godfi	ey, Pa	rick	
	Walsh			
9/3	@Fresno State	13	45	
9/10	Baylor	20	54	
9/17	@Stanford	20	51	
9/24	Louisiana Lafayet	te* 31	28	
10/1	@California	0	55	
10/8	@#12-Washington	20	34	
10/22	Nevada* (HC)	10	42	
10/29	@UNLV*	10	23	
11/5	New Mexico State	* 21	24	
				1

1995 (3-8)						
	COACH: John Rals	ston				
САРТА	INS: Howard Butle		ris Hil	1		
9/2	Stanford	33	47			
9/9	@#7-USC	7	45			
9/16	Northern Illinois*	17	18			
9/23	@California	7	40			
9/30	Utah State	32	30			
10/14	UNLV* (HC)	52	14			
10/21	@San Diego State	20	49			
10/28	Pacific*	30	32			
11/4	@Arkansas State*	7	21			
11/11	@New Mexico State*	38	37			
11/18	@Nevada*	28	45			
		271	378			
	1996 (3-9)					
	COACH: John Rals	ston				
	CAPTAINS: Carl D					
	Eric Quarles, Joe Fu					
3/31	@Air Force*	0	45			
9/7	California	25	45			
9/14	@Stanford	2	25			
9/21	UTEP*	26	25			
9/28	@Washington State	16	52			
10/5	#25-Wyoming*	22	45			
10/12	@Fresno State*	18	28			
10/19	@Colorado State*	13	36			
11/2	San Diego State* (H	IC)				
	(ABC-TV)	20	49			
11/9	@Hawai'i*	38	17			
11/16	@#15-Washington	10	53			
11/23	UNLV*	31	28			
		221	448			
	1997 (4-7)					
COACH: Dave Baldwin						
САРТА	INS: Dan O'Dell, Er	ic Co	ughrar	1		
9/6	@#17-Stanford	12	28			
9/13	Wisconsin	10	56			
9/20	@Wyoming*	10	30			
10/4	@Oregon State	12	26			
10/11	Colorado State*	20	55			
10/18	@UTEP*	10	7			


	,		0	
/6	@#17-Stanford	12	28	
/13	Wisconsin	10	56	
/20	@Wyoming*	10	30	
0/4	@Oregon State	12	26	
0/11	Colorado State*	20	55	
0/18	@UTEP*	10	7	
0/25	NR/#24-Air Force*	25	22	
	(ESPN2)			
1/1	Fresno State* (HC)			
		12	53	
1/8	@San Diego State*	21	48	
1/15	Hawai'i*	38	14	
1/22	@UNLV* (OT)	55	48	
		225	387	



## Year-by-Year Scores (1998-2007)

	1000 (1.0)		
	1998 (4-8)	منديده	
0	COACH: Dave Bal		_
	APTAINS: James H	0	
9/5	David Loverne, Lyl @Stanford	35	23
9/12	Idaho	12	23 17
9/12	@#22-Oregon	3	58
9/19 9/26	New Mexico*	37	20
10/3	@#10-Virginia	14	20 52
10/3 10/10	Rice* (HC)	20	17
10/10 10/17	@UTEP*	20	28
10/17 10/24	@BYU*	43	46
10/24 10/31	Utah*	17	49
$\frac{10}{51}$ 11/7	@Hawai'i*	45	17
,	San Diego State*	-15	34
	@Fresno State*	21	24
11/21	er resito state	274	385
		-/ 1	000
	1999 (3-7)		
	COACH: Dave Bal	dwin	
C	CAPTAINS: Chris K		r.
	on-Jon Acuna, Jeff V		
9/4	@Louisiana State	21	29
9/11	@Colorado	35	63
9/18	Saint Mary's (Cali		3
9/25	Tulsa*	34	10
10/2	@Stanford	44	39
10/2 10/9	@TCU*	0	42
10/16	@Rice*	7	49
	SMU* (HC)	cance	
10/20 10/30	@UTEP*	26	42
11/6	Hawai'i*	41	62
	@Fresno State*	12	63
11, 20	offering state	258	402
		-00	10-
	2000 (7-5)		
	2000 (7-5) COACH: Dave Bal	dwin	
CA			isey
	COACH: Dave Bal	ver, Ca	
	COACH: Dave Bal PTAINS: Sean Brew	ver, Ca	
Le	COACH: Dave Bal PTAINS: Sean Brew Blanc, Josh Parry, N	ver, Ca eil Pa	rry
Le 9/2	COACH: Dave Bal PTAINS: Sean Brew Blanc, Josh Parry, N @#1-Nebraska	ver, Ca eil Pa 13	rry 49
Le 9/2 9/9	COACH: Dave Bal PTAINS: Sean Brew Blanc, Josh Parry, N @#1-Nebraska @Stanford	ver, Ca eil Pa 13 40	rry 49 27
Le ³ 9/2 9/9 9/16	COACH: Dave Bal PTAINS: Sean Brew Blanc, Josh Parry, N @#1-Nebraska @Stanford Southern Utah	ver, Ca eil Pa 13 40 47	49 27 7
Le ² 9/2 9/9 9/16 9/23	COACH: Dave Bal PTAINS: Sean Brew Blanc, Josh Parry, N @#1-Nebraska @Stanford Southern Utah @#9-USC	ver, Ca eil Pa 13 40 47 24	49 27 7 34
Lei 9/2 9/9 9/16 9/23 9/30	COACH: Dave Bal PTAINS: Sean Brew Blanc, Josh Parry, N @#1-Nebraska @Stanford Southern Utah @#9-USC Rice*	ver, Ca eil Pa 13 40 47 24 29	49 27 7 34 16
Lei 9/2 9/9 9/16 9/23 9/30 10/7	COACH: Dave Bal PTAINS: Sean Brew Blanc, Josh Parry, N @#1-Nebraska @Stanford Southern Utah @#9-USC Rice* @SMU*	<b>rer, Ca</b> 13 40 47 24 29 35	49 27 7 34 16 10
Let 9/2 9/9 9/16 9/23 9/30 10/7 10/14	COACH: Dave Bal PTAINS: Sean Brew Blanc, Josh Parry, N @#1-Nebraska @Stanford Southern Utah @#9-USC Rice* @SMU* UTEP* (HC)	<b>rer, Ca</b> <b>eil Pa</b> 13 40 47 24 29 35 30	49 27 7 34 16 10 47
Let 9/2 9/9 9/16 9/23 9/30 10/7 10/14 10/21	COACH: Dave Bal PTAINS: Sean Brew Blanc, Josh Parry, N @#1-Nebraska @Stanford Southern Utah @#9-USC Rice* @SMU* UTEP* (HC) @Nevada*	rer, Ca eil Pa: 13 40 47 24 29 35 30 49 57	rry 49 27 7 34 16 10 47 30
Let 9/2 9/9 9/16 9/23 9/30 10/7 10/14 10/21 10/28	COACH: Dave Bal PTAINS: Sean Brew Blanc, Josh Parry, N @#1-Nebraska @Stanford Southern Utah @#9-USC Rice* @SMU* UTEP* (HC) @Nevada* @Hawai'i*	rer, Ca eil Pa: 13 40 47 24 29 35 30 49 57	49 27 7 34 16 10 47 30 48
Let 9/2 9/9 9/16 9/23 9/30 10/7 10/14 10/21 10/28 11/4	COACH: Dave Bal PTAINS: Sean Brew Blanc, Josh Parry, N @#1-Nebraska @Stanford Southern Utah @#9-USC Rice* @SMU* UTEP* (HC) @Nevada* @Hawai'i* #9/9-TCU* (ESPN	rer, Ca eil Pa 13 40 47 24 29 35 30 49 57 2) 27	49 27 7 34 16 10 47 30 48 24
Let 9/2 9/9 9/16 9/23 9/30 10/7 10/14 10/21 10/28 11/4 11/18	COACH: Dave Bal PTAINS: Sean Brew Blanc, Josh Parry, N @#1-Nebraska @Stanford Southern Utah @#9-USC Rice* @SMU* UTEP* (HC) @Nevada* @Hawai'i* #9/9-TCU* (ESPN @Tulsa*	ver, Ca eil Pa 13 40 47 24 29 35 30 49 57 2) 27 17	<pre>49 49 27 7 34 16 10 47 30 48 24 28</pre>
Let 9/2 9/9 9/16 9/23 9/30 10/7 10/14 10/21 10/28 11/4 11/18	COACH: Dave Bal PTAINS: Sean Brew Blanc, Josh Parry, N @#1-Nebraska @Stanford Southern Utah @#9-USC Rice* @SMU* UTEP* (HC) @Nevada* @Hawai'i* #9/9-TCU* (ESPN @Tulsa*	ver, Ca eil Pa 13 40 47 24 29 35 30 49 57 2) 27 17 6	rry 49 27 7 34 16 10 47 30 48 24 28 37
Let 9/2 9/9 9/16 9/23 9/30 10/7 10/14 10/21 10/28 11/4 11/18	COACH: Dave Bal PTAINS: Sean Brew Blanc, Josh Parry, N @#1-Nebraska @Stanford Southern Utah @#9-USC Rice* @SMU* UTEP* (HC) @Nevada* @Hawai'i* #9/9-TCU* (ESPN @Tulsa*	ver, Ca eil Pa 13 40 47 24 29 35 30 49 57 2) 27 17 6	rry 49 27 7 34 16 10 47 30 48 24 28 37
Lei 9/2 9/9 9/16 9/23 9/30 10/7 10/14 10/21 10/28 11/4 11/18 11/25	COACH: Dave Bal PTAINS: Sean Brew Blanc, Josh Parry, N @#1-Nebraska @Stanford Southern Utah @#9-USC Rice* @SMU* UTEP* (HC) @Nevada* @Hawai'i* #9/9-TCU* (ESPN @Tulsa* Fresno State* 2001 (3-9) COACH: Dr. Fitz	ver, Ca eil Pa: 13 40 47 24 29 35 30 49 57 2) 27 17 6 374 Hill	rry 49 27 7 34 16 10 47 30 48 24 28 37 357
Lei 9/2 9/9 9/16 9/23 9/30 10/7 10/14 10/21 10/28 11/4 11/18 11/25	COACH: Dave Bal PTAINS: Sean Brew Blanc, Josh Parry, N @#1-Nebraska @Stanford Southern Utah @#9-USC Rice* @SMU* UTEP* (HC) @Nevada* @Hawai'i* #9/9-TCU* (ESPN @Tulsa* Fresno State* 2001 (3-9) COACH: Dr. Fitz PTAINS: Patrick Ba	rer, Ca eil Pa: 13 40 47 24 29 35 30 49 57 2) 27 17 6 374 Hill Hill ttle, C	rry 49 27 7 34 16 10 47 30 48 24 28 37 357 hris
Lei 9/2 9/9 9/16 9/23 9/30 10/7 10/14 10/21 10/28 11/4 11/18 11/25	COACH: Dave Bal PTAINS: Sean Brew Blanc, Josh Parry, N @#1-Nebraska @Stanford Southern Utah @#9-USC Rice* @SMU* UTEP* (HC) @Nevada* @Hawai'i* #9/9-TCU* (ESPN @Tulsa* Fresno State* 2001 (3-9) COACH: Dr. Fitz	rer, Ca eil Pa: 13 40 47 24 29 35 30 49 57 2) 27 17 6 374 Hill Hill ttle, C	rry 49 27 7 34 16 10 47 30 48 24 28 37 357 hris
Lei 9/2 9/9 9/16 9/23 9/30 10/7 10/14 10/21 10/28 11/4 11/18 11/25 CAI Fe'	COACH: Dave Bal PTAINS: Sean Brew Blanc, Josh Parry, N @#1-Nebraska @Stanford Southern Utah @#9-USC Rice* @SMU* UTEP* (HC) @Nevada* @Hawai'i* #9/9-TCU* (ESPN @Tulsa* Fresno State* 2001 (3-9) COACH: Dr. Fitz PTAINS: Patrick Ba esago, Casey Le Bla nompson, Deoncé V	ver, Ca eil Pa: 13 40 47 24 29 35 30 49 57 2) 27 17 6 374 Hill Hill ttle, C nc, La	rry 49 27 7 34 16 10 47 30 48 24 28 37 357 hris rry
Lei 9/2 9/9 9/16 9/23 9/30 10/7 10/14 10/21 10/28 11/4 11/18 11/25 CAI Fe'	COACH: Dave Bal PTAINS: Sean Brew Blanc, Josh Parry, N @#1-Nebraska @Stanford Southern Utah @#9-USC Rice* @SMU* UTEP* (HC) @Nevada* @Hawai'i* #9/9-TCU* (ESPN @Tulsa* Fresno State* 2001 (3-9) COACH: Dr. Fitz PTAINS: Patrick Ba esago, Casey Le Bla	ver, Ca eil Pa: 13 40 47 24 29 35 30 49 57 2) 27 17 6 374 Hill Hill ttle, C nc, La	rry 49 27 7 34 16 10 47 30 48 24 28 37 357 hris rry
Lei 9/2 9/9 9/16 9/23 9/30 10/7 10/14 10/21 10/28 11/4 11/18 11/25 CAI Fe' Th	COACH: Dave Bal PTAINS: Sean Brew Blanc, Josh Parry, N @#1-Nebraska @Stanford Southern Utah @#9-USC Rice* @SMU* UTEP* (HC) @Nevada* @Hawai'i* #9/9-TCU* (ESPN @Tulsa* Fresno State* 2001 (3-9) COACH: Dr. Fitz PTAINS: Patrick Ba esago, Casey Le Bla nompson, Deoncé V	ver, Ca eil Pa: 13 40 47 24 29 35 30 49 57 2) 27 17 6 374 Hill Hill ttle, C nc, La Vhitak	rry 49 27 7 34 16 10 47 30 48 24 28 37 357 hris rry er
Lei 9/2 9/9 9/16 9/23 9/30 10/7 10/14 10/21 10/28 11/4 11/18 11/25 CAI Fe' TH 9/1	COACH: Dave Bal PTAINS: Sean Brew Blanc, Josh Parry, N @#1-Nebraska @Stanford Southern Utah @#9-USC Rice* @SMU* UTEP* (HC) @Nevada* @Hawai'i* #9/9-TCU* (ESPN @Tulsa* Fresno State* 2001 (3-9) COACH: Dr. Fitz PTAINS: Patrick Ba esago, Casey Le Bla nompson, Deoncé V @USC	ver, Ca eil Pa: 13 40 47 24 29 35 30 49 57 2) 27 17 6 374 Hill Hill Httle, C nc, La Vhitak 10	rry 49 27 7 34 16 10 47 30 48 24 28 37 357 hris rry er 21
Lei 9/2 9/9 9/16 9/23 9/30 10/7 10/14 10/21 10/28 11/4 11/18 11/25 CAI Fe' TH 9/1 9/8	COACH: Dave Bal PTAINS: Sean Brew Blanc, Josh Parry, N @#1-Nebraska @Stanford Southern Utah @#9-USC Rice* @SMU* UTEP* (HC) @Nevada* @Hawai'i* #9/9-TCU* (ESPN @Tulsa* Fresno State* 2001 (3-9) COACH: Dr. Fitz PTAINS: Patrick Ba esago, Casey Le Bla nompson, Deoncé V @USC @Colorado	ver, Ca eil Pa: 13 40 47 24 29 35 30 49 57 2) 27 17 6 374 Hill Hill Httle, C nc, La Vhitak 10 15	49       47       7       34       16       10       47       30       48       24       28       37       357       hris       rry       eer       21       51
Lei 9/2 9/9 9/16 9/23 9/30 10/7 10/14 10/21 10/28 11/4 11/18 11/25 CAI Fe' TH 9/1 9/8 9/29	COACH: Dave Bal PTAINS: Sean Brew Blanc, Josh Parry, N @#1-Nebraska @Stanford Southern Utah @#9-USC Rice* @SMU* UTEP* (HC) @Nevada* @Hawai'i* #9/9-TCU* (ESPN @Tulsa* Fresno State* 2001 (3-9) COACH: Dr. Fitz PTAINS: Patrick Ba esago, Casey Le Bla nompson, Deoncé V @USC @Colorado @Arizona State	ver, Ca eil Pa: 13 40 47 24 29 35 30 49 57 2) 27 17 6 374 Hill Hill Httle, C nc, La Vhitak 10 15 15	49 27 7 34 16 10 47 30 48 24 28 37 357 hris rry er 21 51 53
Lei 9/2 9/9 9/16 9/23 9/30 10/7 10/14 10/21 10/28 11/4 11/18 11/25 CAI Fe' TH 9/1 9/8 9/29 10/6	COACH: Dave Bal PTAINS: Sean Brew Blanc, Josh Parry, N @#1-Nebraska @Stanford Southern Utah @#9-USC Rice* @SMU* UTEP* (HC) @Nevada* @Hawai'i* #9/9-TCU* (ESPN @Tulsa* Fresno State* 2001 (3-9) COACH: Dr. Fitz PTAINS: Patrick Ba esago, Casey Le Bla nompson, Deoncé V @USC @Colorado @Arizona State @Louisiana Tech*	ver, Ca eil Pa: 13 40 47 24 29 35 30 49 57 2) 27 17 6 374 49 57 2) 27 17 6 374 Hill tttle, CC nc, La Vhitak 10 15 15 20	49         47         7         34         16         10         47         30         48         24         28         37         357
Lei 9/2 9/9 9/16 9/23 9/30 10/7 10/14 10/21 10/28 11/4 11/18 11/25 CAI Fe' TH 9/1 9/8 9/29 10/6 10/13	COACH: Dave Bal PTAINS: Sean Brew Blanc, Josh Parry, N @#1-Nebraska @Stanford Southern Utah @#9-USC Rice* @SMU* UTEP* (HC) @Nevada* @Hawai'i* #9/9-TCU* (ESPN @Tulsa* Fresno State* 2001 (3-9) COACH: Dr. Fitz PTAINS: Patrick Ba esago, Casey Le Bla nompson, Deoncé V @USC @Colorado @Arizona State @Louisiana Tech* SMU* (HC)	rer, Ca eil Pa: 13 40 47 24 29 35 30 49 57 2) 27 17 6 374 Hill ttle, C nc, La Vhitak 10 15 15 20 17	49         47         7         34         16         10         47         30         48         24         28         377         357         hris         rry         er         21         51         53         41         24
Lei 9/2 9/9 9/16 9/23 9/30 10/7 10/14 10/21 10/28 11/4 11/18 11/25 CAI Fe' TH 9/1 9/8 9/29 10/6 10/13 10/20	COACH: Dave Bal PTAINS: Sean Brew Blanc, Josh Parry, N @#1-Nebraska @Stanford Southern Utah @#9-USC Rice* @SMU* UTEP* (HC) @Nevada* @Hawai'i* #9/9-TCU* (ESPN @Tulsa* Fresno State* 2001 (3-9) COACH: Dr. Fitz PTAINS: Patrick Ba esago, Casey Le Bla nompson, Deoncé V @USC @Colorado @Arizona State @Louisiana Tech* SMU* (HC) @UTEP*	ver, Ca eil Pa: 13 40 47 24 29 35 30 49 57 2) 27 17 6 374 40 40 40 40	49 27 7 34 16 10 47 30 48 24 28 37 <b>357</b> hris rry er 21 51 53 41 24 28
Lei 9/2 9/9 9/16 9/23 9/30 10/7 10/14 10/21 10/28 11/4 11/18 11/25 CAI Fe' TF 9/1 9/8 9/29 10/6 10/13 10/20 10/27 11/3	COACH: Dave Bal PTAINS: Sean Brew Blanc, Josh Parry, N @#1-Nebraska @Stanford Southern Utah @#9-USC Rice* @SMU* UTEP* (HC) @Nevada* @Hawai'i* #9/9-TCU* (ESPN @Tulsa* Fresno State* 2001 (3-9) COACH: Dr. Fitz PTAINS: Patrick Ba esago, Casey Le Bla tompson, Deoncé V @USC @Colorado @Arizona State @Louisiana Tech* SMU* (HC) @UTEP* Tulsa	rer, Ca eil Pa: 13 40 47 24 29 35 30 49 57 2) 27 17 6 374 7 8 74 Hill ttle, C nc, La Vhitak 10 15 15 20 17 40 63	49 27 7 34 16 10 47 30 48 24 28 37 <b>357</b> hris rry er 21 51 53 41 24 28 27

11/23 @#23-Fresno State* 21 4	
	56
12/1 #12-Stanford 14 4	10
	11
295 46	51
2002 (6-7)	
COACH: Dr. Fitz Hill	
CAPTAINS: Chip Kimmich,	
Luke LaHerran, Charles Pauley	
Tim Provost	
8/31 @Arkansas State 33 1	8
(Little Rock, Ark.)	
	34
8	53
	35
	24
	24 23
	50
	52
	45
1	10
	30
	38
11/23 Fresno State* 16 1	9
376 46	57
2003 (3-8)	
COACH: Dr. Fitz Hill	
CAPTAINS: Joseph Hayes, Geral	
Jones, Paul Okumu, Neil Parry, Ph	ilip
Perry, Scott Rislov, LaMons Walk	er,
Tuati Wooden	
8/22 Crampling State 20	-
8/23 Grambling State 29	0
(ESPN2)	0
(ESPN2)	0 55
(ESPN2) 8/30 @Florida 3 6	
(ESPN2) 8/30 @Florida 3 6 9/6 @Stanford 10 3	65
(ESPN2)           8/30         @Florida         3         6           9/6         @Stanford         10         3           9/18         Nevada*         30         4	55 31
(ESPN2)           8/30         @Florida         3         6           9/6         @Stanford         10         3           9/18         Nevada*         30         4           10/4         @Rice*         24         24	65 31 42 28
(ESPN2)           8/30         @Florida         3         6           9/6         @Stanford         10         3           9/18         Nevada*         30         4           10/4         @Rice*         24         2           10/11         SMU* (HC)         31         10	55 31 42 28
(ESPN2)           8/30         @Florida         3         6           9/6         @Stanford         10         3           9/18         Nevada*         30         4           10/4         @Rice*         24         2           10/11         SMU* (HC)         31         1           10/25         @Boise State*         14         7	55 31 42 28 14 77
(ESPN2)           8/30         @Florida         3         6           9/6         @Stanford         10         3           9/18         Nevada*         30         4           10/4         @Rice*         24         2           10/11         SMU* (HC)         31         1           10/25         @Boise State*         14         7           11/1         Hawai'i*         10         1	55 31 42 28 44 77 13
(ESPN2)           8/30         @Florida         3         6           9/6         @Stanford         10         2           9/18         Nevada*         30         4           10/4         @Rice*         24         2           10/11         SMU* (HC)         31         1           10/25         @Boise State*         14         7           11/1         Hawai'i*         10         1           11/8         @UTEP*         69         4	55 31 42 28 44 77 13
(ESPN2)           8/30         @Florida         3         6           9/6         @Stanford         10         3           9/18         Nevada*         30         4           10/4         @Rice*         24         2           10/11         SMU* (HC)         31         1           10/25         @Boise State*         14         7           11/1         Hawai'i*         10         1           11/8         @UTEP*         69         4           11/15         @Fresno State*         7         4	55 31 42 28 44 77 13 41
(ESPN2)           8/30         @Florida         3         6           9/6         @Stanford         10         3           9/18         Nevada*         30         4           10/4         @Rice*         24         2           10/11         SMU* (HC)         31         1           10/25         @Boise State*         14         7           11/1         Hawai'i*         10         1           11/8         @UTEP*         69         4           11/15         @Fresno State*         7         4           11/22         Tulsa*         32         32	555 31 42 28 44 77 13 41 41 41 34
(ESPN2)           8/30         @Florida         3         6           9/6         @Stanford         10         3           9/18         Nevada*         30         4           10/4         @Rice*         24         2           10/11         SMU* (HC)         31         1           10/25         @Boise State*         14         7           11/1         Hawai'i*         10         1           11/8         @UTEP*         69         4           11/15         @Fresno State*         7         4	555 31 42 28 44 77 13 41 41 41 34
(ESPN2)         8/30       @Florida       3       6         9/6       @Stanford       10       3         9/18       Nevada*       30       4         10/4       @Rice*       24       2         10/11       SMU* (HC)       31       11         10/25       @Boise State*       14       7         11/1       Hawai'i*       10       11         11/8       @UTEP*       69       4         11/15       @Fresno State*       7       4         11/22       Tulsa*       32       32	555 31 42 28 44 77 13 41 41 41 34
(ESPN2)         8/30       @Florida       3       6         9/6       @Stanford       10       3         9/18       Nevada*       30       4         10/4       @Rice*       24       2         10/11       SMU* (HC)       31       11         10/25       @Boise State*       14       7         11/1       Hawai'i*       10       11         11/8       @UTEP*       69       4         11/15       @Fresno State*       7       4         11/22       Tulsa*       32       32         2004 (2-9)       2004 (2-9)       34	555 31 42 28 44 77 13 41 41 41 34
(ESPN2)         8/30       @Florida       3       6         9/6       @Stanford       10       3         9/18       Nevada*       30       4         10/4       @Rice*       24       2         10/11       SMU* (HC)       31       1         10/25       @Boise State*       14       7         11/1       Hawai'i*       10       1         11/8       @UTEP*       69       4         11/15       @Fresno State*       7       4         11/22       Tulsa*       32       32         2004 (2-9)       2004 (2-9)       2004 (2-9)       34	55 31 42 28 44 77 13 41 41 84 86
(ESPN2)         8/30       @Florida       3       6         9/6       @Stanford       10       3         9/18       Nevada*       30       4         10/4       @Rice*       24       2         10/11       SMU* (HC)       31       1         10/25       @Boise State*       14       7         11/1       Hawai'i*       10       1         11/8       @UTEP*       69       4         11/15       @Fresno State*       7       4         11/22       Tulsa*       32       32         2004 (2-9)       2004 (2-9)       2004 (2-9)       2004 (2-9)         COACH: Dr. Fitz Hill       COACH: Sterrell Hardy, Landow       34	55 31 42 28 44 77 13 41 41 34 36
(ESPN2)         8/30       @Florida       3       6         9/6       @Stanford       10       3         9/18       Nevada*       30       4         10/4       @Rice*       24       2         10/11       SMU* (HC)       31       1         10/25       @Boise State*       14       7         11/1       Hawai'i*       10       1         11/8       @UTEP*       69       4         11/15       @Fresno State*       7       4         11/22       Tulsa*       32       32         2004 (2-9)       COACH: Dr. Fitz Hill       COACH: Dr. Fitz Hill       CAPTAINS: Jerrell Hardy, Land         Martin, Sean McNamara, Dale Kog       Kartin       Kartin       Kartin	555 31 42 28 44 77 13 41 41 84 86 e e gers
(ESPN2)         8/30       @Florida       3       6         9/6       @Stanford       10       3         9/18       Nevada*       30       4         10/4       @Rice*       24       2         10/11       SMU* (HC)       31       1         10/25       @Boise State*       14       7         11/1       Hawai'i*       10       1         11/2       @UTEP*       69       4         11/15       @Fresno State*       7       4         11/22       Tulsa*       32       32         2004 (2-9)       Z50       38         COACH: Dr. Fitz Hill         COACH: Dr. Fitz Hill         COACH: Dr. Fitz Hill         CAACH: Sear McNamara, Dale Korg         9/4       @Stanford       3       4	555 31 42 28 44 77 13 41 41 41 43 4 6 6 6 9 6 9 6 8 6 8 6 8 8 6 8 8 8 8 8 8
(ESPN2)         8/30       @Florida       3       6         9/6       @Stanford       10       3         9/18       Nevada*       30       4         10/4       @Rice*       24       2         10/11       SMU* (HC)       31       1         10/25       @Boise State*       14       7         11/1       Hawai'i*       10       1         11/2       @UTEP*       69       4         11/15       @Fresno State*       7       4         11/22       Tulsa*       32       32         2004 (2-9)       2004 (2-9)       2004 (2-9)       2004 (2-9)         COACH: Dr. Fitz Hill       COACH: Dr. Fitz Hill       5         COACH: Dr. Fitz Hill       5       6         Q/4       @Stanford       3       4         9/4       @Stanford       3       4         9/18       Morgan State       47       2	55 31 42 28 44 77 13 41 41 34 36 <b>e</b> <b>gers</b> 43 28
(ESPN2)         8/30       @Florida       3       6         9/6       @Stanford       10       3         9/18       Nevada*       30       4         10/4       @Rice*       24       2         10/11       SMU* (HC)       31       1         10/25       @Boise State*       14       7         11/1       Hawai'i*       10       1         11/2       @UTEP*       69       4         11/15       @Fresno State*       7       4         11/22       Tulsa*       32       32         2004 (2-9)       COACH: Dr. Fitz Hill       5         COACH: Dr. Fitz Hill         COACH: Dr. Fitz Hill         COACH: Dr. Fitz Hill         GAStanford       3         9/4       @Stanford       3       4         9/18<	55 31 42 28 44 77 13 41 13 41 13 34 <b>86</b> <b>9</b> <b>9</b> <b>9</b> <b>9</b> <b>9</b> <b>1</b> <b>1</b> <b>1</b> <b>1</b> <b>1</b> <b>1</b> <b>1</b> <b>1</b>
(ESPN2)         8/30       @Florida       3       6         9/6       @Stanford       10       3         9/18       Nevada*       30       4         10/4       @Rice*       24       2         10/11       SMU* (HC)       31       1         10/25       @Boise State*       14       7         11/1       Hawai'i*       10       1         11/2       @UTEP*       69       4         11/15       @Fresno State*       7       4         11/22       Tulsa*       32       32         2004 (2-9)       COACH: Dr. Fitz Hill       5         COACH: Dr. Fitz Hill         COACH: Dr. Fitz Hill         COACH: Dr. Fitz Hill         GAStanford       3         9/4       @Stanford       3       4         9/18<	55 31 42 28 44 77 13 41 41 34 36 6 36 36 36 36 36 36 36 36
(ESPN2)         8/30       @Florida       3       6         9/6       @Stanford       10       3         9/18       Nevada*       30       4         10/4       @Rice*       24       2         10/11       SMU* (HC)       31       1         10/25       @Boise State*       14       7         11/1       Hawai'i*       10       1         11/2       @UTEP*       69       4         11/15       @Fresno State*       7       4         11/22       Tulsa*       32       32         2004 (2-9)       COACH: Dr. Fitz Hill       5         COACH: Dr. Fitz Hill       COACH: Dr. Fitz Hill       5         COACH: Dr. Fitz Hill       6       4         9/4       @Stanford       3       4         9/18<	55 31 42 28 44 77 13 41 41 34 36 6 36 6 33 28 36 53 21
(ESPN2)         8/30       @Florida       3       6         9/6       @Stanford       10       3         9/18       Nevada*       30       4         10/4       @Rice*       24       2         10/11       SMU* (HC)       31       1         10/25       @Boise State*       14       7         11/1       Hawai'i*       10       1         11/2       @UTEP*       69       4         11/15       @Fresno State*       7       4         11/22       Tulsa*       32       32         2004 (2-9)       COACH: Dr. Fitz Hill       5         COACH: Dr. Fitz Hill       COACH: Dr. Fitz Hill       5         GY14       @Stanford       3       4         9/18       Morgan State       47       2         9/18       Morgan State       47       2         9/25       @SMU*       13       3         10/2       Rice*       70       6         10/9       @Washington       6       2         10/23       @Hawai'i*       28       4	55 31 42 28 44 77 13 41 41 34 36 6 36 36 36 36 36 36 36 36
(ESPN2)         8/30       @Florida       3       6         9/6       @Stanford       10       3         9/18       Nevada*       30       4         10/4       @Rice*       24       2         10/11       SMU* (HC)       31       1         10/25       @Boise State*       14       7         11/1       Hawai'i*       10       1         11/2       @UTEP*       69       4         11/15       @Fresno State*       7       4         11/22       Tulsa*       32       3         2004 (2-9)       COACH: Dr. Fitz HIII       5         COACH: Dr. Fitz HIII       COACH: Dr. Fitz HIII       5         Q/4       @Stanford       3       4         9/18       Morgan State       47       2         9/18       Morgan State       47       2         9/25       @SMU*       13       3         10/2       Rice*       70       6         10/2       Rice*       70       6         10/2       @Washington       6       2         10/23       @Hawai'i*       28       4	55 31 42 28 44 77 13 41 41 34 36 6 38 36 38 36 38 36 38 36 38 38 38 38 38 38 38 38 38 38
(ESPN2)         8/30       @Florida       3       6         9/6       @Stanford       10       3         9/18       Nevada*       30       4         10/4       @Rice*       24       2         10/1       SMU* (HC)       31       1         10/25       @Boise State*       14       7         11/1       Hawai'i*       10       1         11/2       @UTEP*       69       4         11/15       @Fresno State*       7       4         11/20       Tulsa*       32       3         2004 (2-9)       20       3       4         2004 (2-9)       COACH: Dr. Fitz Hill       5         2004 (2-9)       COACH: Dr. Fitz Hill       5         2004 (2-9)       COACH: Dr. Fitz Hill       5         9/4       @Stanford       3       4         9/18       Morgan State       47       2         9/18       Morgan State       47       2         9/25       @SMU*       13       3         10/2       Rice*       70       6         10/9       @Washington       6       2         10/30	55 31 42 28 44 77 13 41 41 34 36 6 36 36 36 36 36 36 36 36
(ESPN2)         8/30       @Florida       3       6         9/6       @Stanford       10       3         9/18       Nevada*       30       4         10/4       @Rice*       24       2         10/11       SMU* (HC)       31       1         10/25       @Boise State*       14       7         11/1       Hawai'i*       10       1         11/2       @UTEP*       69       4         11/15       @Fresno State*       7       4         11/22       Tulsa*       32       3         2004 (2-9)       COACH: Dr. Fitz HIII       5         COACH: Dr. Fitz HIII       COACH: Dr. Fitz HIII       5         Q/4       @Stanford       3       4         9/18       Morgan State       47       2         9/18       Morgan State       47       2         9/25       @SMU*       13       3         10/2       Rice*       70       6         10/2       Rice*       70       6         10/2       @Washington       6       2         10/23       @Hawai'i*       28       4	55 31 42 28 44 77 13 41 41 34 36 6 38 36 38 36 38 36 38 36 38 38 38 38 38 38 38 38 38 38
(ESPN2)         8/30       @Florida       3       6         9/6       @Stanford       10       3         9/18       Nevada*       30       4         10/4       @Rice*       24       2         10/1       SMU* (HC)       31       1         10/25       @Boise State*       14       7         11/1       Hawai'i*       10       1         11/2       @UTEP*       69       4         11/15       @Fresno State*       7       4         11/20       Tulsa*       32       3         2004 (2-9)       2       3       3         2004 (2-9)       COACH: Dr. Fitz Hill       5         2004 (2-9)       COACH: Dr. Fitz Hill       5         9/4       @Stanford       3       4         9/18       Morgan State       47       2         9/18       Morgan State       47       2         9/19       @Washington       6       2         10/2       Rice*       70       6         10/3       @Hawai'i*       28       4         10/30       UTEP* (HC)       20       3 <td< td=""><td>55 31 42 28 44 77 13 41 41 34 36 6 38 36 38 36 38 36 38 36 38 38 38 38 38 38 38 38 38 38</td></td<>	55 31 42 28 44 77 13 41 41 34 36 6 38 36 38 36 38 36 38 36 38 38 38 38 38 38 38 38 38 38
(ESPN2)         8/30       @Florida       3       6         9/6       @Stanford       10       3         9/18       Nevada*       30       4         10/4       @Rice*       24       2         10/1       SMU* (HC)       31       1         10/25       @Boise State*       14       7         11/1       Hawai'i*       10       1         11/2       @UTEP*       69       4         11/15       @Fresno State*       7       4         11/20       Tulsa*       32       3         11/20       Tulsa*       32       3         2004 (2-9)       COACH: Dr. Fitz HIIT       3       3         2004 (2-9)       COACH: Dr. Fitz HIIT       4         9/4       @Stanford       3       3         9/4       @Stanford       3       3         9/18       Morgan State       47       2         9/25       @SMU*       13       3         10/2       Rice*       70       6         10/3       @Hawaii*       28       4         10/3       @Hawaii*       28       4	55 31 42 28 44 77 13 41 41 34 56 6 53 28 53 28 53 28 53 28 53 28 53 28 53 53 19 29 20 20 20 20 20 20 20 20 20 20
(ESPN2)         8/30       @Florida       3       6         9/6       @Stanford       10       3         9/18       Nevada*       30       4         10/4       @Rice*       24       2         10/1       SMU* (HC)       31       4         10/25       @Boise State*       14       7         11/1       Hawai'i*       10       1         11/2       @UTEP*       69       4         11/15       @Fresno State*       7       4         11/20       Tulsa*       32       3         11/22       Tulsa*       32       3         11/20       Tulsa*       32       3         2004 (2-9)       COACH: Dr. Fitz HIIT       4         2004 (2-9)       COACH: Dr. Fitz HIIT       4         9/4       @Stanford       3       3         9/18       Morgan State       47       2         9/18       Morgan State       47       2         9/19       @Washington       6       2         10/2       Rice*       70       6         10/30       UTEP* (HC)       20       3	55 31 42 28 44 77 13 41 41 34 36 6 38 43 43 45 36 37 45 36 37 45 36 37 45 36 37 45 36 36 37 45 36 36 36 36 37 36 36 36 36 36 36 36 36 36 36
(ESPN2)         8/30       @Florida       3       6         9/6       @Stanford       10       3         9/18       Nevada*       30       4         10/4       @Rice*       24       2         10/1       SMU* (HC)       31       4         10/25       @Boise State*       14       7         11/1       Hawai'i*       10       1         11/2       @UTEP*       69       4         11/15       @Fresno State*       7       4         11/20       Tulsa*       32       3         11/22       Tulsa*       32       3         11/20       Tulsa*       32       3         2004 (2-9)       COACH: Dr. Fitz HIIT       4         2004 (2-9)       COACH: Dr. Fitz HIIT       4         9/4       @Stanford       3       3         9/18       Morgan State       47       2         9/18       Morgan State       47       2         9/19       @Washington       6       2         10/2       Rice*       70       6         10/30       UTEP* (HC)       20       3	55 51 12 12 12 12 12 12 12 12 12 1



San Jose State defeated then-unbeaten and #9-ranked TCU in Spartan Stadium November 4, 2000.

2005 (3-8) COACH: Dick Tomey					
CAPTAINS: Clarence Cunningham,					
Kinji Green, Brian Nunez, Rufus					
1	Skillern, Ezekiel Sta	ples			
/3	Eastern Washington	ı 35	24		
/10	@Illinois	19	40		
/24	@San Diego State	21	52		
0/1	Nevada* (ABC-TV)	23	30		
0/8	@Utah State*	17	24		
0/15	@Boise State*	21	38		
0/22	Hawai'i* (HC)	38	45		
0/29	@Louisiana Tech*	14	31		
1/5	@#21-Fresno State*	7	45		
1/19	New Mexico State*	27	10		
1/26	Idaho*	26	18		
		248	357		
	2006 (9-4)				

COACH: Dick Tomey				
CAPTA	INS: Matt Cantu, Tra	ae Ja	ckson,	
Ľ	amaja Jones, James J	one	s	
Tied f	for 32nd-ranked by A	ssoc	ciated	
	Press			
9/2	@Washington	29	35	
9/9	Stanford	35	34	
9/23	Cal Poly	17	7	
9/30	San Diego State	31	10	
10/14	Utah State* (HC)	21	14	
10/21	@Nevada* (ABC-TV	)7	23	
10/28	Louisiana Tech*	44	10	
11/4	@New Mexico State	*31	21	
11/11	#14/13-Boise State*	20	23	
11/18	@Hawai'i*	17	54	
11/25	@Idaho*	28	13	
12/2	Fresno State*	24	14	
NEW MEXICO BOWL				
(Albuquerque, N.M.)				
12/23	New Mexico (ESPN)	20	12	
	:	324	270	

2007 (5-7)					
	COACH: Dick Tom	ey			
CA	PTAINS: John Booke	er, N	latt		
Cas	telo, Waylon Prather	, Ad	am		
	Tafralis				
9/1	@Arizona State	3	45		
9/8	@Kansas State	14	34		
9/15	@Stanford	0	37		
9/22	@Utah State*	23	20		
9/29	UC Davis	34	14		
10/6	Idaho (HC)*	28	20		
10/12	#16/16-Hawai'i* (O	T)			
	(ESPN2)	35	42		
10/20	<pre>@Fresno State*</pre>	0	30		
11/3	@#21/22-Boise State	* 7	42		
11/10	New Mexico State*	51	17		
11/17	@Louisiana Tech*	23	27		
11/24	Nevada*	27	24		

(HC) - Homecoming * - conference game Associated Press national ranking listed when applicable Coaches' poll national ranking listed second when applicable

## **Bowl Games History**





2006 New Mexico Bowl San Jose State 20 New Mexico 12



1990 California Raisin Bowl San Jose State 48 Central Michigan 24



1987 California Bowl Eastern Michigan 30 San Jose State 27



1986 California Bowl San Jose State 37 Miami (Ohio) 7




1981 California Bowl Toledo 27 San Jose State 25



1971 Pasadena Bowl Memphis State 28 San Jose State 9



1949 Raisin Bowl San Jose State 20 Texas Tech 13



1947 Raisin Bowl San Jose State 20 Utah State 0

			entative and Subject to Cha	
Bowl Game	Date/Time (ET)	Site	Matchup	Network
Congressional Bowl	Dec. 20 / 11 a.m.	Washington, D.C.	Army/Navy/At-Large	
			vs. ACC	ESPN
New Mexico		Albuquerque, N.M.	Mountain West vs. WAC	ESPN
St. Petersburg Bowl		St. Petersburg, Fla.	Big East vs. C-USA	ESPN2
Pioneer Las Vegas	Dec. 20 / 8 p.m.	Las Vegas, Nev.	Mountain West vs. Pac-10	ESPN
R&L Carriers New Orleans	Dec. 21 / 8 p.m.	New Orleans, La.	Sun Belt vs. C-USA	ESPN
San Diego Co. Credit Union Poinsettia	Dec. 23 / 8 p.m.	San Diego, Calif.	Mountain West vs. Pac-10	ESPN
Sheraton Hawaii	Dec. 24 / 8 p.m.	Honolulu, Hawaii	WAC vs. Pac-10	ESPN
Motor City	Dec. 26 / 7:30 p.m.	Detroit, Mich.	Big Ten vs. MAC	ESPN
Meineke Ćar Care	Dec. 27 / 1 p.m.	Charlotte, N.C.	AČC vs. Big East	ESPN
Champs Sports	Dec. 27 / 4:30 p.m.	Orlando, Fla.	ACC vs. Big Ten	ESPN
Emerald	Dec. 27 / 8:30 p.m.	San Francisco, Calif.	ACC vs. Pac-10	ESPN
Petro Sun Independence	Dec. 28 / 8 p.m.	Shreveport, La.	Big 12 vs. SEC	ESPN
Papajohn's.com	Dec. 29 / 3 p.m.	Birmingham, Ala.	Big East vs. SEC	ESPN
Valero Alamo	Dec. 29 / 8 p.m.	San Antonio, Texas	Big Ten vs. Big 12	ESPN
Roady's Humanitarian	Dec. 30 / 4:30 p.m.	Boise, Idaho	ACC vs. WAC	ESPN
Pacific Life Holiday	Dec. 30 / 8 p.m.	San Diego, Calif.	Big 12 vs. Pac-10	ESPN
Texas	Dec. 30 / 8 p.m.	Houston, Texas	Big 12 vs. C-USA	NFL
Bell HelicopterArmed Force	sDec. 31 / 12 p.m.	Fort Worth, Texas	Mountain West vs. C-USA	ESPN
Brut Sun	Dec. 31 / 2 p.m. //	El Paso, Texas	Big 12/Big East/Notre Da	me
			vs. Pac-10	CBS
Gaylord Hotels Music City	Dec. 31 / 3:30 p.m.	Nashville, Tenn.	ACC vs. SEC	ESPN
Insight	Dec. 31 / 6:00 p.m.	Tempe, Ariz.	Big Ten vs. Big 12	NFL
Chick-fil-A	Dec. 31 / 7:30 p.m.	Atlanta, Ga.	ACC vs. SEC	ESPN
Outback	Jan. 1 / 11 a.m.	Tampa, Fla.	Big Ten vs. SEC	ESPN
Konica Minolta Gator	Jan. 1 / 1 p.m.	Jacksonville, Fla.	AČC vs. Big 12/Big East/	
	-		Notre Dame	CBS
Capital One	Jan. 1 / 1 p.m.	Orlando, Fla.	Big Ten vs. SEC	ABC
Rose presented by Citi	Jan. 1 / 5 p.m.	Pasadena, Calif.	*BCS vs. BCS	ABC
FedEx Orange	Jan. 1 / 8 p.m.	Miami, Fla.	*BCS vs. BCS	FOX
AT&T Cotton	Jan. 2 / 2 p.m.	Dallas, Texas	Big 12 vs. SEC	FOX
AutoZone Liberty	Jan. 2 / 5 p.m.	Memphis, Tenn.	C-USA vs. SEC	ESPN
Allstate Sugar	Jan. 2 / 8 p.m.	New Orleans, La.	*BCS vs. BCS	FOX
International	Jan. 3 / 12 p.m.	Toronto, Canada	Big East vs. MAC	ESPN2
Tostitos Fiesta	Jan. 5 / 8 p.m.	Phoenix, Ariz.	*BCS vs. BCS	FOX
GMAC	Jan. 6 / 8 p.m.	Mobile, Ala.	C-USA vs. MAC/WAC	ESPN
FedEx BCS	· <b>1</b>			
National Championship	Jan. 8 / 8 p.m.	Phoenix, Ariz.	*BCS #1 vs. BCS #2	FOX

National Championship Jan. 8 / 8 p.m. Phoenix, Ariz. *BCS #1 vs. BCS #2 FOX BOWL CHAMPIONSHIP SERIES – When not having a conference champion participating in the BCS National Championship Game, the BCS will have the following conference champions serve as host teams: Rose Bowl – Big Ten and Pac-10; FedEx Orange Bowl – ACC; Allstate Sugar Bowl – SEC; Tostitos Fiesta Bowl – Big 12.



## **Homecoming Games/Coaching Records**

### **Homecoming Games**

	omecoming ou		
1933	San Francisco State	44	6
1934	Chico State	6	6
1935	Humboldt State	25	6
1936	Humboldt State	0	20
1937	Santa Clara	2	25
1938	Redlands	21	6
1939	Redlands	52	6
1940	Pacific	28	7
1941	UC Santa Barbara	33	14
1942	San Diego State	26	0
1946	Brigham Young	14	0
1947	Pacific	0	14
1948	UC Santa Barbara	43	13
1949	Saint Mary's	40	13
1950	Saint Mary's	18	6
1951	Pacific	7	0
1952	Brigham Young	44	27
1953	Arizona State	20	35
1954	Fresno State	28	0
1955	Pacific	7	14
1956	Denver	26	35
1957	Pacific	6	21
1958	Fresno State	48	6
1959	Wyoming	7	28
1960	Washington State	6	29
1961	Arizona State	32	26
1962	New Mexico	13	25
1963	Arizona State	19	21
1964	Fresno State	26	14
1965	Pacific	52	21
1966	Idaho	21	7
1967	New Mexico	52	14
1968	Washington State	0	46
1969	New Mexico	24	27
1970	Utah	9	13

1971	Pacific	28	18
1972	CS Long Beach	35	8
1973	San Diego State	27	27
1974	CS Long Beach	27	17
1975	Pacific	41	13
1976	Santa Clara	50	15
1977	Pacific	7	24
1978	Santa Clara	17	7
1979	CS Long Beach	53	42
1980	Fresno State	26	14
1981	CS Fullerton	45	23
1982	Fresno State	27	39
1983	CS Fullerton	11	20
1984	Fresno State	18	17
1985	CS Fullerton	18	20
1986	Fresno State	45	41
1987	CS Fullerton	46	19
1988	Utah State	36	31
1989	New Mexico State	e 34	6
1990	CS Long Beach	46	29
1991	UNLV	55	12
1992	CS Fullerton	46	19
1993	Louisiana Tech	31	6
1994	Nevada	10	42
1995	UNLV	52	14
1996	San Diego State	20	49
1997	Fresno State	12	53
1998	Rice	20	17
1999	SMU	cancel	lled
2000	UTEP	30	47
2001	SMU	17	24
2002	Boise State	8	45
2003	SMU	31	14
2004	UTEP	20	38
2005	Hawai'i	38	45
2006	Utah State	21	14
2007	Idaho	28	20

9	1			2	14
L	h	È			B
S.	ġ	C	1	BU-M	
			100	1	
				K	

Dudley DeGroot



Ben Winkleman



Glenn Hartranft

Y	'EAR COACH	w	L	Т	PCT.
18	893 James E. Addicott	0	1	0	.000
18	895 James E. Addicott	0	0	1	.000
18	898 James E. Addicott	4	1	1	.917
	899 Jess Woods	5	2	1	.643
	900 James E. Addicott	2	3	1	.417
	900 Fielding Yost	1	0	0	1.000
	DDICOTT (3 1/2 season	-	5	3	.536
11		13/0	5	5	.000
19	921 David Wooster	1	5	0	.167
19	922 David Wooster	2	5	1	.313
V	VOOSTER (2 seasons)	3	10	1	.250
19	923 H.C. McDonald	0	6	0	.000
		4		0	250
	924 E.R. Knollin	1	4	0	.250
	925 E.R. Knollin	2	5	0	.286
	926 E.R. Knollin	1	6	1	.214
19	927 E.R. Knollin	4	5	0	.444
	928 E.R. Knollin	5	2	1	.688
K	NOLLIN (5 seasons)	13	22	2	.378
10	929 Walter Crawford	3	3	1	.500
	930 Walter Crawford	2	3	3	.437
	931 Walter Crawford	1	7	0	.125
	RAWFORD (3 seasons)	6	13	4	.348
		Ŭ	10	-	.010
19	932 Dudley S. DeGroot	7	0	2	.889
19	933 Dudley S. DeGroot	5	4	0	.556
19	934 Dudley S. DeGroot	3	3	4	.500
19	935 Dudley S. DeGroot	5	5	1	.500
19	936 Dudley S. DeGroot	5	4	0	.556
	937 Dudley S. DeGroot	11	2	1	.821
19	938 Dudley S. DeGroot	11	1	0	.917
	939 Dudley S. DeGroot	13	0	0	1.000
	DeGROOT (8 seasons)	60	19	8	.736
1/	940 Ben Winkleman	11	1	0	.917
	941 Ben Winkleman	5	3	3	.591
V	VINKLEMAN (2 seasons	6)16	4	3	.761
19	942 Glenn Hartranft	7	2	0	.778
19	946 Bill Hubbard	9	1	1	.864
19	947 Bill Hubbard	9	3	0	.750
19	948 Bill Hubbard	9	3	0	.750
	949 Bill Hubbard	9	4	0	.692
т		20	11	1	<b>P</b> (1



Bill Hubbard



Bob Bronzan



Bob Titchenal







1

.761

Harry Anderson Joe McMullen

HUBBARD (4 seasons)

n

11

36

Dewey King

# **Coaching Records**

PCT. .591* .636 .750 .727 .455 .634

.545+ .227 .833

.833 .333 .545 **.558** 

.792 .591 **.696** 

.636

.182

.273 .273 .250 .244

.364 .333 .300 .583 .400

.250 462

.273 .182 **.298** 

.273 .692 .417 .472

.509



2	- M. ENDINE	and the second se	~ 15		611 -	and the sit		- 6	A.
	YEAR COACH	W	L	Т	РСТ.	YEAR COACH	W	L	Т
	1950 Robert T. Bronzan	6	3	1	.650	1979 Jack Elway	6	4	1
	1951 Robert T. Bronzan	2	7	1	.250	1980 Jack Elway	7	4	0
	1952 Robert T. Bronzan	6	3	0	.667	1981 Jack Elway	9	3	0
	1953 Robert T. Bronzan	4	4	1	.500	1982 Jack Elway	8	3	0
	1954 Robert T. Bronzan	7	3	0	.700	1983 Jack Elway	5	6	0
	1955 Robert T. Bronzan		3	1	.611	ELWAY (5 seasons)	35	20	1
	1956 Robert T. Bronzan		7	1	.250				
	BRONZAN (7 seasons)	32	30	5	.515	1984 Claude Gilbert	6	5	0
				U	10 20	1985 Claude Gilbert	2	8	1
	1957 Robert Titchenal	3	7	0	.300	1986 Claude Gilbert	10	2	0
	1958 Robert Titchenal	4	5	0	.444	1987 Claude Gilbert	10	2	0
	1959 Robert Titchenal	4	6	0	.400	1988 Claude Gilbert	4	8	0
	1960 Robert Titchenal	5	4	0	.556	1989 Claude Gilbert	6	5	0
	1961 Robert Titchenal	6	4	0	.600	GILBERT (6 seasons)	38	30	1
	1962 Robert Titchenal	2	8	1	.227		00		-
	1963 Robert Titchenal	5	5	0	.500	1990 Terry Shea	9	2	1
	1964 Robert Titchenal	4	6	0	.400	1991 Terry Shea	6	4	1
	TITCHENAL (8 seasons)	33	45	1	.424	SHEA (2 seasons)	15	6	2
	(; ; ; ; ; ; ; ; ; ; ; ; ; ; ; ; ;								
	1965 Harry Anderson	5	5	0	.500	1992 Ron Turner	7	4	0
	1966 Harry Anderson	3	7	0	.300				
	1967 Harry Anderson	2	7	0	.286	1993 John Ralston	2	9	0
	1968 Harry Anderson	3	7	0	.300	1994 John Ralston	3	8	0
	ANDERSON (4 seasons)	13	26	0	.333	1995 John Ralston	3	8	0
				-		1996 John Ralston	3	9	0
	1969 Joe McMullen	2	8	0	.200	RALSTON (4 seasons)	11	34	0
	1970 Joe McMullen	1	2	0	.333			-	-
	McMULLEN (1 1/3 seaso	ns)				1997 Dave Baldwin	4	7	
		3	10	0	.231	1998 Dave Baldwin	4	8	
						1999 Dave Baldwin	3	7	
	1970 Dewey King	1	7	0	.125	2000 Dave Baldwin	7	5	
	1971 Dewey King	5	6	1	.458	<b>BALDWIN (4 seasons)</b>	18	27	
	1972 Dewey King	4	7	0	.364				
	KING (2 2/3 seasons)	10	20	1	.339	2001 Dr. Fitz Hill	3	9	
		-	-			2002 Dr. Fitz Hill	6	7	
	1973 Darryl Rogers	5	4	2	.545	2003 Dr. Fitz Hill	3	8	
	1974 Darryl Rogers	8	3	1	.708	2004 Dr. Fitz Hill	2	9	
	1975 Darryl Rogers	9	2	0	.818	HILL (4 seasons)	14	33	
	ROGERS (3 seasons)	22	9	3	.691				
	- \/	·	-	-		2005 Dick Tomey	3	8	
	1976 Lynn Stiles	7	4	0	.636	2006 Dick Tomey	9	4	
	1977 Lynn Stiles	4	7	0	.364	2007 Dick Tomey	5	7	
	1978 Lynn Stiles	7	5	0	.583	TOMEY (3 seasons)	17	19	
	STILES (3 seasons)	18	16	Ő	.529				
	,			-		ALL-TIME TOTALS	439	423	38



Darryl Rogers



Lynn Stiles



Jack Elway



Claude Gilbert





Terry Shea

Ron Turner

John Ralston



* - record later changed to 3-8 by conference action

+ - record later changed to 7-4 by conference action



Dr. Fitz Hill



Dick Tomey





## **Assistant Coaches Roster**

Alexakos, Steve (1)	1995	Gadd, Tom (2)	1993-94	Nash, Charles (7)	2001-05, 2007-08
Allen, Keith (3)	2002-04	Gaskins, Wally (21)	1979-95, 1997-2000	Ogas, Ray (1)	1984
Amaral, Bob (1)	1953	Gilbert, Claude (3)	1981-83	O'Quinn, Kyle (1)	2001
Anderson, Harry (6)	1959-64	Gillhamer, Mike (3)	1991-93	Ottmar, Dave (1)	1979
Arroyo, Marcus (3)	2006-08	Godden, John (2)	1984-85	Padilla, Bob (3)	1973-75
Arslanian, Paul (1)	2000	Graf, Steve (2)	1999-2000	Painter, Dwain (2)	1971-72
Baer, Kent (1)	2008	Green, Kinji (1)	2008	Perry, Bill (7)	1950-56
Baldwin, Dave (4)	1980-83	Grottkau, Bob (2)	1969-70	Petrill, Larry (5)	1984-86, 1991-92
Bame, Damon (3)	1965-67	Gruneisen, Sam (1)	1986	Phillips, Russ (1)	1953
Bergman, Craig (2)	1995-96	Hagen, Steve (2)	1997-98	Pitman, Jeff (1)	1997
Bishop, Gil (3)	1936-38	Hamilton, Budgie (5)	1993-97	Pompa, Mike (2)	1984-85
Bostad, Bob (2)	1997-98	Hammerschmidt, Jeff (1)		Ponciano, Ron (1)	1997
Brennan, Brent (4)	2005-08	Hartranft, Glenn (1)	1938	Poole, Hampton (1)	1948
Bronzan, Bob (4)	1946-49	Henke, Ed (1)	1965	Portal, DeWitt (5)	1937-41
Buckingham,Earl (4)	2001-04	Henson, Dan (5)	1985-89	Quinn, Mike (3)	1976-78
Buller, Ed (3)	1990-92	House, Jim (3)	1987-89	Quinn, Tom (3)	1999-2001
Burns, Keith (5)	2004-08	Hubbard, Bill (7)	1936-42	Rasnick, Rick (9)	1999-2001
	1975		1930-42	Rastovski, Dave (1)	1978
Burtnett, Leon (1)	2005-06	Jackson, Cass (1) Johnson, Johnny, Sr. (4)			1978
Camp, Charlie (2)	1977		1968-71 1960-63	Rea, Donnie (6) Roche, Charlie (4)	
Capers, Dom (1)		Jones, Bob (4)			2001-04 1995-96
Carter, Rubin (2)	1995-96 1971-72	Jones, Edmund (1)	2003 2001-02	Rodgers, Richard (2)	1995-96
Cardin, Randy (2)		Joseph, Norman (2)		Sacks, Barry (3)	
Chagonjian, Archie (1)	1952	Katella, Pete (1)	1977	Salave'a, Joe (1)	2008
Church, Mike (2)	1995-96	Kay, Doug (1)	1976	Seumalo, Joe (1)	2005
Colbert, Jim (1)	1973	Keele, Tom (3)	1966-68	Shea, Terry (3)	1984-86
Coley, Max (4)	1955-58	Kerr, Larry (4)	1980-83	Skipper, Jim (2)	1977-78
Cook, Rick (7)	1979-82, 1990-92	King, Dewey (2)	1969-70	Stewart, Brian (1)	1997
Connelly, Bob (1)	2000	Krikorian, Butch (4)	1963-66	Strausser, Chris (2)	1995-96
Cuffe, Tom (1)	1952	Laveroni, Bill (5)	1990-94	Sullivan, Dick (8)	1973-76, 1979-82
Cureton, Tom (3)	1948-50	Lee, Ronnie (2)	2001-02	Sumers, Dale (1)	1954
Darlington, George (4)	1969-72	Littlejohn, R. Todd (1)	2000	Theder, Roger (4)	1993-96
Davis, George (1)	1954	Loose, Robert (2)	1971-72	Thompson, Kenwick (5)	
Dean, Carl (3)	1999-2001	Lubick, Matt (2)	1997-98	Thornburg, Andy (2)	1993-94
Delgado, Ken (5)	1988-92	Lunney, Barry (2)	2003-04	Throckmorton, Todd (3)	
DeLuca, Joe (3)	1974-76	Lynn, Ron (2)	1977-78	Troxel, Lon (2)	1979-80
DeMonner, Ron (4)	1977-78, 1993-94	McMackin, Greg (5)	1979-83	Vogt, John (2)	1986-87
Dolby, Mike (3)	1976-78	McPherson, Walt (8)	1939-42, 1946-49	Walsh, Jimmy (2)	1982-83
Donadio, Tony (1)	1936	Mackovic, John (2)	1969-70	Warner, Pop (2)	1939-40
Dorazio, Dan (1)	1978	Mastro, Jim (1)	1996	Webb, John (5)	1964-68
Drevno, Tim (1)	1999	Margerum, Ken (4)	2005-08	Wells, Willard (3)	1973-75
Dyer, George (1)	1973	Matthews, Larry (1)	1954	Wilkerson, Chris (3)	2002-04
Edwards, Herman (3)		Mannini, Dick (3)	1974-76	Williams, J.D. (1)	1999
Emanuel, Gary (1)	2007	Mendonsa, Gibby (1)	1952	Williams, Jesse (2)	1998-99
Erickson, Dennis (3)	1979-81	Menges, Gene (17)	1952-68	Williams, Keith (3)	2002-04
Feldman, Marty (3)	1957-59	Miskulin, George (1)	1954	Williams, Tom (2)	2005-06
Fipp, Dave (3)	2005-07	Moropoulos, Craig (3)	1992-94	Williams, Walt (1)	1947
Flores, Mike (1)	1976	Morton, Steve (4)	2005-08	Winkler, Jim (2)	1999-2000
Fowler, Stu (1)	1953	Murphy, Cal (1)	1973	Winter, Bud (5)	1947-51
Frease, Don (2)	1977-78	Nagel, Jim (2)	1976-77	(#) – seasons as an assi	stant coach




Herman Edwards K.C. Chiefs head coach



Dom Capers New England Patriots

Mike Gillhamer Dave Fipp San Francisco Carolina Panthers

49 ers



Tom Quinn New York Giants







Dallas Cowboys



Tom Williams Jacksonville Jaguars


## **Spartan Stadium**



The San Jose State University football team has played its home games in Spartan Stadium since 1933. The Spartans won the first football game played in the stadium, 44-0, over San Francisco State, on October 7. Since then, the Spartans have played 342 games over 72 seasons in this grass-field facility. The team's 100th win in the stadium came on October 21, 1967, against New Mexico, 52-14. The 200th victory occurred in the debut of head coach Dick Tomey in 2005. SJSU's home field record is 212-113-17 entering the 2008 season.

Spartan Stadium currently seats 30,456 for football. Every seat puts the spectator either close to or right on top of the action. Two stadium expansions and renovations in the 1980's increased the seating capacity from 18,000 to over 30,000.

The multi-purpose facility is the site of the school's annual commencement ceremony. Concerts, professional and collegiate soccer, religious convocations, band competitions and high school football games also take place at Spartan Stadium.



The 1999 Women's World Cup and 1999 NCAA Women's College Cup soccer events attracted record-setting crowds.

Five Silicon Valley Football Classics were held in Spartan Stadium. Air Force in 2000, Michigan State in 2001, Fresno State in 2002, UCLA in 2003 and Northern Illinois in 2004 were bowl-game winners.

The largest attendance at a home football game was a 31,681 sellout crowd

ATT A

at the 2003 season-opening win over Grambling State. The game marked the first time under the current stadium configuration that San Jose State had a "sellout" prior to game day.

The largest crowd to attend any event in the stadium was estimated at 37,000 for a ZZ Top music concert.



### LARGEST SPARTAN STADIUM FOOTBALL CROWDS

DATE	OPPONENT	ATTEND	SCORE
August 23, 2003	Grambling State	31,681	29-0 (W)
November 17, 1990	Fresno State	31,218	42-7 (W)
September 9, 2006	Stanford	29,321	35-34 (W)
September 2, 1995	Stanford	28,467	47-33 (L)
October 4, 1986	Fresno State	28,158	45-41 (W)
November 15, 1986	CS Long Beach	27,786	38-14 (W)
November 20, 1971	Arizona State	23,500	49-6 (L)
September 6, 1986	Oregon	23,115	21-14 (L)
September 13, 1997	Wisconsin	23,042	56-10 (L)
September 7, 1996	California	22,647	45-25 (L)
December 2, 2006	Fresno State	22,235	24-14 (W)
November 11, 2006	Boise State	21,742	23-20 (L)
October 29, 1988	Fresno State	21,367	17-15 (L)
October 15, 1983	CS Fullerton	21,318	20-11 (L)
October 23, 1982	Fresno State	21,302	39-27 (L)
October 17, 1981	CS Fullerton	21,248	45-23 (W)
October 12, 2007	Hawai'i	20,473	42-35 (L-OT)
November 15, 1975	San Diego State	20,399	31-7 (W)
November 7, 1987	Pacific	20,324	41-17 (W)
November 16, 1991	Hawai'i	20,289	35-35 (T)
October 1, 1983	Oregon	20,109	44-34 (W)

## LARGEST SAN JOSE STATE FOOTBALL CROWDS

DATE	OPPONENT AT	TENDANCE	E SCORE
October 12, 2002	Ohio State	104,892	50-7 (L)
August 30, 2003	Florida	90,011	65-3 (L)
September 7, 1991	Florida	83,067	59-21 (L)
September 2, 2000	Nebraska	77,728	49-13 (L)
September 4, 1999	Louisiana State	76,753	29-21 (L)
September 22, 1984	Stanford	70,426	28-27 (L)
September 7, 2002	Washington	70,147	34-10 (L)
November 16, 1996	Washington	70,063	53-10 (L)
October 8, 1994	Washington	69,448	34-20 (L)
September 24, 1983	Stanford	68,201	23-10 (W)
September 14, 1985	Stanford	68,000	41-7 (L)
September 19, 1981	Stanford	67,888	28-6 (W)
October 2, 1993	Washington	67,976	52-17 (L)
September 26, 1987	Stanford	67,500	24-17 (W)
September 8, 1990	Washington	66,337	20-17 (L)
November 19, 1983	Arizona State	66,285	24-17 (L)
October 9, 2004	Washington	65,816	21-6 (L)
November 7, 1981	Arizona State	65,728	31-24 (L)
September 20, 1986	Stanford	64,950	28-10 (L)
September 24, 1988	Washington	64,692	35-31 (L)
September 16, 1989	Arizona State	63,849	28-21 (L)
September 15, 1984	Arizona State	63,271	48-0 (L)
October 24, 1998	Brigham Young	62,423	46-43 (L)
October 4, 1980	Stanford	61,127	35-21 (L)
September 18, 1982	Stanford	60,789	35-31 (W)

Note: Attendance figures are announced totals.



## **The Last Time**

A PLAYER RUSHED FOR 200 OR MORE YARDS IN A GAME: Tyson Thompson (23 for 203 yards and one TD) as the Spartans lost at Hawai'i, 46-28, on October 23, 2004.....and by the opponent: Uril Parrish (30 for 229 yards and two TDs) as Tulsa defeated San Jose State, 34-24, on November 20, 2004.

### TWO OR MORE TEAMMATES RUSHED FOR 100 OR MORE YARDS

**IN A GAME:** Lamar Ferguson (10 for 196 yards and one TD) and Jarmar Julien (10 for 126 yards and four TDs) as the Spartans beat Tulsa, 63-27, on October 27, 2001....**and by the opponent:** Louis Rankin (10 for 145 yards and two TDs) and Isaiah Stanback (17 for 102 yards and one TD) as Washington defeated San Jose State, 35-29, on September 2, 2006.

### A PLAYER CAUGHT 10 OR MORE

**PASSES IN A GAME:** Kevin Jurovich (11 for 156 yards) in a 27-23 loss at Louisiana Tech on November 17, 2007.....**and by the opponent:** Ryan Grice-Mullen (14 for 175 yards and one TD), Davone Bess (12 for 140 and one TD) and Jason Rivers (12 for 138 and one TD) in a 42-35 overtime loss to Hawai'i on October 12, 2007.

### A RECEIVER GAINED AT LEAST 200 YARDS IN A GAME: Kevin Jurovich (10 for 233 yards and two TDs) in a 51-17 win over New Mexico State on November 10, 2007....and by the opponent: Nate Burleson (12 for 326 yards and no TDs) as San Jose State defeated Nevada, 64-45, on November 10, 2001.

**TWO OR MORE TEAMMATES GAINED AT LEAST 100 RECEIVING YARDS IN A GAME:** James Jones (6 for 106 and two TDs) and John Broussard (4 for 106 and one TD) in the 20-12 win over New Mexico in the inaugural New Mexico Bowl on December 23, 2006 ....**and by the opponent:** Ryan Grice-Mullen (14 for 175 yards and one TD), Davone Bess (12 for 140 and one TD) and Jason Rivers (12 for 138 and one TD) in a 42-35 overtime loss to Hawai'i on October 12, 2007. **THREE TEAMMATES GAINED AT LEAST 100 YARDS IN A GAME:** Tuati Wooden (10 for 136 and one TD), Leon Pinky (5 for 109 and two TDs) and Courtney Anderson (3 for 100 and three TDs) in a 69-41 win at UTEP on November 8, 2003....**and by the opponent:** Ryan Grice-Mullen (14 for 175 yards and one TD), Davone Bess (12 for 140 and one TD) and Jason Rivers (12 for 138 and one TD) in a 42-35 overtime loss to Hawai'i on October 12, 2007.

### A PASSER COMPLETED 30 OR MORE PASSES IN A GAME: Adam Tafralis completed 35-of-48 with two interceptions for 426 yards and two touchdowns in a 23-20 win at Utah State on Setpember 22, 2007....and by the opponent: Chase Holbrook (30 of 49, three interceptions and two TDs) as the Spartans defeated New Mexico State, 51-17, on November 10, 2007.

A PASSER PASSED FOR 350 OR MORE YARDS IN A GAME: Adam Tafralis (369 yards, 28-of-47 passes, no interceptions and one TD) in a 27-23 loss at Louisiana Tech on November 17, 2007....and by the opponent: Colt Brennan (545 yards, 44of-75, four interceptions and four TDs) as Hawai'i defeated the Spartans, 42-35 in overtime, on October 12, 2007.

AN INTERCEPTION WAS RETURNED FOR A TOUCHDOWN: Dwight Lowery (24 yards) in a 42-35 overtime loss to Hawai'i on October 12, 2007....and by the opponent: Nate Hawthrone (40 yards) as Nevada defeated San Jose State, 30-23, on October 1, 2005.

#### A PLAYER INTERCEPTED TWO OR MORE PASSES IN A GAME: Andrew

Ryan intercepted two passes in a 42-35 overtime loss to Hawai'i on October 12, 2007....and by the opponent: Myron Newberry of Hawai'i intercepted two passes in the Rainbow Warriors' 42-35 overtime win on October 12, 2007.

### A PUNT WAS RETURNED FOR A

**TOUCHDOWN:** Dwight Lowery was credited with an 84-yard return in a 42-35 overtime loss to Hawai'i on October 12, 2007....**and by the opponent:** Kevin Robinson returned a punt 87 yards for a Utah State touchdown in a 24-17 win over San Jose State on October 8, 2005. A BLOCKED PUNT RESULTED IN A SPARTAN TOUCHDOWN: Patrick Perry blocked a punt and Jeff Clark picked up the loose ball and returned it 2 yards in the fourth quarter of the Spartans' 31-21 win at New Mexico State on November 4, 2006.

A BLOCKED PUNT RESULTED IN AN OPPONENT TOUCHDOWN: Maurice Shaw picked up a blocked punt in the end zone for an Idaho touchdown in a 28-20 win by San Jose State on October 6, 2007.

A KICKOFF WAS RETURNED FOR A SPARTAN TOUCHDOWN: Trestin George returned a kickoff 96 yards in the Spartans' 40-19 loss at Illinois on September 10, 2005.

A KICKOFF WAS RETURNED BY AN OPPONENT FOR A TOUCHDOWN: Kevin Robinson returned a second-quarter kickoff 82 yards in San Jose State's 23-20 win over Utah State on September 22, 2007.

A FUMBLE RESULTED IN A SPARTAN TOUCHDOWN: Tony Ficklin picked up a fumble by Tulsa quarterback James Killian and ran 20 yards for a touchdown in the second quarter of a 34-24 loss to the Golden Hurricane on November 20, 2004.

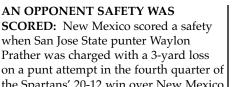
A FUMBLE RESULTED IN AN OPPO-NENT TOUCHDOWN: Fresno State's Alan Goodwin picked up a San Jose State fumble and ran 28 yards for a touchdown, but the Spartans still defeated the Bulldogs, 24-14, on December 2, 2006.

A PLAYER SCORED THREE OR MORE TOUCHDOWNS IN A GAME: Patrick Perry rushed for three touchdowns in a 28-13 win at Idaho on November 25, 2006...and by the opponent: Arizona State's Ryan Torain rushed for three touchdowns in a 45-3 win over San Jose State on September 1, 2007.

A SPARTAN SAFETY WAS SCORED:

San Jose State scored a safety when Larry Collins tackled Morgan State punter Earl Johnson in the end zone in a 47-28 win on September 18, 2004.

www.sjsuspartans.com



the Spartans' 20-12 win over New Mexico in the New Mexico Bowl on December 23, 2006.

**TWO BROTHERS SCORED IN THE SAME SAN JOSE STATE GAME:** James Callier, Jr., caught a 2-point conversion pass from Waylon Prather and James T. Callier caught an 8-yard touchdown pass from Adam Tafralis in the Spartans' 31-21 win at New Mexico State on November 4, 2006.

### A PLAYER KICKED THREE OR MORE

**FIELD GOALS:** Jared Strubeck kicked field goals of 28, 20 and 22 yards in a 27-23 loss at Louisiana Tech on November 17, 2007...and by the opponent: Clint Stitser kicked field goals of 35, 40 and 44 yards as Fresno State defeated the Spartans, 30-0, on October 20, 2007.

A SPARTAN LED THE NATION IN A STATISTICAL CATEGORY: Charles Pauley was the national leader in kickoff return average for the 2002 season. He averaged 31.5 yards per return and scored two touchdowns.

### A DEFENSIVE EXTRA-POINT WAS SCORED IN A SAN JOSE STATE

**GAME:** Idaho scored a defensive extra point when Jeff Edwards blocked a thirdquarter San Jose State extra-point kick attempt and teammate Cole Snyder ran with the loose ball into the end zone during the 26-18 Spartan win on November 26, 2005.

### MORE THAN 60 POINTS WERE

**SCORED BY ONE TEAM:** The Spartans scored 70 points in the 70-63 win over Rice on October 2, 2004...**and by the opponent:** Fresno State scored 62 points in a 62-28 victory over San Jose State on November 27, 2004.

### MORE THAN 100 POINTS WERE SCORED IN A SAN JOSE STATE

**GAME:** San Jose State and Rice combined for a NCAA-record 133 points in a 70-63 Spartan victory on October 2, 2004. There are eight times in school history in which 100 or more points were scored in a football game. SAN JOSE STATE SCORED 28 OR MORE POINTS IN A QUARTER: The Spartans scored 28 points in the fourth quarter of the 70-63 win over Rice on October 2, 2004.

**THE OPPONENT SCORED 28 OR MORE POINTS IN A QUARTER:** Boise State scored 30 points in the second quarter of a 77-14 win over the Spartans on October 25, 2003.

SAN JOSE STATE OVERCAME A DEFICIT OF 14 OR MORE POINTS TO WIN: San Jose State trailed Nevada, 24-10, in the second quarter and came back to win, 27-24, on November 24, 2007.

### THE OPPONENT OVERCAME A DEFICIT OF 14 OR MORE POINTS TO WIN: San Jose State was ahead of

Hawai'i, 35-21, in the fourth quarter, but lost, 42-35 in overtime, on October 12, 2007.

SAN JOSE STATE WON A GAME ON THE FINAL PLAY: Placekicker Nick Gilliam booted a 37-yard field goal as San Jose State defeated Illinois, 38-35, on September 21, 2002.

SAN JOSE STATE LOST A GAME ON THE FINAL PLAY: Boise State placekicker Anthony Montgomery kicked a 37yard field goal as the Broncos defeated the Spartans, 23-20, on November 11, 2006. A SHUTOUT WAS RECORDED: San Jose State shut out Grambling State, 29-0, on August 23, 2003....and by the opponent: Fresno State blanked the Spartans, 30-0, on October 20, 2007.

SAN JOSE STATE DEFEATED A NATIONALLY-RANKED OPPONENT: San Jose State defeated #9-ranked TCU, 27-24, in San Jose, on November 4, 2000.

**THE SPARTANS PLAYED AN OVER-TIME GAME:** The Spartans lost to Hawai'i, 42-35, in one overtime on October 12, 2007.

THE SPARTANS PLAYED AT LEAST ONE GAME IN THE FOUR U.S. CON-TINENTAL TIME ZONES: In 2003, San Jose State played Florida in the eastern time zone, Rice in the central time zone, Boise State and UTEP in the mountain time zone and seven games in the pacific time zone.

**THE SPARTANS HAD A WINNING SEASON:** The Spartans had a 9-4 record in 2006.

**THE SPARTANS WENT TO A BOWL GAME:** The Spartans beat New Mexico, 20-12, in the New Mexico Bowl on December 23, 2006.

THE SPARTANS RECEIVED VOTES IN A NATIONALLY-RECOGNIZED FINAL POLL: The Spartans received one vote and tied for 32nd place in the Associated Press' final 2006 poll.






Nick Gilliam made a 37-yard field goal on the final play of the game in San

Jose State's 38-35 victory over Illinois in 2002.



## **Cityof San Jose**



The skyline of downtown San Jose

Silicon Valley is San Jose – the third largest city in California and the 10th largest in the nation. San Jose, strategically located at the sunny, southern tip of the San Francisco Bay, is surrounded by rolling hills and striking mountains. San Jose's vibrant and growing downtown is the setting for San Jose State University and the focus for important financial, commercial and arts communities.

" San Jose is a confident and exciting city, full of optimism and opportunity. We treasure our past. We embrace our diversity. We nurture our future, in our children and through stewardship of our resources. People are proud to live here. Our city is committed to sustaining and improving the quality of life in every neighborhood, for every resident, now and in the future." –

www.sanjoseca.gov



San Jose offers a neighborhood feel in a metropolitan environment.

Regional growth and stability are complemented by an active cultural life. San Jose is the home of the Silicon Valley High Technology and the Children's Discovery museums, the San Jose Museum of Art, San Jose Symphony, the Jose-Cleveland San Ballet, numerous galleries and arts centers, Opera San Jose, the Winchester Mystery House other and respected professional

and community group theater groups.

Light rail and historic trolley lines, the 18,000-seat HP Pavilion at San Jose, convention facilities, shops and a diverse night scene add to the excitement. Reflecting the cultural richness of the community is a wide range of restaurants.

A reason the South Bay has grown so dramatically is its quality of life. The mild climate encourages an active and casual lifestyle. There are more than 100,000

acres of land for biking, rollerblading and other outdoor activities. Boasting nearly 300 days of sunshine and an average sum• 30 minutes from the Pacific Ocean

• Population - 990,000

 Average annual household income of \$84,857 according to *Money* magazine

• One of the top-25 "brainiest" cities in the country

• More college graduates per 100 residents than any other major U.S. city

• More home owners than any large city in the country

 Worker productivity is twice the national average

• Best public safety record of any large metropolitan area in the United States the last 10 years.

 International airports – San Jose, San Francisco and Oakland

mer temperature of 74 degrees, San Jose symbolizes the best California has to offer. The region's 1.6-million residents enjoy recreational and entertainment opportunities year-round. Within a short drive are San Francisco, beaches from Santa Cruz to Carmel, the California coastal redwoods, Lake Tahoe and Yosemite National Park.



San Jose State University will host the 2010 NCAA Division I Men's Basketball Championship First & Second Round at the 18,200-seat HP Pavilion in downtown San Jose.

## San Jose State University





an José State provides a comprehensive university education, granting bachelor's and master's degrees in 134 areas of study. From its beginnings as a normal school to train teachers for the developing frontier, SJSU has matured into a metropolitan university. Quality teaching and small classes are a priority at SJSU, where tenured professors teach introductory as well as advanced courses. One of the 200 top research

universities in the nation, SJSU offers rigorous course work and research opportunities to more than 30,000 undergraduate and graduate students in eight colleges.

Located in the heart of the Silicon Valley, this university has aided the development of the computer industry and the resulting technological advances in our nation by providing the largest source of engineering, science and business graduates to Silicon Valley companies.

Graduating about 7,000 students annually, San Jose State University also provides the professional infrastructure for the region – from teachers to social workers to artists to law enforcement officers to nurses. The terms, 'leaders and professionals,' describe not just the types of graduates who earn their degrees at San Jose State, but also the roles they assume in their communities and in their fields of endeavor.

One strength of the academic program is the broad general education curriculum that brings common elements -- critical thinking, writing and communication skills, and cultural pluralism -- to diverse studies. Academic strength also is seen in the university's nationally-recognized programs.

In each discipline, quality teaching remains a priority. Tenured faculty teach introductory as well as advanced courses with an emphasis on small classes. Learning facilities include computer-equipped classrooms, the Western world's only undergraduate nuclear science facility and North America's largest Beethoven Center. Focusing on applied research, faculty receive a growing number of contracts and grants each year. From Moss Landing Marine Research Laboratory to the NASA Ames Research Center, faculty are exploring everything from the depths of the ocean to the surface of Mars.

San Jose State University also finds strength in its diversity. For first-generation students, it is a gateway to economic independence and social mobility. It is also an incubator of cultural and intellectual development and an opportunity for lifelong learning. Students range in age from first-time freshmen to college transfers to professionals seeking additional education. Student demographics – with ethnic pluralism – provide the benefits of multiple cultures and diverse student interests and activities.

## Dr. Jon S. Whitmore University President



*r. Jon S. Whitmore was named President of San Jose Staté University in April 2008 with a start date in August 2008.* 

Dr. Whitmore, whose Ph.D. is from the University of California, Santa Barbara in theatre history, returns to California after five years (2003-2008) as the Texas Tech University president and a professor of theatre.

His distinguished professional history in academia began in 1967 at Washington State University. Positions at Highline Community College in Seattle and the University of California preceded an 11-year tenure (1974-1985) at West Virginia University where he gained full professorship and was Interim Dean of the College of Creative Arts. Dr. Whitmore spent five years (1985-1990) at the University of Iowa as the Dean, Faculty of Arts and Letters and a professor of theatre.

He was the Dean of the College of Fine Arts, the Effie Marie Cain Regents Chair and a professor of theatre at the University of Texas (1990-1996) and the Provost and a professor of theatre at the University of Iowa (1996-2003).

The native of Seattle, Wash., earned his bachelor's and master's degrees in speech from Washington State University. He and his wife, Jennifer, have a son, Ian, enrolled at the University of Iowa, and daughter, Amy, enrolled at Vanderbilt University.

## Some Notable San Jose State University Living Alumni

Ben Nighthorse Campbell (judo) – two-term U.S. Senator (Rep. - Colorado) John Carlos (track) – 1968 Olympic Games 200-meter dash

bronze medal winner Dr. Harry Edwards (track & basketball) – world-renowned

sports sociologist

Lee Evans (track) – 1968 Olympic Games 400-meter dash and 4x400 meter relay gold medal winner

Pat Hughes (basketball) – Chicago Cubs radio broadcaster

Juli Inkster (golf) – Two-time U.S. Open champion & LPGA Hall of Fame member

Brigadier General Anthony Jackson (football) – Deputy Commanding General, U.S. Marine Corps Forces Central Command

Roger Maltbie (golf) – NBC TV Sports golf commentator Tommie Smith (track) – 1968 Olympic Games 200-meter dash gold medal winner

**Peter Ueberroth** (water polo & swimming) – President of the U.S. Olympic Committee

Ken Venturi (golf) – 1964 U.S. Open champion & Sports Illustrated 'Sportsman of the Year'



## **Tom Bowen, Director of Athletics**

Toom Bowen was named San Jose State University's director of intercollegiate athletics on December 20, 2004. Under his leadership and with his vision for the department, San Jose State has established itself as a viable Division I-A intercollegiate athletics program with proven athletic, academic and financial successes to his credit.

### **CULTURE OF CHAMPIONS**


At the core of Bowen's mission for San Jose State University athletics is building a "Culture of Champions" academically, athletically and in the community. To that end, the Notre Dame alum has overhauled the department's infrastructure; invested resources both in external and internal operations: initiated an enhanced website presence; and expanded marketing, promotions and advertising opportunities locally, regionally and nationally with the creation of Spartan Sports Properties.

With his fund raising acumen, Bowen has led the Spartan Foundation - the department's fund-raising component - to unprecedented development heights with #3.0million during the last two annual fund drives.

As an integral member of the University's presidential staff, he has created new short and long-term revenue streams for intercollegiate athletics and many other campus extra-curricular activities. His initiatives and leadership have created new energy department-wide and throughout the university. The university has benefitted from Athletics' increasing visibility, receiving record donations particularly in 2006-07.

Since taking over, San Jose State has more football wins in a three-year period than any similar span since 1990-92. The 2006 and 2007 Spartans are the





At the end of the New Mexico Bowl, Tom Bowen congratulates running back Patrick Perry on a championship season.



With Bowen at the helm, there is more interest, excitement, visibility and passion for San Jose State athletics and the university.



Tom Bowen (right) hired Dick Tomey (left) as San Jose State University's football coach on December 29, 2004.

first two Spartan teams to post back-to-back .500 or better records in the Western Athletic Conference football standings.

In 2007-08, the Spartans sent their women's gymnastics team to NCAA post-season action and had individuals from the women's swimming and women's golf teams compete in NCAA Championships. Women's water polo, with two All-American team members, was ranked seventh in the final national coaches poll. Men's basketball had its best win total since the 2001 season and beat two teams that played in the 2008 NCAA Tournament. San Jose State capped the school year with a budget surplus for an unprecedented third year in a row and was cited as one of 12 Division I universities cited for Overall Excellence in Diversity in a national study by Texas A&M University on behalf of the NCAA.



Bowen (right) presents a game ball to one of the many San Jose State University athletics sponsors.

In 2006-07, football capped its finest season in nearly two decades, posting a 9-4 overall record and capturing the New Mexico Bowl championship. Women's cross country and women's water polo, ranked sixth nationally in the final coaches' poll, turned in their best record in years. There were All-American performances in football and women's water polo.



Men's basketball, football, women's swimming, women's volleyball and women's water polo players competed in national team or individual national competitions. The 2007 season marked the second year in a row a Spartan won the Western Athletic Conference women's golf individual title.



Tom Bowen is a widely-known and highly-effective athletics adaministrator. He was named to the San Jose Mercury News' 2008 Top-25 Most Powerful Sports Figures in the Bay Area.

### He has appointed new head coaches in football, men's basketball, women's basketball, men's golf, women's golf, women's swimming and diving, softball, women's softball, women's cross country and women's volleyball. In 2005-06, San Jose State won the Western Athletic Conference women's golf championship, recorded its highest finish ever at a NCAA regional championship in women's gymnastics, produced seven teams out of 16 with its best conference finish in years, and had WAC "Coaches of the Year" in women's golf and softball.

#### EXPERIENCED PROFESSIONAL

Bowen came to San Jose State after serving three years as the Director of Community Affairs for the San Francisco 49ers of the National Football League. He directed all of the team's fund-raising activities and was responsible for alumni and current player participation in the community. Also serving as the executive director of the 49ers Foundation, San Francisco was the first NFL franchise to implement an annual giving program.

His Division I experience at the col-

legiate level includes athletics administration positions at the University of California and Saint Mary's College in Moraga, Calif. As an assistant and associate director of athletics at the University of California from July 2000 through September 2002, he was responsible for athletic fund-raising. Bowen was credited with developing the first comprehensive planned giving program for the Golden Bears.

At Saint Mary's College, he was the Director of Foundations and Corporate Relations from May 1995 to January

1997 before being appointed to an associate director of athletics position by the president of the college. His grant proposal acumen helped raise \$6.1-million in academic funding for the institution. From January 1997 through April 2000, he managed the athletics department's budget, directed a corporate sponsorship program and interacted with the academic senate, faculty and university personnel on student-athlete issues.

His first professional leadership appointment in athletics was at De La Salle High School in Concord, Calif. From 1987 through 1995, he held the positions of assistant football coach and athletics director.

### **EDUCATION & COMMUNITY**

He is a Level 2 certified member of the College Athletic Business Management Association (CABMA), the National Association of Collegiate Directors of Athletics (NACDA) and the National Society of Fund Raising Executives.

The 1983 graduate of the University of Notre Dame played high school football at Moreau High in Hayward, Calif. He majored in theology/sociology and spent six years studying for the priesthood with the Holy Cross Fathers. Bowen went on to earn a master's degree in administration/education from the University of San Francisco in 1990.

An active member of the Bay Area community, he was named to the 2008 San Jose Mercury News' Top-25 Most Powerful Sports Figures in the Bay Area. He serves on the board of the San Jose Sports Authority. He is an adjunct professor at the University of San Francisco School of Sports Management and at San Jose State University's Department of Kinesiology where he teaches sports management classes. As a senior faculty member of the Capital Campaign Institute based in Minneapolis, Minn., from 1996 through 2002, he is a frequent guest lecturer at several Bay Area university campuses. Bowen continues to speak before major corporations headquartered locally on the topics of leadership, management and motivation.

The Denver, Colo., native and his wife, Mia, are the parents of three children: sons, Andrew and Peter, and, daughter, McKenna.



Under Bowen's leadership, basketball is on the rise at San Jose State. The University is hosting 2010 NCAA Men's Basketball First and Second Round Regional games at the HP Pavilion.

Bowen's vision for student-athlete success and excellence led to the creation of a Student Success Services component. Academic Progress Rate (APR) scores as measured by the NCAA have risen steadily under his watch.

# **Athletics Administration**

Vince Otoupal Senior Associate Athletics Director



Senior Associate Athletics Director for Development and Donor Relations, Vince Otoupal oversees aspects of San Jose State Athletics' revenue generation opportunities associated with fund-raising and development.

Otoupal, the department's sport supervisor for Spartan baseball, was promoted to his current position in 2007. He came to San Jose State as an associate athletics director in 2005 from the Stanford Athletics Department where he worked two stints for the Cardinal, 1998-2000 and 2002-05. Otoupal served as the Director of the Buck-Cardinal Club and Annual Giving, as a Major Gift Officer, and Project Manager for the acquisition of the Stanford Red Barn - Stanford's equestrian center.

As a M.B.A. student at the University of Oregon's Warsaw Sports Marketing Center, Otoupal was a consultant analyzing PAC-10 financial trends for the University of Oregon Athletics Department (2001-02).

An outside linebacker for the Stanford football team, he redshirted the 1988 season when former San Jose State coaching great Jack Elway was the Cardinal head coach. He went on to be a four-year letterwinner (1989-92) and Captain of Special Teams. Otoupal played for Spartan legend and Stanford coach Bill Walsh his senior season.

Following graduation, he joined the United States Marine Corps and achieved the rank of Captain in his five years of service as an infantry officer. Otoupal was awarded the Marine Corps' Certificate of Commendation and was a Recipient of the Navy and Marine Corps Achievement Medal.

The 1993 Stanford graduate majored in political science and organizational behavior. He earned his M.B.A. from the University of Oregon in 2002.

Otoupal is a member of NAADD (National Association of Athletic Development Directors), NACDA (National Association of Collegiate Directors of Athletics), and the AFP (Association of Fund-raising Professionals).

He and his wife, Brady, are the parents of one son and reside in San Jose.

## Stacy Martin Senior Associate Athletics Director



San Jose State alumna, Stacy Martin was promoted to the position of Senior Associate Athletics Director/Chief Operating Officer in June 2008. Martin also begins the current academic year as the department's Senior Woman Administrator.

Having served the university in increasingly progressive and vital administrative roles, she recently was the Associate Athletics Director for Business and Finance. For two full years and part of a third, Martin had fiscal oversight for the department's \$20-million annual budget that includes 16 sports, 28 departments and 115 employees. In a first for the Spartans, San Jose State finished each of the last three academic years with a budget surplus.

Martin's professional career started as a San Jose State ticket office employee in 2002. She moved to the business office in January 2003 and was promoted to Athletics Business Manager in 2004. In 2006, she was named an associate athletics director.

She is a member of NACDA (National Association of College Directors of Athletics), CABMA (College Athletic Business Management Association), Beta Gamma Sigma (International Honors society for studies in Business), WISC (Women In Sports Careers), NACWAA (National Association Of Collegiate Women Athletic Administrators) and the Golden Key International Honor Society.

Additionally, Martin is a graduate of the Sports Management Institute – a collaboration of the Universities of Southern California, Notre Dame and North Carolina. The Sports Management Institute provides a specialized executive management program for sports management professionals.

At the conference level, Martin is San Jose State's representative on the Western Athletic Conference finance, championships, gender equity and code book committees.

A four-time letterwinner and former captain of the Spartan women's gymnastics team, Martin has bachelor's and master's degrees from San Jose State University. The 2002 graduate majored in business administration and corporate financial management. She earned an M.B.A. in finance in 2005. While an undergraduate, Martin was recognized by "Who's Who Among Students" for her scholarship, leadership and service to the campus and community.

## **Athletics Administration**



Tom Hastings Associate Athletics Director



Tom Hastings joined the San Jose State Athletics Department staff October 9, 2006 as Associate Athletics Director for Media Services. Now as the Associate Athletics Director for Communications, Hastings supervises all of the department's broadcast services and the sports information staff that coordinates communication, media services, and public relations for San Jose State's 16 Division I sports. He also oversees the department's video operations, marketing, official website (www.sjsuspartans.com), handles football scheduling and is a sport supervisor for women's water polo, women's swimming and diving and women's volleyball.

In March of 2007, Hastings was part of the San Jose State team that conducted the NCAA Men's Basketball Championship San Jose Regional at the HP Pavilion in San Jose. San Jose State will again serve as a host institution for the 2010 NCAA Men's Basketball Championship (first and second rounds).

Prior to joining the staff at San Jose State, Hastings served as the director of marketing for the National Strength and Conditioning Association (NSCA) in Colorado Springs, Colo. In that role, he directed all the marketing, public relations, merchandising, advertising, sponsorship and internet operations for the worldwide membership-based association.

Hastings spent seven years with the San Francisco 49ers as communications manager and manger of internet services. With the 49ers he assisted in the creation and implementation of the 49ers public relations departmental policies, procedures, and operational guidelines, served as a liaison between local and national media, and 49ers players, coaches, management and staff, and helped supervise the public relations staff.

Prior to his tenure with the 49ers, Hastings served as the assistant director of athletic media relations at his alma mater, the University of California, Santa Barbara.

He is a member of CoSIDA, the Football Writers Association of America (FWAA), and the United States Basketball Writers Associaton (USBWA).

Hastings and his wife are the parents of three children.

### San Jose State Fight Song

(performed after a victory in front of the Spartan fans) Fight on for dear old San Jose State Fight on for victory!

We are with you in every way No matter what the price may be!

Onward for Sparta noble and true Fight hard in everything you do!

And so we'll Fight! (RAH!) Win! (RAH!) March onward down the field and we will win the day!

## Ken McDonald Associate Athletics Director



en McDonald, an administrator in the San Jose State Athletics Department since 2005, is an Associate Athletics Director for Advancement and the Executive Director of the Spartan Foundation.

He originally joined the Spartans staff as an Assistant Athletics Director to head up corporate sales. In 2006, he shifted his focus to the Spartan Foundation - the fund raising arm for San Jose State University student-athlete scholarships. Faced with an economically-challenged environment, volunteer drive workers under his leadership still raised an unprecedented \$2.8million plus over the last two years for the university's 400-plus member student-athlete population.

McDonald also has a history of successful revenue generation in the private sector. He was a development consultant for the Boys & Girls Club of Oakland, Calif., and McDonald Construction Services in Pleasanton, Calif. McDonald worked in sales, promotions and marketing for two Northern Californiabased brewing companies. He also was the founder and president of Gamut, Inc., a commercial, industrial and residential construction company. More than \$3.0-million per year came into these companies as a result of his sales and fund-raising acumen.

The graduate of Stanford University majored in English and earned a master of science degree in wildland resource science from the University of California, Berkeley. While at Stanford, he played on the 1966 freshman football team and was a member of the 1970 national championship rugby team.

McDonald and his wife, Terry, reside in Pleasanton, Calif.

San Jose State Alma Mater - Hail, Spartans, Hail! (performed only at Homecoming) Hail, Spartans, Hail! Hail, Gold, Blue and White!

We pledge our hearts and hands to keep thy colors ever bright.

Forward we go! We will not fail!

Sing to our Alma Mater, Hail!, Hail!, Hail!



# **Athletics Staff & Head Coaches**



DREW AGBAY Student Success Services



MICHAEL BEAUBIEN Director of Marketing & Ticketing



DR. BILL CAMPSEY NCAA Faculty Representative



MIKE CHISHOLM Assistant Athletics Director/ Broadcasting



BEN COBIAN Strength & Conditioning



DARREN

COELHO

Assistant Athletics

Director/

Ticket Operations



EILEEN DALEY Assistant Athletics Director/ Academics



LAUREL DeMARIA Stewardship & Events Coordinator



AARON DYES Business Operations



JORDAN FRIEDMAN Spartan Sports Properties



DOGA GUR Sports Information



R DR. DAN tion HABER Team Physician



DR. MICHAEL HENEHAN Team Physician



CHRIS HOLDER Director of Strength & Conditioning



LIZ JARNIGAN Student Success Services Director



Sports Information

Director

MIKE LANE Equipment



JEREMY LAYPORT Strength & Conditioning



PAUL LEUNG Business Operations



BRIAN

**McKINNELL** 

Spartan Sports

Properties



JENNIFER MILLER Compliance



MATT MILLER Business Operations



PAULA MINKLEIN Spartan Foundation



DR. ROBERT NISHIME Team Physician



DOUG OSUMI Video Coordinator



JOHN RALSTON WHITNEY Special Assistant ROTROCK Student Services Coordinator



SCOTT SHAW Head Athletic Trainer

## **Athletics Staff & Head Coaches**





CHRIS SKIDMORE **Ticket Operations** 



JODY SMITH Assistant Athletics Director/Facilities & Operations



SANDI SMITH Student Success Services

MATT WITTY

Director/

Business &

Finance



JULIE STANSBERRY Project Coordinator



RICHARD STERN Sports Information



THOMAS

Athletic Training



AMY VILLA Sports Information



**JUSTIN** WEAVER Equipment Manager



JASON WIRE Athletic Training



AUGIE ARGABRIGHT Assistant Athletics Women's Cross Country Head Coach



JEFF ARGABRIGHT Men's Cross Country Head Coach



OSCAR CRESPO Women's Volleyball Head Coach



PAM DeCOSTA Women's Basketball Head Coach



**JOHN** DORMANN Women's Golf Head Coach



SAGE HOPKINS Women's Swimming & Diving Head Coach



**JOHN** KENNADAY Men's Golf Head Coach



**JEFF** LEIGHTMAN Women's Soccer Head Coach



GEORGE NESSMAN Men's Basketball Head Coach



ANH-DAO

NGUYEN-

CHURCH

Women's Tennis

Head Coach



SAM PIRARO Baseball Head Coach



GARY ST. CLAIR Men's Soccer Head Coach



DICK TOMEY Football Head Coach



LOU TULLY Women's Water Polo Head Coach



Softball Head Coach



PETER TURNER WAYNE WRIGHT Women's **Gymnastics** Head Coach





## **Contact Directory (Area Code is 408)**

### **University Administration** Dr. Bill Campsey, NCAA faculty representative Athletics Administration Linda Ozaki, administrative assistant Vince Otoupal, senior associate athletics director/development & donor relations (vince.otoupal@sjsu.edu). . . . . . 924-1739 Stacy Martin, senior associate athletics director/chief operating officer/senior woman administrator Tom Hastings, associate athletics director/communiciations Ken McDonald, associate athletics director/advancement (ken.mcdonald@sjsu.edu)......924-1198 Mike Chisholm, assistant athletics director/broadcasting (mchishol@email.sjsu.edu)......924-1244 Darren Coelho, assistant athletics director/ticket operations Jody Smith, assistant athletics director/events & Eileen Daley, assistant athletics director/academics Matt Witty, assistant athletics director/business operations Administrative Support Staff Michael Beaubien, director of marketing & ticketing. . 924-1727 Laurel DeMaria, stewardship & events coordinator ...924-1692 Whitney Rotrock, student services coordinator...... 924-1349 Media Relations (FAX - 924-1291) Tom Hastings, associate athletics director/communications Lawrence Fan, sports information director Amy Villa, associate sports information director Doga Gur, assistant sports information director (doga.gur@sjsu.edu)......924-1211 Richard Stern, sports information assistant Spartan Ticket Office (Toll Free - 1-877-SJSUTIX) Darren Coelho, assistant athletics director/ticket operations **Spartan Sports Properties** Brian McKinnell (bmckinnell@spartansportsproperties.com) Jordan Friedman (jfriedman@spartansportsproperties.com)

#### Sports Medicine/Medical Staff

924-1297
995-5453
297-3484
293-5807

#### Strength & Conditioning

Chris Holder, director	. 924-1304
Jeremy Layport, assistant coach	. 924-1392
Ben Cobian, assistant coach	. 924-1304

#### Student Success Services

Liz Jarnigan, director	924-1537
Drew Agbay, academic advisor	924-1576
Sandi Smith, academic advisor	924-2040

#### Football Office (FAX - 924-1169)

Football Office (FAX - 924-1169)					
Dick Tomey, head coach (dick.tomey@sjsu.edu)924-1266					
Marcus Arroyo, co-offensive coordinator/quarterbacks coach					
(marcus.arroyo@gmail.com)					
Kent Baer, linebackers coach (kbaer51@yahoo.com)924-1277					
Brent Brennan, receivers coach/special teams coordinator					
(bbrennan@email.sjsu.edu)					
Keith Burns, defensive coordinator/defensive backs coach					
(kburns119@hotmail.com)					
Kinji Green, defensive ends coach					
(leinii1182@hotmail.com) 024.1207					
(kinji1182@hotmail.com)					
Ken Margerum, wide receivers coach					
(km2882@yahoo.com)					
Steve Morton, offensive coordinator/offensive line coach					
(steve.morton@sjsu.edu)					
Charles Nash, running backs coach					
(sweetscn@hotmail.com) 924-1279					
Joe Salave'a, defensive line coach					
(joseph.salavea@sjsu.edu)					
Bryan McGinnis, graduate assistant – offense					
(bryan.mcginnis@sjsu.edu)					
Ezekiel Staples, graduate assistant – defense					
(zeketwo26@yahoo.com)					
Wendy Dunn, coordinator of football operations					
(wendy.dunn@sjsu.edu)					
Mayur Chaudhari, operations assistant					
(mayurc19@hotmail.com)					
Lisa Vlay, administrative assistant					
(lisa.vlay@sjsu.edu)					
John Ralston, special assistant					
Head Coaches					
Augie Argabright (15th year), women's cross country 924-1465					
Jeff Argabright (1st year), men's cross country 924-1465					
Oscar Crespo (2nd year), women's volleyball 924-1242					
Pam DeCosta (2nd year), women's basketball 924-1241					
John Dormann (4th year), women's golf					
Sage Hopkins (4th year), women's swimming 924-1225					
John Kennaday 4th year), men's golf					
George Nessman (4th year), men's basketball					
Anh-Dao Nguyen-Church (17th year), women's tennis 924-1327					
Sam Piraro (22nd year), baseball					
Jeff Leightman (1st year), women's soccer					
Gary St. Clair (19th year), men's soccer					
Dick Tomey (4th year), football					
Lou Tully (13th year), women's water polo					
Peter Turner (3rd year), softball					
Wayne Wright (8th year), women's gymnastics924-1253					
wayne wingin (our year), women's gymnastics924-1590					

# **Network TV History/Broadcast Information**





### **Regular Season Network TV**

Sept. 27, 1975 at Stanford Stanford 36-34 (W) ABC-TV Nov. 15, 1975 at Spartan Stadium San Diego State 31-7 (W) ABC-TV Dec. 3, 1977 at Spartan Stadium San Diego State 37-34 (L) ABC-TV Sept. 22, 1979 at Spartan Stadium California 13-10 (L) ABC-TV Sept. 13, 1980 at Washington State Washington State 31-26 (W) ABC-TV Sept. 26, 1981 at California California 27-24 (W) ABC-TV Oct. 3, 1981 at Fresno State Fresno State 65-33 (W) ABC-TV Oct. 17, 1981 at Spartan Stadium Cal State Fullerton 45-23 (W) **ESPN** Sept. 18, 1982 at Stanford Stanford 35-31 (W) CBS-TV Oct. 2, 1982 at California California 26-7 (L) ABC-TV Nov. 19, 1983 at Arizona State Arizona State 24-17 (L) TBS Oct. 3, 1985 at Spartan Stadium Cal State Fullerton 20-18 (L) **ESPN** Nov. 7, 1985 at Long Beach Long Beach State 37-22 (L) **ESPN** Oct. 17, 1987 at Fresno State Fresno State 20-16 (W) **ESPN** Oct. 24, 1987 at Spartan Stadium UNLV 48-24 (W) **ESPN** Nov. 2, 1996 at Spartan Stadium San Diego State 49-20 (L) ABC-TV Oct. 25, 1997 at Spartan Stadium Air Force 25-22 (W) ESPN2 Oct. 16, 1999 at Rice 49-7 (L)Fox Sports Net Rice Nov. 4, 2000 at Spartan Stadium TCU 27-24 (W) ESPN2 Aug. 23, 2003 at Spartan Stadium Grambling State 29-0 (W) ESPN2 Nov. 13, 2004 at Spartan Stadium **Boise State** 56-49 (L-2OT) ESPN2 Oct. 22, 2005 at Spartan Stadium 30-23 (L) ABC-TV Nevada Oct. 21, 2006 at Nevada Nevada 23-7 (L) ABC-TV Oct. 12, 2007 at Spartan Stadium 42-35 (L-2OT) ESPN Hawai'i



### 2008 Television Schedule (as of July 1)

DateOpponentCarrierAir timeOct. 24Boise StateESPN26:00 p.m.Nov. 21Fresno StateESPN26:30 p.m.Pacific time listedfor all telecasts.Times and schedule subject to change.



MIKE CHISHOLM Play-by-Play

KEVIN RICHARDSON Analyst







### 2008 Radio Broadcast Schedule

Date	Opponent	Air time
Aug. 30	vs. UC Davis	4:30 p.m.
Sept. 6	at Nebraska	TBA
Sept. 13	vs. San Diego State	4:30 p.m.
Sept. 20	at Stanford	6:30 p.m.
Sept. 27	at Hawai'i	8:30 p.m.
Oct. 11	vs. Utah State	4:30 p.m.
Oct. 18	at New Mexico State	4:30 p.m.
Oct. 24	vs. Boise State	5:30 p.m.
Nov. 1	at Idaho	1:30 p.m.
Nov. 8	vs. Louisiana Tech	4:30 p.m.
Nov. 15	at Nevada	12:30 p.m.
Nov. 21	vs. Fresno State	6:00 p.m.

Pacific time listed for all broadcasts

### Spartan Radio Network

Mike Chisholm, director of broadcasting at San José State, and Kevin Richardson form the Spartan Radio Network team in 2008. Chisholm enters his ninth season as the team's play-byplay voice. Richardson, a linebacker for the 1985 through 1988 Stanford football teams coached by San Jose State Hall of Famer Jack Elway, joins the team after six seasons broadcasting football games throughout Central California.

Broadcasts begin 30 minutes before kickoff and conclude with a post-game show featuring head coach Dick Tomey.

The network is headed by KLIV (1590 AM, San José), now in its 17th season as the flagship station, and includes affiliates KWSX (1280 AM, Modesto/ Stockton) and KION (1460 AM Salinas). Broadcasts also are available on a subscription basis through www.sjsuspartans.com and Yahoo!Broadcast.

### **Internet Broadcasts**



All San Jose State football radio broadcasts are available in the Gold Zone. Log on to www.sjsuspartans.com and click on the Gold Zone icon on the home page.



## **Media** Notes

### **Office Location**

The sports information office is located at 1393 S. 7th Street on the corner of 7th St. and Alma Ave. Parking and work space for the media are available.

### **Credential Requests**

Credentials are limited to working press filing game stories, accredited media members, and personnel assigned by the sports information office. Requests should be directed to Tom Hastings, Associate Athletics Director for Communications.

#### **Press Box**

The Spartan Stadium press box is located on the 7th Street side of the stadium and is an open-air facility. Carry a jacket with you. The press box remains open three hours after each contest.

### **Game Day Parking**

Media parking is located in Lot 1, located on 7th and Humboldt streets. Media parking passes for home games are issued by the media relations office.

#### **Photographers**

Passes are issued to newspapers, wire services, video crews and team photographers. NCAA rules limit photographers to a wide area behind the restraining line around the playing field and outside the 25-yard lines.

### **Play-by-Play Television**

Contact Tom Hastings in writing at least 30 days prior to a game concerning video play-by-play of San José State University home football games.

#### **Radio Broadcasts**

The radio broadcast booth for the designated official flagship station of the visiting team at Spartan Stadium is Box B on the mezzanine level of the press box and has space for five working individuals. ISDN and regular telephone service are provided.

### Production

Truck & Satellite Uplink Parking Production truck and satellite uplink parking is on the 7th street side of the stadium.



Arrangements must be made to park a truck overnight inside Spartan Stadium.

#### Scouts

Space limitations prohibit seating in the press box for scouting purposes.

### **Spotters & Statisticians**

Requests for spotters and/or statisticians should be placed two weeks prior to the given contest.

#### **Statistics & Services**

Game statistics, play-by-play accounts and post-game quotes are compiled and distributed. FAX service is available. A meal is available two hours before kickoff.

### **Team Practices**

During the season, the Spartans practice in the morning. Inperson, post-practice interview opportunities with the studentathletes, generally, occur at approximately 9:30 a.m. on Tuesdays and Wednesdays depending on class schedules. Please contact the media relations office in advance with an interview request.

#### **Telephone Lines & Wireless Internet**

Nine telephone lines and wireless internet are available for the working media in the press box area.

### Travel & Lodging

Mineta San Jose International Airport is a 15-minute drive to Spartan Stadium. Alaska, American, Continental, Delta, Frontier, Hawaiian, Horizon, Jet Blue, Northwest, Southwest, United and US Air are major domestic carriers with daily flights into San Jose. San Francisco and Oakland International Airports are 45minute freeway drives to San Jose State University.

The Wyndham Hotel, 1350 N. First Street, San Jose, CA 95112 (408-453-6200) is a San Jose State University athletics corporate partner. This Wyndham property provides complimentary airport shuttle service from Mineta International Airport and is a 10-minute street drive away from Spartan Stadium.

#### Weekly Press Conference

Coach Dick Tomey and selected team members will participate in a weekly news conference at the Simpkins Stadium Center. The first press conference is Mon., Aug. 25. Call (408) 924-1217 for more details.

#### Weekly WAC Teleconference

Coach Dick Tomey participates in the weekly Western Athletic Conference's Monday teleconference beginning Aug. 25 through Nov. 24 (except Labor Day Weekend when the call takes place Tuday, September 1). Telephone number is (913) 312-9303. Replay begins at 2:00 p.m. (PT) and can be accessed by calling (719) 457-0820.

9:30 a.m. (PT) Dave Chaffin, WAC
9:32 a.m. (PT) Hawai'i
9:39 a.m. (PT) Louisiana Tech
9:46 a.m. (PT) New Mexico State
9:53 a.m. (PT) Utah State
10:00 a.m. (PT) Idaho
10:07 a.m. (PT) San José State
10:14 a.m. (PT) Nevada
10:21 a.m. (PT) Boise State
10:28 a.m. (PT) Fresno State
10:35 a.m. (PT) WAC Commissioner

### Weekday Telephone Interviews

Players are available for telephone interviews. Requests should be made two days in advance. Out-of-town telephone interviews with players originate from the media relations office at a mutually-convenient time.

# **Media Directory**



### **NEWSPAPERS**

San José Mercury News, 750 Ridder Park Dr., San José, CA 95190. (408) 920-5354, (408) 920-5244 (FAX). www.mercurynews.com. Mark Purdy, Ann Killion, Tim Kawakami (Columnists), Laurence Miedema (Beat), Jon Wilner (College beat).

*San Francisco Chronicle*, 901 Mission St., San Francisco, CA 94103. (415) 777-7201, (415) 543-3754 (FAX). www.sfgate.com. Ray Ratto, Gwen Knapp (Columnists), Jake Curtis (College beat).

*The Alameda Newspaper Group,* 4770 Willow St., Pleasanton, CA 94588. (800) 488-2070, (925) 416-4874 (FAX). www.angnewspapers.com. Carl Steward, Monte Poole (Columnists).

*Contra Costa Times*, 2630 Shadelands Dr., Walnut Creek, CA 94598. (925) 943-8591, (925) 943-6150 (FAX). www.contracostatimes.com. Gary Peterson (Columnist), Jonathan Okanes (College beat).

San Francisco Examiner, 450 Mission St., San Francisco, CA 94105. (415) 359-2728, (415) 359-2795 (FAX). www.sfexaminer.com.

Santa Cruz Sentinel, 207 Church St., Santa Cruz, CA 95061. (831) 423-4248, (831) 429-9620 (FAX). www.santacruzsentinel.com. Jim Seimas.

*Spartan Daily*, San José State University, San José, CA 95192. (408) 924-3280, (408) 924-3237 (FAX).

### RADIO

*KLIV-AM* (Flagship station), P.O. Box 995, San José, CA 95109. www.kliv.com.

*KCBS-AM*, 865 Battery Street, San Francisco, CA 94111. (415) 765-4062, (415) 765-4080 (FAX). www.kcbs.com. Hal Ramey (Sports director), Steve Bitker, Dave Lewis, John Shrader.

*KGO-AM*, 900 Front St., San Francisco, CA 94111. (415) 954-8142, (415) 954-8686 (FAX). www.kgo.com. Rich Walcoff, Ken Dito.

*KNBR 680-AM*, 55 Hawthorne St., 11th floor, San Francisco, CA 94111. (415) 995-6807, (415) 995-6835 (FAX). www.knbr.com. Ralph Barbieri, Rod Brooks, Damon Bruce, Bob Fitzgerald, Brian Murphy, Gary Radnich, Tom Tolbert (weekday talk hosts).

*KSJS-FM,* San José State University, San José, CA 95192. (408) 924-4548, (408) 924-4583 (FAX). www.ksjs.org.



### **TELEVISION**

*KNTV-TV*, 2450 N. First St., San José, CA 95131. (408) 432-4765, (408) 432-4425 (FAX). www.nbc11.com. Roger Mathai (Sports director), Laurence Scott.

*KRON-TV*, 1101 Van Ness Ave., San Francisco, CA 94109. (415) 561-8981, (415) 561-8136 (FAX). www.kron.com. Gary Radnich (Sports director), Vernon Glenn.

*KPIX-TV*, 855 Battery St., San Francisco, CA 94111. (415) 765-8675, (415) 765-8973 (FAX). www.kpix.com. Dennis O'Donnell (Sports director), Kim Coyle.

*KGO-TV*, 900 Front St., San Francisco, CA 94111. (415) 954-7934, (415) 956-6402 (FAX). www.kgo.com. Larry Beil (Sports director), Mike Shumann.

*KTVU-TV*, 2 Jack London Sq., Oakland, CA 94607. (510) 874-0254, (510) 451-2610 (FAX). www.ktvu.com. Mark Ibanez (Sports director), Joe Fonzi, Fred Inglis.

*KSBW-TV*, P.O. Box 81651, Salinas, CA 93912. (831) 424-1198, (831) 424-0124 (FAX). www.ksbw.com. Dennis Lehnen (Sports director).

*Update TV*, San José State University, San José, CA 95192. (408) 924-3250.

### **NEWS SERVICES**

*Associated Press*, 303 Second St., Suite 680N, San Francisco, CA 94107. (415) 495-1708, (415) 495-4967 (FAX). www.ap.org. Greg Beacham (Sports editor), Janie McCauley, Rick Eymer.



TOM HASTINGS Associate Athletics Director/ Communications



LAWRENCE FAN Sports Information Director



AMY VILLA Associate Sports Information Director



DOGA GUR Assistant Sports Information Director



RICHARD STERN Sports Information Assistant



# **Opponents' Composite Schedule**

	UC DAVIS	NEBRASKA	SAN DIEGO STATE	STANFORD	HAWAI'I	UTAH STATE	NEW MEXICO STATE	BOISE STATE	IDAHO	LOUISIANA TECH	NEVADA	FRESNO STATE
Aug. 30	at San Jose State	WESTERN MICHI- GAN	CAL POLY	OREGON STATE (8/28)	at Florida	at UNLV		IDAHO STATE	at Arizona	MISS. STATE	GRAM- BLING STATE	at Rutgers (9/1)
Sept. 6	at Central Arkansas	SAN JOSE STATE	at Notre Dame	at Arizona State	WEBER STATE	at Oregon	NICHOLLS STATE		IDAHO STATE	at Kansas	TEXAS TECH	
Sept. 13	PORT- LAND STATE	NEW MEXICO STATE	at San Jose State	at TCU	at Oregon State	UTAH	at Nebraska	BOWLING GREEN	WESTERN MICHI- GAN		at Missouri	WISCON- SIN
Sept. 20	at Montana			SAN JOSE STATE		IDAHO	at UTEP	at Oregon	at Utah State	SE LOUISIANA		at Toledo
Sept. 27	at North- eastern	VIRGINIA TECH	IDAHO	at Washington	SAN JOSE STATE		NEW MEXICO		at San Diego State		at UNLV	at UCLA
Oct. 4	NORTHERN COLORADO	MISSOURI	at TCU	at Notre Dame	at Fresno State	BRIGHAM YOUNG (11/3)		LOUISIANA TECH (10/1)	NEVADA	at Boise State (10/1)	at Idaho	HAWAI'I
Oct. 11	SOUTHERN UTAH	at Texas Tech	AIR FORCE	ARIZONA	LOUISIANA TECH	at San Jose State	at Nevada	at Southern Mississippi	at Fresno State	at Hawai'i	NEW MEXICO STATE	IDAHO
Oct. 18	IONA	at Iowa State	at New Mexico	at UCLA	at Boise State (10/17)	at Nevada	SAN JOSE STATE	HAWAI'I	at Louisiana Tech	IDAHO	UTAH STATE	
Oct. 25	NORTH DAKOTA	BAYLOR	COLORADO STATE		NEVADA	FRESNO STATE	at Idaho	at San Jose State (10/24)	NEW MEXICO STATE	at Army	at Hawai'i	at Utah State
Nov. 1		at Oklahoma	at Wyoming	WASH- INGTON STATE	at Utah State	HAWAI'I	BOISE STATE	at New Mexico State	SAN JOSE STATE	FRESNO STATE		at Louisiana Tech
Nov. 8	SACRA- MENTO STATE	MISSOURI	at Brigham Young	at Oregon	at New Mexico State	at Boise State	HAWAI'I	UTAH STATE		at San Jose State	at Fresno State (11/7)	NEVADA (11/7)
Nov. 15	at Cal Poly	at Kansas State	UTAH	USC		at Louisiana Tech	at Fresno State	at Idaho	BOISE STATE	UTAH STATE	SAN JOSE STATE	NEW MEXICO STATE
Nov. 22	at San Diego		UNLV	at California	IDAHO		LOUISIANA TECH	at Nevada	at Hawai'i	at New Mexico State	BOISE STATE	at San Jose State (11/21)
Nov. 29		COLORADO (11/28)			WASH. STATE (11/29) CINCINNATI (12/6)	NEW MEXICO STATE	at Utah State	FRESNO STATE (11/28)		NEVADA	at Louisiana Tech	at Boise State (11/28)