JASON MARTIN SENIOR OF

ZACK JONES SOPHOMORE RHP/INF

> BLAKE MCFARLAND SENIOR RHP

2011 SAN JOSE STATE



20



Table of Contents

Quick Facts	1
Roster Information	2-3
Head Coach Sam Piraro	4-7
All-Time Coaching Records	8
Coaching & Support Staff	9-12
2011 Spartans	13-35
2000 College World Series	36
NCAA Postseason	37
Jack Gifford Memorial Tournament	
2010 Review	
2010 WAC Review	42
Year-By-Year Final WAC Standings	43
WAC Tournament	
Awards, Honors & Records	45-66
Individual Awards and Honors	46-48
Letterwinners	49-52
Record Book	53-57
All-Time Series Records	58
Year-By-Year Results Since 1987	59-65
San Jose State Baseball Hall of Fame	66
City of San Jose	
Director of Athletics Tom Bowen	70-71
Interim President Don W. Kassing	
San Jose State University	
San Jose Municipal Stadium/Blethen Field	
Culture of Champions	76-77
Strength & Conditioning	78
Jeff Garcia Hall of Champions	
Media Information	

Credits

The 2011 San Jose State University baseball media guide was produced by the schools sports information department.

Cover designs by Michael Beaubien.

Front and back cover photography by Terrell Lloyd and Brad Kupper.

Inside photography by Terrell Lloyd, Brad Kupper, Damon Tarver, Ron Fried, Bob Bain, Wayne Salvatore, Kyle Chesser, Doga Gur, the Western Athletic Conference and the San Jose Convention and Visitors Bureau.

Inside front photography courtesy of Mahoning Valley Scrappers (Kyle Bellows); Mark Morand, Mainframe Photography (David Berner); San Francisco Giants (Kevin Frandsen), Casper Ghosts (Trevor Gibson), Michael Zagaris, Oakland Athletics (Brad Kilby), Salt Lake Bees (Gary Patchett), Vancouver Canadians (Max Peterson) and Lansing Lugnuts (Ryan Shopshire).

To obtain a copy by mail, please send a check for \$10.00 to cover handling and first class postage to: Sports Information Office, San Jose State University, One Washington Square, San Jose, CA 95192-0062.

San Jose State does not discriminate on the basis of race, color, religion, national origin, sex, sexual orientation, marital status, pregnancy, age, disability, disabled veteran's or Vietnam veteran's status. This policy applies to all San Jose State student and staff programs and activities. Questions regarding this policy should be directed to the Director of the Office of Equal Employment Opportunity/Affirmative Action, SJSU, San Jose, CA 95192, (408) 924-1115.

Baseball Quick Facts

Location:	San Jose, Calif.
Enrollment:	
Founded:	
Affiliation:	NCAA Division I
Conference:	Western Athletic
Nickname:	Spartans
Colors:	Gold, White & Blue
Interim President:	
NCAA Faculty Representative:	Bill Campsey
Director of Athletics:	
Sr. Associate Athletics Director/Bas	eball Admin.: John Poch

Head Coach:
Career Record/Record at SJSU:749-577-6, 23 Seasons
Associate Head Coach:
Assistant Coach:
Jeff Pritchard (4rd Season, San Francisco, 2000)
Volunteer Assistant Coach:
Coordinator of Operations:
Jason Piraro (6th Season, San Jose State, 2010)
Graduate Assistant Athletic Trainer:Andrew Peters
Equipment Manager:Justin Weaver
Administrative Assistant:

2010 Overall Record:
2010 WAC Record/Finish:
2010 Postseason:
Key Returnees:
Jason Martin, OF, .373, 46 R, 88 H, 13 2B, 23 RBI
Zack Jones, INF/RHP, .310, 4 HR, 3.73 ERA, 5-1, 5 SV
2010 WAC Freshman of the Year
Blake McFarland, RHP, 3.62 ERA, 7-4, 99.1 INS, 71K, 3 CG
2011 Preseason WAC Pitcher of the Year
Tim Quiery, OF, .344, 26 R, 54 H, 7 2B, 25 RBI
Key Losses:
Karson Klauer, INF, .316, 31 R, 75 H, 12 2B, 7 HR, 43 RBI
Home Fields (Capacity):
Blethen Field (500)
Municipal Field Dimensions (L to R):320-365-390-365-320
Blethen Field Dimensions (L to R):
Blethen Field Record (10 Years):
Assistant Athletics Director/SID:Lawrence Fan
Sports Information Office Phone:
Assistant SID/Baseball Contact:Richard Stern
E-Mail:richard.stern@sjsu.edu
Office Phone:
Office Fax:
Athletics Department Phone:
Baseball Office Phone:
Baseball Office Fax:
Press Box Phone - Municipal Stadium:

ROSTER

NoName InfieldersPosB/THtWtYrHometownLast School32Anthony Bona1B/CR/R5-9210Jr.Union City, Calif.James Logan HS31Nick BorgIFL/R5-11180Sr.San Mateo, Calif.Cañada College25Matt CarrollIFR/R6-6238Fr.Gilroy, Calif.Valley Christian HS8Tyler ChristianIFR/R6-1180So.San Jose, Calif.Leigh HS14Craig HertlerIF/OFL/R5-10190Sr.San Jose, Calif.Branham HS30Matt LopezIF/OFL/R5-11195Fr.San Francisco, Calif.Saint Ignatius HS27Caleb NatovIFL/R6-2190Fr.San Jose, Calif.Valley Christian HS28Nick RossettaIFR/R6-8200Fr.San Jose, Calif.Valley Christian HS2Danny StienstraIFR/R6-2205Sr.Woodside, Calif.Saint Francis HS15Jacob ValdezIFL/R5-9180Fr.Tracy, Calif.Valley Christian HS20Michael DiRoccoCR/R6-0205Fr.Morgan Hill, Calif.Valley Christian HS20Michael DiRoccoCR/R6-2205Jr.Newport Beach, Calif.Valley Christian HS20Michael DiRoccoCR/R6-2<									
32Anthony BonaIB/C R/R 5-9210Jr.Union City, Calif.James Logan HS11Nick BorgIF L/R 5-11180Sr.San Mateo, Calif.Cañada College25Matt CarrollIF R/R 6-6238Fr.Gilroy, Calif.Valley Christian HS8Tyler ChristianIF R/R 6-1180So.San Jose, Calif.Leigh HS14Craig HertlerIF/OF L/R 5-10190Sr.San Jose, Calif.Branham HS30Matt LopezIF/OF L/L 5-11195Fr.San Francisco, Calif.Saint Ignatius HS27Caleb NatovIF L/R 6-2190Fr.Vallejo, Calif.Valley Christian HS28Nick RossettaIF R/R 6-8155Jr.San Jose, Calif.Valley Christian HS28Nick RossettaIF R/R 6-2200Fr.San Jose, Calif.Valley Christian HS2Danny StienstraIF R/R 6-2205Sr.Woodside, Calif.Saint Francis HS15Jacob ValdezIF L/R 5-9180Fr.Tracy, Calif.Tracy HSOther set20Michael DiRoccoC R/R 6-0205Fr.Morgan Hill, Calif.Valley Christian HS20Michael DiRoccoC R/R 6-2205Jr.Newport Beach, Calif.Valley Christian HS <tr< th=""><th></th><th></th><th><u>Pos</u></th><th><u>B/T</u></th><th><u>Ht</u></th><th><u>Wt</u></th><th><u>Yr</u></th><th><u>Hometown</u></th><th><u>Last School</u></th></tr<>			<u>Pos</u>	<u>B/T</u>	<u>Ht</u>	<u>Wt</u>	<u>Yr</u>	<u>Hometown</u>	<u>Last School</u>
11Nick BorgIF L/R 5-11180Sr.San Mateo, Calif.Cañada College25Matt CarrollIF R/R 6-6238Fr.Gilroy, Calif.Valley Christian HS8Tyler ChristianIF R/R 6-1180So.San Jose, Calif.Leigh HS14Craig HertlerIF/OF L/R 5-10190Sr.San Jose, Calif.Branham HS30Matt LopezIF/OF L/L 5-11195Fr.San Francisco, Calif.Branham HS27Caleb NatovIF L/R 6-2190Fr.Vallejo, Calif.Saint Ignatius HS27Caleb NatovIF L/R 6-2190Fr.Vallejo, Calif.Vallejo HS5Michael ReilingIF R/R 6-0200Fr.San Jose, Calif.Valley Christian HS28Nick RossettaIF R/R 6-0200Fr.San Jose, Calif.Branham HS2Danny StienstraIF R/R 6-2205Sr.Woodside, Calif.Saint Francis HS15Jacob ValdezIF L/R 5-9180Fr.Tracy, Calif.Valley Christian HS20Michael DiRoccoC R/R 6-0205Fr.Morgan Hill, Calif.Valley Christian HS20Michael DiRoccoC R/R 6-2205Jr.Newport Beach, Calif.Valley Christian HS20Michael DiRoccoC R/R		lders							
25Matt CarrollIFR/R6-6238Fr.Gilroy, Calif.Valley Christian HS8Tyler ChristianIFR/R6-1180So.San Jose, Calif.Leigh HS14Craig HertlerIF/OFL/R5-10190Sr.San Jose, Calif.Branham HS30Matt LopezIF/OFL/L5-11195Fr.San Francisco, Calif.Branham HS30Matt LopezIF/OFL/L5-11195Fr.San Francisco, Calif.Saint Ignatius HS27Caleb NatovIFL/R6-2190Fr.Vallejo, Calif.Valley Christian HS5Michael ReilingIFR/R6-2190Fr.Vallejo, Calif.Valley Christian HS28Nick RossettaIFR/R6-0200Fr.San Jose, Calif.Valley Christian HS2Danny StienstraIFR/R6-2205Sr.Woodside, Calif.Saint Francis HS15Jacob ValdezIFL/R5-9180Fr.Tracy, Calif.Tracy HSCatchers19Trevin CraigCR/R6-0205Fr.Morgan Hill, Calif.Valley Christian HS20Michael DiRoccoCR/R6-2205Jr.Newport Beach, Calif.Valley Christian HS20Michael DiRoccoCR/R6-2205Jr.Newport Beach, Calif.Ohlone College		Anthony Bona	1B/C		5-9			Union City, Calif.	-
8Tyler ChristianIFR/R6-1180So.San Jose, Calif.Leigh HS14Craig HertlerIF/OFL/R5-10190Sr.San Jose, Calif.Branham HS30Matt LopezIF/OFL/L5-11195Fr.San Francisco, Calif.Saint Ignatius HS27Caleb NatovIFL/R6-2190Fr.Vallejo, Calif.Vallejo HS5Michael ReilingIFR/R6-2190Fr.Vallejo, Calif.Valley Christian HS28Nick RossettaIFR/R6-0200Fr.San Jose, Calif.Branham HS2Danny StienstraIFR/R6-2205Sr.Woodside, Calif.Branham HS15Jacob ValdezIFL/R5-9180Fr.Tracy, Calif.Tracy HSCatchers19Trevin CraigCR/R6-0205Fr.Morgan Hill, Calif.Valley Christian HS20Michael DiRoccoCR/R6-2205Jr.Newport Beach, Calif.Valley Christian HS	11	Nick Borg	IF	L/R	5-11	180	Sr.	San Mateo, Calif.	Cañada College
14Craig HertlerIF/OFL/R5-10190Sr.San Jose, Calif.Branham HS30Matt LopezIF/OFL/L5-11195Fr.San Francisco, Calif.Saint Ignatius HS27Caleb NatovIFL/R6-2190Fr.Vallejo, Calif.Vallejo HS5Michael ReilingIFR/R5-8155Jr.San Jose, Calif.Valley Christian HS28Nick RossettaIFR/R6-0200Fr.San Jose, Calif.Branham HS2Danny StienstraIFR/R6-2205Sr.Woodside, Calif.Saint Francis HS15Jacob ValdezIFL/R5-9180Fr.Tracy, Calif.Tracy HSCatchers19Trevin CraigCR/R6-0205Fr.Morgan Hill, Calif.Valley Christian HS20Michael DiRoccoCR/R6-2205Jr.Newport Beach, Calif.Valley Christian HS	25	Matt Carroll	IF	R/R	6-6	238	Fr.	Gilroy, Calif.	Valley Christian HS
30Matt LopezIF/OFL/L5-11195Fr.San Francisco, Calif.Saint Ignatius HS27Caleb NatovIFL/R6-2190Fr.Vallejo, Calif.Vallejo HS5Michael ReilingIFR/R5-8155Jr.San Jose, Calif.Valley Christian HS28Nick RossettaIFR/R6-0200Fr.San Jose, Calif.Branham HS2Danny StienstraIFR/R6-2205Sr.Woodside, Calif.Saint Francis HS15Jacob ValdezIFL/R5-9180Fr.Tracy, Calif.Tracy HSCatchers19Trevin CraigCR/R6-0205Fr.Morgan Hill, Calif.Valley Christian HS20Michael DiRoccoCR/R6-2205Jr.Newport Beach, Calif.Valley Christian HS	8	Tyler Christian	IF	R/R	6-1	180	So.	San Jose, Calif.	Leigh HS
27Caleb NatovIFL/R6-2190Fr.Vallejo, Calif.Vallejo HS5Michael ReilingIFR/R5-8155Jr.San Jose, Calif.Valley Christian HS28Nick RossettaIFR/R6-0200Fr.San Jose, Calif.Branham HS2Danny StienstraIFR/R6-2205Sr.Woodside, Calif.Branham HS2Danny StienstraIFR/R6-2205Sr.Woodside, Calif.Saint Francis HS15Jacob ValdezIFL/R5-9180Fr.Tracy, Calif.Tracy HSCatchers19Trevin CraigCR/R6-0205Fr.Morgan Hill, Calif.Valley Christian HS20Michael DiRoccoCR/R6-2205Jr.Newport Beach, Calif.Ohlone College	14	Craig Hertler	IF/OF	L/R	5-10	190	Sr.	San Jose, Calif.	Branham HS
5Michael ReilingIFR/R5-8155Jr.San Jose, Calif.Valley Christian HS28Nick RossettaIFR/R6-0200Fr.San Jose, Calif.Branham HS2Danny StienstraIFR/R6-2205Sr.Woodside, Calif.Branham HS15Jacob ValdezIFL/R5-9180Fr.Tracy, Calif.Tracy HSCatchers19Trevin CraigCR/R6-0205Fr.Morgan Hill, Calif.Valley Christian HS20Michael DiRoccoCR/R6-2205Jr.Newport Beach, Calif.Valley Christian HS	30	Matt Lopez	IF/OF	L/L	5-11	195	Fr.	San Francisco, Calif.	Saint Ignatius HS
28Nick RossettaIFR/R6-0200Fr.San Jose, Calif.Branham HS2Danny StienstraIFR/R6-2205Sr.Woodside, Calif.Saint Francis HS15Jacob ValdezIFL/R5-9180Fr.Tracy, Calif.Tracy HSCatchers19Trevin CraigCR/R6-0205Fr.Morgan Hill, Calif.Valley Christian HS20Michael DiRoccoCR/R6-2205Jr.Newport Beach, Calif.Valley Christian HS	27	Caleb Natov	IF	L/R	6-2	190	Fr.	Vallejo, Calif.	Vallejo HS
2Danny StienstraIFR/R6-2205Sr.Woodside, Calif.Saint Francis HS15Jacob ValdezIFL/R5-9180Fr.Tracy, Calif.Saint Francis HSCatchers19Trevin CraigCR/R6-0205Fr.Morgan Hill, Calif.Valley Christian HS20Michael DiRoccoCR/R6-2205Jr.Newport Beach, Calif.Valley Christian HS	5	Michael Reiling	IF	R/R	5-8	155	Jr.	San Jose, Calif.	Valley Christian HS
15Jacob ValdezIFL/R5-9180Fr.Tracy, Calif.Tracy HSCatchers19Trevin CraigCR/R6-0205Fr.Morgan Hill, Calif.Valley Christian HS20Michael DiRoccoCR/R6-2205Jr.Newport Beach, Calif.Ohlone College	28	Nick Rossetta	IF	R/R	6-0	200	Fr.	San Jose, Calif.	Branham HS
Catchers19Trevin CraigCR/R6-0205Fr.Morgan Hill, Calif.Valley Christian HS20Michael DiRoccoCR/R6-2205Jr.Newport Beach, Calif.Ohlone College	2	Danny Stienstra	IF	R/R	6-2	205	Sr.	Woodside, Calif.	Saint Francis HS
Catchers19Trevin CraigCR/R6-0205Fr.Morgan Hill, Calif.Valley Christian HS20Michael DiRoccoCR/R6-2205Jr.Newport Beach, Calif.Ohlone College	15	Jacob Valdez	IF	L/R	5-9	180	Fr.	Tracy, Calif.	Tracy HS
19Trevin CraigCR/R6-0205Fr.Morgan Hill, Calif.Valley Christian HS20Michael DiRoccoCR/R6-2205Jr.Newport Beach, Calif.Ohlone College			1						
20 Michael DiRocco C R/R 6-2 205 Jr. Newport Beach, Calif. Ohlone College	Cate	hers			-	1000	-		
20 Michael DiRocco C R/R 6-2 205 Jr. Newport Beach, Calif. Ohlone College	19	Trevin Craig	С	R/R	6-0	205	Fr.	Morgan Hill, Calif.	Valley Christian HS
	20	Michael DiRocco	C	R/R	6-2	205	Jr.		
Outfielders									
	Outf	ielders							
36 John Crooks OF L/R 5-8 180 Jr. Toledo, Ohio Feather River College	36	John Crooks	OF	L/R	5-8	180	Jr.	Toledo, Ohio F	eather River College
55 Tommy Gale OF R/R 6-2 175 Sr. Pleasanton, Calif. Amador Valley HS	55	Tommy Gale	OF	R/R	6-2	175			
12 Kerry Jenkins OF R/R 6-2 205 Sr. Tracy, Calif. Chabot College		-			6-2				
1 Jason Martin OF R/R 5-9 175 Sr. San Jose, Calif. The Harker School		•							0
9 Tim Quiery OF L/L 6-0 162 So. San Mateo, Calif. Junipero Serra HS			All shares and shares						
24 Andrew Rodriguez OF R/R 5-11 165 So. Union City, Calif. James Logan HS									-
37 Nick Schulz OF R/R 6-2 193 So. Mountain View, Calif. Saint Francis HS		0							
					-				
Pitchers	Pitch	iers							
10 John Austin LHP L/L 5-10 185 Sr. Sunnyvale, Calif. College of San Mateo			LHP	L/L	5-10	185	Sr.	Sunnyvale, Calif.	College of San Mateo
44 Drew Bradshaw LHP R/L 6-1 225 So. Danville, Calif. Monte Vista HS									
39 Dan Davis RHP R/R 5-11 155 Fr. San Jose, Calif. Valley Christian HS	39				5-11				
35 Esteban Guzman RHP R/R 6-4 220 Jr. Fairfield, Calif. Angelo Rodriguez HS									
17 Andy Hennessey RHP R/R 6-1 185 Jr. San Jose, Calif. Bellarmine College Prep									-
4 Zack Jones RHP/IF R/R 6-1 180 So. San Jose, Calif. Santa Teresa HS									
6 Jason Kafka RHP R/R 6-3 195 So. Chicago, Ill. Saint Rita of Cascia HS		Jason Kafka							
21 Eric LeBaron RHP R/R 6-2 205 Sr. Petaluma, Calif. College of Marin								0 /	
23 Sean Martin RHP R/R 6-0 195 Jr. Newark, Calif. Ohlone College									-
26 Blake McFarland RHP R/R 6-5 230 Sr. San Jose, Calif. Santa Barbara City College									TA U
16 Johnny Melero LHP L/L 6-0 175 Fr. San Jose, Calif. Archbiship Mitty HS		Johnny Melero	LHP	1	6-0			-	
3 Dylan Morrow RHP R/R 6-2 195 So. San Luis Obispo, Calif. Mission College Prep		-							
34 Roberto Padilla LHP L/L 6-3 201 Jr. Union City, Calif. Ohlone College		-						1	
13 David Wayne Russo LHP L/L 5-11 160 So. Monterey, Calif. Monterey HS		David Wayne Russo						•	
29 D.J. Slaton RHP R/R 6-1 190 Fr. Hollister, Calif. Palma HS		-						•	•

Coaching Staff

- Sam Piraro Head Coach (San Jose State '75) 24th year 18
- Tom Kunis Associate Head Coach (San Jose State '91) 7th year 31
- 33
- Jeff Pritchard Assistant Coach (San Francisco '00) 4th year Corey Valine Volunteer Assistant Coach (San Jose State '10) 1st year 7 Jason Piraro - Coordinator of Operations (San Jose State '10) - 6th year

ROSTER INFORMATION

Letterwinners Returning/Lost: 14/8 Starting Position Players Returning/Lost: 4/4 Starting Pitchers Returning/Lost: 4/1 Total Pitchers Returning/Lost: 10/6 Newcomers: 13

Letterwinners Returning (14):

John Austin (LHP), Nick Borg (IF), Drew Bradshaw (LHP), Esteban Guzman (RHP), Andy Hennessey (RHP), Craig Hertler (IF/OF), Kerry Jenkins (OF), Zack Jones (RHP/IF), Jason Martin (OF), Sean Martin (RHP), Blake McFarland (RHP), Tim Quiery (OF), Michael Reiling (IF), Danny Stienstra (IF)

Letterwinners Lost (8):

Craig Broussard (RHP), Breyson Canez (IF), Richie Johnson (IF), Karson Klauer (IF), Luke Manzzanti (RHP), Bryson Rahier (C), Alex Sofranac (OF), Corey Valine (IF)

Other Returnees (8):

Anthony Bona (IF/C), Tyler Christian (IF), Tommy Gale (OF), Eric LeBaron (RHP), Dylan Morrow (RHP), Andrew Rodriguez (OF), David Wayne Russo (LHP), Nick Schulz (OF)

Newcomers (13):

Matt Carroll (IF), Trevin Craig, (C), John Crooks (OF), Dan Davis (RHP), Michael DiRocco (C), Jason Kafka (RHP), Matt Lopez (IF/OF), Johnny Merlero (LHP), Caleb Natov (IF), Roberto Padilla (LHP), Nick Rossetta (IF), D.J. Slaton (RHP), Jacob Valdez (IF)

Class Breakdown:

Freshmen (9), Sophomores (9), Juniors (8), Seniors (9)

State Breakdown:

California (33), Illinois (1), Ohio (1)

Pronunciation Guide

32	Anthony Bona bone-AHH
19	Trevin Craig TR-evan
20	Michael DiRocco
14	Craig Hertler HURT-ler
6	Jason Kafka CALF-kah
21	Eric LeBaron luh-BARON
16	Johnny Melero mel-AIR-oh
27	Caleb Natov KAY-lib Nate-OFF
34	Roberto Padilla pa-DEE-ah
9	Tim Quiery CHOIR-ee
5	Michael Reiling REE-ling
28	Nick Rossetta ROSE-eh-tah
13	David Wayne Russo
37	Nick Schulz SHULTS
28	D.J. Slaton SLAY-ton
2	Danny Stienstra STEEN-struh

18	Sam Piraro puh-RAH-row
31	Tom Kunis KOO-nis





#18

SAM PIRARO Head Coach 24th Season San Jose State, 1975

Sam Piraro, the winningest head baseball coach in San Jose State University history, is entering his 24th season in 2011. Piraro is the program's only head coach to guide the Spartans to multiple NCAA Championship appearances, as well as, Western Athletic Conference pennants. In addition, he is the only San Jose State baseball coach with more than 500 victories. His teams have an overall record of 749-577-6 in 23 seasons and more than 100 wins have come against nationally-ranked teams.

The four-time WAC Coach of the Year has compiled 1,013 wins and been associated with 30 winning and two .500 seasons while suffering just four losing campaigns in 36 total years as a collegiate head coach. He has produced seven All-Americans, six Freshman All-Americans, 76 all-conference selections, including 42 All-WAC picks, and 50 academic honorees at the conference level during his tenure. Last season Zack Jones became the second Spartan to earn WAC Freshman of the Year honors. Former standout Junior Ruiz is the only player in WAC history to earn both the league's Freshman of the Year (1999) and Player of the Year (2000) awards. Ryan Shopshire was the program's first WAC Pitcher of the Year in 2009 and Gerad Cawhorn was the 1993 Big West Conference Player of the Year.



In 2009. Piraro guided the Spartans to the WAC regular-season crown. It was their first since 2000 and earned him his second straight WAC Coach of the Year award and fourth overall in 12 seasons in the league. San Jose State compiled the best overall record among the nine NCAA Division I programs in Northern California for the second time in three years. They reached the 40-win plateau, at 41-20, for the sixth time in program history, fifth under Piraro, and first since a school-record 45 victories in 2002. The 41 wins were the most since the 2000 College World Series team. A 9-0 start was their best since 1989. At 15-7 in conference play, San Jose State posted a winning league record in back-to-back seasons for the first time since 2001-02.

The Spartans and WAC Pitcher of the Year Ryan Shopshire led the league in pitching for the first time. The team was tops in fielding for the fourth time in five years and second in hitting, shattering the school record with a .339 average, among a total of eight new single-season program standards.

For Piraro individually, win No. 700 came at home against Dartmouth.

Milestone Victories for Sam Piraro #1 January 23, 1987, vs. Stanford (2-1)

$\pi 1$	January 23, 1967, vs. Staniora (2-1)
#50	March 26, 1988, vs. UC Irvine (9-2)
#100	May 12, 1989, vs. UC Santa Barbara (8-3)
#200	May 3, 1992, at Sacramento State (8-2)
#300	March 16, 1996, vs. Southern Utah (13-3)
#400	April 10, 1999, vs. UNLV (6-0)
#468	March 13, 2001, at San Francisco (9-8)
#500	February 23, 2002, at Cal Poly (18-6)
#600	March 12, 2006, vs. Miami (Ohio) (9-3)
#700	March 19, 2009, vs. Dartmouth (6-1)
#1,000 (overall)	April 3, 2010, vs. Brigham Young (5-3)

The 2008 campaign saw Piraro's Spartans post 30-plus victories for the third year in a row and qualify for a third successive WAC Tournament. They completed WAC play at 17-14, their first winning league record since 2002. Piraro was rewarded by being selected the WAC Co-Coach of the Year.

In 2007, San Jose State posted a 34-26 record, tops in Northern California. The Spartans knocked off top local opponents California and Stanford in the same season and posted a series triumph at Hawai'i for the first time since 2002. They took the three-game set with Santa Clara for the first time since 2003.

The squad topped the conference in fielding (.970) for a third straight year. They also paced the WAC in hitting (.312) for the first time and Kyle Bellows was named a Freshman All-American.

Piraro notched win No. 600 in 2006. The Spartans finished the year with an overall record of 33-26, its first winning record in four seasons. A 12-12 conference record was good for third place and a berth in the reinstituted WAC Tournament.

Ranked second nationally behind Oklahoma, the Spartans' team fielding percentage of .979 set a school record.

In 2005, Piraro's squad was an even 28-28-1, and San Jose State became one of only two teams in WAC history to put together a three-game sweep over the conference's perennial champion and national-power Rice.

SJSU led the WAC defensively and the Spartans ended the season in a three-way tie with Texas and Washington for the best defense in the nation.

A Winning Tradition

He has averaged 33 coaching wins per season at San Jose State, and has directed teams to a winning record 17 times. Twice his teams have had .500 records and just four times in 23 campaigns did one of his squads fail to reach the .500 mark. He is the only Spartan baseball coach to record seven consecutive winning seasons. His teams have five 40-win seasons, including a school-record 45 victories in 2002. That team was ranked as high as 18th nationally and qualified for the NCAA Championship for the second time in three years.

In 2002, Piraro became the first Spartan head coach to reach the 500-win plateau. In 2001, he passed his mentor, Gene Menges, and became San Jose State baseball's winningest coach with his 468th victory.

Sixteen of Piraro's San Jose State teams have reached the 30-win mark, including six in a row from 1997 through 2002.





His 1989 and 1990 Spartans are the only teams to post back-to-back 40-win seasons.

In 2000, Piraro directed one of the most celebrated seasons in Spartan athletic history. San Jose State won a share of the WAC crown and earned the program's first NCAA Championship berth since 1971. San Jose State won the Waco (Texas) Regional by defeating nationally-ranked Florida, and the Houston Super Regional over fifth-ranked host Houston, to advance to the College World Series for the first time. Piraro was honored as the Rawlings Coach of the Year, ABCA West Region Coach of the Year and WAC Coach of the Year.

In 1997, the Spartans were 38-21 and won the WAC West Division championship. Piraro was named the WAC Coach of the Year and Louisville Slugger WAC Coach of the Year.

Named the San Jose State head coach in the summer of 1986, Piraro reached the 200-win mark in 1992, accomplishing the feat in fewer games than any other SJSU baseball coach. His 300th Spartan coaching victory came in 1996, and his 400th in 1999.

Piraro's teams have appeared in the national rankings a total of 48 times, including seven in the 2002 campaign and 10 weeks in 2000. The Spartans were ranked nationally for 11 weeks, as high as 11th by Collegiate Baseball, during the 1989 season. In 1990, the Spartans received their first preseason ranking and stayed there for 14 weeks, peaking at No. 4 by The Sporting News. San Jose State appeared twice in the Collegiate Baseball rankings in 1992, at 29th and 27th, and was rated as high as 17th in 1997.

Guiding Young Men's Careers

Piraro has profoundly influenced the careers of his student-athletes. Nearly 80 of his players have gone on to sign professional baseball contracts.

Kevin Frandsen, currently with the San Diego Padres or-

ganization, has also played with the San Francisco Giants and Los Angeles Angeles of Anaheim. Anthony Telford pitched in the major leagues for nine seasons. Third baseman Jeff Ball played for the Giants in 1998 and managed the Atlantic City Surf professional baseball club from 2004-06. Second baseman Gabe Lopez was a Double-A prospect of the New York Yankees. Pitcher Matt Durkin was a second-round choice of the New York Mets in the 2004 draft. In all, Piraro has sent 32 players onto the next level via draft selection since 1997.

Over 50 of Piraro's former players and assistants have moved into the high school and collegiate baseball coaching ranks. Tenth-year Santa Clara University head coach Mark O'Brien played on the 1991 and 1992 Spartans. Scott Hertler, Piraro's assistant at Mission College and later for 12 years at San Jose State, has been the head coach at De Anza College since 1999. Also included are Todd Eagen (1987-88), former head coach at Mission College; Shane Carley (1993-94), a former assistant at Mission and now the head coach there; Jason Bugg (1991-92), a former Spartan assistant and now the associate head coach at Mission; Dave Sick (1991-94), a former assistant at De Anza College; and Greg Mugg (1990), another former assistant at De Anza.

The Spartan coach also places a premium on academic performance. Outfielder Jason Martin and Infielder Karson Klauer were named Academic All-Americans in 2010, pitcher Donnie Rea and catcher Kevin Tannahill were also honored as Academic All-Americas in 1989. Dave Sick was a three-time Academic All-District VIII selection, with current senior Jason Mar-



tin. The program has set new highs in Academic All-WAC honorees the last five years, with four in 2006, eight each in 2007, 2008 and 2010, and 10 in 2009. Fifteen Spartans earned San Jose State University Scholar-Athlete recognition for the

Sam Piraro Year-by-Year at San Jose State

Year	<u>Overall</u>	Conference	Placement	
1987	31-28	8-13	T-6th, PCAA	
1988	31-30	9-11	4th, PCAA	
1989	40-19	11-10	3rd, Big West	
1990	43-17	9-12	6th, Big West	
1991	25-30	7-14	7th, Big West	
1992	32-21-1	12-12	5th, Big West	
1993	34-19	11-10	3rd, Big West	
1994	29-26	9-12	4th, Big West	
1995	21-33-1	5-16	7th, Big West	
1996	28-28	7-14	7th, Big West	
1997+	38-21	20-10	1st/West, WAC	
1998	31-23	13-17	3rd/West, WAC	
1999	30-26-1	16-11	3rd, WAC	
2000@#*	41-24	19-11	T-1st, WAC	
2001	37-22-1	21-15	T-3rd, WAC	
2002#	45-17	21-9	2nd, WAC	
2004	23-31-1	11-19	5th, WAC	
2005	28-28-1	13-17	5th, WAC	
2006	33-26	12-12	3rd, WAC	
2007	34-26	11-13	T-4th, WAC	
2008	31-25	17-14	4th, WAC	
2009!	41-20	15-7	1st, WAC	
2010	23-37	9-15	6th, WAC	
Totals	749-577-6	286-294		
@ - College World Series Participant				
# - NCAA Tournament Participant				
* - WAC Co-Champion				
! - WAC Regular-Season Champion				
+ - WAC Western Division Champion				

2005-06 academic year, 14 for 2006-07, 10 for 2007-08, 12 for 2008-09 and 11 for 2009-10. Baseball players have posted the highest grade-point average among male SJSU student-athletes in four of the past five school years, with Wes Porter in 2004-05, and Klauer from 2006-07 to 2008-09.

Corey Cabral, a pitcher who graduated in May of 2007, became the first Spartan male to be presented the WAC Stan Bates Award in August of 2007, as the top male scholar-athlete in the conference based on academic record, athletic performance, character, sportsmanship, leadership and community service.

From 1992-99, Piraro served as an assistant athletic director in addition to his duties as head coach. His fundraising efforts through the years have augmented the baseball operations budget and facilities. The Blethen Field project, through the generosity of Fred and Sandra Blethen-Chasalow, brought in \$350,000. The gift enabled the program to refurbish Blethen Field. Since Piraro's hiring in 1986, he has raised over \$1,000,000 for his program and the athletics department.

Rooted in San Jose

Piraro was an infielder on the 1971 and 1972 Spartan teams. He received both his bachelor's degree, in physical education in 1975, and master's degree in 1982, from San Jose State.

The San Jose native is in his 37th season as a college baseball coach, and has amassed 1,013 victories during his three head-coaching appointments. He began his career in 1974 as a graduate assistant and junior varsity coach at San Jose State. His first year as the junior varsity coach produced a 22-5 record and a league championship. Piraro compiled a 74-43 mark with the junior varsity squad in three seasons. He was the Spartans' top var-

Team

Louisiana Tech

Miami (Ohio)

Maine

Loyola Marymount



All-Time Series Records Under Coach Piraro

Record

sity assitant under Gene Menges from 1977 through 1979.

In 1980, Piraro became the first baseball coach at Mission College in Santa Clara, Calif. In seven seasons, he compiled a 190-70 record, won five Coast Conference championships and two state titles (1981 and 1983). Following each of the state crowns, Piraro was named California Community College Coach of the Year. He was also the school's athletics director and chair of the physical education department from 1983 to 1986. In 1996, Piraro became the secondyoungest coach to be inducted into the California Community College Baseball Hall of Fame.

The Santa Clara County chapter of the Italian-American Heritage Association recognized Piraro in 2000 as its Sportsperson of the Year. He has served as an NCAA regional advisor and a voting member of the Collegiate Baseball rankings panel, and was selected to represent the West Region on the NCAA Championship Selection Committee prior to the 2006 season. He has co-authored a book with fellow coaches, titled Gold Glove Defense, through the American Baseball Coaches Association.

Piraro and his wife, JoAnn, live in San Jose with their two children, Jason (28) and Jenna (23).

Air Force	5-1	Minnesota
Alliant International	2-0	Missouri
Arizona	0-0-1	Nevada
Arizona State	0-1	UNLV
Arkansas	0-2	New Mexic
Bethany (Calif.)	1-0	New Mexic
Birmingham-Southern	1-0	Northern Ill
Brigham Young	12-8-1	Ohio State
Brown	1-0	Oregon Stat
California	12-10	Oregon Tec
Cal Poly	28-17-1	Pacific
Cal State Bakersfield	4-2	Penn State
Cal State East Bay	28-3	Portland
Cal State Fullerton	9-18	Portland Sta
Cal State Los Angeles	13-3	Princeton
Cal State Monterey Bay	1-0	Purdue
Cal State Northridge	2-4	Rice
Cal State Stanislaus	3-0	Sacrament
Central Washington	1-0	Saint Josep
Chicago State	4-0	Saint Mary
Clemson	0-1	San Diego
Cornell	2-0	San Diego S
Dartmouth	2-1	San Franci
Eastern Oregon	1-0	San Francis
Florida	2-1	Santa Clar
Fresno Pacific	4-0	Sonoma Sta
Fresno State	32-59	Southern Ill
Georgetown	1-0	Southern U
George Washington	2-0	Southwest 7
Grand Canyon	3-0	Stanford
Hawai'i	35-38	Texas Chris
Hawai'i-Hilo	19-3	UC Davis
Hawai'i-Pacific	4-1	UC Irvine
Houston	2-1	UC Riversi
Illinois	2-0	UC San Die
Iona	4-0	UC Santa l
Kansas State	1-1	UC Santa C
Lewis & Clark	1-0	Utah
Lewis-Clark State	1-2	Utah Valley
Long Beach State	11-17	Valparaiso
Louisiana-Lafayette	0-1	Warner Pac

27-14

5-4

3-1

3-0

Team	Record
Minnesota	2-0
Missouri	0-0-1
Nevada	48-32
UNLV	13-21
New Mexico	3-3
New Mexico State	19-18
Northern Illinois	0-1
Ohio State	1-0
Oregon State	4-4-1
Oregon Tech	2-0
Pacific	23-25
Penn State	2-0
Portland	4-3
Portland State	4-0
Princeton	1-0
Purdue	3-0
Rice	9-28
Sacramento State	36-19
Saint Joseph's	4-0
Saint Mary's	39-11
San Diego	0-1
San Diego State	9-19
San Francisco	35-18-1
San Francisco State	12-2
Santa Clara	24-39
Sonoma State	1-1
Southern Illinois	2-0
Southern Utah	13-1
Southwest Texas State	1-0
Stanford	14-29
Texas Christian	11-9
UC Davis	16-3
UC Irvine	5-10
UC Riverside	1-0
UC San Diego	1-0
UC Santa Barbara	31-22
UC Santa Cruz	3-0
Utah	14-3
Utah Valley	1-0
Valparaiso	1-0
Warner Pacific	1-0
Washington	3-0
Washington State	4-9
Western Oregon	10-0
Wichita State	1-2

Bold indicates 2011 opponent.

ALL-TIME COACHING RECORDS



Sam Piraro is the longest tenured and winningest baseball coach in San Jose State history. In his 24th season at the helm of the Spartans, he has amassed 749 victories.

<u>Year</u>	<u>Coach</u>	<u>Overall</u>
1911	None	2-3
1912	None	1-0
1913	None	3-4
1914	None	1-0
1915	George Boehmer	r 5-7
1916	George Boehmer	r 7-2
1922	Karl Hazeltine	4-0
1923	Karl Hazeltine	5-3
1924	Karl Hazeltine	4-5-2
1925	E.R. Knollin	4-3
1926	E.R. Knollin	2-4
1927	E.R. Knollin	11-5
1928	E.R. Knollin	10-2-1
1929	Walt Crawford	10-7
1930	Walt Crawford	5-9
1931	Walt Crawford	9-7
1932	Walt Crawford	14-6
1933	Bill Hubbard	10-8
1934	Bill Hubbard	8-4-1
1935	Joe Blacow	17-6
1936	Joe Blacow	9-8-1
1937	Gil Bishop	9-8
1938	Gil Bishop	5-10-1
1939	Walt McPherson	10-7
1940	Walt McPherson	4-14
1941	Walt McPherson	6-10
1942	Walt McPherson	3-9
1943	Walt McPherson	5-6
1944	Tiny Hartranft	4-5-1
1945	Tiny Hartranft	8-4
1946	Ralph Johnson	9-9
1947	Walt McPherson	16-10
1948	Walt Williams	13-14-1
1949	Walt Williams	19-10-1
1950	Walt Williams	12-17
1951	Walt Williams	10-17

		0 11		
Year	<u>Coach</u>	<u>Overall</u>		
1952	Walt Williams	13-13-2		
1953	Walt Williams	16-19-1		
1954	Walt Williams	12-10-1		
1955	Walt Williams	16-14		
1956	Walt Williams	19-10		
1957	Ed Sobczak	18-11-3		
1958	Ed Sobczak	13-18-1		
1959	Ed Sobczak	19-22-1		
1960	Ed Sobczak	27-13-1		
1961	Ed Sobczak	16-23-1		
1962	Ed Sobczak	24-17		
1963	Ed Sobczak	14-18-1		
1964	Ed Sobczak	20-20		
1965	Ed Sobczak	13-24		
1966	Ed Sobczak	12-22		
1967	Ed Sobczak	12-19		
1968	Ed Sobczak	15-23		
10/0	F101 1	1 (10 1		
1969	Ed Sobczak	16-19-1		
			Conf.	Finish
<u>Year</u> 1970	<u>Coach</u>	<u>Overall</u> 21-18	<u>Conf.</u> 4-8	<u>Finish</u> 6th
<u>Year</u> 1970	<u>Coach</u> Gene Menges	<u>Overall</u>	4-8	
<u>Year</u>	Coach Gene Menges Gene Menges	<u>Overall</u> 21-18	4-8	6th
<u>Year</u> 1970 1971	Coach Gene Menges Gene Menges Gene Menges	<u>Overall</u> 21-18 30-14	4-8 13-8	6th T1st *
<u>Year</u> 1970 1971 1972	Coach Gene Menges Gene Menges Gene Menges Gene Menges	Overall 21-18 30-14 29-20	4-8 13-8 8-10	6th T1st * 4th
<u>Year</u> 1970 1971 1972 1973	Coach Gene Menges Gene Menges Gene Menges Gene Menges Gene Menges	Overall 21-18 30-14 29-20 32-15-1	4-8 13-8 8-10 11-6	6th T1st * 4th 2nd
<u>Year</u> 1970 1971 1972 1973 1974	Coach Gene Menges Gene Menges Gene Menges Gene Menges Gene Menges Gene Menges	Overall 21-18 30-14 29-20 32-15-1 24-26	4-8 13-8 8-10 11-6 10-14	6th T1st * 4th 2nd 4th
<u>Year</u> 1970 1971 1972 1973 1974 1975	Coach Gene Menges Gene Menges Gene Menges Gene Menges Gene Menges Gene Menges Gene Menges	Overall 21-18 30-14 29-20 32-15-1 24-26 22-22	4-8 13-8 8-10 11-6 10-14 9-9	6th T1st * 4th 2nd 4th 3rd
<u>Year</u> 1970 1971 1972 1973 1974 1975 1976	Coach Gene Menges Gene Menges Gene Menges Gene Menges Gene Menges Gene Menges Gene Menges Gene Menges	Overall 21-18 30-14 29-20 32-15-1 24-26 22-22 19-36	4-8 13-8 8-10 11-6 10-14 9-9 6-14	6th T1st * 4th 2nd 4th 3rd 6th
<u>Year</u> 1970 1971 1972 1973 1974 1975 1976 1977 1978	Coach Gene Menges Gene Menges Gene Menges Gene Menges Gene Menges Gene Menges Gene Menges Gene Menges Gene Menges	Overall 21-18 30-14 29-20 32-15-1 24-26 22-22 19-36 35-23	4-8 13-8 8-10 11-6 10-14 9-9 6-14 20-14 24-12	6th T1st * 4th 2nd 4th 3rd 6th 3rd
Year 1970 1971 1972 1973 1974 1975 1976 1977	Coach Gene Menges Gene Menges Gene Menges Gene Menges Gene Menges Gene Menges Gene Menges Gene Menges Gene Menges Gene Menges	Overall 21-18 30-14 29-20 32-15-1 24-26 22-22 19-36 35-23 40-24 39-20	4-8 13-8 8-10 11-6 10-14 9-9 6-14 20-14 24-12	6th T1st * 4th 2nd 4th 3rd 6th 3rd 2nd *
<u>Year</u> 1970 1971 1972 1973 1974 1975 1976 1977 1978 1979	Coach Gene Menges Gene Menges Gene Menges Gene Menges Gene Menges Gene Menges Gene Menges Gene Menges Gene Menges	Overall 21-18 30-14 29-20 32-15-1 24-26 22-22 19-36 35-23 40-24	4-8 13-8 8-10 11-6 10-14 9-9 6-14 20-14 24-12 25-14	6th T1st * 4th 2nd 4th 3rd 6th 3rd 2nd * 2nd **
<u>Year</u> 1970 1971 1972 1973 1974 1975 1976 1977 1978 1979 1980	Coach Gene Menges Gene Menges	Overall 21-18 30-14 29-20 32-15-1 24-26 22-22 19-36 35-23 40-24 39-20 29-24-1	4-8 13-8 8-10 11-6 10-14 9-9 6-14 20-14 24-12 25-14 21-15	6th T1st * 4th 2nd 4th 3rd 6th 3rd 2nd * 2nd ** 3rd
<u>Year</u> 1970 1971 1972 1973 1974 1975 1976 1977 1978 1979 1980 1981	Coach Gene Menges Gene Menges	Overall 21-18 30-14 29-20 32-15-1 24-26 22-22 19-36 35-23 40-24 39-20 29-24-1 28-29-1	4-8 13-8 8-10 11-6 10-14 9-9 6-14 20-14 24-12 25-14 21-15 17-19	6th T1st * 4th 2nd 4th 3rd 6th 3rd 2nd * 2nd ** 3rd 3rd
<u>Year</u> 1970 1971 1972 1973 1974 1975 1976 1977 1978 1979 1980 1981 1982	Coach Gene Menges Gene Menges	Overall 21-18 30-14 29-20 32-15-1 24-26 22-22 19-36 35-23 40-24 39-20 29-24-1 28-29-1 14-39	4-8 13-8 8-10 11-6 10-14 9-9 6-14 20-14 24-12 25-14 21-15 17-19 9-27	6th T1st * 4th 2nd 4th 3rd 6th 3rd 2nd * 2nd ** 3rd 3rd 6th
<u>Year</u> 1970 1971 1972 1973 1974 1975 1976 1977 1978 1979 1980 1981 1982 1983	Coach Gene Menges Gene Menges	Overall 21-18 30-14 29-20 32-15-1 24-26 22-22 19-36 35-23 40-24 39-20 29-24-1 28-29-1 14-39 32-20	4-8 13-8 8-10 11-6 10-14 9-9 6-14 20-14 24-12 25-14 21-15 17-19 9-27 15-12	6th T1st * 4th 2nd 4th 3rd 6th 3rd 2nd * 2nd ** 3rd 3rd 6th 3rd

<u>Coach</u>	<u>Years</u>	Record
George Boehmer	1915-16	12-9
Karl Hazeltine	1922-23	13-8-2
E.R. Knollin	1925-28	27-14-1
Walt Crawford	1929-32	38-29
Bill Hubbard	1933-34	18-12-1
Joe Blacow	1935-36	26-14-1
Gil Bishop	1937-38	14-18-1
Walt McPherson	1939-1943, 47	44-56
Tiny Hartranft	1944-45	12-9-1
Ralph Johnson	1946	9-9
Walt Williams	1948-56	130-124-6
Ed Sobczak	1957-69	219-249-9
Gene Menges	1970-86	467-432-4
Doug Thurman	2003 (Interim)	25-32
Sam Piraro	1987-02, 2004-10	749-577-6

		~ .		~ ^	
	<u>Year</u>		<u>Overall</u>		
	1986	Gene Menges	21-33		
	1987	Sam Piraro	31-28		
	1988	Sam Piraro	31-30		
	1989		40-19	11-10	
	1990	Sam Piraro	43-17	9-12	6th
	1991	Sam Piraro		7-14	
	1992	Sam Piraro	32-21-1	12-12	5th
	1993	Sam Piraro	34-19	11-10	3rd
	1994	Sam Piraro	29-26	9-12	4th
	1995	Sam Piraro	21-33-1	5-16	7th
	1996	Sam Piraro	28-28	7-14	7th
	1997	Sam Piraro	38-21	20-10	1st ₩₩
	1998	Sam Piraro	31-23	13-17	3rd(W)
	1999	Sam Piraro	30-26-1	16-11	3rd
	2000	Sam Piraro	41-24	19-11	T1st
	2001	Sam Piraro	37-22-1	21-15	T3rd
	2002	Sam Piraro	45-17	21-9	2nd
	2003	Doug Thurman	25-32	10-19	5th
	2004	Sam Piraro	23-31-1	11-19	5th
1	2005	Sam Piraro	28-28-1	13-17	5th
1	2006	Sam Piraro	33-26	12-12	3rd
¢	2007	Sam Piraro	34-26	11-13	T4th
1	2008	Sam Piraro	31-25	17-14	4th
1	2009	Sam Piraro	41-20	15-7	1st
1	2010	Sam Piraro	23-37	9-15	6th
1					
ı	Over	all: 1,810-	1,600-32	(.531)	
1		erence:	526-538		
¢	WAC		208-189		
¢	•••••C	•		(.544)	
1	* 5000	ond Half champio	0.11		
1	Sect	nu man champi	011		

** First Half champion *** WAC West Division champion (W) Western Division

1917-21 No team was fielded



#31


TOM KUNIS Assoc. Head Coach 7th Season San Jose Sate, 1991

Associate head coach Tom Kunis, a nationally-regarded pitching coach, is in seventh season overall with the San Jose State University baseball program. In addition to leading the pitching staff, he plays an integral part in the recruiting process and coordinates Spartans baseball youth camps.

Under Kunis' guidance, two Spartan hurlers received postseason honors in 2010. Starter Blake McFarland was named first-team All-WAC and was selected to the WAC All-Tournament team. Zack Jones listed as a utility player, earned Freshman of the Year honors in the WAC, and inclusion on the Louisville Slugger Freshman All-America team and first-team selection on the All-Ping! Freshman Baseball Team. Jones, a two way player, was the teams primary closer. He finished the year with a 5-1 record and five saves.

In 2009 San Jose State won the regular-season WAC title behind a pitching staff that led the league in team ERA. It was the first time the Spartans led the WAC in pitching since joining the conference in 1997. San Jose State's 4.66 ERA, was nearly a full run better than second-place Fresno State's 5.61. San Jose State led the conference in complete games (6), shutouts (4), saves (17) and a school-record 453 strikeouts.

Three of the top six individual ERA marks in 2009 WAC play belonged to San Jose State hurlers. Ryan Shopshire became the first Spartan to earn WAC Pitcher of the Year honors, and was



joined on the All-WAC firstteam by David Berner. Including Shopshire, Kunis has coached four conference Pitchers of the Year since 2000.

In his first tour with the Spartans, Kunis was an assistant coach from 1988-91. His pitching staff was the best in the Big West Conference for three of those years. In 1989 and 1990 the program posted back-to-back 40-plus win seasons, the **Coaching Experience**

2009-	San Jose State - Associate Head Coach
2008	Ohlone College - Head Coach
2000-07	Stanford University - Assistant Coach
1996-99	Cal Poly - Head Coach
1995	De Anza College - Head Coach
1991-94	De Anza College - Assistant Coach
1988-91	San Jose State - Assistant Coach
1984-87	West Valley College - Assistant Coach

only time in school history.

During the 2008 campaign, he served as the head coach at Ohlone College in Fremont, Calif. Prior to that he was an assistant at Stanford from 2000-07, where he aided the Cardinal to three national runner-up finishes in four College World Series trips. The Cardinal posted a team ERA under 4.00 four times and nine of his pitchers were selected in the first five rounds of the MLB Draft.

From 1996-99 Kunis was the top assistant at Cal Poly in San Luis Obispo, Calif. His rotations consistently ranked among the best in the WAC (1996) and Big West (1997-99).

He was the pitching coach at De Anza College in Cupertino, Calif., from 1991-94. The Dons twice topped the Coast Conference in ERA. He was head coach for the 1995 campaign, earning a 31-14-2 record and a California state playoff berth.

Kunis began his coaching career as an assistant at West Valley College in Saratoga, Calif. from 1984-87.

A graduate of San Jose's Branham High School, Kunis earned his bachelor's degree in kinesiology from San Jose State, and a master's degree in sports administration from Saint Mary's College in Moraga, Calif.

He and his wife, Kim, reside in San Jose with their five children, sons Austin (17), Tyler (15), Landon (9) and Cooper (3), and daughter Megan (14).

They Pitche	ed for Coach Kunis
Name	Last MLB Organization
Jack Adams	Kansas City Royals
David Berner .	Houston Astros
Jeremy Bleich .	New York Yankees
	Cincinnati Reds
Anthony Chavez	z*+ Anaheim Angels
	San Diego Padres
Nolan Gallagher	· Seattle Mariners
Joe Gardner	Cleveland Indians
Trevor Gibson .	Colorado Rockies
Mike Gosling*	Cleveland Indians
Jeremy Guthrie*	•Baltimore Orioles
John Hudgins .	San Diego Padres
Max Peterson .	Oakland Athletics
Greg Reynolds	Colorado Rockies
Mark Romanczu	ık .Arizona Diamondbacks
Ryan Shopshire	Toronto Blue Jays
	ni*+ .Washington Nationals
Brandt Walker .	Houston Astros
Justin Wayne*+	Florida Marlins
Jason Young*+	Colorado Rockies
* - Played at the Ma	ajor League level
+ - Retired	

WWW.SJSUSPARTANS.COM



#33

JEFF PRITCHARD Assistant Coach 4th Season San Francisco, 2000

Jeff Pritchard is in his fourth season as an assistant coach for San Jose State University. His chief responsibilities are as the hitting coach and recruiting and academic coordinator. He also coaches the catchers, oversees the prospect camps, and serves as the third base coach.

In 2009, his second season working with the Spartans, Pritchard's hitters broke seven single-season school marks. On its way to the WAC regular-season crown, San Jose State shattered the program's batting record by hitting .339, 20 points higher than the previous mark. In addition, program records were set for runs (472), hits (723), doubles (135), RBI (424), total bases (1,007) and sacrifices (92 combined).

The Spartans had six players hit .335 or better with 160-plus at-bats. Jacob Bruns led the way at .399, third-best in the WAC. Both Bruns and Kyle Bellows (.389) had slugging percentages above .600. The Spartans belted 43 home runs, their highest team total since 2002.

In September 2009, Pritchard's 2010 recruiting class was rated No. 42 nationally and No. 1 in the WAC by *Collegiate Baseball Newspaper*.

In 2008, he received the SJSU Athletics Board Academic Assistant Coach of the Year award, for guiding the Spartans to the



3

Coaching Experience

San Jose State - Assistant Coach
Santa Clara - Assistant Coach
Mat-Su Miners - Head Coach
California - Assistant Coach
Kauai Menehunes - Associate Head Coach
San Francisco State - Assistant Coach
Monterey Bay Sox - Head Coach

top GPA among men's teams at San Jose State for the fall 2007 and spring 2008 semesters combined.

Pritchard coached at Santa Clara University, under former Spartan player Mark O'Brien, during the 2007 season. He was a hitting and fielding instructor, coached first base, co-directed the Bronco camps, developed and oversaw community outreach, and assisted with recruiting.

He spent the 2006 season an assistant coach at University of California. From 2002-05, he worked as the assistant coach and recruiting coordinator at San Francisco State University, for then head coach and former Spartan assistant Matt Markovich.

During the 2007 summer, he was head coach of the Alaska Baseball League's (ABL) Mat-Su Miners. The Miners, located in Palmer, Alaska, were ranked as high as fifth on the PG Crosschecker Summer 16 chart, which rates the nation's top college summer league clubs. The team finished with a 24-11 record and earned the ABL co-championship.

In the summer of 2006, Pritchard was the associate head coach of the Kauai Menehunes of the Hawaii Collegiate Baseball League. The Menehunes finished in second-place.

Serving as the head coach of the Monterey Bay Sox in Monterey, Calif., during the summer of 2005, he earned California Coastal Collegiate League Manager of the Year honors and led the Bay Sox to the National Baseball Congress World Series. The team finished the summer ranked 13th nationally.

A native of Carmel Valley, Calif., Pritchard earned his associate degree in liberal studies from Allan Hancock College (AHC) in Santa Maria, Calif., in 1997 and bachelors degree in English from the University of San Francisco in 2000. In 2006 he earned a master's degree in English from San Francisco State.

As a player at AHC, Pritchard was a 1996 junior college All-American and the 1996 Western State Conference (WSC) batting champion. He was a two-time All-WSC honoree and a two-time team MVP before playing his final two seasons at USF. In addition, he played three seasons of professional baseball.

He, his wife Carrie and daughter Peyton (1) reside in San Jose.



CORY VALINE Volunteer Assistant Coach 1st Season San Jose State, 2010


#7

Corey Valine enters his first season as a volunteer assistant coach for San Jose State University. His responsibilities include working with catchers, assistant hitting coach and he serves as the team's first base coach.

Valine spent four seasons on the Spartan baseball team primarily as a third baseman. His .387 batting average in 2009 is the eighth best single-season mark in school history and his 22game hit streak, that same year, is the program's third best.

Valine's career marks of 116 RBI and 14 home runs are seventh and 10th, respectively, all-time. In addition, he is the only hitter in San Jose State history to have two games in which he recorded eight at bats.

In 2010, as a senior co-captain, he earned first-team All-WAC honors. Making 40 starts at third and 15 times behind the plate, he hit .307 in 228 at bats. His 70 hits, 33 runs, 11 doubles,



four home runs and 39 RBI all ranked in the top-three on the team. Starting all 24 WAC games, he hit a team-best .361. He added 14 runs, six doubles, one home run and 20 RBI, also team highs.

As second-team All-WAC selection in 2009, Valine hit .449 in conference play and .387 overall with seven home runs and 46 RBI. Among Division I batters, he was the seventh toughest to strikeout, with just eight in 186 at-bats. In his best day at the plate he went 5-for-5 at Sacramento State (5/3). He had hitting streaks of 18 and 23 games during that year and earned the team's Big Stick Award.



A four-year letterwinner at Christian Brothers High School in Sacramento, Calif., he was twice selected as the team's MVP. He earned the 2006 Best Pitcher distinction and three times was an All-Capital Valley Conference honoree.

Valine was the Spartan baseball team's Student-Athlete Advisory Committee representative for the 2008-09 and 2009-10 seasons and in 2008 he attended the NCAA Leadership Council.

In the summer of 2010 he was the hitting coach of the Bend (Ore.) Elks of the West Coast League (WCL). The Elks shattered the WCL single-season home run record by smacking 35, surpassing the previous high of 23. In addition they set new league records including total runs (256), doubles (88), triples (15), RBI (228), total bases (652), slugging percentage (.399) and HRs.

He earned a degree in justice studies from San Jose State in 2010. A native of West Sacramento, Calif., he resides in San Jose.

WWW.SJSUSPARTANS.COM

SUPPORT STAFF



JASON PIRARO Coordinator of Operations 6th Season San Jose State, 2010

Jason Piraro is in his sixth season as the coordinator of operations for the San Jose State University baseball program.

Piraro was a four-year member of the baseball team at Del Mar High School in San Jose, graduating in 2001. He then played for two years at Mission College in Santa Clara, Calif., attaining an associates degree in liberal studies.

He was an assistant coach at Lincoln High School in 2005 and in 2010 completed his degree in sociology at San Jose State, with a minor in kinesiology.



JUSTIN WEAVER Equipment Manager 17th Season San Jose State, 1999

Justin Weaver is in his 17th year at San Jose State University. Weaver has served as an athletics department equipment manager since April of 2000. He has worked with all 16 Spartan teams during his tenure. He began as a student assistant in 1994, and in 1999, was appointed assistant equipment manager.

Weaver earned a bachelor's degree in kinesiology with an emphasis in sports management from San Jose State in 1999.

He holds the Athletic Equipment Managers Association certification. The native of Sunnyvale, Calif., attended Wilcox High School, and currently resides in San Jose.



KAYLA PROPP Student Assitant 2nd Season San Jose State

Kayla Propp is a sophomore at San Jose State University and in her second season as the administrative assistant for the Spartan baseball program.

A business management major and native of Vacaville, Calif., Propp is a 2009 graduate of Will C. Wood High School.



ANDREW PETERS Athletic Trainer 2nd Season Point Loma Nazarene, 2007

Andrew Peters is in his second year as a graduate assistant athletic trainer at San Jose State. His primarily responsibility is working with the Spartan baseball program, after having assisted with the Spartan football team during the fall.

In 2007, Peters earned a degree in athletic training from Point Loma Nazarene University (PLNU) in San Diego, Calif. He is currently pursuing a master's degree in the same field. While at PLNU, he worked with the cross country and track and field squads.

He spent the summer of 2005 as an intern with the Modesto (Calif.) Nuts, the Class A Advanced minor league affiliate of the Colorado Rockies. The native of Fairfield, Calif., attended Armijo High School.





#10

JOHN AUSTIN Pitcher L/L, 5-10, 190, SR, 1V Sunnyvale, Calif.

SPARTAN NOTES: In his second season with the Spartans.

2010: Made 12 starts in a team-leading 22 total appearances...in 51.0 in-


nings he surrendered 73 hits and 42 earned runs and had a 7.41 ERA...struckout 27 batters while allowing 26 walks...first Division I win came in relief at Wichita State

	Single-	Game Highs	l
ings	6.1	3/5/10 at Santa Clara	
keouts	5	4/25/10 at Wichita State	

(4/25)...longest outing, 6.1 innings and 98 pitches, came at Santa Clara (3/5)...had a season-high five strikeouts at Wichita State (4/25).

Inni

Stri





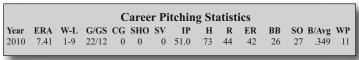
COLLEGE OF SAN MATEO: Spent the 2008 and 2009 seasons at College of San Mateo (Calif.) for Coach Doug Williams.

2009: Earned first-team All-Coast Conference honors in compiling a 7-1 record and team-best 2.27 ERA with one complete game...made 13 appearances, all starts, and struck out 68 against 27 walks over 83.1 innings...helped team to a 33-13 overall record and a share of the 2009 Coast Golden Gate title (18-7) and a berth in the Super Regional in the Northern California state playoffs.

2008: Made 17 relief appearances with 25 strikeouts in 25.0 innings... the team reached the state playoffs.

HIGH SCHOOL: A 2007 graduate of Saint Francis High School in Mountain View, Calif....played with current teammate Danny Stienstra (Coaches Mike Oakland, Chris Volta)...garnered second-team All-West Catholic Athletic League (WCAL) and first-team All-*Daily News* distinction as an infielder his senior season...earned All-WCAL honorable mention as a junior.

JOHN: Majoring in business administration, with a concentration in management...interested in working in the front office of a professional baseball franchise...played with the Humboldt Crabs in Arcata, Calif. in the summer of 2009 and earned Co-Pitcher of the Year for the West Coast League Tri-State champions...enjoys traveling and playing the piano...younger brother, Joey, plays baseball at Saint Francis...the son of Leslie and Brady Austin...a native of Mountain View, Calif., John Wesley Austin was born August 29, 1988.





#11

NICK Borg Infield L/R, 5-11, 180, SR, 1V San Mateo, Calif.

SPARTAN NOTES: In his second season with the Spartans.

2010: Among his 38 appearances, made 14 starts at shortstop and 10 at third base...hit .291 (23-for-79) with six doubles and nine walks... scored 14 runs and knocked in 12... among his three mulit-hit games was a 4-for-5, two-run, two RBI effort against Hawai'i (5/23)...both his multi-RBI

Single-Game Highs											
5	Two times										
2	Three times										
4	5/23/10 vs. Hawai'i										
2	Two times										
1	Six times										
-											
-											
1	Two times										
4	One Time										
_											
	5 2 4										

games came in the Hawai'i series (5/22 & 5/23)...scored two runs in a game three times...went 2-for-3 in steals...had a team single-game high eight assists against Hawai'i (5/21).



CAÑADA COLLEGE: Spent the 2009 season at Cañada College in Redwood City, Calif. (Coach Tony Lucca)...earned an infield spot on the All-Coast Conference Pacific second team...started all 41 games and hit .329 (51-for-155) with 38 runs, 11 doubles, two triples, two home runs, 17 RBI, a team-best 25 walks and 11 steals on 15 attempts...made five errors in 140 chances (.964)...aided the Colts to a record of 29-14 overall and 17-8 in the Coast Pacific, good enough for third-place in the division and a berth in the Northern California state playoffs as the No. 13 seed.



SKYLINE COLLEGE: Spent the 2008 season at Skyline College in San Bruno, Calif....started 20 of 26 games, hitting .l41 (9-for-64) with 12 runs, three doubles, eight RBI and 12 walks as Skyline went 27-14.

HIGH SCHOOL: A 2007 graduate of Aragon High School in San Mateo, Calif....a four-year starter in baseball (Coach Jesse Velez)... ...two-time All-Peninsula League selection.

NICK: Majoring in business management...plans to attend graduate or law school upon completion of his undergraduate studies... likes watching SportsCenter and hanging out with friends in his spare time...the son of Lynda and Douglas Borg...a native of Redwood City, Calif., Nick Joseph Borg was born April 10, 1989.

 Career Hitting Statistics

 Year
 GP/GS
 Avg.
 AB
 R
 H
 2B
 3B
 HR
 RBI
 BB
 HBP
 K
 S/SF
 SB-SBA

 2010
 38-24
 .291
 79
 14
 23
 6
 0
 0
 12
 9
 1
 18
 1/1
 2-3

WWW.SJSUSPARTANS.COM



#55

TOMMY GALE Outfield R/R, 6-2, 175, SR, 2V Pleasanton, Calif.

SPARTAN NOTES: In his fourth season with the Spartans.


2010: Among 21 appearances made eight starts in center and four in right...hit .176 (6-for-34) with one double...scored seven runs and knocked in two...scored a season-high two runs against Southern Illinois (3/13)...made one apprearance on the mound...threw 2.1 innings of relief against Sacramento State (5/1) allowing four hits and two earned runs while striking out two...was limited throughout the season due to injury.

2009: Among 48 appearances made 11 starts in center field and seven in right...batted .294 (20-for-68) with 17 runs, four doubles, one triple, seven RBI, eight walks and five sacrifice bunts...had four hits and four runs, single-game career highs, against Chicago State (3/18)...added a trio of two-hit games...first of three multi-run

Single-Game Highs										
At-Bats	6	3/18/09 vs. Chicago State								
Runs	4	3/18/09 vs. Chicago State								
Hits	4	3/18/09 vs. Chicago State								
RBI	3	4/12/08 at Sac. State								
Doubles	1	Six times								
Friples	1	4/4/09 at Hawai'i								
Home Runs	1	4/12/08 at Sac. State								
Stolen Bases	1	Two times								
Hit Streak	5	Two times								
_	_									

games came at Cal State Northridge (3/14)...first collegiate triple came at Hawai'i (4/4)...longest hit streak was five games (3/20-4/4)...fielded .957 (43-2-2).





2008: Among his 33 appearances made six starts in left, five in center and four in right field...made collegiate debut as a ninth-inning defensive replacement against Utah (2/23)...first collegiate hit came against Santa Clara (3/1)...had three two-hit games, against Sacramento State (3/15), Saint Mary's (3/18) and at Washington State (4/25)...got a season-high three RBI at Sacramento State (4/12) on his first home run... missed six games after getting hit in the face by a pitch at New Mexico State (3/21) ...drove in two runs in back-to-back games at Washington State (4/25 & 4/26) among three multi-RBI games...season-high five-game hit streak (3/14-18)...hit a team-best .391 (9-for-23) against lefties...fielded all 31 defensive chances cleanly, with one outfield assist.

HIGH SCHOOL: A 2007 graduate of Amador Valley High School in Pleasanton, Calif. He earned two varsity letters in baseball (Coach Lou Cesario)...named first-team All-*Contra Costa Times*, first-team All-East Bay Athletic League and team Most Valuable Player as a senior...led the Dons to the 2007 North Coast Section playoffs while batting .382 with nine doubles and eight stolen bases and posting a 4-1 record and 0.71 ERA with 24 strikeouts over 29 innings on the mound.

TOMMY: Majoring in business administration, with a concentration in management...would like to own a business or be in management after graduation...enjoys cars, music, and watching baseball...spent the 2009 summer playing for the Waikiki Surfers, regular-season co-champions of the Hawaii Collegiate Baseball League...played club baseball for the California Smoke (Coach Joel Kaufman)...the son of Valorie and Patrick Gale...a native of Upland, Calif., Thomas Patrick Gale was born May 30, 1989.

Career Hitting Statistics														
Year	GP/GS	Avg.	AB	R	Н	2B	3B	HR	RBI	BB	HBP	K	S/SF	SB-SBA
2008	33/15	.222	54	4	12	1	0	1	11	3	1	13	1/0	0-1
2009	48/18	.294	68	17	20	4	1	0	7	8	2	9	5/1	0-1
2010	21/12	.176	34	7_	6	1	0	0	2	4	1	10		2-2
Totals	102/45	.244	156	28	38	6	1	1	20	15	4	32	6/2	2-4
Career Pitching Statistics														
Year	ERA W	V-L G	/GS	CG	SHO	SV	IF	P	I R	EI	R Bl	B	SO B	Avg WP
2010	7 71 0)-0 1	/0	0	0	0	2.1	L	4 2		2	1	2	.400 0

2011 SPARTANS



#14

CRAIG HERTLER Infield/Outfield L/R, 5-10, 190, SR, 3V San Jose, Calif.

SPARTAN NOTES: In his fourth season with the Spartans...two-time Academic All-WAC honoree...one of three Spartans on the roster to have made 100 starts...one of 10 Spartans in 2010-11 to hail from San Jose, Calif.

2010: Among 43 appearances, made all 28 starts as a designated hitter... batted .217 (26-for-121) with 21 runs and nine RBI...had two doubles and a triple...stole seven bases in 10 attempts...six multi-hit games including a season best 4-for-4 with two runs and an RBI against New Mexico State (4/17)...had three-hit efforts at Santa Clara (3/5) and against UC Davis (3/14)...two multi-RBI games - two RBI each agaisst UC Davis (3/14) and at Cal State Bakersfield (3/19)...stole two bases against New Mexico State (4/18).



2009: Among 49 appearances, made 29 of his 36 starts at second base and seven as a designated hitter...hit .322 (46-for-143) with 28 runs, 23 RBI, 25 walks and a .464 on-base percentage...had a career day against

Cal State Bakersfield (3/29), finishing 5-for-6 with three doubles, a run scored and seven RBI...went 3-for-5 with a career-high three runs, one RBI and a hit-by-pitch against Dartmouth (3/20)...produced four other three-hit games, including back-to-back road efforts at Santa Clara (2/28) and Pacific (3/7)...13 multi-hit, four multi-RBI and five multi-run games...career-long hit streak of 12 games (3/20-4/10), when he batted .490 (25-for-51)..first collegiate triple came against Louisiana Tech (5/23) the WAC Tournament...fielded .977 (47-79-3).

2008: Among 45 appearanaces, made 21 of his 36 starts in left field, nine as designated hitter and six at second base...hit .277 (39-for-141) scoring 24 runs and knocking in 17...earned 24 walks and stole eight

bases while "taking one for the team" eight times...had 12 multi-hit and four multi-RBI games...longest hit streak was six games (5/4-11)...made just one error in 72 defensive chances...over the last nine game of the year hit .368 (14for-38), with three doubles, four runs, four RBI and two


Single-Game Highs											
At-Bats	6	Five times									
Runs	3	Two times									
Hits	5	3/29/09 vs. CSU Bakersfield									
RBI	7	3/29/09 vs. CSU Bakersfield									
Doubles	3	3/29/09 vs. CSU Bakersfield									
Triples	1	Two times									
Home Runs	-										
Stolen Bases	2	Two times									
Hit Streak	12	3/20-4/10/09									

steals...the stretch included a 4-for-6 effort at Saint Mary's (5/6)...had eight two-walk games...went 3-for-5 with a double, two runs and two RBI against Sacramento State (3/15) and 3-for-6, reachihng base safely six times, against Hawai'i (4/4)...drove in a season-best three runs against Nevada (5/18).

HIGH SCHOOL: Was a three-sport standout and 2007 grauate of San Jose's Branham High School ... an All-Blossom Valley Athletic League (BVAL) selection in baseball (Coach Landon Jacobs), football and soccer...was the BVAL Santa Teresa Division MVP and a first-team All-BVAL pick in baseball as a senior...selected to the CalHiSports.com All-State baseball team for medium schools ... capped his senior campaign as the 2007 High School Baseball Player of the Year as chosen by the Santa Clara County Hot Stove Corporation ... hit .368 for his career, including .505 with four home runs and 23 RBI leading Branham to the BVAL Santa Teresa Division title and a Central Coast Section playoff appearance his senior year...stole 25 bases in two seasons and was named to the All-Mercury News second-team ... in soccer he tallied 69 goals and 31 assists including a section-leading 25 strikes as a senior helping the Bruins to a BVAL Santa Teresa Division title and the quarterfinals of the CCS Division II playoffs...a three-time All-BVAL first-team and twotime All-Mercury News second-team honoree, as well as, Sophomore of the Year in the BVAL...in football was honored as the Most Outstanding Special Teams player and twice a first-team All-BVAL Mt. Hamilton Division as well as All-Mercury News honorable mention.

CRAIG: Majoring in communication studies, with a minor in business...is a fan of English professional soccer club, Manchester United...played summer ball in 2008 for Pittsfield (Mass.) Dukes... earned first-team West Coast League honors in summer 2009 for the Bellingham (Wash.) Bells...the son of Laura and Scott Hertler...father was an assistant coach under Sam Piraro for 14 years and is the head coach at De Anza College...three members of his nuclear family are San Jose State graduates... a native of Santa Clara, Calif., Craig Johnathan Hertler was born May 24, 1989.

Career Statistics														
Year	GP/GS	Avg.	AB	R	Н	2B	3B	HR	RBI	BB	HBP	Κ	S/SF	SB-SBA
2008	45/36	.277	141	24	39	7	0	0	17	24	8	18	5/0	8-13
2009	49/36	.322	143	28	46	5	1	0	23	25	14	10	7/1	3-4
2010	43/28	.215	121	21	26	2	1	0	9	13	9	19	1/1	7-10
Totals	137/100	.274	405	73	111	14	2	0	49	62	31	47	13/2	18-27



#12

KERRY JENKINS Outfield R/R, 6-2, 205, SR, 1V Tracy, Calif.

SPARTAN NOTES: In his second season with the Spartans...a 2009-10 Academic All-WAC and San Jose State Scholar-Athlete.


2010: Among his 43 appearances made 28 starts in left field and four as a designated hitter...batted .270 (30-for-111) with 18 runs...his 24 RBI

and eight doubles were good
for fifth on the teamblasted
four home runs - vs. Pacific
(3/27), vs. New Mexico State
(4/17 & 4/18) and at Stanford
(5/4) - which tied for second
on the team for the season hit
.375 (12-for-32) against lefties
and .368 (7-for-19) as a lead-
off hitterseven multi-RBI

Si	ingle	e-Game Highs
At-Bats	7	5/9/10 at Nevada
Runs	2	Three times
Hits	2	Nine times
RBI	3	4/17/10 vs. New Mexico State
Doubles	1	Eight times
Triples	-	
Home Runs	1	Four times
Stolen Bases	-	
Hit Streak	6	4/1-4/11/10

games, which is tops among returners...nine times had multi-hit games...had a three RBI game vs. New Mexico State (4/17)...most productive day came at Nevada (5/7) with two RBI and two runs on 2-for-5 from the plate including one double...his .450 slugging percentage is third among returners...a .951 fielder with two errors in 41 chances.





CHABOT COLLEGE: Spent the 2009 season at Chabot College in Hayward, Calif., under head coach and former Spartan Steve Friend... honored as a first-team All-Coast Conference Golden Gate selection ...made 39 starts in 40 appearances...hit .295 (46-for-156) with 31 runs, 13 doubles...led the team with 11 home runs, 51 RBI and a .590 slugging percentage...drew 18 walks and stole five bases without being caught ...helped lead Chabot to the Northern California regional playoffs.

UNIVERSITY OF THE PACIFIC: Played 2008 at the University of the Pacific in Stockton, Calif....debut came as a designated hitter at the University of Houston...first collegiate hit, a pinch-hit, came at home against Gonzaga...primarily played third base...had one stint on the mound, throwing one inning of relief against Gonzaga.

HIGH SCHOOL: A 2007 graduate of Merrill F. West High School in Tracy, Calif....earned two varsity letters in baseball (Coach Jim Rice)...as a senior was named the Tri-City Athletic League (TCAL) Player of the Year, as well as earned first-team All-TCAL and first-team all-area honors...hit .479 with 24 runs, eight triples, one home run, 42 RBI and a .699 slugging percentage in 2007...in his best outing went 4-for-5 with two triples and six RBI.

KERRY: Majoring in communication studies, with a minor in business...enjoys reading...has one younger sister, Lesley...the son of Brigitte and Freeman Jenkins...a native of Tracy, Calif., Freeman Kerry Jenkins III was born May 17, 1989.

	Career Statistics													
Year	GP/GS	Avg.	AB	R	Н	2B	3B	HR	RBI	BB	HBP	K	S/SF	SB-SBA
2010	43/32	.270	111	18	30	8	0	4	24	5	2	30	2/1	0-2

2011 SPARTANS



#21

ERIC LEBARON Pitcher R/R, 6-2, 205, SR, SQ Petaluma, Calif.

SPARTAN NOTES: In his third season with the Spartans.

2010: Made 13 appearances all out of the bullpen...posted a 6.43 ERA in 28.0 innings with 17 strikeouts...longest outing was 6.0 innings against Hawai'i in which he had his top strikeout total (4)...allowed 15 walks and 20 earned runs...righties hit just .219 off him.

2009: Made one start among five appearances...posted a 3.86 ERA in 9.1 innings with five strkeouts...debut came against Dartmouth (3/20)...

	Single-G	ame Highs
nnings	6.0	5/22/10 vs. Hawai'i
trikeouts	4	5/22/10 vs. Hawai'i
_		

...struck out two in his longest outing of the season, 4.0 scoreless innings against Pacific (4/14)...first start came at USF (4/21).

COLLEGE OF MARIN: Spent the 2007 and 2008 seasons at College of Marin (Coach Steve Berringer) in Kentfield, Calif...in 2008 made six appearances, all starts with a 3-3 record and 8.03 ERA...led the team



with 33 strikeouts over 24.2 innings...named to the 2007 Commission on Athletics All-Northern California Baseball Team and first-team Bay Valley Conference (BVC) in addition to BVC Pitcher of the Year...compiled a 10-2 record with a 2.20 ERA and 96 strikeouts over 102.1 innings... helped his team to a 27-18 overall record and the first round of the state playoffs...made 15 starts among 16 appearances, with one complete game...shared team MVP honors...pitched in the Fall All-Star Classic.




HIGH SCHOOL: A 2006 graduate of Casa Grande High School in Petaluma, Calif....was a three-year varsity letterwinner in baseball (Coach Paul Maytorena) for the three-time North Coast Section champions.

ERIC: Majoring in communication studies, with a minor in business ...thinking about becoming a firefighter or a teacher after baseball... in summer 2009 made four appearances for the Southern California Collegiate Baseball Association (SCCBA) champion Palm Springs (Calif.) Power...enjoys golf and basketball in his spare time...parents are Michelle and Peter LeBaron...a native of San Francisco, Calif., Eric Michael LeBaron was born May 5, 1988.

	Career Pitching Statistics													
Year	ERA	W-L	G/GS	$\mathbf{C}\mathbf{G}$	SHO	\mathbf{SV}	IP	Н	R	ER	BB	SO	B/Avg	WP
2009	3.86	0-1	5/1	0	0	0	9.1	8	4	4	11	5	.250	1
2010	6.43	0-1	13/0	0	0	0	28.0	33	22	20	15	17	.306	5
Total	5.78	0-2	18/1	0	0	0	37.1	41	26	24	26	22	.293	6

WWW.SJSUSPARTANS.COM



#1

JASON MARTIN Outfield R/R, 5-9, 175, SR, 3V San Jose, Calif.

SPARTAN NOTES: In his fourth season with the Spartans... 2010 CoSIDA/ESPN the Magazine Academic All-District 8...2010 preseason All-Western Athletic Conference selection...2009 second-team All-WAC honoree.....two-time Academic All-WAC and three-time San Jose State University Scholar-Athlete...54 career hit-by-pitches is the most in school history...one of 10 Spartans in 2010-11 to hail from San Jose, Calif....2010 hit total (88) ranks seventh on the school's single-season list...career stats include; first in hit-by-pitches (54), third in runs (148) and fifth in hits (225) and seventh in average (.357).

2010: Among 60 appearances made 59 starts; 52 in center field, five in left and two in right...led the team in 10 offensive categories including batting average (.373), hits (88), runs (46), on-base percentage (.444), and hit by pitch (10)...ranked second in three other offensive categories including slugging percentage (.462) and at bats (236)...had 27 multi-hit performances including 16 two-hit, 10 three-hit and one four-hit efforts, at Cal State Bakersfield (3/20)...racked up four two-RBI games...ended his career long 26-game hit streak against UC Santa Barbara (2/27)...had 10-game and 14-game hit streaks during the season...a team-high two

:	Single	e-Game Highs
At-Bats	7	Three times
Runs	4	Three times
Hits	4	Two times
RBI	5	5/9/09 vs. New Mexico State
Doubles	2	Three times
Triples	1	Five times
Home Runs	1	10 times
Stolen Bases	2	4/10/10 at Lousiana Tech
Hit Streak	26	4/22/09-2/27/10

steals in a game against

Louisiana Tech (4/10)...hit .387 against righties, .351 with runners on, .813 with a runner on third and less than two outs and was successful at a .576 clip in advancing runners...had a 1.000 fielding percentage in 166 chances and was third on the team with 160 putouts.

2009: The only Spartan to start and play in all 61 games...made 46 starts in center, 11 in left and four in right... hit .377 with a team-best 68 runs, 11 doubles and five home runs...was second on the team in at-bats (228), hits (86), triples (2), total bases (116) and walks (26), and third in RBI (45)...17th toughest batter in the country to strike out...WAC ranks include fifth in runs, sixth in on-base percentage, runs and at-bats, third in total plate appearances (286) and third with 0.21 strikeouts per game...had a career-high five RBI at New Mexico State (5/9)...set a single-season hit by pitch record (25)...was third nationally in hit-bypitches...produced team's longest hit streak, ending the season on a career-best 23-game tear (4/22-5/23), during which he batted .472 (42for-89)...had five straight two-hit games (3/24-29)...best series came at New Mexico State where he went 10-for-16 (.625) with 13 runs, seven RBI, a double, triple, home run, walk and five hit-by-pitches...68 runs were the fourth-best single-season effort in program history and 86 hits tied for the eighth-best...scored a career-high four runs three times...added four three-run games among 20 multi-run outings...first career four-hit effort came against Stanford (5/12)...had a pair of four-RBI games, vs. Chicago State (3/18) and Louisiana Tech (4/10)...produced 28 multi-hit games, third-most in the WAC, and nine multi-RBI games

...went hitless just 11 times...committed one error in 126 chances defensively (.992)... earned the Spartan Award, recognizing work ethic, toughness, unselfishness and loyalty...was the Spartan recipient of the Loyd Christopher Award at the 25th annual Santa Clara County Hot Stove Banquet.

2008: Among 54 appearances made 48 starts with his primary roll being the centerfielder (38 starts)...hit .307 (51-for-166) and scored 34 runs...led the WAC in hit-by-pitches with 19, which matched his strike-out total...was 21st in Division I in hit-by-pitches per game (0.35), and 24th in hit-by-pitches...led the team with a .440 on-base percentage...produced the team's longest hit streak, 14 games (3/2-21)...defensively, handled his first 101 chances cleanly in the outfield before being charged with a pair of errors in the last game of the year...belted three home runs, at Washington State (4/26), against Fresno State (5/9) and vs. Sacramento State (3/15)...had a season-best four RBI against Louisiana Tech (4/18)...scored a season-best three runs against Hawai'i-Hilo (4/22)...had first collegiate triple and added a double at Louisiana Tech (3/29)...12 multi-hit and six multi-RBI games...earned the Coaches' Award.



HIGH SCHOOL: Graduated in 2007 from The Harker School in San Jose, Calif....earned four varsity letters in baseball (Coach James Brack) and three in football...as a senior was named to the first-team All-Private School League (PSL)...hit .500 with five home runs and 30 RBI...earned first-team All-PSL in baseball two other times, and the second-team once...batted .624 with 30 RBI and 17 steals as a junior...in football, was a second-team all-league pick...selected team MVP in both baseball and football.

JASON: Majoring in psychology, with a minor in kinesiology...interested in becoming a physical therapist...serves as a team representative on the Spartan Student-Athlete Advisory Committee (SAAC)...is an avid fan of the Boston Red Sox...spent the 2008 summer playing for the Pittsfield (Mass.) Dukes of the New England College Baseball League (NECBL) and participated in the NECBL All-Star Game ...played club baseball for BayArea Baseball (Coach Jason Ryback)...son of Mary Ann and Steve Martin...a native of Worcester, Mass., Jason Anthony Martin was born July 26, 1988.

	Career Statistics													
Year GP/GS Avg. AB R H 2B 3B HR RBI BB HBP K S/SF SB-SBA														
2008	54/48	.307	166	34	51	8	2	3	27	22	19	19	2/2	4-9
2009	61/61	.377	228	68	86	11	2	5	45	26	25	13	5/1	2-4
2010	60/59	.373	236	46	88	13	1	2	23	21	10	16	3/1	7-11
Totals	175/168	.357	630	148	225	32	5	10	95	69	54	48	10/4	13-24

2011 SAN JOSE STATE SPARTANS BASEBALL



#26

BLAKE MCFARLAND Pitcher R/R, 6-5, 230, SR, 1V San Jose, Calif.

SPARTAN NOTES: In his second season with the Spartans...2011 preseason WAC Pitcher of the Year...a 2010 Academic All-WAC and Spartan Scholar-Athlete...2010 first-team All-WAC selection and WAC All-Tournament team honoree...grandfather is John Oldham, a San Jose

State pitcher (1952-54) and Baseball Hall of Fame member, who holds the program's single-season (166) and career (412) strikeout records. Old-


 Single-Game Highs

 Innings
 9.0
 Three times

 Strikeouts
 9
 3/13/10 vs. Southern Illinois

ham was the head baseball coach at Santa Clara University (1985-97) and a four-time West Coast Conference Coach of the Year...one of 10 Spartans in 2010-11 to hail from San Jose, Calif.

2010: Made a team leading 15 starts...compiled a 7-4 record with a 3.62 ERA...had three complete games, all wins, vs. Southern Illinois (3/13), at Cal State Bakersfield (3/20) and at Louisiana Tech (4/10)...combined



with Zack Jones on a shutout (8-0) vs. Nevada in the WAC Tournament (5/26)...led the staff with 99.1 innings of work...surrendered 109 hits and 40 earned runs while striking out 71 and walking 27...season-high in strikeouts with nine vs. Southern Illinois...led the team in wins, ERA, starts, complete games and strike outs...averaged 6.62 innings and 6.43 strike outs per outing, with a strike out to walk ratio of just below 3.0... from 3/13 to 4/24 made seven starts without a loss (4-0, 40 K, 53.1 innings).

SANTA BARBARA CITY COLLEGE: Spent the 2008 and 2009 seasons at Santa Barbara (Calif.) City College (Coach Teddy Warrecker) ...first-team All-Western State Conference North (WSCN) selection in 2009...was 8-3 with a 3.09 ERA in 2009 ...drew a team-best 12 starts among his 16 appearances...threw all three of his team's complete

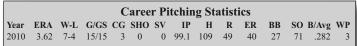


games, including the lone shutout...struck out a team-best 62 in 81.2 innings...named team's Pitcher of the Year by the *Santa Barbara News-Press...*a second-team All-WSCN reliever in 2008...went 5-3 with two saves, posting a 3.21 ERA over 84 innings...made the academic honor roll...aided SBCC to the Southern California regionals and an 18th seed.

WEST VALLEY COLLEGE: Attended West Valley College in Saratoga, Calif., in 2007...was a tight end on the football team.

HIGH SCHOOL: A 2006 graduate of San Jose's Leigh High School... lettered two years in baseball (Coach Noe Ochoa) and football, and three years in basketball...as a senior earned first-team All-Blossom Valley Athletic League (BVAL) Mt. Hamilton Division honors as a pitcher and first baseman...named Leigh's best all-around athlete...went 6-3 with two complete games and a 3.26 ERA, striking out 47 and walking 11 in 58 innings as a senior...a second-team All-BVAL selection in football as a senior tight end and won the Coaches' Award.

BLAKE: Majoring in psychology...considering becoming a firefighter after pursuing professional baseball...enjoys surfing, basketball and spearfishing...pitched for the Santa Barbara Foresters during the summer of 2008...pitched for the Folsom (Calif.) Pioneers of the West Coast League Tri-State during the summer of 2009 summer...son of Terryl and Jim McFarland ...father played football at Long Beach State...a native of San Jose, Calif., Blake Mackey McFarland was born February 28, 1988.



WWW.SJSUSPARTANS.COM



DANNY STIENSTRA Infield R/R, 6-2, 205, SR, 3V Woodside, Calif.

#2

SPARTAN NOTES: In his fourth season with the Spartans...named a Freshman All-American by multiple publications in 2008...three-time Academic All-WAC honoree and three-time San Jose State University Scholar-Athlete...one of three players on the 2011 roster to have made more than 100 starts.

2010: Among his 33 appearances made 28 starts, all at first base...hit .265 in 102 at-bats with 27 hits including one double, two triples and two homers...scored 14 runs and knocked in 13...second on the team with 208 putouts and a .979 fielding percentage...two triples led the team... finished the season on a seven-game hitting streak...produced four two-hit games and two three-hit efforts...three-hit games came at Nevada (5/7) and against Hawai'i (5/23)...had a four-RBI outing vs. Hawai'i (5/23)...best game of the season was against Hawai'i going 3-for-5 with a triple, home run and a walk while scoring three runs and knocking in four RBI...with a runner on third and less than two outs hit .800...batted .300 as a pinch hitter.



2009: Appeared in 54 games making 52 starts at first...fifth on the team with a .337 average...did not commit an error in 474 chances...tied for the WAC lead in fielding percentage (1.000), third in chances and

putouts (446), and tied for eighth in fielding double plays (40)...was the sixth-toughest player in Division I to strike out, with just eight in 187 atbats (23.4 at-bats per strikeout)...led the team with 27 walks and fourth with 12 doubles...successful on all three steal attempts...produced a career-long hit streak of 12 games (3/15-4/3)...had back-to-back three-hit games against Louisiana Tech (4/11) and UOP (4/14)...produced three hits three other times, at Santa Clara (2/28), against Dartmouth (3/24) and Nevada (5/15)...19 multi-hit and seven multi-RBI games...11 multirun games, with a pair of three-run efforts against Dartmouth (3/20) and Cal State Bakersfield (3/28)...five two-walk games.

2008: Named to *Collegiate Baseball Newspaper's Louisville Slugger* Freshman All-America team...a *Rivals.com* second-team Freshman All-America and third-team honoree on the second annual *Ping!Baseball* All Ping! Freshman Team...led team with a .365 average, 69 hits, three

triples and a .450 slugging percentage in starting 46 of 51 games played...scored 23 runs, seven doubles, one home run, 32 RBI, 15 walks and two stolen bases...average was tied for eighth-best in the WAC... hit lefties (.358) and righties (.368) equally well...batted .374 in WAC play...charged with one error in 359 chances

	Single-C	ame Highs
At-Bats	8	3/29/08 at La Tech
Runs	4	4/12/08 at Sac. State
Hits	5	Two times
RBI	4	5/23/10 vs. Hawai'i
Doubles	1	20 times
Triples	1	Five times
Home Runs	1	Three times
Stolen Bases	1	Six times
Hit Streak	12	3/15-4/3/09

in his first season at first base...fielding percentage (.997) was third-best in the WAC... first player in program history to produce two 5-for-5 games, at Sacramento State (4/12) and at Fresno State (5/10)...added three four-hit efforts...scored a season-high four runs and hit first home run at Sacramento State (4/12)...four-hit games came at UC Davis (3/7), Louisiana Tech (3/29) and Sacramento State (4/11)...earned a WAC Hitter of the Week (4/14) honor...2008 River City Classic All-Tournament Team...Spartan Foundation Student-Athlete of the Week (4/21)...seasonlong hit streak of 10 games (4/11-23)...team-leading 20 multi-hit games with nine multi-RBI games...four three-RBI efforts, against Sacramento State (3/15) and Louisiana Tech (4/18), and at Louisiana Tech (3/29) and Fresno State (5/10)...chosen the team's Rookie of the Year.

HIGH SCHOOL: A 2007 graduate of Saint Francis High School in Mountain View, Calif....earned three varsity letters in baseball (Coach Mike Oakland)...a first-team All-West Catholic Athletic League, secondteam All-*Mercury News*, second-team All-Central Coast Section and first-team All-*Daily News* selection as a senior...hit .404 and posted a 7-2 record, a 2.18 ERA with 57 strikeouts in 61.0 innings that year...as a junior hit .329 with nine RBI, a 4-1 record, one save and a 2.16 ERA... named to the West Coast Classic All-Tournament Team and California Baseball Coaches Association North All-Star Team.

DANNY: Majoring in communication studies...would like to start his own small business...played for Palo Alto American Legion (Coach Tony Brewer)...played for the Bethesda (Md.) Big Train (Coach Sal Colangelo) in the summer of 2008 and 2009...won the regular season and League Championship Series and earned all-league honors in 2009 ...earned all-league honors, the team's Most Outstanding Hitter award and a spot on the All-Decade team in 2008...the son of Cathy and Bruce Stienstra...a native of Redwood City, Calif., Daniel Bruce Stienstra was born March 1, 1989.

					(Care	er S	tatis	stics					
Year	Year GP/GS Avg. AB R H 2B 3B HR RBI BB HBP K S/SF SB-SBA													
2008	51/46	.365	189	23	69	7	3	1	32	15	3	21	5/0	2-5
2009	54/52	.337	187	39	63	12	0	0	27	27	7	8	3/2	3-3
2010	33/28	.265	102	14	27	1	2	2	13	9	1	4	0/0	1-2
Totals	138/126	.333	478	76	159	20	5	3	72	51	11	33	8/2	6-10

2011 SAN JOSE STATE SPARTANS BASEBALL



#32

ANTHONY BONA Infield/Catcher R/R, 5-9, 210, JR, 1V Union City, Calif.

SPARTAN NOTES: In his third season with the Spartans...2008-09 Academic All-WAC honoree and two-time San Jose State Scholar-Athlete...Spartan recipient of the Loyd Christopher Award at the Santa Clara County Hot Stove Banquet in 2010.



2010: Among 27 appearances made 12 starts - five at catcher, four at first base and three as designated hitter...batted .300 (15-for-50) with one double...scored seven runs and knocked in 12...had three multi-hit games, at Louisiana Tech (4/11), at Stanford (5/4) and at Nevada (5/7)...plated three runs at Louisiana Tech (4/10) and two at Nevada (5/7)...scored twice againt Southern Illinois (3/13)...batted .423 against righties, .429 with the bases loaded, .667 as a pinch hitter, 1.000 with less than two out and a runner on third and .676 in advancing runners ...finished the year with a .383 on-base percentage and a three-game hitting streak...1.000 fielding percentage in 91 chances.

2009: Appeared in 38 games making 31 starts, both tops among newcomers...started nine games at first base and 22 as designated hitter... earned team's Rookie of the Year award batting .343 (37-for-108) with 22 runs, six doubles, 28 RBI, a .398 slugging percentage, 15 walks and a pair of steals...debut came against Saint Joseph's (2/20)...picked up first hit and finished 1-for-3 with two runs, one RBI and a steal in that game ...had two four-hit games, at UC Santa Barbara (4/18) and against Fresno Pacific (4/22)...two four-RBI games, against Chicago State (3/18) and Louisiana Tech (4/11)...three-hit efforts came against Chicago State (3/18), Dartmouth (2/20), at Hawai'i (4/4) and against Pacific

(4/14)...nine multi-hit and six multi-RBI games in all... longest hit streak was six games (3/14-3/20)...walked twice against Saint Joseph's (2/21) and at Sacramento State (5/2)...best day came at UC Santa Barbara (4/18) when he reached base safely all five times, going 4-for-4 with a

5	Single-O	Game Highs
At-Bats	5	Two times
Runs	2	Six times
Hits	4	Two times
RBI	4	Two times
Doubles	2	3/19/09 vs. Dartmouth
Triples	-	
Home Runs	-	
Stolen Bases	1	Two times
Hit Streak	6	3/14-3/20/09

walk, double, run scored and run driven in.

HIGH SCHOOL: Graduated in 2008 from James Logan High School in Union City, Calif....three-year varsity letterwinner in baseball (Coach John Goulding)...played with current teammate Andrew Rodriguez... hit .592 with two home runs as a senior and earned second-team All-Mission Valley Athletic League (MVAL) honors...as a sophomore, hit .383 with seven home runs and 36 RBI...helped James Logan to undefeated league marks as a sophomore and junior...was twice named firstteam All-MVAL...selected to the All-Tournament Team of the Bay Area World Series IV in 2007.

ANTHONY: Majoring in psychology, with a minor in kinesiology... plans to attend graduate school...enjoys music and drawing...played for the Pittsfield (Mass.) American Defenders of the New England College Baseball League during the 2009 summer...played club baseball for the Castro Valley Thunder Sox, under former Spartan Justin Santich-Hughes...son of Edna and Alfredo Bona...a native of San Jose, Calif., Anthony Gamboa Bona was born March 23, 1990.



	Career Statistics													
Year	ear GP/GS Avg. AB R H 2B 3B HR RBI BB HBP K S/SF SB-SBA													
2009	38/31	.343	108	22	37	6	0	0	28	15	4	11	2/4	2-7
2010	27/12	.300	50	7_	15	1	0	0	12	8	1	4	1/2	0-0
Totals	65/43	.329	158	29	52	7	0	0	40	23	5	15	3/6	2-7



#35

ESTEBAN GUZMAN Pitcher R/R, 6-4, 220, JR, 1V Fairfield, Calif.

SPARTAN NOTES: In his third season with the Spartans.

2010: Earned six starts in 19 total appearances...posted a 2-4 record with an 8.47 ERA in 39.1 innings...allowed 57 hits, 37 runs and 17 walks while striking out 28...longest outing was as seven innings in a 7-4 vic-

tory against UC Davis (3/14)...twice recorded five strikeouts in a game, at Saint Mary's (2/19) and against Southern Illinois (3/10)...the

 Single-Game Highs


 Innings
 7.0
 3/14/10 vs. UC Davis

 Strikeouts
 6
 3/18/09 vs. Chicago State

five Ks against Southern Illinios came in 2.0 innings of work...tied for second on the team in batters struckout looking (13) and third in appearances (19)...placed in the top-five of five other statistical categories.

2009: Made two starts in six appearances...posted a 1-1 record with a 5.11 ERA, 12 strikeouts and six walks in 12.1 innings.....his five inning debut was a start against Chicago State (3/18) and he earned his first win...it was his longest outing of the season...struck out a season-high six in the game...first relief appearance came against Cal State Bakersfield (3/28)...did not allow a run in three of his six outings.






HIGH SCHOOL: A 2008 graduate of Angelo Rodriguez High School in Fairfield, Calif....played baseball all four years (Coach Jason Chatham), earning three varsity letters...a first-team All-Solano County Athletic Conference (SCAC) honoree his final two years...as a senior, posted a 6-3 record, one save and a 3.38 ERA in league action, earning SCAC Most Valuable Player honors...made 12 starts in 16 total appearances, and struck out 71 batters while walking 31 in 66.1 innings...tossed four consecutive complete games, three of which were shutouts...struck out a season-high nine batters in a victory over De La Salle...went at least 5.0 innings in 11 of his 16 appearances...set school record nine wins in his junior season...a two-year varsity letterwinner and one-time all-league pick in water polo.

ESTEBAN: Majoring in communications...plans to pursue a careeer in professional baseball...enjoys playing the guitar, snowboarding and fishing...played summer baseball for the Fairfield Expos Baseball Association...has an older sister, Estela, and two brothers, Fausto, Jr., and Daniel...son of Flor and Fausto Guzman...a native of San Francisco, Calif., Esteban Guzman was born February 15, 1990.

	Career Statistics													
Year	ERA	W-L	G/GS	$\mathbf{C}\mathbf{G}$	SHO	SV	IP	Н	R	ER	BB	SO	B/Avg	WP
2009	5.11	1-1	6/2	0	0	0	12.1	14	7	7	6	12	.298	1
2010	8.47	2-4	19/6	0	0	0	39.1	57	38	37	17	28	.352	4
Total	7.66	3-5	25/8	0	0	0	51.2	71	45	44	23	40	.340	5



#17

ANDY HENNESSEY Pitcher R/R, 6-1, 185, JR, 1V San Jose, Calif.

SPARTAN NOTES: In his third season with the Spartans...a 2009-10 Academic All-WAC performer and two-time San Jose State University Scholar-Athlete.

2010: Had three starts among 15 appearances...gave up 45 hits and 33 earned runs in 32.1 innings with a 9.19 ERA...starts came at Louisiana Tech (4/10), at Fresno State (5/15) and vs. Fresno State (5/29)...fanned a career high five against UC Davis (3/23)...struckout four vs. Fresno State

in the WAC Tournament...finished 3-3 and third on the team in wins...fifth on the team with 29 strikeouts...averaged 2.16 innings per outing.



2009: Made three appearances after recovering from offseason surgery... pitched 3.2 innings with two strikeouts...debut came in ninth inning relief against Louisiana Tech (4/11)...tossed a season-high three innings against Pacific (4/14)...went 0.2 innings against Fresno Pacific (4/22).

HIGH SCHOOL: A 2008 graduate of San Jose's Bellarmine College Prep...played four years for San Jose State Hall of Famer Gary Cunningham...did not pitch as a senior due to injury...earned honorable mention All-West Catholic Athletic League as a junior, posting a 5-2 record and 3.64 ERA...pitched in the CBCA North-South State All-Star Series... went 2-0 as a sophomore with a 2.90 ERA and 19 strikeouts over 19.1 innings and helped the team to the Central Coast Section Division I crown.

ANDY: Majoring in business administration...enjoys fishing, camping, golfing and playing video games...played for California Smoke Baseball Club (Coach Joel Kaufman) of San Leandro, Calif....pitched for the Nor-Cal Longhorns of the Horizon Air Summer Series in Burlingame, Calif., during summer 2009...has five younger siblings...the son of Eileen and Bill Hennessey...a native of Los Gatos, Calif., Andrew Joseph Hennessey was born March 13, 1990.



			С	are	er Sta	tisti	cs					
W-L	G/GS	CG	SHO	SV	IP	Н	R	ER	BB	SO	B/Avg	WP
0-0	3/0	0	0	0	3.2	13	10	10	2	2	.619	1
3-3	15/3	0	0	0	32.1	45	34	33		29	338	7
3-3	18-3	0	0	0	36.0	58	44	43	21	31	.377	8
	0-0 3-3		0-0 3/0 0 3-3 15/3 0	W-L G/GS CG SHO 0-0 3/0 0 0 3-3 15/3 0 0	W-L G/GS CG SHO SV 0-0 3/0 0 0 0 0 3-3 15/3 0 0 0 0	W-L G/GS CG SHO SV IP 0-0 3/0 0 0 0 3.2 3-3 15/3 0 0 0 32.1	W-L G/GS CG SHO SV IP H 0-0 3/0 0 0 0 3.2 13 3-3 15/3 0 0 0 32.1 45	0-0 3/0 0 0 0 3.2 13 10 3-3 15/3 0 0 0 32.1 45 34	W-L G/GS CG SHO SV IP H R ER 0-0 3/0 0 0 0 3.2 13 10 10 3-3 15/3 0 0 0 32.1 45 34 33	W-L G/GS CG SHO SV IP H R ER BB 0-0 3/0 0 0 3.2 13 10 10 2 3-3 15/3 0 0 0 32.1 45 34 33 19	W-L G/GS CG SHO SV IP H R ER BB SO 0-0 3/0 0 0 0 3.2 13 10 10 2 2 3-3 15/3 0 0 0 32.1 45 34 33 19 29	W-L G/GS CG SHO SV IP H R ER BB SO B/Avg 0-0 3/0 0 0 3.2 13 10 10 2 2 .619 3-3 15/3 0 0 0 32.1 45 34 33 19 29 .338





#23


SEAN MARTIN Pitcher R/R, 6-0, 195, JR, 1V Newark, Calif.

SPARTAN NOTES: In his second season with the Spartans...a 2009-10 Academic All-WAC honoree.

2010: Made 14 starts among 15 appearances...threw a season and career-high 10 innings at Pacific (3/28) without figuring in the decision...ranked second on the team averaging




4.69 innings per outing...struck out six, a career high, vs. Nevada (5/28) in the WAC Tournament...his 35 Ks were good for fourth on the team...14 starts and 13 batters struck out looking rank second on the



squad...compiled a 2-3 record allowing 83 hits and 40 earned runs in 70.1 innings...at Pacific (3/28) threw just 97 pitches in 10.0 innings...six times he threw 5.0+ innings and did not figure in the decision.

OHLONE COLLEGE: Spent the 2009 season at Ohlone College (Coach Jordon Twohig) in Fremont, Calif....selected first-team All-Coast-Pacific Conference...posted an 8-1 record and was second on the team with a 2.76 ERA...made 14 appearances, all starts, with one complete game...threw a team-best 91.1 innings, striking out 72 against 27 walks...gave up just one home run and hitters averaged .234 against him...aided Ohlone to a school record 37-11 mark and a Coast Pacific Division crown...made it to the Northern California super regionals.



HIGH SCHOOL: A 2008 graduate of Newark (Calif.) Memorial High School...a four-year baseball letterwinner (Coach Dan Freitas)...posted an 11-1 record and 1.43 ERA as a senior...had a 0.19 ERA in Mission Valley Athletic League (MVAL) contests...was the MVAL Player of the Year and a first-team All-MVAL selection...led the team to the MVAL title...earned first-team All-MVAL honors as a junior...Alameda World Team player in the 2005 World Tournament in Fresno, Calif.

SEAN: Majoring in business administration, with a concentration in marketing...enjoys swimming, running and watching movies...older brother, Brian Manfred, was the 2002 13th-round selection (No. 389) of the Philadelphia Phillies in the MLB First-Year Player Draft...the son of Georgiana and Daniel Martin...a native of Hayward, Calif., Sean Daniel Martin was born March 22, 1990.





#5

MICHAEL REILING Infield R/R, 5-8, 155, JR, 2V San Jose, Calif.

SPARTAN NOTES: In his third season with the Spartans...one of 10 Spartans in 2010-11 to hail from San Jose, Calif.

2010: Among his 41 appearances made 22 starts at shortstop, four at third and two at second...had four multi-hit games including three-hit ef-


S	ingle-	Game Highs
At-Bats	6	3/18/09 vs. Chicago State
Runs	3	3/18/09 vs. Chicago State
Hits	5	3/18/09 vs. Chicago State
RBI	3	Two times
Doubles	2	3/17/09 vs. Chicago State
Triples	-	
Home Runs	-	
Stolen Bases	1	5/16/10 at Fresno State
Hit Streak	4	3/21-3/27/10

forts at Saint Mary's (2/19) and at Fresno State (5/15)...two-hit games were at Cal State Bakersfield (3/19 & 3/21)...got two RBI at Saint Mary's (2/19) and three RBI at Fresno State (5/15)...had a career-best fourgame hitting streak (3/21-3/27)...first career stolen base was at Fresno State (5/16)...

batted .176 in 108 at-bats with 19 hits, 13 runs and 12 RBI...ranked fourth in fielding double plays (22)...batted .346 as a leadoff hitter and .615 with runners on third and less than two outs.

2009: Appeared in 31 games earning 10 starts, all at second base...Spartans were 9-1 when he started...also saw action at shortstop and third base...hit .264 (14-for-53) with 18 runs, five doubles, six RBI, four walks and four sacrifice bunts...scored game-winning run against conference





rival and defending national champion Fresno State (4/26)...was the team's primary pinch-runner, with 10 appearances and six runs...went 5-for-6 with a double, four runs and three RBI against Chicago State...four multi-hit and one-multi-RBI game...pair of two-game hit streaks...fielded .979 (15-31-1).

HIGH SCHOOL: A 2008 graduate of San Jose's Valley Christian High School...earned three varsity letters in baseball (Coach John Diatte) ...three-time CalHiSports.com All-State honoree, including first-team selection as a senior...named first-team All-Central Coast Section (CCS) and CCS Senior of the Year in 2008...earned second-team All-CCS in his junior and sophomore seasons...three-time first-team All-West Catholic Athletic League (WCAL) selection ... as a senior, set league records for hits (28) and batting average (.622)...hit .604 with 58 hits, 19 doubles and 39 runs scored...selected San Francisco Chronicle All-Metro first team...named the 2008 High School Player of the Year by the Santa Clara County Hot Stove Corporation...led team to a pair of WCAL titles and back-to-back CIF/Central Coast Section Division I crowns...hit .352 with eight doubles and 15 stolen bases as a junior, earning second-team All-Mercury News honors...named to the All-Tournament Team of the Bay Area World Series IV in 2007...as a sophomore, batted .424 with eight doubles as team finished as the CCS runner-up and he was honored as the CCS Sophomore of the Year..

MICHAEL: Majoring in communications...interested in fishing and playing video games in his spare time...summer 2009 played for the Humboldt Crabs (Coach Robin Guiver) in Arcata, Calif., helping lead them to the first-ever West Coast League Tri-State crown...played club baseball for the Santa Clara Red Sox (Coach Chuck Blair)...member of Fellowship of Christian Athletes (FCA)...the son of Denise and Robb Reiling...a native of San Jose, Calif., Michael Robert Reiling was born December 13, 1989.

	Career Statistics													
Year	GP/GS	Avg.	AB	R	Н	2B	3B	HR	RBI	BB	HBP	Κ	S/SF	SB-SBA
2009	31/10	.264	53	18	14	5	0	0	6	4	1	8	4/1	0-0
2010	41/28	.176	108	13	19	2	0	0	12	5	0	17	6/3	1-3
Totals	72/38	.205	161	31	33	7	0	0	18	9	1	25	10/4	1-3

#8



#44

DREW BRADSHAW Pitcher R/L, 6-1, 225, SO, 1V Danville, Calif.

SPARTAN NOTES: In his second season with the Spartans.

2010: Made 16 appearances all in relief...longest outing, 3.0 innings and a season-high three strikeouts, came against Sacramento State (5/1)...

 Single-Game Highs

 Innings
 3.0
 5/1/10 vs. Sacramento St.

 Strikeouts
 3
 5/1/10 vs. Sacramento St.

threw 1.1 innings and allowed one hit in debut at Santa Clara (5/5)...with runners on, batters hit only .237 against him...held would-be base stealers to .250 success rate...third on the team in relief appearances.

HIGH SCHOOL: A 2009 graduate of Monte Vista High School in Danville, Calif....two-year member of the varsity baseball team (Coach Bill Piona)...an *ESPN RISE Magazine* All-Bay Area selection in 2009...helped lead the Mustangs to an 18-8 record as a junior... voted by college coaches and professional scouts in attendance as the Most Inspirational Player at the June 2007 Bay Area World Series IV.

DREW: Majoring in communication studies...likes to DJ and listen to music...played club baseball for the Thunder Sox, coached by former Spartans Justin Santich-Hughes and Daniel Fitch...the son of Suzanne and Paul Bradshaw...a native of Alameda, Calif., Andrew Paul Bradshaw was born September 3, 1990.

					C	are	er Sta	atisti	cs					
Year	ERA	W-L	G/GS	CG	SHO	SV	IP	Н	R	ER	BB	SO	B/Avg	WP
2010	4.00	0-1	16/0	0	0	0	27.0	34	14	12	13	12	.343	2





TYLER CHRISTIAN Infield R/R, 6-1, 180, SO, SQ San Jose, Calif.

SPARTAN NOTES: In his second season with the Spartans...one of 10 Spartans in 2010-11 to hail from San Jose, Calif.

2010: Among 16 appearances made three starts, all as a designated hitter...in 24 at-bats hit .167 with four runs, four hits and five RBI...debut

came against Saint Mary's (2/20) as a pinch hitter...home runs came against UC Santa Barbara (2/28), a three-run shot, and San Francisco (3/2) in his first start...threw 0.2 innings allowing a hit and walk in his lone pitching appearance, against Sacramento State (5/1).

5	Single-Game Highs										
At-Bats	4	Two times									
Runs	2	3/13/10 vs. So. Illinois									
Hits	1	Four times									
RBI	3	2/28/10 vs. UCSB									
Doubles	-										
Triples	-										
Home Runs	1	Two times									
Stolen Bases	-										
Hit Streak	2	2/28-3/2/10									

HIGH SCHOOL: A 2009 graduate of San Jose's Leigh High School (Coach Chris Perry)...earned second-team All-Blossom Valley Athletic League Mt. Hamilton Division (BVALMHD) honors as a senior...an *ESPN RISE Magazine* All-Bay Area selection in 2009...led team to the Central Coast Section (CCS) Division II quarterfinals hitting .306 with



21 runs, 25 RBI and five home runs...slugged .541 with a .384 on-base percentage...made four starts in nine appearances on the mound...struck out 25 in 25.2 innings...earned BVAL Junior of the Year honors in 2008...hit .465 with four home runs, 17 doubles, 38 runs and 36 RBI...named firstteam All-CCS and first-team All-*Mercury News...*posted a 4-2 record on the mound with one save...named second-team All-BVALMHD as a sophomore.

TYLER: Undecided on a major...enjoys snowboarding and the beach...the son of Steve Christian and Kim and Mark Snover...a native of San Jose, Calif., Tyler Christian was born January 6, 1991.

Career Hitting Statistics GP/GS Avg. AB R H 2B 3B HR RBI BB HBP K S/SF SB-SBA Year 2010 16/3 .167 24 2 4 0 0 2 5 2 0 8 0/0 **Career Pitching Statistics** ERA W-L G/GS CG SHO SV IP Year H R ER BB SO B/Avg WP

2010 0.00 0-0 1/0 0 0 0.2 1 0 0 1 0 .333 0



ZACK Jones Pitcher R/R, 6-1, 200, SO, 1V San Jose, Calif.

#4

SPARTAN NOTES: In his second season with the Spartans...named the WAC Freshman of the Year for 2010, a *Ping!Baseball* first-team Freshman All-American and a *Louisville Slugger* Freshman All-American ...named the team's Rookie of the Year in 2010...was selected in the 24th round (No. 722) of the 2009 Major League Baseball First-Year Player

Draft by the Kansas City Royals...one of 10 Spartans in 2010-11 to hail from San Jose, Calif.

2010: Five saves led the team and good for a ninth place tie on the team's single-season list... second in wins (5), strikeouts (39) and appear-

	Single-Game Highs										
At-Bats	6	5/23/10 vs. Hawai'i									
Runs	3	Two times									
Hits	3	Three times									
RBI	4	3/10/10 vs. So. Illinois									
Doubles	1	Five Times									
Triples	1	3/10/10 vs. So. Illinois									
Home Runs	1	Four times									
Stolen Bases	1	Two times									
Hit Streak	6	4/25-5/22/10									

ances (20)...19 relief appearances and 16 games finished were team highs...had a 5-1 record in one start and 20 total appearances on the mound...in 41.0 innings had a 3.73 ERA giving up 34 hits and 17 earned runs while striking out 39...hitters batted a team-low .231 against him...pitching debut came against UC Santa Barbara (2/28)...got his first collegiate win against San Francisco (3/2)...longest outing - 5.2 innings, two hits and four strikeouts - came at Nevada (5/9)...earned three wins in his final nine appearances - 23 innings - without a loss...as a batter made 11 starts as a designated hitter, six at third and four at short among 31 ap-



pearances...hit .310 in 87 at bats...second on the team in home runs (4)...first hit came against UC Santa Barbara (2/27)...five multi-hit games including three three-hit efforts, against Southern Illinois (3/10), UC Davis (3/14) and Hawai'i (5/23)...four multi-RBI games with a season-high four against Southern Illinois (3/10)... knocked in three runs at Santa Clara (3/7) and vs. Nevada (5/28)...longest hit streak was six games (4/25-5/22) and finished the year on a three-game run...slugging percentage and on-base percentage were .529 and .394, respectively.

HIGH SCHOOL: A

2009 graduate of San Jose's Santa Teresa High School (Coach Steve Beaulieu)... earned High School Player of the Year



honors at the 2009 Santa Clara County Hot Stove Banquet... as a senior was a first-team *CalHiSports.com* All-State, *ESPN RISE Magazine* All-Bay Area, *Mercury News* Player of the Year, first-team All-*Mercury News*, Central Coast Section (CCS) Player of the Year and Blossom Valley Athletic League Mt. Hamilton Division (BVAL-MHD) MVP...batted .508 with 13 doubles, eight home runs, 30 RBI and 39

	Single-	Game Highs
Innings	5.2	5/9/10 at Nevada
Strikeouts	5	5/2/10 vs. Sacramento St.
_		

runs...compiled a 14-0 record, including four shutouts, six complete games and a 0.88 ERA...struck out 98 batters in 88 innings...led team to its first

division title since 1993...reached the CCS Division I quarterfinals...a first-team All-BVAL-MHD selection as a junior...participated in the 39th annual California Baseball Coaches' Association North-South Junior Showcase Series in 2008...BVAL-MHD Sophomore of the Year in 2007.

ZACK: Majoring in justice studies...interested in becoming a police officer after baseball...the son of Lisa Schwiezer and Jeff Jones...a native of San Jose, Calif., Zachary James Jones was born December 4, 1990.

				(Care	er H	littii	ng St	tatist	ics					
Year	GP/G	S Av	g. AB	R	Н	2B	3B	HR	RBI	BB	HBP	K	S/SF	SB-S	BA
2010	31/22	2 .31	0 87	13	27	5	1	4	19	10	2	21	0/0	2-	5
	Career Pitching Statistics														
Year	ERA	W-L	G/GS	CG	SHO	SV	IF	Р	[R	EF	R BI	3	SO B	Avg	WP
2010	3.73	5-1	20/1	0	0	5	41.0	34	20	17	7 2	6	39	.231	8

WWW.SJSUSPARTANS.COM

#9



DYLAN MORROW Pitcher R/R, 6-2, 195, SO, SQ San Luis Obispo, Calif.

#3

SPARTAN NOTES: In his second season with the Spartans.

2010: Appeared in 12 games all in relief...in 16.1 innings allowed 26 hits and 18 runs while striking out 11...debut came against UC Santa Barbara (2/27) where he struck out two batters over 2.0 innings...twice more struck out two in an appearance, against San Francisco (3/2) and vs.

Fresno State (5/27)...averaged 1.36 innings per outing with his longest (4.0 innings) coming at San Francisco (4/6).

 Single-Game Highs

 Innings
 4.0
 3/19/10 at CSU Bakersfield

 Strikeouts
 2
 Three times

HIGH SCHOOL: A 2009 graduate of Mission College Preparatory Catholic High School in San Luis Obispo, Calif...four-year varsity letterwinner in baseball (Coach Gerry Detz)...was 3-2 with a 2.95 ERA as a senior...made five starts among six appearances, striking out 26 in 21.1 innings...hit .345 with 22 runs, five doubles, one home run, 13 RBI and stole 13 bases in 14 tries...as a junior posted a 2.30 ERA with a 3-2 record and two saves and at the plate batted .330...as a sophomore, went 4-2 with one save and a 1.70 ERA, earning second-team All-San Luis Obispo County (SLOC) honors...named All-SLOC honorable mention as a freshman posting four saves and a 1.10 ERA...in football, as a senior quarterback, led team to the CIF-Central Section Division V semifinals.

DYLAN: Undecided on a major...enjoys snowboarding...played on the 16-and-under western regional championship team for Babe Ruth Baseball, and advanced to the Babe Ruth World Series in the summer of 2007...the son of Barb and Gary Morrow...a native of Naperville, Ill., Dylan Robert Morrow was born April 29, 1991.



 Career Statistics

 Year
 ERA
 W-L
 G/GS
 CG
 SHO
 SV
 IP
 H
 R
 ER
 BB
 SO
 B/Avg
 WP

 2010
 8.27
 0-0
 12/0
 0
 0
 16.1
 26
 18
 15
 8
 11
 .388
 2



TIM QUIERY Outfield L/L, 6-0, 175, SO, 1V San Mateo, Calif.

SPARTAN NOTES: In his second season with the Spartans...a 2009-10 Academic All-WAC performer and San Jose State University Scholar-Athlete...named the team's Most Improved player in 2010.

2010: Appeared in 53 games making 26 starts in left and 11 in right field...batted .344 with 54 hits, including seven doubles and one home run...scored 26 times and knocked in 25...stole three bases...made debut against Saint Mary's (2/20)...among 15 multi-hit games, his best outing came at Louisiana Tech (4/10) when he

S	Single-Game Highs										
At-Bats	7	5/23/10 vs. Hawai'i									
Runs	2	Six times									
Tits	5	4/10/10 at Louisiana Tech									
RBI	4	4/10/10 at Louisiana Tech									
Doubles	2	5/15/10 at Fresno State									
Triples	-										
Home Runs	1	3/20/10 at CSU Bakersfield									
Stolen Bases	1	Three Times									
Hit Streak	5	Two times									

was 5-for-5 with a run, four RBI and a stolen base...had a four-hit effort at Fresno State (5/15) and three three-hit performances, against Stanford (5/12), Hawai'i (5/23) and vs. Nevada (5/28)...ended the season in the top-5 of 18 offensive categories including second in batting average and on-base percentage...ended the season on a five-game hit streak.

HIGH SCHOOL: A 2009 graduate of Junipero Serra High School in San Mateo, Calif....two baseball letters (Coach Pete Jensen)... earned honorable mention All-West Catholic Athletic League (WCAL) and lead team to the Central Coast Section Division I title as a senior...member of back-toback WCAL championship teams...Danny Frisella Award recipient.

TIM: Majoring in communications...hopes to pursue a career in professional baseball...enjoys playing video games in his spare time...the son of Sarah Cozza and Bernard Quiery ...a native of San Mateo, Calif., Timothy Paul Quiery was born September 12, 1991.



 Career Statistics

 Year
 GP/GS
 Avg.
 AB
 H
 2B
 3B
 HR
 RBI
 BB
 HBP
 K
 S/SF
 SB-SBA

 2010
 53/37
 .344
 157
 26
 54
 7
 0
 1
 25
 15
 8
 18
 5/0
 3-7

2011 SAN JOSE STATE SPARTANS BASEBALL



#24

ANDREW RODRIGUEZ outfield R/R, 5-11, 170, SO, SQ Union City, Calif.

SPARTAN NOTES: In his second season with the Spartans...a 2009-10 San Jose State University Scholar-Athlete.

2010: Appeared in nine games making two starts as a designated hitter...batted .231 with three hits in 13 at bats...stole one base, walked twice and scored four runs...made his debut against Southern Illinois (3/10) getting his first collegiate hit and run...second hit came against BYU (4/3)...lone

Single-Game Highs											
At-Bats	5	4/10/10 at Louisiana Tech									
Runs	1	Four times									
Hits	1	Three times									
RBI	1	4/10/10 at Louisiana Tech									
Doubles	1	4/10/10 at Louisiana Tech									
Triples	-										
Home Runs	-										
Stolen Bases	1	4/10/10 at Louisiana Tech									
Hit Streak	1	Three times									

double came at Louisiana Tech (4/10), which produced his first RBI.

HIGH SCHOOL: A 2009 graduate of James Logan High School in Union City, Calif....a two-year letterwinner (Coach John Goulding) ...ESPN RISE Magazine All-Bay Area in 2009...first-team All-Mission Valley Athletic League (MVAL) and second-team All-East Bay...team MVP as a senior...hit .436 with 18 RBI and 27 stolen bases...produced a 24-game hit streak...the only Californian invited to the 2009 Perfect Game World Showcase in Fort Myers, Fla....first-team All-MVAL pick and team's Offensive MVP as a junior...batted .442 with a .534 on-base percentage, 32 runs and 30 stolen bases that year...was included in the 2008 Rawlings West Coast Top Prospect Showcase....believed to be the first James Logan product to sign a National Letter of Intent during the early period, and only the third scholarship player in the program's 50year history.

ANDREW: Majoring in communication...would like to work in sports boadcasting after graduation... played club baseball for the Castro Valley Thunder Sox during the 2009 summer ...played for the Atlanta Braves scout team and was chosen for the Northern California Scouts Association All-Star Game in 2008...selected the Most Inspirational Player of the 2008 Rawlings NorCal World Series...the son of Debbie and Andrew Rodriguez, Sr....a native of Hayward, Calif., Andrew Gilbert Rodriguez was born October 8, 1991.



					(Care	er S	tatis	stics					
	GP/GS	0												
2010	9/2	.231	13	4	3	1	0	0	1	2	0	4	0/0	1-1



DAVID WAYNE RUSSO Pitcher L/L, 5-11, 160, SO, SQ Monterey, Calif.

SPARTAN NOTES: In his second season with the Spartans.


2010: Appeared in 13 games all in relief...in 17.2 innings allowed 29 hits and 16 earned runs while striking out 10...debut came agaisnt Saint

	Single-Ga	ame Highs
Innings	4.0	5/7/10 at Nevada
Strikeouts	5	5/7/10 at Nevada

Mary's (2/20)...worked a perfect inning at Stanford (5/4) throwing only 11 pitches...longest outing was 4.0 innings at Nevada (5/7) where he recorded five strikeouts.

HIGH SCHOOL: A 2009 graduate of Monterey (Calif.) High School...a three-year letterwinner (Coach Michael Groves)...named to the 2009 *Louisville Slugger* High School All-American Team by *Collegiate Baseball*...selected to the *CalHiSports.com* All-State team...chosen Monterey County Player of the Year by *The Salinas Californian* and *The Herald*...honored as the Monterey Bay League (MBL) MVP...went 9-3 with an MBL-best 2.52 ERA...set a single-season school record with 128 strikeouts...strike out total was ninth-best in the state...single-game season high for strike outs was 15...made 12 starts with an area-best eight complete games...at the plate he batted .433 overall, fourth-best in the MBL...scored 23 runs, knocked in 25 and stole 30 bases in 31 games... led team to a share of the MBL title, and then to the Central Coast Section Division II semifinals...went 14-4 over his final two seasons, including 10-1 in league games...lettered one year in water polo.

DAVID WAYNE: Majoring in business management...enjoys going to the beach, hanging out with friends and playing video games...played club baseball for the San Jose Blaze...the son of Julie and David Russo... a native of Monterey, Calif., David Wayne Russo was born October 26, 1990.



#13



NICK SCHULZ Outfield R/R, 6-2, 193, SO., SQ Mountain View, Calif.

#37

SPARTAN NOTES: In his second season with the Spartans.


2010: Appeared in 23 games making three starts in left, one in right and two as a designated hitter...batted .105 with two hits in 19 at-bats...debut came as a pinch hitter at Santa Clara (3/5) where he earned a walk...first start came in game one of a doubleheader against BYU (4/3)..both hits and his

Single-Game Highs		
At-Bats	3	Four Times
Runs	2	4/3/10 vs. Brigham Young
Hits	2	4/3/10 vs. Brigham Young
RBI	1	4/3/10 vs. Brigham Young
Doubles	-	
Triples	-	
Home Runs	-	
Stolen Bases	-	
Hit Streak	1	One time

RBI on the season came in game two against BYU...scored his first two runs in the same game...added runs at Louisiana Tech (4/10), at Wichita State (4/25) and at Fresno State (5/16).

HIGH SCHOOL: A 2009 graduate of Saint Francis High School in Mountain View, Calif. (Coach Mike Oakland)...named a second-team All-West Catholic Athletic League (WCAL) performer as a senior... helped Saint Francis to the Central Coast Section Division I semifinals...as a junior earned first-team All-WCAL honors...recognized as an all-section and All-*Daily News* athlete...in football, was a second-team All-WCAL pick as an offensive lineman and defensive end his senior year.

NICK: Majoring in communication studies...would like to pursue a career as a coach or teacher...enjoys traveling and listening to music...the son of Debby and Steve Schulz... a native of Mountain View, Calif., Nicholas Scott Schulz was born May 3, 1991.





#25

MATT CARROLL Infield R/R, 6-6, 238, FR, HS Gilroy, Calif.

SPARTAN NOTES: In his first season with the Spartans.

HIGH SCHOOL: A 2010 graduate of Valley Christian High School in San Jose, Calif...a three-year baseball letterwinner (Coach John Diatte)...earned first-team All West Catholic Athletic League honors as a senior...played one year of varstiy basketball.

MATT: Majoring in communications...his three sisters have all played Division I volleyball...interests include hunting and fishing...the son of Marla and Mark Carroll...a native of San Jose, Calif., Matthew Mark Carroll was born October 12, 1991.



#19

TREVIN CRAIG Catcher R/R, 6-0, 205, FR, HS Morgan Hill, Calif.

SPARTAN NOTES: In his first season with the Spartans.

HIGH SCHOOL: A 2010 graduate of Valley Christian High School in San Jose, Calif...a four-year baseball letterwinner (Coach John Diatte)...honored as a first-team All-West Catholic Athletic League performer...named third-team all-state *ESPNRise* Cal-Hi Sports and a first-team All-*Mercury News* selection as a senior.

TREVIN: Undecided on a major...the son of Kristen and Dan Craig...a native of Santa Cruz, Calif., Trevin Thomas Craig was born May 21, 1991.



#36 John Crooks

OUTFIELD L/R, 5-8, 180, JR, JC Toledo, Ohio


SPARTAN NOTES: In his first season with the Spartans.

FEATHER RIVER COLLEGE: For the 2010 season, batted .376 in 37 games with 12 doubles, two triples and a home run...had 23 RBI and a slugging percentage of .528.

EASTERN MICHIGAN UNIVERSITY: Played the 2009 season...in 68 at-bats hit .294 with three doubles, a triple, two homers and 17 RBI.

HIGH SCHOOL: A 2008 graduate of Ottawa Hills High School in Toledo, Ohio...a four-year baseball letterwinner (Coach Chris Hardman)...honored as a three-time all-league and one-time all-state selection.

JOHN: Majoring in economics...enjoys going to the movies and playing video games in his spare time...the son of Nan and John Crooks...a native of Toledo, Ohio, John David Crooks was born December 23, 1989.



DAN DAVIS Pitcher R/R, 5-11, 155, FR, HS San Jose, Calif.

#39

SPARTAN NOTES: In his first season with the Spartans...one of 10 Spartans in 2010-11 to hail from San Jose, Calif.

HIGH SCHOOL: A 2010 graduate of Valley Christian High School in San Jose, Calif....honored as the 2009 West Catholic Athletic Association (WCAL) Pitcher of the Year, a first-team All-WCAL performer and named a first-team all-state performer (Coach John Diatte)...led the league in innings (64.3) and wins (9) while sporting a 1.41 ERA.

DAN: Majoring in kinesiology...the son of Christine and Daniel Davis...a native of San Jose, Calif., Daniel Richard Davis was born June 5, 1991.



MICHAEL DIROCCO Catcher R/R, 6-2, 205, JR, JC Newport Beach, Calif.

#20


SPARTAN NOTES: In his first season with the Spartans.

OHLONE COLLEGE: Spent the 2010 seasons at Ohlone College (Coach Jordon Twohig)...a member of the 2010 state championship team and honored with a Golden Glove Award.

CAL STATE LOS ANGELES: Played 22 games, making six starts in 2008 (Coach Vince Beringhele)... hit .182 in 33 plate appearances.

HIGH SCHOOL: A 2007 graduate of Newport Beach's Corona Del Mar High School (Coach John Emme)...a two-year letterwinner and team Defensive MVP award selection.

MICHAEL: Majoring in economics...enjoys golf and the beach in his spare time...the son of Saranne and Greg DiRocco...a native of Newport Beach, Calif., Michael Charles DiRocco was born March 4, 1989.



#6

JASON KAFKA Pitcher R/R, 6-3, 195, SO, HS Chicago, Ill.

SPARTAN NOTES: In his first season with the Spartans...was a redshirt on the Spartans football team in 2009.

HIGH SCHOOL: A 2008 graduate of Saint Rita of Cascia High School in Chicago, Ill....earned All-Catholic League Blue Division recognition in baseball (Coach Mike Zunila)...honored as an all-area performer... posted a 9-1 record as a seinor...selected all-state, all-area and all-confernce in football.

JASON: Majoring in sociology...hopes to pursue a career in professional baseball after graduating...brother Mike is a quarterback for the Philadelphis Eagles of the National Football League...the son of Sandra and Mike Kafka...a native of Chicago, Ill., Jason Kafka was born December 4, 1989.

#27



#30

MATT LOPEZ Infield/outfield L/L, 5-11, 195, FR, HS San Francisco, Calif.

SPARTAN NOTES: In his first season with the Spartans.

HIGH SCHOOL: A 2010 graduate of St. Ignatius College Prep in San Francisco, Calif....a two-year letterwinner (Coach Matt Stecher)...honored as a first-team All-West Catholic Athletic League (WCAL) his senior year when he batted .446 with seven doubles, three homers and knocked in 22...as a junior was selected a second-team All-WCAL performer and led the league with 29 RBI, was third in home runs (5)...a two-year letterwinner in football.

MATT: Undecided on a major...played club baseball for the Bay Area Warriors (Coach Noah Jackson)...the son of Marcy and Dave Lopez...a native of San Francisco, Calif., Matt Donald Lopez was born August 9, 1991.



CALEB NATOV Infield L/R, 6-2, 190, FR, HS Vallejo, Calif.

SPARTAN NOTES: In his first season with the Spartans.

HIGH SCHOOL: A 2010 graduate of Vallejo (Calif.) High School...a four-year letterwinner (Coach Josh Ramos)...four-time All-Solano County Athletic Conference (SCAC) performer...honored as the SCAC Player of the Year in 2010...hit .450 with eight home runs his senior season...a four-time and two-time letterwinner in soccer and football, respectively.

CALEB: Undecided on a major...likes to bowl and play soccer in his spare time...the son of April and Mike Natov...a native of Vallejo, Calif., Caleb Joseph Natov was born February 20, 1992.



#16



#34

ROBERTO PADILLA Pitcher L/L, 6-3, 201, JR, JC Union City, Calif.

SPARTAN NOTES: In his first season with the Spartans.

OHLONE COLLEGE: Spent the 2009and 2010 seasons at Ohlone College (Coach Jordon Twohig)...in 2010 led the state in wins (15) and helped the team to the state championship...honored as first-team All-Northern California, the state and Coast-Pacific Conference Pitcher of the Year and an ABCA/Rawlings Pacific Association All-American.

HIGH SCHOOL: A 2008 graduate of Union City's James Logan High School (Coach John Goulding)...a two-year letterwinner and secondteam All-Mission Valley Athletic League honoree as a junior and senior...earned letters in soccer, football and cross country.

ROBERTO: Majoring in sociology...hopes to play professional baseball after graduating...likes hanging out with friends and family and playing video games...the son of Dina and Anthony Padilla...a native fo Union City, Calif., Miguel Roberto Padilla was born June 29, 1990.

MELERO Pitcher L/L, 6-0, 175, FR, HS San Jose, Calif.


JOHNNY

SPARTAN NOTES: In his first season with the Spartans...one of 10 Spartans in 2010-11 to hail from San Jose, Calif.

HIGH SCHOOL: A 2010 graduate of San Jose's Archbishop Mitty High School (Coach Bill Hutton)...earned second-team All-Mercury News and honorable mention All West Catholic Athletic League honors...as a senior he posted a 9-0 record, five saves with a 1.31 ERA while striking out 49 batters over 58.2 innings.

JOHNNY: Majoring in sociology...would like to own a business in the sports industry after graduation...played club ball for the Santa Clara Red Sox...interests include playing video games and hanging out with his friends and family...the son of Yvette Casada and Johnny Melero, Sr...a native of San Jose, Calif, Johnny David Melero was born August 12, 1992.

2011 Spartans



#28

NICK Rossetta Infield R/R, 6-0, 200, FR, HS San Jose, Calif.

SPARTAN NOTES: In his first season with the Spartans...one of 10 Spartans in 2010-11 to hail from San Jose, Calif.

HIGH SCHOOL: A 2010 graduate of San Jose's Branham High School (Coach Landen Jacobs)...a four-year letterwinner and four-time firstteam All-Mount Hamilton League honoree...in 2009 he earned Junior of the Year, team MVP and second-team All-*Mercury News* distinction... named team MVP as a freshman...holds school career record for home runs, walks, runs, hits, doubles, slugging and on-base percentage... twice named a first-team all-league performer in basketball.

NICK: Undecided on a major...enjoys wakeboarding, snowboarding and fishing...would like to work in the sports industry after graduation ...played club ball on the California Smoke and Central Coast Baseball...the son of Shari and Dan Rossetta...a native of San Jose, Calif., Nicholas Daniel Rossetta was born December 31, 1991.



D.J. Slaton Pitcher R/R, 6-1, 190, FR, HS Hollister, Calif.

#29

SPARTAN NOTES: In his first season with the Spartans.

HIGH SCHOOL: A 2010 graduate of Palma High School in Hollister, Calif....a three-year letterwinner (Coach Phil Giammanco)...multiple time All-Tri-County League honoree and a member of the All-Monterey County Baseball Team...a member of the 2008-09 Central Coast Section Division III champions...earned team MVP, Pitcher of the Year and team's Captain Award.

D.J.: Majoring in communications...enjoys riding dirtbikes and playing video games in his spare time...played club baseball for the Bay Area Warriors...the son of Teresa and Doug Slaton...a native of Salinas, Calif., Lloyd Douglas Slaton was born October 10, 1992.



JACOB VALDEZ INFIELD L/R, 5-9, 180, FR, HS Tracy, Calif.

SPARTAN NOTES: In his first season with the Spartans...one of 10 Spartans in 2010-11 to hail from San Jose, Calif.

HIGH SCHOOL: A 2010 graduate of Tracy (Calif.) High School... three-time letterwinner (Coach Vic Alkire)...named an All-San Joaquin Athletic Association performer three times including first-team as a senior...honored as a second-team all-area performer by the *Stockton Record* ...as a junior, batted .370 with 32 runs, eight doubles, three home runs, 28 RBI, a .487 on-base percentage and 12 stolen bases...lettered in football.

JACOB: Majoring in justice studies...enjoys snowboarding, fishing and playing video games in his spare time...wants to pursue a career in law enforcement after graduation...the son of Mary and Rudy Valdez... a native of Walnut Creek, Calif., Jacob Joseph Valdez was born September 30, 1992.



NCAA TOURNAMENT



2000 College World Series

Regional at Waco, Texas

4-1 win vs. Florida5-2 win vs. Southwest Texas State8-7 loss vs. Florida

3-1 win vs. Florida

Super Regional at Houston, Texas

5-3 win at Houston5-2 loss vs. Houston in 14 innings3-2 win at Houston

College World Series at Omaha, Nebraska 10-6 loss vs. Clemson 6-3 loss vs. Louisiana-Lafayette





2000 San Jose State Spartans Baseball (41-24)

Tim Adinolfi, P Joey Baker, P Ryan Brucker, OF Patrick Choate, P Andy Cook, P Rob Douglass, OF Gabe Duran, IF John Fagan, IF Gary Ferraro, IF Gilbert Fregoso, P Dave Fuqua, P Mike Gray, IF Phil Hanson, P Jamie Hiegel, IF Matt Kauffman, P Chris Key, P Brandon Macchi, OF Donovan Minero, OF Steve Murphy, P Scott Niheu, C Gary Patchett, IF Jeremy Rogelstad, P Junior Ruiz, IF Jared Sandler, P Chris Sherman, P Craig Shara, P Adam Shorsher, C Brian Stream, IF Tony Tognetti, IF Zack Zwissig, C

Sam Piraro, Head Coach Doug Thurman, Assistant Coach Dean Madsen, Assistant Coach Juan Batula, Assistant Coach Brian Forman, Graduate Assistant



NCAA TOURNAMENT



Regional at Stanford, Calif. 6-3 loss vs. Long Beach State 9-1 loss vs. Cal State Fullerton

2002 San Jose State Spartans Baseball (45-17)

Ryan Adams, IF Ben Amiwero, P Bryan Baker, IF Mark Bautista, C Travis Becktel, OF Jordan Bergstrom, IF Antwan Capla, OF Anthony Contreras, IF Andy Cook, P Nate Corrick, OF Mike Dorsa, P Matt Durkin, P Frank Esposito, P Sean Farrell, P Kevin Frandsen, IF

Jack Galante, IF Don Gemmell, P Jahseam George, P David Guy, IF Anthony Jones, OF Jeff Kettman, IF Brad Kilby, OF Markum King, OF Ben Lewis, P Gabe Lopez, IF Mike Malott, P Mickey Manzo, P Kayzell Milton, OF Casey Minister, P Scott Niheu, C Dino Quintero, OF

Jeremy Rogelstad, P Luke Sargent, C Bob Saunders, IF Adam Shorsher, C Justin Styles, IF Jason Van Over, OF Hector Zamora, IF

Sam Piraro, Head Coach Doug Thurman, Assistant Coach Dean Madsen, Assistant Coach Robert Berns, Volunteer Assistant

1971 San Jose State Spartans Baseball (30-14)

Dave Imwalle, P


- Al Ariza, OF Gary Barnette, OF Mike Costanzo, SS Mike Cozzens, 2B Ron D'Acquisto, C Steve Davis, 2B Tim Day, C Terry Galyean, P Ron Guenther, 1B George Hightower, OF
- Pete Jensen, 2B Ken Jones, 1B Larry Lintz, SS Greg Marshall, OF Al Meza, P Brian Nakamoto, 3B Rick Pitney, OF Mark Reeser, P Raleigh Rhodes, P/3B

Mike Rusk, P Dennis Smith, OF Kris Sorensen, P Clyde Stevenson, OF

Gene Menges, Head Coach Bill Crozier, Assistant Coach

District 8 Playoff 5-0 loss vs. Santa Clara 3-1 loss vs. Santa Clara





District 8 Playoff 9-2 win vs. Pepperdine 3-1 win vs. Fresno State 9-4 loss vs. Fresno State 5-1 loss vs. Fresno State

1955 San Jose State Spartans Baseball (16-14)

Bill Anderson, 2B Stan Beasley, 2B Doug Boehner, P Bob Borghesani, P Dick Brady, 3B Al Cerruti, OF Jerry Clifford, C Bob Chrisco, P Bob Colombo, OF Reese Dick, P Tuck Halsey, OF/P Jim Johnson, P Ed King, 1B William Kline, P Bruce Little, OF Benny Pierce, P Bill Rahming, SS Chuck Reynolds, OF Jack Richards, SS Richard Roza, OF Tony Teresa, OF Ron Walters, 1B Shruder Willet, C Dan Wilson, 3B

Walt Williams, Head Coach Wade Wilson, Assistant Coach Larry Matthews, Assistant Coach



Second Annual JACK GIFFORD Memorial Baseball Tournament

CO-HOSTED BY SAN JOSE STATE UNIVERSITY AND SANTA CLARA UNIVERSITY THURSDAY, MARCH 10 - SUNDAY, MARCH 13, 2010

Participating Teams: San Jose State, Santa Clara, UC Davis, Utah, Wisconsin-Milwaukee











Thursday March 10 Wisconsin-Milwaukee vs. San Jose State Municipal Stadium, 6:00 p.m.

> Utah vs. UC Davis Stephen Schott Stadium, 6:00 p.m.

FRIDAY, MARCH 11 WISCONSIN-MILWAUKEE VS. UC DAVIS MUNICIPAL STADIUM, 6:00 P.M.

> Utah vs. Santa Clara Stephen Schott Stadium, 6:00 p.m.

SATURDAY, MARCH 12

UC DAVIS VS. SAN JOSE STATE MUNICIPAL STADIUM, 1:00 P.M.

San Jose State vs. Utah Municipal Stadium, 6:00 p.m.

Santa Clara vs. Wisconsin-Milwaukee Stephen Schott Stadium, 6:00 p.m.

SUNDAY, MARCH 13 San Jose State vs. Wisconsin-Milwaukee Municipal Stadium, 1:00 p.m.

> Santa Clara vs. Utah Stephen Schott Stadium, 11:00 a.m.

UC DAVIS VS. SANTA CLARA Stephen Schott Stadium, 3:00 p.m.

JACK GIFFORD, A 1963 GRADUATE OF UCLA AND FOUNDER OF MAXIM INTEGRATED PRODUCTS, WAS AN AVID BASE-BALL FAN AND A LONG-TIME, GENEROUS SUPPORTER OF SEVERAL COLLEGE BASEBALL PROGRAMS. FOR YEARS, HIS DO-NATIONS AIDED THE BASEBALL TEAMS AT SAN JOSE STATE, SANTA CLARA, STANFORD, CALIFORNIA AND UCLA, WITH EQUIPMENT, UNIFORMS, FACILITIES, TRAVEL, AND EVERYTHING IN BETWEEN.

After his untimely passing in 2009, San Jose State head coach Sam Piraro and Santa Clara head coach Mark O'Brien wanted to honor him.

The two programs combined to host the inagural tournament in 2009 and have named it in Mr. Gifford's honor.

"Jack Gifford was a tremendous man and a great humanitarian. He was always willing to help people and was always there for you as a friend," - head coach Sam Piraro.

2010 Review

ZACK JONES Western Athletic Conference Freshman of the Year

2010 REVIEW

Record: 23-37	Home: 10-18	Away: 9-17	Neutral: 4-2	WAC: 9-15
----------------------	-------------	------------	--------------	-----------

<u>Pla</u>	ver	<u>AVG</u>	<u>GP-GS</u>	<u>AB</u>	<u>R</u>	H	<u>2B</u>	<u>3B</u>	<u>HR</u>	<u>RBI</u>	<u>TB</u>	<u>SLG%</u>	BB	HBP	<u>so c</u>	<u>GDP</u>	<u>OB%</u>	<u>SF</u>	<u>SH</u>	<u>SB-AT1</u>	<u>PO</u>	A	<u>E</u> 1	FLD%
1	Martin, Jason	.373	60-59	236	46	88	13	1	2	23	109	.462	21	10	16	4	.444	1	3	7-11	160	6	0	1.000
9	Quiery, Tim	.344	53-37	157	26	54	7	0	1	25	64	.408	15	8	18	7	.428	0	5	3-7	73	1	1	.987
11	Klauer, Karson	.316	60-58	237	31	75	12	1	7	43	110	.464	14	4	30	6	.362	2	6	4-4	121	157	7	.975
15	Sofranac, Alex	309	47-42	152	31	47	12	1	2	27	67	.441	19	5	27	3	.399	2	0	4-8	88	6	1	.989
7	Valine, Corey	.307	59-59	228	33	70	11	0	4	39	93	.408	16	6	17	14	.365	2	2	5-5	150	96	13	.950
4	Jones, Zack	.310	26-21	87	13	27	5	1	4	19	46	.529	10	2	21	1	.394	0	0	2-5	10	32	1	.977
32	Bona, Anthony	.300	27-12	50	7	15	1	0	0	12	16	.320	8	1	4	1	.393	2	1	0-0	80	11	0	1.000
2	Borg, Nick	.291	38-24	79	14	23	6	0	0	12	29	.367	9	1	18	2	.367	1	1	2-3	26	50	2	.974
6	Johnson, Richie	.286	24-20	70	8	20	2	0	0	5	22	.314	4	1	17	1	.333	0	1	0-1	19	39	2	.967
19	Carrillo, Chris	.281	27-13	32	5	9	1	0	0	3	10	.313	6	2	4	2	.425	0	2	0-1	74	13	3	.967
28	Jenkins, Kerry	.270	43-32	111	18	30	8	0	4	24	50	.450	5	2	30	2	.311	1	2	0-2	38	1	2	.951
24	Stienstra, Danny	.265	33-28	102	14	27	1	2	2	13	38	.373	9	1	4	1	.330	0	0	1-2	208	24	5	.979
3	Rahier, Bryson	.262	33-23	65	7	17	5	0	0	3	22	.338	4	0	8	1	.304	0	3	0-0	127	27	3	.981
13	Canez, Breyon	.257	44-28	101	14	26	6	1	0	16	34	.337	9	3	18	1	.330	2	5	2-2	230	29	2	.992
29	Rodriguez, Andrew	.231	9-2	13	4	3	1	0	0	1	4	.308	2	0	4	0	.333	0	0	1-1	4	0	0	1.000
14	Hertler, Craig	.215	43-28	121	21	26	2	1	0	9	30	.248	13	9	19	2	.333	1	1	7-10	0	0	0	.000
55	Gale, Tommy	.176	21-12	34	7	6	1	0	0	2	7	.206	4	1	10	1	.275	1	0	2-2	29	3	1	.970
5	Reiling, Michael	.176	41-28	108	13	19	2	0	0	12	21	.194	5	0	17	4	.207	3	6	1-3	46	74	5	.960
23	Christian, Tyler	.167	16-3	24	4	4	0	0	2	5	10	.417	2	0	8	2	.231	0	0	0-0	1	2	1	.750
25	Evans, Barney	.125	20-5	24	1	3	1	0	0	0	4	.167	2	3	3	0	.276	0	0	0-0	0	0	0	.000
37	Schulz, Nick	.105	23-6	19	5	2	0	0	0	1	2	.105	5	1	4	2	.320	0	0	0-0	11	0	0	1.000
10	Klauer, Kolton	.000	11-0	3	0	0	0	0	0	0	0	.000	0	0	2	0	.000	0	0	0-0	0	0		1.000
	Totals	.288		2053	322	591	97	8	28	294	788	.384	182		299	57		18	38	41-67				.972
	Opponents	.323		2068	406	668	138	14	57	383	1005	.486	241	60	343	48	.405	23	50	61-84	1567	745	69	.971

LOB - Team (464), Opp (493). DPs turned - Team (64), Opp (61). CI - Team (2), Valine 2, Opp (2). IBB - Team (6), Valine 3, Martin, J. 2, Jones 1, Opp (10). Picked off - Martin, J. 1, Jenkins 1, Quiery 1, Johnson 1, Hertler 1, Sofranac 1.

Player	<u>ERA</u>	W-L	APP	<u>GS</u>	<u>CG</u>	SHO/CBC	<u>) SV</u>	IP	H	<u>R</u>	<u>ER</u>	<u>BB</u>	<u>so</u>	<u>2B</u>	<u>3B</u>	HR	AB	B/Avg	<u>WP</u>	HBP 1	<u>BK S</u>	FAS	HA
26 McFarland, Blake	3.62	7-4	15	15	3	0/1	0	99.1	109	49	40	27	71	19	1	9	387	.282	3	12	0	3	3
34 Martin, Sean	5.12	2-3	15	14	0	0/1	0	70.1	83	46	40	26	35	15	2	6	269	.309	1	10	1	5	9
23 Christian, Tyler	0.00	0-0	1	0	0	0/0	0	0.2	1	0	0	1	0	0	0	0	3	.333	0	0	0	0	0
4 Jones, Zack	3.73	5-1	20	1	0	0/2	5	41.0	34	20	17	26	39	7	1	1	147	.231	8	2	1	2	4
30 Bradshaw, Drew	4.00	0-1	16	0	0	0/0	0	27.0	34	14	12	13	12	4	0	2	99	.343	2	3	0	0	4
21 LeBaron, Eric	6.43	0-1	13	0	0	0/0	0	28.0	33	22	20	15	17	10	1	2	108	.306	5	4	1	1	2
8 Austin, John.	7.41	1-9	22	12	0	0/0	0	51.0	73	44	42	26	27	18	1	6	215	.340	11	5	1	0	9
36 Broussard, Craig	7.71	1-2	18	0	0	0/0	0	25.2	37	23	22	14	23	10	1	2	108	.343	5	2	0	2	3
55 Gale, Tommy	7.71	0-0	1	0	0	0/0	0	2.1	4	2	2	1	2	4	0	0	10	.400	0	0	0	0	0
27 Russo, David Wayne	e 8.15	0-1	13	0	0	0/0	0	17.2	29	21	16	13	10	8	2	0	77	.377	5	4	0	1	1
12 Morrow, Dylan	8.27	0-0	12	0	0	0/0	0	16.1	26	18	15	8	11	5	1	3	67	.388	2	2	0	2	1
35 Guzman, Esteban	8.47	2-4	19	6	0	0/0	0	39.1	57	38	37	17	28	10	1	4	162	.352	4	5	2	3	3
20 Mazzanti, Luke	8.61	1-7	17	9	2	0/0	1	54.1	83	58	52	26	37	16	0	11	235	.353	6	7	0	2	7
17 Hennessey, Andy	9.19	3-3	15	3	0	0/0	0	32.1	45	34	33	19	29	9	3	9	133	.338	7	3	0	1	3
42 Rodriguez, Graham	13.50	1-0	4	0	0	0/0	0	2.0	3	4	3	4	0	1	0	0	10	.300	0	0	0	0	0
44 Vander Tuig, Ryan	14.09	0-1	7	0	0	0/0	0	7.2	17	13	12	5	2	2	0	2	38	.447	0	1	0	1	1
Totals	6.34	23-37	60	60	5	2/2	6	515.0	668	406	363	241	343	138	14	57	2068	.323	59	60	6	23	50
Opponents	4.69	37-23	60	60	8	4/1	11	522.1	591	322	272	182	299	97	8	28	2053	.288	41	60	6	18	38

LOB - Team (464), Opp (493). DPs turned - Team (64), Opp (61). CI - Team (2), Valine 2, Opp (2). IBB - Team (6), Valine 3, Martin, J. 2, Jones 1, Opp (10). Picked off - Martin, J. 1, Jenkins 1, Quiery 1, Johnson 1, Hertler 1, Sofranac 1.

2010 REVIEW

Game Date	<u>Opponent</u>	W/L	Score	<u>r-h-e/ r-h-e</u>	Inns	Overall	WAC	Pitcher of Record	Attend	Time
Feb 19, 2010	at Saint Mary's	W	7-6	7-12-0/6-10-2	9	1-0-0	0-0-0	Rodriguez, G (W 1-0)		3:29
Feb 20, 2010	SAINT MARY'S	L	4-12	4-8-1/12-20-0	9	1-1-0	0-0-0	Austin (L 0-1)	403	3:21
Feb 27, 2010	UC SANTA BARBARA	L	0-7	0-2-1/7-10-1	9	1-2-0	0-0-0	Guzman (L 0-1)	448	2:29
Feb 27, 2010	UC SANTA BARBARA	W	6-5	6-9-1/5-8-0	9	2-2-0	0-0-0	Broussard (W 1-0)	448	2:51
Feb 28, 2010	UC SANTA BARBARA	W		4-7-3/2-4-1	9	3-2-0	0-0-0	McFarland (W 1-0)	482	2:08
Mar 02, 2010	SAN FRANCISCO	W	5-3	5-7-0/3-6-1	9	4-2-0	0-0-0	Jones (W 1-0)	262	3:12
Mar 05, 2010	at Santa Clara SANTA CLARA	L	3-11 0-4	3-7-0/11-17-0	9 9	4-3-0 4-4-0	0-0-0	Guzman (L 0-2)	397	2:58
Mar 06, 2010		L	0-4 8-9	0-7-1/4-8-0		4-4-0	0- 0- 0 0- 0- 0	McFarland (L 1-1)	512	3:13 3:26
Mar 07, 2010	at Santa Clara SOUTHERN ILLINOIS	L W	8-9 18-6	8-10-3/9-16-0	(10) 9	4- 3- 0 5- 5- 0	0-0-0	Guzman (L 0-3)	387	3:26
Mar 10, 2010 +Mar 13, 2010	vs Southern Illinois	W	10-1	18-21-0/ 6-11-2 10-9-0/ 1-9-2	9	5- 5- 0 6- 5- 0	0-0-0	Guzman (W 1-3) McFarland (W 2-1)	311 441	2:38
	AIR FORCE	L	4-5	4-13-0/ 5-10-3	9	6-6-0	0-0-0	Mazzanti (L 0-1)	515	3:01
+Mar 14, 2010 +Mar 14, 2010	vs Air Force		7-3	7-15-2/ 3-6-4	8	7-6-0	0-0-0	Martin, S. (W 1-0)	515	2:44
+Mar 14, 2010	UC DAVIS	W	7-4	7-13-1/ 4-9-0	9	8-6-0	0-0-0	Guzman (W 2-3)	515	2:50
Mar 16, 2010	at Saint Mary's	L	2-6	2-6-1/6-9-2	9	8-7-0	0-0-0	Bradshaw (L 0-1)	87	2:50
Mar 19, 2010	at CSU Bakersfield	L	7-17	7-10-3/17-20-0	9	8-8-0	0-0-0	Martin, S. (L 1-1)	274	3:29
Mar 20, 2010	at CSU Bakersfield	W	10-2	10-13-0/ 2-6-3	9	9-8-0	0-0-0	McFarland (W 3-1)	329	3:10
Mar 21, 2010	at CSU Bakersfield	L	4-5	4-9-0/ 5-12-2	9	9-9-0	0-0-0	Broussard (L 1-1)	352	3:02
Mar 23, 2010	UC DAVIS	L	3-8	3-7-2/ 8-16-3	9	9-10-0	0-0-0	Mazzanti (L 0-2)	472	3:37
Mar 26, 2010	PACIFIC	L	10-18	10-14-4/18-19-3	9	9-11-0	0-0-0	Vander Tuig (L 0-1)	373	3:12
Mar 27, 2010	PACIFIC	L	7-8	7-8-4/ 8-13-0	9	9-12-0	0-0-0	Austin (L 0-2)	496	2:30
Mar 28, 2010	at Pacific	L	2-3	2-11-2/ 3-15-1	(11)	9-13-0	0-0-0	Austin (L 0-2)	705	3:06
Apr 01, 2010	BRIGHAM YOUNG	L	5-11	5-12-2/11-13-2	9	9-14-0	0-0-0	Mazzanti (L 0-3)	347	2:52
Apr 03, 2010	BRIGHAM YOUNG	L	5-11	5-12-1/11-16-2	9	9-15-0	0-0-0	Austin (L $0-4$)	620	2:54
Apr 03, 2010	BRIGHAM YOUNG	W	5-3	5-10-0/ 3-10-0	9	10-15-0	0-0-0	Jones (W 2-0)	620	2:42
Apr 06, 2010	at San Francisco	W	5-1	5-8-1/ 1-7-2	9	11-15-0	0-0-0	Hennessey (W 1-0)	107	2:48
*Apr 09, 2010	at Louisiana Tech	L	1-14	1-7-2/14-16-0	7	11-16-0	0-1-0	Mazzanti (L 0-4)	1062	2:19
*Apr 10, 2010	at Louisiana Tech	W	8-2	8-11-1/2-6-3	9	12-16-0	1-1-0	McFarland (W 4-1)	857	2:29
*Apr 10, 2010	at Louisiana Tech	W	12-6	12-16-0/ 6-10-2	7	13-16-0	2-1-0	Hennessey (W 2-0)	857	2:55
*Apr 11, 2010	at Louisiana Tech	L	2-10	2-7-1/10-14-0	9	13-17-0	2-2-0	Martin, S. (L 1-2)	680	3:04
Apr 14, 2010	at UC Davis	L	1-2	1-4-1/2-9-0	9	13-18-0	2-2-0	Guzman (L 2-4)	145	2:11
*Apr 16, 2010	NEW MEXICO STATE	L	4-9	4-10-0/9-14-1	9	13-19-0	2-3-0	Mazzanti (L 0-5)	232	2:51
*Apr 17, 2010	NEW MEXICO STATE	W	11-6	1-13-0/6-8-3	9	14-19-0	3-3-0	McFarland (W 5-1)	426	2:43
*Apr 18, 2010	NEW MEXICO STATE	L	6-14	6-11-1/14-15-1	9	14-20-0	3-4-0	Jones (L 2-1)	468	3:15
*Apr 19, 2010	NEW MEXICO STATE	L	3-5	3-6-1/ 5-8-2	9	14-21-0	3- 5- 0	Hennessey (L 2-1)	367	3:00
Apr 23, 2010	at Wichita State	L	2-3	2-14-2/ 3-7-0	9	14-22-0	3-5-0	Mazzanti (L 0-6)	3564	2:21
Apr 24, 2010	at Wichita State	L	6-7	6-11-0/7-16-0	9	14-23-0	3-5-0	Hennessey (L 2-2)	3970	3:02
Apr 25, 2010	at Wichita State	W	4-3	4-8-0/3-8-4	9	15-23-0	3-5-0	Austin (W 1-4)	3719	3:23
*Apr 30, 2010	SACRAMENTO STATE	W	13-1	13-11-0/ 1-5-1	7	16-23-0	4-5-0	Mazzanti (W 1-6)	225	2:10
*May 01, 2010	SACRAMENTO STATE	L	4-7	4-9-0/7-12-0	9	16-24-0	4-6-0	McFarland (L 5-2)	321	2:51
*May 01, 2010	SACRAMENTO STATE	L	3-12	3-8-2/12-15-1	7	16-25-0	4-7-0	Austin (L 1-5)	321	2:21
*May 02, 2010	SACRAMENTO STATE	W	5-4	5-10-1/ 4-6-0	(11)	17-25-0	5-7-0	Jones (W 3-1)	437	3:59L
May 04, 2010	at Stanford	L	7-10	7-12-2/10-12-1	9	17-26-0	5-7-0	Austin (L 1-6)	1290	2:47
*May 07, 2010	at Nevada	L	9-16	9-16-0/16-19-0	9	17-27-0	5-8-0	Mazzanti (L 1-7)	657	3:27
*May 08, 2010	at Nevada	L	2-10	2-6-1/10-11-1	9	17-28-0	5-9-0	McFarland (L 5-3)	717	2:38
*May 08, 2010	at Nevada	L	0-5	0-3-0/ 5-9-0	7	17-29-0	5-10-0	Martin, S. (L 1-3)	717	1:42
*May 09, 2010	at Nevada	W	6-4	6-17-0/ 4-13-2	(12)	18-29- 0	6-10-0	Jones (W 4-1)	626	4:21
May 12, 2010	#25 STANFORD	L	3-8	3-9-2/ 8-12-1	9	18-30- 0	6-10-0	Russo (L 0-1)	724	2:45
*May 14, 2010	at #25 Fresno State	L	0-10	0-4-0/10-12-0	7	18-31- 0	6-11-0	Austin (L 1-7)	1753	2:02
*May 15, 2010	at #25 Fresno State	W	9-3	9-15-0/ 3-10-0	9	19-31- 0	7-11-0	Hennessey (W 3-2)	2146	3:09
*May 15, 2010	at #25 Fresno State	W	4-3	4-5-1/ 3-7-1	7	20-31-0	8-11-0	McFarland (W 6-3)	2146	2:15
*May 16, 2010	at #25 Fresno State	L	3-4	3-10-2/ 4-9-2	9	20-32-0	8-12-0	LeBaron (L 0-1)	2226	3:08
*May 21, 2010	HAWAI'I	L	3-5	3-6-0/ 5-10-2	9	20-33- 0	8-13-0	McFarland (L 6-4)	534	2:52
*May 22, 2010	HAWAI'I	L	2-4	2-9-0/ 4-8-0	9	20-34- 0	8-14-0	Austin (L 1-8)	502	2:23
*May 22, 2010	HAWAI'I	W	3-0	3-6-0/ 0-6-1	7	21-34-0	9-14-0	Martin, S. (W 2-3)	502	1:48
*May 23, 2010	HAWAI'I	L	14-17	14-20-2/17-22-1	(11)	21-35-0	9-15-0	Broussard (L 1-2)	557	4:11
!May 26, 2010	vs Nevada	W	6-0	6-11-1/ 0-6-1	9	22-35-0	9-15-0	McFarland (W 7-4)	259	2:41
!May 27, 2010	vs #27 Fresno State	L	10-12	10-14-2/12-15-1	9	22-36-0	9-15-0	Austin (L 1-9)	363	2:56
!May 28, 2010	vs Nevada	W	7-6	7-7-2/6-7-1	(10)	23-36-0	9-15-0	Jones (W 5-1)	566	3:20
!May 29, 2010	vs #27 Fresno State	L	1-13	1-5-2/13-11-0	7	23-37-0	9-15-0	Hennessey (L 3-3)	447	2:34

+ = Jack Gifford Memorial Tournament (San Jose, Calif.)

* = Western Athletic Conference Game

! = Western Athletic Conference Tournament (Mesa, Ariz.)

() extra inning game

A

2010 WAC REVIEW

2010 Final Standings

	WA	AC Game	es	All Games					
	W-L	Pct.	GB	W-L	Pct.				
Fresno State	16-8	.667		38-25	.603				
Nevada	14-9-1	.604	1.5	36-22-1	.619				
New Mexico State	14-9-1	.604	1.5	36-23-1	.608				
Hawai'i	12-12	.500	4	35-28	.556				
Louisiana Tech	11-13	.458	5	27-30	.474				
San Jose State	9-15	.375	7	23-37	.383				
Sacramento State 7-17-11-292C C9-18-35-1-C343									

2010 All-WAC Baseball Team

First Team

Jordan Ribera	1B	Jr.	Fresno State
Shaun Kort	1B	Sr.	Nevada
Leo Aguirre	1B	Sr.	New Mexico State
Kolten Wong	2B	So.	Hawai'i
Greg Garcia	SS	Jr.	Hawai'i
Corey Valine	3B/UTL	Sr.	San Jose State
Mark Threlkeld	3B	So.	Louisiana Tech
Dusty Robinson	OF	So.	Fresno State
Devon Dageford	OF	Sr.	Louisiana Tech
Bobby Coyle	DH	Jr.	Fresno State
Jeffrey Van Doornum	DH	Jr.	Hawai'i
Blake McFarland	SP	Jr.	San Jose State
Greg Gonzalez	SP	Jr.	Fresno State
Brock Stassi	SP	Jr.	Nevada
Lenny Linsky	RP	So.	Hawai'i

Second Team

Clint Ewing	С	Jr.	Louisiana Tech
Josh Powers	1B	Sr.	Sacramento State
Danny Muno	2B	Jr.	Fresno State
Joey Ford	2B	Jr.	Louisiana Tech
Garrett Weber	SS	Jr.	Fresno State
Ryan Aguayo	SS	Jr.	New Mexico State
Brian Barnett	OF	Jr.	Nevada
Nick Melino	OF	So.	Nevada
Alex Williams	DH	So.	Louisiana Tech
Trevor Paine	DH	Jr.	Sacramento State
Brock Stassi	UTL	Jr.	Nevada
Josh Poytress	SP	So.	Fresno State
Josh Slaats	SP	Jr.	Hawaiʻi
Jeremy Cole	SP	Jr.	Nevada
Tyler Graham	RP	Sr.	Nevada

Player of the Year: Jordan Ribera, Jr., Fresno State Pitcher of the Year: Brock Stassi, Jr., Nevada Freshman of the Year: Zack Jones, San Jose State Coach of the Year: Mike Batesole, Fresno State

2010 San Jose State WAC Hitters & Pitchers of the Week

Mar. 15: Karson Klauer, Sr. (.476, 10 RBI, 10 H, 6 R, 2 2B, HR)



Blake McFarland All-WAC First Team All-WAC Tournament Team

Corey Valine All-WAC First Team





Zack Jones WAC Freshman of the Year

Karson Klauer All-WAC Tournament Team



YEAR-BY-YEAR WAC STANDINGS

	19 North I		n			H T					
	WAC			All Gar	nes	H					
Team				W-L	Pct.						
Utah	22-8	.733	-	36-21-1	.629						
Brigham Young	21-9	.700	1	37-18	.661						
Air Force	6-24	.200	16	13-37	.260	1					
Grand Canyon				13-43		F					
	South I	Divisio	on			H					
	WAC	Gan	ies	All Gar	nes]					
Team	W-L	Pct.	GB	W-L	Pct.	N					
Rice				47-16		ŀ					
TCU	15-15	.500	5.5	26-27	.491	ŀ					
UNLV	10-19	.345	10	24-31	.436						
New Mexico	10-20	.333	10.5	25-32	.439						
	West D	ivisio	n			1					
	WAC	Gam	ies	All Gar	nes	I					
Team				W-L	Pct.	5					
*San Jose State	20-10	.667	-	38-21	.644	F					
				40-28		1					
San Diego State	17-13	.567	3	41-22-1	.648	Ι					
Hawai'i	14-16	.467	6	22-34	.393	ŀ					
* - West Division (Champic	n									
		98									
North Division											
WAC Games All Games											
Team				W-L							
Grand Canyon				28-27							
Brigham Young	13-17	.433	3	29-24	.547						

G Brigham Young Utah Air Force

Team

Rice

TCU

UNLV

New Mexico

South E	Divisio	on		
WAC	Gan	ies	All Ga	mes
W-L	Pct.	GB	W-L	Pct.
26-4	.867	-	46-17	.730
18-11	.621	7.5	33-23	.589
13-16	.448	12.5	27-31	.466
13-17	.433	13	31-24	.564

5 23-31

14-39

All Games

- 33-28-1 .540

Pct.

.561

.574

.607

Pct.

.797

.552

W-L

34-22

W-L

59-15

32-26

All Games

1 32-25

6 31-23

7

-

9

.425

.264

11-19 .367

7-23 .233

West Division WAC Games

19-11 .633

18-12 .600

13-17 .433

12-18.400

1999 WAC Games

25-5 .833

W-L Pct. GB

19-10 .655 5.5

W-L Pct. GB

Team Fresno State San Diego State San Jose State Hawai'i

Team
Rice
TCU
San Jose State
UNLV
Hawai'i
New Mexico
Fresno State
San Diego State
Brigham Young
Utah
Air Force

1 10	.055	0.0	52 20	
16-11	.593	7.5	30-26-1	.535
16-14	.533	9	27-34	.443
15-14	.517	9.5	37-20	.649
14-15	.483	10.5	29-30-1	.492
14-16	.467	11	33-30	.524
14-16	.467	11	27-32	.458
12-17	.414	12.5	26-31	.456
8-20	.286	16	22-30	.423
5-20	.200	17.5	19-32	.373

	20	00								
WAC Games All Games										
Team	W-L	Pct.	GB	W-L	Pct.					
Rice	19-11	.633	-	43-23	.652					
San Jose State	19-11	.633	-	41-24	.631					
Fresno State	18-12	.600	1	40-21	.656					

C Ga L Pc 4 .611 5 .58 5 .58 9 .47 20 .44 3 .08 2002 C Ga L Pc 2 .93 9 .70 11 .63 20 .33 3 .23				
L Pc 0 .722 4 .61 5 .58 5 .58 9 .47 20 .44 3 .08 2002 C Ga L Pc 2 .93 9 .70 11 .63 20 .33 3 .23				
 10.72 14.61 15.58 15.58 19.47 20.44 3.08 2002 10.63 20.33 3.23 				
 4 .61 5 .58 9 .47 20 .44 3 .08 2002 C Ga L Pc 2 .93 9 .70 11 .63 20 .33 3 .23 				
15 .58 15 .58 19 .47 20 .44 3 .08 2002 .02 .C Ga L Pc 2 .93 9 .70 11 .63 20 .33 3 .23				
 19 .47 20 .44 3 .08 2002 C Ga L Pc 2 .93 9 .70 11 .63 20 .33 3 .23 				
20 .44 3 .08 2002 C Ga L Pc 2 .93 9 .70 11 .63 20 .33 3 .23				
3 .08 2002 .C Ga L Pc 2 .93 9 .70 11 .63 20 .33 3 .23				
3 .08 2002 .C Ga L Pc 2 .93 9 .70 11 .63 20 .33 3 .23				
C Ga L Pc 2 .93 9 .70 11 .63 20 .33 3 .23				
C Ga L Pc 2 .93 9 .70 11 .63 20 .33 3 .23				
L Pc 2 .93 9 .70 11 .63 20 .33 3 .23				
2 .93 9 .70 11 .63 20 .33 3 .23				
9 .70 11 .63 20 .33 3 .23				
3.23				
3.23				
5.16				
Louisiana Tech 7-23 .233 21 21-37 .362 Hawai'i 5-25 .167 23 16-40 .286				

In 2010, Karson Klauer led the Spartans in nine offensive categories including, home runs (7) and RBI (43). He ranked in the top-five of 10 others.

2003					
	WAC Games	All Games			
Team	W-L Pct. Gl	B W-L Pct.			
Rice	25-5 .833	- 58-12 .829			
Nevada	19-10 .655 5.	5 32-24 .571			
Fresno State	14-16 .467 1	1 30-29 .508			
Hawai'i	11-19 .367 1	4 30-26 .536			
San Jose State	10-19.34514.	5 25-32 .439			
Louisiana Tech	10-20 .333 1	5 18-34-1 .349			

2004					
	WAC Gan	nes	All Gar	nes	
Team	W-L Pct.	GB	W-L	Pct.	
Rice	24-6 .800	-	46-14	.767	
Fresno State	17-12 .586		29-29	.500	
Nevada	14-16 .467	10	30-29	.508	
Hawai'i	13-16 .448	10.5	31-24	.564	
San Jose State	11-19 .367	13	23-31-1	.427	
Louisiana Tech	10-20 .333	14	20-38	.345	
	2005				
	WAC Gan	nes	All Gar	nes	
Team	W-L Pct.	GB	W-L	Pct.	
Rice	21-9 .700	-	45-19	.703	
Fresno State	16-14 .533	5	30-29	.508	
Hawai'i	15-14 .517		28-27	.509	
Nevada	15-15 .500	6	26-27	.491	
San Jose State	13-17 .433	8	28-28-1	.500	
Louisiana Tech	9-20 .310	11.5	17-39	.304	
2006					
	WAC Gan	nes	All Gar	nes	
Team	W-L Pct.	GB	W-L	Pct.	
Fresno State	18-6 .750	-	45-18	.714	
Hawai'i	17-6 .739	0.5	45-17	.726	
San Jose State	12-12 .500	6.0	33-26	.559	
Nevada	11-12 .478	6.5	26-28	.481	
Louisiana Tech	11-13 .458	7.0	33-25	.569	
Sacramento State	8-16 .333	10.0	20-37	.351	
New Mexico State	6-18 .250	12.0	19-36	.345	
	• • • •				
2007 WAC Games All Games					
Team	W-L Pct.		W-L	Pct.	
Fresno State	17-7.708		38-29	.567	
	15-9 .625		35-26	.574	
Nevada	1.1-9 .0/.1				
Nevada Louisiana Tech					
	13-9 .023 14-10 .583 11-13 .458	3		.593 .567	

	2008					
WAC Games All Games						
·L	Pct.	GB	W-L	Pct.		
11	.656	-	47-31	.603		
14	.562	3	34-26	.567		
14	.562	3	29-31	.483		
14	.548	4	31-25	.554		
17	.469	6	28-33	.459		
17	.452	7	24-34	.414		
23	.233	14	23-31	.426		
	L 11 14 14 14 17 17	L Pct. 11 .656 14 .562 14 .562 14 .562 14 .548 17 .469 17 .452	L Pct. GB 11 .656 - 14 .562 3 14 .562 3 14 .562 3 14 .562 3 14 .562 3 14 .562 3 14 .562 3 17 .469 6 17 .452 7	L Pct. GB W-L 11 .656 - 47-31 14 .562 3 34-26 14 .562 3 29-31 14 .548 4 31-25 17 .469 6 28-33 17 .452 7 24-34		

2009

10-14 .417

New Mexico State 6-18 .250 11

Sacramento State

17-40

22-34

All Games

Pct.

.672

.569

.516

.721

.552

.446

.500

W-L

41-20

29-22

32-30

44-17

32-26

25-31

7 27-27

7

.298

.393

	WAC	Gam	les
Team	W-L	Pct.	GB
San Jose State	15-7	.682	-
Louisiana Tech	13-11	.542	3
Fresno State	12-12	.500	4
New Mexico State	12-12	.500	4
Hawai'i	11-12	.478	4.5
Nevada	10-13	.435	5.5
Sacramento State	8-14	.364	7

2010						
	WAC Games			All Games		
Team	W-L	Pct.	GB	W-L	Pct.	
Fresno State	16-8	.667	-	38-25	.603	
Nevada	14-9-1	.604	1.5	36-22-1	.619	
New Mexico State	14-9-1	.604	1.5	36-23-1	.608	
Hawai'i	12-12	.500	4	35-28	.556	
Louisiana Tech	11-13	.458	5	27-30	.474	
San Jose State	9-15	.375	7	23-37	.383	
Sacramento State	7-17	.292	9	18-35-1	.343	
San Jose State	9-15	.375	7	23-37	.383	

WAC TOURNAMENT









Wednesday-Sunday, May 25-29, 2011 Hohokam Stadium 1235 North Center Street Mesa, Arizona







San Jose State's Western Athletic Conference Baseball Tournament History

Seven appearances, 8-14 record

1997 (0-2) <u>San Diego, Calif.</u> SDSU 9, San Jose State 4 BYU 4, San Jose State 3 1999 (2-2) <u>Fresno, Calif.</u> San Jose State 8, UNLV 7 San Jose State 14, TCU 3 Rice 4, San Jose State 2 TCU 10, San Jose State 6 2006 (0-2) <u>Fresno, Calif.</u> Nevada 15, San Jose State 1 Fresno State 3, San Jose State 2 2007 (2-2) <u>Reno, Nev.</u> San Jose State 11, La. Tech 1 (7) San Jose State 5, Nevada 1 Fresno State 6, San Jose State 2 Nevada 11, San Jose State 9

2008 (0-2) <u>Ruston, La.</u> Nevada 11, San Jose State 0 (7) Fresno State 7, San Jose State 3 2009 (2-2) <u>Honolulu, Hawai'i</u> San Jose State 5, Nevada 3

San Jose State 5, Nevada 3 Fresno State 6, San Jose State 3 San Jose State 14, Louisiana Tech 3 (7) New Mexico State 10, San Jose State 9 2010 (2-2) <u>Mesa, Ariz</u>.

San Jose State 6, Nevada 0 Fresno State 12, San Jose State 10 San Jose State 7, Nevada 6 (10) Fresno State 13, San Jose State 1 (7)

<u>Year</u>	Tournament Site	North Champion	South Champion	West Champion	<u>Tournament Winner</u>
1997	San Diego, Calif.	Utah	Rice	San Jose State	Rice
1998	San Diego, Calif.	Grand Canyon	Rice	Fresno State	Rice
1999	Fresno, Calif.	Rice (Regular Season	Champion)		Rice
2000	No Tournament	San Jose State (Regu	ılar Season Co-Champi	on with Rice in 2000)	
2001	No Tournament	Rice (Regular Season	Champion)		
2002	No Tournament	Rice (Regular Season	Rice (Regular Season Champion)		
2003	No Tournament	Rice (Regular Season Champion)			
2004	No Tournament	Rice (Regular Season	Rice (Regular Season Champion)		
2005	No Tournament	Rice (Regular Season	Champion)		
2006	Fresno, Calif.	Fresno State (Regular	Season Champion)		Fresno State
2007	Reno, Nev.	Fresno State (Regular	Season Champion)		Fresno State
2008	Ruston, La.	Fresno State (Regular	Season Champion)		Fresno State
2009	Honolulu, Hawai'i	San Jose State (Regu	lar Season Champion)		Fresno State
2010	Mesa, Ariz.	Fresno State (Regular	Season Champion)		Hawai'i

AWARDS, HONORS AND RECORDS

BILL CROZIER PLAYED ON THE 1968 AND 1969 Spartan Baseball teams and was an assistant coach from 1970-73. In 2001 he was elected to the San Jose State Baseball Hall of Fame.

All-Americans

Ping! Baseball
2010 Zack JonesFreshman First Team
2009 Kyle Bellows Third Team 2008 2008
Danny Stienstra Freshman Third Team <u>2007</u>
Kyle BellowsFreshman Third Team Louisville Slugger
Zack JonesFreshman
2008 Danny Stienstra
2007 Kyle Bellows
Matt Durkin
Junior RuizHonorable Mention <i>Rivals.com</i>
2008 Danny Stienstra Freshman Second Team Collegiate Baseball 2003
Aaron BatesFreshman <u>2001</u>
Junior Ruiz Honorable Mention
1993 Gerad Cawhorn
Jeff BallThird Team National Collegiate Baseball Writers Association
1998 Javier Pamus Second Team Baseball America 1998
Javier Pamus
Gerad Cawhorn
Anthony TelfordFirst Team <i>Carnation</i>
1985 Anthony Telford Freshman First Team The Sporting News 1984
Ken CaminitiSecond Team <u>1981</u>
Mark LangstonSecond Team CoSIDA Academic All-America 1989
Donnie ReaSecond Team Kevin TannahillSecond Team <u>1983</u>
Dana CoreyThird Team
1978 Randy JohnsonFirst Team

Western Athletic Conference

Coach of the Year Sam Piraro.....1997, 2000, 2008, 2009

Player of the Year Junior Ruiz......2000

Pitcher of the Year

Freshman of the Year

r resimun or the rear	
Zach Jones	2010
Junior Ruiz	1999

All-WAC 2010

-010	
Blake McFarland, SP	First Team
Corey Valine, 3B/UTL	First Team

2009

Kyle Bellows, SS	First Team
David Berner, SP	First Team
Ryan Shopshire, SP	First Team
Jason Martin, OF	Second Team
Corey Valine, 3B	Second Team

<u>2008</u>

Max Peterson, SPSecond Team



In 1998 Javier Pamus was recognized twice an All-American.

<u>2007</u>

Kyle Bellows, SS	Second Team
Donato Giovanatto, OF	Second Team
Marcus McKimmy, 2B	Second Team

Ryan Angel, UT	Second	Team
Branden Dewing, SP	Second	Team

<u>2005</u>

Anthony Contreras, SS	First Team
Travis Becktel, OF	Second Team
Nate Corrick, OF	Second Team
Brad Kilby, SP	Second Team

<u>2004</u>

Brad Kilby, RP.....First Team

AWARDS AND HONORS

<u>2003</u>	
Matt Durkin, SP	First Team
Aaron Bates, DH	Second Team

2002

Gabe Lopez, 2B	First Team
Adam Shorsher, C	First Team
Dino Quintero, OF	First Team
Hector Zamora, DH	First Team
Nate Corrick, OF	Second Team
Matt Durkin, SP	Second Team
Kevin Frandsen, 3B	Second Team
Jahseam George, SP	Second Team

<u>2001</u>

Gabe Lopez, 2B	First Team
Junior Ruiz, OF	Second Team
Chris Sherman, SP	Second Team

2000

Junior Ruiz, OF	First Team
Tim Adinolfi, RP	Second Team
John Fagan, 1B	Second Team
Chris Key, SP	Second Team
Adam Shorsher, C	Second Team
Tony Tognetti, 3B	Second Team

	<u>1998</u>
Javier Pamus. P	First Team

<u>1997</u>

Robert Berns, 1B	Second Team
Tony James, 2B	Second Team
Ryan McDermott, RP	Second Team

All-Tournament Team

<u>2010</u>	
Karson Klauer	INF
Blake McFarland	SP
<u>2009</u>	
Kyle Bellows	INF
<u>2007</u>	
Ryan Angel	UTL
Kyle Bellows	
<u>2007</u> Ryan Angel	UTL

Hitter of the Week

<u>2</u>	<u>010</u>
Karson Klauer	
2	009
Kyle Bellows	Mar. 9
	Mar. 23
Kyle Bellows	May 11
	008
	Apr. 14
	007
Kyle Bellows	Feb. 26
	May 14
Chris Balatico	May 21
	005
Brandon Fromm	Feb. 7
	Feb. 14
	May 1
,	

Pitcher of the Week

2009	
David Berner	Feb. 23
Ryan Shopshire	Apr. 27
<u>2008</u>	
Ryan Shopshire	Apr. 7
Max Peterson	May 19

AWARDS AND HONORS

<u>2007</u> Josh Amberson	Apr. 9	
<u>2005</u>		
Branden Dewing	Mar. 21	
Brad Kilby	Mar. 28	
Branden Dewing	April 11	
Matt Winck		

Preseason All-WAC

2010	
Jason Martin	OF
Corey Valine	3B
<u>2009</u>	
Max Peterson	SP
2007	
Ryan Angel	OF
2006	
Ryan Angel	OF
Branden Dewing	SP
2005	
Corey Cabral	SP
2004	
Jose Amaya	RP
Matt Durkin	
Kevin Frandsen	3B
<u>2003</u>	
Matt Durkin	SP

Stan Bates Award

(Awarded to the WAC's Scholar-Athlete of the Year for any sport since 1981)

Academic All-WAC		
Andy Hennessey	2010 Blake McFarland	
Kerry Jenkins	Tim Quiery	
Karson Klauer	Danny Stienstra	
Sean Martin	Corey Valine	
Seall Wartin	2009	
Jack Adams	Karson Klauer	
Kyle Bellows	Jason Martin	
Anthony Bona	Danny Stienstra	
Tyler Heil	Corey Valine	
Craig Hertler	Anthony Vega	
6	2008	
Jack Adams	Scott Sobczak	
Craig Hertler	Danny Stienstra	
Karson Klauer	Corey Valine	
Jason Martin	-	
	<u>2007</u>	
Josh Amberson	Karson Klauer	
Corey Cabral	Marcus McKimmy	
Greg Fyfe	Justin Santich-Hughes	
Donato Giovanatto	Scott Sobczak	
	<u>2006</u>	
Josh Amberson	Justin Santich-Hughes	
Greg Fyfe	Steve Jones	
	<u>2004</u>	
Mark Bautista	Scott Niheu	
Corey Cabral		
	<u>2003</u>	
Corey Cabral		
	<u>2002</u>	
Travis Becktel		
т. т. <i>и</i> '	<u>2000</u>	
Tony Tognetti		

<u>Big West Conference</u>

Player of the Year

Gerad Cawhorn, 3B1993

All-BWC 1006

177	<u>'0</u>	
Robert Berns, 1B	Second Team	
Jason Davis, P	Second Team	
Patrick Walsh, 2B	Second Team	
Eric Stevens, OF	Honorable Mention	
1994		
Tim Gavello, 1B	First Team	
Dave Sick, P	First Team	
Eric Pitt, DH	Second Team	
Laverne Thomas, OF	Honorable Mention	



Al Ariza is the program's all-time leader in stolen bases with 58 and a member of the San Jose State Baseball Hall of Fame.

1993

177	5	
Gerad Cawhorn, 3B	First Team	
David Zuniga, SS	First Team	
Joey Chavez, P	Second Team	
Eric Pitt, 1B		
Dave Sick, P		
Richard Smith, P		
199		
Jason Bugg, OF	Second Team	
Anthony Chavez, P		
Kraig Constantino, UT		
Dave Sick, P	Honorable Mention	
David Zuniga, SS	Honorable Mention	
1991		
Chris Martin, P	Second Team	
Ken Henderson, OF		
Mark Ringkamp, P		
1990		
Eric Booker, OF	First Team	
Mark Ringkamp, P	Second Team	
Dave Tellers, P		
Jeff Ball, 3B		

<u>1989</u>

Eric Booker, OF	Second Team
Donnie Rea, P	
Dave Tellers, P	Second Team

Academic All-BWC		
	<u>1996</u>	
John Alciati		Geoff Fessenden
	<u>1995</u>	
Geoff Fessenden		David Schultz
	1994	
Gene Bower		Dave Sick

Pacific Coast Athletic Association

All-PCAA

First Team		
First Team		
.Honorable Mention		
First Team		
.Honorable Mention		
1986		
Second Team		
1985		
First Team		
First Team		
Second Team		

Northern California **Baseball Association**

Coach of the Year

Gene Menges1978, 1979 All-NCBA

	<u>1984</u>
Ken Caminiti, 3B	Second Team
	Second Team
Tom Krause, SS	Honorable Mention
	<u>1983</u>
Steve Friend, C	Second Team
Al Gallo, OF	Second Team
Tom Krause, SS	Second Team
	Second Team
	<u>1982</u>
Gene Robinson, DH.	First Team
	1981
Stan Jones, OF	First Team
Al Gallo, 3B	Second Team
Mil Pompa, P	Honorable Mention
Ed Rettagliata, SS	Honorable Mention
	1980
	First Team
Mark Langston, P	First Team
Jav Brazil, P	Honorable Mention
Chris Gallego, 2B	Honorable Mention
-	1070
Dave Nobles, P	
Chris Pedretti, 2B	First Team
	First Team
Jav Brazil, P	Second Team
Greg Robles, 1B	Second Team Honorable Mention
	<u>1978</u>
Tony Biondi, OF	First Team
Russ Havslip	First Team
Randy Johnson, SS	First Team
Rick Lane, C	First Team
Randy Raphael, P	First Team
Rod Kemp, OF.	Honorable Mention
r,	

Leona Menges Award

Most Inspirational Player	
Anthony Aguilera	2009
Brian Yocke	2007

Coaches' Award

Corey Valine	.2010
Anthony Vega	
Jason Martin	
Brody Massman, Kyle Bellows	.2007
David Pierson, Matt Winck	

Spartan Award

Jason Martin	2010
Jason Martin	2009
Sonny Garza	2008
Corey Cabral	2007
Nick Epidendio	
1	

Big Stick Award

Corey Valine	2009
Donato Giovanatto	

Golden Glove

Karson Klauer	2010
Kyle Bellows	2008
Justin Santich-Hughes	
David Pierson	

Scholar-Athlete

Karson Klauer	2008
Marcus McKimmy	2007
Steve Jones	2006

Gabe Lopez Award	
Corey Cabral20	007

Distinguished Career

Ryan Angel.....2007

Outstanding Teammate/Leader


RecruitingCloser.com National Pitchers of the Week

CollegeBaseballInsider.com West Region Player of the Week Kyle Bellows (May 12).....2009

Collegiate Baseball Louisville Slugger National Players of the Week Kyle Bellows (May 11).....2009 Matt Durkin (Mar. 10)......2003

Team Awards (Since 2006)

Most Valuable Player	
Kyle Bellows	2009
Ryan Angel	



Anthony Telford is a member of the San Jose State Baseball Hall of Fame and the all-time leader in wins with 27.

Outstanding Pitcher

Blake McFarland	2010
David Berner	2009
Scott Sobczak	2008
Scott Sobczak	2007
Branden Dewing	2006
8	

Rookie of the Year

Zack Jones	2010
Anthony Bona	2009
Danny Štienstra	
Kyle Bellows	2007
5	

<u>1977</u>

Steve Bell, OF	First Team
Rich Guardino, 2B	Second Team
Chris Codiroli, P	Honorable Mention
Steve Friar, P	Honorable Mention
Jay Peryam, 1B	Honorable Mention

Pacific Coast Athletic Association

All-PCAA

<u>1976</u>		
Rich Guardino, OF	Second Team	
1975		
Jeff Gingrich, P	First Team	
Tom Henningson, 2B	First Team	
Steve Gordon-Forbes, P		
<u>1974</u>		
Dennis Smith, OF	Second Team	
Steve Macchi, DH		
<u>1973</u>		
Rob Brassea, SS	First Team	
Jeff Gingrich, P	First Team	
Mark Kettman, 2B		
Bill Hiegel, C	Second Team	
Kris Sorensen, P	Second Team	
<u>1972</u>		
Al Ariza, OF	First Team	
John Urzi, SS	First Team	
Dennis Smith, OF	Second Team	
<u>1971</u>		
Al Ariza, OF	First Team	
Larry Lintz, SS	First Team	
Greg Marshall, OF		
Brian Nakamoto, 3B	First Team	
Mike Rusk, P	First Team	
<u>1970</u>		
Al Ariza, OF		
Tom Corder, OF		
Gary Cunningham, OF		
Jay Fike, P	Second Team	

<u>College Baseball Foundation</u> <u>Awards</u>

National All-Star Lineup 2000

2009	
Ryan Shopshire	Apr. 28
Sam Piraro	
Kyle Bellows	May 12
Kyle Bellows	
David Berner	

National Honor Roll 2007

2007	
Scott SobczakApr. 3	
Kyle BellowsFeb. 27	

Other Awards

CoSIDA/ESPN The Magazine Academic All-District VIII Baseball First Team Jason Martin2009-10 Scott Sobczak2008-09

ABCA/Rawlings West All-Region

Kyle Bellows (Second Team)	2009
Matt Durkin	2002

River City Classic All-Tournament Team John Shaffer2008

AWARDS AND HONORS

Most Improved

Tim Quiery......2010

Anthony Vega......2008

Tim Jimenez.....2006

Mr. Versatility

John Shaffer2009

ALL-TIME LETTERWINNERS

<u>A</u>	
Raymond Abernathy	1935-36
Jack Adams	2008-09
Ryan Adams	
Terry Adams	
Bill Adamson	
Dan Addiego	1978-79
Tim Adinolfi	
Ben Agatep	2006
Anthony Aguilera	
Desmond Aguirre	1995-96
Gary Alcarez	
John Alciati	
Mike Alciati	
Lou Ales	
David Alexander	
John Allen	
Jose Amaya	
Josh Amberson	2006-07
Bill Anderson	
Bob Anderson	1985-86
Brian Anderson	1982
Paul Anderson	1988-91
Rich Anderson	1987
Steve Anderson	
Steve Andrade	
Rob Andrakin	
Ryan Angel	2004-07
Dan Archibald	
Arden Ardaiz	
Bill Ardis	
Al Ariza	
Dom Ascant	
Steve Ashley	1996-97
John Austin	

B

Larry Bachiu	1960
Al Bacosa	
Alan Bailey	1977
Dan Bajitos	1983-84
Bryan Baker	
Jeff Baker	
Jerry Baker	1959
Joey Baker	
Warren Baker	1991
Chris Balatico	2006-07
Jeff Ball	
Greg Banda	1987-88
Kevin Barbieri	
Gary Barnette	1969-72
Ed Bass	1983
Aaron Bates	
Andy Baumgardner	1955-56
Mark Bautista	2002-04
Gary Bayer	
Louis Bayol	
Stan Beasley	1955-56
Travis Becktel	2002, 04-05
Chuck Behnke	1973
Steve Bell	1977
Jeff Beller	
Kyle Bellows	2007-09
Gil Bennett	
Ken Benson	1972-73
Bill Bentley	1989-90
Steve Berglund	1978-79
Jordan Bergstrom	
David Berner	2008-09
Robert Berns	1996-97

John Bessa	
John Dessa	1067
	1907
Tony Biondi	1977-78
Gilbert Bishop	032-36
Steve Bittick	1989
Joe Blass	1088
JUC D1ass	1900
Lefty Blethen	1933-35
William Bloodgood	062 64
Dave Bobb	1957
Doug Boehner	052 55
Doug Boenner	1932-33
Jason Boesch	994-95
Guin Boggs	
Lewis Boitano	1941
Earl Boles	
Anthony Bona	2009
I D	051 52
Joe Bonfiglio	1951-52
Steve Bonomo	1997
Eric Booker	
Nick Borg	
Greg Borgerson	1989-90
Bob Borghesani	955-56
	1040
Kenneth Bosacci	
Bill Bourgaize	1969
C D	
Gene Bower	
Jim Bowles	985-88
Joe Bowman	1936
T.J. Boyle	1979
1.5. Doyle	
John Bracken	1988-89
Andrew Bradshaw	2010
Anurew Drausnaw	
Dick Brady	1952-55
Tom Brandi	065-67
Rob Brassea	1973-74
Jay Brazil	070.80
Jay Diazii	19/9-00
Shane Brechmann	2005
John Bridgeman	19/0-//
Monte Brooks	1986-87
Craig Broussard	
Bobby Brown	1990
Jerome Brown	
Jerome Brown	
Joe Brown	1928
Joe Brown Krik Brown	1928 1975-76
Joe Brown Krik Brown	1928 1975-76
Joe Brown Krik Brown Matt Brown	1928 1975-76 1990
Joe Brown Krik Brown Matt Brown Michael Brown	1928 1975-76 1990 1980
Joe Brown Krik Brown Matt Brown Michael Brown	1928 1975-76 1990 1980
Joe Brown Krik Brown Matt Brown Michael Brown Dylan Bruck	1928 1975-76 1990 1980 2007
Joe Brown Krik Brown Matt Brown Michael Brown Dylan Bruck Ryan Brucker	1928 1975-76 1990 1980 2007 1998-01
Joe Brown Krik Brown Matt Brown Michael Brown Dylan Bruck Ryan Brucker	1928 1975-76 1990 1980 2007 1998-01
Joe Brown Krik Brown Matt Brown Michael Brown Dylan Bruck Ryan Brucker Jacob Bruns	1928 1975-76 1990 1980 2007 1998-01 2009
Joe Brown Krik Brown Matt Brown Michael Brown Dylan Bruck Ryan Brucker Jacob Bruns Jason Bugg	1928 1975-76 1990 1980 2007 1998-01 2009 1991-92
Joe Brown Krik Brown Matt Brown Michael Brown Dylan Bruck Ryan Brucker Jacob Bruns Jason Bugg	1928 1975-76 1990 1980 2007 1998-01 2009 1991-92
Joe Brown Krik Brown Matt Brown Michael Brown Dylan Bruck Ryan Brucker Jacob Bruns Jason Bugg Mitch Buich	1928 1975-76 1990 1980 2007 1998-01 2009 1991-92 1980
Joe Brown Krik Brown Matt Brown Michael Brown Dylan Bruck Ryan Brucker Jacob Bruns Jason Bugg Mitch Buich Derek Bulcock	1928 1975-76 1990 2007 1998-01 2009 1991-92 1980 1979
Joe Brown Krik Brown Matt Brown Michael Brown Dylan Bruck Ryan Brucker Jacob Bruns Jason Bugg Mitch Buich Derek Bulcock	1928 1975-76 1990 2007 1998-01 2009 1991-92 1980 1979
Joe Brown Krik Brown Matt Brown Dylan Bruck Ryan Brucker Jacob Bruns Jason Bugg Mitch Buich Derek Bulcock Chris Bundrum	1928 1975-76 1990 2007 1998-01 2009 1991-92 1980 1979 1988-89
Joe Brown Krik Brown Matt Brown Dylan Bruck Ryan Brucker Jacob Bruns Jason Bugg Mitch Buich Derek Bulcock Chris Bundrum Tom Burch	1928 1975-76 1990 1980 2007 1998-01 2009 1991-92 1980 1979 1988-89 1950
Joe Brown Krik Brown Matt Brown Dylan Bruck Ryan Brucker Jacob Bruns Jason Bugg Mitch Buich Derek Bulcock Chris Bundrum Tom Burch	1928 1975-76 1990 1980 2007 1998-01 2009 1991-92 1980 1979 1988-89 1950
Joe Brown Krik Brown Matt Brown Dylan Bruck Ryan Brucker Jacob Bruns Jason Bugg Mitch Buich Derek Bulcock Chris Bundrum Bob Burrill	1928 1975-76 1990 1980 2007 1998-01 2009 1991-92 1980 1979 1988-89 1950 1967
Joe Brown Krik Brown Matt Brown Dylan Bruck Ryan Brucker Jacob Bruns Jason Bugg Mitch Buich Derek Bulcock Chris Bundrum Tom Burch Bob Burrill Jack Burtner	1928 1975-76 1990 1980 2007 1998-01 2009 1991-92 1980 1979 1988-89 1950 1967 1947-48
Joe Brown Krik Brown Matt Brown Dylan Bruck Ryan Brucker Jacob Bruns Jason Bugg Mitch Buich Derek Bulcock Chris Bundrum Tom Burch Bob Burrill Jack Burtner	1928 1975-76 1990 1980 2007 1998-01 2009 1991-92 1980 1979 1988-89 1950 1967 1947-48
Joe Brown Krik Brown Matt Brown Dylan Bruck Ryan Brucker Jacob Bruns Jason Bugg Mitch Buich Derek Bulcock Chris Bundrum Bob Burrill	1928 1975-76 1990 1980 2007 1998-01 2009 1991-92 1980 1979 1988-89 1950 1967 1947-48
Joe Brown Krik Brown Matt Brown Dylan Bruck Ryan Brucker Jacob Bruns Jason Bugg Mitch Buich Derek Bulcock Chris Bundrum Tom Burch Bob Burrill Jack Burtner Rick Buschini	1928 1975-76 1990 1980 2007 1998-01 2009 1991-92 1980 1979 1988-89 1950 1967 1947-48 1963
Joe Brown Krik Brown Matt Brown Dylan Bruck Ryan Brucker Jacob Bruns Jason Bugg Mitch Buich Derek Bulcock Chris Bundrum Tom Burch Bob Burrill Jack Burtner Rick Buschini	1928 1975-76 1990 1980 2007 1998-01 2009 1991-92 1980 1979 1988-89 1950 1967 1947-48 1963
Joe Brown Krik Brown Matt Brown Dylan Bruck Ryan Brucker Jacob Bruns Jason Bugg Mitch Buich Derek Bulcock Chris Bundrum Tom Burch Bob Burrill Jack Burtner Rick Buschini	1928 1975-76 1990 1980 2007 1998-01 2009 1991-92 1980 1979 1988-89 1950 1967 1947-48 1963
Joe BrownKrik Brown Matt Brown Michael Brown Dylan Bruck Ryan Brucker Jacob Bruns Jason Bugg Mitch Buich Derek Bulcock Chris Bundrum Tom Burch Bob Burrill Jack Burtner Rick Buschini C Russell Cabot	1928 1975-76 1990 1980 2007 1998-01 2009 1991-92 1980 1979 1988-89 1950 1967 1947-48 1963
Joe BrownKrik Brown Matt Brown Michael Brown Dylan Bruck Ryan Brucker Jacob Bruns Jason Bugg Mitch Buich Derek Bulcock Chris Bundrum Tom Burch Bob Burrill Jack Burtner Rick Buschini C Russell Cabot	1928 1975-76 1990 1980 2007 1998-01 2009 1991-92 1980 1979 1988-89 1950 1967 1947-48 1963
Joe BrownKrik Brown Matt Brown Michael Brown Dylan Bruck Ryan Brucker Jacob Bruns Jason Bugg Mitch Buich Derek Bulcock Chris Bundrum Tom Burch Bob Burrill Jack Burtner Rick Buschini C Russell Cabot Corey Cabral2003	1928 1975-76 1990 1980 2007 1998-01 2009 1991-92 1980 1979 1988-89 1950 1967 1947-48 1963
Joe BrownKrik Brown Matt Brown Michael Brown Dylan Bruck Ryan Brucker Jacob Bruns Jason Bugg Mitch Buich Derek Bulcock Chris Bundrum Bob Burrill Jack Burtner Rick Buschini Corey Cabral	1928 1975-76 1990 1980 2007 1998-01 2009 1991-92 1980 1979 1988-89 1950 1967 1947-48 1963
Joe BrownKrik Brown Matt Brown Michael Brown Dylan Bruck Ryan Brucker Jacob Bruns Jason Bugg Mitch Buich Derek Bulcock Chris Bundrum Bob Burrill Jack Burtner Rick Buschini Corey Cabral	1928 1975-76 1990 1980 2007 1998-01 2009 1991-92 1980 1979 1988-89 1950 1967 1947-48 1963
Joe BrownKrik Brown Matt Brown Michael Brown Dylan Bruck Ryan Brucker Jacob Bruns Jason Bugg Mitch Buich Derek Bulcock Chris Bundrum Tom Burch Bob Burrill Jack Burtner Rick Buschini Corey Cabral	1928 1975-76 1990 1980 2007 1998-01 2009 1991-92 1980 1979 1988-89 1950 1967 1947-48 1963
Joe BrownKrik Brown Matt Brown Michael Brown Dylan Bruck Ryan Brucker Jacob Bruns Jason Bugg Mitch Buich Derek Bulcock Chris Bundrum Tom Burch Bob Burrill Jack Burtner Rick Buschini Corey Cabral Clarence Camara Ken Caminiti Kent Campbell	1928 1975-76 1990 1980 2007 1998-01 2009 1991-92 1980 1979 1988-89 1950 1967 1947-48 1963
Joe BrownKrik Brown Matt Brown Michael Brown Dylan Bruck Ryan Brucker Jacob Bruns Jason Bugg Mitch Buich Derek Bulcock Chris Bundrum Tom Burch Bob Burrill Jack Burtner Rick Buschini Corey Cabral Clarence Camara Ken Caminiti Kent Campbell	1928 1975-76 1990 1980 2007 1998-01 2009 1991-92 1980 1979 1988-89 1950 1967 1947-48 1963
Joe BrownKrik Brown Matt Brown Michael Brown Dylan Bruck Ryan Brucker Jacob Bruns Jason Bugg Mitch Buich Derek Bulcock Chris Bundrum Tom Burch Bob Burrill Jack Burtner Rick Buschini Corey Cabral Corey Cabral Corey Cabral Corey Cabral Clarence Camara Ken Caminiti Raul Campos	1928 1975-76 1990 1980 2007 1998-01 2009 1991-92 1980 1979 1988-89 1950 1967 1947-48 1963 1926 3-04, 07 1951-53 1983-84 1989 2005-06
Joe BrownKrik Brown Matt Brown Michael Brown Dylan Bruck Ryan Brucker Jacob Bruns Jason Bugg Mitch Buich Derek Bulcock Chris Bundrum Tom Burch Bob Burrill Jack Burtner Rick Buschini Corey Cabral Corey Cabral Ken Caminiti Kent Campbell	1928 1975-76 1990 1980 2007 1998-01 2009 1991-92 1980 1979 1988-89 1950 1967 1947-48 1963 1926 3-04,07 1951-53 1983-84 1989 2005-06 1957
Joe BrownKrik Brown Matt Brown Michael Brown Dylan Bruck Ryan Brucker Jacob Bruns Jason Bugg Mitch Buich Derek Bulcock Chris Bundrum Tom Burch Bob Burrill Jack Burtner Rick Buschini Corey Cabral Corey Cabral Ken Caminiti Kent Campbell	1928 1975-76 1990 1980 2007 1998-01 2009 1991-92 1980 1979 1988-89 1950 1967 1947-48 1963 1926 3-04,07 1951-53 1983-84 1989 2005-06 1957
Joe BrownKrik Brown Matt Brown Michael Brown Dylan Bruck Ryan Brucker Jacob Bruns Jason Bugg Mitch Buich Derek Bulcock Chris Bundrum Tom Burch Bob Burrill Jack Burtner Rick Buschini Corey Cabral Corey Cabral Ken Caminiti Kent Campbell	1928 1975-76 1990 1980 2007 1998-01 2009 1991-92 1980 1979 1988-89 1950 1967 1947-48 1963
Joe Brown Krik Brown Matt Brown Dylan Bruck Ryan Brucker Jacob Bruns Jason Bugg Mitch Buich Derek Bulcock Chris Bundrum Tom Burch Bob Burrill Jack Burtner Rick Buschini Corey Cabral Clarence Camara Ken Caminiti Kent Campbell Raul Campos Chuck Camuso Breyon Canez John Capuzelo	1928 1975-76 1990 1980 2007 1998-01 2009 1991-92 1980 1979 1988-89 1950 1967 1947-48 1963 1963 1926 3-04,07 1951-53 1983-84 1989 2005-06 1957 2010 1985-86
Joe Brown Krik Brown Matt Brown Dylan Bruck Ryan Brucker Jacob Bruns Jason Bugg Mitch Buich Derek Bulcock Chris Bundrum Tom Burch Bob Burrill Jack Burtner Rick Buschini Corey Cabral Clarence Camara Ken Caminiti Kent Campbell Raul Campos Chuck Camuso Breyon Canez John Capuzelo	1928 1975-76 1990 1980 2007 1998-01 2009 1991-92 1980 1979 1988-89 1950 1967 1947-48 1963 1963 1926 3-04,07 1951-53 1983-84 1989 2005-06 1957 2010 1985-86
Joe BrownKrik BrownKrik BrownKrik BrownKrik BrownKrik BrownKrik BrownKrik BrownKrik BrownKrik BruckerKrik BruckerKrik Bundrum Mitch BuichKrik Bundrum Mitch BulcockKris Bundrum Mitch BurchKrik BurchKrik Buschini Mitch Burch CampbellKrik CampbellKrik CampsoKrik Breyon Canez John Capuzelo	1928 1975-76 1990 1980 2007 1998-01 2009 1991-92 1980 1979 1988-89 1950 1967 1947-48 1963 1963 1926 3-04, 07 1951-53 1983-84 1989 2005-06 1957 2010 1985-86 1980
Joe BrownKrik BrownKrik BrownKrik BrownKrik BrownKrik BrownKrik BrownKrik BrownKrik BrownKrik BruckerKrik BruckerKrik Bundrum Mitch BuichKrik Bundrum Mitch BurchKrik Burdrum Mitch Bob BurrillKrik Buschini Mitch Buschini	1928 1975-76 1990 1980 2007 1998-01 2009 1991-92 1980 1979 1988-89 1950 1967 1947-48 1963 1963 1926 3-04,07 1951-53 1983-84 1989 2005-06 1957 2010 1985-86 1980 1993
Joe BrownKrik BrownKrik BrownKrik BrownKrik BrownKrik BrownKrik BrownKrik BrownKrik BrownKrik BruckerKrik BruckerKrik Bundrum Mitch BuichKrik Bundrum Mitch BurchKrik Burdrum Mitch Bob BurrillKrik Buschini Mitch Buschini	1928 1975-76 1990 1980 2007 1998-01 2009 1991-92 1980 1979 1988-89 1950 1967 1947-48 1963 1963 1926 3-04,07 1951-53 1983-84 1989 2005-06 1957 2010 1985-86 1980 1993
Joe BrownKrik Brown Matt Brown Michael Brown Dylan Bruck Ryan Brucker Jacob Bruns Jason Bugg Mitch Buich Derek Bulcock Chris Bundrum Tom Burch Bob Burrill Jack Burtner Rick Buschini Corey Cabral Corey Cabral Scher Camuso Breyon Canez John Capuzelo Shane Carley Bary Carlson	1928 1975-76 1990 1980 2007 1998-01 2009 1991-92 1980 1979 1988-89 1950 1967 1947-48 1963 1926 3-04, 07 1951-53 1983-84 1989 2005-06 1957 2010 1985-86 1980 1968
Joe BrownKrik BrownKrik BrownKrik BrownKrik BrownKrik BrownKrik BrownKrik BrownKrik BrownKrik BruckerKrik BruckerKrik BruckerKrik BundrumKrik BundrumKrik BundrumKrik BuschiniKrik BuschiniKrik BuschiniKrik BuschiniKrik CampbellKrik CamusoBreyon CanezKrik CarlosKrik Breyon CanezKrik Bary CarlsonKrik Bary Carlson	1928 1975-76 1990 1980 2007 1998-01 2009 1991-92 1980 1979 1988-89 1950 1967 1947-48 1963 1963 1926 3-04, 07 1951-53 1983-84 1989 2005-06 1957 2010 1985-86 1980 1968 1926-27
Joe BrownKrik BrownKrik BrownKrik BrownKrik BrownKrik BrownKrik BrownKrik BrownKrik BrownKrik BruckerKrik BruckerKrik BruckerKrik BundrumKrik BundrumKrik BundrumKrik BuschiniKrik BuschiniKrik BuschiniKrik BuschiniKrik CampbellKrik CamusoBreyon CanezKrik CarlosKrik Breyon CanezKrik Bary CarlsonKrik Bary Carlson	1928 1975-76 1990 1980 2007 1998-01 2009 1991-92 1980 1979 1988-89 1950 1967 1947-48 1963 1963 1926 3-04, 07 1951-53 1983-84 1989 2005-06 1957 2010 1985-86 1980 1968 1926-27
Joe BrownKrik BrownKrik BrownKrik BrownKrik BrownKrik BrownKrik BrownKrik BrownKrik BrownKrik BruckerKrik BruckerKrik BruckerKrik BundrumKrik BundrumKrik BundrumKrik BuschiniKrik CampellKrik CampellKrik CampusoKrik CampusoKrik CamusoBreyon CanezJohn CapuzeloKrik Bary CarlsonKrik Bary CarlsonKrik Arthur Carpenter	1928 1975-76 1990 1980 2007 1998-01 2009 1991-92 1980 1979 1988-89 1950 1967 1947-48 1963 1963 1926 3-04, 07 1951-53 1983-84 1989 2005-06 1957 2010 1985-86 1980 1983 1968 1926-27 1937-39
Joe BrownKrik BrownKrik BrownKrik BrownKrik BrownKrik BrownKrik BrownKrik BrownKrik BrownKrik BruckerKrik BruckerKrik BruckerKrik BundrumKrik BundrumKrik BundrumKrik BuschiniKrik BuschiniKrik BuschiniKrik BuschiniKrik CampbellKrik CamusoBreyon CanezKrik CarlosKrik Breyon CanezKrik Bary CarlsonKrik Bary Carlson	1928 1975-76 1990 1980 2007 1998-01 2009 1991-92 1980 1979 1988-89 1950 1967 1947-48 1963 1963 1926 3-04, 07 1951-53 1983-84 1989 2005-06 1957 2010 1985-86 1980 1983 1968 1926-27 1937-39
Joe BrownKrik BrownKrik BrownKrik BrownKrik BrownKrik BrownKrik BrownKrik BrownKrik BrownKrik BruckerKrik BruckerKrik BruckerKrik BundrumKrik BundrumKrik BundrumKrik BuschiniKrik CampellKrik CampellKrik CampusoKrik CampusoKrik CamusoBreyon CanezJohn CapuzeloKrik Bary CarlsonKrik Bary CarlsonKrik Arthur Carpenter	1928 1975-76 1990 1980 2007 1998-01 2009 1991-92 1980 1979 1988-89 1950 1967 1947-48 1963 1963 1926 3-04, 07 1951-53 1983-84 1989 2005-06 1957 2010 1985-86 1980 1983 1968 1926-27 1937-39

Channiani	
Steve Carrieri	1997-98
Michael Carrigg	
Mark Carroll	1972-74
Steve Casaleggio	
Jim Cassingham	1044
	1000
Ramon Castillo	
Jack Cathcart	1954
Gerad Cawhorn	1992-93
Vincent Cerro	
Al Cerruti	
Jeffrey Chandler	
Brian Chase	
Anthony Chavez	1991-92
Joey Chavez	1992-93
Steve Chell	
Casey Cheshier	1998
Jeff Cheshier	1096
George Chiotellis	1991-94
Matt Christian	1987
Don Christiansen	1958-59
Joe Chutuk	
Elwood Clark	10/13
Phil Clark	1044 45
Homer Cleary	1925-26
Ralph Cleland	1951-53
Jerry Clifford	1955-57
Steve Clinton	1983
James Coalter	
James Coalter	1933-34
Andy Coan	
Kelly Coan	1988-89
Chris Codiroli	1977
Jim Collins	1951-52
Angelo Colombo	1942
Wilbur Concklin	1049 50
Kraig Constantino	1992
Anthony Contreras	2003-05
Terry Conway	1985-86
Andy Cook	2001-02
Christian Cooper	
These days Coshells	1997-98
Theodore Corbella	1934
Theodore Corbella Tom Corder	
Theodore Corbella Tom Corder Eric Cordua	
Theodore Corbella Tom Corder Eric Cordua Dana Corey	
Theodore Corbella Tom Corder Eric Cordua Dana Corey	
Theodore Corbella Tom Corder Eric Cordua Dana Corey Nate Corrick	
Theodore Corbella Tom Corder Eric Cordua Dana Corey Nate Corrick Mike Costanzo	1934 1969-70 1988 1982-83 2002-05 1971-72
Theodore Corbella Tom Corder Eric Cordua Dana Corey Nate Corrick Mike Costanzo Ted Coutts	1934 1969-70 1988 1982-83 2002-05 1971-72 1959
Theodore Corbella Tom Corder Eric Cordua Dana Corey Nate Corrick Mike Costanzo Ted Coutts Frank Covello	1934 1969-70 1988 1982-83 2002-05 1971-72 1959 1930-32
Theodore Corbella Tom Corder Eric Cordua Dana Corey Nate Corrick Mike Costanzo Ted Coutts Frank Covello Mike Cozzens	1934 1969-70 1988 1982-83 2002-05 1971-72 1959 1930-32 1971
Theodore Corbella Tom Corder Eric Cordua Dana Corey Nate Corrick Mike Costanzo Ted Coutts Frank Covello Mike Cozzens	1934 1969-70 1988 1982-83 2002-05 1971-72 1959 1930-32 1971
Theodore Corbella Tom Corder Eric Cordua Dana Corey Nate Corrick Mike Costanzo Ted Coutts Frank Covello Mike Cozzens Jeff Crace	1934 1969-70 1988 1982-83 2002-05 1971-72 1959 1930-32 1971 1983-84
Theodore Corbella Tom Corder Eric Cordua Dana Corey Nate Corrick Mike Costanzo Ted Coutts Frank Covello Mike Cozzens Jeff Crace Cliff Craig	1934 1969-70 1988 1982-83 2002-05 1971-72 1959 1930-32 1971 1983-84 1949
Theodore Corbella Tom Corder Eric Cordua Dana Corey Nate Corrick Mike Costanzo Ted Coutts Frank Covello Mike Cozzens Jeff Crace Cliff Craig Jim Craig	
Theodore Corbella Tom Corder Eric Cordua Dana Corey Nate Corrick Mike Costanzo Ted Coutts Frank Covello Mike Cozzens Jeff Crace Cliff Craig Jim Craig William Crawford	
Theodore Corbella Tom Corder Eric Cordua Dana Corey Nate Corrick Mike Costanzo Ted Coutts Frank Covello Mike Cozzens Jeff Crace Cliff Craig Jim Craig William Crawford Ray Cressio	
Theodore Corbella Tom Corder Eric Cordua Dana Corey Nate Corrick Mike Costanzo Ted Coutts Frank Covello Mike Cozzens Jeff Crace Cliff Craig Jim Craig William Crawford Ray Cressio Rod Cristianson	
Theodore Corbella Tom Corder Eric Cordua Dana Corey Nate Corrick Mike Costanzo Ted Coutts Frank Covello Mike Cozzens Jeff Crace Cliff Craig Jim Craig William Crawford Ray Cressio Rod Cristianson P. Critser	
Theodore Corbella Tom Corder Eric Cordua Dana Corey Nate Corrick Mike Costanzo Ted Coutts Frank Covello Mike Cozzens Jeff Crace Cliff Craig Jim Craig William Crawford Ray Cressio Rod Cristianson P. Critser	
Theodore Corbella Tom Corder Eric Cordua Dana Corey Nate Corrick Mike Costanzo Ted Coutts Frank Covello Mike Cozzens Jeff Crace Cliff Craig Jim Craig William Crawford Ray Cressio Rod Cristianson P. Critser Norman Crowell	
Theodore Corbella Tom Corder Eric Cordua Dana Corey Nate Corrick Mike Costanzo Ted Coutts Frank Covello Mike Cozzens Jeff Crace Cliff Craig Jim Craig William Crawford Ray Cressio Rod Cristianson P. Critser Norman Crowell Bill Crozier	
Theodore Corbella Tom Corder Eric Cordua Dana Corey Nate Corrick Mike Costanzo Ted Coutts Frank Covello Mike Cozzens Jeff Crace Cliff Craig Jim Craig William Crawford Ray Cressio Rod Cristianson P. Critser Norman Crowell Bill Crozier Patrick Cruzen	
Theodore Corbella Tom Corder Eric Cordua Dana Corey Nate Corrick Mike Costanzo Ted Coutts Frank Covello Mike Cozzens Jeff Crace Cliff Craig Jim Craig William Crawford Ray Cressio Rod Cristianson P. Critser Norman Crowell Bill Crozier Patrick Cruzen Joe Cucchiara	
Theodore Corbella Tom Corder Eric Cordua Dana Corey Nate Corrick Mike Costanzo Ted Coutts Frank Covello Mike Cozzens Jeff Crace Cliff Craig Jim Craig William Crawford Ray Cressio Rod Cristianson P. Critser Norman Crowell Bill Crozier Patrick Cruzen Joe Cucchiara Gary Cunningham	
Theodore Corbella Tom Corder Eric Cordua Dana Corey Nate Corrick Mike Costanzo Ted Coutts Frank Covello Mike Cozzens Jeff Crace Cliff Craig Jim Craig William Crawford Ray Cressio Rod Cristianson P. Critser Norman Crowell Bill Crozier Patrick Cruzen Joe Cucchiara	
Theodore Corbella Tom Corder Eric Cordua Dana Corey Nate Corrick Mike Costanzo Ted Coutts Frank Covello Mike Cozzens Jeff Crace Cliff Craig Jim Craig William Crawford Ray Cressio Rod Cristianson P. Critser Norman Crowell Bill Crozier Patrick Cruzen Joe Cucchiara Gary Cunningham	
Theodore Corbella Tom Corder Eric Cordua Dana Corey Nate Corrick Mike Costanzo Ted Coutts Frank Covello Mike Cozzens Jeff Crace Cliff Craig Jim Craig William Crawford Ray Cressio Rod Cristianson P. Critser Norman Crowell Bill Crozier Patrick Cruzen Joe Cucchiara Gary Cunningham Tim Cunningham	
Theodore Corbella Tom Corder Eric Cordua Dana Corey Nate Corrick Mike Costanzo Ted Coutts Frank Covello Mike Cozzens Jeff Crace Cliff Craig Jim Craig William Crawford Ray Cressio Rod Cristianson P. Critser Norman Crowell Bill Crozier Patrick Cruzen Joe Cucchiara Gary Cunningham Tim Cunningham	
Theodore Corbella Tom Corder Eric Cordua Dana Corey Nate Corrick Mike Costanzo Ted Coutts Frank Covello Mike Cozzens Jeff Crace Cliff Craig Jim Craig William Crawford Ray Cressio P. Critser Norman Crowell Bill Crozier Patrick Cruzen Joe Cucchiara Gary Cunningham Tim Cunningham	
Theodore Corbella Tom Corder Eric Cordua Dana Corey Nate Corrick Mike Costanzo Ted Coutts Frank Covello Mike Cozzens Jeff Crace Cliff Craig Jim Craig William Crawford Rod Cristianson P. Critser Norman Crowell Bill Crozier Patrick Cruzen Joe Cucchiara Gary Cunningham Tim Cunningham Ron D'aquisto Rod Daniels	
Theodore Corbella Tom Corder Eric Cordua Dana Corey Nate Corrick Mike Costanzo Ted Coutts Frank Covello Mike Cozzens Jeff Crace Cliff Craig Jim Craig William Crawford Rod Cristianson P. Critser Norman Crowell Bill Crozier Patrick Cruzen Joe Cucchiara Gary Cunningham Tim Cunningham Ron D'aquisto Rod Daniels Joe Darretta	
Theodore Corbella Tom Corder Eric Cordua Dana Corey Nate Corrick Mike Costanzo Ted Coutts Frank Covello Mike Cozzens Jeff Crace Cliff Craig Jim Craig William Crawford Rod Cristianson P. Critser Norman Crowell Bill Crozier Patrick Cruzen Joe Cucchiara Gary Cunningham Tim Cunningham Tim Cunningham Tim Cunningham Joe Darretta Don D'aquisto Rod Dariels Joe Darretta Don Davenport	
Theodore Corbella Tom Corder Eric Cordua Dana Corey Nate Corrick Mike Costanzo Ted Coutts Frank Covello Mike Cozzens Jeff Crace Cliff Craig Jim Craig William Crawford Rod Cristianson P. Critser Norman Crowell Bill Crozier Patrick Cruzen Joe Cucchiara Gary Cunningham Tim Cunningham Ron D'aquisto Rod Daniels Joe Darretta	
Theodore Corbella Tom Corder Eric Cordua Dana Corey Nate Corrick Mike Costanzo Ted Coutts Frank Covello Mike Cozzens Jeff Crace Cliff Craig Jim Craig William Crawford Rod Cristianson P. Critser Norman Crowell Bill Crozier Patrick Cruzen Joe Cucchiara Gary Cunningham Tim Cunningham Tim Cunningham Tim Cunningham Joe Darretta Don D'aquisto Rod Dariels Joe Darretta Don Davenport	

Jason Davis.....1996

Kenny Davis	
Steve Davis	
Bill Dawson	1962-63
Tim Day	1971-72
Harry Deeths	1956
Harvey Delbuono	
John Dellinger	
Mark Demsky	
Phil Denevi	
Pete D'errico	
Carroll Deselle	
Ervin Deselle	
Mike Desroches	
Branden Dewing	
Reese Dick	
Fred Dipietro	
Dave Doak	
Rick Dominguez	
William Donnelly	
Gary Dorsey	
Mike Dotson	
Rob Douglass	
Mark Dover	
Jason Drotar	
Don Dryden	
Roy Duarte	1947
Wayne Duarte	1980
Pat Duggant	
Todd Duncan	
Bill Duran1	
Matt Durkin	
David Dzierski	
Durid Dzieloki	
F	
<u>E</u>	1007.00

Ľ	
Todd Eagen	1987-88
Steve Egge	
Tom Elliott	1972-73
Butch Enkoji	1964-65
Mike Enright	1981
Nick Epidendio	2005-06
Phil Ertl	1962
Bernie Escalante	1991
Rudy Escalante	1983-84
Bill Espino	1974-76
Frank Esposito	

-	
F	
Mark Fabro	
John Fagan	000-01
Jack Fancher	
Justin Farias	1996-97
Pete Fazio	1952
Steve Ferguson	1977
Tyler Fernandes	2004
Ozzie Fernandez	1988-90
Gary Ferraro	
Charles Ferrell	
Matteo Ferrigno	
Geoff Fessenden	1995
Rod Fielder	
Jay Fike	1968-70
Sam Filice	
Ed Fischer	
Brian Fisher	
Carl Fisher	1962-63
Dale Fisher	
Daniel Fitch	
Mike Fleming	
Rich Fonzena	
Brian Forman	1995-98

Kevin Frandsen	2001-04
Mike Freeman	1978
Steve Friar	1974-77
Steve Friend	1982-83
Ronald Fritsch	1986
Ben Frizzie	1939-41
Brandon Fromm	2004-06
Dave Fuqua	2000-01
Norman Fujiwara	1995
Greg Fyfe	2006-07

G

	10.55
Bob Gadsby Tommy Gale	
Tommy Gale	2008-09
Chris Gallego	197/9-80
Al Gallo	
John Galvan	1960-61
Terry Galyean	
Louis Gambello	1954
Elbert Garcia	
Jeff Garrett	
Pat Garvey	
Sonny Garza	2007-08
Milton Gates	1931-32
Time Gavello	1993-94
Danny Gemmay	
Donald Gemmell	
Cecil George	1930-31
Jahseam George	2001-02
Gary Ghindinelli	1970-72
Trevor Gibson	
David Gigliotti	1966
Dean Giles	10/0 51
Jeff Gingrich	1072 75
Donato Giovanatto	19/2-/3
Richard Givens	19/6-//
Bob Glaves	
Frank Gomez	
John Gonsalves	
Manuel Gonzales	
Michael Gonzales	1989-90
Steve Gordon-Forbes	
Richard Gorow	
Jack Gottschang	
Dan Graham	1985-86
Leon Gray	1981
Mike Gray	
Dwayne Graybill	1983-84
Rich Green	
Brian Greene	1998-99
Tyler Greene	
Kurt Griesemer	1984-85
James Griffith	
Dennis Grist	
Bob Grover	
Rich Guardino	1975-77
Chris Guenther	1969-71
Jerry Guibor	1067
Howard Gurich	10/0
Joel Guthrie	
Estaban Guzman	
John Guzman	1075 74
John Guzman	19/3-/0

H

Gordon Hague	1934-35
Harry Haley	1957-58
Sam Hall	2005-06
Ed Hallberg	1951-52
Hayward Halsey	1955-57
George Haney	1937-38

Jason Hanf	1989-90
Phil Hanson	
Harry Hardiman	1932-36
Mike Haruff	1986-87
Swell Hatcher	
Charles Havel	1990-91
Verde Hawlie	
Ernie Hayden	
Russ Hayslip	
Rich Hazell	
Mike Hazelhoffer	
Tyler Heil	
Jim Hemeon	
Ken Henderson	1988-91
Doug Hendrickson	1989-92
Andrew Hennessey	
Brandon Hennessey	
Jon Hennig	
Tom Henningson	
Tony Hernandez	
Craig Hertler	
Scott Hertler	
Dennis Hess	

Richard Holden1959-60	
Ted Holmes1945	
Jon Holmquist1959-60	
George Honore1928	
Lou Holt	
Oscar Hopper1972-73	
W. Horstman	
Pete Hoskins	
Gary Houston1970	
James Howard1981	
Bob Huck1944-45	
Herbert Hudson1936	
Wade Huebsch1989-90	
Terry Hughes	
Ed Hunt	
Harold Hurlbert1964	
Tom Hutler1987	
I	
Dill Indonhitzon 1050.60	

A

Bill Inderbitzen	1959-60
Dave Imwalle	1971-72
Mike Irvin	1989
Dave Ius	1974-75



Ryan Angel hold the career records for at-bats (796) and doubles (55). He is second in hits (245) and games played (214) at San Jose State.

Jeff Hetherington Dan Hewitt Huck Hibberd Bill Hiegel Jamie Hiegel George Hightower Steve Hinckley	1987-88 1983-84 1973 2000-01 1970-71 1971-74
Steve Hinckley Don Hodgen Brian Hoffman	1956-57

J	
Craig Jacobs	1990-91
Ray Jacobus	1949-51
Mickey Jackson	1979
Tony James	1997-98
Will James	1983
Kerry Jenkins	2010
Dave Jennings	1991-92
Pete Jensen	1972

LL-TIME LETTERWINNER	S
----------------------	---

Jason Jimenez	1997
Tim Jimenez	
Elmer Johnson	
Harvey Johnson	1957
James Johnson	
Randy Johnson	1977-78
Richard Johnson	
Richie Johnson	2010
Ryan Johnson	1996
Walter Johnson	
James Johnston	1973
Ken Jones	1972
Kevin Jonesn	1980-81
Stan Jones	1980-81
Steve Jones	
William Jones	1930
Zack Jones	2010
Dave Jost	1975
William Jung	1930
John Jurivich	

к

<u>K</u>	
Dan Kakelday	1979
Jack Kakuuchi	
Matt Kauffman	2000-02
Ronald Kauffman	1953-54
Charles Kelley	1943
Rod Kemp	1978
Mark Kettman	1972-74
Chris Key	1999-00
Jim Kilburg	1970
Brad Kilby	2003-05
Edward King	
Markum King	
Don Kinzel	
Karson Klauer	2007-10
Wesley Klemm	1934
Bill Klinel	1955
Ralph Kling	
Jeff Knopf	
Chirs Kokaly	
Hal Kolstadl	
Ron Kolstad	1981-82
Mike Kostainsek	1991-92
Bob Krail	1957-59
Tom Krause	
Wayne Krouskup	

L	
Clay Laing	
Josh Lansford	
Dick Lane	1977-78
Rick Lane	1977-78
Mark Langston	1979-81
Joe Lantagne	1931-32
M. Lanyon	1927-28
Mark Larson	
Chris Lasaca	1986-87
Vince Latham	1987
Jon Lauderdale	1997-98
Jon Lavine	1991-94
Bill Leach	1958-59
Milford Leal	1953-54
Angelo Leber	1993-94
Rich Ledeit	
Emmett Lee	1959-60
Henry Leibrandt	1934
Joséph Lenhart	
Frank Leonard	
Scott Lewis	1997-98

ALL-TIME LETTERWINNERS


Ron Linderman	1962-64
Al Lindner	1933-35
Fred Lindsay	1941, 46
Larry Lintz	
Brian Liquori	
Aaron Loewenthal	
Israel Long	1995-96
Jim Long	
Donald Lopes	
Gabe Lopez	
Ed Louden	1944-45
Randy Luckman	
Steve Lujan	1977-78
Fred Luke	
Tony Lupina	1974-75
James Luque	
John Lyon	

Μ

Brandon Macchi	.1999-2000
Steve Macchi	1973-74
Tom Maclachan	
Gary Maddocks	1975
Dean Madsen	1992-93
Michael Maehl	2008
Richard Main	1934-37
David Maine	
Matt Maki	
Al Malato	1947
Mike Malott	2001-02
Cornelius Maloney1	947-48 51
Tom Maloney	1927-28
Milton Manoukian	1952
Jack Marcipan	1946-48
Russell Margallati	1935
Greg Marshall	1971
Tom Marshall	1033
Chris Martin	1080_01
Jason Martin	2008-10
Pat Martin	
Sean Martin	·····1974 2010
Danny Martinez	
Larry Martinez	
Ruben Martinez	2003 04
Tony Martinez	1036 38
Paul Mason	1084
Brody Massman	2006.07
Ron Matkins	1020
Jack Maughmer	
Joe Mauro	1092 92
Dan Mays	
Robert Maytorena	19/3-/4
Greg Mazeres	1901
Luke Mazzanti	2000 10
Dave McCarty	2009-10
Doug McChesney	1949-30
Harold McCray	1000
Harold McCray	
Jim McCurdy Dennis McDaid1965	$(M_{2})^{-28}$
Ryan McDermott	(Manager)
Fred McElwee1950	
Larry McElvoy	(Manager)
Blake McFarland	
Harold McGill1950	······2010
Brian McGlennon	(Manager)
Allen MeIntrue	19/3
Allen McIntyre	1020 21
Kevin McKean Jim McKenzie 1967	1960-81
Margua Makimmer	(wianager)
Marcus McKimmy John McLarnan	
John McLarnan	

Christopher McNeil	
Matt McPeak	1984-87
Walt McPherson	1936-38
Dave Meibert	1981-82
Frank Merritt	1934
Al Meza	1971
Matt Miholovich	1964-65
Andrew Miller	1951-52
Brad Miller	1981
David Miller	1991-92
Clay Mills	1981-82
Kurt Miltenberger	
Jay Minteer	1982
Aubrey Minter	1941
John Misplay	1996-97
Greg Mitchell	1988-89
Curt Monar	
Loren Moneypenny	2006-07
Willie Moore	

Charles Nave1966-67
Eric Nelson1987-88
Nark Neufield1975
Jody Lee Nicewonger1989-90
Scott Niheu2004
Dave Nobles1978-79
Jeff Nollette
Aaron Noriega1993, 95-96
Jeff Nowotny1977-78
Wesley Nunes1945
0
Mark O'Brien1991-92
Pat O'Brien1975-76
Steve Ochoa1985-86
Dale Ocken1957
T 011-: 1040 50
10m Okagaki1949-50
Tom Okagaki



SJSU Hall of Famer John Oldham is the program's all-time single-season strikeout leader. His grandson, Blake McFarland, is a senior pitcher on the 2010 Spartans.

Jorge Mora1990-91
Dino Morati1938
Brad Mornhinweg1988-90
Kevin Mortesen
Terry Moten1975
Greg Mugg1990
Steve Murphy1999-2000
Leroy Murray1979
Larry Myers1965-66
N
Brian Nakamoto1971-72
Chris Nardini, Chris 1993, 95-96
Tony Narsimento1939-40
,

Steve Olson Don Orndorff1 Al Ornellas	972, 74-75
<u>P</u>	
Francisco Padin	1951
Mike Page	1975

Mike Page	1975
R.J. Palma	1993
Ron Palma	1952-54
Javier Pamus	1997-98
Frank Pangborn	1966
Maris Pantels	1969
Clair Parkin	1952
Joséph Pash	1945
-	

Gary Patchett	1999-00
Paul Pavicich	
Ted Peart	
Chris Pedretti	
Jay Peryam	1974-77
Larry Peters	1966
Brandon Petersen	
Larry Peterson	1958
Max Peterson	2008-09
Stanley Peterson	
Travis Peterson	
Adrian Phillips	1993, 96
Mark Phillips	1988
Steve Picone	1978
Rod Pierce	1987
David Pierson	
Bob Pifferini	1946-48
Al Pimental	1959-61
Bob Pimentel	1962
Ron Pimentel	1978-79
Roy Pinkston	1927-28
Mike Piserchio	
Bill Pitcher	1952
Rick Pitney	
Eric Pitt	
Mark Podesta	1991-93
Milovan Pompa	1981
Steve Pond	1972-73
Mitch Ponza	2004
Bob Poole	1952-53
Kurt Popkins	
Mike Popovec	1968-69
Wes Porter	
John Powell	1930
Mike Powers	1988
Dan Prager	1975
Francis Pura	
Jim Pusateri	

0

Tim Quiery	2010
Dave Quilici	1976-77
Dino Quintero	

R

Ν	
Dan Ra	980
Brendan Ragotzy	1985
Bryson Rahier	2010
Bill Rahming	
Hector Ramon	
Randy Raphael	1976, 78-80
Jon Rattazzi	1988
Mike Rausch	1990-93
Mark Rauschnot	1978-79
Rick Rayford	1987
Donnie Rea	
Ken Rebeijo	
Breek Reed	
Sam Reed	1928
Mark Reeser	1971
Jess Reglie	
Michael Reiling	
Zach Retallack	
Ed Rettagliata	
Scott Rettig	
Steve Reyes	1987
Chuck Reynolds	
Harvey Rhodes	
Cary Riberdy	
Jack Richards	



Kyle Richardson1997-98
Brock Riddle1975
Tom Rike1960-61
Mark Ringkamp1990-91
Jack Riordan1937-39
Gene Robinson1982-83
Greg Robles1979-81
Ronald Roe1958
Jeremy Rogelstad 1998-99, 01-02
Lon Romero1962-63
Ralph Romero1947-50
Ron Rooker1985
Robert Rose1937
Bob Rosenau1989
Len Rosenfield1962
John Rostomily1956-58
Mike Rouse1999
Mike Roza1985
Junior Ruiz1999-2001
Henry Ruiz1942
Mike Rusk1970-72
Jay Russell1951 (Manager)
Leland Russell1931-32

<u>S</u>

<u>S</u>
<u>S</u> Tim Salado1993-94
David Salerno1964-65
Darrell Sales2004
Clyde Samuel1988
Manual Sanchez1938-40
Nathan Sanchez1990
Ralph Sandborn1941
Jared Sandler
Roy Sanfillipo1982
Justin Santich-Hughes 2004-07
Robert Santos
Robert Sapp1948-49
Mark Saucedo1985
Alfred Saxe1931
Roger Scala1979
Roger Scala1979 Sam Schaeffer1953 (Manager)
Bill Schmidt
Bob Schmidt
David Schultz1994-95
Augie Scornaienchi1960
Jim Seith1958
Steve Sekimoto1992
Al Sever1977-79
John Shaffer2006-09
Mike Shamony1967-68
Greg Shannon2006-07
Chris Sherman1999-2001
Gordon Shimizu1965
Ryan Shopshire2008-09
Adam Shorsher2000-02
Kevin Shull
Dave Sick
Bob Siebert
Mel Sigona1970
Josh Silver2009
Reggie Simmons1981-83
Dario Simoni,
Jason Simontacchi1995
Malcolm Sinclair1944
Ron Skillicorn1957
Argust Smith1964
Dan Smith
Dennis Smith1971-74
George Smith

Haven Smith	1937-39
Richard Smith	1993-94
Spencer Snodgrass	2007-08
Paul Soares	
Scott Sobczak	
Alex Sofranac	2008, 10
Kris Sorensen	
Bart Spina	1967
John Stansfield	
Mel Stein	
Bob Stevens	1978
Eric Stevens	1995-96
Clyde Stevenson	1971
Danny Stienstra	
Bob Straight	
Brian Stream	
Gary Strom	1964-65
Arthur Strong1934	
Karl Stubenranch	
Brian Stuckey	
2	

Т
Aaron Tachibana1979-80
Gene Tagliaferri1960
Ken Takahashi1962-64
J. Takahashi1928
Jesse Tamez
Kevin Tannahill
Alan Taylor1966-67
George Taylor1967
Wally Taylor
Anthony Telford1985-87
David Tellers
Dan Teplin1950 (Manager)
Tony Teresa
George Terry1967
Mike Terry
Laverne Thomas1993-94
Paul Thomas1926
Rob Thomas1987
Paul Thompson1926
Roger Thurber
John Tillema1980
Tony Tognetti1999-00
Carl Tognolini1967
Larry Tognolini1960-61
Robin Tomlin1965-66
Carlos Torres2003
Chris Townsend1992-95
Marko Trapani1982-83
Eric Tretten1980-81
Mark Triplett1983
Shirley Trone1927-28
G. Tucker1927-28
Dave Turnbull1961
R. Tykol
-
U
Harold Ulrey1958
Darin Upton1993
John Urzi1942-43
I-1 II

John Urzi1972 V

Ray Valconesi	1967
Mike Valentin	1979-80
David Valenzuela	1978-79
Cory Valine	2008-10
Albert Vanaman	1950

ALL-TIME LETTERWINNERS

Tom Vanamburg	1962-63
Dan Vanbogaert	1964-65
Jason Van Över	2001
Steve Vasquez	1985
Tony Vasquez	1997
Anthony Vega	2008-09
John Verniest	1986-89
Gary Vice	1962-63
Steven Vidal	
FernandoViera	1987-88
Donald Visconti	1953-54
Jim Visher	1962-64

Glenn Williams	
Kenneth Williams	1961
Larry Williams	1958-60
Hugh Williamson	1980-81
Paul Willoughby	1981-82
James Wilson	1961
Jim Wilson	1943-47
Wade Wilson1950	(Manager)
Matt Winck	2003-06
Joe Winstead	1956-57
Dan Winterberg	1999
Matt Winton	1991-92



Junior Ruiz was named WAC Co-Freshman of the Year in 1999 and then first-team All-WAC and the WAC Player of the Year in 2000.

Frank Vizza1947-48
Robert Vojvoda1986
W
Don Wager1951 (Manager)
Darryl Wagoner1985-86
Randy Waite2005
Sam Walker1980
Patrick Walsh1994-96
Tim Walsh1974-75
Ronald Walters1954
Burt Watson1935-36
George Wehner1943, 46-48
Bill Weisgerber 1955 (Manager)
Doug Wells1990
Jerry Whitaker1933
Philip Whitaker1926
Roger Whitley1972-73
Dave Wickersham 1977
Shruder Willett
Chris Williammee2005-06
Dave Williams
<i>Dute</i> (())

Pete Wise1966 (Manager)
Al Withol1970
Matt Wollaston1991-92
Robert Woods1961
Tim Woods1951-52 (Manager)
Barry Worthington1981-82
Earl Wright1949-50
Mike Wright1998-99
Bob Wuesthoff1948-49
Charlie Wyatt1976-77
-
Y

Brian	Yocke	 2007

Z	
Hector Zamora	
David Zuniga	
Zack Zwissig	
Zack Zwissig	2000

Bold type indicates player on 2011 roster.

RECORD BOOK

TEAM SINGLE GAME

Runs

- 32 32-0 (9 IP), vs. Oregon Tech, March 24, 1986
- 31 31-1 (7 IP), vs. Chicago State, March 18, 2009

Hits

- vs. Chicago State (7 IP), 34 March 18, 2009
- 30 at New Mexico State (7 IP), May 8, 2009

INDIVIDUAL SINGLE GAME

BATTING At Bats

8
8
8
8
8
)
3
3
3
5
9
1

Hits	5
6	Chris Gallego1978
	Dennis Smith1974
Dou	ibles
3	Jacob Bruns3/20/2009
	Craig Hertler3/29/2009
	Donato Giovanatto2007
	Sam Hall2005
	Kevin Frandsen2004
	Kyle Richardson1998
	Eric Stevens1995
	Eric Nelson1988
Trip	
2	Mike Brown 1980

Tr

2	Mike Brown	1980
	Gary Cunningham	1970
	Larry Williams	1960
	Tom Rike	1960
	Bob Krail	1959
Ho	me Runs	
3	Steve Ochoa	1986

RBI

Steve Ochoa1986 9

Stolen Bases

~ • • •	
4	Junior Ruiz2001
	Brian Forman1998
	David Zuniga1993
	Monte Brooks1987
	Tom Krause1983 (twice)
	Luis Bayol1977
	Lon Romero1962
	Ron Linderman1962



Corey Valine is one of nine Spartans to earn eight plate appearances in a game and the only player to do it twice.

	Jerry Clifford	.1957
Wa	lks	
5	Travis Peterson	.1995

Strikeouts 5 Doug McChesney......1960

PERFECT DAYS 6-for-6

5-for-5

Tim Quiery4/10/2010
Jacob Bruns
Corey Valine
Danny Stienstra4/12/2008
Danny Stienstra5/10/2008
Donato Giovanatto2/20/2007
Ryan Adams
Gerad Cawhorn
Angelo Leber
Eric Nelson
Earl Boles
Tom Krause
Mike Brown
Randy Johnson
Mark Kettman
Larry Lintz
•

FIELDING **Most Errors**

5 Brian Nakamoto1971

PITCHING

Innings Pitched

20 Jeff Gingrich, at CSU Long Beach (1-1 tie) 3/30/1973

Strikeouts

- 21 Jeff Gingrich, at CSU Long Beach (20 IP) 3/30/1973
- 20 Jim Visher, vs. CSU Hayward (9 IP) 3/7/1964
- 15 Ryan Shopshire, vs. Fresno State (7 IP) 4/25/2009

Matt Durkin. vs. Santa Clara (9 IP) 3/7/ 2003

No-Hitters

- 9 IP Donnie Rea, at Pacific 4/15/1989
- 7 IP Jeff Knopf, vs. Western Oregon, 3/22/1987

Anthony Telford, vs. Fresno State 4/18/1985

Jim Visher, vs. Saint Mary's 4/25/1964

Jim Visher, vs. Cal State Sacramento 4/23/1963

Wild Pitches

5

Rich Ledeit, vs. UC Santa Barbara 4/18/ 1995

TEAM **SINGLE SEASON**

GENERAL

Most games played65 (2000)
Most wins
Most losses
Longest win streak16
(3/9-30/1990)
Over two seasons 18 (1988-89)
Most home wins
Most conference wins24
(1977, 1979)
Most conference losses27 (1982)

BATTING

Most at bats
Most runs
Most hits
Most doubles
Most triples
Most home runs
Most RBI
Most total bases 1007 (2009)
Most walks
Most strikeouts451 (1995)
Most sacrifices
Most stolen bases120 (1993)
Highest batting avg339 (2009)
Most hit by pitches112 (2007)

PITCHING

Most innings pitched573.2 (2000)
Most complete games32 (1960)
Most strikeouts
Most walks
Most saves
Most shutouts
Most hits
Lowest ERA

FIELDING

Most putouts 1,721 (2000)	
Most assists	
Most errors	
Most double plays71 (2000))
Most triple plays1 (1982, 92)	
Highest pct	1



2. 23

Travis Becktel

23 Hector Zamora

Jason Martin is the single-season and career leader in hit-by-pitches with 25 and 54, respectively.

		GLE SEASO		6.
H	IT	TING LEADE	ERS	8.
CA	MES			9.
1.		Junior Ruiz	2000	
1.	65	Brandon Macchi	2000	
	65	Tony Tognetti	2000	HIT
4.	64	Ryan Brucker	2000	1.
4.	64 64	Adam Shorsher	2000	
	64 64			3.
	64 64	Tom Krause	1984	4.
	64 64	Randy Johnson	1978 1978	5.
0		Tony Biondi Chris Pedretti		
	63		1978	7.
10.	~ -	Travis Becktel	2002	8.
	62	Gabe Lopez	2002	9.
	62	Dino Quintero	2002	
	62	Rod Kemp	1978	
	62	Rick Lane	1978	RUI
		~		1.
	BAT			2.
1.		Gabe Lopez	2001	3.
	258	Brandon Macchi	2000	4.
	256	Tom Krause	1984	
	249		1978	6.
	246		2000	7.
5.	244		2002	8.
	244		1981	
	243		2007	
8.	241	Anthony Contrera	s2005	
	241	Jeff Ball	1990	DO
10.	239	Kyle Bellows	2009	1.
				2.
RU				3.
	74	Tony Biondi	1978	5.
2.	72	Robert Berns	1997	
	69	Eric Booker	1990	
4.	68	Jason Martin	2009	7.
5.	63	Rod Kemp	1978	<i>.</i>

nu	<i>J</i> 4, <i>I</i> e	spectively.	
6.	62	Kyle Bellows	2009
	62	Gabe Lopez	2001
8.	61	Randy Johnson	1978
9.	60	Junior Ruiz	2001
	60	Chris Pedretti	1978
нт	S		
1.	93	Kyle Bellows	2009
	93	Robert Berns	1997
3.	92	Randy Johnson	1978
4.	91	Gabe Lopez	2001
5.	90	Anthony Contreras	2005
	90	Gabe Lopez	2002
7.	88	Jason Martin	2010
8.	87	Junior Ruiz	2000
9.	86	Jason Martin	2009
	86	Stan Jones	1981
RUI	NS B.	ATTED IN	
1.	83	Jeff Ball	1990
2.	81	Robert Berns	1997
3.	79	Randy Johnson	1978
4.	61	Gabe Lopez	2002
	61	Casey Cheshier	1998
6.	60	Brandon Macchi	2001
7.	59	Rick Lane	1978
8.	57	Kyle Bellows	2009
	57	Hector Zamora	2002
	57	Gerad Cawhorn	1993
00	UBL	ES	
1.	29	Robert Berns	1997
2.	24	Eric Pitt	1995
3.	22	Donato Giovanatto	2007
	22	Gabe Lopez	2002
	22	Brandon Macchi	2001
	22	Casey Cheshier	1998
7.	21	Dan Mays	1974

RECORD	BOOK

0	20	D 4 1	2006	. 4	20	D (C' (2007
	20	Ryan Angel Brandon Macchi	2006	4. 5.	20 19	Donato Giovanatto	
9.	19 19		2000 1999	5. 6.	19	Jason Martin Kevin Frandsen	2008 2004
	19	Dan Winterberg	1999	7.		Adam Shorsher	2004
трі		C.		/.	16		
			1079		16	John Alciati Gerad Cawhorn	1996
1.	9	Tony Biondi	1978	10	16	Kevin Frandsen	1993
2.	7 7	Jason Bugg Ken Henderson	1992 1991	10.	15 15	Brian Stream	2003 2000
	7	Al Gallo	1991		15	Brian Stream	2000
	7	Al Ariza	1981	стт	DIVE	OUTS	
6.	6	Ken Henderson	1971		64		2000
0.	6	Rich Guardino		1.	64 62	Tony Tognetti Bryan Baker	2000 2002
	6	Jay Peryam	1977 1977	2. 3.	62 56	Tony Biondi	1978
	6	John Jurivich	1977	3. 4.	50 54	Kraig Constantino	
10.	5	Donato Giovanatto			53	Brandon Macchi	2001
10.	5	Travis Becktel	2007	6.	33 48	Travis Becktel	2001
	5	Mike Rouse	1999	0.	40 48	Jon Lauderdale	1998
	5	wirke Kouse	1999	8.		Eric Stevens	1998
но	MEI	RUNS		0.	47	Steve Anderson	1995
1.	15	Jeff Ball	1990		47	Al Gallo	1989
2.	14	Robert Berns	1997		- 7/	Al Gallo	1901
2. 3.	14	Adam Shorsher	2002	SAC	~ PIF	ICE HITS	
5.	13	John Fagan	2002	1.	17	Ryan Brucker	2000
	13	Glenn Williams	1976	2.	16	David Pierson	2000
6.	12	John Fagan	2001	2.	16	David Pierson	2000
0.	12	Kraig Constantino		4.	14	John Alciati	1996
	12	Steve Ochoa	1992		14	Kevin Frandsen	2001
9.	12	Bryan Baker	2002	5.	13	Brian Stream	2001
10.	10	Kyle Bellows	2002		15	Dilan Stream	2000
10.	10	Gerad Cawhorn	1993	BAT	TTIN	G AVERAGE	
	10	Earl Boles	1986			John Jurivich	1961
	10	Terry Conway	1986	2.		Gerad Cawhorn	1993
	10	Randy Johnson	1978	3.		Jerry Clifford	1956
	10	Tony Biondi	1978	4.		Jacob Bruns	2009
	10	Tony Brondi	1770			Robert Berns	1997
STO	DLEI	N BASES		6.	.394	Dom Ascani	1962
	39	Tom Krause	1983	7.	.389	Kyle Bellows	2009
2.	34	Larry Lintz	1971	8.		Corey Valine	2009
3.	31	Andy Coan	1989			Randy Johnson	1978
4.	28	Al Ariza	1972	10	.385	Tony Biondi	1978
	28	Chris Pedretti	1979			-	
6.	27	David Zuniga	1993	НП	TIN	G STREAK (Gam	es)
	27	Rick Pitney	1974	32	Aı	nthony Contreras	2005
	27	Gary Cunningham	1970	23	Ja	son Martin	2009
9.	25	Stan Jones	1980	22			96-97
	25	John Jurivich	1961	21		orey Valine	2009
				21		abe Lopez	2002
	LKS			21	Μ	ark Saucedo	1985
	63	Eric Booker	1990				
2.	51	Tony Biondi	1978			CUTIVE APPEARA	NCES
	51	Brian Nakamoto	1971			ING BASE	
4.	45	Laverne Thomas	1994	11		e Bellows3/18-21	1/2008
	45	Jay Peryam	1977			B, 1 2B, 5 walks,	
	43	Al Gallo	1981			-by-pitch, 2 errors)	
7.	42	Junior Ruiz	2001			or Ruiz	
0	42	Brian Nakamoto	1972	10		its, 1 walk, 2 errors)	
9.		Scott Rettig	1984	10		id Schultz	
10.		Gabe Lopez	2002		(/h:	its, 2 walks, 1 error))
	40	Brian Forman	1998				
	40	Chris Pedretti	1979				
1117	• D ¥7	DITCHES (-! 1	007				
		-PITCHES (since 1					
1.	25 23	Jason Martin Travis Becktel	2009				

2002

2002

RECORD BOOK

SINGLE SEASON PITCHING LEADERS

1997

1996

2000

1995

1992

1990

1980

APPEARANCES

- 1. 29 Ryan McDermott
- 29 Justin Farias
- 2. 28 Anthony Chavez 1992 3. 27 Greg Shannon 2007
- 27 Tim Adinolfi
- 27 Mike DesRoches
- 27 Mike Rausch
- 27 Paul Anderson
- 27 Jay Brazil
- 9. 26 Anthony Vega 2009
 - 26 Loren Moneypenny 2006
 - 26 Ryan McDermott 1998 1997
 - 26 Jeff Baker

WINS

1. 13 Chris Key 2000 13 Javier Pamus 1998 3. 12 Joey Chavez 1993 12 Dave Tellers 1989 12 Mike Rusk 1971 6. 11 Matt Durkin 2002 11 Dave Tellers 1990 11 Randy Rafael 1978 9. 10 Mark Ringkamp 1990 10 Donnie Rea 1989 10 Dan Archibald 1988 10 Anthony Telford 1987 10 Dave Nobles 1979 10 Dave Nobles 1978 10 Russ Hayslip 1978 10 Dave Imvalle 1972

LOSSES

- 1. 13 John McLarnan 1982 2.11 Loren Moneypenny 2007 3.10 Steve Olson 1985 4. 9 John Austin 2010 Branden Dewing 9 2004 9 Jason Simontacchi 1995 9 Steve Olson 1984
 - 9 Ron Rooker
 - 9 Ron Kolstad
 - 1982 1976 9 Charlie Wyatt

1984

9 Terry Hughes 1969

LOWEST ERA

(min.	65 innin	gs pitched)	
1.	0.87	Clair Parkin	1952
2.	1.21	Chris Codiroli	1977
3.	1.62	Gene Tagliaferri	1960
4.	1.63	Jeff Gingrich	1975
5.	1.68	Jim Visher	1963
6.	1.69	Mike Shamony	1968
7.	1.77	Jim Visher	1964
8.	1.80	Bill Leach	1959
9.	1.84	Steve Friar	1977
10.	1.85	Brad Kilby	2005
INN	INGS	PITCHED	


1. 146.2	Dan Archibald	1988

2. 135.0	Dave Tellers	1989
3. 133.1	Anthony Telford	1987
4. 130.0	Jay Brazil	1980
130.0	Dave Nobles	1979
6. 129.1	Anthony Telford	1986
7. 128.0	Steve Olson	1984
8. 126.1	John Oldham	1953
9. 123.0	Dave Sick	1994
10. 122.2	Dave Tellers	1990

STRIKEOUTS

- 1. 166 John Oldham 1953 Anthony Telford 1987 2. 161
- 3. 145 John Oldham 1954

SAV	ES		
1.	9	Anthony Vega	2009
2.	7	Justin Farias	1996
	7	Tim Adinolfi	2000
4.	6	Brad Kilby	2004
	6	Andy Cook	2003
	6	Jared Sandler	2000
	6	Richard Smith	1993
	6	Bill Bentley	1989
9.	5	Zack Jones	2010
	5	Scott Sobczak	2007
	5	Steve Jones	2006
	5	Steve Jones	2005
	5	Don Gemmell	2002



Kevin Frandsen ranks among the top-eight in six Spartans career offensive categories and is the all-time hits leader with 246.

4. 5. 6.	142 140 128	Anthony Telford Mike Rusk Dan Archibald	1986 1971 1988
7.	114	Javier Pamus	1998
8. 9. 10.	113 111 110	Dave Tellers Mark Langston Matt Durkin	1989 1980 2003
	LKS		2003
1.	134	John Oldham	1953
2.	89	John Oldham	1954
3.	80	John Oldham	1952
4.	75	Pete Mesa	1949
5.	70	Mark Langston	1981
6.	65	Mark Langston	1980
	65	Dan Archibald	1987
	65	Paul Bacosa	1987
9.	62	Russ Hayslip	1978
10.	61	Charles Wyatt	1976

5	Ryan McDermott Anthony Chavez Anthony Telford	1997 1992 1985
5	Patrick Cruzen	1980

CAREER HITTING LEADERS

AT-BATS

	10	
1. 79	6 Ryan Angel	2004-07
2. 762	2 Kevin Frandsen	2001-04
3. 71	6 Nate Corrick	2002-05
71	6 Ryan Brucker	1998-01
5. 702	2 Anthony Contrera	is 2002-05
6. 68	9 Kyle Bellows	2007-09
7. 65	9 Karson Klauer	2007-10
8. 65	8 Junior Ruiz	1999-01
9.65	7 David Pierson	2003-06

657 Brandon Macchi 1999-01

GAMES

	David Pierson Ryan Angel	
214	Ryan Brucker	1998-01
	Kevin Frandsen Nate Corrick	
	Brian Forman Steve Anderson	
8. 193	John Shaffer	2006-09
	Adam Shorsher Karson Klauer	

RUNS SCORED

		CONDD	
1.	154	Kyle Bellows	2007-09
2.	149	Junior Ruiz	1999-01
3.	148	Jason Martin	2008-10
4.	144	Brian Forman	1995-98
5.	142	Ryan Angel	2004-07
	142	Kevin Frandsen	2001-04
7.	125	Ryan Brucker	1998-01
8.	119	Travis Becktel	2002-05
9.	116	Gabe Lopez	2001-02
10.	114	Nate Corrick	2002-05
	114	Eric Booker	1989-90

HITS

 2. 245 3. 237 	Junior Ruiz	2004-07 1999-01
 5. 225 6. 217 7. 214 	Kyle Bellows Jason Martin Anthony Contreas Nate Corrick Ryan Brucker	2008-10 s 2002-05 2002-05
	Karson Klauer Brandon Macch	2007-10

RUNS BATTED IN

1. 146	Kyle Bellows	2007-09	
2. 137	Brandon Macch	i1999-01	
3. 125	Robert Berns	1996-97	
4. 124	Ryan Angel	2004-07	
5. 118	Junior Ruiz	1999-01	
118	Eric Pitt	1992-95	
7. 116	Cory Valine	2007-10	
8. 114	Adam Shorsher	1999-02	
9. 106	Karson Klauer	2007-10	
10. 105	Kevin Frandsen	2001-04	
DOUBLES			

		LD	
1.	55	Ryan Angel	2004-07
2.	53	Brandon Macch	i1999-01
3.	51	Eric Pitt	1992-95
4.	47	Kyle Bellows	2007-09
5.	44	Junior Ruiz	1999-01
6.	43	Kevin Frandsen	2001-04
7.	40	Gabe Lopez	2001-02
	40	Robert Berns	1996-97
9.	37	Adam Shorsher	1999-02
10.	36	Karson Klauer	2007-10



TRIPLES

- 1. 15 Ken Henderson 1988-91
- 2. 14 Tony Biondi 1977-78
- 12 Al Ariza 1970-72 3. 12 Rich Guardino 1975-77
- 11 Junior Ruiz 1999-01 5.
- 6. 10 Steve Anderson 1988-91
- 9 Travis Becktel 2002-05 7.
 - 9 John Jurivich 1960-61, 63

HOME RUNS

- 1. 25 John Fagan 2000-01
- 2. 23 Robert Berns 1996-97
- 3. 21 Adam Shorsher 1999-02
- 4. 20 Kyle Bellows 2007-09
- 5. 18 Brandon Macchi 1999-01
- 6. 16 Ryan Angel 2004-07
- 7. 15 Karson Klauer 2007-10 15 Greg Robles 1979-81
 - 15 Jeff Ball
- 10. 14 Cory Valine 2007-10
 - 14 Jon Lauderdale 1997-98

1990

- 14 Gerad Cawhorn 1992-93
- 14 Earl Boles 1985-86
- 14 Steve Friend 1982-83
- 14 Jerry Clifford 1955-57

STOLEN BASES

1.	58	Al Ariza	1970-72
2.	56	Ryan Angel	2004-07
3.	54	Tom Krause	1983-84
4.	51	Larry Lintz	1970-71
	51	Andy Coan	1988-89

WALKS

1. 109 Junior Ruiz 1999-01 2. 99 Eric Booker 1989-90 3. 97 Jay Peryam 1974-77 4. 94 David Pierson 2003-06 5. 93 Brian Nakamoto 1971-72 6. 85 Adam Shorsher 1999-02 85 Brian Lopes 1947-50 8. 84 Brian Forman 1995-98 9. 83 Dennis Smith 1971-74

HIT-BY-PITCHES (since 1987)

1.	54	Jason Martin	2008-10
2.	51	Kevin Frandser	n2001-04
3.	43	Travis Becktel	2002-05
4.	42	Ryan Brucker	1998-01
5.	38	Steve Andersor	n 1987-91
6.	37	John Shaffer	2006-09
7.	34	Adam Shorsher	1999-02
8.	29	Craig Hertler	2008-10
9.	26	Todd Duncan	1996-99
10.	25	Junior Ruiz	1999-01
STRIKEOUTS			
1.	137	Brandon Macch	i1999-01
2.	136	Ryan Angel	2004-07
2	125	T ' D 1/1	2002 05

- 3. 135 Travis Becktel 2002-05
- 4. 132 Ryan Brucker 1998-01
- 5. 127 Steve Anderson 1988-91
- 127 Brian Forman 1995-98
- 7. 121 Eric Pitt 1992-95

- 8. 120 Todd Duncan 1996-99 9. 118 Nate Corrick 2002-05
- 10. 109 Dennis Smith 1971-74

SACRIFICE BUNTS

- 1. 48 David Pierson 2003-06
- 2. 45 Ryan Brucker 1998-01 3. 35 J. Santich-Hughes2004-07
- 4. 26 Brian Forman 1995-98
- 5. 25 Kevin Frandsen 2001-04
- 6. 17 Ryan Angel 2004-07

15339	Tony James	1997-98		
<u>CAREER</u> PITCHING LEADERS				
APPEARANCES				
1.90	Matt Winck	2003-06		
2.76	Jon LaVine	1991-94		
3.73	Andy Cook	1999-03		
4.72	Branden Dewing	g 2003-06		
5.70	Mike Rausch	1990-93		
70	Chris Sherman	1998-01		



John Henderson is San Jose State's career leader in triples with 15.

BATTING AVERAGE

(min. 140 AB's for 1-2 years;			
205 AB's for 3-4 years)			
1389	Jacob Bruns	2008-09	
2368	Robert Berns	1996-97	
3363	Steve Ochoa	1985-86	
4362	Gerad Cawhorn	1992-93	
5361	Gabe Lopez	2001-02	
6360	Junior Ruiz 19	99-2001	
7357	Jason Martin	2008-10	
.357	Earl Boles	1985-86	
9355	Tony Biondi	1977-78	
10350	David Zuniga	1992-93	
11349	Scott Lewis	1997-98	
12346	Marcus McKim	my2007	
13344	Tim Quiery	2010	
14343	Casey Cheshier	1998	

6.69	Jeremy Rogelstad	1 1998-02	
7.67	Brandon Hennesse	y 2005-08	
8.64	Donnie Rea	1988-92	
9.63	Randy Raphael	1976-80	
63	Anthony Telford	1985-87	
WINS			
1. 27	Anthony Telford	1985-87	
2. 26	Matt Durkin	2002-04	
2 24	Dandy Danhaal	1076 80	

2.	26	Matt Durkin	2002-04
3.	24	Randy Raphael	1976-80
	24	Dave Sick	1991-94
5.	23	Dave Tellers	1989-90
6.	22	Chris Martin	1989-91
7.	20	Dave Nobles	1978-79

20 John Oldham 1952-54 20 Javier Pamus 1996-98

RECORD BOOK

20 Jeremy Rogelstad 1998-02 LOSSES

- 1. 28 Randy Raphael 1976, 78-80
- 2. 23 Branden Dewing 2003-06
- 3. 19 Steve Olsen 1984-85
- 19 Doug Boehner 1952-55 5. 18 Anthony Telford 1985-87
- 18 Steve Friar 1974-77

LOWEST ERA

(min. 80 IP for 1-2 years, 120 IP for 3 years, 160 IP for 4 years)

- 1. 0.87 Clair Parkin 1952
- 2. 1.21 Chris Codiroli 1977
- 3. 1.79 Jeff Gingrich 1972-75
- 4. 1.92 Brad Kilby 2002-05
- 5. 1.94 Jim Visher 1962-64

INNINGS PITCHED

1.360.1	Randy Raphael 19	76, 78-80
2.356.2	Anthony Telford	1985-87
3.345.0	Dave Sick	1991-94
4.337.0	Branden Dewing	2003-06
5.330.1	Jeremy Rogelstad	1998-2002
6.320.0	John Oldham	1952-54
7.309.1	Jeff Gingrich	1972-75
8.309.0	Matt Durkin	2002-04
9.297.0	Chris Martin	1989-91

STRIKEOUTS

1. 412	John Oldham	1952-54
2.397	Anthony Telford	1985-87
3. 298	Matt Durkin	2002-04
4. 295	Mike Rusk	1970-72
5. 261	Jim Visher	1962-64
6. 255	Dave Sick	1991-94
7.242	Jeremy Rogelstad	1 1998-02
8. 235	Mark Langston	1979-81
9. 235	Jeff Gingrich	1972-75

WALKS

1.293	John Oldham	1952-54
2.165	Randy Raphael 1	976, 78-80
3.157	Mark Langston	1979-81
4.151	Anthony Telford	1985-87
5.146	Jeff Gingrich	1972-75

SAVES (since 1977)

1.	12	Anthony Vega	2008-09		
2.	10	Steve Jones	2005-06		
	10	Justin Farias	1996-97		
4.	9	Anthony Chavez	1991-92		
5.	8	Richard Smith	1993-94		
6.	7	Tim Adinolfi	1999-01		
	7	Bill Bentley	1989-90		
	7	Andy Cook	1999-03		
	7	Brad Kilby	2002-05		
	7	Ryan McDermott	1997-98		
BEST WON-LOSS RECORD					
(mi	(min. 20 decisions)				
10	-5	Dave Imwalle	1071-72		

19-5	Dave Imwalle	1971-72
15-5	Scott Sobczak	2007-09
23-9	Dave Tellers	1989-90
20-8	Javier Pamus	1996-98

INDIVIDUAL LEADERS

BATTING AVERAGE

DALL	DATTING AVERAGE			
2010	Jason Martin	.373		
2009	Jacob Bruns	.399		
2008	Danny Stienstra	.365		
2007	Donato Giovanatto	.351		
2006	Ryan Angel	.318		
2005	Anthony Contreras	.373		
2004	Kevin Frandsen	.321		
2003	Kevin Frandsen	.332		
2002	Gabe Lopez	.369		
2001	Junior Ruiz	.374		
2000	Junior Ruiz	.354		
1999	Junior Ruiz	.354		
1998	Casey Cheshier	.343		
1997	Robert Berns	.399		
1996	Patrick Walsh	.379		
1995	Patrick Walsh/Eric Pitt	.283		
1994	Tim Gavello	.370		
1993	Gerad Cawhorn	.405		
1992	Jason Bugg	.337		
1991	Jorge Mora	.325		
1990	Eric Booker	.383		
1989	Kevin Tannahill	.329		
1988	Eric Nelson	.333		
1987	Fernando Viera	.335		

HITS

11113		
2010	Jason Martin	88
2009	Kyle Bellows	93
2008	Danny Stienstra	69
2007	Kyle Bellows/Donato Giovanatto	81
2006	Ryan Angel	74
2005	Anthony Contreras	90
2004	Anthony Contreras	64
2003	Kevin Frandsen	73
2002	Gabe Lopez	90
2001	Gabe Lopez	91
2000	Junior Ruiz	87
1999	Junior Ruiz	73
1998	Scott Lewis	75
1997	Robert Berns	93
1996	Patrick Walsh	85
1995	Patrick Walsh	60
1994	Tim Gavello	71
1993	Gerad Cawhorn	81
1992	Jason Bugg	66
1991	Ken Henderson	67
1990	Jeff Ball	82
1989	Kevin Tannahill/Eric Booker/	
	John Bracken	57
1988	Eric Nelson	66
1987	Fernando Viera	61
ном	E RUNS	
2010	Karson Klauer	7
2009	Kyle Bellows	10
2008	Alex Sofranac	5
2007	Ryan Angel	8
2006	Ryan Angel	5
2005	Travis Becktel/Brandon Fromm	4
2004	Brandon Fromm	7
2003	Kevin Frandsen/Nick Guerra	4
2002	Adam Shorsher	13
2001		10

1999	Todd Duncan	14
1998	Casey Cheshier/Jon Lauderdale	8
1997	Robert Berns	14
1996	Robert Berns	9
1995	Patrick Walsh/David Schultz/	
	Jason Boesch	3
1994	Tim Gavello	8
1993	Gerad Cawhorn	10
1992	Kraig Constantino	12
1991	Jorge Mora	5
1990	Jeff Ball	15
1989	Eric Booker	5
1988	Jeff Hetherington	6
1987	Steve Anderson	7



In 2009 Ryan Shopshire became the first Spartans pitcher to be honored as the WAC Pitcher of the Year. That season he went 6-1 and struck out 69 batters in 62.1 innings in leading San Jose State to the WAC regular-season crown.

RBI

12

13

2010	Karson Klauer	43
2009	Kyle Bellows	57
2008	Kyle Bellows	42
2007	Donato Giovanatto	54
2006	Ryan Angel	36
2005	Brandon Fromm	40
2004	Josh Lansford	31
2003	Markum King	34
2002	Gabe Lopez	61
2001	Brandon Macchi	60
2000	Brandon Macchi/John Fagan	47
1999	Todd Duncan	47

1998	Casey Cheshier	61
1997	Robert Berns	81
1996	Robert Berns	44
1995	Patrick Walsh	31
1994	Eric Pitt	46
1993	Gerad Cawhorn	57
1992	Kraig Constantino	53
1991	Jorge Mora/Ken Henderson	39
1990	Jeff Ball	83
1989	John Bracken	38
1988	Eric Nelson	46
1987	Steve Anderson	41

WINS

	•	
2010	Blake McFarland	7
2009	David Berner/Max Peterson	7
2008	Max Peterson/Ryan Shopshire	5
2007	Scott Sobczak/Steven Vidal	6
2006	Branden Dewing	7
2005	Brad Kilby	7
2004	Matt Durkin	8
2003	Matt Durkin	7
2002	Matt Durkin	11
2001	Chris Sherman	9
2000	Chris Key	13
1999	Vince LaCorte	9
1998	Javier Pamus	13
1997	Ryan McDermott	8
1996	Jason Davis/Rich Ledeit	6
1995	Rich Ledeit	6
1994	Paul Pavicich/Dave Sick	8
1993	Joey Chavez	12
1992	Dave Sick	8
1991	Chris Martin/Mark Ringkamp	7
1990	Dave Tellers	11
1989	Dave Tellers	12
1988	Dan Archibald	10
1987	Anthony Telford	10

STRIKEOUTS

2010	Blake McFarland	71
2009	David Berner	84
2008	David Berner	67
2007	Loren Moneypenny	75
2006	Loren Moneypenny	80
2005	Branden Dewing	73
2004	Matt Durkin	103
2003	Matt Durkin	110
2002	Matt Durkin	85
2001	Tim Adinolfi	95
2000	Joey Baker	96
1999	Vince LaCorte	99
1998	Javier Pamus	114
1997	Jason Jimenez	90
1996	Jason Davis	85
1995	Jason Simontacchi	76
1994	Paul Pavicich	108
1993	Dave Sick	85
1992	Rob Andrakin	81
1991	Mark Ringkamp	61
1990	Dave Tellers	96
1989	Dave Tellers	113
1988	Dan Archibald	128
1987	Anthony Telford	161

2001

John Fagan 2000 John Fagan

Air Force	5-1	Florida	2-1
Albany	First Meeting	Fresno Pacific	4-0
Alliant International	4-0	Fresno State	72-151
Arizona	1-0-1	Georgetown	1-0
Arizona State	0-1	George Washington	2-0
Arkansas	0-2	Gonzaga	2-1
Azusa Pacific	1-1	Grambling	1-0
Bethany (Calif.)	1-0	Grand Canyon	3-0
Biola	1-0	Hawai'i	35-51
Birmingham-Southern	1-0	Hawai'i-Hilo	19-3



San Jose State first fielded a baseball team in the 1890s.

Boise State	1-0	Hawai'i Pacific	4-1
Brigham Young	13-9-1	Houston	2-1
Brown	1-0	Humboldt State	10-2
California	30-46-1	Idaho State	1-0
Cal Poly	47-38-1	Illinois	2-0
Cal Poly Pomona	1-2	Indiana	0-1
Cal State Bakersfield	4-2	Iona	4-0
Cal State East Bay	60-23	Kansas State	1-1
Cal State Fullerton	14-29	Keio	1-0
Cal State L.A.	22-13	Lewis & Clark	1-0
Cal State Monterey Bay	1-0	Lewis-Clark State	1-2
Cal State Northridge	4-7	Long Beach State	27-32-1
Cal State Stanislaus	9-5-1	Louisiana-Lafayette	0-1
California Western	1-0	Louisiana Tech	29-18
Centenary College	1-0	Loyola Marymount	6-10
Central Washington	1-0	Maine	3-1
Chicago State	4-0	Miami (Ohio)	3-0
Chico State	3-0	Minnesota	3-0
Claremont	1-0	Missouri	0-0-1
Clemson	0-1	Nevada	80-65
Colorado State	1-0	UNLV	18-27
Cornell	3-0	New Mexico	3-3
Dartmouth	2-1	New Mexico State	19-18
Eastern Oregon	3-0	Northern Illinois	0-1

ALL-TIME SERIES

a second he had a second	5 1
Ohio State	1-0
Oklahoma	1-0
Oregon	5-3
Oregon State	10-8-1
Oregon Tech	3-0
Pacific	83-73
Pacific Lutheran	2-0
Pepperdine	5-1
Penn State	2-0
Portland	8-5
Portland State	8-1
Princeton	1-0
Purdue	3-0
Rice	10-33
Sacramento State	48-27
Sacred Heart	
	1-0
Saint Joseph's	4-0
Saint Mary's	93-46
San Diego	1-2
San Diego MCRD (Marin	
San Diego State	16-36
San Francisco	91-54-1
San Francisco State	40-21-2
Santa Clara	65-94
Seattle	First Meeting
Sonoma State	3-2
Southern California	0-3
Southern Illinois	2-0
Southern Utah	13-1
Southwest Texas State	1-0
Stanford	31-86
Texas Christian	11-9
UC Davis	36-24
UC Irvine	9-16
UCLA	0-1
UC Riverside	1-2
UC San Diego	1-0
UC Santa Barbara	51-40
UC Santa Cruz	3-0
Utah	14-4
Utah Valley	1-0
Valparaiso	1-0
Vandenberg AFB	2-0
Vanguard	0-1
Warner Pacific	1-0
Washington	7-2
Washington State	8-14
Western Oregon	22-1
Wichita State	1-2
Wisconsin-Milwaukee	First Meeting
Wyoming	0-1
Bold Indicates 2011 O	
	••

W, 9-8

L, 2-4

L, 0-3

W, 4-0

L, 2-9

L, 1-6

L, 2-16

W, 3-1

L, 0-6

W, 9-6

L, 2-6

W, 3-1

W, 5-3

	1987	
(31-28,	8-13 PCAA)	

(31-28, 8-13 PCAA)			
1/23	Stanford	W, 2-1	
1/26	at Stanford	L, 1-7	
1/31	Nevada	L, 9-13	
1/31	Nevada	W, 1-0	
2/1	at Sacramento State	W, 15-0	
2/1	at Sacramento State	L, 1-9	
2/4	at San Francisco	W, 14-3	
	Cal State Stanislaus	W, 8-3	
	at Santa Clara	L, 0-2	
	at UC Davis	W, 3-1 (10)	
	at San Francisco	W, 3-2	
	UC Davis	W, 3-0	
	UC Davis	W, 3-1	
	San Francisco State	W, 6-5 (10)	
	Cal Poly Cal Paly	W, 1-0 (14)	
2/21	Cal Poly Cal State Hayward	W, 5-4 W, 4-2	
3/3	Sacramento State	W, 4-2 W, 1-0 (10)	
3/10		W, 1-0 (10) W, 9-1	
3/11	Santa Clara	L, 3-4	
	at Nevada	L, 2-3	
	at Nevada	L, 6-9	
	vs. Sacramento State (at Reno, Nev		
	San Francisco	W, 20-7	
	Western Oregon	W, 7-0	
3/22	6	W, 1-0	
	Air Force	W, 6-0	
3/23	at Stanford	L, 3-5	
3/24	at San Francisco State	L, 8-18	
3/25	Oregon Tech	W, 16-0	
3/27	*UNLV	W, 5-4	
3/28	*UNLV	L, 5-6	
3/29	*UNLV	L, 5-7	
3/31	at Cal State Hayward	L, 16-17	
4/3	*Fresno State	W, 6-5	
4/4	*Fresno State	L, 4-9	
4/5	*Fresno State	W, 10-3	
4/7	at Cal State Stanislaus	W, 6-2	
4/8	at Santa Clara	L, 2-4	
4/10	*at Pacific	L, 0-4	
4/11	*at Pacific	L, 1-12	
4/12 4/14	*at Pacific at Sonoma State	W, 4-1 L, 2-3	
4/14	*UC Santa Barbara	L, 2-3 L, 4-6	
4/17	*UC Santa Barbara	W, 7-6 (10)	
4/18	*UC Santa Barbara	W, 3-2	
4/21	Stanford	L, 5-7	
4/24	*Long Beach State	W, 4-2	
4/25	*Long Beach State	L, 1-3	
4/26	*Long Beach State	W, 5-1	
4/28	UC Santa Cruz	W, 15-1	
4/28	UC Santa Cruz	W, 9-0	
5/1	*at Cal State Fullerton	L, 2-6	
5/2	*at Cal State Fullerton	L, 3-13	
5/3	*at Cal State Fullerton	L, 5-6	
5/5	Santa Clara	L, 3-4	
5/8	*at UC Irvine	L, 0-10	
5/9	*at UC Irvine	L, 1-8	
5/10	*at UC Irvine	L, 1-5	
* - P	CAA Game		
1988			
	(31-30, 9-11 PCAA)		
1/20	(31-30, 7-11 I CAA)	W O O	

5/27 00 Duris	11,05
In 1990 Jeff Ball established su records for home runs (15) an	-
 3/31 *at UNLV 4/1 *at UNLV 4/2 *at UNLV 4/4 Cal Poly 4/5 Cal State Hayward 4/8 *at Fresno State 4/9 *at Fresno State 4/10 *at Fresno State 4/10 *at Fresno State 4/12 Santa Clara 4/13 at California 4/15 *Pacific 4/16 *Pacific 4/17 *Pacific 4/22 *at UC Santa Barbara 4/24 *at UC Santa Barbara 	L, 6-8 L, 0-4 L, 2-3 W, 3-0 W, 10-4 L, 3-17 L, 1-10 L, 1-7 L, 5-7 L, 0-7 L, 9-11 W, 7-0 L, 1-2 W, 11-2 W, 12-9
 4/24 *at UC Santa Barbara 4/24 *at UC Santa Barbara 4/26 Stanford 4/29 *at Long Beach State 4/30 *at Long Beach State 5/1 *at Long Beach State 5/3 at San Francisco 5/4 UC Santa Cruz 5/8 *Cal State Fullerton 	L, 2-9 W, 10-1 L, 3-7 L, 3-7 W, 11-9 W, 16-6 L, 4-5 W, 13-1 W, 5-4

	and the second s
2/20 Cal State L.A.	W, 4-1
2/20 Cal State E.A. 2/21 at UC Davis	W, 8-4
2/23 at Santa Clara	L, 2-4
2/26 at Saint Mary's	U, 2-4 W, 7-1
2/20 at Saint Mary's	W, 7-1 W, 4-3
~	
2/28 at Saint Mary's	L, 3-7
3/1 at Stanford	L, 9-10
3/4 at San Francisco	L, 1-8
3/5 San Francisco	L, 2-4
3/5 San Francisco	L, 6-8
3/11 at Nevada	L, 5-6
3/12 at Nevada	L, 4-5
3/12 at Nevada	W, 15-1
3/14 U.S. International	W, 4-0
3/15 U.S. International	W, 14-4
3/19 Western Oregon Sta	te W, 14-7
3/19 Western Oregon Sta	te W, 7-6
3/20 Western Oregon Sta	te W, 6-5
3/23 Oregon Tech	W, 13-4
3/25 Warner Pacific	W, 6-4
3/26 *UC Irvine	W, 9-2
3/27 *UC Irvine	L, 9-10
3/28 *UC Irvine	W, 13-10
3/29 UC Davis	W, 8-5
	,
	Bown Barry 7

3/31	*at UNLV	L, 6	
4/1	*at UNLV	L, 0	
4/2	*at UNLV	L, 2	
4/4	Cal Poly	W, 3	
4/5	Cal State Hayward	W, 10	
4/8	*at Fresno State	L, 3-	
4/9	*at Fresno State	L, 1-	
4/10	*at Fresno State	L, 1	
4/12	Santa Clara	L, 5	
4/13	at California	L, 0	
4/15	*Pacific	L, 9-	
4/16	*Pacific	W, 7	
4/17	*Pacific	L, 1	
4/22	*at UC Santa Barbara	W, 11	
4/24	*at UC Santa Barbara	L, 2	
4/24	*at UC Santa Barbara	W, 10	
4/26	Stanford	L, 3	
4/29	*at Long Beach State	L, 3	
4/30	*at Long Beach State	W, 11	
5/1	*at Long Beach State	W, 16	
5/3	at San Francisco	L, 4	
5/4	UC Santa Cruz	W, 13	
5/8	*Cal State Fullerton	W, 5	
5/8	*Cal State Fullerton	W, 11	
* - P	CAA Game		
1989			
	(40-19, 11-10 Big West)		

4-1	1/28	Nevada
8-4	1/30	at Stanford
2-4		Cal State Hayward
7-1		Cal Poly
4-3	2/5	Cal Poly
3-7	2/7	at UC Davis
-10	2/10	Cal State L.A. (SF)
1-8		Cal State L.A.
2-4		Cal State L.A.
6-8		California
5-6		Stanford
4-5		San Francisco
5-1		at San Francisco
4-0		at Santa Clara
4-4	3/3	Saint Mary's
4-7		Saint Mary's
7-6	3/5	Saint Mary's
6-5	3/7	Arizona State
3-4	3/10	Kansas State
6-4	3/11	Kansas State
9-2	3/12	Sacramento State
-10	3/15	at Cal Poly
-10	3/17	Cornell
8-5	3/18	Western Oregon State
	3/19	Western Oregon State
terms 1		Washington
2	3/22	Washington
	3/24	at Nevada
	3/28	Santa Clara
	3/31	*at UC Irvine
		*at UC Irvine
50	4/2	*at UC Irvine
	4/4	UC Davis
	4/7	*UNLV
5	4/8	*UNLV
-	4/0	*UNITV

	Nevada	W, 8-2
1/30	at Stanford	W, 14-8
	Cal State Hayward	W, 6-5
	Cal Poly	W, 9-7
	Cal Poly	W, 4-1
2/7	at UC Davis	W, 4-1 (10)
2/10	Cal State L.A. (SF)	W, 2-1
2/11	Cal State L.A.	W, 7-2
2/11	Cal State L.A.	W, 3-2
2/14	California	W, 2-1
2/21	Stanford	W, 7-6 (10)
	San Francisco	W, 7-1
2/25	at San Francisco	W, 5-4 (11)
	at Santa Clara	L, 2-3
3/3		W, 9-1
3/5	Saint Mary's	W, 2-1
3/5		W, 3-1
	Arizona State	L, 4-5 (10)
	Kansas State	L, 15 (10) L, 3-4
	Kansas State	W, 2-0
	Sacramento State	W, 5-4 (10)
	at Cal Poly	W, 7-5
	Cornell	W, 7-5 W, 2-0
	Western Oregon State	W, 2-0 W, 8-3
	Western Oregon State	
		W, 9-8
	Washington	W, 3-1 W, 7-2
	Washington at Navada	w, 7-2 L, 10-11
	at Nevada	/
	Santa Clara	L, 0-14
3/31		W, 7-1
4/1		W, 4-2
4/2	*at UC Irvine	L, 6-7
4/4		W, 9-2
4/7	*UNLV	L, 2-5
4/8	*UNLV	W, 12-8
4/9	*UNLV	W, 4-1
4/11	at Santa Clara	L, 4-6
4/14	*at Pacific	W, 9-6
4/15	*at Pacific	W, 4-0
	*at Pacific	L, 4-5
4/18		W, 6-4
	at Cal State Hayward	W, 9-2
4/21	*at Cal State Fullerton	W, 7-6
4/22		L, 6-8
4/23		L, 6-7
	at California	L, 3-9
4/28	*Long Beach State	L, 2-7
4/29	*Long Beach State	L, 0-2
4/30	*Long Beach State	L, 3-6
5/2	Santa Clara	L, 3-6
	*Fresno State	L, 7-8 (11)
5/6	*Fresno State	L, 1-4
5/7	*Fresno State	W, 4-2
5/9	at Sacramento State	L, 3-6
5/12		W, 8-3
5/13	*UC Santa Barbara	W, 4-1
5/14		W, 5-1
(SF)	- Spartan Field	
* - B		
	WC Game	
	1990	、
	1990 (43-17, 9-12 Big West	;)
2/3	1990 (43-17, 9-12 Big West Cal Poly	W, 4-0
2/4	1990 (43-17, 9-12 Big West Cal Poly Cal Poly	W, 4-0 W, 13-3
2/4 2/7	1990 (43-17, 9-12 Big West Cal Poly Cal Poly at Cal State Hayward	W, 4-0 W, 13-3 W, 16-1
2/4 2/7 2/9	1990 (43-17, 9-12 Big West Cal Poly Cal Poly at Cal State Hayward Cal State L.A.	W, 4-0 W, 13-3
2/4 2/7 2/9 2/10	1990 (43-17, 9-12 Big West Cal Poly Cal Poly at Cal State Hayward Cal State L.A. Cal State L.A.	W, 4-0 W, 13-3 W, 16-1 W, 5-2 W, 12-1
2/4 2/7 2/9 2/10	1990 (43-17, 9-12 Big West Cal Poly Cal Poly at Cal State Hayward Cal State L.A.	W, 4-0 W, 13-3 W, 16-1 W, 5-2
2/4 2/7 2/9 2/10	1990 (43-17, 9-12 Big West Cal Poly at Cal State Hayward Cal State L.A. Cal State L.A. at Stanford	W, 4-0 W, 13-3 W, 16-1 W, 5-2 W, 12-1 L, 3-4 W, 3-2
2/4 2/7 2/9 2/10 2/13 2/21	1990 (43-17, 9-12 Big West Cal Poly at Cal State Hayward Cal State L.A. Cal State L.A. at Stanford	W, 4-0 W, 13-3 W, 16-1 W, 5-2 W, 12-1 L, 3-4 W, 3-2 W, 11-5
2/4 2/7 2/9 2/10 2/13 2/21 2/23 2/24	1990 (43-17, 9-12 Big West Cal Poly Cal Poly at Cal State Hayward Cal State L.A. Cal State L.A. cal State L.A. at Stanford Santa Clara	W, 4-0 W, 13-3 W, 16-1 W, 5-2 W, 12-1 L, 3-4 W, 3-2

W, 8-2

(40 -10 Big West) 1/27 Nevada W, 18-7 W, 13-4 1/28 Nevada

-2

2/24 Utah

2/25 Utah

3/3

3/3

3/6

3/9

2/27 California

Sacramento State

Sacramento State

at San Francisco

George Washington

1/29 Nevada 1/30 Nevada

1/30 Nevada

2/5

2/7

2/2 at Cal State Hayward

at Hawai'i

at Hawai'i

2/6 at Hawai'i

2/13 at Cal Poly

2/13 at Cal Poly

2/14 at Cal Poly

2/16 California

2/19 Cal State L.A.

2/20 Cal State L.A.

W, 5-1

W, 13-3

W, 7-1

W, 8-4

L, 8-9

W, 8-3

W, 4-3 (10)

38 1/ 300 30 1-1-1-1	A AND A
3/10 George Washington	W, 7-1
3/13 at California	W, 10-1
3/14 at Saint Mary's	W, 6-4
3/16 Western Oregon State	W, 11-1
3/17 Western Oregon State	W, 15-5
3/17 Western Oregon State	W, 10-0
3/19 ^Minnesota	W, 12-7
3/20 ^Brigham Young	W, 3-2
3/21 ^Oregon State	W, 3-2
3/22 ^Washington	W, 8-4
3/23 ^Ohio State	W, 9-3
3/24 ^Oregon State 3/25 Minnesota	W, 6-3 W, 5-2
3/27 San Francisco	W, 5-2 W, 5-4
3/30 *at UC Santa Barbara	W, 5-0
3/31 *at UC Santa Barbara	L, 11-17
4/1 *at UC Santa Barbara	W, 3-1
4/3 at Santa Clara	L, 8-18
4/6 *Long Beach State	W, 5-3
4/7 *Long Beach State	W, 6-1
4/8 *Long Beach State	L, 2-9
4/9 Stanford	L, 5-6
4/10 Saint Mary's	W, 11-5
4/13 *at UNLV	W, 3-2
4/14 *at UNLV	L, 1-2
4/14 *at UNLV	L, 3-4
4/17 Cal State Hayward 4/20 *at Fresno State	W, 8-2 L, 7-8 (10)
4/20 at Fresho State 4/21 *at Fresho State	L, 7-8 (10) L, 3-5
4/22 *at Fresno State	L, 2-12
4/24 at Santa Clara	L, 2-3 (12)
4/25 at San Francisco	W, 12-7
4/27 *Pacific	W, 3-1 (11)
4/28 *Pacific	W, 20-5
4/29 *Pacific	L, 5-6 (10)
5/1 UC Davis	W, 9-6
5/2 at Cal State Hayward	W, 12-4
5/4 *at UC Irvine	W, 7-1
5/5 *at UC Irvine 5/6 *at UC Irvine	L, 5-6
5/8 Santa Clara	L, 4-8 W, 5-3
5/11 *Cal State Fullerton	L, 3-10
5/12 *Cal State Fullerton	L, 5-11
5/13 *Cal State Fullerton	W, 11-5
* - BWC Game	, 11 0
^ - Spartan Classic	
*	
1991	7 ()
(25-30, 7-14 Big W	(est)
2/2 San Francisco 2/6 Cal Stata Hannard	L, 4-7
2/6 Cal State Hayward2/8 Cal State L.A.	W, 9-5 W, 6-0
2/9 Cal State L.A.	L, 4-6
2/10 at San Francisco	W, 4-0
2/12 at California	L, 7-8
2/15 at San Diego State	W, 6-3
2/16 at San Diego State	L, 3-4
2/17 at San Diego State	L, 7-9
2/18 at San Diego	L, 6-7
2/22 Cal State Northridge	L, 4-11
2/23 Cal State Northridge	L, 7-10
2/24 Cal State Northridge	W, 3-2
2/26 at UC Davis	L, 6-9
3/6 at Stanford 3/7 U.S. International	W, 7-4 W 5-4

W, 5-4

W, 1-0

W, 12-1

W, 8-1

L, 0-3

L, 2-10

L, 3-4

W, 9-0

W, 5-1

W, 12-4

W, 4-3

L, 4-7

W, 6-1

W, 4-0

4/0	LICD .	T 4 7
	UC Davis	L, 4-7
4/5 4/6	e	L, 0-17 W, 2-1
4/0		vv, 2-1 L, 1-3
4/9		L, 1-3 L, 7-8 (10)
	California	L, 7-8 (10) L, 5-15
	*UNLV	L, 5-15 L, 1-2
4/13		L, 1-2 L, 5-7
	*UNLV	L, 3-7 L, 4-5
4/16		W, 10-6
	*Fresno State	L, 0-4
	*Fresno State	W, 1-0
	*Fresno State	L, 1-9
	Saint Mary's	W, 9-2
	*at Pacific	L, 4-5 (14)
	*at Pacific	W, 4-3
	*at Pacific	L, 4-5 (13)
	San Francisco	L, 9-10
	*UC Irvine	L, 1-2
	*UC Irvine	L, 2-3
		W, 5-1
5/7	*UC Irvine Santa Clara	W, 2-0
	at San Francisco	W, 16-8
	*at Cal State Fullerton	L, 1-2
	*at Cal State Fullerton	W, 4-3 (12)
	*at Cal State Fullerton	L, 2-7
	SWC Game	, .
	partan Classic	
	F	
	1992	
	(32-21-1, 12-12	
2/4		W, 12-4
2/8		W, 8-5
2/9		W, 6-1
	at Cal State Hayward	L, 1-2 (8)
	at Stanford	W, 7-6
2/21	at Cal State Northridge	L, 4-5
	at Cal State Northridge	L, 6-9
	at Cal State Northridge	L, 0-6
2/25	at California	W, 8-2
	W 1' / C/ /	
2/28	Washington State	W, 7-2
2/28 2/29	Washington State	W, 7-2 L, 0-1 (13)
2/28 2/29 2/29	Washington State Washington State	W, 7-2 L, 0-1 (13) W, 4-0
2/28 2/29 2/29 3/3	Washington State Washington State Santa Clara	W, 7-2 L, 0-1 (13) W, 4-0 W, 8-1
2/28 2/29 2/29 3/3 3/7	Washington State Washington State Santa Clara *Pacific	W, 7-2 L, 0-1 (13) W, 4-0 W, 8-1 W, 4-0
2/28 2/29 2/29 3/3 3/7 3/7	Washington State Washington State Santa Clara *Pacific *Pacific	W, 7-2 L, 0-1 (13) W, 4-0 W, 8-1 W, 4-0 W, 8-2
2/28 2/29 2/29 3/3 3/7 3/7 3/8	Washington State Washington State Santa Clara *Pacific *Pacific *Pacific	W, 7-2 L, 0-1 (13) W, 4-0 W, 8-1 W, 4-0 W, 8-2 W, 6-3
2/28 2/29 2/29 3/3 3/7 3/7 3/8 3/10	Washington State Washington State Santa Clara *Pacific *Pacific *Pacific at San Francisco	W, 7-2 L, 0-1 (13) W, 4-0 W, 8-1 W, 4-0 W, 8-2 W, 6-3 W, 6-2
2/28 2/29 2/29 3/3 3/7 3/7 3/7 3/8 3/10 3/12	Washington State Washington State Santa Clara *Pacific *Pacific *Pacific at San Francisco *at UNLV	W, 7-2 L, 0-1 (13) W, 4-0 W, 8-1 W, 4-0 W, 8-2 W, 6-3 W, 6-2 L, 1-9
2/28 2/29 3/3 3/7 3/7 3/8 3/10 3/12 3/13	Washington State Washington State Santa Clara *Pacific *Pacific at San Francisco *at UNLV *at UNLV	W, 7-2 L, 0-1 (13) W, 4-0 W, 8-1 W, 4-0 W, 8-2 W, 6-3 U, 6-3 U, 6-3 U, 8-1
2/28 2/29 2/29 3/3 3/7 3/7 3/8 3/10 3/12 3/13 3/14	Washington State Washington State Santa Clara *Pacific *Pacific at San Francisco *at UNLV *at UNLV *at UNLV *at UNLV	W, 7-2 L, 0-1 (13) W, 4-0 W, 8-1 W, 4-0 W, 8-2 W, 6-3 W, 6-2 L, 1-9 W, 8-1 L, 1-2
2/28 2/29 3/3 3/7 3/7 3/8 3/10 3/12 3/13 3/14 3/16	Washington State Washington State Santa Clara *Pacific *Pacific *Pacific at San Francisco *at UNLV *at UNLV *at UNLV ^Princeton	W, 7-2 L, 0-1 (13) W, 4-0 W, 8-1 W, 4-0 W, 8-2 W, 6-3 U, 6-2 L, 1-9 W, 8-1 L, 1-2 W, 4-3
2/28 2/29 3/3 3/7 3/7 3/8 3/10 3/12 3/13 3/14 3/16 3/17	Washington State Washington State Santa Clara *Pacific *Pacific at San Francisco *at UNLV *at UNLV *at UNLV *at UNLV ^Princeton ^Iona	W, 7-2 L, 0-1 (13) W, 4-0 W, 8-1 W, 4-0 W, 8-2 W, 6-3 W, 6-3 U, 1-9 W, 8-1 L, 1-2 W, 4-3 W, 9-0
2/28 2/29 3/3 3/7 3/7 3/8 3/10 3/12 3/13 3/14 3/16 3/17 3/18	Washington State Washington State Santa Clara *Pacific *Pacific at San Francisco *at UNLV *at UNLV *at UNLV *AT UNLV ^Princeton ^Iona ^Arizona	W, 7-2 L, 0-1 (13) W, 4-0 W, 8-1 W, 4-0 W, 8-2 W, 6-3 W, 6-3 U, 1-9 W, 8-1 L, 1-2 W, 4-3 W, 9-0 T, 2-2
2/28 2/29 2/29 3/3 3/7 3/7 3/8 3/10 3/12 3/13 3/14 3/16 3/17 3/18 3/19	Washington State Washington State Santa Clara *Pacific *Pacific *Pacific at San Francisco *at UNLV *at UNLV *at UNLV ^Princeton ^Iona ^Arizona ^Portland State	W, 7-2 L, 0-1 (13) W, 4-0 W, 8-1 W, 4-0 W, 8-2 W, 6-3 W, 6-2 L, 1-9 W, 8-1 L, 1-2 W, 4-3 W, 9-0 T, 2-2 W, 6-2
2/28 2/29 2/29 3/3 3/7 3/7 3/8 3/10 3/12 3/13 3/14 3/16 3/17 3/18 3/19 3/24	Washington State Washington State Santa Clara *Pacific *Pacific at San Francisco *at UNLV *at UNLV *at UNLV *at UNLV *Princeton ^Iona ^Arizona ^Portland State Cal State Hayward	W, 7-2 L, 0-1 (13) W, 4-0 W, 8-1 W, 4-0 W, 8-2 W, 6-3 W, 6-2 L, 1-9 W, 8-1 L, 1-2 W, 4-3 W, 9-0 T, 2-2 W, 6-2 W, 18-2
2/28 2/29 3/3 3/7 3/7 3/8 3/10 3/12 3/13 3/14 3/16 3/17 3/18 3/19 3/24 3/24	Washington State Washington State Santa Clara *Pacific *Pacific at San Francisco *at UNLV *at UNLV *at UNLV *at UNLV ^Princeton ^Iona ^Arizona ^Portland State Cal State Hayward Cal State Hayward	W, 7-2 L, 0-1 (13) W, 4-0 W, 8-1 W, 4-0 W, 8-2 W, 6-3 W, 6-3 W, 6-3 U, 6-3 W, 8-1 L, 1-9 W, 8-1 L, 1-2 W, 4-3 W, 9-0 T, 2-2 W, 6-2 W, 18-2 W, 4-2 W, 4-2
2/28 2/29 2/29 3/3 3/7 3/7 3/8 3/10 3/12 3/13 3/14 3/16 3/17 3/18 3/19 3/24 3/24 3/25	Washington State Washington State Santa Clara *Pacific *Pacific at San Francisco *at UNLV *at UNLV *at UNLV *at UNLV ^Princeton ^Iona ^Arizona ^Portland State Cal State Hayward Eastern Oregon State	W, 7-2 L, 0-1 (13) W, 4-0 W, 8-1 W, 4-0 W, 8-2 W, 6-3 W, 6-3 W, 6-2 L, 1-9 W, 8-1 L, 1-2 W, 4-3 W, 9-0 T, 2-2 W, 6-2 W, 18-2 W, 18-2 W, 4-2 W, 7-1
2/28 2/29 2/29 3/3 3/7 3/7 3/8 3/10 3/12 3/13 3/14 3/16 3/17 3/18 3/19 3/24 3/25 3/27	Washington State Washington State Santa Clara *Pacific *Pacific at San Francisco *at UNLV *at UNLV *at UNLV *at UNLV ^Princeton ^Iona ^Arizona ^Portland State Cal State Hayward Eastern Oregon State *at UC Santa Barbara	W, 7-2 L, 0-1 (13) W, 4-0 W, 8-1 W, 4-0 W, 8-2 W, 6-3 W, 6-2 L, 1-9 W, 8-1 L, 1-2 W, 4-3 W, 9-0 T, 2-2 W, 6-2 U, 1-9 W, 8-1 L, 1-2 W, 4-3 W, 9-0 T, 2-2 W, 18-2 W, 18-2 W, 4-2 W, 7-1 W, 9-6
2/28 2/29 3/3 3/7 3/8 3/10 3/12 3/13 3/14 3/16 3/17 3/18 3/19 3/24 3/25 3/27 3/28	Washington State Washington State Santa Clara *Pacific *Pacific at San Francisco *at UNLV *at UNLV *at UNLV *at UNLV *at UNLV ^Princeton ^Iona ^Arizona ^Portland State Cal State Hayward Cal State Hayward Eastern Oregon State *at UC Santa Barbara *at UC Santa Barbara	W, 7-2 L, 0-1 (13) W, 4-0 W, 8-1 W, 4-0 W, 8-2 W, 6-3 W, 6-2 L, 1-9 W, 8-1 L, 1-2 W, 4-3 W, 9-0 T, 2-2 W, 6-2 W, 18-2 W, 18-2 W, 4-2 W, 7-1 W, 9-6 W, 9-6 W, 9-6
2/28 2/29 2/29 3/3 3/7 3/8 3/10 3/12 3/13 3/14 3/16 3/17 3/18 3/19 3/24 3/25 3/27 3/28 3/29	Washington State Washington State Santa Clara *Pacific *Pacific at San Francisco *at UNLV *at UNLV *at UNLV *at UNLV *at UNLV ^Princeton ^Iona ^Arizona ^Arizona ^Portland State Cal State Hayward Cal State Hayward Eastern Oregon State *at UC Santa Barbara *at UC Santa Barbara *at UC Santa Barbara	W, 7-2 L, 0-1 (13) W, 4-0 W, 8-1 W, 4-0 W, 8-2 W, 6-3 W, 6-2 L, 1-9 W, 8-1 L, 1-2 W, 8-1 L, 1-2 W, 4-3 W, 9-0 T, 2-2 W, 6-2 W, 18-2 W, 7-1 W, 9-6 W, 9-6 W, 9-6 W, 7-3
2/28 2/29 2/29 3/3 3/7 3/7 3/8 3/10 3/12 3/13 3/14 3/16 3/17 3/18 3/19 3/24 3/25 3/27 3/28 3/29 3/31	Washington State Washington State Santa Clara *Pacific *Pacific at San Francisco *at UNLV *at UNLV *at UNLV *at UNLV *at UNLV *Arizona ^Portland State Cal State Hayward Cal State Hayward Cal State Hayward Eastern Oregon State *at UC Santa Barbara *at UC Santa Barbara *at UC Santa Barbara *at UC Santa Barbara	$\begin{array}{c} & \text{W}, 7\text{-2} \\ \text{L}, 0\text{-1} (13) \\ & \text{W}, 4\text{-0} \\ & \text{W}, 8\text{-1} \\ & \text{W}, 4\text{-0} \\ & \text{W}, 8\text{-1} \\ & \text{W}, 4\text{-0} \\ & \text{W}, 8\text{-2} \\ & \text{W}, 6\text{-2} \\ & \text{L}, 1\text{-9} \\ & \text{W}, 8\text{-1} \\ & \text{L}, 1\text{-2} \\ & \text{W}, 8\text{-1} \\ & \text{W}, 9\text{-0} \\ & \text{W}, 8\text{-1} \\ & \text{W}, 9\text{-0} \\ & \text{W}, 1\text{-2} \\ & \text{W}, 7\text{-1} \\ & \text{W}, 9\text{-6} \\ & \text{W}, 9\text{-6} \\ & \text{W}, 7\text{-3} \\ & \text{L}, 1\text{-8} \end{array}$
2/28 2/29 2/29 3/3 3/7 3/7 3/8 3/10 3/12 3/13 3/14 3/16 3/17 3/18 3/19 3/24 3/25 3/27 3/28 3/29 3/31 4/3	Washington State Washington State Santa Clara *Pacific *Pacific at San Francisco *at UNLV *at UNLV *at UNLV *at UNLV *ATUNA *ATIZONA *ATIZONA *ATIZONA *ATIZONA *ATIZONA *ATIZONA *ATIZONA *ATUNLV CASATE HAYWARD CASATE HAYWARD EASTEN ATUNLS *ATUNLY	$\begin{array}{c} \mathrm{W}, 7\text{-2}\\ \mathrm{L}, 0\text{-1}(13)\\ \mathrm{W}, 4\text{-0}\\ \mathrm{W}, 8\text{-1}\\ \mathrm{W}, 4\text{-0}\\ \mathrm{W}, 8\text{-1}\\ \mathrm{W}, 4\text{-0}\\ \mathrm{W}, 8\text{-2}\\ \mathrm{W}, 6\text{-3}\\ \mathrm{W}, 6\text{-2}\\ \mathrm{L}, 1\text{-9}\\ \mathrm{W}, 8\text{-1}\\ \mathrm{L}, 1\text{-2}\\ \mathrm{W}, 8\text{-1}\\ \mathrm{L}, 1\text{-2}\\ \mathrm{W}, 4\text{-3}\\ \mathrm{W}, 9\text{-0}\\ \mathrm{T}, 2\text{-2}\\ \mathrm{W}, 6\text{-2}\\ \mathrm{W}, 4\text{-3}\\ \mathrm{W}, 4\text{-3}\\ \mathrm{W}, 4\text{-3}\\ \mathrm{W}, 4\text{-3}\\ \mathrm{W}, 7\text{-1}\\ \mathrm{W}, 9\text{-6}\\ \mathrm{W}, 9\text{-6}\\ \mathrm{W}, 9\text{-6}\\ \mathrm{W}, 7\text{-3}\\ \mathrm{L}, 1\text{-8}\\ \mathrm{W}, 7\text{-6}\\ \end{array}$
2/28 2/29 2/29 3/3 3/7 3/7 3/8 3/10 3/12 3/13 3/14 3/16 3/17 3/18 3/19 3/24 3/29 3/27 3/28 3/29 3/31 4/3 4/4	Washington State Washington State Santa Clara *Pacific *Pacific at San Francisco *at UNLV *at UNLV *at UNLV *at UNLV *at UNLV *Princeton ^Iona ^Portland State Cal State Hayward Cal State Hayward Cal State Hayward Eastern Oregon State *at UC Santa Barbara *at UC Santa Barbara	W, 7-2 L, 0-1 (13) W, 4-0 W, 8-1 W, 4-0 W, 8-2 W, 6-3 W, 6-2 L, 1-9 W, 8-1 L, 1-2 W, 8-1 L, 1-2 W, 4-3 W, 9-0 T, 2-2 W, 6-2 W, 18-2 W, 18-2 W, 7-1 W, 9-6 W, 7-3 L, 1-8 W, 7-6 W, 14-0
2/28 2/29 2/29 3/3 3/7 3/7 3/8 3/10 3/12 3/13 3/14 3/16 3/17 3/18 3/19 3/24 3/25 3/27 3/28 3/29 3/31 4/3 4/4 4/5	Washington State Washington State Santa Clara *Pacific *Pacific at San Francisco *at UNLV *at UNLV *at UNLV *at UNLV ^Princeton ^Iona ^Arizona ^Portland State Cal State Hayward Cal State Hayward Cal State Hayward Eastern Oregon State *at UC Santa Barbara *at WC Santa Barbara *New Mexico State *New Mexico State	W, 7-2 L, 0-1 (13) W, 4-0 W, 8-1 W, 4-0 W, 8-2 W, 6-3 W, 6-2 L, 1-9 W, 8-1 L, 1-2 W, 4-3 W, 9-0 T, 2-2 W, 6-2 W, 18-2 W, 18-2 W, 7-1 W, 9-6 W, 7-3 L, 1-8 W, 7-6 W, 14-0 W, 12-3
2/28 2/29 2/29 3/3 3/7 3/7 3/8 3/10 3/12 3/13 3/14 3/16 3/17 3/18 3/19 3/24 3/25 3/27 3/28 3/29 3/31 4/3 4/4 4/7	Washington State Washington State Santa Clara *Pacific *Pacific at San Francisco *at UNLV *at UNLV *at UNLV *at UNLV ^Princeton ^Iona ^Arizona ^Portland State Cal State Hayward Cal State Hayward Cal State Hayward Cal State Hayward Eastern Oregon State *at UC Santa Barbara *at Wc Santa Barbara *at WC Santa Barbara *at WC Santa Barbara *at Wc Santa Barbara *New Mexico State *New Mexico State *New Mexico State at Santa Clara	$\begin{array}{c} W, 7-2\\ L, 0-1 \ (13)\\ W, 4-0\\ W, 8-1\\ W, 4-0\\ W, 8-2\\ W, 6-3\\ W, 6-2\\ L, 1-9\\ W, 8-1\\ L, 1-2\\ W, 8-1\\ L, 1-2\\ W, 4-3\\ W, 9-0\\ T, 2-2\\ W, 6-2\\ W, 18-2\\ W, 4-2\\ W, 7-1\\ W, 9-6\\ W, 7-3\\ L, 1-8\\ W, 7-6\\ W, 14-0\\ W, 12-3\\ L, 9-15\\ \end{array}$
2/28 2/29 2/29 3/3 3/7 3/7 3/8 3/10 3/12 3/13 3/14 3/16 3/17 3/18 3/19 3/24 3/25 3/27 3/28 3/29 3/31 4/3 4/4 4/7	Washington State Washington State Santa Clara *Pacific *Pacific at San Francisco *at UNLV *at UNLV *at UNLV *at UNLV *at UNLV ^Princeton ^Iona ^Arizona ^Portland State Cal State Hayward Cal State Hayward Cal State Hayward Cal State Hayward Eastern Oregon State *at UC Santa Barbara *at UC Santa Barbara	W, 7-2 L, 0-1 (13) W, 4-0 W, 8-1 W, 4-0 W, 8-2 W, 6-3 W, 6-2 L, 1-9 W, 8-1 L, 1-2 W, 4-3 W, 9-0 T, 2-2 W, 6-2 W, 18-2 W, 18-2 W, 7-1 W, 9-6 W, 7-3 L, 1-8 W, 7-6 W, 14-0 W, 12-3
2/28 2/29 2/29 3/3 3/7 3/8 3/10 3/12 3/13 3/14 3/16 3/17 3/18 3/19 3/24 3/25 3/27 3/28 3/29 3/31 4/3 4/4 4/5 4/7 4/10 4/11	Washington State Washington State Santa Clara *Pacific *Pacific at San Francisco *at UNLV *at UNLV *at UNLV *at UNLV *at UNLV ^Princeton ^Iona ^Arizona ^Portland State Cal State Hayward Cal State Hayward Cal State Hayward Cal State Hayward Eastern Oregon State *at UC Santa Barbara *at UC Santa Barbara	$\begin{array}{c} \mathrm{W}, 7\text{-2}\\ \mathrm{L}, 0\text{-1}(13)\\ \mathrm{W}, 4\text{-0}\\ \mathrm{W}, 8\text{-1}\\ \mathrm{W}, 4\text{-0}\\ \mathrm{W}, 8\text{-1}\\ \mathrm{W}, 4\text{-0}\\ \mathrm{W}, 8\text{-2}\\ \mathrm{W}, 6\text{-3}\\ \mathrm{W}, 6\text{-2}\\ \mathrm{L}, 1\text{-9}\\ \mathrm{W}, 8\text{-1}\\ \mathrm{L}, 1\text{-2}\\ \mathrm{W}, 8\text{-1}\\ \mathrm{W}, 8\text{-1}\\ \mathrm{U}, 1\text{-2}\text{-2}\\ \mathrm{W}, 18\text{-2}\\ \mathrm{W}, 7\text{-1}\\ \mathrm{W}, 9\text{-6}\\ \mathrm{W}, 9\text{-6}\\ \mathrm{W}, 9\text{-6}\\ \mathrm{W}, 9\text{-6}\\ \mathrm{W}, 7\text{-3}\\ \mathrm{L}, 1\text{-8}\\ \mathrm{W}, 7\text{-6}\\ \mathrm{W}, 14\text{-0}\\ \mathrm{W}, 12\text{-3}\\ \mathrm{L}, 9\text{-15}\\ \mathrm{L}, 5\text{-9}\\ \end{array}$
2/28 2/29 2/29 3/3 3/7 3/8 3/10 3/12 3/13 3/14 3/16 3/17 3/18 3/19 3/24 3/25 3/27 3/28 3/29 3/31 4/3 4/4 4/5 4/7 4/10 4/11	Washington State Washington State Santa Clara *Pacific *Pacific *Pacific at San Francisco *at UNLV *at UNLV *at UNLV *at UNLV *at UNLV *Arizona ^Arricona ^Arricona *Portland State Cal State Hayward Cal State Hayward Cal State Hayward Cal State Hayward Cal State Hayward Eastern Oregon State *at UC Santa Barbara *at UC Santa Barbara	$\begin{array}{c} \mathrm{W}, 7\text{-2}\\ \mathrm{L}, 0\text{-1}(13)\\ \mathrm{W}, 4\text{-0}\\ \mathrm{W}, 8\text{-1}\\ \mathrm{W}, 4\text{-0}\\ \mathrm{W}, 8\text{-1}\\ \mathrm{W}, 4\text{-0}\\ \mathrm{W}, 8\text{-2}\\ \mathrm{W}, 6\text{-3}\\ \mathrm{W}, 6\text{-2}\\ \mathrm{L}, 1\text{-9}\\ \mathrm{W}, 8\text{-1}\\ \mathrm{L}, 1\text{-2}\\ \mathrm{W}, 8\text{-1}\\ \mathrm{W}, 8\text{-1}\\ \mathrm{W}, 8\text{-1}\\ \mathrm{W}, 9\text{-0}\\ \mathrm{W}, 9\text{-0}\\ \mathrm{W}, 9\text{-0}\\ \mathrm{W}, 1\text{-2}\\ \mathrm{W}, 7\text{-3}\\ \mathrm{L}, 1\text{-8}\\ \mathrm{W}, 7\text{-6}\\ \mathrm{W}, 14\text{-0}\\ \mathrm{W}, 12\text{-3}\\ \mathrm{L}, 9\text{-15}\\ \mathrm{L}, 5\text{-9}\\ \mathrm{W}, 6\text{-2}\\ \end{array}$
2/28 2/29 2/29 3/3 3/7 3/7 3/8 3/10 3/12 3/13 3/14 3/16 3/17 3/18 3/19 3/24 3/25 3/27 3/28 3/29 3/31 4/3 4/4 4/5 4/7 4/10 4/11 4/12 4/13	Washington State Washington State Santa Clara *Pacific *Pacific *Pacific at San Francisco *at UNLV *at UNLV *at UNLV *at UNLV *at UNLV *Arizona ^Arricona ^Arortland State Cal State Hayward Cal State Hayward Cal State Hayward Cal State Hayward Cal State Hayward Eastern Oregon State *at UC Santa Barbara *at UC Santa Barbara	$\begin{array}{c} \mathrm{W}, 7\text{-2}\\ \mathrm{L}, 0\text{-1}(13)\\ \mathrm{W}, 4\text{-0}\\ \mathrm{W}, 8\text{-1}\\ \mathrm{W}, 4\text{-0}\\ \mathrm{W}, 8\text{-1}\\ \mathrm{W}, 4\text{-0}\\ \mathrm{W}, 8\text{-2}\\ \mathrm{W}, 6\text{-3}\\ \mathrm{W}, 6\text{-2}\\ \mathrm{L}, 1\text{-9}\\ \mathrm{W}, 8\text{-1}\\ \mathrm{L}, 1\text{-2}\\ \mathrm{W}, 8\text{-1}\\ \mathrm{W}, 9\text{-0}\\ \mathrm{W}, 8\text{-1}\\ \mathrm{W}, 9\text{-0}\\ \mathrm{W}, 8\text{-1}\\ \mathrm{W}, 9\text{-0}\\ \mathrm{W}, 8\text{-1}\\ \mathrm{W}, 9\text{-0}\\ \mathrm{W}, 8\text{-1}\\ \mathrm{W}, 8\text{-1}\\ \mathrm{W}, 9\text{-0}\\ \mathrm{W}, 8\text{-1}\\ \mathrm{W}, 8\text{-1}\\ \mathrm{W}, 9\text{-0}\\ \mathrm{W}, 8\text{-1}\\ \mathrm{W}$
2/28 2/29 2/29 3/3 3/7 3/7 3/8 3/10 3/12 3/13 3/14 3/16 3/17 3/18 3/19 3/24 3/25 3/27 3/28 3/29 3/21 4/3 4/4 4/5 4/7 4/10 4/11 4/12 4/13 4/14	Washington State Washington State Santa Clara *Pacific *Pacific at San Francisco *at UNLV *at US Santa Barbara *at UC Santa Cata *Long Beach State *Long Beach State *Long Beach State	$\begin{array}{c} \mathrm{W}, 7\text{-2}\\ \mathrm{L}, 0\text{-1}(13)\\ \mathrm{W}, 4\text{-0}\\ \mathrm{W}, 8\text{-1}\\ \mathrm{W}, 4\text{-0}\\ \mathrm{W}, 8\text{-1}\\ \mathrm{W}, 4\text{-0}\\ \mathrm{W}, 8\text{-2}\\ \mathrm{W}, 6\text{-3}\\ \mathrm{W}, 6\text{-2}\\ \mathrm{L}, 1\text{-9}\\ \mathrm{W}, 8\text{-1}\\ \mathrm{L}, 1\text{-2}\\ \mathrm{W}, 8\text{-1}\\ \mathrm{L}, 1\text{-2}\\ \mathrm{W}, 8\text{-1}\\ \mathrm{L}, 1\text{-2}\\ \mathrm{W}, 8\text{-1}\\ \mathrm{L}, 1\text{-2}\\ \mathrm{W}, 8\text{-1}\\ \mathrm{U}, 1\text{-2}\\ \mathrm{W}, 8\text{-1}\\ \mathrm{U}, 1\text{-2}\\ \mathrm{W}, 8\text{-1}\\ \mathrm{W}, 4\text{-2}\\ \mathrm{W}, 4\text{-2}\\ \mathrm{W}, 4\text{-2}\\ \mathrm{W}, 4\text{-2}\\ \mathrm{W}, 7\text{-0}\\ \mathrm{W}, 18\text{-2}\\ \mathrm{W}, 9\text{-6}\\ \mathrm{W}, 7\text{-3}\\ \mathrm{L}, 1\text{-8}\\ \mathrm{W}, 7\text{-6}\\ \mathrm{W}, 14\text{-0}\\ \mathrm{W}, 12\text{-3}\\ \mathrm{L}, 9\text{-15}\\ \mathrm{L}, 5\text{-9}\\ \mathrm{W}, 6\text{-2}\\ \mathrm{L}, 1\text{-3}\\ \mathrm{L}, 6\text{-7}\\ \end{array}$
2/28 2/29 2/29 3/3 3/7 3/7 3/8 3/10 3/12 3/13 3/14 3/16 3/17 3/18 3/14 3/19 3/24 3/25 3/27 3/28 3/29 3/31 4/3 4/4 4/5 4/7 4/10 4/11 4/12	Washington State Washington State Santa Clara *Pacific *Pacific at San Francisco *at UNLV *at UNLV Cal State Hayward Cal State Hayward Eastern Oregon State *at UC Santa Barbara *at UC Santa Santa Clara *Long Beach State *Long Beach State *Long Beach State	$\begin{array}{c} \mathrm{W}, 7\text{-2}\\ \mathrm{L}, 0\text{-1}(13)\\ \mathrm{W}, 4\text{-0}\\ \mathrm{W}, 8\text{-1}\\ \mathrm{W}, 4\text{-0}\\ \mathrm{W}, 8\text{-1}\\ \mathrm{W}, 4\text{-0}\\ \mathrm{W}, 8\text{-2}\\ \mathrm{W}, 6\text{-3}\\ \mathrm{W}, 6\text{-2}\\ \mathrm{L}, 1\text{-9}\\ \mathrm{W}, 8\text{-1}\\ \mathrm{L}, 1\text{-2}\\ \mathrm{W}, 8\text{-1}\\ \mathrm{L}, 1\text{-2}\\ \mathrm{W}, 8\text{-1}\\ \mathrm{L}, 1\text{-2}\\ \mathrm{W}, 8\text{-1}\\ \mathrm{L}, 1\text{-2}\\ \mathrm{W}, 8\text{-1}\\ \mathrm{U}, 1\text{-2}\\ \mathrm{W}, 8\text{-1}\\ \mathrm{W}, 9\text{-0}\\ \mathrm{W}, 12\text{-2}\\ \mathrm{W}, 7\text{-1}\\ \mathrm{W}, 9\text{-6}\\ \mathrm{W}, 12\text{-3}\\ \mathrm{L}, 9\text{-15}\\ \mathrm{L}, 5\text{-9}\\ \mathrm{W}, 6\text{-2}\\ \mathrm{L}, 1\text{-3}\\ \mathrm{L}, 6\text{-7}\\ \mathrm{W}, 6\text{-4}\\ \end{array}$
2/28 2/29 2/29 3/3 3/7 3/7 3/8 3/10 3/12 3/13 3/14 3/16 3/17 3/18 3/19 3/24 3/25 3/27 3/28 3/29 3/31 4/3 4/4 4/5 4/7 4/10 4/11 4/12 4/13	Washington State Washington State Santa Clara *Pacific *Pacific at San Francisco *at UNLV *at UNLV *at UNLV *at UNLV *at UNLV ^Princeton ^Iona ^Arizona ^Portland State Cal State Hayward Cal State Hayward Cal State Hayward Cal State Hayward Cal State Hayward Eastern Oregon State *at UC Santa Barbara *at Casa *Long Beach State *Long Beach State *Long Beach State *UC Davis at UC Davis *at Fresno State *at Fresno State	$\begin{array}{c} \mathrm{W}, 7\text{-2}\\ \mathrm{L}, 0\text{-1}(13)\\ \mathrm{W}, 4\text{-0}\\ \mathrm{W}, 8\text{-1}\\ \mathrm{W}, 4\text{-0}\\ \mathrm{W}, 8\text{-1}\\ \mathrm{W}, 4\text{-0}\\ \mathrm{W}, 8\text{-1}\\ \mathrm{U}, 1\text{-2}\\ \mathrm{W}, 6\text{-3}\\ \mathrm{U}, 6\text{-2}\\ \mathrm{L}, 1\text{-9}\\ \mathrm{W}, 8\text{-1}\\ \mathrm{L}, 1\text{-2}\\ \mathrm{W}, 8\text{-1}\\ \mathrm{L}, 1\text{-2}\\ \mathrm{W}, 8\text{-1}\\ \mathrm{L}, 1\text{-2}\\ \mathrm{W}, 8\text{-1}\\ \mathrm{U}, 1\text{-2}\\ \mathrm{W}, 8\text{-1}\\ \mathrm{U}, 1\text{-2}\\ \mathrm{W}, 8\text{-1}\\ \mathrm{U}, 1\text{-2}\\ \mathrm{W}, 8\text{-1}\\ \mathrm{W}, 7\text{-0}\\ \mathrm{W}, 12\text{-3}\\ \mathrm{U}, 1\text{-3}\\ \mathrm{U}, 9\text{-15}\\ \mathrm{L}, 5\text{-9}\\ \mathrm{W}, 6\text{-2}\\ \mathrm{U}, 1\text{-3}\\ \mathrm{L}, 6\text{-7}\\ \mathrm{W}, 6\text{-4}\\ \mathrm{L}, 7\text{-9}(10)\end{array}$
2/28 2/29 2/29 3/3 3/7 3/7 3/8 3/10 3/12 3/13 3/14 3/16 3/17 3/18 3/19 3/24 3/25 3/27 3/28 3/29 3/31 4/3 4/4 4/5 4/7 4/10 4/11 4/12 4/13	Washington State Washington State Santa Clara *Pacific *Pacific at San Francisco *at UNLV *at UNLV *at UNLV *at UNLV *at UNLV ^Princeton ^Iona ^Arizona ^Portland State Cal State Hayward Cal State Hayward Cal State Hayward Cal State Hayward Cal State Hayward Eastern Oregon State *at UC Santa Barbara *at UC Santa Barbara !at Saint Mary's *New Mexico State *New Mexico State *Long Beach State	$\begin{array}{c} \mathrm{W}, 7\text{-2}\\ \mathrm{L}, 0\text{-1}(13)\\ \mathrm{W}, 4\text{-0}\\ \mathrm{W}, 8\text{-1}\\ \mathrm{W}, 4\text{-0}\\ \mathrm{W}, 8\text{-1}\\ \mathrm{W}, 4\text{-0}\\ \mathrm{W}, 8\text{-2}\\ \mathrm{W}, 6\text{-3}\\ \mathrm{W}, 6\text{-2}\\ \mathrm{L}, 1\text{-9}\\ \mathrm{W}, 8\text{-1}\\ \mathrm{L}, 1\text{-2}\\ \mathrm{W}, 8\text{-1}\\ \mathrm{L}, 1\text{-2}\\ \mathrm{W}, 8\text{-1}\\ \mathrm{L}, 1\text{-2}\\ \mathrm{W}, 8\text{-1}\\ \mathrm{L}, 1\text{-2}\\ \mathrm{W}, 8\text{-1}\\ \mathrm{U}, 1\text{-2}\\ \mathrm{W}, 8\text{-1}\\ \mathrm{U}, 1\text{-2}\\ \mathrm{W}, 8\text{-1}\\ \mathrm{W}, 7\text{-0}\\ \mathrm{W}, 18\text{-2}\\ \mathrm{W}, 7\text{-1}\\ \mathrm{W}, 9\text{-6}\\ \mathrm{W}, 7\text{-3}\\ \mathrm{L}, 1\text{-8}\\ \mathrm{W}, 7\text{-6}\\ \mathrm{W}, 14\text{-0}\\ \mathrm{W}, 12\text{-3}\\ \mathrm{L}, 9\text{-15}\\ \mathrm{L}, 5\text{-9}\\ \mathrm{W}, 6\text{-2}\\ \mathrm{L}, 1\text{-3}\\ \mathrm{L}, 6\text{-7}\\ \mathrm{W}, 6\text{-4}\\ \mathrm{L}, 7\text{-9}(10)\\ \mathrm{L}, 2\text{-6}\\ \end{array}$
2/28 2/29 2/29 3/3 3/7 3/8 3/10 3/12 3/13 3/14 3/16 3/17 3/18 3/19 3/24 3/25 3/27 3/28 3/27 3/28 3/29 3/31 4/4 4/5 4/5 4/7 4/10 4/11 4/12 4/13 4/14 4/16 4/17 4/12 4/13	Washington State Washington State Santa Clara *Pacific *Pacific at San Francisco *at UNLV *at OLV *at UNLV *at Easten *at UC Santa Barbara *at Santa Clara *Long Beach State *Long Beach State *Long Beach State *Long Beach State *Long Beach State *Long Beach State *at Fresno State *at Fresno State *at Fresno State *at Fresno State *at Fresno State	$\begin{array}{c} \mathrm{W}, 7\text{-2}\\ \mathrm{L}, 0\text{-1}(13)\\ \mathrm{W}, 4\text{-0}\\ \mathrm{W}, 8\text{-1}\\ \mathrm{W}, 4\text{-0}\\ \mathrm{W}, 8\text{-1}\\ \mathrm{W}, 4\text{-0}\\ \mathrm{W}, 8\text{-2}\\ \mathrm{W}, 6\text{-3}\\ \mathrm{W}, 6\text{-2}\\ \mathrm{L}, 1\text{-9}\\ \mathrm{W}, 8\text{-1}\\ \mathrm{L}, 1\text{-2}\\ \mathrm{W}, 4\text{-3}\\ \mathrm{W}, 9\text{-0}\\ \mathrm{T}, 2\text{-2}\\ \mathrm{W}, 4\text{-3}\\ \mathrm{W}, 9\text{-0}\\ \mathrm{T}, 2\text{-2}\\ \mathrm{W}, 4\text{-3}\\ \mathrm{W}, 9\text{-0}\\ \mathrm{T}, 2\text{-2}\\ \mathrm{W}, 4\text{-3}\\ \mathrm{W}, 9\text{-0}\\ \mathrm{W}, 9\text{-0}\\ \mathrm{W}, 9\text{-0}\\ \mathrm{W}, 8\text{-1}\\ \mathrm{U}, 8\text{-2}\\ \mathrm{W}, 7\text{-1}\\ \mathrm{W}, 9\text{-6}\\ \mathrm{W}, 18\text{-2}\\ \mathrm{W}, 7\text{-1}\\ \mathrm{W}, 9\text{-6}\\ \mathrm{W}, 18\text{-2}\\ \mathrm{W}, 7\text{-3}\\ \mathrm{L}, 1\text{-8}\\ \mathrm{W}, 7\text{-6}\\ \mathrm{W}, 14\text{-0}\\ \mathrm{W}, 12\text{-3}\\ \mathrm{L}, 9\text{-15}\\ \mathrm{L}, 5\text{-9}\\ \mathrm{W}, 6\text{-2}\\ \mathrm{L}, 1\text{-3}\\ \mathrm{L}, 6\text{-7}\\ \mathrm{W}, 6\text{-4}\\ \mathrm{L}, 7\text{-9}(10)\\ \mathrm{L}, 2\text{-6}\\ \mathrm{L}, 3\text{-4}(10)\\ \mathrm{L}, 4\text{-5}\\ \mathrm{L}, 3\text{-14}\\ \end{array}$
2/28 2/29 2/29 3/3 3/7 3/7 3/8 3/10 3/12 3/13 3/14 3/16 3/17 3/18 3/19 3/24 3/25 3/27 3/28 3/29 3/31 4/3 4/4 4/11 4/12 4/11 4/12 4/11 4/12 4/24 4/25	Washington State Washington State Santa Clara *Pacific *Pacific at San Francisco *at UNLV *at US State Hayward Eastern Oregon State *at UC Santa Barbara *at Santa Clara *Long Beach State *Long Beach State	$\begin{array}{c} \mathrm{W}, 7\text{-2}\\ \mathrm{L}, 0\text{-1}(13)\\ \mathrm{W}, 4\text{-0}\\ \mathrm{W}, 8\text{-1}\\ \mathrm{W}, 4\text{-0}\\ \mathrm{W}, 8\text{-1}\\ \mathrm{W}, 4\text{-0}\\ \mathrm{W}, 8\text{-1}\\ \mathrm{L}, 1\text{-2}\\ \mathrm{W}, 6\text{-3}\\ \mathrm{W}, 6\text{-2}\\ \mathrm{L}, 1\text{-9}\\ \mathrm{W}, 8\text{-1}\\ \mathrm{L}, 1\text{-2}\\ \mathrm{W}, 4\text{-3}\\ \mathrm{W}, 9\text{-0}\\ \mathrm{W}, 2\text{-2}\\ \mathrm{W}, 4\text{-2}\\ \mathrm{W}, 4\text{-2}\\ \mathrm{W}, 4\text{-2}\\ \mathrm{W}, 7\text{-1}\\ \mathrm{W}, 9\text{-6}\\ \mathrm{W}, 18\text{-2}\\ \mathrm{W}, 7\text{-3}\\ \mathrm{L}, 1\text{-8}\\ \mathrm{W}, 7\text{-6}\\ \mathrm{W}, 14\text{-0}\\ \mathrm{W}, 12\text{-3}\\ \mathrm{L}, 9\text{-15}\\ \mathrm{L}, 5\text{-9}\\ \mathrm{W}, 6\text{-2}\\ \mathrm{L}, 1\text{-3}\\ \mathrm{L}, 6\text{-7}\\ \mathrm{W}, 6\text{-4}\\ \mathrm{L}, 7\text{-9}(10)\\ \mathrm{L}, 2\text{-6}\\ \mathrm{L}, 3\text{-4}(10)\\ \mathrm{U}, 4\text{-5}\\ \mathrm{L}, 3\text{-14}\\ \mathrm{L}, 0\text{-4}\\ \end{array}$
2/28 2/29 2/29 3/3 3/7 3/7 3/8 3/10 3/12 3/13 3/14 3/16 3/17 3/18 3/19 3/24 3/25 3/27 3/28 3/29 3/31 4/3 4/4 4/11 4/12 4/11 4/12 4/11 4/12 4/24 4/25	Washington State Washington State Santa Clara *Pacific *Pacific at San Francisco *at UNLV *at OLV *at UNLV *at Easten *at UC Santa Barbara *at Santa Clara *Long Beach State *Long Beach State *Long Beach State *Long Beach State *Long Beach State *Long Beach State *at Fresno State *at Fresno State *at Fresno State *at Fresno State *at Fresno State	$\begin{array}{c} \mathrm{W}, 7\text{-2}\\ \mathrm{L}, 0\text{-1}(13)\\ \mathrm{W}, 4\text{-0}\\ \mathrm{W}, 8\text{-1}\\ \mathrm{W}, 4\text{-0}\\ \mathrm{W}, 8\text{-1}\\ \mathrm{W}, 4\text{-0}\\ \mathrm{W}, 8\text{-2}\\ \mathrm{W}, 6\text{-3}\\ \mathrm{W}, 6\text{-2}\\ \mathrm{L}, 1\text{-9}\\ \mathrm{W}, 8\text{-1}\\ \mathrm{L}, 1\text{-2}\\ \mathrm{W}, 4\text{-3}\\ \mathrm{W}, 9\text{-0}\\ \mathrm{T}, 2\text{-2}\\ \mathrm{W}, 4\text{-3}\\ \mathrm{W}, 9\text{-0}\\ \mathrm{T}, 2\text{-2}\\ \mathrm{W}, 4\text{-3}\\ \mathrm{W}, 9\text{-0}\\ \mathrm{T}, 2\text{-2}\\ \mathrm{W}, 4\text{-3}\\ \mathrm{W}, 9\text{-0}\\ \mathrm{W}, 9\text{-0}\\ \mathrm{W}, 9\text{-0}\\ \mathrm{W}, 8\text{-1}\\ \mathrm{U}, 8\text{-2}\\ \mathrm{W}, 7\text{-1}\\ \mathrm{W}, 9\text{-6}\\ \mathrm{W}, 18\text{-2}\\ \mathrm{W}, 7\text{-1}\\ \mathrm{W}, 9\text{-6}\\ \mathrm{W}, 18\text{-2}\\ \mathrm{W}, 7\text{-3}\\ \mathrm{L}, 1\text{-8}\\ \mathrm{W}, 7\text{-6}\\ \mathrm{W}, 14\text{-0}\\ \mathrm{W}, 12\text{-3}\\ \mathrm{L}, 9\text{-15}\\ \mathrm{L}, 5\text{-9}\\ \mathrm{W}, 6\text{-2}\\ \mathrm{L}, 1\text{-3}\\ \mathrm{L}, 6\text{-7}\\ \mathrm{W}, 6\text{-4}\\ \mathrm{L}, 7\text{-9}(10)\\ \mathrm{L}, 2\text{-6}\\ \mathrm{L}, 3\text{-4}(10)\\ \mathrm{L}, 4\text{-5}\\ \mathrm{L}, 3\text{-14}\\ \end{array}$

	and the second of the second	1 A
L, 4-7	4/29 California	L, 6-9
, 0-17	5/2 Sacramento State	W, 4-1
W, 2-1	5/3 at Sacramento State	W, 8-2
L, 1-3	5/5 San Francisco	W, 14-0
8 (10)	5/8 *Cal State Fullerton	L, 0-10
, 5-15	5/9 *Cal State Fullerton	W, 8-2
L, 1-2	5/10 *Cal State Fullerton	L, 3-8
L, 5-7 L, 4-5	* - BWC Game ^ - Spartan Classic	
, 10-6	! - Game later forfeited to San Jose State.	
L, 0-4		
W, 1-0	1993	
L, 1-9	(34-19, 11-10 Big West)	W 7 1
W, 9-2 5 (14)	2/5 San Francisco2/6 at San Francisco	W, 7-1 W, 8-5
W, 4-3	2/7 San Francisco	L, 3-5
5 (13)	2/10 Cal State Hayward	W, 6-1
, 9-10	2/12 San Diego State	W, 5-1
L, 1-2	2/13 San Diego State	L, 1-2
L, 2-3	2/14 San Diego State	L, 2-7
W, 5-1 W, 2-0	2/16 Sonoma State 2/28 at Saint Mary's	W, 10-8 W, 7-2
, 16-8	3/2 at Santa Clara	L, 0-1
L, 1-2	3/3 Valparaiso	W, 19-1
3 (12)	3/5 Southern Utah	W, 11-2
L, 2-7	3/6 Southern Utah	L, 7-15
	3/6 Southern Utah3/7 Southern Utah	W, 2-1
	3/9 California	W, 17-0 W, 5-4
	3/12 *UNLV	L, 6-12
	3/13 *UNLV	W, 8-1
, 12-4	3/14 *UNLV	W, 5-4
W, 8-5	3/19 ^Oregon State 3/20 ^Utah	L, 1-5 L, 0-5
W, 6-1 -2 (8)	3/20 ^Sacramento State	W, 14-7
W, 7-6	3/21 ^Sacramento State	W, 17-9
L, 4-5	3/22 Central Washington	W, 14-6
L, 6-9	3/24 Lewis & Clark	W, 6-1
L, 0-6 W, 8-2	3/26 *UC Santa Barbara 3/27 *UC Santa Barbara	W, 15-3 W, 5-0
W, 7-2	3/28 *UC Santa Barbara	W, 7-6
1 (13)	3/31 at Saint Mary's	W, 12-8
W, 4-0	4/2 *at New Mexico State	L, 5-8
W, 8-1 W, 4-0	4/3 *at New Mexico State4/4 *at New Mexico State	W, 9-6 L, 11-12
W, 8-2	4/6 UC Davis	W, 9-3
W, 6-3	4/8 *at Long Beach State	L, 2-10
W, 6-2	4/9 *at Long Beach State	L, 4-8
L, 1-9 W, 8-1	4/10 *at Long Beach State	L, 0-2
L, 1-2	4/12 at Stanford 4/13 at Cal State Hayward	W, 11-3 W, 8-1
W, 4-3	4/16 *Nevada	W, 4-3
W, 9-0	4/18 *Nevada	W, 1-0
T, 2-2	4/18 *Nevada	L, 4-5
W, 6-2 V, 18-2	4/20 Stanford	L, 4-5 W, 10-5
, 18-2 W, 4-2	4/23 *at Pacific 4/24 *at Pacific	W, 10-5 W, 4-1
W, 7-1	4/25 *at Pacific	L, 6-8
W, 9-6	4/26 UC San Diego	W, 14-4
W, 9-6	4/27 Santa Clara	W, 6-5
W, 7-3 L, 1-8	5/3 Saint Mary's 5/4 at San Francisco	L, 4-8 W, 5-0
N, 7-6	5/7 *at Cal State Fullerton	L, 1-12
, 14-0	5/8 *at Cal State Fullerton	Ĺ, 1-7
, 12-3	5/9 *at Cal State Fullerton	W, 5-3
, 9-15	5/12 Saint Mary's	W, 6-2
L, 5-9 W, 6-2	* - BWC Game ^ - Spartan Classic	
L, 1-3	-Partan Chapter	
L, 6-7	1994 (20.2(.0.12.B): West)	
W, 6-4	(29-26, 9-12 Big West)	W/ 10 5
9 (10) L, 2-6	2/4 Cal State L.A.2/5 Cal State L.A.	W, 10-5 L, 1-3
4 (10)	2/6 Cal State L.A.	W, 11-0
L, 4-5	2/8 at Cal State Hayward	W, 9-1
, 3-14	2/11 Saint Mary's	W, 7-2
L, 0-4 L, 3-4	2/12 at Saint Mary's 2/13 Saint Mary's	W, 7-3 L, 3-4
_, -, -	Summing 5	2,54

3/7

U.S. International

3/22 Western Oregon State

3/22 Western Oregon State

3/23 Western Oregon State

3/28 *UC Santa Barbara

3/29 *UC Santa Barbara

3/30 *UC Santa Barbara

3/8 U.S. International

3/11 ^Colorado State 3/14 ^Oklahoma

3/14 ^Santa Clara

3/15 ^Indiana

3/16 ^Gonzaga

4/2 UC Davis

L, 1-3

L, 0-5

L, 1-5

L, 2-5

W, 5-1

W, 9-4

L, 0-2

L, 5-10

L, 2-8

L, 2-7

W, 6-3

W, 11-3

W, 3-2

L, 4-11

L, 6-7

L, 2-7

L, 0-7

W, 3-2

W, 2-1

T, 6-6

W, 3-0

W, 13-10

52	A FRANK A LEW CONST	the loss of soil (see \$1)
2/15	Santa Clara	L, 4-7
	Washington State	L, 4-7 L, 7-10
	San Francisco	L, 7-10 L, 0-4
	at San Diego State	L, 4-5
	at San Diego State	L, 8-12
2/27		L, 0-12 L, 3-6
3/2	at California	W, 15-5
3/5	Maine	W, 7-3
3/6	Maine	W, 8-3
3/6	Maine	L, 2-3
3/8	at San Francisco	W, 7-2
3/9	Portland	W, 4-0
3/11	^Portland	L, 1-4
3/12	^Maine	W, 13-3
3/12	^Oregon State	W, 6-5
3/13	^Portland	W, 9-3
3/15	UC Davis	W, 6-2
3/20	Southern Utah	W, 7-4
3/20	Southern Utah	W, 6-0
3/21		W, 24-0
3/25		L, 7-3
3/26	*Cal State Fullerton	L, 5-8
3/27		L, 3-6
3/29	2	W, 7-6
3/31	San Francisco	L, 9-8
4/2	at San Francisco	L, 10-13
4/5	at Stanford	W, 4-0
4/8	*at UC Santa Barbara	W, 3-1
4/9	*at UC Santa Barbara	L, 4-6
	*at UC Santa Barbara	W, 9-1
4/12		L, 4-6
4/15	8	W, 3-1
4/16	8	L, 4-12
	*Long Beach State	W, 3-2
	California	L, 1-2
4/22		L, 7-2
	*at UNLV	W, 18-7
4/24		W, 14-11
4/30		W, 1-0
4/30 5/1	*Pacific *Pacific	L, 3-7
5/3	Stanford	L, 0-10 W, 2-1
5/7	*at Nevada	
5/7	*at Nevada	W, 5-2 L, 5-6
5/8	*at Nevada	L, 5-0 L, 6-10
5/13		L, 0-10 L, 1-3
	*New Mexico State	L, 1-3 L, 2-4
	*New Mexico State	W, 6-0
	SWC Game	, 0 0
	partan Classic	
5	Partan Chubble	
	1995	
	(21-33-1, 5-16 Big West))
1/31	at Hawai'i-Hilo	W, 6-4
	at Hawai'i-Hilo	L, 5-9
2/1	at Hawai'i-Hilo	W, 6-3
2/2	· TT '?'	T 1 2

3/19 3/24 3/25 3/26 3/31 4/1 4/2 4/4 4/7 4/8 4/9 4/11 4/15 4/18 4/19 4/21 4/22 4/25 4/26 4/28 4/29 4/30 5/3 5/5 5/6 5/7 * - B	^Arkansas ^Arkansas *at Cal State Fullerton *at Pacific *at Pacific *UC Santa Barbara *UC Santa Barbara *UC Santa Barbara *UC Santa Barbara at Long Beach State *at Santa Clara Hawai'i-Hilo *UNLV *UNLV *UNLV Stanford Cal State Hayward *at New Mexico State *at New Ada *Nevada *Nevada *Nevada *Nevada WC Game partan Classic
2/5 2/6 2/9 2/10 2/11 2/12 2/14 2/16 2/17 2/18 2/23 2/24 2/25 2/28 3/2 3/2 3/2 3/2 3/10 3/16 3/16 3/16 3/16 3/16 3/16 3/16 3/16 3/16 3/16 3/12 3/23 3/24 3/25 3/26 3/27 3/29 3/30 3/31 4/4 4/5 4/9 4/13 4/14	Southern Utah Southern Utah Southern Utah Cornell at Fresno State *at UNLV *at UNLV *at UNLV San Francisco Cal State Hayward *New Mexico State *New Mexico State

	~ 7.4 d ~ 1.4 d ~ 1.5	
L, 8-12	4/16 at Santa Clara	L, 3-5
L, 4-7	4/20 *at Cal State Fullerton	L, 1-3
L, 1-11	4/20 *at Cal State Fullerton	W, 6-4
L, 1-17	4/21 *at Cal State Fullerton	W, 3-2
W, 6-3	4/23 at Stanford	L, 0-11
L, 1-11	4/26 *at UC Santa Barbara	L, 5-6
W, 2-1	4/27 *at UC Santa Barbara	L, 7-18
L, 4-5	4/28 *at UC Santa Barbara	L, 11-18
W, 9-4		W, 16-3
L, 1-9	5/3 *Long Beach State	L, 1-15
L, 2-10	5/4 *Long Beach State	W, 4-2
L, 2-6	5/5 *Long Beach State	L, 2-6
· · · · ·		
W, 9-4	5/7 Saint Mary's	W, 8-3
L, 1-9	* - BWC Game	
L, 2-10	^ - Spartan Classic	
	Spartali Classic	
W, 6-3		
L, 4-11	1997	
W, 12-1	(38-21, 20-10 WAC)	
	WAC West Division Cham	iona
L, 8-9	WAC West Division Cham	DIOHS
L, 1-5	2/1 Pacific	W, 10-5
L, 9-11	2/2 at Pacific	W, 5-3
W, 6-3	2/3 at Cal State L.A.	W, 4-3
W, 4-0	2/4 Cal State Hayward	W, 11-2
L, 10-25	2/7 Portland State	Ŵ, 5-1
L, 5-7	2/8 Portland State	W, 8-5
L, 11-12	2/9 Portland State	W, 5-1
L, 9-11	2/11 at San Francisco	W, 13-1
W, 9-6	2/14 at Cal Poly	L, 2-5
W, 9-8	2/15 at Cal Poly	L, 4-5
L, 3-15	2/16 at Cal Poly	W, 8-6
1,515		<i>,</i>
	2/18 at Cal State Hayward	W, 10-2
	2/19 at Santa Clara	L, 2-4
	2/21 *Fresno State	L, 3-8
	2/22 *Fresno State	W, 4-1
	2/23 *Fresno State	W, 4-3
W, 4-2	2/25 at Saint Mary's	L, 4-6
· ·	2/28 *Hawai'i	
L, 3-8		W, 12-9
W, 7-4	3/1 *Hawai'i	W, 7-6
W, 3-2	3/1 *Hawai'i	W, 11-1
L, 1-2	3/6 San Francisco State	W, 19-3
L, 3-22	3/7 San Francisco	W, 16-4
L, 6-9	3/8 ^Santa Clara	W, 5-4
W, 10-1	3/8 ^Lewis-Clark State	L, 2-3
W, 7-2	3/9 ^Lewis-Clark State	L, 1-3
L, 0-4	3/11 Nevada	L, 10-12
W, 9-4	3/14 *Air Force	W, 12-1
L, 9-11	3/15 *Air Force	W, 15-3
W, 9-2	3/16 *Air Force	W, 16-0
W, 3-2	3/18 San Francisco	W, 6-1
L, 3-4	3/21 *at San Diego State	L, 3-5
L, 5-8	3/22 *at San Diego State	W, 7-4
L, 3-10	3/23 *at San Diego State	W, 9-8
W, 15-14	3/25 at Nevada	L, 13-14
W, 8-1	3/27 *at Rice	L, 0-8
L, 3-4	3/28 *at Rice	L, 3-4
L, 5-6	3/29 *at Rice	W, 15-8
W, 9-3	4/4 *TCU	W, 8-7
W, 1-0	4/5 *TCU	W, 5-3
W, 6-4	4/6 *TCU	W, 14-9
W, 13-3	4/9 UC Davis	W, 18-5
W, 9-0	4/11 *at Fresno State	L, 0-1
W, 9-7	4/12 *at Fresno State	W, 2-0
L, 10-11	4/13 *at Fresno State	L, 1-10
L, 8-24	4/15 at Stanford	L, 6-12
L, 10-11	4/18 *at Hawai'i	L, 1-5
L, 3-4	4/19 *at Hawai'i	W, 9-3
W, 8-0	4/20 *at Hawai'i	L, 2-7
W, 18-4	4/22 California	W, 18-8
W, 9-3	4/25 *San Diego State	W, 9-4
W, 3-2	4/26 *San Diego State	L, 5-7
	· · · · · · · · · · · · · · · · · · ·	
L, 5-6	4/27 *San Diego State	L, 2-6
W, 8-7	4/30 Saint Mary's	W, 7-1
L, 7-9	5/2 *at Grand Canyon	W, 20-5
W, 6-5	5/3 *at Grand Canyon	W, 14-5
W, 8-6	5/4 *at Grand Canyon	W, 12-11
L, 3-4	5/6 #2 Stanford	W, 14-5
		,
1 8 14		T / O
L, 8-15	5/14 !at San Diego State	L, 4-9
L, 8-15 L, 4-9		L, 4-9 L, 3-4

2/3

2/4

3/1

3/4

3/5

3/5

3/7

at Hawai'i

at Hawai'i

2/14 at Fresno State

2/17 San Diego State 2/18 San Diego State

2/19 San Diego State

2/22 Santa Clara 2/24 Cal State Hayward

2/25 Cal State L.A. 2/26 Cal State L.A.

San Francisco

Fresno State

3/14 UC Davis

3/17 ^Oregon State

3/18 ^Santa Clara

Sacramento State

at Sacramento State

at Sacramento State

2/5 at Hawai'i

2/10 Cal Poly

2/11 Cal Poly

2/12 Cal Poly

YEAR-BY-YEAR	RESULTS	SINCE	1987
		27 JU 10 10 10 10 10 10	

 $\begin{array}{c} W, 4\text{-1} \\ L, 5\text{-13} \\ L, 4\text{-6} \\ W, 5\text{-3} \\ L, 3\text{-10} \\ L, 1\text{-3} \\ W, 4\text{-3} (7) \\ W, 7\text{-4} \\ W, 8\text{-3} \\ W, 9\text{-3} \\ L, 2\text{-6} \\ W, 8\text{-3} \\ W, 9\text{-3} \\ L, 2\text{-9} \\ W, 9\text{-1} \\ L, 9\text{-10} \end{array}$

W, 17-7 Ŵ, 4-2 W, 13-5 W, 6-5 L, 0-5 W, 4-3 W, 4-0 W, 11-2 L, 2-5 L, 2-6 L, 5-12 W, 6-5 L, 4-5 W, 11-6 L, 5-7 W, 5-0 W, 12-0

W, 7-3 W, 5-4 (11) W, 5-0 W, 5-3 W, 8-4

L, 3-10 (7) L, 2-7 L, 2-10 W, 4-2 W, 7-2 L, 5-8 W, 4-1

W, 5-2

L, 7-8 W, 3-1 W, 5-3 L, 2-5 (14) W, 3-2 L, 6-10

L, 3-6

* - WAC Game		2/27 Washington State	L, 3-6	2/29 at Stanford	V
^ - Spartan Classic		2/28 Washington State	L, 0-1	3/3 *at TCU	L
! - WAC Tournament in San Diego	o, Calif.	3/1 Oregon State	L, 2-3	3/4 *at TCU]
1998		3/2 Cal State Hayward 3/5 *New Mexico	W, 15-2 W, 4-2	3/5 *at TCU	V T
(31-23, 13-17 V	WAC)	3/5 *New Mexico 3/6 *New Mexico	W, 4-2 W, 3-0	3/10 at Pacific 3/11 at Pacific	L
1/27 San Francisco State	W, 5-1	3/7 *New Mexico	W, 15-1	3/11 at Pacific	W, 4
1/30 at Pacific	W, 19-5	3/9 San Francisco	W, 8-4	3/12 Pacific	v, i
2/9 at Santa Clara	L, 2-11	3/12 *Hawai'i	W, 9-3	3/14 Saint Mary's	V
2/11 Santa Clara	L, 4-5	3/13 *Hawai'i	W, 9-7	3/15 Saint Mary's	V
2/13 Cal Poly	L, 1-2 (7)	3/14 *Hawai'i	W, 3-2	3/16 San Francisco]
2/13 Cal Poly	W, 8-0	3/16 Pacific	L, 2-3	3/21 at San Francisco	V
2/15 Cal Poly 2/17 Cal State Harmond	W, 7-4	3/19 *at Brigham Young 3/20 *at Brigham Young	L, 9-14 L, 5-8	3/24 *at Hawai'i 3/25 *at Hawai'i	V
2/17 Cal State Hayward 2/18 UC Davis	L, 6-8 W, 13-1	3/20 *at Brigham Young	L, 5-8 W, 4-3	3/26 *at Hawai'i	V
2/20 Sacramento State	W, 6-2	3/23 San Francisco State	L, 2-3	3/28 at Hawai'i-Pacific	L
2/20 Sacramento State	12-8	4/1 *Rice	L, 0-11	3/30 *at Hawai'i-Hilo	W
2/22 at Sacramento State	L, 6-10	4/2 *Rice	Ĺ, 2-5	3/31 *at Hawai'i-Hilo	V
2/24 at Cal State Hayward	W, 12-1	4/3 *Rice	L, 4-14	4/1 *at Hawai'i-Hilo	W
2/27 * #19 Hawai'i	W, 7-2	4/9 *at UNLV	L, 2-5	4/4 Hawai'i-Pacific	V
2/28 * #19 Hawai'i	W, 23-8	4/10 *at UNLV	W, 6-0	4/5 Santa Clara	1
3/1 * #19 Hawai'i3/3 at Santa Clara	L, 4-11 W, 12-7	4/11 *at UNLV 4/13 Santa Clara	L, 8-9 W, 2-0	4/7 *Hawai'i 4/8 *Hawai'i	V V
3/4 San Francisco State	W, 12-7 W, 14-2	4/15 Santa Clara 4/16 *at Fresno State	w, 2-0 L, 3-10	4/8 *Hawai i 4/9 *Hawai'i	W
3/7 Purdue	W, 3-1 (7)	4/17 *at Fresno State	L, 5-10 L, 5-11	4/9 Hawal 1 4/11 Stanford	1
3/7 Purdue	W, 7-3	4/18 *at Fresno State	L, 8-9	4/14 *Rice]
3/8 Purdue	W, 7-6	4/20 at Santa Clara	L, 2-3	4/15 *Rice	L
3/10 San Francisco	W, 8-3	4/23 *Utah	W, 12-6	4/16 *Rice	V
3/11 #1 Stanford	L, 5-6 (10)	4/24 *Utah	W, 4-3	4/18 at Santa Clara]
3/13 *at New Mexico	L, 3-8	4/25 *Utah	W, 8-2	4/20 *TCU	W
3/14 *at New Mexico 3/20 *San Diego State	L, 5-6 W, 10-7	4/27 at Stanford 5/4 Saint Mary's	L, 3-8 W, 8-1	4/21 *TCU 4/22 *TCU	I V
3/20 *San Diego State	W, 10-7 L, 3-11	5/4 Saint Mary's 5/5 Cal State Hayward	W, 8-1 W, 11-1	4/22 *1CU 4/25 San Francisco State	W
3/22 *San Diego State	L, 3-11 L, 3-4	5/7 *at TCU	L, 1-14	4/25 San Francisco State 4/28 *at Fresno State	v
3/25 Saint Mary's	W, 10-5	5/8 *at TCU	W, 9-6	4/29 *at Fresno State	W, 5-4
3/27 *Brigham Young	W, 14-3 (7)	5/9 *at TCU	W, 12-6	4/30 *at Fresno State	V
3/28 *Brigham Young	W, 10-4	5/13 *San Diego State	W, 7-6	5/2 Saint Mary's	V
3/28 *Brigham Young	W, 11-3	5/14 *San Diego State	W, 8-3	5/3 San Francisco State	V
4/3 *at Fresno State	L, 2-6	5/15 *San Diego State	W, 8-5	5/13 *at Rice	L, 3-
4/4 *at Fresno State4/5 *at Fresno State	L, 5-6	5/19 !vs. UNLV 5/20 !vs. TCU	W, 8-7 W 14 3	5/13 *at Rice 5/14 *at Rice	L
4/9 *at Utah	W, 11-1 L, 4-6	5/20 !vs. TCU 5/21 !vs. Rice	W, 14-3 L, 2-4	5/14 "at Rice 5/19 *Fresno State	
4/10 *at Utah	W, 8-2	5/21 !vs. TCU	L, 2-4 L, 6-10	5/20 *Fresno State	v
4/11 *at Utah	L, 5-11	* - WAC Game	,	5/21 *Fresno State]
4/14 Santa Clara	W, 5-2	! - WAC Tournament in Fresno, Calif.		5/26 ^vs. Florida	V
4/17 *UNLV	W, 8-3			5/27 ^vs. Southwest Texas State	V
4/18 *UNLV	L, 2-11		0.00	000	
4/19 *UNLV 4/24 *at San Diago State	W, 14-13	Meris	ann		0
4/24 *at San Diego State 4/25 *at San Diego State	L, 9-13 L, 4-20	millero	$S \parallel 1 \mid h$	NUVII AVOS	Mar
4/26 *at San Diego State	L, 4-20 L, 9-16	allan	1 V. VA L	I ALL DEA	120
4/28 Saint Mary's	W, 2-0	IN NULLO	w.		200
4/29 Cal State Stanislaus	W, 14-5	17/11/2212	ATA'	HA	
5/1 *Fresno State	L, 4-6		N		
5/2 *Fresno State	W, 3-1				
5/3 *Fresno State	W, 10-5				
5/8 *at Hawai'i	L, 7-8	(NOTE)			
5/9 *at Hawai'i 5/10 *at Hawai'i	L, 3-10				
5/10 *at Hawai'i 5/11 *at New Mexico	W, 5-2 L, 14-15				
* - WAC Game	L, 14-13	2000		5/28 ^vs. Florida	1
mie Guine		(41-24, 19-11 WAC	C)	5/29 ^vs. Florida	V
1999		WAC Co-Champio	ńs	6/2 !at Houston	v
(30-26-1, 16-11)		Waco Regional Cham	pions	6/3 !vs. Houston	L, 2-
2/1 Southern Utah	W, 7-2	Houston Super Regional C	hampions	6/4 !at Houston	V
2/2 Southern Utah	W, 16-2	College World Seri	es	6/9 #vs. Clemson	L
2/5 at Pacific	L, 2-3	2/1 at Santa Clara	W, 4-1	6/11 #vs. Louisiana-Lafayette]
2/6 Pacific	L, 2-5	2/4 at UC Santa Barbara	L, 3-4	* - WAC Game	
2/12 at Cal Poly	L, 2-8	2/5 at UC Santa Barbara	L, 6-7 (10) W 7 4	^ - NCAA Regional in Waco, Texa	
2/13 at Cal Poly 2/14 at Cal Poly	W, 6-4 (10) W, 3-1	2/6 at UC Santa Barbara2/8 Santa Clara	W, 7-4 W, 10-9	 ! - NCAA Super Regional in Hous # - College World Series in Omaha 	
2/14 at Cal Poly 2/16 Cal State Hayward	W, 3-1 W, 12-0	2/8 Santa Clara 2/12 Cal Poly	W, 10-9 W, 6-2	π - Conege world series in Omana	i, INCO.
2/10 Cal State Hayward 2/17 San Francisco	T, 10-10	2/12 Call ory 2/18 Sacramento State	W, 0-2 W, 13-2	2001	
2/19 at Sacramento State	L. 1-11	2/19 Sacramento State	W 7-3	(37-22-1, 21-15)	VAC)

L, 1-11

L, 3-4

W, 4-1

W, 10-9

L, 0-2

2/19 Sacramento State

2/26 *Hawai'i-Hilo

2/28 *Hawai'i-Hilo

2/28 *Hawai'i-Hilo

2/20 at Sacramento State

W, 13-2 W, 7-3	2001 (37-22-1, 21-15 V	VAC)
W, 4-3	1/31 Cal State Hayward	W, 7-2
L, 2-5	2/2 UC Santa Barbara	L, 8-15
W, 5-0 (7)	2/3 UC Santa Barbara	W, 8-7
W, 6-3	2/4 UC Santa Barbara	W, 23-10

2/19 at Sacramento State

2/20 at Sacramento State

2/21 Sacramento State

2/26 Washington State

3/23 at Saint Mary's

2/6	San Francisco State	W, 13-0	3/5
	^vs. Missouri Saint Mary's	T, 0-0 (6) W, 12-4	3/8
	*at Fresno State	w, 12-4 L, 2-3	3/2
	*at Fresno State	L, 2-5 L, 3-5	3/
	*at Fresno State	W, 7-4	3/
	San Francisco	L, 2-4	3/
2/23	*TCU	L, 3-5	3/
2/25	*TCU	W, 8-2	3/2
	at California	L, 3-5	3/2
3/1	*Hawai'i	W, 6-3	3/2
3/2	*Hawai'i	W, 8-4	3/2
	*Hawai'i	W, 7-0	3/2
	Chicago State Illinois	W, 15-0	3/2
	Illinois	W, 3-2 W, 4-1	3/2
	at San Francisco	W, 9-8	3/3
	*at Rice	L, 5-6	4/5
3/17	*at Rice	L, 3-6	4/6
3/18	*at Rice	L, 7-11	4/7
	at Saint Mary's	W, 15-2	4/9
	*at Hawai'i	L, 0-4	4/
	*at Hawai'i	L, 1-4	4/
	*at Hawai'i at Hawai'i Pacific	L, 5-6 W, 15-2	4/1 4/1
	*at Hawai'i-Hilo	W, 13-2 W, 7-0	4/
4/3	Stanford	L, 3-5 (10)	4/2
	*Rice	W, 7-5	4/2
4/7	*Rice	W, 7-5	4/2
4/8	*Rice	L, 1-10	4/2
	California	L, 7-9	4/2
	Hawai'i Pacific	W, 27-3	5/
	at Santa Clara *Nevada	L, 1-4 W, 5-2	5/3 5/4
	*Nevada	W, 14-6	5/5
	*Nevada	W, 10-8	5/
4/23	Cal Poly	W, 14-4	5/
4/24	at Stanford	L, 3-4	5/
	*at TCU	L, 3-7	5/
	*at TCU	L, 3-7	5/
	*at TCU *at TCU	W, 5-0	5/2
	*at Hawai'i-Hilo	L, 3-4 W, 17-2 (7)	5/2 5/2
5/3	*at Hawai'i-Hilo	W, 11-2 (7) W, 11-0 (7)	5/3
	*Hawai'i-Hilo	W, 5-2	6/
5/5	*Hawai'i-Hilo	W, 10-0 (7)	* -
5/5	*Hawai'i-Hilo	W, 16-0 (7)	! -
	at Saint Mary's	W, 6-3	^ -
5/9	Santa Clara	W, 9-3	
5/11	*at Nevada	W, 9-8 W, 12-3	
	*at Nevada *at Nevada	W, 12-3 W, 7-1	
	at Cal Poly	W, 9-8 (10)	
	*Fresno State	L, 4-7	
5/19	*Fresno State	L, 2-9	
	*Fresno State	W, 7-3	
* - W	AC Game	^ - J. Carroll Classic	
	2002		

3/5	Santa Clara	W, 20-2
3/8		W, 20-2 W, 8-3
3/9	*at Fresno State	L, 6-7
	*at Fresno State	L, 0-7 L, 2-5
	Sacramento State	W, 7-1
	*Louisiana Tech	L, 2-3
	*Louisiana Tech	W, 11-3
3/16		W, 11-3 W, 5-4 (10)
		W, 3-4 (10)
	*at Hawai'i *at Hawai'i	L, 1-5
3/23	*at Hawai'i	W, 11-7 W, 10-2
	vs. UC Riverside	W, 10-2 W, 12-4
	lvs. UC Riverside lvs. Hawai'i-Pacific	· · · · ·
	lvs. Hawai'i-Hilo	W, 2-0
		W, 6-5
	lat Hawai'i	W, 12-0
	lvs. Birmingham-Southern	W, 12-0 (7)
	!vs. Lewis-Clark State	W, 4-3 (11)
4/5	*Rice	L, 4-8
4/6	*Rice	L, 2-8
4/7		W, 2-1
4/9		L, 4-5
4/12		W, 6-5 (10)
	*Fresno State	W, 6-4
4/14		W, 7-5
	at Santa Clara	W, 5-1
	*at Louisiana Tech	W, 13-7
	*at Louisiana Tech	W, 8-5
4/21		W, 5-0
	*at Nevada	L, 2-8
4/27		W, 11-8 (11)
	*at Nevada	W, 14-6
5/1		W, 12-0
5/3	*Hawai'i	W, 8-1
5/4	*Hawai'i	W, 13-4
	*Hawai'i	W, 4-3
5/7	at Sacramento State	W, 13-7
	*at Rice	L, 6-7
5/11		W, 5-0
	*at Rice	L, 2-3
	California	W, 9-2
	*Nevada	W, 5-1
	*Nevada	W, 8-6
	*Nevada	W, 7-2
	^vs. Long Beach State	L, 3-6
6/1		L, 1-9
	VAC Game	1 1 17
	ainbow Easter Tournament in Hon	olulu, Hawaii
^ - N	ICAA Regional in Stanford, Calif.	

2002 (45-17, 21-9 WAC)				
Ν	NCAA Championship Participants			
2/1	Saint Mary's	W, 9-1		
2/2	at Saint Mary's	W, 13-5		
2/3	Saint Mary's	W, 6-4	L à	
2/6	at California	W, 10-6		
2/8	Cal Poly	L, 1-11		
2/9	Cal Poly	L, 2-7	L.	
2/10	Cal Poly	W, 11-8		
2/12	at San Francisco	W, 8-4		
2/15	UC Santa Barbara	W, 2-1		
2/16	UC Santa Barbara	L, 8-9		
2/17	UC Santa Barbara	L, 3-6		
2/22	at Cal Poly	W, 5-2		
2/23	at Cal Poly	W, 18-6		
2/24	at Cal Poly	L, 4-9		
2/27	San Francisco	W, 9-5		
3/2	San Francisco State	W, 13-1		
3/3	San Francisco State	W, 26-3 (7)	I	



			003 0-19 WAC)
	In	terim Head Coa	ich: Doug Thurman
		at Cal Poly	W, 12-1
	2/8	•	L, 4-5 (10)
	2/9		W, 12-9 (10)
		at California	L, 3-4
		UC Santa Barbara	W, 8-3
		UC Santa Barbara	W, 6-3
		UC Santa Barbara	L, 11-12
		San Francisco	L, 1-2
		Washington State	W, 4-0
		Washington State	L, 9-11
		Washington State	W, 12-0
		Loyola Marymount	Ĺ, 7-9
	3/1	Loyola Marymount	L, 6-7
	3/2		L, 7-8
	3/7	Santa Clara	W, 8-0
	3/8	Santa Clara	W, 6-4 (10)
	3/9	Santa Clara	W, 5-4
	3/11	at Saint Mary's	W, 8-3
	3/15	*Nevada	L, 1-5
	3/15	*Nevada	W, 4-3 (11)
	3/16	*Nevada	W, 4-2
		Minnesota	W, 3-2
		San Francisco	L, 5-8 (10)
		*at Louisiana Tech	L, 2-3
		*at Louisiana Tech	L, 5-7
		*at Louisiana Tech	L, 1-10
		at Grambling	W, 12-4
		at Centenary	W, 2-1
		*at #1 Rice	L, 2-12
		*at #1 Rice	L, 1-21
		*at #1 Rice	L, 1-8
	4/4 4/5	*Fresno State *Fresno State	L, 3-9 W, 4-3
		*Fresno State	W, 4-3 W, 3-0
	4/8	California	W, 5-0 W, 5-2
		*Nevada	W, 5-2 L, 2-15
		*Nevada	L, 2-15 L, 4-8
		at #4 Stanford	L, 2-4
		*Louisiana Tech	W, 7-0
		*Louisiana Tech	W, 3-1
		*Louisiana Tech	L, 1-5
		*at Hawai'i	L, 2-3 (13)
	4/26	*at Hawai'i	L, 2-9
i	4/27	*at Hawai'i	W, 5-3
	4/30	Saint Mary's	W, 8-3
	5/4	at Sacramento State	L, 1-2
	5/4	at Sacramento State	L, 1-2 (10)
	5/6	#7 Stanford	L, 0-3
	5/9	*at Fresno State	L, 5-7
	5/10		W, 10-1
	5/11	*at Fresno State	L, 2-3
	5/16		L, 6-12
	5/16		L, 0-11
	5/16		W, 8-6
	5/23	*Hawai'i	L, 4-5
		*Hawai'i	L, 6-7
		*Hawai'i	W, 8-5
	- " - W	/AC Game	

2004 (23-31-1, 11-19 WAC)

2/6	Cal Poly	Т, 6-6
2/7	Cal Poly	L, 1-5
2/8	Cal Poly	L, 3-7
2/10	San Francisco	W, 11-7
2/13	at UC Santa Barbara	W, 9-2
2/14	at UC Santa Barbara	W, 11-2
2/15	at UC Santa Barbara	L, 2-4
2/19	Brigham Young	W, 4-3
2/20	Brigham Young	W, 2-1 (10)
2/21	Brigham Young	L, 2-3 (10)
2/28	Loyola Marymount	W, 4-2
2/28	Loyola Marymount	W, 10-2
2/29	Loyola Marymount	L, 0-11
3/2	California	W, 8-0

	A ADALASIA		-
3/5	at Santa Clara	L, 3-8	4/1
3/6	Santa Clara	W, 17-3	4/1
3/7	at Santa Clara	L, 6-17	4/2
3/9	San Francisco	W, 3-2	4/2
	*#3 Rice	L, 3-6	4/2
3/13	*#3 Rice	L, 0-10	4/2
	*#3 Rice	L, 4-14	4/2
	*Louisiana Tech *Louisiana Tech	L, 4-11	4/3
3/20	*Louisiana Tech	W, 10-2 W, 4-3 (11)	5/1 5/4
	*at Nevada	L, 6-7	5/6
	*at Nevada	W, 19-13	5/7
	*at Nevada	W, 8-1	5/8
3/30	#1 Stanford	L, 0-5	5/1
4/2	*at Hawai'i	W, 5-4 (10)	5/1
4/3	*at Hawai'i	L, 0-3	5/1-
4/4	*at Hawai'i	L, 1-6	5/1
4/9	*Fresno State	L, 2-4	5/2
4/10 4/11	*Fresno State *Fresno State	W, 5-3	5/2
	at California	L, 2-5 L, 2-10	5/2 5/2
	*at #3 Rice	L, 2-10 L, 2-6	5/2
	*at #3 Rice	L, 2-0 L, 0-1	5/2
	*at #3 Rice	L, 3-5	(BF
4/23	*Nevada	L, 2-3	* -
4/24	*Nevada	L, 5-10	
	*Nevada	W, 10-3	
	Saint Mary's	L, 2-4	2/3
	Sacramento State	W, 4-3	2/3
5/1	Sacramento State Sacramento State	L, 5-6	2/5
5/2 5/4		W, 9-8 L, 2-7	2/1
5/7	*at Fresno State	L, 1-10	2/1
5/8	*at Fresno State	L, 4-14	2/1
5/9	*at Fresno State	W, 6-3	2/1
5/15	*at Louisiana Tech	L, 4-5	2/1
5/16	*at Louisiana Tech	L, 1-9	2/1
	*at Louisiana Tech	L, 5-7	2/1 2/2
	*Hawai'i	W, 8-0	2/2
	*Hawai'i	W, 10-9	2/2
	*Hawai'i /AC Game	W, 6-4	2/2
- •			3/3
	2005 (28-28-1, 13-17 WA)	C)	3/4 3/5
2/4	at #38 Cal Poly	W, 15-2	3/8
2/5	at #38 Cal Poly	L, 7-8	3/1
2/6	at #38 Cal Poly	W, 13-6	3/1
2/8	at San Francisco	L, 3-12	3/1
2/11	UC Santa Barbara	L, 4-5 (12)	3/1
	UC Santa Barbara (BF)	W, 6-1	3/1-
	UC Santa Barbara (BF)	L, 1-6	3/1
	Brigham Young	W, 5-4 (10)	3/1
	Brigham Young Brigham Young	L, 5-13 T, 3-3	3/1 3/2
3/5	at Santa Clara	L, 4-9	3/2
3/6	Santa Clara	L, 7-9 (11)	3/2
3/7	Santa Clara	W, 6-4	3/3
3/8	Cal State East Bay (BF)	W, 4-3 (10)	4/1
3/11	Iona	W, 16-1	4/2
	Iona (BF)	W, 13-4	4/4
	Brown	W, 5-3	4/5
	Iona	W, 11-0	4/5
	San Francisco	L, 3-7	4/8
3/18	*#7 Rice *#7 Rice	W, 10-8 W, 5-1	4/1
3/20	*#7 Rice	W, 3-1 W, 4-1	4/1
	*Louisiana Tech	L, 2-4	4/1
	*Louisiana Tech	W, 1-0	4/2
	*Louisiana Tech	W, 4-0	4/2
4/2	*at Hawai'i	W 6-2	4/2

W, 6-2

L, 5-6

L, 2-3

L, 3-4

W, 3-1

W, 8-5

L, 8-10 L, 2-9

W, 6-5 (10)

	And a second	
4/17/	*at Nevada	W, 13-5
4/19	at #26 Stanford	L, 2-8
		L, 0-1
	*Hawai'i (BF)	
4/23	*Hawai'i (BF)	L, 6-17
4/24	*Hawai'i (BF)	L, 3-4 (11)
		W, 12-5
4/20	Cal State East Bay (BF)	
4/29	*at Louisiana Tech	W, 8-4 (12)
4/30		L, 6-7
5/1	*at Louisiana Tech	W, 10-8
5/4	San Francisco State (BF)	W, 13-4
5/6	*at Fresno State	L, 4-10
5/7	*at Fresno State	L, 4-5
5/8	*at Fresno State	L, 6-7
5/10	California	L, 3-5
5/13	at Sacramento State	L, 3-5
5/14	at Sacramento State	W, 2-0
5/15	at Sacramento State	W, 6-2
5/20	*Nevada	W, 10-1
5/21	*Nevada	L, 3-11
5/22	*Nevada	W, 7-6
5/27	*#11 Rice	L, 3-5
	*#11 Rice	L, 2-4
5/29	*#11 Rice	L, 1-4
		,
	- Blethen Field	
* - W	/AC Game	
	2006	
	(33-26, 12-12 WAC)	
2/3		W, 6-0
	Cal Poly (BF)	,
2/4	Cal Poly (BF)	L, 2-3
2/5	Cal Poly (BF)	L, 6-9
		/
2/10	at UC Santa Barbara	W, 6-2
2/11	at UC Santa Barbara	L, 5-8
		· · · · ·
2/12	at UC Santa Barbara	W, 10-4
2/14	at San Francisco	W, 6-5
		· · · ·
2/16	Brigham Young	W, 4-1
2/17	Brigham Young	W, 4-3
		· · · · ·
2/10	Brigham Young	W, 4-3
2/21	at Saint Mary's	L, 2-5
2/24	*	L, 2-3
2/25	Loyola Marymount (BF)	L, 7-15
2/26		W, 6-1
3/3	at Santa Clara	L, 2-4
3/4	Santa Clara (BF)	W, 11-5
		· · · ·
3/5	at Santa Clara	L, 0-6
3/8	Georgetown	W, 5-4
	•	
3/11	Miami (Ohio)	W, 5-4
3/11	Miami (Ohio)	W, 3-2 (11)
3/12	Miami (Ohio)	W, 9-3
3/13	Northern Illinois	L, 1-2
	Portland	W, 5-4
3/15	Portland	W, 6-2
3/18	Bethany (Calif.) (BF)	W, 8-2
3/19	Fresno Pacific (BF)	W, 5-0
3/23	*Louisiana Tech	W, 2-0
		· · · · ·
3/25	*Louisiana Tech	W, 6-2
3/25	*Louisiana Tech	L, 2-8
3/31	*at Hawai'i	W, 7-5 (12)
4/1	*at Hawai'i	L, 5-6 (13)
4/2	*at Hawai'i	L, 3-7
4/4	at Hawai'i-Hilo	W, 9-1
4/5	at Hawai'i-Hilo	W, 4-2 (7)
		· · · · ·
4/5	at Hawai'i-Hilo	L, 3-4
4/8	Stanford (BF)	L, 3-13
4/13	*at Sacramento State	W, 6-1
4/14	*at Sacramento State	L, 7-9
4/15		W, 6-4
4/18	San Francisco	W, 7-0
4/21	*Fresno State	L, 3-5
4/22	*Fresno State	W, 7-5
4/23		
		L, 0-4
4/25	Cal State Monterey Bay (BF)	W, 6-0
4/28	*at Nevada	W, 6-4
4/29	*at Nevada	W, 8-6 (10)
4/30	*at Nevada	W, 6-1
		1,0-1
5/2	at Stanford	L, 2-6
5/5	*New Mexico State	W, 7-6 (10)
5/6	*New Mexico State	W, 22-3
5/7	*New Mexico State	W, 7-1
		2 · · ·

5/12 *at Fresno State	L, 4-10
5/13 *at Fresno State	I PO
	L, 8-9
5/14 *at Fresno State	L, 8-9 (12)
5/19 *#29 Hawai'i	L, 1-11
5/20 *#29 Hawai'i	L, 0-6
5/21 *#29 Hawai'i	L, 1-3
5/25 !vs. Nevada	L, 1-15
5/26 !at #21 Fresno State	L, 2-3
(BF) - Blethen Field	
(Dr) - Dietlien Fleid	
* - WAC Game	
! - WAC Tournament in Fresno,	Calif.
2007	
(34-26, 11-13 \	NAC)
2/2 at Saint Mary's	L, 6-7
0/2 0 :	111 6 5
2/3 Saint Mary's	W, 6-5
2/4 at Saint Mary's2/6 at USF (@ College of San 1	L, 5-7
2/4 at Samt Mary S	L, 5-7
2/6 at USF (@ College of San	Mateo) W, 6-1
2/10 UC Santa Barbara (BF)	W, 2-0
2/11 LIC Sonto Dorboro (DE)	L, 5-6 (11)
2/11 UC Santa Barbara (BF)	
2/16 Utah	W, 5-1
2/17 Utah	W, 9-2
2/19 Titah	W 5 A
2/18 Utah	W, 5-4
2/20 California	W, 9-8
2/23 at Loyola Marymount	W, 4-3
2/24 at Loyola Marymount	L, 5-6 (12)
2/25 at Loyola Marymount	W, 15-7
2/25 at Loyola Maryilloulit	
3/3 at Santa Clara	W, 7-5 (11)
3/4 Santa Clara (BF)	L, 3-15
3/4 Santa Clara (BF)3/8 Washington State	W, 6-3
3/9 Washington State	
5/9 washington State	L, 3-10
3/10 Washington State	L, 4-7
3/13 San Francisco	W, 10-6
3/16 Pacific	L, 3-5
3/17 Pacific	W, 7-6
5/1/ Pacific	
3/18 at Pacific	W, 7-6
	· · · · · · · · · · · · · · · · · · ·
3/20 Southern Utah	W, 6-1
3/23 *New Mexico State	L, 8-14
3/24 *New Mexico State	W, 9-6
3/25 *New Mexico State	L, 5-6
3/27 Stanford	L, 3-8 (10)
2/20 *-+ 11:	
3/30 *at Hawai'i	W, 9-1
3/31 *at Hawai'i	W, 2-1
	· · · · · ·
4/1 *at Hawai'i	L, 0-6
	· · · · · · · · · · · · · · · · · · ·
4/3 Santa Clara	W, 4-0
4/3 Santa Clara4/6 Fresno Pacific (BF)	W, 11-2
4/0 Tresho Taenne (DI)	
4/7 Fresno Pacific (BF)	W, 15-14
4/10 Saint Mary's	W, 11-8
4/13 *at Nevada	1 2 0
4/13 *at Nevada	L, 2-9 L, 7-8
4/14 *at Nevada	L. 7-8
4/15 *at Nevada (CSTV)	L, 1-12
	L 0.10
4/17 at Pacific	L, 9-10
4/20 *Sacramento State	W, 5-3
4/21 *Sacramento State	W, 5-1
	· · · · · ·
4/22 *Sacramento State	
1722 Sucramento State	L, 8-11 (12)
4/24 at Stanford	W, 11-8
4/24 at Stanford	W, 11-8
4/24 at Stanford 4/27 *at Louisiana Tech	W, 11-8 W, 6-2
4/24 at Stanford	W, 11-8
4/24 at Stanford 4/27 *at Louisiana Tech 4/28 *at Louisiana Tech	W, 11-8 W, 6-2 L, 9-12
4/24 at Stanford 4/27 *at Louisiana Tech	W, 11-8 W, 6-2
 4/24 at Stanford 4/27 *at Louisiana Tech 4/28 *at Louisiana Tech 4/29 *at Louisiana Tech 	W, 11-8 W, 6-2 L, 9-12 L, 1-7
 4/24 at Stanford 4/27 *at Louisiana Tech 4/28 *at Louisiana Tech 4/29 *at Louisiana Tech 5/2 San Francisco State (BF) 	W, 11-8 W, 6-2 L, 9-12 L, 1-7 W, 12-0
 4/24 at Stanford 4/27 *at Louisiana Tech 4/28 *at Louisiana Tech 4/29 *at Louisiana Tech 5/2 San Francisco State (BF) 	W, 11-8 W, 6-2 L, 9-12 L, 1-7 W, 12-0
 4/24 at Stanford 4/27 *at Louisiana Tech 4/28 *at Louisiana Tech 4/29 *at Louisiana Tech 5/2 San Francisco State (BF) 5/4 *Fresno State 	W, 11-8 W, 6-2 L, 9-12 L, 1-7 W, 12-0 L, 9-15
 4/24 at Stanford 4/27 *at Louisiana Tech 4/28 *at Louisiana Tech 4/29 *at Louisiana Tech 5/2 San Francisco State (BF) 	W, 11-8 W, 6-2 L, 9-12 L, 1-7 W, 12-0 L, 9-15 L, 4-9
 4/24 at Stanford 4/27 *at Louisiana Tech 4/28 *at Louisiana Tech 4/29 *at Louisiana Tech 5/2 San Francisco State (BF) 5/4 *Fresno State 5/5 *Fresno State 	W, 11-8 W, 6-2 L, 9-12 L, 1-7 W, 12-0 L, 9-15 L, 4-9
 4/24 at Stanford 4/27 *at Louisiana Tech 4/28 *at Louisiana Tech 4/29 *at Louisiana Tech 5/2 San Francisco State (BF) 5/4 *Fresno State 5/5 *Fresno State 5/6 *Fresno State 	W, 11-8 W, 6-2 L, 9-12 L, 1-7 W, 12-0 L, 9-15 L, 4-9 L, 9-12
 4/24 at Stanford 4/27 *at Louisiana Tech 4/28 *at Louisiana Tech 4/29 *at Louisiana Tech 5/2 San Francisco State (BF) 5/4 *Fresno State 5/5 *Fresno State 5/6 *Fresno State 	W, 11-8 W, 6-2 L, 9-12 L, 1-7 W, 12-0 L, 9-15 L, 4-9 L, 9-12
 4/24 at Stanford 4/27 *at Louisiana Tech 4/28 *at Louisiana Tech 4/29 *at Louisiana Tech 5/2 San Francisco State (BF) 5/4 *Fresno State 5/5 *Fresno State 5/6 *Fresno State 5/8 at California 	W, 11-8 W, 6-2 L, 9-12 L, 1-7 W, 12-0 L, 9-15 L, 4-9 L, 9-12 L, 6-7 (11)
 4/24 at Stanford 4/27 *at Louisiana Tech 4/28 *at Louisiana Tech 4/29 *at Louisiana Tech 5/2 San Francisco State (BF) 5/4 *Fresno State 5/5 *Fresno State 5/6 *Fresno State 	W, 11-8 W, 6-2 L, 9-12 L, 1-7 W, 12-0 L, 9-15 L, 4-9 L, 9-12
 4/24 at Stanford 4/27 *at Louisiana Tech 4/28 *at Louisiana Tech 4/29 *at Louisiana Tech 5/2 San Francisco State (BF) 5/4 *Fresno State 5/5 *Fresno State 5/6 *Fresno State 5/8 at California 5/11 *at New Mexico State 	W, 11-8 W, 6-2 L, 9-12 L, 1-7 W, 12-0 L, 9-15 L, 4-9 L, 9-12 L, 6-7 (11) W, 8-5
 4/24 at Stanford 4/27 *at Louisiana Tech 4/28 *at Louisiana Tech 4/29 *at Louisiana Tech 5/2 San Francisco State (BF) 5/4 *Fresno State 5/5 *Fresno State 5/6 *Fresno State 5/8 at California 	W, 11-8 W, 6-2 L, 9-12 L, 1-7 W, 12-0 L, 9-15 L, 4-9 L, 9-12 L, 6-7 (11)
 4/24 at Stanford 4/27 *at Louisiana Tech 4/28 *at Louisiana Tech 4/29 *at Louisiana Tech 5/2 San Francisco State (BF) 5/4 *Fresno State 5/5 *Fresno State 5/6 *Fresno State 5/8 at California 5/11 *at New Mexico State 5/12 *at New Mexico State 	W, 11-8 W, 6-2 L, 9-12 L, 1-7 W, 12-0 L, 9-15 L, 4-9 L, 9-12 L, 6-7 (11) W, 8-5 W, 10-5
 4/24 at Stanford 4/27 *at Louisiana Tech 4/28 *at Louisiana Tech 4/29 *at Louisiana Tech 5/2 San Francisco State (BF) 5/4 *Fresno State 5/5 *Fresno State 5/6 *Fresno State 5/8 at California 5/11 *at New Mexico State 5/12 *at New Mexico State 5/13 *at New Mexico State 	W, 11-8 W, 6-2 L, 9-12 L, 1-7 W, 12-0 L, 9-15 L, 4-9 L, 9-12 L, 6-7 (11) W, 8-5 W, 10-5 W, 12-5
 4/24 at Stanford 4/27 *at Louisiana Tech 4/28 *at Louisiana Tech 4/29 *at Louisiana Tech 5/2 San Francisco State (BF) 5/4 *Fresno State 5/5 *Fresno State 5/6 *Fresno State 5/8 at California 5/11 *at New Mexico State 5/12 *at New Mexico State 	W, 11-8 W, 6-2 L, 9-12 L, 1-7 W, 12-0 L, 9-15 L, 4-9 L, 9-12 L, 6-7 (11) W, 8-5 W, 10-5 W, 12-5
 4/24 at Stanford 4/27 *at Louisiana Tech 4/28 *at Louisiana Tech 4/29 *at Louisiana Tech 5/2 San Francisco State (BF) 5/4 *Fresno State 5/6 *Fresno State 5/8 at California 5/11 *at New Mexico State 5/12 *at New Mexico State 5/13 *at New Mexico State 5/18 *Nevada 	W, 11-8 W, 6-2 L, 9-12 L, 1-7 W, 12-0 L, 9-15 L, 4-9 L, 9-12 L, 6-7 (11) W, 8-5 W, 10-5 W, 12-5 W, 6-2
 4/24 at Stanford 4/27 *at Louisiana Tech 4/28 *at Louisiana Tech 4/29 *at Louisiana Tech 5/2 San Francisco State (BF) 5/4 *Fresno State 5/5 *Fresno State 5/6 *Fresno State 5/8 at California 5/11 *at New Mexico State 5/12 *at New Mexico State 5/13 *at New Mexico State 	W, 11-8 W, 6-2 L, 9-12 L, 1-7 W, 12-0 L, 9-15 L, 4-9 L, 9-12 L, 6-7 (11) W, 8-5 W, 10-5 W, 12-5
 4/24 at Stanford 4/27 *at Louisiana Tech 4/28 *at Louisiana Tech 4/29 *at Louisiana Tech 5/2 San Francisco State (BF) 5/4 *Fresno State 5/5 *Fresno State 5/6 *Fresno State 5/8 at California 5/11 *at New Mexico State 5/12 *at New Mexico State 5/13 *at New Mexico State 5/18 *Nevada 5/19 *Nevada 	W, 11-8 W, 6-2 L, 9-12 L, 1-7 W, 12-0 L, 9-15 L, 4-9 L, 9-12 L, 6-7 (11) W, 8-5 W, 10-5 W, 12-5 W, 6-2 W, 17-8
 4/24 at Stanford 4/27 *at Louisiana Tech 4/28 *at Louisiana Tech 4/29 *at Louisiana Tech 5/2 San Francisco State (BF) 5/4 *Fresno State 5/5 *Fresno State 5/6 *Fresno State 5/8 at California 5/11 *at New Mexico State 5/13 *at New Mexico State 5/18 *Nevada 5/19 *Nevada 5/20 *Nevada 	W, 11-8 W, 6-2 L, 9-12 L, 1-7 W, 12-0 L, 9-15 L, 4-9 L, 9-15 L, 4-9 L, 9-12 L, 6-7 (11) W, 8-5 W, 10-5 W, 10-5 W, 12-5 W, 6-2 W, 17-8 L, 6-11
 4/24 at Stanford 4/27 *at Louisiana Tech 4/28 *at Louisiana Tech 4/29 *at Louisiana Tech 5/2 San Francisco State (BF) 5/4 *Fresno State 5/5 *Fresno State 5/6 *Fresno State 5/8 at California 5/11 *at New Mexico State 5/12 *at New Mexico State 5/13 *at New Mexico State 5/18 *Nevada 5/19 *Nevada 	W, 11-8 W, 6-2 L, 9-12 L, 1-7 W, 12-0 L, 9-15 L, 4-9 L, 9-15 L, 4-9 L, 9-12 L, 6-7 (11) W, 8-5 W, 10-5 W, 10-5 W, 12-5 W, 6-2 W, 17-8 L, 6-11
 4/24 at Stanford 4/27 *at Louisiana Tech 4/28 *at Louisiana Tech 4/29 *at Louisiana Tech 4/29 *at Louisiana Tech 5/2 San Francisco State (BF) 5/4 *Fresno State 5/6 *Fresno State 5/6 *Fresno State 5/8 at California 5/11 *at New Mexico State 5/13 *at New Mexico State 5/13 *at New Mexico State 5/18 *Nevada 5/20 *Nevada 5/24 !vs. Louisiana Tech 	W, 11-8 W, 6-2 L, 9-12 L, 1-7 W, 12-0 L, 9-15 L, 4-9 L, 9-12 L, 6-7 (11) W, 8-5 W, 10-5 W, 12-5 W, 6-2 W, 17-8 L, 6-11 W, 11-1 (7)
 4/24 at Stanford 4/27 *at Louisiana Tech 4/28 *at Louisiana Tech 4/29 *at Louisiana Tech 5/2 San Francisco State (BF) 5/4 *Fresno State 5/5 *Fresno State 5/6 *Fresno State 5/8 at California 5/11 *at New Mexico State 5/13 *at New Mexico State 5/18 *Nevada 5/19 *Nevada 5/20 *Nevada 	W, 11-8 W, 6-2 L, 9-12 L, 1-7 W, 12-0 L, 9-15 L, 4-9 L, 9-15 L, 4-9 L, 9-12 L, 6-7 (11) W, 8-5 W, 10-5 W, 10-5 W, 12-5 W, 6-2 W, 17-8 L, 6-11
 4/24 at Stanford 4/27 *at Louisiana Tech 4/28 *at Louisiana Tech 4/29 *at Louisiana Tech 5/2 San Francisco State (BF) 5/4 *Fresno State 5/6 *Fresno State 5/8 at California 5/11 *at New Mexico State 5/13 *at New Mexico State 5/13 *at New Mexico State 5/18 *Nevada 5/19 *Nevada 5/20 *Nevada 5/24 !vs. Louisiana Tech 5/25 !at Nevada 	W, 11-8 W, 6-2 L, 9-12 L, 1-7 W, 12-0 L, 9-15 L, 4-9 L, 9-12 L, 6-7 (11) W, 8-5 W, 10-5 W, 10-5 W, 6-2 W, 17-8 L, 6-11 W, 11-1 (7) W, 5-1
 4/24 at Stanford 4/27 *at Louisiana Tech 4/28 *at Louisiana Tech 4/29 *at Louisiana Tech 5/2 San Francisco State (BF) 5/4 *Fresno State 5/5 *Fresno State 5/6 *Fresno State 5/8 at California 5/11 *at New Mexico State 5/12 *at New Mexico State 5/13 *at New Mexico State 5/18 *Nevada 5/20 *Nevada 5/20 *Nevada 5/24 !vs. Louisiana Tech 5/25 !at Nevada 5/26 !vs. Fresno State 	W, 11-8 W, 6-2 L, 9-12 L, 1-7 W, 12-0 L, 9-15 L, 4-9 L, 9-12 L, 6-7 (11) W, 8-5 W, 10-5 W, 12-5 W, 6-2 W, 17-8 L, 6-11 W, 11-1 (7) W, 5-1 L, 2-6
 4/24 at Stanford 4/27 *at Louisiana Tech 4/28 *at Louisiana Tech 4/29 *at Louisiana Tech 5/2 San Francisco State (BF) 5/4 *Fresno State 5/5 *Fresno State 5/6 *Fresno State 5/8 at California 5/11 *at New Mexico State 5/12 *at New Mexico State 5/13 *at New Mexico State 5/18 *Nevada 5/20 *Nevada 5/20 *Nevada 5/24 !vs. Louisiana Tech 5/25 !at Nevada 5/26 !vs. Fresno State 	W, 11-8 W, 6-2 L, 9-12 L, 1-7 W, 12-0 L, 9-15 L, 4-9 L, 9-12 L, 6-7 (11) W, 8-5 W, 10-5 W, 12-5 W, 6-2 W, 17-8 L, 6-11 W, 11-1 (7) W, 5-1 L, 2-6
 4/24 at Stanford 4/27 *at Louisiana Tech 4/28 *at Louisiana Tech 4/29 *at Louisiana Tech 5/2 San Francisco State (BF) 5/4 *Fresno State 5/5 *Fresno State 5/6 *Fresno State 5/8 at California 5/11 *at New Mexico State 5/12 *at New Mexico State 5/13 *at New Mexico State 5/18 *Nevada 5/19 *Nevada 5/20 *Nevada 5/24 !vs. Louisiana Tech 5/25 !at Nevada 5/26 !vs. Fresno State 5/26 !at Nevada 	W, 11-8 W, 6-2 L, 9-12 L, 1-7 W, 12-0 L, 9-15 L, 4-9 L, 9-12 L, 6-7 (11) W, 8-5 W, 10-5 W, 10-5 W, 6-2 W, 17-8 L, 6-11 W, 11-1 (7) W, 5-1
 4/24 at Stanford 4/27 *at Louisiana Tech 4/28 *at Louisiana Tech 4/29 *at Louisiana Tech 5/2 San Francisco State (BF) 5/4 *Fresno State 5/5 *Fresno State 5/6 *Fresno State 5/8 at California 5/11 *at New Mexico State 5/12 *at New Mexico State 5/13 *at New Mexico State 5/18 *Nevada 5/20 *Nevada 5/20 *Nevada 5/24 !vs. Louisiana Tech 5/25 !at Nevada 5/26 !vs. Fresno State 	W, 11-8 W, 6-2 L, 9-12 L, 1-7 W, 12-0 L, 9-15 L, 4-9 L, 9-12 L, 6-7 (11) W, 8-5 W, 10-5 W, 12-5 W, 6-2 W, 17-8 L, 6-11 W, 11-1 (7) W, 5-1 L, 2-6
 4/24 at Stanford 4/27 *at Louisiana Tech 4/28 *at Louisiana Tech 4/29 *at Louisiana Tech 5/2 San Francisco State (BF) 5/4 *Fresno State 5/6 *Fresno State 5/6 *Fresno State 5/11 *at New Mexico State 5/12 *at New Mexico State 5/13 *at New Mexico State 5/18 *Nevada 5/19 *Nevada 5/20 *Nevada 5/24 !vs. Louisiana Tech 5/25 !at Nevada 5/26 !vs. Fresno State 5/26 !at Nevada 6 [BF] - Blethen Field 	W, 11-8 W, 6-2 L, 9-12 L, 1-7 W, 12-0 L, 9-15 L, 4-9 L, 9-12 L, 6-7 (11) W, 8-5 W, 10-5 W, 12-5 W, 6-2 W, 17-8 L, 6-11 W, 11-1 (7) W, 5-1 L, 2-6
 4/24 at Stanford 4/27 *at Louisiana Tech 4/28 *at Louisiana Tech 4/29 *at Louisiana Tech 5/2 San Francisco State (BF) 5/4 *Fresno State 5/6 *Fresno State 5/6 *Fresno State 5/11 *at New Mexico State 5/12 *at New Mexico State 5/13 *at New Mexico State 5/18 *Nevada 5/19 *Nevada 5/20 *Nevada 5/24 !vs. Louisiana Tech 5/25 !at Nevada 5/26 !at Nevada 5/26 !at Nevada 5/26 !at Nevada 6/26 !at Nevada 7/26 !at Nevada 	W, 11-8 W, 6-2 L, 9-12 L, 1-7 W, 12-0 L, 9-15 L, 4-9 L, 9-12 L, 6-7 (11) W, 8-5 W, 10-5 W, 12-5 W, 6-2 W, 17-8 L, 6-11 W, 11-1 (7) W, 5-1 L, 2-6 L, 9-11
 4/24 at Stanford 4/27 *at Louisiana Tech 4/28 *at Louisiana Tech 4/29 *at Louisiana Tech 5/2 San Francisco State (BF) 5/4 *Fresno State 5/6 *Fresno State 5/6 *Fresno State 5/11 *at New Mexico State 5/12 *at New Mexico State 5/13 *at New Mexico State 5/18 *Nevada 5/19 *Nevada 5/20 *Nevada 5/24 !vs. Louisiana Tech 5/25 !at Nevada 5/26 !at Nevada 5/26 !at Nevada 5/26 !at Nevada 6/26 !at Nevada 7/26 !at Nevada 	W, 11-8 W, 6-2 L, 9-12 L, 1-7 W, 12-0 L, 9-15 L, 4-9 L, 9-12 L, 6-7 (11) W, 8-5 W, 10-5 W, 12-5 W, 6-2 W, 17-8 L, 6-11 W, 11-1 (7) W, 5-1 L, 2-6 L, 9-11
 4/24 at Stanford 4/27 *at Louisiana Tech 4/28 *at Louisiana Tech 4/29 *at Louisiana Tech 5/2 San Francisco State (BF) 5/4 *Fresno State 5/6 *Fresno State 5/8 at California 5/11 *at New Mexico State 5/12 *at New Mexico State 5/13 *at New Mexico State 5/18 *Nevada 5/19 *Nevada 5/20 *Nevada 5/24 !vs. Louisiana Tech 5/25 !at Nevada 5/26 !at Nevada 5/26 !at Nevada 6 [BF] - Blethen Field * - WAC Game (CSTV) - Game televised national 	W, 11-8 W, 6-2 L, 9-12 L, 1-7 W, 12-0 L, 9-15 L, 4-9 L, 9-15 L, 4-9 L, 9-12 L, 6-7 (11) W, 8-5 W, 10-5 W, 10-6 L, 9-11 W, 11-1 (7) W, 5-1 L, 2-6 L, 9-11
 4/24 at Stanford 4/27 *at Louisiana Tech 4/28 *at Louisiana Tech 4/29 *at Louisiana Tech 5/2 San Francisco State (BF) 5/4 *Fresno State 5/6 *Fresno State 5/6 *Fresno State 5/11 *at New Mexico State 5/12 *at New Mexico State 5/13 *at New Mexico State 5/18 *Nevada 5/19 *Nevada 5/20 *Nevada 5/24 !vs. Louisiana Tech 5/25 !at Nevada 5/26 !at Nevada 5/26 !at Nevada 5/26 !at Nevada 6/26 !at Nevada 7/26 !at Nevada 	W, 11-8 W, 6-2 L, 9-12 L, 1-7 W, 12-0 L, 9-15 L, 4-9 L, 9-15 L, 4-9 L, 9-12 L, 6-7 (11) W, 8-5 W, 10-5 W, 10-6 L, 9-11 W, 11-1 (7) W, 5-1 L, 2-6 L, 9-11

4/2

4/3

4/9

4/9

4/2 *at Hawai'i

*at Hawai'i

*at Hawai'i

*Fresno State

4/10 *Fresno State

4/12 Saint Mary's

4/15 *at Nevada

4/16 *at Nevada

*Fresno State

	2008	~
a (a a	(31-25, 17-14 WAC)
	Utah (BF)	W, 6-5 (10)
	Utah	W, 7-6
	Utah Cal State Fast Bay	W, 10-4
	Cal State East Bay at Santa Clara	W, 9-3
3/1	Santa Clara	L, 6-7 W, 10-9
3/2	at Santa Clara	L, 2-5
3/4	at San Francisco	U, 2-5 W, 8-6
3/6	+vs. Brigham Young	L, 2-3
3/7	+at UC Davis	W, 6-3
3/8	+vs. Portland	L, 3-5
3/9	+vs. Utah Valley	W, 6-5
3/14	*Sacramento State	L, 1-3
3/15	*Sacramento State	W, 13-1 (8)
3/15	*Sacramento State	W, 5-1
3/16	*Sacramento State	W, 5-4
3/18	Saint Mary's	W, 10-4
3/20	*at New Mexico State	L, 6-7
3/21	*at New Mexico State	L, 1-12 (7)
3/21	*at New Mexico State	W, 10-8 (10)
3/22	*at New Mexico State	L, 9-15
3/28	*at Louisiana Tech	W, 11-6
3/29	*at Louisiana Tech	L, 2-7
3/29	*at Louisiana Tech	L, 11-12 (14)
4/4	*Hawai'i	L, 8-10 (15)
4/5	*Hawai'i	L, 5-12
4/5	*Hawai'i	W, 4-0
4/6	*Hawai'i	L, 2-6
4/8	San Francisco	L, 2-4
4/11	*at Sacramento State	W, 9-4
4/12	*at Sacramento State	L, 3-6
4/12	*at Sacramento State	L, 9-10
4/13	*at Sacramento State	W, 2-1
4/18	*Louisiana Tech	W, 11-1 (7)
4/19	*Louisiana Tech	W, 8-3
4/19	*Louisiana Tech	W, 3-2
4/20	*Louisiana Tech	W, 4-2
4/22		W, 13-4
	Hawai'i-Hilo	W, 3-2 (10)
	at Washington State at Washington State	L, 3-8
	at Washington State	L, 5-7 W, 6-2
	San Francisco State	W, 0-2 W, 15-6
5/3	at #3 Stanford	L, 1-9
5/4	#3 Stanford	L, 6-17
5/6	at Saint Mary's	W, 7-5
5/9	*at Fresno State	L, 3-11
	*at Fresno State	L, 8-9
	*at Fresno State	L, 3-5
5/11		W, 2-1
5/16	*Nevada	W, 7-4
	*Nevada	W, 2-0
5/17		W, 11-2
	*Nevada	W, 8-7
	!vs. Nevada	L, 0-11 (7)
	lvs. Fresno State	L, 3-7
	- Blethen Field	, - ,
	/AC Game	
	iver City Classic in Sacramento A	& Davis Calif

+ - River City Classic in Sacramento & Davis, Calif. ! - WAC Tournament in Ruston, La.

2009 (41-20, 15-7 WAC)			
	WAC Regular-Season Ch		
2/20	Saint Joseph's (BF)	W, 1-0	
2/20	Saint Joseph's	W, 15-5	
2/21	Saint Joseph's	W, 5-1	
2/21	Saint Joseph's	W, 7-4	
2/27	Santa Clara	W, 5-4	
2/28	at Santa Clara	W, 5-4	
3/6	at Pacific	W, 5-4	
3/7	at Pacific	W, 9-3	
3/8	Pacific	W, 6-3	
3/10	San Francisco	L, 2-4	
3/11	#15 Cal Poly	L, 2-3	

WWW.S	5JSUSPART	TANS.COM

L, 3-4 (11)

3/13 at Cal State Northridge

3/1/	at Cal State Northridge
	at Cal State Northridge
	Chicago State
	Chicago State
	Chicago State
	Dartmouth
	Dartmouth
	!vs. Dartmouth
3/24	
	Cal State Bakersfield
3/28	
3/29	
4/3	*at #24 Hawai'i
4/4	*at #24 Hawai'i
4/4	*at #24 Hawai'i
4/5	*at #24 Hawai'i
4/10	
	*Louisiana Tech (BF)
4/11	*Louisiana Tech (BF)
4/11	
	Pacific (BF)
4/15	
4/17	at UC Santa Barbara
4/18 4/19	
	at San Francisco
	Fresno Pacific (BF)
	*Fresno State
	*Fresno State
	*Fresno State
4/25	
	Saint Mary's
4/28	
5/2	*at Sacramento State
5/3	*at Sacramento State
5/5	at Stanford
5/8	*at New Mexico State
5/9	*at New Mexico State
5/9	*at New Mexico State
	*at New Mexico State
5/12	
5/15	
	*Nevada
	*Nevada
5/17	*Nevada

W, 31-1 (7) W, 12-2 (8) W, 6-1 W, 19-0 Ĺ, 4-7 L, 9-17 Ŵ, 8-4

L, 5-7 W, 3-2 (7) L, 4-7 W, 11-5 W, 6-0 W, 15-4 (8) W, 8-7 L, 5-7 L, 4-8 L, 6-7 (11) W, 5-2 W, 5-4 L, 0-10 W, 14-12 L, 0-1 L, 2-8 W, 2-0 (7) W, 6-5 W, 6-4 W, 7-6 (10) L, 6-11 W, 10-9 L, 8-9 W, 24-7 (7) W, 20-7 W, 15-11 (7) L, 8-11 L, 5-6 (13) W, 3-2 W, 4-2 W, 5-1 W, 9-3



Kyle Bellows finished his SJSU career as the all-time leader in runs (154) and RBI (146). He ranks in the top-five in three other career categories and tied the single-season mark for hits with 93 in 2009.

W, 6-5	5/21 +vs. Nevada	W, 5-3
W, 6-1	5/22 +vs. Fresno State	L, 3-6
W, 9-2	5/22 +vs. Louisiana Tech	W, 14-3 (7)
	5/23 + vs. Eoulisiana reen	
V, 31-1 (7)		L, 9-10
V, 12-2 (8)	! = in San Luis Obispo, Calif.	
W, 6-1	* = Western Athletic Conference Game	
W, 19-0	+ = WAC Tournament in Honolulu, Hav	vaii
L, 4-7		
L, 9-17	2010	
W, 8-4	(23-37, 9-15 WAC)	
W, 13-10	2/19 at Saint Mary's	W, 7-6
W, 17-2	2/20 Saint Mary's	L, 4-12
L, 0-3	2/27 UC Santa Barbara	L, 4-12 L, 0-7
L, 5-7	2/27 UC Santa Barbara	W, 6-5
W, 3-2 (7)	2/28 UC Santa Barbara	W, 4-2
L, 4-7	3/2 San Francisco	W, 5-3
W, 11-5	3/5 at Santa Clara	L, 3-11
W, 6-0	3/6 Santa Clara	L, 0-4
V, 15-4 (8)	3/7 at Santa Clara	L, 8-9 (10)
W, 8-7	3/10 Southern Illinois	W, 18-6
L, 5-7	3/13 +Southern Illinois	W, 10-1
L, 4-8	3/14 + Air Force	L, 4-5
L, 4-8	3/14 + Air Force	
		W, 7-3
W, 5-2	3/14 + UC Davis	W, 7-4
W, 5-4	3/16 at Saint Mary's	L, 2-6
L, 0-10	3/19 at Cal State Bakersfield	L, 7-17
W, 14-12	3/20 at Cal State Bakersfield	W, 10-2
L, 0-1	3/21 at Cal State Bakersfield	L, 4-5
L, 2-8	3/23 UC Davis	L, 3-8
W, 2-0 (7)	3/26 Pacific	L, 10-18
W, 6-5	3/27 Pacific	L, 7-8
W, 6-4	3/28 at Pacific	L, 2-3 (11)
V, 7-6 (10)	4/1 Brigham Young	L, 5-11
L, 6-11	4/3 Brigham Young	L, 5-11
W, 10-9	4/3 Brigham Young	W, 5-3
L, 8-9	4/6 at San Francisco	W, 5-1
V, 24-7 (7)	4/9 *at Louisiana Tech	L, 1-14 (7)
W, 20-7	4/10 *at Louisiana Tech	W, 8-2
, 15-11 (7)	4/10 *at Louisiana Tech	W, 12-6 (7)
L, 8-11	4/11 *at Louisiana Tech	L, 2-10
L, 5-6 (13)	4/14 at UC Davis	L, 1-2
W, 3-2	4/16 *New Mexico State	L, 1-2 L, 4-9
	4/17 *New Mexico State	W, 11-6
W, 4-2		
W, 5-1	4/18 *New Mexico State	L, 6-14
W, 9-3	4/19 *New Mexico State	L, 3-5
	4/23 at Wichita State	L, 2-3
State of the local division of the local div	4/24 at Wichita State	L, 6-7
	4/25 at Wichita State	W, 4-3
	4/30 *Sacramento State	W, 13-1 (7)
	5/1 *Sacramento State	L, 4-7
	5/1 *Sacramento State	L, 3-12 (7)
ALC: NOT THE OWNER.	5/2 *Sacramento State	W, 5-4 (11)
	5/4 at Stanford	L, 7-10
and the owner where the	5/7 *at Nevada	L, 9-16
and the second se	5/8 *at Nevada	L, 2-10
and the second se		
No. of Concession, name	5/8 *at Nevada	L, 0-5(7)
and the owner where the owner w	5/9 *at Nevada	W, 6-4 (12)
The second second	5/12 #25 Stanford	L, 3-8
- 1 C	5/14 *at #25 Fresno State	L, 0-10 (7)
And Designed	5/15 *at #25 Fresno State	W, 9-3
ALC: CO	5/15 *at #25 Fresno State	W, 4-3
and the second second	5/16 *at #25 Fresno State	L, 3-4
Salar State	5/21 *Hawai'i	L, 3-5
ALC: NOT	5/22 *Hawai'i	L, 2-4
- 10 C C C C C C C C C C C C C C C C C C	5/22 *Hawai'i	W, 3-0
1293 17 TESS		, 14-17 (11)
adaption that the	5/26 !vs. Nevada	W, 6-0
and the second		
- Light	5/27 !vs. #27 Fresno State	L, 10-12
and the second	5/28 !vs. Nevada	W, 7-6 (10)
	5/29 ! vs. #27 Fresno State	L, 1-13 (7)
P. P. C. T.	+ = Jack Giffoed Memorial Tournament	
.1	* - Western Athletic Association Game	
eer as the	! = WAC Tournament in Mesa, Ariz.	
<i>BI (146)</i>		

SPARTANS BASEBALL HALL OF FAME






Retired Number Gene Menges, Head Coach, 1970-86

The only number in San Jose State baseball history to have ever been retired - #22 - belongs to former Spartan head coach Gene Menges. The second-winningest coach in the school's 94-year baseball history, Menges led the team for 17 seasons and compiled a 467-434-4 career record. Twice, in 1978 and 1979, he was named Coach of the Year by the Northern California Baseball Association.

Menges received his bachelor's degree from San Jose State in 1951. The quarterback of the 1948-50 Spartan football teams was one of the school's most prolific passers, and his totals still rank among the best in Spartan history. He continued his education at his alma mater and received his master's degree in 1957. While pursuing his education, he joined the Spartan coaching staff in 1952 as an assistant baseball coach before assuming the head coaching duties in 1970. He has the rank of professor emeritus in the human performance department at SJSU, and is also a member of the San Jose State University Sports Hall of Fame.




Tim Gavello, 1B, (1993-94)

Rick Lane, C (1977-78)

Rich Guardino, IF (1975-77) Tuck Halsey, P/OF (1954-57)



Mark Langston, P (1979-81)




Tony Biondi, OF (1977-78)


Al Ariza, OF (1970-72) Jeff Ball, IF (1990) Robert Berns, 1B/P, (1996-97) Howard "Lefty" Blethen, 1B (1932-35) Eric Booker, OF (1989-90) Ken Caminiti, 3B (1983-84) Mark Carroll, IF (1972-74) Gerad Cawhorn, 3B, (1992-93) Joey Chavez, P (1992-93) Tom Corder, SS (1967-70) Bill Crozier, IF/OF, (1968-69); Assistant Coach, (1970-73) Gary Cunningham, OF (1969-70) Jim Day, C (1971-72) Jay Fike, P (1968-70)

Spartan Baseball Hall of Fame


Dave Imwalle, P (1971-72) Randy Johnson, 3B (1977-78) Mark Kettman, IF (1972-74) Hal Kolstad, P (1956-57) Scott Lewis, OF (1997-98) Larry McEvoy, P (1986) Gene Menges, Head Coach (1970-86) Brian Nakamoto, 3B (1971-72) John Oldham, P (1952-54) Chris Pedretti, IF (1978-79) Ralph Romero, P (1947-50) David Sick, P (1991-94) Dennis Smith, OF (1971-74) Dave Tellers, P (1989-90) Jim Visher, P (1962-64) Joe Winstead, OF (1956-57) Mike Wright, C (1998-99) David Zuniga, IF (1992-93)



Jeff Gingrich, P (1972-75) Assistant Coach (1980-81)



Steve Friar, P (1974-77)



Anthony Telford, P (1985-87)



Ed Sobczak Head Coach (1957-69)



CITY OF SAN JOSE



Situated at the hub of Silicon Valley is San Jose – the third largest city in California and the 10th largest in the nation. San Jose, strategically located at the sunny, southern tip of the San Francisco Bay, is surrounded by rolling hills and striking mountains. San Jose's vibrant and growing downtown is the setting for San Jose State University and the focus for important financial, commercial and arts communities.

Regional growth and stability are complemented by an active cultural life. San Jose is the home of the Silicon Valley High Technology and the Children's Discovery museums, the San Jose Museum of Art, San Jose Symphony, the San Jose-Cleveland Ballet, numerous galleries and arts centers, Opera San Jose, the Winchester Mystery House and other respected professional and community group theater groups.

Light rail and historic trolley lines, the 18,000-seat HP Pavilion at San Jose, convention facilities, shops and a diverse night scene add to the excitement. Reflecting the cultural richness of the community is a wide range of restaurants.

A reason the South Bay has grown so dramatically is its quality of life. The mild climate encourages an active and casual lifestyle. There are more than 100,000 acres of land for biking, rollerblading and other outdoor activities. Boasting nearly 300 days of sunshine and an average summer temperature of 74 degrees, San Jose symbolizes the best California has to offer.

The region's 1.6-million residents enjoy recreational and entertainment opportunities year-round. Within a short drive are San Francisco, beaches from Santa Cruz to Carmel, the California coastal redwoods, Lake Tahoe and Yosemite National Park.





The San Jose City Hall opened in October 2005.

"San Jose is a confident and exciting city, full of optimism and opportunity. We treasure our past. We embrace our diversity. We nurture our future, in our children and through stewardship of our resources. People are proud to live here. Our city is committed to sustaining and improving the quality of life in every neighborhood, for every resident, now and in the future." –www.sanjoseca.gov

CITY OF SAN JOSE



HP Pavilion - Home of the San Jose Sharks

Professional sports teams in the Bay Area: San Francisco Giants (MLB) Oakland A's (MLB) San Francisco 49ers (NFL) Oakland Raiders (NFL) Golden State Warriors (NBA) San Jose Sharks (NHL) California Redwoods (UFL)

Facts About San Jose

- 30 minutes from the Pacific Ocean
- Population 945,000
- Average annual household income of \$84,857 according to *Money* magazine
- One of the top 25 "brainiest" cities in the country
- More college graduates per 100 residents than any other major U.S. city
- More home owners than any other large city in the country
- Worker productivity is twice the national average
- Best public safety record of any large metropolitan area in the United States the last 10 years
- International airports San Jose, San Francisco and Oakland



San Jose is about an hour south of San Francisco. Visitors can go to many different sites including Pier 39 and Fisherman's Wharf.

Shopping and the nightlife scene highlight some of the activities available in an active life in San Jose. Santana Row

(right) is a premier shopping area in San Jose that features many high-end stores and a wide variety of shops and restaurants.

SAN JOSE STATE UNIVERSITY



Tom Bowen Athletics Director

Tom Bowen was named San Jose State University's director of intercollegiate athletics on December 20, 2004. Under his leadership and with his vision for the department, San Jose State has established itself as a viable Division I-A intercollegiate athletics program with proven athletics and academic successes and financial advancements to his credit.

CULTURE OF CHAMPIONS

At the core of Bowen's mission for San Jose State University athletics is building a "Culture of Champions" academically, athletically and in the community. To that end, the Notre Dame alum has overhauled the department's infrastructure; invested resources both in external and internal operations; initiated an enhanced website presence; and expanded marketing, promotions and advertising opportunities locally, regionally and nationally with the creation of Spartan Sports Properties.

Bowen has led the Spartan Foundation - the department's fund-raising component - through cyclical economic conditions to unprecedented development heights at the university. The Spartans have produced annual budget surpluses under his direction and have re-invested their gains back into their studentathletes and teams.

An integral member of the University's presidential staff, he has created new short and long-term revenue streams for intercollegiate athletics and other campus extra-curricular activities. His initiatives and leadership foster energy department and university-wide. Athletics' increased visibility has coincided with record donations coming to the university, particularly in 2006-07.

Since taking over, San Jose State has more football wins in the latest four-year period than any similar span since 1990-93. The 2006 through 2008 Spartans are the first three Spartan teams to post consecutive .500 or better records in the Western Athletic Conference football standings. The 2006 Spartans capped their finest season in many years, posting a 9-4 overall record and capturing the New Mexico Bowl championship.

Recent athletics accomplishments add to his Culture of Champions. Women's golf, women's soccer and baseball are the latest teams to win a Western Athletic Conference championship. Women's water polo is a consistent top-10 national program. Women's swimming finished 2008-09 with the longest dual meet winning streak in Division I. Women's gymnastics is entrenched as a NCAA Regional Championship qualifying team. Men's basketball, men's soccer and men's golf have produced measurable gains, particularly in conference competition.

Spartans have earned All-America honors in football, women's golf, baseball and women's water polo. San Jose State had its first women's gymnastics individual NCAA Regional champion in 2009. Twelve student-athletes were honored nationally and more than 100 at the conference level for academic achievements in 2009-10.

Bowen's vision for student-athlete success and excellence led to the creation of a Student Success Services component. Academic Progress Rate (APR) scores, as measured by the NCAA, have risen steadily and strikingly under his watch and were at a then university-best in 2009 and were surpassed in the 2010 report.

He has appointed new head coaches in football, men's basketball, women's basketball, men's golf, women's golf, women's swimming and diving, softball, women's softball, women's cross country and women's volleyball. Since 2005, coaches in baseball, women's golf, water polo and softball have received conference Coach of the Year recognition.

In 2008, San Jose State was named as one of 12 Division I universities cited for Overall Excellence in Diversity in the most recent national study by Texas A&M on behalf of the NCAA.

A VALUED PROFESSIONAL

Bowen's proven administrative and managerial record at San Jose State has resulted in meaningful national appointments in college athletics. He is one of eight Football Bowl Subdivision directors of athletics serving on the 24-member NCAA Division I Football Issues Committee. In 2009, Bowen was one of 12 named to serve as a mentor to aspiring women and ethnic minority athletics administrators in the NCAA Fellows Leadership Program. He was the Tournament Director for the 2010 NCAA Men's Basketball Division I Championship first and second rounds games played in San Jose.

Bowen came to San Jose State after serving three years as the Director of Community Affairs for the San Francisco 49ers of the National Football League. He directed all of the team's



fund-raising activities and was responsible for alumni and current player participation in the community. Also serving as the executive director of the 49ers Foundation, San Francisco was the first NFL franchise to implement an annual giving program. His Division I experience at the collegiate level includes athletics administration positions at the University of California and Saint Mary's College in Moraga, Calif. As an assistant and associate director of athletics at the University of California from July 2000 through September 2002, he was responsible for athletics fundraising. Bowen was credited with developing the first comprehensive planned giving program for the Golden Bears.

At Saint Mary's College, he was the Director of Foundations and Corporate Relations from May 1995 to January 1997 before being appointed to an associate director of athletics position by the president of the college. His grant proposal acumen helped raise \$6.1-million in academic funding for the institution. From January 1997 through April 2000, he managed the athletics department's budget, directed a corporate sponsorship program and interacted with the academic senate, faculty and university personnel on student-athlete issues.

His first professional leadership appointment in athletics was at De La Salle High School in Concord, Calif. From 1987 through 1995, he held the positions of athletics director and assistant football coach.

EDUCATION & COMMUNITY

He is a Level 2 certified member of the College Athletic Business Management Association (CABMA) and has memberships in the National Association of Collegiate Directors of Athletics (NACDA) and the National Society of Fund Raising Executives.

The 1983 graduate of the University of Notre Dame majored in theology/sociology and spent six years studying for the priesthood with the Holy Cross Fathers. Bowen went on to earn a master's degree in administration/education from the University of San Francisco in 1990.

An active member of the Bay Area community, he was named to the 2008 San Jose Mercury News' Top-25 Most Powerful Sports Figures in the Bay Area. He serves on the board of the San Jose Sports Authority. He is an adjunct professor at the University of San Francisco School of Sports Management and at San Jose State University's Department of Kinesiology where he teaches sports management classes. Bowen is a frequent guest lecturer at several Bay Area university campuses and continues to speak before major corporations headquartered locally on the topics of leadership, management and motivation.

The Denver, Colo., native and his wife, Mia, are the parents of three children: sons, Andrew and Peter, and, daughter, McKenna.



Don W. Kassing Interim President

Past President Don W. Kassing who retired in 2008, has packed up his Arizona home and returned to San José State to lead the university once more. Kassing is serving as interim president following the departure of President Jon Whitmore, who was named CEO of the nonprofit organization ACT.


As president from 2005 to 2008, Kassing led the development, construction and opening of two major campus facilities, King Library and residential Campus Village, and earned the respect and trust of many faculty members, students and off-campus partners.

His previous 18 years in higher education included service as vice president for university relations and administrative services at Murray State University, and vice president for development and public affairs at Western State College of Colorado. Before that, he worked for 11 years in private industry in corporate finance and operations management for Brown Group, Inc., and with General Motors Corporation.

Kassing served on the boards of the San José Sports Authority, United Way Silicon Valley, San José Chamber of Commerce, Silicon Valley Leadership Group, Joint Venture: Silicon Valley, and Silicon Valley Higher Education Roundtable. Kassing holds an M.B.A. and a B.S. in Economics from St. Louis University. He is married with three children and five grandchildren.

CSU Chancellor Charles B. Reed, who reached out to Kassing and his wife, Amy, says he's pleased that San José State will be in the hands of a proven leader with a record of stability and familiarity with the campus, students and community. Meanwhile, the search for SJSU's next president has already begun, led by the Chancellor's Office.





Major Leaguer Kevin Frandsen was among 6,000 graduates at the 2007 San Jose State Commencement exercise.

Notable San Jose State University Alumni							
Ben Nighthorse Campbell (judo) – two-term U.S. Senator (Rep Colorado)	Major General Anthony Jackson (football) – Deputy Commanding General, U.S. Marine Corps Installations West						
John Carlos (track) – 1968 Olympic Games 200-meter dash bronze medal winner	Roger Maltbie (golf) – NBC Sports golf commentator						
Dr. Harry Edwards (track & basketball) – world-renowned sports sociologist	Tommie Smith (track) – 1968 Olympic Games 200-meter dash gold medal winner						
Lee Evans (track) – 1968 Olympic Games 400-meter dash and 4x400 meter relay gold medal winner	Peter Ueberroth (water polo & swimming) – One-time Major League Baseball commissioner and Past President of the U.S. Olympic Committee						
Pat Hughes (basketball) – Chicago Cubs radio broadcaster	Ken Venturi (golf) – 1964 U.S. Open champion & <i>Sports</i> <i>Illustrated</i> 'Sportsman of the Year'						
Juli Inkster (golf) – Two-time U.S. Open champion & LPGA Hall of Fame member							

The Campus Village

The southeast corner of the main campus, the Campus Village is a gateway to incredible academic resources and campus activities. You are moments away from the excitement of downtown San Jose, the opportunities of Silicon Valley, and some of the world's greatest recreational areas.

The Campus Village includes three buildings featuring apartment and suite-style living and a typical college dormitory experience. It includes recreational and study areas, a full-service computer lab, wireless Internet access, an interactive gaming center, laundry facilities, meeting rooms, retail stores and underground parking for 700 vehicles. Fully-equipped nearby recreational facilities offer residents space to work out, swim, play basketball, volleyball, ping-pong or pool.

Immediate access to the main campus is another asset to the Campus Village. Walking to the Student Union or to The Event Center, home of the San Jose State University men's and women's basketball teams, takes a minute. Residents also can walk or bike to the Dr. Martin Luther King, Jr., Library without crossing any streets.

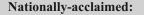


Standing out from the rest:

• The Metropolitan University Scholar's Experience (MUSE) is a program aimed at helping first-year students succeed on campus.

• The annual Career Expo provides recruitment opportunities for SJSU students. Each year employers visit the University to recruit students for available positions. • San Jose State is believed to be the first university in the country to create a Mexican-American Studies Department.

• The nationally-recognized animation program is a collaborative effortbetween San Jose State University and technology, entertainment and telecommunications industry partners.



• 10th-best regional public university in the western United States.

• One of the top-100 nationally for the greatest number of Hispanic bachelor's degree graduates - *Hispanic Outlook in Higher Education* • San Jose State is the number one supplier of engineering, computer science and business graduates to Silicon Valley, the world's high-tech capital.

• San Jose State awards nearly \$60 million in financial aid to 13,000 students each year.



Dr. Martin Luther King, Jr., Library

The Dr. Martin Luther King, Jr., Library, located on the main campus of San Jose State University, is a first-of-its-kind collaboration between a city and a university. The \$177-million, 475,000 square-foot library provides a center for life-long learning. Students, faculty and the community have access to the information they will need for educational and personal growth throughout their lives.

The 10-floor library features:

- 3,623 seats 1,800 seats wired for the Internet
- 400 public computers
- 135 databases of information
- 112 workstations available in four computer instruction labs
- 37 group-project rooms

The collaborative design provides many opportunities for academic, cultural and community programs. Multilingual and special collections for San Jose's diverse ethnic groups are available. An adaptive technology area assures all people have the ability to access the information and databases available.




More than 130 bachelor's and master's degree programs.





The excitement of a large metropolitan campus where many cultures meet, yet students get personal attention in the setting of the university's seven colleges.






San Jose State is the number-one supplier of education, engineering, computer science and business graduates to Silicon Valley, the world's high-tech capital.



Annually ranked among the top-ten masters-level public universities in the West, by U.S. News & World Report's survey of "America's Best Colleges."







FACILITIES

San Jose Municipal Stadium







San Jose Municipal Stadium, or Muni, located at the corner of Alma Street and Senter Road, is the primary home of San Jose State baseball.

Constructed in 1941 at a cost of \$80,000, it is one of the first stadiums built entirely of reinforced concrete. Muni is city-owned and has a natural-grass field.

Over the years, the 5,200-seat stadium has served as the home field for several minor league teams and currently houses the Class A Advanced California League affiliate of the San Francisco Giants, the San Jose Giants. Recent upgrades include a scoreboard which was installed during the 2006 season. Prior to the 2007 season the San Jose State clubhouse was refurbished, a new outfield wall was completed along with new bullpen areas and renovated seating areas.

With the new outfield wall the field dimensions are now 320 feet down the foul lines, 365 feet to the gaps and 390 feet to straightaway center field.

Blethen Field

Thanks to a generous gift from Fred and Sandra Blethen-Chasalow, the San Jose State University baseball program has a first-rate facility on its South Campus.

The gift enabled San Jose State to construct dugouts, a new outfield fence, grandstand seating, a scoreboard and a press box. An infield irrigation system was installed and electrical improvements were made.

The field was renamed Blethen Field, in memory of Howard "Lefty" Blethen, who played baseball at San Jose State from 1933 to 1935. Lefty was inducted into the San Jose State Baseball Hall of Fame in 1987.

Blethen, who is recognized as the first San Jose State graduate to sign a professional baseball contract, enrolled at then-San Jose Normal School after playing professional baseball in the St. Louis Browns organization which included a brief stint in the major leagues.

The new facility was dedicated prior to the 2001 season. Blethen Field is the second home of the San Jose State Spartan baseball team. The field also hosts area high school playoff games and selected summer league competitions.



CULTURE OF CHAMPIONS

SAN JOSE STATE BOASTS 50 NCAA DIVISION I INDIVIDUAL AND 10 TEAM CHAMPIONSHIPS - THE MOST BY ANY CURRENT WESTERN ATHLETIC CONFERENCE SCHOOL



The Spartan baseball team was the 2009 WAC Regular-Season Champions



Juliet Moss ('09) is a member of the US National Water Polo Team. She was a two-time All-America selection and SJSU's career and single-season goal-scoring leader.




Two-Time All-American Arron Oberholser ('98) won the 2006 AT&T Pebble Beach Pro-Am.

CURRENT HEAD COACHES FROM THE SPORTS OF MEN'S SOCCER, BASEBALL, WOMEN'S GOLF, WOMEN'S SOCCER AND WOMEN'S GYMNASTICS HAVE BEEN NAMED THE CONFERENCE COACH OF THE YEAR.



The Spartans women's soccer team are the 2009 & 2010 WAC Regular-Season Champions

CULTURE OF CHAMPIONS



Tariq Abdul-Wahad ('08) was a 1997 NBA first-round draft choice and played for eight seasons.

IN RECENT YEARS, THE SAN JOSE STATE WOMEN'S WATER POLO, SWIMMING AND DIVING, MEN'S SOCCER, WOMEN'S GOLF AND BASEBALL TEAMS WERE NATIONALLY-RANKED IN THE TOP 20.

Spartan Alums Active in Selected Professional Sports

Major League Baseball (MLB) Kevin Frandsen, IF, San Diego Padres Brad Kilby, P, Oakland A's

Gary Hughes, Special Asst. to the G.M., Chicago Cubs

National Football League (NFL)

Rashied Davis, WR, Chicago Bears Heath Farwell, LB, Minnesota Vikings Coye Francies, CB, Cleveland Browns Jarron Gilbert, DL, New York Jets James Jones, WR, Green Bay Packers Dwight Lowery, CB, New York Jets Joe Nedney, K, San Francisco 49ers Christopher Owens, CB, Atlanta Falcons

Gill Byrd, Assistant Coach, Chicago Bears James Saxon, Assistant Coach, Miami Dolphins

Men's Golf Arron Oberholser (PGA Tour) Bob Eastwood (Champions Tour) Mark Wiebe (Champions Tour)

Women's Golf (LPGA)

Dina Ammaccapane Tracy Hanson Pat Hurst Juli Inkster Janice Moodie



Kevin Frandsen ('07), a two-time All-WAC selection, was a member of the Los Angeles Angels of Anaheim in 2010.




In 2009 the Spartans women's golf team won the WAC Championship and participated in the NCAA Championship.

STRENGTH AND CONDITIONING

The Koret Athletic Training Center

The Koret Athletic Training Center, opened in November, 2001, is a state-of-the-art facility that encompasses over 10,000 square feet of training space, and is located adjacent to Spartan Stadium, the athletic locker rooms and the football practice field.

The Koret Athletic Training Center also contains a 1,000-square-foot rehabilitation and training room that services physical therapy and sport-specific rehabilitation. The facility enables the sports medicine staff of athletic trainers, doctors and physical therapists to provide the best possible care to help prevent and rehabilitate injuries.



"Our Philosophy"

• We teach a hands-on approach where the student-athlete is expected to develop a comprehensive understanding of not only the How's, but also the Why's of our program.

• We teach correct movement patterns to optimize efficiency and performance.

• Our program design is centered on ground-based, free weight, multi-joint movements that will transfer to the playing field and keep our studentathletes out of our sports medicine facility.

- Our primary concern is the development of speed in all our sports.
- We develop speed and flexibility through strength.



- Our speed program consists of functional and straight-line speed training. Functional means acceleration, deceleration and change-of-direction work.
- We train through an entire range-of-motion in all lifts to enhance active flexibility, develop strength to prevent injury, and unlock joints with mobility issues.
- Olympic-based movements are utilized for speed of movement, active flexibility and dynamic stability.
- Squats and deadlifts have a permanent home in our program for developing hip strength and back stability. Single-leg variations are used to fix strength imbalance and lateral deficits.





CHRIS HOLDER Director of Strength & Conditioning

"The Koret Athletic Training Center is one of the 'crown jewels' of the San Jose State University athletics program. The sheer size of the facility stops you in your tracks. We have everything a strength and conditioning program could conceivably need at our fingertips. Our student-athletes and coaches are truly blessed to have such a beautiful facility."

-Chris Holder, San Jose State director of strength & conditioning



JEREMY LAYPORT Strength & Conditioning/Baseball

JEFF GARCIA HALL OF CHAMPIONS



The Jeff Garcia Hall of Champions is the latest addition to the San Jose State Athletics Department. Located in the Koret Athletic Training Center, this interactive display features great athletes, great teams, great events and moments in San Jose State Athletics history. Former Spartan athletes that became famous after graduation, great donors, great coaches and administrators are on display. Also displayed in the Jeff Garcia Hall of Champions is the San Jose State Sports Hall of Fame, which includes over 300 former players and coaches.



"I am excited to be able to give something of this magnitude back to San Jose State University," Garcia said in 2001. "They

The Jeff Garcia Hall of Champions is located inside the Koret Athletic Training Center.

have been such an integral part of my life. I am just happy to be at a point in life that I can do something like this. My family and I are proud to create this legacy that will always serve as a reminder of how much San Jose State means to me."

Garcia was a quarterback on the 1991, 1992 and 1993 San Jose State teams. As a sophomore, he was third nationally in passing



Jeff Garcia was in his 17th season as a pro in 2010.



An interactive display features Spartan highlights.



The Hall of Fame has more than 300 inductees.

efficiency. He led San Jose State to its first win in school history over a Big Ten Conference team, the University of Minnesota, and went on to receive honorable mention All-America recognition in 1992. The former school record-holder for total offense with 7,274 yards was named the Outstanding Offensive Player at the 1994 East-West Shrine All-Star Game in Palo Alto, Calif.

"San Jose State has been a stepping stone that has provided me an education, a degree and of course, the tools I needed to be successful in the NFL." - Jeff Garcia

Professionally, he played five seasons (1994 through 1998) for the Calgary Stampeders of the Canadian Football League, was a four-time all-star and led the team to the 1998 Grey Cup championship. Garcia joined the San Francisco 49ers in 1999 and took the team to playoff appearances in 2001 and 2002. He was a Cleveland Brown in 2004, with the Detroit Lions in 2005, led the Philadelphia Eagles to the 2006 NFC playoffs, was a starter for the Tampa Bay Buccaneers in 2007, earning a trip to the Pro Bowl, stayed with the Bucs in 2008, and spent time with both the Oakland Raiders and the Eagles in 2009.

Garcia earned his undergraduate degree as a business administration major from San Jose State University through the National Football League's Continuing Education Program.



Neil Parry's inspirational story can be seen in the Jeff Garcia Hall of Champions.



San Jose State's 10 NCAA team championships are featured in one display.

Credential Requests

Requests for press, radio and photo credentials should be addressed to Richard Strern, San Jose State Athletics, One Washington Square, San Jose, CA 95192-0062. You can also call (408) 924-1208, fax (408) 924-1291, or e-mail requests to richard.stern@sjsu.edu.

Telephones/Wireless

Municipal Stadium and Blethen Field each have one line available for visiting radio broadcasts. Arrangements for the line should be made two weeks in advance. Municipal Stadium also features wireless Internet.

Interviews

Interviews with coaches and players are arranged through the Sports Information Office. Post-game interviews are conducted approximately 15 minutes after the completion of a game. Please call ahead to set up phone interviews.

Sports Information Office

The Sports Information Office is located in the Alan B. Simpkins Intercollegiate Athletics Administration Building, 1393 South Seventh Street. The building is at the corner of South Seventh and Alma streets, two blocks southwest of Municipal Stadium.

Statistics and Services

Copies of the final box score are provided to all media in attendance. A play-by-play account is also available upon request. A fax machine is located inside the Sports Information Office.

News Service

Associated Press

(415) 495-1708

303 Second Street, Suite 680N

San Francisco, CA 94107

(415) 495-4967 (FAX)

www.ap.org

Website

The official San Jose State University Athletics website address is **SJSUSpartans.com**. Player and coaches' biographies, photos, game stories, box scores, live and current statistics are available.

Live Statiscs

Live statistics are available, free of charge, for all Spartan Baseball home games and for a majority of San Jose State's road contests, through **SJSUSpartans.com**.

Directions to San Jose Municipal Stadium

From I-280 South: Take the 10th Street/11th Street exit. Turn right on 10th Street. Follow 10th Street for approximately half a mile to Alma. Turn left on Alma. The stadium is on the right. Paid parking is available in a nearby paved lot.

From I-280 North: Take the 10th Street/11th Street exit. Follow 10th Street for approximately half a mile to Alma. Turn left on Alma. The stadium is on the right. Paid parking is available in a nearby paved lot.

Directions to Blethen Field

From I-280 North: Take the 10th Street/11th Street exit. Turn right on 10th Street. After Keyes Street, stay in the middle lane and turn left into the parking area 30 yards past the Humboldt Street intersection. Park and walk to the field.

From I-280 South: Take the 10th Street/11th Street exit. Go through 11th Street and turn right on 10th Street. After Keyes Street, stay in the middle lane and turn left into the parking area 30 yards past the Humboldt Street intersection. Park and walk to the field.

<u>Media Outlets</u>

Newspapers

The Mercury News www.mercurynews.com 750 Ridder Park Drive San Jose, CA 95190 (408) 920-5354 (408) 920-5244 (FAX)

San Francisco Chronicle www.sfgate.com 901 Mission Street San Francisco, CA 94103 (415) 777-7201 (415) 543-3754 (FAX)

Spartan Daily www.thespartandaily.com San Jose State University San Jose, CA 95192 (408) 924-3280 (408) 924-3237 (FAX) *KSJS (90.5 FM)* www.ksjs.org San Jose State University San Jose, CA 95192 (408) 924-4548

Radio/Television

Update TV San Jose State University San Jose, CA 95192 (408) 924-3250 (408) 924-3251 (FAX)

(408) 924-4583 (FAX)



Lawrence Fan Sports Information Director



Amy Villa Associate Sports Information Director



Richard Stern Assistant Sports Information Director



Brian Morandi Sports Information Assistant



Dominic Urrutia Sports Information Student Assistant

CAMPUS BULLY





SAN JOSE STATE. POWERED BY DEMARINI.

WWW.SJSUSPARTANS.COM

June 3-6 | Fri.-Mon. NCAA Regionals June 10-13 | Fri.-Mon. NCAA Super Regionals June 18-29 | Sat.-Wed. NCAA Men's College World Series Omaha, Neb.

Indicates Doubleheader Jack Gifford Memorial Tournament

Western Athletic Conference Game

All Times Local to Site/Subject to Change



New Mexico State Los Cruces, N.M. 11:00 AM					COUISIANA FECH MUNICIPAL STADIUM 6:00 PM	SUDISIANA TECH (DH) MUNICIPAL STADIUM 3:00 PM	LOUISIANA TECH MUNICIFAL STADIUM 1:00 PM
	24	25	26	27	28	29 "Saccamentin Stato Saccamento, Calif. 2:30 PM	Saccamento State (DH) Sacramento, Calif. 11-20 AM
SUNDAY		MONDAY	TUESDAY	WEDNESDAY	THURSDAY	FRIDAY	SATURDAY
Sacramento State Sacramento, Calil. 1:00 PM			3 STANFORD MUNICIPAL STADIUM 6:00 PM	UC NAVIS Davis, Calif 2:30 PM	5		
	8		10 FACIFIC BLETHEN FIFLD 3:00 FM		12 Hawal'i Honolulu, Hawal'i 6:35 PM	13 "Hawar'i (DH) Honolulu, Hawai't 3:35 PM	
"Hawai'i Konolulu, Kawai'i 1:00 PM				18		•NEVADA MUNICIPAL STADIUM 8:00 PM	*NEVADA (DH) MUNICIPAL STADIUM 1:00 PM
•NEVADA MUNICIPAL STADIUM 1:00 PM	22			25 WAT Tournament Mesa, Ariz.	26 WAC Toomament Mesa, Ariz,	27 WAC Tournament Mexa, Ariz.	WAC Tournament Mesa, Ariz.
WAE Toornament Mesa, Ariz.	29	30	31				

TBA TBA

(DH)

+*

MAR	UC DAVIŠ MUNICIPAL STADIUM 1:00 PM	27	28	29 BROWN MANICIPAL STADIEM 6:00 PM	30 BROWN MANICIPAL STADIUM 6:00 PM	31		
	SUNDAY		MONDAY	TUESDAY	WEDNESDAY	THURSDAY	FRIDAY	SATURDAY
							UC Santa Barkara Santa Barbara, Calif. 3:00 PM	2 UC Santa Botbara Santa Barbara, Calif. 1:00 PM
	UC Santa Barbara Santa Barbara, Calif. 1.00 PM	3	4	5 Stanford Stanford, Calif St00 PM	6	1	INESKO STATE MUNICIFAL STADIUM 6:00 PM	9 •THESKO STATE (DH) MUNICIPAL STADIUM 1:00 PM
	•FRESNO STATE MUNICIPAL STADIUM 1:00 PM	10		12 NUNICIPAL STADIUM 6:00 PM		14	New Messica State Los Cruces, N.M. 6:00 PM	New Mexico State (DH) Los Cruces, N.M. 1:30 PM
_	"New Mexico State Los Cruces, N.M. 11:00 AM	17			20	LOUISIANĂ TECH MUNICIPAL STADIUM 6.00 PM	*LOUISIARA TECH (DH) MUNICIPAL STADIUM 3:00 PM	LOUISIANA TECH MUNICIFAL STADIUM 1:00 PM
PRI		24	25	26		28	29 *Secremento State Secremento, Calif.	30 "Saccamento State (DH) Saccamento, Calif. 11:30:44

H

SUNDAY

MONDAY

14

						ANNTA ELARA MUNICIFAL STADIUM 6:00 PM	Santa Clara Santa Clara, Calif 1:00 PM
SUNDAY		MONDAY	TUESDAY	WEDNESDAY	THURSDAY	FRIDAY	SATURDAY
UCLA Los Angeles, Calif. 1:00 PM	27	28					
SAINT MARY'S MUNICIPAL STADIUM 1:DO PM	20	21	22 UC DAVIS MUNICIPAL STADIUM 5:00 PM	23 ALBANY MUNICIPAL STADIOM 6:00 PM		UCLA Los Aogeles, Calif 6:00 PM	26 VCLA Los Angeles, Calif. 2:00 FM
		14		16		SAINT MARY'S MUNICIPAL STADIOM 6:00 PM	Saint Mary's Maraga, Calif 3-00 PM
							ALUMNI (Exhibition) Municipal Stadium 1-00 pm

WEDNESDAY

TUESDAY

THURSDAY

FRIDAY

SATURDAY

