

TAH STATE FOOTB

13 Conference Championships • 16 Bowl Games • 13 NFL Draft Picks Since 2011 • 108 All-Mountain West Selections (2013-22)

/// 2023 SCHEDULE / RESULTS ///

DATE	OPPONENT	TV	TIME
S 2	at #25 lowa	FS1	L 14-24
S 9	IDAHO STATE	KJZZ/MWN	W 78-28
S 15	at Air Force*	CBSSN	L 21-39
S 23	JAMES MADISON	KJZZ/MWN	L 38-45
S 30	at UConn	CBSSN	W 34-33
07	COLORADO STATE*	KJZZ/MWN	W 44-24
0 13	FRESNO STATE*	CBSSN	L 32-37
0 21	at San José State*	CBSSN	5 pm
N 4	at San Diego State*	Fox/FS1/FS2	TBA
N 11	NEVADA*	KJZZ/MWN	1 pm
N 18	BOISE STATE*	CBSSN	5 pm
N 24	at New Mexico*	CBSSN	1:30 pm
D 2	MW Championship	Fox	1 pm
* Mou	ntain West Game		

All times Mountain. Home games in BOLD CAPS. /// GAME 8 INFORMATION ///

TV: CBS Sports Network	
Play-by-Play	John Sadak
Analyst	Randy Cross
Reporter	. Tiffany Blackmon
Xfinity (Utah)	Ch. 269/753HD
• DISH	Ch. 158
DirecTV	Ch. 221
RADIO: Aggie Sports Netwo	ork
Play-by-Play	Scott Garrard
Analyst	Kevin White
Online kslsports.	com/kslsportszone
SOCIAL MEDIA: #AGGIESA	ALLTHEWAY
X/Instagram	@USUFootball
Facebook	USUFootball
• YouTube	UtahStateFootball

Live Stats stats.statbroadcast.com /// TEAM COMPARISONS ///

AGGIES	CATEGORY	SPARTANS
37.3	Scoring Offense	31.4
32.3	Scoring Defense	32.3
23.1	First Downs	20.6
172.3	Rushing Offense	148.4
163.6	Rushing Defense	210.1
305.6	Passing Offense	242.7
251.0	Passing Defense	186.1
477.9	Total Offense	391.1
414.6	Total Defense	396.3
49/62.0	Penalties/YPG	42/48.0
36.7	Net Punting	35.6
26:43	Time of Possession	29:40
37.1	3rd Down %	39.0
64.7	4th Down %	30.8
12-71	Sacks-Yards	9-60
22-130	Sacks Allowed	13-99
38-119	Tackles for Loss-Yards	29-97
45-179	. Tackles for Loss Allowed	I 35-149

AGGIES CONTINUE MOUNTAIN WEST PLAY AT SAN JOSÉ STATE SATURDAY

Game will be televised on CBS Sports Network at 5 p.m. (MT).



 Utah State has won 10 straight games against San José State by an average of 22.8 points. Six of USU's last seven wins in the series have been by at least 22 points and it has scored at least 35 points in each of its last seven meetings. USU has also won five-straight road games in the series and has outscored SJSU 198-66 (49.5-16.5) in its last four road wins.

/// THE MATCHUP ///

UTAH STATE (3-4, 1-2 MW) **vs. SAN JOSÉ STATE** (2-5, 1-2 MW) Saturday, Oct. 21, 2023 • 5 p.m. (MT) • San Jose, California • CEFCU Stadium (18,265)

UTAH STATE AGGIES

2023 Record: 3-4, 1-2 Mountain West

Last Game: Oct. 13, 2023 • L, 32-37 vs. Fresno State

Head Coach: Blake Anderson

• School Record: 20-14 (3rd year)

• Career Record: 71-51 (10th year)

• Mountain West Record: 12-7 (3rd year)

• Conference Record: 50-25 (10th year)

• vs. San José State: 2-0

Statistical Leaders

• Pass: Cooper Legas (101-153, 1,338, 13TD, 6 INT)

• Rush: Davon Booth (73-446, 4TD)

• Rec.: Jalen Royals (39-647, 9TD)

• Def.: MJTafisi Jr. (69TKL, 5.5TFL, 1 FF)

SAN JOSÉ STATE SPARTANS

2023 Record: 2-5, 1-2 Mountain West

Last Game: Oct. 14, 2023 •W, 52-24 at New Mexico

Head Coach: Brent Brennan

• School Record: 29-47 (7th year)

• Career Record: 29-47 (7th year)

• Mountain West Record: 19-30 (7th year)

• Conference Record: 19-30 (7th year)

• vs. Utah State: 0-4

Statistical Leaders

• Pass: Chevan Cordeiro (133-222, 1,619, 8TD, 3 INT)

• Rush: Kairee Robinson (73-471, 10TD)

• Rec.: Nick Nash (30-287, 4TD)

• **Def.**: Bryun Parham (60TKL, 1.0TFL, 2 FR, 1 FF)

/// KICKOFF COVERAGE ///

- Utah State (3-4, 1-2 MW) continues Mountain West play at San José State (2-5, 1-2 MW) on Saturday, Oct. 21, at 5 p.m. (MT), on CBS Sports Network (Xfinity Ch. 269/753HD, DISH Ch. 158, DirecTV Ch. 221) with John Sadak (play-by-play), Randy Cross (analyst) and Tiffany Blackmon (reporter) on the call.
- Utah State and San José State have won two of the last three Mountain West Championships as USU won the title in 2021 and SJSU in 2020.
- Utah State's four losses this year have been to opponents that have a combined 24-2 (.923) record in No. 22 Air Force (6-0), No. 24 Iowa (6-1), (RV) James Madison (6-0) and (RV) Fresno State (6-1).
- Utah State has been outscored 91-17 in the first quarter this season, but has outscored its opponents 244-139 the remainder of the game, including 99-58 in the second quarter, 72-28 in the third quarter and 73-53 in the fourth quarter.
- Utah State is 49-32 (.605) all-time in Mountain West play, including a 22-17 (.564) road record. USU is 6-3 in its last nine MW road games and 20-14 (.588) in its last 34 road games overall, which includes a 10-6 (.625) road record under head coach Blake Anderson.
- Utah State (49-32) has the third-best record against Mountain West opponents since it joined the league in 2013. Boise State (69-16) has the best record during that time, while San Diego State (59-24) has the second-best record. San José State has the ninth-best record (35-48).
- Utah State leads the Mountain West and is 15th in the nation in total offense at 477.9 yards per game. USU is also second in the MW and 16th in the nation in scoring offense (37.3 ppg), and second in the MW and 17th in the nation in passing offense (305.6 ypg).
- Utah State's defense leads the Mountain West and ranks sixth in the nation with its 14 forced turnovers, while also ranking second in the MW and eighth in the nation with six fumble recoveries, and fourth in the MW and 17th in the nation with eight passes intercepted.
- Utah State is the only FBS team in the nation that has two players with at least eight touchdown catches this year in junior WR Jalen Royals and senior WR Terrell Vaughn. Royals is tied for first in the nation with nine touchdowns, while Vaughn has eight. USU is also one of just three teams, along with Washington and LSU, to have two players averaging 87.0 or more receiving yards per game.









STATE 2023 UTAH STATE ROSTERS

ALPHABETICAL		NILL	MERICAL						
No. Name	Pos.		Name	Pos.	Ht.	Wt.	CI.	Fyn	Hometown (High School/Last School)
33 Alford, Max	ILB	0	Terrell Vaughn	WR	5-7	175	Sr.	1L	Oxnard, California (Westlake HS/Ventura College)
69 Alo, Falepule	OL	1	Jalen Royals	WR	6-0	195	Jr.	1L	Powder Springs, Georgia (Hillgrove HS/Georgia Military College)
54 Andersen, Teague	OL	1	Anthony Switzer	S	6-0	210	Jr.	RS	Augusta, Arkansas (Marion HS/Arkansas State)
11 Andreasen, Zion	DE	2	Robert Briggs Jr.	RB	5-6	185	So.	1L	Bellville, Texas (Bellville HS)
22 Anyanwu, Michael	СВ	2	MJ Tafisi Jr.	ILB	6-0	250	G-Sr.		West Jordan, Utah (Alta HS/Washington)
13 Ashford III, AI	СВ	3	Rahsul Faison	RB	5-11	200	Jr.	JC	Pottstown, Pennsylvania (Salisbury (CT) HS/Snow College)
58 Asoau Fua, Shively	OL	3	Javar Strong	S	6-3	195	So.	JC	Cherokee, Alabama (Muscle Shoals HS/Hutchinson CC)
28 Bailey, Jaydon	RB	4	Micah Davis	WR	5-11	185	Jr.	JC	Atlanta, Georgia (Harrison HS/Iowa Western CC)
40 Barthiel, Gavin	ILB	5	Cooper Legas	QB	6-1	215	G-Sr.		Orem, Utah (Orem HS)
13 Black, Zakkarii	WR	5	Omari Okeke	S	6-2	195	Sr.	1L	Bellflower, California (Bellflower HS/Cerritos College)
6 Booth, Davon	RB	6	Davon Booth	RB	5-10	205	Jr.	JC	North Las Vegas, Nevada (El Monte (CA) HS/Cerritos College)
60 Bowles, Wyatt	OL	6	Ike Larsen	S	5-10	185	So.	1L	Smithfield, Utah (Sky View HS)
8 Bowman, Colby	WR	7	Arcelles Johnson	WR	6-5	190	Jr.	JC	Woodland Hills, California (El Camino Real HS/Moorpark College)
2 Briggs Jr., Robert	RB	7	Xavion Steele	CB	5-9	180	G-Sr.	2L	Hemet, California (Orange Luthern HS/Fullerton College)
24 Bryan, Gabriel	CB	8	Colby Bowman	WR	6-2	195	G-Jr.	TR	Orange, California (St. John Bosco HS/Stanford)
85 Buchanan, Parker	TE	8	Hale Motu'apuaka	DT	6-1	290	Sr.	4L	Honolulu, Hawaii (Punahou HS)
82 Christensen, Cole	WR	9	Poukesi Vakauta	DT	6-0	305	Sr.*	2L	Euless, Texas (Trinity HS)
46 Conlon, Emerson	DT	9	Kyle Van Leeuwen	WR	5-9	190	Sr.*	2L	Provo, Utah (Timpview HS)
29 Cottle, Corbin	RB	10	Jaiden Francois	CB	6-0	190	Jr.	TR	Florida City, Florida (South Dade HS/UCF)
19 Davis, Chase	S	_10	McCae Hillstead	QB	5-10	185	Fr.	HS	Lehi, Utah (Skyridge HS)
11 Davis, Kahanu	WR	11	Zion Andreasen	DE	6-4	230	Fr.	HS	Salt Lake City, Utah (East HS)
4 Davis, Micah	WR	11	Kahanu Davis	WR	5-10	180	Jr.	JC	Kapa'a, Hawaii (Kapa'a HS/Southwestern College)
17 Dickerson, Avante	CB	12	Simeon Harris	S	5-11	185	So.	TR	Vallejo, California (Benicia HS/Colorado)
18 Drew, JD	CB	12	Chase Tuatagaloa	TE	6-4	230	Fr.	RS	Orem, Utah (Orem HS)
23 Dye, Devin	S	13	Al Ashford III	CB	6-0	180	So.	TR	Denver, Colorado (Cherry Creek HS/Wisconsin)
3 Faison, Rahsul	RB	13	Zakkarii Black	WR	5-6	135	Fr.	HS	Covina, California (Charter Oak HS)
22 Finau, Sione 32 Fitzgerald, Paul	RB DE	14	Ezra Harris	QB	6-1	195	Fr.	HS	Stansbury Park, Utah (Stansbury HS)
		14	Bronson Olevao Jr.	ILB	6-1	215	Fr.	RS	Salt Lake City, Utah (Highland HS)
28 Fjord, Bowen 25 Flores, Noah	ILB CB	15	Otto Tia	WR CB	6-4	215	So. Fr.	1L HS	Layton, Utah (Northridge HS)
24 Foster, Reggie	RB	16 16	Ja'kheo Mitchell Levi Williams	QB	5-11 6-5	175 230	G-Jr.		St. George, Utah (Dixie HS) Canyon Lake, Texas (Smithson Valley HS/Wyoming)
10 Francois, Jaiden	CB	17	Avante Dickerson	СВ	6-0	175	R-So		Omaha, Nebraska (Westside HS/Oregon)
77 Frias III, Ralph	OL	17	Zeke Payne	QB	6-1	215	Jr.	TR	San Diego, California (Rancho Bernardo HS/New Mexico Highlands)
49 Garcia, Jacob	LS	18	Jackson Olsen	WR	6-4	190	Fr.	HS	Millville, Utah (Ridgeline HS)
74 Griffiths, Jarvis	OL	18	JD Drew	CB	6-0	165	Fr.	RS	Tulsa, Oklahoma (Booker T. Washington HS)
14 Harris, Ezra	QB	19	Chase Davis	S	6-3	180	Fr.	HS	Little Elm, Texas (Little Elm HS)
12 Harris, Simeon	S	19	Austin Okerwa	WR	6-1	190	Fr.	RS	Salt Lake City, Utah (Skyline HS)
55 Hellmann, Jake	OL	20	Cole Joyce	ILB	6-0	235	So.	1L	Bentonville, Arkansas (Bentonville HS/UCF)
10 Hillstead, McCae	QB	21	Jaylen Martin	CB	6-2	175	Jr.	JC	Los Angeles, California (Roosevelt HS/East Los Angeles College)
61 Iosua, K'leyone	OL	22	Michael Anyanwu	СВ	5-9	180	G-Sr.		Covina, California (Charter Oak HS)
7 Johnson, Arcelles	WR	22	Sione Finau	RB	5-11	185	Sr.	TR	Kearns, Utah (Kearns HS/BYU)
43 Jolley, Kaden	DE	23	Devin Dye	S	6-0	185	So.	JC	San Diego, California (Cathedral Catholic HS/Palomar College)
51 Jolley, Tanner	DE	23	Grant Page	WR	6-3	200	R-Fr.	TR	Boulder, Colorado (Fairview HS/Colorado)
31 Jones, Cooper	RB	24	Gabriel Bryan	CB	6-0	180	Jr.	JC	Windsor, Connecticut (Windsor HS/Navarro CC)
20 Joyce, Cole	ILB	24	Reggie Foster	RB	5-9	185	Fr.	HS	North Lauderdale, Florida (American Heritage HS)
78 Keele, Cole	OL	25	Noah Flores	CB	5-10	170	Fr.	HS	Sandy, Utah (Alta HS)
72 Knapp, Calvin	OL	25	Quentin Riley	WR	6-1	195	Fr.	RS	Meridian, Idaho (Meridian HS)
63 Kotsanlee, Stephen	Р	26	Kyrese Rowan	WR	5-10	185	Jr.	1L	Ogden, Utah (Roy HS/Utah)
87 Lane, Broc	TE	27	Logan Pili	ILB	6-0	225	R-Fr.		Provo, Utah (Timpview HS/BYU)
6 Larsen, Ike	S	_28	Jaydon Bailey	RB	5-10	190	Fr.	HS	Cibolo, Texas (Steele HS)
55 Lauhingoa, Siaosi	DT	28	Bowen Fjord	ILB	6-1	225	Fr.	HS	Boerne, Texas (Boerne-Champion HS)
5 Legas, Cooper	QB	29	Corbin Cottle	RB	5-9	185	Fr.	HS	Bountiful, Utah (Bountiful HS)
84 MacGillivray, Ryder	WR	29	Jackson Sundstrom	S	6-0	190	R-Fr.		Smithfield, Utah (Sky View HS/Concordia College)
50 McDougall, Alexander 44 Maile, Bo	LS	30	Josh Williams	ILB	6-1	205	Fr.	RS	Mesquite, Texas (Mesquite HS)
*	DT	31	Cooper Jones	RB	5-6	170	Sr.	2L	Elko, Nevada (Elko HS/Butte College)
94 Mamea, Vaughn	DT V/D	31	Kadiyon Sweat	S	6-0	190	Fr.	HS	Lehi, Utah (Lehi HS)
47 Marks, Ryan	K/P CB	32	Paul Fitzgerald	DE	6-3	240	Fr.	RS	Idaho Falls, Idaho (Thunder Ridge HS)
21 Martin, Jaylen		33	Max Alford	ILB	6-1	235	So.	1L	Park City, Utah (Park City HS)
62 Maui, Aloali'i 79 Meacham, Wade	OL OL	34	Teeg Slone	S ++ S	6-0 5-11	185	So. Sr.	JC	Rocklin, California (Rocklin HS/American River College)
96 Mells, Sir	DT	36	Dusten Ramseyer-Burde Jaeden Wright	ιι S ILB	5-11 6-0	190 190	Sr. Fr.	SQ	Anahola, Hawaii (Kapa'a HS/Linfield) Pleasant Grove, Utah (Pleasant Grove HS)
73 Migao, Elia	OL	38	Titan Saxton	S		165	Fr. Fr.	HS	Smithfield, Utah (Sky View HS)
45 Migao, Enoka	DE	40	Gavin Barthiel	S ILB	5-11 6-0	225	Fr. So.	TR	Lakeland, Florida (Lake Gibson HS/Washington State)
16 Mitchell, Ja'kheo	CB	40	Maka Tu'akoi	DE	6-0 6-5	210	So. So.	JC	West Jordan, Utah (Alta HS/Independence CC)
86 Monney, Will	TE	41	John Ward	DE	6-4	245	50. Jr.	1L	Palmdale, California (Palmdale HS/UCLA)
90 Mosley Jr., Clifton	DT	42	Kaden Jolley	DE	6-4 6-1	245	Jr. Jr.	SQ	Fruita, Colorado (Fruita Monument HS)
56 Motes, Cole	OL	43	Bo Maile	DE	6-1 6-2	280	Jr. So.	50 1L	South Jordan, Utah (Bingham HS)
8 Motu'apuaka, Hale	DT	45	Enoka Migao	DE	6-2 6-4	255	So.	1L	Temecula, California (Chaparral HS)
65 Motu'apuaka, Tavo	OL	46	Emerson Conlon	DT	6-2	245	Fr.	HS	Holladay, Utah (Olympus HS)
89 Nimrod, Elliott	PK	47	Ryan Marks	K/P	5-11	215	Fr.	RS	Farmington, Utah (Farmington HS)
		_ /	yan warks	17/1	J-11	210		.10	rannington, otan (rannington 110)

2

2023 UTAH STATE ROSTERS



NUI	MERICAL							AL	PHABETICAL	
No.	Name	Pos.	Ht.	Wt.	CI.	Ехр.	Hometown (High School/Last School)	No.	Name	Pos
48	Seni Tuiaki	DT	6-1	280	So.	1L	Salt Lake City, Utah (East HS)	66	Nomani, Sione	OL
49	Jacob Garcia	LS	6-0	250	Jr.	2L	Anaheim, California (Servite HS)	5	Okeke, Omari	S
50	Alexander McDougall	LS	5-11	205	Fr.	HS	Corona, California (Centennial HS)	19	Okerwa, Austin	WR
51	Tanner Jolley	DE	6-2	225	Fr.	HS	Fruita, Colorado (Fruita Monument HS)	14	Olevao Jr., Bronson	ILB
52	Blaine Spires	DE	6-2	240	Jr.	TR	Youngstown, Ohio (East HS/Bowling Green)	18	Olsen, Jackson	WR
54	Teague Andersen	OL	6-5	295	Fr.	RS	Lehi, Utah (Lehi HS)	76	Owens, Jackson	OL
55	Jake Hellmann	OL	6-5	305	Jr.	JC	Pleasant View, Utah (Weber HS/College of San Mateo)	23	Page, Grant	WR
55	Siaosi Lauhingoa	DT	6-2	285	Jr.	JC	Kahuku, Hawaii (Kahuku HS/Independence CC)	17	Payne, Zeke	QB
56	Cole Motes	OL	6-5	305	Jr.	2L	Thatcher, Arizona (Thatcher HS)		Pili, Logan	LB
56	Ioholani Raass	DE	6-2	235	So.	JC	Lehi, Utah (Skyridge HS/Snow College)	67	Pond, Adam	OL
58	Shively Asoau Fua	OL	6-5	315	Jr.	JC	San Francisco, California (Mission HS/Chabot College)		Raass, loholani	DE
59	William Testa	PK	5-10	200	Jr.	JC	Bergamo, Italy (Bergamo HS/New Mexico Military Institute)	75	Radford, Bryce	OL
60	Wyatt Bowles	OL	6-5	290	Sr.	2L	West Point, Utah (Syracuse HS)	36	Ramseyer-Burdett, Dusten	S
61	K'leyone Iosua	OL	6-3	305	Fr.	HS	Lehi, Utah (Skyridge HS)		Riley, Quentin	WR
62	Aloali'i Maui	OL	6-1	300	So.	JC	Pago Pago, American Samoa (Tafuna HS/New Mexico Military Institute)	26	Rowan, Kyrese	WR
63	Stephen Kotsanlee	Р	6-1	205	Sr.*	3L	Melbourne, Australia (Box Hill HS)	1		WR
65	Tavo Motu'apuaka	OL	6-5	330	Fr.	RS	Honolulu, Hawaii (Mililani HS)		Saxton, Titan	S
66	Sione Nomani	OL	6-4	315	Jr.	JC	Tigard, Oregon (Tigard HS/Snow College)		Sia, Jr	OL
67	Adam Pond	OL	6-5	295	Fr.	RS	Lehi, Utah (Skyridge HS)		Slone, Cian	DE
69	Falepule Alo	OL	6-2	285	Sr.*	2L	Gonzales, Louisiana (West (UT) HS)		Slone, Teeg	S
70	Jr Sia	OL	6-4	360	Fr.	HS	Herriman, Utah (Mountain Ridge HS)		Spires, Blaine	DE
72	Calvin Knapp	OL	6-4	280	G-Sr.	2L	Jackson, Wisconsin (Germantown HS/Iowa Western CC)	7	Steele, Xavion	СВ
73	Elia Migao	OL	6-2	310	So.	1L	Temecula, California (Chaparral HS)	83	Sterzer, Josh	TE
74	Jarvis Griffiths	OL	6-3	280	Fr.	HS	American Fork, Utah (American Fork HS)	3	Strong, Javar	S
75	Bryce Radford	OL	6-6	320	Fr.	RS	Hyde Park, Utah (Green Canyon HS)		Sundstrom, Jackson	S
76	Jackson Owens	OL	6-5	295	Sr.*	1L	Sandy, Utah (East HS)		Sweat, Kadiyon	S
77	Ralph Frias III	OL	6-6	340	G-Sr.	TR	Safford, Arizona (Safford HS/Arizona State)		Switzer, Anthony	S
78	Cole Keele	OL	6-4	280	Fr.	HS	Morgan, Utah (Morgan HS)			ILB
79	Wade Meacham	OL	6-5	310	G-Sr.	3L	Layton, Utah (Layton HS)	59	Testa, William	PK
82	Cole Christensen	WR	5-10	165	Fr.	HS	Highland, Utah (Lone Peak HS)	15	Tia, Otto	WR
83	Josh Sterzer	TE	6-3	240	Sr.*	3L	Salt Lake City, Utah (Taylorsville HS)	95	Tomczyk, Adam	DE
84	Ryder MacGillivray	WR	6-1	175	So.	1L	Provo, Utah (Provo HS)		Tuatagaloa, Chase	TE
85	Parker Buchanan	TE	6-5	240	So.	1L	Brigham City, Utah (Box Elder HS)	41	Tu'akoi, Maka	DE
86	Will Monney	TE	6-4	230	Fr.	HS	Springville, Utah (Springville HS)		Tuiaki, Seni	DT
87	Broc Lane	TE	6-4	245	Jr.*	2L	Chandler, Arizona (Perry HS)	9	Vakauta, Poukesi	DT
89	Elliott Nimrod	PK	6-0	180	Jr.	2L	Bentonville, Arkansas (Bentonville HS/Arkansas State)	9	Van Leeuwen, Kyle	WR
90	Clifton Mosley Jr.	DT	6-3	340	Jr.	JC	Shreveport, Louisiana (Calvary Baptist Academy/Navarro CC)		Vaughn, Terrell	WR
92	Dalin Walker	DT	6-3	255	Fr.	HS	Meridian, Idaho (Owyhee HS)		Vogl, Bryan	DT
93	Bryan Vogl	DT	6-2	250	Fr.	HS	Eagle Mountain, Utah (Cedar Valley HS)		Walker, Dalin	DT
94	Vaughn Mamea	DT	6-2	345	Jr.	JC	San Jose, California (Independence HS/College of San Mateo)		Ward, John	DE
95	Adam Tomczyk	DE	6-3	225	Fr.	RS	Los Alamitos, California (Los Alamitos HS)		Williams, Josh	ILB
96	Sir Mells	DT	6-4	300	R-Fr.		Orlando, Florida (Liberty (NEV) HS/Oregon)		Williams, Levi	QB
98	Cian Slone	DE	6-4	225	Jr.	JC	Rocklin, California (Rocklin HS/American River College)		Wright, Jaeden	ILB
* - Ha	*- Has a super senior season available.									

/// COACHES / SUPPORT STAFF ///

Head Coach/Offensive Coordinator (Quarterbacks): Blake Anderson (Sam Houston State, 1992), Third Year; Defensive Coordinator: Joe Cauthen (Stephen F. Austin, 1990), First Year; Special Teams Coordinator: Joe Cauthen (Stephen F. Austin, 1990), First Year; Special Teams Coordinator: Joe Cauthen (Stephen F. Austin, 1990), First Year; Special Teams Coordinator: Joe Cauthen (Stephen F. Austin, 1990), First Year; Special Teams Coordinator: Joe Cauthen (Stephen F. Austin, 1990), First Year; Special Teams Coordinator: Joe Cauthen (Stephen F. Austin, 1990), First Year; Special Teams Coordinator: Joe Cauthen (Stephen F. Austin, 1990), First Year; Special Teams Coordinator: Joe Cauthen (Stephen F. Austin, 1990), First Year; Special Teams Coordinator: Joe Cauthen (Stephen F. Austin, 1990), First Year; Special Teams Coordinator: Joe Cauthen (Stephen F. Austin, 1990), First Year; Special Teams Coordinator: Joe Cauthen (Stephen F. Austin, 1990), First Year; Special Teams Coordinator: Joe Cauthen (Stephen F. Austin, 1990), First Year; Special Teams Coordinator: Joe Cauthen (Stephen F. Austin, 1990), First Year; Special Teams Coordinator: Joe Cauthen (Stephen F. Austin, 1990), First Year; Special Teams Coordinator: Joe Cauthen (Stephen F. Austin, 1990), First Year; Special Teams Coordinator: Joe Cauthen (Stephen F. Austin, 1990), First Year; Special Teams Coordinator: Joe Cauthen (Stephen F. Austin, 1990), First Year; Special Teams Coordinator: Joe Cauthen (Stephen F. Austin, 1990), First Year; Special Teams Coordinator: Joe Cauthen (Stephen F. Austin, 1990), First Year; Special Teams Coordinator: Joe Cauthen (Stephen F. Austin, 1990), First Year; Special Teams Coordinator: Joe Cauthen (Stephen F. Austin, 1990), First Year; Special Teams Coordinator: Joe Cauthen (Stephen F. Austin, 1990), First Year; Special Teams Coordinator: Joe Cauthen (Stephen F. Austin, 1990), First Year; Special Teams Coordinator: Joe Cauthen (Stephen F. Austin, 1990), First Year; Special Teams Coordinator: Joe Cauthen (Stephen F. Austin, 1990), First Yea tor: Nick Paremski (Wisconsin-La Crosse, 2003), Third Year; Co-Offensive Coordinator (Wide Receivers): Kyle Cefalo (Colorado, 2012), Third Year; Defensive Passing Game Coordinator (Cornerbacks): Mitchell White (Michigan State, 2012), First Year; Assistant Coach (Tight Ends): DJTialavea (Utah State, 2013), Third Year; Assistant Coach (Linebackers): Mike Zuckerman (Miami, Florida, 2012), Third Year; Assistant Coach (Offensive Line): Cooper Bassett (Oklahoma State, 2012), FirstYear; Assistant Coach (Defensive Line): Tevita Finau (Utah, 2012), FirstYear; Assistant Coach (Running Backs): Rodney Freeman II (Abilene Christian, 2009), FirstYear; Assistant Coach (Safeties): Ethan Morriss (WestTexas A&M, 2015), ThirdYear; Director of Athletic Development: Paul Jackson (Montclair State, 2006), ThirdYear; Assistant Strength Coach: Julian Whitehead (Mississippi, 2011), Third Year; Assistant Strength Coach: Thomas Gilson (Massachusetts, 2011), Third Year; Strength Graduate Assistant: Andy Koch (Utah State, 2022), Second Year; Senior Defensive Analyst: Tim Burmeister (Wisconsin-Stevens Point, 2015), Fourth Year; Senior Defensive Analyst: Blaise Taylor (Arkansas State, 2016), First Year; Offensive Analyst: Hayden Kingston (UCF, 2020), Third Year; Senior Special Teams Analyst: Bobby Dodd (Arkansas State, 2016), Third Year; Defensive Graduate Assistant: BJ Edmunds (Arkansas State, 2019), Third Year; Defensive Graduate Assistant: Derrick Nsubuga (Lindenwood, 2016), First Year; Offensive Graduate Assistant: Brandon Bowling (Arkansas State, 2020), First Year; Offensive Graduate Assistant: Cob Summers (Harding University, 2022), First Year; Director of Operations: Scotty Conley (Texas A&M-Commerce, 1970), Third Year; Director of Player Personnel: Kevin Goodwin (Stephen F. Austin, 1995), First Year; Director of Player Development and Community Engagement: Austin Albrecht (Utah State, 2016), Third Year; Director of Internal Operations: JT May (Arizona, 2013), Third Year; Defensive Recruiting Analyst: Tyrone Saterfield (Louisville, 2015), First Year; Offensive Recruiting Analyst: Jake Spence (Kansas, 2023), First Year; Director of Creative Content: Walker Erickson (Weber State, 2023), First Year; Administrative Assistant: Elsie Murphy (Utah State, 2023), First Year; Associate Athletics Director for Sports Medicine: Mike Williams (Utah State, 1996), 25th Year; Assistant Athletics Director for Video Operations: Bill Garren (Idaho State, 2002), 18th Year; Equipment Manager: Chris Dunlap (Sam Houston State, 2019), First Year.

/// ON THE SIDELINES ///



Blake Anderson Head Coach/ Off. Coord./QB



Joe Cauthen Defensive Coordinator



Nick **Paremski** Special Teams



Mitchell White Def. Passing



D.I Tialavea Tight Ends



Bassett Offensive Line



Finau Defensive

Line



Freeman II Running Backs





Kyle Cefalo Co-Offensive



/// IN THE PRESS BOX ///

Zuckerman Linebackers



Ethan **Morriss** Safeties

3





2023 UTAH STATE DEPTH CHART

		/// OFFENSE ///
WR -or-	1 11 4	Jaylen Royals (6-0, 195, Jr., 1L) Kahanu Davis (5-10, 180, Jr., JC) Micah Davis (5-11, 185, Jr., JC)
-01-	23	Grant Page (6-3, 200, R-Fr., TR)
SLOT	0	Terrell Vaughn (5-7, 175, Sr., 1L)
	4	Micah Davis (5-11, 185, Jr., JC)
	26	Kyrese Rowan (5-10, 185, Jr., 1L)
	84	Ryder MacGillivray (6-1, 175, So., 1L)
LT	77	Ralph Frias III (6-6, 340, G-Sr., TR)
	72	Calvin Knapp (6-4, 280, G-Sr., 2L)
LG	60	Wyatt Bowles (6-5, 290, Sr., 2L)
	79	Wade Meacham (6-5, 310, G-Sr., 3L)
С	69	Falepule Alo (6-2, 285, Sr., 2L)
	62	Aloali'i Maui (6-1, 300, So., JC)
RG	65	Tavo Motu'apuaka (6-5, 330, Fr., RS)
	62	Aloali'i Maui (6-1, 300, So., JC)
RT	56	Cole Motes (6-5, 305, Jr., 2L)
-or-	54	Teague Andersen (6-5, 295, Fr., RS)
	58	Shively Asoau Fua (6-5, 315, Jr., JC)
TE	83	Josh Sterzer (6-3, 240, Sr., 3L)
-or-	87	Broc Lane (6-4, 245, Jr., 2L)
	86	Will Monney (6-4, 230, Fr., HS)
WR	15	Otto Tia (6-4, 215, So., 1L)
-or-	8	Colby Bowman (6-2, 195, G-Jr., TR)
-or-	4	Micah Davis (5-11, 185, Jr., JC)
	7	Arcelles Johnson (6-5, 190, Jr., JC)
RB	2	Robert Briggs Jr. (5-6, 185, So., 1L)
-or-	6	Davon Booth (5-10, 205, Jr. JC)
	3	Rahsul Faison (5-11, 200, Jr., JC)
QB	10	McCae Hillstead (5-10, 185, Fr., HS)
	5	Cooper Legas (6-1, 215, G-Sr., 1L)
	16	Levi Williams (6-5, 230, G-Jr., 1L)

		/// DEFENSE ///
DE	32 98 52	Paul Fitzgerald (6-3, 240, Fr., RS) Cian Slone (6-4, 225, Jr., JC) Blaine Spires (6-2, 240, Jr., TR)
DT	48 9 55 90	Seni Tuiaki (6-1, 280, So., 1L) Poukesi Vakauta (6-0, 305, Sr., 2L) Siaosi Lauhingoa (6-2, 285, Jr., JC) Clifton Mosley Jr. (6-3, 340, Jr., JC)
DT	8 44 96	Hale Motu'apuaka (6-1, 290, Sr., 4L) Bo Maile (6-2, 280, So., 1L) Sir Mells (6-4, 300, R-Fr., TR)
DE	45 42 56	Enoka Migao (6-4, 255, So., 1L) John Ward (6-4, 245, Jr., 1L) Ioholani Raass (6-2, 235, So., JC)
WILL	1 40 14	Anthony Switzer (6-0, 210, R-Jr.,TR) Gavin Barthiel (6-0, 225, So.,TR) Bronson Olevao Jr. (6-1, 215, Fr., RS)
MIKE	2 20 27	MJTafisi Jr. (6-0, 250, G-Sr., 1L) Cole Joyce (6-0, 235, So., 1L) Logan Pili (6-0, 225, R-Fr., TR)
SAM	10 22	Jaiden Francois (6-0, 190, Jr., TR) Michael Anyanwu (5-9, 180, G-Sr., 4L)
СВ	18 17 7	JD Drew (6-0, 165, Fr., RS) Avante Dickerson (6-0, 175, R-So.,TR) Xavion Steele (5-9, 180, G-Sr., 2L)
BS	6 34	Ike Larsen (5-10, 185, So., 1L) Tegg Slone (6-0, 185, So., JC)
FS	23 12	Devin Dye (6-0, 185, So., JC) Simeon Harris (5-11, 185, So., TR)
СВ	22 24 13	Michael Anyanwu (5-9, 180, G-Sr., 4L) Gabriel Bryan (6-0, 180, Jr., JC) Al Ashford III (6-0, 180, So., TR)

			/// SPECIALIS
P	47 89	Ryan Marks (5-11, 215, Fr., RS) Elliott Nimrod (6-0, 180, Jr., 2L)	
PK	59 89	WilliamTesta (5-10, 200, Jr., JC) Elliott Nimrod (6-0, 180, Jr., 2L)	
КО	89 47	Elliott Nimrod (6-0, 180, Jr., 2L) Ryan Marks (5-11, 215, Fr., RS)	
LS	49 50	Jacob Garcia (6-0, 250, Jr., 2L) Alexander McDougall (5-11, 205, Fr., HS)	

.ISTS ///		
HLD	47 89	Ryan Marks (5-11, 215, Fr., RS) Elliott Nimrod (6-0, 180, Jr., 2L)
PR	4 31	Micah Davis (5-11, 185, Jr., JC) Cooper Jones (5-6, 170, Sr., 2L)
KOR	0 4	Terrell Vaughn (5-7, 175, Sr., 11) Micah Davis (5-11, 185, Jr., JC)

Bold -- denotes 2022 starter

/// PRONUNCIATION GUIDE ///

11	Zion Andreasen Ann-dray-sen
69	Falepule Alo Fuh-lay-poo-lay Ah-low
22	Michael Anyanwu Aun-yawn-wu
58	Shively Asoau Fua
	Shy-v-ley Ah-suh-wow-uh Fuh-uh
40	Gavin Barthiel Bar-theel
13	Zakkarii Black Zuh-car-ee
6	Davon Booth Duh-von
60	Wyatt Bowles Bowls
11	Kahanu Davis Kuh-hah-new
3	Rahsul Faison Ruh-suhl Fay-zon
22	Sione Finau See-oh-knee Fee-now
28	Bowen Fjord Fee-ord
10	Jaiden Francois Jay-dun Fran-swah
77	Ralph Frias III Free-us
12	Simeon Harris Sim-e-un
61	K'leyone losua Kay-lee-oh-knee Yo-soo-uh
63	Stephen Kotsanlee Kot-sun-lee

55	Siaosi Lauhingoa See-oh-say Luh-hing-noa	
5	Cooper Legas Luh-gah	
44	Bo Maile My-lay	
94	Vaughn Mamea Ma-meh-ah	
62	Aloali'i Maui Uh-low-uh-lee-ee Maw-ee	
79	Wade Meacham Me-chum	
73	Elia Migao Eh-lee-uh Ming-ow	
45	Enoka Migao Eh-no-kuh Ming-ow	
16	Ja'kheo Mitchell Juh-key-oh	
86	Will Monney Money	
56	Cole Motes Mow-ts	
8	Hale Motu'apuaka	
	Huh-lay Mow-too-uh-poo-uh-kuh	
65	Tavo Motu'apuaka	
	Tah-vo Mow-too-uh-poo-uh-kuh	
66	Sione Nomani See-oh-knee Nam-uh-knee	
5	Omari Okeke Oh-mar-ee Oh-key-key	
19	Austin Okerwa Ok-ru-wa	

14	Bronson Olevao Jr	Oh-leh-vow
27	Logan Pili	Pee-lee
56	Ioholani Raass	Yo-huh-law-knee Ross
70	Jr Sia	See-yuh
98	Cian Slone	Key-un
31	Kadiyon Sweat	Kay-dee-un Ss-wet
7	Xavion Steele	Za-vee-on
2	MJ Tafisi Jr	Tuh-fee-cee
15	Otto Tia	Ah-toe Tee-uh
95	Adam Tomczyk	Tom-check
41	Maka Tu'akoi	Muh-kuh Two-uh-koy
12	Chase Tuatagaloa	Too-uh-tung-uh-low-uh
48	Seni Tuiaki	Sen-eeToo-ee-uh-kee
96	Poukesi Vakauta	Poe-kes-e Va-ka-oo-ta
9	Kyle Van Leeuwen	Van Lou-en
0	Terrell Vaughn	Tuh-rell
93	Bryan Vogl	Vo-gul



2023 UTAH STATE ROSTER BREAKDOWN



/// SQUAD BREAKDOWN (113) ///	/// REDSHIRTS RETURNING (cont.) ///	/// NEWCOMERS (cont.) ///
Freshmen		Teeg Slone (So., 6-0, 185, JC) S
Sophomores	DEFENSE (6)	Blaine Spires (Jr., 6-2, 240,TR) DE
Juniors	JD Drew (Fr., 6-0, 165, HS)	Javar Strong (So., 6-3, 195, JC) S
Seniors	Paul Fitzgerald (Fr., 6-3, 240, HS) DE	Jackson Sundstrom (R-Fr., 6-0, 190,TR) S
20	Bronson Olevao Jr. (Fr., 6-1, 215, HS) ILB	Kadiyon Sweat (Fr., 6-0, 190, HS)
	Anthony Switzer (Jr., 6-0, 210, TR)	Maka Tu'akoi (So., 6-5, 210, JC) DE
/// LETTERMEN RETURNING (35) ///	Adam Tomczyk (Fr., 6-3, 225, HS) DE	Bryan Vogl (Fr., 6-2, 250, HS)
, ,	Josh Williams (Fr., 6-1, 205, HS) ILB	Dalin Walker (Fr., 6-3, 255, HS)
OFFENSE (19)	SPECIALISTS (1)	Jaeden Wright (Fr., 6-0, 190, HS) ILB
Falepule Alo (Sr., 6-2, 285, 2L)	Ryan Marks (Fr., 5-11, 215, HS) K/P	
Wyatt Bowles (Sr., 6-5, 290, 2L)		SPECIALISTS (2)
Robert Briggs Jr. (So., 5-6, 185, 1L)	/// SQUADMEN RETURNING (3) ///	Alexander McDougall (Fr., 5-11, 205, HS) LS
Parker Buchanan (So., 6-5, 240, 1L)TE	/// SQUADMEN RETURNING (3) ///	William Testa (Jr., 5-10, 200, JC) PK
Cooper Jones (Sr., 5-6, 170, 2L)	OFFENSE (1)	
Calvin Knapp (G-Sr., 6-4, 280, 2L) OL	Jackson Owens (Sr., 6-5, 295, 1L) OL	/// LETTERMEN LOST (28) ///
Broc Lane (Jr., 6-4, 245, 2L)TE	DEFENSE (2)	
Cooper Legas (G-Sr., 6-1, 215, 1L) QB	Kaden Jolley (Jr., 6-1, 245, SQ)	OFFENSE (11)
Ryder MacGillivray (So., 6-1, 175, 1L) WR	Dusten Ramseyer-Burdett (Sr., 5-11, 190, SQ) S	Logan Bonner (G-Sr., 6-1, 230, 2L) QB
Wade Meacham (G-Sr., 6-5, 310, 3L) OL	Busicii Hailiseyei-Burucii (ol., 5-11, 130, 04) 0	Brian Cobbs (G-Sr., 6-2, 210,TR) WR
Elia Migao (So., 6-2, 310, 1L)		NyNy Davis (So., 5-8, 155, 1L)
Cole Motes (Jr., 6-5, 305, 2L)	/// NEWCOMERS (61) ///	Chandler Dolphin (G-Sr., 6-3, 310, 3L) OL
Kyrese Rowan (Jr., 5-10, 185, 1L)	OFFENSE (27)	Alfred Edwards (G-Sr., 6-7, 325, 5L) OL
Jalen Royals (Jr., 6-0, 195, 1L)	Shively Asoau Fua (Jr., 6-5, 315, JC) OL	Quinton Hadnot (So., 6-0, 185, 1L) WR
Josh Sterzer (Sr., 6-3, 240, 3L)TE Otto Tia (So., 6-4, 215, 1L)WR	Jaydon Bailey (Fr., 5-10, 190, HS) RB	Weylin Lapuaho (Fr., 6-4, 310, HS) OL
Kyle Van Leeuwen (Sr., 5-9, 190, 2L) WR	Zakkarii Black (Fr., 5-6, 135, HS)	Justin McGriff (Sr., 6-6, 215, 3L)
	Davon Booth (Jr., 5-10, 205, JC)	Jacob South (Sr., 6-6, 290, 4L) OL
Terrell Vaughn (Sr., 5-7, 175, 1L)	Colby Bowman (Jr., 6-2, 195, TR) WR	Calvin Tyler Jr. (G-Sr., 5-8, 210, 2L) RB
Levi Williams (G-Jr., 6-5, 230, 1L) QB	Cole Christensen (Fr., 5-10, 165, HS) WR	Jordan Wilmore (Sr., 5-8, 200, 1L) RB
DEFENSE (13)	Corbin Cottle (Fr., 5-9, 185, HS) RB	
Max Alford (So., 6-1, 235, 1L) ILB	Kahanu Davis (Jr., 5-10, 180, JC) WR	DEFENSE (16)
Michael Anyanwu (G-Sr., 5-9, 180, 4L) CB	Micah Davis (Jr., 5-11, 185, JC) WR	Ajani Carter (Sr., 6-0, 195, 4L)
	Rahsul Faison (Jr., 5-11, 200, JC) RB	Tavian Coleman (So., 6-1, 280, 1L) DT
Cole Joyce (So., 6-0, 235, 1L) ILB Ike Larsen (So., 5-10, 185, 1L) S	Sione Finau (Sr., 5-11, 185, TR)	Andre Grayson (G-Sr., 5-8, 160, 4L) CB
Bo Maile (So., 6-2, 280, 1L) DE	Reggie Foster (Fr., 5-9, 185, HS) RB	Daniel Grzesiak (G-Jr., 6-1, 245, 1L) DE
Enoka Migao (So., 6-4, 255, 1L)	Ralph Frias III (Sr., 6-6, 340, TR) OL	Gurvan Hall (G-Sr., 6-0, 175, 1L)
Hale Motu'apuaka (Sr., 6-1, 290, 4L)	Jarvis Griffiths (Fr., 6-3, 280, HS)	Patrick Joyner Jr. (Jr., 6-3, 245, 2L) DE
Omari Okeke (Sr., 6-2, 195, 1L)	Ezra Harris (Fr., 6-1, 195, HS) QB	Luke Marion (R-So., 6-0, 180, 1L)
Xavion Steele (G-Sr., 5-9, 180, 2L)	Jake Hellmann (Jr., 6-5, 305, JC)	Sione Moa (R-Fr., 6-1, 220, 1L) ILB
MJ Tafisi Jr. (G-Sr., 6-0, 250, 1L) ILB	McCae Hillstead (Fr., 5-10, 185, HS) QB	Jamie Nance (So., 6-1, 165, 2L)
Seni Tuiaki (So., 6-1, 280, 1L)	K'Leyone Iosua (Fr., 6-3, 305, HS) OL	Kaleo Neves (Sr., 6-1, 195, 3L) OLB
Poukesi Vakauta (Sr., 6-0, 305, 2L)	Arcelles Johnson (Jr., 6-5, 190, JC) WR	Phillip Paea (G-Sr., 6-4, 305, 2L) DT
John Ward (Jr., 6-4, 245, 1L) DE	Cole Keele (Fr., 6-4, 280, HS)	Hunter Reynolds (G-Sr., 6-0, 200, 2L) S
	Aloali'i Maui (So., 6-1, 300, JC)	Jaden Smith (Sr., 5-9, 170, 2L)
SPECIALISTS (3)	Will Monney (Fr., 6-4, 230, HS)TE	DominicTatum (Sr., 6-3, 180, 3L)
Jacob Garcia (Jr., 6-0, 250, 2L) LS	Sione Nomani (Jr., 6-4, 315, JC) OL	Byron Vaughns (Jr., 6-4, 225, 2L) DE
Stephen Kotsanlee (Sr., 6-1, 205, 3L) P	Jackson Olsen (Fr., 6-4, 190, HS) WR	AJ Vongphachanh (Sr., 6-2, 230, 4L) ILB
Elliott Nimrod (Jr., 6-0, 180, 2L) PK	Grant Page (R-Fr., 6-3, 200, TR) WR	CDECIALISTS (4)
	Zeke Payne (Jr., 6-1, 215,TR) QB	SPECIALISTS (1)
/// STARTERS RETURNING (9) ///	Junior Sia (Fr., 6-4, 360, HS) OL	Connor Coles (G-Sr., 6-0, 220, 3L) PK
	DEFENSE (32)	
OFFENSE (4)	Zion Andreasen (Fr., 6-4, 230, HS) DE	/// STARTERS LOST (13) ///
Cooper Legas (G-Sr., 6-1, 215, 1L) QB	Al Ashford III (So., 6-0, 180, TR)	OFFENSE (7)
Wade Meacham (G-Sr., 6-5, 310, 3L) OL	Gavin Barthiel (So., 6-0, 225, TR) ILB	Brian Cobbs (G-Sr., 6-2, 210, TR)
Josh Sterzer (Sr., 6-3, 240, 3L)TE	Gabriel Bryan (Jr., 6-0, 180, JC) CB	Chandler Dolphin (G-Sr., 6-3, 310, 3L) OL
Terrell Vaughn (Sr., 5-7, 175, 1L) WR	Emerson Conlon (Fr., 6-2, 245, HS)	Alfred Edwards (G-Sr., 6-7, 325, 5L) OL
DEFENSE (5)	Chase Davis (Fr., 6-3, 180, HS) S	Weylin Lapuaho (Fr., 6-4, 310, HS) OL
Michael Anyanwu (G-Sr., 5-9, 180, 4L) CB	Avante Dickerson (R-So., 6-0, 175, TR) CB	Justin McGriff (Sr., 6-6, 215, 3L)
Ike Larsen (So., 5-10, 185, 1L) S	Devin Dye (So., 6-0, 185, JC) S	Jacob South (Sr., 6-6, 290, 4L)
Hale Motu'apuaka (Sr., 6-1, 290, 4L) DT	Bowen Fjord (Fr., 6-1, 225, HS) ILB	Calvin Tyler Jr. (G-Sr., 5-8, 210, 2L)
MJ Tafisi Jr. (G-Sr., 6-0, 250, 1L) ILB	Noah Flores (Fr., 5-10, 170, HS) CB	Calvill Tyler 31. (G-01., 3-0, 210, 22,
Poukesi Vakauta (Sr., 6-0, 305, 2L) DT	Jaiden Francois (Jr., 6-0, 190, TR) CB	DEFENSE (6)
	Simeon Harris (So., 5-11, 185, TR) S	Ajani Carter (Sr., 6-0, 195, 4L)
/// REDSHIRTS RETURNING (14) ///	Tanner Jolley (Fr., 6-2, 225, HS) DE	Daniel Grzesiak (G-Jr., 6-1, 245, 1L) DE
	Siaosi Lauhingoa (Jr., 6-2, 285, JC) DT	Kaleo Neves (Sr., 6-1, 195, 3L) OLB
OFFENSE (7)	Vaughn Mamea (Jr., 6-2, 345, JC) DT	Hunter Reynolds (G-Sr., 6-0, 200, 2L) S
Teague Andersen (Fr., 6-5, 295, HS) OL	Jaylen Martin (Jr., 6-2, 175, JC) CB	Byron Vaughns (Jr., 6-4, 225, 2L) DE
Tavo Motu'apuaka (Fr., 6-5, 330, HS) OL	Sir Mells (R-Fr., 6-4, 300, TR) DT	AJ Vongphachanh (Sr., 6-2, 230, 4L) ILB
Austin Okerwa (Fr., 6-1, 190, HS) WR	Ja'kheo Mitchell (Fr., 5-11, 175, HS) CB	
Adam Pond (Fr., 6-5, 295, HS) OL	Clifton Mosley Jr. (Jr., 6-3, 340, JC) DT	
Bryce Radford (Fr., 6-6, 320, HS)	Logan Pili (R-Fr., 6-0, 225, TR) ILB	
Quentin Riley (Fr., 6-1, 195, HS)	Ioholani Raass (So., 6-2, 235, JC) DE	
ChaseTuatagaloa (Fr., 6-4, 230, HS)TE	Titan Saxton (Fr., 5-11, 165, HS)	
	Cian Slone (Jr., 6-4, 225, JC) DE	



2023 UTAH STATE HEAD COACH



/// THE ANDERSON FILE ///

COACHIN	IG EXPERIENCE
2023-	Utah State – Head Coach/Off. Coord./QB
2021-22	Utah State – Head Coach
2014-20	Arkansas State – Head Coach
2012-13	North Carolina – Offensive Coordinator/QB
2010-11	Southern Miss - Offensive Coordinator/QB
2008-09	Southern Miss - Run Game Coordinator/QB
2007	Louisiana – Offensive Coordinator/QB
2002-04	Middle Tennessee – Co.Off. Coordinator/QB
2001	New Mexico – Wide Receivers
1999-00	New Mexico – Running Backs
1998	Trinity Valley CC – Offensive Coordinator
1995-97	Trinity Valley CC – Recruiting Coordinator
	QB/WR/DB
1994	Howard Payne – Wide Receivers
1993	Eastern New Mexico – Wide Receivers

BOWL GAMES (13)

1992

Utah State (2) - 2022 SERVPRO First Responder; 2021 Jimmy Kimmel LA

Eastern New Mexico - Graduate Assistant

Arkansas State (6) - 2019 Camellia; 2018 Arizona; 2017 Camellia; 2016 Cure; 2015 New Orleans; 2014 GoDaddv.com

North Carolina (1) - 2013 Belk

Southern Miss (4) - 2011 Hawaii; 2010 Beef 'O' Brady's; 2009 New Orleans; 2008 R+L Carriers

NATIONAL CHAMPIONSHIPS (1)

Trinity Valley Community College (1) – NJCAA, 1997

CONFERENCE CHAMPIONSHIPS (6)

Utah State (1) - Mountain West, 2021 Arkansas State (2) - Sun Belt, 2016, 2015 Southern Miss (1) - Conference USA, 2011 Trinity Valley CC (1) -Texas JC, 1997 Howard Payne (1) -Texas IA, 1994

DIVISIONAL CHAMPIONSHIPS (2)

Utah State (1) -- MW Mountain, 2021 North Carolina (1) -- ACC Coastal, 2012

PLAYING EXPERIENCE

Sam Houston State - Wide Receiver 1990-91 1988-89 Baylor - Quarterback / Wide Receiver

EDUCATION

1994 E. New Mexico - Sports Administration (M.S.) 1992 Sam Houston State – Kinesiology (B.S.)

Wife, Brittany; Sons, Coleton, Cason; Daughters, Callie, Collins, Ellison

BLAKE ANDERSON

- Sam Houston State, 1992
- 10th Year as Division I Head Coach (71-51 Record)
- Third Year at Utah State (20-14 Record)
- Blake Anderson (hired on Dec. 12, 2020) is in his third year as Utah State's head coach and is the 29th head coach in program history. He has a 71-51 overall record, including a 50-25 conference mark. He has posted a 20-14 record at USU, including a 12-7 Mountain West record.
- · Anderson has 30 years of coaching experience and has been part of six conference championships. He has also coached in 13 bowl games and he won a national championship at the junior college level.
- During the 2022 campaign, Anderson led Utah State to six wins and its 10th bowl game in the past 12 seasons, including its second in as many years. USU also tied for second-place in the Mountain Division of the Mountain West with a 5-3 mark as the Aggies had nine players earn various all-conference accolades. Graduate senior safety Hunter Reynolds was named a ProFootballFocus Honorable Mention All-American, while redshirt freshman safety lke Larsen was named a College Football News Honorable Mention Freshman All-American.
- In his first season at Utah State, Anderson led the Aggies to their first-ever Mountain West Championship with a 46-13 win at No. 19 San Diego State, their sixth bowl win in school history with a 24-13 victory against Oregon State in the Jimmy Kimmel LA Bowl, and a school-record-tying 11 wins as USU was picked to finish fifth in the Mountain Division of the MW in the preseason polls.
- Under Anderson, Utah State tied for the best turnaround in the nation in 2021 as the Aggies became the first FBS program ever to go from zero or one win to 11 wins the following season.
- During the 2021 season, Utah State set 10 school records, including 4,248 passing yards and 41 touchdown passes, and tied four more as it became the first FBS program in eight years to go 7-0 on the road. USU also ranked 15th in the nation in passing offense (303.4 ypg) and 23rd in total offense (445.6 ypg), and was top three in the MW in passing offense, total offense and scoring offense (32.6 ppg).
- Anderson, who was named the AFCA Region 5 Coach of the Year in 2021 at Utah State, mentored a pair of Aggies that broke several single-season school records in quarterback Logan Bonner and wide receiver Deven Thompkins. Bonner set school records in passing touchdowns (36) and passing yards (3,628), while Thompkins set school records for receptions (102) and receiving yards (1,704).
- Overall, Anderson saw nine of his players earn all-Mountain West honors, including Thompkins, who was named a third-team All-American by The Associated Press.
- Anderson came to Utah State after spending seven years as the head coach at Arkansas State, leading ASU to six-consecutive winning seasons and six-straight bowl games (2014-19), including a 31-13 win against UCF in the 2016 Cure Bowl and a 34-26 win against FIU in the 2019 Camellia Bowl. ASU also won back-to-back Sun Belt Conference Championships under Anderson (2015-16).
- During that six-year stretch, the Red Wolves broke 12 school records, including 494.8 yards of total offense per game, 4,106 passing yards and 38 touchdown passes in 2017, 520 points scored and 69 total touchdowns in 2015, and 6,174 yards of total offense and 1,024 total plays in 2014.
- •The Red Wolves won at least seven games, including at least five league games, six-straight years under Anderson, including a nine-victory campaign in 2015 and eight-win seasons in 2016, 2018 and 2019. In all, Anderson posted a 51-37 (.580) record at ASU, including a 38-18 (.679) mark in the Sun Belt Conference. Those 51 wins, 40 of which were by double digits, are tied for the third-most in school history.
- Statistically, Arkansas State annually ranked as one of the top offensive teams in the nation under Anderson. In 2020, the Red Wolves led the Sun Belt Conference and ranked 15th nationally in total offense at 489.7 yards per game. ASU also led the Sun Belt in total offense in 2018 (466.2 ypg), 2017 (494.8 ypg) and 2014 (476.5 ypg), and ranked second in 2015 (438.5 ypg). Furthermore, the 2017 team ranked 10th in the nation in total offense, while the 2018 team was 17th and the 2014 team was 20th nationally.
- As for passing offense, Arkansas State led the Sun Belt Conference and ranked third in the nation in 2020 at 364.4 yards per game. In 2019, the Red Wolves finished second in the conference and 10th in the nation with 312.1 passing yards per game. ASU also led the Sun Belt in passing offense in both 2017 and 2018 with 342.2 and 281.5 passing yards per game, respectively. The 2017 team also ranked fifth nationally in that category, while the 2018 team was 21st in the nation.
- Arkansas State also led the Sun Belt Conference in scoring offense three times under Anderson as the 2017 team averaged 37.8 points per game to rank 13th nationally, while the 2015 team averaged 40.0 points per game to rank 12th in the nation, and the 2014 team averaged 36.7 points per game to rank 18th nationally. In fact, six of Anderson's seven Red Wolves' teams averaged over 30 points per game.
- Following the 2019 campaign, Anderson received the Capital One Orange Bowl-FWAA Courage Award and was named the Grant Teaff Coach of the Year, presented annually by the Fellowship of Christian Athletes, as he guided the Red Wolves to an 8-5 record and Camellia Bowl championship after his wife, Wendy, passed away prior to the start of the season following a courageous battle with cancer.
- A two-year letterwinner at wide receiver for Sam Houston State from 1990-91, Anderson was named Southland Conference all-academic as a senior. He also played for two years as a quarterback and receiver at Baylor (1988-89). Anderson graduated with his bachelor's degree in kinesiology from SHSU in 1992. He also attained his master's degree in sports administration from Eastern New Mexico in 1994.



2023 MEDIA INFORMATION



/// MEDIA SCHEDULE - SAN JOSÉ STATE WEEK ///							
MONDAY	TUESDAY	WEDNESDAY	THURSDAY	FRIDAY	SATURDAY		
Press Conference Noon- Head Coach 12:15 pm- Players Practice	Practice Requested players and assistant coaches available after practice.	Practice Practice is Closed No Availability	Practice Practice is Closed No Availability	Practice Practice is Closed Travel Day No Availability	vs. San José State Kickoff- 5 pm MT CBSSN		
Practice is Closed No Availability	arter practice.	Blake Anderson Radio Show 7 p.m.			Post Game Coach Anderson and requested players available in designated media area.		

UTAH STATE MEDIA RELATIONS CONTACTS

- Associate Athletics Director for Media Relations **Doug Hoffman** (435-797-3714 office, 435-881-8011 cell, doug.hoffman@usu.edu) handles all media requests for the Utah State football program, along with Assistant Media Relations Coordinator **Wade Denniston** (435-797-1361 office, 435-787-8587 cell, wade.denniston@usu.edu).
- For updated statistics, rosters, game notes and all Aggie news, go to the official Utah State Athletics website at UtahStateAggies.com.

AGGIE RADIO NETWORK

• Utah State football games are broadcast on the Aggie Radio Network, which includes the following stations: KZNS (1280 AM/97.5 FM) in Salt Lake City, KVNU (610 AM/102.1 FM) in Logan, KRPX (102.7 FM) in Green River, KRPX (100.3 FM) in Moab, KVSI (1450 AM/104.5 FM) in Montpelier, KRPX (95.9 FM) in Orangeville and KRPX (95.3 FM) in Price, as well as on the internet at www.UtahStateAggies.com. Scott Garrard serves as the play-by-play announcer, while former USU quarterback Kevin White (1988-89) serves as the analyst.

WEEKLY PRESS CONFERENCE

• Utah State head coach **Blake Anderson** will hold his weekly press conference every Monday during the season at noon MT. Selected players will also be available. There will not be a live stream, but the press conference will be posted on USU's website at UtahStateAggies.com.

PRACTICE SCHEDULE / INTERVIEW REQUESTS

• Practices are closed to the media. Requested coaches and players will be available for postpractice phone interviews on Tuesdays each week. All player and assistant coaching staff interview requests should be directed to **Doug Hoffman**. Personal phone numbers will not be made available to media. Players have been instructed not to conduct interviews when contacted without prior approval from the media relations staff.

POST-GAME INTERVIEW POLICY

• The Utah State locker room is closed at all times. Head coach **Blake Anderson** and requested players will be available in the Spetman Auditorium on the second floor of the Jim & Carol Laub Athletics-Academics Complex after a brief cooling off period. Video of each post-game press conference will be made available at UtahStateAggies.com. Post-game interviews on the road will be held in accordance with the host school's procedures.

PRESS BOX AND GAMEDAY SERVICES

- Access to the press level (fifth floor) of the West Stadium Center is located on the northwest side of Maverik Stadium. A pregame meal will be served one hour prior to kickoff. Packets with pregame information will be distributed in advance of kickoff on game day. Stat monitors with live, updated statistics are provided for radio and television, while print media can access the same information utilizing StatBroadcast.
- Photographers have access to both the press level (fifth floor) of the West Stadium Center and the Spetman Auditorium on the second floor of the Jim & Carol Laub Athletics-Academics Complex. The Spetman Auditorium is not available until one hour prior to kickoff each game day.
- Requests for working credentials for the 2023 Utah State football season must be sent to **Doug Hoffman**. Media parking is located in the C lot on the north side of Maverik Stadium.

TWITTER

• Follow all of the Aggie coaches and the program on Twitter: Blake Anderson @CHbanderson; Joe Cauthen @CoachJoeCauthen; Nick Paremski @CoachP_UtahSt; Kyle Cefalo @kcef35; Mitchell White @DBCoachWhite; DJ Tialavea @DjTialavea_86; Mike Zuckerman @Coach_Zuck; Cooper Bassett @CBassett_USU; Tevita Fina @T_Finau92; Rodney Freeman II @Coach-Free19Ø6; Ethan Morriss @CoachMorriss; and Utah State Football @USUFootball.

COLLEGEPRESSBOX.COM

• Collegepressbox.com is the official media website for Division I football. Access and download game notes, quotes, statistics, media guides, headshots, logos and more for all FBS schools, conferences, postseason games, awards and the College Football Playoff. For access, please register for an account at collegepressbox.com/register.

/// COACHING STAFF //

Head Coach/Off. Coord./QB Blake Anderson
Alma Mater Sam Houston State, 1992
Overall Record 71-51 (10th yr)
School Record 20-14 (3rd yr)
Conference Record 50-25 (9th yr)
Bowl Record 3-5
Defensive Coordinator Joe Cauthen
Special Teams Coordinator Nick Paremski
Co-Offensive Coordinator/WR Kyle Cefalo
Def. Pass Game Coordinator/CB Mitchell White
•Tight EndsDJTialavea
Linebackers Mike Zuckerman
Offensive Line Cooper Bassett
Defensive LineTevita Finau
• Running Backs Rodney Freeman II
Safeties Ethan Morriss
Senior Defensive AnalystTim Burmeister
• Senior Defensive Analyst Blaise Taylor
Offensive Analyst Hayden Kingston
Senior Special Teams Analyst Bobby Dodd
Defensive Graduate Assistant BJ Edmonds
Defensive Graduate Assistant Derrick Nsubuga

/// TEAM INFORMATION ///

Offensive Graduate Assistant Brandon Bowling

• Offensive Graduate Assistant Cob Summers

• Director of Athletic Development Paul Jackson

Assistant Strength Coach Julian Whitehead

Assistant Strength CoachThomas Gilson

Strength Gradaute Assistant Andy Koch

• 2023 Record
• MW Record 1-2
RankingNA
• Lettermen Returning 35 (O-19, D-13, S-3)
• Lettermen Lost
• Starters Returning 9 (O-4, D-5)
• Starters Lost
Offensive Starters Returning: 4
Cooper Legas (QB), Wade Meacham (OL), Josh Sterzer
(TE), Terrell Vaughn (WR).

<u>Defensive Starters Returning:</u> 5 Michael Anyanwu (CB), Ike Larsen (S), Hale Motu'apuaka (DT), MJTafisi Jr. (ILB), Poukesi Vakauta (DT).

/// TEAM HISTORY ///

First Year of Football	1892
Record (Years)	579-567-31 (126)
• Mountain West Record (Years)	49-32 (10)
• Conference Championships (Last)	13 (2021)
All-Time Bowl Record	6-10

/// STADIUM INFORMATION ///

Name Merlin Olsen	Field at Maverik Stadium
Capacity	25,100
Surface	FieldTurf
• Record	161-117
Year Built	1968





/// UTAH STATE at SAN JOSÉ STATE ///





/// SERIES HISTORY ///

Overall	Series tied, 20-20-1
In Logan	USU leads, 12-8
In San José	USU trails, 8-11-1
Neutral Site	USU trails, 0-1-0
Longest USU Win Streak	10, 2009-22
Longest SJSU Win Streak	8, 1986-95
Largest USU Margin of Victory .	(51) 61-10 2017
Largest SJSU Margin of Victory	(35) 45-10 1976

/// GAME-BY-GAME RESULTS ///

09-30-40	L	0-19	Н	11-11-89	L	7-33	Н
09-26-41	L	0-30	Α	10-20-90	L	27-34	Α
01-01-47	L	0-20	Ν	09-28-91	L	7-23	Н
09-18-54	L	0-20	Α	10-24-92	L	25-27	Н
09-16-55	L	0-13	Н	09-30-95	L	30-32	Α
09-15-62	W	29-18	Α	10-08-05	W	24-17	Н
10-05-63	W	20-0	Н	10-14-06	L	14-21	Α
10-02-65	W	35-8	Α	09-22-07	L	20-23	Н
11-12-66	W	27-7	Н	10-11-08	L	7-30	Α
09-04-76	L	10-45	Α	11-14-09	W	24-9	Н
09-10-77	W	22-10	Н	11-13-10	W	38-34	Α
10-28-78	W	31-21	Н	11-12-11	W	34-33	Н
09-08-79	Т	48-48	Α	10-13-12	W	49-27	Α
11-22-80	W	44-38	Α	09-27-13	W	40-12	Α
10-24-81	L	24-27	Н	11-21-14	W	41-7	Н
11-20-82	L	26-49	Α	09-23-17	W	61-10	Α
11-05-83	W	22-15	Н	11-10-18	W	62-24	Н
10-06-84	L	21-38	Α	11-13-21	W	48-17	Α
09-21-85	W	35-32	Н	11-19-22	W	35-31	Н
10-11-86	L	28-38	Α				
10-31-87	L	14-24	Н				
10-22-88	L	31-36	Α				

/// TOP AGGIES vs. SAN JOSÉ STATE ///

_	Robert Turbin (2009)
_	Jordan Love (2018) 491 yards on 32-of-42 passing
_	Kendal Smith (1988)
	Zach Vigil (2014) 19 tackles

/// **DID YOU KNOW?** ///

- Former Utah State head coach John Ralston (1959-62) spent four years as San José State's head coach (1993-1996). At USU, Ralston compiled a 31-11-1 (.733) record, ranking first all-time in winning percentage and fifth all-time in wins.
- •The Aggies and Spartans set a then-NCAA record for the highest scoring tie, 48-48, in Spartan Stadium to open the 1979 season.
- San José State defeated Utah State 20-0 in the 1947 Raisin Bowl in Fresno, California, on New Year's Day. It was both program's first-ever bowl appearance.
- Utah State has 44 players in its program from the state of Utah, while San José State has 89 players on its roster from the state of California.

SCOUTING SAN JOSÉ STATE

• San José State is 2-5 on the season and 1-2 in Mountain West play following its 52-24 conference win at New Mexico last weekend. The Spartans are led by senior QB Chevan Cordeiro, who is 133-of-222 (.599) passing for 1,619 yards (231.3 ypg) with eight touchdowns and three interceptions. Senior RB Kairee Robinson has carried the ball 73 times for 471 yards (6.5 ypc/78.5 ypg) and 10 touchdowns. And, junior WR Nick Nash has 30 receptions for 387 yards (12.9 ypr/55.3 ypg) and four touchdowns. Defensively, junior LB Bryun Parham has 60 tackles, which includes 0.5 sacks and 1.0 tackles for loss. As a team, SJSU is averaging 31.4 points and 391.1 yards of offense per game (242.7 passing, 148.4 rushing), and allowing 32.3 points and 396.3 yards (210.1 rushing, 186.1 passing). San José State returns 15 starters (O-4, D-11) from last year's team that went 7-5 overall and finished tied for second place in the West Division with a 5-3 league mark. The Spartans concluded its season with a 41-27 loss to Eastern Michigan in the Famous Idaho Potato Bowl. Brent Brennan is 29-47 in his seventh season as SJSU's head coach.

AGGIES AND SPARTANS SERIES HISTORY

• Utah State's series with San José State is tied 20-20-1 as the Aggies have won 10 straight games against the Spartans. USU is also 8-11-1 all-time in road games against SJSU, which includes five-straight road wins. The first game played between the two teams was on Sept. 30, 1940, in Logan, with SJSU winning, 19-0. In fact, SJSU won the first five games played in the series before USU won four straight from 1962-66. The last time the Spartans defeated USU was on Oct. 11, 2008, in San Jose, 30-7.

AGGIES vs. SPARTANS SERIES FIFTH-LONGEST IN SCHOOL HISTORY

• Utah State and San José State will be meeting for the 42nd time for the fifth-most played series in school history, trailing Utah (112), BYU (91), Colorado State (79) and Wyoming (72).

CONNECTIONS BETWEEN UTAH STATE AND SAN JOSÉ STATE

• San José State associate head coach and defensive coordinator **Derrick Odum** spent three years (2000-03) at Utah State as the secondary coach. SJSU offensive coordinator and quarterbacks coach **Kevin McGiven** also spent three years (2009, '13-14) at USU as its offensive coordinator and quarterbacks coach. SJSU sophomore DL **Mata Hola** spent the 2020 season at USU.

UTAH STATE AND SAN JOSÉ STATE AS CONFERENCE FOES

• Utah State and San José State have spent 36 years as league foes as both schools joined the Mountain West on July 1, 2013. The two schools began their conference affiliation as members of the Big West Conference from 1978-95 and were foes in the Western Athletic Conference from 2005-12. As members of the Big West, SJSU held a 10-4-1 series advantage against USU, while the series record as WAC members was 5-3 in favor of the Aggies. USU is 6-0 against the Spartans as members of the Mountain West.

UTAH STATE VERSUS THE STATE OF CALIFORNIA

• Utah State is 65-74-2 (.470) all-time against teams from California, including a 27-46-2 (.373) road record. Overall, USU is 21-7 versus Pacific, 20-20-1 against San José State, 13-19-1 versus Fresno State, 8-6 against Cal State Fullerton, 3-13 versus San Diego State, 1-0 against Cal State Northridge, 0-6 versus USC, and 0-1 against Stanford, St. Vincent's and UCLA.

CURRENT AGGIES FROM THE STATE OF CALIFORNIA

• Utah State has 21 players in its program from the state of California, which is the second-most on the team behind the 44 players from the state of Utah. Those players from the Golden State currently in USU's program include graduate senior CB Michael Anyanwu (Covina/Charter Oak HS), junior OL Shively Asoau Fua (San Francisco/Mission HS/Chabot College), freshman WR Zakkarii Black (Covina/Charter Oak HS), graduate junior WR Colby Bowman (Orange/ St. John Bosco HS/Stanford), sophomore S Devin Dye (San Diego/Cathedral Catholic HS/ Palomar College), junior LS Jacob Garcia (Anaheim/Servite HS), sophomore S Simeon Harris (Vallejo/Benicia HS/Colorado), junior WR Arcelles Johnson (Woodland Hills/El Camino Real HS/Moorpark College), freshman LS Alexander McDougall (Corona/Centennial HS), junior DT Vaughn Mamea (San Jose/Independence HS/College of San Mateo), junior CB Jaylen Martin (Los Angeles/Roosevelt HS/East Los Angeles College), sophomore OL Elia Migao (Temecula/ Chaparral HS), sophomore DE **Enoka Migao** (Temecula/Chaparral HS), senior S **Omari Okeke** (Bellflower/Bellflower HS/Cerritos College), junior QB Zeke Payne (San Diego/Rancho Bernardo HS/New Mexico Highlands), junior DE Cian Slone (Rocklin/Rocklin HS/American River College), sophomore S Teeg Slone (Rocklin/Rocklin HS/American River College), graduate senior CB Xavion Steele (Hemet/Orange Lutheran HS/Fullerton JC), redshirt freshman DE AdamTomczyk (Los Alamitos/Los Alamitos HS), senior WR Terrell Vaughn (Oxnard/Westlake HS/Ventura College) and junior DE John Ward (Palmdale/Palmdale HS/UCLA).

UTAH STATE IN THE MOUNTAIN WEST

• Utah State is 177-194-8 (.478) all-time against current members of the Mountain West with a 40-28-4 record vs. Wyoming, a 38-39-2 record vs. Colorado State, a 20-20-1 record vs. San José State, an 18-8 record vs. UNLV, a 16-13 record vs. New Mexico, a 13-19-1 record vs. Fresno State, a 12-6 record vs. Hawaii, a 7-19 record vs. Nevada, a 5-22 record vs. Boise State, a 5-7 record vs. Air Force, and a 3-13 record vs. San Diego State.





/// UTAH STATE STATS vs. SAN JOSÉ STATE STATS IN LAST 14 MEETINGS ///

Date	Score	Total Yds. (Rush-Pass)	TOP	то	Pen.	3rd Downs	FD
10-08-05	W, 24-17 (H)	284 (84-200) / 312 (85-227)	31:43/28:17	0/0	6/8	7-18/4-18	18/14
10-14-06	L, 14-21 (A)	301 (156-145) / 375 (123-252)	36:49/23:11	1/4	4/1	6-16/6-12	16/19
09-22-07	L, 20-23 (H)	253 (175-78) / 524 (98-426)	26:20/33:40	2/2	8/10	7-16/5-13	30/15
10-11-08	L, 7-30 (A)	190 (71-119) / 401 (87-314)	25:43/34:17	2/1	8/6	3-16/6-18	10/18
11-14-09	W, 24-9 (H)	431 (381-50) / 301 (56-245)	31:43/28:17	1/1	9/10	5-13/7-16	19/15
11-13-10	W, 38-34 (A)	520 (261-259) / 449 (118-331)	38:20/21:40	3/2	4/8	11-17/2-10	31/20
11-12-11	W, 34-33 (H)	541 (286-255) / 394 (54-340)	27:39/32:21	1/0	5/1	9-14/7-18	22/22
10-13-12	W, 49-27 (H)	485 (212-273) / 471 (4-467)	21:36/38:24	1/1	5/5	6-13/8-19	18/27
09-27-13	W, 40-12 (A)	520 (253-267) / 437 (101-336)	36:36/23:24	0/4	9/11	6-16/10-20	32/28
11-21-14	W, 41-7 (H)	421 (313-108) / 252 (191-61)	28:45/31:15	1/0	5/7	8-13/4-16	20/14
09-23-17	W, 61-10 (A)	589 (318-271) / 162 (108-54)	39:41/20:19	3/5	7/9	10-21/2-13	29/10
11-10-18	W, 62-24 (H)	804 (294-510) / 400 (56-344)	34:45/25:15	0/3	10/9	8-16/2-14	33/14
11-13-21	W, 48-17 (A)	410 (147-263) / 150 (12-138)	37:03/22:57	2/3	5/8	8-17/1-12	23/10
11-19-22	W, 35-31 (H)	430 (186-244) / 341 (84-257)	33:41/26:19	3/0	8/5	10-17/5-13	25/17
Note: Uta	h State numbe	ers are listed first.					

/// SERIES NOTABLES BETWEEN UTAH STATE AND SAN JOSÉ STATE ///

- Utah State has outscored San José State 432-204 (43.2-20.4) during its current 10-game winning streak, including 336-128 (48.0-18.3) in its last seven meetings. In fact, USU has won six of the last seven games in the series by at least 22 points.
- Utah State has had more rushing yards in each of its last 10 games in the series and has rushed for at least 200 yards in eight of the last 10 games. USU has also held SJSU to under 90 yards rushing in each of the last three games in the series.
- Utah State has scored at least 34 points against San José State in each of its last nine meetings and 40-plus points in six of the last seven meetings.
- Utah State has had at least 400 yards of offense in each of the last 10 games in the series, and at least 500 yards in five of its last nine games, while holding San José State to under 165 yards of total offense in two of the last four meetings.
- In the last five games in the series, Utah State has converted 52.4 of its third downs (44-of-84), while San José State has converted just 20.6 percent of its third downs (14-of-68).
- •The winning team has scored at least 20 points in 38 of the 41 meetings and at least 30 points in 23 of those games.
- Utah State has led at the half in nine of the last 10 games, winning all 10 contests.
- Utah State has had a 100-yard rusher in eight of its last 10 meetings with San José State. During the last 14 games in the series, the Spartans have had just one 100-yard rusher.
- Utah State has had just one 300-yard passer and just three 100-yard receivers in the last 14 games in the series. Conversely, San José State has had six 300-yard passers and seven 100-yard receivers in the last 14 games, but is just 3-11 in those contests.
- •The team that has more total yards has won 13 of the last 14 games in the series. The team that has more rushing yards has won 12 of the last 14 games. And, the team that has more first downs has won 11 of the last 14 games in the series.
- Utah State has controlled the time of possession in each of the last four games, in five of the last six, and in seven of the last 10 games in the series.
- •Time of possession has not been a deciding factor in the series as the team who controls the ball is just 7-7 in the last 14 games.
- In its 41 games against San José State, Utah State has had 15 100-yard receivers, 11 100-yard rushers and six 300-yard passers.

/// PLAYER CONNECTIONS BETWEEN UTAH STATE AND SAN JOSÉ STATE ///

• Utah State graduate senior ILB MJTafisi Jr., sophomore DE MakaTu'akoi and freshman CB Noah Flores all attended Alta HS in Sandy, Utah, as did SJSU sophomore DL Mata Hola. USU junior RB Rahsul Faison, junior OL Sione Nomani and sophomore DE Ioholani Raass all attended Snow College in Ephraim, Utah, as did Hola. USU graduate senior CB Xavion Steele and SJSU freshman OL Nate Hale both attended Orange Lutheran HS in Orange, California. USU junior OL Jake Hellmann and junior DT Vaughn Mamea both attended the College of San Mateo (CA), as did SJSU senior DL Noah Lavulo and junior DL Quincy Likio. USU sophomore ILB Gavin Barthiel and SJSU sophomore OL James McNorton both began their collegiate careers at Washington State. USU junior WR Kyrese Rowan and SJSU junior OL Marist Talavou both began their collegiate careers at Utah. USU junior DE John Ward and Raass both began their collegiate careers at UCLA, as did SJSU senior DB Elisha Guidry, USU graduate junior WR Colby Bowman attended St. John Bosco HS in Bellflower, California, as did SJSU freshman RB Jabari Bates, freshman DL Vaka Hansen, freshman DB Hunter Nowell, freshman DL Jairus Satele and Talavou. USU redshirt sophomore CB Avante Dickerson and redshirt freshman DT Sir Mells both began their collegiate careers at Oregon, as did SJSU sophomore QB Jay Butterfield. USU junior PK William Testa and sophomore OL Aloali'i Maui both began their collegiate careers at New Mexico Military Institute, as did SJSU sophomore DL Gafa Faga. USU sophomore S Devin Dye and SJSU sophomore WR Branden Alvarez both attended Centennial HS in San Diego, California. And, USU freshman LS Alexaner McDougall and SJSU sophomore LB Jordan Allen both attended Cathedral Catholic HS in San Diego, California.

/// UTAH STATE at SAN JOSÉ STATE ///





/// FROM THE RECORD BOOKS ///

Here is a look at some of the top Utah State team and individual statistical performances against San José State.

- Utah State set a school record with 804 yards of total offense, which is the third-most in Mountain West history, in its 2018 meeting against San José State. USU also had 510 passing yards in that game, the third-most in school history.
- Utah State recorded its 18th-largest margin of victory in school history with a 61-10 road win at San José State in 2017. That 51-point victory is the third-largest road win in school history.
- Utah State set single-game school records as nine Aggies recorded 13.0 sacks and 15.0 tackles for loss at San José State in 2012
- Utah State held San José State to 119 yards in 1966, the 15th-fewest in school history. USU also held SJSU to negative 15 rushing yards in 1985, four rushing yards in 2012 and 12 rushing yards in 2021, which ranks as the sixth-, 16th- and 19th-fewest in school history.
- Utah State passed for 412 yards against San José State in 1988, which ranks as the 14th-most in school history.
- Utah State rushed for 381 yards against San José State in 2009, which is the 18th-most in school history.
- Jordan Love passed for 491 yards against San José State in 2018, which ranks as the third-most in school history. Love also completed an 88-yard pass to Darwin Thompson against SJSU in 2018, which is the sixth-longest pass play in school history.
- Danilo Robinson set the school record with 5.0 sacks and 6.0 tackles for loss against San José State in 1995.
- Louie Aguiar set the school record with an 85-yard punt against San José State in 1988, while **Guy McClure** had a 73-yard punt against the Spartans in 1978, which is the ninthlongest in school history.
- Dene Garner made a 58-yard field goal against San José State in 1985, which is the second-longest in school history. Garner also attempted and made five field goals against SJSU in 1985 to set the school record at the time in both categories.
- Brent Snyder passed for 412 yards against San José State in 1998 and 384 yards in 1987, which rank as the 11th- and 22nd-most in school history, respectively.
- Bob Gagliano passed for 366 yards against San José State in 1980 and Eric Hipple passed for 364 yards against the Spartans in 1979, which rank as the 28th- and 29th-most in school history.
- Kendal Smith had 208 receiving yards against San José State in 1998, which is the 13th-most in school history.
- Kevin Robinson had an 87-yard punt return against San José State in 2005, which is the fourth-longest in school history.
- Kerwynn Williams had an 86-yard run against San José State in 2012, which is tied for the eighth-longest in school history.
- **Dominik Eberle** set a then-school record with 19 points scored by a kicker at San José State in 2017, which now ranks second all-time. His 52-yard field goal was also a career long and tied for the 11th-longest in school history.



/// LAST MEETING vs. SAN JOSÉ STATE ///





NOVEMBER 19, 2022 MERLIN OLSEN FIELD AT MAVERIK STADIUM

SCORING SUMMARY

	1	2	3	4	FINAL
San José State	6	7	10	8	31
Utah State	7	14	7	7	35

First Quarter

SJSU - Cooks 36 yd pass from Cordeiro (kick blocked, 12:18) USU-Tyler Jr. 14 yd run (Coles kick, 0:59)

Second Quarter

USU-Tyler Jr. 2 yd run (Coles kick, 5:29)

USU-Smith 56 yd blocked punt return (Coles kick, 1:25)

SJSU-Cooks 29 yd pass from Cordeiro (Schive kick, 1:01)

Third Quarter

SJSU-Schive 41 yd FG (9:22)

USU- McGriff 19 yd pass from Legas (Coles kick, 5:11)

SJSU-Cooks 9 yd pass from Cordeiro (Schive kick, 2:11)

Fourth Quarter

SJSU-Canaan 1 yd pass from Cordeiro (Cooks pass from Cordeiro, 6:42)

USU-Tyler Jr. 3 yd run (Coles kick, 2:49)

Attendance: 13.677

TEAM STATISTICS

	SJSU	USU
First Downs	17	25
Rushing	84	186
Passing	257	244
Total Offense	341	430
Fumbles: Number-Lost	1-0	3-1
Penalties: Number-Yards	5-40	8-100
Punts-Yards/Avg.	6-168/28.0	2-84/42.0
Punt returns: No-Yds-TD/Avg.	0-0-0/0.0	3-71-1/23.7
Kickoff Returns: No-Yds-TD/Avg.	2-32-0/16.0	5-41/8.2
Interceptions: No-Yds-TD	2-22-0	0-0-0
Fumble Returns: No-Yds-TD	1-0-0	0-0-0
PossessionTime	26:19	33:41
Third-Down Conversions	5-of-13	10-of-17

INDIVIDUAL RUSHING

SJSU: Robinson, 12-69; Cordeiro, 16-15. USU: Tyler Jr., 30-125, 3TD; Legas, 14-36; Wilmore, 3-12; Davis, 1-9; Vaughn, 1-6; TEAM, 1-(-2).

INDIVIDUAL PASSING (C-A-I, Yds, TD)

SJSU: Cordeiro, 20-30-0, 257, 4. USU: Legas, 23-35-2, 244, 1.

INDIVIDUAL RECEIVING

SJSU: Cooks, 7-125, 3TD; Lockhart, 6-87; Canaan, 3-13, TD; Braddock, 2-22; Miller, 1-7; Robinson, 1-3.

USU: Cobbs, 10-122; Vaughn, 6-50; Sterzer, 3-14; McGriff, 2-42; Tyler Jr., 1-9; Lane, 1-7.

USU Punt Returns: Jones, 2-15; Smith, 1-56, TD.

USU KO Returns: Lane, 4-24; Alford, 1-11; Vaughn, 0-6.

USU Interception Returns: None. USU Fumble Returns: None.

USU Tackle Leaders: Alford, 7; Grzesiak, 6; Vongphachanh, 5; Vaughns, 5; Motu'apuaka, 5; Reynolds, 5.

UTAH STATE STARTERS

OFFENSE		DEFENS	SE
LT	South	DE	Grzesiak
LG	Meacham	DT	Coleman
С	Dolphin	DT	Motu'apuaka
RG	Lapuaho	DE	Vaughns
RT	Edwards	OLB	Neves
WR	Cobbs	ILB	Vongphachanh
WR	Vaughn	ILB	Alford
WR	McGriff	S	Larsen
TE	Sterzer	CB	Grayson
RB	Tyler Jr.	CB	Anyanwu
QB	Legas	S	Reynolds



Graduate senior RB Calvin Tyler Jr. (4) rushed for 125 yards on 30 carries, including a career-high three touchdowns, in Utah State's 35-31 Mountain West home win against San José State.

LOGAN, Utah - Graduate senior RB Calvin Tyler Jr. scored on a 3-yard run with 2:49 left in the game to lift Utah State to a thrilling 35-31 Senior Night win against San José State on Saturday, Nov. 19, 2022, on Merlin Olsen Field at Maverik Stadium.

With the win, the Aggies (6-5, 5-2 Mountain West) became bowl eligible for the 10th time in the last 12 years.

Utah State extended its winning streak to 10 in a row against San José State and is now 20-20-1 all-time against the Spartans, including 12-8 at home.

Tyler led Utah State's rushing attack as he gained 125 yards and a career-high three touchdowns on 30 carries. As a team, the Aggies finished with 186 yards rushing. Junior QB Cooper Legas was 23-of-35 for a career-high 244 yards and one touchdown, to go along with two interceptions. Legas also had career highs in both completions and attempts.

Utah State graduate senior WR Brian Cobbs caught a career-high-tying 10 passes for 122 yards as the Aggies finished with 430 yards of offense and held the Spartans to 341 yards (257 passing, 84 rushing).

True freshman ILB Max Alford paced the Aggies' defense with seven tackles, including 0.5 tackles for loss. Graduate junior DE Daniel Grzesiak added six stops, including 2.0 tackles for loss and 1.5 sacks, while senior DT Hale Motu'apuaka had a career-high-tying 2.0 sacks and 2.5 tackles for loss as part of his five total stops.

After the Spartans (6-4, 4-3 MW) opened the scoring courtesy of a 36-yard touchdown pass from Chevan Cordeiro to Elijah Cooks, Utah State reeled off 21 unanswered points and was seemingly in control.

Tyler scored on a 14-yard touchdown run to give the Aggies a 7-6 lead late in the first quarter, then found the end zone from two yards out to make it 14-6 with 5:29 left in the second quarter.

Utah State went up 21-6 just before the half when junior CB Jaden Smith fielded a blocked SJSU punt by redshirt freshman S Ike Larsen and returned it 56 yards for a touchdown.

However, the Spartans answered back just before intermission when Cordeiro found Cooks again, this time from 29 yards out, to make it a 21-13 ballgame.

San José State's Taren Schive kicked a 41-yard field goal with 9:22 to go in the third quarter to pare the deficit to 21-16, but Utah State seemingly regained control four minutes later when senior WR Justin McGriff hauled in a 19-yard touchdown pass from Legas, giving the hosts a 28-16 lead.

The Spartans wouldn't go away, though. They scored the next 15 points of the game to move in front for the first time since the first quarter, 31-28 with 6:42 remaining in the contest.

That's when Tyler took over.

On Utah State's go-ahead possession, Tyler touched the ball on six of the team's nine-play drive, accounting for 25 yards, one first down and the game-winning touchdown.

The game wasn't cemented in the Aggies favor, though, until Utah State's defense forced the Spartans to turn the ball over on downs after just four plays on the ensuing possession. USU ran out the remainder of the clock and was aided by a roughing the kicker penalty on a successful field goal.

Utah State's defense finished the go along with six pass breakups.



game with a season-high five sacks to Graduate junior DE Daniel Grzesiak (9) tied his career-high with six tackles, which included 1.5 sacks and 2.0 tackles for loss, against the Spartans.







Graduate junior QB Logan Bonner (1) was 20-of-33 passing for 263 yards and a career-high-tying four touchdowns in Utah State's 48-17 Mountain West win at San José State.

SAN JOSE, California - Graduate junior QB Logan Bonner was 20-of-33 passing for 263 yards and a career-high-tying four touchdowns and senior WR DevenThompkins caught five passes for a game-high 127 yards as Utah State rolled to a 48-17 Mountain West win at San Jose State on Saturday, Nov. 13, 2021.

For Bonner, he became the first quarterback in school history to throw at least four touchdowns in three-straight games, while Thompkins tied Kevin Curtis' 2001 school record for most consecutive 100-yard receiving games at six.

After the Aggies spotted the defending Mountain West champion Spartans a 14-0 lead, Utah State (8-2, 5-1 MW) outscored the hosts 48-3 the rest of the way. The double-digit comeback victory was the sixth of the season for USU, including its fifth straight on the road.

Utah State finished the game with 410 yards of total offense (263 passing, 147 rushing) and held the Spartans (5-6, 3-4 MW) to just 150 yards, including 12 on the ground, which tied a season low and is tied for the 19th-fewest in school history. It is also the fewest yards allowed by USU since Weber State's 138 in 2013. The Aggies also notched a pair of sacks and finished the game with 8.0 tackles for loss.

Junior OLB Ajani Carter highlighted Utah State's efforts on defense as he recorded four tackles, including a strip sack that he recovered to set up a touchdown. He also intercepted a pass and returned it 45 yards, and had one pass breakup.

Graduate senior ILB Justin Rice led the Aggies with eight tackles, while junior CB Michael Anyanwu tied his career high with six tackles.

Senior WR Derek Wright had three receptions for 50 yards and a career-high-tying two touchdowns, while graduate senior WR Brandon Bowling had three catches for 25 yards and a score. Graduate junior RB Calvin Tyler Jr. led all rushers in the game with 61 yards and a touchdown on 21 carries, and sophomore RB Elelyon Noa added 41 yards and another score on the ground. In all, eight different Aggies caught at least one pass in the game.

The Spartans took a 7-0 lead late in the first quarter when Kenyon Reed intercepted a pass by Bonner and returned it 58 yards for a touchdown. It marked the first time since 2019 that an opponent has had a pick-six against the Aggies.

On the very next series, Bonner fumbled after being sacked and the Spartans recovered the ball on Utah State's 38-yard line. Three plays later, SJSU doubled its lead when Tyler Nevens scored on a 1-yard touchdown run, making it 14-0 early in the second guarter.

The Aggies answered San Jose State's touchdown with their first score the next time they touched the ball. Bonner threw a 2-yard touchdown pass to senior WR Savon Scarver to pare

the deficit to 14-7 with 12:40 remaining in the half.

Utah State's defense set up the Aggies' next touchdown when Carter sacked SJSU quarterback Nick Nash. Carter also knocked the ball loose and recovered it at the Spartans' 4-yard line.

Two plays later, Bonner hooked up with Wright from four yards out and the game was knotted at 14-apiece with 9:50 showing on the clock.

The Aggies kept the pedal to the metal as Noa scored on a 3-yard touchdown run, while graduate senior PK Connor Coles kicked a 32-yard field goal to send Utah State into the locker room with a

Utah State then outscored San José while Coles added another field goal.



State 24-3 in the second half as Bowling, Junior OLB Ajani Carter (12) had an interception, forced and re-Wright and Tyler all had touchdowns, covered a fumble on a sack, had a pass breakup and recorded four tackles against the Spartans.

/// LAST ROAD MEETING vs. SAN JOSÉ STATE ///





NOVEMBER 13, 2021 CEFCU STADIUM

SCORING SUMMARY

	1	2	3	4	FINAL
Utah State	0	24	7	17	48
San José State	7	7	3	0	17

First Quarter

SJSU-Reed 58 yd interception return (Mercurio kick, 1:10)

Second Quarter

SJSU- Nevens 1 yd run (Mercurio kick, 14:26)

USU - Scarver 2 yd pass from Bonner (Coles kick, 12:40)

USU-Wright 4 yd pass from Bonner (Coles kick, 9:55)

USU - Noa 3 yd run (Coles kick, 9:55)

USU-Coles 32 yd FG (0:00)

Third Quarter

Fourth Quarter

SJSU- Mercurio 44 yd FG (9:32)

USU - Bowling 5 yd pass from Bonner (Coles kick, 7:12)

USU-Wright 41 yd pass from Bonner (Coles kick, 10:17)

USU - Coles 40 yd FG (6:28)

USU-Tyler Jr. 6 yd run (Coles kick, 5:21)

Attendance: 15,135

TEAM STATISTICS

	USU	SJSU
First Downs	23	10
Rushing	147	12
Passing	263	138
Total Offense	410	150
Fumbles: Number-Lost	1-1	4-2
Penalties: Number-Yards	5-33	8-100
Punts-Yards/Avg.	4-143/35.8	8-325/40.6
Punt returns: No-Yds-TD/Avg.	2-11-0/5.5	0-0-0/0.0
Kickoff Returns: No-Yds-TD/Avg.	2-35-0/17.5	6-105-0/17.5
Interceptions: No-Yds-TD	1-45-0	1-58-1
Fumble Returns: No-Yds-TD	0-0-0	0-0-0
PossessionTime	37:03	22:57
Third-Down Conversions	8-17	1-of-12

INDIVIDUAL RUSHING

USU: Tyler Jr., 21-61, TD; Noa, 10-41, TD; Makakona, 9-35; Bonner, 5-5; Peasley, 2-5.

SJSU: Nash, 7-16; Nevens, 10-12, TD; Robinson, 3-3; Starkel, 1-(-8); TEAM, 1-(-11).

INDIVIDUAL PASSING (C-A-I, Yds, TD)

USU: Bonner, 20-33-1, 263, 4TD; Peasley, 0-1-0, 0, 0. SJSU: Starkel, 19-29-1, 138, 0; Nash, 0-3-0, 0, 0.

INDIVIDUAL RECEIVING

USU: Thompkins, 5-127; Wright, 3-50, 2TD; McGriff, 3-29; Bowling, 3-25, TD; Tyler Jr., 2-12; Noa, 2-12; Terrell, 1-6; Scarver, 1-2, TD.

SJSU: Hamilton, 4-43; Robinson, 4-6; Braddock, 2-19; Deese Jr., 2-10; Holiness, 2-8; Nevens, 2-7; Loving-Black, 1-23: Miller, 1-16: Canaan, 1-6.

USU Punt Returns: Nathan, 2-11.

USU KO Returns: Scarver, 1-21; Thompkins, 1-14.

USU Interception Returns: Carter, 1-45. USU Fumble Returns: Carter, 1-0.

USUTackle Leaders: Rice, 8; Reynolds, 6; Anyanwu, 6.

UTAH STATE STARTERS

OFFENSE DEFENSE		SE		
l	LT	Edwards	DE	Vaughns
I	LG	Ali'ifua	DT	Moore
l	С	Dolphin	DT	Motu'apuaka
l	RG	White	DE	Heninger
I	RT	South	ILB	Rice
l	WR	Bowling	ILB	Vongphachanh
l	WR	Thompkins	OLB	Gilliam
l	WR	Wright	S	Reynolds
I	WR	McGriff	CB	Anyanwu
l	RB	Tyler Jr.	CB	Lampkin
l	OB	Bonner	S	Bond



/// GAME 7 RECAP vs. FRESNO STATE ///





October 13, 2023 MERLIN OLSEN FIELD AT MAVERIK STADIUM

SCORING SUMMARY

	1	2	3	4	FINAL
Fresno State	7	7	14	9	37
Utah State	7	7	3	15	32

First Quarter

FS- Sherrod 5 yd run (Lynch kick, 6:19)

USU - Royals 29 yd pass from Legas (Nimrod kick, 3:42)

Second Quarter

FS-Watson 7 yd pass from Legas (Lynch kick, 2:45) USU- Royals 52 yd pass from Legas (Nimrod kick, 1:00)

Third Quarter

USU - Nimrod 37 yd FG (11:37)

FS- Sherrod 46 yd run (Lynch kick, 9:51)

FS-Watson 19 yd pass from Gill (Lynch kick, 4:51)

Fourth Quarter

USU-Vaughn 43 yd pass from Legas (Royals run, 14:29)

FS- Lynch 26 yd FG (9:50)

USU- Faison 24 yd run (Nimrod kick, 4:42)

FS- Sherrod 11 yd run (Pass failed, 2:19) Attendance: 17,220

Attoriumnoo. 17,220

TEAM STATISTICS

FS	USU
27	30
151	205
310	363
461	568
0-0	0-0
5-50	8-74
5-178/35.6	4-167/41.8
2-25-0/12.5	3-50-0/16.7
3-87-0/29.0	1-23-0/23.0
0-0-0	0-0-0
0-0-0	0-0-0
33:09	26:51
11-18	4-13
	27 151 310 461 0-0 5-50 5-178/35.6 2-25-0/12.5 3-87-0/29.0 0-0-0 0-0-0 33:09

INDIVIDUAL RUSHING

FS: Sherrod, 24-131, 3TD; Fife, 8-21; Gilliam, 3-2; Gill, 1-1; TEAM, 4-(-4).

USU: Faison, 12-75, TD; Booth, 11-51; Legas, 12-43; Briggs Jr., 7-36.

INDIVIDUAL PASSING (C-A-I, Yds, TD)

FS: Fife, 22-39-0, 291, 1; Gill, 1-1-0, 19, 1.

USU: Legas, 23-40-2, 363, 3.

INDIVIDUAL RECEIVING

FS: Watson, 5-76, 2TD; Freeman, 4-75; Brooks, 3-57; Sherrod, 3-35; Moss, 3-30; Gill, 2-19; Boust, 1-9; Dalena, 1-7; Gilliam, 1-2.

USU: Royals, 7-125, 2TD; Vaughn, 7-119, TD; M. Davis, 5-72; Lane, 4-47.

USU Punt Returns: M. Davis,3-50. USU KO Returns: Vaughn 1-23. USU Interception Returns: None.

USUTackle Leaders: Tafisi Jr., 17; Switzer, 10; Larsen, 9; Dye, 6; Francois, 6.

UTAH STATE STARTERS

OFFENS	<u>E</u>	DEFENS	E
LT	Frias III	DE	C. Slone
LG	Bowles	DT	Motu'apuaka
С	Alo	DT	Tuiaki
RG	Maui	DE	Fitzgerald
RT	Andersen	LB	Tafisi Jr.
WR	Vaughn	LB	Switzer
WR	M. Davis	CB	Francois
WR	Royals	CB	Anyanwu
TE	Lane	S	Larsen
RB	Booth	S	Dye
QB	Legas	CB	Dickerson



Graduate senior QB Cooper Legas (5) was 23-of-40 passing for 363 yards and three touchdowns in Utah State's 37-32 Mountain West home loss to Fresno State.

LOGAN, Utah - Graduate senior QB **Cooper Legas** threw for 363 yards and three touchdowns, but his final pass of the night was intercepted at the Bulldogs' 31-yard line with less than a minute to go, helping Fresno State preserve its 37-32 victory on Merlin Olsen Field at Maverik Stadium on Friday, Oct. 13, 2023.

Junior RB **Rahsul Faison** rushed for 75 yards on a career high 12 carries. His 24-yard touchdown run tied the game at 31-all and after junior PK **Elliott Nimrod** kicked the extra point, the Aggies (3-4, 1-2 MW) were up 32-31 with 4:42 to go in the game.

The Bulldogs (6-1, 2-1 MW) wasted little time regaining the lead as they marched 72 yards in just over two minutes. Malik Sherrod capped the five-play drive with an 11-yard touchdown run to give Fresno State a 37-32 lead with 2:19 remaining.

Sherrod rushed for 131 yards and three touchdowns on 24 carries as the Bulldogs produced 461 yards of total offense.

Following Sherrod's final score of the night, the Aggies took over on their own 25 with 2:19 to go and eventually moved the ball to Fresno State's 43 before Legas' final pass was picked off.

Utah State racked up 568 yards of total offense, but two turnovers and costly penalties (eight for 74 yards) proved damaging to the Aggies. Legas was 23-of-40 passing.

Junior WR **Jalen Royals** led Utah State with a career-high-tying seven receptions for 125 yards and two touchdowns. Senior WR **Terrell Vaughn** also caught seven passes for 119 yards and one touchdown

Fresno State's Logan Fife was 22-of-39 passing for 291 yards and one touchdown.

Defensively, Utah State graduate senior ILB **MJTafisi Jr.** had both a game- and career-high 17 tackles, to go along with one pass breakup and one quarterback hurry. Redshirt junior S **Anthony Switzer** matched his career high with 10 tackles.

Sherrod scored on a 5-yard touchdown run to give the Bulldogs a 7-0 lead with 6:19 to go in the opening quarter. USU answered on the ensuing possession when Legas connected with Royals for a 29-yard touchdown to make it 7-apiece less than three minutes later.

The Aggies appeared to take a 14-7 lead early in the second quarter when Faison caught a screen pass from Legas and turned it into a 41-yard touchdown run. However, a personal foul called on Utah State negated the score and the home team eventually had to punt.

Tre Watson made it 14-7 for Fresno State when he caught a 7-yard touchdown pass from Fife on third-and-goal.

But just like they did the first time the Bulldogs reached the end zone, the Aggies answered with a score of their own on another Legas to Royals connection.

Legas drove Utah State 75 yards in less than two minutes, capped by a 52-yard pass to Royals to knot the game at 14-apiece.

The Aggies took their first lead early in the third quarter when Nimrod split the uprights from 37 yards out to make it 17-14. Fresno State scored touchdowns the next two times it touched the ball, however, to open a 28-17 lead with 4:51 left in the third.

Utah State pulled within 28-25 early in the fourth when Vaughn caught a 43-yard touchdown pass from Legas, followed by a successful two-point conversion on a run by Royals.

A 26-yard field goal by Dylan Lynch put Fresno State up 31-25 with 9:50 to go, setting up the wild finish.



Graduate senior ILB MJ Tafisi Jr. (2) had a career high 17 tackles and one pass breakup against the Bulldogs.





/// TEAM NOTABLES ///

UTAH STATE POSTS 568 YARDS OF TOTAL OFFENSE AGAINST FRESNO STATE

- Utah State gained 568 yards of offense (363 passing, 205 rushing) in its 37-32 Mountain West home loss to Fresno State last weekend. For USU, it was the fourth time this year, including second-straight game, that it had 500-plus yards of offense. It was also the third time this year, and second-straight game, that it rushed for 200 yards in a game. And, it was the fourth time this year, including fourth-straight game, that USU passed for at least 300 yards.
- Utah State's total yards (568), passing yards (363) and rushing yards (205) are the most allowed by Fresno State this year, while its 32 points scored are the second-most. Entering the USU game, the Bulldogs season highs were 364 yards allowed vs. Eastern Washington, 254 passing yards allowed vs. Purdue, 133 rushing yards allowed vs. EWU and 35 points at Purdue.
- Fresno State entered the game against Utah State ranking 17th in the nation in total defense (289.8 ypg), 18th in the nation in rushing defense (99.3 ypg), 24th in the nation in scoring defense (18.2 ppg) and 27th in the nation in passing defense (190.5 ypg).

AGGIE OFFENSE HAS SCORED 30-PLUS POINTS IN FOUR STRAIGHT GAMES

- Utah State's offense has scored 30 or more points in each of its last four games and has had at least 500 total yards in three of its last four games. During its last four games, USU is averaging 37.0 points and 530.8 yards of total offense (366.8 passing, 164.0 rushing).
- •The last time Utah State scored 30 or more points in four straight games was during the 2018 season when that team scored 30-plus points in each of its first six games. The school record for consecutive games scoring 30-plus points is seven set in 2012 and this is just the eighth time in school history that USU has scored 30 or more points in at least four straight games joining the 2012 (7), 2018 (6), 2002 (5), 1965 (5), 1961 (5), 2000 (4) and 1990 (4) teams.

UTAH STATE'S OFFENSE ALREADY EQUALING LAST YEAR'S NUMBERS

•Through seven games of the 2023 season, Utah State's offense is equaling what it did last year as USU has already scored 34 touchdowns this year, including 23 passing touchdowns, as compared to just 36 touchdowns in 2022, including just 18 through the air. USU has also passed for 2,139 yards this season as compared to 2,537 yards all of last season.

COMPARING UTAH STATE'S 2023 OFFENSE IN THE RECORD BOOKS

•Through seven games of the 2023 season, Utah State's offense is averaging 37.3 points and 477.9 yards of total offense per game, including 305.6 passing yards per game. Historically, the 37.3 points per game average would rank as the third-most in school history behind the 2018 (47.5 ppg) and 1961 (38.7 ppg) teams, while the 477.9 yards of offense would rank second all-time behind the 2018 team (497.4 ypg). And, the 305.6 passing yards per game would rank third all-time at USU behind the 1996 (317.5 ypg) and 2002 (308.0 ypg) teams.

WIDE RECEIVER U.

- Utah State might be able to start referring to itself as "Wide Receiver U." following the success from its three starting wide receivers this year in senior **Terrell Vaughn**, junior **Jalen Royals** and junior **Micah Davis**, as the trio has combined to catch 113 passes for 1,677 yards and 21 touchdowns, to go along with seven 100-yard receiving games.
- In its last game against Fresno State, Royals had seven receptions for 125 yards and two touchdowns, while Vaughn had seven receptions for 119 yards and one touchdown.
- In its previous game against Colorado State, Utah State had three 100-yard receivers in the same game for just the second time in school history as Vaughn had 143 yards on eight receptions, Royals had 140 yards on six receptions and Davis had 104 yards on five receptions. USU also had a 100-yard rusher against the Rams as junior RB **Davon Booth** gained 141 yards on 14 carries. The only other time in school history that USU has had three 100-yard receivers and a 100-yard rusher in the same game was against CS Northridge in 1996.
- Utah State's seven 100-yard receiving games this season are already tied for the ninth-most in school history. The school record is 13 100-yard receiving games set in 1996 and tied in 2021, while the 2001 team had 10 100-yard receiving games. The 1998 and 2002 teams both had nine 100-yard receiving games. And the 1979, 1987 and 2018 teams all had eight 100-yard receiving games, while the 1980 team had seven.

DID YOU KNOW?

- Utah State has 10 scoring drives this season that have taken less than 60 seconds, which includes nine touchdown drives and one field goal. USU also has 10 scoring plays of at least 50 yards this season with eight passes and two runs. Overall, USU has 21 scoring plays this year of at least 20 yards (14 passing, 7 rushing). USU has also had 18 plays of at least 20 yards in its last two games with 11 against Colorado State and seven against Fresno State.
- Utah State has posted 14 come-from-behind wins under head coach **Blake Anderson**, including two this season, as it overcame 17-0 deficits against both Colorado State and UConn, which is tied for the fourth-largest comebacks in school history. In fact, nine of USU comebacks under Anderson have been when trailing by double-digits.
- Utah State is 9-2 in one-score games under Anderson, including a 1-2 record this year.

/// 2023 MOUNTAIN WEST STANDINGS ///

Team	MW	Overall
Air Force (22)	4-0	6-0
UNLV	2-0	5-1
Fresno State (RV)	2-1	6-1
Wyoming (RV)	2-1	5-2
Boise State	2-1	3-4
Colorado State	1-1	3-3
San Diego State	1-2	3-4
Utah State	1-2	3-4
San José State	1-2	2-5
New Mexico	0-2	2-4
Hawai'i	0-2	2-5
Nevada	0-2	0-6

THIS WEEK'S GAMES (ALLTIMES MOUNTAIN)

Saturday, Oct. 21

Air Force at Navy (CBS)	10 am
 Hawai'i at New Mexico (Spectrum) 	4 pm
Colorado State at UNLV (MWN)	5 pm
 Utah State at San José State (CBSSN) 	5 pm
Nevada at San Diego State (FS2)	7 pm

/// MOUNTAIN WEST SINCE 2013 ///

Below is a look at the best Mountain West records in league games since it split into two divisions in 2013.

Rk.	Team	W	L	Pct.	GB
1.	Boise State	69	16	.812	
2.	San Diego State	59	24	.711	9.0
3.	Utah State	49	32	.605	18.0
4.	Fresno State	50	35	.588	19.0
5.	Air Force	47	34	.580	20.0
6.	Colorado State	38	41	.481	28.0
7.	Nevada	38	45	.458	30.0
8.	Wyoming	37	45	.451	30.5
9.	San José State	35	48	.422	33.0
10.	UNLV	26	54	.325	40.5
11.	Hawai'i	27	57	.321	41.5
12.	New Mexico	19	62	.235	48.0

/// MOUNTAIN WEST PRESEASON POLLS ///

• Utah State was picked eighth in the 2023 Mountain West preseason polls.

Team (First-Place Votes)	Points
1. Boise State (28)	433
2. Air Force (2)	364
3. Fresno State (5)	351
4. San Diego State (1)	338
5. San José State	293
6. Wyoming	281
7. Colorado State	201
8. UTAH STATE	194
9. UNLV (1)	177
10. Hawai'i	102
11. Nevada	92
12. New Mexico	60

 Sophomore safety Ike Larsen was named to the Mountain West's 2023 preseason team after earning College Football News Honorable Mention Freshman All-American and second-team all-MW honors in 2022.



/// 2023 SEASON SUPERLATIVES ///

TOP INDIVIDUAL PERFORMANCES

Rushing

 Davon Booth 141 vs. Colorado State 103 vs. James Madison 2. Davon Booth 3. Robert Briggs Jr. 101 vs. Idaho State

Passing 1. McCae Hillstead 399 vs. James Madison

2. Cooper Legas

387 vs. Colorado State

3. Cooper Legas

363 vs. Fresno State

Receiving

1. Jalen Royals 185 vs. UConn 2. Terrell Vaughn 143 vs. Colorado State

3. Jalen Royals 4. Jalen Royals 140 vs. Colorado State 125 vs. Fresno State

Terrell Vaughn

124 vs. James Madison 119 vs. Fresno State

6. Terrell Vaughn 7. Micah Davis

104 vs. Colorado State

Tackles

1. MJ Tafisi Jr. 17 vs. Fresno State 2. MJ Tafisi Jr. 13 vs. UConn 3. MJ Tafisi Jr. 12 vs. lowa 4. Cole Joyce 11 vs. Air Force 4. Ike Larsen 11 vs. Air Force 5. Anthony Switzer 10 vs. Idaho State

5. Ike Larsen 5. Anthony Switzer 10 vs. James Madison 10 vs. Fresno State

TOP TEAM PERFORMANCES - OFFENSE

Rushina

- 1. 380 vs. Idaho State
- 2 252 vs. Colorado State
- 3. 205 vs. Fresno State

Passing

- 1. 402 vs. James Madison
- 2. 387 vs. Colorado State
- 3. 363 vs. Fresno State

Total Offense

- 1. 639 vs. Colorado State
- 2. 591 vs. Idaho State
- 3. 568 vs. Fresno State
- 4. 500 vs. James Madison

TOP TEAM PERFORMANCES - DEFENSE

Rushing

- 1. 88 by lowa
- 2. 95 by Colorado State
- 3. 101 by Idaho State

Passing

- 1. 84 by Air Force
- 2. 196 by Iowa
- 3. 225 by Colorado State

Total Offense

- 1. 284 by Iowa
- 2. 320 by Colorado State
- 3. 424 by Idaho State

/// OFFENSIVE PLAYER NOTABLES ///

- LEGAS HAS SECOND-STRAIGHT 300-YARD PASSING GAME • Graduate senior QB Cooper Legas posted his second-straight 300-yard passing game, and the third of his career, in his last outing against Fresno State as he was 23-of-40 (.575) for 363 yards with three touchdowns and two interceptions.
- In his previous game against Colorado State, Legas was 19-of-29 (.655) passing for a career-high 387 yards with a career-best four touchdowns, to go along with two interceptions. Those 387 passing yards for Legas are the 22nd-most in a single game in school history.
- At UConn, Legas came off the bench following an injury to McCae Hillstead to complete 11-of-13 (.846) passes for 204 yards and a then-career-high-tying three touchdowns in two quarters of action.
- Since being benched against Air Force (9/15) and not playing against James Madison (9/23), Legas is 53-of-82 (.646) passing for 954 yards with 10 touchdowns and four interceptions in his last 10 quarters of football against UConn, Colorado State and Fresno State.
- Legas has now thrown three or more touchdown passes in each of his last three games and in four games in his career, and has multiple touchdown passes in eight games overall.

ROYALS HAS SEVEN TOUCHDOWN CATCHES IN HIS LAST THREE GAMES

- Junior WR Jalen Royals has exploded in his last three games as he has caught 20 passes for 450 yards (22.5 ypr) and seven touchdowns. Last weekend against Fresno State, he had a careerhigh-tying seven receptions for 125 yards and two touchdowns (29, 52). In his previous game against Colorado State, he had six receptions for 140 yards and two touchdowns (24, 51). And, in his game prior to that at UConn, he had a career-high 185 receiving yards and a career-best three touchdowns (15, 71, 52) on a career-high-tying seven receptions.
- Of his seven touchdown receptions in his last three games, four have been for at least 50 yards.
- Royals, who now has three-career 100-yard receiving games, entered the UConn game with 19 receptions for 197 yards and two touchdowns in 16 career outings.

ROYALS HAS THREE-STRAIGHT 100-YARD RECEIVING GAMES

 Junior WR Jalen Royals has had three-straight 100-yard receiving games, which is the longest streak by an Aggie since DevinThompkins had five-straight 100-yard receiving games in 2021.

VAUGHN POSTS FOURTH-CAREER 100-YARD RECEIVING GAME

- Senior WR Terrell Vaughn posted his third 100-yard receiving game of the season, including his second in as many games and the fourth of his career, as he caught seven passes for 119 yards and one touchdown against Fresno State. In his previous game against Colorado State, he caught eight passes for 143 yards, including a career-long 76-yard touchdown.
- Vaughn has now caught at least one touchdown pass in six of USU's seven games this season.

VAUGHN ENTERS AGGIE RECORD BOOKS

• With his seven receptions for 119 yards against Fresno State, senior WR Terrell Vaughn now has 109 receptions for 1,233 yards in his two-year Aggie career. Overall, Vaughn ranks 20th all-time in receptions and 28th all-time in receiving yards as he is the 22nd player in school history to catch 100 passes and the 38th player in school history with 1,000 career receiving yards.

DAVIS RECORDS FIRST 100-YARD RECEIVING GAME AS AN AGGIE

- Junior WR Micah Davis recorded his first 100-yard receiving game as an Aggie and the second of his career as he caught a career-high five passes for 104 yards, including a 19-yard touchdown, against Colorado State two weekends ago.
- Last weekend against Fresno State, Davis tied his career high with five receptions for 72 yards.

FAISON SCORES SECOND-CAREER TOUCHDOWN IN FRESNO STATE GAME

• Junior RB Rahsul Faison scored his second-career touchdown on a 24-yard run against Fresno State in his last game. Faison rushed for 75 yards on a career-high 12 carries against the Bulldogs.

BOOTH POST CAREER-HIGHS AGAINST COLORADO STATE

• Junior RB Davon Booth had his second-career 100-yard rushing game two weekends ago against Colorado State as he carried the ball 14 times for a career-high 141 yards, while tying his career high with two rushing touchdowns (22, 48).

UTAH STATE MILESTONES THAT EQUAL SUCCESS

• Utah State has won 45 of its last 56 games when it has a 100-yard rusher, including a 2-1 record this year, and 51 of its last 60 contests when rushing at least 40 times in a game, including a 2-1 record in 2023. USU has also won 69 of its last 76 games when scoring at least 30 points, including a 3-2 record this year.

DID YOU KNOW?

• USU has had 25 players make their first-career start through the first seven weeks of the season. Furthermore, USU has had 16 players appear in their first-ever Division I game this year and 39 players have made their Aggie debut this fall.





/// DEFENSIVE PLAYER NOTABLES ///

TAFISI RECORDS CAREER-HIGH 17 TACKLES IN FRESNO STATE GAME

• Graduate senior ILB **MJ Tafisi Jr.** recorded a career-high 17 tackles, to go along with one pass breakup and one quarterback hurry, in his last game against Fresno State. Overall, it is his third-straight double-digit tackle game and his fourth this season. For his career, Tafisi now has nine double-digit tackle games. Those 17 stops by Tafisi are the most by an Aggie since **AJ Vongphachanh** had 17 tackles at Nevada in 2020.

SWITZER TIES CAREER HIGH WITH 10 TACKLES IN FRESNO STATE GAME

• Redshirt junior S **Anthony Switzer** had a career-high-tying 10 tackles against Fresno State, marking the third time this year and in his career he has posted double-digit tackles.

DYE CONTINUES IMPRESSIVE PLAY FOR AGGIES

• Sophomore S **Devin Dye** posted six tackles and a career-high two pass breakups against Fresno State last weekend and has now posted 31 tackles and four pass breakups in his last four games. Dye also had six tackles, to go along with a pass breakup, against Colorado State, and recorded his first-ever double-digit tackle outing with a career-high 10 stops, while intercepting his second pass in as many games, in his first-career start at UConn. And, against James Madison, Dye recorded a then-career-high nine tackles, which included 0.5 tackles for loss, to go along with his first-career interception and second-career pass breakup.

OTHER DEFENSIVE NOTABLES FOR FRESNO STATE GAME

• Senior DT Hale Motu'apuaka tied his season high with four tackles. He also had 1.0 sacks, his first this season, to give him 8.5 sacks and 17.5TFLs in his career. Sophomore DT Bo Maile tied his career high with three tackles for the second time this year. Junior DE Blaine Spires had 1.0 sacks to give him 1.0 sacks and 4.5 tackles for loss on the season, and 3.5 sacks and 14.5TFLs in his career. Redshirt freshman DE Paul Fitzgerald had 1.0 sacks to give him a team-leading 4.0 sacks on the season, to go along with 4.5 tackles for loss. Junior DE John Ward had 1.0 tackles for loss to give him 2.0TFLs on the season and 5.0 in his career. Junior CB Jaiden Francois had one pass breakup to give him two PBUs this season and in his career. Sophomore S Ike Larsen had one pass breakup to give him five PBUs this season and seven in his career.

/// SPECIALIST PLAYER NOTABLES ///

NIMROD SCORES CAREER-HIGH 14 POINTS AGAINST JAMES MADISON

- Junior PK **Elliott Nimrod** scored a career-high 14 points against James Madison as he scored his first-career touchdown on an 18-yard run on a fake field goal. Nimrod was also 5-of-5 on extra points and 1-of-2 on field goals as he made a 28-yarder and missed a 37-yarder.
- Against Colorado State, Nimrod scored eight points as he was 1-of-2 on field goal and 5-for-6 on PATs. Nimrod is now 6-of-8 on the season on field goals, including 2-of-2 from 20-29 yards, 2-of-3 from 30-39 yards and 2-of-3 from 40-49 yards, and 22-of-24 on PATs.
- And, against Fresno State, Nimrod scored six points as he was 1-of-1 on field goal and 3-for-3 on PATs. Nimrod is now 7-of-9 on the season on field goals, including 2-of-2 from 20-29 yards, 3-of-4 from 30-39 yards and 2-of-3 from 40-49 yards, and 25-of-27 on PATs.

DID YOU KNOW?

• Utah State blocked its second kick of the 2023 season at UConn as it blocked an extra point with 40 seconds remaining to preserve a 34-33 win. USU also blocked a punt at No. 25 lowa. USU has now blocked nine kicks (6 punts, 2 extra points, 1 field goal) under head coach **Blake Anderson**, which included four blocks (3 punts, 1 extra point) during the 2022 campaign. The school record for blocked kicks in a season is six set in 2012.

/// AGGIE TO KEEP YOUR EYES ON ///

#6 | Ike Larsen | S | 5-10 | 185 | So. | Smithfield, Utah | Sky View HS



- Was named the 2023 College Football Network (CFN) Midseason National Safety of the Year. Was also named to the Midseason All-America First-Team Defense, along with being tabbed the Mountain West Safety of the Year and Midseason MW First-Team Defense.
- Named the Mountain West Defensive Player of the Week (10/9/23) as he tied his career high with two interceptions against Colorado State to give him three interceptions this season and seven in his career. He also had seven tackles and a pass breakup against the Rams.
- Named the Mountain West Special Teams Player of the Week (10/2/23) for the first time in his career after blocking the tying extra point in the final minute of Utah State's 34-33 road win at UConn.
- For his career, Larsen has a school-record five blocked kicks (4 punts, 1 PAT).
- Returned his first interception of the season 47 yards for his second-career pick-six against Idaho State.
- Has recorded at least four tackles in every game this season and has six-plus tackles in each of his last five games. Also has three pass breakups and five passes defended in his last three games.

/// PRESEASON HONORS ///

The following is a listing of Utah State players who have garnered preseason honors heading into the 2023 campaign.

Falepule Alo, Sr., OL

- Polynesian Player of the Year Award Watch List
- Phil Steele's Fourth-Team All-Mountain West

Michael Anyanwu, G-Sr., CB

- Athlon Sports Third-Team All-Mountain West
- Phil Steele's Third-Team All-Mountain West

Robert Briggs Jr., So., RB/AP

- Earl Campbell Tyler Rose Award Watch List
- Athlon Sports Third-Team All-Mountain West

Jacob Garcia, So., LS

- AFCA Good Works Team Nominee
- Wuerffel Trophy Watch List
- Phil Steele's First-Team All-Mountain West

Cooper Jones, Sr., PR

- Athlon Sports Second-Team All-Mountain West
- Phil Steele's Second-Team All-Mountain West

Stephen Kotsanlee, Sr., P

- Ray Guy Award Watch List
- Athlon Sports Third-Team All-Mountain West
- Phil Steele's Third-Team All-Mountain West

Ike Larsen, So., S

- Jim Thorpe Award Watch List
- Preseason First-Team All-Mountain West
- Athlon Sports First-Team All-Mountain West
- Phil Steele's Second-Team All-Mountain West

Wade Meacham, G-Sr., OL

- Athlon Sports Fourth-Team All-Mountain West

Cole Motes, Jr., OL

- Phil Steele's Third-Team All-Mountain West

Hale Motu'apuaka Sr., DT

- Polynesian Player of the Year Award Watch List
- Phil Steele's First-Team All-Mountain West
- Athlon Sports Second-Team All-Mountain West

MJ Tafisi Jr., G-Sr., ILB

- Polynesian Player of the Year Award Watch List
- Athlon Sports Second-Team All-Mountain West
- Phil Steele's Second-Team All-Mountain West

Kyle Van Leeuwen, Sr., WR

- Comeback Player of the Year Watch List

Terrell Vaughn, Sr., WR/KR

- Paul Hornung Award Watch List
- Phil Steele's First-Team All-Mountain West
- Athlon Sports Second-Team All-Mountain West





/// RANKINGS FOR 2023 SEASON ///

/// RANKINGS F	OR 2023 SEASON ///
TEAM	MW NCAA
	1 15
	3) 2 16
	.6) 2 17
	33
	.3) 4 48 5 47
• Sacks Allowed (3.1)	11 111
Pass Eff. Defense (128.	.3) 4 54
•Tackles for Loss (5.4) .	5 84
	3.6) 6 99
	.0) 7 101
	7 107 8 99
	9) 8 114
• Punt Returns (11.1)	4 41
Kickoff Return Def. (2)	1.2) 7 87
	7 88
• Net Punting (36.3)	8 103 7) 11 117
INDIVIDUAL	AVG. MW NCAA
Davon Booth (RB) Yds per Carry	6.11 3 24
	63.7 7 78
Rushing TDs	0.57 9 73
• Micah Davis (WR)	
Punt Returns	11.8 1 16
Receiving TDs	
	92.0 9 92
	60.1 10 91
Devin Dye (S)	
	0.29 5 43
Paul Fitzgerald (DE) Sacks	0.57 6 76
Jaiden François (CB)	0.07 0 70
	0.14 1 4
• Ike Larsen (S)	
	0.29 1 1
	0.14 1 4 0.43 2 12
	1.1 6
Cooper Legas (QB)	
Passing Eff	159.7 1 25 660 2 27
Yds per Completion	
	2.2 4 28
Pts. Responsible For	r . 13.3 5 47
Passing	223.0 5 54 235.3 5 59
Total Offense Completions	
Wade Meacham (OL)	1010 0
Fumbles Recovered	0.14 8 36
• Elliott Nimrod (PK)	
	778 6 56 56 55
	7.4 8 66
• Jalen Royals (WR)	00
Receiving TDs	
Receiving	
Receptions Yds per Reception	
Scoring	
	92.4 8 88
• Cian Slone (DE)	0.44
	0.14 8 36
Blaine Spires (DE) Fumbles Recovered	0.29 2 3
Anthony Switzer (S)	
Fumbles Recovered	0.14 8 36
• MJTafisi Jr. (LB)	0.0
	9.9 2 12
Seni Tuiaki (DT) Fumbles Recovered	0.14 8 36
•Terrell Vaughn (WR)	
Receiving TDs	1.14 5
Receptions	7.6 2 7
	87.0 5 28 101.7 5 58
a. poos raras	

/// MOUNTAIN WEST AND NATIONAL RANKINGS ///

UTAH STATE 15TH IN THE NATION IN TOTAL OFFENSE

- Utah State is first in the Mountain West and 15th in the nation in total offense (477.9 ypg), second in the MW and 16th in the nation in scoring offense (37.3 ppg), second in the MW and 17th in the nation in passing offense (305.6 ypg), second in the MW and 33rd in the nation in passing efficiency (155.6), fourth in the MW and 48th in the nation in rushing offense (172.3 ypg), fifth in the MW and 47th in the nation in completion percentage (.632), and 11th in the MW and 111th in the nation in sacks allowed with 22 (3.1 pg).
- Utah State is also second in the MW and 28th in the nation in first downs with 162 (23.1 pg), fourth in the MW and 39th in the nation in passing yards per completion (13.4), fifth in the MW and 37th in the nation in yards per rush attempt (4.8), fifth in the MW and 43rd in the nation in fumbles lost with three (0.43 pg), sixth in the MW and 30th in the nation in fourth down conversions (.647), seventh in the MW and 46th in the nation in red zone offense (.880), and seventh in the MW and 61st in the nation in turnover margin (+0.00),

UTAH STATE FIFTH IN THE MOUNTAIN WEST IN TACKLES FOR LOSS

• Utah State is fifth in the Mountain West and 84th in the nation in tackles for loss with 38 (5.4 pg), fourth in the MW and 54th in the nation in passing efficiency defense (128.3), sixth in the MW and 99th in the nation in rushing defense (163.6 ypg), seventh in the MW and 101st in the nation in passing defense (251.0 ypg), seventh in the MW and 107th in the nation in total defense (414.6 ypg), eighth in the MW and 99th in the nation in sacks with 12 (1.71 pg), and eighth in the MW and 114th in the nation in scoring defense (32.9 ppg).

UTAH STATE SIXTH IN THE NATION WITH 14 FORCED TURNOVERS

• Utah State is first in the Mountain West and sixth in the nation with 14 forced turnovers this season. USU is also second in the MW and eighth in the nation in fumbles recovered with six (0.9 pg), and fourth in the MW and 17th in the nation in passes intercepted with eight (1.1 pg).

UTAH STATE ONE OF 27 FBS TEAMS WITH TWO DEFENSIVE TOUCHDOWNS

• Utah State is one of 27 FBS teams in the nation with two defensive touchdowns this season.

UTAH STATE 41ST IN THE NATION IN PUNT RETURNS

• Utah State is fourth in the Mountain West and 41st in the nation in punt returns (11.1 ypr), seventh in the MW and 87th in the nation in kickoff return defense (21.2 ypr), seventh in the MW and 88th in the nation in kickoff returns (18.6 ypr), eighth in the MW and 103rd in the nation in net punting (36.3 ypp), and 11th in the MW and 117th in the nation in punt return defense (14.7 ypr).

AGGIES IN THE MOUNTAIN WEST AND NCAA RANKINGS

• Utah State sophomore S Ike Larsen is tied for first in the nation with two blocked kicks (0.29 pg), tied for first in the MW and fourth in the nation with one defensive touchdown (0.14 pg), second in the MW and 12th in the nation with three interceptions (0.43 pg), and sixth in the MW in passes defended with eight (1.1 pg). Junior WR Jalen Royals is tied for first in the nation in receiving touchdowns with nine (1.29 pg), second in the MW and 15th in the nation in receiving (92.4 ypg), fifth in the MW and 37th in the nation in receptions (5.6 pg), fifth in the MW and 68th in the nation in yards per reception (16.6), seventh in the MW and 42nd in the nation in scoring (8.0 ppg), and eighth in the MW and 88th in the nation in all-purpose yards (92.4 ypg). Junior CB Jaiden François is tied for first in the MW and fourth in the nation with one defensive touchdown (0.14 pg). Junior WR Micah Davis is first in the MW and 16th in the nation in punt returns (11.8 ypr), first in the MW and 17th in the nation in yards per reception (20.1), seventh in the MW and 51st in the nation with four receiving touchdowns (0.57 pg), ninth in the MW and 92nd in the nation in all-purpose yards (92.0 ypg), and 10th in the MW and 91st in the nation in receiving (60.1 ypg). Graduate senior QB Cooper Legas is first in the MW and 25th in the nation in passing efficiency (159.7), second in the MW and 27th in the nation in completion percentage (.660), second in the MW and 30th in the nation in yards per completion (13.3), fourth in the MW and 28th in the nation in passing touchdowns with 13 (2.2 pg), fifth in the MW and 47th in the nation in points responsible for (13.3 ppg), fifth in the MW and 54th in the nation in passing (223.0 ypg), fifth in the MW and 59th in the nation in total offense (235.3 ypg), and fifth in the MW and 62nd in the nation in completions per game (16.8). Junior DE Blaine Spires is second in the MW and third in the nation in fumbles recovered with two (0.29 pg). Senior WR Terrell Vaughn is second in the MW and fifth in the nation in receiving touchdowns with eight (1.14 pg), second in the MW and seventh in the nation in receptions (7.6 pg), fifth in the MW and 28th in the nation in receiving yards (87.0 ypg), and fifth in the MW and 58th in the nation in all-purpose yards (101.7 ypg). Graduate senior ILB MJTafisi Jr. is second in the MW and 12th in the nation in tackles (9.9 pg). Junior RB Davon Booth is third in the MW and 24th in the nation in yards per carry (6.11), seventh in the MW and 78th in the nation in rushing (63.7 ypg), and ninth in the MW and 73rd in the nation in rushing touchdowns with four (0.57 pg). Sophomore S Devin Dye is fifth in the MW and 43rd in the nation in interceptions with two (0.29 pg). Junior PK Elliott Nimrod is sixth in the MW and 56th in the nation in field goal percentage (.778), seventh in the MW and 65th in the nation in field goals (1.00 pg), and eighth in the MW and 66th in the nation in scoring (7.4 ppg). Redshirt freshman DE Paul Fitzgerald is sixth in the MW and 76th in the nation in sacks with 4.0 (0.57 pg). Redshirt junior S Anthony Switzer is eighth in the MW and 36th in the nation in fumbles recovered with one (0.14 pg). Graduate senior OL Wade Meacham is eighth in the MW and 36th in the nation in fumbles recovered with one (0.14 pg). Junior DE Cian Slone is eighth in the MW and 36th in the nation in fumbles recovered with one (0.14 pg). And, sophomore DT SeniTuiaki is eighth in the MW and 36th in the nation in fumbles recovered with one (0.14 pg).





45.5

40.0

0.0

0.0

75.0

5

18

0

0

3

/// TEAM NOTABLES ///

WHAT'S RETURNING IN 2023

- Utah State returns nine starters (O-4, D-5) as part of 35 letterwinners (O-19, D-13, S-3) from last year's team that posted a 6-7 record, tied for second in the Mountain Division of the Mountain West with a 5-3 mark, and concluded its season by playing in its 10th bowl game in the past 12 years against Memphis (L, 38-10) in the SERVPRO First Responder Bowl in Dallas, Texas. USU also welcomes back 14 redshirts (O-7, D-6, S-1) and three squadmen (O-1, D-2).
- Highlighting Utah State's returners in 2023 are a trio of all-Mountain West performers in sophomore S Ike Larsen, senior ILB MJTafisi Jr. and senior WR Terrell Vaughn. Larsen earned second-team all-MW accolades and was named a College Football News Honorable Mention Freshman All-American, while Tafisi and Vaughn both garnered honorable mention all-MW honors. USU also returns senior P Stephen Kotsanlee, who earned honorable mention all-MW honors in 2020.
- Other starters returning for Utah State in 2023 include graduate senior CB **Michael Anyan**wu, graduate senior QB **Cooper Legas**, graduate senior OL **Wade Meacham**, senior DT **Hale Motu'apuaka**, senior TE **Josh Sterzer** and senior DT **Poukesi Vakauta**.

UTAH STATE WELCOMES 61 NEWCOMERS

- Utah State welcomes 61 newcomers (O-27, D-32, S-2) to its program this fall, which is the sixth-most in the nation. Among the group of new players are 14 four-year transfers in graduate senior OL Ralph Frias III (Arizona State), senior RB Sione Finau (BYU), graduate junior WR Colby Bowman (Stanford), junior CB Jaiden Francois (UCF), junior OB Zeke Payne (New Mexico Highlands), junior DE Blaine Spires (Bowling Green), redshirt sophomore CB Avante Dickerson (Oregon), sophomore CB Al Ashford III (Wisconsin), sophomore ILB Gavin Barthiel (Washington State), sophomore S Simeon Harris (Colorado), redshirt freshman DT Sir Mells (Oregon), redshirt freshman WR Grant Page (Colorado), redshirt freshman ILB Logan Pili (BYU) and redshirt freshman S Jackson Sundstrom (Concordia). USU also welcomes 21 junior college transfers (O-9, D-11, S-1), to go along with 26 high schoolers (O-13, D-12, S-1).
- Among the 21 junior college transfers, five of those players began their careers at the FBS level in junior WR **Micah Davis** (Air Force), junior RB **Rahsul Faison** (Marshall), junior CB **Jaylen Martin** (California), sophomore DE **Ioholani Raass** (UCLA) and sophomore S **Javar Strong** (Arkansas State).

UTAH STATE HAS FOUR SETS OF BROTHERS ON 2023 ROSTER

• Utah State has four sets of brothers on its 2023 roster in senior DT Hale Motu'apuaka (Honolulu, Hawaii/Punahou HS) and redshirt freshman OL Tavo Motu'apuaka (Honolulu, Hawaii/Mililani HS), junior DE Cian Slone (Rocklin, California/American River JC/Rocklin HS) and sophomore S Teeg Slone (Rocklin, California/American River JC/Rocklin HS), sophomore OL Elia Migao (Temecula, California/Chaparral HS) and sophomore DE Enoka Migao (Temecula, California/Chaparral HS), and redshirt freshman DE Kaden Jolley (Fruita, Colorado/Fruita Monument HS) and freshman DT Tanner Jolley (Fruita, Colorado/Fruita Monument HS).

NINE AGGIES WITH BACHELOR'S DEGREES

• Utah State has nine players on its 2023 roster that have already received their bachelor's degrees in graduate senior CB Michael Anyanwu (kinesiology), graduate senior OL Ralph Frias III (interdisciplinary studies), graduate senior OL Calvin Knapp (interdisciplinary studies), graduate senior QB Cooper Legas (economics), graduate senior OL Wade Meacham (psychology), graduate senior CB Xavion Steele (sociology), graduate senior ILB MJTafisi Jr. (integrated studies), graduate junior WR Colby Bowman (science, technology and society) and graduate junior QB Levi Williams (integrated studies).

AGGIES WHO HAVE SERVED LDS CHURCH MISSIONS

• Utah State has 14 players on its 2023 roster who have served missions for The Church of Jesus Christ of Latter-day Saints in graduate senior OL Wade Meacham, senior RB Sione Finau, senior TE Josh Sterzer, senior WR Kyle Van Leeuwen, sophomore DE Kaden Jolley, sophomore DT Seni Tuiaki, redshirt freshman K/P Ryan Marks, redshirt freshman ILB Bronson Olevao Jr., redshirt freshman LB Logan Pili, redshirt freshman OL Adam Pond, freshman DE Emerson Conlon, freshman ILB Bowen Fjord, freshman DT Tanner Jolley and freshman S Titan Saxton.

AGGIES WHO ARE MARRIED

• Utah State has four players on its 2023 roster who are married in graduate senior OL Wade Meacham, senior DT Hale Motu'apuaka, senior TE Josh Sterzer and junior OL Cole Motes.

DID YOU KNOW?

- Utah State sophomore S **Devin Dye's** dad, Jermaine, spent 13 years in Major League Baseball as an outfielder for several teams, including the 2005 World Champion Chicago White Sox, as he was named World Series MVP. He was a two-time All-Star, a Gold Glove Award recipient in 2000 and a Silver Slugger Award recipient in 2006.
- Utah State junior WR **Micah Davis'** dad, Dexter, spent five years in the NFL with the Arizona Cardinals and St. Louis/Los Angeles Rams.

/// WHAT'S BACK IN 2023 ///

OFFENSE	STAT	RETURN	РСТ.
Pass Att.	398	241	60.6
Pass Comp.	230	141	61.3
• Pass Yds.	2,537	1,539	60.7
• PassTDs	18	11	61.1
 Receptions 	230	92	40.0
• Rec. Yds.	2,537	931	36.7
• Rec. TDs	18	8	44.4
• Rush Att.	550	214	38.9
• Rush Yds.	2,071	789	38.1
• Rush TDs	14	4	28.6
•Total Offense	4,608	2,328	59.5
•TotalTDs	36	14	38.9
DEFENSE	STAT	RETURN	PCT.
Tackles	906	319	35.2
•Tackles for Loss	94.0	37.5	39.9
• Sacks	28.0	10.0	35.7
• QB Hurries	28	3	10.7

• Utah State returns nine starters from 2022, with five on defense and four on offense. In addition, the Aggies return three of their specialists from last season in their punter, kicker and long snapper. In all, USU returns 35 letterwinners from a year ago, with 19 on offense, 13 on defense and three specialists.

11

45

8

7

4

Interceptions

Blocks

Pass Breakups

Forced Fumbles

• Fumble Recoveries

/// ROCKY MOUNTAIN HIGH ///

• There are nine Division I schools that are located in cities with an elevation of at least 4,000 feet above sea level and Utah State ranks sixth on the list with an elevation of 4,710 feet. USU is the fifth-highest Mountain West Conference school. During the 2023 season, the Aggies will play at two other locations on the list (Air Force, New Mexico), giving USU eight games this season at 4,000 feet above sea level.

School	Elevation
1. Wyoming	7,220
2. Air Force	6,620
3. Colorado	5,360
4. Colorado State	5,190
5. New Mexico	5,100
6. UTAH STATE	4,710
7. BYU	4,630
8. Nevada	4,610
9. Utah	4,357







/// UTAH STATE'S RECORD... ///

Under Anderson 20	023
Overall 20-14	
MW 12-7	
Non-Conference 8-7	
Home 9-7	
Away 10-6	
Neutral 1-1	
Current Streak L1	
Current Home Streak L1	
Current Away StreakW1	
Current Away Streak	V V I
Day Game 7-4	1-1
Night Game 13-10	
September 5-8	
October 6-3	
November 6-2	
December 2-1	
vs. top-25 teams 1-4	
vs. non-ranked teams 19-10	
vs. FCS (I-AA)	
On natural grass 2-2	
On artificial surface	
On artificial surface	2-4
Scoring first 9-2	1-0
o o	2-4
Leading after 1st quarter 8-0	
Behind after 1st quarter 9-13	
•	2-3 1-1
	1-0
Leading at halftime 10-0	1-3
	1-3
	3-0
Behind after 3rd quarter 3-13	
Tied after 3rd quarter 0-0	
-	0-0
Overtime 0-0	0-0
Scoring less than 20 points 1-7	0-1
Scoring 20 + points 18-6	
Scoring 30 + points 14-2	
Allowing 20 points or less 7-0	
Allowing 10 points or less	
/ moving to pointe of tool minimum 2 o minimum	
With 100-yard rusher 10-4	2-1
Allowing 100-yard rusher 8-6	
With 300-yard passer 6-4	
Allowing 300-yard passer 2-1	
Outgain opponent 16-5	
Total offense + 400 yards 13-4	
Allowing + 400 yards offense 7-11	
3 11,7111111	
No turnovers 4-1	1-0
Less than three turnovers 17-7	2-3
Three or more turnovers 3-7	1-1
No takeaways 2-7	0-3
Three or more takeaways 6-2	
Fewer turnovers 14-3	
Equal turnovers 0-1	0-0
	1-3
Control time of possession 9-3	
Opponent controls TOP 11-11	2-3

/// COACHING NOTABLES ///

ANDERSON ENTERS THIRD SEASON AT UTAH STATE

- Blake Anderson, who is entering his third season at Utah State, is just the second head coach in program history to lead the Aggies to consecutive bowl games in his first two seasons. Overall, Anderson is the fifth head coach in school history to coach in multiple bowls, along with E. Lowell Romney (1946-47), John Ralston (1960-61), Gary Andersen (2011-12, 2019) and Matt Wells (2013-15, '17).
- In 2021, Anderson led the Aggies to their first-ever Mountain West Championship with a 46-13 win at No. 19 San Diego State, which was the program's first win against a nationallyranked opponent in six years. Anderson also led USU to its sixth bowl win in school history with a 24-13 victory against Oregon State in the Jimmy Kimmel LA Bowl, and a school-recordtying 11 wins after being picked to finish fifth in the Mountain Division of the Mountain West in the preseason polls. USU concluded its season ranked 24th in the nation in the final Associated Press poll, marking just the fifth-time ever that USU finished a season nationally ranked.
- Under Anderson, Utah State tied for the best turnaround in the nation in 2021, as the Aggies became the first FBS team ever to go from zero or one win to 11 wins the following season. USU also became the first FBS program in eight years to post a 7-0 road record.
- Anderson, who was named the 2021 AFCA Region 5 Coach of the Year and a finalist for the Eddie Robinson National Coach of the Year Award, was the only first-year head coach in the nation to lead his team to nine or more wins. In 2022, Anderson led USU to the SERVPRO First Responder Bowl.
- Anderson has won three conference championships as a head coach with two Sun Belt titles at Arkansas State (2015, 2016), along with one Mountain West title at Utah State (2021). Anderson coached in his eighth bowl game in nine seasons last year and has a 3-5 bowl record.

ANDERSON AS OFFENSIVE COORDINATOR AND QUARTERBACKS COACH

 Along with his head coaching responsibilities, Blake Anderson is also serving as the offensive coordinator and quarterbacks coach this season. During his time as a head coach at Arkansas State, Anderson also served as the offensive coordinator and guarterbacks coach during the 2017 and 2018 seasons. In 2017, ASU ranked fifth in the nation in passing (342.2 ypg), 10th in total offense (494.8 ypg) and 13th in scoring (37.8 ypg). In 2018, ASU ranked 17th in the nation in total offense (466.2 ypg), 21st in passing (281.5 ypg) and 54th in scoring (30.3 ppg).

CEFALO HAS COACHED THREE BILETNIKOFF SEMIFINALISTS

 Utah State co-offensive coordinator and wide receivers coach Kyle Cefalo has coached a Biletnikoff Award Semifinalist in three of the last four seasons. In his first year at USU in 2021, Cefalo coached DevenThompkins, who set school records with 102 receptions for 1,704 yards. At Arkansas State, Cefalo coached Jonathan Adams in 2020 and Omar Bayless in 2019, as both players were named Sun Belt Conference Offensive Players of the Year.

OTHER COACHING NOTABLES

- Utah State welcomes six new coaches to its staff this fall in defensive coordinator Joe Cauthen, defensive passing game coordinator and cornerbacks coach Mitchell White, offensive line coach Cooper Bassett, defensive line coach Tevita Finau, running backs coach Rodney Freeman III and safeties coach Ethan Morriss.
- Cauthen spent five years working with USU head coach Blake Anderson at Arkansas State (2014-18) as the Red Wolves played in five-straight bowl games and won a pair of conference championships (2015-16).
- Anderson has two former Aggies on his staff in tight ends coach DJ Tialavea (2010-13) and director of player development and community engagement Austin Albrecht (2014-16).
- Finau spent five years (2012-16) in the NFL with the Arizona Cardinals, Philadelphia Eagles, Tampa Bay Buccaneers, Dallas Cowboys, New York Jets and Houston Texans.
- White spent six years in professional football, including in the NFL with the Oakland Raiders (2013) and Philadelphia Eagles (2017). White also played four years in the Canadian Football League and won back-to-back Grey Cups with the Ottawa Redblacks (2016) and Toronto Argonauts (2017). During the 2016 campaign, he was named a CFL East All-Star.

AGGIES IN OVERTIME

• Utah State is 6-6 all-time in overtime, winning three of its last five. All-time, USU is 4-3 in single-overtime games, 2-2 in double-overtime games, and 0-1 in triple-overtime games. USU's last overtime game was a 26-20 loss against New Mexico State in the NOVA Home Loans Arizona Bowl on Dec. 29, 2017.

/// AGGIES IN THE NFL ///

• Utah State currently has nine players on NFL rosters and has had 13 players drafted into the NFL in the past 12 years. Former Aggies currently in the NFL include CB Jalen Davis (Cincinnati Bengals), OG Tyler Larsen (Washington Commanders), SS Dallin Leavitt (Green Bay Packers), QB Jordan Love (Green Bay Packers), LS Patrick Scales (Chicago Bears), WR DevenThompkins (Tampa Bay Buccaneers), LB Nick Vigil (NewYork Jets), WR Derek Wright (Carolina Panthers) and LB Bobby Wagner (Seattle Seahawks).



18



/// 2023 UTAH STATE OPPONENT SCHEDULE / RESULTS ///

NO. 25	IOWA (6-1, 3-1 Big Ter	n)
S 2	UTAH STATE	W 24-14
S 9	at Iowa State	W 20-13
S 16	WESTERN MICHIGAN	W 41-10
S 23	at #7 Penn State*	L 0-31
S 30	MICHIGAN STATE*	W 26-16
07	PURDUE*	W 20-14
<u>O 14</u>	at Wisconsin*	W 15-6
0 21	MINNESOTA*	12:30 pm
N 4	at Northwestern*	TBD
N 11	RUTGERS*	TBD
N 18	ILLINOIS*	TBD
N 24	at Nebraska*	10 am

IDAHO STATE (2-4, 2-1 Big Sky)

S 2	at San Diego State	L 28-36
<u>S 9</u>	at Utah State	L 28-78
S 16	NORTHERN IOWA	L 17-41
S 23	NORTHERN COLORADO*	W 35-21
S 30	at Montana*	L 20-28
0 14	EASTERN WASHINGTON*	W 42-41
<u>O 21</u>	at Portland State*	2 pm
O 28	at Sacramento State*	TBD
N 4	WEBER STATE*	4 pm
N 11	UC DAVIS*	4 pm
N 18	at Idaho*	TBD

AIR FORCE (6-0, 4-0 MW)

S 2	ROBERT MORRIS	W 42-7
S 9	at Sam Houston State	W 13-3
S 15	UTAH STATE*	W 39-21
S 22	at San José State*	W 45-20
S 30	SAN DIEGO STATE*	W 49-10
O 14	WYOMING*	W 34-27
O 21	at Navy	10 am
O 28	at Colorado State*	5 pm
N 4	vs. ARMY	12:30 pm
N 11	at Hawai'i*	9 pm
N 18	UNLV*	1:30 pm
N 24	at Boise State*	2 pm

JAMES MADISON (6-0, 3-0 Sun Belt)

<u>S 2</u>	BUCKNELL	W 38-3
<u>S 9</u>	at Virginia	W 36-35
S 16	at Troy*	W 16-14
S 23	at Utah State	W 45-38
S 30	SOUTH ALABAMA*	W 31-23
<u>O 14</u>	GEORGIA SOUTHERN*	W 41-13
O 19	at Marshall*	<u>5 pm</u>
<u>O 28</u>	OLD DOMINION*	TBD
<u>N 4</u>	at Georgia State*	TBD
<u>N 11</u>	UCONN	TBD
<u>N 18</u>	APPALACHIAN STATE*	TBD
N 25	at Coastal Carolina	TBD

UCONN (1-5)

	• ,	
A 31	NC STATE	L 14-24
S 9	at Georgia State	L 14-35
S 16	FIU	L 17-24
S 23	#18 DUKE	L 7-41
S 30	UTAH STATE	L 33-34
07	at Rice	W 38-31
<u>O 21</u>	SOUTH FLORIDA	1:30 pm
O 28	at Boston College	TBD
N 4	at Tennessee	TBD
N 11	at James Madison	TBD
N 18	SACRED HEART	10 am
N 25	at UMass	TBD

COLORADO STATE (3-3, 1-1 MW)

S 2	WASHINGTON STAT	Έ	L 24-50
S 16	at #18 Colorado	L 35-	43 (2 OT)
S 23	at MiddleTennessee	State	W 31-23
S 30	UTAHTECH		W 41-20
07	at Utah State*		L 24-44
0 14	BOISE STATE*		W 31-30
O 21	at UNLV*		5 pm
O 28	AIR FORCE*		<u>5 pm</u>
N 3	at Wyoming*		6 pm
N 11	SAN DIEGO STATE*		<u>5 pm</u>
N 18	NEVADA*		<u>1 pm</u>
N 25	at Hawai'i*		9 pm

FRESNO STATE (6-1, 2-1 MW)

<u>S 2</u>	at Purdue	W 39-35
S 9	E. WASHINGTON	W 34-31 (2 OT)
S 16	at Arizona State	W 29-0
S 23	KENT STATE	W 53-10
S 30	NEVADA*	W 27-9
07	at Wyoming*	L 19-24
<u>O 13</u>	at Utah State*	W 37-32
O 28	UNLV*	TBD
<u>N 4</u>	BOISE STATE*	8 pm
<u>N 11</u>	at San José State*	8:30 pm
N 18	NEW MEXICO*	TBD
N 25	at San Diego State ³	÷ TBD

SAN JOSÉ STATE (2-5, 1-2 MW)

A 26	at #6 USC	L 28-56
S 3	#18 OREGON STATE	L 17-42
S 9	CAL POLY	W 59-3
S 16	at Toledo	L 17-21
S 22	AIR FORCE*	L 20-45
07	at Boise State*	L 27-35
<u>O 14</u>	at New Mexico*	W 52-24
<u>O 21</u>	UTAH STATE*	5 pm
O 28	at Hawai'i*	10 pm
N 11	FRESNO STATE*	8:30 pm
N 18	SAN DIEGO STATE*	8:30 pm
N 25	at UNLV*	1 pm

SAN DIEGO STATE (3-4, 1-2 MW)

UAIT D	1200 OIAI2 (0 4 , 1 2 1	,
A 26	OHIO	W 20-13
S 2	IDAHO STATE	W 36-28
<u>S 9</u>	UCLA	L 10-35
<u>S 16</u>	at #16 Oregon State	L 9-26
S 22	BOISE STATE*	L 31-34
S 30	at Air Force*	L 10-49
<u>O 14</u>	at Hawai'i*	W 41-34
<u>O 21</u>	NEVADA*	7 pm
<u>N 4</u>	UTAH STATE*	TBD
N 11	at Colorado State*	5 pm
N 18	at San José State*	8:30 pm
N 25	FRESNO STATE*	TBD

NEVADA (0-6, 0-2 MW)

<u>S 2</u>	at #6 USC	<u>L 14-66</u>
<u>S 9</u>	IDAHO	L 6-33
S 16	KANSAS	L 24-31
S 23	at Texas State	L 24-35
S 30	at Fresno State*	L 9-27
<u>O 14</u>	UNLV*	L 27-45
<u>O 21</u>	at San Diego State*	7 pm
O 28	NEW MEXICO*	8:30 pm
N 4	HAWAI'I*	TBD
N 11	at Utah State*	1 pm
<u>N 18</u>	at Colorado State*	1 pm
N 25	WYOMING*	7 pm

BOISE STATE (3-4, 2-1 MW)

S 2	at #10 Washington	L 19-56
S 9	UCF	L 16-18
<u>S 16</u>	NORTH DAKOTA	W 42-18
S 22	at San Diego State*	W 34-31
S 30	at Memphis	L 32-35
07	SAN JOSÉ STATE*	W 35-27
<u>O 14</u>	at Colorado State*	L 30-31
O 28	WYOMING*	TBD
<u>N 4</u>	at Fresno State*	8 pm
<u>N 11</u>	NEW MEXICO*	TBD
N 18	at Utah State*	<u>5 pm</u>
N 24	AIR FORCE*	2 pm

NEW MEXICO (2-4, 0-2 MW)

	() - /	
S 2	at #23Texas A&M	L 10-52
S 9	TENNESSEETECH	W 56-10
S 16	NEW MEXICO STATE	L 17-27
S 23	at UMass	W 34-31 OT
S 30	at Wyoming*	L 26-35
<u>O 14</u>	SAN JOSÉ STATE*	L 24-52
<u>O 21</u>	HAWAI'I*	4 pm
O 28	at Nevada*	8:30 pm
<u>N 4</u>	UNLV*	TBD
N 11	at Boise State*	TBD
N 18	at Fresno State*	TBD
N 24	UTAH STATE*	1:30 pm

^{*} Conference game All times are MT





0 - TERRELL VAUGHN WR • 5-7 • 175 • SR-1L

Oxnard, California (Westlake HS) (Ventura JC)

CAREER STATS - RECEIVING								
Year	G/GS	Rec	Yds	Avg	TD	Long		
2022	13/10	56	624	11.1	5	75		
2023	7/7	53	609	11.5	8	76		
TOTAL	20/17	109	1,213	11.1	13	76		

CAREER HIGHS - RECEIVING

Receptions: 12, at Iowa (9/2/23) Yards: 148, at Boise State (11/25/22)

TD: 2, vs. three opponents

Long Catch: 76, vs. Colorado State (10/7/23)

CAREER STATS - RUSHING							
Year	Rush	Yds	Avg	TD	Long		
2022	13	72	5.5	1	15		
2023	1	4	4.0	0	4		
TOTAL	14	76	5.4	1	15		

CAREER HIGHS - RUSHING

Rushes: 4, at Boise State (11/25/22) Yards: 22, at Boise State (11/25/22) TD: 1, at Boise State (11/25/22) Long Rush: 15, vs. Air Force (10/8/22)

CAREER STATS - PASSING								
Year	Cmp	Att	Int	Pct	Yds	TD	LG	EFF
2022	0	2	0	.000	0	0	0	0.0
2023	0	0	0	.000	0	0	0	0.0
TOTAL	0	2	0	.000	0	0	0	0.0

CAREER HIGHS - PASSING

Attempts: 1, vs. two opponents

CAREER STATS - KICKOFF RETURNS								
Year	Ret	Yds	Avg	TD	LG			
2022	15	382	25.5	1	100			
2023	5	99	19.8	0	23			
TOTAL	20	481	24.1	1	100			

CAREER HIGHS - KICKOFF RETURNS

Returns: 4, vs. two opponents Yards: 140, vs. Weber State (9/10/22) Long Return: 100, vs. Weber State (9/10/22) TD: 1, vs. Weber State (9/10/22)

GAME-BY	-GAME	REC		•		
2023	G/GS	Rec	Yds	Avg	TD	LG
at Iowa	1/1	12	93	7.8	1	39
ISU	1/1	11	73	6.6	2	21
at AFA	1/1	5	57	11.4	1	23
JMU	1/1	10	124	12.4	2	42
at UConn	1/1	0	0	0.0	0	0
CSU	1/1	8	143	21.6	1	76
FS	1/1	7	119	17.0	1	43
at SJSU	0/0	0	0	0.0	0	0
at SDSU	0/0	0	0	0.0	0	0
NEV	0/0	0	0	0.0	0	0
BSU	0/0	0	0	0.0	0	0
at UNM	0/0	0	0	0.0	0	0
2022	G/GS	Rec	Yds	Avg	TD	LG
UCONN	1/0	1	11	11.0	0	11
at ALA	1/0	1	6	6.0	0	6
WSU	1/0	4	36	9.0	0	16
UNLV	1/1	6	74	12.3	2	39
					_	-
at BYU	1/1	5	46	9.2	0	24
AFA	1/1 1/1	5 4	46 52			
				9.2	0	24
AFA	1/1	4	52	9.2 13.0	0	24 34
AFA at CSU	1/1 1/1	4 6	52 48	9.2 13.0 8.0	0 1 0	24 34 15
AFA at CSU at WYO	1/1 1/1 1/1	4 6 5	52 48 21	9.2 13.0 8.0 4.2	0 1 0 0	24 34 15 9
AFA at CSU at WYO UNM	1/1 1/1 1/1 1/1	4 6 5 5	52 48 21 83	9.2 13.0 8.0 4.2 16.6	0 1 0 0	24 34 15 9 38
AFA at CSU at WYO UNM at UH	1/1 1/1 1/1 1/1 1/1	4 6 5 5	52 48 21 83 15	9.2 13.0 8.0 4.2 16.6 15.0	0 1 0 0 1	24 34 15 9 38 15

GAME-BY-GAME	RUS	HING			
2023	Att	Yds	Avg	TD	LG
at lowa	0	0	0.0	0	0
ISU	1	4	4.0	0	4
at AFA	0	0	0.0	0	0
JMU	0	0	0.0	0	0
at UConn	0	0	0.0	0	0
CSU	0	0	0.0	0	0
FS	0	0	0.0	0	0
at SJSU	0	0	0.0	0	0
at SDSU	0	0	0.0	0	0
NEV	0	0	0.0	0	0
BSU	0	0	0.0	0	0
at UNM	0	0	0.0	0	0
2022	Att	Yds	Avg	TD	LG
2022 UCONN	Att 0	Yds 0	Avg 0.0	TD 0	LG 0
UCONN at ALA WSU	0	0	0.0	0	0
UCONN at ALA	0 1	0 10	0.0	0	0 10
UCONN at ALA WSU UNLV at BYU	0 1 0	0 10 0	0.0 10.0 0.0	0 0 0	0 10 0
UCONN at ALA WSU UNLV	0 1 0 0 0	0 10 0 0 0	0.0 10.0 0.0 0.0	0 0 0 0	0 10 0 0 0
UCONN at ALA WSU UNLV at BYU AFA at CSU	0 1 0 0 0 1 2	0 10 0 0	0.0 10.0 0.0 0.0 0.0 15.0 0.5	0 0 0 0	0 10 0 0
UCONN at ALA WSU UNLV at BYU AFA at CSU at WYO	0 1 0 0 0 1 2	0 10 0 0 0 15 1	0.0 10.0 0.0 0.0 0.0 15.0 0.5 5.0	0 0 0 0 0	0 10 0 0 0 15 2
UCONN at ALA WSU UNLV at BYU AFA at CSU at WYO UNM	0 1 0 0 0 1 2 1	0 10 0 0 0 15 1 5	0.0 10.0 0.0 0.0 0.0 15.0 0.5 5.0	0 0 0 0 0 0	0 10 0 0 0 15 2 5
UCONN at ALA WSU UNLV at BYU AFA at CSU at WYO UNM at UH	0 1 0 0 0 1 2 1 0	0 10 0 0 0 15 1	0.0 10.0 0.0 0.0 0.0 15.0 0.5 5.0	0 0 0 0 0 0	0 10 0 0 0 15 2 5 0
UCONN at ALA WSU UNLV at BYU AFA at CSU at WYO UNM at UH SJSU	0 1 0 0 0 1 2 1	0 10 0 0 0 15 1 5 0 7	0.0 10.0 0.0 0.0 0.0 15.0 0.5 5.0 0.0 7.0	0 0 0 0 0 0 0 0	0 10 0 0 0 15 2 5 0 7
UCONN at ALA WSU UNLV at BYU AFA at CSU at WYO UNM at UH	0 1 0 0 0 1 2 1 0	0 10 0 0 0 15 1 5 0	0.0 10.0 0.0 0.0 15.0 0.5 5.0 0.0 7.0	0 0 0 0 0 0 0	0 10 0 0 0 15 2 5 0

GAME-BY-GAM	E KIC	KOFF	RETU	RNS	
2023	Ret	Yds	Avg	TD	LG
at Iowa	0	0	0.0	0	0
ISU	1	15	15.0	0	15
at AFA	2	39	19.5	0	21
JMU	0	0	0.0	0	0
at UConn	1	22	22.0	0	22
CSU	0	0	0.0	0	0
FS	1	23	23.0	0	23
at SJSU	0	0	0.0	0	0
at SDSU	0	0	0.0	0	0
NEV	0	0	0.0	0	0
BSU	0	0	0.0	0	0
at UNM	0	0	0.0	0	0
a. 0	•	•	0.0		-
2022	Ret	Yds	Avg	TD	LG
	-	-		TD 0	
2022	Ret	Yds	Avg		LG
2022 UCONN at ALA WSU	Ret 0	Yds 0	Avg 0.0	0	LG 0 0 100
2022 UCONN at ALA	Ret 0 0	Yds 0 0	Avg 0.0 0.0	0	LG 0
2022 UCONN at ALA WSU	Ret 0 0 4	Yds 0 0 140	Avg 0.0 0.0 35.0	0 0 1	LG 0 0 100
2022 UCONN at ALA WSU UNLV	Ret 0 0 4 1	Yds 0 0 140 37	Avg 0.0 0.0 35.0 37.0	0 0 1 0	LG 0 0 100 37
2022 UCONN at ALA WSU UNLV at BYU	Ret 0 0 4 1 1 1	Yds 0 0 140 37 17	Avg 0.0 0.0 35.0 37.0 17.0	0 0 1 0	LG 0 0 100 37 17
2022 UCONN at ALA WSU UNLV at BYU AFA	Ret 0 0 4 1 1 3	Yds 0 0 140 37 17 51	Avg 0.0 0.0 35.0 37.0 17.0	0 0 1 0 0	LG 0 0 100 37 17 20
2022 UCONN at ALA WSU UNLV at BYU AFA at CSU	Ret 0 0 4 1 1 3 0 0	Yds 0 0 140 37 17 51	Avg 0.0 0.0 35.0 37.0 17.0 0.0	0 0 1 0 0 0	LG 0 0 100 37 17 20
2022 UCONN at ALA WSU UNLV at BYU AFA at CSU at WYO	Ret 0 0 4 1 1 3 0 2	Yds 0 0 140 37 17 51 0 57	Avg 0.0 0.0 35.0 37.0 17.0 0.0 28.5	0 0 1 0 0 0	LG 0 0 100 37 17 20 0 36
2022 UCONN at ALA WSU UNLV at BYU AFA at CSU at WYO UNM	Ret 0 0 4 1 1 3 0 2 1	Yds 0 0 140 37 17 51 0 57 30	Avg 0.0 0.0 35.0 37.0 17.0 0.0 28.5 30.0	0 0 1 0 0 0 0	LG 0 0 100 37 17 20 0 36 30
2022 UCONN at ALA WSU UNLV at BYU AFA at CSU at WYO UNM at UH	Ret 0 0 4 1 1 3 0 2 1 0	Yds 0 0 140 37 17 51 0 57 30 0	Avg 0.0 0.0 35.0 37.0 17.0 0.0 28.5 30.0 0.0	0 0 1 0 0 0 0 0	LG 0 0 100 37 17 20 0 36 30



1 - JALEN ROYALS

WR • 6-0 • 195 • JR-1L Powder Springs, Georgia (Hillgrove HS) (Georgia Military College)

CAREER STATS - RECEIVING							
Year	G/GS	Rec	Yds	Avg	TD	Long	
2022	12/1	0	0	0.0	0	0	
2023	7/7	39	647	16.6	9	71	
TOTAL	18/7	32	522	16.7	9	71	

CAREER HIGHS - RECEIVING

Receptions: 7, vs. three opponents Yards: 185, at UConn (9/30/23) TD: 3, at UConn (9/30/23) Long Catch: 71, at UConn (9/30/23)

GAME-BY-		REC	EIVIN	G		
2023	G/GS	Rec	Yds	Avg	TD	LG
at lowa	1/1	5	39	7.8	0	15
ISU	1/1	3	49	16.3	1	22
at AFA	1/1	4	52	13.0	1	20
JMU	1/1	7	57	8.1	0	25
at UConn	1/1	7	185	26.4	3	71
CSU	1/1	6	140	23.3	2	51
FS	1/1	7	125	17.9	2	52
at SJSU	0/0	0	0	0.0	0	0
at SDSU	0/0	0	0	0.0	0	0
NEV	0/0	0	0	0.0	0	0
BSU	0/0	0	0	0.0	0	0
at UNM	0/0	0	0	0.0	0	0
2022	G/GS	Rec	Yds	Avg	TD	LG
UCONN	G/GS 1/0	Rec 0	Yds 0	Avg 0.0	TD 0	LG 0
UCONN at ALA	1/0 1/0			_	0	0
UCONN	1/0	0	0	0.0	0	0
UCONN at ALA WSU UNLV	1/0 1/0 1/0 1/0	0	0	0.0	0	0
UCONN at ALA WSU	1/0 1/0 1/0	0 0 0	0 0	0.0 0.0 0.0	0 0 0	0 0
UCONN at ALA WSU UNLV at BYU AFA	1/0 1/0 1/0 1/0 1/0 1/0 0/0	0 0 0 0	0 0 0	0.0 0.0 0.0 0.0	0 0 0	0 0 0
UCONN at ALA WSU UNLV at BYU	1/0 1/0 1/0 1/0 1/0	0 0 0 0	0 0 0 0	0.0 0.0 0.0 0.0 0.0	0 0 0 0	0 0 0 0
UCONN at ALA WSU UNLV at BYU AFA at CSU at WYO	1/0 1/0 1/0 1/0 1/0 1/0 0/0	0 0 0 0 0	0 0 0 0 0	0.0 0.0 0.0 0.0 0.0 0.0	0 0 0 0 0	0 0 0 0 0
UCONN at ALA WSU UNLV at BYU AFA at CSU	1/0 1/0 1/0 1/0 1/0 1/0 0/0 1/0	0 0 0 0 0 0	0 0 0 0 0 0	0.0 0.0 0.0 0.0 0.0 0.0 0.0	0 0 0 0 0 0	0 0 0 0 0
UCONN at ALA WSU UNLV at BYU AFA at CSU at WYO UNM at UH	1/0 1/0 1/0 1/0 1/0 1/0 0/0 1/0	0 0 0 0 0 0	0 0 0 0 0 0	0.0 0.0 0.0 0.0 0.0 0.0 0.0 0.0	0 0 0 0 0 0	0 0 0 0 0 0
UCONN at ALA WSU UNLV at BYU AFA at CSU at WYO UNM at UH SJSU	1/0 1/0 1/0 1/0 1/0 1/0 0/0 1/0 1/0	0 0 0 0 0 0 0	0 0 0 0 0 0 0	0.0 0.0 0.0 0.0 0.0 0.0 0.0 0.0	0 0 0 0 0 0 0	0 0 0 0 0 0 0
UCONN at ALA WSU UNLV at BYU AFA at CSU at WYO UNM at UH	1/0 1/0 1/0 1/0 1/0 1/0 0/0 1/0 1/0 1/0	0 0 0 0 0 0 0	0 0 0 0 0 0 0	0.0 0.0 0.0 0.0 0.0 0.0 0.0 0.0 0.0	0 0 0 0 0 0 0	0 0 0 0 0 0 0



1 - ANTHONY SWITZER

S • 6-0 • 210 • RS-JR-TR Augusta, Arkansas (Marion HS) (Arkansas State)

CAREER STATS - DEFENSE										
Year	G/GS	UA-AT-TT	TFL	Sack	INT	PB	FF	FR		
2019	9/2	16-7-23	3.0-7	0.0-0	0-0	0	0	0		
2020	7/6	19-11-30	0.0-0	0.0-0	1-21	2	2	0		
2021	8/7	23-15-38	1.0-6	0.0-0	0-0	2	1	1		
2022	0/0	0-0-0	0.0-0	0.0-0	0-0	0	0	0		
2023	7/6	27-26-53	3.5-16	1.0-12	1-2	2	0	1		
TOTAL	31/21	85-59-144	7.5-29	1.0-12	2-23	6	3	2		

CAREER HIGHS - DEFENSE

Tackles: 10, vs. three opponents TFL: 3.0, at UConn (9/30/23) Sacks: 1.0, at UConn (9/30/23) INT: 1, vs. two opponents PBU: 2, vs. two opponents FF: 1, vs. three opponents FR: 1, vs. two opponents QBH: 2, vs. Colorado State (10/7/23)

GAME-	BY-C	AME	DEFEN	ISE				
2023 G	/GS	U-A-T	TFL	Sack	INT	PB	QH	F/R
at lowa	1/1	5-3-8	0.0-0	0.0-0	0	0	0	0/0
ISU	1/1	5-5-10	0.0-0	0.0-0	0	0	0	0/0
at AFA	1/0	3-1-4	0.0-0	0.0-0	0	0	0	0/0
JMU	1/1	0-5-5	0.0-0	0.0-0	1	0	0	0/1
at UConn	1/1	7-3-10	3.0-15	1.0-12	0	0	0	0/0
CSU	1/1	2-4-6	0.5-1	0.0-0	0	2	2	0/0
FS	1/1	5-5-10	0.0-0	0.0-0	0	0	1	0/0
at SJSU	0/0	0-0-0	0.0-0	0.0-0	0	0	0	0/0
at SDSU	0/0	0-0-0	0.0-0	0.0-0	0	0	0	0/0
NEV	0/0	0-0-0	0.0-0	0.0-0	0	0	0	0/0
BSU	0/0	0-0-0	0.0-0	0.0-0	0	0	0	0/0
at UNM	0/0	0-0-0	0.0-0	0.0-0	0	0	0	0/0



20





2 - ROBERT BRIGGS JR. RB • 5-6 • 185 • SO-1L Bellville, Texas (Bellville HS)

CAREER STATS - RUSHING								
Year	G/GS	Rush	Yds	Avg	TD	Long		
2022	10/0	74	353	4.8	1	24		
2023	6/3	47	247	5.3	1	58		
TOTAL	16/3	121	600	4.9	2	58		

CAREER HIGHS - RUSHING

Rushes: 19, vs. New Mexico (11/5/22) Yards: 101, vs. Idaho State (9/9/23)

TD: 1, vs. two teams

Long Rush: 58, vs. Idaho State (9/9/23)

CAREER STATS - RECEIVING									
Year	Rec	Yds	Avg	TD	Long				
2022	7	31	4.4	0	16				
2023	4	12	3.0	0	6				
TOTAL	11	43	3.9	0	16				

CAREER HIGHS - RECEIVING

Receptions: 3, at Iowa (9/2/23) Yards: 16, vs. UConn (8/27/22) Long Catch: 16, vs. UConn (8/27/22)

CAREER STATS - KICKOFF RETURNS									
Year	Ret	Yds	Avg	TD	LG				
2022	1	9	9.0	0	9				
2023	1	50	50.0	0	50				
TOTAL	2	59	29.5	0	50				

CAREER HIGHS - KICKOFF RETURNS

Returns: 1, vs. two teams Yards: 50, vs. Idaho State (9/9/23)

Long Return: 50, vs. Idaho State (9/9/23)

GAME-BY	GAME-BY-GAME RUSHING										
2023	G/GS	Att	Yds	Avg	TD	LG					
at lowa	1/1	2	7	3.5	0	4					
ISU	1/1	9	101	11.2	1	58					
at AFA	0/0	0	0	0.0	0	0					
JMU	1/0	2	6	3.0	0	4					
at UConn	1/0	8	17	2.1	0	9					
CSU	1/0	19	80	4.2	0	25					
FS	1/0	7	36	5.1	0	13					
at SJSU	0/0	0	0	0.0	0	0					
at SDSU	0/0	0	0	0.0	0	0					
NEV	0/0	0	0	0.0	0	0					
BSU	0/0	0	0	0.0	0	0					
at UNM	0/0	0	0	0.0	0	0					
2022	G/GS	Att	Yds	Avg	TD	LG					
UCONN	1/0	10	85	8.5	1	23					
at ALA	1/0	10	28	2.8	0	6					
WSU	1/0	2	21	10.5	0	16					
UNLV	1/0	7	33	4.7	0	15					
at BYU	1/0	10	46	4.6	0	9					
AFA	1/0	2	2	1.0	0	7					
at CSU	1/0	6	38	6.3	0	12					
at WYO	1/0	2	6	3.0	0	7					
UNM	1/0	19	87	4.6	0	24					
at UH	1/0	6	12	2.0	0	4					
SJSU	0/0	0	0	0.0	0	0					
at BSU	0/0	0	0	0.0	0	0					
vs. MEM	0/0	0	0	0.0	0	0					
GAME-BY	-GAME	REC	EIVIN	G							

GAME-BY-GAME RECEIVING										
2023	Rec	Yds	Avg	TD	LG					
at lowa	3	6	2.0	0	3					
ISU	0	0	0.0	0	0					
at AFA	0	0	0.0	0	0					
JMU	0	0	0.0	0	0					
at UConn	1	6	6.0	0	6					
CSU	0	0	0.0	0	0					

FS	0	0	0.0	Λ	0
		0	0.0	0	0
at SJSU	0	0	0.0	0	0
at SDSU	0	0	0.0	0	0
NEV	0	0	0.0	0	0
BSU	0	0	0.0	0	0
at UNM	0	0	0.0	0	0
2022	Rec	Yds	Avg	TD	LG
UCONN	1	16	16.0	0	16
at ALA	0	0	0.0	0	0
WSU	1	15	15.0	0	15
UNLV	1	2	2.0	0	2
at BYU	1	0	0.0	0	0
AFA	0	0	0.0	0	0
at CSU	0	0	0.0	0	0
at WYO	1	-2	-2.0	0	0
UNM	0	0	0.0	0	0
at UH	2	0	0.0	0	0
SJSU	0	0	0.0	0	0
at BSU	0	0	0.0	0	0
vs. MEM	0	0	0.0	0	0



2 - MJ TAFISI JR. ILB • 6-0 • 250 • G-SR-1L West Jordan, Utah (Alta HS) (Washington)

CAREER STATS - DEFENSE										
Year	G/GS	UA-AT-TT	TFL	Sack	INT	PB	FF	FR		
2018	3/0	2-1-3	0.0-0	0.0-0	0-0	0	0	0		
2019	7/0	10-3-13	0.0-0	0.0-0	0-0	0	0	0		
2020	4/0	3-1-4	1.0-11	1.0-11	0-0	0	0	0		
2021	8/0	12-8-20	0.5-0	0.0-0	0-0	1	0	0		
2022	8/8	27-42-69	9.0-25	1.0-9	0-0	1	0	0		
2023	7/6	26-43-69	5.5-13	0.0-0	0-0	1	1	0		
TOTAL	. 37/14	81-98-179	16.0-49	2.0-20	0-0	3	1	0		

CAREER HIGHS - DEFENSE

Tackles: 17, vs. Fresno State (10/13/23) TFL: 2.0, vs. two opponents Sacks: 1.0, vs. two opponents PBU: 1, vs. three opponents

FF: 1, vs. Colorado State (10/7/23) QBH: 1, vs. Fresno State (10/13/23)

QB11: 1, vo. 1105110 Gtate (10/10/20)										
GAME-	3Y-(GAME I	DEFEN	SE						
2023 G	/GS	U-A-T	TFL	Sack	INT	PB	QH	F/R		
at lowa	1/1	8-4-12	2.0-6	0.0-0	0	0	0	0/0		
ISU	1/0	0-2-2	1.0-2	0.0-0	0	0	0	0/0		
at AFA	1/1	4-5-9	0.0-0	0.0-0	0	0	0	0/0		
JMU	1/1	2-5-7	0.5-2	0.0-0	0	0	0	0/0		
at UConn	1/1	4-9-13	0.0-0	0.0-0	0	0	0	0/0		
CSU	1/1	5-5-10	2.0-3	0.0-0	0	0	0	1/0		
FS	1/1	4-13-17	0.0-0	0.0-0	0	1	1	0/0		
at SJSU	0/0	0-0-0	0.0-0	0.0-0	0	0	0	0/0		
at SDSU	0/0	0-0-0	0.0-0	0.0-0	0	0	0	0/0		
NEV	0/0	0-0-0	0.0-0	0.0-0	0	0	0	0/0		
BSU	0/0	0-0-0	0.0-0	0.0-0	0	0	0	0/0		
at UNM	0/0	0-0-0	0.0-0	0.0-0	0	0	0	0/0		
			0.0 0	0.0 0	•	-	-			
2022 G	/GS	U-A-T	TFL	Sack	INT	PB	QH	F/R		
2022 G					-	PB 0	QH 0	F/R 0/0		
	/GS	U-A-T	TFL	Sack	INT					
UCONN	/ GS	U-A-T 4-6-10	TFL 2.0-2	Sack 0.0-0	INT 0	0	0	0/0		
UCONN at ALA	/ GS 1/1 1/1	U-A-T 4-6-10 1-2-3	TFL 2.0-2 0.0-0	Sack 0.0-0 0.0-0	INT 0 0	0	0	0/0		
UCONN at ALA WSU	/GS 1/1 1/1 1/1	U-A-T 4-6-10 1-2-3 3-7-10	TFL 2.0-2 0.0-0 2.0-4	Sack 0.0-0 0.0-0 0.0-0	INT 0 0	0 0 1	0 0	0/0 0/0 0/0		
UCONN at ALA WSU UNLV	/ GS 1/1 1/1 1/1 1/1	U-A-T 4-6-10 1-2-3 3-7-10 4-6-10	TFL 2.0-2 0.0-0 2.0-4 1.5-5	Sack 0.0-0 0.0-0 0.0-0 0.0-0	0 0 0 0	0 0 1 0	0 0 0	0/0 0/0 0/0 0/0		
UCONN at ALA WSU UNLV at BYU	/GS 1/1 1/1 1/1 1/1 1/1	U-A-T 4-6-10 1-2-3 3-7-10 4-6-10 3-5-8	TFL 2.0-2 0.0-0 2.0-4 1.5-5 1.0-9	Sack 0.0-0 0.0-0 0.0-0 0.0-0 1.0-9	INT 0 0 0 0 0 0 0	0 0 1 0	0 0 0 0	0/0 0/0 0/0 0/0 0/0		
UCONN at ALA WSU UNLV at BYU AFA	/GS 1/1 1/1 1/1 1/1 1/1 1/1	U-A-T 4-6-10 1-2-3 3-7-10 4-6-10 3-5-8 4-9-13	TFL 2.0-2 0.0-0 2.0-4 1.5-5 1.0-9 0.0-0	Sack 0.0-0 0.0-0 0.0-0 1.0-9 0.0-0	INT 0 0 0 0 0 0 0 0 0	0 0 1 0 0	0 0 0 0 0	0/0 0/0 0/0 0/0 0/0 0/0		
UCONN at ALA WSU UNLV at BYU AFA at CSU	/GS 1/1 1/1 1/1 1/1 1/1 1/1 1/1	U-A-T 4-6-10 1-2-3 3-7-10 4-6-10 3-5-8 4-9-13 7-5-12	TFL 2.0-2 0.0-0 2.0-4 1.5-5 1.0-9 0.0-0 1.5-4	Sack 0.0-0 0.0-0 0.0-0 1.0-9 0.0-0 0.0-0	INT 0 0 0 0 0 0 0 0 0 0 0	0 0 1 0 0 0	0 0 0 0 0 0	0/0 0/0 0/0 0/0 0/0 0/0 0/0		
UCONN at ALA WSU UNLV at BYU AFA at CSU at WYO	/GS 1/1 1/1 1/1 1/1 1/1 1/1 1/1 1/1	U-A-T 4-6-10 1-2-3 3-7-10 4-6-10 3-5-8 4-9-13 7-5-12 1-2-3	TFL 2.0-2 0.0-0 2.0-4 1.5-5 1.0-9 0.0-0 1.5-4 1.0-1	Sack 0.0-0 0.0-0 0.0-0 1.0-9 0.0-0 0.0-0	INT 0 0 0 0 0 0 0 0 0 0 0 0 0 0	0 0 1 0 0 0 0	0 0 0 0 0 0	0/0 0/0 0/0 0/0 0/0 0/0 0/0 0/0		
UCONN at ALA WSU UNLV at BYU AFA at CSU at WYO UNM	/GS 1/1 1/1 1/1 1/1 1/1 1/1 1/1 1/1 1/1 0/0	U-A-T 4-6-10 1-2-3 3-7-10 4-6-10 3-5-8 4-9-13 7-5-12 1-2-3 0-0-0	TFL 2.0-2 0.0-0 2.0-4 1.5-5 1.0-9 0.0-0 1.5-4 1.0-1 0.0-0	Sack 0.0-0 0.0-0 0.0-0 1.0-9 0.0-0 0.0-0 0.0-0	INT 0 0 0 0 0 0 0 0 0 0 0 0 0 0 0 0 0 0 0	0 0 1 0 0 0 0	0 0 0 0 0 0 0	0/0 0/0 0/0 0/0 0/0 0/0 0/0 0/0 0/0		
UCONN at ALA WSU UNLV at BYU AFA at CSU at WYO UNM at UH	/GS 1/1 1/1 1/1 1/1 1/1 1/1 1/1 1/1 1/1 0/0 0/0	U-A-T 4-6-10 1-2-3 3-7-10 4-6-10 3-5-8 4-9-13 7-5-12 1-2-3 0-0-0 0-0-0	TFL 2.0-2 0.0-0 2.0-4 1.5-5 1.0-9 0.0-0 1.5-4 1.0-1 0.0-0 0.0-0	Sack 0.0-0 0.0-0 0.0-0 1.0-9 0.0-0 0.0-0 0.0-0 0.0-0 0.0-0 0.0-0	0 0 0 0 0 0 0 0 0	0 0 1 0 0 0 0 0	0 0 0 0 0 0 0 0	0/0 0/0 0/0 0/0 0/0 0/0 0/0 0/0 0/0		



3 - RAHSUL FAISON RB • 5-11 • 200 • JR-JC Pottstown, Pennsylvania (Salisbury (CT) HS) (Snow College)

CAREER STATS - RUSHING								
Year	G/GS	Rush	Yds	Avg	TD	Long		
2023	7/1	46	334	7.3	2	60		

CAREER HIGHS - RUSHING

Rushes: 12, vs. Fresno State (10/13/23) Yards: 95, vs. Idaho State (9/9/23) TD: 1, vs. two opponents Long Rush: 60, vs. Idaho State (9/9/23)

CAREER STATS - RECEIVING									
Year	Rec	Yds	Avg	TD	Long				
2023	4	34	85	Λ	26				

CAREER HIGHS - RECEIVING

Receptions: 3, at Iowa (9/2/23) Yards: 22, at Iowa (9/2/23) Long Catch: 26, at Iowa (9/2/23)

GAME-BY	-GAME	RUS	HING			
2023	G/GS	Att	Yds	Avg	TD	LG
at lowa	1/0	7	59	8.4	0	18
ISU	1/0	5	95	19.0	1	60
at AFA	1/0	7	40	5.7	0	12
JMU	1/1	1	-3	-3.0	0	0
at UConn	1/0	5	17	3.4	0	7
CSU	1/0	9	51	5.7	0	15
FS	1/0	12	75	6.2	1	24
at SJSU	0/0	0	0	0.0	0	0
at SDSU	0/0	0	0	0.0	0	0
NEV	0/0	0	0	0.0	0	0
BSU	0/0	0	0	0.0	0	0
at UNM	0/0	0	0	0.0	0	0

GAME-BY-GAME	REC	EIVIN	G		
2023	Rec	Yds	Avg	TD	LG
at lowa	3	22	7.3	0	26
ISU	0	0	0.0	0	0
at AFA	0	0	0.0	0	0
JMU	0	0	0.0	0	0
at UConn	1	12	12.0	0	12
CSU	0	0	0.0	0	0
FS	0	0	0.0	0	0
at SJSU	0	0	0.0	0	0
at SDSU	0	0	0.0	0	0
NEV	0	0	0.0	0	0
BSU	0	0	0.0	0	0
at UNM	0	0	0.0	0	0



3 - JAVAR STRONG S • 6-3 • 195 • SO-JC Cherokee, Alabama

(Muscle Shoals HS) (Hutchinson CC)

CAR	CAREER STATS - DEFENSE									
Year	G/GS	UA-AT-TT	TFL	Sack	INT	PB	FF	FR		
2020	9/0	14-6-20	1.0-3	0.0-0	0-0	0	0	0		
2023	4/0	2-2-4	0.0-0	0.0-0	0-0	0	0	0		
TOTAL	13/0	16-8-24	1.0-3	0.0-0	0-0	0	0	0		

CAREER HIGHS - DEFENSE

Tackles: 5, vs. two opponents

TFL: 1.0, vs. South Alabama (11/28/20)

GAME	-BY-C	AME	DEFEI	NSE				
2023	G/GS	U-A-T	TFL	Sack	INT	PB	QH	F/R
at lowa	1/0	0-0-0	0.0-0	0.0-0	0	0	0	0/0
ISU	1/0	0-1-1	0.0-0	0.0-0	0	0	0	0/0
at AFA	1/0	2-1-3	0.0-0	0.0-0	0	0	0	0/0
JMU	1/0	0-0-0	0.0-0	0.0-0	0	0	0	0/0
at UCon	n 0/0	0-0-0	0.0-0	0.0-0	0	0	0	0/0



CSU	0/0	0-0-0	0.0-0	0.0-0	0	0	0	0/0
FS	0/0	0-0-0	0.0-0	0.0-0	0	0	0	0/0
at SJSU	0/0	0-0-0	0.0-0	0.0-0	0	0	0	0/0
at SDSU	0/0	0-0-0	0.0-0	0.0-0	0	0	0	0/0
NEV	0/0	0-0-0	0.0-0	0.0-0	0	0	0	0/0
BSU	0/0	0-0-0	0.0-0	0.0-0	0	0	0	0/0
at UNM	0/0	0-0-0	0.0-0	0.0-0	0	0	0	0/0



4 - MICAH DAVIS WR • 5-11 • 185 • JR-JC Atlanta, Georgia (Harrison HS) (Iowa Western CC)

CARE	CAREER STATS - RECEIVING								
Year	G/GS	Rec	Yds	Avg	TD	Long			
2020	4/0	0	0	0.0	0	0			
2021	8/0	10	221	22.1	2	56			
2023	7/3	21	421	20.1	4	76			
TOTAL	19/3	31	642	20.1	6	76			

CAREER HIGHS - RECEIVING

Receptions: 5, vs. two opponents Yards: 110, vs. Utah State (9/18/21) TD: 1, vs. six opponents

Long Catch: 76, vs. James Madison (9/23/23)

CAREER STATS - RUSHING								
Year	Rush	Yds	Avg	TD	Long			
2020	1	4	4.0	0	0			
2021	47	360	7.7	4	39			
2023	0	0	0.0	0	0			
TOTAL	48	364	7.6	4	39			

CAREER HIGHS - RUSHING

Rushes: 12, vs. Florida Atlantic (9/25/21) Yards: 101, vs. Lafayette (9/4/21) TD: 2, vs. Lafayette (9/4/21)

Long Rush: 39, vs. Lafayette (9/4/21)

CAREER STATS - PASSING									
Year	G	Cmp	Att	Int	Pct	Yds	TD	LG	EFF
2023	4	1	1	0	1.000	2	0	2	116.8

CAREER HIGHS - PASSING

Attempts: 1, vs. James Madison (9/23/23) Completions: 1, vs. James Madison (9/23/23) Passing Yards: 2, vs. James Madison (9/23/23) Long Pass: 2, vs. James Madison (9/23/23)

CAREER S	STATS - P	UNT R	RETUR	NS		
Year	Ret	Yds	Avg	TD	LG	
2021	2	20	10.0	0	20	
2023	15	177	11.8	0	35	
TOTAL	17	197	11.6	0	35	

CAREER HIGHS - PUNT RETURNS

Returns: 3, vs. three opponents Yards: 50, vs. Fresno State (10/13/23) Long Return: 35, vs. James Madison (9/23/23)

CAREER S	CAREER STATS - KICKOFF RETURNS							
Year	Ret	Yds	Avg	TD	LG			
2021	2	47	23.5	0	30			
2023	3	46	15.3	0	21			
TOTAL	5	93	18.6	0	30			

CAREER HIGHS - KICKOFF RETURNS

Returns: 3, vs. James Madison (9/23/23) Yards: 47, vs. Navy (9/11/21)

Long Return: 30, vs. Navy (9/11/21)

GAME-BY-GAME RECEIVING							
2023	G/GS	Rec	Yds	Avg	TD	LG	
at lowa	1/1	3	22	7.3	0	10	
ISU	1/0	1	47	47.0	1	47	
at AFA	1/0	4	84	21.0	1	31	
JMU	1/0	2	82	41.0	1	76	
at UConn	1/0	1	10	10.0	0	10	
CSU	1/1	5	104	20.8	1	37	

FS	1/1	5	72	14.4	0	28
at SJSU	0/0	0	0	0.0	0	0
at SDSU	0/0	0	0	0.0	0	0
NEV	0/0	0	0	0.0	0	0
BSU	0/0	0	0	0.0	0	0
at UNM	0/0	0	0	0.0	0	0

GAME-BY-GA	AME RUS	HING			
2023	Att	Yds	Avg	TD	LG
at lowa	0	0	0.0	0	0
ISU	0	0	0.0	0	0
at AFA	0	0	0.0	0	0
JMU	0	0	0.0	0	0
at UConn	0	0	0.0	0	0
CSU	0	0	0.0	0	0
FS	0	0	0.0	0	0
at SJSU	0	0	0.0	0	0
at SDSU	0	0	0.0	0	0
NEV	0	0	0.0	0	0
BSU	0	0	0.0	0	0
at UNM	0	0	0.0	0	0

GAME-BY-GAME PASSING										
2023	Cmp	Att	Pct	Yds	TD	INT	LG			
at lowa	0	0	.000	0	0	0	0			
ISU	0	0	.000	0	0	0	0			
at AFA	0	0	.000	0	0	0	0			
JMU	1	1	1.000	2	0	0	2			
at UConn	0	0	.000	0	0	0	0			
CSU	0	0	.000	0	0	0	0			
FS	0	0	.000	0	0	0	0			
at SJSU	0	0	.000	0	0	0	0			
at SDSU	0	0	.000	0	0	0	0			
NEV	0	0	.000	0	0	0	0			
BSU	0	0	.000	0	0	0	0			
at UNM	0	0	.000	0	0	0	0			

GAME-BY-GA	ME PU	NT RE	TURNS	5	
2023	Ret	Yds	Avg	TD	LG
at Iowa	2	22	11.0	0	12
ISU	3	16	5.3	0	14
at AFA	1	11	11.0	0	11
JMU	1	35	35.0	0	35
at UConn	3	35	11.7	0	21
CSU	2	8	4.0	0	8
FS	3	50	16.7	0	23
at SJSU	0	0	0.0	0	0
at SDSU	0	0	0.0	0	0
NEV	0	0	0.0	0	0
BSU	0	0	0.0	0	0
at UNM	0	0	0.0	0	0

GAME-BY-G	AME KIC	CKOFF	RETU	RNS	
2023	Ret	Yds	Avg	TD	LG
at lowa	0	0	0.0	0	0
ISU	0	0	0.0	0	0
at AFA	0	0	0.0	0	0
JMU	3	46	15.3	0	21
at UCONN	0	0	0.0	0	0
CSU	0	0	0.0	0	0
FS	0	0	0.0	0	0
at SJSU	0	0	0.0	0	0
at SDSU	0	0	0.0	0	0
NEV	0	0	0.0	0	0
BSU	0	0	0.0	0	0
at UNM	0	0	0.0	0	0



5 - COOPER LEGAS QB • 6-1 • 215 • G-SR-1L Orem, Utah (Orem HS)

CAREER STATS - PASSING

Year	G/GS	Cmp	Att	Int	Pct	Yds	TD	LG	EFF
2021	2/0	11	20	1	.550	171	2	62	149.8
2022	10/8	135	221	10	.611	1,499	11	75	149.9
2023	6/5	101	153	6	.660	1,338	13	76	159.7
TOTAI	18/13	247	394	17	.627	3,008	26	76	139.9

CAREER HIGHS - PASSING

Attempts: 48, at Iowa (9/2/23) Completions: 32, at lowa (9/2/23)

Passing Yards: 387, vs. Colorado State (10/7/23) Long Pass: 76, vs. Colorado State (10/7/23)

TD: 4, vs. Colorado State (10/7/23)

CAREER STATS - RUSHING									
Year	Rush	Yds	Avg	TD	Long				
2021	8	-14	-1.8	0	2				
2022	108	303	2.8	2	32				
2023	47	74	1.6	0	11				
TOTAL	163	363	2.2	2	32				

CAREER HIGHS - RUSHING

Rushes: 20, at BYU (9/29/22) Yards: 76, vs. Air Force (10/8/22) TD: 1, vs. two opponents

Long Rush: 32, vs. Air Force (10/8/22)

CAREER STATS - RECEIVING									
Year	Rec	Yds	Avg	TD	Long				
2021	1	34	34.0	0	34				
2022	0	0	0.0	0	0				
2023	0	0	0.0	0	0				
TOTAL	1	34	34.0	0	34				

CAREER HIGHS - RECEIVING

Receptions: 1, vs. Oregon State (12/18/21) Yards: 34, vs. Oregon State (12/18/21) Long Catch: 23, vs. Oregon State (12/18/21)

CAREER STATS - TOTAL OFFENSE										
Year	Rush	Pass	Total	Avg/G						
2020	0	0	0	0.0						
2021	-14	171	157	78.5						
2022	303	1499	1,802	180.2						
2023	74	1,338	1,412	235.3						
TOTAL	363	3,008	3,371	187.3						

GAME:	-BY-G	AME	PAS:	SING				
2023	G/GS	Cmp	Att	Pct	Yds	TD	INT	LG
at lowa	1/1	32	48	.667	213	1	1	39
ISU	1/1	14	16	.875	125	2	0	22
at AFA	1/1	2	7	.286	46	0	1	23
JMU	0/0	0	0	.000	0	0	0	0
at UConi	n 1/0	11	13	.846	204	3	0	71
CSU	1/1	19	29	.655	387	4	2	76
FS	1/1	23	40	.575	363	3	2	52
at SJSU	0/0	0	0	.000	0	0	0	0
at SDSU	0/0	0	0	.000	0	0	0	0
NEV	0/0	0	0	.000	0	0	0	0
BSU	0/0	0	0	.000	0	0	0	0
at UNM	0/0	0	0	.000	0	0	0	0
2022	G/GS	Cmp	Att	Pct	Yds	TD	INT	LG
UCONN	0/0	0	0	.000	0	0	0	0
at ALA	1/0	3	8	.375	3	0	0	3
WSU	1/0	4	9	.444	37	0	1	15
UNLV	0/0	0	0	.000	0	0	0	0
at BYU	1/1	19	31	.613	188	2	2	28
AFA	1/1	18	23	.783	215	2	1	36
at CSU	1/1	9	12	.750	85	1	1	32
at WYO	0/0	0	0	.000	0	0	0	0
UNM	1/1	13	27	.481	149	1	0	38



22



at UH	1/1	16	24	.667	238	3	0	68
SJSU	1/1	23	35	.657	244	1	2	31
at BSU	1/1	23	40	.575	306	1	2	75
vs. MEM	1/1	7	12	.583	34	0	1	11
2021	G/GS	Cmp	Att	Pct	Yds	TD	INT	LG
at WSU	0/0	0	0	.000	0	0	0	0
UND	0/0	0	0	.000	0	0	0	0
at AFA	0/0	0	0	.000	0	0	0	0
BSU	0/0	0	0	.000	0	0	0	0
BYU	0/0	0	0	.000	0	0	0	0
at UNLV	0/0	0	0	.000	0	0	0	0
CSU	0/0	0	0	.000	0	0	0	0
UH	0/0	0	0	.000	0	0	0	0
at NMSU	0/0	0	0	.000	0	0	0	0
at SJSU	0/0	0	0	.000	0	0	0	0
WYO	0/0	0	0	.000	0	0	0	0
at UNM	1/0	0	0	.000	0	0	0	0
at SDSU	0/0	0	0	.000	0	0	0	0
vs. OSU	1/0	11	20	.550	171	2	1	62

at SDSU	0/0	0	0	.000	0		0 0
vs. OSU	1/0	11	20	.550	171	2	1 62
GAME-E	Y-GA	ИΕ	RUS	HING			
2023			Att	Yds	Avg	TD	LG
at lowa			7	17	2.4	0	7
ISU			6	18	3.0	0	9
at AFA			3	-10	-3.3	0	4
JMU			0	0	0.0	0	0
at UConn			6	26	4.3	0	11
CSU			18	-20	-1.5	0	5
FS			12	43	3.6	0	11
at SJSU			0	0	0.0	0	0
at SDSU			0	0	0.0	0	0
NEV			0	0	0.0	0	0
BSU			0	0	0.0	0	0
at UNM			0	0	0.0	0	0
2022			Att	Yds	Avg	TD	LG
UCONN			0	0	0.0	0	0
at ALA			2	8	4.0	0	9
WSU			5	12	2.4	0	9
UNLV			0	0	0.0	0	0
at BYU			20	52	2.6	1	10
AFA			13	76	5.8	1	32
at CSU			4	27	6.8	0	9
at WYO			0	0	0.0	0	0
UNM			13	14	1.1	0	12
at UH			10	2	0.2	0	14
SJSU			14	36	2.6	0	8
at BSU			15	51	3.4	0	20
vs. MEM			12	25	2.1	0	13
2021			Att	Yds	Avg	TD	LG
at WSU			0	0	0.0	0	0
UND			0	0	0.0	0	0
at AFA			0	0	0.0	0	0
BSU			0	0	0.0	0	0
BYU			0	0	0.0	0	0
at UNLV			0	0	0.0	0	0
CSU			0	0	0.0	0	0
UH			0	0	0.0	0	0
at NMSU			0	0	0.0	0	0
at SJSU			0	0	0.0	0	0
WYO			0	0	0.0	0	0
at UNM			1	-4	-4.0	0	0
at SDSU			0	0	0.0	0	0
vs. OSU			7	-10	-1.4	0	3



5 - OMARI OKEKE S • 6-2 • 195 • SR-1L

Bellflower, California (Bellflower HS) (Cerritos JC)

CAREER STATS - DEFENSE

Year	G/GS	UA-AT-TT	TFL	Sack	INT	PB	FF	FR
2022	10/1	8-10-18	2.0-4	0.0-0	0-0	1	0	0
2023	0/0	0-0-0	0.0-0	0.0-0	0-0	0	0	0
TOTAL	10/1	8-10-18	2.0-4	0.0-0	0-0	1	0	0

CAREER HIGHS - DEFENSE

Tackles: 4, vs. two opponents TFL: 1.0, vs. two opponents

PBU: 1, vs. San José State (11/19/22)

. 50	, 10. 00	0000	Otato (,, _	-,			
GAME	-BY-C	AME	DEFEN	ISE				
2023	G/GS	U-A-T	TFL	Sack	INT	PB	QΗ	F/R
at lowa	0/0	0-0-0	0.0-0	0.0-0	0	0	0	0/0
ISU	0/0	0-0-0	0.0-0	0.0-0	0	0	0	0/0
at AFA	0/0	0-0-0	0.0-0	0.0-0	0	0	0	0/0
JMU	0/0	0-0-0	0.0-0	0.0-0	0	0	0	0/0
at UCon	n 0/0	0-0-0	0.0-0	0.0-0	0	0	0	0/0
CSU	0/0	0-0-0	0.0-0	0.0-0	0	0	0	0/0
FS	0/0	0-0-0	0.0-0	0.0-0	0	0	0	0/0
at SJSU		0-0-0	0.0-0	0.0-0	0	0	0	0/0
at SDSU	J 0/0	0-0-0	0.0-0	0.0-0	0	0	0	0/0
NEV	0/0	0-0-0	0.0-0	0.0-0	0	0	0	0/0
BSU	0/0	0-0-0	0.0-0	0.0-0	0	0	0	0/0
at UNM	0/0	0-0-0	0.0-0	0.0-0	0	0	0	0/0
2022	G/GS	U-A-T	TFL	Sack	INT	РΒ	QH	F/R
UCONN	1/0	0-0-0	0.0-0	0.0-0	0	0	0	0/0
at ALA	1/0	1-3-4	0.0-0	0.0-0	0	0	0	0/0
WSU	1/0	1-2-3	0.0-0	0.0-0	0	0	0	0/0
UNLV	1/0	3-1-4	1.0-2	0.0-0	0	0	0	0/0
at BYU	0/0	0-0-0	0.0-0	0.0-0	0	0	0	0/0
AFA	1/1	1-0-1	0.0-0	0.0-0	0	0	0	0/0
at CSU	0/0	0-0-0	0.0-0	0.0-0	0	0	0	0/0
at WYO	1/0	1-0-1	0.0-0	0.0-0	0	0	0	0/0
UNM	0/0	0-0-0	0.0-0	0.0-0	0	0	0	0/0
at UH	1/0	1-1-2	1.0-2	0.0-0	0	0	0	0/0
			0 0 0	0 0 0	^	- 1	^	0/0
SJSU	1/0	0-1-1	0.0-0	0.0-0	0	1	0	0/0



vs. MEM 1/0

6 - DAVON BOOTH

0-2-2 0.0-0 0.0-0 0 0 0/0

RB • 5-10 • 205 • JR-JC North Las Vegas, Nevada (El Monte (CA) HS) (Cerritos College)

	STATS	

Year	G/GS	Rush	Yds	Avg	TD	Long
2023	7/4	73	446	6.1	4	48

CAREER HIGHS - RUSHING

Rushes: 21, vs. James Madison (9/23/23) Yards: 141, vs. Colorado State (10/7/23)

TD: 2, vs. two opponents

Long Rush: 48, vs. Colorado State (10/7/23)

CAREER ST	TATS - RE	CEIVI	NG
Voor	Poo	Vdc	Λνα

Year	Rec	Yds	Avg	TD	Long
2023	8	28	3.5	0	9

CAREER HIGHS - RECEIVING

Receptions: 3, at UConn (9/30/23) Yards: 15, at UConn (9/30/23) Long Catch: 9, at Air Force (9/15/23)

CAREER STATS - KICKOFF RETURNS

Year	Ret	Yds	Avg	TD	LG
2023	1	4	4.0	0	4

CAREER HIGHS - KICKOFF RETURNS

Returns: 1, vs. Colorado State (10/7/23) Yards: 4, vs. Colorado State (10/7/23) Long Return: 4, vs. Colorado State (10/7/23)



GAME-BY-GAME RECEIVING						
2023	Rec	Yds	Avg	TD	LG	
at lowa	2	6	3.0	0	6	
ISU	1	1	1.0	0	1	
at AFA	1	9	9.0	0	9	
JMU	1	-3	-3.0	0	0	
at UConn	3	15	5.0	0	5	
CSU	0	0	0.0	0	0	
FS	0	0	0.0	0	0	
at SJSU	0	0	0.0	0	0	
at SDSU	0	0	0.0	0	0	
NEV	0	0	0.0	0	0	
BSU	0	0	0.0	0	0	
at UNM	0	0	0.0	0	0	

GAME-BY-GAM	E KIC	KOFF	RETU	RNS	
2023	Ret	Yds	Avg	TD	LG
at Iowa	0	0	0.0	0	0
ISU	0	0	0.0	0	0
at AFA	0	0	0.0	0	0
JMU	0	0	0.0	0	0
at UCONN	0	0	0.0	0	0
CSU	1	4	4.0	0	4
FS	0	0	0.0	0	0
at SJSU	0	0	0.0	0	0
at SDSU	0	0	0.0	0	0
NEV	0	0	0.0	0	0
BSU	0	0	0.0	0	0
at UNM	0	0	0.0	0	0



6 - IKE LARSEN S • 5-10 • 185 • SO-1L

Smithfield, Utah (Sky View HS)

CAR	CAREER STATS - DEFENSE								
Year	G/GS	UA-AT-TT	TFL	Sack	INT	PB	FF	FR	
2021	1/0	0-0-0	0.0-0	0.0-0	0-0	0	0	0	
2022	11/4	19-15-34	3.0-18	2.0-17	4-60	2	0	0	
2023	7/7	28-24-52	1.5-1	0.0-0	3-47	5	1	0	
ΤΩΤΔΙ	19/11	47-39-86	4 5-19	2 0-17	7-107	7	1	Λ	

CAREER HIGHS - DEFENSE

Tackles: 11, at Air Force (9/15/23) TFL: 2.0, at Hawai'i (11/12/22)

Sacks: 1.0, vs. two opponents

INT: 2, vs. two opponents PBU: 2, at Iowa (9/2/23)

FF: 1, vs. James Madison (9/23/23)

QBH: 1, vs. three opponents

Blocked Punt: 1 vs. four opponents

Blocked Extra Point: 1, at UConnn (9/30/23) TD: 1, vs. two opponents

CAREER S	CAREER STATS - PUNT RETURNS						
Year	Ret	Yds	Avg	TD	LG		
2022	1	10	10.0	0	10		
2023	0	0	0.0	0	0		
TOTAL	1	10	10.0	0	10		





CAREER HIGHS - PUNT RETURNS Returns: 1, at Alabama (9/3/22)

Yards: 10, at Alabama (9/3/22) Long Return: 10, at Alabama (9/3/22)

-	Long Return: 10, at Alabama (9/3/22)							
_			DEFEN					
2023	G/GS	U-A-T	TFL	Sack	INT		QH	F/R
at lowa	1/1	2-2-4	0.0-0	0.0-0	0	2	0	0/0
ISU	1/1	1-4-5	0.5-0	0.0-0	1	0	0	0/0
at AFA	1/1	5-6-11	0.0-0	0.0-0	0	0	0	0/0
JMU	1/1	5-5-10	1.0-1	0.0-0	0	0	0	1/0
at UCon		5-1-6	0.0-0	0.0-0	0	1	0	0/0
CSU	1/1	5-2-7	0.0-0	0.0-0	2	1	0	0/0
FS of CICI	1/1	5-4-9	0.0-0	0.0-0	0	1	1	0/0
at SJSU		0-0-0	0.0-0	0.0-0	0	0	0	0/0
at SDSU	J 0/0 0/0	0-0-0	0.0-0	0.0-0	0	0	0	0/0
NEV		0-0-0	0.0-0	0.0-0	0	0		0/0
BSU	0/0	0-0-0	0.0-0	0.0-0	0	0	0	0/0
at UNM	0/0	0-0-0	0.0-0	0.0-0	0	0	0	0/0
2022	G/GS	U-A-T	TFL	Sack	INT	PB	QH	F/R
UCONN		0-0-0	0.0-0	0.0-0	1	1	1	0/0
at ALA	1/0	3-4-7	0.0-0	0.0-0	1	0	1	0/0
WSU	1/0	0-3-3	0.0-0	0.0-0	0	0	0	0/0
UNLV	1/0	0-0-0	0.0-0	0.0-0	0	0	0	0/0
at BYU	1/0	1-3-4	1.0-6	1.0-6	0	0	0	0/0
AFA	1/0	0-0-0	0.0-0	0.0-0	0	0	0	0/0
at CSU	1/1	2-1-3	0.0-0	0.0-0	0	0	0	0/0
at WYO	1/0	1-0-1	0.0-0	0.0-0	0	1	0	0/0
UNM	1/1	6-2-8	0.0-0	0.0-0	0	0	0	0/0
at UH	1/1	5-1-6	2.0-12	1.0-11	2	0	0	0/0
SJSU	1/1	1-0-1	0.0-0	0.0-0	0	0	0	0/0
at BSU	0/0	0-0-0	0.0-0	0.0-0	0	0	0	0/0
vs. MEN	1 0/0	0-0-0	0.0-0	0.0-0	0	0	0	0/0
2021	G/GS	U-A-T	TFL	Sack	INT	PB	QH	F/R
at WSU	0/0	0-0-0	0.0-0	0.0-0	0	0	0	0/0
UND	0/0	0-0-0	0.0-0	0.0-0	0	0	0	0/0
at AFA	0/0	0-0-0	0.0-0	0.0-0	0	0	0	0/0
BSU	0/0	0-0-0	0.0-0	0.0-0	0	0	0	0/0
BYU	0/0	0-0-0	0.0-0	0.0-0	0	0	0	0/0
at UNLV	1/0	0-0-0	0.0-0	0.0-0	0	0	0	0/0
CSU	0/0	0-0-0	0.0-0	0.0-0	0	0	0	0/0
UH	0/0	0-0-0	0.0-0	0.0-0	0	0	0	0/0
at NMS		0-0-0	0.0-0	0.0-0	0	0	0	0/0
at SJSU		0-0-0	0.0-0	0.0-0	0	0	0	0/0
WYO	0/0	0-0-0	0.0-0	0.0-0	0	0	0	0/0
at UNM	0/0	0-0-0	0.0-0	0.0-0	0	0	0	0/0
at SDSL	J 1/0	0-0-0	0.0-0	0.0-0	0	0	0	0/0
vs. OSU	0/0	0-0-0	0.0-0	0.0-0	0	0	0	0/0



7 - XAVION STEELE

CB • 5-9 • 180 • G-SR-2L Hemet, California (Orange Lutheron HS) (Fullerton JC)

CARE	ER ST	TATS - DE	FENS	E				
Year	G/GS	UA-AT-TT	TFL	Sack	INT	PΒ	FF	FR
2020	6/1	2-0-2	0.0-0	0.0-0	0-0	0	0	0
2021	4/0	1-0-1	0.0-0	0.0-0	0-0	0	0	0
2022	13/0	4-5-9	0.0-0	0.0-0	0-0	2	0	0
2023	7/0	6-3-9	0.0-0	0.0-0	0-0	1	0	0
TOTAL	30/1	13-8-21	0.0-0	0.0-0	0-0	3	0	0

CAREER HIGHS - DEFENSE

Tackles: 4, at Boise State (11/25/22) PBU: 1, vs. three opponents

f F/R
0/0
0/0
0/0
0/0
0/0
0/0
0/0
0/0
0/0

NEV	0/0	0-0-0	0.0-0	0.0-0	0	0	0	0/0
BSU	0/0	0-0-0	0.0-0	0.0-0	0	0	0	0/0
at UNM	0/0	0-0-0	0.0-0	0.0-0	0	0	0	0/0
2022 G	/GS	U-A-T	TFL	Sack	INT	PB	QH	F/R
UCONN	1/0	0-1-1	0.0-0	0.0-0	0	0	0	0/0
at ALA	1/0	0-1-1	0.0-0	0.0-0	0	0	0	0/0
WSU	1/0	0-1-1	0.0-0	0.0-0	0	0	0	0/0
UNLV	1/0	0-0-0	0.0-0	0.0-0	0	0	0	0/0
at BYU	1/0	1-0-1	0.0-0	0.0-0	0	0	0	0/0
AFA	1/0	0-0-0	0.0-0	0.0-0	0	0	0	0/0
at CSU	1/0	0-1-1	0.0-0	0.0-0	0	0	0	0/0
at WYO	1/0	0-0-0	0.0-0	0.0-0	0	1	0	0/0
UNM	1/0	0-0-0	0.0-0	0.0-0	0	0	0	0/0
at UH	1/0	0-0-0	0.0-0	0.0-0	0	0	0	0/0
SJSU	1/0	0-0-0	0.0-0	0.0-0	0	1	0	0/0
at BSU	1/0	3-1-4	0.0-0	0.0-0	0	0	0	0/0
vs. MEM	1/0	0-0-0	0.0-0	0.0-0	0	0	0	0/0
2021 G	/GS	U-A-T	TFL	Sack	INT	РВ	QΗ	F/R
at WSU	1/0	0-0-0	0.0-0	0.0-0	0	0	0	0/0
UND	0/0	0-0-0	0.0-0	0.0-0	0	0	0	0/0
at AFA	0/0	0-0-0	0.0-0	0.0-0	0	0	0	0/0
BSU	0/0	0-0-0	0.0-0	0.0-0	0	0	0	0/0
BYU	0/0	0-0-0	0.0-0	0.0-0	0	0	0	0/0
at UNLV	0/0	0-0-0	0.0-0	0.0-0	0	0	0	0/0
CSU	1/0	1-0-1	0.0-0	0.0-0	0	0	0	0/0
UH	0/0	0-0-0	0.0-0	0.0-0	0	0	0	0/0
at NMSU	0/0	0-0-0	0.0-0	0.0-0	0	0	0	0/0
at SJSU	1/0	0-0-0	0.0-0	0.0-0	0	0	0	0/0
WYO	0/0	0-0-0	0.0-0	0.0-0	0	0	0	0/0
at UNM	0/0	0-0-0	0.0-0	0.0-0	0	0	0	0/0
at SDSU	1/0	0-0-0	0.0-0	0.0-0	0	0	0	0/0
vs. OSU	0/0	0-0-0	0.0-0	0.0-0	0	0	0	0/0
2020 G	/GS	U-A-T	TFL	Sack	INT	PB	QH	F/R
at BSU	1/0	1-0-1	0.0-0	0.0-0	0	0	0	0/0
SDSU	1/0	1-0-1	0.0-0	0.0-0	0	0	0	0/0
at NEV	1/0	0-0-0	0.0-0	0.0-0	0	0	0	0/0
FS	1/1	0-0-0	0.0-0	0.0-0	0	0	0	0/0
at WYO	0/0	0-0-0	0.0-0	0.0-0	0	0	0	0/0
UNM	1/0	0-0-0	0.0-0	0.0-0	0	0	0	0/0
AFA	1/0	0-0-0	0.0-0	0.0-0	0	0	0	0/0
at CSU	0/0	0-0-0	0.0-0	0.0-0	0	0	0	0/0
100								



8 - COLBY BOWMAN WR • 6-2 • 195 • G-JR-TR

Orange, California (St. John Bosco HS) (Stanford)

CAREER STATS - RECEIVING											
Year	G/GS	Rec	Yds	Avg	TD	Long					
2020	6/0	0	0	0.0	0	0					
2021	9/0	0	0	0.0	0	0					
2022	11/1	7	44	6.3	0	10					
2023	7/4	7	169	24.1	2	63					
TOTAL	33/5	14	213	15.2	2	63					

CAREER HIGHS - RECEIVING

Receptions: 4, vs. BYU (11/26/22) Yards: 78, vs. James Madison (9/23/23) TD: 1, vs. two opponents

Long Catch: 63, vs. two opponents

GAME-BY-GAME RECEIVING												
2023	G/GS	Rec	Yds	Avg	TD	LG						
at lowa	1/0	2	10	5.0	0	11						
ISU	1/1	1	12	12.0	0	12						
at AFA	1/1	1	6	6.0	0	6						
JMU	1/1	2	78	39.0	1	63						
at UConn	1/1	1	63	63.0	1	63						
CSU	1/0	0	0	0.0	0	0						
FS	1/0	0	0	0.0	0	0						
at SJSU	0/0	0	0	0.0	0	0						
at SDSU	0/0	0	0	0.0	0	0						
NEV	0/0	0	0	0.0	0	0						
BSU	0/0	0	0	0.0	0	0						
at UNM	0/0	0	0	0.0	0	0						



8 - HALE MOTU'APUAKA DT • 6-1 • 290 • SR-4L

Honolulu, Hawai'i (Punahou HS)

CAR	CAREER STATS - DEFENSE											
Year	G/GS	UA-AT-TT	TFL	Sack	INT	PB	FF	FR				
2018	2/0	0-0-0	0.0-0	0.0-0	0-0	0	0	0				
2019	12/0	5-8-13	0.5-0	0.0-0	0-0	0	0	0				
2020	6/2	2-6-8	0.0-0	0.0-0	0-0	0	0	0				
2021	14/14	10-16-26	8.0-36	2.5-19	0-0	0	0	0				
2022	12/12	15-20-35	8.0-38	5.0-32	0-0	0	0	0				
2023	6/6	6-8-14	1.0-3	1.0-3	0-0	0	0	0				
TOTAL	52/34	38-58-96	17.5-77	8.5-54	0-0	0	0	0				

CAREER HIGHS - DEFENSE

Tackles: 7, vs. UNLV (9/24/22)
TFL: 2.5, vs. two opponents
Sacks: 2.0, vs. two opponents
OBH: 4, vs. Colorado State (10/7/23)

Blocked Kick: 1, vs. San Diego State (10/31/20)									
GAME-	3 Y-C			ISE					
	/GS	U-A-T	TFL	Sack	INT	PB	QH	F/R	
at lowa	0/0	0-0-0	0.0-0	0.0-0	0	0	0	0/0	
ISU	1/1	0-0-0	0.0-0	0.0-0	0	0	0	0/0	
at AFA	1/1	2-2-4	0.0-0	0.0-0	0	0	0	0/0	
JMU	1/1	1-0-1	0.0-0	0.0-0	0	0	0	0/0	
at UConn	1/1	0-2-2	0.0-0	0.0-0	0	0	0	0/0	
CSU	1/1	2-1-3	0.0-0	0.0-0	0	0	4	0/0	
FS	1/1	1-3-4	1.0-3	1.0-3	0	0	0	0/0	
at SJSU	0/0	0-0-0	0.0-0	0.0-0	0	0	0	0/0	
at SDSU	0/0	0-0-0	0.0-0	0.0-0	0	0	0	0/0	
NEV	0/0	0-0-0	0.0-0	0.0-0	0	0	0	0/0	
BSU	0/0	0-0-0	0.0-0	0.0-0	0	0	0	0/0	
at UNM	0/0	0-0-0	0.0-0	0.0-0	0	0	0	0/0	
	/GS	U-A-T	TFL	Sack	INT	PB	QH	F/R	
UCONN	1/1	0-1-1	0.5-1	0.0-0	0	0	0	0/0	
at ALA	1/1	0-1-1	0.0-0	0.0-0	0	0	0	0/0	
WSU	0/0	0-0-0	0.0-0	0.0-0	0	0	0	0/0	
UNLV	1/1	4-3-7	2.5-9	2.0-8	0	0	0	0/0	
at BYU	1/1	0-0-0	0.0-0	0.0-0	0	0	0	0/0	
AFA	1/1	1-2-3	0.0-0	0.0-0	0	0	0	0/0	
at CSU	1/1	3-2-5	0.0-0	0.0-0	0	0	0	0/0	
at WYO	1/1	1-2-3	0.0-0	0.0-0	0	0	0	0/0	
UNM	1/1	1-3-4	0.5-1	0.0-0	0	0	0	0/0	
at UH	1/1	0-1-1	0.0-0	0.0-0	0	0	1	0/0	
SJSU	1/1	2-3-5	2.5-17	2.0-15	0	0	0	0/0	
at BSU	1/1	1-1-2	0.5-0	0.0-0	0	0	0	0/0	
vs. MEM	1/1	2-1-3	1.5-10	1.0-9	0	0	0	0/0	
	/GS	U-A-T	TFL	Sack	INT	PB	ΩН	F/R	
at WSU	1/1	1-1-2	0.5-1	0.0-0	0	0	0	0/0	
UND	1/1	1-3-4	1.0-3	0.0-0	0	0	0	0/0	
at AFA	1/1	0-2-2	0.0-0	0.0-0	0	0	0	0/0	
BSU	1/1	1-1-2	0.0-0	0.0-0	0	0	0	0/0	
BYU	1/1	0-1-1	0.5-0	0.0-0	0	0	0	0/0	
at UNLV	1/1	0-1-1	0.0-0	0.0-0	0	0	0	0/0	
CSU	1/1	0-0-0	0.0-0	0.0-0	0	0	0	0/0	
UH	1/1	1-1-2	1.5-8	1.5-8	0	0	0	0/0	
at NMSU	0/0	0-0-0	0.0-0	0.0-0	0	0	1	0/0	
at SJSU	1/1	2-0-2	1.0-3	0.0-0	0	0	0	0/0	
WYO	1/1	0-1-1	0.0-0	0.0-0	0	0	0	0/0	
at UNM	1/1	1-2-3	1.0-5	0.0-0	0	0	0	0/0	
at SDSU	1/1	0-2-2	0.5-2	0.0-0	0	0	0	0/0	
vs. OSU	1/1	1-0-1	1.0-11	1.0-11	0	0	0	0/0	
2020 G	/GS	U-A-T	TFL	Sack	INT	PB	ΩН	F/R	
at BSU	1/0	1-0-1	0.0-0	0.0-0	0	0	0	0/0	
SDSU	1/0	1-2-3	0.0-0	0.0-0	0	0	0	0/0	
at NEV	1/1	0-0-0	0.0-0	0.0-0	0	0	0	0/0	
FS	1/0	0-0-0	0.0-0	0.0-0	0	0	1	0/0	
at WYO	0/0	0-0-0	0.0-0	0.0-0	0	0	0	0/0	
LININA	1 /0	0.00	$\cap \cap \cap$	0.00	^	^	^	Ω / Ω	

1/0 0-0-0 0.0-0 0.0-0 0 0 0/0



UNM



$\Lambda \Gamma \Lambda$								
AFA	1/1	0-4-4	0.0-0	0.0-0	0	0	0	0/0
at CSU	0/0	0-0-0	0.0-0	0.0-0	0	0	0	0/0
2019	G/GS	U-A-T	TFL	Sack	INT	PB	QH	F/R
at WF	1/0	1-1-2	0.0-0	0.0-0	0	0	0	0/0
SB	1/0	1-2-3	0.0-0	0.0-0	0	0	0	0/0
at SDSI	J 1/0	0-0-0	0.0-0	0.0-0	0	0	0	0/0
CSU	1/0	0-1-1	0.0-0	0.0-0	0	0	0	0/0
at LSU	0/0	0-0-0	0.0-0	0.0-0	0	0	0	0/0
NEV	1/0	0-0-0	0.0-0	0.0-0	0	0	0	0/0
at AFA	1/0	1-0-1	0.0-0	0.0-0	0	0	0	0/0
BYU	1/0	0-1-1	0.5-0	0.0-0	0	0	1	0/0
at FS	1/0	0-0-0	0.0-0	0.0-0	0	0	0	0/0
WYO	1/0	1-0-1	0.0-0	0.0-0	0	0	0	0/0
BSU	1/0	0-3-3	0.0-0	0.0-0	0	0	0	0/0
at UNM	1/0	0-0-0	0.0-0	0.0-0	0	0	0	0/0
VCI	1/0	1 0 1	000	0 0 0	^	^	^	0.10
vs. KSU	1/0	1-0-1	0.0-0	0.0-0	0	0	0	0/0
2018	G/GS	U-A-T	TFL	Sack	INT	PB	QH	0/0 F/R
2018	G/GS	U-A-T	TFL	Sack	INT	РΒ	QH	F/R
2018 at MSU	G/GS 0/0	U-A-T 0-0-0	TFL 0.0-0	Sack 0.0-0	INT 0	PB 0	QH 0	F/R 0/0
2018 at MSU NMSU	G/GS 0/0 0/0	U-A-T 0-0-0 0-0-0	TFL 0.0-0 0.0-0	Sack 0.0-0 0.0-0	INT 0 0	PB 0 0	QH 0 0	F/R 0/0 0/0
2018 at MSU NMSU TTU	G/GS 0/0 0/0 0/0 0/0	U-A-T 0-0-0 0-0-0 0-0-0	TFL 0.0-0 0.0-0 0.0-0	Sack 0.0-0 0.0-0 0.0-0	INT 0 0	PB 0 0 0	ΩH 0 0 0	F/R 0/0 0/0 0/0
2018 at MSU NMSU TTU AFA	G/GS 0/0 0/0 0/0 0/0 0/0	U-A-T 0-0-0 0-0-0 0-0-0 0-0-0	TFL 0.0-0 0.0-0 0.0-0 0.0-0	Sack 0.0-0 0.0-0 0.0-0 0.0-0	INT 0 0 0	PB 0 0 0 0 0	ΩH 0 0 0 0	F/R 0/0 0/0 0/0 0/0
2018 at MSU NMSU TTU AFA at BYU	G/GS 0/0 0/0 0/0 0/0 0/0	U-A-T 0-0-0 0-0-0 0-0-0 0-0-0	TFL 0.0-0 0.0-0 0.0-0 0.0-0 0.0-0	Sack 0.0-0 0.0-0 0.0-0 0.0-0	INT 0 0 0 0 0 0 0	PB 0 0 0 0 0 0 0	QH 0 0 0 0 0	F/R 0/0 0/0 0/0 0/0 0/0
2018 at MSU NMSU TTU AFA at BYU UNLV	G/GS 0/0 0/0 0/0 0/0 0/0 0/0	U-A-T 0-0-0 0-0-0 0-0-0 0-0-0 0-0-0	TFL 0.0-0 0.0-0 0.0-0 0.0-0 0.0-0 0.0-0	Sack 0.0-0 0.0-0 0.0-0 0.0-0 0.0-0	INT 0 0 0 0 0 0 0 0 0	PB 0 0 0 0 0 0 0 0 0	QH 0 0 0 0 0 0	F/R 0/0 0/0 0/0 0/0 0/0 0/0
2018 at MSU NMSU TTU AFA at BYU UNLV at WYO	G/GS 0/0 0/0 0/0 0/0 0/0 0/0 0/0	U-A-T 0-0-0 0-0-0 0-0-0 0-0-0 0-0-0 0-0-0	TFL 0.0-0 0.0-0 0.0-0 0.0-0 0.0-0 0.0-0	Sack 0.0-0 0.0-0 0.0-0 0.0-0 0.0-0 0.0-0	INT 0 0 0 0 0 0 0 0 0 0 0 0 0	PB 0 0 0 0 0 0 0 0 0 0 0	QH 0 0 0 0 0 0 0 0	F/R 0/0 0/0 0/0 0/0 0/0 0/0 0/0
at MSU NMSU TTU AFA at BYU UNLV at WYO UNM at UH SJSU	G/GS 0/0 0/0 0/0 0/0 0/0 0/0 0/0 0/0	U-A-T 0-0-0 0-0-0 0-0-0 0-0-0 0-0-0 0-0-0 0-0-0	TFL 0.0-0 0.0-0 0.0-0 0.0-0 0.0-0 0.0-0 0.0-0	Sack 0.0-0 0.0-0 0.0-0 0.0-0 0.0-0 0.0-0 0.0-0	INT 0 0 0 0 0 0 0 0 0 0 0 0 0 0	PB 0 0 0 0 0 0 0 0 0 0 0 0 0 0 0 0 0 0 0	QH 0 0 0 0 0 0	F/R 0/0 0/0 0/0 0/0 0/0 0/0 0/0 0/0
at MSU NMSU TTU AFA at BYU UNLV at WYO UNM at UH	G/GS 0/0 0/0 0/0 0/0 0/0 0/0 0/0 0/0 1/0	U-A-T 0-0-0 0-0-0 0-0-0 0-0-0 0-0-0 0-0-0 0-0-0 0-0-0	TFL 0.0-0 0.0-0 0.0-0 0.0-0 0.0-0 0.0-0 0.0-0 0.0-0 0.0-0 0.0-0 0.0-0	Sack 0.0-0 0.0-0 0.0-0 0.0-0 0.0-0 0.0-0 0.0-0	INT 0 0 0 0 0 0 0 0 0 0 0 0 0 0 0 0 0 0 0	PB 0 0 0 0 0 0 0 0 0 0 0 0 0 0 0 0 0 0 0	QH 0 0 0 0 0 0 0 0 0 0	F/R 0/0 0/0 0/0 0/0 0/0 0/0 0/0 0/0 0/0
at MSU NMSU TTU AFA at BYU UNLV at WYO UNM at UH SJSU	G/GS 0/0 0/0 0/0 0/0 0/0 0/0 0/0 0/	U-A-T 0-0-0 0-0-0 0-0-0 0-0-0 0-0-0 0-0-0 0-0-0 0-0-0 0-0-0	TFL 0.0-0 0.0-0 0.0-0 0.0-0 0.0-0 0.0-0 0.0-0 0.0-0 0.0-0 0.0-0 0.0-0	Sack 0.0-0 0.0-0 0.0-0 0.0-0 0.0-0 0.0-0 0.0-0 0.0-0	INT 0 0 0 0 0 0 0 0 0 0 0 0 0 0 0 0 0 0 0	PB 0 0 0 0 0 0 0 0 0 0 0 0 0 0 0 0 0 0 0	QH 0 0 0 0 0 0 0 0	F/R 0/0 0/0 0/0 0/0 0/0 0/0 0/0 0/0 0/0 0
at MSU NMSU TTU AFA at BYU UNLV at WYO UNM at UH SJSU at CSU	G/GS 0/0 0/0 0/0 0/0 0/0 0/0 0/0 1/0 1	U-A-T 0-0-0 0-0-0 0-0-0 0-0-0 0-0-0 0-0-0 0-0-0 0-0-0 0-0-0 0-0-0	TFL 0.0-0 0.0-0 0.0-0 0.0-0 0.0-0 0.0-0 0.0-0 0.0-0 0.0-0 0.0-0 0.0-0 0.0-0	Sack 0.0-0 0.0-0 0.0-0 0.0-0 0.0-0 0.0-0 0.0-0 0.0-0 0.0-0 0.0-0 0.0-0 0.0-0	INT 0 0 0 0 0 0 0 0 0 0 0 0 0 0 0 0 0 0 0	PB 0 0 0 0 0 0 0 0 0 0 0 0 0 0 0 0 0 0 0	QH 0 0 0 0 0 0 0 0	F/R 0/0 0/0 0/0 0/0 0/0 0/0 0/0 0/0 0/0 0



9 - POUKESI VAKAUTA DT • 6-0 • 305 • SR-2L Euless, Texas (Trinity HS)

CAR	CAREER STATS - DEFENSE										
Year	G/GS	JA-AT-TT	TFL	Sack	INT	PB	FF	FR			
2020	1/0	0-1-1	0.5-1	0.0-0	0-0	0	0	0			
2021	14/0	6-5-11	4.0-13	0.5-3	0-0	0	1	2			
2022	12/6	5-8-13	3.0-16	1.0-13	0-0	0	0	0			
2023	4/2	0-3-3	0.0-0	0.0-0	0-0	0	0	0			
TOTA	L 31/8	11-17-28	7.5-30	1.5-16	0-0	0	1	2			

CAREER HIGHS - DEFENSE

Tackles: 3, vs. three opponents TFL: 1.5, vs Memphis (12/27/22) Sacks: 1.0, vs Memphis (12/27/22) FR: 1, vs. two opponents

GAME	-BY-C	AME I	DEFEN	ISE				
2023	G/GS	U-A-T	TFL	Sack	INT	PB	ΩН	F/R
at lowa	1/1	0-1-1	0.0-0	0.0-0	0	0	0	0/0
ISU	1/0	0-1-1	0.0-0	0.0-0	0	0	0	0/0
at AFA	1/1	0-1-1	0.0-0	0.0-0	0	0	0	0/0
JMU	0/0	0-0-0	0.0-0	0.0-0	0	0	0	0/0
at UCon	n 0/0	0-0-0	0.0-0	0.0-0	0	0	0	0/0
CSU	0/0	0-0-0	0.0-0	0.0-0	0	0	0	0/0
FS	1/0	0-0-0	0.0-0	0.0-0	0	0	0	0/0
at SJSU	0/0	0-0-0	0.0-0	0.0-0	0	0	0	0/0
at SDSU	0/0	0-0-0	0.0-0	0.0-0	0	0	0	0/0
NEV	0/0	0-0-0	0.0-0	0.0-0	0	0	0	0/0
BSU	0/0	0-0-0	0.0-0	0.0-0	0	0	0	0/0
at UNM	0/0	0-0-0	0.0-0	0.0-0	0	0	0	0/0
2022	G/GS	U-A-T	TFL	Sack	INT	РΒ	ΩН	F/R
UCONN	0/0	0-0-0	0.0-0	0.0-0	0	0	0	0/0
at ALA	1/0	0-0-0	0.0-0	0.0-0	0	0	0	0/0
WSU	1/1	0-0-0	0.0-0	0.0-0	0	0	0	0/0
UNLV	1/0	1-0-1	0.0-0	0.0-0	0	0	0	0/0
at BYU	1/1	0-1-1	0.0-0	0.0-0	0	0	0	0/0
AFA	1/0	0-1-1	0.0-0	0.0-0	0	0	0	0/0
at CSU	1/0	0-0-0	0.0-0	0.0-0	0	0	0	0/0
at WYO	1/0	0-0-0	0.0-0	0.0-0	0	0	0	0/0

UNM	1/1	0-3-3	0.0-0	0.0-0	0	0	0	0/0
at UH	1/1	1-0-1	1.0-2	0.0-0	0	0	0	0/0
SJSU	1/0	1-0-1	0.0-0	0.0-0	0	0	0	0/0
at BSU	1/1	0-0-0	0.5-0	0.0-0	0	0	0	0/0
vs. MEM	1/0	2-1-3	1.5-14	1.0-13	0	0	0	0/0
2021 (G/GS	U-A-T	TFL	Sack	INT	РВ	QH	F/R
at WSU	1/0	0-0-0	0.0-0	0.0-0	0	0	0	0/0
UND	1/0	1-1-2	1.0-3	0.0-0	0	0	0	0/0
at AFA	1/0	1-0-1	1.0-1	0.0-0	0	0	0	0/0
BSU	1/0	1-0-1	0.0-0	0.0-0	0	0	0	0/0
BYU	1/0	0-0-0	0.0-0	0.0-0	0	0	0	0/0
at UNLV	1/0	0-0-0	0.0-0	0.0-0	0	0	0	0/0
CSU	1/0	0-3-3	0.5-3	0.0-0	0	0	0	0/1
UH	1/0	0-0-0	0.0-0	0.0-0	0	0	1	0/1
at NMSU	1/0	1-1-2	0.5-3	0.5-3	0	0	0	1/0
at SJSU	1/0	0-0-0	0.0-0	0.0-0	0	0	0	0/0
WYO	1/0	0-0-0	0.0-0	0.0-0	0	0	0	0/0
at UNM	1/0	0-0-0	0.0-0	0.0-0	0	0	0	0/0
at SDSU	1/0	2-0-2	1.0-3	0.0-0	0	0	0	0/0
vs. OSU	0/0	0-0-0	0.0-0	0.0-0	0	0	0	0/0
2020	G/GS	U-A-T	TFL	Sack	INT	РΒ	ΩН	F/R
at BSU	0/0	0-0-0	0.0-0	0.0-0	0	0	0	0/0
SDSU	0/0	0-0-0	0.0-0	0.0-0	0	0	0	0/0
at NEV	1/0	0-1-1	0.5-0	0.0-0	0	0	0	0/0
FS	0/0	0-0-0	0.0-0	0.0-0	0	0	0	0/0
at WYO	0/0	0-0-0	0.0-0	0.0-0	0	0	0	0/0
UNM	0/0	0-0-0	0.0-0	0.0-0	0	0	0	0/0
AFA	0/0	0-0-0	0.0-0	0.0-0	0	0	0	0/0
at CSU	0/0	0-0-0	0.0-0	0.0-0	0	0	0	0/0
200			-					



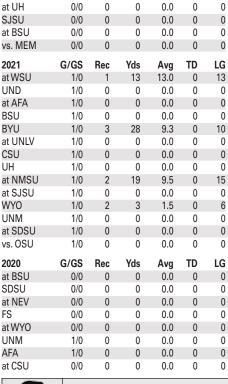
9 - KYLE VAN LEEUWEN WR • 5-9 • 190 • SR-2L Provo, Utah (Timpview HS)

CARE	CAREER STATS - RECEIVING											
Year	G/GS	Rec	Yds	Avg	TD	Long						
2020	2/0	0	0	0.0	0	0						
2021	14/0	8	63	7.9	0	15						
2022	3/3	8	88	11.0	1	31						
2023	1/0	0	0	0.0	0	0						
TOTAL	20/3	16	151	9.4	1	31						

CAREER HIGHS - RECEIVING

Receptions: 3, vs. three opponents Yards: 54, vs. UConn (8/27/22) Long Catch: 31, vs. UConn (8/27/22) TD: 1, vs. UConn (8/27/22)

GAME-BY	Y-GAME	REC	EIVIN	G		
2023	G/GS	Rec	Yds	Avg	TD	LG
at Iowa	1/0	0	0	0.0	0	0
ISU	0/0	0	0	0.0	0	0
at AFA	0/0	0	0	0.0	0	0
JMU	0/0	0	0	0.0	0	0
at UConn	0/0	0	0	0.0	0	0
CSU	0/0	0	0	0.0	0	0
FS	0/0	0	0	0.0	0	0
at SJSU	0/0	0	0	0.0	0	0
at SDSU	0/0	0	0	0.0	0	0
NEV	0/0	0	0	0.0	0	0
BSU	0/0	0	0	0.0	0	0
at UNM	0/0	0	0	0.0	0	0
2022	G/GS	Rec	Yds	Avg	TD	LG
UCONN	1/1	3	54	18.0	1	31
at ALA	1/1	2	1	0.5	0	3
WSU	1/1	3	33	11.0	0	19
UNLV	0/0	0	0	0.0	0	0
at BYU	0/0	0	0	0.0	0	0
AFA	0/0	0	0	0.0	0	0
at CSU	0/0	0	0	0.0	0	0
at WYO	0/0	0	0	0.0	0	0
UNM	0/0	0	0	0.0	0	0





10 - JAIDEN FRANCOIS CB • 6-0 • 190 • JR-TR Florida City, Florida (South Dade HS) (UCF)

CAREER STATS - DEFENSE											
Year	G/GS	UA-AT-TT	TFL	Sack	INT	PB	FF	FR			
2021	4/0	0-0-0	0.0-0	0.0-0	0-0	0	0	0			
2022	9/0	2-0-2	0.0-0	0.0-0	0-0	0	0	0			
2023	7/5	14-23-37	1.5-2	0.0-0	1-75	2	0	0			
TOTAL	20/5	16-23-39	1.5-2	0.0-0	1-75	2	0	0			

CARFER HIGHS - DEFENSE
Tackles: 8, at Air Force (9/15/23)
TFL: 1.5, vs. Idaho State (9/9/23)
INT: 1, vs. Idaho State (9/9/23)
PBU: 1, vs. two opponents
TD: 1, vs. Idaho State (9/9/23)
QBH: 1, vs. Idaho State (9/9/23)

GAME-	GAME-BY-GAME DEFENSE										
2023	G/GS	U-A-T	TFL	Sack	INT	PB	QH	F/R			
at Iowa	1/0	2-1-3	0.0-0	0.0-0	0	0	0	0/0			
ISU	1/1	1-6-7	1.5-2	0.0-0	1	0	1	0/0			
at AFA	1/1	4-4-8	0.0-0	0.0-0	0	0	0	0/0			
JMU	1/1	3-4-7	0.0-0	0.0-0	0	1	0	0/0			
at UConr	1/0	1-1-2	0.0-0	0.0-0	0	0	0	0/0			
CSU	1/1	2-2-4	0.0-0	0.0-0	0	0	0	0/0			
FS	1/1	1-5-6	0.0-0	0.0-0	0	1	0	0/0			
at SJSU	0/0	0-0-0	0.0-0	0.0-0	0	0	0	0/0			
at SDSU	0/0	0-0-0	0.0-0	0.0-0	0	0	0	0/0			
NEV	0/0	0-0-0	0.0-0	0.0-0	0	0	0	0/0			
BSU	0/0	0-0-0	0.0-0	0.0-0	0	0	0	0/0			
at UNM	0/0	0-0-0	0.0-0	0.0-0	0	0	0	0/0			





10 - McCAE HILLSTEAD QB • 5-10 • 185 • FR-HS Lehi, Utah (Skyridge HS)

CAREER STATS - PASSING

G/GS Cmp Att Int Pct Yds TD LG EFF 52 90 5 .578 730 8 76 144.1

CAREER HIGHS - PASSING

Attempts: 47, vs. James Madison (9/23/23) Completions: 25, vs. James Madison (9/23/23) Passing Yards: 399, vs. James Madison (9/23/23) TD: 4, vs. James Madison (9/23/23)

Long Pass: 76, vs. James Madison (9/23/23)

CAREER STATS - RUSHING	
	ı

Year	Rush	Yds	Avg	TD	Long
2023	21	23	1.1	0	18

CAREER HIGHS - RUSHING

Rushes: 7, at Air Force (9/15/23) Yards: 26, at UConn (9/30/23) Long Rush: 18, vs. two opponents

CAREER STATS - TOTAL OFFENSE								
Year	Rush	Pass	Total	Avg/G				
2023	23	730	753	188.3				

GAME-	BY-G	AME.	PAS:	SING				
2023	G/GS	Cmp	Att	Pct	Yds	TD	INT	LG
at lowa	0/0	0	0	.000	0	0	0	0
ISU	1/0	3	5	.600	18	0	0	10
at AFA	1/0	18	27	.667	202	3	0	31
JMU	1/1	25	47	.532	399	4	3	76
at UConr	n 1/1	6	11	.545	111	1	2	63
CSU	0/0	0	0	.000	0	0	0	0
FS	0/0	0	0	.000	0	0	0	0
at SJSU	0/0	0	0	.000	0	0	0	0
at SDSU	0/0	0	0	.000	0	0	0	0
NEV	0/0	0	0	.000	0	0	0	0
BSU	0/0	0	0	.000	0	0	0	0
at UNM	0/0	0	0	.000	0	0	0	0

GAME-BY-GAME RUSHING										
2023	Att	Yds	Avg	TD	LG					
at lowa	0	0	0.0	0	0					
ISU	2	17	8.5	0	18					
at AFA	7	6	1.2	0	18					
JMU	6	-26	-4.3	0	8					
at UConn	6	26	4.3	0	12					
CSU	0	0	0.0	0	0					
FS	0	0	0.0	0	0					
at SJSU	0	0	0.0	0	0					
at SDSU	0	0	0.0	0	0					
NEV	0	0	0.0	0	0					
BSU	0	0	0.0	0	0					
at UNM	0	0	0.0	0	0					



26

11 - ZION ANDREASEN DE • 6-4 • 230 • FR-HS Salt Lake City, Utah (East HS)

CAREER STATS - DEFENSE

Year G/GS UA-AT-TT TFL Sack INT PB FF FR 2023 1/0 0-1-1 0.0-0 0.0-0 0-0 0 0

CAREER HIGHS - DEFENSE

Tackles: 1, vs. Idaho State (9/9/23)

GAME	GAME-BY-GAME DEFENSE										
2023	G/GS	U-A-T	TFL	Sack	INT	PB	ΩН	F/R			
at lowa	0/0	0-0-0	0.0-0	0.0-0	0	0	0	0/0			
ISU	1/0	0-1-1	0.0-0	0.0-0	0	0	0	0/0			
at AFA	0/0	0-0-0	0.0-0	0.0-0	0	0	0	0/0			
JMU	0/0	0-0-0	0.0-0	0.0-0	0	0	0	0/0			

at UConn	0/0	0-0-0	0.0-0	0.0-0	0	0	0	0/0
CSU	0/0	0-0-0	0.0-0	0.0-0	0	0	0	0/0
FS	0/0	0-0-0	0.0-0	0.0-0	0	0	0	0/0
at SJSU	0/0	0-0-0	0.0-0	0.0-0	0	0	0	0/0
at SDSU	0/0	0-0-0	0.0-0	0.0-0	0	0	0	0/0
NEV	0/0	0-0-0	0.0-0	0.0-0	0	0	0	0/0
BSU	0/0	0-0-0	0.0-0	0.0-0	0	0	0	0/0
at UNM	0/0	0-0-0	0.0-0	0.0-0	0	0	0	0/0



11 - KAHANU DAVIS WR • 5-10 • 180 • JR-TR Kapa'a, Hawaii

(Kapa'a HS)

(Southwestern College)

CAREER STATS - RECEIVING									
Year	G/GS	Rec	Yds	Avg	TD	Long			
2023	4/0	2	14	7.0	0	10			

CAREER HIGHS - RECEIVING

Receptions: 2, vs. Idaho State (9/9/23) Yards: 14, vs. Idaho State (9/9/23)

Long Catch: 10, vs. Idaho State (9/9/23)

GAME-BY	GAME	REC	EIVIN	G		
2023	G/GS	Rec	Yds	Avg	TD	LG
at lowa	1/0	0	0	0.0	0	0
ISU	1/0	2	14	7.0	0	10
at AFA	0/0	0	0	0.0	0	0
JMU	1/0	0	0	0.0	0	0
at UConn	1/0	0	0	0.0	0	0
CSU	0/0	0	0	0.0	0	0
FS	0/0	0	0	0.0	0	0
at SJSU	0/0	0	0	0.0	0	0
at SDSU	0/0	0	0	0.0	0	0
NEV	0/0	0	0	0.0	0	0
BSU	0/0	0	0	0.0	0	0
at UNM	0/0	0	0	0.0	0	0



12 - SIMEON HARRIS S • 5-11 • 185 • SO-TR Vallejo, California (Benicia HS)

CAR	CAREER STATS - DEFENSE											
Year	G/GS	UA-AT-TT	TFL	Sack	INT	PB	FF	FR				
2022	11/4	15-5-20	0.0-0	0.0-0	0-0	0	0	0				
2023	7/4	21-14-35	1.0-3	0.0-0	1-0	2	0	0				
TOTAL	18/8	36-19-55	1.0-3	0.0-0	1-0	2	0	0				

(Colorado)

CAREER HIGHS - DEFENSE

Tackles: 8, vs. three teams TFL: 1.0, at UConn (9/30/23) INT: 1, vs. Colorado State (10/7/23) PBU: 1, vs. two opponents

GAME-	BY-C	AME	DEFEN	ISE				
2023 G	GS/	U-A-T	TFL	Sack	INT	PB	QH	F/R
at lowa	1/1	8-0-8	0.0-0	0.0-0	0	1	0	0/0
ISU	1/1	3-5-8	0.0-0	0.0-0	0	0	0	0/0
at AFA	1/1	4-1-5	0.0-0	0.0-0	0	0	0	0/0
JMU	1/1	1-3-4	0.0-0	0.0-0	0	0	0	0/0
at UConn	1/1	1-0-1	1.0-3	0.0-0	0	0	0	0/0
CSU	1/0	3-3-6	0.0-0	0.0-0	1	1	0	0/0
FS	1/0	1-2-3	0.0-0	0.0-0	0	0	0	0/0
at SJSU	0/0	0-0-0	0.0-0	0.0-0	0	0	0	0/0
at SDSU	0/0	0-0-0	0.0-0	0.0-0	0	0	0	0/0
NEV	0/0	0-0-0	0.0-0	0.0-0	0	0	0	0/0
BSU	0/0	0-0-0	0.0-0	0.0-0	0	0	0	0/0
at UNM	0/0	0-0-0	0.0-0	0.0-0	0	0	0	0/0



12 - CHASE TUATAGALOA TE • 6-4 • 230 • FR-RS

Orem, Utah (Orem HS)

CAREER STATS - RECEIVING Avg G/GS Rec Yds TD Long 2023 2/0 0 0.0

CAREER HIGHS - RECEIVING

GAME-BY	-GAME	REC	EIVIN	9		
2023	G/GS	Rec	Yds	Avg	TD	LG
at lowa	0/0	0	0	0.0	0	0
ISU	1/0	0	0	0.0	0	0
at AFA	1/0	0	0	0.0	0	0
JMU	0/0	0	0	0.0	0	0
at UConn	0/0	0	0	0.0	0	0
CSU	0/0	0	0	0.0	0	0
FS	0/0	0	0	0.0	0	0
at SJSU	0/0	0	0	0.0	0	0
at SDSU	0/0	0	0	0.0	0	0
NEV	0/0	0	0	0.0	0	0
BSU	0/0	0	0	0.0	0	0
at UNM	0/0	0	0	0.0	0	0



13 - AL ASHFORD III CB • 6-0 • 180 • SO-TR

0.0-0 0-0 0 0

Denver, Colorado (Cherry Creek HS) (Wisconsin)

CAREER STATS - DEFENSE G/GS UA-AT-TT TFL Sack INT PB FF FR 2022 4/0 0-0-0 0.0-0 0.0-0 0-0 0 0 2023 7/0 0-2-2 0.0-0 0.0-0 0-0 0 0 TOTAL 11/0

0-2-2 0.0-0

CAREER HIGHS - DEFENSE

Tackles: 1, vs. two opponents

GAME	-BY-0	AME	DEFEN	SE				
2023	G/GS	U-A-T	TFL	Sack	INT	PB	QH	F/R
at lowa	1/0	0-0-0	0.0-0	0.0-0	0	0	0	0/0
ISU	1/0	0-1-1	0.0-0	0.0-0	0	0	0	0/0
at AFA	1/0	0-0-0	0.0-0	0.0-0	0	0	0	0/0
JMU	1/0	0-0-0	0.0-0	0.0-0	0	0	0	0/0
at UCon	ın 1/0	0-1-1	0.0-0	0.0-0	0	0	0	0/0
CSU	1/0	0-0-0	0.0-0	0.0-0	0	0	0	0/0
FS	1/0	0-0-0	0.0-0	0.0-0	0	0	0	0/0
at SJSU	0/0	0-0-0	0.0-0	0.0-0	0	0	0	0/0
at SDSU	J 0/0	0-0-0	0.0-0	0.0-0	0	0	0	0/0
NEV	0/0	0-0-0	0.0-0	0.0-0	0	0	0	0/0
BSU	0/0	0-0-0	0.0-0	0.0-0	0	0	0	0/0
at UNM	0/0	0-0-0	0.0-0	0.0-0	0	0	0	0/0



14 - BRONSON OLEVAO JR. ILB • 6-1 • 215 • FR-RS

Salt Lake City, Utah (Highland HS)

CAREER STATS - DEFENSE

G/GS UA-AT-TT TFL Sack INT PB FF FR 3/0 5-1-6 2.0-2 0.0-0 0-0 0 0

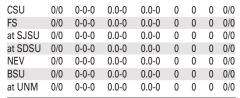
CAREER HIGHS - DEFENSE

Tackles: 3, vs. two teams TFL: 2.0, at Iowa (9/2/23)

GAME	-BY-C	AME	DEFEI	NSE				
2023	G/GS	U-A-T	TFL	Sack	INT	PB	QΗ	F/R
at lowa	1/0	3-0-3	2.0-2	0.0-0	0	0	0	0/0
ISU	1/0	2-1-3	0.0-0	0.0-0	0	0	0	0/0
at AFA	0/0	0-0-0	0.0-0	0.0-0	0	0	0	0/0
JMU	1/0	0-0-0	0.0-0	0.0-0	0	0	0	0/0
at UCon	n 0/0	0-0-0	0.0-0	0.0-0	0	0	0	0/0









15 - OTTO TIA WR • 6-4 • 215 • SO-1L Layton, Utah (Northridge HS)

CARE	CAREER STATS - RECEIVING									
Year	G/GS	Rec	Yds	Avg	TD	Long				
2021	2/0	0	0	0.0	0	0				
2022	13/0	1	9	9.0	0	9				
2023	5/1	5	62	12.4	0	37				
TOTAL	20/1	6	71	11.8	0	37				

CAREER HIGHS - RECEIVING

Receptions: 3, vs. James Madison (9/23/23) Yards: 47, vs. James Madison (9/23/23) Longest Catch: 37, vs. James Madison (9/23/23)

Longest ca	1011. 07,	vo. oan	ico ivia	alson (0/20/2	.01
GAME-BY						
2023	G/GS	Rec	Yds	Avg	TD	LG
at lowa	1/1	2	15	7.5	0	11
ISU	0/0	0	0	0.0	0	0
at AFA	1/0	0	0	0.0	0	0
JMU	1/0	3	47	15.7	0	37
at UConn	0/0	0	0	0.0	0	0
CSU	1/0	0	0	0.0	0	0
FS	1/0	0	0	0.0	0	0
at SJSU	0/0	0	0	0.0	0	0
at SDSU	0/0	0	0	0.0	0	0
NEV	0/0	0	0	0.0	0	0
BSU	0/0	0	0	0.0	0	0
at UNM	0/0	0	0	0.0	0	0
2022	G/GS	Rec	Yds	Avg	TD	LG
UCONN	1/0	0	0	0.0	0	0
at ALA	1/0	0	0	0.0	0	0
WSU	1/0	0	0	0.0	0	0
UNLV	1/0	0	0	0.0	0	0
at BYU	1/0	0	0	0.0	0	0
AFA	1/0	0	0	0.0	0	0
at CSU	1/0	0	0	0.0	0	0
at WYO	1/0	0	0	0.0	0	0
UNM	1/0	0	0	0.0	0	0
at UH	1/0	0	0	0.0	0	0
SJSU	1/0	0	0	0.0	0	0
at BSU	1/0	0	0	0.0	0	0
vs. MEM	1/0	1	9	9.0	0	9
2021	G/GS	Rec	Yds	Avg	TD	LG
at WSU	1/0	0	0	0.0	0	0
UND	1/0	0	0	0.0	0	0
at AFA	0/0	0	0	0.0	0	0
BSU	0/0	0	0	0.0	0	0
BYU	0/0	0	0	0.0	0	0
at UNLV	0/0	0	0	0.0	0	0
CSU	0/0	0	0	0.0	0	0
UH	0/0	0	0	0.0	0	0
at NMSU	0/0	0	0	0.0	0	0
at SJSU	0/0	0	0	0.0	0	0
WYO	0/0	0	0	0.0	0	0
UNM	0/0	0	0	0.0	0	0
at SDSU	0/0	0	0	0.0	0	0
vs. OSU	0/0	0	0	0.0	0	0



16 - LEVI WILLIAMS OB • 6-5 • 230 • G-JR-1L Canyon Lake, Texas (Smithson Valley HS) (Wyoming)

			, -	<u> </u>					
CARE	ER S	TATS	5 - P.	ASS	SING	i			
Year	G/GS	Cmp	Att	Int	Pct	Yds	TD	LG	EFF
2019	3/1	19	39	2	.487	343	3	63	137.7
2020	6/5	59	119	3	.496	877	1	56	109.2
2021	9/6	72	120	5	.600	990	9	74	145.7
2022	6/0	5	17	1	.294	28	0	11	31.5
2023	5/0	5	8	0	.625	68	2	47	137.7
TOTAL	29/12	160	303	11	.528	2,206	15	74	123.0

CAREER HIGHS - PASSING

Attempts: 31, at Colorado St. (11/5/20) Completions: 19, at Colorado St. (11/5/20) Passing Yards: 321, at Colorado St. (11/5/20) Long Pass: 74, at Boise St. (11/12/21) TD: 3, vs. Georgia St. (12/31/19)

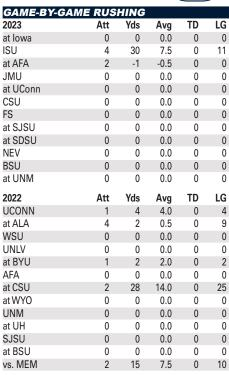
CAREER STATS - RUSHING									
Year	Rush	Yds	Avg	TD	Long				
2019	40	181	4.5	2	38				
2020	56	100	1.8	6	21				
2021	72	482	6.7	5	80				
2022	10	51	5.1	0	25				
2023	6	29	4.8	0	11				
TOTAL	184	843	4.6	13	80				

CAREER HIGHS - RUSHING

Rushes: 17, at San José St. (10/13/21) Yards: 200, vs. Kent St. (12/21/21) Long Rush: 80, vs. Kent St. (12/21/21) TD: 4, vs. Kent St. (12/21/21)

CAREER STAT	CAREER STATS - TOTAL OFFENSE										
Year	Rush	Pass	Total	Avg/G							
2019	181	343	524	174.7							
2020	100	877	977	162.8							
2021	482	990	1,472	163.6							
2022	51	28	79	13.2							
2023	29	68	97	48.5							
TOTAL	843	2,306	3,149	121.1							

TOTAL			843	2,30	16	3,149)	121.1
GAME-								
2023	G/GS	Cmp	Att	Pct	Yds	TD	INT	LG
at lowa	0/0	0	0	.000	0	0	0	0
ISU	1/0	5	7	.714	68	2	0	47
at AFA	1/0	0	1	.000	0	0	0	0
JMU	1/0	0	0	.000	0	0	0	0
at UConr	n 1/0	0	0	.000	0	0	0	0
CSU	1/0	0	0	.000	0	0	0	0
FS	0/0	0	0	.000	0	0	0	0
at SJSU	0/0	0	0	.000	0	0	0	0
at SDSU	0/0	0	0	.000	0	0	0	0
NEV	0/0	0	0	.000	0	0	0	0
BSU	0/0	0	0	.000	0	0	0	0
at UNM	0/0	0	0	.000	0	0	0	0
2022	G/GS	Cmp	Att	Pct	Yds	TD	INT	LG
UCONN	1/0	0	0	.000	0	0	0	0
at ALA	1/0	2	5	.400	15	0	0	9
WSU	0/0	0	0	.000	0	0	0	0
UNLV	1/0	0	0	.000	0	0	0	0
at BYU	1/0	0	0	.000	0	0	0	0
AFA	0/0	0	0	.000	0	0	0	0
at CSU	1/0	2	9	.222	12	0	0	11
at WYO	0/0	0	0	.000	0	0	0	0
UNM	0/0	0	0	.000	0	0	0	0
at UH	0/0	0	0	.000	0	0	0	0
SJSU	0/0	0	0	.000	0	0	0	0
at BSU	0/0	0	0	.000	0	0	0	0
vs. MEM	1/0	1	2	.500	1	0	1	1





17 - AVANTE DICKERSON CB • 6-0 • 175 • R-SO-TR

Omaha, Nebraska (Westside HS) (Oregon)

CARE	CAREER STATS - DEFENSE												
Year	G/GS	UA-AT-TT	TFL	Sack	INT	PB	FF	FR					
2021	12/0	5-0-5	0.0-0	0.0-0	0-0	0	0	0					
2022	1/0	0-0-0	0.0-0	0.0-0	0-0	0	0	0					
2023	7/3	8-5-13	0.0-0	0.0-0	0-0	4	0	0					
TOTAL	20/3	13-5-18	0.0-0	0.0-0	0-0	4	0	0					

CAREER HIGHS - DEFENSE

Tackles: 4, vs. James Madison (9/23/23) PBU: 2, vs. Idaho State (9/9/23)

GAME	-BY-C	SAME	DEFEN	ISE				
2023	G/GS	U-A-T	TFL	Sack	INT	PB	QH	F/R
at lowa	1/0	0-0-0	0.0-0	0.0-0	0	0	0	0/0
ISU	1/0	1-1-2	0.0-0	0.0-0	0	2	0	0/0
at AFA	1/0	1-0-1	0.0-0	0.0-0	0	0	0	0/0
JMU	1/0	3-1-4	0.0-0	0.0-0	0	1	0	0/0
at UCon	n 1/1	0-1-1	0.0-0	0.0-0	0	0	0	0/0
CSU	1/1	1-1-2	0.0-0	0.0-0	0	1	0	0/0
FS	1/1	2-1-3	0.0-0	0.0-0	0	0	0	0/0
at SJSU	0/0	0-0-0	0.0-0	0.0-0	0	0	0	0/0
at SDSU	0/0	0-0-0	0.0-0	0.0-0	0	0	0	0/0
NEV	0/0	0-0-0	0.0-0	0.0-0	0	0	0	0/0
BSU	0/0	0-0-0	0.0-0	0.0-0	0	0	0	0/0
at UNM	0/0	0-0-0	0.0-0	0.0-0	0	0	0	0/0



18 - JD DREWCB • 6-0 • 165 • FR-RS Tulsa, Oklahoma (Booker T. Washington HS)

CARI	CAREER STATS - DEFENSE										
Year	G/GS	UA-AT-TT	TFL	Sack	INT	PB	FF	FR			
2022	5/0	3-1-4	0.0-0	0.0-0	0-0	0	0	0			
2023	5/4	9-7-16	0.0-0	0.0-0	0-0	1	0	0			
TOTAL	10/4	12-8-20	0.0-0	0.0-0	0-0	1	0	0			

CAREER HIGHS - DEFENSE

Tackles: 7, at UConn (9/30/23) PBU: 1, at Iowa (9/2/23)





GAME-	BY-G	SAME I	DEFEN	ISE				
2023 G	G/GS	U-A-T	TFL	Sack	INT	PB	QH	F/R
at lowa	1/1	0-0-0	0.0-0	0.0-0	0	1	0	0/0
ISU	1/1	3-0-3	0.0-0	0.0-0	0	0	0	0/0
at AFA	1/1	1-3-4	0.0-0	0.0-0	0	0	0	0/0
JMU	1/1	0-2-2	0.0-0	0.0-0	0	0	0	0/0
at UConn	1/0	5-2-7	0.0-0	0.0-0	0	0	0	0/0
CSU	0/0	0-0-0	0.0-0	0.0-0	0	0	0	0/0
FS	0/0	0-0-0	0.0-0	0.0-0	0	0	0	0/0
at SJSU	0/0	0-0-0	0.0-0	0.0-0	0	0	0	0/0
at SDSU	0/0	0-0-0	0.0-0	0.0-0	0	0	0	0/0
NEV	0/0	0-0-0	0.0-0	0.0-0	0	0	0	0/0
BSU	0/0	0-0-0	0.0-0	0.0-0	0	0	0	0/0
at UNM	0/0	0-0-0	0.0-0	0.0-0	0	0	0	0/0
2022	G/GS	U-A-T	TFL	Sack	INT	РΒ	ΩН	F/R
2022 C	6/ GS 0/0	U-A-T 0-0-0	TFL 0.0-0	Sack 0.0-0	INT 0	PB	QH 0	F/R 0/0
UCONN at ALA WSU	0/0	0-0-0	0.0-0	0.0-0	0	0	0	0/0
UCONN at ALA	0/0 1/0	0-0-0 1-0-1	0.0-0	0.0-0	0	0	0	0/0
UCONN at ALA WSU	0/0 1/0 0/0	0-0-0 1-0-1 0-0-0	0.0-0 0.0-0 0.0-0	0.0-0 0.0-0 0.0-0	0 0	0 0	0 0	0/0 0/0 0/0
UCONN at ALA WSU UNLV	0/0 1/0 0/0 0/0	0-0-0 1-0-1 0-0-0 0-0-0	0.0-0 0.0-0 0.0-0 0.0-0	0.0-0 0.0-0 0.0-0 0.0-0	0 0 0	0 0 0	0 0 0	0/0 0/0 0/0 0/0
UCONN at ALA WSU UNLV at BYU	0/0 1/0 0/0 0/0 0/0	0-0-0 1-0-1 0-0-0 0-0-0 0-0-0	0.0-0 0.0-0 0.0-0 0.0-0 0.0-0	0.0-0 0.0-0 0.0-0 0.0-0 0.0-0	0 0 0 0	0 0 0 0	0 0 0 0	0/0 0/0 0/0 0/0 0/0 0/0 0/0
UCONN at ALA WSU UNLV at BYU AFA at CSU at WYO	0/0 1/0 0/0 0/0 0/0 0/0 1/0	0-0-0 1-0-1 0-0-0 0-0-0 0-0-0 0-0-0	0.0-0 0.0-0 0.0-0 0.0-0 0.0-0 0.0-0	0.0-0 0.0-0 0.0-0 0.0-0 0.0-0 0.0-0	0 0 0 0 0	0 0 0 0	0 0 0 0 0	0/0 0/0 0/0 0/0 0/0 0/0
UCONN at ALA WSU UNLV at BYU AFA at CSU at WYO UNM	0/0 1/0 0/0 0/0 0/0 1/0 1/0	0-0-0 1-0-1 0-0-0 0-0-0 0-0-0 0-0-0	0.0-0 0.0-0 0.0-0 0.0-0 0.0-0 0.0-0 0.0-0	0.0-0 0.0-0 0.0-0 0.0-0 0.0-0 0.0-0	0 0 0 0 0 0	0 0 0 0 0	0 0 0 0 0	0/0 0/0 0/0 0/0 0/0 0/0 0/0
UCONN at ALA WSU UNLV at BYU AFA at CSU at WYO UNM at UH	0/0 1/0 0/0 0/0 0/0 1/0 1/0 0/0	0-0-0 1-0-1 0-0-0 0-0-0 0-0-0 0-0-0 0-0-0	0.0-0 0.0-0 0.0-0 0.0-0 0.0-0 0.0-0 0.0-0 0.0-0	0.0-0 0.0-0 0.0-0 0.0-0 0.0-0 0.0-0 0.0-0	0 0 0 0 0 0	0 0 0 0 0 0	0 0 0 0 0 0	0/0 0/0 0/0 0/0 0/0 0/0 0/0 0/0
UCONN at ALA WSU UNLV at BYU AFA at CSU at WYO UNM at UH SJSU	0/0 1/0 0/0 0/0 0/0 1/0 1/0 0/0 0/0	0-0-0 1-0-1 0-0-0 0-0-0 0-0-0 0-0-0 0-0-0 0-0-0	0.0-0 0.0-0 0.0-0 0.0-0 0.0-0 0.0-0 0.0-0 0.0-0	0.0-0 0.0-0 0.0-0 0.0-0 0.0-0 0.0-0 0.0-0 0.0-0	0 0 0 0 0 0 0	0 0 0 0 0 0 0	0 0 0 0 0 0 0	0/0 0/0 0/0 0/0 0/0 0/0 0/0 0/0 0/0
UCONN at ALA WSU UNLV at BYU AFA at CSU at WYO UNM at UH	0/0 1/0 0/0 0/0 0/0 1/0 1/0 0/0 0/0 0/0	0-0-0 1-0-1 0-0-0 0-0-0 0-0-0 0-0-0 0-0-0 0-0-0 0-0-0	0.0-0 0.0-0 0.0-0 0.0-0 0.0-0 0.0-0 0.0-0 0.0-0 0.0-0	0.0-0 0.0-0 0.0-0 0.0-0 0.0-0 0.0-0 0.0-0 0.0-0 0.0-0	0 0 0 0 0 0 0 0	0 0 0 0 0 0 0	0 0 0 0 0 0 0 0	0/0 0/0 0/0 0/0 0/0 0/0 0/0 0/0 0/0



19 - AUSTIN OKERWA WR • 6-1 • 190 • FR-RS Salt Lake City, Utah (Skyline HS)

CARE	ER STAT	rs - Re	CEIVI	NG		
Year	G/GS	Rec	Yds	Avg	TD	Long
2023	6/0	0	0	0.0	0	0

CAREER HIGHS - RECEIVING

GAME-BY	-GAME	REC	EIVIN	G		
2023	G/GS	Rec	Yds	Avg	TD	LG
at lowa	0/0	0	0	0.0	0	0
ISU	1/0	0	0	0.0	0	0
at AFA	1/0	0	0	0.0	0	0
JMU	1/0	0	0	0.0	0	0
at UConn	1/0	0	0	0.0	0	0
CSU	1/0	0	0	0.0	0	0
FS	1/0	0	0	0.0	0	0
at SJSU	0/0	0	0	0.0	0	0
at SDSU	0/0	0	0	0.0	0	0
NEV	0/0	0	0	0.0	0	0
BSU	0/0	0	0	0.0	0	0
at UNM	0/0	0	0	0.0	0	0



20 - COLE JOYCEILB • 6-0 • 223 • SO-1L
Bentonville, Arkansas
(Bentonville HS)

CAR	CAREER STATS - DEFENSE										
Year	G/GS	UA-AT-TT	TFL	Sack	INT	PB	FF	FR			
2021	1/0	0-0-0	0.0-0	0.0-0	0-0	0	0	0			
2022	13/0	0-1-1	0.0-0	0.0-0	0-0	0	0	0			
2023	7/1	8-12-20	2.0-9	2.0-9	0-0	0	0	0			
ΤΩΤΔΙ	21/1	8-13-21	2 0-9	2 0-9	0-0	0	0	0			

CAREER HIGHS - DEFENSE Tackles: 11, at Air Force (9/15/23)

TFL: 1.0, vs. two opponents Sacks: 1.0, vs. two opponents

-		SAME	DEFE	NSE				
2023	G/GS	U-A-T	TFL	Sack	INT	PB	QH	F/R
at lowa	1/0	1-0-1	0.0-0	0.0-0	0	0	0	0/0
ISU	1/0	1-3-4	1.0-2	1.0-2	0	0	0	0/0
at AFA	1/0	4-7-11	1.0-7	1.0-7	0	0	0	0/0
JMU	1/0	1-1-2	0.0-0	0.0-0	0	0	0	0/0
at UCon	n 1/0	0-0-0	0.0-0	0.0-0	0	0	0	0/0
CSU	1/0	1-1-2	0.0-0	0.0-0	0	0	0	0/0
FS	1/0	0-0-0	0.0-0	0.0-0	0	0	0	0/0
at SJSU	0/0	0-0-0	0.0-0	0.0-0	0	0	0	0/0
at SDSU	0/0	0-0-0	0.0-0	0.0-0	0	0	0	0/0
NEV	0/0	0-0-0	0.0-0	0.0-0	0	0	0	0/0
BSU	0/0	0-0-0	0.0-0	0.0-0	0	0	0	0/0
at UNM	0/0	0-0-0	0.0-0	0.0-0	0	0	0	0/0
2022	G/GS	U-A-T	TFL	Sack	INT	PB	QH	F/R
UCONN	1/0	0-0-0	0.0-0	0.0-0	0	0	0	0/0
at ALA	1/0	0-0-0	0.0-0	0.0-0	0	0	0	0/0
WSU	1/0	0-0-0	0.0-0	0.0-0	0	0	0	0/0
UNLV	1/0	0-0-0	0.0-0	0.0-0	0	0	0	0/0
at BYU	1/0	0-0-0	0.0-0	0.0-0	0	0	0	0/0
AFA	1/0	0-0-0	0.0-0	0.0-0	0	0	0	0/0
at CSU	1/0	0-0-0	0.0-0	0.0-0	0	0	0	0/0
at WYO	1/0	0-0-0	0.0-0	0.0-0	0	0	0	0/0
UNM	1/0	0-1-1	0.0-0	0.0-0	0	0	0	0/0
at UH	1/0	0-0-0	0.0-0	0.0-0	0	0	0	0/0
SJSU	1/0	0-0-0	0.0-0	0.0-0	0	0	0	0/0
at BSU	1/0	0-0-0	0.0-0	0.0-0	0	0	0	0/0
vs. MEM	1/0	0-0-0	0.0-0	0.0-0	0	0	0	0/0



21 - JAYLEN MARTIN
CB • 6-2 • 175 • JR-JC
Los Angeles, California
(Roosevelt HS)

(East Los Angeles College)

CAR	CAREER STATS - DEFENSE										
Year	G/GS	UA-AT-TT	TFL	Sack	INT	PB	FF	FR			
2019	2/0	2-0-2	0.0-0	0.0-0	0-0	0	0	0			
2020	0/0	0-0-0	0.0-0	0.0-0	0-0	0	0	0			
2021	0/0	0-0-0	0.0-0	0.0-0	0-0	0	0	0			
2023	3/0	0-0-0	0.0-0	0.0-0	0-0	0	0	0			
TOTAL	5/0	2-0-2	0.0-0	0.0-0	0-0	0	0	0			

CAREER HIGHS - DEFENSE

GAME-	BY-C	AME	DEFEN	ISE				
2023	G/GS	U-A-T	TFL	Sack	INT	PB	QH	F/R
at lowa	0/0	0-0-0	0.0-0	0.0-0	0	0	0	0/0
ISU	1/0	0-0-0	0.0-0	0.0-0	0	0	0	0/0
at AFA	0/0	0-0-0	0.0-0	0.0-0	0	0	0	0/0
JMU	0/0	0-0-0	0.0-0	0.0-0	0	0	0	0/0
at UConr	1/0	0-0-0	0.0-0	0.0-0	0	0	0	0/0
CSU	0/0	0-0-0	0.0-0	0.0-0	0	0	0	0/0
FS	1/0	0-0-0	0.0-0	0.0-0	0	0	0	0/0
at SJSU	0/0	0-0-0	0.0-0	0.0-0	0	0	0	0/0
at SDSU	0/0	0-0-0	0.0-0	0.0-0	0	0	0	0/0
NEV	0/0	0-0-0	0.0-0	0.0-0	0	0	0	0/0
BSU	0/0	0-0-0	0.0-0	0.0-0	0	0	0	0/0
at UNM	0/0	0-0-0	0.0-0	0.0-0	0	0	0	0/0



22 - MICHAEL ANYANWU CB • 5-9 • 180 • G-SR-4L Covina, California (Charter Oak HS)

ı	CAR	EER S	IAIƏ - L	1444	19E				
	Year	G/GS	UA-AT-TT	TFL	Sack	INT	PB	FF	FR
	2019	5/0	1-0-1	0.0-0	0.0-0	0-0	0	0	0
	2020	6/1	2-1-3	0.0-0	0.0-0	0-0	0	0	0
	2021	14/10	33-11-44	1.0-2	0.0-0	0-0	2	2	1
	2022	11/10	34-13-47	2.0-5	0.0-0	1-0	11	0	0
	2023	7/7	14-12-26	0.0-0	0.0-0	0-0	2	1	0
	TOTAI	43/28	84-37-121	3.0-7	0.0-0	1-0	15	3	1

CAREER HIGHS - DEFENSE

Tackles: 9, vs. Weber State (9/10/22)
TFL: 1.0, vs. two opponents
INT: 1, vs. Weber State (9/10/22)
FF: 1, vs. three opponents
FR: 1, at Washington State (9/4/21)

FR: 1, at \ PBU: 3, a								
GAME-I								
2023 G	/GS	U-A-T	TFL	Sack	INT	PB	QH	F/R
at Iowa	1/1	1-1-2	0.0-0	0.0-0	0	0	0	0/0
ISU	1/1	4-2-6	0.0-0	0.0-0	0	0	0	1/0
at AFA JMU	1/1	1-3-4 2-4-6	0.0-0	0.0-0	0	0	0	0/0
at UConn	1/1	3-0-3	0.0-0	0.0-0	0	0	0	0/0
CSU	1/1	1-0-1	0.0-0	0.0-0	0	1	0	0/0
FS	1/1	2-2-4	0.0-0	0.0-0	0	0	0	0/0
at SJSU	0/0	0-0-0	0.0-0	0.0-0	0	0	0	0/0
at SDSU	0/0	0-0-0	0.0-0	0.0-0	0	0	0	0/0
NEV	0/0	0-0-0	0.0-0	0.0-0	0	0	0	0/0
BSU	0/0	0-0-0	0.0-0	0.0-0	0	0	0	0/0
at UNM	0/0	0-0-0	0.0-0	0.0-0	0	0	0	0/0
2022 G	/GS	U-A-T	TFL	Sack	INT		QH	F/R
UCONN	1/1	2-1-3	0.0-0	0.0-0	0	1	0	0/0
at ALA	1/1	4-1-5	1.0-3	0.0-0	0	0	0	0/0
WSU	1/1	6-3-9	0.5-2	0.0-0	1	0	0	0/0
UNLV	1/1	3-1-4	0.5-0	0.0-0	0	2	0	0/0
at BYU AFA	1/1 0/0	2-0-2 0-0-0	0.0-0	0.0-0	0	0	0	0/0
at CSU	1/0	1-1-2	0.0-0	0.0-0	0	3	0	0/0
at WYO	1/1	3-0-3	0.0-0	0.0-0	0	0	0	0/0
UNM	1/1	3-2-5	0.0-0	0.0-0	0	1	0	0/0
at UH	1/1	5-2-7	0.0-0	0.0-0	0	1	0	0/0
SJSU	1/1	2-1-3	0.0-0	0.0-0	0	2	0	0/0
at BSU	0/0	0-0-0	0.0-0	0.0-0	0	0	0	0/0
vs. MEM	1/1	3-1-4	0.0-0	0.0-0	0	1	0	0/0
2021 G	/GS	U-A-T	TFL	Sack	INT	РΒ	QΗ	F/R
at WSU	1/0	4-0-4	0.0-0	0.0-0	0	0	0	1/1
UND	1/0	2-0-2	0.0-0	0.0-0	0	0	0	0/0
at AFA	1/0	2-0-2	0.0-0	0.0-0	0	0	0	0/0
BSU	1/0	1-0-1	0.0-0	0.0-0	0	0	0	0/0
BYU at UNLV	1/1	5-1-6 1-0-1	0.0-0	0.0-0	0	1	0	0/0
CSU	1/1	3-2-5	0.0-0	0.0-0	0	0	0	1/0
UH	1/1	4-1-5	0.0-0	0.0-0	0	0	0	0/0
at NMSU	1/1	4-1-5	1.0-2	0.0-0	0	0	0	0/0
at SJSU	1/1	3-3-6	0.0-0	0.0-0	0	0	0	0/0
WYO	1/1	1-0-1	0.0-0	0.0-0	0	0	0	0/0
at UNM	1/1	2-1-3	0.0-0	0.0-0	0	0	0	0/0
at SDSU	1/1	0-1-1	0.0-0	0.0-0	0	1	0	0/0
vs. OSU	1/1	1-1-2	0.0-0	0.0-0	0	0	0	0/0
	/GS	U-A-T	TFL	Sack	INT	PB	QH	F/R
at BSU	1/0	0-0-0	0.0-0	0.0-0	0	0	0	0/0
SDSU	1/0	0-0-0	0.0-0	0.0-0	0	0	0	0/0
at NEV FS	1/0	0-1-1	0.0-0	0.0-0	0	0	0	0/0
at WYO	1/0 0/0	0-0-0	0.0-0	0.0-0	0	0	0	0/0
UNM	1/1	2-0-2	0.0-0	0.0-0	0	0	0	0/0
AFA	1/0	0-0-0	0.0-0	0.0-0	0	0	0	0/0
at CSU	0/0	0-0-0	0.0-0	0.0-0	0	0	0	0/0
2019 G	/GS	U-A-T	TFL	Sack	INT	PR	ΩН	F/R
at WF	1/0	0-0-0	0.0-0	0.0-0	0	0	0	0/0
SB	1/0	0-0-0	0.0-0	0.0-0	0	0	0	0/0
at SDSU	1/0	1-0-1	0.0-0	0.0-0	0	0	0	0/0
CSU	1/0	0-0-0	0.0-0	0.0-0	0	0	0	0/0
at LSU	1/0	0-0-0	0.0-0	0.0-0	0	0	0	0/0
NEV	0/0	0-0-0	0.0-0	0.0-0	0	0	0	0/0
at AFA	0/0	0-0-0	0.0-0	0.0-0	0	0	0	0/0
BYU	0/0	0-0-0	0.0-0	0.0-0	0	0	0	0/0
at FS	0/0	0-0-0	0.0-0	0.0-0	0	0	0	0/0
WYO BCII	0/0	0-0-0	0.0-0	0.0-0	0	0	0	0/0
BSU	0/0	0-0-0	0.0-0	0.0-0	0	0	0	0/0



at UNM 0/0 0-0-0 0.0-0 0.0-0 0 0 0 0/0 vs. KSU 0/0 0-0-0 0.0-0 0.0-0 0 0 0 0/0



23 - DEVIN DYE \$ • 6-0 • 185 • SO-JC San Diego, California (Cathedral Catholic HS) (Palomar College)

CAREER STATS - DEFENSE

 Year
 G/GS
 UA-AT-TT
 TFL
 Sack
 INT
 PB
 FF
 FR

 2023
 7/3
 15-22-37
 0.5-2
 0.0-0
 2-14
 5
 0
 0

CAREER HIGHS - DEFENSE

Tackles: 10, at UConn (9/30/23) TFL: 0.5, vs. James Madison (9/23/23)

INT: 1, vs. two opponents PBU: 2, vs. Fresno State (10/13/23)

GAME-	BY-C	AME I	DEFEN	SE				
2023 G	/GS	U-A-T	TFL	Sack	INT	PB	QH	F/R
at lowa	1/0	0-0-0	0.0-0	0.0-0	0	0	0	0/0
ISU	1/0	2-0-2	0.0-0	0.0-0	0	1	0	0/0
at AFA	1/0	1-3-4	0.0-0	0.0-0	0	0	0	0/0
JMU	1/0	3-6-9	0.5-2	0.0-0	1	1	0	0/0
at UConn	1/1	4-6-10	0.0-0	0.0-0	1	0	0	0/0
CSU	1/1	3-3-6	0.0-0	0.0-0	0	1	0	0/0
FS	1/1	2-4-6	0.0-0	0.0-0	0	2	0	0/0
at SJSU	0/0	0-0-0	0.0-0	0.0-0	0	0	0	0/0
at SDSU	0/0	0-0-0	0.0-0	0.0-0	0	0	0	0/0
NEV	0/0	0-0-0	0.0-0	0.0-0	0	0	0	0/0
BSU	0/0	0-0-0	0.0-0	0.0-0	0	0	0	0/0
at UNM	0/0	0-0-0	0.0-0	0.0-0	0	0	0	0/0



24 - GABRIEL BRYAN
CB • 6-0 • 180 • JR-JC
Windsor, Connecticut
(Windsor HS)
(Navarro CC)

CAREER STATS - DEFENSE

 Year
 G/GS
 UA-AT-TT
 TFL
 Sack
 INT
 PB
 FF
 FR

 2023
 2/1
 3-0-3
 0.0-0
 0.0-0
 0-0
 2
 0
 0

CAREER HIGHS - DEFENSE

Tackles: 2, vs. Idaho State (9/9/23) PBU: 2, vs. Idaho State (9/9/23)

GAME-	BY-C	AME	DEFEN	ISE				
2023	G/GS	U-A-T	TFL	Sack	INT	PB	QH	F/R
at lowa	1/0	1-0-1	0.0-0	0.0-0	0	0	0	0/0
ISU	1/1	2-0-2	0.0-0	0.0-0	0	2	0	0/0
at AFA	0/0	0-0-0	0.0-0	0.0-0	0	0	0	0/0
JMU	0/0	0-0-0	0.0-0	0.0-0	0	0	0	0/0
at UConr	0/0	0-0-0	0.0-0	0.0-0	0	0	0	0/0
CSU	0/0	0-0-0	0.0-0	0.0-0	0	0	0	0/0
FS	0/0	0-0-0	0.0-0	0.0-0	0	0	0	0/0
at SJSU	0/0	0-0-0	0.0-0	0.0-0	0	0	0	0/0
at SDSU	0/0	0-0-0	0.0-0	0.0-0	0	0	0	0/0
NEV	0/0	0-0-0	0.0-0	0.0-0	0	0	0	0/0
BSU	0/0	0-0-0	0.0-0	0.0-0	0	0	0	0/0
at UNM	0/0	0-0-0	0.0-0	0.0-0	0	0	0	0/0



25 - QUENTIN RILEY WR • 6-1 • 195 • FR-RS Meridian, Idaho (Meridian HS)

CAREER STATS - RECEIVING								
Year	G/GS	Rec	Yds	Avg	TD	Long		
2023	1/0	0	0	0.0	0	0		
TOTAL	1/0	0	0	0.0	0	0		

CAREER HIGHS - RECEIVING

NA

GAME-BY	-GAME	REC	EIVIN	G		
2023	G/GS	Rec	Yds	Avg	TD	LG
at Iowa	0/0	0	0	0.0	0	0
ISU	1/0	0	0	0.0	0	0
at AFA	0/0	0	0	0.0	0	0
JMU	0/0	0	0	0.0	0	0
at UConn	0/0	0	0	0.0	0	0
CSU	0/0	0	0	0.0	0	0
FS	0/0	0	0	0.0	0	0
at SJSU	0/0	0	0	0.0	0	0
at SDSU	0/0	0	0	0.0	0	0
NEV	0/0	0	0	0.0	0	0
BSU	0/0	0	0	0.0	0	0
at UNM	0/0	0	0	0.0	0	0



26 - KYRESE ROWAN WR • 5-10 • 185 • JR-1L Ogden, Utah (Roy HS) (Utah)

CAREER STATS - RECEIVING								
Year	G/GS	Rec	Yds	Avg	TD	Long		
2019	1/0	0	0	0.0	0	0		
2020	4/0	0	0	0.0	0	0		
2021	13/0	0	0	0.0	0	0		
2022	7/0	1	2	2.0	0	2		
2023	7/0	1	4	4.0	0	4		
TOTAL	32/0	2	6	3.0	0	4		

CAREER HIGHS - RECEIVING

Receptions: 1, vs. two opponents Yards: 4, vs. Idaho State (9/9/23) Long Catch: 4, vs. Idaho State (9/9/23)

ŭ						
GAME-BY	Y-GAME	REC		G		
2023	G/GS	Rec	Yds	Avg	TD	LG
at lowa	1/0	0	0	0.0	0	0
ISU	1/0	1	4	4.0	0	4
at AFA	1/0	0	0	0.0	0	0
JMU	1/0	0	0	0.0	0	0
at UConn	1/0	0	0	0.0	0	0
CSU	1/0	0	0	0.0	0	0
FS	1/0	0	0	0.0	0	0
at SJSU	0/0	0	0	0.0	0	0
at SDSU	0/0	0	0	0.0	0	0
NEV	0/0	0	0	0.0	0	0
BSU	0/0	0	0	0.0	0	0
at UNM	0/0	0	0	0.0	0	0
2022	G/GS	Rec	Yds	Avg	TD	LG
2022 UCONN	G/GS 0/0	Rec 0	Yds 0	Avg 0.0	TD 0	LG 0
UCONN at ALA				•		
UCONN	0/0	0	0	0.0	0	0
UCONN at ALA WSU UNLV	0/0 0/0	0	0	0.0	0	0
UCONN at ALA WSU	0/0 0/0 1/0	0 0 0	0 0 0	0.0 0.0 0.0	0 0 0	0 0 0
UCONN at ALA WSU UNLV	0/0 0/0 1/0 1/0	0 0 0	0 0 0 0	0.0 0.0 0.0 0.0	0 0 0 0	0 0 0
UCONN at ALA WSU UNLV at BYU	0/0 0/0 1/0 1/0 1/0	0 0 0 0	0 0 0 0	0.0 0.0 0.0 0.0 0.0	0 0 0 0	0 0 0 0
UCONN at ALA WSU UNLV at BYU AFA at CSU at WYO	0/0 0/0 1/0 1/0 1/0 1/0 1/0 1/0	0 0 0 0 0	0 0 0 0 0	0.0 0.0 0.0 0.0 0.0 0.0	0 0 0 0 0	0 0 0 0 0 0 0
UCONN at ALA WSU UNLV at BYU AFA at CSU at WYO UNM	0/0 0/0 1/0 1/0 1/0 1/0 1/0	0 0 0 0 0 0	0 0 0 0 0 0	0.0 0.0 0.0 0.0 0.0 0.0 0.0	0 0 0 0 0 0	0 0 0 0 0
UCONN at ALA WSU UNLV at BYU AFA at CSU at WYO	0/0 0/0 1/0 1/0 1/0 1/0 1/0 1/0	0 0 0 0 0 0 0	0 0 0 0 0 0	0.0 0.0 0.0 0.0 0.0 0.0 0.0 0.0 2.0	0 0 0 0 0 0	0 0 0 0 0 0 0
UCONN at ALA WSU UNLV at BYU AFA at CSU at WYO UNM	0/0 0/0 1/0 1/0 1/0 1/0 1/0 1/0 1/0	0 0 0 0 0 0 0	0 0 0 0 0 0 0 0	0.0 0.0 0.0 0.0 0.0 0.0 0.0 2.0	0 0 0 0 0 0 0	0 0 0 0 0 0 0 0 2
UCONN at ALA WSU UNLV at BYU AFA at CSU at WYO UNM at UH	0/0 0/0 1/0 1/0 1/0 1/0 1/0 1/0 1/0 1/0	0 0 0 0 0 0 0 0	0 0 0 0 0 0 0 0 2	0.0 0.0 0.0 0.0 0.0 0.0 0.0 2.0 0.0	0 0 0 0 0 0 0	0 0 0 0 0 0 0 2
UCONN at ALA WSU UNLV at BYU AFA at CSU at WYO UNM at UH SJSU	0/0 0/0 1/0 1/0 1/0 1/0 1/0 1/0 1/0 0/0 0	0 0 0 0 0 0 0 0	0 0 0 0 0 0 0 0 2 0	0.0 0.0 0.0 0.0 0.0 0.0 0.0 2.0 0.0 0.0	0 0 0 0 0 0 0 0	0 0 0 0 0 0 0 2 0



27 - LOGAN PILI ILB • 6-0 • 225 • R-FR-TR Provo, Utah (Timpview HS)

CAR	CAREER STATS - DEFENSE									
Year	G/GS	UA-AT-TT	TFL	Sack	INT	PB	FF	FR		
2022	3/0	3-4-7	0.0-0	0.0-0	0-0	0	0	0		
2023	6/0	1-4-5	0.0-0	0.0-0	0-0	1	0	0		
ΤΩΤΔΙ	9/0	4-8-12	0.0-0	0.0-0	0-0	1	0	0		

CAREER HIGHS - DEFENSE

Tackles: 5, vs. SMU (12/17/22)

PBU: 1, vs. Colorado State (10/7/23)

GAME	-BY-C	SAME	DEFEN	ISE				
2023	G/GS	U-A-T	TFL	Sack	INT	PB	ΩН	F/R
at lowa	1/0	0-0-0	0.0-0	0.0-0	0	0	0	0/0
ISU	0/0	0-0-0	0.0-0	0.0-0	0	0	0	0/0
at AFA	1/0	0-1-1	0.0-0	0.0-0	0	0	0	0/0
JMU	1/0	0-0-0	0.0-0	0.0-0	0	0	0	0/0
at UCon	n 1/0	1-1-2	0.0-0	0.0-0	0	0	0	0/0
CSU	1/0	0-2-2	0.0-0	0.0-0	0	1	0	0/0
FS	1/0	0-0-0	0.0-0	0.0-0	0	0	0	0/0
at SJSU	0/0	0-0-0	0.0-0	0.0-0	0	0	0	0/0
at SDSU	J 0/0	0-0-0	0.0-0	0.0-0	0	0	0	0/0
NEV	0/0	0-0-0	0.0-0	0.0-0	0	0	0	0/0
BSU	0/0	0-0-0	0.0-0	0.0-0	0	0	0	0/0
at UNM	0/0	0-0-0	0.0-0	0.0-0	0	0	0	0/0



30 - JOSH WILLIAMS ILB • 6-1 • 200 • FR-RS Mesquite, Texas (Mesquite HS)

CAR	CAREER STATS - DEFENSE									
Year	G/GS	UA-AT-TT	TFL	Sack	INT	PB	FF	FR		
2022	4/0	0-0-0	0.0-0	0.0-0	0-0	0	0	0		
2023	1/0	0-0-0	0.0-0	0.0-0	0-0	0	0	0		
TOTAL	5/0	0-0-0	0.0-0	0.0-0	0-0	0	0	0		

CAREER HIGHS - DEFENSE

NA

(c/\\\\ =	3 Y-C	AME	DEFEN	SE				
	/GS	U-A-T	TFL	Sack	INT	PB	QH	F/R
at lowa	1/0	0-0-0	0.0-0	0.0-0	0	0	0	0/0
ISU	0/0	0-0-0	0.0-0	0.0-0	0	0	0	0/0
at AFA	0/0	0-0-0	0.0-0	0.0-0	0	0	0	0/0
JMU	0/0	0-0-0	0.0-0	0.0-0	0	0	0	0/0
at UConn	0/0	0-0-0	0.0-0	0.0-0	0	0	0	0/0
CSU	0/0	0-0-0	0.0-0	0.0-0	0	0	0	0/0
FS	0/0	0-0-0	0.0-0	0.0-0	0	0	0	0/0
at SJSU	0/0	0-0-0	0.0-0	0.0-0	0	0	0	0/0
at SDSU	0/0	0-0-0	0.0-0	0.0-0	0	0	0	0/0
NEV	0/0	0-0-0	0.0-0	0.0-0	0	0	0	0/0
BSU	0/0	0-0-0	0.0-0	0.0-0	0	0	0	0/0
at UNM	0/0	0-0-0	0.0-0	0.0-0	0	0	0	0/0
2022 G	/GS	U-A-T	TFL	Sack	INT	PB	QH	F/R
UCONN	0/0	0-0-0	0.0-0	0.0-0	0	0	0	0/0
				0.00		•	U	0,0
at ALA	1/0	0-0-0	0.0-0	0.0-0	0	0	0	
at ALA WSU		0-0-0 0-0-0	0.0-0					0/0
	1/0			0.0-0	0	0	0	0/0
WSU	1/0	0-0-0	0.0-0	0.0-0	0	0	0	0/0
WSU UNLV	1/0 0/0 0/0	0-0-0 0-0-0	0.0-0 0.0-0	0.0-0 0.0-0 0.0-0	0 0	0 0	0 0	0/0 0/0 0/0
WSU UNLV at BYU	1/0 0/0 0/0 0/0	0-0-0 0-0-0 0-0-0	0.0-0 0.0-0 0.0-0	0.0-0 0.0-0 0.0-0 0.0-0	0 0 0	0 0 0	0 0 0	0/0 0/0 0/0 0/0 0/0
WSU UNLV at BYU AFA	1/0 0/0 0/0 0/0 0/0	0-0-0 0-0-0 0-0-0 0-0-0	0.0-0 0.0-0 0.0-0 0.0-0	0.0-0 0.0-0 0.0-0 0.0-0 0.0-0	0 0 0 0	0 0 0 0	0 0 0 0	0/0 0/0 0/0 0/0 0/0
WSU UNLV at BYU AFA at CSU	1/0 0/0 0/0 0/0 0/0 0/0	0-0-0 0-0-0 0-0-0 0-0-0 0-0-0	0.0-0 0.0-0 0.0-0 0.0-0 0.0-0	0.0-0 0.0-0 0.0-0 0.0-0 0.0-0	0 0 0 0 0 0	0 0 0 0 0	0 0 0 0 0	0/0 0/0 0/0 0/0 0/0 0/0
WSU UNLV at BYU AFA at CSU at WYO	1/0 0/0 0/0 0/0 0/0 0/0 0/0 0/0	0-0-0 0-0-0 0-0-0 0-0-0 0-0-0	0.0-0 0.0-0 0.0-0 0.0-0 0.0-0 0.0-0	0.0-0 0.0-0 0.0-0 0.0-0 0.0-0 0.0-0	0 0 0 0 0	0 0 0 0 0	0 0 0 0 0	0/0 0/0 0/0 0/0 0/0 0/0 0/0 0/0
WSU UNLV at BYU AFA at CSU at WYO UNM	1/0 0/0 0/0 0/0 0/0 0/0 0/0 0/0	0-0-0 0-0-0 0-0-0 0-0-0 0-0-0 0-0-0	0.0-0 0.0-0 0.0-0 0.0-0 0.0-0 0.0-0 0.0-0	0.0-0 0.0-0 0.0-0 0.0-0 0.0-0 0.0-0 0.0-0	0 0 0 0 0 0	0 0 0 0 0 0	0 0 0 0 0 0	0/0 0/0 0/0 0/0 0/0 0/0 0/0
WSU UNLV at BYU AFA at CSU at WYO UNM at UH	1/0 0/0 0/0 0/0 0/0 0/0 0/0 0/0 0/0	0-0-0 0-0-0 0-0-0 0-0-0 0-0-0 0-0-0 0-0-0	0.0-0 0.0-0 0.0-0 0.0-0 0.0-0 0.0-0 0.0-0	0.0-0 0.0-0 0.0-0 0.0-0 0.0-0 0.0-0 0.0-0 0.0-0	0 0 0 0 0 0	0 0 0 0 0 0	0 0 0 0 0 0 0	0/0 0/0 0/0 0/0 0/0 0/0 0/0 0/0



31 - COOPER JONES RB • 5-6 • 170 • SR-2L Elko, Nevada (Elko HS)

CAREL	ER STA	TS - RL	JSHIN(G		
Year	G/GS	Rush	Yds	Avg	TD	Long
2020	1/0	0	0	0.0	0	0
2021	8/0	0	0	0.0	0	0
2022	13/0	0	0	0.0	0	0
2023	1/0	8	32	4.0	1	15
TOTAL	22/0	8	32	4.0	1	15

(Butte CC)





CAREER HIGHS - RUSHING

Rushes: 8, vs. Idaho State (9/9/23) Yards: 32, vs. Idaho State (9/9/23) TD: 1, vs. Idaho State (9/9/23)

Long Rush: 15, vs. Idaho State (9/9/23)

CAREER STATS - PUNT RETURNS								
Year	Ret	Yds	Avg	TD	LG			
2020	0	0	0.0	0	0			
2021	0	0	0.0	0	0			
2022	20	131	6.6	0	18			
2023	0	0	0.0	0	0			
TOTAL	20	131	6.6	0	18			

CAREER HIGHS - PUNT RETURNS

Returns: 4, vs. UNLV (9/24/22) Yards: 40, vs. UNLV (9/24/22) Long Return: 18, at BYU (9/29/22)

CAREER STATS - KICKOFF RETURNS									
Year	Ret	Yds	Avg	TD	LG				
2022	3	39	13.0	0	20				
2023	1	5	5.0	0	5				
TOTAL	4	44	11.0	0	20				

CAREER HIGHS - KICKOFF RETURNS

Returns: 3, vs. UNLV (9/24/22) Yards: 39, vs. UNLV (9/24/22) Long Return: 20, vs. UNLV (9/24/22)

Long netu				221		
GAME-B) 2023	<u>Y-GAME</u> G/GS	RUS Att	HING Yds	A	TD	LG
	0/0		0	Avg	0	0
at Iowa ISU		0		0.0		
	1/0	8	32	4.0	1	15
at AFA	0/0	0	0	0.0		0
JMU	0/0	0	0	0.0	0	0
at UConn	0/0	0	0	0.0	0	0
CSU	0/0	0	0	0.0	0	0
FS	0/0	0	0	0.0	0	0
at SJSU	0/0	0	0	0.0	0	0
at SDSU	0/0	0	0	0.0	0	0
NEV	0/0	0	0	0.0	0	0
BSU	0/0	0	0	0.0	0	0
at UNM	0/0	0	0	0.0	0	0
2022	G/GS	Att	Yds	Avg	TD	LG
UCONN	1/0	0	0	0.0	0	0
at ALA	1/0	0	0	0.0	0	0
WSU	1/0	0	0	0.0	0	0
UNLV	1/0	0	0	0.0	0	0
at BYU	1/0	0	0	0.0	0	0
AFA	1/0	0	0	0.0	0	0
at CSU	1/0	0	0	0.0	0	0
at WYO	1/0	0	0	0.0	0	0
UNM	1/0	0	0	0.0	0	0
at UH	1/0	0	0	0.0	0	0
SJSU	1/0	0	0	0.0	0	0
at BSU	1/0	0	0	0.0	0	0
vs. MEM	1/0	0	0	0.0	0	0
2021	G/GS	Att	Yds	Avg	TD	LG
at WSU	0/0	0	0	0.0	0	0
UND	0/0	0	0	0.0	0	0
at AFA	0/0	0	0	0.0	0	0
BSU	0/0	0	0	0.0	0	0
BYU	0/0	0	0	0.0	0	0
at UNLV	0/0	0	0	0.0	0	0
CSU	1/0	0	0	0.0	0	0
UH	1/0	0	0	0.0	0	0
at NMSU	1/0	0	0	0.0	0	0
at SJSU	1/0	0	0	0.0	0	0
WYO	1/0	0	0	0.0	0	0
at UNM	1/0	0	0	0.0	0	0
at SDSU	1/0	0	0	0.0	0	0
		0	0		0	
vs. OSU	0/0	U		0.0		0
2020	G/GS	Att	Yds	Avg	TD	LG
at BSU	0/0	0	0	0.0	0	0
SDSU	0/0	0	0	0.0	0	0

at NEV	0/0	0	0	0.0	0	0
FS	0/0	0	0	0.0	0	0
at WYO	0/0	0	0	0.0	0	0
UNM	0/0	0	0	0	0	0
AFA	1/0	0	0	0.0	0	0
at CSU	0/0	0	0	0.0	0	0

GAME-BY-GAM	IE PU	NT RE	TURNS	5	
2023	Ret	Yds	Avg	TD	LG
at lowa	0	0	0.0	0	0
ISU	0	0	0.0	0	0
at AFA	0	0	0.0	0	0
JMU	0	0	0.0	0	0
at UConn	0	0	0.0	0	0
CSU	0	0	0.0	0	0
FS	0	0	0.0	0	0
at SJSU	0	0	0.0	0	0
at SDSU	0	0	0.0	0	0
NEV	0	0	0.0	0	0
BSU	0	0	0.0	0	0
at UNM	0	0	0.0	0	0
2022	Ret	Yds	Avg	TD	LG
2022 UCONN	Ret 2	Yds 0	Avg 0.0	TD 0	LG 2
UCONN at ALA					
UCONN at ALA WSU	2	0	0.0	0	2
UCONN at ALA WSU UNLV	2	0	0.0	0	2
UCONN at ALA WSU UNLV at BYU	2 0 2	0 0 17	0.0 0.0 8.5	0 0 0	2 0 16 14 18
UCONN at ALA WSU UNLV at BYU AFA	2 0 2 4 3 2	0 0 17 40 25 15	0.0 0.0 8.5 10.0	0 0 0	2 0 16 14 18 15
UCONN at ALA WSU UNLV at BYU	2 0 2 4 3	0 0 17 40 25	0.0 0.0 8.5 10.0 8.3	0 0 0 0	2 0 16 14 18
UCONN at ALA WSU UNLV at BYU AFA at CSU at WYO	2 0 2 4 3 2 1 0	0 0 17 40 25 15 3	0.0 0.0 8.5 10.0 8.3 7.5	0 0 0 0 0	2 0 16 14 18 15 3 0
UCONN at ALA WSU UNLV at BYU AFA at CSU at WYO UNM	2 0 2 4 3 2	0 0 17 40 25 15 3	0.0 0.0 8.5 10.0 8.3 7.5 3.0	0 0 0 0 0 0	2 0 16 14 18 15 3
UCONN at ALA WSU UNLV at BYU AFA at CSU at WYO UNM at UH	2 0 2 4 3 2 1 0 2	0 0 17 40 25 15 3 0 8	0.0 0.0 8.5 10.0 8.3 7.5 3.0 0.0 4.0	0 0 0 0 0 0	2 0 16 14 18 15 3 0 8
UCONN at ALA WSU UNLV at BYU AFA at CSU at WYO UNM at UH SJSU	2 0 2 4 3 2 1 0 2 0 2	0 0 17 40 25 15 3 0 8 0	0.0 0.0 8.5 10.0 8.3 7.5 3.0 0.0 4.0 0.0 7.5	0 0 0 0 0 0 0 0	2 0 16 14 18 15 3 0 8 0
UCONN at ALA WSU UNLV at BYU AFA at CSU at WYO UNM at UH SJSU at BSU	2 0 2 4 3 2 1 0 2 0 2	0 0 17 40 25 15 3 0 8 0	0.0 0.0 8.5 10.0 8.3 7.5 3.0 0.0 4.0 0.0 7.5 7.0	0 0 0 0 0 0 0 0	2 0 16 14 18 15 3 0 8 0 15 7
UCONN at ALA WSU UNLV at BYU AFA at CSU at WYO UNM at UH SJSU	2 0 2 4 3 2 1 0 2 0 2	0 0 17 40 25 15 3 0 8 0	0.0 0.0 8.5 10.0 8.3 7.5 3.0 0.0 4.0 0.0 7.5	0 0 0 0 0 0 0 0	2 0 16 14 18 15 3 0 8 0



32 - PAUL FITZGERALD DE • 6-3 • 240 • FR-RS

Idaho Falls, Idaho (Thunder Ridge HS)

CAR	EER S	STATS - L	DEFEN	ISE				
Year	G/GS	UA-AT-TT	TFL	Sack	INT	PB	FF	FR
2022	2/0	0-0-0	0.0-0	0.0-0	0-0	0	0	0
2023	7/7	12-11-23	4.5-24	4.0-23	0-0	0	1	0
TOTAL	. 9/7	12-11-23	4.5-24	4.0-23	0-0	0	1	0

CAREER HIGHS - DEFENSE

Tackles: 6, vs. Idaho State (9/9/23) TFL: 2.5, vs. Idaho State (9/9/23) Sacks: 2.0, vs. Idaho State (9/9/23) FF: 1, vs. Colorado State (10/7/23) QBH: 1, vs. Colorado State (10/7/23)

GAME	-BY-C	AME	DEFEN	ISE				
2023	G/GS	U-A-T	TFL	Sack	INT	PB	QH	F/R
at lowa	1/1	0-1-1	0.0-0	0.0-0	0	0	0	0/0
ISU	1/1	4-2-6	2.5-14	2.0-7	0	0	0	0/0
at AFA	1/1	1-2-3	0.0-0	0.0-0	0	0	0	0/0
JMU	1/1	2-1-3	0.0-0	0.0-0	0	0	0	0/0
at UCon	n 1/1	1-2-3	0.0-0	0.0-0	0	0	0	0/0
CSU	1/1	1-1-2	1.0-3	1.0-3	0	0	1	1/0
FS	1/1	3-2-5	1.0-7	1.0-7	0	0	0	0/0
at SJSU	0/0	0-0-0	0.0-0	0.0-0	0	0	0	0/0
at SDSU	0/0	0-0-0	0.0-0	0.0-0	0	0	0	0/0
NEV	0/0	0-0-0	0.0-0	0.0-0	0	0	0	0/0
BSU	0/0	0-0-0	0.0-0	0.0-0	0	0	0	0/0
at UNM	0/0	0-0-0	0.0-0	0.0-0	0	0	0	0/0
2022	G/GS	U-A-T	TFL	Sack	INT	PB	QH	F/R
UCONN	0/0	0-0-0	0.0-0	0.0-0	0	0	0	0/0
at ALA	1/0	0-0-0	0.0-0	0.0-0	0	0	0	0/0
WSU	0/0	0-0-0	0.0-0	0.0-0	0	0	0	0/0
UNLV	0/0	0-0-0	0.0-0	0.0-0	0	0	0	0/0
at BYU	0/0	0-0-0	0.0-0	0.0-0	0	0	0	0/0

AFA	0/0	0-0-0	0.0-0	0.0-0	0	0	0	0/0
at CSU	0/0	0-0-0	0.0-0	0.0-0	0	0	0	0/0
at WYO	0/0	0-0-0	0.0-0	0.0-0	0	0	0	0/0
UNM	0/0	0-0-0	0.0-0	0.0-0	0	0	0	0/0
at UH	1/0	0-0-0	0.0-0	0.0-0	0	0	0	0/0
SJSU	0/0	0-0-0	0.0-0	0.0-0	0	0	0	0/0
at BSU	0/0	0-0-0	0.0-0	0.0-0	0	0	0	0/0
vs. MEM	0/0	0-0-0	0.0-0	0.0-0	0	0	0	0/0



33 - MAX ALFORD

ILB • 6-1 • 235 • SO-1L Park City, Utah (Park City HS)

		4						
CAR	EER S	STATS - E	EFEN	SE				
Year	G/GS	UA-AT-TT	TFL	Sack	INT	PB	FF	FR
2022	13/4	24-16-40	4.0-9	0.0-0	0-0	0	0	0
2023	1/1	0-0-0	0.0-0	0.0-0	0-0	0	0	0
TOTAL	14/5	24-16-40	4.0-9	0.0-0	0-0	0	0	0

CAREER HIGHS - DEFENSE

Tackles: 9, vs. Memphis (12/27/22) TFLs: 2.0, vs. Memphis (12/27/22)

CAREER S	STATS - K	ICKO	F RET	URN:	5
Year	Ret	Yds	Avg	TD	LG
2022	1	11	11.0	0	11
2023	0	0	0.0	0	0
TOTAL	1	11	11.0	0	11

CAREER HIGHS - KICKOFF RETURNS

Returns: 1, vs. San José State (11/19/22) Yards: 11, vs. San José State (11/19/22) Long Return: 11, vs. San José State (11/19/22)

GAME	-BY-G	AME	DEFEN	ISE				
2023	G/GS	U-A-T	TFL	Sack	INT	PB	QH	F/R
at lowa	1/1	0-0-0	0.0-0	0.0-0	0	0	0	0/0
ISU	0/0	0-0-0	0.0-0	0.0-0	0	0	0	0/0
at AFA	0/0	0-0-0	0.0-0	0.0-0	0	0	0	0/0
JMU	0/0	0-0-0	0.0-0	0.0-0	0	0	0	0/0
at UCon	n 0/0	0-0-0	0.0-0	0.0-0	0	0	0	0/0
CSU	0/0	0-0-0	0.0-0	0.0-0	0	0	0	0/0
FS	0/0	0-0-0	0.0-0	0.0-0	0	0	0	0/0
at SJSU	0/0	0-0-0	0.0-0	0.0-0	0	0	0	0/0
at SDSU	0/0	0-0-0	0.0-0	0.0-0	0	0	0	0/0
NEV	0/0	0-0-0	0.0-0	0.0-0	0	0	0	0/0
BSU	0/0	0-0-0	0.0-0	0.0-0	0	0	0	0/0
at UNM	0/0	0-0-0	0.0-0	0.0-0	0	0	0	0/0
2022	G/GS	U-A-T	TFL	Sack	INT	PB	QH	F/R
UCONN	1/0	1-0-1	0.0-0	0.0-0	0	0	0	0/0
at ALA	1/0	1-0-1	0.0-0	0.0-0	0	0	0	0/0
WSU	1/0	1-0-1	0.0-0	0.0-0	0	0	0	0/0
UNLV	1/0	0-1-1	0.0-0	0.0-0	0	0	0	0/0
at BYU	1/0	1-0-1	0.0-0	0.0-0	0	0	0	0/0
AFA	1/0	0-0-0	0.0-0	0.0-0	0	0	0	0/0
at CSU	1/0	0-0-0	0.0-0	0.0-0	0	0	0	0/0
at WYO	1/0	4-2-6	0.0-0	0.0-0	0	0	0	0/0
UNM	1/0	4-4-8	1.5-6	0.0-0	0	0	0	0/0
at UH	1/1	1-0-1	0.0-0	0.0-0	0	0	0	0/0
SJSU	1/1	3-4-7	0.0-0	0.0-0	0	0	0	0/0
at BSU	1/1	2-2-4	0.0-0	0.0-0	0	0	0	0/0
vs. MEN	1 1/1	6-3-9	2.0-3	0.0-0	0	0	0	0/0



36 - DUSTEN RAMSEYER-BURDETT

S • 5-11 • 190 • SR-SQ Anahola, Hawaii (Kapaa HS) (Linfield College)

CARI	EER S	STATS - L	DEFEN	SE				
Year	G/GS	UA-AT-TT	TFL	Sack	INT	PB	FF	FR
2022	2/0	0-0-0	0.0-0	0.0-0	0-0	0	0	0
2023	0/0	0-0-0	0.0-0	0.0-0	0-0	0	0	0
TOTAL	2/0	0-0-0	0.0-0	0.0-0	0-0	0	0	0





CAREER HIGHS - DEFENSE

NA

GAME-I	B Y-0	AME	DEFEN	ISE				
2023 G	/GS	U-A-T	TFL	Sack	INT	PB	QH	F/R
at lowa	0/0	0-0-0	0.0-0	0.0-0	0	0	0	0/0
ISU	0/0	0-0-0	0.0-0	0.0-0	0	0	0	0/0
at AFA	0/0	0-0-0	0.0-0	0.0-0	0	0	0	0/0
JMU	0/0	0-0-0	0.0-0	0.0-0	0	0	0	0/0
at UConn	0/0	0-0-0	0.0-0	0.0-0	0	0	0	0/0
CSU	0/0	0-0-0	0.0-0	0.0-0	0	0	0	0/0
FS	0/0	0-0-0	0.0-0	0.0-0	0	0	0	0/0
at SJSU	0/0	0-0-0	0.0-0	0.0-0	0	0	0	0/0
at SDSU	0/0	0-0-0	0.0-0	0.0-0	0	0	0	0/0
NEV	0/0	0-0-0	0.0-0	0.0-0	0	0	0	0/0
BSU	0/0	0-0-0	0.0-0	0.0-0	0	0	0	0/0
at UNM	0/0	0-0-0	0.0-0	0.0-0	0	0	0	0/0
2022 G	/GS	U-A-T	TFL	Sack	INT	DD	011	E/D
2022 0	/ 43	U-A-1	ILL	Sack	IIV I	PB	QH	F/R
UCONN	0/0	0-0-0	0.0-0	0.0-0	0	0	0	0/0
UCONN	0/0	0-0-0	0.0-0	0.0-0	0	0	0	0/0
UCONN at ALA	0/0	0-0-0 0-0-0	0.0-0	0.0-0	0	0	0	0/0
UCONN at ALA WSU	0/0 0/0 0/0	0-0-0 0-0-0 0-0-0	0.0-0 0.0-0 0.0-0	0.0-0 0.0-0 0.0-0	0 0	0 0	0 0	0/0 0/0 0/0
UCONN at ALA WSU UNLV	0/0 0/0 0/0 0/0	0-0-0 0-0-0 0-0-0 0-0-0	0.0-0 0.0-0 0.0-0 0.0-0	0.0-0 0.0-0 0.0-0 0.0-0	0 0 0	0 0 0	0 0 0	0/0 0/0 0/0 0/0
UCONN at ALA WSU UNLV at BYU	0/0 0/0 0/0 0/0 0/0	0-0-0 0-0-0 0-0-0 0-0-0 0-0-0	0.0-0 0.0-0 0.0-0 0.0-0 0.0-0	0.0-0 0.0-0 0.0-0 0.0-0 0.0-0	0 0 0 0	0 0 0 0	0 0 0 0	0/0 0/0 0/0 0/0 0/0
UCONN at ALA WSU UNLV at BYU AFA	0/0 0/0 0/0 0/0 0/0 0/0 0/0	0-0-0 0-0-0 0-0-0 0-0-0 0-0-0 0-0-0	0.0-0 0.0-0 0.0-0 0.0-0 0.0-0 0.0-0	0.0-0 0.0-0 0.0-0 0.0-0 0.0-0	0 0 0 0	0 0 0 0 0	0 0 0 0 0	0/0 0/0 0/0 0/0 0/0 0/0
UCONN at ALA WSU UNLV at BYU AFA at CSU	0/0 0/0 0/0 0/0 0/0 0/0 0/0 0/0	0-0-0 0-0-0 0-0-0 0-0-0 0-0-0 0-0-0	0.0-0 0.0-0 0.0-0 0.0-0 0.0-0 0.0-0 0.0-0	0.0-0 0.0-0 0.0-0 0.0-0 0.0-0 0.0-0	0 0 0 0 0	0 0 0 0 0	0 0 0 0 0 0	0/0 0/0 0/0 0/0 0/0 0/0 0/0
UCONN at ALA WSU UNLV at BYU AFA at CSU at WYO UNM at UH	0/0 0/0 0/0 0/0 0/0 0/0 0/0 0/0	0-0-0 0-0-0 0-0-0 0-0-0 0-0-0 0-0-0 0-0-0	0.0-0 0.0-0 0.0-0 0.0-0 0.0-0 0.0-0 0.0-0 0.0-0	0.0-0 0.0-0 0.0-0 0.0-0 0.0-0 0.0-0 0.0-0	0 0 0 0 0 0	0 0 0 0 0 0	0 0 0 0 0 0	0/0 0/0 0/0 0/0 0/0 0/0 0/0 0/0
UCONN at ALA WSU UNLV at BYU AFA at CSU at WYO UNM	0/0 0/0 0/0 0/0 0/0 0/0 0/0 0/0 0/0	0-0-0 0-0-0 0-0-0 0-0-0 0-0-0 0-0-0 0-0-0 0-0-0	0.0-0 0.0-0 0.0-0 0.0-0 0.0-0 0.0-0 0.0-0 0.0-0	0.0-0 0.0-0 0.0-0 0.0-0 0.0-0 0.0-0 0.0-0 0.0-0	0 0 0 0 0 0	0 0 0 0 0 0	0 0 0 0 0 0 0	0/0 0/0 0/0 0/0 0/0 0/0 0/0 0/0 0/0
UCONN at ALA WSU UNLV at BYU AFA at CSU at WYO UNM at UH	0/0 0/0 0/0 0/0 0/0 0/0 0/0 0/0 0/0 0/0	0-0-0 0-0-0 0-0-0 0-0-0 0-0-0 0-0-0 0-0-0 0-0-0	0.0-0 0.0-0 0.0-0 0.0-0 0.0-0 0.0-0 0.0-0 0.0-0 0.0-0	0.0-0 0.0-0 0.0-0 0.0-0 0.0-0 0.0-0 0.0-0 0.0-0 0.0-0	0 0 0 0 0 0 0	0 0 0 0 0 0 0	0 0 0 0 0 0 0 0	0/0 0/0 0/0 0/0 0/0 0/0 0/0 0/0 0/0



40 - GAVIN BARTHIEL ILB • 6-0 • 225 • SO-TR Lakeland, Florida (Lake Gibson HS)

CAREER STATS - DEFENSE

Year	G/GS U	A-AT-TT	TFL	Sack	INT	PB	FF	FR
2022	5/0	0-0-0	0.0-0	0.0-0	0-0	0	0	0
2023	7/1	4-7-11	2.0-12	1.0-10	0-0	1	0	0
TOTAL	12/1	4-7-11	2.0-12	1.0-10	0-0	1	0	0

(Washington State)

CAREER HIGHS - DEFENSE

Tackles: 3, vs. three opponents TFL: 1.0, at Iowa (9/2/23) Sacks: 1.0, at Iowa (9/2/23) PBU: 1, vs. Idaho State (9/9/23)

GAME-	BY-C	SAME	DEFER	ISE				
2023 G	G/GS	U-A-T	TFL	Sack	INT	PB	ΩН	F/R
at lowa	1/1	3-0-3	1.0-10	1.0-10	0	0	0	0/0
ISU	1/0	1-2-3	0.5-1	0.0-0	0	1	0	0/0
at AFA	1/0	0-1-1	0.0-0	0.0-0	0	0	0	0/0
JMU	1/0	0-0-0	0.0-0	0.0-0	0	0	0	0/0
at UConn	1/1	0-3-3	0.5-1	0.0-0	0	0	0	0/0
CSU	1/0	0-0-0	0.0-0	0.0-0	0	0	0	0/0
FS	1/0	0-1-1	0.0-0	0.0-0	0	0	0	0/0
at SJSU	0/0	0-0-0	0.0-0	0.0-0	0	0	0	0/0
at SDSU	0/0	0-0-0	0.0-0	0.0-0	0	0	0	0/0
NEV	0/0	0-0-0	0.0-0	0.0-0	0	0	0	0/0
BSU	0/0	0-0-0	0.0-0	0.0-0	0	0	0	0/0
at UNM	0/0	0-0-0	0.0-0	0.0-0	0	0	0	0/0



41 - MAKA TU'AKOI DE • 6-5 • 210 • SO-TR West Jordan, Utah (Alta HS) (Independence CC)

CAREER STATS - DEFENSE

 Year
 G/GS
 UA-AT-TT
 TFL
 Sack
 INT
 PB
 FF
 FR

 2023
 1/0
 1-0-1
 0.0-0
 0.0-0
 0-0
 0
 0
 0
 0
 0

CAREER HIGHS - DEFENSE

Tackles: 1, vs. Idaho State (9/9/23)

GAME-	GAME-BY-GAME DEFENSE								
2023	G/GS	U-A-T	TFL	Sack	INT	PB	QH	F/R	
at lowa	0/0	0-0-0	0.0-0	0.0-0	0	0	0	0/0	
ISU	1/0	1-0-1	0.0-0	0.0-0	0	0	0	0/0	
at AFA	0/0	0-0-0	0.0-0	0.0-0	0	0	0	0/0	
JMU	0/0	0-0-0	0.0-0	0.0-0	0	0	0	0/0	
at UConn	0/0	0-0-0	0.0-0	0.0-0	0	0	0	0/0	
CSU	0/0	0-0-0	0.0-0	0.0-0	0	0	0	0/0	
FS	0/0	0-0-0	0.0-0	0.0-0	0	0	0	0/0	
at SJSU	0/0	0-0-0	0.0-0	0.0-0	0	0	0	0/0	
at SDSU	0/0	0-0-0	0.0-0	0.0-0	0	0	0	0/0	
NEV	0/0	0-0-0	0.0-0	0.0-0	0	0	0	0/0	
BSU	0/0	0-0-0	0.0-0	0.0-0	0	0	0	0/0	
at UNM	0/0	0-0-0	0.0-0	0.0-0	0	0	0	0/0	



42 - JOHN WARD DE • 6-4 • 245 • JR-1L Palmdale, California (Palmdale HS) (UCLA)

CARE	ER S	TATS - L	DEFEN	SE				
Year	G/GS	UA-AT-TT	TFL	Sack	INT	PB	FF	FR
2019	2/0	0-0-0	0.0-0	0.0-0	0-0	0	0	0
2020	0/0	0-0-0	0.0-0	0.0-0	0-0	0	0	0
2021	1/0	0-0-0	0.0-0	0.0-0	0-0	0	0	0
2022	10/0	3-7-10	3.0-4	0.0-0	0-0	0	0	0
2023	7/0	4-7-11	2.0-6	0.0-0	0-0	0	0	0
TOTAL	20/0	7-14-21	5.0.10	0.0-0	0-0	0	0	0

CAREER HIGHS - DEFENSE

Tackles: 3, vs. two opponents TFL: 1.5, at Colorado State (10/15/22) QBH: 1, vs. two opponents

GAME-	3 Y-C	AME	DEFEN	ISE				
	/GS	U-A-T	TFL	Sack	INT	PB	QH	F/R
at lowa	1/0	1-0-1	1.0-4	0.0-0	0	0	0	0/0
ISU	1/0	0-1-1	0.0-0	0.0-0	0	0	0	0/0
at AFA	1/0	1-1-2	0.0-0	0.0-0	0	0	0	0/0
JMU	1/0	0-2-2	0.0-0	0.0-0	0	0	1	0/0
at UConn	1/0	0-1-1	0.0-0	0.0-0	0	0	0	0/0
CSU	1/0	1-1-2	0.0-0	0.0-0	0	0	0	0/0
FS	1/0	1-1-2	1.0-2	0.0-0	0	0	1	0/0
at SJSU	0/0	0-0-0	0.0-0	0.0-0	0	0	0	0/0
at SDSU	0/0	0-0-0	0.0-0	0.0-0	0	0	0	0/0
NEV	0/0	0-0-0	0.0-0	0.0-0	0	0	0	0/0
BSU	0/0	0-0-0	0.0-0	0.0-0	0	0	0	0/0
at UNM	0/0	0-0-0	0.0-0	0.0-0	0	0	0	0/0
2022 G	/GS	U-A-T	TFL	Sack	INT	РΒ	QΗ	F/R
2022 G UCONN	/ GS	U-A-T 0-0-0	TFL 0.0-0	Sack 0.0-0	INT 0	PB 0	QH 0	F/R 0/0
UCONN	1/0	0-0-0	0.0-0	0.0-0	0	0	0	0/0
UCONN at ALA	1/0	0-0-0 1-1-2	0.0-0	0.0-0 0.0-0	0	0	0	0/0
UCONN at ALA WSU	1/0 1/0 1/0	0-0-0 1-1-2 0-0-0	0.0-0 1.0-2 0.0-0	0.0-0 0.0-0 0.0-0	0 0	0 0	0 0	0/0 0/0 0/0
UCONN at ALA WSU UNLV	1/0 1/0 1/0 1/0	0-0-0 1-1-2 0-0-0 0-1-1	0.0-0 1.0-2 0.0-0 0.5-1	0.0-0 0.0-0 0.0-0 0.0-0	0 0 0	0 0 0	0 0 0	0/0 0/0 0/0 0/0
UCONN at ALA WSU UNLV at BYU	1/0 1/0 1/0 1/0 1/0 0/0	0-0-0 1-1-2 0-0-0 0-1-1 0-0-0	0.0-0 1.0-2 0.0-0 0.5-1 0.0-0	0.0-0 0.0-0 0.0-0 0.0-0 0.0-0	0 0 0 0	0 0 0 0	0 0 0 0	0/0 0/0 0/0 0/0 0/0
UCONN at ALA WSU UNLV at BYU AFA	1/0 1/0 1/0 1/0 1/0 0/0 1/0	0-0-0 1-1-2 0-0-0 0-1-1 0-0-0 0-1-1	0.0-0 1.0-2 0.0-0 0.5-1 0.0-0 0.0-0	0.0-0 0.0-0 0.0-0 0.0-0 0.0-0	0 0 0 0 0	0 0 0 0 0	0 0 0 0 0	0/0 0/0 0/0 0/0 0/0 0/0
UCONN at ALA WSU UNLV at BYU AFA at CSU	1/0 1/0 1/0 1/0 1/0 0/0 1/0 1/0	0-0-0 1-1-2 0-0-0 0-1-1 0-0-0 0-1-1 0-3-3	0.0-0 1.0-2 0.0-0 0.5-1 0.0-0 0.0-0 1.5-1	0.0-0 0.0-0 0.0-0 0.0-0 0.0-0 0.0-0	0 0 0 0 0	0 0 0 0 0	0 0 0 0 0 0	0/0 0/0 0/0 0/0 0/0 0/0 0/0
UCONN at ALA WSU UNLV at BYU AFA at CSU at WYO	1/0 1/0 1/0 1/0 1/0 0/0 1/0 1/0 1/0	0-0-0 1-1-2 0-0-0 0-1-1 0-0-0 0-1-1 0-3-3 2-1-3	0.0-0 1.0-2 0.0-0 0.5-1 0.0-0 0.0-0 1.5-1 0.0-0	0.0-0 0.0-0 0.0-0 0.0-0 0.0-0 0.0-0 0.0-0	0 0 0 0 0 0	0 0 0 0 0 0	0 0 0 0 0 0	0/0 0/0 0/0 0/0 0/0 0/0 0/0 0/0
UCONN at ALA WSU UNLV at BYU AFA at CSU at WYO UNM at UH SJSU	1/0 1/0 1/0 1/0 1/0 0/0 1/0 1/0 1/0 1/0	0-0-0 1-1-2 0-0-0 0-1-1 0-0-0 0-1-1 0-3-3 2-1-3 0-0-0	0.0-0 1.0-2 0.0-0 0.5-1 0.0-0 0.0-0 1.5-1 0.0-0 0.0-0	0.0-0 0.0-0 0.0-0 0.0-0 0.0-0 0.0-0 0.0-0 0.0-0	0 0 0 0 0 0 0	0 0 0 0 0 0	0 0 0 0 0 0 0	0/0 0/0 0/0 0/0 0/0 0/0 0/0 0/0
UCONN at ALA WSU UNLV at BYU AFA at CSU at WYO UNM at UH	1/0 1/0 1/0 1/0 1/0 0/0 1/0 1/0 1/0 1/0	0-0-0 1-1-2 0-0-0 0-1-1 0-0-0 0-1-1 0-3-3 2-1-3 0-0-0 0-0-0	0.0-0 1.0-2 0.0-0 0.5-1 0.0-0 0.0-0 1.5-1 0.0-0 0.0-0	0.0-0 0.0-0 0.0-0 0.0-0 0.0-0 0.0-0 0.0-0 0.0-0 0.0-0	0 0 0 0 0 0 0	0 0 0 0 0 0 0	0 0 0 0 0 0 0 0	0/0 0/0 0/0 0/0 0/0 0/0 0/0 0/0 0/0



43 - KADEN JOLLEY DE • 6-1 • 245 • JR-SQ Fruita, Colorado (Fruita HS)

CAREER STATS - DEFENSE

 Year
 G/GS
 UA-AT-TT
 TFL
 Sack
 INT
 PB
 FF
 FR

 2023
 1/0
 0-0-0
 0.0-0
 0.0-0
 0-0
 0
 0
 0
 0
 0

CAREER HIGHS - DEFENSE

NA

GAME	-BY-C	AME	DEFEN	ISE				
2023	G/GS	U-A-T	TFL	Sack	INT	PB	QH	F/R
at lowa	0/0	0-0-0	0.0-0	0.0-0	0	0	0	0/0
ISU	1/0	0-0-0	0.0-0	0.0-0	0	0	0	0/0
at AFA	0/0	0-0-0	0.0-0	0.0-0	0	0	0	0/0
JMU	0/0	0-0-0	0.0-0	0.0-0	0	0	0	0/0
at UCon	n 0/0	0-0-0	0.0-0	0.0-0	0	0	0	0/0
CSU	0/0	0-0-0	0.0-0	0.0-0	0	0	0	0/0
FS	0/0	0-0-0	0.0-0	0.0-0	0	0	0	0/0
at SJSU	0/0	0-0-0	0.0-0	0.0-0	0	0	0	0/0
at SDSU	0/0	0-0-0	0.0-0	0.0-0	0	0	0	0/0
NEV	0/0	0-0-0	0.0-0	0.0-0	0	0	0	0/0
BSU	0/0	0-0-0	0.0-0	0.0-0	0	0	0	0/0
at UNM	0/0	0-0-0	0.0-0	0.0-0	0	0	0	0/0



44 - BO MAILE DT • 6-2 • 280 • SO-1L South Jordan, Utah (Bingham HS)

CAREER STATS - DEFENSE								
Year	G/GS	UA-AT-TT	TFL	Sack	INT	PB	FF	FR
2022	11/0	5-2-7	1.0-1	1.0-1	0-0	0	0	0
2023	7/0	5-5-10	0.0-0	0.0-0	0-0	0	0	0
TOTAL	18/0	10-7-24	1.0-1	1.0-1	0-0	0	0	0

CAREER HIGHS - DEFENSE

Tackles: 3, at Iowa (9/2/23) TFL: 1.0, vs. San José State (11/19/22) Sacks: 1.0, vs. San José State (11/19/22)

GAME-BY-GAME DEFENSE								
2023	G/GS	U-A-T	TFL	Sack	INT	PB	QH	F/R
at lowa	1/0	2-1-3	0.0-0	0.0-0	0	0	0	0/0
ISU	1/0	0-1-1	0.0-0	0.0-0	0	0	0	0/0
at AFA	1/0	1-0-1	0.0-0	0.0-0	0	0	0	0/0
JMU	1/0	1-0-1	0.0-0	0.0-0	0	0	0	0/0
at UCon	n 1/0	0-1-1	0.0-0	0.0-0	0	0	0	0/0
CSU	1/0	0-0-0	0.0-0	0.0-0	0	0	0	0/0
FS	1/0	1-2-3	0.0-0	0.0-0	0	0	0	0/0
at SJSU	0/0	0-0-0	0.0-0	0.0-0	0	0	0	0/0
at SDSU	0/0	0-0-0	0.0-0	0.0-0	0	0	0	0/0
NEV	0/0	0-0-0	0.0-0	0.0-0	0	0	0	0/0
BSU	0/0	0-0-0	0.0-0	0.0-0	0	0	0	0/0
at UNM	0/0	0-0-0	0.0-0	0.0-0	0	0	0	0/0
2022	G/GS	U-A-T	TFL	Sack	INT	PB	QH	F/R
UCONN	0/0	0-0-0	0.0-0	0.0-0	0	0	0	0/0
at ALA	1/0	1-0-1	0.0-0	0.0-0	0	0	0	0/0
WSU	1/0	0-0-0	0.0-0	0.0-0	0	0	0	0/0
UNLV	1/0	0-0-0	0.0-0	0.0-0	0	0	0	0/0
at BYU	1/0	0-0-0	0.0-0	0.0-0	0	0	0	0/0
AFA	1/0	1-0-1	0.0-0	0.0-0	0	0	0	0/0
at CSU	0/0	0-0-0	0.0-0	0.0-0	0	0	0	0/0
at WYO	1/0	0-0-0	0.0-0	0.0-0	0	0	0	0/0
UNM	1/0	0-0-0	0.0-0	0.0-0	0	0	0	0/0
at UH	1/0	1-1-2	0.0-0	0.0-0	0	0	0	0/0
SJSU	1/0	1-1-2	1.0-1	1.0-1	0	0	0	0/0
at BSU	1/0	1-0-1	0.0-0	0.0-0	0	0	0	0/0
vs. MEN	1 1/0	0-0-0	0.0-0	0.0-0	0	0	0	0/0



45 - ENOKA MIGAO DE • 6-4 • 255 • SO-1L Temecula, California (Chaparral HS)

CAREER STATS - DEFENSE

 Year
 G/GS UA-AT-TT
 TFL
 Sack
 INT
 PB
 FF
 FR

 2022
 7/0
 1-2-3
 0.0-0
 0.0-0
 0
 0
 0
 0
 0
 0
 0
 0
 0
 0
 0
 0
 0
 0
 0
 0
 0
 0
 0
 0
 0
 0
 0
 0
 0
 0
 0
 0
 0
 0
 0
 0
 0
 0
 0
 0
 0
 0
 0
 0
 0
 0
 0
 0
 0
 0
 0
 0
 0
 0
 0
 0
 0
 0
 0
 0
 0
 0
 0
 0
 0
 0
 0
 0
 0
 0
 0
 0
 0
 0
 0
 0
 0
 0
 0
 0
 0
 0
 0
 0
 0
 0
 0
 0
 0
 0
 0
 0
 0
 0
 0</td

CAREER HIGHS - DEFENSE

Tackles: 3, vs. two opponents TFL: 0.5, vs. Colorado State (10/7/23) QBH: 1, vs. Colorado State (10/7/23)





GAME-	BY-G	SAME	DEFEN	ISE				
2023 (G/GS	U-A-T	TFL	Sack	INT	PB	QH	F/R
at lowa	1/1	1-0-1	0.0-0	0.0-0	0	0	0	0/0
ISU	1/0	0-2-2	0.0-0	0.0-0	0	0	0	0/0
at AFA	1/0	1-0-1	0.0-0	0.0-0	0	0	0	0/0
JMU	1/0	0-0-0	0.0-0	0.0-0	0	0	0	0/0
at UConr	1/1	1-2-3	0.0-0	0.0-0	0	0	0	0/0
CSU	1/0	1-2-3	0.5-1	0.0-0	0	0	1	0/0
FS	0/0	0-0-0	0.0-0	0.0-0	0	0	0	0/0
at SJSU	0/0	0-0-0	0.0-0	0.0-0	0	0	0	0/0
at SDSU	0/0	0-0-0	0.0-0	0.0-0	0	0	0	0/0
NEV	0/0	0-0-0	0.0-0	0.0-0	0	0	0	0/0
BSU	0/0	0-0-0	0.0-0	0.0-0	0	0	0	0/0
at UNM	0/0	0-0-0	0.0-0	0.0-0	0	0	0	0/0
2022 (G/GS	U-A-T	TFL	Sack	INT	PB	QH	F/R
UCONN	1/0	0-0-0	0.0-0	0.0-0	0	0	0	0/0
at ALA	1/0	1-0-1	0.0-0	0.0-0	0	0	0	0/0
WSU	1/0	0-0-0	0.0-0	0.0-0	0	0	0	0/0
UNLV	1/0	0-1-1	0.0-0	0.0-0	0	0	0	0/0
at BYU	0/0	0-0-0	0.0-0	0.0-0	0	0	0	0/0
AFA	1/0	0-1-1	0.0-0	0.0-0	0	0	0	0/0
at CSU	0/0	0-0-0	0.0-0	0.0-0	0	0	0	0/0
at WYO	1/0	0-0-0	0.0-0	0.0-0	0	0	0	0/0
UNM	0/0	0-0-0	0.0-0	0.0-0	0	0	0	0/0
at UH	1/0	0-0-0	0.0-0	0.0-0	0	0	0	0/0
SJSU	0/0	0-0-0	0.0-0	0.0-0	0	0	0	0/0
at BSU	0/0	0-0-0	0.0-0	0.0-0	0	0	0	0/0
vs. MEM	0/0	0-0-0	0.0-0	0.0-0	0	0	0	0/0



47 - RYAN MARKS P/PK • 5-11 • 215 • FR-RS Farmington, Utah (Farmington HS)

CARE	ER ST	'ATS -	PUNT	5			
Year	GP	No.	Yds	Avg	LG	50+	120
2022	2	5	207	11 /	16	Λ	2

CAREER HIGHS - PUNTS

Punts: 4, vs. Fresno State (10/13/23) Avg: 41.8, vs. Fresno State (10/13/23) Long: 46, vs. Fresno State (10/13/23) 120: 2, vs. Fresno State (10/13/23)

CAREER STATS - KICKOFFS								
Year	GP	No.	Yds	Avg	TB			
2023	3	3	194	64.7	0			

CAREER HIGHS - KICKOFFS Kickoffs: 3, vs. Idaho State (9/9/23)

Avg: 64.7, vs. Idaho State (9/9/23)

GAME-BY-GAM	IE PUN	ITING			
2023	No.	Yds	Avg	LG	120
at lowa	0	0	0.0	0	0
ISU	0	0	0.0	0	0
at AFA	0	0	0.0	0	0
JMU	0	0	0.0	0	0
at UConn	0	0	0.0	0	0
CSU	1	40	40.0	40	0
FS	4	167	41.8	46	2
at SJSU	0	0	0.0	0	0
at SDSU	0	0	0.0	0	0
NEV	0	0	0.0	0	0
BSU	0	0	0.0	0	0
at UNM	0	0	0.0	0	0

GAME-BY-G	AME KI	CKOFFS	5		
2023	No	Yds	Avg	TB	OB
at lowa	0	0	0.0	0	0
ISU	3	194	64.7	0	0
at AFA	0	0	0.0	0	0
JMU	0	0	0.0	0	0
at UConn	0	0	0.0	0	0
CSU	0	0	0.0	0	0

FS	0	0	0.0	0	0
at SJSU	0	0	0.0	0	0
at SDSU	0	0	0.0	0	0
NEV	0	0	0.0	0	0
BSU	0	0	0.0	0	0
at UNM	0	0	0.0	0	0



48 - SENI TUIAKI DT • 6-1 • 280 • SO-1L Salt Lake City, Utah (East HS)

CAR	EER S	STATS - C	EFEN	SE				
Year	G/GS	UA-AT-TT	TFL	Sack	INT	PB	FF	FR
2021	3/0	0-2-2	0.0-0	0.0-0	0-0	0	0	0
2022	4/1	5-10-15	2.5-5	0.0-0	0-0	1	0	0
2023	7/7	7-5-12	2.5-2	0.0-0	0-0	1	0	1
TOTAL	14/8	12-17-29	5.0-7	0.0-0	0-0	2	0	1

CAREER HIGHS - DEFENSE

Tackles: 8, vs. Weber State (9/10/22) TFL: 1.0, vs. three opponents FR: 1, vs. Colorado State (10/7/23) QBH: 2, vs. Colorado State (10/7/23)

GAME-	RV-C	:AME	DEFEN	ISE				
_	/GS	U-A-T	TFL		INT	PB	QH	F/R
at lowa	1/1	1-0-1	1.0-1	0.0-0	0	1	0	0/0
ISU	1/1	0-1-1	0.5-0	0.0-0	0	0	0	0/0
at AFA	1/1	2-0-2	0.0-0	0.0-0	0	0	0	0/0
JMU	1/1	1-0-1	1.0-1	0.0-0	0	0	0	0/0
at UConn	1/1	1-2-3	0.0-0	0.0-0	0	0	0	0/0
CSU	1/1	1-1-2	0.0-0	0.0-0	0	0	2	0/1
FS	1/1	1-1-2	0.0-0	0.0-0	0	0	0	0/0
at SJSU	0/0	0-0-0	0.0-0	0.0-0	0	0	0	0/0
at SDSU	0/0	0-0-0	0.0-0	0.0-0	0	0	0	0/0
NEV	0/0	0-0-0	0.0-0	0.0-0	0	0	0	0/0
BSU	0/0	0-0-0	0.0-0	0.0-0	0	0	0	0/0
at UNM	0/0	0-0-0	0.0-0	0.0-0	0	0	0	0/0
2022	G/GS	U-A-T	TFL	Sack	INT	PB	QH	F/R
UCONN	1/0	0-2-2	1.0-2	0.0-0	0	1	0	0/0
at ALA	1/0	2-0-2	1.0-2	0.0-0	0	0	0	0/0
WSU	1/0	2-6-8	0.5-1	0.0-0	0	0	0	0/0
UNLV	1/1	1-2-3	0.0-0	0.0-0	0	0	0	0/0
at BYU	0/0	0-0-0	0.0-0	0.0-0	0	0	0	0/0
AFA	0/0	0-0-0	0.0-0	0.0-0	0	0	0	0/0
at CSU	0/0	0-0-0	0.0-0	0.0-0	0	0	0	0/0
at WYO	0/0	0-0-0	0.0-0	0.0-0	0	0	0	0/0
UNM	0/0	0-0-0	0.0-0	0.0-0	0	0	0	0/0
at UH	0/0	0-0-0	0.0-0	0.0-0	0	0	0	0/0
SJSU	0/0	0-0-0	0.0-0	0.0-0	0	0	0	0/0
at BSU	0/0	0-0-0	0.0-0	0.0-0	0	0	0	0/0
vs. MEM	0/0	0-0-0	0.0-0	0.0-0	0	0	0	0/0
	GS/	U-A-T	TFL	Sack	INT	PB	QH	F/R
at WSU	0/0	0-0-0	0.0-0	0.0-0	0	0	0	0/0
UND	1/0	0-1-1	0.0-0	0.0-0	0	0	0	0/0
at AFA	0/0	0-0-0	0.0-0	0.0-0	0	0	0	0/0
BSU	0/0	0-0-0	0.0-0	0.0-0	0	0	0	0/0
BYU	0/0	0-0-0	0.0-0	0.0-0	0	0	0	0/0
at UNLV	1/0	0-0-0	0.0-0	0.0-0	0	0	0	0/0
CSU	0/0	0-0-0	0.0-0	0.0-0	0	0	0	0/0
UH	0/0	0-0-0	0.0-0	0.0-0	0	0	0	0/0
at NMSU	0/0	0-0-0	0.0-0	0.0-0	0	0	0	0/0
at SJSU	0/0	0-0-0	0.0-0	0.0-0	0	0	0	0/0
WYO	0/0	0-0-0	0.0-0	0.0-0	0	0	0	0/0
at UNM at SDSU	1/0	0-1-1	0.0-0	0.0-0	0	0	0	0/0
		0-0-0	0.0-0	0.0-0		0		
vs. OSU	0/0	0-0-0	0.0-0	0.0-0	0	0	0	0/0



49 - JACOB GARCIA LS • 6-0 • 250 • JR-2L Anaheim, California (Servite HS)

	111							
CAR	ER S	STATS - L	DEFEN	SE				
Year	G/GS	UA-AT-TT	TFL	Sack	INT	PB	FF	FR
2021	14/0	0-0-0	0.0-0	0.0-0	0-0	0	0	0
2022	13/0	0-1-1	0.0-0	0.0-0	0-0	0	0	0
2023	7/0	1-0-1	0.0-0	0.0-0	0-0	0	0	0
TOTAL	34/0	1-1-2	0.0-0	0.0-0	0-0	0	0	0

CAREER HIGHS - DEFENSE

Tackles: 1, vs. two opponents

2023 G/GS U-A-T TFL Sack INT PB QH F/R at lowa 1/0 0-0-0 0.0-0 0.0-0 0	GAME-	3 Y-C	AME	DEFEN	ISE				
ISU						INT	PB	QH	F/R
at AFA 1/0 0-0-0 0.0-0 0.0-0 0 0 0 0/0 JMU 1/0 0-0-0 0.0-0 0.0-0 0 0 0 0/0 at UConn 1/0 0-0-0 0.0-0 0.0-0 0 0 0 0/0 CSU 1/0 1-0-1 0.0-0 0.0-0 0 0 0 0/0 FS 1/0 0-0-0 0.0-0 0.0-0 0 0 0 0/0 at SJSU 0/0 0-0-0 0.0-0 0.0-0 0 0 0/0 NEV 0/0 0-0-0 0.0-0 0.0-0 0 0 0/0 BSU 0/0 0-0-0 0.0-0 0.0-0 0 0 0/0 at UNM 0/0 0-0-0 0.0-0 0.0-0 0 0 0/0 2022 G/GS U-A-T TFL Sack INT PB QH F/R UCONN	at lowa	1/0	0-0-0	0.0-0	0.0-0	0	0	0	0/0
JMU 1/0 0-0-0 0.0-0 0.0-0 0 0 0 0 0/0 at UConn 1/0 0-0-0 0.0-0 0.0-0 0.0-0 0 0 0 0/0 CSU 1/0 1-0-1 0.0-0 0.0-0 0.0-0 0 0 0 0/0 FS 1/0 0-0-0 0.0-0 0.0-0 0 0 0 0 0/0 FS 1/0 0-0-0 0.0-0 0.0-0 0 0 0 0 0/0 At SJSU 0/0 0-0-0 0.0-0 0.0-0 0 0 0 0 0/0 At SJSU 0/0 0-0-0 0.0-0 0.0-0 0 0 0 0 0/0 NEV 0/0 0-0-0 0.0-0 0.0-0 0 0 0 0 0/0 NEV 0/0 0-0-0 0.0-0 0.0-0 0 0 0 0 0/0 At UNM 0/0 0-0-0 0.0-0 0.0-0 0 0 0 0 0/0 At UNM 0/0 0-0-0 0.0-0 0.0-0 0 0 0 0 0/0 At UNM 0/0 0-0-0 0.0-0 0.0-0 0 0 0 0 0/0 At UNM 0/0 0-0-0 0.0-0 0.0-0 0 0 0 0 0/0 At UNM 0/0 0-0-0 0.0-0 0.0-0 0 0 0 0 0/0 At UNM 0/0 0-0-0 0.0-0 0.0-0 0 0 0 0 0/0 At ALA 1/0 0-0-0 0.0-0 0.0-0 0 0 0 0 0 0/0 At ALA 1/0 0-0-0 0.0-0 0.0-0 0 0 0 0 0/0 At ALA 1/0 0-0-0 0.0-0 0.0-0 0 0 0 0 0 0/0 At ALA 1/0 0-0-0 0.0-0 0.0-0 0 0 0 0 0 0/0 At ALA 1/0 0-0-0 0.0-0 0.0-0 0 0 0 0 0 0/0 At ALA 1/0 0-0-0 0.0-0 0.0-0 0 0 0 0 0 0/0 At ALA 1/0 0-0-0 0.0-0 0.0-0 0 0 0 0 0 0/0 At ALA 1/0 0-0-0 0.0-0 0.0-0 0 0 0 0 0 0/0 At ALA 1/0 0-0-0 0.0-0 0.0-0 0 0 0 0 0 0/0 At ALA 1/0 0-0-0 0.0-0 0.0-0 0 0 0 0 0 0/0 At ALA 1/0 0-0-0 0.0-0 0.0-0 0 0 0 0 0 0/0 At ALA 1/0 0-0-0 0.0-0 0.	ISU	1/0	0-0-0	0.0-0	0.0-0	0	0	0	0/0
at UConn 1/0 0-0-0 0.0-0 0.0-0 0.0-0 0.0-0 0 <th< td=""><td>at AFA</td><td>1/0</td><td>0-0-0</td><td>0.0-0</td><td>0.0-0</td><td>0</td><td>0</td><td>0</td><td>0/0</td></th<>	at AFA	1/0	0-0-0	0.0-0	0.0-0	0	0	0	0/0
CSU 1/0 1-0-1 0.0-0 0.0-0 0	JMU	1/0	0-0-0	0.0-0	0.0-0	0	0	0	0/0
FS 1/0 0-0-0 0.0-0 0.0-0 0 0 0 0 0/0 at SJSU 0/0 0-0-0 0.0-0 0.0-0 0.0-0 0 0 0 0/0 at SDSU 0/0 0-0-0 0.0-0 0.0-0 0.0-0 0 0 0 0/0 NEV 0/0 0-0-0 0.0-0 0.0-0 0.0-0 0 0 0 0/0 BSU 0/0 0-0-0 0.0-0 0.0-0 0.0-0 0 0 0 0/0 BSU 0/0 0-0-0 0.0-0 0.0-0 0.0-0 0 0 0 0/0 BSU 0/0 0-0-0 0.0-0 0.0-0 0.0-0 0 0 0 0/0 BSU 0/0 0-0-0 0.0-0 0.0-0 0.0-0 0 0 0 0/0 BSU 0/0 0-0-0 0.0-0 0.0-0 0 0 0 0/0 0/0 at UNM 0/0 0-0-0 0.0-0 0.0-0 0.0-0 0 0 0 0/0 0/0 at ALA 1/0 0-0-0 0.0-0 0.0-0 0 0 0 0 0/0 BSU 1/0 0-0-0 0.0-0 0.0-0 0 0 0 0 0/0 0/0 BSU 1/0 0-0-0 0.0-0 0.0-0 0 0 0 0 0/0 0/0 0/0 0/0 0/0 0/0 0/0	at UConn	1/0	0-0-0	0.0-0	0.0-0	0	0	0	0/0
at SJSU 0/0 0-0-0 0.0-0 <td< td=""><td>CSU</td><td>1/0</td><td>1-0-1</td><td>0.0-0</td><td>0.0-0</td><td>0</td><td>0</td><td>0</td><td>0/0</td></td<>	CSU	1/0	1-0-1	0.0-0	0.0-0	0	0	0	0/0
at SDSU 0/0 0-0-0 0.0-0 <th< td=""><td>FS</td><td>1/0</td><td>0-0-0</td><td>0.0-0</td><td>0.0-0</td><td>0</td><td>0</td><td>0</td><td>0/0</td></th<>	FS	1/0	0-0-0	0.0-0	0.0-0	0	0	0	0/0
NEV		0/0	0-0-0	0.0-0	0.0-0	0	0	0	0/0
BSU 0/0 0-0-0 0.0		0/0	0-0-0	0.0-0	0.0-0	0	0	0	0/0
at UNM 0/0 0-0-0 0.0-0 0.0-0 0		0/0	0-0-0	0.0-0	0.0-0	0	0	0	0/0
2022 G/GS U-A-T TFL Sack INT PB QH F/R UCONN 1/0 0-0-0 0.0-0 0.0-0 0.0-0 0 <td>BSU</td> <td>0/0</td> <td>0-0-0</td> <td>0.0-0</td> <td>0.0-0</td> <td>0</td> <td>0</td> <td>0</td> <td>0/0</td>	BSU	0/0	0-0-0	0.0-0	0.0-0	0	0	0	0/0
UCONN 1/0 0-0-0 0.0-0 0.0-0 0.0-0 ME UND 1/0	at UNM	0/0	0-0-0	0.0-0	0.0-0	0	0	0	0/0
at ALA 1/0 0-0-0 0.0-0 0.0-0 0	2022 G	/GS	U-A-T	TFL	Sack	INT	PB	QH	F/R
WSU 1/0 0-0-0 0.0-0 0.0-0 0 0 0 0/0 UNLV 1/0 0-0-0 0.0-0 0.0-0 0 0 0 0 0/0 at BYU 1/0 0-0-0 0.0-0 0.0-0 0.0-0 0 0 0 0/0 AFA 1/0 0-0-0 0.0-0 0.0-0 0.0-0 0 0 0 0/0 at CSU 1/0 0-1-1 0.0-0 0.0-0 0 0 0 0 0/0 at WMSU 1/0 0-0-0 0.0-0 0.0-0 0 0 0 0/0 0/0 at WMSU 1/0 0-0-0 0.0-0 0.0-0 0 0 0 0/0 0/0 0.0-0 0.0-0 0.0-0 0 0 0/0 0/0 0/0 0/0 0/0 0/0 0/0 0/0	UCONN	1/0	0-0-0	0.0-0	0.0-0	0	0	0	0/0
UNLV 1/0 0-0-0 0.0-0 0.0-0 0 0 0 0 0/0 at BYU 1/0 0-0-0 0.0-0 0.0-0 0.0-0 0 0 0 0/0 AFA 1/0 0-0-0 0.0-0 0.0-0 0.0-0 0 0 0 0/0 at CSU 1/0 0-1-1 0.0-0 0.0-0 0.0-0 0 0 0 0/0 at WYO 1/0 0-0-0 0.0-0 0.0-0 0 0 0 0/0 0.0-0 0.0-0 0 0 0 0/0 0.0-0 0.0-0 0 0 0 0/0 0.0-0 0.0-0 0.0-0 0 0 0 0/0 0.0-0 0.0-0 0.0-0 0 0 0 0/0 0.0-0 0.0-0 0.0-0 0 0 0 0/0 0.0-0 0.0-0 0.0-0 0 0 0 0/0 0.0-0 0.0-0 0.0-0 0 0 0 0/0 0.0-0 0.0-0 0.0-0 0 0 0 0/0 0.0-0 0.0-0 0.0-0 0 0 0 0/0 0.0-0 0.0-0 0.0-0 0 0 0 0/0 0.0-0 0.0-0 0.0-0 0 0 0 0/0 0.0-0 0.0-0 0.0-0 0.0-0 0 0 0 0/0 0.0-0	at ALA	1/0	0-0-0	0.0-0	0.0-0	0	0	0	0/0
at BYU 1/0 0-0-0 0.0-0 0.0-0 0	WSU	1/0	0-0-0	0.0-0	0.0-0	0	0	0	0/0
AFA 1/0 0-0-0 0.0-0 0.0-0 0.0-0 0 0 0 0/0 at CSU 1/0 0-1-1 0.0-0 0.0-0 0 0 0 0/0 at WYO 1/0 0-0-0 0.0-0 0.0-0 0 0 0 0/0 uNM 1/0 0-0-0 0.0-0 0.0-0 0 0 0 0/0 at UH 1/0 0-0-0 0.0-0 0.0-0 0 0 0 0/0 st BSU 1/0 0-0-0 0.0-0 0.0-0 0 0 0 0/0 vs. MEM 1/0 0-0-0 0.0-0 0.0-0 0 0 0 0/0 2021 G/GS U-A-T TFL Sack INT PB QH F/R at WSU 1/0 0-0-0 0.0-0 0.0-0 0 0 0/0 UND 1/0 0-0-0 0.0-0 0.0-0 0 0 0/0 at WSU 1/0 0-0-0 0.0-0 <td< td=""><td>UNLV</td><td>1/0</td><td>0-0-0</td><td>0.0-0</td><td>0.0-0</td><td>0</td><td>0</td><td>0</td><td>0/0</td></td<>	UNLV	1/0	0-0-0	0.0-0	0.0-0	0	0	0	0/0
at CSU 1/0 0-1-1 0.0-0 0.0-0 0 0 0/0 at WYO 1/0 0-0-0 0.0-0 0.0-0 0 0 0/0 UNM 1/0 0-0-0 0.0-0 0.0-0 0 0 0/0 at UH 1/0 0-0-0 0.0-0 0.0-0 0 0 0/0 SJSU 1/0 0-0-0 0.0-0 0.0-0 0 0 0/0 at BSU 1/0 0-0-0 0.0-0 0.0-0 0 0 0/0 vs. MEM 1/0 0-0-0 0.0-0 0.0-0 0 0 0/0 2021 G/GS U-A-T TFL Sack INT PB QH F/R at WSU 1/0 0-0-0 0.0-0 0.0-0 0 0 0/0 dt AFA 1/0 0-0-0 0.0-0 0.0-0 0 0 0/0 BYU 1/0 0-0-0 0.0-0 0	at BYU	1/0	0-0-0	0.0-0	0.0-0	0	0	0	0/0
at WYO 1/0 0-0-0 0.0-0 0.0-0 0	AFA	1/0	0-0-0	0.0-0	0.0-0	0	0	0	0/0
UNM 1/0 0-0-0 0.0-0 0.0-0 0.0-0 0.0-0 0 0 0 0 0/0 at UH 1/0 0-0-0 0.0-0 0.0-0 0.0-0 0 0 0/0 0 0 0/0 SJSU 1/0 0-0-0 0.0-0 0.0-0 0 0 0 0/0 at BSU 1/0 0-0-0 0.0-0 0.0-0 0 0 0 0/0 vs. MEM 1/0 0-0-0 0.0-0 0.0-0 0 0 0 0/0 2021 G/GS U-A-T TFL Sack INT PB QH F/R at WSU 1/0 0-0-0 0.0-0 0.0-0 0 <td< td=""><td></td><td>1/0</td><td>0-1-1</td><td>0.0-0</td><td>0.0-0</td><td>0</td><td>0</td><td>0</td><td>0/0</td></td<>		1/0	0-1-1	0.0-0	0.0-0	0	0	0	0/0
at UH 1/0 0-0-0 0.0-0 0.0-0 0	at WYO	1/0	0-0-0	0.0-0	0.0-0	0	0	0	0/0
SJSU 1/0 0-0-0 0.0-0 0.0-0 0.0-0 0	-	1/0	0-0-0	0.0-0	0.0-0	0	0	0	0/0
at BSU 1/0 0-0-0 0.0-0 0.0-0 0.0-0 0 <td></td> <td></td> <td></td> <td></td> <td></td> <td></td> <td></td> <td>-</td> <td></td>								-	
vs. MEM 1/0 0-0-0 0.0-0 0.0-0 0.0-0 0 <td></td> <td></td> <td></td> <td></td> <td></td> <td></td> <td></td> <td></td> <td></td>									
2021 G/GS U-A-T TFL Sack INT PB QH F/R at WSU 1/0 0-0-0 0.0-0 0.0-0 0.0-0 0 </td <td></td> <td></td> <td></td> <td></td> <td></td> <td></td> <td></td> <td></td> <td></td>									
at WSU 1/0 0-0-0 0.0-0 0.0-0 0.0-0 0 <td>vs. MEM</td> <td>1/0</td> <td>0-0-0</td> <td>0.0-0</td> <td>0.0-0</td> <td>0</td> <td>0</td> <td>0</td> <td>0/0</td>	vs. MEM	1/0	0-0-0	0.0-0	0.0-0	0	0	0	0/0
UND 1/0 0-0-0 0.0-0 0.0-0 0 0 0 0 0/0 at AFA 1/0 0-0-0 0.0-0 0.0-0 0 0 0 0 0/0 BSU 1/0 0-0-0 0.0-0 0.0-0 0.0-0 0 0 0 0/0 BYU 1/0 0-0-0 0.0-0 0.0-0 0 0 0 0 0/0 BYU 1/0 0-0-0 0.0-0 0.0-0 0 0 0 0/0 0 0/0 0 0.0-0 0.0-0 0 0 0 0/0 0/0	2021 G	/GS	U-A-T	TFL	Sack	INT	PB	QH	F/R
at AFA 1/0 0-0-0 0.0-0 0.0-0 0.0-0 0 <td>at WSU</td> <td>1/0</td> <td>0-0-0</td> <td>0.0-0</td> <td>0.0-0</td> <td>0</td> <td>0</td> <td>0</td> <td>0/0</td>	at WSU	1/0	0-0-0	0.0-0	0.0-0	0	0	0	0/0
BSU 1/0 0-0-0 0.0-0 0.0-0 0 0 0 0 0/0 BYU 1/0 0-0-0 0.0-0 0.0-0 0 0 0 0 0/0 at UNLV 1/0 0-0-0 0.0-0 0.0-0 0.0-0 0 0 0 0/0 CSU 1/0 0-0-0 0.0-0 0.0-0 0 0 0 0 0/0 UH 1/0 0-0-0 0.0-0 0.0-0 0 0 0 0 0/0 at NMSU 1/0 0-0-0 0.0-0 0.0-0 0 0 0 0 0/0 at SJSU 1/0 0-0-0 0.0-0 0.0-0 0 0 0 0 0/0 WYO 1/0 0-0-0 0.0-0 0.0-0 0 0 0 0 0/0 at UNM 1/0 0-0-0 0.0-0 0.0-0 0 0 0 0 0/0 at UNM 1/0 0-0-0 0.0-0 0.0-0 0 0 0 0 0/0 at SDSU 1/0 0-0-0 0.0-0 0.0-0 0 0 0 0/0 at SDSU 1/0 0-0-0 0.0-0 0.0-0 0 0 0 0/0 0 0/0 at SDSU 1/0 0-0-0 0.0-0 0.0-0 0 0 0 0/0 0/0 0.0-0 0/0 0.0-0 0/0 0.0-0 0/0 0/0 0.0-0 0/0 0/0 0/0 0/0 0/0 0/0 0/0 0/0 0/0	UND	1/0	0-0-0	0.0-0	0.0-0	0	0	0	0/0
BYU 1/0 0-0-0 0.0-0 0.0-0 0.0-0 0	at AFA	1/0	0-0-0	0.0-0	0.0-0	0	0	0	0/0
at UNLV 1/0 0-0-0 0.0-0 0.0-0 0 0 0 0 0/0 CSU 1/0 0-0-0 0.0-0 0.0-0 0.0-0 0 0 0 0 0/0 UH 1/0 0-0-0 0.0-0 0.0-0 0.0-0 0 0 0 0/0 at NMSU 1/0 0-0-0 0.0-0 0.0-0 0.0-0 0 0 0 0/0 at SJSU 1/0 0-0-0 0.0-0 0.0-0 0 0 0 0/0 WYO 1/0 0-0-0 0.0-0 0.0-0 0 0 0 0/0 at UNM 1/0 0-0-0 0.0-0 0.0-0 0 0 0 0/0 at UNM 1/0 0-0-0 0.0-0 0.0-0 0 0 0 0/0 at SDSU 1/0 0-0-0 0.0-0 0.0-0 0 0 0 0/0 at SDSU 1/0 0-0-0 0.0-0 0.0-0 0 0 0 0/0 vs. OSU 0/0 0-0-0 0.0-0 0.0-0 0 0 0 0/0	BSU	1/0	0-0-0	0.0-0	0.0-0	0	0	0	0/0
CSU 1/0 0-0-0 0.0-0 0.0-0 0 0 0 0 0/0 UH 1/0 0-0-0 0.0-0 0.0-0 0 0 0 0 0/0 at NMSU 1/0 0-0-0 0.0-0 0.0-0 0.0-0 0 0 0 0/0 at SJSU 1/0 0-0-0 0.0-0 0.0-0 0 0 0 0/0 WYO 1/0 0-0-0 0.0-0 0.0-0 0 0 0 0/0 at UNM 1/0 0-0-0 0.0-0 0.0-0 0 0 0 0/0 at UNM 1/0 0-0-0 0.0-0 0.0-0 0 0 0 0/0 at SDSU 1/0 0-0-0 0.0-0 0.0-0 0 0 0 0/0 vs. OSU 0/0 0-0-0 0.0-0 0.0-0 0 0 0/0 0/0 0.0-0 0/0 0/0 0/0 0/0 0/0 0/0 0/0 0/0 0/0	BYU	1/0	0-0-0	0.0-0	0.0-0	0	0	0	0/0
UH 1/0 0-0-0 0.0-0 0.0-0 0.0-0 0		1/0	0-0-0	0.0-0	0.0-0	0	0	0	0/0
at NMSU 1/0 0-0-0 0.0-0 0.0-0 0 0 0 0 0/0 at SJSU 1/0 0-0-0 0.0-0 0.0-0 0 0 0 0 0/0 WYO 1/0 0-0-0 0.0-0 0.0-0 0 0 0 0 0/0 at UNM 1/0 0-0-0 0.0-0 0.0-0 0 0 0 0/0 at SDSU 1/0 0-0-0 0.0-0 0.0-0 0 0 0 0/0 vs. OSU 0/0 0-0-0 0.0-0 0.0-0 0 0 0 0/0	CSU	1/0	0-0-0	0.0-0	0.0-0	0	0	0	0/0
at SJSU 1/0 0-0-0 0.0-0 0.0-0 0 0 0 0/0 WYO 1/0 0-0-0 0.0-0 0.0-0 0 0 0 0/0 at UNM 1/0 0-0-0 0.0-0 0.0-0 0 0 0 0/0 at SDSU 1/0 0-0-0 0.0-0 0.0-0 0 0 0 0/0 vs. OSU 0/0 0-0-0 0.0-0 0.0-0 0 0 0/0 0/0				0.0-0	0.0-0				
WYO 1/0 0-0-0 0.0-0 0.0-0 0.0-0 0		1/0	0-0-0	0.0-0	0.0-0	0	0	0	0/0
at UNM 1/0 0-0-0 0.0-0 0.0-0 0 0 0 0/0 at SDSU 1/0 0-0-0 0.0-0 0.0-0 0 0 0 0/0 vs. OSU 0/0 0-0-0 0.0-0 0.0-0 0 0 0 0/0									
at SDSU 1/0 0-0-0 0.0-0 0.0-0 0 0 0 0/0 vs. OSU 0/0 0-0-0 0.0-0 0.0-0 0 0 0 0/0	-						-		
vs. OSU 0/0 0-0-0 0.0-0 0.0-0 0 0 0 0/0									
						-		-	-, -
		0/0	0-0-0	0.0-0	0.0-0	0	0	0	0/0



52 - BLAINE SPIRES DE • 6-2 • 240 • JR-TR Youngstown, Ohio (East HS)

CAREER STATS - DEFENSE Year G/GS UA-AT-TT TFL Sack INT PB FF 2019 1/0 0-0-0 0.0-0 0.0-0 0-0 0 0 6-5-11 2.0-7 0.0-0 0-0 0 2020 5/0 0 0 2021 11/11 18-17-35 5.0-36 1.5-14 0-0 1 1 1 2022 13/6 10-10-20 3.0-6 1.0-2 0-0 0 0 2023 6-8-14 4.5-10 1.0-2 0-0 7/0

TOTAL 37/18 40-40-80 14.5-59 3.5-17 0-0

(Bowling Green)





CAREER HIGHS - DEFENSE

Tackles: 6, at Tennessee (9/2/21) TFL: 1.5, at Buffalo (10/30/21) Sacks: 1.0, vs. three opponents FF: 1, vs. two opponents

FR: 1, vs. three opponents PBU: 1, vs. two opponents QBH: 3, vs. two opponents

GAME	-BY-C	SAME	DEFEN	ISE				
2023	G/GS	U-A-T	TFL	Sack	INT	PB	QH	F/R
at lowa	1/0	2-0-2	1.0-5	0.0-0	0	0	0	1/0
ISU	1/0	0-2-2	0.5-0	0.0-0	0	0	0	0/0
at AFA	1/0	0-0-0	0.0-0	0.0-0	0	0	0	0/0
JMU	1/0	1-2-3	0.5-1	0.0-0	0	1	3	0/1
at UCon	n 1/0	0-0-0	0.0-0	0.0-0	0	0	1	0/0
CSU	1/0	1-4-5	0.5-1	0.0-0	0	0	3	0/1
FS	1/0	1-0-1	1.0-2	1.0-2	0	0	1	0/0
at SJSU	0/0	0-0-0	0.0-0	0.0-0	0	0	0	0/0
at SDSU	0/0	0-0-0	0.0-0	0.0-0	0	0	0	0/0
NEV	0/0	0-0-0	0.0-0	0.0-0	0	0	0	0/0
BSU	0/0	0-0-0	0.0-0	0.0-0	0	0	0	0/0
at UNM	0/0	0-0-0	0.0-0	0.0-0	0	0	0	0/0



54 - TEAGUE ANDERSEN OL • 6-5 • 295 • FR-RS

Lehi, Utah (Lehi HS)

CAREER STATS - OFFENSIVE LINE								
Year	G/GS	Snp	Grd	Tch	Eff.	Ass.	KD	
2023	7/4	386	NA	NA	NA	NA	13.0	

GAME-	BY-GA	ME O	FFEN	SIVE	LINE		
2023	G/GS	Snp	Grd	Tch	Eff.	Ass.	KD
at Iowa	1/0	12	NA	NA	NA	NA	0.0
ISU	1/0	46	NA	NA	NA	NA	3.0
at AFA	1/0	61	NA	NA	NA	NA	1.0
JMU	1/1	78	NA	NA	NA	NA	1.0
at UConn	1/1	53	NA	NA	NA	NA	2.0
CSU	1/1	86	NA	NA	NA	NA	4.0
FS	1/1	50	NA	NA	NA	NA	2.0
at SJSU	0/0	0	NA	NA	NA	NA	0.0
at SDSU	0/0	0	NA	NA	NA	NA	0.0
NEV	0/0	0	NA	NA	NA	NA	0.0
BSU	0/0	0	NA	NA	NA	NA	0.0
at UNM	0/0	0	NA	NA	NA	NA	0.0



55 - SIAOSI LAUHINGOA

DT • 6-2 • 285 • JR-JC Kahuku, Hawaii (Kahuku HS) (Independence CC)

CAREER STATS - DEFENSE G/GS UA-AT-TT TFL Sack INT PB FF FR 2023 1-0-1 0.0-0 0.0-0 0-0 0 0 6/0

CAREER HIGHS - DEFENSE Tackles: 1, vs. Idaho State (9/9/23)

GAME	-BY-G	SAME I	DEFEN	ISE				
2023	G/GS	U-A-T	TFL	Sack	INT	PB	QH	F/R
at lowa	1/0	0-0-0	0.0-0	0.0-0	0	0	0	0/0
ISU	1/0	1-0-1	0.0-0	0.0-0	0	0	0	0/0
at AFA	1/0	0-0-0	0.0-0	0.0-0	0	0	0	0/0
JMU	0/0	0-0-0	0.0-0	0.0-0	0	0	0	0/0
at UCon	n 1/0	0-0-0	0.0-0	0.0-0	0	0	0	0/0
CSU	1/0	0-0-0	0.0-0	0.0-0	0	0	0	0/0
FS	1/0	0-0-0	0.0-0	0.0-0	0	0	0	0/0
at SJSU	0/0	0-0-0	0.0-0	0.0-0	0	0	0	0/0
at SDSU	0/0	0-0-0	0.0-0	0.0-0	0	0	0	0/0
NEV	0/0	0-0-0	0.0-0	0.0-0	0	0	0	0/0
BSU	0/0	0-0-0	0.0-0	0.0-0	0	0	0	0/0
at UNM	0/0	0-0-0	0.0-0	0.0-0	0	0	0	0/0



56 - COLE MOTES OL • 6-5 • 305 • JR-2L Thatcher, Arizona (Thatcher HS)

CAREER STATS - OFFENSIVE LINE Year G/GS Snp Grd Tch Eff. Ass. KD 2021 9/8 646 80 NA NA NA 31.0 2022 12/4 422 84 NA NA NA 11.0 4/4 247 NA NA NA NA 5.0

2023	4/4	247	IVA	<u>INA</u>	<u>INA</u>	IVA	5.0
TOTAL	25/16	1,315	82	NA	NA	NA	47.0
GAME-	BY-GA	ME O	FFEN	SIVE	LINE		
2023	G/GS	Snp	Grd	Tch	Eff.	Ass.	KD
at lowa	1/1	62	NA	NA	NA	NA	2.0
ISU	1/1	37	NA	NA	NA	NA	2.0
at AFA	1/1	66	NA	NA	NA	NA	1.0
JMU	1/1	82	NA	NA	NA	NA	0.0
at UConn	0/0	0	NA	NA	NA	NA	0.0
CSU	0/0	0	NA	NA	NA	NA	0.0
FS	0/0	0	NA	NA	NA	NA	0.0
at SJSU	0/0	0	NA	NA	NA	NA	
at SDSU	0/0	0	NA	NA	NA	NA	0.0
NEV	0/0	0	NA	NA	NA	NA	0.0
BSU	0/0	0	NA	NA	NA	NA	0.0
at UNM	0/0	0	NA	NA	NA	NA	0.0
2022	G/GS	Snp	Grd	Tch	Eff.	Ass.	KD
UCONN	1/0	26	82	NA	NA	NA	2.0
at ALA	1/0	30	81	NA	NA	NA	2.0
WSU	1/1	56	NA	NA	NA	NA	0.0
UNLV	1/0	23	82	NA	NA	NA	0.0
at BYU	1/1	87	NA	NA	NA	NA	5.0
AFA	1/1	33	80	NA	NA	NA	0.0
at CSU	1/0	22	96	NA	NA	NA	1.0
at WYO	1/0	14	NA	NA	NA	NA	0.0
UNM	1/0	25	NA	NA	NA	NA	0.0
at UH	1/1	71	NA	NA	NA	NA	1.0
SJSU	0/0	0	NA	NA	NA	NA	0.0
at BSU	1/0	25	NA	NA	NA	NA	0.0
vs. MEM	1/0	10	NA	NA	NA	NA	0.0
2021	G/GS	Snp	Grd	Tch	Eff.	Ass.	KD
at WSU	0/0	NA	NA	NA	NA	NA	
UND	0/0	NA	NA	NA	NA	NA	
at AFA	0/0	NA	NA	NA	NA	NA	
BSU	0/0	NA	NA	NA	NA	NA	NA
BYU	0/0	NA	NA	NA	NA	NA	NA
at UNLV	1/1	NA	NA	NA	NA	NA	
CSU	1/1	NA	NA	NA	NA	NA	NA
UH	1/1	NA	NA	NA	NA	NA	NA
at NMSU	1/1	NA	NA	NA	NA	NA	
at SJSU	1/0	NA	NA	NA	NA	NA	NA
WYO	1/1	NA	NA	NA	NA	NA	NA
at UNM	1/1	NA	NA	NA	NA	NA	
at SDSU	1/1	NA	NA	NA	NA	NA	NA
vs. OSU	1/1	NA	NA	NA	NA	NA	NA



ISU

at AFA

56 - IOHOLANI RAASS DE • 6-2 • 235 • SO-JC

Lehi, Utah (Skyridge HS) (Snow College)

CAR	EER S	STATS - D	EFEN	ISE				
Year	G/GS	UA-AT-TT	TFL	Sack	INT	PB	FF	FR
2023	3/0	0-0-0	0.0-0	0.0-0	0-0	0	0	0

IVA								
GAME	-BY-C	AME I	DEFEN	SE				
2023	G/GS	U-A-T	TFL	Sack	INT	PB	QH	F/R
at lowa	1/0	0-0-0	0.0-0	0.0-0	0	0	0	0/0

0.0-0

0.0-0

0.0-0 0 0

0.0-0 0 0

JMU	0/0	0-0-0	0.0-0	0.0-0	0	0	0	0/0
at UConn	0/0	0-0-0	0.0-0	0.0-0	0	0	0	0/0
CSU	1/0	0-0-0	0.0-0	0.0-0	0	0	0	0/0
FS	0/0	0-0-0	0.0-0	0.0-0	0	0	0	0/0
at SJSU	0/0	0-0-0	0.0-0	0.0-0	0	0	0	0/0
at SDSU	0/0	0-0-0	0.0-0	0.0-0	0	0	0	0/0
NEV	0/0	0-0-0	0.0-0	0.0-0	0	0	0	0/0
BSU	0/0	0-0-0	0.0-0	0.0-0	0	0	0	0/0
at UNM	0/0	0-0-0	0.0-0	0.0-0	0	0	0	0/0



58 - SHIVELY ASOAU FUA

OL • 6-5 • 315 • JR-JC San Francisco, California (Mission HS) (Chabot College)

CAREER STATS - OFFENSIVE LINE								
Year	G/GS	Snp	Grd	Tch	Eff.	Ass.	KD	
2023	7/0	2	NA	NA	NA	NA	0.0	

GAME-E	GAME-BY-GAME OFFENSIVE LINE								
2023	G/GS	Snp	Grd	Tch	Eff.	Ass.	KD		
at lowa	1/0	0	NA	NA	NA	NA	0.0		
ISU	1/0	2	NA	NA	NA	NA	0.0		
at AFA	1/0	0	NA	NA	NA	NA	0.0		
JMU	1/0	0	NA	NA	NA	NA	0.0		
at UConn	1/0	0	NA	NA	NA	NA	0.0		
CSU	1/0	0	NA	NA	NA	NA	0.0		
FS	1/0	0	NA	NA	NA	NA	0.0		
at SJSU	0/0	0	NA	NA	NA	NA	0.0		
at SDSU	0/0	0	NA	NA	NA	NA	0.0		
NEV	0/0	0	NA	NA	NA	NA	0.0		
BSU	0/0	0	NA	NA	NA	NA	0.0		
at UNM	0/0	0	NA	NA	NA	NA	0.0		



59 - WILLIAM TESTA PK • 5-10 • 200 • JR-JC

Bergamo, Italy (Bergamo HS) (New Mexico Military Institute

CAR	CAREER STATS - KICKING										
Year	FGM-A	PCT	10-19	20-29	30-39	40-49	50+				
2022	1 1	1 000	0.0	0.0	1 11	0.0	0.0				

1-1 1.000 **CAREER HIGHS - KICKING**

FG: 1, at lowa (9/2/23) FG Att: 1, at Iowa (9/2/23) Long: 32, at Iowa (9/2/23) PATs: 4 vs. Idaho State (9/9/23) PATs Att: 4 vs. Idaho State (9/9/23)

	CAREER STATS - SCORING									
١	/ear	G	PAT	FG	TD	Total	AVG/G			
2	2023	2	4	1	0	7	3.5			

CAREER STATS - POINTS Points: 4, vs. Idaho State (9/9/23)



60 - WYATT BOWLES OL • 6-5 • 290 • SR-2L West Point, Utah (Syracuse HS)

CARE	ER STA	TS - C	PFEN	ISIVE	LIN	E	
Year	G/GS	Snp	Grd	Tch	Eff.	Ass.	KD
2018	4/0	47	NA	NA	NA	NA	0
2019	0/0	0	0	0	0	0	0
2020	0/0	0	0	0	0	0	0
2021	11/0	NA	NA	NA	NA	NA	0
2022	13/0	8	88	NA	NA	NA	0
2023	6/2	214	NA	NA	NA	NA	9.0
TOTAL	34/2	269	NA	NA	NA	NA	9.0

GAME-BY-GAME OFFENSIVE LINE									
2023	G/GS	Snp	Grd	Tch	Eff.	Ass.	KD		
at Iowa	1/0	0	NA	NA	NA	NA	0.0		



0 0/0

0 0/0

0-0-0

0-0-0

CAREER HIGHS - DEFENSE

1/0

0/0



	ار ا							1
ISU	1/0	0	NA	NA	NA	NA	0.0	
at AFA	1/0	0	NA	NA	NA	NA	0.0	
JMU	0/0	0	NA	NA	NA	NA	0.0	
at UConn	1/0	37	NA	NA	NA	NA	2.0	
CSU	1/1	86	NA	NA	NA	NA	4.0	
FS	1/1	0	NA	NA	NA	NA	0.0	
at SJSU at SDSU	0/0	0	NA NA	NA	NA	NA	0.0	
NEV	0/0	0	NA	NA NA	NA NA	NA NA	0.0	
BSU	0/0	0	NA	NA	NA	NA	0.0	
at UNM	0/0	0	NA	NA	NA	NA	0.0	
2022 UCONN	G/GS 1/0	Snp 0	Grd NA	Tch NA	Eff.	Ass.	KD	
at ALA	1/0	8	88	NA	NA	NA	0	
WSU	1/0	0	NA	NA	NA	NA	0	
UNLV	1/0	0	NA	NA	NA	NA	0	
at BYU	1/0	0	NA	NA	NA	NA	0	
AFA	1/0	0	NA	NA	NA	NA	0	
at CSU	1/0	0	NA	NA	NA	NA	0	
at WYO	1/0	0	NA	NA	NA	NA	0	
UNM	1/0	0	NA	NA	NA	NA	0	
at UH	1/0	0	NA	NA	NA	NA	0	
SJSU at BSU	1/0 1/0	0	NA NA	NA NA	NA NA	NA NA	0	
vs. MEM	1/0	0	NA	NA	NA	NA	0	
		U						
2021	G/GS	Snp	Grd	Tch	Eff.	Ass.	KD	
at WSU	1/0	NA	NA	NA	NA	NA	NA	
UND	1/0	NA	NA	NA	NA	NA	NA	
at AFA BSU	0/0	0	NA NA	NA NA	NA NA	NA NA	0	
BYU	0/0	0	NA	NA	NA	NA	0	
at UNLV	1/0	NA	NA	NA	NA	NA	NA	
CSU	1/0	NA	NA	NA	NA	NA	NA	
UH	1/0	NA	NA	NA	NA	NA	NA	
at NMSU	1/0	NA	NA	NA	NA	NA	NA	
at SJSU	1/0	NA	NA	NA	NA	NA	NA	
WYO	1/0	NA	NA	NA	NA	NA	NA	
at UNM	1/0	NA	NA	NA	NA	NA	NA	
at SDSU	1/0	NA	NA	NA	NA	NA	NA	
vs. OSU	1/0	NA	NA	NA	NA	NA	NA	
2020	G/GS	Snp	Grd	Tch	Eff.	Ass.	KD	
at BSU	0/0	0	NA	NA	NA	NA	0	
SDSU	0/0	0	NA	NA	NA	NA	0	
at NEV	0/0	0	NA	NA	NA	NA	0	
FS	0/0	0	NA	NA	NA NA	NA	0	
at WYO	0/0	0	NA NA	NA NA	NA NA	NA	0	
UNM AFA	0/0	0	NA	NA	NA	NA NA	0	
at CSU	0/0	0	NA	NA	NA	NA	0	
2019 at WF	G/GS 0/0	Snp	Grd NA	Tch NA	Eff. NA	Ass.	KD	
SB	0/0	0	NA	NA	NA	NA	0	
at SDSU	0/0	0	NA	NA	NA	NA	0	
CSU	0/0	0	NA	NA	NA	NA	0	
at LSU	0/0	0	NA	NA	NA	NA	0	
NEV	0/0	0	NA	NA	NA	NA	0	
at AFA	0/0	0	NA	NA	NA	NA	0	
BYU	0/0	0	NA	NA	NA	NA	0	
at FS	0/0	0	NA	NA	NA	NA	0	
WYO	0/0	0	NA	NA	NA	NA	0	
BSU	0/0	0	NA	NA	NA	NA	0	
at UNM	0/0	0	NA	NA	NA	NA	0	
vs. KSU	0/0	0	NA	NA	NA	NA	0	
2018	G/GS	Snp	Grd	Tch	Eff.	Ass.	KD	
at MSU	0/0	0	NA	NA	NA	NA	0	
NMSU	1/0	7	NA	NA	NA	NA	0	
TTU	1/0	7	NA	NA	NA	NA	0	
AFA	0/0	0	NA	NA	NA	NA	0	
at BYU UNLV	0/0 1/0	9	NA NA	NA NA	NA NA	NA NA	0	
at WYO	0/0	0	NA	NA	NA	NA	0	
at VV I O	0/0	U	INA	IVA	IVA	IVA	U	

UNM	0/0	0	NA	NA	NA	NA	0
at UH	0/0	0	NA	NA	NA	NA	0
SJSU	1/0	24	NA	NA	NA	NA	0
at CSU	0/0	0	NA	NA	NA	NA	0
at BSU	0/0	0	NA	NA	NA	NA	0
vs. UNT	0/0	0	NA	NA	NA	NA	0



62 - ALOALI'I MAUI OL • 6-5 • 295 • FR-RS Pago Pago, American Samoa (Tafuna HS) (New Mexico Military Institute)

ICII

CAREER STATS - OFFENSIVE LINE								
Year	G/GS	Snp	Grd	Tch	Eff.	Ass.	KD	
2023	7/3	347	NA	NA	NA	NA	17.0	

GAME-E	BY-GA	ME O	FFEN:	SIVE	LINE	-	
2023	G/GS	Snp	Grd	Tch	Eff.	Ass.	KD
at lowa	1/0	20	NA	NA	NA	NA	1.0
ISU	1/0	61	NA	NA	NA	NA	2.0
at AFA	1/0	24	NA	NA	NA	NA	0.0
JMU	1/0	12	NA	NA	NA	NA	2.0
at UConn	1/1	53	NA	NA	NA	NA	4.0
CSU	1/1	86	NA	NA	NA	NA	8.0
FS	1/1	91	NA	NA	NA	NA	10.0
at SJSU	0/0	0	NA	NA	NA	NA	0.0
at SDSU	0/0	0	NA	NA	NA	NA	0.0
NEV	0/0	0	NA	NA	NA	NA	0.0
BSU	0/0	0	NA	NA	NA	NA	0.0
at UNM	0/0	0	NA	NA	NA	NA	0.0



63 - STEPHEN KOTSANLEE P•6-1•205•SR-3L Melbourne, Australia (Box Hill HS)

CARE	ER ST	ATS .	PUNT	S			
Year	GP	No.	Yds	Avg	LG	50+	120
2020	6	37	1,507	40.7	63	4	17
2021	14	53	2,251	42.5	54	9	19
2022	13	67	2,906	43.4	60	22	24
2023	6	25	1,086	43.4	69	4	8
TOTAL	39	182	7.750	42.6	63	39	68

CAREER HIGHS - PUNTSPunts: 10, vs. two opponents

Avg: 52.0, at New Mexico State (11/6/21) Long: 69, vs. Idaho State (9/9/23) 50 + Punts: 5, at Wyoming (10/22/22) I20: 5, vs. two opponents

CAREER STATS - PASSING Pct Yds TD LG EFF Year Cmp Att Int 2022 1 0 1.000 12 0 12 200.8 2023 0 1.000 0 1 108.4 1 1 TOTAL 2 0 1.000 13 0 12 154.6

CAREER HIGHS - PASSING

Attempts: 1, vs. two opponents Completions: 1, vs. two opponents Passing Yards: 12, vs. UNLV (9/24/22) Long Pass: 12, vs. UNLV (9/24/22)

CARE	CAREER STATS - RUSHING								
Year	Rush	Yds	Avg	TD	Long				
2022	1	10	10.0	0	10				
2023	0	0	0.0	0	0				
TOTAL	1	10	10.0	0	10				

CAREER HIGHS - RUSHING

Rushes: 1, vs. New Mexico (11/5/22) Yards: 10, vs. New Mexico (11/5/22) Long Rush: 10, vs. New Mexico (11/5/22)

GAME-BY-GAME PUNTING									
2023	No.	Yds	Avg	LG	120				
at lowa	6	266	44.3	47	0				

ISU	3	136	45.3	69	2
at AFA	3	125	41.7	47	1
JMU	5	227	45.4	52	1
at UConn	4	155	38.8	45	2
CSU	4	177	44.2	51	2
FSU	0	0	0.0	0	0
at SJSU	0	0	0.0	0	0
at SDSU	0	0	0.0	0	0
NEV	0	0	0.0	0	0
BSU	0	0	0.0	0	0
at UNM	0	0	0.0	0	0
2022	No.	Yds	Avq	LG	120
UCONN	5	241	48.2	59	1
at ALA	10	383	38.3	60	4
WSU	7	320	45.7	58	5
UNLV	2	81	40.5	42	1
at BYU	4	151	37.8	52	2
AFA	2	85	42.5	44	0
at CSU	5	236	47.2	59	1
at WYO	8	405	50.6	59	3
UNM	6	267	44.5	58	1
at UH	6	263	43.8	54	2
SJSU	2	84	42.0	47	0
at BSU	5	202	40.4	47	3
vs. MEM	5	188	37.6	44	1
2021	No.	Yds	Avg	LG	120
at WSU	3	120	40.0	42	1
UND	3	122	40.7	52	2
at AFA	3	137	45.7	48	0
BSU	5	238	47.6	54	2
BYU	4	176	44.0	47	0
at UNLV	2	79	39.5	40	0
CSU	6	259	43.2	46	3
UH	2	71	35.5	37	2
at NMSU	2	104	52.0	53	0
at SJSU	4	143	35.8	46	2
WYO	5	219	43.8	51	3
at UNM	6	264	44.0	52	2
at SDSU	4	156	39.0	45	0
vs. OSU	4	164	41.0	51	2
2020	No.	Yds	Avg	LG	120
at BSU	7	240	34.3	39	1
SDSU	7	285	40.7	56	3
at NEV	10	425	42.5	52	5
FS	8	339	42.4	63	3
at WYO	0	0	0.0	0	0
UNM	2	85	42.5	47	2
AFA					
ALA	3	133	44.3	46	3
		133 0	44.3 0.0	46 0	-
at CSU	3				0



65 - TAVO MOTU'APUAKA OL • 6-5 • 330 • FR-RS Honolulu, Hawaii

CAREER STATS - OFFENSIVE LINEYearG/GSSnpGrdTchEff.Ass.KD20235/5294NANANANA9.0

(Mililani HS)

GAME-E	BY-GA	ME O	FFEN:	SIVE	LINE	7	
2023	G/GS	Snp	Grd	Tch	Eff.	Ass.	KD
at lowa	1/1	59	NA	NA	NA	NA	1.0
ISU	1/1	36	NA	NA	NA	NA	2.0
at AFA	1/1	60	NA	NA	NA	NA	2.0
JMU	1/1	74	NA	NA	NA	NA	1.0
at UConn	0/0	0	NA	NA	NA	NA	0.0
CSU	1/1	65	NA	NA	NA	NA	3.0
FS	0/0	0	NA	NA	NA	NA	0.0
at SJSU	0/0	0	NA	NA	NA	NA	0.0
at SDSU	0/0	0	NA	NA	NA	NA	0.0
NEV	0/0	0	NA	NA	NA	NA	0.0
BSU	0/0	0	NA	NA	NA	NA	0.0
at UNM	0/0	0	NA	NA	NA	NA	0.0







G/GS

Year

at CSU

0/0

0

NA NA

NA

NA 0

69 - FALEPULE ALO OL • 6-2 • 285 • SR-2L Salt Lake City, Utah (West HS)

Snp Grd Tch Eff. Ass. KD

2020	5/4	185	NA	NA	NA	NA	9.5
2021	5/3	238	78	NA	NA	NA	7.0
2022	12/0	555	81	NA	NA		22.0
2023	6/5	389	NA	NA	NA		26.0
	28/12	1,367	80	NA	NA		60.5
GAME-E			EEEN	SIVE		,	
2023	G/GS	Snp	Grd	Tch	Eff.	Ass.	KD
at lowa	1/1	72	NA	NA	NA	NA	4.0
ISU	1/1	58	NA	NA	NA	NA	5.0
at AFA	1/1	66	NA	NA	NA	NA	4.0
JMU	1/1	83	NA	NA	NA	NA	4.0
at UConn	0/0	0	NA	NA	NA	NA	0.0
CSU	1/0	19	NA	NA	NA	NA	1.0
FS	1/1	91	NA	NA	NA	NA	8.0
at SJSU	0/0	0	NA	NA	NA	NA	0.0
at SDSU	0/0	0	NA	NA	NA	NA	0.0
NEV	0/0	0	NA	NA	NA	NA	0.0
BSU	0/0	0	NA	NA	NA	NA	0.0
at UNM	0/0	0	NA	NA	NA	NA	0.0
2022	G/GS	Snp	Grd	Tch	Eff.	Ass.	KD
UCONN	1/0	53	80	NA	NA NA	NA NA	3.0
at ALA WSU	1/0 1/0	46 50	NA	NA NA	NA	NA	3.0
UNLV	1/0		81 83	NA	NA	NA	3.0
at BYU	1/0	52	80		NA	NA	1.0
AFA	1/0	50 45	NA	NA NA	NA	NA	2.0
at CSU	1/0	54	88	NA	NA	NA	4.0
at WYO	0/0	0	NA	NA	NA	NA	0.0
UNM	1/0	47	NA	NA	NA	NA	0.0
at UH	1/0	33	NA	NA	NA	NA	1.0
SJSU	1/0	33	NA	NA	NA	NA	3.0
at BSU	1/0	57	NA	NA	NA	NA	0.0
vs. MEM	1/0	35	NA	NA	NA	NA	0.0
2021	G/GS	Snp	Grd	Tch	Eff.	Ass.	KD
at WSU	1/0	NA	NA	NA	NA	NA	NA
UND	1/0	NA	NA	NA	NA	NA	NA
at AFA	1/1	NA	NA	NA	NA	NA	NA
BSU	1/1	NA	NA	NA	NA	NA	NA
BYU	1/1	NA	NA	NA	NA	NA	NA
at UNLV	0/0	0	NA	NA	NA	NA	0
CSU	0/0	0	NA	NA	NA NA	NA	0
UH at NMSU	0/0 0/0	0	NA	NA NA	NA NA	NA NA	0
at SJSU	0/0	0	NA NA	NA	NA	NA	
WYO	0/0	0	NA NA	NA	NA	NA	0
at UNM	0/0	0	NA	NA	NA	NA	0
at SDSU	0/0	0	NA	NA	NA	NA	0
vs. OSU	0/0	0	NA	NA	NA	NA	0
vs. 030		U	INA	INA	INA	INA	
2020	G/GS	Snp	Grd	Tch	Eff.	Ass.	KD
at BSU	0/0	0	NA	NA	NA	NA	0
SDSU	1/0	2	NA	NA	NA	NA	1
at NEV	1/1	63	NA	NA	NA	NA	1
FS	1/1	NA	NA	NA	NA	NA	NA
at WYO	0/0	0	NA	NA	NA	NA	0
UNM	1/1	60	NA	NA	NA	NA	3.5
AFA	1/1	60	NA	NA	NA	NA	3



72 - CALVIN KNAPP OL • 6-4 • 280 • G-SR-2L Jackson, Wisconsin (Germantown HS) (Iowa Western CC)

CAREER STATS - OFFENSIVE LINE

Year	G/GS	Snp	Grd	Tch	Eff.	Ass.	KD
2021	12/0	0	NA	NA	NA	NA	0
2022	13/0	9	87	NA	NA	NA	0
2023	7/2	107	NA	NA	NA	NA	1.0
TOTAL	32/2	116	87	NA	NA	NA	1.0
GAME-I	BY-GA	ME O	FFEN	SIVE	LINE		
2023	G/GS	Snp	Grd	Tch	Eff.	Ass.	KD
at lowa	1/0	0	NA	NA	NA	NA	0.0
ISU	1/0	1	NA	NA	NA	NA	0.0
at AFA	1/0	0	NA	NA	NA	NA	0.0
JMU	1/0	1	NA	NA	NA	NA	0.0
at UConn	1/1	44	NA	NA	NA	NA	1.0
CSU	1/1	19	NA	NA	NA	NA	0.0
FS	1/0	41	NA	NA	NA	NA	0.0
at SJSU	0/0	0	NA	NA	NA	NA	0.0
at SDSU	0/0	0	NA	NA	NA	NA	0.0
NEV	0/0	0	NA	NA	NA	NA	0.0
BSU	0/0	0	NA	NA	NA	NA	0.0
at UNM	0/0	0	NA	NA	NA	NA	0.0
2022	G/GS	Snp	Grd	Tch	Eff.	Ass.	KD
UCONN	1/0	0	NA	NA	NA	NA	0
at ALA	1/0	8	87	NA	NA	NA	0
WSU	1/0	0	NA	NA	NA	NA	0
UNLV	1/0	0	NA	NA	NA	NA	0
at BYU	1/0	0	NA	NA	NA	NA	0
AFA	1/0	0	NA	NA	NA	NA	0
at CSU	1/0	0	NA	NA	NA	NA	0
at WYO	1/0	0	NA	NA	NA	NA	0
UNM	1/0	0	NA	NA	NA	NA	0
at UH	1/0	1	NA	NA	NA	NA	0
SJSU	1/0	0	NA	NA	NA	NA	0
at BSU	1/0	0	NA	NA	NA	NA	0
vs. MEM	1/0	0	NA	NA	NA	NA	0
2021	G/GS	Snp	Grd	Tch	Eff.	Ass.	KD
at WSU	0/0	0	NA	NA	NA	NA	0
UND	0/0	0	NA	NA	NA	NA	0
at AFA	1/0	NA	NA	NA	NA	NA	NA
BSU	1/0	NA	NA	NA	NA	NA	NA
BYU	1/0	NA	NA	NA	NA	NA	NA
at UNLV	1/0	NA	NA	NA	NA	NA	NA
CSU	1/0	NA	NA	NA	NA	NA	NA
UH	1/0	NA	NA	NA	NA	NA	NA
at NMSU	1/0	NA	NA	NA	NA	NA	NA
at SJSU	1/0	NA	NA	NA	NA	NA	NA
WYO	1/0	NA	NA	NA	NA	NA	NA
at UNM	1/0	NA	NA	NA	NA	NA	NA
at SDSU	1/0	NA	NA	NA	NA	NA	NA
vs. OSU	1/0	NA	NA	NA	NA	NA	NA



at Iowa

at AFA

ISU

73 - ELIA MIGAO OL • 6-2 • 310 • SO-1L Temecula, California (Chaparral HS)

Year	G/GS	Snp	Grd	Tch	Eff.	Ass.	KD
2022	12/0	0	NA	NA	NA	NA	0
2023	1/0	2	NA	NA	NA	NA	0
TOTAL	13/0	2	NA	NA	NA	NA	0
GAME	-BY-GA	ME O	FFEN	SIVE	LINE		
2023	G/GS	Snp	Grd	Tch	Eff.	Ass.	KD

NA NA

NA NA

NA NA 0.0

NA NA 0.0

NA 0.0

NA

CAREER STATS - OFFENSIVE LINE

JMU	0/0	0	NA	NA	NA	NA	0.0
at UConn	0/0	0	NA	NA	NA	NA	0.0
CSU	0/0	0	NA	NA	NA	NA	0.0
FS	0/0	0	NA	NA	NA	NA	0.0
at SJSU	0/0	0	NA	NA	NA	NA	0.0
at SDSU	0/0	0	NA	NA	NA	NA	0.0
NEV	0/0	0	NA	NA	NA	NA	0.0
BSU	0/0	0	NA	NA	NA	NA	0.0
at UNM	0/0	0	NA	NA	NA	NA	0.0
2022	G/GS	Snp	Grd	Tch	Eff.	Ass.	KD
UCONN	1/0	0	NA	NA	NA	NA	0
at ALA	0/0	0	NA	NA	NA	NA	0
WSU	1/0	0	NA	NA	NA	NA	0
UNLV	1/0	0	NA	NA	NA	NA	0
at BYU	1/0	0	NA	NA	NA	NA	0
AFA	1/0	0	NA	N I A	N I A	NIA	0
		U	IVA	NA	NA	NA	U
at CSU	1/0	0	NA	NA	NA	NA	0
at CSU at WYO							
	1/0	0	NA	NA	NA	NA	0
at WYO	1/0 1/0	0	NA NA	NA NA	NA NA	NA NA	0
at WYO UNM at UH SJSU	1/0 1/0 1/0	0 0 0	NA NA NA	NA NA NA	NA NA NA	NA NA NA	0 0 0
at WYO UNM at UH	1/0 1/0 1/0 1/0	0 0 0	NA NA NA	NA NA NA	NA NA NA	NA NA NA	0 0 0



75 - BRYCE RADFORD OL • 6-6 • 320 • FR-RS Hyde Park, Utah (Green Canyon HS)

CAREER STATS - OFFENSIVE LINE								
Year	G/GS	Snp	Grd	Tch	Eff.	Ass.	KD	
2023	7/1	63	NA	NA	NA	NA	4.0	

GAME-E	BY-GA	ME O	FFEN:	SIVE	LINE		
2023	G/GS	Snp	Grd	Tch	Eff.	Ass.	KD
at lowa	1/0	0	NA	NA	NA	NA	0.0
ISU	1/0	13	NA	NA	NA	NA	2.0
at AFA	1/0	0	NA	NA	NA	NA	0.0
JMU	1/0	0	NA	NA	NA	NA	0.0
at UConn	1/1	50	NA	NA	NA	NA	2.0
CSU	1/0	0	NA	NA	NA	NA	0.0
FS	1/0	0	NA	NA	NA	NA	0.0
at SJSU	0/0	0	NA	NA	NA	NA	0.0
at SDSU	0/0	0	NA	NA	NA	NA	0.0
NEV	0/0	0	NA	NA	NA	NA	0.0
BSU	0/0	0	NA	NA	NA	NA	0.0
at UNM	0/0	0	NA	NA	NA	NA	0.0



76 - JACKSON OWENS OL • 6-5 • 295 • SR-1L Sandy, Utah (East HS)

CARE	ER STA	TS - C	FFEN	ISIVE	LIN	E	
Year	G/GS	Snp	Grd	Tch	Eff.	Ass.	KD
2019	3/0	65	NA	NA	NA	NA	1
2020	4/0	NA	NA	NA	NA	NA	0
2021	3/0	NA	NA	NA	NA	NA	0
2022	0/0	NA	NA	NA	NA	NA	0
2023	4/0	NA	NA	NA	NA	NA	0
TOTAL	14/0	65	NA	NA	NA	NA	1

GAME-L	GAME-BY-GAME OFFENSIVE LINE								
2023	G/GS	Snp	Grd	Tch	Eff.	Ass.	KD		
at lowa	0/0	0	NA	NA	NA	NA	0.0		
ISU	0/0	0	NA	NA	NA	NA	0.0		
at AFA	0/0	0	NA	NA	NA	NA	0.0		
JMU	1/0	0	NA	NA	NA	NA	0.0		
at UConn	1/0	0	NA	NA	NA	NA	0.0		
CSU	1/0	0	NA	NA	NA	NA	0.0		
FS	1/0	0	NA	NA	NA	NA	0.0		
at SJSU	0/0	0	NA	NA	NA	NA	0.0		
at SDSU	0/0	0	NA	NA	NA	NA	0.0		
NEV	0/0	0	NA	NA	NA	NA	0.0		



0

0 NA NA

0/0

1/0

0/0



DOLL	0/0	•					0.0
BSU	0/0	0	NA	NA	NA	NA	0.0
at UNM	0/0	0	NA	NA	NA	NA	0.0
2022	G/GS	Snp	Grd	Tch	Eff.	Ass.	KD
UCONN	0/0	0	0	0	0	0	0
at ALA	0/0	0	0	0	0	0	0
WSU	0/0	0	0	0	0	0	0
UNLV	0/0	0	0	0	0	0	0
at BYU	0/0	0	0	0	0	0	0
AFA	0/0	0	0	0	0	0	0
at CSU	0/0	0	0	0	0	0	0
at WYO	0/0	0	0	0	0	0	0
UNM	0/0	0	0	0	0	0	0
at UH	0/0	0	0	0	0	0	0
SJSU	0/0	0	0	0	0	0	0
at BSU	0/0	0	0	0	0	0	0
vs. MEM	0/0	0	0	0	0	0	0
2021	G/GS	Snp	Grd	Tch	Eff.	Ass.	KD
at WSU	0/0	0	NA	NA	NA	NA	0
UND	0/0	0	NA	NA	NA	NA	0
at AFA	1/0	NA	NA	NA	NA	NA	NA
BSU	0/0	0	NA	NA	NA	NA	0
BYU	0/0	0	NA	NA	NA	NA	0
at UNLV	0/0	0	NA	NA	NA	NA	0
CSU	0/0	0	NA	NA	NA	NA	0
UH	0/0	0	NA	NA	NA	NA	0
at NMSU	0/0	0	NA	NA	NA	NA	0
at SJSU	1/0	NA	NA	NA	NA	NA	NA
WYO	0/0	0	NA	NA	NA	NA	0
at UNM	1/0	NA	NA	NA	NA	NA	NA
at SDSU	0/0	0	NA	NA	NA	NA	0
2020	G/GS	Snp	Grd	Tch	Eff.	Ass.	KD
at BSU	0/0	0	NA	NA	NA	NA	0
SDSU	0/0	0	NA	NA	NA	NA	0
at NEV	1/0	NA	NA	NA	NA	NA	NA
FS	1/0	NA	NA	NA	NA	NA	NA
at WYO	0/0	0	NA	NA	NA	NA	0
UNM	1/0	NA	NA	NA	NA	NA	NA
AFA	1/0	NA	NA	NA	NA	NA	NA
at CSU	0/0	0	NA	NA	NA	NA	0
2019	G/GS	Snp	Grd	Tch	Eff.	Ass.	KD
at WF	0/0	0	NA	NA	NA	NA	0
SB	1/0	17	NA	NA	NA	NA	1
at SDSU	0/0	0	NA	NA	NA	NA	0
CSU	0/0	0	NA	NA	NA	NA	0
at LSU	0/0	0	NA	NA	NA	NA	0
NEV	0/0	0	NA	NA	NA	NA	0
at AFA	0/0	0	NA	NA	NA	NA	0
BYU	0/0	0	NA	NA	NA	NA	0
at FS	0/0	0	NA	NA	NA	NA	0
WYO	0/0	0	NA	NA	NA	NA	0
BSU	1/0	13	NA	NA	NA	NA	0
at UNM	0/0	0	NA	NA	NA	NA	0
vs. KSU	1/0	35	NA	NA	NA	NA	0



77 - RALPH FRIAS III OL • 6-6 • 340 • G-SR-TR Safford, Arizona (Safford HS) (Arizona State)

CAREER STATS- OFFENSIVE LINE									
Year	G/GS	Snp	Grd	Tch	Eff.	Ass.	KD		
2018	1/0	NA	NA	NA	NA	NA	NA		
2019	11/0	NA	NA	NA	NA	NA	NA		
2020	4/0	NA	NA	NA	NA	NA	NA		
2021	10/0	NA	NA	NA	NA	NA	NA		
2022	0/0	NA	NA	NA	NA	NA	NA		
2023	7/4	301	NA	NA	NA	NA	14.0		
TOTAL	33/4	301	NA	NA	NA	NA	14.0		

GAME-BY-GAME OFFENSIVE LINE									
2023	G/GS	Snp	Grd	Tch	Eff.	Ass.	KD		
at lowa	1/1	69	NA	NA	NA	NA	2.0		
ISU	1/1	55	NA	NA	NA	NA	7.0		
at AFA	1/1	5	NA	NA	NA	NA	0.0		

JMU	1/0	5	NA	NA	NA	NA	1.0
at UConn	1/0	9	NA	NA	NA	NA	0.0
CSU	1/0	67	NA	NA	NA	NA	3.0
FS	1/1	91	NA	NA	NA	NA	1.0
at SJSU	0/0	0	NA	NA	NA	NA	0.0
at SDSU	0/0	0	NA	NA	NA	NA	0.0
NEV	0/0	0	NA	NA	NA	NA	0.0
BSU	0/0	0	NA	NA	NA	NA	0.0
at UNM	0/0	0	NA	NA	NA	NA	0.0



79 - WADE MEACHAM OL • 6-5 • 310 • G-SR-3L Layton, Utah (Layton HS)

CAREE	D CTA	TS A	14441	SIVE	I ING		
Year	G/GS	Snp	Grd	Tch	Eff.	Ass.	KD
2018	4/0	5np 68	NA NA	NA	NA	NA	0.0
2019	1/0	15	NA	NA	NA	NA	0.0
2020	4/0	8	NA	NA	NA	NA	0.0
2020	14/0	139	76	NA	NA	NA	5.0
2021	13/13	819	88	NA	NA	NA	12.0
2022	7/5	258	NA	NA	NA	NA	
TOTAL	43/18	1,307	84	NA	NA		25.0
							20.0
GAME-							L/D
2023	G/GS	Snp	Grd	Tch	Eff.	Ass.	KD
at lowa	1/1	65	NA	NA	NA	NA	4.0
ISU at AFA	1/1 1/1	43 48	NA NA	NA NA	NA NA	NA NA	2.0
-				NA			1.0
JMU at UConn	1/1	80	NA NA	NA	NA NA	NA NA	1.0
		20					0.0
CSU	1/0	2	NA	NA	NA	NA	0.0
FS at S ISII	1/0	0	NA	NA	NA	NA	0.0
at SJSU at SDSU	0/0	0	NA NA	NA NA	NA NA	NA NA	0.0
NEV	0/0 0/0	0	NA NA	NA NA	NA	NA NA	0.0
BSU	0/0	0	NA	NA	NA	NA	0.0
	0/0		NA	NA		NA	0.0
at UNM		0	INA		NA	IVA	
2022	G/GS	Snp	Grd	Tch	Eff.	Ass.	KD
UCONN	1/1	77	NA	NA	NA	NA	1.0
at ALA	1/1	46	NA	NA	NA	NA	1.0
WSU	1/1	73	85	NA	NA	NA	1.0
UNLV	1/1	55	89	NA	NA	NA	1.0
at BYU	1/1	58	85	NA	NA	NA	1.0
AFA	1/1	45	NA	NA	NA	NA	0.0
at CSU	1/1	67	92	NA	NA	NA	0.0
at WYO	1/1	63	NA	NA	NA	NA	0.0
UNM	1/1	70	91	NA	NA	NA	4.0
at UH	1/1	63	NA	NA	NA	NA	2.0
SJSU	1/1	79	NA	NA	NA	NA	1.0
at BSU	1/1	79	NA	NA	NA	NA	0.0
vs. MEM	1/1	44	NA	NA	NA	NA	0.0
2021	G/GS	Snp	Grd	Tch	Eff.	Ass.	KD
at WSU	1/0	NA	NA	NA	NA	NA	NA
UND	1/0	NA	NA	NA	NA	NA	NA
at AFA	1/0	NA	NA	NA	NA	NA	NA
BSU	1/0	NA	NA	NA	NA	NA	NA
BYU	1/0	NA	NA	NA	NA	NA	NA
at UNLV	1/0	NA	NA	NA	NA	NA	NA
CSU	1/0	NA	NA	NA	NA	NA	NA
UH	1/0	NA	NA	NA	NA	NA	NA
at NMSU	1/0	NA	NA	NA	NA	NA	NA
at SJSU	1/0	NA	NA	NA	NA	NA	NA
WYO	1/0	NA	NA	NA	NA	NA	NA
at UNM	1/0	NA	NA	NA	NA	NA	NA
at SDSU	1/0	NA	NA	NA	NA	NA	NA
vs. OSU	1/0	NA	NA	NA	NA	NA	NA
2020	G/GS	Snp	Grd	Tch	Eff.	Ass.	KD
at BSU	1/0	7	NA	NA	NA	NA	0
SDSU	1/0	1	NA	NA	NA	NA	0
at NEV	1/0	NA	NA	NA	NA	NA	NA
FS	1/0	NA	NA	NA	NA	NA	NA
	1/0	11/7	: 1/1	14/7	11/7	. 17/1	11/1

at WYO	0/0	0	NA	NA	NA	NA	0
UNM	0/0	0	NA	NA	NA	NA	0
AFA	0/0	0	NA	NA	NA	NA	0
at CSU	0/0	0	NA	NA	NA	NA	0
2019	G/GS	Snp	Grd	Tch	Eff.	Ass.	KD
at WF	0/0	0	NA	NA	NA	NA	0
SB	1/0	15	NA	NA	NA	NA	0
at SDSU	0/0	0	NA	NA	NA	NA	0
CSU	0/0	0	NA	NA	NA	NA	0
at LSU	0/0	0	NA	NA	NA	NA	0
NEV	0/0	0	NA	NA	NA	NA	0
at AFA	0/0	0	NA	NA	NA	NA	0
BYU	0/0	0	NA	NA	NA	NA	0
at FS	0/0	0	NA	NA	NA	NA	0
WYO	0/0	0	NA	NA	NA	NA	0
BSU	0/0	0	0	0	0	0	0
at UNM	0/0	0	0	0	0	0	0
vs. KSU	0/0	0	0	0	0	0	0
2018	G/GS	Snp	Grd	Tch	Eff.	Ass.	KD
at MSU	0/0	0	NA	NA	NA	NA	0
NMSU	1/0	10	NA	NA	NA	NA	0
TTU	1/0	8	NA	NA	NA	NA	0
AFA	0/0	0	NA	NA	NA	NA	0
at BYU	0/0	0	NA	NA	NA	NA	0
UNLV	1/0	17	NA	NA	NA	NA	0
at WYO	0/0	0	NA	NA	NA	NA	0
UNM	1/0	33	NA	NA	NA	NA	0
at UH	0/0	0	NA	NA	NA	NA	0
SJSU	0/0	0	NA	NA	NA	NA	0
at CSU	0/0	0	NA	NA	NA	NA	0
at BSU	0/0	0	NA	NA	NA	NA	0
vs. UNT	0/0	0	NA	NA	NA	NA	0



83 - JOSH STERZER TE • 6-3 • 240 • SR-3L Salt Lake City, Utah (Taylorsville HS)

CAREER STATS - RECEIVING									
Year	G/GS	Rec	Yds	Avg	TD	Long			
2020	2/1	0	0	0.0	0	0			
2021	13/0	4	21	5.3	0	18			
2022	11/11	11	129	11.7	1	68			
2023	0/0	0	0	0.0	0	0			
TOTAL	26/12	15	150	10.0	1	68			

CAREER HIGHS - RECEIVING Receptions: 3, vs. two opponents Yards: 68, at Hawai'i (11/12/22) Long Catch: 68, at Hawai'i (11/12/22)

1/1

0/0

1/1

1/1

0/0

0

0

0

0

UNLV

at BYU

at CSU

AFA

TD: 1, at Hawai'i (11/12/22)

GAME-BY-GAME RECEIVING 2023 G/GS Rec Yds Avg TD LG 0/0 at Iowa 0 0 0.0 0 0 ISU 0/0 0 0 0 0.0 0 at AFA 0/0 0.0 JMU 0/0 0 0 0.0 0 0 at UConn 0/0 0 0 0 0.0 0 CSU 0/0 0.0 0 FS 0/0 0 0.0 0 0 0 at SJSU 0/0 0 0 0.0 0 0 at SDSU 0/0 0.0 0 NEV 0/0 0 0 0 0.0 0 BSU 0/0 0 0 0.0 0 0 at UNM 0/0 0 0 0.0 0 0 G/GS 2022 TD LG Yds Avg Rec UCONN 8 1/1 8 8.0 0 1 at ALA 1/1 0 0 0.0 0 0 WSU

1.0

0.0

0.0

0.0

0.0

0

0

0

0

0

0

0

0

1

0

0

0

0



2023 UTAH STATE PLAYER STATS



at WYO	1/1	1	13	13.0	0	13
UNM	1/1	1	8	8.0	0	8
at UH	1/1	1	68	68.0	1	68
SJSU	1/1	3	14	4.7	0	6
at BSU	1/1	1	5	5.0	0	5
vs. MEM	1/0	2	12	6.0	0	11
2021	G/GS	Rec	Yds	Avg	TD	LG
at WSU	1/0	1	0	0.0	0	0
UND	1/0	0	0	0.0	0	0
at AFA	1/0	3	21	7.0	0	18
BSU	1/0	0	0	0.0	0	0
BYU	1/0	0	0	0.0	0	0
at UNLV	1/0	0	0	0.0	0	0
CSU	1/0	0	0	0.0	0	0
UH	1/0	0	0	0.0	0	0
at NMSU	1/0	0	0	0.0	0	0
at SJSU	1/0	0	0	0.0	0	0
WYO	1/0	0	0	0.0	0	0
at UNM	0/0	0	0	0.0	0	0
at SDSU	1/0	0	0	0.0	0	0
vs. OSU	1/0	0	0	0.0	0	0
2020	G/GS	Rec	Yds	Avg	TD	LG
at BSU	0/0	0	0	0.0	0	0
SDSU	0/0	0	0	0.0	0	0
at NEV	0/0	0	0	0.0	0	0
FS	0/0	0	0	0.0	0	0
at WYO	0/0	0	0	0.0	0	0
UNM	1/0	0	0	0.0	0	0
AFA	1/1	0	0	0.0	0	0
at CSU	0/0	0	0	0.0	0	0



84 - RYDER MACGILLIVRAY WR • 6-1 • 175 • SO-1L

Provo, Utah (Provo HS)

CAREER STATS - RECEIVING							
Year	G/GS	Rec	Yds	Avg	TD	Long	
2022	9/0	0	0	0.0	0	0	
2023	4/0	0	0	0.0	0	0	
TOTAL	13/0	0	0	0.0	0	0	

CAREER HIGHS - RECEIVING

NA

GAME-BY		REC		9		
2023	G/GS	Rec	Yds	Avg	TD	LG
at lowa	0/0	0	0	0.0	0	0
ISU	0/0	0	0	0.0	0	0
at AFA	0/0	0	0	0.0	0	0
JMU	1/0	0	0	0.0	0	0
at UConn	1/0	0	0	0.0	0	0
CSU	1/0	0	0	0.0	0	0
FS	1/0	0	0	0.0	0	0
at SJSU	0/0	0	0	0.0	0	0
at SDSU	0/0	0	0	0.0	0	0
NEV	0/0	0	0	0.0	0	0
BSU	0/0	0	0	0.0	0	0
at UNM	0/0	0	0	0.0	0	0
2022	0100	_			TD	
2022	G/GS	Rec	Yds	Avg	TD	LG
UCONN	G/GS 0/0	Rec 0	Yds 0	0.0	0	0
UCONN at ALA WSU	0/0	0	0	0.0	0	0
UCONN at ALA	0/0 0/0	0	0	0.0	0	0
UCONN at ALA WSU UNLV at BYU	0/0 0/0 0/0	0 0 0	0 0	0.0 0.0 0.0	0 0 0	0 0 0
UCONN at ALA WSU UNLV	0/0 0/0 0/0 1/0	0 0 0	0 0 0 0	0.0 0.0 0.0 0.0	0 0 0 0	0 0 0
UCONN at ALA WSU UNLV at BYU	0/0 0/0 0/0 1/0 0/0	0 0 0 0	0 0 0 0	0.0 0.0 0.0 0.0 0.0	0 0 0 0	0 0 0 0
UCONN at ALA WSU UNLV at BYU AFA	0/0 0/0 0/0 1/0 0/0 1/0	0 0 0 0 0	0 0 0 0 0	0.0 0.0 0.0 0.0 0.0 0.0	0 0 0 0 0	0 0 0 0 0
UCONN at ALA WSU UNLV at BYU AFA at CSU	0/0 0/0 0/0 1/0 0/0 1/0 1/0	0 0 0 0 0 0	0 0 0 0 0 0	0.0 0.0 0.0 0.0 0.0 0.0 0.0	0 0 0 0 0 0	0 0 0 0 0
UCONN at ALA WSU UNLV at BYU AFA at CSU at WYO UNM at UH	0/0 0/0 0/0 1/0 0/0 1/0 1/0 1/0	0 0 0 0 0 0	0 0 0 0 0 0	0.0 0.0 0.0 0.0 0.0 0.0 0.0	0 0 0 0 0 0	0 0 0 0 0 0
UCONN at ALA WSU UNLV at BYU AFA at CSU at WYO UNM	0/0 0/0 0/0 1/0 0/0 1/0 1/0 1/0	0 0 0 0 0 0 0	0 0 0 0 0 0 0	0.0 0.0 0.0 0.0 0.0 0.0 0.0 0.0	0 0 0 0 0 0 0	0 0 0 0 0 0 0
UCONN at ALA WSU UNLV at BYU AFA at CSU at WYO UNM at UH	0/0 0/0 0/0 1/0 0/0 1/0 1/0 1/0 1/0 1/0	0 0 0 0 0 0 0	0 0 0 0 0 0 0	0.0 0.0 0.0 0.0 0.0 0.0 0.0 0.0 0.0	0 0 0 0 0 0 0	0 0 0 0 0 0 0



85 - PARKER BUCHANAN TE • 6-5 • 240 • SO-1L

Brigham City, Utah (Box Elder HS)

CAREER STATS - RECEIVING							
Year	G/GS	Rec	Yds	Avg	TD	Long	
2021	4/0	0	0	0.0	0	0	
2022	5/0	2	9	4.5	0	6	
2023	0/0	0	0	0.0	0	0	
TOTAL	9/0	2	9	4.5	0	6	

CAREER HIGHS - RECEIVING

Receptions: 1, vs. two opponents Yards: 6, vs. Weber State (9/10/22) Long Catch: 6, vs. Weber State (9/10/22)

	0.444					
GAME-BY-					TD	10
2023	G/GS	Rec	Yds	Avg	TD	LG
at lowa	0/0	0	0	0.0	0	0
ISU	0/0	0	0	0.0	0	0
at AFA	0/0	0	0	0.0	0	0
JMU	0/0	0	0	0.0	0	0
at UConn	0/0	0	0	0.0	0	0
CSU	0/0	0	0	0.0	0	0
FS	0/0	0	0	0.0	0	0
at SJSU	0/0	0	0	0.0	0	0
at SDSU	0/0	0	0	0.0	0	0
NEV	0/0	0	0	0.0	0	0
BSU	0/0	0	0	0.0	0	0
at UNM	0/0	0	0	0.0	0	0
2022	G/GS	Rec	Yds	Avg	TD	LG
UCONN	1/0	0	0	0.0	0	0
at ALA	1/0	0	0	0.0	0	0
WSU	1/0	1	6	6.0	0	6
UNLV	0/0	0	0	0.0	0	0
at BYU	0/0	0	0	0.0	0	0
AFA	1/0	0	0	0.0	0	0
at CSU	1/0	1	3	3.0	0	3
at WYO	0/0	0	0	0.0	0	0
UNM	0/0	0	0	0.0	0	0
at UH	0/0	0	0	0.0	0	0
SJSU	0/0	0	0	0.0	0	0
at BSU	0/0	0	0	0.0	0	0
vs. MEM	0/0	0	0	0.0	0	0
2021	G/GS	Rec	Yds	Avg	TD	LG
at WSU	1/0	0	0	0.0	0	0
UND	0/0	0	0	0.0	0	0
at AFA	0/0	0	0	0.0	0	0
BSU	0/0	0	0	0.0	0	0
BYU	0/0	0	0	0.0	0	0
at UNLV	0/0	0	0	0.0	0	0
CSU	0/0	0	0	0.0	0	0
UH	1/0	0	0	0.0	0	0
at NMSU	0/0	0	0	0.0	0	0
at SJSU	0/0	0	0	0.0	0	0
WYO	1/0	0	0	0.0	0	0
at UNM	1/0	0	0	0.0	0	0
at SDSU	0/0	0	0	0.0	0	0
vs. OSU	0/0	0	0	0.0	0	0



86 - WILL MONNEY TE • 6-4 • 230 • FR-HS

Springville, Utah (Springville HS)

 CAREER STATS - RECEIVING

 Year
 G/GS
 Rec
 Yds
 Avg
 TD
 Long

 2023
 7/1
 1
 3
 3.0
 0
 3

CAREER HIGHS - RECEIVING

Receptions: 1, vs. Idaho State (9/9/23) Yards: 3, vs. Idaho State (9/9/23) Long Catch: 3, vs. Idaho State (9/9/23)

				-		_
GAME-BY	-GAME	REC	EIVIN	G		
2023	G/GS	Rec	Yds	Avg	TD	LG
at Iowa	1/0	0	0	0.0	0	0
ISU	1/1	1	3	3.0	0	3
at AFA	1/0	0	0	0.0	0	0
JMU	1/0	0	0	0.0	0	0
at UConn	1/0	0	0	0.0	0	0
CSU	1/0	0	0	0.0	0	0
FS	1/0	0	0	0.0	0	0
at SJSU	0/0	0	0	0.0	0	0
at SDSU	0/0	0	0	0.0	0	0
NEV	0/0	0	0	0.0	0	0
BSU	0/0	0	0	0.0	0	0
at UNM	0/0	0	0	0.0	0	0



87 - BROC LANE TE • 6-4 • 245 • JR-2L Gilbert, Arizona (Perry HS)

CARE	ED CTAI	e ne	CEIVI	NC		
CARE	ER STAT	3 - KE	CEIVI	NG		
Year	G/GS	Rec	Yds	Avg	TD	Long
2020	6/0	2	9	4.5	0	5
2021	0/0	0	0	0.0	0	0
2022	9/0	6	39	6.5	1	16
2023	6/5	15	136	9.1	0	27
TOTAL	21/5	23	175	7.6	1	27

CAREER HIGHS - RECEIVING

Receptions: 5, at Air Force (9/15/23) Yards: 47, vs. Fresno State (10/13/23) Long Catch: 27, vs. Fresno State (10/13/23) TD: 1, at Hawai'i (11/12/22)

CAREER STATS - KICKOFF RETURNS								
Year	Ret	Yds	Avg	TD	LG			
2022	5	38	7.6	0	14			
2023	0	0	0.0	0	0			
TOTAL	5	38	7.6	0	14			

CAREER HIGHS - KICKOFF RETURNS

Returns: 4, vs. San José State (11/19/22) Yards: 24, vs. San José State (11/19/22) Long Return: 14, at Boise State (11/25/22)

Long hetum. 14, at boise State (11/25/22)								
GAME-BY								
2023	G/GS	Rec	Yds	Avg	TD	LG		
at lowa	0/0	0	0	0.0	0	0		
ISU	1/0	1	8	8.0	0	8		
at AFA	1/1	5	40	8.0	0	12		
JMU	1/1	2	17	8.5	0	11		
at UConn	1/1	3	24	8.0	0	9		
CSU	1/1	0	0	0.0	0	0		
FS	1/1	4	47	11.8	0	27		
at SJSU	0/0	0	0	0.0	0	0		
at SDSU	0/0	0	0	0.0	0	0		
NEV	0/0	0	0	0.0	0	0		
BSU	0/0	0	0	0.0	0	0		
at UNM	0/0	0	0	0.0	0	0		
2022	G/GS	Rec	Yds	Avg	TD	LG		
UCONN	0/0	0	0	0.0	0	0		
at ALA	0/0	0	0	0.0	0	0		
WSU	1/0	0	0	0.0	0	0		
UNLV	1/0	3	14	4.7	0	8		
at BYU	1/0	0	0	0.0	0	0		
AFA	0/0	0	0	0.0	0	0		
at CSU	0/0	0	0	0.0	0	0		
at WYO	1/0	0	0	0.0	0	0		
UNM	1/0	0	0	0.0	0	0		
at UH	1/0	1	16	16.0	1	16		
SJSU	1/0	1	7	7.0	0	7		
at BSU	1/0	1	2	2.0	0	2		
vs. MEM	1/0	0	0	0.0	0	0		
2021	G/GS	Rec	Yds	Avg	TD	LG		
at WSU	0/0	0	0	0.0	0	0		





2023 UTAH STATE PLAYER STATS

UND	0/0	0	0	0.0	0	0
at AFA	0/0	0	0	0.0	0	0
BSU	0/0	0	0	0.0	0	0
BYU	0/0	0	0	0.0	0	0
at UNLV	0/0	0	0	0.0	0	0
CSU	0/0	0	0	0.0	0	0
UH	0/0	0	0	0.0	0	0
at NMSU	0/0	0	0	0.0	0	0
at SJSU	0/0	0	0	0.0	0	0
WYO	0/0	0	0	0.0	0	0
at UNM	0/0	0	0	0.0	0	0
at SDSU	0/0	0	0	0.0	0	0
at oboo	0,0	•	•			
vs. OSU	0/0	0	0	0.0	0	0
vs. OSU	0/0	0	0	0.0	0	0
vs. OSU 2020	0/0 G/GS	0 Rec	0 Yds	0.0 Avg	0 TD	0 LG
vs. OSU 2020 at BSU	0/0 G/GS 1/0	0 Rec 0	0 Yds 0	0.0 Avg 0.0	0 TD 0	0 LG 0
vs. OSU 2020 at BSU SDSU	0/0 G/GS 1/0 1/0	0 Rec 0 2	0 Yds 0 9	0.0 Avg 0.0 4.5	0 TD 0 0	0 LG 0 5
vs. OSU 2020 at BSU SDSU at NEV	0/0 G/GS 1/0 1/0 1/0	0 Rec 0 2	0 Yds 0 9	0.0 Avg 0.0 4.5 0.0	0 TD 0 0	0 LG 0 5
vs. OSU 2020 at BSU SDSU at NEV FS	0/0 G/GS 1/0 1/0 1/0 1/0	0 Rec 0 2 0 0	0 Yds 0 9 0	0.0 Avg 0.0 4.5 0.0 0.0	0 TD 0 0 0	0 LG 0 5 0
vs. OSU 2020 at BSU SDSU at NEV FS at WYO	0/0 G/GS 1/0 1/0 1/0 1/0 0/0	0 Rec 0 2 0 0 0	0 Yds 0 9 0 0	0.0 Avg 0.0 4.5 0.0 0.0 0.0	0 TD 0 0 0 0	0 LG 0 5 0 0



89 - ELLIOTT NIMROD

PK • 6-0 • 180 • JR-2L Bentonville, Arkansas (Bentonville HS) (Arkansas State)

CAREER STATS - KICKING

 Year
 FGM-A
 PCT 10-19
 20-29
 30-39
 40-49
 50+

 2023
 7-9
 .778
 0-0
 2-2
 3-4
 2-3
 0-0

CAREER HIGHS - KICKING

FG: 2, at UConn (9/30/23) FG Att: 2, vs. three opponents Long: 45, at Iowa (9/2/23) PATs: 5 vs. two opponents PATs Att: 6 vs. two opponents

CAREER STATS - KICKOFFS							
Year	GP	No.	Yds	Avg	TB		
2020	7	35	1,752	50.1	8		
2021	14	85	4,909	57.8	31		
2022	13	58	3,492	60.2	22		
2023	7	42	2,569	61.2	20		
TOTAL	41	220	12,722	57.8	81		

CAREER HIGHS - KICKOFFS

Kickoffs: 10, vs. Georgia State (10/15/20) Avg: 65.2, vs. Hawai'i (10/30/21) Touchbacks: 7, vs. Hawai'i (10/30/21)

CAREER STATS - SCORING							
Year	PAT	FG	TD	Total	AVG/G		
2023	25	7	1	52	7.4		

CAREER STATS - POINTS

Points: 14, vs. James Madison (9/23/23)

CAREER STATS - RUSHING										
Year	Rush	Yds	Avg	TD	Long					
2023	1	18	18.0	1	18					

CAREER HIGHS - RUSHING

Rushes: 1, vs. James Madison (9/23/23) Yards: 18, vs. James Madison (9/23/23) TD: 1, vs. James Madison (9/23/23) Long Rush: 18, vs. James Madison (9/23/23)

GAME-BY-GAME KICKOFFS											
2023	No	Yds	Avg	TB	OB						
at Iowa	3	188	62.7	2	0						
ISU	9	584	64.9	6	0						
at AFA	3	172	57.3	2	0						
JMU	7	451	64.4	5	0						
at UConn	7	371	53.0	1	0						
CSU	8	488	61.0	2	0						

FS	5	315	63.0	2	0
at SJSU	0	0	0.0	0	0
at SDSU	0	0	0.0	0	0
NEV	0	0	0.0	0	0
BSU	0	0	0.0	0	0
at UNM	0	0	0.0	0	0
2022	No	Yds	Avg	TB	OB
UCONN	6	367	61.2	2	0
at ALA	1	48	48.0	0	0
WSU	2	122	61.0	0	0
UNLV	4	193	48.2	1	1
at BYU	5	324	64.0	1	0
AFA	7	440	62.9	3	0
at CSU	4	228	57.0	2	0
at WYO	3	195	65.0	2	0
UNM	6	390	65.0	5	0
at UH	8	493	61.6	5	1
SJSU	6	342	57.0	0	2
at BSU	4	222	55.0	0	2
vs. MEM	2	128	64.0	1	0
2021	No	Yds	Avg	TB	OB
at WSU	6	358	59.7	3	0
UND	9	508	56.4	2	1
at AFA	7	423	60.4	3	0
BSU	2	100	50.0	1	0
BYU	5	306	61.2	2	0
at UNLV	5	295	59.0	3	0
CSU	6	369	61.5	2	0
UH	9	587	65.2	7	0
at NMSU	6	390	65.0	6	0
at SJSU	8	442	55.3	0	0
WY0	4	241	60.2	1	0
at UNM	6	272	45.3	1	0
at SDSU	8	393	49.0	0	0
vs. OSU	5	268	53.6	0	0

GAME-BY-GAME RUSHING											
2023	G	Att	Yds	Avg	TD	LG					
at lowa	1	0	0	0.0	0	0					
ISU	1	0	0	0.0	0	0					
at AFA	1	0	0	0.0	0	0					
JMU	1	1	18	18.0	1	18					
at UConn	0	0	0	0.0	0	0					
CSU	0	0	0	0.0	0	0					
FS	0	0	0	0.0	0	0					
at SJSU	0	0	0	0.0	0	0					
at SDSU	0	0	0	0.0	0	0					
NEV	0	0	0	0.0	0	0					
BSU	0	0	0	0.0	0	0					
at UNM	0	0	0	0.0	0	0					



90 - CLIFTON MOSLEY JR.

DT • 6-3 • 340 • JR-JC Shreveport, Louisiana (Calvary Baptist Academy) (Navarro CC)

CAREER STATS - DEFENSE

 Year
 G/GS
 UA-AT-TT
 TFL
 Sack
 INT
 PB
 FF
 FR

 2023
 4/0
 1-2-3
 0.5-1
 0.0-0
 0-0
 0
 0
 1
 0

CAREER HIGHS - DEFENSE

Tackles: 2, vs. James Madison (9/23/23) TFL: 0.5, vs. James Madison (9/23/23) FF: 1, vs. James Madison (9/23/23)

GAME-BY-GAME DEFENSE										
2023	G/GS	U-A-T	TFL	Sack	INT	PB	QH	F/R		
at lowa	0/0	0-0-0	0.0-0	0.0-0	0	0	0	0/0		
ISU	0/0	0-0-0	0.0-0	0.0-0	0	0	0	0/0		
at AFA	1/0	1-0-1	0.0-0	0.0-0	0	0	0	0/0		
JMU	1/0	0-2-2	0.5-1	0.0-0	0	0	0	0/0		
at UCon	n 0/0	0-0-0	0.0-0	0.0-0	0	0	0	0/0		
CSU	1/0	0-0-0	0.0-0	0.0-0	0	0	0	0/0		
FS	1/0	0-0-0	0.0-0	0.0-0	0	0	0	0/0		

at SJSU	0/0	0-0-0	0.0-0	0.0-0	0	0	0	0/0
at SDSU	0/0	0-0-0	0.0-0	0.0-0	0	0	0	0/0
NEV	0/0	0-0-0	0.0-0	0.0-0	0	0	0	0/0
BSU	0/0	0-0-0	0.0-0	0.0-0	0	0	0	0/0
at UNM	0/0	0-0-0	0.0-0	0.0-0	0	0	0	0/0



94 - VAUGHN MAMEA

DT • 6-2 • 345 • JR-JC San Jose, California (Independence HS) (College of San Mateo)

CAREER STATS - DEFENSE

 Year
 G/GS
 UA-AT-TT
 TFL
 Sack
 INT
 PB
 FF
 FR

 2023
 1/0
 0-0-0
 0.0-0
 0.0-0
 0-0
 0
 0
 0
 0
 0
 0

CAREER HIGHS - DEFENSE

NΑ

GAME	-BY-G	AME	DEFEI	NSE				
2023	G/GS	U-A-T	TFL	Sack	INT	PB	QH	F/R
at lowa	0/0	0-0-0	0.0-0	0.0-0	0	0	0	0/0
ISU	1/0	0-0-0	0.0-0	0.0-0	0	0	0	0/0
at AFA	0/0	0-0-0	0.0-0	0.0-0	0	0	0	0/0
JMU	0/0	0-0-0	0.0-0	0.0-0	0	0	0	0/0
at UCon	n 0/0	0-0-0	0.0-0	0.0-0	0	0	0	0/0
CSU	0/0	0-0-0	0.0-0	0.0-0	0	0	0	0/0
FS	0/0	0-0-0	0.0-0	0.0-0	0	0	0	0/0
at SJSU	0/0	0-0-0	0.0-0	0.0-0	0	0	0	0/0
at SDSU	0/0	0-0-0	0.0-0	0.0-0	0	0	0	0/0
NEV	0/0	0-0-0	0.0-0	0.0-0	0	0	0	0/0
BSU	0/0	0-0-0	0.0-0	0.0-0	0	0	0	0/0
at UNM	0/0	0-0-0	0.0-0	0.0-0	0	0	0	0/0



95 - ADAM TOMCZYK

DE • 6-3 • 225 • FR-RS Los Alamitos, California (Los Alamitos HS)

CAREER STATS - DEFENSE

 Year
 G/GS
 UA-AT-TT
 TFL
 Sack
 INT
 PB
 FF
 FR

 2023
 1/0
 0-1-1
 0.0-0
 0.0-0
 0-0
 0
 0
 0
 0

CAREER HIGHS - DEFENSE

Tackles: 1, vs. Idaho State (9/9/23)

GAME-BY-GAME DEFENSE											
2023	G/GS	U-A-T	TFL	Sack	INT	PB	QH	F/R			
at lowa	0/0	0-0-0	0.0-0	0.0-0	0	0	0	0/0			
ISU	1/0	0-1-1	0.0-0	0.0-0	0	0	0	0/0			
at AFA	0/0	0-0-0	0.0-0	0.0-0	0	0	0	0/0			
JMU	0/0	0-0-0	0.0-0	0.0-0	0	0	0	0/0			
at UCon	n 0/0	0-0-0	0.0-0	0.0-0	0	0	0	0/0			
CSU	0/0	0-0-0	0.0-0	0.0-0	0	0	0	0/0			
FS	0/0	0-0-0	0.0-0	0.0-0	0	0	0	0/0			
at SJSU	0/0	0-0-0	0.0-0	0.0-0	0	0	0	0/0			
at SDSL	J 0/0	0-0-0	0.0-0	0.0-0	0	0	0	0/0			
NEV	0/0	0-0-0	0.0-0	0.0-0	0	0	0	0/0			
BSU	0/0	0-0-0	0.0-0	0.0-0	0	0	0	0/0			
at UNM	0/0	0-0-0	0.0-0	0.0-0	0	0	0	0/0			



96 - SIR MELLS DT • 6-4 • 300 • R-FR-TR Orlando, Florida

(Liberty (NEV) HS) (Oregon)

CAREER STATS - DEFENSE

Year	G/GS	UA-AT-TT	TFL	Sack	INT	PB	FF	FR
2022	1/0	0-0-0	0.0-0	0.0-0	0-0	1	0	0
2023	7/0	3-4-7	1.0-11	1.0-11	0-0	0	1	0
TOTAL	7/0	3-4-7	1.0-11	1.0-11	0-0	1	1	0

CAREER HIGHS - DEFENSE

Tackles: 3, vs. James Madison (9/23/23) TFL: 1.0, vs. James Madison (9/23/23) Sacks: 1.0, vs. James Madison (9/23/23) PBU: 1, vs. Eastern Washington (9/10/22)



2023 UTAH STATE PLAYER STATS



GAME-BY-GAME DEFENSE										
2023	G/GS	U-A-T	TFL	Sack	INT	PB	QH	F/R		
at lowa	1/0	0-0-0	0.0-0	0.0-0	0	0	0	0/0		
ISU	1/0	0-0-0	0.0-0	0.0-0	0	0	0	0/0		
at AFA	1/0	0-2-2	0.0-0	0.0-0	0	0	0	0/0		
JMU	1/0	2-1-3	1.0-11	1.0-11	0	0	0	1/0		
at UCon	n 1/0	1-1-2	0.0-0	0.0-0	0	0	0	0/0		
CSU	1/0	0-0-0	0.0-0	0.0-0	0	0	0	0/0		
FS	1/0	0-0-0	0.0-0	0.0-0	0	0	0	0/0		
at SJSU	0/0	0-0-0	0.0-0	0.0-0	0	0	0	0/0		
at SDSU	0/0	0-0-0	0.0-0	0.0-0	0	0	0	0/0		
NEV	0/0	0-0-0	0.0-0	0.0-0	0	0	0	0/0		
BSU	0/0	0-0-0	0.0-0	0.0-0	0	0	0	0/0		
at UNM	0/0	0-0-0	0.0-0	0.0-0	0	0	0	0/0		



98 - CIAN SLONE DE • 6-4 • 225 • JR-JC Rocklin, California (Rocklin HS) (American River College)

CAREER STATS - DEFENSE

 Year
 G/GS
 UA-AT-TT
 TFL
 Sack
 INT
 PB
 FF
 FR

 2023
 7/4
 7-7-14
 2.0-1
 1.0-1
 0-0
 2
 0
 1

CAREER HIGHS - DEFENSE

Tackles: 6, at UConn (9/30/23)
TFL: 1.0, vs. Fresno State (10/13/23)
Sack: 1.0, vs. Fresno State (10/13/23)

PBU: 1, vs. two opponents FR: 1, vs. Idaho State (9/9/23) QBH: 3, vs. Idaho State (9/9/23)

GAME	-BY-0	SAME	DEFE	NSE				
2023	G/GS	U-A-T	TFL	Sack	INT	PB	QH	F/R
at lowa	1/0	0-0-0	0.0-0	0.0-0	0	1	1	0/0
ISU	1/1	1-0-1	0.0-0	0.0-0	0	0	3	0/1
at AFA	1/0	0-0-0	0.0-0	0.0-0	0	0	0	0/0
JMU	1/1	2-1-3	0.0-0	0.0-0	0	0	0	0/0
at UCon	n 1/0	3-3-6	0.5-0	0.0-0	0	0	0	0/0
CSU	1/1	0-3-3	0.5-0	0.0-0	0	1	1	0/0
FS	1/1	1-0-1	1.0-1	1.0-1	0	0	1	0/0
at SJSU	0/0	0-0-0	0.0-0	0.0-0	0	0	0	0/0
at SDSL	J 0/0	0-0-0	0.0-0	0.0-0	0	0	0	0/0
NEV	0/0	0-0-0	0.0-0	0.0-0	0	0	0	0/0
BSU	0/0	0-0-0	0.0-0	0.0-0	0	0	0	0/0
at UNM	0/0	0-0-0	0.0-0	0.0-0	0	0	0	0/0



/// GAME 6 RECAP vs. COLORADO STATE ///





October 7, 2023 MERLIN OLSEN FIELD AT MAVERIK STADIUM

SCORING SUMMARY

	1	2	3	4	FINAL
Colorado State	17	0	0	7	24
Utah State	3	14	14	13	44

First Quarter

CSU- Noyes 30 yd FG (11:27)

CSU- Horton 79 yd punt return (Noyes kick, 10:36)

CSU- Schield 22 yd run (Noyes kick, 9:34)

USU- Nimrod 43 yd FG (0:20)

Second Quarter

USU-Booth 22 yd run (Nimrod kick, 6:10)

USU-Royals 24 yd pass from Legas (Nimrod kick, 3:50)

Third Quarter

Fourth Quarter

USU-Vaughn 76 yd pass from Legas (Nimrod kick, 13:49) USU- Royals 51 yd pass from Legas (Nimrod kick, 11:53)

USU- M. Davis 19 yd pass from Legas (kick failed, 11:38)

CSU- Johnson 10 yd run (Noyes kick, 8:55)

USU-Booth 48 yd run (Nimrod kick, 4:58) Attendance: 22.864

TEAM STATISTICS

CSU	USU
20	28
95	252
225	387
320	639
0-0	4-0
3-2	2-2
7-308/44.0	5-217/43.4
2-86-1/43.0	3-8-0/2.7
4-61-0/15.2	1-4-0/4.0
2-25-0	3-0-0
0-0-0	0-0-0
27:10	32:50
6-19	8-17
	20 95 225 320 0-0 3-2 7-308/44.0 2-86-1/43.0 4-61-0/15.2 2-25-0 0-0-0

INDIVIDUAL RUSHING

CSU: Johnson, 17-56, TD; Schield, 5-29, TD; Edwards, 2-18; Fowler-Nicolosi, 1-(-3); TEAM, 1-(-5).

USU: Booth, 14-141, 2TD; Briggs Jr., 19-80; Faison, 9-51; Legas, 13-(-20).

INDIVIDUAL PASSING (C-A-I, Yds, TD)

CSU: Fowler-Nicolosi, 26-57-3, 225, 0.

USU: Legas, 19-29-2, 387, 4.

INDIVIDUAL RECEIVING

CSU: Brown IV, 6-54; Holker, 6-50; Horton, 3-20; Goffney, 2-23; Ross-Simmons, 2-22; Johnson, 2-17; Brown II, 2-14; Schield, 2-9: Olson, 1-16

USU: Vaughn, 8-143, TD; Royals, 6-140, 2TD; M. Davis, 5-104,

USU Punt Returns: M. Davis, 2-8. USU KO Returns: Booth, 1-4.

USU Interception Returns: Larsen, 2-0; Harris, 1-0. USU Tackle Leaders: Tafisi Jr., 9; Larsen, 7; Dye, 7; Harris, 6;

UTAH STATE STARTERS

Switzer, 6.

OFFENSE		DEFENS	E
LT	Knapp	DE	C. Slone
LG	Bowles	DT	Motu'apuaka
С	Maui	DT	Tuiaki
RG	T. Motu'apuaka	DE	Fitzgerald
RT	Andersen	LB	Tafisi Jr.
WR	Vaughn	LB	Switzer
WR	M. Davis	CB	Francois
WR	Royals	CB	Anyanwu
TE	Lane	S	Larsen
RB	Booth	S	Dye
OB	Legas	CB	Dickerson



Graduate senior QB Cooper Legas (5) was 19-of-29 passing for a career-high 387 yards and a careerbest four touchdowns in Utah State's 44-24 Mountain West home win against Colorado State.

LOGAN, Utah - After spotting Colorado State a 17-point lead less than six minutes into the game, Utah State erupted for 37 unanswered points en route to a dominating 44-24 Homecoming victory on Merlin Olsen Field at Maverik Stadium on Saturday, Oct. 7, 2023.

Graduate senior QB Cooper Legas completed 19-of-29 passes for a career-high 387 yards and a career-best four touchdowns. His final touchdown pass of the night, a 19-yarder to juniorWR Micah Davis, capped the scoring onslaught and gave the Aggies (3-3, 1-1 Mountain West) a 37-17 lead with 11:38 to go in the game.

The game marked the second-consecutive week Utah State has come back from 17 down to win, which is tied for the fourth-largest comeback in school history. The Aggies trailed 17-0 in the first quarter at UConn a week ago, but rallied for a thrilling 34-33 road victory over the Huskies.

Under third-year head coach Blake Anderson, the Aggies have posted 14 come-frombehind wins, including nine by double digits.

Davis, who caught a career-best five passes for a season-high 104 yards, was one of three Aggies to reach the 100-yard receiving plateau. Senior WR Terrell Vaughn, held without a catch a week ago at UConn, led USU with eight catches for 143 yards and one touchdown, while junior WR Jalen Royals hauled in six passes for 140 yards and two touchdowns.

It is just the second time in school history and first since the 1996 campaign that Utah State had three players with 100 yards receiving. It is also just the second time in school history that the Aggies have had three 100-yard receivers and a 100-yard rusher in the same game, joining the 1996 squad that accomplished the feat against CSUN.

Limited to a mere 46 yards in the first quarter, Utah State finished with 639 yards of total offense, which is the 10th-most in school history.

With the game tied at 17 at the half, Utah State scored 14 points in the first 3:07 of the third quarter on a 76-yard touchdown pass to Vaughn and a 51-yard strike to Royals.

Junior RB **Davon Booth** led the Aggies' ground attack as he rushed for a career-high 141 yards and a career-high-tying two touchdowns on 14 carries. Sophomore RB Robert Briggs Jr. nearly gave Utah State two 100-yard rushers as he gained 80 yards on a career-high-tying 19 carries. USU finished the game with 252 rushing yards.

Brayden Fowler-Nicolosi was 26-of-57 passing for 225 yards in a losing effort for the Rams (2-3, 0-1), who had their two-game winning streak snapped. CSU, who entered the game wit the third-best passing attack in the nation at 383.5 yards per outing, finished with 320 yards of total offense.

Utah State's defense had five takeaways on the night as sophomore S Ike Larsen had a career-high-tying two interceptions, while fellow sophomore S Simeon Harris recorded the first interception of his career.

Sophomore DT Seni Tuiaki and junior DE Blaine Spires each recovered a fumble for the Aggies. For Tuiaki, it was the first of his career. Graduate senior ILB MJTafisi Jr. led Utah State with nine tackles, which included a career-high-tying 2.0 tackles for loss and a forced fumble, while Larsen and sophomore S Devin Dye had seven stops apiece.

The Aggies also recorded an eyepopping 14 quarterback hurries, DT Hale Motu'apuaka.



including a career-best four by senior Sophomore S Ike Larsen (6) tied his career high with two interceptions, while adding seven tackles and one pass breakup, against the Rams.



2023 UTAH STATE GAME RECAPS

/// GAME 5 RECAP vs. UCONN ///





September 30, 2023

PRATT & WHITNEY STADIUM

SCORI	NG S	SUM	IΜA	RY

	1	2	3	4	FINAL
Utah State	0	7	17	10	34
UConn	7	10	0	16	33

First Quarter

UConn-Stafford 1 yd run (McFadden kick, 1:14)

Second Quarter

UConn-Harris 4 yd pass from Roberson (McFadden kick, 14:12)

UConn - McFadden 36 yd FG (0:37)

USU- Bowman 63 yd pass from Hillstead (Nimrod kick, 0:14)

Third Quarter

USU- Royals 15 yd pass from Legas (Nimrod kick, 12:21)

USU- Nimrod 37 yd FG (6:56)

USU-Royals 71 yd pass from Legas (Nimrod kick, 3:52)

Fourth Quarter

UConn-Porter 28 yd pass from Roberson (McFadden kick, 14:17) USU-Royals 52 yd pass from Legas (Nimrod kick, 12:36)

UConn - McFadden 38 yd FG (10:29) USU- Nimrod 24 yd FG (5:20)

UConn - Stafford 1 yd run (kick failed, 0:40).

Attendance: 18,400

TEAM STATISTICS

	USU	UCONN
First Downs	21	26
Rushing	101	218
Passing	315	255
Total Offense	416	473
Fumbles: Number-Lost	0-0	4-0
Penalties: Number-Yards	7-67	9-97
Punts-Yards/Avg.	4-155/38.8	4-146/36.5
Punt returns: No-Yds-TD/Avg.	3-35-0/11.7	0-0-0/0.0
Kickoff Returns: No-Yds-TD/Avg.	1-22-0/22.0	4-43-0/10.8
Interceptions: No-Yds-TD	1-0-0	2-0-0
Fumble Returns: No-Yds-TD	0-0-0	0-0-0
PossessionTime	21:31	38:29
Third-Down Conversions	4-11	5-14

INDIVIDUAL RUSHING

USU: Legas, 6-26; Hillstead, 6-26; Briggs Jr., 8-17; Faison, 5-17; Booth, 6-16; TEAM, 1-(-1).

UCONN: Rosa, 15-92; Edwards, 13-73; Porter, 1-34; Roberson, 8-15; Stafford, 5-11, 2TD.

INDIVIDUAL PASSING (C-A-I, Yds, TD)

USU: Legas, 11-13-0, 204, 3; Hillstead, 6-11-2, 111, 1. UCONN: Roberson, 23-32-1, 255, 1.

INDIVIDUAL RECEIVING

USU: Royals, 7-185, 3TD; Bowman, 1-63, TD; Lane, 3-24; Booth, 3-15; Faison, 1-12; M. Davis, 1-10; Briggs Jr., 1-6. UCONN: Ross, 7-70; Buckman, 4-56; Joly, 3-44; Porter, 2-28, TD; Rosa, 3-28; Stafford, 1-10; Clercius, 1-9; Edwards, 1-6; Harris, 1-4, TD.

USU Punt Returns: M. Davis, 3-35. USU KO Returns: Vaugh, 1-22. USU Interception Returns: Dye, 1-0.

USU Tackle Leaders: Tafisi Jr., 13; Switzer, 10; Dye, 10; Drew, 7;

Larsen, 6; C. Slone, 6.

UTAH STATE STARTERS

OFFENSE		DEFENSE	
LT	Knapp	DE	Migao
LG	Meacham	DT	Motu'apuaka
С	Maui	DT	Tuiaki
RG	Radford	DE	Fitzgerald
RT	Andersen	LB	Tafisi Jr.
WR	Vaughn	LB	Barthiel
WR	Bowman	LB	Switzer
WR	Royals	CB	Anyanwu
TE	Lane	S	Larsen
RB	Booth	S	Dye
OB	Hillstead	CB	Dickerson



Junior WR Jalen Royals (1) had a career-high-tying seven receptions for a career-high 185 yards and a career-best three touchdowns in Utah State's 34-33 road win against UConn.

EAST HARTFORD, Connecticut - Sophomore S Ike Larsen blocked the potential gametying extra point with 40 seconds remaining to help Utah State hold off UConn 34-33 on Saturday, Sept. 30, 2023, at Pratt & Whitney Stadium at Rentschler Field.

The blocked extra point came after the Huskies (0-5) pulled to within one on a 1-yard touchdown run by Jelani Stafford. The score capped a nine-play, 85-yard drive for the hosts.

Graduate senior QB Cooper Legas helped the Aggies (2-3) rally from down 17 points in the second guarter as he replaced starter McCae Hillstead in the third guarter after the freshman was injured on a late hit. The 17-point comeback for USU is tied for the fourthlargest in school history.

Utah State also improved to 9-1 under head coach Blake Anderson in one-score games and notched its 13th come-from-behind win under Anderson, including its eighth when trailing by double digits.

Utah State had six players make their first-career start in the game, including three along the offensive line due to injuries.

Legas was 11-of-13 passing for 204 yards and a career-high-tying three touchdowns, including a 52-yarder to junior WR Jalen Royals that gave Utah State the lead for good, 31-24 with 12:36 left in the game. Royals finished with a career-high-tying seven catches for a career-best 185 yards and a career-high three touchdowns. It was Royals' first-career 100-yard receiving game.

Prior to being hurt, Hillstead was 6-of-11 passing for 111 yards and one touchdown, to go along with two interceptions.

UConn QBTaQuan Roberson was 23-of-32 for 255 yards and one touchdown.

The Huskies jumped out to a two-touchdown advantage early in the second quarter and appeared as if they were going to take a 17-0 lead into the locker room at the half following a 36-yard field goal by Joe McFadden with 37 seconds to go until the break.

However, Utah State had other ideas. Hillstead threw a 63-yard touchdown pass to graduate junior WR Colby Bowman with 14 seconds remaining on the clock to pull the Aggies to within 17-7. USU went 75 yards on just two plays for the score.

Prior to that two-play drive, Utah State had just 22 yards of total offense and one first down in the game. UConn ran 30 mores plays (47-17) than USU in the first half, had a dozen more first downs (15-3) and more than doubled the Aggies in total yardage (253-97).

The Huskies finished with 473 yards of total offense (255 passing, 218 rushing), while

USU, which improved to 3-0 all-time against UConn, amassed 416 yards (315 passing, 101 rushing).

Utah State had the ball inside UConn territory the first two times possessions of the game following an interception by sophomore S Devin Dye and a 21-yard punt return by junior WR Micah Davis.

Graduate senior ILB MJ Tafisi Jr. recorded a career-high-tying 13 tackles, while redshirt junior ILB Anthony Switzer added 10 stops to match his career high. Switzer also had his firstcareer sack and posted a career-best 3.0 tackles for loss. Dye tallied a careerhigh 10 tackles, to go along with his second interception in as many games.

Junior PK Elliott Nimrod scored 10 (37, 24) and four extra points.



points for USU with two field goals Sophomore S lke Larsen (6) blocked the game-tying extra point with 40 seconds remaining against the Huskies, while adding six tackles and a pass breakup.





/// GAME 4 RECAP vs. JAMES MADISON ///





September 23, 2023 MERLIN OLSEN FIELD AT MAVERIK STADIUM

SCORING SUMMARY

	1	2	3	4	FINAL
James Madison	17	21	0	7	45
Utah State	0	17	14	7	38

First Quarter

JMU- Dollison 54 yd pass from McCloud (Wise kick, 14:03)

JMU-Wise 20 yd FG (8:06)

JMU- McCloud 1 yd run (Wise kick, 4:44)

Second Quarter

JMU-Sproles 3 yd pass from McCloud (Wise kick, 14:51)

USU- Nimrod 18 yd run (Nimrod kick, 10:29)

JMU- Brown 57 vd pass from McCloud (Wise kick, 7:37)

USU-Bowman 73 yd pass from Hillstead (Nimrod kick, 6:27)

JMU- McCloud 1 yd run (Wise kick, 1:32)

USU- Nimrod 28 yd FG (0:07)

Third Quarter

USU-Vaughn 20 yd pass from Hillstead (Nimrod kick, 10:36) USU-Vaughn 6 yd pass from Hillstead (Nimrod kick, 4:23)

Fourth Quarter

USU- M. Davis 76 yd pass from Hillstead (Nimrod kick, 11:01) JMU- Brown 74 yd pass from McCloud (Wise kick, 5:52) Attendance: 18,400

TEAM STATISTICS

	JMU	USU
First Downs	23	21
Rushing	148	98
Passing	364	402
Total Offense	512	500
Fumbles: Number-Lost	3-3	0-0
Penalties: Number-Yards	6-35	9-80
Punts-Yards/Avg.	4-157/39.2	5-227/45.4
Punt returns: No-Yds-TD/Avg.	2-18-0/9.0	1-35-0/25.0
Kickoff Returns: No-Yds-TD/Avg.	2-56-0/28.0	3-46-0/15.3
Interceptions: No-Yds-TD	3-15-0	2-16-0
Fumble Returns: No-Yds-TD	0-0-0	0-0-0
PossessionTime	29:45	30:15
Third-Down Conversions	3-12	7-18

INDIVIDUAL RUSHING

JMU: Black, 17-76; Lawton, 6-35; McCloud, 9-26, 2TD; Palmer, 5-15; TEAM, 2-(-4).

USU: Booth, 21-103; Nimrod, 1-18, TD; Briggs Jr., 2-6; Faison, 1-(-3); Hillstead, 6-(-26).

INDIVIDUAL PASSING (C-A-I, Yds, TD)

JMU: McCloud, 23-42-2, 364, 4.

USU: Hillstead, 25-47-3, 399, 4; M. Davis, 1-1-0, 2, 0; Kotsanlee, 1-1-0, 1, 0.

INDIVIDUAL RECEIVING

JMU: Brown, 5-160, 2TD; Black, 5-43; Sarratt, 4-45; Knight, 3-26; Sproles, 3-14, TD; Dollison, 1-54, TD; Wright, 1-11; Hud-

USU: Vaughn, 10-124, 2TD; Royals, 7-57; Tia, 3-47; M. Davis, 2-82, TD; Bowman, 2-78, TD; Lane, 2-17; Booth, 1-(-3).

USU Punt Returns: M. Davis, 1-35. USU KO Returns: M. Davis, 3-46.

USU Interception Returns: Dve. 1-14: Switzer. 1-2. USUTackle Leaders: Larsen, 10; Dye, 9; Francois, 7; Tafisi Jr., 7; Anyanwu, 6.

UTAH STATE STARTERS

OFFENSE		DEFEN	DEFENSE		
LT	Andersen	DE	C. Slone		
LG	Meacham	DT	Motu'apuaka		
С	Alo	DT	Tuiaki		
RG	T. Motu'apuaka	DE	Fitzgerald		
RT	Motes	LB	Tafisi Jr.		
WR	Vaughn	LB	Switzer		
WR	Bowman	CB	Anyanwu		
WR	Royals	S	Francois		
TE	Lane	S	Larsen		
RB	Faison	S	Harris		
OB	Hillstead	CB	Drew		



Freshman QB McCae Hillstead (10) was 25-of-47 passing for 399 yards with four touchdowns and three interceptions, all of which are career highs, in Utah State's 45-38 home loss to James Madison.

LOGAN, Utah - For the second time in as many outings, Utah State dug itself a huge first-quarter hole and could not recover. The Aggies went down fighting, though.

James Madison scored the first four times it touched the ball - three touchdowns and a field goal - but had to hold in a thrilling 45-38 win against Utah State in front of 19,994 fans on Saturday, Sept. 23, 2023.

The Aggies (1-3) trailed 24-0 just nine seconds into the second quarter and 38-17 at halftime, but fought all the way back to tie it up at 38-all with 11:01 to go in the game after junior WR Micah Davis caught a career-long 76-yard touchdown pass from freshman QB McCae Hillstead.

In his first-career start for the Aggies, Hillstead was 25-of-47 passing for 399 yards – the most in school history by a freshman - and four touchdowns. However, he also threw three interceptions.

Senior WR Terrell Vaughn caught a game-best 10 passes for a season-high 124 yards and a career-high-tying two touchdowns.

Both of Vaughn's touchdown receptions were in the third quarter, a 20- and 6-yarder, respectively, to pull the Aggies within 38-31.

Jordan McCloud was 23-of-34 passing for 364 yards and four touchdowns, to go along with two interceptions, for the Dukes (4-0), who finished with a dozen more yards (512-500).

McCloud's final touchdown pass of the night was a 74-yarder to Reggie Brown to give JMU the lead back for good, 45-38 with 5:52 to go in the fourth quarter.

However, Utah State got the ball back three more times before the clock hit zero. Unfortunately for the Aggies, they turned it over on downs once and Hillstead was intercepted twice - the second of which went off the hands of graduate junior WR Colby Bowman following a hard hit by a JMU defender.

Bowman finished with two receptions for a career-high 78 yards, including a career-long 63-yard touchdown catch in the second quarter.

Down by 24 early in the second quarter, Utah State started chipping away at the deficit when it successfully executed a fake field goal. Junior PK Elliott Nimrod initially lined up for a 35-yard field goal, but instead of going through with the kick, he took the pitch from senior P/H **Stephen Kotsanlee** and ran 18 yards for the touchdown.

The touchdown was set up by sophomore S Devin Dye's first-career interception. It was one of five turnovers the Aggies had on the night as junior S Anthony Switzer had both

a pick and a fumble recovery, while junior DE Blaine Spires also recovered a fumble.

Graduate senior OL Wade Meacham also recovered a fumble after James Madison's Jarius Reimoneng intercepted a pass, but lost the ball on the return courtesy of a hit by junior OL Cole Motes.

Sophomore S Ike Larsen had a game-high 10 tackles, including 1.0 tackles for loss, and a forced fumble. Besides his interception, Dye added a career-best nine tackles, including 0.5 tackles for loss and one pass breakup.

Junior RB Davon Booth led all rushers with a career-high 103 yards on 21 carries for the Aggies, who had negative 22 yards and zero first downs after the first quarter.



Sophomore S Ike Larsen (6) had 10 tackles, including 1.0 tackles for loss, to go along with a forced fumble against



2023 UTAH STATE GAME RECAPS

STATE

/// GAME 3 RECAP vs. AIR FORCE ///





September 15, 2023 FALCON STADIUM

SCORING SUMMARY

	1	2	3	4	FINAL
Utah State	0	7	7	7	21
Air Force	22	10	7	0	39

First Quarter

AFA- Michel 1 yd run (Michel run, 7:04) AFA- Larrier 4 yd run (Dapore kick, 5:17) AFA- Michel 2 yd run (Dapore kick, 0:11)

Second Quarter

AFA- Eldridge III 13 yd run (Dapore kick, 11:15)

USU-Vaughn 2 yd pass from Hillstead (Nimrod kick, 1:58)

AFA- Dapore 49 yd FG (0:00)

Third Quarter

AFA- Michel 2 yd run (Dapore kick, 8:45)

USU- Royals 9 yd pass from Hillstead (Nimrod kick, 5:10)
Fourth Quarter

USU- M. Davis 6 yd pass from Hillstead (Nimrod kick, 8:43)

Attendance: 18,400
TEAM STATISTICS

	USU	AFA
First Downs	20	24
Rushing	54	344
Passing	248	84
Total Offense	302	428
Fumbles: Number-Lost	1-1	0-0
Penalties: Number-Yards	4-17	6-60
Punts-Yards/Avg.	3-125/41.7	3-121/40.3
Punt returns: No-Yds-TD/Avg.	1-11-0/11.0	0-0-0/0.0
Kickoff Returns: No-Yds-TD/Avg.	2-39-0/19.5	0-0-0/0.0
Interceptions: No-Yds-TD	0-0-0	1-8-0
Fumble Returns: No-Yds-TD	0-0-0	0-0-0
<u>PossessionTime</u>	21:20	38:40
Third-Down Conversions	3-of-11	9-of-13

INDIVIDUAL RUSHING

USU: Faison, 7-40; Booth, 7-19; Hillstead, 7-6; Williams, 2-(-1); Legas, 3-(-10).

AFA: Burk, 15-110; Michel, 28-106, 3TD; Eldridge III, 7-58, TD; Larrier, 10-56, TD; Calvert, 1-6; Kinamon, 1-4; Johnson, 1-3; Carson, 1-1.

INDIVIDUAL PASSING (C-A-I, Yds, TD)

USU: Hillstead, 18-27-0, 202, 3; Legas, 2-7-1, 46, 0; Williams, 0-1-0, 0, 0.

AFA: Larrier, 3-4-0, 84, 0.

INDIVIDUAL RECEIVING

USU: Vaughn, 5-57, TD; M. Davis, 4-84, TD; Royals, 4-52, TD; Lane, 5-40; Booth, 1-9; Bowman, 1-6.

AFA: Roznos, 1-49; Engel, 1-28; Kinamon, 1-7.

USU Punt Returns: M. Davis, 1-11. USU KO Returns: Vaughn, 2-39. USU Interception Returns: None.

USUTackle Leaders: Joyce, 11; Larsen, 11; Tafisi Jr., 9; Francois, 8; Harris, 5.

UTAH STATE STARTERS

OFFENSE		DEFENS	E
LT	Frias III	DT	Vakauta
LG	Meacham	DT	Motu'apuaka
С	Alo	DT	Tuiaki
RG	T. Motu'apuaka	DE	Fitzgerald
RT	Motes	LB	Tafisi Jr.
WR	Vaughn	DB	Francois
WR	Bowman	LB	Joyce
WR	Royals	CB	Anyanwu
TE	Lane	CB	Drew
RB	Booth	BS	Harris
OB	Legas	FS	Larsen



Freshman QB McCae Hillstead (10) was 18-of-27 passing for 202 yards and three touchdowns, all of which are career highs, in Utah State's 39-21 Mountain West loss at Air Force.

USAFA, Colorado - Air Force scored touchdowns the first four times it touched the ball and never looked back in a 39-21 win against Utah State in the Mountain West opener for both teams at Falcon Stadium on Friday, Sept. 15, 2023.

True freshman QB McCae Hillstead, who replaced starter Cooper Legas early in the second quarter, was 18-of-27 passing for 202 yards and three touchdowns for the Aggies (1-2, 0-1 MW), all of which are career highs. Those 202 passing yards are the most by an Aggie true freshman since Darell Garretson threw for 298 yards against UNLV in 2013. Furthermore, Hillstead's three touchdown passes are the most by an Aggie true freshman since Kent Myers had three touchdown passes at Hawai'i in 2014.

Junior WR **Micah Davis**, who spent his first two collegiate seasons at Air Force, caught a career-high-tying four catches for 84 yards, including a 6-yard touchdown pass from Hillstead that capped the game's scoring with 8:43 left in the fourth quarter.

For the third-straight game, senior WR **Terrell Vaughn** led Utah State in receptions as he had five catches for 57 yards, including a 2-yarder from Hillstead for the Aggies' first touchdown of the night late in the second quarter.

Junior WR **Jalen Royals** also found the end zone for the Aggies on a 9-yard pass from Hillstead in the third quarter. He finished with four receptions for a career-high 52 yards. Junior TE **Broc Lane** had five receptions for 40 yards, both career highs.

Junior RB **Rahsul Faison** led the Aggies on ground as he gained 40 yards on a career-high seven carries. As a team, USU finished with a season-low 54 rushing yards.

Emmanuel Michel powered the offense for Air Force (3-0, 1-0) on the night as he rushed for 106 yards and three touchdowns. Owen Burk also eclipsed the century mark on the ground with 110 yards rushing on 15 carries.

Air Force QB Zac Larrier was 3-for-4 passing for 84 yards, to go along with 56 yards rushing and a touchdown. The Falcons racked up 428 yards of total offense, but allowed a season-high 302 yards.

Utah State did finish the game with a season-low four penalties for just 17 yards, but committed two turnovers with one interception and a lost fumble, while Air Force did not turn the ball over once during the game. Air Force also controlled the ball for 38:40 as compared to just 21:20 for the Aggies.

Two of Air Force's first-half touchdowns came after turnovers by USU, which had its two-game winning streak against the Falcons snapped.

Following the second of those two turnovers, an interception thrown by Legas, Utah State head coach **Blake Anderson** made the change under center.

Defensively, sophomore ILB Cole Joyce finished with a career-high 11 tackles, including 1.0 tackles for loss and 1.0 sacks. Sophomore S Ike Larsen also had 11 stops, which was a career best. Junior CB Jaiden Francois added a career-high eight tackles, while sophomore CB JD Drew had a career-best four stops. Sophomore S Devin Dye also had a career high four tackles and redshirt freshman DT Sir Mells finished with a career-best two stops.



Sophomore ILB Cole Joyce (20) had a career-high 11 tackles, which included a career-high-tying 1.0 sacks, against the Falcons



USU

5-of-10



/// GAME 2 RECAP vs. IDAHO STATE ///





September 9, 2023 MERLIN OLSEN FIELD AT MAVERIK STADIUM

SCORING SUMMARY

	1	2	3	4	FINAL
Idaho State	7	7	7	7	28
Utah State	7	44	14	13	78

USU- Briggs 58 yd run (Testa kick, 14:33) ISU - Fredrickson 9 yd run (Kopcho kick, 10:59)

Second Quarter

USU- Booth 8 yd run (Testa kick, 14:51)

USU-Booth 40 yd run (Testa kick, 12:09)

USU-Vaughn 4 yd pass from Legas (Testa kick, 6:35) USU- Larsen 47 yd interception return (run failed, 5:44)

USU- Royals 20 yd pass from Legas (Nimrod kick, 5:24)

USU - Faison 60 vd run (Nimrod kick, 4:08)

ISU- Fredrickson 15 yd pass from Hays (Kopcho kick, 0:16) USU - Nimrod 37 yd field goal (0:05)

Third Quarter

USU-Vaughn 5 yd pass from Williams (Nimrod kick, 8:58) USU - Davis 47 yd pass from Williams (Nimrod kick, 3:58) ISU-Shulikov 12 yd pass from Hays (Kopcho kick, 0:00) Fourth Quarter

ISU- Hunter 1 yd run (Kopcho kick, 9:15)

USU- Jones 1 yd run (kick failed, 4:25)

USU- Francois 75 yd interception return (Nimrod kick, 0:54)

Attendance: 20,034 **TEAM STATISTICS**

First Downs	28	23
Rushing	101	380
Passing	323	211
Total Offense	424	591
Fumbles: Number-Lost	2-1	1-0
Penalties: Number-Yards	0-0	4-35
Punts-Yards/Avg.	7-283/40.4	3-136/45.3
Bunt returner No Vde TD/Ava	0.0.0/0.0	2 16 0/5 2

ISU

7-of-16

Fumbles: Number-Lost	2-1	1-0
Penalties: Number-Yards	0-0	4-35
Punts-Yards/Avg.	7-283/40.4	3-136/45.3
Punt returns: No-Yds-TD/Avg.	0-0-0/0.0	3-16-0/5.3
Kickoff Returns: No-Yds-TD/Avg.	3-59-0/19.7	3-70-0/23.3
Interceptions: No-Yds-TD	0-0-0	2-122-2
Fumble Returns: No-Yds-TD	0-0-0	1-0-0
Possession Time Possession Time	27:37	26:29

Third-Down Conversions INDIVIDUAL RUSHING

ISU: Gasu, 6-30; Kauhi, 6-27; Hunter, 10-19, TD; Taylor, 3-13; Hays, 1-9; Cooke, 4-3.

USU: Briggs Jr., 9-101, TD; Faison, 5-95, TD; Booth, 6-83, 2TD; Jones, 8-32, TD; Williams, 4-30; Legas, 6-18; Hillstead, 2-17; Vaughn, 1-4.

INDIVIDUAL PASSING (C-A-I, Yds, TD)

ISU: Cooke, 20-30-1, 185, 1; Hays, 11-17-0, 114, 2; Cavallero, 3-6-1, 24, 0,

USU: Legas, 14-16-0, 125, 2; Williams, 5-7-0, 68, 2; Hillstead, 3-5-0, 18, 0.

INDIVIDUAL RECEIVING

ISU: James, 9-48; Fredrickson, 8-116, 2TD; Jordan Jr., 4-31; Dailey Jr., 2-26; Shulikov, 2-25, TD; Wallace, 2-20, TD; Hunter, Kauhi, 2-0; Isom, 1-18; Gasu, 1-17; Mason, 1-12. USU: Vaughn, 11-73, 2TD; Royals, 3-49, TD; K. Davis, 2-14; M. Davis, 1-47, TD; Bowman, 1-12; Lane, 1-8; Rowan, 1-4; Monney, 1-3; Booth, 1-1.

USU Punt Returns: M. Davis, 3-16.

USU KO Returns: Briggs Jr., 1-50; Vaughn, 1-15; Jones, 1-5. USU Interception Returns: François, 1-75, TD; Larsen, 1-47, TD USU Tackle Leaders: Switzer, 10: Harris, 8: François, 7: Anvanwu, 6; Fltzgerald, 6.

UTAH STATE STARTERS

OFFENSI		DEFENS	E
LT	Frias III	DE	C. Sione
LG	Meacham	DT	Motu'apuaka
С	Alo	DT	Tuiaki
RG	T. Motu'apuaka	DE	Fitzgerald
RT	Motes	CB	Gabriel
WR	Vaughn	DB	Francois
WR	Bowman	S	Switzer
WR	Royals	CB	Anyanwu
TE	Monney	CB	Drew
RB	Briggs Jr.	BS	Harris
QB	Legas	FS	Larsen



Sophomore RB Robert Briggs Jr. (2) had 151 all-purpose yards as he rushed for a career-high 101 yards on just nine carries and scored his second-career touchdown on a career-long 58-vard run in Utah State's 78-28 home win against Idaho State. Briggs also had a 50-yard kickoff return in the game.

LOGAN, Utah-Sophomore RB Robert Briggs Jr. rushed for a career-high 101 yards and one touchdown on nine carries to help lead Utah State to a dominating 78-28 home-opening win against Idaho State on Merlin Olsen Field at Maverik Stadium on Saturday, Sept. 9, 2023.

The Aggies (1-1) racked up 591 yards of total offense, including 380 on the ground - the 19th-most in school history. Junior RB Rahsul Faison nearly eclipsed the century mark as he had 95 yards rushing and one touchdown on just five carries, while fellow junior RB Davon Booth ran for 83 yards and two scores on just six carries.

This was Utah State's sixth-consecutive victory over Idaho State (0-2), which finished with 424 total yards – 323 through the air and 101 on the ground.

The 78 points scored by the Aggies are the fourth-most in school history and the most since 1919, when they defeated these same Bengals by a whopping 136-0.

Utah State senior QB Cooper Legas was 14-of-16 passing for 125 yards and two touchdowns. Two other signal callers got into the game for the Aggies as junior Levi Williams was 5-of-7 passing for 68 yards and two touchdowns, while freshman McCae Hillstead made his Aggie debut, completing 3-of-5 passes for 18 yards.

Senior WR Terrell Vaughn caught 11 passes for 73 yards and a career-high-tying two touchdowns. He is the first Aggie since Kevin Curtis in 2001 to have double-digit receptions in back-to-back games. In Utah State's season opener at then-No. 25 Iowa on Sept. 2, Vaughn hauled in a career-best 12 receptions for 93 yards and one touchdown.

While the Aggie offense found the end zone nine times on the night, the defense also got into the scoring act on two occasions. Sophomore S Ike Larsen intercepted a pass by Idaho State's Jordan Cooke and returned it 47 yards for a touchdown to give USU a 34-7 lead with 5:44 remaining in the second quarter. It was his fifth-career interception and second career pick-six.

Junior CB Jaiden Francois capped the game's scoring with a pick-six of his own, returning it 75 yards for a touchdown with 54 seconds remaining in the fourth. The pass by Idaho State's Matthew Cavallero was broken up by sophomore S Devin Dye and hauled in by Francois.

Both teams scored on their respective opening drives. Utah State needed just two plays to find the end zone as Briggs scored on a career-long 58-yard run just 27 seconds into the contest. The Bengals tied it at 7-all when Cooke found Christian Fredrickson from nine yards.

The score remained the same as the two teams headed to the second quarter, where the Aggies broke things open by scoring an eye-popping 44 points - the most in any quarter in school history including 20 points in a 71-second span.

Utah Statewent into halftime leading 51-14. The 51 points scored by the Aggies during the first 30 minutes of play are the second-most in school history.

Redshirt junior S Anthony Switzer recorded both a game- and career-high 10 tackles on the night, while senior punter Stephen Kotsanlee had a careerlong 69-yard punt.

Other Aggies to find the end zone on the night included senior RB Cooper Jones (1-ydrun), juniorWR Micah Davis (47-yard catch) and fellow junior WR Jalen Royals (20-yard catch). Junior PK **Elliott Nimrod** added a 37-yard field goal for USU.



Junior CB Jaiden Francois (10) had a career-high seven tackles, which included a career-best 1.5 tackles for loss, while adding his first-career interception that he returned 75 vards for his first-career touchdown against the Bengals.



2023 UTAH STATE GAME RECAPS



/// GAME 1 RECAP vs. IOWA ///





September 2, 2023

KINNICK STADIUM

SCORING SUMMARY

	1	2	3	4	FINAL
Utah State	0	3	3	8	14
#25 lowa	14	3	0	7	24

First Quarter

IOWA- Anderson 36 yd pass from McNamara (Stevens kick, 14:18) IOWA- All 3 yd pass from McNamara (Stevens kick, 7:44)

Second Quarter

USU-Testa 32 yd field goal (11:03) IOWA- Stevens 20 yd field goal (0:07)

Third Quarter

USU - Nimrod 45 yd field goal (12:02)

Fourth Quarter

IOWA - Johnson 3 yd run (Stevens kick, 10:17) USU-Vaughn 16 yd pass from Legas (2-pt play good, 1:36) Attendance: 69,250

TEAM STATISTICS

	USU	IOWA
First Downs	19	18
Rushing	116	88
Passing	213	196
Total Offense	329	284
Fumbles: Number-Lost	0-0	2-0
Penalties: Number-Yards	10-91	7-50
Punts-Yards/Avg.	6-266/44.3	7-329/47.0
Punt returns: No-Yds-TD/Avg.	2-22-0/11.0	3-3-0/1.0
Kickoff Returns: No-Yds-TD/Avg.	0-0-0/0.0	1-54-0/54.0
Interceptions: No-Yds-TD	0-0-0	1-0-0
Fumble Returns: No-Yds-TD	0-0-0	0-0-0
Possession Time Possession Time	27:48	32:12
Third-Down Conversions	5-of-17	6-of-17

INDIVIDUAL RUSHING

USU: Faison, 7-59; Booth, 8-33; Legas, 7-17; Briggs Jr., 2-7. **IOWA**: Johnson, 19-63, TD; Wetjen, 3-22; Williams, 6-16; Patterson, 5-(-2); TEAM, 1-(-2); McNamara, 2-(-9).

INDIVIDUAL PASSING (C-A-I, Yds, TD)

USU: Legas, 32-48-1, 213, 1.

IOWA: McNamara, 17-30-0, 191, 2; Hill, 1-3-0, 5, 0.

INDIVIDUAL RECEIVING

USU: Vaughn, 12-93, TD; Royals, 5-39; M. Davis, 3-22; Faison, 3-37; Briggs Jr., 3-13; Tia, 2-15; Bowman, 2-12; Booth, 2-10. IOWA: Lachey, 7-73; All, 3-15, TD; Anderson, 2-41, TD; Ragaini, 2-36; Patterson, 2-19; Williams, 2-12.

USU Punt Returns: M. Davis, 2-22.

USU KO Returns: None.
USU Interception Returns: None.

USUTackle Leaders: Tafisik Jr., 12; Harris, 8; Switzer, 8.

DEEENICE

UTAH STATE STARTERS

OLLEINO	<u> </u>	DELEINO	_
LT	Frias III	DE	Fitzgerald
LG	Meacham	DT	Tuiaki
С	Alo	DT	Vakauta
RG	T. Motu'apuaka	DE	En. Migao
RT	Motes	LB	Alford
WR	Vaughn	LB	Tafisi Jr.
WR	Davis	LB	Switzer
WR	Royals	CB	Anyanwu
WR	Tia	CB	Drew
RB	Briggs Jr.	BS	Harris
QB	Legas	FS	Larsen



Graduate senior QB Cooper Legas (5) was 32-of-48 passing for 213 yards with one touchdown and one interception in Utah State's 24-14 loss at Iowa. Legas also rushed for 17 yards on seven carries.

IOWA CITY, Iowa- Senior QB **Cooper Legas** passed for 213 yards and one touchdown as Utah State opened its season with a hard-fought 24-14 loss to No. 25 lowa on Saturday, Sept. 2, 2023, at Kinnick Stadium.

Senior WR **Terrell Vaughn** caught a career-high 12 passes for 93 yards. Vaughn's 16-yard touchdown catch with 1:36 to go in the game pulled the Aggies (0-1) to within 24-12. Utah State went for two and got it on a pass from Legas to junior RB **Rahsul Faison**.

Junior WR **Jalen Royals** added a career-high five receptions for a career-best 39 yards as eight different Aggies caught passes in the game.

Faison led the Aggies in rushing with 59 yards on seven carries and ended the game with 81 all-purpose yards as he also caught three passes for 37 yards. Following the touchdown and two-point conversion, Utah State attempted an onside kick, but lowa (1-0) recovered it.

Legas was 32-of-48 through the air, both of which were career bests, to go along with 17 yards rushing on seven carries. He threw one interception as well.

Cade McNamara completed 17-of-30 passes for 191 yards and two touchdowns to help stake the Hawkeyes to a 14-0 lead midway through the first half.

Luke Lachey was lowa's favorite target on the day as he caught seven passes for 73 yards.

The Hawkeyes scored the first two times they touched the ball. Following a 54-yard return on the opening kickoff by Kaleb Johnson, the hosts scored two plays later on a 36-yard touchdown pass from McNamara to Seth Anderson to make it 7-0.

McNamara threw his second touchdown of the quarter on lowa's next series, a 3-yarder to Erick All on fourth-down to give the hosts a 14-0 lead with 7:44 remaining.

Neither team found the end zone the rest of the half, trading field goals instead. Junior PK **William Testa** got the Aggies on the board with 11:03 to go in the second quarter with a 32-yard field goal to make it 14-3, capping a 16-play drive.

Just before halftime, Drew Stevens split the uprights from 20 yards out to send lowa into the break with a 17-3 advantage.

Utah State junior PK **Elliott Nimrod** cut the deficit to 17-6 when he drilled the first field goal of his Aggie career, a 45-yarder with 12:02 left in the third guarter.

The Hawkeyes made it 24-6 with 10:17 remaining in the game on a 3-yard touchdown run by Johnson.

Graduate senior ILB MJ Tafisi Jr. had his sixth-career double-digit tackle outing as he led

the Aggies with 12 stops, including a career-high 3.0 tackles for loss, to go along with his first-career forced fumble. Redshirt junior S Anthony Switzer and sophomore S Simeon Harris recorded eight tackles apiece in their respective Utah State debuts. Sophomore S Ike Larsen had four tackles, a career-high-tying two pass breakups, and a blocked punt, which extended his school record to four.

The Aggies, who had a total of 29 players make their Utah State debuts, gained 329 total yards, including 116 on the ground alone, while limiting the Hawkeyes to just 284 yards of total offense

Utah State's defense finished the game with 10.0 tackles for loss, which included 1.0 sacks, to go along with five pass breakups.



Graduate senior ILB MJ Tafisi Jr. (2) had 12 tackles, which included a career-high 3.0 tackles for loss, to go along with his first-career forced fumble, against the Hawkeyes.





2023 TEAM STATISTICS

Team Statistics	USU	OPP
SCORING	261	230
Points Per Game	37.29	32.86
FIRST DOWNS	162	166
Rushing	64	74
Passing	85	77
Penalty	13	15
RUSHING YARDAGE	1206	1145
Yards gained	1365	1280
Yards lost	159	135
Attempts	251	280
Avg Per Attempt	4.8	4.1
Avg Per Game	172.3	163.6
TDs Rushing	9	16
PASSING YARDAGE	2139	1757
Att-Comp-Int	253-160-11	253-150-8
Avg Per Attempt	8.45	6.94
Avg Per Catch	13.37	11.71
Avg Per Game	305.57	251.00
TDs Passing	23	13
TOTAL OFFENSE	3345	2902
Total Plays	504	533
Avg Per Play	6.6	5.4
Avg Per Game	477.9	414.6
KICK RETURNS: #-YARDS	11-204	17-360
PUNT RETURNS: #-YARDS	16-177	9-132
INT RETURNS: #-YARDS	8-138	11-48
KICK RETURN AVERAGE	18.55	21.18
PUNT RETURN AVERAGE	11.06	14.67
INT RETURN AVERAGE	17.25	4.36
FUMBLES-LOST	4-3	14-6
PENALTIES-YARDS	49-434	41-347
Avg Per Game	62.00	49.57
PUNTS-YARDS	30-1293	37-1572
Avg Per Punt	43.10	42.49
Net Punt Avg	36.70	37.16
KICKOFFS-YARDS	45-2763	41-2518
Avg Per Kick	61.40	61.41
Net Kick Avg	44.51	43.76
TIME OF POSSESSION	03:07:04	03:52:56
Per Game	26:43	33:17
3RD-DOWN CONVERSIONS	36-97	47-109
3rd-Down Pct	37.11 %	43.12 %
4TH-DOWN CONVERSIONS	11-17	7-11
4th-Down Pct	64.71 %	63.64 %
SACKS BY-YARDS	12-71	22-130
MISC YARDS	0	0
TOUCHDOWNS SCORED	34	30
FIELD GOALS-ATTEMPTS	8-10	7-7
ON-SIDE KICKS	1-4	0-2
RED-ZONE SCORES	22-25	28-32
RED-ZONE TOUCHDOWNS	15-25	22-32
PAT-ATTEMPTS	29-31	27-28
ATTENDANCE	80,112	108,877
Dates-Avg Per Date	4-20,028	3-36,292
Noutral Site #-Ava	. 20,020	0-0

Conf	Date	Opponent	WL	Score	Record	Time	Attend
	09/02/2023	at Iowa	L	14-24	0-1 , 0-0	03:33	69,250
	09/09/2023	IDAHO ST.	W	78-28	1-1 , 0-0	03:02	20,034
*	09/15/2023	at Air Force	L	21-39	1-2 , 0-1	03:04	18,400
	09/23/2023	JAMES MADISON	L	38-45	1-3 , 0-1	03:42	19,994
	09/30/2023	at UConn	W	34-33	2-3 , 0-1	03:24	21,227
*	10/07/2023	COLORADO ST.	W	44-24	3-3 , 1-1	03:30	22,864
*	10/13/2023	FRESNO ST.	L	32-37	3-4 , 1-2	03:41	17,220

^{*} = Conference game

Score by Quarters	1st	2nd	3rd	4th	Total
Utah St.	17	99	72	73	261
Opponents	91	58	28	53	230

0-0

Neutral Site #-Avg

2023 INDIVIDUAL STATISTICS



#	Rushing		GP	ATT	GAIN	LOSS	NET	AVG	TD	LG	AVG/G
6	Booth, Davon		7	73	460	14	446	6.1	4	48	63.71
3	Faison, Rahsul		7	46	338	4	334	7.3	2	60	47.71
	Briggs, Robert		6	47	249	2	247	5.3	1	58	41.17
5	Legas, Cooper		6	47	150	76	74	1.6	0	11	12.33
31	Jones, Cooper		1	8	32	0	32	4.0	1	15	32.00
16	Williams, Levi		5	6	30	1	29	4.8	0	11	5.80
10	Hillstead, McCae		4	21	84	61	23	1.1	0	18	5.75
89	Nimrod, Elliott		7	1	18	0	18	18.0	1	18	2.57
0	Vaughn, Terrell		7	1	4	0	4	4.0	0	4	0.57
	Team		7	1	0	1	-1	-1.0	0	0	-0.14
	Total		7	251	1365	159	1206	4.8	9	60	172.29
	Opponents		7	280	1280	135	1145	4.1	16	46	163.57
	Deceles	GP	Datina	601	4D ATT 1		PCT	VDC	TD		AVC/C
# 5	Passing Legas, Cooper	- GP 6	159.67		1P-ATT-1 1-153-6		5.01 %	1338	13	LG 76	AVG/G 223.00
10	- · ·	4	144.13		2-90-5		7.78 %	730	8	76	182.50
16	Hillstead, McCae	5	216.40		z-90-3 5-8-0		2.50 %	68	2	47	
4	Williams, Levi	7						2	0	2	13.60
63	Davis, Micah	6	116.80		1-1-0		0.00 %	1	0		0.29
63	Kotsanlee, Stephen Total	<u>0</u>	108.40 155.56		1-1-0 -253-11	_	0.00 % 3.24 %	2139	23	76	0.17 305.57
	Opponents	7	128.26)-253-11)-253-8		9.29 %	1757	13	74	251.00
	Орронена	,	120.20	150	7-255-0	J.	7.29 /0	1/3/	13	/-	231.00
	B b. du			-					_		
# 1	Receiving Royals, Jalen			GF		YD:			ΠD 9	LG 71	AVG/G 92.43
0				7		60			8	76	87.00
U	Vaughn, Terrell Davis, Micah			7		42			4	76	60.14
4	Davis, Mican			,	, ZI	42	1 20.	US			24.14
	Powman Colby			-	, 7	16	0 24	1.4			
8	Bowman, Colby				7 7	16			2	63	
8 87	Lane, Broc			6	5 15	13	6 9.	07	0	27	22.67
8 87 15	Lane, Broc Tia, Otto			6	5 15 5 5	13 6	6 9. 2 12.	07 40	0	27 37	22.67 12.40
8 87 15 3	Lane, Broc Tia, Otto Faison, Rahsul			5	5 15 5 5 7 4	13 6 3	6 9. 2 12. 4 8.	07 40 50	0 0	27 37 26	22.67 12.40 4.86
8 87 15 3 6	Lane, Broc Tia, Otto Faison, Rahsul Booth, Davon			5	5 15 5 5 7 4 7 8	13 6 3 2	6 9. 2 12. 4 8. 8 3.	07 40 50 50	0 0 0 0	27 37 26 9	22.67 12.40 4.86 4.00
8 87 15 3	Lane, Broc Tia, Otto Faison, Rahsul Booth, Davon Davis, Kahanu			6 5 7	5 15 5 5 7 4 7 8	130 6: 3- 2: 1-	6 9. 2 12. 4 8. 8 3. 4 7.	07 40 50 50	0 0 0 0	27 37 26 9	22.67 12.40 4.86 4.00 3.50
6 11	Lane, Broc Tia, Otto Faison, Rahsul Booth, Davon Davis, Kahanu Briggs, Robert			6 5 7 2	5 15 5 5 7 4 7 8 4 2 5 4	130 6. 3. 20 1.	6 9. 2 12. 4 8. 8 3. 4 7. 2 3.	07 40 50 50 00	0 0 0 0 0	27 37 26 9 10 6	22.67 12.40 4.86 4.00 3.50 2.00
8 87 15 3 6 11	Lane, Broc Tia, Otto Faison, Rahsul Booth, Davon Davis, Kahanu Briggs, Robert Rowan, Kyrese			6 5 7 2 6	5 15 5 5 7 4 7 8 4 2 5 4 7 1	130 6. 30 20 10 10	6 9. 2 12. 4 8. 8 3. 4 7. 2 3. 4 4.	07 40 50 50 00 00	0 0 0 0 0 0	27 37 26 9 10 6 4	22.67 12.40 4.86 4.00 3.50 2.00 0.57
8 87 15 3 6	Lane, Broc Tia, Otto Faison, Rahsul Booth, Davon Davis, Kahanu Briggs, Robert			6 5 7 2 6	5 15 5 5 7 4 8 4 2 6 4 7 1	130 6. 30 20 10 10	6 9. 2 12. 4 8. 8 3. 4 7. 2 3. 4 4. 3 3.	07 40 50 50 00 00 00	0 0 0 0 0	27 37 26 9 10 6	22.67 12.40 4.86 4.00 3.50 2.00 0.57 0.43

#	Punt Returns	NO	YRDS	AVG	TD	LG
4	Davis, Micah	15	177	11.80	0	35
7	Steele, Xavion	1	0	0	0	0
	Total	16	177	11.06	0	35
	Opponents	9	132	14.67	1	79
#	Interceptions	NO	YRDS	AVG	TD	LG
6	Larsen, Ike	3	47	15.67	1	47
23	Dye, Devin	2	14	7.00	0	14
10	Francois, Jaiden	1	75	75.00	1	75
1	Switzer, Anthony	1	2	2.00	0	2
12	Harris, Simeon	1	0	0.00	0	0
	Total	8	138	17.25	2	75
	Opponents	11	48	4.36	0	25
#	Kick Returns	NO	YRDS	AVG	TD	LG
# 0	Kick Returns Vaughn, Terrell	NO 5	YRDS 99	AVG 19.80	TD 0	LG 23
	Vaughn, Terrell	5	99	19.80	0	23
0	Vaughn, Terrell Briggs, Robert	5	99 50	19.80	0	23 50
0	Vaughn, Terrell Briggs, Robert Davis, Micah	5 1 3	99 50 46	19.80 50.00 15.33	0 0 0	23 50 21
0 4 31	Vaughn, Terrell Briggs, Robert Davis, Micah Jones, Cooper	5 1 3	99 50 46 5	19.80 50.00 15.33 5.00	0 0 0 0	23 50 21 5
0 4 31	Vaughn, Terrell Briggs, Robert Davis, Micah Jones, Cooper Booth, Davon	5 1 3 1	99 50 46 5 4	19.80 50.00 15.33 5.00 4.00	0 0 0 0	23 50 21 5 4
0 4 31	Vaughn, Terrell Briggs, Robert Davis, Micah Jones, Cooper Booth, Davon	5 1 3 1 1	99 50 46 5 4 204	19.80 50.00 15.33 5.00 4.00	0 0 0 0 0	23 50 21 5 4
0 4 31	Vaughn, Terrell Briggs, Robert Davis, Micah Jones, Cooper Booth, Davon	5 1 3 1 1	99 50 46 5 4 204	19.80 50.00 15.33 5.00 4.00	0 0 0 0 0	23 50 21 5 4
0 4 31 6	Vaughn, Terrell Briggs, Robert Davis, Micah Jones, Cooper Booth, Davon Total Opponents	5 1 3 1 1 11 17	99 50 46 5 4 204 360	19.80 50.00 15.33 5.00 4.00 18.55 21.18	0 0 0 0 0	23 50 21 5 4 50 54
0 4 31 6	Vaughn, Terrell Briggs, Robert Davis, Micah Jones, Cooper Booth, Davon Total Opponents Fumble Returns	5 1 3 1 1 11 17	99 50 46 5 4 204 360 YRDS	19.80 50.00 15.33 5.00 4.00 18.55 21.18	0 0 0 0 0 0	23 50 21 5 4 50 54
0 4 31 6	Vaughn, Terrell Briggs, Robert Davis, Micah Jones, Cooper Booth, Davon Total Opponents Fumble Returns Slone, Cian	5 1 3 1 1 11 17 NO	99 50 46 5 4 204 360 YRDS	19.80 50.00 15.33 5.00 4.00 18.55 21.18	0 0 0 0 0 0 0	23 50 21 5 4 50 54 LG



2023 INDIVIDUAL STATISTICS

						PAT				
#	Scoring	TD	FG	KICK	RUSH	RCV	PASS	DXP	SAF	PTS
1	Royals, Jalen	9	_	_	1-1	_	_	_	_	56
89	Nimrod, Elliott	1	7	25-27	_	_	_	_	_	52
0	Vaughn, Terrell	8	_	-	_	_	_	_	_	48
6	Booth, Davon	4	_	_	_	_	_	_	_	24
4	Davis, Micah	4	_	-	_	_	_	_	_	24
8	Bowman, Colby	2	_	_	_	_	_	_	_	12
3	Faison, Rahsul	2	_	_	_	_	_	_	_	12
59	Testa, William	_	1	4-4	_	_	_	_	-	7
	Briggs, Robert	1	_	_	_	_	_	_	_	6
10	Francois, Jaiden	1	_	_	_	_	_	_	_	6
31	Jones, Cooper	1	_	_	_	_	_	_	_	6
6	Larsen, Ike	1	_	-	_	_	_	_	_	6
5	Legas, Cooper	_	_	_	_	1	1-1	_	_	2
	Team	_	_	_	0-1	_	_	_	_	0
	Total	34	8	29-31	1-2	1	1-1	_		261
	Opponents	30	7	27-28	1-1	_	0-1	_	_	230

#	Field Goals	FGM-FGA	PCT	i20	20-29	30-39	40-49	50+	LG	BLK
59	Testa, William	1-1	100.00 %	0-0	0-0	1-1	0-0	0-0	32	0
89	Nimrod, Elliott	7-9	77.78 %	0-0	2-2	3-4	2-3	0-0	45	0
	Total	8-10	80.00 %	0-0	2-2	4-5	2-3	0-0	45	0
	Opponents	7-7	100.00 %	0-0	3-3	3-3	1-1	0-0	49	0

FG Sequence	Utah St.	Opponents
Iowa	(32),(45)	(20)
Idaho St.	(37)	-
Air Force	-	(49)
James Madison	(28),37	(20)
UConn	(37),(24)	(36),(38)
Colorado St.	(43),41	(30)
Fresno St.	(37)	(26)

Numbers in (parentheses) indicate field goal was made.

#	All Purpose	G	RUSH	RCV	PR	KR	IR	Total	AVG/G
0	Vaughn, Terrell	7	4	609	0	99	0	712	101.71
1	Royals, Jalen	7	0	647	0	0	0	647	92.43
4	Davis, Micah	7	0	421	177	46	0	644	92.00
6	Booth, Davon	7	446	28	0	4	0	478	68.29
3	Faison, Rahsul	7	334	34	0	0	0	368	52.57
	Briggs, Robert	6	247	12	0	50	0	309	51.50
8	Bowman, Colby	7	0	169	0	0	0	169	24.14
87	Lane, Broc	6	0	136	0	0	0	136	22.67
10	Francois, Jaiden	7	0	0	0	0	75	75	10.71
5	Legas, Cooper	6	74	0	0	0	0	74	12.33
15	Tia, Otto	5	0	62	0	0	0	62	12.40
6	Larsen, Ike	7	0	0	0	0	47	47	6.71
31	Jones, Cooper	1	32	0	0	5	0	37	37.00
16	Williams, Levi	5	29	0	0	0	0	29	5.80
10	Hillstead, McCae	4	23	0	0	0	0	23	5.75
89	Nimrod, Elliott	7	18	0	0	0	0	18	2.57
11	Davis, Kahanu	4	0	14	0	0	0	14	3.50
23	Dye, Devin	7	0	0	0	0	14	14	2.00
26	Rowan, Kyrese	7	0	4	0	0	0	4	0.57
86	Monney, Will	7	0	3	0	0	0	3	0.43
1	Switzer, Anthony	7	0	0	0	0	2	2	0.29
	Team	7	-1	0	0	0	0	-1	-0.14
	Total	7	1206	2139	177	204	138	3864	552.00
	Opponents	7	1145	1757	132	360	48	3442	491.71

#	Total Offense	G	Plays	Rush	Pass	Total	AVG/G
5	Legas, Cooper	6	200	74	1338	1412	235.33
10	Hillstead, McCae	4	111	23	730	753	188.25
6	Booth, Davon	7	73	446	0	446	63.71
3	Faison, Rahsul	7	46	334	0	334	47.71
	Briggs, Robert	6	47	247	0	247	41.17
16	Williams, Levi	5	14	29	68	97	19.40
31	Jones, Cooper	1	8	32	0	32	32.00
89	Nimrod, Elliott	7	1	18	0	18	2.57
0	Vaughn, Terrell	7	1	4	0	4	0.57
4	Davis, Micah	7	1	0	2	2	0.29
63	Kotsanlee, Stephen	6	1	0	1	1	0.17
	Team	7	1	-1	0	-1	-0.14
	Total	7	504	1206	2139	3345	477.86
	Opponents	7	533	1145	1757	2902	414.57

#	Punting	NO	YDS	AVG	LG	ТВ	FC	i20	50+	BLK
63	Kotsanlee, Stephen	25	1086	43.44	69	2	7	8	4	0
47	Marks, Ryan	5	207	41.40	46	1	1	2	0	0
	Total	30	1293	43.10	69	3	8	10	4	0
	Opponents	37	1572	42.49	65	1	13	10	7	1

#	Kickoffs	NO	YDS	AVG	ТВ	ОВ
47	Marks, Ryan	3	194	64.7	0	0
89	Nimrod, Elliott	42	2569	61.2	20	0
	Total	45	2763	61.4	20	0
	Opponents	41	2518	61.4	26	2

2023 INDIVIDUAL STATISTICS



				-	Tackles		Sacks	Pass	Defens		Fumbl	es	Bloc	:ked
#	Defensive Leaders	GP	Solo	ASST	TOT	TFL-YDS	NO-YDS	INT-YDS	BU	QBH	RCV-YDS	FF	KICK	SAF
2	Tafisi, Mj	7	26	43	69.0	5.5-13	_	_	1	1	_	1	_	_
1	Switzer, Anthony	7	27	26	53.0	3.5-16	1.0-12	1-2	2	3	1-0	_	_	_
6	Larsen, Ike	7	28	24	52.0	1.5-1	_	3-47	5	1	_	1	2	_
23	Dye, Devin	7	15	22	37.0	0.5-2	_	2-14	5	_	_	_	_	_
10	Francois, Jaiden	7	14	23	37.0	1.5-2	_	1-75	2	1	_	_	_	_
12	Harris, Simeon	7	21	14	35.0	1.0-3	_	1-0	2	_	_	_	-	_
22	Anyanwu, Michael	7	14	12	26.0	_	_	_	2	_	_	1	-	_
32	Fitzgerald, Paul	7	12	11	23.0	4.5-24	4.0-23	_	_	1	_	1	_	_
20	Joyce, Cole	7	8	12	20.0	2.0-9	2.0-9	_	_	_	_	_	-	_
18	Drew, JD	5	9	7	16.0	_	_	_	1	_	_	_	_	_
8	Motu'apuaka, Hale	6	6	8	14.0	1.0-3	1.0-3	_	_	4	_	_	_	_
98	Slone, Cian	7	7	7	14.0	2.0-1	1.0-1	_	2	6	1-0	_	_	_
52	Spires, Blaine	7	6	8	14.0	4.5-10	1.0-2	_	1	8	2-0	1	_	_
17	Dickerson, Avante	7	8	5	13.0	_	_	_	4	_	_	_	_	_
48	Tuiaki, Seni	7	7	5	12.0	2.5-2	_	_	1	2	1-0	_	_	_
40	Barthiel, Gavin	7	4	7	11.0	2.0-12	1.0-10	_	1	_	_	_	_	_
45	Migao, Enoka	7	4	7	11.0	0.5-1	-	_	_	1	_	_	_	_
42	Ward, John	7	4	7	11.0	2.0-6	_	_	_	2	_	_	_	_
44	Maile, Bo	7	5	5	10.0	_	_	_	_	_	_	_	_	_
7	Steele, Xavion	7	6	3	9.0	_	_	_	1	_	_	_	_	_
96	Mells, Sir	7	3	4	7.0	1.0-11	1.0-11	_	_	_	_	1	_	_
14	Olevao, Bronson	3	5	1	6.0	2.0-2			_	_	_	_		_
27	Pili, Logan	6	1	4	5.0	_	_	_	1	_	_			
3	. •	4	2	2		_	_	_	_	_	_	_		_
24	Strong, Javar		3	_	4.0				2					
	Bryan, Gabriel	2			3.0	_ 0.F.1	_	_	_	_	_	_	_	_
90	Mosley Jr., Clifton	4	1	2	3.0	0.5-1	_	_		_	_	_	_	_
1	Royals, Jalen	7	3	_	3.0	_	_	_	_	_	_	-	_	_
9	Vakauta, Poukesi	4	_	3	3.0	_	_	_			_	_	_	_
13	Ashford, Al	7	_	2	2.0	_	_	_	_	_	_	_	_	_
87	Lane, Broc	6	2	_	2.0	_	_	_	_	_	_	_	_	_
69	Alo, Falepule	6	1	_	1.0	_	_	_	_	_	_	_	_	_
11	Andreasen, Zion	1	_	1	1.0	_	_	_	_	_	_	_	_	
8	Bowman, Colby	7	1	_	1.0	_	_	_	_	_	_	_	_	_
49	Garcia, Jacob	7	1	_	1.0	_	_	_	_	_	_	_	_	_
55	Lauhingoa, Siaosi	6	1	_	1.0	_	_	_	_	_	_	_	_	_
56	Motes, Cole	4	1	_	1.0	_	_	_	_	_	_	1	_	_
89	Nimrod, Elliott	7	_	1	1.0	_	_	_	_	_	_	_	_	_
26	Rowan, Kyrese	7		1	1.0	_	_	_	_	_	_	_	_	_
95	Tomczyk, Adam	1	_	1	1.0	-	_	_	_	_	_	-	_	_
41	Tu'akoi, Make	1	1	_	1.0	_	_	_	_	_	_	_	-	_
6	Booth, Davon	7	_	-	_	-	_	_	_	_	_	-	_	_
2	Briggs, Robert	6	_	_		_	_	_	_	_	_	_	-	_
4	Davis, Micah	7	_	_	_	_	_	_	_	_	_	_	-	_
3	Faison, Rahsul	7	_	_	_	_	_	_	_	_	_	_	_	_
31	Jones, Cooper	1	_	-	_	-	_	_	_	_	_	-	-	_
5	Legas, Cooper	6	_	_	_	_	_	_	_	_	_	_	_	_
79	Meacham, Wade	7	_	_	_	_	_	_	_	_	1-0	_	_	_
59	Testa, William	2	_	_	_	_	_	_	_	_	_	_	_	_
0	Vaughn, Terrell	7	_	_	_	_	_	_	_	_	_	_	-	_
	Total	7	257	278	535.0	38.0-119	12.0-71	8-138	33	30	6-0	7	2	_
	Opponents	7	254	270		45.0-179	22.0-130	11-48	31	22	3-0	2	l _	_



			/// OFFE	ENSIVE ST	ARTEI	RS GAME-BY-	GAME ///				
OFFENSE	WR	WR	LT	LG	ОС	RG	RT	TE/WR*	WR	RB	QB
at Iowa	Royals	Vaughn	Frias III	Meacham	Alo	T. Motu'apuaka	Motes	*Tia	M. Davis	Briggs Jr.	Legas
Idaho State	Royals	Vaughn	Frias III	Meacham	Alo	T. Motu'apuaka	Motes	Monney	Bowman	Briggs Jr.	Legas
at Air Force	Royals	Vaughn	Frias III	Meacham	Alo	T. Motu'apuaka	Motes	Lane	Bowman	Booth	Legas
James Madison	Royals	Vaughn	Andersen	Meacham	Alo	T. Motu'apuaka	Motes	Lane	Bowman	Faison	Hillstead
at UConn	Royals	Vaughn	Knapp	Meacham	Maui	Radford	Andersen	Lane	Bowman	Booth	Hillstead
Colorado State	Royals	Vaughn	Knapp	Bowles	Maui	T. Motu'apuaka	Andersen	Lane	M. Davis	Booth	Legas
Fresno State	Royals	Vaughn	Frias III	Bowles	Alo	Maui	Andersen	Lane	M. Davis	Booth	Legas
at San José State											

at San Diego State

Nevada

Boise State

at New Mexico

	/// DEFENSIVE STARTERS GAME-BY-GAME ///											
DEFENSE	DE	DT	DT	DE/DT*	ILB	ILB	NKL/OLB*	СВ	s	s	СВ	
at Iowa	Fitzgerald	Tuiaki	Vakauta E	n. Migao	Alford	Tafisi Jr.	Switzer*	Drew	Larsen	Harris	Anyanwu	
Idaho State	Fitzgerald	Tuiaki	H. Motu'apuaka	C. Slone	Switzer	Francois	Anyanwu	Drew	Larsen	Harris	Bryan	
at Air Force	Fitzgerald	Vakauta	H. Motu'apuaka	Tuiaki*	Cole	Tafisi Jr.	Francois	Drew	Larsen	Harris	Anyanwu	
James Madison	Fitzgerald	Tuiaki	H. Motu'apuaka	C.Slone	Switzer	Tafisi Jr.	Francois	Drew	Larsen	Harris	Anyanwu	
at UConn	Fitzgerald	Tuiaki	H. Motu'apuaka E	n. Migao	Switzer	Tafisi Jr.	Barthiel*	Dickerson	Larsen	Dye	Anyanwu	
Colorado State	Fitzgerald	Tuiaki	H. Motu'apuaka	C.Slone	Switzer	Tafisi Jr.	Francois	Dickerson	Larsen	Dye	Anyanwu	
Fresno State	Fitzgerald	Tuiaki	H. Motu'apuaka	C. Slone	Switzer	Tafisi Jr.	Francois	Dickerson	Larsen	Dye	Anyanwu	

at San José State

at San Diego State

Nevada

Boise State

at New Mexico

					/// CAREER GAI	MES PI	AYED	/ STAF	TED ///					
			Consec			Career	Career	Consec	Consec		Career		Consec	
<u>Player</u>			Games		1			Games		· ·	Games		Games	Starts
H. Motu'apuaka, D		34	6	6	J. Ward, DE	20	0	8	0	T. Andersen, OL	7	4	7	4
M. Anyanwu, CB	43	28	8	8	K. Van Leeuwen, W		3	0	0	D. Dye, S	7	3	7	3
W. Meacham, OL	43	18	34	0	I. Larsen, S	19	11	7	7	R. Faison, RB	7	1	7	0
E. Nimrod, PK	41	0	34	0	J. Royals, WR	19	8	14	7	A. Maui, OL	7	3	7	3
S. Kotsanlee, P	39	0	0	0	M. Davis, WR	19	3	7	2	B. Radford, OL	7	1	7	0
B. Spires, DE	37	17	7	0	S. Harris, S	18	8	7	0	S. Asoau Fua, OL	7	0	7	0
M.Tafisi, LB	37	14	7	5	B. Maile, DT	18	0	18	0	A. Okerwa, WR	6	0	6	0
J. Garcia, LS	34	0	34	0	C. Legas, QB	18	13	3	2	S. Lauhingoa, DT	6	0	3	0
W. Bowles, OL	34	2	3	2	R. Briggs, RB	16	2	4	0	J. Martin, CB	5	0	1	0
C. Bowman, WR	33	5	7	0	S. Tuiaki, DT	14	8	7	7	T. Motu'apuaka, OL	5	5	0	0
R. Frias III, OL	33	4	7	1	J. Owens, OL	14	0	4	0	J. Williams, LB	5	0	0	0
C. Knapp, OL	32	2	32	0	M. Alford, LB	14	5	0	0	M. Hillstead, QB	4	2	0	0
K. Rowan, WR	32	0	7	0	En. Migao, DE	13	2	7	0	K. Davis, WR	4	0	0	0
A. Switzer, LB	31	21	7	4	R. MacGillivray, WF	R 13	0	4	0	C. Mosley Jr., DT	4	0	2	0
P. Vakauta, DT	31	8	1	0	G. Bryan, CB	13	1	0	0	R. Marks, P/K	3	0	2	0
X. Steele, CB	30	1	20	0	J. Strong, S	13	0	0	0	I. Raass, ILB	3	0	0	0
L. Williams, QB	29	12	0	0	El. Migao, OL	13	0	0	0	B. Olevao Jr., ILB	3	0	0	0
F. Alo, OL	28	12	2	1	G. Barthiel, LB	12	1	7	0	Z. Payne, QB	3	0	0	0
J. Sterzer, TE	26	12	0	0	A. Ashford III, CB	11	0	7	0	C. Tuatagaloa, TE	2	0	0	0
C. Motes, OL	25	16	0	0	JD Drew, CB	10	4	0	0	W. Testa, PK	2	0	0	0
C. Jones, RB	23	0	0	0	O. Okeke, LB	10	1	0	0	D. Ramseyer-Burdett,	S 2	0	0	0
B. Lane,TE	21	5	6	5	P. Fitzgerald, DE	9	7	7	7	Z. Andreasen, DE	1	0	0	0
C. Joyce, LB	21	1	20	0	L. Pili, LB	9	0	5	0	K. Jolley, DE	1	0	0	0
S. Finau, RB	21	2	0	0	P. Buchanan, TE	9	0	0	0	V. Mamea, DT	1	0	0	0
T. Vaughn, WR	20	17	20	17	S. Mells, DT	8	0	7	0	Q. Riley, WR	1	0	0	0
J. Francois, CB	20	5	7	2	D. Booth, RB	7	4	7	3	A. Tomczyk, DT	1	0	0	0
O. Tia, WR	20	1	2	0	W. Monney, TE	7	1	7	0	M.Tu'akoi, DE	1	0	0	0
A. Dickerson, CB	20	3	7	3	C. Slone, DE	7	4	7	2					



/// GAME-BY-GAME STATISTICS ///

			First	Rushing	P assing	Total Offense				
UTAH STATE	Points	TOP	Downs	(No-Yds-TD-LG)	(Cmp-Att-Int-Yds-TD-LG)	(Plays-Yds-TD-LG)	Penalties	Punts	3rd Down	то
at Iowa	14	27:48	19	24-116-0-18	32-48-1-213-1-39	72-329-1-39	10-91	6-266	5-17	1
Idaho State	78	26:29	23	41-380-5-60	22-28-0-211-4-47	69-591-9-60	4-35	3-136	5-10	0
at Air Force	21	21:20	20	26-54-0-18	20-35-1-248-3-31	61-302-3-31	4-17	3-125	3-11	2
James Madison	38	30:15	21	31-98-1-35	27-49-3-402-4-76	80-500-5-76	9-80	5-227	7-18	3
at UConn	34	21:31	21	32-101-0-12	17-24-2-315-4-71	56-416-4-71	7-67	4-155	4-11	2
Colorado State	44	32:50	28	55-252-2-48	19-29-2-387-4-76	84-639-6-76	7-70	5-217	8-17	4
Fresno State	32	26:51	30	42-205-1-24	23-40-2-363-3-52	82-568-4-52	8-74	4-167	4-13	2
at Cam Jané Ctata										

at San José State

at San Diego State

Nevada

Boise State

at New Mexico

			First	Rushing	P assing	Total Offense				
<u>OPPONENTS</u>	Points	TOP	Downs	(No-Yds-TD-LG)	(Cmp-Att-Int-Yds-TD-LG)	(Plays-Yds-TD-LG)	Penalties	Punts	3rd Down	то
at lowa	24	32:12	18	36-88-1-21	18-33-0-191-2-36	69-284-3-36	7-50	7-329	6-17	0
Idaho State	28	29:31	28	30-101-1-16	34-52-2-323-3-28	83-424-4-28	0-0	7-283	7-16	3
at Air Force	39	38:40	24	64-344-5-24	3-4-0-84-0-49	68-428-5-49	6-60	3-121	9-13	0
James Madison	45	29:45	23	39-148-2-16	23-34-2-364-4-74	73-512-6-74	6-35	4-157	3-12	5
at UConn	33	38:29	26	45-218-2-34	23-32-1-255-2-35	77-473-4-35	9-97	4-146	5-14	1
Colorado State	24	27:10	20	26-95-2-22	26-57-3-225-0-23	83-320-2-23	8-55	7-308	6-19	5
Fresno State	37	33:09	27	40-151-3-46	23-40-0-310-2-29	80-461-5-46	5-50	5-178	11-18	0

at San José State

at San Diego State

Nevada

Boise State

at New Mexico



	/// GAM	E-BY-(SAME	PASSING	5 ///					
McCAE HILLSTEAD	Comp	Att	Int	Pct.	Yards	TD	Long	Sacks	Yards	Efficiency
at Iowa	0	0	0	.000	0	0	0	0	0	0.0
Idaho State	3	5	0	.600	18	0	10	0	0	90.2
at Air Force	18	27	0	.667	202	3	31	4	20	166.2
James Madison	25	47	3	.532	399	4	76	5	34	139.8
at UConn	6	11	2	.545	111	1	63	1	6	132.9
Colorado State										
Fresno State										
at San José State										
at San Diego State										
Nevada										
Boise State										
at New Mexico										
TOTALS	52	90	5	.578	730	8	76	10	60	144.1
COOPER LEGAS	Сотр	Att	Int	Pct.	Yards	TD	Long	Sacks	Yards	Efficiency
at lowa	32	48	1	.667	213	1	39	1	10	106.6
Idaho State	14	16	0	.875	125	2	22	1	8	194.4
at Air Force	2	7	1	.286	46	0	23	1	9	55.2
James Madison	0	0	0	.000	0	0	0	0	0	0.0
at UConn	11	13	0	.846	204	3	71	0	0	292.6
Colorado State	19	29	2	.655	387	4	76	6	38	209.3
Fresno State	23	40	2	.575	363	3	52	3	5	148.5
at San José State										
at San Diego State										
Nevada										
Boise State										
at New Mexico										
TOTALS	101	153	6	.660	1,338	13	76	12	70	159.7
LEVI WILLIAMS	Сотр	Att	Int	Pct.	Yards	TD	Long	Sacks	Yards	Efficiency
at Iowa	0	0	0	.000	0	0	0	0	0	0.0
daho State	5	7	0	.714	68	2	47	0	0	247.3
at Air Force	0	1	0	.000	0	0	0	0	0	0.0
James Madison	0	0	0	.000	0	0	0	0	0	0.0
at UConn										
Colorado State										
Fresno State										
at San José State										
at San Diego State										
Nevada										
Boise State										
at New Mexico										
TOTALS				.625	68	2	47	0	0	137.7



	/// GAME-BY-GAME RUSHING (NO-YDS/TDs) ///													
PLAYER	NO-YDS/TDs	IOWA	ISU	AFA	JMU	UCONN	CSU	FS	SJSU	SDSU	NEV	BSU	UNM	
Booth	73-446/4	8-33/0	6-83/2	7-19/0	21-106/0	6-16/0	14-141/2	11-51/0	0-0/0	0-0/0	0-0/0	0-0/0	0-0/0	
Faison	46-334/2	7-59/0	5-95/1	7-40/0	1-(-3)/0	5-17/0	9-51/0	12-75/1	0-0/0	0-0/0	0-0/0	0-0/0	0-0/0	
Briggs Jr.	47-247/1	2-7/0	9-101/1	0-0/0	2-6/0	8-17/0	19-80/0	7-36/0	0-0/0	0-0/0	0-0/0	0-0/0	0-0/0	
Legas	47-74/0	7-17/0	6-18/0	3-(-10)/0	0-0/0	6-26/0	13-(-20)/0	12-43/0	0-0/0	0-0/0	0-0/0	0-0/0	0-0/0	
Jones	8-32/1	0-0/0	8-32/1	0-0/0	0-0/0	0-0/0	0-0/0	0-0/0	0-0/0	0-0/0	0-0/0	0-0/0	0-0/0	
Williams	6-29/0	0-0/0	4-30/0	1-(-1)/0	0-0/0	0-0/0	0-0/0	0-0/0	0-0/0	0-0/0	0-0/0	0-0/0	0-0/0	
Hillstead	21-23/0	0-0/0	2-17/0	0-0/0	8-(-26)/0	6-26/0	0-0/0	0-0/0	0-0/0	0-0/0	0-0/0	0-0/0	0-0/0	
Nimrod	1-18/1	0-0/0	0-0/0	0-0/0	1-18/1	0-0/0	0-0/0	0-0/0	0-0/0	0-0/0	0-0/0	0-0/0	0-0/0	
Vaughn	1-4/0	0-0/0	1-4/0	0-0/0	0-0/0	0-0/0	0-0/0	0-0/0	0-0/0	0-0/0	0-0/0	0-0/0	0-0/0	
TEAM	1-(-1)	0-0/0	0-0/0	0-0/0	0-0/0	1-(-1)/0	0-0/0	0-0/0	0-0/0	0-0/0	0-0/0	0-0/0	0-0/0	
TOTALS	251-1,206/9	24-116/0	41-380/5	26-54/0	31-98/1	32-101/0	55-252/2	42-205/1	0-0/0	0-0/0	0-0/0	0-0/0	0-0/0	

	/// GAME-BY-GAME RECEIVING (NO-YDS/TDs) ///													
PLAYER	NO-YDS/TDs	IOWA	ISU	AFA	JMU	UCONN	CSU	FS	SJSU	SDSU	NEV	BSU	UNM	
Royals	39-647/9	5-39/0	3-49/1	4-52/1	7-57/0	7-185/3	6-140/2	7-125/2	0-0/0	0-0/0	0-0/0	0-0/0	0-0/0	
Vaughn	53-609/8	12-93/1	11-73/2	5-57/1	10-124/2	0-0/0	8-143/1	7-119/1	0-0/0	0-0/0	0-0/0	0-0/0	0-0/0	
M. Davis	21-421/4	3-22/0	1-47/1	4-84/1	2-82/1	1-10/0	5-104/1	5-7/0	0-0/0	0-0/0	0-0/0	0-0/0	0-0/0	
Bowman	7-169/2	2-10/0	1-12/0	1-6/0	2-78/1	1-63/1	0-0/0	0-0/0	0-0/0	0-0/0	0-0/0	0-0/0	0-0/0	
Lane	15-136/0	0-0/0	1-8/0	5-40/0	2-17/0	3-24/0	0-0/0	4-47/0	0-0/0	0-0/0	0-0/0	0-0/0	0-0/0	
Tia	5-62/0	2-15/0	0-0/0	0-0/0	3-47/0	0-0/0	0-0/0	0-0/0	0-0/0	0-0/0	0-0/0	0-0/0	0-0/0	
Faison	4-34/0	3-22/0	0-0/0	0-0/0	0-0/0	1-12/0	0-0/0	0-0/0	0-0/0	0-0/0	0-0/0	0-0/0	0-0/0	
Booth	8-28/0	2-6/0	1-1/0	1-9/0	1-(-3)/0	3-15/0	0-0/0	0-0/0	0-0/0	0-0/0	0-0/0	0-0/0	0-0/0	
K. Davis	2-14/0	0-0/0	2-14/0	0-0/0	0-0/0	0-0/0	0-0/0	0-0/0	0-0/0	0-0/0	0-0/0	0-0/0	0-0/0	
Briggs Jr.	4-12/0	3-6/0	0-0/0	0-0/0	0-0/0	1-6/0	0-0/0	0-0/0	0-0/0	0-0/0	0-0/0	0-0/0	0-0/0	
Rowan	1-4/0	0-0/0	1-4/0	0-0/0	0-0/0	0-0/0	0-0/0	0-0/0	0-0/0	0-0/0	0-0/0	0-0/0	0-0/0	
Monney	1-3/0	0-0/0	1-3/0	0-0/0	0-0/0	0-0/0	0-0/0	0-0/0	0-0/0	0-0/0	0-0/0	0-0/0	0-0/0	
TOTALS	160-2,139/23	32-213/1	22-211/4	20-248/3	27-402/4	17-315/4	19-387/4	23-363/3	0-0/0	0-0/0	0-0/0	0-0/0	0-0/0	

	/// GAME-BY-GAME FIELD GOALS (FG MADE (MISS)) ///													
PLAYER	FGM-FGA	IOWA	ISU	AFA	JMU	UCONN	CSU	FS	SJSU	SDSU	NEV	BSU	UNM	
Nimrod	7-9	1-1	1-1	0-0	1-2	2-2	1-2	1-1						
Testa	1-1	1-1	0-0	0-0	0-0	0-0	0-0	0-0						
TOTALS	8-10	1-1	1-1	0-0	1-2	2-2	1-2	1-1						

	/// GAME-BY-GAME KICKOFF RETURNS (NO-YDS-AVG/TD) ///													
PLAYER	NO-YDS-AVG/TD	IOWA	ISU	AFA	JMU	UCONN	CSU	FS	SJSU	SDSU	NEV	BSU	UNM	
Vaughn	5-99-19.8/0	0-0-0.0/0	1-15-15.0/15	2-39-19.5/0	0-0-0.0/0	1-22-22.0/0	0-0-0.0/0	1-23-23.0/0						
Briggs Jr.	1-50-50.0/0	0-0-0.0/0	1-50-50.0/0	0-0-0.0/0	0-0-0.0/0	0-0-0.0/0	0-0-0.0/0	0-0-0.0/0						
M. Davis	3-46-15.3/0	0-0-0.0/0	0-0-0.0/0	0-0-0.0/0	3-46-15.3/0	0-0-0.0/0	0-0-0.0/0	0-0-0.0/0						
Jones	1-5-5.0/0	0-0-0.0/0	1-5-5.0/5	0-0-0.0/0	0-0-0.0/0	0-0-0.0/0	0-0-0.0/0	0-0-0.0/0						
Booth	1-4-4.0/0	0-0-0.0/0	0-0-0.0/0	0-0-0.0/0	0-0-0.0/0	0-0-0.0/0	1-4-4.0/0	0-0-0.0/0						
TOTALS	11-204-18.6/0	0-0-0.0/0	3-70-23.3/0	2-39-19.5/0	3-46-15.3/0	1-22-22/0/0	1-4-4.0/0	1-23-23.0/0						

		/// GA	AME-BY-G	AME PUN	IT RETURN	IS (NO-YE	DS-AVG/T	D) ///				
PLAYER NO-YDS-AVG/TD	IOWA	ISU	AFA	JMU	UCONN	CSU	FS	SJSU	SDSU	NEV	BSU	UNM

 Davis
 15-177-11.8/0
 2-22-11.0/0
 3-16-5.3/0
 1-11-11.0/0
 1-35-35.0/0
 3-35-11.7/0
 2-8-4.0/0
 3-50-16.7/0

 TOTALS
 16-177-11.1/0
 2-22-11.0/0
 3-16-5.3/0
 1-11-11.0/0
 1-35-35.0/0
 3-35-11.7/0
 2-8-4.0/0
 3-50-16.7/0

/// UTAH STATE PUNTING ///													
RYAN MARKS	NO	YDS	AVG	LG	120	50+							
at Iowa	0	0	0.0	0	0	0							
Idaho State	0	0	0.0	0	0	0							
at Air Force	0	0	0.0	0	0	0							
James Madison	0	0	0.0	0	0	0							
at UConn	0	0	0.0	0	0	0							
Colorado State	1	40	40.0	40	0	0							
Frenso State	4	167	41.8	46	2	0							
at San José State													
at San Diego State													
Nevada													
Boise State													
at New Mexico													
TOTALS	5	207	41.4	46	2	0							

/// UTAH STATE KICKOFFS ///												
ELLIOTT NIMROD	NO	YDS	AVG	TB	OB							
at Iowa	3	188	62.7	2	0							
Idaho State	9	584	64.9	6	0							
at Air Force	3	172	57.3	2	0							
James Madison	7	451	64.4	5	0							
at UConn	7	371	53.0	1	0							
Colorado State	8	488	61.0	2	0							
Fresno State	5	315	63.0	2	0							
at San José State												
at San Diego State												
Nevada												
Boise State												
at New Mexico												
TOTALS	42	2,569	61.2	20	0							



/// GAME-BY-GAME TACKLES ///													
PLAYER	UA-AT-TT	IOWA	ISU	AFA	JMU	UCONN	CSU	FS	SJSU	SDSU	NEV	BSU	UNM
Tafisi Jr.	26-43-69	8-4-12	0-2-2	4-5-9	2-5-7	4-9-13	5-5-10	4-13-17					
Switzer	27-26-53	5-3-8	5-5-10	3-1-4	0-5-5	7-3-10	2-4-6	5-5-10					
Larsen	28-24-52	2-2-4	1-4-5	5-6-11	5-5-10	5-1-6	5-2-7	5-4-9					
Dye	15-22-37	0-0-0	2-0-2	1-3-4	3-6-9	4-6-10	3-3-6	2-4-6					
Francois	14-23-37	2-1-3	1-6-7	4-4-8	3-4-7	1-1-2	2-2-4	1-5-6					
Harris	21-14-35	8-0-8	3-5-8	4-1-5	1-3-4	1-0-1	3-3-6	1-2-3					
Anyanwu	14-12-26	1-1-2	4-2-6	1-3-4	2-4-6	3-0-3	1-0-1	2-2-4					
Fitzgerald	12-11-23	0-1-1	4-2-6	1-2-3	2-1-3	1-2-3	1-1-2	3-2-5					
Joyce	8-12-20	1-0-1	1-3-4	4-7-11	1-1-2	0-0-0	1-1-2	0-0-0					
Drew	9-7-16	0-0-0	3-0-3	1-3-4	0-2-2	5-2-7	0-0-0	0-0-0					
H. Motu'apuaka	6-8-14	0-0-0	0-0-0	2-2-4	1-0-1	0-2-2	2-1-3	1-3-4					
C. Sloan	7-7-14	0-0-0	1-0-1	0-0-0	2-1-3	3-3-6	0-3-3	1-0-1					
Spires	6-8-14	2-0-2	0-2-2	0-0-0	1-2-3	0-0-0	1-4-5	1-0-1					
Dickerson	8-5-13	0-0-0	1-1-2	1-0-1	3-1-4	0-1-1	1-1-2	2-1-3					
Tuiaki	7-5-12	1-0-1	0-1-1	2-0-2	1-0-1	1-2-3	1-1-2	1-1-2					
Barthiel	4-7-11	3-0-3	1-2-3	0-1-1	0-0-0	0-3-3	0-0-0	0-1-1					
En. Migao	4-7-11	1-0-1	0-2-2	1-0-1	0-0-0	1-2-3	1-2-3	0-1-1					
Ward	4-7-11	1-0-1	0-1-1	1-1-2	0-2-2	0-1-1	1-1-2	1-1-2					
Maile	5-5-10	2-1-3	0-1-1	1-0-1	1-0-1	0-1-1	0-0-0	1-2-3					
Steele	6-3-9	2-0-2	0-2-2	0-0-0	1-1-2	1-0-1	0-0-0	2-0-2					
Mells	3-4-7	0-0-0	0-0-0	0-2-2	2-1-3	1-1-2	0-0-0	0-0-0					
Olevao Jr.	5-1-6	3-0-3	2-1-3	0-0-0	0-0-0	0-0-0	0-0-0	0-0-0					
Pili	1-4-5	0-0-0	0-0-0	0-1-1	0-0-0	1-1-2	0-2-2	0-0-0					
Strong	2-2-4	0-0-0	0-1-1	2-1-3	0-0-0	0-0-0	0-0-0	0-0-0					
Bryan	3-0-3	1-0-1	2-0-2	0-0-0	0-0-0	0-0-0	0-0-0	0-0-0					
Mosley Jr.	1-2-3	0-0-0	0-0-0	1-0-1	0-2-2	0-0-0	0-0-0	0-0-0					
Royals	3-0-3	0-0-0	0-0-0	1-0-1	1-0-1	0-0-0	0-0-0	1-0-1					
Vakauta	0-3-3	0-1-1	0-1-1	0-1-1	0-0-0	0-0-0	0-0-0	0-0-0					
Ashford III	0-2-2	0-0-0	0-1-1	0-0-0	0-0-0	0-1-1	0-0-0	0-0-0					
Lane	2-0-2	0-0-0	0-0-0	0-0-0	1-0-1	0-0-0	0-0-0	1-0-1					
Alo	1-0-1	0-0-0	0-0-0	0-0-0	1-0-1	0-0-0	0-0-0	0-0-0					
Andreasen	0-1-1	0-0-0	0-1-1	0-0-0	0-0-0	0-0-0	0-0-0	0-0-0					
Bowman	1-0-1	1-0-1	0-0-0	0-0-0	0-0-0	0-0-0	0-0-0	0-0-0					
Garcia	1-0-1	0-0-0	0-0-0	0-0-0	0-0-0	0-0-0	1-0-1	0-0-0					
Lauhingoa	1-0-1	0-0-0	1-0-1	0-0-0	0-0-0	0-0-0	0-0-0	0-0-0					
Motes	1-0-1	0-0-0	0-0-0	0-0-0	1-0-1	0-0-0	0-0-0	0-0-0					
Nimrod	0-1-1	0-0-0	0-0-0	0-0-0	0-0-0	0-0-0	0-0-0	0-1-1					
Rowan	0-1-1	0-0-0	0-1-1	0-0-0	0-0-0	0-0-0	0-0-0	0-0-0					
Tomczyk	0-1-1	0-0-0	0-1-1	0-0-0	0-0-0	0-0-0	0-0-0	0-0-0					
Tu'akoi	1-0-1	0-0-0	1-0-1	0-0-0	0-0-0	0-0-0	0-0-0	0-0-0					
TOTALS	257-278-535	44-14-58	33-48-81	40-44-84	35-46-81	39-42-81	31-36-67	35-48-83					

	/// GAME-BY-GAME TACKLES FOR LOSS ///													
PLAYER	TFL-YDS	IOWA	ISU	AFA	JMU	UCONN	CSU	FS	SJSU	SDSU	NEV	BSU	UNM	
Tafisi Jr.	5.5-13	2.0-6	1.0-2	0.0-0	0.5-2	0.0-0	2.0-13	0.0-0						
Fitzgerald	4.5-24	0.0-0	2.5-14	0.0-0	0.0-0	0.0-0	1.0-3	1.0-7						
Spires	4.5-10	2.0-6	0.5-0	0.0-0	0.5-1	0.0-0	0.5-1	1.0-2						
Switzer	3.5-16	0.0-0	0.0-0	0.0-0	0.0-0	3.0-15	0.5-1	0.0-0						
Tuiaki	2.5-2	1.0-1	0.5-0	0.0-0	1.0-1	0.0-0	0.0-0	0.0-0						
Barthiel	2.0-12	1.0-10	0.5-1	0.0-0	0.0-0	0.5-1	0.0-0	0.0-0						
Joyce	2.0-9	0.0-0	1.0-2	1.0-7	0.0-0	0.0-0	0.0-0	0.0-0						
Ward	2.0-6	1.0-4	0.0-0	0.0-0	0.0-0	0.0-0	0.0-0	1.0-2						
Olevao Jr.	2.0-2	2.0-2	0.0-0	0.0-0	0.0-0	0.0-0	0.0-0	0.0-0						
C. Sloan	2.0-1	0.0-0	0.0-0	0.0-0	0.0-0	0.5-0	0.5-0	1.0-1						
Francois	1.5-2	0.0-0	1.5-2	0.0-0	0.0-0	0.0-0	0.0-0	0.0-0						
Larsen	1.5-1	0.0-0	0.5-0	0.0-0	1.0-1	0.0-0	0.0-0	0.0-0						
Mells	1.0-11	0-0-0	0-0-0	0-0-0	1.0-11	0.0-0	0.0-0	0.0-0						
Harris	1.0-3	0.0-0	0.0-0	0.0-0	0.0-0	1.0-3	0.0-0	0.0-0						
H. Motu'apuaka	1.0-3	0.0-0	0.0-0	0.0-0	0.0-0	0.0-0	0.0-0	1.0-3						
Dye	0.5-2	0.0-0	0.0-0	0.0-0	0.5-2	0.0-0	0.0-0	0.0-0						
En. Migao	0.5-1	0.0-0	0.0-0	0.0-0	0.0-0	0.0-0	0.5-1	0.0-0						
Mosley Jr.	0.5-1	0.0-0	0.0-0	0.0-0	0.5-1	0.0-0	0.0-0	0.0-0						
TOTALS	38.0-119	9.0-29	8.0-21	1.0-7	5.0-19	5.0-19	5.0-9	5.0-15						



/// GAME-BY-GAME SACKS ///													
PLAYER	SACK-YDS	IOWA	ISU	AFA	JMU	UCONN	CSU	FS	SJSU	SDSU	NEV	BSU	UNM
Fitzgerald	4.0-23	0.0-0	2.0-13	0.0-0	0.0-0	0.0-0	1.0-3	1.0-7					
Joyce	2.0-9	0.0-0	1.0-2	1.0-7	0.0-0	0.0-0	0.0-0	0.0-0					
Switzer	1.0-12	0.0-0	0.0-0	0.0-0	0.0-0	1.0-12	0.0-0	0.0-0					
Mells	1.0-11	0.0-0	0.0-0	0.0-0	1.0-11	0.0-0	0.0-0	0.0-0					
Barthiel	1.0-10	1.0-10	0.0-0	0.0-0	0.0-0	0.0-0	0.0-0	0.0-0					
H. Motu'apuaka	1.0-3	0.0-0	0.0-0	0.0-0	0.0-0	0.0-0	0.0-0	1.0-3					
Spires	1.0-2	0.0-0	0.0-0	0.0-0	0.0-0	0.0-0	0.0-0	1.0-2					
C. Sloan	1.0-1	0.0-0	0.0-0	0.0-0	0.0-0	0.0-0	0.0-0	1.0-1					
TOTALS	12.0-71	1.0-10	3.0-15	1.0-7	1.0-11	1.0-12	1.0-3	4.0-13					

			/// GAN	IE-BY-G	AME P	ASS BREA	AKUPS	///					
PLAYER	PBUs	IOWA	ISU	AFA	JMU	UCONN	csu	FS	SJSU	SDSU	NEV	BSU	UNM
Dye	5	0	1	0	1	0	1	2					
Larsen	5	2	0	0	2	1	1	1					
Dickerson	4	0	2	0	1	0	1	0					
Anyanwu	2	0	0	0	1	0	1	0					
Bryan	2	0	2	0	2	0	0	0					
Francois	2	0	0	0	1	0	0	1					
Harris	2	0	1	0	0	0	1	0					
C. Slone	2	1	0	0	0	0	1	0					
Switzer	2	0	0	0	0	0	2	0					
Barthiel	1	0	1	0	1	0	0	0					
Drew	1	1	0	0	1	0	0	0					
Spires	1	0	0	0	1	0	0	0					
Pili	1	0	0	0	0	0	1	0					
Steele	1	0	1	0	0	0	0	0					
Tuiaki	1	1	0	0	0	0	0	0					
Tafisi Jr.	1	0	0	0	0	0	0	1					
TOTALS	33	5	8	0	5	1	9	5					

		/// GAM	E-BY-G	AME F	UMBLE	S (FORCE	D/RECO	VERED,) ///				
PLAYER	FF-FR	IOWA	ISU	AFA	JMU	UCONN	CSU	FS	SJSU	SDSU	NEV	BSU	UNM
Spires	1-2	1-0	0-0	0-0	0-1	0-0	0-1	0-0					
Anyanwu	1-0	0-0	1-0	0-0	0-0	0-0	0-0	0-0					
Fitzgerald	1-0	0-0	0-0	0-0	0-0	0-0	1-0	0-0					
Larsen	1-0	0-0	0-0	0-0	1-0	0-0	0-0	0-0					
Meacham	0-1	0-0	0-0	0-0	0-1	0-0	0-0	0-0					
Mosley Jr.	1-0	0-0	0-0	0-0	1-0	0-0	0-0	0-0					
Motes	1-0	0-0	0-0	0-0	1-0	0-0	0-0	0-0					
C. Sloan	0-1	0-0	0-1	0-0	0-0	0-0	0-0	0-0					
Switzer	0-1	0-0	0-0	0-0	0-1	0-0	0-0	0-0					
Tafisi Jr.	1-0	0-0	0-0	0-0	0-0	0-0	1-0	0-0					
Tuiaki	0-1	0-0	0-0	0-0	0-0	0-0	0-1	0-0					
TOTALS	7-6	1-0	1-1	0-0	3-3	0-0	2-2	0-0					

	/// GAME-BY-GAME INTERCEPTIONS ///												
PLAYER	INT-YDS/TD	IOWA	ISU	AFA	JMU	UCONN	CSU	FS	SJSU	SDSU	NEV	BSU	UNM
Larsen	3-47/1	0-0/0	1-47/1	0-0/0	0-0/0	0-0/0	2-0/0	0-0/0					
Dye	2-14/0	0-0/0	0-0/0	0-0/0	1-14/0	1-0/0	0-0/0	0-0/0					
Francois	1-75/1	0-0/0	1-75/1	0-0/0	0-0/0	0-0/0	0-0/0	0-0/0					
Harris	1-0/0	0-0/0	0-0/0	0-0/0	0-0/0	0-0/0	1-0/0	0-0/0					
Switzer	1-2/0	0-0/0	0-0/0	0-0/0	1-2/0	0-0/0	0-0/0	0-0/0					
TOTALS	8-138/2	0-0/0	2-122/2	0-0/0	2-16/0	1-0/0	3-0/0	0-0/0					



Opponent	QTR	Player(s)	Play	PI	Yds	Time
at Iowa	2	Testa	32 yd FG	16	56	5:59
	3	Nimrod	45 yd FG	7	47	2:58
	4	Legas to Vaughn	16 yd pass	3	70	0:31
Idaho State	1	Briggs Jr.	58 yd run	2	65	0:27
	2	Booth	8 yd run	8	80	2:40
	2	Booth	40 yd run	3	67	1:25
	2	Legas to Vaughn	4 yd pass	11	75	4:02
	2	Legas to Royals	20 yd pass	1	20	0:07
	2	Faison	60 yd run	2	60	0:19
	2	Nimrod	37 yd FG	1	0	0:05
	3	Williams to Vaughn	5 yd pass	11	62	3:48
	3	Williams to M. Davis	47 yd pass	2	46	0:32
	4	Jones	1 yd run	11	63	4:44
at Air Force	2	Hillstead to Vaughn	2 yd pass	11	57	4:38
	3	Hillstead to Royals	9 yd pass	10	79	3:28
	4	Hillstead to M. Davis	6 yd pass	7	65	2:02
James Madison	2	Nimrod	18 yd run	4	24	1:02
	2	Hillstead to Bowman	63 yd pass	4	75	1:10
	2	Nimrod	28 yd FG	10	64	1:25
	3	Hillstead to Vaughn	20 yd pass	11	75	4:25
	3	Hillstead to Vaughn	6 yd pass	5	24	2:05
	4	Hillstead to M. Davis	76 yd pass	3	90	0:55
at UCONN	2	Hillstead to Bowman	63 yd pass	2	75	0:23
	3	Legas to Royals	15 yd pass	8	88	2:39
	3	Nimrod	37 yd FG	9	48	3:47
	3	Legas to Royals	71 yd pass	3	88	0:56
	4	Legas to Royals	52 yd pass	5	75	1:41
	4	Nimrod	24 yd FG	12	69	5:04
Colorado State	1	Nimrod	43 yd FG	6	12	1:56
	2	Booth	22 yd run	8	89	2:39
	2	Legas to Royals	24 yd pass	5	54	1:22
	3	Legas to Vaughn	76 yd pass	3	75	1:11
	3	Legas to Royals	51 yd pass	3	56	0:55
	4	Legas to Davis	19 yd pass	3	48	1:00
	4	Booth	48 yd run	7	91	3:51
Fresno State	1	Legas to Royals	29 yd pass	10	75	2:37
	2	Legas to Royals	52 yd pass	7	75	1:45
	3	Nimrod	37 yd FG	8	55	3:23
	4	Legas to Vaughn	43 yd pass	6	69	1:16
	4	Faison	24 yd run	5	85	2:00
at San José State						
at San Diego Stat	e					
Nevada						
Boise State						

	/// OF	PPONENT SCORING	DRIVES ///	′		
Opponent	QTR	Player(s)	Play	PI	Yds	Time
at Iowa	1	McNamara to Anderson	36 yd pass	2	39	0:33
	1	McNamara to All	3 yd pass	11	75	4:31
	2	Stevens	20 yd FG	11	47	3:47
	4	Johnson	3 yd run	10	68	4:43
Idaho State	1	Cooke to Fredrickson	9 yd pass	7	75	3:34
	2	Hays to Fredrickson	15 yd pass	10	75	3:52
	3	Hays to Shulikov	12 yd pass	11	75	3:58
	4	Hunter	1 yd run	13	77	4:49
at Air Force	1	Michel	1 yd run	12	63	6:57
	1	Larrier	4 yd run	3	11	1:16
	1	Michel	2 yd run	7	79	4:00
	2	Eldridge III	13 yd run	5	72	2:48
	2	Dapore	49 yd FG	8	43	1:58
	3	Michel	2 yd run	10	46	6:14
James Madison	1	McCloud to Dollison	54 yd pass	3	75	0:57
	1	Wise	20 yd FG	8	37	3:31
	1	McCloud	1 yd run	6	36	2:24
	2	McCloud to Sproles	3 yd pass	7	69	3:00
	2	McCloud to Brown	57 yd pass	9	85	2:47
	2	McCloud	1 yd run	10	75	4:55
	4	McCloud to Brown	74 yd pass	4	85	1:45
at UCONN	1	Stafford	1 yd run	12	80	7:49
	2	Roberson to Harris	4 yd pass	4	24	1:38
	2	McFadden	36 yd FG	13	48	5:27
	4	Roberson to Porter	28 yd pass	8	88	4:30
	4	McFadden	38 yd FG	6	55	2:07
	4	Stafford	1 yd run	9	85	2:01
Colorado State	1	Noyes	30 yd FG	7	28	2:04
	1	Schield	22 yd run	2	33	0:32
	4	Johnson	10 yd run	9	84	2:37
Fresno State	1	Sherrod	5 yd run	14	98	5:19
	2	Fife to Watson	7 yd pass	11	45	3:57
	3	Sherrod	46 yd run	4	57	1:45
	3	Gill to Watson	19 yd pass	7	65	2:13
	4	Lynch	26 yd FG	10	64	4:33
	4	Sherrod	11 yd run	5	72	2:16
at San José State						
at San Diego State	е					
Nevada						
Boise State						

at New Mexico

NON-OFFENSIVE SCORING PLAYS

Opponent QTR Play

at New Mexico

Horton 79 yd punt return for a touchdown Colorado State

NON-OFFENSIVE SCORING PLAYS

QTR Play Opponent

Idaho State 2 Larsen 47 yd interception return for a touchdown

> 4 Faison 74 yd interception return for a touchdown

	/// DRIVE SUPERLATIVES ///	
	UTAH STATE (Game)	OPPONENT (Game)
Most Plays/Result	16/FG (at Iowa)	15/Fumble (Colorado State)
Most Yards/Result	90/TD (James Madison)	98/TD (Fresno State)
MostTime/Result	5:59/FG (at lowa)	8:43/End of Half (at Air Force)

Nevada

Boise State

at New Mexico



	/// GAMI	E-OPE	NING DRI	IVES ///		
	UTA	AH STA	ATE	OP	NTS	
Opponent	1st Dns	Yds	Result	1st Dns	Yds	Result
at Iowa	0	3	Punt	1	39	TD
Idaho State	1	65	TD	3	75	TD
at Air Force	0	0	Punt	5	63	TD
James Madison	0	-10	Punt	2	75	TD
at UCONN	0	4	Punt	2	30	INT
Colorado State	0	5	Punt	0	9	Punt
Fresno State	0	8	Punt	0	5	Punt
at San José State						
at San Diego State						
Nevada						

/// S	SECOND I	HALF	-OPENIN	G DRIVES ///	′			
	UTA	AH STA	ATE	OP	OPPONENTS			
<u>Opponent</u>	1st Dns	Yds	Result	1st Dns	Yds	Result		
at Iowa	1	47	FG	1	12	Punt		
Idaho State	4	62	TD	1	3	Punt		
at Air Force	5	79	TD	3	46	TD		
James Madison	3	75	TD	0	0	Punt		
at UCONN	4	88	TD	0	2	Punt		
Colorado State	1	75	TD	0	-4	Punt		
Fresno State	3	55	FG	2	57	TD		
at San José State								
at San Diego State								

	/// POIN	TS OF	F TURNO	VERS ///		
	UTAH ST	ATE DEI	FENSE	OPPONI	ENT DEI	FENSE
Opponent	NO	TD	FG	NO	TD	FG
at Iowa	0	0	0	1	0	1
Idaho State	3	2	1	0	0	0
at Air Force	0	0	0	2	2	0
James Madison	5	2	0	3	0	0
at UCONN	1	0	0	2	2	0
Colorado State	5	1	0	4	1	1
Fresno State	0	0	0	2	0	0
at San José State						
at San Diego State						
Nevada						
Boise State						
at New Mexico						
TOTALS	14	5	1	14	5	2

	/// THREE-AND-O	UT ///
	UTAH STATE OFFENSE	OPPONENT OFFENSE
Opponent	3-and-Out/Drives	3-and-Out/Drives
at Iowa	3/13	4/13
Idaho State	2/14	4/15
at Air Force	1/9	2/10
James Madison	4/17	4/17
at UCONN	3/13	4/13
Colorado State	3/17	6/17
Fresno State	2/12	1/13
at San José State		
at San Diego State		
Nevada		
Boies State		
at New Mexico		
TOTALS	18/95	25/98

			///	AGGIES	ON COIN	FLIPS /	//					
COIN FLIP	IOWA	ISU	AFA	JMU	UCONN	CSU	FS	SJSU	SDSU	NEV	BSU	UNM
W-L/Decision	L/Defend	L/Receive	L/Receive	W/Defend	W/Defend	L/Defend	W/Defend					

/// RED ZONE ///														
Inside Times Total Rush Pass FGs <failed 20<="" inside="" opp.="" score="" th="" to=""><th>></th></failed>												>		
Opponent	Score	Opp.20	Scored	Points	TDs	TD s	TDs	Made	FGA	Downs	Int	Fumb	Half	Game
at Iowa	14	2	2	14	1	0	1	1	0	0	0	0	0	0
Idaho State	78	4	4	28	4	2	2	0	0	0	0	0	0	0
at Air Force	21	4	3	21	3	0	3	0	0	1	0	0	0	0
James Madison	38	4	3	17	2	1	1	1	0	0	1	0	0	0
at UConn	34	1	1	3	0	0	0	1	0	0	0	0	0	0
Colorado State	44	1	1	7	1	0	1	0	0	0	0	0	0	0
Fresno State	32	0	0	0	0	0	0	0	0	0	0	0	0	0

at San José State

at San Diego State

Nevada

Boise State

Boise State

at New Mexico

at New Mexico



/// UTAH STATE LONG PLAYS (20-PLUS YARDS) ///		
Yards	Opponent	Play (Result)
39	lowa	Vaughn 39 yd pass from Legas (1st Down)
26	Iowa	Faison 26 yd pass from Legas (1st Down)
21	Idaho State	Vaughn 21 yd pass from Legas (1st Down)
22	Idaho State	Royals 22 yd pass from Legas (1st Down)
20	Idaho State	Royals 20 yd pass from Legas (TD)
47	Idaho State	M. Davis 47 yd pass from Williams (TD)
58	Idaho State	Briggs Jr. 58 yd run (TD)
31	Idaho State	Booth 31 yd run (1st Down)
40	Idaho State	Booth 40 yd run (1st Down)
29	Idaho State	Faison 29 yd run (1st Down)
60	Idaho State	Faison 60 yd run (1st Down)
23	Air Force	M. Davis 23 yd pass from Legas (1st Down)
23	Air Force	Vaughn 23 yd pass from Legas (1st Down)
20	Air Force	Royals 20 yd pass from Hillstead (1st Down)
21	Air Force	Vaughn 21 yd pass from Hillstead (1st Down)
24	Air Force	M. Davis 24 yd pass from Hillstead (1st Down)
31	Air Force	M. Davis 31 yd pass from Hillstead (1st Down)
63	James Madison	Bowman 63 yd pass from Hillstead (TD)
37	James Madison	Tia 37 yd pass from Hillstead (1st Down)
20	James Madison	Vaughn 20 yd pass from Hillstead (TD)
25	James Madison	Royals 25 yd pass from Hillstead (1st Down)
21	James Madison	Vaughn 21 yd pass from Hillstead (1st Down)
76	James Madison	M. Davis 76 yd pass from Hillstead (TD)
35	James Madison	Booth 35 yd run (1st Down)
63	UCONN	Bowman 63 yd pass from Hillstead (TD)
31	UCONN	Royals 31 yd pass from Hillstead (1st Down)
71	UCONN	Royals 71 yd pass from Legas (TD)
52	UCONN	Royals 52 yd pass from Legas (TD)
37	Colorado State	M. Davis 37 yd pass from Legas (1st Down)
22	Colorado State	Booth 22 yd run (TD)
27	Colorado State	Royals 27 yd pass from Legas (1st Down)
24	Colorado State	
25 25	Colorado State	Royals 24 yd pass from Legas (TD)
24	Colorado State	Briggs Jr. 25 yd run (1st Down)
		Vaughn 24 yd pass from Legas (1st Down)
76 ₅₁	Colorado State	Vaughn 76 yd pass from Legas (TD)
51	Colorado State	Royals 51 yd pass from Legas (TD)
27	Colorado State	Vaughn 27 yd pass from Legas (1st Down)
24 40	Colorado State	M. Davis 24 yd pass from Legas (1st Down)
48	Colorado State	Booth 48 yd run (TD)
29	Fresno State	Royals 29 yd pass from Legas (TD)
52	Fresno State	Royals 52 yd pass from Legas (TD)
27	Fresno State	Lane 27 yd pass from Legas (1st Down)
28	Fresno State	M. Davis 28 yd pass from Legas (1st Down)
43	Fresno State	Vaughn 43 yd pass from Legas (TD)
38	Fresno State	Vaughn 38 yd pass from Legas (1st Down)
24	Fresno State	Vaughn 24 yd run (TD)
	San José State	
	San Diego State	
	Nevada	
	Boise State	
	New Mexico	

	/// OPPONENT LONG PLAYS (20-PLUS YARDS) ///		
Yards	Opponent	Play (Result)	
36	Iowa	Anderson 36 yd pass from McNamara (TD)	
29	Iowa	Ragaini 29 yd pass from McNamara (1st Down)	
31	Iowa	Lachey 31 yd pass from McNamara (1st Down)	
21	lowa	Johnson 21 yd run (1st Down)	
28	Idaho State	Fredrickson 28 yd pass from Cooke (1st Down)	
21	Idaho State	Fredrickson 21 yd pass from Hays (1st Down)	
21	Idaho State	Dailey Jr. 21 yd pass from Cavallero (1st Down)	
49	Air Force	Roznos 49 yd pass from Larrier (1st Down)	
24	Air Force	Owen 24 yd runn (1st Down)	
28	Air Force	Engel 28 yd pass from Larrier (1st Down)	
21	Air Force	Larrier 21 yd run (1st Down)	
24	Air Force	Owen 25 yd runn (1st Down)	
54	James Madison	Dollison 54 yd pass from McCloud (TD)	
57	James Madison	Brown 57 yd pass from McCloud (TD)	
74	James Madison	Brown 74 yd pass from McCloud (TD)	
34	UCONN	Porter 34 yd run (1st Down)	
28	UCONN	Porter 28 yd pass from Roberson (TD)	
25	UCONN	Joly 25 yd pass from Roberson (1st Down)	
33	UCONN	Rosa 33 yd run (1st Down)	
35	UCONN	Ross 35 yd pass from Roberson (1st Down)	
25	UCONN	Buckman 25 yd pass from Roberson (1st Down)	
23	Colorado State	Brown IV 23 yd pass from Fowler-Nicolosi (1st Down)	
22	Colorado State	Schield 22 yd run (TD)	
28	Fresno State	Watson 28 yd pass from Fife (1st Down)	
22	Fresno State	Brooks 22 yd pass from Fife (1st Down)	
46	Fresno State	Sherrod 46 yd run (TD)	
23	Fresno State	Brooks 23 yd pass from Fife (1st Down)	
29	Fresno State	Sherrod 29 yd pass from Fife (1st Down)	
29	Fresno State	Freeman 29 yd pass from Fife (1st Down)	
	San José State		
	San Diego State		
	Nevada		
	Boise State		
	New Mexico		

UTAH STATE LAST TIME STATS



/// UTAH STATE ///

OFFENSE

- 200 Yards Rushing 205 VS. FRESNO STATE, 2023
- 300 Yards Rushing 380 VS. IDAHO STATE, 2023
- 400 Yards Rushing 426 at Hawai'i, 2018
- 300 Yards Passing 363 VVS. FRESNO STATE, 2023
- 400 Yards Passing 402 VS. JAMES MADISON, 2023
- 500 Yards Passing 516 vs. New Mexico, 2018
- 500 Yards Total Offense 568 VS. FRESNO STATE, 2023
- More Than 600 Yards Total Offense 639 VS. COLORADO STATE, 2023
- 40 Points 44 VS, COLORADO STATE, 2023
- 50 Points 51 vs. Hawai'i, 2021
- 60 Points 62 vs. Stony Brook, 2019
- 70 Points 78 VS. IDAHO STATE, 2023
- Safety By USU-vs. UNLV, 2022

DEFENSE

- 200 Yards Rushing 218 AT UCONN, 2023
- 300 Yards Rushing 344 AT AIR FORCE, 2023
- 400 Yards Rushing 437 at Air Force, 2021
- 300 Yards Passing 310 VS. FRESNO STATE, 2023
- 400 Yards Passing 422 vs. Fresno State, 2020
- 500 Yards Passing 505 at Texas Tech, 2000
- 500 Yards Total Offense 512 VS. JAMES MADISON, 2023

/// OPPONENT ///

- More Than 600 Yards Total Offense 604 vs. Wyoming, 2021
- 40 Points- 45 VS. JAMES MADISON, 2023
- 50 Points 55 at Alabama, 2022
- 60 Points 66 at Oregon, 2008
- 70 Points 70 at Fresno State, 2001
- Safety Against USU vs. New Mexico, 2018

/// UTAH STATE INDIVIDUAL LAST TIME ///

- 100 Yards Rushing 14-141, 2TD, DAVON BOOTH VS. COLORADO STATE, 2023
- 200 Yards Rushing 18-208, 3TD, Devante Mays vs. Weber State, 2016
- 100 Yards Rushing by a Quarterback 11-118, 2TD, Andrew Peasley vs. New Mexico, 2020
- Two Players with 100 Yards Rushing Darwin Thompson (13-141, 3TD) and Gerold Bright (16-121, 3TD) at Hawai'i, 2018
- 300 Yards Passing 363 (23-40-2, 3TD), COOPER LEGAS VS. FRESNO STATE, 2023
- 400 Yards Passing 416 (33-48-3, 3TD), Jordan Love at Wake Forest, 2019
- Three TD Passes COOPER LEGAS VS. FRESNO STATE, 2023
- Four TD Passes COOPER LEGAS VS. COLORADO STATE, 2023
- Five or MoreTD Passes 5, Logan Bonner at New Mexico, 2021
- Two Players with 100 Yards Passing Logan Bonner (21-for-34, 253) and Andrew Peasley (10-for-15, 195) at Air Force, 2021
- 100 Yards Receiving 7-125, 2TD, JALEN ROYALS; 7-119, TD, TERRELL VAUGHN VS. FRESNO STATE, 2023
- 200 Yards Receiving 9-215, DevenThompkins at New Mexico State, 2021
- Two Players with 100 Yards Receiving 7-125, 2TD, JALEN ROYALS; 7-119, TD, TERRELL VAUGHN VS. FRESNO STATE, 2023
- Three Players with 100 Yards Receiving 8-143, TD, TERRELL VAUGHN; 8-140, 2TD, JALEN ROYALS; 5-104, TD, MICAH DAVIS VS. COLORADO STATE, 2023
- 100 Yards Receiving by a Running Back 4-115, 2TD, Darwin Thompson vs. SJSU, 2018
- 100 Yards Rushing and Receiving 140 rush, 155 rec., Darwin Thompson vs. SJSU, 2018
- 200 Yards All-Purpose 214, Terrell Vaughn at Boise State, 2022
- More Than Two Rushing TDs In One Game 3, Calvin Tyler Jr. vs. San José State, 2022
- More Than Three Rushing TDs In One Game 4, Robert Turbin vs. Colorado State, 2011
- More Than Two Receiving TD In One Game 3, JALEN ROYALS AT UCONN, 2023
- More Than Three Combined TDs In One Game 4, Joey DeMartino (3 rush, 1 rec), at New Mexico, 2013
- TD Pass By A Non-QB- 29, Aaren Vaughns (WR), vs. Wyoming, 2017
- 80-Yard Run For A Touchdown 86, Jaylen Warren vs. Fresno State, 2020
- 80-Yard Pass For A Touchdown 80, Siaosi Mariner from Jordan Love vs. Wyoming, 2019
- 50-Yard Field Goal 53, Connor Coles vs. Memphis, 2022
- Four or More Field Goals 4, Connor Coles vs. Colorado State, 2021
- Kickoff Return For ATouchdown- 100, Terrell Vaughn vs. Weber State, 2022
- Punt Return For ATouchdown 45, Deven Thompkins vs. Stony Brook, 2019
 20 or More Tackles 24, David Woodward at Wake Forest, 2019
- Interception Return For A Touchdown 74, JAIDEN FRANCOIS VS. IDAHO STATE, 2023; 47, IKE LARSEN VS. IDAHO STATE, 2023
- Two Interception Returns For A Touchdown 74, JAIDEN FRANCOIS VS. IDAHO STATE, 2023; 47, IKE LARSEN VS. IDAHO STATE, 2023
- Fumble Return For A Touchdown 55, Hunter Reynolds vs. New Mexico, 2022
- Kick Blocked For A Touchdown (PUNT) Ike Larsen (BLOCK), Jaden Smith (TOUCHDOWN) vs. San José State, 2022
- Blocked Field Goal Justin Rice at New Mexico State, 2021
- Blocked Extra Point IKE LARSEN AT UCONN, 2023
- Blocked Punt IKE LARSEN AT IOWA, 2023
- Blocked Extra Point For A Conversion (BLOCK) David Moala, (RETURN) Torrey Green vs. Southern Utah, 2015
- Two Blocked Kicks- (EXTRA POINT) Tavian Coleman vs. San José State; (EXTRA POINT) Ike Larsen vs. San José State (PUNT), 2022
- Two-Point Conversion (PASS) RAHSUL FAISON FROM COOPER LEGAS, 2023
- Safety-TEAM, vs. UNLV, 2022

/// OPPONENT INDIVIDUAL LAST TIME ///

- 100 Yards Rushing 24-131, 3TD, MALIK SHERROD (VS. FRESNO STATE)
- 200 Yards Rushing 27-221, 3TD, Charles Williams (at UNLV), 2021
- Two Players With 100 Yards Rushing 15-110, OWEN BURK (AT AIR FORCE); 28-106, 3TD, EMMANUEL MICHEL (AT AIR FORCE), 2023
- 300 Yards Passing 23-34-2, 364, 4TD, JORDAN McCLOUD (VS. JAMES MADISON), 2023
- 400 Yards Passing 29-38-1, 422, 4TD, Jake Haener (vs. Fresno State), 2020
- 100 Yards Receiving 5-160, 2TD, REGGIE BROWN (VS. JAMES MADISON), 2023
- 200 Yards Receiving 10-202, 3TD, Jalen Cropper (vs. Fresno State), 2020
- Two Players With 100 Yards Receiving Calvin Turner Jr., 8-110, TD; Dedrick Parson 7-115, TD (vs. Hawai'i), 2021
- Three Players With 100 Yards Receiving C.J. Hawthorne, 9-116TD; J. Rivers 7-130TD; and R. Grice-Mullen, 5-113 (vs. Hawai'i), 2007
- 80-Yard Run For A Touchdown 91, Taylen Green (at Boise State), 2022
- 80-Yard Pass For ATouchdown 86, Lamar Jordan to Delane Hart-Johnson (vs. New Mexico), 2015
- 50-Yard Field Goal 51, Matthew Dapore (vs. Air Force), 2022
- Kickoff Return For A Touchdown 99, Cameron Stone (vs. Wyoming), 2021
- Punt Return For ATouchdown 79, TORY HORTON (VS. COLORADO STATE), 2023
- Interception Return For A Touchdown 48, Seyi Oladipo (at Boise State), 2022
- Fumble Return For A Touchdown 60, Eugene Ford (vs. Hawai'i), 2021
- Blocked Punt Coloardo State, 2022
- Blocked FG- at Boise State, 2022
- Blocked PAT- at San Diego State, 2021





UTAH STATE JERSEY COMBINATIONS



◀ NAVY BLUE HELMET / NAVY **BLUE JERSEY** / **NAVY BLUE PANTS**

Games: 26 Wins: 18

2012: vs. Southern Utah (W), vs. Idaho (W) 2013; vs. Weber St. (W), vs. Wyoming (W) 2014: vs. Idaho St. (W), vs. San José St. (W) 2015: vs. Southern Utah (W), vs. BYU (L) 2016: vs. Weber St. (W), vs. SDSU (L), UNM (L) 2017: vs. Idaho St. (W), vs. Hawai'i (W), vs. NMSU (L) 2018; vs. New Mexico St. (W), vs. San José St. (W) 2019: vs. Stony Brook (W), vs. Nevada (W) 2020: vs. Fresno St. (L), vs. Air Force (L) 2021: vs. Colorado St. (W) 2022: vs. UNLV (L), vs. Air Force (W), San José St. (W), vs. Memphis (L) 2023: vs. Colorado St. (W)



♦ WHITE HELMET / NAVY BLUE JERSEY / WHITE PANTS

Games: 10 Wins: 8

2012: Texas St. (W) 2013: vs. Colorado St. (W) 2014: vs. New Mexico (W) 2015: vs. Nevada (W), vs. vs. Akron (L) 2018: vs. UNLV (W) 2019: vs. Colorado St. (W) 2020: vs. San Diego St. (L) 2022: vs. New Mexico (W) 2023: vs. Idaho State (W)



■ BLACK HELMET / **BLACK JERSEY** BLACK **PANTS**

Games: 3 Wins: 0 Losses: 3

2019: vs. BYU (L) 2021: vs. BYU (L), vs. Wyoming (L)



∢ WHITE HELMET / WHITE JERSEY / WHITE PANTS

Games: 24 Wins: 14 Losses: 10

2012: vs. UNIV (W) 2013: vs. Boise St. (L) 2014: vs. Wake Forest (W), at Boise St. (L) 2015: vs. Colorado St. (W) 2016: vs. Arkansas St. (W), at BYU (L) 2017: vs. BYU (W), at Air Force (L) 2018: vs. Air Force (W), at Hawai'i (W) 2019: at Wake Forest (L), at LSU (L), at New Mexico (W) 2020: at Boise St. (L) 2021: vs. North Dakota (W), at San José St. (W), at San Diego St. (W), vs. Oregon St. (W) 2022: vs. UConn (W), at Colorado St. (W), at Hawai'i (W), at Boise St. (L) 2023: at Iowa (L), vs. James Madison (L)



Games: 10 Wins: 3

Losses: 7

■ BLACK

WHITE JERSEY

HELMET /

/ BLACK

Games: 1

PANTS

♦ WHITE

BLUE PANTS

WHITE JERSEY /

HELMET /

2014: at Colorado St. (L) 2015: at San Diego St. (L) 2017: at Wisconsin (L) 2018: at Boise St. (L) 2019: at Fresno St. (W) 2020: at Nevada (L)

2021: at Washington St. (W); at New Mexico St. (W) 2022: at Alabama (L); at BYU (L)

2023: at UConn (W)



Wins: 1 Losses: 0



Games: 12 Wins: 5

■ NAVY BLUE

JERSEY / NAVY

BLUE PANTS

HELMET / WHITE

Losses: 7 2012: at BYU (L) 2013: at San José St. (W), vs. No. Illinois (W) 2014: at Wyoming (W) 2015: at New Mexico (L) 2016: at Wyoming (L) 2017: at Wake Forest (L) 2018: at Michigan St. (L) 2021: at Air Force (W), at New Mexico (W) 2022: at Wyoming (L) 2023: at Air Force (L)



HELMET / **WHITE JERSEY** WHITE PANTS

♦ NAVY BLUE

Games: 4 Wins: 3 Losses: 1

2012: at UTSA (W) 2014: at Tennessee (L) 2018: at BYU (W), vs. North Texas (W)



■ NAVY BLUE HELMET / NAVY BLUE JERSEY / WHITE **PANTS**

Games: 11 Wins: 7 Losses: 4

2012: New Mexico St. (W) 2013: vs. Hawai'i (W) 2014: vs. UNLV (W) 2015: vs. Boise St. (W) 2016: vs. Fresno St. (W) 2017: vs. Boise St. (L) 2018: vs. New Mexico (W) 2019: at Air Force (L) 2020: vs. New Mexico (W) 2021: vs. Boise St. (L) 2023: vs. Fresno St. (L)



⋖ WHITE HELMET / NAVY BLUE JERSEY / **NAVY BLUE PANTS**

Games: 4 Wins: 1 Losses: 3

2017: vs. Wyoming (L) 2019: vs. Boise St. (L) 2020: vs. Hawai'i (W) 2022: vs. Weber State (L)



60



2021: at UNLV (W)

UTAH STATE FACILITIES



/// NEW FACILITIES AT UTAH STATE ///

· Over the last 15 years, Utah State Athletics has focused on improving its infrastructure and now has some of the best facilities not only in the Mountain West, but in the Western United States, with the additions of the Jim & Carol Laub Athletics-Academics Complex, the ICON Sports Performance Center, the Wayne Estes Center and the West Stadium Center at Maverik Stadium.




WEST STADIUM CENTER AT MAVERIK STADIUM

Completed in August of 2016, the \$36 million, 85,000 square-feet West Stadium Center is a new four-story premium seating and press box structure inside Maverik Stadium. The structure includes a state-of-the-art media and game operations area, 20 luxury suites, 20 loge boxes, over 700 covered club seats and a premium club area that will also be used to host a student-athlete training table. Renovations to Maverik Stadium in 2016 also included new video boards on both the north and south ends of the stadium, and a new public address system.



WAYNE ESTES CENTER

Completed in May of 2014, the \$9.7 million, 32,000 square-foot Wayne Estes Center is a basketball practice facility and volleyball competition venue that contains two regulation-size basketball courts and a regulation-size volleyball competition court with chair-back seating for 1,400 fans, along with a training room and in-season strength and conditioning area. Office space for both men's and women's basketball and volleyball is also included in the facility, as well as a locker room and film room for volleyball. Ticketing and concession services are also available on Game Days. Located inside the foyer of the Wayne Estes Center is a visual tribute of the building's namesake.



ICON SPORTS PERFORMANCE CENTER

Completed in June of 2013, Utah State's \$6.5 million, 26,329 square-foot ICON Sports Performance Center features areas for weight training, cardiovascular workouts and speed and agility training, as well as offices for staff. Built on existing university property at the northwest corner of Maverik Stadium, the state-of-the-art multi-level facility alleviated overcrowding in the previous 5,800 square-foot strength and conditioning center and accommodates over 400 student-athletes from 16 sports programs.



JIM & CAROL LAUB ATHLETICS-ACADEMICS COMPLEX

Completed in September of 2008, Utah State's \$12 million, three-story, 69,000 square-foot, Jim and Carol Laub Athletics-Academics Complex is a state-of-the-art multi-purpose facility that meets all of the athletic and academic needs of Utah State's 16 sports and 400-plus student-athletes. Within the facility, is the 11,000 square-foot Dale Mildenberger Sports Medicine Complex and Dr. John Worley Sports Medicine Research Center, the Steve Mothersell Athletics Hall of Honor and the 7,000 square-foot J. Ken "Kenny" Seamons Equipment Room. Also located on the first floor are locker rooms for football. The second floor houses coaches' offices and meeting rooms for football, including a 120-seat auditorium, and the student-athlete academics center is located on the third floor, which includes numerous study hall and tutor areas, a computer lab and the Dr. Randall and Julianne Stockham Student-Athlete Academics Hall of Honor.

61