SAN DIEGO STATE BASKETBALL

14 NCAA Tournament Appearances (9 times in last 13 years) • Record 14-Time Mountain West Conference Champion

Contacts: Richard Stern, Assistant Athletic Director - Media Relations (e-mail: rstern@sdsu.edu) • Michael Abbott, Assistant Media Relations Director (e-mail: mjabbott@sdsu.edu)

LIVE COVERAGE

TV/Stream: CBS Sports Network

Chris Lewis (play-by-play) Bob Wenzel (commentary) Jason Lewis (producer)



Aztec Radio Network: San Diego Sports 760

(pregame starts at 7:30 p.m. PT) Ted Leitner (play-by-play) Jon Schaeffer (pre-half-post)



Live Stats: GoAztecs.com

SiriusXM: Channel 383 SiriusXM App: Channel 973

SCHEDULE / RESULTS

Record: 17-4 | Home: 11-1, Away: 5-0, Neutral: 1-3 MW Record: 8-1 | Home: 4-1, Away: 4-0

| <u>Date</u> | SDSU | Орр. | Opponent (TV/Stream) | Time/Results |
|-------------|-------|-------|-------------------------------|--------------|
| <u>N.7</u> | 19/20 | | CAL STATE FULLERTON (YurView) | W, 80-57 |
| <u>N.11</u> | 19/20 | | BRIGHAM YOUNG (YurView) | W, 82-75 |
| <u>N.15</u> | 17/19 | | at Stanford (Pac-12 Network) | W, 74-62 |
| N.21 | 17/19 | | ^vs. Ohio State (ESPN2) | W, 88-77 |
| N.22 | 17/19 | 14/12 | ^vs. Arizona (ESPN) | L, 70-87 |
| N.23 | 17/19 | 9/9 | vs. Arkansas (ESPN2) | ot-L, 74-78 |
| N.29 | 24/24 | | UC IRVINE (YurView) | W, 72-69 |
| D.2 | 24/24 | | OCCIDENTAL (YurView) | W, 95-57 |
| D.5 | 22/22 | | TROY (YurView) | W /O FF |
| D.10 | 22/22 | | #vs. Saint Mary's (ESPN+) | L, 61-68 |
| D.12 | rv/rv | | KENNESAW STATE (YurView) | W, 88-54 |
| D.20 | rv/rv | | UC SAN DIEGO (FS1) | W, 62-46 |
| D.28 | rv/rv | | *AIR FORCE (FS1) | W, 71-55 |
| D.31 | rv/rv | | *at UNLV (CBS) | W, 76-67 |
| J.7 | rv/rv | | *at Wyoming (CBS) | W, 80-75 |
| J.10 | 23/25 | rv/rv | | W, 74-65 |
| J.14 | | rv/rv | | L, 67-76 |
| J.18 | rv/rv | | *at Colorado State (FS1) | |
| <u>J.21</u> | rv/rv | | *at Air Force (CBSSN) | W, 70-60 |
| J.25 | rv/rv | | *UTAH STATE (CBSSN) | W, 85-75 |
| J.28 | rv/rv | | *SAN JOSE STATE (FS1) | W, 72-51 |
| J.31 | 22/rv | rv/ | *at Nevada (CBSSN) | 8 p.m. PT |
| F.3 | | | *BOISE STATE (FS1) | |
| F.8 | | | *at Utah State (CBSSN) | 8 p.m. MT |
| <u>F.11</u> | | | *UNLV (FOX) | 1 p.m. PT |
| F.15 | | | *at Fresno State (CBSSN) | |
| F.21 | | | *COLORADO STATE (CBSSN) | - |
| F.25 | | | *at New Mexico (CBSSN) | 8 p.m. MT |
| F.28 | | | *at Boise State (CBSSN) | 7 p.m. MT |
| M.4 | | | *WYOMING (CBSSN) | 7 p.m. PT |
| M.9 | | | +MWT Quarterfinal (CBSSN) | TBA |
| M.10 | | | +MWT Semifinal (CBSSN) | TBA |
| M.11 | | | +MWT Championship (CBS) | TBA |
| | | | | |

- ^ Maui Jim Maui Invitational (Lahaina, Maui) # - Jerry Colangelo Classic (Phoenix, Ariz.)
- Jerry Colangelo Classic (Phoenix, Ariz.) - Mountain West Game. + - MW Tournament (Thomas & Mack Center, Las Vegas Nev.)

GAME 22

No. 22/rv SAN DIEGO STATE AZTECS (17-4, 8-1 MW) at rv/-- NEVADA WOLF PACK (16-6, 6-3 MW)

Tuesday, January 31 • 8 p.m. PT/8:05 p.m. PT (tip) • Lawlor Events Center • Reno, Nev.



SAN DIEGO STATE

Head Coach: Brian Dutcher Career Record: 136-44 (6th Season) Record at San Diego State: Same Record vs. San Jose State: 12-2



NEVADA

SERIES INFORMATION

Home (Viejas Arena)....

MWC Era ...

Away (Lawlor Event Center)...

Neutral (Thomas & Mack) ...

Head Coach: Steve Alford Career Record: 573-315 (28th season) Record at NEV: 64-46 (4th season) Record vs. San Diego State: 7-16

Series: San Diego State leads, 25-6 / SDSU won 9 strt.

SDSU as Top 25 Team.....4-0 (H: 2-0, A: 1-0, N: 1-0)

vs. Top 25 Nevada Team...4-2 (H: 2-0, A: 0-2, N: 2-0)

Dutcher vs. Nevada12-2 (H: 7-0, A: 2-2, N: 3-0)

13-1 (11-1)

.... San Diego State leads, 18-3

..7-5 (6-4)

.5-0 (4-0)

OFF THE BOUNCE (through games of Saturday, January 28)

- Winners of its last four games and 10 of its last 11,, including a 4-0 record in Mountain West games, the San Diego State men's basketball team is in Reno, Nev., on Tuesday evening to play the Nevada Wolf Pack, playing its third of four games in 10 days.
- San Diego State has won 27 of its last 34 conference road contests (27-7) since the start of the 2019-20 campaign, and overall has emerged the victor in 12 of its last 13, and 17 of its last 18, Mountain West games, regardless of location.
- The Aztecs are battle tested having played the seventh toughest schedule in the
 nation based on its average opponent's NET rank. Only two schools in the AP Top
 25 have played a tougher schedule than the Aztecs; No. 2 Kansas with the toughest
 schedule and No. 4 Alabama with the second most difficult schedule. Tonight's o

schedule and No. 4 Ålabama with the second most difficult schedule. Tonight's opponent, Nevada, has played the 18th most difficult schedule.

- Since the beginning of the 2009-10 campaign, San Diego State's 98-57 (.632) record in away games is the sixth best in the nation and overall the Aztecs' 349-113 (.755) record is the sixth best in the nation (see boxes on page 8).
- The last time out, San Diego State played its second of four games in 10 day stretch with an 72-51 victory over San Jose State. SDSU
 improved to 46-35 all-time against the Spartans, including a 12-0 mark at Steve Fisher Court at Viejas Arena.
- San Diego State committed only three turnovers in its game against San Jose State. That is the fewest for an Aztec team, in a Divison 1
 game since the start of the 1999-00 sesason, a span of 775 games.
- SDSU is 8-1 in its last nine Mountain West away games and 23-5 since Dec. 4, 2013 as a visitor in Mountain West arenas.
- SDSU is 50-1 in its last 51 games, and has won 38 straight games, in which it has shot at least 50.0 percent from the field which it last
 did against Nevada on January 10 in a 74-65 win.
- With its 82-76 win at Colorado State (January 18), the Aztecs improved to 18-3 in their last 21 games immediately following a loss. In situations where a loss is followed immediately by a home game, San Diego State has won 24 consecutive games.
- On Tuesday evening, San Diego State and Nevada will meet for the 32nd time overall and the second time during the 2022-23 campaign.
 The Aztecs own a 25-6 series advantage. In Lawlor Events Center. SDSU is 6-4. and overall 7-5 in games in Reno.
- The last time San Diego State played Nevada was on January 10, which resulted in a 74-65 win for the Aztecs in Viejas arena. It was the
 ninth straight game the Aztecs have defeated the Wolf Pack, regardless of location.
- San Diego State's calling card is defense, and it is again playing it at a high level according to Kenpom, which has the Aztecs ranked No.
 29 nationally in adjusted defense. In addition, the SDSU offense, which ended the 2021-22 campaign ranked No. 167 in adjusted offense,
 slots in at No. 34 through 21 games this year and SDSU is No. 24 in adjusted efficiency margin.
- San Diego State has appeared in the Associated Press' Top 25 Poll for 95 weeks since the start of 2010-11 season. SDSU's 95 weeks in the
 top 25 are the 18th most nationally and are the most for any California school in that time frame (see graphic on page 9).
- SDSU enters tonight's game battle tested, including having played the fewest Quad 4 games among the 363 Division I schools who
 compete in men's basketball. The next fewest are No. 3 Alabama, No. 8 Kansas and No. 20 Creighton which have all played three games

CAREER BLOCKS

Nathan Mensah, 2021-22 MW Defensive Player of the Year, is one of 10 Aztecs with 100 career blocked shots.

| Rk. | Player, Seasons | GP | Blks |
|-----|--------------------------------|-----|------|
| 1. | Skylar Spencer, 13-14-15-16 | 144 | 303 |
| 2. | Leonard Allen, 82-83-84-85 | 116 | 214 |
| 3. | Nathan Mensah, 19-20-21-22-23 | 128 | 203 |
| 4. | Malcolm Thomas, 10-11 | 71 | 127 |
| 5. | Michael Cage, 81-82-83-84 | 112 | 118 |
| 6. | Joe McNaull, 91-92-93 | 86 | 114 |
| 7. | Malik Pope, 15-16-17-18 | 125 | 113 |
| 8. | Aerick Sanders, 01-02-03-04 | 109 | 105 |
| 9. | Billy White, 08-09-10-11 | 134 | 102 |
| 10. | Marcelo Correa, 97-98-99-00-01 | 112 | 100 |

AZTEC METRICS

Below is a look at the Aztecs rankings in major metrics, through the games of January 29.

| Metric | Rank |
|---------|------|
| NET | 23 |
| NET SOS | 7 |
| KenPom | 24 |
| BPI | 29 |
| BPI SOS | 8 |
| Sagarin | 30 |
| KPI | 17 |
| T-Rank | 11 |
| | |

BEST OF THE MW

Below are the best records in Mountain West games among current members of the conference, since the start of 1999-00.

| Rk. | Team | W | L | Pct. |
|-----|-----------------|-----|-----|------|
| 1. | San Diego State | 242 | 137 | .639 |
| 2. | Boise State | 122 | 78 | .616 |
| 3. | Nevada | 106 | 80 | .570 |
| 4. | UNLV | 214 | 167 | .562 |
| 5. | Utah State | 96 | 76 | .558 |
| 6. | New Mexico | 201 | 178 | .530 |
| 7. | Fresno State | 99 | 89 | .527 |
| 8. | Colorado State | 171 | 210 | .449 |
| 9. | Wyoming | 160 | 218 | .423 |
| 0. | Air Force | 132 | 250 | .346 |
| 1. | San Jose State | 25 | 144 | .148 |

San Diego State Aztecs:

14-Time MW Champions, 13 Postseason Berths in Last 15 Years

- SDSU has won at least 19 games in 17 straight seasons SDSU has advanced to the postseason in 14 of the last 16 seasons in which a champion was crowned (2006 NCAA, 2007-09 NIT, 2010-15 NCAA, 2016 NIT, 2018, 2021 & 2022 NCAA). SDSU has won 49 of last 52 gms. when leading at the half.

FG

FG

SDSU has won its last 86-of-91 when having a higher FG pct. SDSU is 6th nationally in winning percentage (.755) since the beginning of the 2009-10 season.

- Since its founding in 1999, no men's basketball program has won more Mountain West championships (regular-season and tournament) than San Diego State's 14.
- Since 2006, SDSU's 13 appearances in its conference champi onship game are tied for second most in Division I.
- SDSU's 17 MW wins in 2019-20 are the most in MW history.

| | Keshad John: | 50 |
|---|---|------|
| U | Forward, 6-7, 225, Sr3L Oakland, Calif. (San Leandro HS) | (KEY |

9.1 5.9 Y-shawd)

PPG

RPG ΔPG

2022-23 4.9 0.7 547 .231 8.0 0.6 .534 3/11 Career Highs: Pts: 16, San Jose State (1-28-23) | Rebs: 13, San Jose State (2-8-21) | Asts: 4, UC San Diego (12-22-21)

3FG FT

Scored in double figures in 16 of his last 42 games, incl. 5 of the last 6 (did it 4 times his first 52)... Last 6 gms: 11.0 ppg, 7.5 rpg, 25-of-42 FGs (59.5 pct)... Shot .500+ FG pct. in 53 career games & SDSU is 46-7 in those games... SDSU is 18-3 when he scores 10+... Has produced double doubles in 2 of the last 3 games... Has played in 70 straight games (2nd most among active players who started their career at SDSU).

Last 4 gms.: 11.0 ppg, 12-of-21 3FGs (57.1 pct.), 13-of-25 FG (52.0 pct.)... 33 career

1/

Adam Seiko

(SAY-coe) Guard, 6-3, 210 Sr.-4L Boston, Mass. (Sierra Canyon HS (Calif.))

2022-23 7.1 17 0.6 .506 .515 19/24 8.5 1.6 8.0 .526 594 9/12 MW Career Highs: Pts: 25, Utah State (1-25-23) | Rebs: 7, at UNLV (1-1-22) | Asts: 5, 2x, last: San Jose State (2-8-21)

RPG APG

gms. w/multiple treys (28-5)... CH 7 3s vs. Utah State (1/25) matches progam record for a bench player... Made 10 straight 3s from CSF (12-8-21) to UCSD (12-22-21)... 78.2 pct. of career FGs are threes (133-of-170)... Career 1.30:1 A/TO ratio... Competed for the Ugandan NT in AfroBasket 2021... Know for "3 & D"... 6th yr. Aztec

(MIKE-uh) Forward, 6-6, 200, Jr.-TR Detroit, Mich. (River Rouge HS/Oakland Univ.)

PPG RPG FT APG FG 3FG 2022-23 .417 76 30 0.6 371 767 MW 6.7 3.4 8.0 .395 7/22 19/23 Career Highs: Pts: 20, 3x, last: at Wright St. (3-3-22) | Rebs: 12, 3x, last: at W. Virginia (11-9-21) | Asts: 4, 5x, last: vs. N. Kentucky (3-8-21)

2021-22 Horizon League All-Def. Team... Hit game-winning 3 w/ 2.4 secs. to play vs. UC Irivne... Last 5 gms.: 8.4 ppg (44.0 FG%), 3.4 rpg, 0.8spg... Has multiple steals in 36 games (95 total - 2.6/g)... Has grabbed 5+ rebounds 43 times, incl. 5 games w/ double digit boards... One t/o or less in 44-of-80 career games... Shot .400+ from field in 48-of-80 games... Went 5-of-5 FG (3-of-3 3PFG) at CSU, 7-of-7 FT at AFA.

Lamont Butler

Guard, 6-2, 195, Jr.-2L Moreno Valley, Calif. (Riverside Poly HS)

PPG RPG APG FG 2022-23 450 368 705 99 20 29 MW 12.0 1.9 2.6 .469 .405 17/21 Career Highs: Pts: 23, at Wyoming (1-7-23) | Rebs: 6, 3x, last: vs. Creighton (3-17-22) | Asts: 6, 3x, last: at Stanford (11-15-22)

2021-22 MW All-Def. Team...23 pts (CH), 8-15 FG, 5-11 3FG at Wyoming (1-7-23)... Last 7 gms.: 13.3 ppg, 31-70 FG (44.3%), 2.1 rebs, 3.0 assists... 41 assists in his last 15 games & 66 in his last 24... 1st Aztec in last 26 yrs w/a perfect shooting night (6-of-6 FG & 3-of-3 3FG vs. Georgetown, 11-25-21) w/ those minimums... 2nd Aztec w/ 6:1 a-to-t/o ratio & 4 stls in a game vs. CS Fullerton (11-7-22) since 1999-00.

Demarshay Johnson Jr.

Forward, 6-9, 225, R-Fr.-HS Richmond, Calif. (Salesian College Prep)

RPG APG 2022-23 2.7 1.3 0.3 3/5 2/2

Career Highs: Pts: 8, Occidental (12-2-22) | Rebs: 3, Occidental (12-2-22) | Asts: 1, Occidental (12-2-22)

Set CHs in points (8), rebounds (3) assists & blocks (1) vs Occidental... 3-star recruit out of HS & ranked the No. 27 center in the nation by 247Sports.com... Was 101-12 in his HS career, including a 37-0 record in Tri-County Athletic League contests... Was back-to-back (Fr. & So. yr) CIF North Coast Section Division III champion... In first three HS yrs, Salesian HS finished ranked No. 16, No. 14 & No. 31 nationally, respectively.

2022-23 MW Preseason Newcomer of the Year... MW Player of the Week (11/14)...

2021-22 1st team NABC District 6, 1st team All-WAC, WAC All-Def. Team... Ranked 5th

most productive pick & roll scorer in the nation (6.9 ppg) according to Synergy Sports in

20221-22... Last 4 gms.: 9.3 ppg, 2.8 rpg, 3.5 apg, 1.5 spg... In 74 career games: 10+

point gms: 59; 20+ point gms: 25... 3+ assists in 60 of 74 college games.

(DAIRY-on TRAH-mel) Guard. 5-10. 175. Sr.-TR Marin City, Calif. (Saint Ignatius HS/CCSF/Seattle U)

RPG APG FG 2022-23 .337 .781 11.2 2.5 3.6 .366 .338 .324 .690 MW 8.7 2.1 3.4

Career Highs: Pts: 39, Abilene Christian (3-11-22) | Rebs: 8, Utah Valley (1-12-22) | Asts: 13, Portland (12-30-20)

Jaedon LeDee

(JAY-din) Forward, 6-9, 240, Sr.-TR Houston, Texas (The Kinkaid School/Ohio State/TCU)

RPG APG 2022-23 7.0 5.1 1.1 .486 0/5 .738 .588 0/1 11/17 MW 5.7 5.3 0.9 Career Highs: Pts: 23, vs. BYU (11-11-21) | Rebs: 12, vs. UC San Diego (12-20-22) | Asts: 3, 3x, last: UC San Diego (12-20-22)

+Four 10+pts games at SDSU (21 total gms)/8 in 79 games at OSU & TCU... Hit FG in 43 career games... 23 pts (career high), 8-16 FG, 7-11 FT, 6 rebs vs. BYU (11/11)... One turnover or less in 84 of 100 career games... In his first start as an Aztec, vs. UC San Diego, grabbed a career-high 12 rebounds... Career per 40 mins. played avg. 14.1 pts, 10.6 rebs, 1.3 assists, 1.1 steals, 0.8 blocks, 49.1 FG%.

Matt Bradley

Guard, 6-4, 220, Sr.-1L San Bernardino, Calif. (Wasatch Academy/Cal) 2022-23 13.1 4.1 2.3 .397 .356 .815 .444 .757 MW 3.9 2.8 .410 16.0 Career Highs: Pts: 30, at Wyoming (2-28-22) | Rebs: 10,

RPG APG

5x, last: Nevada (1-10-23) | Asts: 8, Occidental (12-2-22)

PPG RPG APG FG 3FG 2022-23 1.5 7/13 2/7 0.5 MW

Preseason All-MW... Jerry West Award Watch List... In 26 MW gms.: 18.4 ppg, 5.1 rpg, 2.8 apg, 161-of-357 FG (45.1 pct.), 62-of-132 3FG (47.0 pct.)... Has a trey in 34 of last 43 gms (81 total)... Multiple treys in 17 of last 37 gms (56 total)... 134 rebs. in last 29 gms. (4.6 rpg)... Multiple assists in 78 career gms (249 total)... 138 career gms: 10+ points: 110 times; 20+ points: 38 times... No. 10 active scorer w/2,106-career pts

Miles Byrd

Guard, 6-7, 175, Fr.-HS Stockton, Calif. (Lincoln HS) Career Highs: Pts: 8, Occidental (12-2-22) | Rebs: 1, 2x, last UC San Diego (12-20-22) | Asts: 6, Occidental (12-2-22)

> RPG ΔPG

PPG

PPG RPG APG

Set CHs in pts (8) & assts (6) vs Occidental.. 6 assts equals 2nd most for Frosh in the Dutcher/Fisher era (Chase Tapley 9 on 12/31/09)... 53.8 FG% this year... 4-star prospect rated No. 89 nationally, No. 20 shooting guard & No. 10 overall in Calif.... Sr. yr. avg 17.2 pts, 5.2 rebs, 3.3 assists, 2.8 steals and 1.2 blocks... 1st tm All-Nor Cal, first-team all-state CalHiSports, SacHiSports PoY & Tri-City AL MVP & PoY.

Elijah Saunders

Forward, 6-8, 240, Fr.-HS (ee-LIE-zha SAWN-ders) Phoenix, Ariz. (Sunnyslope HS)

2022-23 1.2 1.5 8.0 4/16 2/10 2/6 8.0 0.3 0/1 0/1 Career Highs: Pts: 6, Kennesaw St. (12-12-22) | Rebs: 8, Occidental (12-2-22) | Asts: 3, 2x, last: Kennesaw St. (12-12-22)

Set career highs in rebs (8) assts (3) vs Occidental & pts (6) vs. Kennesaw St.... 4-sta prospect, 1,000-pt scorer & McDonald's All-American nominee... As a Jr. & Sr., earned back-to-back Conference 6A Player of the Year, 6A Southwest Section Player of the Year, and Arizona Republic All-Arizona Team honors... In his final 2 seasons, was 46-4 and 14-0 in Conference 6A play & won a state championship.

Nathan Mensah

Forward, 6-10, 230, Sr.-4L Labadi, Accra, Ghana (Findlay Prep (Nev.)) 2022-23 6.7 6.0 0.5 .534 1/1 .707 6.2 6.1 0.6 .478 12/16 Career Highs: Pts: 19, UC San Diego (12-22-21) | Rebs: 15, at Arizona State (12-10-20) | Asts: 4, San Jose State (3-12-19)

2021-22 MW Def. PoY/2nd team All-MW... No. 3 on SDSU career blocks list (203)... Had a 4-block, 5-steal gm. vs. UNM (1-31-22), the 1st Aztec to do that in the Dutcher/ Fisher era... Shot 50.0 percent or better from the field in 23 of his last 36 games (96-180 FG, 53.3 pct.)... When he shoots at least 40.0 pct., SDSU is 71-22... A block in 54 of last 62 games & multiple blocks in 33 (91 total - 2.8/g) of those 54 games.

Aguek Arop

(ah-GWUK ah-ROPE) Forward, 6-7, 225, Sr.-4L Omaha, Neb. (Omaha South HS)

FT PPG RPG APG FG 3FG 2022-23 0/3 7/13 4.3 25 09 725 0.8 13/18 0/1 4/5 MW 3.8 Career Highs: Pts: 14, at Air Force (11-22-21) | Rebs: 8, 4x,

last: at Air Force (1-21-23) | Asts: 4, vs. Saint Mary's (12-10-22)

Avg. 11.0 pts. and 6.5 rebs. per 40 minutes played this year... 6-of-7 FGs at UNLV & season-best 12 pts... 115-of-226 rebs since 2019-20 are on off. glass... Multiple offensive rebounds in 20 of the last 54 games he has played... Avg. 4.2 off. rebounds per 40 mins. last season... When he grabs at least 2 off. boards, SDSU is 31-9... Has a 7-foot wingspan... Good mid-range game.

6th year Head Coach / 136-44 • 24th season at SDSU / 34th seasons overall

The only first year coach in the country to guide his team to the NCAA tournament in 2017-18 season.

FT

FT

3FG

FG

FG 3FG

- At least 21 victories in each of his first 5 seasons as HC. A member of all of SDSU's record 14 MW championships. Helped Michigan to 3 NCAA national championship game
- appearances, incl. the program's first national title in 1989
- His teams are 114-8 when owning a higher FG pct.
- His teams are 86-10 when the opponent shoots 40 pct. or less from the floor.
- His teams are 79-10 at home & 52-5 in its last 57 hm gms.

| SCHI | EDULE/RESULTS | | |
|-------------|----------------------------------|----------------|--|
| Date | Opponent (Television/Strea | ım) | Note |
| N.1 | SAN DIEGO CHRISTIAN (exhibition) | W, 102-52 | » The Aztecs are 10-0 vs. San Diego Christian; SDSU has outscored SDCC 864-to-500 in the series, an average of 86.4-to-50.0 points per game. |
| N.7 | CAL STATE FULLERTON (YurView) | W, 80-57 | » San Diego State is 23-10 all-time against the Titans including wins in each of the last four; On its home floor SDSU is 14-4 against the Titans. |
| N.11 | BRIGHAM YOUNG (YurView) | W, 82-75 | » The Aztecs improve to 8-9 against the Cougars in Viejas Arena & have wins in five of the last seven games against Brigham Young. |
| N.15 | at Stanford (Pac-12 Network) | W, 74-62 | » In its first game agaisnt Stanford since the 1997-98 season, SDSU (1-4) wins its first game in the series. |
| N.21 | ^vs. Ohio State (ESPN2) | W, 88-77 | » San Diego State is 3-1 vs. the Buckeyes, including back-to-back wins in the quarterfinal round of the Maui Jim Maui Invitational. |
| N.22 | ^vs. Arizona (ESPN) | L, 70-87 | » Arizona has won 25-of-32 all-time, including the last two matchups, both in the Maui Invitational. |
| N.23 | ^vs. Arkansas (ESPN) | ot-L, 74-78 | » The Aztecs are 0-3 vs. Arkansas and the last matchup prior to this year's Maui Invitational coming on 12/3/85. |
| N.29 | UC IRVINE (YurView) | W, 72-69 | » SDSU has won 12 of the 19 games in the series, including the last four straight, the longest win streak in the series. |
| D.2 | OCCIDENTAL (YurView) | W, 95-57 | » Overall SDSU is 26-8 in a series which began in 1927, incl. wins in the last 11 straight. |
| D.5 | TROY (YurView) | W, 60-55 | » SDSU ties series w/victory (1-1); 6 FGs allowed in the 2nd half are the 3rd fewest in a half since the start of 1999-00 (5 FG - 11 times, 3 FG - 2 times). |
| D.10 | #vs. Saint Mary's (ESPN+) | L, 61-68 | » The Aztecs & Gaels are 7-7 all-time & SDSU is 2-3 on a neutral court |
| D.12 | KENNESAW STATE (YurView) | W, 88-54 | » SDSU is 1-0 in the all-times series and its 34-point margin of victory is the worst the Owls have suffered since a 35-point loss to No. 9 Creighton (12/4/20). |
| D.20 | UC SAN DIEGO (FS1) | W, 62-46 | » Aztecs are 13-0 vs. UC San Diego. SDSU has handed the Tritons to its two lowest scoring games (40 & 46 pts) since 11/21/04. |
| D.28 | *AIR FORCE (FS1) | W, 71-55 | » SDSU is 35-6 vs. Air Force in games played in San Diego; Aztecs are 16-0 in Viejas against the Falcons since the 2005 season. |
| D.31 | *at UNLV (CBS) | W, 76-67 | » Aztecs 20-2 in last 22 vs. UNLV (any location); SDSU 13-1 in its last 14 games vs. UNLV at Thomas & Mack Center. |
| <u>J.7</u> | *at Wyoming (CBS) | W, 80-75 | » SDSU is 11-1 in last 12 games vs. Cowboys regardless of location; The Aztecs were the only visitor to win in the Arena-Auditorium last year. |
| <u>J.10</u> | *NEVADA (CBSSN) | W, 75-64 | » SDSU is 11-0 vs. Nevada at home in the MW era and is 13-1 all-time at home vs. the Wolf Pack. |
| <u>J.14</u> | *NEW MEXICO (CBSSN) | L, 67-76 | » The Aztecs 16-game home win streak snapped on Jan. 1, SDSU is 7-2 in last nine vs. UNM at home. |
| <u>J.18</u> | *at Colorado State (FS1) | ot-W, 82-76 | » SDSU is 12-5 in its last 17 at CSU. Two of the last four times CSU lost by double digits in Moby Arena, it has been at the hands of the Aztecs. |
| <u>J.21</u> | *at Air Force (CBSSN) | W, 70-60 | » The Aztecs are 24-17 all-time in games played at USAFA; Aztecs are 7-2 in last nine visits to the Academy, including wins in its last four in a row. |
| <u>J.25</u> | *UTAH STATE (CBSSN) | W, 85-75 | » SDSU is 9-0 vs. Utah State at home since Aggies joined the league in '13-14 & eight of those nine wins are by double digits. |
| J.28 | *SAN JOSE STATE (FS1) | W, 72-51 | » The Aztecs are 32-8 all-time vs. SJSU at home and 14-1 in their last 15, including 10 in a row. |
| J.31 | *at Nevada (CBSSN) | 8 p.m. PT | » SDSU snapped Nevada's 20-game home MW winning streak on 2/29/20, its last game in Reno before a 79-78 win to cap last year's regular season. |
| F.3 | *BOISE STATE (FS1) | 6 p.m. PT | » San Diego State is 7-3 all-time at home against the Broncos & had a five-game win streak snapped last year in a 37-42 loss. |
| F.8 | *at Utah State (CBSSN) | 8 p.m. MT | » SDSU is 4-4 at USU in the MW era & has dropped the last three in Logan, equaling its longest losing streak on the Aggies home floor. |
| <u>F.11</u> | *UNLV (FOX) | 1 p.m. PT | » SDSU had gone 342 days without a loss & had a 26-game win streak snapped the last time UNLV was in Viejas (2-22-20). SDSU is 7-1 in the last 8 in VA. |
| <u>F.15</u> | *at Fresno State (CBSSN) | 8 p.m. PT | » Dating back to 1941, SDSU is 25-33 in Fresno, but in the 13 games since the Save Mart Center opened the Aztecs are 9-4. |
| F.21 | *COLORADO STATE (CBSSN) | 8 p.m. PT | » SDSU has won eight of the last 10 meetings regardless of location; 19-4 vs. Colorado State all-time in Viejas Arena. |
| F.25 | *at New Mexico (CBSSN) | 8 p.m. MT | » The 28-point win (85-57 on 1-29-20) in its last game at New Mexico is SDSU's largest in The Pit in 42 all-time games. |
| F.28 | *at Boise State (CBSSN) | 7 p.m. MT | » SDSU is 4-6 all-time in Boise; the Aztecs were swept in the season series last year for just the second time since the series started in 1976-77. |
| M.4 | *WYOMING (CBSSN) | 7 p.m. PT | » San Diego State closes the regular season against Wyoming for the first time in the MW era & is 30-11 vs. the Cowboys in SD. |
| Mounta | iin West Championship (Thoma | s & Mack Cente | r; Las Vegas, Nev.) |
| M.8 | First Round (MWN) | TBA | » The Aztecs will be in search of their seventh Mountain West tournament championship. |
| M.9 | Quarterfinal (CBSSN) | TBA | » San Diego State has won tourney titles in 2002, 2006, 2010, 2011, 2018, and 2021. |
| M.10 | Semifinal (CBSSN) | TBA | » SDSU is 37-16 all-time at the MW Championship, representing the best overall record in the event in league history. |
| <u>M.11</u> | Championship (CBS) | TBA | » San Diego State has won a Mountain West-high 14 conference crowns (regular season, tournament). |
| | | | |

^{^-} Maui Jim Maui Invitational, Lahaina Civic Center, Lahaina, Maui; #- Jerry Colangelo Classic, Footprint Center, Phoenix, Ariz.; *- Mountain West game. All times local to the site. Games and times are subject to change.

against Quad 4 competition

- San Diego State, which in 2021-22 reached the Mountain West championship game for the fifth time in head coach Brian Dutcher's five
 seasons, looks for its unprecedented 15th Mountain West men's basketball title. Entering the 2022-23 season, San Diego State, the most
 successful program in conference history, has won eight regular season and six Mountain West tournament titles.
- San Diego State owns a 27-7 record (79.4 percent) since the start of the 2019-20 campaign in true road games. That's the second best record
 in the nation, trailing only Gonzaga's 27-3 (90.0 percent), and better than Baylor's 27-8 (771 percent), and Stephen F. Austin's 29-12 (70.7
 percent).
- Senior Keshad Johnson finished the San Jose State game with a career-high 16 points and 8 rebounds. It was his fifth double double scoring
 efforin the last six games and the ninth time this season and 21st time in his career he has scored in double figures. In addition he grabbed
 with rebounds, coming up two boards shy of his third successive double double.
- Nathan Mensah, a senior forward, pulled down eight rebounds and scored eight points against San Jose State. He moved to 29-6 in his
 college career when he totals at least eight rebounds and is 17-4 when he finishes with at least both eight points and eight boards in a game.
- Senior Matt Bradley scored 14 points against the Spartans. It marked the 110th time in 138 career games, the 13th time this season (10-3) and the 39th time wearing the Scarlet and Black (30-9).
- Brian Dutcher is now in his sixth season as San Diego State's head coach and his 24th season on the Aztec sidelines. In his five-plus seasons
 as head coach, he has led the Aztecs to four conference titles, five Mountain West championship game appearances, a 136-44 (.755) overall
 record, the eighth best in the nation in since he became head coach, has been named the national coach of the year and twice the Mountain
 West Conference Coach of the Year.

AZTECS JUMP BACK IN THE AP TOP 25

Winners of 10 of its last 11 games, and boasting an 8-1 start to Mountain West play and in first place, the San Diego State men's basketball team returned to the Associated Press Top 25 poll slotting in at No. 22. The Aztecs totaled 170 points in the AP poll and is the only Mountain West

MEDIA RELATIONS

MEDIA RELATIONS OFFICE

Fowler Athletics Center 5302 55th Street, Suite 3014 San Diego, CA 92182 Office: 619.594.5547 Fax: 619.582.6541

RICHARD STERN

Assistant Athletic Director - Media Relations

Coaching Staff & Student-Athlete Interviews E-Mail: rstern@sdsu.edu Office: 619.594.5548 Cell: 408.318.8111

MICHAEL ABBOTT

Assistant Media Relations Director

E-Mail: mjabbott@sdsu.edu Office: 619.594.5242 Cell: 949.241.9243

SERIES VS. NEVADA

| 0 L | | | | | |
|----------------|--------------------------------|--------|-----------------------|---------------|-----------------|
| | | | te leads, 25-6 | | |
| | Home (Viejas Arena)13-1 (11-1) | | | | |
| | | | t Center) | | |
| | | | Mack Center) | | |
| SDSU as | Тор | 25 Te | am | 4-0 (H: 2-0, | A: 1-0, N: 1-0) |
| vs. Top | 25 Ne | evada | Team | .4-2 (H: 2-0, | A: 0-2, N: 2-0) |
| MWC Er | 'a | | | | |
| Dutcher | vs. N | levado | 1 | 12-2 (H: 7-0, | A: 2-2, N: 3-0) |
| Date | SD | NV | Location | | Score |
| D.14.56 | | | Reno | W | 80-72 |
| D.15.56 | | | Reno | W | 74-64 |
| D.29.61 | | | San Diego (KI) | W | 83-62 |
| D.12.75 | | | N-Salt Lake City (UT) | W | 86-65 |
| D.27.75 | | | Reno | L | 89-90 |
| D.3.77 | | | San Diego (SA) | W | 113-88 |
| N.14.98 | | | San Diego (CA) (so) | ot-L | 71-76 |
| D.9.98 | | | Reno | L | 75-94 |
| J.23.13 | | | *Reno | W | 78-57 |
| F.23.13 | | | *San Diego (VA) (d) | W | 88-75 |
| F.8.14 | | | *San Diego (VA) | W | 73-58 |
| F.4.15 | | | *Reno | W | 65-63 |
| M.7.15 | | | *San Diego (VA) | W | 67-43 |
| J.26.16 | | | *Reno | W | 57-54 |
| M.11.16 | | | ^N-Las Vegas (SF) | W | 67-55 |
| J.4.17 | | | *Reno | L | 69-72 |
| F.12.17 | | | *San Diego (VA) (d) | W | 70-56 |
| F.10.18 | | 23 | *Reno | L | 58-83 |
| M.3.18 | | 21 | *San Diego (VA) | W | 79-74 |
| M.9.18 | | 22 | ^N-Las Vegas (SF) | W | 90-73 |
| F.20.19 | | 6 | *San Diego (VA) (d) | W | 65-57 |
| M.3.19 | | 17 | *Reno | L | 53-81 |
| M.9.19 | | 14 | ^N-Las Vegas (SF) | W | 65-56 |
| J.18.20 | 7 | | *San Diego | W | 68-55 |
| F.29.20 | 5 | | *Reno | W | 83-76 |
| J.7.21 | | | *San Dieo (VA) | W | 65-60 |
| J.9.21 | | | *San Diego (VA) (:00 |)) W | 69-67 |
| M.12.21 | 19 | | ^N-Las Vegas (SF) | W | 77-70 |
| F.6.22 | | | *San Diego (VA) | W | 65-63 |
| M.5.22 | | | *Reno | W | 79-78 |
| J.10.23 | 23 | | *San Diego (VA) | W | 74-65 |
| | | | | | |

d - day; so - season opener; N - neutral site; SA - Sports Arena; CA - Cox Arena; VA - Viejas Arena; SF - Semifinal; KI - San Diego Kiwanis Christmas Tournament; UT - Utah Classic; * - conference game; ^ - conference tournament; 0:00 — Time remaining when winning shot was made in the final 10 seconds; The number under the team's initials is its AP ranking at game time.

BEST FB & MBB RECORDS

Below is a look at the best combined football and basketball records in the nation since fall 2009-10. (through the games of January 23)

| Rk. | Team | W | L | Pct. |
|-----|-----------------|-----|-----|------|
| 1. | Ohio State | 445 | 156 | 74.0 |
| 2. | San Diego State | 435 | 158 | 73.4 |
| 3. | Oregon | 436 | 175 | 71.4 |
| 4. | Wisconsin | 425 | 179 | 70.4 |
| 5. | Duke | 425 | 181 | 70.1 |
| 6. | Michigan State | 423 | 181 | 70.0 |
| 7. | Cincinnati | 409 | 177 | 69.8 |
| 8. | Kentucky | 422 | 187 | 69.3 |
| 9. | Michigan | 415 | 187 | 68.9 |
| 10. | Alabama | 415 | 189 | 68.7 |

program to be ranked.

With its appearance in this week's AP poll, San Diego State is ranked for the 95th week since the start of the 2010-11 season, more than any other program in the state of California in that time frame.

San Diego State is ranked No. 22 for the sixth time in school history and third time this season. SDSU has appeared in every position in the AP poll between No. 4 and No. 25, except for No. 12.

Today's ranking, released on January 30, marks the second time SDSU has appeared in the AP Top 25 on this date. It was also No. 22 on Jan. 30, 2013.

THE GOOD HANDS PEOPLE

In its game against San Jose State on January 28, the Aztecs committed only three turnovers. It is the fewest it has had in a game since at least the 1999-00 season, a total of 775 games. It bettered the prevoius best, four turnovers, which SDSU has achieved nine times, the last of which came on March 14, 2015 in the championship game of that season's Mountain West tournament against Wyoming.

SEIKO...EN FUEGO VS. UTAH STATE

Senior Adam Seiko missed the team's game at Air Force last Saturday, but came to Viejas ready to go from the moment he stepped on the floor for the Aztecs game against Utah State on Wednesday night.

- He checked into the game with 15:01 on the clock, took 1:06 to get acclimated and then exploded on the Aggies.
- He hit his first shot, a 3-pointer, at 13:55; his second, a 3-pointer, at 12:47; his third, a 3-pointer, at 11:53; his fourth, a 3-pointer, at 9:50 and. a heat check 3-pointer, his fifth, at 9:30.
- In the span of 4:25 on the floor, the Boston native was 5-of-5 from the bonus distance to propel San Diego State from a 9-7 lead to a 26-11 advantage.
- To let the nets cool off, he subbed out for three minutes, and when he returned, made it an even six threes in the first half; nailing his last
 of the first period with 1:23 to play, making the score 42-27 at intermission.
- He sank his first three of the second half, making him 7-of-7, all from the bonus distance.
- His seven threes equals the program record for a player coming off the bench (also: David Abramowitz, Feb. 10, 2000 vs. Utah) and was
 one off the program record for a game which has been achieved four times, most recently by Jordan Schakel dropped eight on Colorado
 State on January 4, 2021.

ROAD (AND NEUTRAL) WARRIORS

With San Diego State having played 9-of-14 regular season road/neutral contests, here are some road and neutral site facts about SDSU:

- Since the start of the 2009-10 season, San Diego State's 98-57 (.632) record in road games is the sixth best in the nation.
- Since the start of the 2009-10 season, San Diego State's 154-88 (.636) record in road/neutral games is the ninth best in the nation.
- Since the start of the 2009-10 season, among teams that have played at least 80 neutral site games, San Diego State's 56-31 (.644) record is the 12th best in the nation.
- Since the start of the 2009-10 season, San Diego State's 98-57 (.613) record in road games against the Mountain West leads the
 conference.

ONCE IS GOOD, BUT TWICE IS NICE

Senior Keshad Johnson has played 94 games in his Aztec career and in the first 92 he compiled two doubles: 11 points, 10 rebounds at UNLV on Jan. 1, 2022 and 14 points, 10 rebounds vs. New Mexico on Jan. 31, 2022. On Saturday night against Utah State he recorded his fourth with 11 points and 10 boards...right on the heels of his third which came the game before that, at Air Force (1/21) with 13 points and 10 rebounds.

 Double doubles are better than good for the Aztecs. When the Aztecs on the roster, wearing the Scarlet and Black, reach a double double, the team is a perfect 12-0.

ALL SCHEDULES AND RECORDS ARE NOT THE SAME

Through the games of January 29, San Diego State, 17-4 on the season, has played the seventh most difficult schedule in the nation, based on its opponent's NET rank.

- Of the 363 schools that are competing at the Division I level, the Aztecs have played just two games (1-0) against Quad 4 opponents. That
 game is the fewest of any team in the nation. SDSU has played 4.7 percent of its schedule against Quad 4 teams.
- Boise State, which after its win at Colorado State on Saturday, is in second place in the Mountain West and has played six Quad 4 teams
 (5-1). No. 25 New Mexico has played six Quad 4 games and has a 6-0 record in those games, and Nevada has played four Quad 4 games
 and has aone 4-0 in them.
- More revealing is that No. 25 New Mexico, which is 19-3, has earned 27.2 percent of its victories against Quad 4 teams (6-0).
- Of the 22 teams ahead of the Aztecs in the NET, through the games of January 29, the only one close to the Aztecs' one Quad 4 game is No. 8 Kansas which has played three (3-0).
- Houston, which is No. 1 in the NET, has feasted on Quad teams with a gaudy 9-0 record. Those nine wins equal nearly half of the team's
 win total this season (20)
- No. 19 Florida Atlantic, having tested themselves eight times against Quad 4 teams, is 9-0 and those nine wins account for 47.3 percent of
 its 19 wins. In the latest AP poll, published on January 23, Houston was ranked No. 3 and Florida Atlantic No. 21.

So all schedules and records are not the same.

THE ROAD FEELS LIKE HOME

San Diego State has won all five of its road games this season, including a 4-0 mark in Mountain West road games, and dating back to last season is currently in a seven game win streak in true road contests.

- Through the games of January 30, San Diego State's 7-0 record in true road games is the second longest active streak in the nation.
- SDSU trails only College of Charleston and Florida Atlantic, who are currently in the midst of an 8-game win streak in road games.
- In its 8-game streak, College Charleston has defeated only two teams ranked above 150 in the NET; UNC Wilmington (No. 131) and Towson (No. 133). Its next best road win is against No. 258 Coastal Carolina and goes as low as No. 356 Monmouth.
- In Florida Atlantic's 8-game win streak, it has impressive wins over No. 50 Florida and No. 63 North Texas, but after that four of its
 remaining six wins have come against teams that are no better than No. 229, with the remaining two teams ranked No. 171 (UTEP) and
 No. 181 (Western Kentucky).

- However, of San Diego State's five road wins this season, three are against teams whose NET rank start with one; a high of 123 (Stanford)
 and low of 153 (Air Force), with the other, at Wyoming (200 in the NET). In addition, its game at UNLV to open its Mountain West road
 slate was against the No. 76 ranked team in the NET.
- Nevada, tonight's opponent has a NET rank of 37.

SOMETIMES SIX ASSISTS ARE ENOUGH

When San Diego State defeated Air Force 70-60 on January 21, it marked the third time since the start of the 2017-18 season the SDSU recorded six or fewer assists in a Mountain West game. SDSU is 2-1 in those three games.

- Since the start of the 2009-10 campaign, the Aztecs are 10-6 in league games when they tally no more than six assists in a game.
- Since the start of the Mountain West era (1999-00), the Aztecs have totaled six or fewer assists in the league game 24 times and earned 11 victories in those games.
- The fewest assists San Diego State has recorded and earned a win in a league game was four against Fresno State (58-47) on January 27, 2015.
- Overall since at least the start of the 1996-97 season, the fewest assists San Diego State has recorded in a win are four. The Aztecs have
 done it three times; the aforementioned Fresno State game, vs. No. 25 Utah (53-49) on November 18, 2014 and vs. Wyoming (69-64 in
 overtime) on March 11, 2006.

SEIKO WITH MORE MOUNTAIN WEST WINS THAN ANY PLAYER IN LEAGUE HISTORY

Playing in the Aztecs 82-76 win at Colorado State on January 18, senior guard Adam Seiko racked up his 56th career win in a Mountain West game. Those 56 wins are the most for any player in Mountain West & Aztec history (The league's initial year of existence was 1999-2000).

- Entering the game at Nevada, Seiko has been a part of 58 wins in Mountain West games.
- With nine Mountain West games remaining on the schedule for the Aztecs and if SDSU goes 6-3 in those contests (below the program's
 conference winning percentage since 2009-10 74.6 percent) and the Boston native stays healthy, Seiko could complete his career with
 64 conference wins
- San Diego State has eight of the top-10 players on the all-time league games won list.
- The only non-Aztecs among the top-10 of the most Mountain West wins are Justin Bean (Utah State) and Chandler Hutchinson (Boise State)
 who are tied for sixth place with 50 victories.
- Current SDSU players Nathan Mensah (48 wins), Aguek Arop (47 wins) and Keshad Johnson (41 wins) are also high on the all-time list.

MENSAH SWATS HIS WAY TO HISTORY

Senior forward Nathan Mensah, the reigning Mountain West Defensive Player of the Year, cemented his place in Aztec history in SDSU's 82-76 overtime victory on Jan. 18, 2023 at Colorado State.

- With his second blocked shot of the game, with 16 seconds remaining in the extra period, the Accra, Ghana native reached 200 blocked
 shots for his career achieving the final milestone of a three part record. He became the second Aztec in the 102 years of the program
 to score at least 800 points, grab at least 700 rebounds and block at least 200 shots. He joined Leonard Allen, who accomplished the
 triumvirate during his career from 1982-1985, as the only two SDSU players to reach all three milestones.
- Mensah enters the Nevada game with 872 career points, 793 rebounds (No. 3 on the program's career list) and 203 blocked shots (No. 3 on the program's career list).
- With 11 more blocks he will equal Allen's 214 career rejections as the No. 2 shot blocker in the annals of SDSU basketball.

SWEET HOME CALIFORNIA

In the first 21 games of the campaign, from Cal State Fullerton (11/7) to vs. San Jose State (1/28), the Aztecs have played and won 13-of-13 contests in the state of California. Here is how important that is:

- Since the start of the 2010-11 season, San Diego State is 212-36 (.855) in games played in the state of California.
- Since the start of the 2010-11 season, San Diego State is 181-24 (.883) in games played in Viejas Arena.
- Since the inception of the Mountain West, San Diego State is 148-44 (.771) in league games played in Viejas Arena, which includes a
 4-14 record in its first 18 league home games.

HOME COURT ADVANTAGE

San Diego State has advanced to the NCAA tournament 10 of the last 12 seasons in which a national championship has been crowned, and has an NIT national semifinalist appearance during that span as well. One reason for the success is that Viejas Arena is a very tough place for opponents. Since the start of the 2009-10 campaign, and after 12 home games this season, San Diego State has the seventh-highest winning percentage in the country, amassing a 195-25 home record, winning 88.6 percent of its home games during that span.

In the midst of the 2022-23 season, here are a few of the categories to keep an eye on.

- In its last 231 home games, San Diego State has compiled a 205-26 mark (88.7 percent), including a 108-12 record (90.0 percent) against non-conference competition at Vieias Arena.
- Since the start of the 2002-03 season, San Diego State has a 141-30 (82.5 percent) home record against conference opponents.
- Since the start of the 2012-13 campaign, the Aztecs are 150-21 (87.7 percent) at home, including a 67-9 (88.2 percent) record in non-conference home contests during that stretch and 64-7, 90.1 percent, against non-top 25 non-conference foes.
- The Aztecs are 74-11 (87.1 percent) in their last 85 conference home games and 71-9 (88.8 percent) in their last 80 non-conference home games.

MORE HOME COOKING

- In the last 55 home games, San Diego State is 50-5, with an average scoring margin of +14.3 points in those victories. Thirty seven of
 those 50 home wins were decided in the Aztecs' favor by at least nine points.
- The Aztecs current 13-game non-conference home court win streak, started on November 11, 2021, against UC Riverside, equals the sixth-longest in school history; a win streak that began on December 16, 2000 and ran to November 23, 2002.
- San Diego State is 61-6 in its last 67 home games dating back to January 1, 2019.
- The Aztecs are 43-5 in their 48 Mountain West Conference home games since Jan. 24, 2018.
- San Diego State has never had an undefeated home season as a Division I program. The last time the Aztecs made it through the home
 portion of the schedule unscathed was 1966-67. That season, San Diego State went 16-0 at home en route to a 24-5 record. In the Division
 I era, SDSU has ended the home portion of its schedule with a single loss on seven occasions (1977-78, 2009-10, 2010-11, 2012-13,
 2013-14, 2014-15 and 2019-20).

| CUCII | CAPEED | RFCORD | BUUK |
|--------|--------|--------|--------|
| וועוור | LAKEEK | KELUKU | אנונות |

| BLOCKED SHOTS (since 1978-79 season) | | | | | | |
|--------------------------------------|----------------|----------------|-----|------|--|--|
| Rk | Name | Years | GP | Blk. | | |
| 1. | Skylar Spencer | 13-14-15-16 | 144 | 303 | | |
| 2. | Leonard Allen | 82-83-84-85 | 116 | 214 | | |
| 3. | Nathan Mensah | 19-20-21-22-23 | 128 | 203 | | |

REBOUNDS

| Rk | Name | Years | GP | REB |
|-----|---------------|----------------|-----|-------|
| _1. | Michael Cage | 81-82-83-84 | 112 | 1,317 |
| 2. | Al Skalecky | 66-67-68 | 82 | 1,090 |
| 3. | Nathan Mensah | 19-20-21-22-23 | 128 | 793 |

VICTORIES (since 1975-76 season)

| Rk | Name | Years | GP | VIC. |
|----|----------------|----------------|-----|------|
| 1. | Skylar Spencer | 13-14-15-16 | 144 | 109 |
| 2. | Adam Seiko | 19-20-21-22-23 | 134 | 105 |
| | D. J. Gav | 08-09-10-11 | 140 | 105 |

CONFERENCE VICTORIES

| Rk | Name | Years | GP | VIC. |
|---------|----------------------------|----------------|----|------|
| 1. | Adam Seiko | 19-20-21-22-23 | 72 | **58 |
| | | | | |
| 5. | Matt Mitchell | 18-19-20-21 | 66 | 50 |
| 6. | Matt Shrigley | 14-15-16-17 | 64 | 49 |
| 7. | Nathan Mensah | 19-20-21-22-23 | 63 | 48 |
| | | | | |
| 9. | Aguek Arop | 19-20-21-22-23 | 61 | 47 |
| * - als | o the Mountain West record | | | |

GAMES PLAYED

| Rk | Name | Years | GP |
|----|-----------------|----------------|-----|
| 1. | Skylar Spencer | 13-14-15-16 | 144 |
| 2. | D.J. Gay | 08-09-10-11 | 140 |
| 3. | Winston Shepard | 13-14-15-16 | 139 |
| 4. | Adam Seiko | 19-20-21-22-23 | 133 |

THREE-POINT PERCENTAGE (min. 100 career 3-point field goal)

| R | k | Name | Years | 3FG/A | 3FG% |
|---|----|----------------|----------------|---------|-------|
| | 1. | Tony Ross | 87-88-89 | 270/589 | 45.84 |
| | 2. | Jordan Schakel | 18-19-20-21 | 225/527 | 42.69 |
| - | 4. | Adam Seiko | 19-20-21-22-23 | 133/329 | 40.42 |

FREE THROW PERCENTAGE (min. 100 career free throws)

| Rk. | Player | Years | FT/A | FT% |
|-----|----------------|-------------|---------|-------|
| 1. | Jordan Schakel | 18-19-20-21 | 147/169 | 86.98 |
| | | | | |
| 11. | Chad Nelson | 94-95-96-97 | 415/519 | 79.96 |
| 12. | Matt Bradley | 22-23 | 166/210 | 79.05 |

FIELD GOAL PERCENTAGE (min. 500 career attempts)

| Rk | Name | Years | FG/A | FG% |
|-----|----------------|----------------|---------|-------|
| 1. | Billy White | 08-09-10-11 | 529/881 | 60.04 |
| | | | | |
| 9. | Malcolm Thomas | 10-11 | 298/553 | 53.88 |
| 10. | Nathan Mensah | 19-20-21-22-23 | 344/639 | 53.83 |

GAMES STARTED (since 1978-79)

| Rk | Name | Years | GP | GS |
|----|---------------|----------------|-----|-----|
| 1. | Billy White | 08-09-10-11 | 134 | 124 |
| | • | | | |
| 4. | Chase Tapley | 10-11-12-13 | 134 | 114 |
| | Nathan Mensah | 19-20-21-22-23 | 128 | 112 |

2022-23 MW STANDINGS (through the games of Jan. 28)

| | Con | feren | ice | 0v | Overall | | | | |
|-----------------------|-----|-------|------|----|---------|------|--|--|--|
| | W | L | Pct. | W | L | Pct | | | |
| San Diego St. (22/rv) | 8 | -1 | .889 | 17 | 4 | .810 | | | |
| Boise State (rv/rv) | 7 | 2 | .778 | 17 | 5 | .773 | | | |
| New Mexico (rv/rv) | 6 | 3 | .667 | 19 | 3 | .864 | | | |
| Utah State | 6 | 3 | .667 | 17 | 5 | .773 | | | |
| Nevada (rv/) | 6 | 3 | .667 | 16 | 6 | .727 | | | |
| San Jose State | 4 | 4 | .500 | 13 | 9 | .591 | | | |
| UNLV | 3 | 6 | .333 | 14 | 7 | .667 | | | |
| Air Force | 3 | 6 | .333 | 12 | 10 | .545 | | | |
| Fresno State | 3 | 6 | .333 | 7 | 13 | .350 | | | |
| Colorado State | 2 | 7 | .222 | 10 | 12 | .455 | | | |
| Wyoming | 1 | 7 | .125 | 6 | 14 | .300 | | | |

2022-23 MW PLAYERS OF THE WEEK

| Date | Player |
|---------|---|
| Nov. 14 | Darrion Trammell, Sr., G, San Diego State |
| | (Freshman) Darrion Williams, F, Nevada |
| Nov. 21 | Ed Harkless, Sr., G, UNLV |
| | (Freshman) Darrion Williams, F, Nevada |
| Nov. 28 | Maurice Udeze, Sr., F, New Mexico |
| | (Freshman) Corbin Green, F, Air Force |
| Dec. 5 | Max Rice, Sr., G, Boise State |
| | (Freshman) Donavan Dent, G, New Mexico |
| Dec. 12 | Noah Reynolds, So., G, Wyoming |
| | (Freshman) Rytis Petraitis, F, Air Force |
| Dec. 19 | Isiah Stevens, Sr., G, Colorado State |
| | (Freshman) Rytis Petraitis, F, Air Force |
| Dec. 26 | Will Baker, Jr., C, Nevada |
| | (Freshman) Rytis Petraitis, F, Air Force |
| Jan. 2 | Matt Bradley, Sr., G, San Diego State |
| | (Freshman) Rytis Petraitis, F, Air Force |
| Jan. 9 | Ed Harkless, Sr., G, UNLV |
| | (Freshman) Nick Davidson, F, Nevada |
| Jan. 16 | Jaelen House, Sr., G, New Mexico |
| | (Freshman) Marcell McCreary, F, Air Force |
| Jan. 23 | Jamal Mashburn Jr., Jr., G, New Mexico |
| | (Freshman) Rytis Petraitis, F, Air Force |
| Jan. 30 | Ed Harkless, Sr., G, UNLV |
| | (Freshman) Darrion Williams, F, Nevada |
| | |

2022-23 MW PREDICTED ORDER OF FINISH

| Place | Team | Points (1st place votes) |
|-------|-----------------|--------------------------|
| 1. | San Diego State | 216 (16) |
| 2. | Wyoming | 204 (4) |
| 3. | Boise State | 166 |
| 4. | Colorado State | 156 |
| 5. | New Mexico | 136 |
| 6. | UNLV | 110 |
| 7. | Fresno State | 101 |
| 8. | Utah State | 96 |
| 9. | Nevada | 73 |
| 10. | San Jose State | 35 |
| 11. | Air Force | 27 |

WELCOME BACK MATT

Senior Matt Bradley is one of the nation's elite scoring guards. In 2021-22 he was one of six players in the nation to average 16.9 points and 5.4 rebounds, while shooting 43.8 percent from the floor, 40.1 percent from the bonus distance, 77.9 percent from the line. In addition, he was one of two players, who in a minimum of 15 home games, averaged 18.2 points while shooting at least 48.2 percent from the floor (with a minimum of 195 shot attempts) and 46.4 percent (on a minimum of 69 3-point attempts)...and is the only Division I player who has returned in 2022-23 with those stats.

- In the team's first eight games, he averaged 8.8 points on 15-of-52 FG (28.8 percent), with 3.4 rebounds and 1.0 assist.
- Since then, in the last 13 games, he is averaging 14.2 points on 63-of-151 FG (41.7 percent), including 22-of-58 3PFG (37.9 percent), with 4.0 rebounds and 2.5 assists and tallied his first double double of the season (17 points and 10 rebounds vs. Nevada 1/10/23) and second as an Aztec.
- For his career, Bradley is a 15.3 points per game scorer on 43.1 percent shooting with 4.6 rebounds and 2.0 assists per game.

MORE ON BRADLEY

Senior Matt Bradley finished the team's game against Air Force with a season-high 27 points on 9-of-12 shooting, including 6-of-7 from beyond the arc, 3-of-5 from the charity stripe and added three rebounds, an assist, a steal and did not turn the ball over in 31 minutes of action. He is the eighth Aztec, since at least the start of the 1996-97 season, to enjoy a game of at least 25 points without a turnover and is the first to do is since Jeremey Hemsley (2016-19) scored 30 points in 33 minutes at Nevada without a turnover on January 4, 2017. The other Aztecs to accomplish those minimums are:

- Xavier Thames (January 25, 2014 at Utah State) 31 points, zero turnovers in 39 minutes.
- Xavier Thames (January 15, 2014 vs. Fresno State) 28 points, zero turnovers in 34 minutes.
- Chase Tapley (December 22, 2012 vs. San Francisco) 33 points, zero turnovers in 35 minutes.
- Brandon Heath (January 24, 2004 vs. Colorado State) 26 points, zero turnovers in 43 minutes.
- Aerick Sanders (December 31, 2003 vs. Portland) 34 points, zero turnovers in 40 minutes.
- Evan Burns (February 24, 2003 vs. New Mexico) 31 points, zero turnovers in 34 minutes.
- Jason Richey (December 2, 1997 vs. Oregon) 25 points, zero turnovers in 38 minutes.

2,000 POINTS AND COUNTING

Senior Matt Bradley emerged from the UNLV game (12/31) the eighth active player in Division I to score 2,000 career points.

- The product of San Bernardino, Calif., enters the Nevada game with 2,106 points is one of 12 player who have reached the milestone
 this season.
- Among the group, there are nine players who stand 6-4 of shorter, Bradley among them. Within that group he accomplished the deed in
 the fewest field goal attempts (1,509) and has overall grabbed the most rebounds (632).
- San Diego State will play a minimum of 10 more games this season, if he scores at his career average (15.3 points per game), he will add
 153 more points and would complete his college career with 2,259 points.

KEYS TO VICTORY

- San Diego State is 14-1 this season when leading at the half. (SDSU is 181-22 (.892) in the last 203)
- San Diego State is 13-1 this season when leading with five minutes to play. (SDSU is 376-14 (.964) in the last 390)
- San Diego State 12-2 this season when scoring first. (SDSU is 212-56 (.791) in the last 268)
- San Diego State is 14-1 this season when it outrebounds its opponent. (SDSU is 240-37 (.866) in the last 277)
- San Diego State is 14-1 this season when it attempts more free throws than its opponent. (SDSU is 227-33 (.873) in the last 260)
- San Diego State is 13-1 this season when it shoots a higher field goal percentage. (SDSU is 276-18 (.939) in the last 294)
- San Diego State is 7-1 this season when its opponent shoots 40% or lower. (SDSU is 296-39 (.884) in the last 335)
- San Diego State is 7-0 this season when it holds its opponent to under 60 points. (SDSU is 82-7 (.921) in the last 89)
- San Diego State is 13-2 this season when it commits fewer turnovers than its opponent. (SDSU is 140-25 (.848) in the last 165)

HEAT CHECK FROM THE BONUS DISTANCE

San Diego State has hit 10 or more 3-pointers in seven contests this season, including five of the team's last 10 games, and has won each of the seven contests when it knocks down double digit treys. How effective has the 3-point shooting been in the last nine games?

- In the last 10 contests, the Aztecs have totaled 86 treys and have shot 40.8 percent from the bonus distance (86-of-211).
- In its four previous games against Division I opponents, before this surge, SDSU made 13 threes and shot 25.6 percent (21-of-82).

OFF THE BENCH

San Diego State's bench scored 45 of the team's 85 points (52.9 percent) vs. Utah State (1/25), and this group of reserves may be the program's best since the start of the Dutcher/Fisher era (1999-00 season).

- The Aztecs bench is averaging 26.6 points per game, 3.7 more than the 22.9 of the 2020-21 team's bench, the highest since the start of the 1999-00 season.
- The Aztecs bench scoring ranks No. 2 in the Mountain West and No. 30 in the nation.
- SDSU's 12.8 rebounds from the bench are 1.2 more than the average of the 2015-16 reserves, the best in the Dutcher/Fisher era.
- In addition, the 2022-23 bench's, 8.8 defensive rebounds, 9.1 field goals, 3.0 three-pointers, 4.0 offensive rebounds, and 5.2 free throws
 are all currently single-season bests for the program, since the inception of the Mountain West (1999-00).
- The 2.5 steals, and 72.4 free throw percentage rank second for the bench since the start of the Dutcher/Fisher era.
- The Aztec bench has outscored its opponents bench 558-to-387 (26.6-to-18.4 points per game).
- San Diego State's bench has matched or outscored its opponents bench in 17 of the team's 21 games and in those 17 games, SDSU has
 come away with 14 wins (14-3).

STREAKS ON THE LINE FOR THE AZTECS ON TUESDAY

When the Aztecs play Nevada on Tuesday here are some of the streaks that are on the line for SDSU:

- 38-game win streak when shooting 50 percent or better.
- 26-game win streak in games in which it scores between 80-89 points.
- 11-game win streak when leading at the half.
- 10-game win streak when leading with five minutes to play.

- 9-game win streak when outrebounding its opponent.
- 7-game win streak when holding its opponent less than 60 points.
- 5-game win streak in games played in January.
- 2-gaem win streak in Lawlor Event Center.

DUTCHER KEEPS THE BALL ROLLING...AND ROLLING

Brian Dutcher is on The Mesa in now his 24th season, 18 of them as the top man on San Diego State Hall of Fame Head Coach Steve Fisher's bench. In that time, he's experienced 522 victories, 14 Mountain West titles and helped the Aztecs to 15 postseason tournaments, including 10 NCAA appearances and a pair of Sweet 16 berths (2011, 2014).

- Since his ascension to the top job, prior to the 2017-18 season, he has captured four Mountain West crowns and guided his team to the championship game in the league tournament each of his five years.
- In his inaugural campaign, in 2017-18, he was the only first-year Division I head coach to guide his team to the NCAA Tournament.
- He is the only head coach in program history to win at least 21 games in each of his first five seasons.
- His 119 wins in his first five seasons are a program record for victories in a coach's first five campaigns.
- His 136 wins to date are the most of any head coach who started at his current institution at the start of the 2017-18 season.

SERIES HISTORY VS. NEVADA

- This is the 32nd meeting between the schools with San Diego State winning 25 of the previous 34 (25-6) encounters.
- San Diego State has won 12 of its last 13 games against Nevada.
- In games played in San Diego, the Aztecs are 13-1 vs. the Wolf Pack and have won 11 straight.
- In games played in Reno, the Aztecs lead the Wolf Pack 7-5, but the Aztecs have been victorious just three in its last six in the "Biggest Little City In America."
- After Nevada joined the league in time for the 2012-13 campaign, the Aztecs won the first seven games by an average of 12.9 points.
- The Wolf Pack defeated SDSU for the first time as a member of the Mountain West on Jan. 4, 2017.
- In the history of the series, San Diego State won five of the first six meetings, dropped two of the next three get-togethers, won seven straight and then split the season series in 2016-17. SDSU has won nine of the 10 encounters between the teams over the past four sensons
- The Aztecs are 4-0 against the Wolf Pack in the Mountain West Tournament, each time in the semifinal game. Most recently they faced
 off in 2018, 2019 & 2021 and SDSU beat Nevada by scores of 90-73, 65-56 and 77-70, respectively. The Wolf Pack were the No. 1 seed
 in both 2018 & 2019 and ranked No. 22 in 2018 and No. 14 in the country in 2019. The third meeting came in 2016 and ended in a
 67-55 victory for the Aztecs.
- All-time series meetings against Nevada can be found in the column on page four.
- Career stats of current San Diego State student-athletes against the Wolf Pack are located below

| Player | Record | GP (| <u>55</u> | MinAvg. | FG-A | Pct. | 3FG-A | Pct. | FT-A | Pct. | OR | DR | TR | RPG | Ast. | 10 | Blk. | Stl. | Pts. | PPG | |
|----------------|---------|------|-----------|----------|-------|------|-------|------|-------|-------|----|----|-----|-----|------|----|------|------|------|------|--|
| Matt Bradley | 3-0 | 3 | 3 | 93-31.0 | 18-39 | .462 | 8-18 | .444 | 23-29 | .793 | 3 | 20 | 23 | 7.7 | 6 | 8 | 0 | 3 | 67 | 22.3 | |
| Jaedon LeDee | 1-0 | 1 | 0 | 16-16.0 | 4-5 | .800 | 0-1 | .000 | 1-1 | 1.000 | 1 | 5 | 6 | 6.0 | - 1 | 0 | 0 | 0 | 9 | 9.0 | |
| Lamont Butler | 6-0 | 6 | 3 | 110-18.3 | 14-27 | .519 | 6-13 | .462 | 12-16 | .750 | 0 | 8 | 8 | 1.3 | 9 | 10 | 0 | 4 | 46 | 7.7 | |
| Nathan Mensah | n 8-1 | 9 | 9 | 180-20.0 | 21-44 | .477 | 0-0 | .000 | 16-22 | .727 | 15 | 20 | 35 | 3.9 | 8 | 10 | 8 | 4 | 58 | 6.4 | |
| Darrion Tramm | ell 1-0 | 1 | 1 | 28-28.0 | 2-3 | .667 | 2-3 | .667 | 0-0 | .000 | 0 | 1 | - 1 | 1.0 | 4 | 2 | 0 | 0 | 6 | 6.0 | |
| Keshad Johnson | n 5-0 | 5 | 3 | 96-19.2 | 11-21 | .524 | 2-5 | .400 | 5-7 | .714 | 4 | 12 | 16 | 3.2 | 3 | 4 | 7 | 5 | 29 | 5.8 | |
| Micah Parrish | 1-0 | 1 | 0 | 15-15.0 | 1-6 | .167 | 0-2 | .000 | 1-2 | .500 | 1 | 3 | 4 | 4.0 | 1 | 2 | 1 | 0 | 3 | 3.0 | |
| Aguek Arop | 8-1 | 9 | 0 | 125-13.9 | 11-22 | .500 | 1-3 | .000 | 2-5 | .400 | 8 | 12 | 20 | 2.2 | 5 | 3 | 4 | 3 | 25 | 2.8 | |
| Adam Seiko | 10-1 | 11 | 2 | 196-17.5 | 8-25 | .320 | 6-21 | .286 | 8-10 | .800 | 2 | 9 | 11 | 1.0 | 8 | 13 | 0 | 5 | 30 | 2.7 | |
| Jared Barnett | 1-0 | 1 | 0 | 1-1.0 | 0-0 | .000 | 0-0 | .000 | 0-0 | .000 | 0 | 0 | 0 | 0.0 | 0 | 1 | 0 | 0 | 0 | 0.0 | |
| | | | | | | | | | | | | | | | | | | | | | |

LAST TIME VS. NEVADA

San Diego State 74, Nevada 65

January 10, 2022 | Steve Fisher Court at Viejas Arena | San Diego, Calif. | Attn: 12,183

SAN DIEGO — Matt Bradley had 17 points and 10 rebounds and Lamont Butler added 15 points for No. 23 San Diego State, which beat Nevada 74-65 Tuesday night to take sole possession of first place in the Mountain West Conference.

"We've got to hold onto it," Bradley said. "We have a big target on our back now."

The Aztecs (13-3, 4-0 MWC) dominated on both ends of Steve Fisher Court in a showdown between the last two undefeated teams in the conference to extend their winning streak to six games. Keshad Johnson added 11 points for SDSU, which has beaten Nevada nine straight times.

Nick Davidson had 17, Kenan Blackshear 12 and Jarod Lucas 11 or Nevada (14-4, 4-1), whose six-game winning streak was snapped.

SDSU led 65-43 with 9:10 left before Nevada began pressing in the closing minutes, forcing the Aztecs into turnovers and bad shots and allowing the close to single digits. SDSU didn't make a field goal in the final 5:09.

"That was a great performance," coach Brian Dutcher said. "I thanked them after the game for the last three minutes. I said if they'd have played 40 minutes like they did the whole game, then they wouldn't need any coaching. I thanked them because now I get to coach them a little bit again. We'll work on the press offense.

"We have to become better playmakers when we get the ball with space that we have and know what we're doing, and we will," Dutcher said. "I'm not overly concerned with it. The rest of the game was magnificent. The first half was probably as good as we played all year."

The Aztecs marked their return to The AP Top 25 by dominating from the opening minute. Keshad Johnson had a steal and scored on an alley-oop slam dunk on a pass from Lamont Butler. Johnson and Butler hit consecutive 3-pointers to give the Aztecs a 10-0 lead and force Wolf Pack coach Steve Alford to take a timeout.

Johnson had a steal and slam dunk for a 42-23 lead late in the first half. It was 44-27 at halftime.

SDSU shot 50% while holding Nevada to 39.7%. The Aztecs outrebounded Nevada 33-29 and made 8 of 21 3-pointers.

BIG PICTURE

San Diego State: The Aztecs improved to 11-0 at home against Nevada in the MWC era and to 13-1 all-time at home against the Wolf Pack.

Nevada: The Wolf Pack committed three early turnovers in falling behind 10-0 and never recovered. They had six turnovers total in the first half and, although they enjoyed a height advantage, were outrebounded 19-13.

AZTECS VS. MOUNTAIN WEST

vs. CURRENT MEMBERSHIP

Record: 419-310 (H: 244-91, A: 139-198, N: 36-21) Streak: W4 (last: J.28.23 vs. San Jose State)

| | Overall W-L | Home W-L | Away W-L | Neu. W-L | Strk |
|----------------|----------------|-------------|-------------|-------------|------|
| Air Force | 64-24 | 35-6 | 24-17 | 5-1 | W8 |
| Boise State | 17-10 | 9-3 | 4-6 | 4-1 | L3 |
| Colorado State | 49-43 | 29-14 | 15-27 | 5-2 | W2 |
| Fresno State | 69-56 | 41-20 | 25-33 | 3-3 | W7 |
| Nevada | 25-6 | 13-1 | 7-5 | 5-0 | W9 |
| New Mexico | 43-49 | 28-14 | 12-30 | 3-5 | Ll |
| San Jose State | 46-35 | 32-8 | 13-26 | 1-1 | W10 |
| UNLV | 41-37 | 18-13 | 22-22 | 1-2 | W4 |
| Utah State | 16-9 | 9-1 | 4-5 | 3-3 | W2 |
| Wyoming | 49-41 | 30-11 | 13-27 | 6-3 | W9 |
| TOTAL | 419-310 | 244-91 | 139-198 | 36-21 | |

30-WIN SEASONS IN CALIFORNIA (since 2010-11)

California schools that have compiled 30 win seasons since the start of the 2010-11 campaign.

San Diego State (3)
34-3 (2010-11)
31-5 (2013-14)
30-2 (2019-20)
Saint Mary's (1)
30-6 (2017-18)
UCLA (1)
31-5 (2016-17)

AZTEC HISTORY ACHIEVED

Senior Nathan Mensah entered the 2022-23 season on the precipice of Aztec history and at Colorado State he achieved it.

With two blocked shots he beame the second player in program history to amass at least 800 points, 700 rebounds and 200 blocked shots in the course of a career.

At the start of this season, Mensah had 732 points, has added 132 more in the first 20 games, and surpassed the 800 point plateau, currently at 864 caareer points.

The Accra, Ghana native, has grabbed 118 rebounds since the start of the season to eclipse the 700-rebound milestone. He surpassed 700 boards vs. No. 14 Arizona in the Maui Invitational, and currently sits at 785 (No. 3 in program history).

At Colorado State, he swatted three shots to move past 200 blocks as an Aztec and curently sits at 203 for his career (No. 3 in program history).

Mensah joined Leonard Allen (1982-85) as the only Aztec to compile those combined numbers in their careers. Allen ranks No. 32 in points (1,019), and No. 8 in rebounds (716) and No. 2 in blocks (214).

BEST OF THE BEST...OF THE BEST

Below is a look at the best records since the start of the 2009-10 campaign. (through the games of Jan. 28)

| Rk. | Team | W | L | Pct. |
|-----|-----------------|-----|-----|------|
| 1. | Gonzaga | 412 | 67 | .860 |
| 2. | Kansas | 404 | 88 | .821 |
| 3. | Duke | 384 | 100 | .793 |
| 4. | Kentucky | 379 | 108 | .778 |
| 5. | Saint Mary's | 347 | 109 | .761 |
| 6. | San Diego State | 349 | 113 | .755 |
| 8. | Arizona | 354 | 116 | .753 |
| _7. | Wichita State | 344 | 113 | .753 |
| 9. | Villanova | 352 | 116 | .752 |
| 10. | Belmont | 337 | 112 | .751 |
| | | | | |

BEST HOME RECORDS

Below is a look at the best home records in the nation since the start of the 2009-10 campaign. (through the games of Jan. 28)

| Rk. | Team | W | L | Pct. |
|-----|--------------------|-----|----|------|
| 1. | Kansas | 217 | 13 | .943 |
| 2. | Gonzaga | 201 | 14 | .935 |
| 3. | Kentucky | 217 | 19 | .919 |
| 4. | Belmont | 168 | 16 | .913 |
| 5. | Duke | 203 | 21 | .906 |
| 6. | South Dakota State | 166 | 18 | .902 |
| 7. | San Diego State | 195 | 25 | .886 |
| 8. | Stephen F. Austin | 184 | 25 | .880 |
| 9. | Arizona | 203 | 28 | .879 |
| 10. | Murray State | 179 | 25 | .877 |

BEST ROAD RECORDS

Below is a look at the best road records in the nation since the start of the 2009-10 campaign. (through the games of Jan. 28)

| Rk. | Team | W | L | Pct. |
|-----|-------------------|-----|----|------|
| _1. | Gonzaga | 110 | 24 | .821 |
| 2. | Wichita State | 104 | 45 | .698 |
| 3. | Saint Mary's | 95 | 42 | .693 |
| 4. | Kansas | 95 | 48 | .664 |
| 5. | Villanova | 104 | 60 | .634 |
| 6. | San Diego State | 98 | 57 | .632 |
| 7. | Belmont | 134 | 78 | .632 |
| 8. | Vermont | 132 | 80 | .623 |
| 9. | Stephen F. Austin | 107 | 68 | .611 |
| 10. | Arizona | 89 | 57 | .610 |
| | | | | |

BEST ROAD & NEUTRAL RECORDS

Below is a look at the best road and neutral records in the nation since the start of the 2009-10 campaign. (through the games of Jan. 28)

| Rk. | Team | W | L | Pct. |
|------|-----------------|-----|----|------|
| _1. | Gonzaga | 211 | 53 | .799 |
| 2. | Kansas | 187 | 75 | .714 |
| 3. | Duke | 181 | 79 | .696 |
| 4. | Villanova | 181 | 88 | .673 |
| _ 5. | Wichita State | 153 | 81 | .654 |
| _ 6. | Kentucky | 162 | 89 | .645 |
| _7. | Saint Mary's | 138 | 78 | .639 |
| 8. | Belmont | 169 | 96 | .638 |
| 9. | Virginia | 144 | 82 | .637 |
| 10. | San Diego State | 154 | 88 | .636 |

LAST TIME OUT

San Diego State 72, San Jose State 51

January 28, 2023 | Steve Fisher Court at Viejas Arena | San Diego, Calif. | Attn: 12,414

SAN DIEGO — Keshad Johnson scored 16 points and had eight rebounds, while Matt Bradley added 14 points, as the Aztecs beat San Jose State 72-51 on Saturday evening.

Both teams would find baskets hard to come by in the opening minutes, as both teams limited each other offensively. In the opening 12 minutes the Aztecs (17-1, 8-1 MW) limited the Spartans (13-9, 4-5 MW) to 5-17 from the field and 1-8 from deep.

Aguek Arop got the crowd into it with a nice pass to Jaedon LeDee who slammed it home to spark an Aztec run, and SDSU took a 22-13 lead with 6:20 left in the first half. Johnson then kept the crowd on its feet with another slam, putting the Aztecs up double digits, 24-13.

On the defensive end both Johnson and Arop had blocks in the first half. Arop's came with just under 3 minutes to go in the half, keeping the Aztec advantage in the double digits, 27-14. Then with 1:48 left in the first half, Darrion Trammell picked up a loose ball on the defensive end, threw it ahead to

Micah Parrish, who threw a perfect lob to Johnson for his second slam of the night.

SDSU held the Spartans to 0-14 from the field in the final 10 minutes of the first half, taking a 33-14 lead into the halftime break. The Aztecs held San Jose State to 5-20 (25%) from the field in the first half and finished the first half on a 25-3 run.

San Diego State would open the second half on another run, outscoring the Spartans 13-5 over the opening 4:14 in the half, taking a 46-19 lead. During that span Matt Bradley scored six points, while Nathan Mensah added another dunk for the Aztecs.

San Jose State would then punch back, and go on a 18-4 run of their own, cutting the deficit to 51-37 with 10:40 left in the game. The Spartans would continue to chip away at the lead, and made it a 13 point game with 5:31 to play, 59-48.

A few minutes later, Adam Seiko, fresh off of his career-high 25 points on Thursday, drilled a three to give the Aztecs a 66-48 lead and they never looked back from there. Lamont Butler followed that up with a three on the next possession and put SDSU up 69-48 with 3:00 to play. Between the 6:45 mark and the 3:00 mark the Aztecs did not give up a point, and went on a 13-0 run to reestablish control of the game.

The Aztecs finished the night with just three turnovers, their fewest in the Mountain West era, and closed the game strongly, winning 72-51 on Saturday night.

WHAT HAPPENS IN LAS VEGAS...IS USUALLY GOOD FOR SAN DIEGO STATE

- Overall, San Diego State has a 42-37 lead in the all-time series with UNLV. At one time, the Aztecs trailed 26-6 in the series, but is 36-11
 in the last 47 meetings between the teams.
- Since the start of the 2008-09 campaign, San Diego State has 42 victories at Thomas & Mack Center. That is the most victories by any
 school in the nation in any venue in which they have not played a home game during that span. In second place is Villanova in Madison
 Square Garden with 34 victories.
- San Diego State is 13-1 in its last 14 games at UNLV (games played at Thomas & Mack Center).
- San Diego State is 20-2 in the last 22 games played between the Aztecs and Rebels.
- Brian Dutcher has been on the sidelines for 37 of San Diego State's 41 victories in the series. While Dutcher has been on the Aztec sidelines
 for the 36 series wins, the victories have come against nine different UNLV head coaches (Bill Bayno, Max Good, Charlie Spoonhour, Jay
 Spoonhour, Lon Kruger, Dave Rice, Todd Simon, Marvin Menzies, T.J. Otzelberger and Kevin Kruger).

PLAYER TIDBITS

Senior Guard Matt Bradley

2022-23: 13.1 points, 4.1 rebounds, 2.3 assists, 39.7 FG%, 35.6 3FG%, 81.5 FT%

Career: 15.3 points, 4.6 rebounds, 2.0 assists, 43.0 FG%, 39.5 3FG%, 81.7 FT%

2022-23 - Preseason All-Mountain West, Mountain West Player of the Week (Jan. 2)

2021-22 - 2nd-team NABC All District 17, MW Newcomer of the Year, 1st-team All-Mountain West

- At UNLV (12/31), became the eighth active player in Division I to surpass 2,000-career points.
- No. 10 active scorer in Division I (2,106 career points)
- In 26 career MW games averages 18.4 points on 45.1 percent shooting (161-of-357), including 47.0 percent from distance (62-of-132), w/ 5.1 rebs. & 2.8 assists.
- Is one of two active players, who began their careeer in 2018-19, with 2,000 career points, 600 rebounds and 250 assists (also: Taevion Kinsey of Marshall).
- Is utilizing the extra year of eligibility offered by the NCAA due to the COVID-19 pandemic.
- The only active player in Division I, whose first collegiate season was in 2018-19, who has at least 2,000 points, 600 rebounds and has
 shot at least .430 from both the field and at least .395 from 3-point range.
- As an Aztec, when he shoots at least .400 from the floor, overall SDSU is 25-3 and when he does it at home, SDSU is 17-0.
- Is shooting 41.7 percent (63-of-151) overall and 37.9 percent from long range (22-of-58) in the last 13 games vs. 36.4 percent (32-of-88), including 31.3 percent from distance (10-of-32) in the season's first eight contests.
- With 27 points & zero turnovers against Air Force, he is the eighth Aztec since at least the start of the 1996-97 season to total at least 25
 points without suffering a turnover in a game.
- In 2021-22, was one of nine players in the nation and the second Aztec since the start of the 1996-97 season, to shoot at least 43.8 percent from the field (minimum 425 shots attempts), 40.1 percent from the bonus distance (minimum 142 shot attempts).
- One of three Aztecs to start all 32 games and played at least 30 minutes in 23 contests last year.
- One of six players in the nation to average 16.9 points and 5.4 rebounds, while shooting 43.8 percent from the floor, 40.1 percent from the bonus distance, 77.9 percent from the line in 2021-22.
- Became the 37th Aztec to score at least 30 points in a game when he totaled 30 at Wyoming (2/28/22).
- Last season was one of two players in the nation, who in a minimum of 15 home games, averaged 18.2 points while shooting at least 48.2 percent from the floor (with a minimum of 195 shot attempts) and 46.4 percent (on a minimum of 69 3-point attempts)... and is the only Division I player returning in 2022-23 with those stats.
- Won 23 games in 2021-22, matching the win total from his last two years at Cal combined (2019-20 & 2020-21).
- In 2020-21 at Cal, was one of just five players in Division I to average 18.0 points per game, while shooting at least .455 from the field,
 .364 from the bonus distance, a minimum of .821 from the line, and grabbing 4.6 rebounds per game.

Senior Guard Darrion Trammell

2022-23: 11.2 points, 2.5 rebs, 3.6 assists, 1.6 steals, 36.6 FG%, 33.7 3FG%, 781 FT%

Career: 16.7 points, 3.4 rebounds, 4.2 assists, 2.1 steals, 39.9 FG%, 34.3 3FG%, 83.0 FT%

2022-23 - Preseason Mountain West Newcomer of the Year, MW Player of the Week (Nov. 14)

2021-22 - 1st-team NABC All District 6, 1st-team All-WAC, WAC All-Defensive Team, WAC All-Tournament Team

- Can play both point and shooting guard, score from all three levels & among 74 career games, has 59 in which he has scored at least 10
 points and his team is 40-19 in those contests.
- Versus Cal State Fullerton (11/7) became the first Aztec to shoot at least .857 (6-of-7 FG), with a minimum six made field goals, in an SDSU debut since the start of the 1996-97 season.
- As an Aztec in Viejas Arena, is averaging 11.1 pts on 39-of-98 shooting (39.8 percent), incl. 21-of-53 from distance (39.6 percent) with 3.4 assists, 2.5 rebs., & 1.4 steals.
- Is the only player in the MW with at least 71 assists, no more than 33 turnovers and at least 32 steals this year.
- One of three active players in Division I, since the start of the 2020-21 campaign, who has shot at least 83.0 percent from the line with a
 minimum of 415 attempts. (also: Kendric Davis of Memphis & Souley Boum of Xavier)
- Is the fourth active player in the nation to score at least 1,100 points, while shooting at least 40.0 percent from the floor, and dish out 330
 assists since the start of the 2020-21 season.
- In four MW road games is averaging 12.0 points, including 14-of-35 from the field (40.0 percent), 4.0 assists, 2.8 rebounds & 1.8 steals.
- Tallied 44 points (14.7 ppg.) over three games at the Maui Jim Maui Invitational.
- In two games in week one, averaged 19.5 pts, 2.5 rebs, 2.5 assists, 2.0 steals vs. Cal State Fullerton & Brigham Young & earned MW Player of the Week.
- One of four players in Division I who totaled at least 539 points, dished out at least 157 assists and had a 1.73:1 assist-to-turnover ratio
 and if you add his 5-10 height to the mix, he is the only player to accomplish those statistics in 2021-22.
- Left Seattle U ranked No. 2 in free throw percentage (.840), No. 2 in steals average (2.3/g), No. 3 in assists average (5.1), No. 9 in steals (123) and No. 10 in scoring average (18.7 ppg) on its career lists.
- Ranked as the 5th most productive pick and roll scorer in the nation (6.9 ppg) according to Synergy Sports.
- In the 21 games in 2021-22 in which he made a minimum of four field goals, his team was 15-6, and in the 16 games in which he shot at least 40.0 percent from the floor, the Redhawks were 11-5.
- Reached double figure scoring in 28-of-31 games averaging 17.3 ppg (No. 5 in the WAC) in his final season at Seattle U.
- Led the WAC in steals (78), assists (155) and assists per game.

Senior Forward Nathan Mensah

2022-23: 6.7 points, 6.0 rebounds, 1.5 blocks, 53.4 FG%, 100.0 3FG%, 70.7 FT%

Career: 6.8 points, 6.2 rebounds, 1.6 blocks, 53.8 FG%, 25.0 3FG%, 62.5 FT%

2021-22 - Mountain West Defensive Player of the Year, Mountain West All-Defensive Team, Third-Team All-MW

- Is utilizing the extra year of eligibility offered by the NCAA due to the COVID-19 pandemic.
- Is the second player in program history to achieve 800 points, 700 rebounds and 200 blocked shots (also: Leonard Allen 1982-85).
- No. 11 active shot blocker in Division I (203 career blocks)
- Only Aztec, since the start of the 1996-97 season, to shoot 100 percent with a minimum 3 FGA and grab 7 rebounds in a game. Has
 done it three times, including vs. Arizona (11/21).
- One of three active Division I players who are 6-10 or taller who have amassed at least 870 points, 790 rebounds, 200 blocks and hit two 3-pointers & the only one playing for the school where he started his college career.
- Ranks No. 3 on the program's list for career blocked shots (203) and has averaged 1.6 blocks per game in his 128 career games. At that
 pace, he can pass Leonard Allen (1982-85), who is No. 2 with 214 blocks, in seven games. The program leader in career blocked shots is
 Skylar Spencer who swatted 303 shots in his Aztec career (2013-16).
- Last season, he was one of five players nationally who are 6-10 or taller to block at least 71 shots and make at least one 3-pointer.
- In his last 31 games has totaled 56 blocked shots (1.9 per game).
- Has shot at least 50.0 percent in 15-of-21 games this season & for his career, when he shoots at least 40.0 percent, SDSU is 71-22.
- Has at least one block in 55 of his last 63 games, including two or more in 34 of those 55 outings.
- In the 59 career games in which he has at least two blocks, SDSU is 46-13 and when he rejects three or more, the Aztecs are 22-4.
- Among seven double-digit scoring games in 2021-22, he established a career-high vs. UC San Diego (12/22) with 19 points.
- Six of his 16 career double-digit rebounding games came in 2021-22 led by a pair of 13 rebound efforts: vs. Saint Mary's (12/17) and
 vs. San Jose State (2/25).
- Equaled a career-high with seven offensive boards vs. Boise State (3/12/22) in the championship game of the Mountain West tournament.
- In games in which he had a minimum of three blocks, the Aztecs are 11-3 since the start of the 2021-22 season (34 games).
- He became the first Aztec player in at least 25 seasons to produce a game with at least 18 points, 13 rebounds and six blocked shots (vs.
 Saint Mary's on 12/22/20). He was one of just two players to do it in Division I basketball that season (also: Charles Bassey, Western Kentucky).

Junior Guard Lamont Butler

2022-23: 9.9 points, 2.0 rebounds, 2.9 assists, 1.8 steals, 45.0 FG%, 36.8 3FG%, 70.5 FT%

<u>Career:</u> 6.9 points, 1.9 rebounds, 2.1 assists, 1.4 steals, 41.4 FG%, 33.7 3FG%, 71.3 FT%

2021-22 - Mountain West All-Defensive Team, Paycom Wooden Legacy All-Tournament Team

- A physical guard who can score from all three levels and is an elite defender.
- In the last seven games averaging 13.3 pts on 31-of-70 (44.3 percent) shooting from the floor, with 3.0 assists, and 2.1 rebounds.
- The team is 59-17 in games in which he has played, and is 37-11 in his starts where he is averaging 8.4 points, 2.2 rebounds & 2.6
- His 10 assists in the first two games of 2022-23, and again in games two & three equals the best two game total in his collegiate career.
- In MW games this year, is averaging 12.0 pts. on 38-of-81 (46.9 percent) from the field, 15-of-37 (40.5 percent) from beyond the arc and 17-of-21 (81.0 percent) from the line.
- Since the start of the Dutcher/Fisher era (1999-00) he is just the second Aztec to have four steals and a 6:1 assist-to-turnover ratio in a
 game (also Deandre Moore vs. Wyoming on March 1, 2001). He did it in the season opener vs. Cal State Fullerton (11/7).
- Dished out six assists without a turnover at Stanford (11/15).
- With 23 points without a turnover at Wyoming (1/7), became the sixth Aztec, since the inception of the Mountain West, to score at least 23 points without turning the ball over.
- In games in which he has one or fewer turnovers San Diego State has a 34-7 record & in games in which he has started and recorded one

AZTEC COACHING STAFF

HEAD COACH

BRIAN DUTCHER

- Sixth season as head coach (136-44 record, 74-23 MW)
- 24th year at San Diego State
- 1989 NCAA Champion
- 3 NCAA title game appearances
- 19 NCAA tournament appearances
- 14-time Mountain West champion
- 2020 USA Today National Coach of the Year
- 2020 &2021 MW Coach of the Year (coaches & media)
- 2020 & 2021 NABC District 17 Coach of the Year
- 2020 USBWA District IX Coach of the Year

ASSISTANT COACH

DAVE VELASQUEZ

- 10th season as assistant coach (241-82 record, 129-40 MW)
- 21st season at San Diego State / 10th as AC
- Started as a student manager in 2002-03, then head manager, walk-on, scholarship athlete, director of player development and now AC

ASSISTANT COACH

CHRIS ACKER

- 4th season with San Diego State (93-20 record, 52-9 MW)
- 8th year as a Division I AC
- Was 92-9 in six years as HC at Citrus College in Los Angeles
- Won a state title w/Citrus College in 2008
- · Played professionally both internationally and domestically

ASSISTANT COACH

JAYDEE LUSTER

- 2nd season with San Diego State (40-13 record, 21-5 MW)
- 7th as a Division I AC

ELITE LEADERS

Through his first five seasons, head coach Brian Dutcher has led the Aztecs to 136 wins, the most by any SDSU coach in the 101 seasons of basketball on The Mesa.

Since the start of the 2017-18, the wo first time head coaches who were hired that year that have the most victories are:

1. Brian Dutcher, San Diego State (136)

2. Bob Richey, Furman (127)

AP APPEARANCES (since 2010-11)

California schools ranked by total number of appearances.

| Rk. | Team | No. |
|-----------|-----------------|-----|
| 1. | San Diego State | 95 |
| 2. | UCLA | 79 |
| 3. | Saint Mary's | 46 |
| 4. | USC | 35 |
| <u>5.</u> | California | 11 |

STAY CONNECTED

- Athletics Website: goaztecs.com
- Twitter:@GoAztecs / @Aztec MBB
- Facebook: facebook.com/goaztecs / AztecMBB
- Instagram: @goaztecs / aztec_mbb
- YouTube: youtube.com/goaztecscom

AZTECS IN THE TOP-100 NATIONALLY (through January 28)

| TEAM RANKINGS | | | | |
|---|--------|--|--|--|
| Winning Percentage (No. 18) | 810 | | | |
| Bench Points per Game (No. 30) | 26.57 | | | |
| Scoring Margin (No. 45) | +9.4/g | | | |
| Turnover Margin (No. 47) | +2.5/g | | | |
| Three-Point Percentage Defense (No. 52) | 308 | | | |
| Free Throws Made per Game (No. 52) | 15.0 | | | |
| Three-Point Percentage (No. 63) | | | | |
| Rebound Margin (No. 63) | +4.3/g | | | |
| Free Throw Attempts per Game (No. 63) | 20.5 | | | |
| Steals per Game (No. 69) | 7.8 | | | |
| Scoring Defense (No. 78) | | | | |
| Turnovers Forced per Game (No. 82) | 14.43 | | | |
| Fastbreak Points (No. 94) | | | | |
| Scoring Offense (No. 95) | 75.4/g | | | |

PLAYER RANKINGS

| Lulioni Donei (Couru) | |
|-----------------------------------|--------|
| Steals per Game (No. 100) | 1.76 |
| Nathan Mensah (Forward) | |
| Blocks (No. 68) | 32 |
| Blocks per Game (No. 72) | |
| Darrion Trammell (Guard) | |
| Assist-to-Turnover Ratio (No. 78) | 2 15:1 |

AZTECS IN THE MOUNTAIN WEST (through January 28)

| TEAM RANKINGS | |
|---|---------|
| Scoring Offense (No. 4) | 75.38/g |
| Scoring Defense (No. 3) | 65.95/g |
| Scoring Margin (No. 3) | +9.43/g |
| Scoring Margin (No. 3)Field Goal Percentage (No. 6) | 456 |
| Field Goal Percentage Defense (No. 7) | |
| Three-Point Field Goals Made (No. 7) | 7.67/q |
| Three-Point Field Goal Percentage (No. 3) | 365 |
| Three-Point Field Goal Percentage Defense (No. 4) | 308 |
| Free Throw Percentage (No. 5) | |
| Rebounding Offense (No. 5) | 35.52/g |
| Rebounding Defense (No. 3) | 31.19/g |
| Rebounding Margin (No. 5) | +4.33/g |
| Offensive Rebounds per Game (No. 2) | |
| Defensive Rebounds per Game (No. 7) | |
| Assists (No. 6) | 13.76/g |
| Assist-to-Turnover Ratio (No. 6) | 1.15:1 |
| Turnover Margin (No. 2) | +2.48/g |
| Turnover Margin (No. 2) | 7.81/g |
| Blocked Shots (No. 8) | 3.05/g |
| | • |

PLAYER RANKINGS Matt Bradley (Guard)

| Maii bradley (Guara) | |
|--------------------------------------|---------|
| Free Throw Percentage (No. 7) | 815 |
| Scoring (No. 15) | 13.10/g |
| Lamont Butler (Guard) Steals (No. 5) | |
| Keshad Johnson (Forward) | |
| Offensive Rebounds (No. 11) | 1.81/g |

| Rebounding (No. 18) | |
|----------------------------|--------|
| Nathan Mensah (Forward) | |
| Blocked Shots (No. 3) | 1.52/g |
| Offensive Rebounds (No. 6) | 2.00/q |
| Rebounding (No. 9) | 6.00/g |

Jaedon LeDee (Forward)

2 00 /2

| | Ado | ım Sei | iko (Guard |) | |
|--------------------------|------|--------|------------|---|--------|
| 3-Point Field Goals (No. | 11). | | | | 1.79/g |
| _ | | _ | 11.40 | | |

| 3-1 OIIII 1 ICIU OOUIS (NO. 1 1 / | 1./ 7/ y |
|-----------------------------------|----------|
| Darrion Trammell (Guard) | |
| Assist-to-Turnover Ratio (No. 2) | 2.15:1 |
| Steals (No. 7) | 1.60/g |
| Assists (No. 8) | |
| Free Throw Percentage (No. 11) | |

- or fewer turnovers, SDSU is 16-5.
- In MW road games in 2022-23, is averaging 15.5 points and is shooting 48.9 percent (22-of-45), including 45.0 from long range (9-of-20).
- In MW home games in 2022-23, is averaging 9.2 points and is shooting 44.4 percent (16-of-36), and 35.3 percent from long range (6-of-17)..
- Has totaled 12 games of three or more steals and in those contests San Diego State has an 11-1 record.
- SDSU is undefeated in the 11 games this season (11-0) in which he has shot at least 50.0 percent and for his career the Aztecs are 27-4
 when he makes at least half of his field goal attempts.
- In Viejas in 2022-23, he is averaging 8.0 points and is shooting 45.1 percent (32-of-71) with 3.6 assists and 2.4 rebounds.
- A starter in his last 46 appearances.
- Was the only Aztec true freshman (2020-21) to start back-to-back games since Nathan Mensah on March 15 & 16, 2019 and is just the
 third freshman in the last five seasons to start a game for SDSU (Matt Mitchell & Nathan Mensah).
- Led the team and was second in the Mountain West in steals (46) in his sophomore campaign.
- Recorded multiple steals in 15 contests last season with the Aztecs, going 13-2 in those games, and when he had a minimum of three steals San Diego State was 6-0.
- Scored a then-best 16 points (6-of-6 FG & 3-of-3 3FG) vs. Georgetown in the semifinal of the Paycom Wooden Legacy (the first SDSU
 player in 26 seasons to post a perfect night shooting from the field with at least six field goal attempts and at least three 3-point field
 and attempts).
- In 2021-22, shot 50.0 percent or better in nine games (6-3) and 40.0 percent or better in 13 games (9-4).

Junior Guard Micah Parrish

2022-23: 7.6 points, 3.0 rebounds, 0.6 assists, 1.0 steals, 41.4 FG%, 37.1 3FG%, 76.7 FT% **Career:** 9.7 points, 5.1 rebounds, 1.1 assists, 1.5 steals, 46.9 FG%, 35.8 3FG%, 76.3 FT%

2021-22 - Horizon League All-Defensive Team

- A wing who can score from all three levels, plays Aztec-level defense and is an accomplished rebounder.
- Hit the game-winner against UC Irvine (11/29) when he drained a 3-pointer from the corner with 2.4 seconds left, putting the Aztecs up 71-69 to seal a 72-69 victory.
- In his last four games, is averaging 8.3 pts on .471 shooting (8-of-17), with more than half his field goals coming from the bonus distance and is 12-of-14 (.857) from the line.
- Is the second Aztec (also: Winston Shepard) since at least 1999-00 to go scorless from the floor, but be successful on at least 7 free
 throws with out a miss (at Air Force, 1/21).
 - In 12 home games this season, is averaging 7.3 points, 2.8 rebounds and 0.6 assists & 51.9 percent of his buckets (14-of-27) are from
 the bonus distance.
- Streak of 57 consecutive starts halted vs. Cal State Fullerton (11/7) and failed to grab at least one rebound for just the second time in his collegiate career (70 games).
- Versus Troy (12/5) failed to score a point for just the third time in his college career (70 games) and the first time as an Aztec.
- In nine games this season in which he has grabbed at least four rebounds, the Aztecs are 7-2.
- In five true road games this year, is averaging 8.0 pts on 48.0 percent shooting (12-of-25), including 42.9 percent from the bonus distance (6-of-14).
- In seven games as an Aztec, in which he's hit multiple 3-pointers, the team is 6-1 and he is averaging 13.0 points & 3.6 rebounds.
- A starter in his last 57 appearances at Oakland, including all 30 last season.
- In 2021-22, reached double figure scoring in 19 games, including three times reaching a career high 20 points at Northern Kentucky (2/4), Cleveland State (2/26) and at Wright State (3/3).
- Recorded two double doubles 10 points and 12 rebounds at West Virginia (11/9) and 15 points and 11 rebounds at Bowling Green (12/7) last season.
- Shot at least 40.0 percent in 17 contests and 50.0 percent or better in 12 games as a sophomore.
- Would have been the fourth player in the MW in 2021-22 to have scored 363 points, dished out 43 assists, and totaled 51 steals. Add in
 his 179 rebounds and he is one of two and the only one who will compete in the Mountain West in 2022-23.

Senior Forward Jaedon LeDee

2022-23: 7.0 points, 5.1 rebounds, 1.1 assists, 0.6 steals, 48.6 FG%, 73.8 FT% Career: 4.4 points, 3.3 rebounds, 0.4 steals, 0.4 assists, 49.1 FG%, 72.4 FT%

- Sat out the 2021-22 season due to NCAA transfer rules.
- In the last seven games is shooting 64.3 percent from the floor (18-of-28) and is grabbing 5.4 rebounds and dishing out 1.1 assists.
- Reached double figure scoring in three consecutive games (Cal State Fullerton to Stanford) for the first time in his career.
- A career 3.2 rebound per game player, in his last 10 contests is averaging 6.0 boards and set a career-high with 12 vs. UC San Diego (12/20).
- Set a career-best with 12 rebounds vs. UC San Diego (12/20) and is the second Aztec two grab at least 12 boards and score two or fewer
 points in a game since the start of the 1996-97 season (also: Josh Davis vs. Fresno State January 15, 2014, 13 rebounds, 0 points).
- In 12 home games this year is averaging 7.8 points (50.8 FG%), 5.1 rebs, 1.5 assists and SDSU is 11-1,, compared to 3.0 points (45.5 FG%), 2.5 rebs & 0.3 assists & his team was 28-17 in home games at both Ohio State and TCU.
- One of 11 Aztecs, since the start of the Dutcher/Fisher era (1999-00), to have a game with at least 11 free throw attempts in which he shot at least .900 from the line.
- At Stanford, shot 75.0 percent (6-of-8 FG) and scored 14 points. It was the first time in his career he shot at least 75 percent on a minimum of 8 FGAs.
- In 29 career games in which he grabs at least 5 rebounds, his team has a 21-8 record and he is 10-1 as an Aztec when he does it.
- For the season, averages 15.7 points (48.6 FG percentage), 11.5 rebounds, 1.3 steals, 2.6 assists and 0.4 blocks per 40 minutes played.
- Four of his 12 career double digit scoring games have come in his first 11 games as an Aztec, incl. a career-high 23 vs. Brigham Young.
- Set career-highs in points, points per game, assists, rebounds, minutes, field goals, field goal attempts and field goal percentage in 2020-21, his last season at TCU.
- Totaled five double figure scoring contests in 53 games at TCU & three in 26 games at Ohio State. Has four in his 21 SDSU contests.
- As a junior, ranked No. 5 on the Horned Frogs in points per game (5.8) despite playing fewer minutes than any of the top-9 regular players.
- Twice, at lowa (2/9/21) & at Vest Virginia (3/4/21) equaled a career-best with 8 rebounds, among 10 games of 5+ rebounds.
- His 3.9 rebounds per game ranked No. 3 on the team & his 40 offensive boards were the second most among the Horned Frogs in 2020-21.

Senior Forward Keshad Johnson

2022-23: 8.0 points, 4.9 rebounds, 0.7 assists, 54.7 FG%, 23.1 FG%, 62.5 FT%

Career: 5.5 points, 3.8 rebounds, 0.7 assists, 51.4 FG%, 23.5 3FG%, 62.5 FT%

2021-22 - Mountain West Player of the Week (Jan. 3)

- The prototypical Aztec wing with strength, speed and the ability to play above and finish at the rim.
- His 70 consecutive games played for SDSU rank No. 2 on the team among active players (No. 1 Nathan Mensah, 81 games).
- In his career, when he grabs at least 4 rebounds in a game the Aztecs are 37-9.
- Shot 50.0 percent or better from the floor in 13 of the final 14 regular season games of the 2021-22 season nd in 30 of his last 40 overall
 and SDSU is 30-10 in that time frame.
- In the last two games against Nevada, is shooting 57.1 percent (8-of-14) from the floor and pulling down 4.5 rebounds while scoring 10.5 points per game.
- Has one or fewer turnovers in 78 career games and in those games San Diego State has a 63-15 record.
- In the 33 career games in which he has grabbed multiple offensive boards, SDSU is 26-7.
- As starter in the last 53 games (40-13).
- Averaged 7.2 points, 4.5 rebounds & 1.0 assists in 23.8 minutes per game last year.
- Shot a career-best 88-of-159 (55.3 percent) from the field, including 6-of-33 (18.2 percent) from beyond the arc, but was 5-of-11 (54.6 percent) in the final 10 games of the 2021-22 season.
- In his junior campaign, established career-best in nearly every statistical category, including field goal percentage.
- Reached double figure scoring 10 times last season after achieving the mark twice in his first two seasons.
- Recorded his first double double (10 points & 11 rebounds) vs. UNLV (1/1/22) and collected his first MW Player of the Week honor.
- Second double double (14 points, 10 rebounds) came against New Mexico (1/31/22).

Senior Guard Adam Seiko

2022-23: 7.1 points, 1.7 rebounds, 0.6 assists, 50.6 FG%, 51.5 3FG%, 79.2 FT%

Career: 4.1 points, 1.5 rebounds, 0.8 assists, 0.4 steals, 42.0 FG%, 40.4 3FG%, 75.5 FT%

- Utilizing the extra year of eligibility offered by the NCAA due to the COVID-19 pandemic.
- 58 career conference wins are the most in Mountain West history.
- One of six players in program history to earn 100-career victories (105) and can set the program record if SDSU wins four more games by the end of the season.
- His calling card is "3 and D"... 3-pointers and defense.
- Seven 3-ptrs vs. Utah State (1/25) matches the program record for makes for a player coming off the bench.
- 133-of-170 career buckets (78.2 percent) have been from distance and 329-of-405 shots (81.2) percent) have come from beyond the
 three-point line & is one of 12 active players in Division I to have made at least 78.0 percent of his buckets from the bonus distance
 (minimum 125 3-pointers).
- Competed for the Ugandan National Team in AfroBasket 2021 & in 5 games, averaged 13.0 points (.488 FG%, .469 3FG% & 1.000 FT%), 3.4 rebounds. 2.5 assists & 1.2 steals.
- Made 10 consecutive 3-pointers over the course of three games (from Cal State Fullerton (12/22/21) to UC San Diego (12/28/21). In
 available information, was the only player to reach double-digit consecutive made 3-pointers in 2021-22 and the first to do it since Kyle
 Guy (Virginia) made 11 in a row in the 2018-19 season.
- Has 33 career games with multiple 3-pointers & the Aztecs are 28-5 in those games and have won 21 of the last 23.
- His 4-of-4 shooting from beyond the arc vs. Saint Mary's (12/17/22) marked the ninth time in the Dutcher/Fisher era that an SDSU player
 has been perfect from three-point range, minimum four attempts, in a game.
- San Diego State is 61-14 (.813) in games in which Seiko has at least one 3-pointer and is 56-12 (.824) when he shoots at least 40.0
 percent from the field.
- One of four Aztecs, since 1999-00, to record multiple seasons of shooting at least 41.0 percent from both the field and beyond the 3-point line with a minimum of 25 3-point attempts (also: Al Faux, John Sharper & Jordan Schakel).
- Has at least one 3-pointer in 15-of-19 appearances this season and multiple threes in eight of those 15 games, including a career-high 7 vs. Utah State (1/25).

Senior Forward Aguek Arop

2022-23: 4.3 points, 2.5 rebounds, 0.9 assists, 0.5 steals, 72.5 FG%, 53.8 FT%

Career: 3.6 points, 2.6 rebounds, 0.7 assists, 0.6 steals, 50.7 FG%, 17.4 3FG%, 52.8 FT%

- Is utilizing the extra year of eligibility offered by the NCAA due to the COVID-19 pandemic.
- Generally does not practice, to limit wear and tear on his body.
- When he grabs at least one offensive rebound, the Aztecs are 59-22, and when he has two or more offensive boards, SDSU has a 31-9 record.
- Has shot .500 or better in 16-of-19 appearances this season and in 60 career games is 49-11 when he shoots at least .500 from the field.
- For his career, per 40 minutes played, averages 10.3 points, 7.6 rebounds, 2.0 assists, 1.8 steals and 0.9 blocks.
- In 67-of-117 career games, his defensive boards are fewer than or equal to his offensive rebounds.
- When he totals more offensive than defensive boards in a game (36 times), SDSU is 29-7 and in games where his offensive rebounds are
 greater than or equal his defensive numbers (65 times) SDSU is 52-13.
- Grabbed 95 offensive rebounds in 869 minutes in the last three seasons, an average of 4.4 offensive boards per 40 minutes played.
- Since the start of the 2019-20 season has pulled down more offensive boards (115) than defensive (111).
- Does all the little things that don't end up in the box score but are needed to win games.
- Pound-for-pound the strongest player on the team who can play from the three to the five and can guard any position.
- 6-7 tall with a 7-1 wingspan.

BRADLEY NAMED MW PLAYER OF THE WEEK

Senior Matt Bradley was named the Mountain West men's basketball Player of the Week, for the week ending on Sunday January 1.

- A native of San Bernardino, Calif., Bradley shot 57.7 percent from the field (15-of-26), 64.7 percent from beyond the arc (11-of-17) and
 sank 69.2 percent of his free throws (9-of-13) in a home win over Air Force and a road victory at UNLV last week. In addition, he averaged
 3.4 rebounds, 2.0 steals and 1.0 assists in 33 minutes of action per game.
- Last Wednesday, the 6-4 guard opened the 2022-23 MW slate with a season-high 27 points against Air Force. He was 9-of-12 (75.0 percent) from the floor, including 6-of-7 (85.7 percent) from distance, and 3-of-5 from the line without turning the ball over once. In

| SDSU AS A | NATION | IALLY-R <i>i</i> | ANKED | TEAM | | |
|--------------------------------|----------|------------------|-------------|--------------|-----|----------|
| Date* | AP | Pts. | CO | Rcrd. | V | /ks. |
| 2010-11 season - | 19 weeks | Highest Ran | k: 4 Find | ıl Rank: 6 | | |
| Oct. 28, 2010 | 25 | 158 | | 0-0 | PS | 1 |
| Nov. 15, 2010 | 25 | 162 | | 1-0 | | 2 |
| Nov. 22, 2010 | 18 | 567 | 22 | 4-0 | | 3 |
| Nov. 29, 2010 | 17 | 594 | 19 | 6-0 | | 4 |
| Dec. 6, 2010 | 14 | 759 | 15 | 8-0 | | 5 |
| Dec. 13, 2010 | 11 | 914 | 10 | 10-0 | | 6 |
| Dec. 20, 2010 | 7 7 | 1,134 | 7 7 | 12-0 14-0 | | 7 |
| Dec. 27, 2010 Jan. 3, 2011 | 6 | 1,157 1,198 | 6 | 15-0 | | 8 9 |
| Jan. 10, 2011 | 6 | 1,170 | 6 | 17-0 | | 10 |
| Jan. 17, 2011 | 6 | 1,294 | 6 | 19-0 | | 11 |
| Jan. 24, 2011 | 4 | 1,386 | 4 | 20-0 | | 12 |
| Jan. 31, 2011 | 7 | 1,218 | 7 | 21-1 | | 13 |
| Feb. 7, 2011 | 6 | 1,259 | 6 | 23-1 | | 14 |
| Feb. 14, 2011 | 6 | 1,256 | 6 | 25-1 | | 15 |
| Feb. 21, 2011 | 6 | 1,327 | 4 | 27-1 | | 16 |
| Feb. 28, 2011 | 9 | 1,151 | 9 | 27-2 | | 17 |
| Mar. 7, 2011 | 7 | 1,197 | 6 | 29-2 | | 18 |
| Mar. 14, 2011 | 6 | 1,322 | 5 | 32-2 | F | 19 |
| | | | | | | |
| 2011-12 season - | | | | | 22 | , |
| Dec. 26, 2011 | 25 | 119 | 0.c | 11-2 | | 1 |
| Jan. 2, 2012 | 24 22 | 196 313 | 25 22 | 12-2 | | 2 |
| Jan. 9, 2012 Jan. 16, 2012 | 16 | 313 621 | 16 | 13-2 15-2 | | 3 4 |
| Jan. 23, 2012 | 13 | 832 | 12 | 17-2 | | 5 |
| Jan. 30, 2012 | 17 | 566 | 17 | 18-3 | | 6 |
| Feb. 6, 2012 | 13 | 728 | 14 | 20-3 | | 7 |
| Feb. 13, 2012 | 13 | 688 | 15 | 20-4 | | 8 |
| Feb. 20, 2012 | 24 | 176 | 25 | 20-6 | | 9 |
| Feb. 27, 2012 | 21 | 304 | 23 | 22-6 | | 10 |
| Mar. 5, 2012 | 18 | 441 | 21 | 24-6 | | 11 |
| Mar. 12, 2012 | 22 | 223 | 23 | 26-7 | F | 12 |
| | | | | | | |
| 2012-13 season - | | • | | | D.C | |
| Oct. 26, 2012 | 20 | 463 | 20 | 0-0 | PS | 13 |
| Nov. 12, 2012 | 25 | 128 98 | 23 25 | 0-1 | | 14 |
| Nov. 19, 2012 Nov. 26, 2012 | 25 23 | 182 | 25 21 | 2-1 4-1 | | 15 16 |
| Dec. 3, 2012 | 17 | 410 | 15 | 5-1 | | 17 |
| Dec. 10, 2012 | 18 | 491 | 15 | 7-1 | | 18 |
| Dec. 17, 2012 | 18 | 493 | 15 | 8-1 | | 19 |
| Dec. 24, 2012 | 17 | 557 | 16 | 11-1 | | 20 |
| Dec. 31, 2012 | 19 | 437 | 17 | 11-2 | | 21 |
| Jan. 7, 2013 | 16 | 591 | 15 | 12-2 | | 22 |
| Jan. 14, 2013 | 15 | 704 | 14 | 14-2 | | 23 |
| Jan. 28, 2013 | 22 | 302 | 20 | 16-4 | | 1 |
| | | | | | | |
| 2013-14 season - | | - | | | 3 | |
| Dec. 2, 2013 | 24 | 150 | | 5-1 | | 1 |
| Dec. 9, 2013 | 25 | 159 | 24 | 7-1 7-1 | | 2 |
| Dec. 16, 2013 Dec. 23, 2013 | 24 20 | 176 378 | 23 20 | 7-1 9-1 | | 3 4 |
| Dec. 23, 2013 Dec. 30, 2013 | 21 | 371 | 19 | 10-1 | | 5 |
| Jan. 6, 2014 | 13 | 823 | 15 | 12-1 | | 6 |
| Jan. 13, 2014 | 10 | 1,020 | 11 | 14-1 | | 7 |
| Jan, 20, 2014 | 7 | 1,211 | 7 | 16-1 | | 8 |
| Jan. 27, 2014 | 5 | 1,337 | 5 | 18-1 | | 9 |
| Feb. 3, 2014 | 5 | 1,370 | 5 | 19-1 | | 10 |
| Feb. 10, 2014 | 5 | 1,373 | 5 | 21-1 | | 11 |
| Feb. 17, 2014 | 6 | 1,232 | 7 | 22-2 | | 12 |
| Feb. 24, 2014 | 13 | 886 | 13 | 23-3 | | 13 |
| Mar. 3, 2014 | 10 | 995 | 10 | 25-3 | | 14 |
| Mar. 10, 2014 | 8 | 1,143 | 7 | 27-3 | r | 15 |
| Mar. 17, 2014 | 13 | 890 | 11 | 29-4 | F | 16 |
| | | | | | | |

CDCII AC A MATIONALIV DANVED TEAM

^{* -} indicates date of poll. PS - preseason ranking. F - final ranking. Continued in the column on the next page.

| SDSU AS A | NATION | IALLY R | ANKED | TEAM | (continu | ued) |
|---------------------------|-------------|--------------|--------------|------------|----------|------|
| Date* | AP | Pts. | CO | Rcrd. | W | /ks. |
| 2014-15 season - 7 | 7 weeks H | lighest Rank | c: 13 | | | |
| Oct. 31, 2014 | 16 | 560 | 17 | 0-0 | PS | 17 |
| Nov. 17, 2014 | 16 | 564 | 16 | 1-0 | | 18 |
| Nov. 24, 2014 | 15 | 736 | 15 | 3-0 | | 19 |
| Dec. 1, 2014 | 13 | 784 | 14 | 5-1 | | 20 |
| Dec. 8, 2014 | 18 | 390 | 16 | 6-2 | | 21 |
| Dec. 15, 2014 | 19 | 424 | 17 | 7-2 | | 22 |
| Feb. 23, 2015 | 24 | 117 | 22 | 22-6 | | 1 |
| 2019-20 season - 1 | 15 weeks | Highest Rar | nk: 4 Find | ıl Rank: 6 | | |
| Dec. 9, 2019 | 25 | 197 | 24 | 10-0 | | 1 |
| Dec. 16, 2019 | 20 | 431 | 20 | 10-0 | | 2 |
| Dec. 23, 2019 | 15 | 763 | 14 | 12-0 | | 3 |
| Dec. 30, 2019 | 13 | 780 | 12 | 13-0 | | 4 |
| Jan. 6, 2020 | 7 | 1,130 | 7 | 15-0 | | 5 |
| Jan. 13, 2020 | 7 | 1,266 | 6 | 17-0 | | 6 |
| Jan. 20, 2020 | 4 | 1,422 | 4 | 19-0 | | 7 |
| Jan. 27, 2020 | 4 | 1,408 | 4 | 21-0 | | 8 |
| Feb. 3, 2020 | 4 | 1,447 | 4 | 23-0 | | 9 |
| Feb. 10, 2020 | 4 | 1,422 | 4 | 24-0 | | 10 |
| Feb. 17, 2020 | 4 | 1,404 | 4 | 26-0 | | 11 |
| Feb. 24, 2020 | 5 | 1,287 | 5 | 26-1 | | 12 |
| March 2, 2020 | 5 | 1,375 | 5 | 28-1 | | 13 |
| March 9, 2020 | 6 | 1,261 | 6 | 30-2 | | 14 |
| March 18, 2020 | 6 | 1,279 | 6 | 30-2 | F | 15 |
| 2020-21 season - 7 | 7 weeks H | lighest Rank | c: 16 | | | |
| Dec. 7, 2020 | 24 | 123 | | 4-0 | | 1 |
| Dec. 14, 2020 | 18 | 455 | 20 | 5-0 | | 2 |
| Dec. 28, 2020 | | | 23 | 6-1 | | 1 |
| Feb. 15, 2021 | 25 | 75 | | 15-4 | | 1 |
| Feb. 22, 2021 | 22 | 222 | 25 | 17-4 | | 2 |
| March 1, 2021 | 19 | 406 | 21 | 19-4 | | 3 |
| March 8, 2021 | 19 | 462 | 19 | 20-4 | | 4 |
| March 15, 2021 | 16 | 521 | 18 | 23-4 | F | 5 |
| 2022-23 season - (| 6 weeks H | lighest Rank | c: 17 | | | |
| Oct. 17, 2022 | 19 | 394 | 20 | 0-0 | PS | 1 |
| Nov. 14, 2022 | 17 | 524 | 19 | 2-0 | | 2 |
| Nov. 21, 2022 | 17 | 601 | 19 | 4-0 | | 3 |
| Nov. 28, 2022 | 24 | 189 | 24 | 4-2 | | 4 |
| Dec. 5, 2022 | 22 | 265 | 22 | 6-2 | | 5 |
| Jan. 9, 2023 | 23 | 222 | 25 | 12-3 | | 1 |
| Jan. 30, 2023 | 22 | 170 | | 17-4 | | 1 |

^{* -} indicates date of poll. PS - preseason ranking. F - final ranking.

- doing so, he became the eighth Aztec since at least the 1996-97, the ninth time overall, to score at least 25 points without committing a turnover. Out of those eight players and nine occasions, he accomplished it in the fewest minutes, 31.
- With 23 points in a 76-67 victory at UNLV last Saturday, Bradley became the eighth active player in Division I to surpass 2,000 career points.
- He finished the game shooting a comparatively pedestrian 6-of-14 from the floor (42.9 percent), including 5-of-10 from long range (50.0 percent) and was successful on 6-of-8 free throws (75.0 percent). He added four rebounds, three steals and an assist in the 76-67 win at Thomas & Mack Center.

MOUNTAIN WEST OPENERS

With its 71-55 victory over Air Force in its 2022-23 Mountain West Conference opener on Wednesday, here is some San Diego State Mountain West opener info:

- In its 24 openers to Mountain West play, the Aztecs have a 16-8 record.
- San Diego State is 8-5 when its league opener is at home.
- San Diego State and Air Force have played in a Mountain West opener four times, in 2002-03 & 2008-09 in Clune Arena, SDSU defeated
 the Falcons 63-48 and 61-44, respectively, and in Viejas Arena in 2014-15, 53-49, and on Wednesday, 71-55.

RECORDS SET VS. OCCIDENTAL

San Diego State set or equaled team and individual and team records in its 95-57 win over Occidental on December 2.

- The Aztecs knocked down 19 three-pointers, setting the program record, and matching the Viejas Arena record which was established by Troy on Nov. 30, 2003, the team it faced on December 5.
- SDSU committed just four personal fouls which are the fewest for the team since at least the start of the 1996-97, bettering the previous low of seven fouls vs. Boise State on Feb. 16, 2020, vs. St. Katherine on Dec. 27, 2013, and vs. Southern California on Nov. 17, 2011.
 Only six teams have had fewer fouls in a Division I game since at least the 1996-97 season.
- Senior Adam Seiko hit a career-record six 3-pointers and scored a career-high 20 points off the bench.
- Senior Matt Bradley had a career-best eight assists.
- Freshman Miles Byrd set career-highs in points (8), assists (6), rebounds (1) and steals (1). His six assists are the most by an Aztec true freshman since Chase Tapley recorded nine vs. Pomona-Pitzer on Dec. 31, 2009 and equals Jeremey Hemsley vs. East Carolina (11/23/15) and Lamont Butler vs. Wyomina on Jan. 28, 2021 among those who have competed in the Dutcher/Fisher era.
- Freshman Demarshay Johnson Jr. set career-highs in points (8), rebounds (2), assists (1) and blocks (1).
- Freshman Elijah Saunders set career-highs in points (4), rebounds (8), assists (1) and blocks (1).

SAN DIEGO STATE FINISHES IN FOURTH PLACE IN THE MAUI INVITATIONAL

In 2022 San Diego State participated in the Maui Invitational for the fourth time.

- With its 78-74 defeat versus Arkansas on Wednesday, the Aztecs went 1-2 in the 2022 edition of the Maui Invitational, have a 6-6 overall
 record, and in its four trips to Maui have second, third, fourth and sixth place finishes.
- In 2003, the team went 2-1, defeated Ohio State 83-61 in the quarterfinal, then lost to Dayton 76-71 before winning the tournament's third-place game 75-67 over host Chaminade.
- The 2014 edition also saw No. 15 SDSU post a 2-1 record. The team opened with a double-overtime victory against Brigham Young, 92-87, and followed that up with a 74-57 win against Pittsburgh. In the championship game, the No. 3 Arizona Wildcats got the better of the Scarlet and Black 61-59.
- The last time the Aztecs competed in the Maui Invitational prior to 2022 was in 2018, opening against No. 1 Duke, which resulted in a 90-64 loss. The team bounced back against Xavier with a 79-74 victory, but Iowa State handed SDSU another lopsided loss, 87-57.
- Three current Aztecs Aguek Arop, Nathan Mensah and Adam Seiko, were on the squad which competed in 2018 and are the largest number
 of players who are on the same team to have competed twice in the Maui Invitational.

TOP-25 FACTS

- San Diego State opened the 2022-23 season ranked No. 19 in the Associated Press Top 25 Poll. It is the fourth time that SDSU has been
 included in the AP's preseason poll; all coming during the Dutcher/Fisher era, and is the second highest ranking for the program in the
 initial poll of a year.
- The previous three occasions when San Diego State was ranked in the preseason poll by the AP voters was prior to the 2010-11 season
 when the Aztecs were initially No. 25; prior to the 2012-13 campaign, when SDSU was No. 20; and the most recent appearance before this
 year, was 2014-15 when the Scarlet and Black was No. 16, the program's highest ranking in the preseason poll.
- How important is the preseason ranking or what does it portend? The three previous Aztec teams which were ranked in the preseason AP
 poll, finished a combined 84-23, including a 44-3 mark in Viejas Arena. Each squad made at least the round of 32 in the NCAA tournament
 with the 2010-11 team reaching the Sweet 16 and finishing the season with a 34-3 record.
- San Diego State's longest consecutive streak of weeks ranked in the AP Top-25 is 22 straight (Dec. 2, 2013 to Dec. 15, 2014).
- Entering this season, the Aztecs had appeared in the AP Poll for 88 weeks, and all have come since the start of the 2010-11 campaign.
- As of the Monday, Dec. 19 poll, San Diego State's 93 appearances since the start of the 2010-11 campaign, are the most of any school in California. (See box in the left column of page 5)
- Prior to this season's ranking, the last time the Aztecs appeared in the AP poll was March 15, 2021, the final poll of the 2020-21 season, and the Aztecs were ranked No. 16.
- Since the start of the 2019-20 season San Diego State has appeared in the USA Today Coaches Poll 21 times, including this year's preseason
 ranking of No. 20 and each successive week this year.

TRAMMELL EARNS MOUNTAIN WEST PLAYER OF THE WEEK

Darrion Trammell, a senior guard, is the Mountain West men's basketball Player of the Week, for the week ending Sunday, Nov. 13. The announcement was made Monday morning at the league office in Colorado Springs, Colo.

- The Marin City, Calif., native, shot 60.0 percent from the floor (12-of-20), 70.0 percent from distance (7-of-10), and sank 80.0 percent of
 his free throws (8-of-10) in wins over Cal State Fullerton and Brigham Young, a pair of 2022 NCAA tournament teams.
- Trammell opened the 2022-23 season, his first as an Aztec, with 18 points against Cal State Fullerton. Trammell was 6-of-7 from the field, including 4-of-5 five from beyond the arc, and knocked down both his free throw attempts. He added three steals, two rebounds, and an

| 2022-23 SAN DIEGO STATE ALPHABETICAL ROSTER | | | | | | | | | | | |
|---|----------------------|-------|------|-----|-------|------|------|-----|-----|--|--|
| Most R | ecent Division I Sec | ison | | | • | | • | • | | | |
| No. | Name | Pos. | Ht. | Wt. | Yr. | Exp. | PPG | RPG | APG | Hometown (High School/Previous School) | |
| 14 | Cade Alger | F | 6-9 | 195 | Jr. | SQ | 0.6 | 0.3 | 0.0 | Oakdale, Calif. (Ripon Christian High/Seattle U) | |
| 33 | Aguek Arop | F | 6-7 | 225 | *Sr. | 4L | 3.5 | 3.3 | 0.5 | Omaha, Neb. (Omaha South High) | |
| 4 | Jared Barnett | G | 6-1 | 155 | Sr. | 1L | 0.5 | 0.3 | 0.1 | Los Angeles, Calif. (Westchester High) | |
| 20 | Matt Bradley | G | 6-4 | 220 | *Sr. | 1L | 16.9 | 5.4 | 2.6 | San Bernardino, Calif. (Wasatch Academy (Utah)/California) | |
| 42 | Triston Broughton | G | 6-4 | 190 | Jr. | SQ | 0.0 | 0.3 | 0.3 | Ladera Ranch, Calif. (Tesoro High) | |
| 24 | Tyler Broughton | G | 6-4 | 190 | Jr. | SQ | 0.0 | 0.8 | 0.2 | Ladera Ranch, Calif. (Tesoro High) | |
| 5 | Lamont Butler | G | 6-2 | 195 | Jr. | 2L | 7.3 | 2.1 | 2.1 | Moreno Valley, Calif. (Riverside Poly High) | |
| 21 | Miles Byrd | G | 6-7 | 175 | Fr. | HS | | | | Stockton, Calif. (Lincoln High) | |
| 11 | Demarshay Johnson | Jr. F | 6-10 | 235 | R-Fr. | HS | | | | Oakland, Calif. (Salesian College Prep) | |
| 0 | Keshad Johnson | F | 6-7 | 225 | Sr. | 3L | 7.2 | 4.5 | 1.0 | Oakland, Calif. (San Leandro High) | |
| 10 | Cam Lawin | G | 6-3 | 175 | Fr. | HS | | | | Chicago, Ill. (Orr Academy) | |
| 13 | Jaedon LeDee^ | F | 6-9 | 240 | Sr. | TR | 5.8 | 3.9 | 0.3 | Houston, Texas (The Kincaid School/Ohio State/TCU) | |
| 31 | Nathan Mensah | F | 6-10 | 230 | *Sr. | 4L | 7.0 | 6.9 | 0.6 | Labadi, Accra, Ghana (Findlay Prep (Nev.)) | |
| 3 | Micah Parrish^ | G/F | 6-6 | 200 | Jr. | TR | 12.1 | 6.0 | 1.4 | Detroit, Mich. (River Rouge High/Oakland University) | |
| 25 | Elijah Saunders | F | 6-8 | 240 | Fr. | HS | | | | Phoenix, Ariz. (Sunnyslope High) | |
| 2 | Adam Seiko | G | 6-3 | 210 | *Sr. | 4L | 5.3 | 2.0 | 0.9 | Boston, Mass. (Sierra Canyon High (Calif.)) | |
| 12 | Darrion Trammell | ^ G | 5-10 | 175 | Sr. | TR | 17.4 | 3.8 | 5.1 | Marin City, Calif. (St. Ignatius High/City College of San Francisco/Seattle U) | |

^{^ -} Stats from the final full season at his previous Division I institution. * - utilizing the extra year of eligibility offered by the NCAA due to COVID-19. + - Will sit out the 2021-22 season due to NCAA transfer rules

| 2021 | 2021-22 SAN DIEGO STATE NUMERICAL ROSTER | | | | | | | | | | |
|--------|--|-------|------|-----|-------|------|------|-----|-----|--|--|
| Most R | ecent Division I Se | ason | | | | | | | | | |
| No. | Name | Pos. | Ht. | Wt. | Yr. | Exp. | PPG | RPG | APG | Hometown (High School/Previous School) | |
| 0 | Keshad Johnson | F | 6-7 | 225 | Sr. | 3L | 7.2 | 4.5 | 1.0 | Oakland, Calif. (San Leandro High) | |
| 2 | Adam Seiko | G | 6-3 | 210 | *Sr. | 4L | 5.3 | 2.0 | 0.9 | Boston, Mass. (Sierra Canyon High (Calif.)) | |
| 3 | Micah Parrish | G/F | 6-6 | 200 | Jr. | TR | 12.1 | 6.0 | 1.4 | Detroit, Mich. (River Rouge High/Oakland University) | |
| 4 | Jared Barnett | G | 6-1 | 155 | Sr. | 1L | 0.5 | 0.3 | 0.1 | Los Angeles, Calif. (Westchester High) | |
| 5 | Lamont Butler | G | 6-2 | 195 | Jr. | 2L | 7.3 | 2.1 | 2.1 | Moreno Valley, Calif. (Riverside Poly High) | |
| 10 | Cam Lawin | G | 6-3 | 175 | Fr. | HS | | | | Chicago, Ill. (Orr Academy) | |
| 11 | Demarshay Johnson | Jr. F | 6-10 | 235 | R-Fr. | HS | | | | Oakland, Calif. (Salesian College Prep) | |
| 12 | Darrion Trammell | G | 5-10 | 175 | Sr. | TR | 17.4 | 3.8 | 5.1 | Marin City, Calif. (St. Ignatius High/City College of San Francisco/Seattle U) | |
| 13 | Jaedon LeDee | F | 6-9 | 240 | Sr. | TR | 5.8 | 3.9 | 0.3 | Houston, Texas (The Kincaid School/Ohio State/TCU) | |
| 14 | Cade Alger | F | 6-9 | 195 | Jr. | SQ | 0.6 | 0.3 | 0.0 | Oakdale, Calif. (Ripon Christian High/Seattle U) | |
| 20 | Matt Bradley | G | 6-4 | 220 | Sr. | 11 | 16.9 | 5.4 | 2.6 | San Bernardino, Calif. (Wasatch Academy (Utah)/California) | |
| 21 | Miles Byrd | G | 6-7 | 175 | Fr. | HS | | | | Stockton, Calif. (Lincoln High) | |
| 24 | Tyler Broughton | G | 6-4 | 190 | Jr. | SQ | 0.0 | 0.8 | 0.2 | Ladera Ranch, Calif. (Tesoro High) | |
| 25 | Elijah Saunders | F | 6-8 | 240 | Fr. | HS | | | | Phoenix, Ariz. (Sunnyslope High) | |
| 31 | Nathan Mensah | F | 6-10 | 230 | *Sr. | 4L | 7.0 | 6.9 | 0.6 | Labadi, Accra, Ghana (Findlay Prep (Nev.)) | |
| 33 | Aguek Arop | F | 6-7 | 225 | *Sr. | 4L | 3.5 | 3.3 | 0.5 | Omaha, Neb. (Omaha South High) | |
| 42 | Triston Broughton | G | 6-4 | 190 | Jr. | SQ | 0.0 | 0.3 | 0.3 | Ladera Ranch, Calif. (Tesoro High) | |

^{^ -} Stats from the final full season of competition at previous Division I institution

Head Coach:
Assistant Coaches:

Brian Dutcher (Minnesota, 1982), Sixth Season (24th Season Overall at SDSU)

David Velasquez (San Diego State, 2007), 10th Season (21st Season Overall at SDSU)
Chris Acker (Chaminade, 2004), Fourth Season (Fourth Season Overall at SDSU)
JayDee Luster (Wyoming, 2011) Second Season (Second Season Overall at SDSU)
Mark Fisher (Michigan, 2001), 10th Season (21st Season Overall at SDSU)
Matt Soria (San Diego State, 2002), 16th Season (23rd Season Overall at SDSU)
JD Pollock (Kennesaw State, 2009), Sixth Season (Sixth Season Overall at SDSU)

Assistant A.D. - Director of Operations: Director of Player Development: Graduate Assistant:

Assistant to the Head Coach:

Ali Tavakol (San Diego State, 2022) First Season (First Season Overall at SDSU)

PRONUNCIATIONS


Cade **Alger** Triston & Tyler **Broughton Jaedon** LeDee **Jaedon** LeDee **Micah** Parrish Adam **Seiko** AL-jer (like Alger Hiss) BROUGHT-in JAY-den JAY-den MIKE-uh SAY-ko

Aguek AroyKeshad JohnsonNathan MensahNathan MensahElijah SaundersDarrion Trammelluh-GWUKuh-ROPEKEY-shawdMEN-suhMEN-suhee-LIE-zhahSAWN-dersDAIRY-on truh-MEL

^{* -} Utilizing extra year of eligibility offered by the NCAA due to COVID-19

SDSU BROADCAST ROSTER

San Diego State vs. Nevada | Lawlor Events Center | Reno, Nev. | January 31, 2023



0 <u>Keshad Johnson</u>

Forward 6-7, 225, Senior - 3L Oakland, Calif. San Leandro High

PPG: **8.0** RPG: **4.9** APG: **0.7** FG%: **54.7** 3FG: **23.1** FT%: **62.5**



2 Adam Seiko

Guard 6-3, 210, Senior - 4L Boston, Mass. Sierra Canyon High (Calif.)

PPG: **7.1** RPG: **1.7** APG: **0.6** FG%: **50.6** 3FG%: **51.5** FT%: **79.2**



3 Micah Parrish

Guard 6-6, 200, Junior - TR Detroit, Mich. River Rogue High/Oakland

PPG: **7.6** RPG: **3.0** APG: **0.6** FG%: **41.7** 3FG%: **37.1** FT%: **76.7**



4 <u>Jared Barnett</u>

Guard 6-1, 155, Senior - SQ Los Angeles, Calif. Westchester High

PPG: **0.8** RPG: **0.8** APG: **0.8** FG%: **20.0** 3FG%: **50.0** FT%: -



5 Lamont Butler

Guard 6-2, 195, Junior - 2L Moreno Valley, Calif. Riverside Poly High

PPG: **9.9** RPG: **2.0** APG: **2.9** FG%: **45.0** 3FG%: **36.8** FT%: **70.5**



11 Demarshay Johnson Jr.

Forward 6-10, 235, Redshirt Freshman - HS Oakland. Calif.

Salesian College Prep
PPG: 2.7 RPG: 1.3 APG: 0.3
FG%: 60.0 3FG%: - FT%:100.0



12 Darrion Trammell

Guard 5-10, 175, Senior - TR Marin City, Calif. Saint Ignatius High/Seattle U

PPG: 11.2 RPG: 2.5 APG: 3.6 FG%: 36.6 3FG%: 33.7 FT%: 78.1



13 Jaedon LeDee

Forward 6-9, 240, Senior - TR Houston, Texas The Kinkaid School/Ohio State/TCU

PPG: **7.0** RPG: **5.1** APG: **1.1** FG%: **48.6** 3FG%: **0.0** FT%: **73.8**



14 Cade Alaer

Forward 6-9, 195, Junior - SQ Ripon, Calif. Ripon Christian High/Seattle U

PPG: **1.5** RPG: **0.5** APG: **0.0** FG%: **50.0** 3FG%: **50.0** FT%: -



20 Matt Bradley

Guard 6-4, 220, Senior - 1L San Bernardino, Calif. Wasatch Academy/California

PPG: 13.1 RPG: 4.1 APG: 2.3 FG%: 39.7 3FG%: 35.6 FT%: 81.5



21 Miles Byrd

Guard 6-7,175, Freshman - HS Stockton, Calif. Lincoln High

PPG: **4.3** RPG: **0.5** APG: **1.5** FG%: **53.8** 3FG%: **28.6** FT%: **50.0**



25 Elijah Saunders

Forward 6-8, 240, Freshman - HS Phoenix, Ariz. Sunnyslope High

PPG: 1.2 RPG: 1.5 APG: 0.8 FG%: 25.0 3FG%: 20.0 FT%: 33.3



31 <u>Nathan Mensah</u>

Forward 6-10, 230, Senior - 4L Labadi, Accra, Ghana Findley Prep (Nev.)

PPG: **6.7** RPG: **6.0** BPG: **1.5** FG%: **53.4** 3FG%:**100.0** FT%: **70.7**



33 Aquek Arop

Forward 6-6, 220, Senior - 4L Omaha, Neb. Omaha South High

PPG: **4.3** RPG: **2.5** APG: **0.9** FG%: **72.5** 3FG%: **0.0** FT%: **53.8**



Head Coach

Brian Dutcher

6th season (136-44, 74-23 MW)
Honors
USA Today National Coach of the Year
2x NABC Division I District 17 Coach of the Year
USBWA District IX Coach of the Year
2x MW Coach of the Year
Naismith Coach of the Year Finalist



Assistant Coach

Dave Velasquez

21st season overall at SDSU

10th season (241-82, 129-40 MW) Defensive emphasis

In 2002-03 was a student manager, then head manager, walk-on, scholarship athlete, director of player development and



Assistant Coach

Chris Acker

4th season (93-20, 52-9 MW)

Offensive emphasis

Pub season as a Division 1 AC

8th season as a Division 1 AC In 6 seasons as HC at Citrus College (92-9), and led Citrus to a California state title



Assistant Coach

JayDee Luster
2nd season (40-13, 21-5 MW)

Recruiting emphasis
7th season as a Division I AC



BRIAN DUTCHER

Head Coach Sixth Season ● 24th Season Overall at SDSU ● Minnesota, 1982

Brian Dutcher enters his sixth season as San Diego State head men's basketball coach, building on the previous five years in which he led the Aztecs to five title games in Mountain West tournament, its conference-record 11th, 12th, 13th & 14th Mountain West crowns, and to a bid to the NCAA tournament three times. He is the only coach in the 101-year history of San Diego State men's basketball to win at least 20 games in each of his first five seasons. His 119 victories in five seasons (119-40) are the most for any Division I head coach whose first year guiding his current program was 2017-18 and the accompanying win percentage, 74.8 percent, is the highest for any head basketball coach in San Diego State history.

Dutcher has been recognized twice, following the 2019-20 and 2020-21 seasons, with Mountain West Coach of the Year honors and was the National Association of Basketball Coaches (NABC) Division I District 17 Coach of the Year in both those years as well. In addition, Dutcher earned USA Today National Coach of the Year and United States Basketball Writers Association (USBWA) District IX Coach of the Year distinction following the 2019-20 campaign and was one of five finalists for the 2020 Werner Ladder Naismith Men's College Coach of the Year Award.

His teams have faced top-25 ranked opponents on 15 occasions and posted a 9-6 record (60.0 percent) and includes wins over Gonzaga, UCLA and Arizona State as well as Nevada (four times) and Colorado State (twice). Since the start of the 2018-19 season, his Aztecs are 4-2 against Pac-12 opponents and 8-4 in multi-team events in season. Since the start of the 2017-18 season, SDSU has the 14th best home win percentage in the nation (88.3 percent), and in the last three years, San Diego State has posted a 91.1-win percentage (41-4) in Viejas Arena, the ninth best in the nation.

The team's success on the court is reflected in the honors his players have earned under his tutelage. In 2020 Malachi Flynn was a consensus All-American, the third Aztecs to earn that honor and the following season Matt Mitchell was recognized by the Associated Press with the All-American moniker.

San Diego State put a player on the USBWA's All-District IX first team in 2020 (Flynn) and 2021 (Mitchell). The NABC has bestowed its All-District 17 honors seven times to an Aztec in the last five years. In 2019, Jalen McDaniels earned first team designation. Flynn, Yanni Wetzell were first team and Mitchell was second team in 2020. In 2021, Mitchell and Jordan Schakel earned first team and second team honors, respectively and in 2022 Matt Bradley was

Within the Mountain West, Flynn was named the 2020 Mountain West Male Athlete of the Year, Player of the Year, Defensive Player of the Year, Newcomer of the Year and a member of the All-Defensive Team. In the same season, KJ Feagin was named to the all-defensive team and one year prior, Jeremy Hemsley was included on the league's all-defensive team. In 2021, Mitchell earned Mountain West Player of the Year, first team All-Mountain West and inclusion on the all-defensive team along with Nathan Mensah. In 2022, Mensah was the Mountain West Defensive Player of the Year and a member of the all-defensive team. Bradley was the Newcomer of the Year. Chad Baker-Mazara was named the Sixth Man of the Year and Lamont Butler garnered all-defensive team honors.

His players have earned 14 all-Mountain West designations and 15 player of the week honors. Two Aztecs, Trey Kell in 2018 and Mitchell in 2021, were named Mountain West tournament MVP among 10 SDSU players who have been included on the league's all-tournament team. In his five seasons, his charges have garnered 14 league all-academic team distinctions with Flynn being named to the 2020 NABC Honors Court.

The 2021-22 campaign featured a 23-9 record and SDSU's second straight appearance in the NCAA tournament and its second consecutive single-digit seed, No. 8. Six of its nine losses were by 6 points or less and after Dec. 8, 2021, five of the team's six defeats were by six points or less. Twice during that stretch, the Aztecs defeated nationally ranked Colorado State.

The team's No. 2 ranking in KenPom's adjusted defensive efficiency was the best for a Dutcher coached team and matched the program's best rating since the start of the 2006-07 season (the team was No. 2 following the 2010-11 campaign). Among its national rankings, SDSU was No. 2 in scoring defense, No. 4 in field goal percentage defense, No. 25 in 3-point field goal percentage defense and No. 32 in blocks per game.

The defensive success was in part due to Mountain West Defensive Player of the Year Nathan Mensah. The Acrra, Ghana native averaged 2.2 blocks per game to lead the Mountain West, totaled a career-high 71 blocks for the season, and was No. 5 in offensive rebounds, No. 7 in total rebounds and No. 13 in defensive boards.

Offensively, the team was led by first year player Matt Bradley, who transfered into the program in the summer of 2021. The Mountain West Newcomer of the Year and first-team all-league designee, led the team in virtually every offensive statistical category, including points (542), field goals (186), 3-pointers (57) and free throws (113).

In 2020-21, he guided San Diego State to the Mountain West regular-season and tournament crowns and earned a No. 6-seed in the NCAA tournament. The Aztecs went 23-5 and finished the regular season ranked No. 7 in field goal percentage defense (.387), No. 8 in scoring defense (60.6), No. 12 in scoring margin (+13.5), No. 14 in total steals (233), and No. 16 in turnover margin (+3.9) nationally. Among the Mountain West teams, San Diego State led the league in turnovers forced (15.15), steals per game (8.19), assist-to-turnover ratio (1.25:1), three-point field goal percentage (.381), field goal percentage defense, scoring defense, scoring margin, turnover margin and total steals. The team posted a 14-game win streak, which is the fourth longest in school history and is the third of at least nine games under Dutcher.

The 2019-20 squad ripped off a program-record 26-straight wins to open the season and peaked, for eight weeks, at a No. 4 ranking in both national polls, before finishing the regular season at No. 6. The Aztecs went 30-2, including 17-1 in Mountain West play.

In program history, his team's 30 wins in 2019-20 are the third most in a season and its two defeats are the fewest. SDSU's 17 wins in conference play are the most in program history, and its one loss is the fewest in the Aztecs' Division I era and equals the fewest since 1926-27, when it moved from junior college competition to the National Association of Intercollegiate Athletics (NAIA), San Diego State opened the 2019-20 legave slate with a 15-agme winning streak, which set a new Mountain West record.

Led by junior guard and consensus second-team All-American Malachi Flynn, the team won the Continental Tires Las Vegas Invitational with a blowout victory over Creighton and a 16-point comeback win against lowa in the championship game. A month later, three days after Utah defeated then No. 6 Kentucky, the Aztecs handed the Utes a 28-point drubbing in the Basketball Hall of Fame Classic.

With the expected return for the postseason of forward Nathan Mensah, who had been sidelined for the final 19 games of the year, San Diego State was poised for a deep run in the NCAA Tournament. The Aztecs were projected to be either a No. 1 or No. 2 seed and some felt were a Final Four team, but the corona virus pandemic put an end to the postseason and fans were left to wonder what could have been.

In 2017-18, his first season as head coach, he was the only Division I coach to guide his team to the NCAA Tournament after aging 22-10 in the regular season, including winning the 2018 Mountain West Tournament championship.

Over the course of his 23 years at San Diego State, Dutcher has helped the Aztecs reach the postseason 16 times, including 11 trips to the NCAA tournament, win a conference-best 14 Mountain West titles and record 17 seasons of at least 20 victories.

Since 2008-09, SDSU has twice advanced to the NCAA Sweet 16 (2011, 2014) and NIT semifinal (2009, 2016), won at least 25 games eight times and captured 11 MW championships (seven regular season, four tournament).

In his first year on The Mesa (1999-00) the Aztecs won only five games, but improved upon their win total from the season before. After that, San Diego State posted a 14-14 record in 2000-01, before winning the 2002 MW Championship, earning an NCAA tournament bid, and finishing with a 21-12 record. The 2002-03 campaign saw SDSU receive an NIT invitation, which culminated in the program's first Division I postseason victory.

After helping attract the program's first McDonald's All-American to the 2002-03 squad, Dutcher assisted in securing the signatures of future starters and all-league performers Brandon Heath and Marcus Slaughter. The duo started their first two seasons on The Mesa, leading to the 2005-06 campaign that produced the school's first MW regular-season and tournament title sweep. The Aztecs advanced to the NCAA tournament and ultimately won a then-school-record 24 games. That appearance led to a string of 10 consecutive postseason berths.

Brian Dutcher Year-By-Year (Division I Only)

| | | Ove | rall | Confe | erence | |
|------------|-------------------|--------|------|--------|--------|---|
| Year | School (Position) | W-L | Pct. | W-L | Pct. | Postseason/Championships |
| 10 Seasons | at Michigan (AC) | 233-98 | .704 | 111-67 | .624 | 8 NCAAs, 10 Postseason Appearances, NCAA Champion (1989), NCAA Runner Up (1992, 93) |

| | | _ | | | | , , , |
|-------------|-------------------|---------|------|---------|-------|---|
| | | Ove | | Confe | | |
| Year | School (Position) | W-L | Pct. | W-L | Pct. | Postseason/Championships |
| 1999-00 | SDSU (Asst. HC) | 5-23 | .179 | 0-14 | .000 | |
| 2000-01 | SDSU (Asst. HC) | 14-14 | .500 | 4-10 | .286 | |
| 2001-02 | SDSU (Asst. HC) | 21-12 | .636 | 7-7 | .500 | NCAA 1st round; MW Tournament |
| 2002-03 | SDSU (Asst. HC) | 16-14 | .533 | 6-8 | .429 | NIT second round |
| 2003-04 | SDSU (Asst. HC) | 14-16 | .467 | 5-9 | .357 | |
| 2004-05 | SDSU (Asst. HC) | 11-18 | .379 | 4-10 | .286 | |
| 2005-06 | SDSU (Asst. HC) | 24-9 | .727 | 13-3 | .813 | NCAA 1st Round; MW RS, Tournament |
| 2006-07 | SDSU (Asst. HC) | 22-11 | .667 | 10-6 | .625 | NIT 2nd Round |
| 2007-08 | SDSU (Asst. HC) | 20-13 | .606 | 9-7 | .563 | NIT 1st Round |
| 2008-09 | SDSU (Asst. HC) | 26-10 | .722 | 11-5 | .688 | NIT Semifinals |
| 2009-10 | SDSU (Asst. HC) | 25-9 | .735 | 11-5 | .688 | NCAA 1st Round; MW Tournament |
| 2010-11 | SDSU (Asst. HC) | 34-3 | .919 | 14-2 | .875 | NCAA Sweet 16; MW RS, Tournament |
| 2011-12 | SDSU (HCIW) | 26-8 | .765 | 10-4 | .714 | NCAA 2nd Round; MW RS |
| 2012-13 | SDSU (HCIW) | 23-11 | .676 | 9-7 | .563 | NCAA 3rd Round |
| 2013-14 | SDSU (HCIW) | 31-5 | .861 | 16-2 | .889 | NCAA Sweet 16; MW RS |
| 2014-15 | SDSU (HCIW) | 27-9 | .750 | 14-4 | .778 | NCAA 3rd Round; MW Co-RS |
| 2015-16 | SDSU (HCIW) | 28-10 | .737 | 16-2 | .889 | NIT Semifinals; MW RS |
| 2016-17 | SDSU (HCIW) | 19-14 | .576 | 9-9 | .500 | |
| 18 Seasons | as Asst. Coach | 386-209 | .648 | 168-114 | .596 | 8 NCAAs, 13 Postseason Appearances |
| 2017-18 | SDSU (HC) | 22-11 | .667 | 11-7 | .611 | NCAA 1st Round; MW Tournament |
| 2018-19 | SDSU (HC) | 21-13 | .617 | 11-7 | .611 | |
| 2019-20 | SDSU (HC) | 30-2 | .966 | 17-1 | .944 | MW Regular Season (postseason canceled) |
| 2020-21 | SDSU (HC) | 23-5 | .821 | 14-3 | .824 | NCAA 1st Round, MW RS & Tournament |
| 2021-22 | SDSU (HC) | 23-9 | .719 | 13-4 | .765 | NCAA 1st Round |
| 2022-23 | SDSU (HC) | 17-4 | .810 | 8-1 | .889 | |
| 5+ Season o | as SDSU HC | 136-44 | .756 | 74-23 | .763 | 3 NCAA, 4 MW Titles |
| 23+ Season | s at SDSU | 522-253 | .674 | 242-137 | .639 | 11 NCAAs, 16 Postseason Appearances |
| | | Ove | rall | Confe | rence | |
| | | | Pct. | W-L | Pct. | Postseason |
| 33+-Season | Career Totals | 755-351 | .683 | 354-204 | .634 | 19 NCAAs, 26 Postseason Appearances |

Points

Season 16 vs. San Jose State (1/28/23) Career 16 vs. San Jose State (1/28/23)

Rebounds

Season 10 vs. Utah State (1/25/23) 10 at Air Force (1/21/23) Career 13 vs. San Jose State (2/8/21)

Assists

Season 2 vs. Nevada (1/10/23) 2 vs. Kennesaw State (12/12/22) 2 vs. UC Irvine (11/29/22) 2 vs. Ohio State (11/21/22)

2 vs. Cal State Fullerton (11/7/22) Career 4 vs. UC San Diego (12/22/21)

Field Goals

Season 7 vs. San Jose State (1/28/23) Career 7 vs. San Jose State (1/28/23)

Field Goals Attempted

Season 10 vs. San Jose State (1/28/23) Career 12 vs. Texas Southern (11/5/19)

Three-Point Field Goals

Season 1 at Air Force (1/21/23) 1 vs. Nevada (1/10/23) 1 at Wyoming (1/7/23) 1 vs. Saint Mary's (12/10/22)

1 vs. UC Irvine (11/29/22) 1 at Stanford (11/15/22) Career 3 vs. UC Irvine (11/27/20)

Three-Point FG Attempted
Season 3 vs. Nevada (1/10/23)
3 vs. Uc Irvine (11/29/22)
3 at Stanford (11/15/22)
Career 7 vs. Texas Southern (11/5/19)

Free Throws

Season 6 at Air Force (1/21/23)
Career 6 at Air Force (1/21/23)
6 vs. San Jose State (2/25/22)

Free Throws Attempted

Season 7 at Air Force (1/21/23)
Career 7 at Air Force (1/21/23)

Steals

Season 3 vs. Nevada (1/10/23) Career 3 vs. Nevada (1/10/23) 3 at Colorado State (2/4/22) 3 vs. Texas Southern (11/5/19)

Blocked Shots

Season 1, 10x; last: vs. vs. San Jose State (1/28/23)
Career 3 at Nevada (3/5/22)
3 vs. UC San Diego (12/22/21)

Minutes Played

Season 35:16 vs. Arkansas (11/23/22) Career 42:06 vs. Fresno State (3/3/22)



• KESHAD JOHNSON (KEY-shawd)

FORWARD ● 6-7 ● 225 ● SENIOR - 3L OAKLAND, CALIF. (SAN LEANDRO HIGH)

SDSU Record: 77-18 (.810) MW Record: 41-8 (.837) 2021-22 Mountain West Player of the Week (Jan. 3)

Quick Hits

- The prototypical Aztec wing with strength, speed and the ability to play above and finish at the
 rim.
- In the 33 career games in which he has grabbed multiple offensive boards, SDSU is 26-7.

As a Senior (2022-23 Season)

MW Rankings: No. 11 in offensive rebounds

- Recorded his first double-digit scoring game of the season and 13th of his career, 11 points, at Stanford (11/15).
- Totaled 10 points vs. Arkansas in a season-high 35 minutes and has shot .500+ F6% in the last five games.
- Tallied 10 points vs. UC Irvine, his second consecutive game with 10 points.
- Season-high 12 points vs. SMC (12/10), where he knocked down a season-best 5 FGs.
- Scored in double figures in back-to-back games (vs. Nevada and New Mexico) for the seventh time in his career.
- Back-to-back double double (at AFA & vs. USU) for the first time in his career.

As a Junior (2021-22 Season)

- A starter in all 32 games after coming off the bench in the first 42 of his career.
- Averaged 7.2 points, 4.5 rebounds & 1.0 assists in 23.8 minutes per game.
- Reached double figure scoring 10 times after achieving the mark twice in his first two seasons.
- Recorded his first double double (10 points & 11 rebounds) vs. UNLV (1/1) and in doing so collected
 his first MW Player of the Week honor.
- Second double double (14 points, 10 rebounds) came against New Mexico (1/31).
- Scored a career-high 16 points vs. San Jose State (1/28).

As a Sophomore (2020-21 Season)

- Appeared in 24 games, all off the bench, averaging 4.0 points and 3.6 rebounds.
- Shot 33-of-73 (45.2 percent) from the floor, including 7-of-21 (33.3 percent) from three-point range, and 22-of-40 (55.0 percent) from the line.
- Played double digit minutes in 18-of-24 contests, with a career-high 22 vs. Wyoming (1/30).
- Appeared in the last 17 games of the season, the longest streak of consecutive games played in his career to that point.
- In his first 22 career games, went 22-0, at the time the third longest streak in the nation, snapped
 in a loss to BYU (12/18).

As a Freshman (2019-20 Season)

- Appeared in 18 games, all off the bench, averaging 1.9 points and 1.7 rebounds.
- Made his collegiate debut against Texas Southern on Nov. 5, 2019, recording season-highs of seven
 points and 10 rebounds.
- Played at least 12 minutes in a contest three times, with a season-high 21 vs. San Diego Christian (12/18).
- Appeared in the first five games of the season, the longest streak of the year for him.
- Launched a season-high 12 shots, including seven three pointers against Texas Southern.
- Committed more than one turnover in only 1-of-18 games in which he played.
- Twice, against Texas Southern and at New Mexico, hit a season-best three field goals.

| | LVLL | 20 | UAIII | ועם | UAII | IL JINI | 1311 | ., | | | | |
|---------------------|------|----|-------|-----|------|---------|------|-----|---|-----|---|----|
| Opponent | GS | MP | FG | 3FG | FT | O-D-R | PF | TP | Α | TO | S | В |
| CAL STATE FULLERTON | * | 17 | 1-4 | 0-1 | 2-4 | 0-3-3 | 1 | 4 | 2 | 1 | 0 | 0 |
| BRIGHAM YOUNG | * | 7 | 2-3 | 0-0 | 0-0 | 1-1-2 | 2 | 4 | 0 | 0 | 0 | 0 |
| at Stanford | * | 24 | 5-8 | 1-3 | 0-1 | 0-2-2 | 0 | 11 | 0 | 1 | 1 | 0 |
| vs. Ohio State | * | 22 | 2-4 | 0-1 | 2-3 | 1-4-5 | 1 | 6 | 2 | 0 | 0 | 0 |
| vs. Arizona | * | 16 | 3-6 | 0-0 | 2-3 | 4-1-5 | 2 | 8 | 0 | 1 | 0 | 0 |
| vs. Arkansas | * | 35 | 4-6 | 0-1 | 2-3 | 1-6-7 | 5 | 10 | 1 | 1 | 0 | _1 |
| <u>uc irvine</u> | * | 26 | 3-5 | 1-3 | 3-6 | 1-3-4 | 3 | 10 | 1 | 2 | 1 | _1 |
| OCCIDENTAL | * | 15 | 3-3 | 0-0 | 0-0 | 4-1-5 | 1 | 6 | 1 | 1 | 0 | 1 |
| TROY | * | 14 | 0-3 | 0-2 | 0-0 | 0-2-2 | 0 | 0 | 0 | 2 | 0 | 0 |
| vs. Saint Mary's | * | 20 | 5-6 | 1-2 | 1-1 | 1-3-4 | 0 | 12 | 0 | 0 | 1 | 0 |
| KENNESAW STATE | * | 20 | 2-2 | 0-0 | 3-4 | 3-3-6 | 1 | 7 | 2 | 0 | 0 | 0 |
| UC SAN DIEGO | * | 20 | 3-9 | 0-2 | 3-4 | 3-2-5 | 2 | 9 | 0 | 1 | 1 | _1 |
| AIR FORCE | * | 24 | 3-6 | 0-1 | 3-5 | 2-3-5 | 2 | 9 | 1 | 1 | 1 | 1 |
| at UNLV | * | 12 | 0-2 | 0-1 | 0-0 | 0-1-1 | 3 | 0 | 0 | 4 | 0 | 0 |
| at Wyoming | * | 17 | 3-8 | 1-2 | 0-0 | 0-2-2 | 2 | 7_ | 0 | 0 | 0 | 0 |
| NEVADA | * | 26 | 4-8 | 1-3 | 2-2 | 0-3-3 | _1_ | -11 | 2 | 0 | 3 | _1 |
| NEW MEXICO | * | 28 | 5-6 | 0-0 | 0-4 | 1-6-7 | 2 | 10 | 1 | 0 | 2 | 0 |
| at Colorado State | * | 16 | 2-4 | 0-0 | 1-1 | 4-3-7 | 0 | 5 | 0 | 0 | 0 | 1 |
| at Air Force | * | 28 | 3-5 | 1-2 | 6-7 | 4-6-10 | 2 | 13 | 0 | 0 | 0 | 1 |
| UTAH STATE | * | 29 | 4-9 | 0-1 | 3-3 | 6-4-10 | 0 | 11 | 1 | _1_ | 0 | _1 |
| SAN JOSE STATE | * | 26 | 7-10 | 0-1 | 2-5 | 2-6-8 | 0 | 16 | 0 | 1 | 0 | _1 |
| at Nevada | | | | | | | | | | | | |
| BOISE STATE | | | | | | | | | | | | |
| at Utah State | | | | | | | | | | | | _ |
| UNLV | | | | | | | | | | | | _ |
| at Fresno State | | | | | | | | | | | | |
| COLORADO STATE | | | | | | | | | | | | |
| at New Mexico | | | | | | | | | | | | |
| at Boise State | | | | | | | | | | | | _ |
| WYOMING | | | | | | | | | | | | |
| | | | | | | | | | | | | |
| | | | | | | | | | | | | |

2022-23 GAME-BY-GAME STATISTICS

| MISCELLANEOUS STATS/SAN DIEGO STATE RECORD | | | | | | | | |
|--|----------|----------|--------|----------|--|--|--|--|
| 2022-2 | 3 Season | | Career | | | | | |
| Category | Games | SDSU W/L | Games | SDSU W/L | | | | |
| Double-Figure Scoring | 9 | 6-3 | 21 | 18-3 | | | | |
| 15-Point Games | 1 | 1-0 | 2 | 2-0 | | | | |
| Double-Figure Rebounding | 2 | 2-0 | 6 | 6-0 | | | | |
| Dobuble Doubles | 2 | 2-0 | 4 | 4-0 | | | | |
| | | | | | | | | |
| Led SDSU in Scoring | 2 | 2-0 | 3 | 3-0 | | | | |
| Led SDSU in Rebounding | 7 | 5-2 | 17 | 13-4 | | | | |
| Led SDSU in Assists | 0 | 0-0 | 2 | 2-0 | | | | |
| | | | | | | | | |
| Multiple Steals | 2 | 1-1 | 10 | 8-2 | | | | |
| One Turnover or Less | 18 | 14-4 | 78 | 63-15 | | | | |
| | | | | | | | | |

| Consecutive Games | Current | Long |
|--------------------------|---------|------|
| Consecutive Games Played | 70 | 70* |
| Scoring A Point | 7 | 21 |
| Scoring in Double Digits | 3 | 3* |
| One Turnover or Less | 7 | 27 |
| | | |

<u>Trending</u>

- Recorded back-to-back double doubles (at Air Force & vs. Utah State), the only Aztec on the roster to have accomplished it in consecutive games.
- Finished with double figure points in five of the last six games (11.0 ppg., 25-of-42 FGs 59.5 percent)
- In his career, when he grabs at least 4 rebounds in a game the Aztecs are 37-9.
- Shot 50.0 percent or better from the floor in 13 of the final 14 regular season games of the 2021-22 season and in 30 of his last 40 overall and SDSU is 30-10 in that time frame.
- Has one or fewer turnovers in 78 career games and in those games San Diego State has a 63-15 record.
- His 70 consecutive games played for SDSU rank No. 2 on the team among active players (No. 1 Nathan Mensah, 81 games).
- As starter in the last 53 games (40-13) after coming off the bench in his first 42 as an Aztec.
- In Mountain West road contests in the last two seasons is averaging 8.5 points on 54.9 percent shooting (79-of-144) from the floor, is grabbing 5.3 boards and SDSU is 20-5.
- In the last two games against Nevada, is shooting 57.1 percent (8-of-14) from the floor and pulling down 4.5 rebounds while scoring 10.5 points per game.

JOHNSON CAREER STATISTICS

| Year | G-GS | MinAvg. | FG-FGA | Pct. | 3P-3PA | Pct. | FT-FTA | Pct. | OR | DR | Reb | Avg. | PF-D | AT | TO | BS | ST | Pts | Avg. |
|-------|-------|------------|---------|------|--------|------|---------|------|-----|-----|-----|------|-------|----|----|----|----|-----|------|
| 19-20 | 18-0 | 107-5.9 | 12-34 | .353 | 4-18 | .222 | 6-16 | .375 | 12 | 18 | 30 | 1.7 | 12-0 | 4 | 8 | 1 | 5 | 34 | 1.9 |
| 20-21 | 24-0 | 321-13.4 | 33-73 | .452 | 7-21 | .333 | 22-40 | .550 | 25 | 61 | 86 | 3.6 | 26-1 | 16 | 12 | 13 | 6 | 95 | 4.0 |
| 21-22 | 32-32 | 762-23.8 | 88-159 | .553 | 6-33 | .182 | 47-73 | .644 | 43 | 101 | 144 | 4.5 | 39-0 | 32 | 37 | 20 | 21 | 229 | 7.2 |
| 22-23 | 21-21 | 447-21.3 | 64-117 | .547 | 6-26 | .231 | 35-56 | .625 | 38 | 65 | 103 | 4.9 | 30-1 | 14 | 17 | 9 | 10 | 169 | 8.0 |
| TOTAL | 95-53 | 1,637-17.2 | 197-383 | .514 | 23-98 | .235 | 110-185 | .595 | 118 | 245 | 363 | 3.8 | 107-2 | 66 | 74 | 43 | 42 | 527 | 5.5 |

25 vs. Utah State (1/25/23) Season Career 25 vs. Utah State (1/25/23)

Rebounds

5 vs. Ohio State (11/21/22) Season 7 at UNLV (1/1/22)

Assists

3 at Wyoming (1/7/23) Season Career 5 vs. San Jose State (2/8/21) 5 at Air Force (1/22/21)

Field Goals

7 vs. Utah State (1/25/23) Season 7 vs. Occidental (12/2/22) 7 vs. Iltah State (1/25/23) Career 7 vs. Occidental (12/2/22)

Field Goals Attempted

11 vs. Occidental (12/2/22) 11 vs. Occidental (12/2/22)

Three-Point Field Goals

7 vs. Utah State (1/25/23) Season 7 vs. Utah State (1/25/23) Career

Three-Point FG Attempted

9 vs. Utah State (1/25/23) Season 9 vs. Occidental (12/2/22) Career 9 vs. Iltah State (1/25/23) 9 vs. Occidental (12/2/22)

Free Throws

4 vs. Utah State (1/25/23) Season 6 vs. Pepperdine (12/6/20) Career

Free Throws Attempted

4 vs. Utah State (1/25/23) 4 at UNLV (12/31/22) 8 - 2x; last: vs. Colorado St. (3/11/22) Career

Steals

Season 2 vs. Troy (12/5/22) Career 3 vs. Jackson State (11/27/18)

Blocked Shots

Season Career

1 at New Mexico (2/5/19)

Minutes Played

28:52 at Wyoming (1/7/23) Season 38:06 at UNLV (1/1/22)

IN THE SDSU RECORD BOOK

CAREER

Conference Victories

No. 1 - 58 (also the MW record)

Victories

No. 2 - 105 (SDSU record is 109/MW is 112)

3-Point Field Goal Percentage

No. 4 - .4042 Games

No. 4 - 136 (SDSU record is 144)

3-Point Field Goals

No. 13 - 133

3-Point Field Goal Attempts

No. 16 - 329

SINGLE SEASON

3-Point Field Goal Percentage

No. 19 - .4042 (2021-22)

ADAM SEIKO

GUARD • 6-3 • 210 • SENIOR - 4L BOSTON, MASS. (SIERRA CANYON HIGH (CALIF.))

SDSU Record: 105-31 (.772) MW Record: 58-16 (.806)

Quick Hits

- Utilizing the extra year of eligibility offered by the NCAA due to the COVID-19 pandemic.
- His calling card is "3 and D"... 3-pointers and defense.
 - Made 10 consecutive 3-pointers over the course of three games (from Cal State Fullerton (12/22/21) to UC San Diego (12/28/21). Was the only player to reach double-digit consecutive made 3-pointers in 2021-22 and the first to do it since Kyle Guy (Virginia) made 11 in a row in the 2018-19 season.
- 133-of-170 career buckets (78.2 percent) have been from distance and 329-of-405 shots (81.2) percent) have come from beyond the three-point line & is one of 12 active players in Division I to have made at least 78.0 percent of his buckets from the bonus distance (minimum 125 3-pointers).
- Competed for the Ugandan National Team in AfroBasket 2021 & in 5 games, averaged 13.0 points (.488 FG%, .469 3FG% & 1.000 FT%), 3.4 rebounds, 2.5 assists & 1.2 steals.
- His 4-of-4 shooting from beyond the arc vs. Saint Mary's (12/17/21) marks the ninth time in the Dutcher/Fisher era that an SDSU player has been perfect from three-point range, minimum four attemnts in a name
- Has been part of more wins (58) in MW games than any player in conference history.

As a Senior in 2022-23

MW Rankings: No. 11 in 3-point field goals

- Totaled a then season-best 8 points, including his first game of the year with multiple triples, at
- Equaled a then career-high with 14 points vs. Ohio State (11/21).
- Shot 66.7 percent (6-of-9) from the floor, 40.0 percent (2-of-5) from distance, w/ 8 rebs at 2022 Maui Invitational.
- Scored a career-high 20 points and shot 66.7 percent (6-of-9) from bonus distance in just 18 minutes of action vs. Occidental (12/2).
- Reached double figures for the third time in the season w/ 13 vs. New Mexico (1/14).
- Started the Utah State game (1/25) 7-of-7 from the bonus distance and finished w/ a career-high 25 points.

As a Senior in 2021-22

- Made seven starts in 29 total appearances, playing a career-high 23.5 minutes per game.
- Reached double-digit scoring six times and the Aztecs were 6-0 in those games, tripling his career total of double digit games (from 3 to 9).
- One of two players in the Mountain West to have at least 76 percent of his total field goals coming from beyond the arc (minimum: 50 field goals).

As a Junior in 2020-21

- Appeared in 27 games and earned the first start of his career vs. Colorado State (1/2).
- Set career-highs with 14 pts and five assists at Air Force (1/22).

As a Sophomore in 2019-20

- Appeared in 29 games off the bench, including a career-high 23 straight from Nov. 22-to-Feb. 22.
- A team high 71.4 percent of his field goals were from the bonus distance (20-of-28).

As a Redshirt Freshman in 2018-19

- Made his collegiate debut vs. Arkansas-Pine Bluff on Nov. 6, 2018, scoring two points in 11 minutes.
- Scored 13 points off the bench in the 3 games (most points off the bench for SDSU) at the Maui Jim Maui Invitational (MJMI), including going 3-for-5 (.600) from three-point range.

Trending

- Has 33 career games with multiple 3-pointers & the Aztecs are 28-5 in those games and have won 21 of the last 23.
- For his career, he averages 0.6 turnovers per game & has a 1.30:1 assist-to-turnover ratio.
- San Diego State is 61-14 (.813) in games in which Seiko has at least one 3-pointer and is 56-12 (.824) when he shoots at least 40.0 percent from the field.
- One of four Aztecs, since 1999-00, to record multiple seasons of shooting at least 41.0 percent from both the field and beyond the 3-point line with a minimum of 25 3-point attempts.
- One of six players in program history to earn 100-career victories (105) and can set the program record if SDSU wins four more games by the end of the season.
- es, including a career-high 7 vs. Utah State (1/25).
- Seven 3-ptrs vs. Utah State (1/25) matches the program record for makes for a player coming off the bench.

| | 202 | Z-ZJ | UAIN | - וע | UAIV | IL JIAI | יווכו | LJ | | | | |
|---------------------|-----|------|------|------|------|---------|-------|----|-----|----|----|---|
| Opponent | GS | MP | FG | 3FG | FT | O-D-R | PF | TP | Α | TO | S | В |
| CAL STATE FULLERTON | | 16 | 1-1 | 1-1 | 3-3 | 0-1-1 | 2 | 6 | 1 | 0 | 0 | 0 |
| BRIGHAM YOUNG | | 16 | 0-1 | 0-1 | 0-0 | 1-1-2 | 3 | 0 | 1 | 0 | 0 | 0 |
| at Stanford | | 22 | 2-3 | 2-3 | 2-2 | 1-2-3 | 1 | 8 | 1 | 1 | 0 | 0 |
| vs. Ohio State | | 22 | 5-6 | 2-3 | 2-2 | 0-5-5 | 1 | 14 | 0 | 1 | 0 | 0 |
| vs. Arizona | | 21 | 1-2 | 0-1 | 0-0 | 0-1-1 | 0 | 2 | 0 | 0 | 1 | 0 |
| vs. Arkansas | | 16 | 0-1 | 0-1 | 2-2 | 0-2-2 | 1 | 2 | _1_ | 3 | 1_ | 0 |
| UC IRVINE | | 17 | 2-4 | 1-3 | 1-2 | 0-0-0 | 0 | 6 | 1 | 0 | 1 | 0 |
| OCCIDENTAL | | 18 | 7-11 | 6-9 | 0-0 | 1-0-1 | 0 | 20 | 1 | 0 | 0 | 0 |
| TROY | | 19 | 1-6 | 1-5 | 0-0 | 1-1-2 | 0 | 3 | 0 | 0 | 2 | 0 |
| vs. Saint Mary's | | 16 | 0-2 | 0-2 | 0-1 | 0-1-1 | 2 | 0 | 0 | 1 | 0 | 0 |
| KENNESAW STATE | | INJ | | | | | | | | | | _ |
| UC SAN DIEGO | | 17 | 2-6 | 2-5 | 0-0 | 0-2-2 | 1 | 6 | 0 | 0 | 0 | 0 |
| AIR FORCE | | 25 | 3-7 | 3-5 | 0-0 | 1-3-4 | _1_ | 9 | 0 | 1 | 1 | 0 |
| at UNLV | | 20 | 1-2 | 1-2 | 1-4 | 0-0-0 | 0 | 4 | 0 | 0 | 0 | 0 |
| at Wyoming | | 29 | 2-3 | 2-3 | 0-0 | 0-2-2 | 3 | 6 | 3 | 2 | 1_ | 0 |
| NEVADA | | 20 | 1-1 | 1-1 | 2-2 | 0-1-1 | 0 | 5 | _1_ | 2 | 0 | 0 |
| NEW MEXICO | | 21 | 4-6 | 3-5 | 2-2 | 1-2-3 | 1 | 13 | _1_ | 1 | 1 | 0 |
| at Colorado State | | 23 | 1-4 | 1-3 | 0-0 | 0-0-0 | 3 | 3 | 0 | 0 | 0 | 0 |
| at Air Force | | DNT | | | | | | | | | | _ |
| UTAH STATE | | 27 | 7-10 | 7-9 | 4-4 | 1-2-3 | 1 | 25 | _1_ | 2 | 0 | 0 |
| SAN JOSE STATE | | 25 | 1-5 | 1-4 | 0-0 | 0-0-0 | 0 | 3 | 0 | 0 | 0 | 0 |
| at Nevada | | | | | | | | | | | | _ |
| BOISE STATE | | | | | | | | | | | | |
| at Utah State | | | | | | | | | | | | _ |
| UNLV | | | | | | | | | | | | _ |
| at Fresno State | | | | | | | | | | | | _ |
| COLORADO STATE | | | | | | | | | | | | _ |
| at New Mexico | | | | | | | | | | | | |
| at Boise State | | | | | | | | | | | | _ |
| WYOMING | | | | | | | | | | | | _ |
| | | | | | | | | | | | | |

2022-23 GAME-RY-GAME STATISTICS

| MISCELLANEOUS STATS/SAN DIEGO STATE RECORD | | | | | | | | |
|--|--------------------|------------|-----------------|------------|--|--|--|--|
| 2022- | 23 Season Games | SDSU W/L | Career Games | SDSU W/L | | | | |
| Double-Figure Scoring | 4 | 3-1 | 13 | 11-2 | | | | |
| 15-Point Games | 2 | 2-0 | 2 | 2-0 | | | | |
| Led SDSU in Scoring Led SDSU in Rebounding | 2 | 2-0 1-0 | 3 | 3-0 2-0 | | | | |
| Led SDSU in Assists | i | 1-0 | 4 | 3-1 | | | | |
| Multiple Steals | 1 | 1-0 | 10 | 9-1 | | | | |
| Multiple 3-Pointers | 8 | 7-1 | 32 | 28-5 | | | | |
| One Turnover or Less | 15 | 12-3 | 115 | 90-25 | | | | |

| Consecutive Games | Current | Long |
|----------------------------|---------|------|
| Consecutive Games Played | 38 | 38* |
| Scoring A Point | 9 | 26 |
| One Turnover or Less | 1 | 22 |
| At Least One Three-Pointer | 9 | 9* |

| • | Has at least one 3 | 3-pointer in | 15-of-19 |) appec | ırances t | his season | and mu | ltiple [·] | threes in ei | ght of those | 15 | games |
|---|--------------------|--------------|----------|---------|-----------|------------|--------|---------------------|--------------|--------------|----|-------|
| | | | | | | | | | | | | |

| SEIK | O CARE | ER STATIS | STICS | | | | | | | | | | | | | | | | |
|-------------|--------|------------------|---------|------|---------|------|--------|------|----|-----|-----|------|-------|-----|----|----|----|-----|------|
| Year | G-GS | MinAvg. | FG-FGA | Pct. | 3P-3PA | Pct. | FT-FTA | Pct. | OR | DR | Reb | Avg. | PF-D | AT | TO | BS | ST | Pts | Avg. |
| 18-19 | 32-0 | 389-12.2 | 17-40 | .425 | 14-33 | .424 | 21-28 | .750 | 3 | 28 | 31 | 1.0 | 27-0 | 20 | 19 | 1 | 9 | 69 | 2.2 |
| 19-20 | 29-0 | 359-12.4 | 28-65 | .431 | 20-54 | .370 | 7-9 | .778 | 4 | 26 | 30 | 1.0 | 27-0 | 16 | 10 | 0 | 10 | 83 | 2.9 |
| 20-21 | 27-7 | 542-20.1 | 34-98 | .347 | 27-82 | .329 | 18-23 | .783 | 6 | 48 | 54 | 2.0 | 39-0 | 37 | 19 | 0 | 15 | 113 | 4.2 |
| 21-22 | 29-7 | 681-23.5 | 50-121 | .413 | 38-94 | .404 | 15-22 | .682 | 7 | 50 | 57 | 2.0 | 29-0 | 27 | 24 | 0 | 15 | 153 | 5.3 |
| 22-23 | 19-0 | 390-20.5 | 41-81 | .506 | 34-66 | .515 | 19-24 | .792 | 7 | 26 | 33 | 1.7 | 19-0 | 12 | 14 | 0 | 8 | 135 | 7.1 |
| TOTAL | 136-14 | 2361-17.4 | 170-405 | .420 | 133-329 | .404 | 80-106 | .755 | 27 | 178 | 205 | 1.5 | 141-0 | 112 | 86 | 1 | 57 | 553 | 4.1 |

19 vs. Kennesaw State (12/12/22) Season 20 at Wright State (3/3/22)* Career 20 vs. Cleveland State (2/26/22)* 20 at Northern Kentucky (2/4/22)*

Rebounds

6 vs. UC San Diego (12/20/22) Career 12 at West Virginia (11/9/21)* 12 at Milwaukee (2/20/21)* 12 vs. Cleveland State (2/5/21)*

<u>Assists</u>

2 at Air Force (1/21/23) 2 vs. Brigham Young (11/11/22) 2 vs. Cal State Fullerton (11/7/22) 4 at Robert Morris (2/11/22)* Career 4 vs. Michigan Dearborn (1/24/22)*

4 vs. Ohio Christian (1/7/22)* 4 vs. Cleveland State (3/9/21)* 4 vs. Northern Kentucky (3/8/21)*

Field Goals

8 vs. Kennesaw State (12/12/22) Career 8 vs. Kennesaw State (12/12/22)

Field Goals Attempted

13 vs. Kennesaw State (12/12/22) 14 vs. Purdue Fort Wayne (2/24/22)* Career 14 at Northern Kentucky (2/4/22)*

Three-Point Field Goals

4 vs. Occidental (12/2/22) Season 5 vs. Wright State (2/18/22)*

Three-Point FG Attempted

Season 9 vs. Occidental (12/2/22) 10 vs. IUPUI (3/1/22)*

Free Throws

7 at Air Force (1/21/23) Season 7 vs. Brigham Young (11/11/22) 11 at Robert Morris (2/13/21)* Career

Free Throws Attempted

8 vs. Brigham Young (11/11/22) Season 15 at Robert Morris (2/13/21)* Career

Steals

Season 3 at Colorado State (1/18/23) 3 vs. Brigham Young (11/11/22) 4 vs. IUPUI (3/1/22)* Career 4 vs. Purdue Fort Wayne (2/24/22)* 4 vs. Northern Kentucky (2/20/22)*

4 vs. Michigan Dearborn (1/24/22)*

4 vs. Youngstown State (3/2/21)* 4 at Robert Morris (2/13/21)* 4 vs. Detroit (2/23/21)*

Blocked Shots

2 vs. UC San Diego (12/20/22) 2 vs. UC San Diego (12/20/22) 2 vs. Cleveland State (3/9/21)* 2 at Milwaukee (2/20/21)*

2 vs. Youngstown State (1/16/21)* 2 vs. Wright State (1/2/21)*

Minutes Played 29:45 at Colorado State (1/18/23) Season 48 at Milwaukee (2/20/21) Career

* - at Oakland



MICAH PARRISH (MIKE-uh)

Opponent
CAL STATE FULLERTON

GUARD/FORWARD • 6-6 • 200 • JUNIOR - TR ROCHESTER. MICH. (RIVER ROUGE HIGH/OAKLAND UNIVERSITY)

SDSU Record: 17-4 (.810) MW Record: 8-1 (.889)

2021-22 Horizon League All-Defensive Team 2020-21

Horizon League All-Freshman Team, Three-Time Horizon League Freshman of the Week

2022-23 GAME-BY-GAME STATISTICS

MP FG 3FG FT O-D-R PF TP A TO S

21 1-3 1-1 2-2 0-0-0 0 5

Quick Hits

- First name pronounced MIKE-uh.
- A wing who can score from all three levels, plays Aztec-level defense and is an accomplished re-
- A starter in his last 57 appearances at Oakland.

As a Junior (2022-23 Season)

- Debuted as an Aztec vs. Cal State Fullerton (11/7) and finished with 5 points, two assists and a steal in just shy of 21 minutes.
- Scored 9 points at Stanford (11/15), where he knocked down multiple threes for the first time as an Aztec, and for the 19th time in his collegiate career.
- Has a sthen eason-best 15 pts. vs. Ohio State (11/21) on 6-of-8 FG (75.0 percent), the eighth time he has shot at least 75 percent with a minimum of four FGA & the first as an Aztec.
- Hit the game-winner against UC Irvine (11/29) when he drained a 3-pointer from the corner with 2 seconds left, putting the Aztecs up 71-69 to seal the win.
- In his first start as an Aztec, reached double figure scoring, 14 pts vs. Occidental (12/2), for the third time in the last five games.
- Set season-best in points (19), field goals (8) and matched a season-high with 13 field goal attempts (13) vs. Kennesaw State (12/12).
- Is the second Aztec (also: Winston Shepard) since at least 1999-00 to go scorless from the floor, but be successful on at least 7 free throws with out a miss (at Air Force, 1/21).

As a Sophomore at Oakland (2021-22 Season)

Horizon League Rankings: No. 6 in steals per game, No. 7 in free-throw percentage, No. 8 in steals, No. 8 in minutes per game, No. 9 in free throws, No. 15 in minutes

NCAA Rankings: No. 105 in steals per game, No. 115 in steals, No. 122 in minutes per game, No. 154 in free-throw percentage, No. 285 in free throws, No. 314 in minutes

- A starter in each of his 30 appearances.
- Reached double figure scoring in 19 games, including three times reaching a career high 20 points at Northern Kentucky (2/4), Cleveland State (2/26) and at Wright State (3/3).
- Recorded two double doubles 10 points and 12 rebounds at West Virginia (11/9) and 15 points and 11 rebounds at Bowling Green (12/7).
- Shot at least 40.0 percent in 17 contests and 50.0 percent or better in 12 games.
- His 179 rebounds were the second most on the squad.
- Totaled double digit rebounds in three contests: matching his career-high with 12 at West Virginia (11/9) and 11 each at Bowling Green (12/7) and at Wright State (2/5).
- Grabbed at least five boards in 20 games and the Golden Grizzlies were 14-6 in those contests.
- No. 3 among Golden Grizzlies in steals (51) and assists (43).
- Among 13 games with multiple assists, Oakland was 11-2 in those contests.
- His 1.15:1 steal to turnover ratio, would have ranked No. 2 on the 2021-22 Aztecs.
- Would have been the fourth player in the MW in 2021-22 to have scored 363 points, dished out 43 assists, and totaled 51 steals. Add in his 179 rebounds and he is one of two and the only one who will compete in the Mountain West in 2022-23.
- In games in which he had multiple steals. Oakland was 12-5, and he averaged 2.6 thefts per

| BRIGHAM YOUNG | 19 | 0-3 | 0-2 | 7-8 | 0-2-2 | 0 | 7 | 2 | 1 | 3 | 0 |
|-------------------|------|------|-----|-----|-------|---|----|---|---|---|----|
| at Stanford | 18 | 3-7 | 2-5 | 1-1 | 0-2-2 | 4 | 9 | 0 | 0 | 0 | 0 |
| vs. Ohio State | 23 | 6-8 | 3-5 | 0-1 | 0-5-5 | 1 | 15 | 1 | 0 | 0 | 0 |
| vs. Arizona | 25 | 4-7 | 2-5 | 0-0 | 0-4-4 | 2 | 10 | 0 | 2 | 1 | 0 |
| vs. Arkansas | 28 | 0-4 | 0-4 | 2-2 | 0-1-1 | 2 | 2 | 1 | 2 | 1 | 0 |
| UC IRVINE | 21 | 3-7 | 2-3 | 1-2 | 2-3-5 | 1 | 9 | 0 | 2 | 1 | 0 |
| OCCIDENTAL | * 25 | 5-11 | 4-9 | 0-1 | 0-2-2 | 0 | 14 | 0 | 2 | 1 | 0 |
| TROY | 14 | 0-4 | 0-2 | 0-0 | 0-2-2 | 1 | 0 | 0 | 2 | 1 | 0 |
| vs. Saint Mary's | 18 | 1-4 | 1-2 | 1-2 | 0-1-1 | 1 | 4 | 0 | 1 | 0 | 0 |
| KENNESAW STATE | 26 | 8-13 | 3-7 | 0-1 | 0-2-2 | 4 | 19 | 0 | 0 | 2 | 0 |
| UC SAN DIEGO | 21 | 2-6 | 1-3 | 0-0 | 2-4-6 | 2 | 5 | 0 | 1 | 1 | 2 |
| AIR FORCE | 12 | 1-3 | 1-3 | 3-3 | 0-1-1 | 2 | 6 | 0 | 2 | 0 | 0 |
| at UNLV | 18 | 2-5 | 0-2 | 0-0 | 2-3-5 | 1 | 4 | 1 | 2 | 2 | _1 |
| at Wyoming | 24 | 2-4 | 1-3 | 0-0 | 0-4-4 | 4 | 5 | 1 | 2 | 1 | _1 |
| NEVADA | 15 | 1-6 | 0-2 | 1-2 | 1-3-4 | 2 | 3 | 1 | 2 | 0 | _1 |
| NEW MEXICO | 20 | 3-8 | 0-4 | 3-4 | 2-2-4 | 1 | 9 | 0 | 1 | 0 | 0 |
| at Colorado State | 30 | 5-5 | 3-3 | 2-3 | 3-2-5 | 2 | 15 | 0 | 2 | 3 | 0 |
| at Air Force | 24 | 0-4 | 0-1 | 7-7 | 0-2-2 | 3 | 7 | 2 | 0 | 0 | 0 |
| UTAH STATE | 21 | 2-6 | 2-4 | 3-4 | 1-1-2 | 0 | 9 | 1 | 0 | 1 | 0 |
| SAN JOSE STATE | 20 | 1-2 | 0-0 | 0-0 | 1-2-4 | 2 | 2 | 1 | 1 | 1 | 0 |
| at Nevada | | | | | | | | | | | |
| BOISE STATE | | | | | | | | | | | |
| at Utah State | | | | | | | | | | | |
| UNLV | | | | | | | | | | | |
| at Fresno State | | | | | | | | | | | |
| COLORADO STATE | | | | | | | | | | | |
| at New Mexico | | | | | | | | | | | |
| at Boise State | | | | | | | | | | | |
| WYOMING | | | | | | | | | | | |
| | | | | | | | | | | | |

MISCELLANEOUS STATS/SAN DIEGO STATE & OAKLAND RECORD

| 2022- | 23 Season | | Career | |
|-------------------------|-----------|-----|--------|--------------|
| Category | Games | W/L | Games | SDSU/OAK W/L |
| Double-Figure Scoring | 5 | 4-1 | 38 | 21-17 |
| 15-Point Games | 3 | 3-0 | 19 | 10-9 |
| 10-Rebound Games | 0 | 0-0 | 5 | 0-5 |
| Double Doubles | 0 | 0-0 | 4 | 0-4 |
| | | | | |
| Led TEAM in Scoring | 1 | 1-0 | 5 | 4-1 |
| Led TEAM in Rebounding | 1 | 1-0 | 13 | 3-10 |
| Led TEAM in Assists | 1 | 1-0 | 4 | 3-1 |
| | | | | |
| Multiple Three-Pointers | 8 | 7-1 | 26 | 16-10 |
| One Turnover or Less | 10 | 8-2 | 43 | 23-20 |
| | | | | |

| Consecutive Games | Current | Lond |
|--------------------------|---------|------|
| Consecutive Games Played | 40 | 40 |
| Scoring A Point | 12 | 58 |
| One Turnover or Less | 5 | 5' |

^{* -} Denotes an active streat

As a Freshman at Oakland (2020-21 Season)

Horizon League Rankings: No. 1 in steals, No. 3 in steals per game, No. 9 in minutes, No. 10 in offensive rebounds, No. 11 in rebounds, No. 14 in double doubles NCAA Rankings: No. 34 in steals, No. 82 in steals per game, No. 137 in offensive rebounds, No. 186 in rebounds, No. 212 in minutes, No. 333 in double doubles

- Made his college debut at Xavier (11/25) grabbing eight rebounds, dishing out an assist and having three steals with two points.
- Among 29 appearances, earned a starting assignment in each of the last 27 games.
- Shot over 40.0 percent in 21 games, over 50.0 percent in 19, over 60.0 percent in 15 and 70.0 percent or higher in nine.
- Reached double figure scoring in 14 games, including a season-high 18 points on two occasions: at Detroit (12/26) and at Robert Morris (2/13).

- In his last four games, is averaging 8.3 pts on .471 shooting (8-of-17), with more than half his field goals coming from the bonus distance and is 12-of-14 (.857) from the line.
- In eight games as an Aztec, in which he's hit multiple 3-pointers, the team is 7-1 and he is averaging 12.5 points & shooting 51.2 percent (21-of-41) from beyond the arc..
- In five true road games this year, is averaging 8.0 pts on 48.0 percent shooting (12-of-25), including 42.9 percent from the bonus distance (6-of-14).
- In nine games this season in which he has grabbed at least four rebounds, the Aztecs are 8-2.
- In 12 home games this season, is averaging 7.3 points, 2.8 rebounds and 0.6 assists & 51.8 percent of his buckets (14-of-27) are from the bonus distance.

| PARE | RISH C | AREER STA | ATISTICS | | | | | | | | | | | | | | * - at | 0akland | |
|--------|--------|------------|----------|------|--------|------|---------|------|-----|-----|-----|------|-------|----|-----|----|--------|---------|------|
| Year | G-GS | MinAvg. | FG-FGA | Pct. | 3P-3PA | Pct. | FT-FTA | Pct. | OR | DR | Reb | Avg. | PF-D | AT | TO | BS | ST | Pts | Avg. |
| 20-21* | 29-27 | 842-29.0 | 93-169 | .550 | 15-43 | .349 | 53-75 | .707 | 69 | 98 | 167 | 5.8 | 79-3 | 33 | 32 | 15 | 50 | 254 | 8.8 |
| 21-22* | 30-30 | 1030-34.3 | 114-259 | .440 | 47-133 | .353 | 88-110 | .800 | 50 | 129 | 179 | 6.0 | 74-3 | 43 | 56 | 7 | 51 | 363 | 12.1 |
| 22-23 | 21-1 | 447-21.3 | 50-120 | .417 | 26-70 | .371 | 33-43 | .767 | 14 | 49 | 63 | 3.0 | 35-0 | 13 | 26 | 5 | 20 | 159 | 7.6 |
| TOTAL | 80-58 | 2,312-28.9 | 257-548 | .469 | 88-246 | .358 | 174-228 | .763 | 133 | 276 | 409 | 5.1 | 188-6 | 89 | 114 | 27 | 121 | 776 | 9.7 |

Points

Season 3 vs. Occidental (12/2/22) Career 3 vs. Occidental (12/2/22)

Rebounds

Season 2 vs. Occidental (12/2/22) Career 2 vs. Occidental (12/2/22)

Assists

Season 2 vs. Kennesaw State (12/12/22)
Career 2 vs. Kennesaw State (12/12/22)

Field Goals

| Season | 1 vs. Occidental (12/2/22) | Career | 1 vs. Occidental (12/2/22) |

1 vs. New Mexico (1/31/22) 1 vs. UNLV (1/24/22)

1 vs. San Jose State (2/8/21) 1 vs. Wyoming (1/28/21)

1 vs. Texas Southern (11/5/19)

Field Goals Attempted

Season 4 vs. Occidental (12/2/22) Career 4 vs. Occidental (12/2/22)

Three-Point Field Goals

 Season
 1 vs. Occidental (12/2/22)

 Career
 1 vs. Occidental (12/2/22)

Three-Point FG Attempted

Season 2 vs. Occidental (12/2/22) Career 2 vs. Occidental (12/2/22)

Free Throws

Season

Career 1 vs. Cal Poly (12/28/19)

Free Throws Attempted

Season

Career 2 vs. Cal Poly (12/28/19)

Steals

Season Career

1 vs. Occidental (12/2/22) 1 vs. Occidental (12/2/22)

1 vs. UNLV (1/24/22)

1 vs. San Jose State (2/8/21) 1 vs. Wyoming (1/30/21)

1 at Air Force (1/22/21) 1 vs. Texas Southern (11/5/19)

Blocked Shots

Season Career

Minutes Played

Season 11:13 vs. Occidental (12/2/22) Career 11:13 vs. Occidental (12/2/22)



4 • JARED BARNETT

GUARD ● 6-1 ● 155 ● SENIOR - SQ PLAYA VISTA, CALIF. (WESTCHESTER HIGH)

SDSU Record: 29-1 (.967) MW Record: 15-0 (1.000)

2020-21
Mountain West Scholar-Athlete, Academic All-Mountain West

Quick Hits

A non-scholarship player who has appeared in 30 games in his three seasons as an Aztec.

As A Senior (2022-23 Season)

- Had a rebound and an assist, both matching a career-high, vs. Cal State Fullerton (11/7).
- Sank a 3-pointer and grabbed two rebounds in a career-high 11 minutes vs. Occidental (12/2).
- Dished out a career-high two assists vs. Kennesaw State (12/12).

As A Junior (2021-22 Season)

- Made eight appearances all off the bench, with his season debut coming vs. Georgetown (11/25).
- Saw a career-high 18 minutes of action, including a season-high 3:13 vs. New Mexico (1/31).
- Scored buckets against UNLV (1/24) and New Mexico (1/31) matching a career high.
- Snatched his first offensive board vs. UNLY (1/24) and had a defensive rebound vs. Colorado State (1/8).
- Lone assists came vs. New Mexico (1/31) and had a steal vs. UNLV (1/34).

As A Sophomore (2020-21 Season)

- Made his season debut vs. UC Irvine (11/27) and grabbed his first collegiate rebound.
- In a season-high 3:44 of action vs. St. Katherine (12/2) picked up his first assist and attempted his first shot of the season.
- Grabbed his first steal of the year at Air Force (1/22).
- Sank his first bucket of the season vs. Wyoming (1/28).
- Had an assist & a steal vs. Wyoming (1/30).
- Scored his second bucket of the year vs. San Jose State (2/8) and added a steal and rebound in the game.
- Totaled one assist vs. Syracuse in the NCAA Tournament (3/19).

As A Freshman (2019-20 Season)

- Made his collegiate debut vs. Texas Southern (11/5).
- Averaged 0.3 points, 0.2 assists, 0.1 steals in 1.6 minutes per game.
- Went 1-of-6 from the floor (16.7 percent) and 1-of-2 from the free throw line (50.0 percent).
- Bucket came vs. Texas Southern where he also picked up his steal.
- Free throw was hit against Cal Poly (12/28), where he also recorded his first collegiate assist.
- Second assist came versus New Mexico (2/11).
- Saw a season-high four minutes of floor time against San Diego Christian (12/18).
- Appeared in a season-high three consecutive games, from 12/18 (vs. San Diego Christian) to 12/28 (vs. Cal Poly).

High School

- A 2019 graduate of Westchester High School in Los Angeles, Calif.
- Earned second-team All-Western League honors as a senior after averaging 13.0 points, 6.0 assists and 3.0 rebounds per game.
- Helped guide the Comets to a 24-5 record and a berth in the Los Angeles City Section finals in 2018-19.
- Was named to the academic honor roll in each of his four years.
- Also competed in track and field

| | 2022-23 | GAM | E-BY- | GAN | IE STAT | ISTI | CS | | | | |
|---------------------|---------|-----|-------|-----|---------|------|----|---|----|---|---|
| Opponent | GS MP | FG | 3FG | FT | O-D-R | PF | TP | Α | TO | S | В |
| CAL STATE FULLERTON | 4 | 0-0 | 0-0 | 0-0 | 0-1-1 | 0 | 0 | 1 | 2 | 0 | 0 |
| BRIGHAM YOUNG | DNP | | | | | | | | | | _ |
| at Stanford | DNP | | | | | | | | | | _ |
| vs. Ohio State | DNP | | | | | | | | | | |
| vs. Arizona | DNP | | | | | | | | | | |
| vs. Arkansas | DNP | | | | | | | | | | |
| UC IRVINE | DNP | | | | | | | | | | _ |
| OCCIDENTAL | 11_ | 1-4 | 1-2 | 0-0 | 1-1-2 | 1 | 3 | 0 | 1 | 1 | 0 |
| TROY | DNP | | | | | | | | | | |
| vs. Saint Mary's | DNP | | | | | | | | | | |
| KENNESAW STATE | 5 | 0-1 | 0-0 | 0-0 | 0-0-0 | 1 | 0 | 2 | 1 | 0 | 0 |
| UC SAN DIEGO | DNP | | | | | | | | | | _ |
| AIR FORCE | DNP | | | | | | | | | | _ |
| at UNLV | INJ | | | | | | | | | | |
| at Wyoming | INJ | | | | | | | | | | |
| NEVADA | INJ | | | | | | | | | | |
| NEW MEXICO | INJ | | | | | | | | | | _ |
| at Colorado State | DNP | | | | | | | | | | _ |
| at Air Force | DNP | | | | | | | | | | |
| UTAH STATE | DNP | | | | | | | | | | |
| SAN JOSE STATE | 1 | 0-0 | 0-0 | 0-0 | 0-0-0 | 0 | 0 | 0 | 0 | 0 | 0 |
| at Nevada | | | | | | | | | | | _ |
| BOISE STATE | | | | | | | | | | | _ |
| at Utah State | | | | | | | | | | | |
| UNLV | | | | | | | | | | | |
| at Fresno State | | | | | | | | | | | _ |
| COLORADO STATE | | | | | | | | | | | _ |
| at New Mexico | | | | | | | | | | | _ |
| at Boise State | | | | | | | | | | | _ |
| WYOMING | | | | | | | | | | | |
| | | | | | | | | | | | |

| MISCELLANEOUS STATS/SAN DIEGO STATE RECORD | | | | | | | | | | | | |
|--|-----------|----------|--------|----------|--|--|--|--|--|--|--|--|
| 2022- | 23 Season | | Career | | | | | | | | | |
| Category | Games | SDSU W/L | Games | SDSU W/L | | | | | | | | |
| Double-Figure Scoring | 0 | 0-0 | 0 | 0-0 | | | | | | | | |
| 15-Point Games | 0 | 0-0 | 0 | 0-0 | | | | | | | | |
| | | | | | | | | | | | | |
| Led SDSU in Scoring | 0 | 0-0 | 0 | 0-0 | | | | | | | | |
| Led SDSU in Rebounding | 0 | 0-0 | 0 | 0-0 | | | | | | | | |
| Led SDSU in Assists | 0 | 0-0 | 0 | 0-0 | | | | | | | | |
| | | | | | | | | | | | | |
| Multiple Three-Pointers | 0 | 0-0 | 0 | 0-0 | | | | | | | | |
| One Turnover or Less | 3 | 3-0 | 29 | 28-1 | | | | | | | | |

| Current | Long |
|---------|------|
| 1 | |
| 30 | 30° |
| - | 7 |
| - | 1 |
| 3 | 27 |
| | 1 |

^{* -} Denotes an active streak

| DADN | ICTT | CADEED | CTATICE | ri <i>c</i> c |
|------|------|----------|---------|---------------|
| DAKN | IEII | CAREER S | ICIIAIC | IIC) |

| Year | G-GS | MinAvg. | FG-FGA | Pct. | 3P-3PA | Pct. | FT-FTA | Pct. | OR | DR | Reb | Avg. | PF-D | AT | TO | BS | ST | Pts | Avg. |
|-------|------|---------|--------|------|--------|------|--------|------|----|----|-----|------|------|----|----|----|----|-----|------|
| 19-20 | 10-0 | 16-1.6 | 1-6 | .167 | 0-1 | .000 | 1-2 | .500 | 0 | 0 | 0 | 0.0 | 5-0 | 2 | 2 | 0 | 1 | 3 | 0.3 |
| 20-21 | 8-0 | 17-2.1 | 2-3 | .667 | 0-0 | .000 | 0-0 | .000 | 0 | 2 | 2 | 0.3 | 1-0 | 4 | 3 | 0 | 3 | 4 | 0.5 |
| 21-22 | 8-0 | 18-2.3 | 2-4 | .500 | 0-0 | .000 | 0-0 | .000 | 1 | 1 | 2 | 0.3 | 0-0 | 1 | 1 | 0 | 1 | 4 | 0.5 |
| 22-23 | 4-0 | 21-5.3 | 1-5 | .200 | 1-2 | .500 | 0-0 | .000 | 1 | 2 | 3 | 0.8 | 2-0 | 3 | 4 | 0 | 1 | 3 | 0.8 |
| TOTAL | 30-0 | 72-2.4 | 6-18 | .333 | 1-3 | .333 | 1-2 | .500 | 2 | 5 | 7 | 0.2 | 8-0 | 10 | 10 | 0 | 6 | 14 | 0.5 |

23 at Wyoming (1/7/23) Season Career 23 at Wyoming (1/7/23)

Rebounds

4 vs. Occidental (12/2/22) 4 vs. UC Irvine (11/29/22) Career 6 vs. Creighton (3/17/22)

6 vs. New Mexico (1/31/22) 6 vs. Colorado State (1/8/22)

Assists

6 at Stanford (11/15/22) 6 vs. Cal State Fullerton (11/7/22) 6 at Stanford (11/15/22) Career

6 vs. Cal State Fullerton (11/7/22) 6 vs. Wyoming (1/28/21)

Field Goals

8 at Wyoming (1/7/23) 8 at Wyoming (1/7/23) Career

Field Goals Attempted

15 at Wyoming (1/7/23) Senson 1 15 at Wyoming (1/7/23)

Three-Point Field Goals

5 at Wyoming (1/7/23) Season 5 at Wyoming (1/7/23) Career

Three-Point FG Attempted

11 at Wyoming (1/7/23) Career 11 at Wyoming (1/7/23)

Free Throws

5 vs. Saint Mary's (12/10/22) Season Career 5 vs. Saint Mary's (12/10/22) 5 vs. UC Riverside (11/9/21) 5 vs. Nevada (3/12/21)

Free Throws Attempted

8 vs. Saint Mary's (12/10/22) Season 8 vs. Saint Mary's (12/10/22) Career

Steals

Season

6 vs. Brigham Young (11/11/22) Season Career 6 vs. Brigham Young (11/11/22)

1 vs. UC Irvine (11/29/22) 1 at Stanford (11/15/22) 1 vs. UC Irvine (11/29/22) 1 at Stanford (11/15/22) 1 at Utah State (1/26/22) 1 vs. Boise State (1/22/22)

1 vs. Colorado State (1/8/22) 1 vs. Long Beach State (11/30/21) 1 vs. Pepperdine (12/6/20)

Minutes Played 33:51 at Colorado State (1/18/23) Season 1 35:16 at San Jose State (2/9/22)

LAMONT BUTLER

GUARD • 6-2 • 195 • JUNIOR - 2L MORENO VALLEY, CALIF. (RIVERSIDE POLY HIGH)

SDSU Record: 59-17 (.773) MW Record: 34-8 (.810)

2021-22 Mountain West All-Defensive Team

Paycom Wooden Legacy All-Tournament Team 2020-21

Mountain West Scholar-Athlete, Academic All-Mountain West

2022 22 CAME DV CAME CTATISTICS

Quick Hits

- A physical guard who can score from all three levels and is an elite defender.
- Was the only Aztec true freshman (2020-21) to start back-to-back games since Nathan Mensah on March 15 & 16, 2019 and is just the third freshman in the last five seasons to start a game for SDSU (Matt Mitchell & Nathan Mensah).
- Is the 25th Aztec since the start of the 1999-00 season to finish a game with a 6:1 assists-to-turnover ratio (vs. Cal State Fullerton - 11/7/22) and if you include his 4 steals, he is one of two SDSU players, and the first since Deandre Moore vs. Wyoming on 3/1/01.
- Since the start of the Dutcher/Fisher era (1999-00) is just the second Aztec to have four steals & a 6:1 assist-to-turnover ratio in a game (also Deandre Moore vs. Wyoming on March 1, 2001). He did it in the season opener vs. Cal State Fullerton (11/7).

As a Junior (2022-23 Season)

MW Rankings: No. 5 in steals

NCAA Rankings: No. 100 in steals per game

- Scored 11 pts vs. Cal State Fullerton (11/7) with three boards and a game-high 6 assists & 1 turnover and four steals. Since the start of the Dutcher/Fisher era (1999-00) he is just the second Aztec to have four steals and a 6:1 assist-to-turnover ratio in a game (also Deandre Moore vs. Wyoming on March 1, 2001).
- Back-to-back double digit scoring games for the first time this season, at Stanford (11/15) & vs. Ohio State (11/21), incl. a season-best 15 pts. vs. Ohio State, where he matched a career-high
- Set a career-high with 23 points at Wyoming (1/7) with a career-best five 3-pointers and overall eight made field goals.

As a Sophomore (2021-22 Season)

MW Rankings: No. 2 in steals

NCAA Rankings: No. 104 in steals per game, No. 191 in steals

- In the first seven games, averaged 9.7 points on 45.8 percent shooting (22-of-48), 47.1 percent from distance (8-of-17) and 72.7 percent from the line (16-of-22), 2.1 rebounds and 2.0 assists, before a wrist injury sidelined him for 40 days.
- Led the team and was second in the Mountain West in steals (46).
- Scored a career-best 16 points (6-of-6 FG & 3-of-3 3FG) vs. Georgetown in the semifinal of the Paycom Wooden Legacy (the first SDSU player in 26 seasons to post a perfect night shooting from the field with at least six field goal attempts and at least three 3-point field goal attempts).

As A Freshman (2020-21 Season)

- Is the only player, regardless of class, to compile at least 13 points & five steals off the bench (at Utah State on 1/16/21) for SDSU in the last 26 years.
- Combine his 13 pts & 5 steals at Utah State & he is just the third San Diego State true freshman to have at least that many points and steals in a game since the start of the 1996-97 season (Kyle Spain & Richie Williams in 2005-06).
- His 13 pts at Utah State (1/16) are the most by a San Diego State true freshman since Matt Mitchell scored 17 points at Air Force on Feb. 21, 2018.

| | 2022 | 2-23 | GAM | F-RI- | GAM | IF 21A11 | 211 | (2 | | | | |
|---------------------|------|------|------|-------|-----|----------|-----|-----|---|-----|---|----|
| Opponent | GS | MP | FG | 3FG | FT | O-D-R | PF | TP | Α | TO | S | В |
| CAL STATE FULLERTON | * | 23 | 5-10 | 1-4 | 0-0 | 0-3-3 | 3 | -11 | 6 | 1 | 4 | 0 |
| BRIGHAM YOUNG | * | 23 | 2-4 | 1-2 | 0-0 | 0-2-2 | 4 | 5 | 4 | 4 | 6 | 0 |
| at Stanford | * | 28 | 3-5 | 2-3 | 3-4 | 0-0-0 | 1 | -11 | 6 | 0 | 1 | _1 |
| vs. Ohio State | * | 31 | 6-12 | 1-3 | 2-2 | 0-2-2 | 2 | 15 | 3 | 0 | 1 | 0 |
| vs. Arizona | * | 25 | 2-8 | 0-2 | 0-0 | 0-0-0 | 4 | 4 | 1 | 5 | 1 | 0 |
| vs. Arkansas | * | 22 | 3-9 | 0-1 | 3-5 | 0-2-2 | 2 | 9 | 0 | 3 | 1 | 0 |
| UC IRVINE | * | 30 | 3-7 | 0-3 | 0-0 | 0-4-4 | 4 | 6 | 4 | _1_ | 3 | _1 |
| OCCIDENTAL | * | 17 | 3-5 | 2-3 | 1-2 | 1-3-4 | 0 | 9 | 3 | _1_ | 0 | 0 |
| TROY | * | 22 | 0-6 | 1-4 | 0-0 | 0-2-2 | 3 | 5 | 3 | 2 | 2 | 0 |
| vs. Saint Mary's | * | 30 | 3-7 | 0-1 | 5-8 | 0-3-3 | 2 | 11 | 2 | 0 | 1 | 0 |
| KENNESAW STATE | * | 23 | 4-7 | 1-2 | 0-2 | 0-1-1 | 4 | 9 | 3 | 2 | 4 | 0 |
| UC SAN DIEGO | * | 24 | 2-8 | 1-3 | 0-0 | 0-3-3 | 3 | 5 | 3 | 2 | 1 | 0 |
| AIR FORCE | * | 21 | 3-6 | 0-2 | 0-0 | 0-2-2 | 2 | 6 | 2 | 4 | 2 | 0 |
| at UNLV | * | 15 | 4-5 | 1-1 | 0-0 | 0-0-0 | 4 | 9 | 0 | 2 | 0 | 0 |
| at Wyoming | * | 28 | 5-15 | 5-11 | 2-2 | 1-1-2 | 2 | 23 | 2 | 0 | 1 | 0 |
| NEVADA | * | 31 | 5-9 | 2-5 | 3-4 | 0-2-2 | 4 | 15 | 4 | 4 | 2 | 0 |
| NEW MEXICO | * | 26 | 3-9 | 1-5 | 2-2 | 0-1-1 | 3 | 9 | 4 | 3 | 2 | 0 |
| at Colorado State | * | 34 | 7-14 | 2-4 | 3-4 | 0-2-2 | 2 | 19 | 2 | _1_ | 2 | 0 |
| at Air Force | * | 32 | 3-11 | 1-4 | 4-4 | 1-2-3 | 3 | -11 | 0 | 2 | 0 | 0 |
| UTAH STATE | * | 24 | 2-5 | 2-2 | 2-2 | 0-2-2 | 3 | 8 | 4 | 3 | 2 | 0 |
| SAN JOSE STATE | * | 27 | 3-7 | 1-3 | 1-3 | 0-3-3 | 4 | 8 | 5 | 0 | 1 | 0 |
| at Nevada | | | | | | | | | | | | _ |
| BOISE STATE | | | | | | | | | | | | _ |
| at Utah State | | | | | | | | | | | | |
| UNLV | | | | | | | | | | | | _ |
| at Fresno State | | | | | | | | | | | | |
| COLORADO STATE | | | | | | | | | | | | |
| at New Mexico | | | | | | | | | | | | |
| at Boise State | | | | | | | | | | | | |
| WYOMING | | | | | | | | | | | | _ |
| | | | | | | | | | | | | |

MISCELLANEOUS STATS/SAN DIEGO STATE RECORD

| 2022- | 23 Season | Career | | | | | | | |
|-------------------------|-----------|----------|-------|----------|--|--|--|--|--|
| Category | Games | SDSU W/L | Games | SDSU W/L | | | | | |
| Double-Figure Scoring | 8 | 7-1 | 20 | 16-4 | | | | | |
| 15-Point Games | 4 | 4-0 | 6 | 5-1 | | | | | |
| | | | | | | | | | |
| Led SDSU in Scoring | 2 | 2-0 | 4 | 3-1 | | | | | |
| Led SDSU in Rebounding | 0 | 0-0 | 0 | 0-0 | | | | | |
| Led SDSU in Assists | 5 | 5-0 | 13 | 12-1 | | | | | |
| | | | | | | | | | |
| Multiple Three-Pointers | 6 | 6-0 | 13 | 10-3 | | | | | |
| Multiple Steals | 9 | 8-1 | 29 | 25-4 | | | | | |
| One Turnover or Less | 9 | 8-1 | 41 | 34-7 | | | | | |
| | | | | | | | | | |

| Consecutive Games | Current | Lond |
|--------------------------|---------|------|
| Consecutive Games Played | 41 | 41 |
| Scoring A Point | 26 | 32 |
| One Turnover or Less | 1 | |

^{* -} Denotes an active streak

- In the last seven games averaging 13.3 pts on 31-of-70 (44.3 percent) shooting from the floor, with 3.0 assists, and 2.1 rebounds.
- The team is 59-17 in games in which he has played, and is 37-11 in his starts where he is averaging 8.4 points, 2.2 rebounds & 2.6 assists.
- His 10 assists in the first two games of 2022-23 equal the best two game total in his collegiate career and he then equaled it in the second and third games of the campaign.
- In MW games this year, is averaging 12.0 pts. on 38-of-81 (46.9 percent) from the field, 15-of-37 (40.5 percent) from beyond the arc and 17-of-21 (81.0 percent) from the line. In games in which he has one or fewer turnovers San Diego State has a 34-7 record & in games in which he has started and recorded one or fewer turnovers, SDSU is 16-5.
- Has totaled 12 games of three or more steals and in those contests San Diego State has an 11-1 record.
- In his first two seasons, scored in double figures in 21.8 percent of his games (12-of-55), this season he has done it in 48.1 percent of his games (8-of-21).
- SDSU is undefeated in the 11 games this season (11-0) in which he has shot at least 50.0 percent and for his career the Aztecs are 27-4 when he makes at least half of his field
- In MW road games in 2022-23, is averaging 15.5 points and is shooting 48.9 percent (22-of-45), including 45.0 from long range (9-of-20).
- In MW home games in 2022-23, is averaging 9.2 points and is shooting 44.4 percent (16-of-36), and 35.3 percent from long range (6-of-17).

RIITIFR CARFFR STATISTICS

| POIL | FIX AV | KELK JIAI | 131163 | | | | | | | | | | | | | | | | |
|-------|--------|------------|---------|------|--------|------|--------|------|----|-----|-----|------|-------|-----|-----|----|-----|-----|------|
| Year | G-GS | MinAvg. | FG-FGA | Pct. | 3P-3PA | Pct. | FT-FTA | Pct. | OR | DR | Reb | Avg. | PF-D | AT | TO | BS | ST | Pts | Avg. |
| 20-21 | 28-2 | 349-12.4 | 40-101 | .396 | 9-31 | .290 | 32-48 | .667 | 5 | 43 | 48 | 1.7 | 49-1 | 43 | 35 | 1 | 24 | 121 | 4.3 |
| 21-22 | 27-25 | 685-25.4 | 70-179 | .391 | 23-70 | .329 | 34-44 | .773 | 11 | 46 | 57 | 2.1 | 67-1 | 57 | 53 | 4 | 46 | 197 | 7.3 |
| 22-23 | 21-21 | 534-25.4 | 76-169 | .450 | 25-68 | .368 | 31-44 | .705 | 3 | 40 | 43 | 2.0 | 59-0 | 61 | 40 | 2 | 37 | 208 | 9.9 |
| TOTAL | 76-48 | 1.567-20.6 | 186-449 | .414 | 57-169 | .337 | 97-136 | .713 | 19 | 129 | 148 | 1.9 | 175-2 | 161 | 128 | 7 | 107 | 526 | 6.9 |

Points

Season 8 vs. Occidental (12/2/22)

Rebounds Season

3 vs. Occidental (12/2/22)

Assists

Season 1 vs. Occidental (12/2/22)

Field Goals

Season 3 vs. Occidental (12/2/22)

Field Goals Attempted

on 5 vs. Occidental (12/2/22)

Three-Point Field Goals

Concer

Three-Point FG Attempted

Carcon

Jeuson

Free Throws

Season 2 vs. Occidental (12/2/22)

Free Throws Attempted

ason 2 vs. Occidental (12/2/22)

Steals

Season

Blocked Shots

Season 1 vs. Occidental (12/2/22)

Minutes Played

Season 13:54 vs. Occidental (12/2/22)



11 • DEMARSHAY JOHNSON JR.

FORWARD ● 6-10 ● 235 ● REDSHIRT FRESHMAN - HS OAKLAND, CALIF. (SALESIAN COLLEGE PREP)

SDSU Record: 3-0 (1.000) MW Record: 0-0

Quick Hits

 In four high school seasons, led his team to a 101-12 record, including a 37-0 mark in Tri-County Athletic League (TCAL) play.

As A Sophomore (2022-23 Season)

- Appeared in his first game as an Aztec playing 4 minutes vs. Cal State Fullerton (11/7).
- Scored a season-high eight points in the win over Occidental (12/2), also added 3 rebs, a block

As A Freshman (2021-22 Season)

Utilized his redshirt season.

High School

- A 2021 graduate of Salesian College Prep in Richmond, California.
- A three-star recruit according to Rivals and 247Sports, who also had him rated as the No. 27
 center in the nation.
- The program won three TCAL championships and back-to-back (2017-18 & 2018-19) CIF North Coast Section Division III titles.
- As a sophomore earned honorable mention All-TCAL distinction as Salesian went 31-1, including 10-0 in league play.
- As a junior (2019-20) Salesian posted a 25-7 record, were TCAL champions with a 10-0 mark, and reached the semifinals of the CIF North Coast Section Open Division playoffs.
- In each of his first three years, Salesian finished the season nationally ranked No. 16 (2017-18),
 No. 14 (2018-19) and No. 31 (2019-20) according to maxpreps.com.
- No. 14 (2018-19) and No. 31 (2019-20) according to maxpreps.com.
 Selected San Diego State among offers from UNLY, Pepperdine, and Cal Poly among others.

| | 2022 | -23 | GAM | E-BY- | GAN | ie stat | ISTI | CS | | | | |
|---------------------|------|-----|-----|-------|-----|---------|------|----|---|-----|---|----|
| Opponent | GS | MP | FG | 3FG | FT | O-D-R | PF | TP | Α | TO | S | В |
| CAL STATE FULLERTON | | 4 | 0-0 | 0-0 | 0-0 | 0-0-0 | 1 | 0 | 0 | 0 | 0 | 0 |
| BRIGHAM YOUNG | | DNP | | | | | | | | | | |
| at Stanford | | DNP | | | | | | | | | | _ |
| vs. Ohio State | | DNP | | | | | | | | | | |
| vs. Arizona | | DNP | | | | | | | | | | |
| vs. Arkansas | | DNP | | | | | | | | | | _ |
| UC IRVINE | | DNP | | | | | | | | | | _ |
| OCCIDENTAL | | 14 | 3-5 | 0-0 | 2-2 | 1-2-3 | 0 | 8 | 1 | _1_ | 0 | _1 |
| TROY | | DNP | | | | | | | | | | |
| vs. Saint Mary's | | DNP | | | | | | | | | | |
| KENNESAW STATE | | 6 | 0-0 | 0-0 | 0-0 | 0-1-1 | 0 | 0 | 0 | 2 | 0 | 0 |
| UC SAN DIEGO | | DNP | | | | | | | | | | _ |
| AIR FORCE | | DNP | | | | | | | | | | _ |
| at UNLV | | DNP | | | | | | | | | | _ |
| at Wyoming | | DND | | | | | | | | | | |
| NEVADA | | DNP | | | | | | | | | | _ |
| NEW MEXICO | | DNP | | | | | | | | | | _ |
| at Colorado State | | DNP | | | | | | | | | | _ |
| at Air Force | | DNP | | | | | | | | | | |
| UTAH STATE | | DNP | | | | | | | | | | |
| SAN JOSE STATE | | DNP | | | | | | | | | | |
| at Nevada | | | | | | | | | | | | |
| BOISE STATE | | | | | | | | | | | | _ |
| at Utah State | | | | | | | | | | | | |
| UNLV | | | | | | | | | | | | |
| at Fresno State | | | | | | | | | | | | |
| COLORADO STATE | | | | | | | | | | | | _ |
| at New Mexico | | | | | | | | | | | | _ |
| at Boise State | | | | | | | | | | | | _ |
| WYOMING | | | | | | | | | | | | _ |
| | | | | | | | | | | | | |

| MISCELLANEOUS S | TATS/SAN | DIEGO STATE R | ECORD | |
|------------------------------|--------------------|---------------|-----------------|----------|
| 2022-2 Category | 23 Season Games | SDSU W/L | Career Games | SDSU W/L |
| Double-Figure Scoring | 0 | 0-0 | 0 | 0-0 |
| 15-Point Games | 0 | 0-0 | 0 | 0-0 |
| Double Figure Rebounds | 0 | 0-0 | 0 | 0-0 |
| | | | | |
| Led SDSU in Scoring | 0 | 0-0 | 0 | 0-0 |
| Led SDSU in Rebounding | 0 | 0-0 | 0 | 0-0 |
| Led SDSU in Assists | 0 | 0-0 | 0 | 0-0 |
| | | | | |
| Multiple Blocked Shots | 0 | 0-0 | 0 | 0-0 |
| One Turnover or Less | 2 | 2-0 | 2 | 2-0 |
| | | | | |
| Consecutive Games | Current | Long | | |
| Consecutive Games Played | | ĭ | | |
| Without Fouling Out | 3 | 3* | | |
| Scoring A Point | - | 1 | | |
| At Least One Three-Pointer | | | | |
| One Turnover or Less | | 1 | | |
| * - Denotes an active streak | | | | |
| | | | | |

JOHNSON JR. CAREER STATISTICS

| | | 7110 471111 | 1 0 17 11 10 | | | | | | | | | | | | | | | | |
|-------|------|-------------|--------------|------|--------|------|--------|-------|----|----|-----|------|------|----|----|----|----|-----|------|
| Year | G-GS | MinAvg. | FG-FGA | Pct. | 3P-3PA | Pct. | FT-FTA | Pct. | OR | DR | Reb | Avg. | PF-D | ΑT | TO | BS | ST | Pts | Avg. |
| 22-23 | 3-0 | 24-8.0 | 3-5 | .600 | 0-0 | .000 | 2-2 | 1.000 | 1 | 3 | 4 | 1.3 | 1-0 | 1 | 3 | 1 | 0 | 8 | 2.7 |

21 at UNLV (12/31/22) Season 21 vs. Arizona (11/22/22) 21 vs. Brigham Young (11/11/22) Career 39 vs. Abilene Christian (3/11/22)*

Rebounds

6 at UNLV (12/31/22) Season Career 8 vs. Utah Valley (1/12/22)*

Assists

6 at Colorado State (1/18/23) Season 6 at Stanford (11/15/22) Career 13 vs. Portland (12/30/20)*

Field Goals

6 vs. UC San Diego (12/20/22) 6 vs. Arizona (11/22/22) 6 vs. Brigham Young (11/11/22) 6 vs. Cal State Fullerton (11/7/22) 12 vs. UC San Diego (12/12/21)*

Career

Field Goals Attempted 16 vs. Arizona (11/22/22) Season 24 at Long Beach State (12/6/20)*

Three-Point Field Goals

4 at UNLV (12/31/22) 4 vs. UC San Diego (12/20/22) 4 vs. Cal State Fullerton (11/7/22) 5 at California Baptist (3/5/21)* 5 at Dixie State (2/6/21)* 5 at Long Beach State (12/6/20)*

Three-Point FG Attempted

7 vs. Kennesaw State (12/12/22) 7 vs. Arizona (11/22/22) Career 12 at California Baptist (3/5/21) *

Free Throws

9 at UNLV (12/31/22) Season 17 vs. Abilene Christian (3/11/22)* Career

Free Throws Attempted

11 at UNLV (12/31/22) Season 20 vs. Abilene Christian (3/11/22)* Career

Steals

4 at Stanford (11/15/22) Season Career 6 vs. UC San Diego (12/12/21)* 6 vs. McNeese (12/1/21)*

Blocked Shots

1 vs. Air Force (12/28/22) Career 2 vs. CSUN (11/30/20)*

Minutes Played

35:46 vs. Troy (12/5/22) Career 42 at California Baptist (1/17/22) *

* - at Seattle U



12 • DARRION TRAMMELL (DAIRY-on trah-MEL)

GUARD • 5-10 • 175 • SENIOR - TR MARIN CITY, CALIF. (ST. IGNATIUS HIGH/CITY COLLEGE OF SAN FRANCISCO/SEATTLE U)

SDSU Record: 16-4 (.800) MW Record: 8-1 (.889)

2021-22 NABC First Team All-District 6, First Team All-WAC, All-Defensive Team & All-Tournament Team **2020-21**

NABC First Team All-District 6, First-Team All-WAC, All-Newcomer Team & All-Tournament Team

Quick Hits

- Can play both point and shooting guard & score from all three levels.
- One of four players in Division I who totaled at least 539 points, dished out at least 157 assists and had a 1.73:1 assist-to-turnover ratio and if you add his 5-10 height to the mix, he is the only player to accomplish those statistics in 2021-22.
- Left Seattle U ranked on its career lists, No. 2 in free throw percentage (.840), No. 2 in steals average (2.3/g), No. 3 in assists average (5.1), No. 9 in steals (123) and No. 10 in scoring average (18.7 ppg).
- Mountain West Player of the Week (Nov. 14)

As a Senior (2022-23 Season)

MW Rankings: No. 2 in assist-to-turnover ratio, No. 7 in steals, No. 8 in assists, No. 11 in free throw

NCAA Rankings: No. 78 in assist-to-turnover ratio

- Made his Aztec debut vs. Cal State Fullerton (11/7) & totaled a team-high 18 pts on 6-of-7 shooting, incl. 4-of-5 from behind the arc.
- Is the first Aztec to shoot at least .857 (6-of-7 FG) with a minimum 6 made field goals in his SDSU debut since at least the start of the 1996-97 season.
- Led the team with six assists and four steals at Stanford (11/15).
- Matched a season-best w/ 21 pts. vs. Arizona (11/22).
- Tallied 44 points (14.7 ppg.) over three games at the Maui Jim Maui Invitational.
- Set a season-best w/ 5 rebs. & 4 3FGs vs. UC San Diego (12/20)

As a Junior at Seattle U (2021-22 Season)

WAC Rankings: No. 1 in assists, No. 1 in assists per game, No. 1 in steals, No. 1 in steals per game, No. 2 in free throws, No. 3 in free throw attempts, No. 5 in points, No. 5 in free-throw percentage, No. 5 in points per game, No. 6 in field goal attempts, No. 6 in minutes per game, No. 7 in field goals, No. 7 in field-goal percentage, No. 8 in assist-to-turnover ratio, No. 8 in minutes, No. 9 in 3-point field aoal attempts

NCAA Rankings: No. 5 in steals, No. 5 in steals per game, No. 19 in free throws, No. 33 in free throw attempts, No. 39 in assists per game, No. 45 in assists, No. 96 in points per game, No. 110 in points, No. 116 in free-throw percentage, No. 143 in field goal attempts, No. 177 in assist-to-turnover ratio

- Ranked as the 5th most productive pick and roll scorer in the nation (6.9 ppg) according to Synergy
- In the 21 games in which he made a minimum of four field goals, the team was 15-6, and in the 16 games in which he shot at least 40.0 percent from the floor, the Redhawks were 11-5.
- Reached double figure scoring in 28-of-31 games averaging 17.3 ppg (No. 5 in the WAC).
- Led the WAC in steals (78), assists (155) and assists per game.

As a Sophomore at Seattle U (2020-21 Season)

<u>WAC Rankings:</u> No. 1 in points, No. 1 in points per game, No. 1 in field goal attempts, No. 1 in field goals, No. 1 in steals, No. 1 in steals per game, No. 1 in 3-point field goals, No. 1 in 3-point field goal attempts, No. 1 in free throw attempts, No. 1 in free throws, No. 1 in free-throw percentage, No. 1 in minutes, No. 2 in assists, No. 2 in assists per game, No. 2 in 3-point field goals per game, No. 2 in minutes per game, No. 3 in assist-to-turnover ratio, No. 6 in field goal percentage

NCAA Rankings: No. 17 in free throws, No. 19 in points per game, No. 33 in assists per game, No. 34 in free throw attempts, No. 36 in free-throw percentage, No. 38 in steals per game, No. 43 in points, No. 47 in assists, No. 47 in minutes per game, No. 51 in steals, No. 56 in field goal attempts, No. 115 in field goals

| | 2022 | -23 | GAM | E-BY- | GAM | e stat | ISTI | CS | | | | |
|---------------------|------|-----|------|-------|------|--------|------|-----|---|-----|----|----|
| Opponent | GS | MP | FG | 3FG | FT | O-D-R | PF | TP | Α | TO | S | В |
| CAL STATE FULLERTON | * | 24 | 6-7 | 4-5 | 2-2 | 0-2-2 | 1 | 18 | 1 | 2 | 3 | 0 |
| BRIGHAM YOUNG | * | 35 | 6-13 | 3-5 | 6-8 | 1-2-3 | _1_ | 21 | 4 | 1 | 1 | 0 |
| at Stanford | * | 29 | 0-5 | 0-2 | 6-7 | 0-3-3 | 3 | 6 | 6 | _1_ | 4 | 0 |
| vs. Ohio State | * | 23 | 1-8 | 0-3 | 4-6 | 0-2-2 | _1_ | 6 | 4 | 1 | 1 | 0 |
| vs. Arizona | * | 30 | 6-16 | 1-7 | 8-9 | 0-2-2 | 4 | 21 | 2 | 1 | 3 | 0 |
| vs. Arkansas | * | 34 | 5-13 | 1-4 | 2-2 | 0-2-2 | 0 | 13 | 2 | 2 | 2 | 0 |
| UC IRVINE | * | 31 | 3-8 | 1-3 | 0-0 | 0-1-1 | 3 | 7 | 5 | 3 | 1 | 0 |
| OCCIDENTAL | | INJ | | | | | | | | | | _ |
| TROY | * | 36 | 4-13 | 1-6 | 5-5 | 0-4-4 | 4 | 14 | 4 | 2 | 2 | 0 |
| vs. Saint Mary's | * | 27 | 3-11 | 1-4 | 0-1 | 0-2-2 | 3 | 7 | 4 | 2 | 0 | 0 |
| KENNESAW STATE | * | 24 | 5-13 | 2-7 | 2-2 | 2-2-4 | 2 | 14 | 4 | 0 | 2 | 0 |
| UC SAN DIEGO | * | 28 | 6-11 | 4-6 | 2-2 | 0-5-5 | 0 | 18 | 4 | 1 | 3 | 0 |
| AIR FORCE | * | 31 | 2-8 | 1-5 | 1-2 | 0-0-0 | 1 | 6 | 5 | 2 | 1 | _1 |
| at UNLV | * | 34 | 4-8 | 4-5 | 9-11 | 2-4-6 | 0 | 21 | 5 | 3 | 1 | 0 |
| at Wyoming | * | 26 | 1-5 | 1-2 | 1-2 | 0-0-0 | 2 | 4 | 3 | 2 | 2 | 0 |
| NEVADA | * | 28 | 2-3 | 2-3 | 0-0 | 0-1-1 | 3 | 6 | 4 | 2 | 0 | 0 |
| NEW MEXICO | * | 26 | 1-8 | 0-5 | 2-6 | 0-1-1 | _1_ | 4 | 0 | 0 | 0 | 0 |
| at Colorado State | * | 32 | 4-11 | 0-5 | 3-4 | 0-3-3 | 0 | -11 | 6 | 5 | 3 | 0 |
| at Air Force | * | 30 | 5-11 | 1-4 | 1-1 | 0-2-2 | _1_ | 12 | 2 | 2 | 1 | 0 |
| UTAH STATE | * | 29 | 2-7 | 1-3 | 2-2 | 0-3-3 | 0 | 7 | 4 | 1 | 1 | 0 |
| SAN JOSE STATE | * | 23 | 2-7 | 2-5 | 1-1 | 1-2-3 | 3 | 7 | 2 | 0 | 1_ | 0 |
| at Nevada | | | | | | | | | | | | _ |
| BOISE STATE | | | | | | | | | | | | _ |
| at Utah State | | | | | | | | | | | | _ |
| UNLV | | | | | | | | | | | | _ |
| at Fresno State | | | | | | | | | | | | _ |
| COLORADO STATE | | | | | | | | | | | | _ |
| at New Mexico | | | | | | | | | | | | _ |
| at Boise State | | | | | | | | | | | | _ |
| WYOMING | | | | | | | | | | | | _ |
| | | | | | | | | | | | | |

| MISCELLANEOUS | S STATS/SAN | DIEGO STATE | & SEATTLE U | RECORD |
|------------------------|-----------------------|-------------|-----------------|-------------|
| 202 Category | 22-23 Season Games | SDSU W/L | Career Games | SDSU/SU W/L |
| Double-Figure Scoring | 10 | 8-2 | 59 | 40-19 |
| 15-Point Games | 5 | 4-1 | 42 | 27-15 |
| Double-Figure Assists | 0 | 0-0 | 1 | 1-0 |
| Double Doubles | 0 | 0-0 | 11_ | 1-0 |
| Led TEAM in Scoring | 3 | 2-1 | 29 | 17-12 |
| Led TEAM in Rebounding | 0 | 0-0 | 6 | 3-3 |
| Led TEAM in Assists | 16 | 13-3 | 64 | 43-21 |
| Multiple Steals | 9 | 7-2 | 42 | 26-16 |
| One Turnover or Less | 9 | 7-2 | 17 | 14-3 |
| | | | | |

| Consecutive Games | Current | Long |
|--------------------------|---------|------|
| Consecutive Games Played | 13 | 26 |
| Scoring A Point | 74 | 74* |
| One Turnover or Less | 2 | 4 |

- Led the WAC (No. 19 nationally) in scoring at 20.5 ppg, reaching double figure scoring 21 times, including 11 games of 20 or more and three games of 30 or more points.
- Made at least three buckets in every contest, led by a single-game best 11 field goals at Dixie State (2/6) and also knocked down 10 baskets at Long Beach State (12/6) and at Dixie State (2/5). The two Dixie State games marked the sixth time since the start of the 2008-09 season that a Redhawk made 10 or more buckets in back-to-back games
- Ranked No. 33 nationally and No. 3 in the WAC in assists (5.3/g).
- Led the conference and was No. 36 nationally with a 86.6 percent shooting mark from the line.

Trending

- In 74 career games, has 59 in which he has scored at least 10 points and his team is 40-19 in those contests.
- Is the fourth active player in the nation to score at least 1,100 points, while shooting at least 40.0 percent from the floor, and dish out 330 assists since the start of the 2020-21 season.
- One of three active players in Division I, since the start of the 2020-21 campaign, who has shot at least 83.0 percent from the line with a minimum of 415 attempts. (also: Kendric Davis of Memphis & Souley Boum of Xavier)
- The only player in the MW with at least 71 assists, no more than 33 turnovers and at least 32 steals this year.
- For his career, he has a 1.73:1 assist-to-turnover ratio on 351 dimes in 74 career games (4.7 per game).
- Knocked down at least one FG in the first 56 games of his collegiate career, a streak broken at Stanford (11/15).

| TRAMMELL CAREER STATISTICS *- at Sea | | | | | | | | | | | | | | - at Seattle L | U | | | | |
|--------------------------------------|-------|------------|---------|------|---------|------|---------|------|----|-----|-----|------|-------|----------------|-----|----|-----|-------|------|
| Year | G-GS | MinAvg. | FG-FGA | Pct. | 3P-3PA | Pct. | FT-FTA | Pct. | OR | DR | Reb | Avg. | PF-D | AT | TO | BS | ST | Pts | Avg. |
| 20-21* | 23-18 | 820-35.7 | 148-359 | .412 | 46-132 | .348 | 129-149 | .866 | 14 | 73 | 87 | 3.8 | 57-2 | 123 | 79 | 6 | 45 | 471 | 20.5 |
| 21-22* | 31-31 | 1036-33.5 | 162-403 | .402 | 54-158 | .342 | 161-196 | .821 | 15 | 102 | 117 | 3.8 | 70-1 | 157 | 91 | 4 | 80 | 539 | 17.4 |
| 22-23 | 20-20 | 578-28.9 | 68-186 | .366 | 30-89 | .337 | 57-73 | .781 | 6 | 43 | 49 | 2.5 | 33-0 | 71 | 33 | 1 | 32 | 223 | 11.2 |
| TOTAL | 74-69 | 2,435-32.9 | 378-948 | .399 | 130-379 | .343 | 347-418 | .830 | 35 | 218 | 253 | 3.4 | 160-3 | 351 | 203 | 11 | 157 | 1,233 | 16.7 |

Points

23 vs. Brigham Young (11/11/22) Season 23 vs. Brigham Young (11/11/22) Career

Rebounds

12 vs. UC San Diego (12/20/22) Season 12 vs. UC San Diego (12/20/22) Career

Assists

3 vs. UC San Diego (12/20/22)

3 vs. UC Irvine (11/29/22) 3 vs. Cal State Fullerton (11/7/22)

Career 3 vs. UC San Diego (12/20/22) 3 vs. UC Irvine (11/29/22)

3 vs. Cal State Fullerton (11/7/22)

Field Goals

8 vs. Brigham Young (11/11/22) nozna? 8 vs. Brigham Young (11/11/22) Career

Field Goals Attempted

16 vs. Brigham Young (11/11/22) 16 vs. Brigham Young (11/11/22) Career

Three-Point Field Goals

Career

Three-Point FG Attempted

2 vs. Brigham Young (11/11/22) Career 2 vs. Brigham Young (11/11/22) 2 vs. Northwestern State (12/2/20)*

Free Throws

10 vs. Kennesaw State (12/12/22) 12 vs. Purdue Ft. Wayne (11/11/18)+ Career

Free Throws Attempted

11 vs. Kennesaw State (12/12/22) Season 11 vs. Brigham Young (11/11/22) Career 14 vs. Purdue Ft. Wayne (11/11/18)+

Steals

3 vs. Arizona (11/22/22) Season 3 vs. Arizong (11/22/22) Career 3 vs. UC Irvine (11/21/19)*

Blocked Shots

1 vs. New Mexico (1/14/23) 1 vs. Air Force (12/28/22) 1 vs. Ohio State (11/21/22)

> 1 vs. Brigham Young (11/11/22) 4 vs. Purdue Ft. Wayne (11/11/18)+

Minutes Played

28:35 vs. Brigham Young (11/11/22) Senson. 28:35 vs. Brigham Young (11/11/22) Career

I-DEE CADEED CTATICTICS

* - at TCU

Career

+ - at Ohio State

13 • JAEDON LEDEE (JAY-den)

FORWARD • 6-9 • 240 • SENIOR - TR HOUSTON, TEXAS (THE KINKAID SCHOOL/OHIO STATE/TCU)

SDSU Record: 17-4 (.810) MW Record: 8-1 (.889)

Quick Hits

- First name is pronounced JAY-den.
- Sat out the 2021-22 season due to NCAA transfer rules.

As a Senior (2022-23 Season)

MW Rankings: No. 6 in offensive rebounds, No. 18 in rebounding

- Scored 11 points and dished out a career-best 3 assists vs. Cal State Fullerton (11/7), in his first career game as an Aztec.
- Totaled 23 points vs. Brigham Young, a career-high, on 8-of-16 FGs, both also career-bests.
- Was an efficient 6-of-8 (.750) from the floor in a 14-point effort at Stanford (11/15), his third straight double digit scoring effort to start his Aztec career.
- Grabbed a then career-high matching and season-best 8 rebounds vs. Saint Mary's (12/10).
- In his first start as an Aztec, pulled down a career-high 12 rebounds, equaling a career-best w/ 5 offensive boards and three assists.

As a Senior (2021-22 Season)

Utilized his redshirt season

As a Junior at TCU (2020-21 Season)

- Played in 23 of the team's 26 games, including his first start for the Horned Frogs vs. Providence (12/9).
- Set career-highs in points, points per game, assists, rebounds, minutes, field goals, field goal attempts and field goal percentage.
- Totaled three double figure scoring games including a career-high 20 points at West Virginia (3/4).
- Ranked No. 5 on the team in points per game (5.8) despite playing fewer minutes than any of the top-9 regular players.
- Twice, at lowa (2/9) & at Vest Virginia (3/4) equaled a career-best with 8 rebounds, among nine MISCELLANEOUS STATS/OHIO STATE-TCU RECORD games of 5+ rebounds.
- 3.9 rebounds per game ranked No. 3 on the team & his 40 offensive boards were the second most among the Horned Frogs.
- In his most productive college game, went 7-of-10 from the floor, and 6-of-8 from the line with 8 rebounds in 19 minutes at West Virginia.

As a Sophomore at TCU (2019-20 Season)

- Played in all 30 games for the Horned Frogs.
- Made his TCU debut vs. Air Force (11/18) after transferring from Ohio State.
- His .523 field goal percentage (23-of-44) ranked No. 2 on the squad.
- Twice scored a season-high 11 points vs. Winthrop (12/11) & at Oklahoma (1/18).

As a Freshman at Ohio State (2018-19 Season)

- Made his collegiate debut vs. Purdue Fort Wayne (11/11) and played in 26 games.
- Reached double-figure scoring three times, including season-highs of 16 points vs. Purdue Fort Wayne (11/11) and at Purdue (3/2).

| | 2022 | -23 | GAM | E-BY | '-GAN | ie stat | ISTI | CS | | | | |
|---------------------|------|-----|------|------|-------|---------|------|----|---|-----|---|----|
| Opponent | GS | MP | FG | 3FG | FT | O-D-R | PF | TP | Α | TO | S | В |
| CAL STATE FULLERTON | | 18 | 4-9 | 0-1 | 3-6 | 1-3-4 | 1 | 11 | 3 | 1 | 1 | 0 |
| BRIGHAM YOUNG | | 29 | 8-16 | 0-2 | 7-11 | 3-3-6 | 3 | 23 | 0 | 3 | 1 | _1 |
| at Stanford | | 22 | 6-8 | 0-0 | 2-2 | 0-4-4 | 2 | 14 | 0 | 1 | 0 | 0 |
| vs. Ohio State | | 21 | 2-6 | 0-0 | 2-2 | 1-4-5 | 2 | 6 | 1 | _1_ | 0 | _1 |
| vs. Arizona | | 15 | 1-7 | 0-0 | 3-4 | 1-2-3 | 2 | 5 | 1 | 1 | 3 | 0 |
| vs. Arkansas | | 15 | 2-4 | 0-0 | 2-2 | 0-1-1 | 3 | 6 | 0 | 0 | 0 | 0 |
| UC IRVINE | | 13 | 0-2 | 0-1 | 0-0 | 1-2-3 | 0 | 0 | 3 | 0 | 0 | 0 |
| OCCIDENTAL | | 17 | 2-4 | 0-0 | 3-4 | 3-2-5 | 1 | 7 | 2 | 0 | 0 | 0 |
| TROY | | 11 | 1-1 | 0-0 | 2-2 | 1-1-2 | 2 | 4 | 0 | 2 | 0 | 0 |
| vs. Saint Mary's | | 18 | 2-4 | 0-0 | 0-0 | 3-5-8 | 2 | 4 | 1 | 2 | 0 | 0 |
| KENNESAW STATE | | 17 | 2-3 | 0-0 | 10-11 | 2-5-7 | 3 | 14 | 2 | 1 | 2 | 0 |
| UC SAN DIEGO | * | 23 | 1-7 | 0-0 | 0-0 | 5-7-12 | 3 | 2 | 3 | 2 | 1 | 0 |
| AIR FORCE | | 22 | 2-3 | 0-0 | 2-3 | 3-3-6 | 2 | 6 | 0 | 2 | 1 | 1 |
| at UNLV | | 13 | 0-3 | 0-0 | 0-0 | 2-2-4 | 2 | 0 | 0 | 0 | 1 | 0 |
| at Wyoming | | 18 | 2-2 | 0-0 | 4-4 | 4-5-9 | 2 | 8 | 0 | 1 | 1 | 0 |
| NEVADA | | 16 | 4-5 | 0-1 | 1-1 | 1-5-6 | 1 | 9 | 1 | 0 | 0 | 0 |
| NEW MEXICO | | 23 | 0-2 | 0-0 | 0-0 | 1-2-3 | 3 | 0 | 2 | 2 | 0 | 1 |
| at Colorado State | | 13 | 2-3 | 0-0 | 0-3 | 2-4-6 | 3 | 4 | 2 | 0 | 1 | 0 |
| at Air Force | | 19 | 2-5 | 0-0 | 2-2 | 3-4-7 | 2 | 6 | 1 | 1 | 0 | 0 |
| UTAH STATE | | 17 | 4-4 | 0-0 | 1-1 | 1-2-3 | 2 | 9 | 2 | 0 | 0 | 0 |
| SAN JOSE STATE | | 17 | 4-7 | 0-0 | 1-3 | 4-0-4 | 2 | 9 | 0 | 0 | 0 | 0 |
| at Nevada | | | | | | | | | | | | |
| BOISE STATE | | | | | | | | | | | | |
| at Utah State | | | | | | | | | | | | |
| UNLV | | | | | | | | | | | | |
| at Fresno State | | | | | | | | | | | | |
| COLORADO STATE | | | | | | | | | | | | |
| at New Mexico | | | | | | | | | | | | |
| at Boise State | | | | | | | | | | | | _ |
| WYOMING | | | | | | | | | | | | |
| | | | | | | | | | | | | |

| 2022- | 23 Season | | Career | SDSU/TCU/OSU |
|------------------------|-----------|----------|--------|--------------|
| Category | Games | SDSU W/L | Games | W/L |
| Double-Figure Scoring | 4 | 4-0 | 12 | 8-4 |
| 15-Point Games | 1 | 1-0 | 4 | 2-2 |
| | | | | |
| Led TEAM in Scoring | 2 | 2-0 | 4 | 2-2 |
| Led TEAM in Rebounding | 4 | 3-1 | 10 | 5-5 |
| Led TEAM in Assists | 0 | 0-0 | 0 | 0-0 |
| | | | | |
| Multiple Blocked Shots | 0 | 0-0 | 4 | 4-0 |
| Multiple Steals | 2 | 1-1 | 6 | 5-1 |
| One Turnover or Less | 15 | 13-2 | 84 | 47-37 |

| Consecutive Games | Current | Long |
|--------------------------|---------|------|
| Consecutive Games Played | 44 | 44* |
| Without Fouling Out | 52 | 52* |
| Scoring A Point | 4 | 22 |
| One Turnover or Less | 4 | 23 |

- Reached double figure scoring in three consecutive games (Cal State Fullerton to Stanford) for the first time in his career.
- In 29 career games in which he grabs at least 5 rebounds, his team has a 21-8 record and he is 10-1 as an Aztec when he does it.
- For the season, averages 15.7 points (48.6 FG percentage), 11.5 rebounds, 1.3 steals, 2.6 assists and 0.4 blocks per 40 minutes played.
- A career 3.2 rebound per game player, in his last 10 contests is averaging 6.0 boards and set a career-high with 12 vs. UC San Diego (12/20).
- One of 11 Aztecs, since the start of the Dutcher/Fisher era (1999-00), to have a game with at least 11 free throw attempts in which he shot at least .900 from the line (vs. Kennesaw State - 12/12).
- In the last seven games is shooting 64.3 percent from the floor (18-of-28) and is grabbing 5.4 rebounds and dishing out 1.1 assists.
- In 12 home games this year is averaging 7.8 points (50.8 FG%), 5.1 rebs, 1.5 assists and SDSU is 11-1, compared to 3.0 points (45.5 FG%), 2.5 rebs & 0.3 assists & his team was 28-17 in home games at both Ohio State and TCU.
- In 5 road games this year is averaging 6.4 points on 12-of-21 field goals (57.1 percent) and 8-of-11 from the line (72.7 percent) with 6.0 rebounds and SDSU is 5-0.

| LEVEL | CAKE | <u>EK DIAHD</u> | 1172 | | | | | | | | | | | | | | + - at 0 | hio State | *- at TCU |
|--------|-------|-----------------|---------|------|--------|------|---------|------|-----|-----|-----|------|-------|----|----|----|----------|-----------|-----------|
| Year | G-GS | MinAvg. | FG-FGA | Pct. | 3P-3PA | Pct. | FT-FTA | Pct. | OR | DR | Reb | Avg. | PF-D | ΑT | TO | BS | ST | Pts | Avg. |
| 18-19+ | 26-2 | 171-6.6 | 18-47 | .383 | 0-3 | .000 | 41-55 | .745 | 18 | 27 | 45 | 1.7 | 27-0 | 6 | 12 | 6 | 3 | 77 | 3.0 |
| 19-20* | 30-0 | 348-11.6 | 23-44 | .523 | 0-0 | .000 | 36-51 | .706 | 45 | 41 | 86 | 2.9 | 75-2 | 3 | 14 | 12 | 13 | 82 | 2.7 |
| 20-21* | 23-1 | 350-15.2 | 49-91 | .538 | 0-4 | .000 | 35-50 | .700 | 40 | 50 | 90 | 3.9 | 48-0 | 6 | 12 | 3 | 7 | 133 | 5.8 |
| 22-23 | 21-1 | 376-17.9 | 51-105 | .486 | 0-5 | .000 | 45-61 | .738 | 42 | 66 | 108 | 5.1 | 43-0 | 24 | 20 | 4 | 12 | 147 | 7.0 |
| TOTAL | 100-4 | 1,245-12.5 | 141-287 | .491 | 0-12 | .000 | 157-217 | .724 | 144 | 184 | 329 | 3.3 | 193-2 | 39 | 58 | 25 | 35 | 439 | 4.4 |

Points

Season 3 vs. Occidental (12/2/22) 3 vs. Cal State Fullerton (11/7/22) Career 6 vs. Wyoming (1/30/21)

Rebounds

Season 2 vs. Occidental (12/2/22)
Career 2 vs. Occidental (12/2/22)
2 at Air Force (1/24/21)

Assists

Season Career

Field Goals

Season 1 vs. Occidental (12/2/22)
1 vs. Cal State Fullerton (11/7/22)
Career 2 vs. Wyoming (1/30/21)
2 at Air Force (1/24/21)

Field Goals Attempted

Season 2 vs. Occidental (12/2/22) Career 3 vs. Long Beach State (11/30/21) 3 at Air Force (1/24/21)

Three-Point Field Goals

Season 1 vs. Occidental (12/2/22) 1 vs. Cal State Fullerton (11/7/22)

Career 1 vs. Occidental (12/2/22) 1 vs. Cal State Fullerton (11/7/22)

Three-Point FG Attempted

Season 2 vs. Occidental (12/2/22)
Career 2 vs. Occidental (12/2/22)
2 vs. Long Beach State (11/30/21)

Free Throws

Season

Career 2 vs. Wyoming (1/30/21)

Free Throws Attempted

Season

Career 2 vs. Wyoming (1/30/21) 2 at Air Force (1/24/21)

<u>Steals</u>

Season

Career 1 vs. Long Beach State (11/30/21) 1 vs. Georgetown (11/25/21)

Blocked Shots

Season

Career 1 vs. UNLV (1/24/22)

Minutes Played

Season 5:08 vs. Occidental (12/2/22) Career 5:08 vs. Occidental (12/2/22)



14 • CADE ALGER (AL-jer)

FORWARD ● 6-9 ● 195 ● JUNIOR - SQ OAKDALE, CALIF. (RIPON CHRISTIAN HIGH/SEATTLE U)

SDSU Record: 18-1 (.947) MW Record: 10-0 (1.000)

2020-21

Academic All-Mountain West

Quick Hits

- A non-scholarship player who has appeared in 19 games in his three seasons as an Aztec.
- His .833 field goal percentage (5-of-6), without minimums applied, was the highest on the squad in 2020-21.

As a Junior (2022-23 Season)

- Knocked down his first career 3-pointer vs. Cal State Fullerton (11/7).
- Scored his second career 3-pointer vs. Occidental, and hauled in 2 rebounds vs. Occidental (12/2).

As a Sophomore (2021-22 Season)

- Appeared in seven games and played a total of 15 minutes, all of the bench.
- Sank 2-of-8 field goal attempts.
- Set single-season bests with a block vs. UNLV (1/24) and two steals, one each vs. Georgetown (11/25) and Long Beach State (11/30).
- Attempted the first three 3-pointers of his career, including a single-game high two vs. Long Beach State

As a Redshirt Freshman (2020-21 Season)

- Made his collegiate debut vs. UC Irvine (11/27).
- Saw a season-high 3:44 of action vs. St. Katherine (12/2).
- Recorded his first collegiate points at Air Force (1/22).
- Scored four points and grabbed the first two rebounds of his career at Air Force (1/24).
- Went 2-of-2 from the floor & the line against Wyoming (1/30) to set a career-high w/ 6 pts.
- Scored in back-to-back games (at Air Force 1/22 & 1/24) for the first time in his college career.
- Five consecutive appearances (Jan. 22 at Air Force-to-Feb. 8 vs. San Jose State) are a career-high.

2022-23 GAME-BY-GAME STATISTICS FG 3FG FT O-D-R PF TP A TO S Opponent CAL STATE FULLERTON 1-1 1-1 0-0 0-0-0 0 3 0 0 0 BRIGHAM YOUNG DNP vs. Ohio State INI vs. Arizona INJ vs. Arkansas INJ **UC IRVINE** OCCIDENTAL 1-2 1-2 0-0 0-2-2 1 3 0 0 0 TROY vs. Saint Mary's KENNESAW STATE 4 0-1 0-1 0-0 0-0-0 0 0 0 0 0 UC SAN DIEGO AIR FORCE DNT at Wyoming NEVADA DNP NEW MEXICO at Colorado State DNP at Air Force UTAH STATE DNP SAN JOSE STATE 0-0 0-0 0-0 0-0-0 0 0 0 0 0 at Nevada BOISE STATE at Utah State at Fresno State COLORADO STATE at New Mexico

As a Freshman at Seattle U (2019-20 Season)

Utilized his redshirt season.

High School

- A graduate of Ripon (Calif.) Christian High School.
- As a senior averaged 18.0 points, 13.2 rebounds and 3.0 assists (according to MaxPreps.com) and finished his career with more than 1,000 points.
- Led his team to a 20-11 record, 10-2 in Trans Valley League (TVL) play, and a berth in the CIF state tournament in 2018-19 and a two-time first-team All-TVL selection.
- In his senior year (2018-19) was named a first-team Front Row Preps All-Region and CalHiSports.
 com All-State performer as well as D5 Scholar Athlete of the Year.
- As a junior, led team to the CIF Sac-Joaquin Division 6 Section championship, was named Modesto Bee All-District Team and earned the CIF Sac-Joaquin Sportsmanship Award.
- Named team MVP as a sophomore and senior.

| MISCELLANEOUS STATS/SAN DIEGO STATE RECORD | | | | | | | | | | | |
|--|-----------|----------|--------|----------|--|--|--|--|--|--|--|
| 2022- | 23 Season | | Career | | | | | | | | |
| Category | Games | SDSU W/L | Games | SDSU W/L | | | | | | | |
| Double-Figure Scoring | 0 | 0-0 | 0 | 0-0 | | | | | | | |
| 15-Point Games | 0 | 0-0 | 0 | 0-0 | | | | | | | |
| | | | | | | | | | | | |
| Led SDSU in Scoring | 0 | 0-0 | 0 | 0-0 | | | | | | | |
| Led SDSU in Rebounding | 0 | 0-0 | 0 | 0-0 | | | | | | | |
| Led SDSU in Assists | 0 | 0-0 | 0 | 0-0 | | | | | | | |
| | | | | | | | | | | | |
| Multiple Three-Pointers | 0 | 0-0 | 0 | 0-0 | | | | | | | |
| One Turnover or Less | 4 | 4-0 | 19 | 18-1 | | | | | | | |
| Consecutive Games | Current | Lona | | | | | | | | | |

| Consecutive Games | Current | Long |
|----------------------------|---------|------|
| Consecutive Games Played | 1 | 5 |
| Without Fouling Out | 19 | 19* |
| Scoring A Point | - | 3 |
| At Least One Three-Pointer | - | 2 |
| One Turnover or Less | 19 | 19* |

* - Denotes an active streak

| ALCED | CADEED | STATISTICS |
|---------|--------|-------------------|
| ΔI (+FK | CARFFR | VIAIIVII(V |
| | | |

| ALUL | <u>n van</u> | LLN JIAII | <u> </u> | | | | | | | | | | | | | | | | |
|-------|--------------|-----------|----------|------|--------|------|--------|------|----|----|-----|------|------|----|----|----|----|-----|------|
| Year | G-GS | MinAvg. | FG-FGA | Pct. | 3P-3PA | Pct. | FT-FTA | Pct. | OR | DR | Reb | Avg. | PF-D | ΑT | TO | BS | ST | Pts | Avg. |
| 20-21 | 8-0 | 17-2.1 | 5-6 | .833 | 0-0 | .000 | 3-5 | .600 | 2 | 0 | 2 | 0.3 | 1-0 | 0 | 1 | 0 | 0 | 13 | 1.6 |
| 21-22 | 7-0 | 15-2.1 | 2-8 | .250 | 0-3 | .000 | 0-0 | .000 | 0 | 2 | 2 | 0.3 | 1-0 | 0 | 1 | 1 | 2 | 4 | 0.6 |
| 22-23 | 4-0 | 12-3.0 | 2-4 | .500 | 2-4 | .500 | 0-0 | .000 | 0 | 2 | 2 | 0.5 | 1-0 | 0 | 0 | 0 | 0 | 6 | 1.5 |
| TOTAL | 19-0 | 44-2.3 | 9-18 | .500 | 2-7 | .286 | 3-5 | .600 | 2 | 4 | 6 | 0.3 | 3-0 | 0 | 2 | 1 | 2 | 23 | 1.2 |

27 vs. Air Force (12/28/22) Season Career 30 at Wyoming (2/28/22)

Rebounds

10 vs. Nevada (1/10/23) Season 10 - 5x; last: vs. Nevada (1/10/23) Career

Assists

8 vs. Occidental (12/2/22) Season 8 vs. Occidental (12/2/22) Career

Field Goals

9 vs. Air Force (12/28/22) Season 9 vs. Arkansas (11/23/22)

Caree 10 - 4x; last: at Wyoming (2/28/22)

Field Goals Attempted

20 vs. Arkansas (11/23/22) Season 21 vs. Arizona State (12/3/20)*

Three-Point Field Goals

6 vs. Air Force (12/28/22) Career 6 vs. Air Force (12/28/22)

Three-Point FG Attempted

10 at UNIV (12/31/22) Season Career 10 at UNLV (12/31/22)

Free Throws

Season 6 at UNLV (12/31/22 2) Career 11 - 2x; last: at Nevada (3/5/22)

Free Throws Attempted

8 at UNLV (12/31/22 Season Career 12 at Nevada (3/5/22)

Steals

3 at UNLV (12/31/22 3 vs. Arkansas (11/23/22) 4 vs. Colorado (3/13/19)* Career

Blocked Shots

2 vs. UC San Diego (12/20/22) Season 2 - 3x; last: vs. UC San Diego (12/20/22) Career

Minutes Played

35:29 - 2x; last: at UNLV (12/31/22) 42 vs. Washington (2/27/20)*

IN THE SDSU RECORD BOOK

CAREER

Free Throw Percentage

No. 12 - .7905

SINGLE SEASON

Field Goal Attempts

No. 14 - 425 (2021-22)

Points

No. 15 - 542 (2021-22)

Points, Rebounds & Assists

No. 18 - 801 (2021-22)

Field Goals

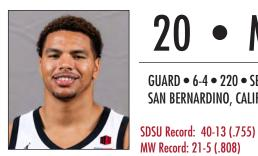
No. 21 - 186 (2021-22)

3-Point Field Goals

No. 21 - 57 (2021-22)

3-Point Field Goal Percentage

No. 21 - .401 (2021-22)



MATT BRADLEY

GUARD • 6-4 • 220 • SENIOR - 1L SAN BERNARDINO, CALIF. (WASATCH ACADEMY (UTAH)/CALIFORNIA)

2021-22

Second-Team NABC All-District 17

Mountain West Newcomer of the Year (coaches & media), First-Team All-MW (coaches) Second-Team All-MW (media), MW All-Tournament Team, Two-Time MW Player of the Week ESPN National Player of the Week (March 7), NCAA March Madness Player of the Week (Match 7)

2022 22 CAME DV CAME STATISTICS

Quick Hits

- Is utilizing the extra year of eligibility offered by the NCAA due to the COVID-19 pandemic.
- No. 10 active scorer in Division I (2,106 career points)
- In 2021-22, was one of nine in the nation and the second Aztec, since the start of the 1996-97 season, to shoot at least 43.8 percent from the field (minimum 425 shots attempts), 40.1 percent from the bonus distance (minimum 142 shot attempts).
- In 2020-21, was one of just five players in Division I to average 18.0 points per game, while shooting at least .455 from the field, .364 from the bonus distance, a minimum of .821 from the line, and grab 4.6 rebounds per game.
- At UNLV (12/31), surpassed 2,000-career points.
- Mountain West Player of the Week (Jan. 2)

As a Senior (2022-23 Season)

MW Rankings: No. 7 in free throw percentage, No. 15 in scoring

- Was 4-of-4 FTs vs. Cal State Fullerton (11/7), the 23rd time in his career he was perfect from the line with a minimum of four attempts.
- Totaled a season-beset 27 points vs. Air Force (12/28) & became 1-of-8 Aztecs to have a game w/ at least 25 points without a turnover since at least 1996-97.

As a Senior (2021-22 Season)

MW Rankings: No. 6 in free throw percentage, No. 8 in 3-point field goals, No. 9 in scoring, No. 11 in field goal percentage, No. 12 in defensive rebounding, No. 14 in rebounding

NCAA Rankings (top-150): No. 104 in points per game, No. 105 in field goal attempts, No. 107 in points, No. 124 in free throws, No. 129 in field goals, No. 132 in free throw attempts

- One of three Aztecs to start all 32 games and played at least 30 minutes in 23 contests.
- Became the 37th Aztec to score at least 30 points in a game when he totaled 30 at Wyoming (2/28).
- Led the team in scoring 18 times (14-4), in assists 13 times (8-5) & rebounds nine times (7-2).
- One of six players in the nation to average 16.9 points and 5.4 rebounds, while shooting 43.8 percent from the floor, 40.1 percent from the bonus distance, 77.9 percent from the line.
- One of two players in the nation, who in a minimum of 15 home games, averaged 18.2 points while shooting at least 48.2 percent from the floor (with a minimum of 195 shot attempts) and 46.4 percent (on a minimum of 69 3-point attempts)... and is the only Division I player returning in 2022-23 with those stats.

As a Junior at California (2020-21 Season)

Pac-12 Rankings: No. 3 in scoring, No. 8 in free throw percentage, No. 9 in 3-point field goals, No. 24 in 3-point field goal percentage

NCAA Rankings (top-100): No. 66 in points per game, No. 78 in free throws

As a Sophomore at California (2019-20 Season)

Pac-12 Rankings: No. 2 in free throw percentage, No. 5 in scoring, No. 7 in 3-point field goals, No. 8 in minutes, No. 10 in 3-point field goal percentage

NCAA Rankings (top-100): No. 81 in points, No. 84 in free throws, No. 98 in points per game

As a Freshman at California (2018-19 Season)

Pac-12 Rankings: No. 1 in 3-point field goal percentage, No. 10 in free throw percentage

Trending

- The only active player in Division I, whose first collegiate season was in 2018-19, who has at least 2,100 points, 600 rebounds and has shot at least .430 from both the field and at least .395 from 3-point range.
 - As an Aztec, when he shoots at least .400 from the floor, overall SDSU is 25-3 and when he does it at home. SDSU is 17-0.
- His 81 points in three games from Feb. 4-9, 2022 are the most in a three-game stretch for an Aztec since Jamaal Franklin scored 84 from Feb. 25-to-March 3, 2012.
- Is one of two active players, who began their career in 2018-19, with 2,000 career points, 600 rebounds and 280 assists (also: Taevion Kinsey of Marshall).
- In 26 career MW games averages 18.4 points on 45.1 percent shooting (161-of-357), including 47.0 percent from distance (62-of-132), w/ 5.1 rebs, & 2.8 assists.
- In 37 games as an Aztec in which he has dished out multiple assists, SDSU is 28-9.

| | | 2022 | 2-23 | GAM | F-RA- | GAN | IF ZIVI | 1211 | C2 | | | | |
|---|---------------------|------|------|------|-------|-----|---------|------|----|---|----|---|----|
| | Opponent | GS | MP | FG | 3FG | FT | O-D-R | PF | TP | Α | TO | S | В |
| | CAL STATE FULLERTON | * | 23 | 2-7 | 0-2 | 4-4 | 2-2-4 | 2 | 8 | 2 | 1 | 1 | 0 |
| | BRIGHAM YOUNG | * | 29 | 3-16 | 0-1 | 0-0 | 1-3-4 | 2 | 6 | 2 | 0 | 0 | 0 |
| ł | at Stanford | * | 22 | 3-10 | 1-5 | 0-0 | 0-5-5 | 4 | 7 | 0 | 2 | 0 | _1 |
| | vs. Ohio State | * | 18 | 6-11 | 4-6 | 2-2 | 1-0-1 | 5 | 18 | 1 | 2 | 0 | 0 |
| | vs. Arizona | * | 22 | 1-8 | 0-2 | 3-4 | 0-3-3 | 2 | 5 | 0 | 2 | 0 | 0 |
| , | vs. Arkansas | * | 35 | 9-20 | 1-7 | 4-5 | 0-7-7 | 1 | 23 | 1 | 1 | 3 | 0 |
| , | UC IRVINE | * | 24 | 5-12 | 1-3 | 3-4 | 2-4-6 | 1 | 14 | 2 | 4 | 1 | 0 |
| | OCCIDENTAL | * | 24 | 3-4 | 3-4 | 0-0 | 0-4-4 | 0 | 9 | 8 | 1 | 1 | 0 |
| | TROY | * | 30 | 7-10 | 1-3 | 4-4 | 1-3-4 | 1 | 19 | 2 | 2 | 0 | 0 |
| | vs. Saint Mary's | * | 30 | 4-13 | 0-4 | 5-5 | 1-4-5 | 2 | 13 | 0 | 3 | 0 | 0 |
| | KENNESAW STATE | * | 22 | 2-7 | 0-3 | 0-0 | 0-2-2 | 1 | 4 | 4 | 3 | 1 | 0 |
| | UC SAN DIEGO | * | 23 | 2-4 | 1-3 | 0-0 | 0-6-6 | 0 | 5 | 1 | 2 | 1 | 2 |
| | AIR FORCE | * | 31 | 9-12 | 6-7 | 3-5 | 1-2-3 | _1_ | 27 | 1 | 0 | 1 | 0 |
| | at UNLV | * | 35 | 6-14 | 5-10 | 6-8 | 0-4-4 | 2 | 23 | 1 | 4 | 3 | 0 |
| | at Wyoming | * | 31 | 7-13 | 2-4 | 2-3 | 1-1-2 | 0 | 18 | 3 | 1 | 0 | 0 |
| | NEVADA | * | 27 | 5-14 | 2-6 | 5-7 | 2-8-10 | 2 | 17 | 2 | 1 | 0 | _1 |
| • | NEW MEXICO | * | 31 | 5-16 | 2-5 | 2-3 | 1-3-4 | 4 | 14 | 5 | 3 | 0 | 0 |
| | at Colorado State | * | 30 | 4-14 | 1-4 | 5-6 | 2-2-4 | 2 | 14 | 7 | 1 | 0 | 0 |
| ′ | at Air Force | * | 30 | 5-11 | 1-4 | 2-2 | 1-6-7 | 0 | 13 | 1 | 1 | 0 | 0 |
| | UTAH STATE | * | 21 | 2-10 | 0-3 | 0-0 | 0-1-1 | 2 | 4 | 3 | 0 | 1 | 0 |
| | SAN JOSE STATE | * | 22 | 5-13 | 1-2 | 3-3 | 0-0-0 | 1 | 14 | 2 | 0 | 0 | 0 |
| | at Nevada | | | | | | | | | | | | |
| | BOISE STATE | | | | | | | | | | | | _ |
| , | at Utah State | | | | | | | | | | | | |
| | UNLV | | | | | | | | | | | | |
| | at Fresno State | | | | | | | | | | | | |
| 1 | COLORADO STATE | | | | | | | | | | | | _ |
| | at New Mexico | | | | | | | | | | | | _ |
| | at Boise State | | | | | | | | | | | | |
| | WYOMING | | | | | | | | | | | | |
| | | | | | | | | | | | | | |

MISCELLANEOUS STATS/CAL & SAN DIEGO STATE RECORD

| 2022- | 23 Season | | Career | |
|-------------------------|-----------|----------|--------|--------------|
| Category | Games | SDSU W/L | Games | SDSU/Cal W/L |
| Double-Figure Scoring | 13 | 10-3 | 110 | 55-55 |
| 15-Point Games | 7 | 6-1 | 69 | 38-31 |
| Double-Figure Rebounds | 1 | 1-0 | 5 | 3-2 |
| Double Doubles | 1 | 1-0 | 5 | 3-2 |
| | | | | |
| Led TEAM in Scoring | 9 | 6-3 | 71 | 35-36 |
| Led TEAM in Rebounding | 3 | 2-1 | 23 | 13-10 |
| Led TEAM in Assists | 5 | 4-1 | 35 | 21-14 |
| | | | | |
| Multiple Three-Pointers | 7 | 6-1 | 72 | 37-35 |
| Multiple Assists | 11 | 10-1 | 77 | 44-33 |
| Multiple Steals | 2 | 1-1 | 19 | 10-9 |
| One Turnover or Less | 11 | 10-1 | 49 | 25-24 |

| Consecutive Games | Current | Long |
|------------------------------|---------|------|
| Consecutive Games Played | 65 | 70 |
| Without Fouling Out | 17 | 35 |
| Scoring A Point | 119 | 119* |
| At Least One Three-Pointer | 1 | 20 |
| * - Denotes an active streak | | |

| BRAI | BRADLEY CAREER STATISTICS | | | | | | | | | | | | | | * - (| * - at California | | | |
|--------|---------------------------|------------|----------|------|---------|------|---------|------|-----|-----|-----|------|-------|-----|-------|-------------------|----|-------|------|
| Year | G-GS | MinAvg. | FG-FGA | Pct. | 3P-3PA | Pct. | FT-FTA | Pct. | OR | DR | Reb | Avg. | PF-D | ΑT | TO | BS | ST | Pts | Avg. |
| 18-19* | 31-19 | 879-28.0 | 109-264 | .412 | 50-106 | .472 | 69-87 | .763 | 28 | 84 | 112 | 3.4 | 84-3 | 63 | 58 | 11 | 27 | 337 | 10.4 |
| 19-20* | 32-30 | 1062-33.2 | 181-414 | .437 | 66-172 | .384 | 131-151 | .868 | 22 | 136 | 158 | 4.9 | 89-3 | 49 | 75 | 7 | 15 | 559 | 17.5 |
| 20-21* | 22-19 | 665-30.2 | 130-286 | .455 | 40-110 | .364 | 96-117 | .821 | 23 | 79 | 102 | 4.6 | 59-2 | 37 | 61 | 4 | 8 | 396 | 18.0 |
| 21-22 | 32-32 | 1007-31.5 | 186-425 | .438 | 57-142 | .401 | 113-145 | .779 | 28 | 146 | 174 | 5.4 | 74-0 | 84 | 85 | 7 | 33 | 542 | 16.9 |
| 22-23 | 21-21 | 561-26.7 | 95-239 | .397 | 32-90 | .356 | 53-65 | .815 | 16 | 70 | 86 | 4.1 | 35-1 | 48 | 34 | 4 | 13 | 275 | 13.1 |
| TOTAL | 138-21 | 4,178-30.3 | 700-1627 | .430 | 245-620 | .395 | 461-564 | .817 | 117 | 515 | 632 | 4.6 | 341-9 | 282 | 313 | 33 | 96 | 2,106 | 15.3 |

SEASON HIGHS

Points

Season 8 vs. Occidental (12/2/22)

Rebounds

Season 1 vs. UC San Diego (12/20/22) 1 vs. Occidental (12/2/22)

Assists

Season 6 vs. Occidental (12/2/22)

Field Goals

Season 3 vs. Kennesaw State (12/12/22) 3 vs. Occidental (12/2/22)

Field Goals Attempted

Season 9 vs. Occidental (12/2/22)

Three-Point Field Goals

n 2 vs. Occidental (12/2/22)

Three-Point FG Attempted

eason 7 vs. Occidental (12/2/22)

Free Throws

Season 1 vs. Kennesaw State (12/12/22)

Free Throws Attempted

Season 2 vs. Kennesaw State (12/12/22)

Steals

Season 1 vs. Kennesaw State (12/12/22) 1 vs. Occidental (12/2/22)

Blocked Shots

Season

Minutes Played

Season 19:35 vs. Occidental (12/2/22)



21 • MILES BYRD

GUARD • 6-7 • 175 • FRESHMAN - HS STOCKTON, CALIF. (LINCOLN HIGH)

SDSU Record: 4-0 (1.000)

MW Record: 0-0

Quick Hits

 A four-star prospect according to 247 Sports.com who was rated, at the time of his signing, the No. 89 recruit nationally, the No. 20 shooting guard and No. 10 overall in California.

As a Freshman (2022-23)

- Collegiate debut came vs Cal State Fullerton (11/7) where he knocked down his first FG attempt.
- Scored a season-high eight points, incl. a season-best two 3-pointers, and dished out a season-high six assists vs. Occidental (12/2).
- Was 3-of-3 vs. Kennesaw State (12/12), the second game, out of three appearances, where he is
 perfect from the floor (also: vs. Cal State Fullerton).
- Appeared in back-to-back games (vs. Kennesaw State & UC San Diego) for the first time in his
 college career.

High School

- A 2022 graduate of Lincoln High School in Stockton, California.
- A four-star prospect according to 247Sports.com who was rated, at the time of his signing, the No. 89 recruit nationally, the No. 20 shooting guard and No. 10 overall in California.
- In his senior campaign he averaged 17.2 points, 5.2 rebounds, 3.3 assists, 2.8 steals and 1.2 blocks according to MaxPreas.
- As a senior was a McDonald's All-American nominee, named first team All-Northern California by MaxPreps, first-team all-state by CalHiSports and the SacHiSports Winter Player of the Year, TCAL co-Most Valuable Player of the Year.
- In three varsity seasons, according to MaxPreps, his teams went 58-11, including 26-4 in Tri-City
 Athletic League (TCAL) action and, as a senior, won the TCAL title for the first time since 2018 and
 its first playoff game since 2013.
- He led the program to the state playoffs for the first time since 1982.
- In the classroom, earned inclusion on the West team of the All-Academic All-America Game as a senior and was an honor roll designee in six of his eight high school semesters
- In a shortened junior campaign, due to COVID, he averaged 16.8 points, 6.8 rebounds 3.5 assists, 3.5 steals and 2.2 blocks
- Chose San Diego State over the likes of Villanova, Washington, Minnesota, Saint Mary's, and Colorado State amona others.

Trendina

In his last three appearances, is averaging 152.3 minutes, 5.0 points on 6-of-12 shooting (50.0 percent) and is dishing out 2.0 assists.

| ZUZZ-ZJ DAMIL-DI-DAMIL JIATIJICJ | | | | | | | | | | | | |
|----------------------------------|----|-----|-----|-----|-----|-------|-----|----|---|-----|----|----|
| Opponent | GS | MP | FG | 3FG | FT | O-D-R | PF | TP | Α | TO | S | В |
| CAL STATE FULLERTON | | 3 | 1-1 | 0-0 | 0-0 | 0-0-0 | 0 | 2 | 0 | 0 | 0 | 0 |
| BRIGHAM YOUNG | | DNP | | | | | | | | | | |
| at Stanford | | DNP | | | | | | | | | | _ |
| vs. Ohio State | | INJ | | | | | | | | | | |
| vs. Arizona | | INJ | | | | | | | | | | |
| vs. Arkansas | | INJ | | | | | | | | | | |
| UC IRVINE | | INJ | | | | | | | | | | _ |
| OCCIDENTAL | | 20 | 3-9 | 2-7 | 0-0 | 0-1-1 | 0 | 8 | 6 | 3 | 1_ | _0 |
| TROY | | DNP | | | | | | | | | | |
| vs. Saint Mary's | | DNP | | | | | | | | | | |
| KENNESAW STATE | | 11 | 3-3 | 0-0 | 1-2 | 0-0-0 | 2 | 7 | 0 | 0 | 1_ | 0 |
| UC SAN DIEGO | | 6 | 0-0 | 0-0 | 0-0 | 0-1-1 | _1_ | 0 | 0 | _1_ | 0 | _0 |
| AIR FORCE | | INJ | | | | | | | | | | |
| at UNLV | | DNP | | | | | | | | | | |
| at Wyoming | | DNP | | | | | | | | | | _ |
| NEVADA | | DNP | | | | | | | | | | |
| NEW MEXICO | | DNP | | | | | | | | | | |
| at Colorado State | | DNP | | | | | | | | | | _ |
| at Air Force | | INJ | | | | | | | | | | |
| UTAH STATE | | DNP | | | | | | | | | | |
| SAN JOSE STATE | | DNP | | | | | | | | | | |
| at Nevada | | | | | | | | | | | | _ |
| BOISE STATE | | | | | | | | | | | | _ |
| at Utah State | | | | | | | | | | | | |
| UNLV | | | | | | | | | | | | |
| at Fresno State | | | | | | | | | | | | |
| COLORADO STATE | | | | | | | | | | | | _ |
| at New Mexico | | | | | | | | | | | | _ |
| at Boise State | | | | | | | | | | | | _ |
| WYOMING | | | | | | | | | | | | _ |
| | | | | | | | | | | | | |

2022 22 CAME DV CAME CTATISTICS

| MISCELLANEOUS STATS/ SAN DIEGO STATE KECOKD | | | | | | | | | | | | |
|---|-----------|----------|--------|----------|--|--|--|--|--|--|--|--|
| 2022- | 23 Season | | Career | | | | | | | | | |
| Category | Games | SDSU W/L | Games | SDSU W/L | | | | | | | | |
| Double-Figure Scoring | 0 | 0-0 | 0 | 0-0 | | | | | | | | |
| 15-Point Games | 0 | 0-0 | 0 | 0-0 | | | | | | | | |
| | | | | | | | | | | | | |
| Led SDSU in Scoring | 0 | 0-0 | 0 | 0-0 | | | | | | | | |
| Led SDSU in Rebounding | 0 | 0-0 | 0 | 0-0 | | | | | | | | |
| Led SDSU in Assists | 0 | 0-0 | 0 | 0-0 | | | | | | | | |
| Multiple Three-Pointers | 1 | 1-0 | 1 | 1-0 | | | | | | | | |
| | | | | | | | | | | | | |

MICCELL ANEQUE CTATE /CAN DIECO CTATE DECOD

| Consecutive Games | Current | Long |
|----------------------------|---------|------|
| Consecutive Games Played | - | 2* |
| Without Fouling Out | 4 | 4* |
| Scoring A Point | - | 3 |
| At Least One Three-Pointer | - | 1 |
| One Turnover or Less | 2 | 2* |

One Turnover or Less
* - Denotes an active streak

BYRD CARFFR STATISTICS

| PIINE | TRV CARLLE STATISTICS | | | | | | | | | | | | | | | | | | |
|-------|-----------------------|---------|--------|------|--------|------|--------|------|----|----|-----|------|------|----|----|----|----|-----|------|
| Year | G-GS | MinAvg. | FG-FGA | Pct. | 3P-3PA | Pct. | FT-FTA | Pct. | OR | DR | Reb | Avg. | PF-D | ΑT | TO | BS | ST | Pts | Avg. |
| 22-23 | 4-0 | 40-10.0 | 7-13 | .538 | 2-7 | .286 | 1-2 | .500 | 0 | 2 | 2 | 0.5 | 3-0 | 6 | 4 | 0 | 2 | 17 | 4.3 |

SEASON HIGHS

Points

6 vs. Kennesaw State (12/12/22) Season

Rebounds

8 vs. Occidental (12/2/22) Season

<u>Assists</u>

Season 3 vs. Kennesaw State (12/12/22)

3 vs. Occidental (12/2/22)

Field Goals

2 vs. Kennesaw State (12/12/22) Season

2 vs. Occidental (12/2/22)

Field Goals Attempted

5 vs. Kennesaw State (12/12/22)

5 vs. Occidental (12/2/22)

Three-Point Field Goals

2 vs. Kennesaw State (12/12/22)

Three-Point FG Attempted

4 vs. Kennesaw Štate (12/12/22) Season

Free Throws

Free Throws Attempted

2 vs. UC San Diego (12/20/22) 2 vs. Occidental (12/2/22)

2 vs. UC San Diego (12/20/22)

Steals

Season

Blocked Shots

1 vs. Occidental (12/2/22) Season

Minutes Played

24:58 vs. Occidental (12/2/22)



25 • ELIJAH SAUNDERS

FORWARD • 6-8 • 240 • FRESHMAN - HS PHOENIX, ARIZ. (SUNNYSLOPE HIGH)

SDSU Record: 8-2 (.800) MW Record: 3-1 (.750)

Quick Hits

 A four-star prospect by 247Sports.com who was ranked No. 115 at his position nationally and No. 23 at power forward and No. 8 in Arizona.

As a Freshman (2022-23)

- Made his collegiate debut vs. Cal State Fullerton (11/7) playing nine minutes.
- Scored his first collegiate points vs. Occidental (12/2), also hauled in a game-best eight rebounds and recorded three assists.
- In hitting his first two 3-ptrs of the year, set a season-best w/ 6 points vs. Kennesaw State (12/12).

High School

- A 2022 graduate of Sunnyslope High School in Phoenix, Arizona.
- As a senior, averaged 22.3 points, 8.4 rebounds, and 2.4 assists per game according to MaxPreps and had 11 double doubles.
- Physically is ready to play immediately and can score from all three levels.
- In three seasons at Sunnyslope, according to MaxPreps, his teams went 69-10, including 23-3 in league play & never finished worse than second place and won the 2021 6A state championship and 2021-22 6A Southwest title finishing ranked No. 6 in the state.
- The Arizona Republic honored him with inclusion on its All-Arizona team following both his junior and senior campaigns.
- Chose San Diego State over the likes of Miami, Notre Dame, South Carolina, St. John's and Virginia, and multiple teams in the Mountain West.

Trending

- Appeared four consecutive games, from Kennesaw State to at UNLY, the longest such streak of
- In the games against Kennesaw State & UC San Diego, averaged 4.0 points on 33.3 percent shooting (2-of-6) from the floor, 40.0 percent (2-of-5) from the bonus distance, with 1.5 rebounds and 2.0 assists.

| | 2022-23 | GAM | F-RA- | GAN | NE STAT | 1511 | r? | | | | |
|-----------------------------|----------|------------|-------|------|---------|------|----|-----|-----|---|----|
| Opponent | GS MP | FG | 3FG | FT | O-D-R | PF | TP | Α | TO | S | В |
| CAL STATE FULLERTON | 9 | 0-2 | 0-2 | 0-0 | 0-0-0 | 1 | 0 | 0 | 1 | 0 | 0 |
| BRIGHAM YOUNG | DNP | | | | | | | | | | _ |
| at Stanford | DNP | | | | | | | | | | _ |
| vs. Ohio State | DNP | | | | | | | | | | |
| vs. Arizona | 4 | 0-2 | 0-1 | 0-0 | 0-0-0 | 1 | 0 | 0 | 0 | 0 | 0 |
| vs. Arkansas | DNP | | | | | | | | | | |
| UC IRVINE | DNP | | | | | | | | | | |
| OCCIDENTAL | 25 | 2-5 | 0-1 | 0-2 | 3-5-8 | 0 | 4 | 3 | 2 | 0 | _1 |
| TROY | 3 | 0-0 | 0-0 | 0-0 | 0-1-1 | 0 | 0 | 0 | _1_ | 0 | 0 |
| vs. Saint Mary's | DNP | | | | | | | | | | _ |
| KENNESAW STATE | 15 | 2-5 | 2-4 | 0-1 | 1-2-3 | 0 | 6 | 3 | 1 | 0 | 0 |
| UC SAN DIEGO | 10_ | 0-1 | 0-1 | 2-2 | 0-0-0 | 0 | 2 | _1_ | _1_ | 0 | _0 |
| AIR FORCE | 6 | 0-0 | 0-0 | 0-0 | 0-1-1 | 0 | 0 | 0 | 0 | 0 | _0 |
| at UNLV | 3 | 0-0 | 0-0 | 0-0 | 0-0-0 | 0 | 0 | 0 | _1_ | 0 | 0 |
| at Wyoming | DNP | | | | | | | | | | _ |
| NEVADA | DNP | 0.0 | 0.0 | 0.0 | 0.00 | _ | _ | _ | _ | _ | _ |
| NEW MEXICO | 4 | 0-0 | 0-0 | 0-0 | 0-2-2 | 0 | 0 | 1 | 0 | 0 | 0 |
| at Colorado State | DNP | | | | | | | | | | _ |
| at Air Force | DNP | | | | | | | | | | _ |
| UTAH STATE | DNP 2 | 0-1 | 0.1 | 0-1 | 0.00 | _ | _ | _ | _ | ^ | _ |
| SAN JOSE STATE at Nevada | | <u>U-1</u> | 0-1 | U- I | 0-0-0 | 0 | 0 | 0 | 0 | 0 | 0 |
| BOISE STATE | | | | | | | | _ | | _ | — |
| at Utah State | | | | | | | | _ | | _ | _ |
| UNLV | | | | | | | | _ | | _ | _ |
| at Fresno State | | | | | | | | | | | _ |
| COLORADO STATE | | | | | | | | | | | _ |
| at New Mexico | | | | | | | | | | | _ |
| at Boise State | | | | | | | | | | | _ |
| WYOMING | | | | | | | | | | | |
| | | | | | | | | | | | |

MISCELLANEOUS STATS/SAN DIEGO STATE RECORD

| 2022- | 23 Season | | Career | |
|-------------------------|-----------|----------|--------|----------|
| Category | Games | SDSU W/L | Games | SDSU W/L |
| Double-Figure Scoring | 0 | 0-0 | 0 | 0-0 |
| 15-Point Games | 0 | 0-0 | 0 | 0-0 |
| Led SDSU in Scoring | 0 | 0-0 | 0 | 0-0 |
| Led SDSU in Rebounding | 1 | 1-0 | 1 | 1-0 |
| Led SDSU in Assists | 0 | 0-0 | 0 | 0-0 |
| Multiple Three-Pointers | 1 | 1-0 | 1 | 1-0 |
| One Turnover or Less | 9 | 7-2 | 9 | 7-2 |

| Consecutive Games | Current | Long |
|----------------------------|---------|------|
| Consecutive Games Played | 1 | 4 |
| Without Fouling Out | 10 | 10* |
| Scoring A Point | - | 2 |
| At Least One Three-Pointer | - | 1 |
| One Turnover or Less | 7 | 7* |

SALINDERS CARFER STATISTICS

| JAUI | IPEILS | CAILLIN 5 | IAIISIIC | | | | | | | | | | | | | | | | |
|-------|--------|-----------|----------|------|--------|------|--------|------|----|----|-----|------|------|----|----|----|----|-----|------|
| Year | G-GS | MinAvg. | FG-FGA | Pct. | 3P-3PA | Pct. | FT-FTA | Pct. | OR | DR | Reb | Avg. | PF-D | ΑT | TO | BS | ST | Pts | Avg. |
| 22-23 | 10-0 | 81-8.1 | 4-16 | .250 | 2-10 | .200 | 2-6 | .333 | 4 | 11 | 15 | 1.5 | 2-0 | 8 | 7 | 1 | 0 | 12 | 1.2 |

18 vs. UC Irvine (11/29/22) Season 19 vs. UC San Diego (12/22/21) Career

Rebounds

11 at UNLV (12/31/22 Season 15 at Arizona State (12/10/20) Career

Assists

2 vs. Nevada (1/10/23) Season 2 at Wyoming (1/7/23) 2 vs. Troy (12/5/22) 4 vs. San José State (3/2/19) Career

Field Goals

7 vs. UC Irvine (11/29/22) Season 9 vs. UC San Diego (12/22/21) Career

Field Goals Attempted

11 vs. UC Irvine (11/29/22) Season Career 14 at UNLV (1/1/22)

Three-Point Field Goals

1 vs. UC San Diego (12/20/22) Career 1 - 2x, last: vs. UC San Diego (12/20/22)

Three-Point FG Attempted

1 vs. UC San Diego (12/20/22) Season 2 at Arizona State (12/10/20) Career

Free Throws

6 vs. Brigham Young (11/11/22) Season 8 vs. Nevada (1/7/21) Career

Free Throws Attempted

8 vs. Brigham Young (11/11/22) Career 12 at Brigham Young (11/12/21)

Steals

4 vs. Brigham Young (11/11/22) Season 5 vs. New Mexico (1/31/22) Career

Blocked Shots

4 vs. Ohio State (11/21/22) Season 6 vs. Saint Mary's (12/22/20) Career

Minutes Played

30:38 vs. Troy (12/5/22) Season Career 34:12 vs. Utah State (2/15/22)

IN THE SDSU RECORD BOOK

CAREER

Blocked Shots

No. 3 - 203

Field Goal Percentage

No. 10 - 5383 Rebounds

No. 3 - 793

Victories

No. 8 - 97

Conference Victories No. 7 - 48

Starts No. 5 - 112

Games

No. 10 - 128

SINGLE SEASON

Blocked Shots

No. 6 - 71 (2021-22)

Field Goal Percentage

No. 13 - .578 (2020-21)

MENSAH CARFER STATISTICS



NATHAN MENSAH

Opponent CAL STATE FULLERTON

BRIGHAM YOUNG

WYOMING

FORWARD • 6-10 • 230 • SENIOR - 4L LABADI. ACCRA. GHANA (FINDLEY PREP (NEV.))

2021-22 Mountain West Defensive Player of the Year, Mountain West All-Defensive Team, Third-Team All-Mountain West 2020-21

SDSU Record: 97-31 (.758) MW Record: 48-15 (.762)

HM All-Mountain West, MW All-Defensive Team, Dr. Jim Malik Academic Achievement Award Aztec Scholar-Athlete

4-6

28

2022-23 GAME-BY-GAME STATISTICS

FG 3FG FT O-D-R

5-6 0-0 0-0 1-5-6

0-0 0-1

0-0 6-8 4-6-10

2-3-5

14

1 0

Quick Hits

- Utilizing the extra year of eligibility offered by the NCAA due to the COVID-19 pandemic.
- No. 11 active shot blocker in Division I (203 career blocks).
- At Colorado State (1/18/23) became the second player in program history to achieve 800 points, 700 rebounds and 200 blocked shots (also: Leonard Allen - 1982-85) in his career.
- One of three active Division I players who are 6-10 or taller who have amassed at least 870 points, 790 rebounds, 200 blocks and hit two 3-pointers & the only one playing for the school where he started his college career.

As a Senior (2022-23 Season)

MW Rankings: No. 3 in blocks, No. 6 in offensive rebounds, No. 9 in rebounds NCAA Rankings: No. 68 in blocks , No. 72 in blocks per game

- Totaled 10 points, on 5-of-6 from the floor, and grabbed 6 rebounds vs. Cal State Fullerton (11/7).
- 14-point, 10 rebound double double vs. Brigham Young (11/11) is his first of the campaign and seventh of his career.
- Posted a season-high 18 points off of 7-11 (63.6%) shooting from the floor in the win over UC Irvine (11/29).
- Knocked down his first 3-point attempts on the year, vs. UC San Diego (12/20).

As a Senior (2021-22 Season)

MW Rankings: No. 1 in blocks, No. 5 in offensive rebs, No. 7 in rebounds, No. 11 in defensive rebounds. No. 15 in steals.

NCAA Rankings: No. 26 in blocks, No. 30 in blocks per game, No. 146 in offensive rebounds per game, No. 166 in rebounds, No. 168 in rebounds per game, No. 304 in defensive rebounds per game

- Was one of five players nationally who are 6-10 or taller to block at least 71 shots and make at least one 3-pointer.
- Against Long Beach State (11/30) grabbed 11 rebounds without scoring a point and became the only Aztec to grab double digit boards without appearing in the scoring column, since the start of the 1996-97 season.
- Recorded a block in 30-of-32 appearances & had at least two blocks in 22 contests.

As a Junior (2020-21 Season)

MW Rankings: 3rd in blocks, 9th in offensive rebounds, 9th in rebounds, 14th in defensive rebounds NCAA Rankings: 64th in blocks, 97th in blocks per game, 170th in rebounds, 251st in offensive rebounds per game, 314th in rebounds per game, 333rd in double doubles

- Led the team in field goal percentage, offensive, defensive and overall rebounds, and blocks.
- Recorded his fifth and sixth career double doubles.
- Was one of three players in Div. I, to record at least 18 points, 13 rebounds and 6 blocks in a game and had the best shooting .889 (8-of-9 FGs) & free throw percentage 1,000 (2-of-2).
- Had nine games with multiple blocks including a career-high six vs. Saint Mary's (12/22).

As A Sophomore (2019-20 Season)

- Despite the limited number of games his 22 blocks would have still ranked ninth in the MW and extrapolated out to 32 games, he would have led the league with 54.
- Shot a team-leading 61.7 percent (37-of-60), regardless of the number of games played.

As a Freshman (2018-19 Season)

MW Rankings: 5th in blocks, 10th in offensive rebounds, 16th in rebounds.

- 187 rebounds and a team-leading 39 blocks rank eighth and fourth, respectively, in SDSU's Division I freshman record book.
- Shot a team-high .541 (72-of-133) from the floor; the only player to shoot over .500 with a minimum of 100 shot attempts.
- Scored a season-high 16 points on 7-of-7 shooting against New Mexico, equaling a Mountain West & Viejas Arena single-game field goal percentage record.

- Only Aztec, since 1996-97, to shoot 100 percent with a minimum 3 FGA and 7 rebounds in a game. Has done it three times including vs. Arizona (11/21).
- Has at least one block in 55 of his last 63 games, including two or more in 33 of those 55 outings.
- Has shot at least 50.0 percent in 15-of-21 games this season & for his career, when he shoots at least 40.0 percent, SDSU is 71-22.
- In seven career double doubles, averages 13.9 points on 65.5 percent shooting (38-of-58) and 11.7 boards, and the Aztecs are 6-1 in those contests.
- After a medical issue in 2019-20 that cost him 19 games of the season, has played in 81 straight, the most among active Aztecs who have only played for SDSU in their career.
- His 1.611 blocks per game rank fourth in program history, ahead of the likes of SDSU HoF player Michael Cage (1.053/game).

vs. Ohio State 1-3 0-0 0-0 vs. Arizona 24 3-3 0-0 3-4 3-4-7 0 0 1-2 0-0 0-0 1-3-4 vs. Arkansas **UC IRVINE** 26 7-11 0-0 4-6 OCCIDENTAL 9 2-4 0-0 0-0 1-1-2 0 TROY 3-5 0-0 1-2 4-5-9 vs. Saint Mary's 18 2-4 0-0 0-0 2-2-4 KENNESAW STATE 2-4 0-0 2-2 1-8-9 0 0 UC SAN DIEGO 17 2-7 1-1 1-2 0-3-3 18 1-4 0-0 0-0 2-5-7 0-5 0-0 3-4 4-7-11 3-6 0-0 1-1 2-1-3 at Wyoming NEVADA 29 3-4 0-0 2-2 2-3-5 0 NEW MEXICO 4-4 0-0 0-0 21 at Colorado State 2-6 0-0 2-3 2-4-6 at Air Force 14 2-6 0-0 0-0 4-2-6 0 1 0 **UTAH STATE** 4-6 0-0 2-4 2-2-4 10 0 0 1 20 SAN JOSE STAT 0-0 2-2 at Nevada BOISE STATE at Utah State at Fresno State COLORADO STATE at New Mexico at Boise State

MISCELLANEOUS STATS/SAN DIEGO STATE RECORD 2022-23 Season Category SDSU W/L SDSII W /L Double-Figure Scoring 4-0 31 26-5 15-Point Games 10-Rebound Games 2-0 17 Double-Doubles 1-0 6-1 Led SDSU in Scoring Led SDSU in Rebounding 41-11 11 10-1 Led SDSU in Assists 0-0 1-0 15 14-1 95 71-24 One Turnover or Less Consecutive Games Current Long **Double-Figure Scoring Double-Figure Rebounding** Consecutive Games Played 81 81* Without Fouling Out 24 Scoring A Point 33 21 With A Block 24 One Turnover or Less 15

| IVILIA | IJAII SE | MINEEN SIA | 11131143 | | | | | | | | | | | | | | | | |
|--------|----------|------------|----------|------|--------|-------|---------|------|-----|-----|-----|------|--------|----|-----|-----|----|-----|------|
| Year | G-GS | MinAvg. | FG-FGA | Pct. | 3P-3PA | Pct. | FT-FTA | Pct. | OR | DR | Reb | Avg. | PF-D | AT | TO | BS | ST | Pts | Avg. |
| 18-19 | 34-20 | 642-18.9 | 72-133 | .541 | 0-0 | .000 | 46-65 | .708 | 80 | 107 | 187 | 5.5 | 94-4 | 20 | 22 | 39 | 9 | 190 | 5.6 |
| 19-20 | 13-13 | 263-20.2 | 37-60 | .617 | 0-0 | .000 | 16-25 | .640 | 27 | 62 | 89 | 6.8 | 30-0 | 4 | 14 | 22 | 10 | 90 | 6.9 |
| 20-21 | 28-27 | 600-21.4 | 88-152 | .579 | 0-3 | .000 | 51-85 | .600 | 56 | 114 | 170 | 6.1 | 75-2 | 16 | 32 | 39 | 16 | 227 | 8.1 |
| 21-22 | 32-32 | 791-24.7 | 92-191 | .482 | 1-4 | .250 | 40-75 | .533 | 76 | 145 | 221 | 6.9 | 89-4 | 20 | 40 | 71 | 27 | 225 | 7.0 |
| 22-23 | 21-20 | 439-20.9 | 55-103 | .534 | 1-1 | 1.000 | 29-41 | .707 | 42 | 84 | 126 | 6.0 | 44-3 | 10 | 22 | 32 | 18 | 140 | 6.7 |
| TOTAL | 128-112 | 2.736-21.4 | 344-639 | .538 | 2-8 | .250 | 182-291 | .625 | 281 | 512 | 793 | 6.2 | 332-13 | 70 | 130 | 203 | 80 | 872 | 6.8 |

12 at UNLV (12/31/22) Season 14 at Air Force (1/22/21) Career

Rebounds

Career

8 at Air Force (1/21/23) 8 at Air Force (1/21/23) 8 at Colorado State (2/4/22) 8 vs. Colorado State (1/8/22) 8 at UNLV (1/1/22)

Assists

Season 4 vs. Saint Mary's (12/10/22) 4 vs. Saint Mary's (12/10/22) Career

Field Goals

6 at UNLV (12/31/22) Season 6 at UNLV (12/31/22)

Field Goals Attempted

7 at UNLV (12/31/22) Season 9 vs. UCLA (11/25/20) Career 9 at Brigham Young (11/9/19)

Three-Point Field Goals

Season

1 - 8x; last: vs. Colorado St. (3/11/22) Career

Three-Point FG Attempted

1 at Wyoming (1/7/23) 1 vs. Arizona (11/22/22) 1 vs. Brigham Young (11/11/22)

3 vs. Pepperdine (12/6/20) Career

Free Throws

3 vs. San Jose State (1/28/23)

4 at Air Force (1/22/21) 4 vs. UC Irvine (11/27/20) 4 vs. Brown (12/29/18)

Free Throws Attempted

4 vs. San Jose State (1/28/23) Season Career 8 vs. UC Irvine (11/27/20)

Steals

3 at Stanford (11/15/22) Season 4 at IINIV (1/1/22) Career 4 at Colorado State (2/12/19)

Blocked Shots 2 vs. San Jose State (1/28/23) 2 - 9x; last: vs. San Jose State (1/28/23)

Minutes Played

28:09 vs. Arkansas (11/23/22) Season 30:34 vs. Creighton (3/17/22)

IN THE SDSU RECORD BOOK

CAREER

Victories

No. 12 - 87

Conference Victories

No. 11 - 47

33 • AGUEK AROP

(ah-GWOOK ah-ROPE)

FORWARD • 6-6 • 220 • SENIOR - 4L OMAHA, NEB. (OMAHA SOUTH HIGH)

SDSU Record: 87-30 (.744) MW Record: 47-14 (.770)

Quick Hits

- Is utilizing the extra year of eligibility offered by the NCAA due to the COVID-19 pandemic.
- Generally does not practice, to limit wear and tear on his body.
- In 67-of-117 career games, his defensive boards are fewer than or equal to his offensive rebounds. When he totals more offensive than defensive boards in a game (36 times), SDSU is 29-7 and in games where his offensive rebounds are greater than or equal his defensive numbers (66 times) SDSU is 53-13.
- Grabbed 95 offensive rebounds in 869 minutes in the previous three seasons, an average of 4.4 offensive boards per 40 minutes played.
- In the previous three years pulled down more offensive (95) than defensive rebounds (83).
- Does all the little things that don't end up in the box score, but are needed to win games.

As a Senior (2022-23 Season)

- In 10 minutes vs. Cal State Fullerton (11/7) scored 2 pts, grabbed a rebound & had a steal.
- Against Brigham Young, became the third Aztec on the roster to play in at least 100 career games
- Picked up a then season-best six points on 3-of-3 shooting from the floor vs. Stanford (11/15).
- Against Arkansas (11/23) scored 7 pts, the 5th time (4-1) in his career where he shot 100 percent in a game w/ a minimum of 3 FGA.
- Dished out a career-high 4 assists vs. Saint Mary's (12/10).

As a Senior (2021-22 Season)

MW Rankings: No. 10 in offensive rebounds

- Appeared in 24 games, the most since he played in 31 as a freshman.
- Matched single-season bests for field goals (37) and 3-pointers (3) and set a new career-high with
- Snatched 39 offensive boards, a single-season high, and his 82 total rebounds was one off his
- Set a career-high at UNLV (1/1) with 8 rebounds and then matched it vs. Colorado State (1/8), & at Colorado State (2/4).
- Was 6-of-7 at UNLY w/ a season-best 12 points, and matched a season best with five rebounds.

As a Junior (2020-21 Season)

- Limited to 20 games, including earning his first seven career starts.
- In 9-of-20 games, totaled more offensive than defensive boards, including a season and career-high five offensive boards vs. San Jose State (2/8).
- For the second consecutive season grabbed more offensive (30) than defensive rebounds (16).
- Scored a career-high 14 points at Air Force (1/22) where he went 5-of-5 from the floor and 4-of-6 from the line.

As a Sophomore (2019-20 Season

- Due to injury was limited to 22 games, all off the bench.
- In 11-of-22 games he had either more offensive than defensive rebounds or the two stats were

- The only Aztec to record more offensive rebounds (26) than defensive boards (24).

As a Freshman (2018-19 Season)

- Had at least one offensive rebound in 10-of-11 games to finish the season.
- Enjoyed two games in double figure scoring; vs. Brown (11 pts.) and vs. New Mexico (10 pts.)
- Had 83 rebounds in just 453 minutes this season (7.3 rebounds per 40 minutes).

- When he grabs at least one offensive rebound, the Aztecs are 59-22, and when he has two or more offensive boards, SDSU has a 31-9 record.
- Has shot .500 or better in 16-of-19 appearances this season and in 60 career games is 49-11 when he shoots at least .500 from the field.
- Is playing a career-high 15.5 minutes per game in 2022-23.
- For his career, per 40 minutes played, averages 10.3 points, 7.6 rebounds, 2.0 assists, 1.8 steals and 0.9 blocks.
- 149 of his 309 career rebounds have come on the offensive glass.

AROP CAREER STATISTICS

| Year | G-GS | MinAvg. | FG-FGA | Pct. | 3P-3PA | Pct. | FT-FTA | Pct. | OR | DR | Reb | Avg. | PF-D | AT | TO | BS | ST | Pts | Avg. |
|-------|-------|------------|---------|------|--------|------|--------|------|-----|-----|-----|------|-------|----|----|----|----|-----|------|
| 18-19 | 31-0 | 453-14.6 | 37-83 | .446 | 3-15 | .200 | 19-31 | .613 | 34 | 49 | 83 | 2.7 | 48-1 | 30 | 26 | 18 | 17 | 96 | 3.1 |
| 19-20 | 22-0 | 218-9.9 | 32-64 | .500 | 0-6 | .000 | 5-8 | .625 | 26 | 24 | 50 | 2.3 | 23-0 | 8 | 13 | 5 | 8 | 69 | 3.1 |
| 20-21 | 20-7 | 278-13.9 | 33-68 | .485 | 2-13 | .154 | 15-31 | .484 | 30 | 16 | 46 | 2.3 | 45-0 | 13 | 18 | 3 | 14 | 83 | 4.2 |
| 21-22 | 25-0 | 375-15.0 | 37-81 | .457 | 3-9 | .333 | 11-25 | .440 | 39 | 43 | 82 | 3.3 | 36-0 | 13 | 21 | 7 | 25 | 88 | 3.5 |
| 22-23 | 19-0 | 292-15.4 | 37-51 | .725 | 0-3 | .000 | 7-13 | .538 | 20 | 28 | 48 | 2.5 | 37-0 | 18 | 13 | 5 | 10 | 81 | 4.3 |
| TOTAL | 117-7 | 1,616-13.8 | 176-347 | .507 | 8-46 | .174 | 57-108 | .528 | 149 | 160 | 309 | 2.6 | 189-1 | 82 | 91 | 38 | 74 | 417 | 3.6 |

| | 2022 | 2-23 | GAM | E-BY- | GAN | ne stat | ISTI | CS | | | | |
|---------------------|------|------|-----|-------|-----|---------|------|----|-----|-----|---|----|
| Opponent | GS | MP | FG | 3FG | FT | O-D-R | PF | TP | Α | TO | S | В |
| CAL STATE FULLERTON | | 10 | 1-1 | 0-0 | 0-2 | 0-1-1 | 2 | 2 | 0 | 1 | 1 | 0 |
| BRIGHAM YOUNG | | 16 | 1-3 | 0-1 | 0-2 | 1-3-4 | 2 | 2 | 1 | 0 | 1 | 0 |
| at Stanford | | 12 | 3-3 | 0-0 | 0-0 | 0-0-0 | 4 | 6 | 2 | 1 | 3 | 0 |
| vs. Ohio State | | 17 | 2-3 | 0-0 | 2-2 | 1-3-4 | _1_ | 6 | 2 | _1_ | 1 | 0 |
| vs. Arizona | | 18 | 3-4 | 0-1 | 0-0 | 1-2-3 | 1 | 6 | 0 | 1 | 0 | 0 |
| vs. Arkansas | | 28 | 3-3 | 0-0 | 1-2 | 1-2-3 | 4 | 7 | 1 | 0 | 0 | _1 |
| UC IRVINE | | 12 | 1-2 | 0-0 | 0-0 | 1-2-3 | 1 | 2 | 0 | 0 | 0 | 0 |
| OCCIDENTAL | | DNP | | | | | | | | | | |
| TROY | | 20 | 4-5 | 0-0 | 0-0 | 3-2-5 | 2 | 8 | 1 | 1 | 1 | 0 |
| vs. Saint Mary's | | 21 | 3-5 | 0-0 | 0-0 | 3-0-3 | 2 | 6 | 4 | 1 | 1 | _1 |
| KENNESAW STATE | | 5 | 1-2 | 0-0 | 0-0 | 0-0-0 | 2 | 2 | 1 | 1 | 0 | 0 |
| UC SAN DIEGO | | 10 | 2-2 | 0-0 | 0-0 | 1-0-1 | 0 | 4 | 0 | 0 | 0 | 0 |
| AIR FORCE | | - 11 | 0-0 | 0-0 | 0-0 | 0-1-1 | _1_ | 0 | 1 | 0 | 1 | 0 |
| at UNLV | | 23 | 6-7 | 0-0 | 0-0 | 4-1-5 | 3 | 12 | 0 | 3 | 0 | 0 |
| at Wyoming | | 9 | 1-2 | 0-1 | 0-0 | 1-0-1 | 3 | 2 | 0 | _1_ | 1 | 0 |
| NEVADA | | 8 | 0-0 | 0-0 | 0-0 | 0-0-0 | 2 | 0 | _1_ | 0 | 0 | 0 |
| NEW MEXICO | | INJ | | | | | | | | | | _ |
| at Colorado State | | 23 | 2-3 | 0-0 | 1-1 | 0-3-3 | 2 | 5 | 0 | _1_ | 0 | 0 |
| at Air Force | | 23 | 2-4 | 0-0 | 0-0 | 2-6-8 | 3 | 4 | 0 | 1 | 0 | _1 |
| UTAH STATE | | 12 | 1-1 | 0-0 | 0-0 | 1-1-2 | _1_ | 2 | 2 | 0 | 0 | 0 |
| SAN JOSE STATE | | 17 | 1-1 | 0-0 | 3-4 | 0-1-1 | _1_ | 5 | 2 | 0 | 0 | 0 |
| at Nevada | | | | | | | | | | | | _ |
| BOISE STATE | | | | | | | | | | | | |
| at Utah State | | | | | | | | | | | | _ |
| UNLV | | | | | | | | | | | | _ |
| at Fresno State | | | | | | | | | | | | _ |
| COLORADO STATE | | | | | | | | | | | | _ |
| at New Mexico | | | | | | | | | | | | _ |
| at Boise State | | | | | | | | | | | | _ |
| WYOMING | | | | | | | | | | | | _ |
| | | | | | | | | | | | | |

| 2022- | 23 Season | | Career | |
|------------------------|-----------|----------|--------|----------|
| Category | Games | SDSU W/L | Games | SDSU W/L |
| Double-Figure Scoring | 1 | 1-0 | 6 | 5-1 |
| 15-Point Games | 0 | 0-0 | 0 | 0-0 |
| | | | | |
| Led SDSU in Scoring | 0 | 0-0 | 0 | 0-0 |
| Led SDSU in Rebounding | 1 | 1-0 | 5 | 3-2 |
| Led SDSU in Assists | 1 | 0-1 | 4 | 2-2 |
| | | | | |

MISCELLANEOUS STATS/SAN DIEGO STATE RECORD

| Consecutive Games | Current | Long |
|--------------------------|---------|------|
| Consecutive Games Played | 4 | 17 |
| Without Fouling Out | 114 | 114* |
| Scoring A Point | 4 | 16 |
| One Turnover or Less | 6 | 12 |

Multiple Steals



GAME 1

No. 19 San Diego State 80 Cal State Fullerton 57

Nov. 7, 2022 | San Diego, Calif. Steve Fisher Court at Viejas Arena | Att: 11,923

SAN DIEGO - Darrion Trammell hit three 3-pointers during a 29-10 run to open the second half and finished with 18 points for No. 19 San Diego State, which beat Cal State Fullerton 80-57 Monday night to begin one of the most eagerly anticipated seasons in school history.

Fellow newcomer Jaedon LeDee and Lamont Butler scored 11 points apiece and Nathan Mensah had 10 for the Aztecs, who won their 10th straight opener and their 17th in 18 seasons.

Vincent Lee scored 11 and Jalen Harris 10 for the Titans, the defending Big West Conference champions.

SDSU was the preseason pick to win the Mountain West Conference and Trammell was selected preseason newcomer of the year.

"I just play basketball," Trammell said. "All the accolades are nice but I came here to win. I have bigger things on my mind, tournament dreams. I'm all about the team."

Trammell made a 3-pointer to open the game. The Titans stayed close throughout the first half and the Aztecs made only two shots in the last five minutes to lead 32-25 at halftime.

But SDSU came to life in the opening minutes of the second half. Trammell hit a 3 and Keshad Johnson and Matt Bradley had slam dunks for a 44-29 lead that prompted the Titans to call a timeout. SDSU continued to pour it on with two more 3-pointers from Trammell and 3s from Butler and Micah Parrish. The Aztecs pushed the lead to 61-35 with 11:25 to go.

"We can wear teams down," Trammell said. "We've got a very deep team. Everyone has their own thing that they do. That's definitely going to carry us deep all year."

San Diego State coach Brian Dutcher said the Aztecs had too many turnovers in the first half so he called more set plays in the second half to get them into a pattern.

"I don't want to do that. I want to run, I want to play free and I want them to make better decisions on the break," Dutcher said. "I think that will come as the season goes on.

| Cal State Ful | | 3FG | FT | R | F | TP | Α | TO | S | В | MP |
|-------------------|-------|------|-------|-----|-----|------|-----|-----|-----|-----|-----|
| Lee * | 3-5 | 0-0 | 5-6 | 5 | 3 | 11 | 2 | 1 | 0 | 1 | 27 |
| Harris * | 5-11 | 0-2 | 0-1 | 0 | 3 | 10 | 1 | 4 | _1_ | 0 | 26 |
| Jones * | 2-8 | 2-5 | 3-3 | 2 | 3 | 9 | 0 | 4 | 0 | 0 | 31 |
| Wrightsell Jr. * | 3-10 | 0-6 | 2-2 | 3 | 2 | 8 | _1_ | 5 | 0 | 0 | 28 |
| San Antonio * | 1-2 | 0-0 | 0-0 | 3 | 5 | 2 | 1 | 1 | 0 | 0 | 27 |
| Eaton | 2-4 | 0-1 | 0-0 | 3 | 1 | 4 | 1 | 1 | 1 | 0 | 14 |
| Wade | 1-4 | 0-2 | 1-1 | 7 | _1_ | 3 | 0 | _1_ | 0 | 2 | 22 |
| Bastian | 1-1 | 0-0 | 1-2 | 1 | 1 | 3 | 0 | 0 | 2 | 0 | 9 |
| Doumbia | 0-0 | 0-0 | 1-2 | 1 | 1 | 1 | 0 | 1 | 1 | 0 | 4 |
| Carper | 2-6 | 2-6 | 0-0 | 1 | 0 | 6 | 0 | 0 | 1 | 0 | 9 |
| Blackmore | 0-0 | 0-0 | 0-0 | 0 | 0 | 0 | 0 | 0 | 0 | 0 | 3 |
| TEAM | | | | 5 | | | | 0 | | | |
| Totals | 20-51 | 4-22 | 13-17 | 31 | 20 | 57 | 6 | 18 | 6 | 3 | 200 |
| | | | | | | | | | | | |
| San Diego St | | 3FG | FT | R | F | TP | A_ | TO. | S | В | MP |
| Johnson * | 1-4 | 0-1 | 2-4 | 3 | _1_ | 4 | 2 | 1_ | 0 | 0 | 17 |
| Mensah * | 5-6 | 0-0 | 0-0 | 6 | 3 | 10 | 0 | 0 | _1_ | _1_ | 23 |
| Butler * | 5-10 | 1-4 | 0-0 | 3 | 3 | - 11 | 6 | 1_ | 4 | 0 | 23 |
| <u>Trammell</u> * | 6-7 | 4-5 | 2-2 | 2 | 1 | 18 | 1 | 2 | 3 | 0 | 24 |
| Bradley * | 2-7 | 0-2 | 4-4 | 4 | 2 | 8 | 2 | 1 | 1 | 0 | 23 |
| <u>Le Dee</u> | 4-9 | 0-1 | 3-6 | 4 | _1_ | 11 | 3 | 1_ | _1_ | 0 | 18 |
| <u>Seiko</u> | 1-1 | 1-1 | 3-3 | _1_ | _1_ | 6 | 1_ | 0 | 0 | 0 | 16 |
| Parrish | 1-3 | 1-1 | 2-2 | 0 | 0 | 5 | 2 | 1 | 1 | 0 | 21 |
| Arop | 1-1 | 0-0 | 0-2 | 1 | 2 | 2 | 0 | 1_ | 1 | 0 | 10 |
| Saunders | 0-2 | 0-2 | 0-0 | 0 | _1_ | 0 | 0 | _1_ | 0 | 0 | 9 |
| Byrd | 1-1 | 0-0 | 0-0 | 0 | 0 | 2 | 0 | 0 | 0 | 0 | 3 |
| Barnett | 0-0 | 0-0 | 0-0 | _1_ | 0 | 0 | _1_ | 2 | 0 | 0 | 4 |
| Johnson Jr. | 0-0 | 0-0 | 0-0 | 0 | 1 | 0 | 0 | 0 | 0 | 0 | 4 |
| Alger | 1-1 | 1-1 | 0-0 | 0 | 0 | 3 | 0 | 0 | 0 | 0 | 2 |
| Ty. Broughton | 0-0 | 0-0 | 0-0 | 0 | 0 | 0 | 0 | 1_ | 0 | 0 | 2 |
| Tr. Broughton | 0-0 | 0-0 | 0-0 | 0 | 0 | 0 | 0 | 0 | 0 | 0 | 2 |
| TEAM | | | | 5 | | | | 0 | | | |
| Totals | 28-52 | 8-18 | 16-23 | 30 | 16 | 80 | 18 | 12 | 12 | - 1 | 200 |

Halftime: San Diego State 32, Cal State Fullerton 25. FG%: San Diego State 42.3, Cal State Fullerton 40.7. 3FG%: San Diego State 25.0, Cal State Fullerton 0.0. FT%: Cal State Fullerton 100, San Diego State 66.7. Officials: John Higgins, Mike Reed, Tommy Johnson. Technicals: none.



GAME 2

No. 19 San Diego State 82 Brigham Young 75

Nov. 11, 2022 | San Diego, Calif. Steve Fisher Court at Viejas Arena | Att.: 12,414

SAN DIEGO - Jaedon LaDee scored 26 points and Darrion Trammell added 21 to help No. 19 San Diego State beat rival BYU 82-75 on Friday night.

San Diego State led by two with 2 minutes left when Trammell hit a 3-pointer with the shot clock winding down to almost zero. BYU then respond to get back within two with 83 seconds left.

LaDee sealed the game with a layup that gave the Aztecs a fivepoint lead.

Spencer Johnson scored 17 points and Rudi Williams added 15 for BYU.

After a lackluster opening half, the Aztecs turned up their offense in the back-and-forth second half, but were unable to solve BYU's aggressive defense until the final minutes.

"I don't know if it was poetry, but it was hard-fought basketball," said Aztecs coach Brian Dutcher. "We've worn teams down in the first couple of games. We continue to play hard, even though we don't play great all the time. We just made enough plays to get a win today."

For BYU, San Diego State proved to be "a different animal" than Idaho State, the Cougars' season-opening opponent last Monday, reflecting Pope's post-game warning to his team after that tight five-point win.

Last Monday, when San Diego State opened its season with a convincing 80-57 win at home over Cal State Fullerton, 14 of its roster players saw action. That wasn't the case against BYU, as Dutcher went with his core starting lineup, with only four subs coming off the heach

The Aztecs more than lived up to their preseason billing as a Top 20 team, which gave their raucous 2,500-strong student cheering section known as "The Show" plenty to cheer and jeer about.

Despite the loss, the Cougars retain a 50-26 overall advantage against SDSU. A year from now, the two teams are scheduled to meet in a non-conference game after BYU's move to the Big 12, ending 11 seasons in the WCC.

Friday night's first half ended with BYU holding a 4-point lead, 40-36 lead.

BIG PICTURE

San Diego State: The Aztecs are widely favored to win the league title again under sixth-year coach Brian Dutcher.

| Brigham Y | oung | FG | 3FG | FT | R | F | TP | Α | TO | S | В | MP |
|------------|------|-------|------|-------|-----|----|----|----|-----|-----|-----|-----|
| George | * | 4-7 | 2-3 | 1-1 | 6 | 4 | 11 | 2 | 2 | 1 | 0 | 30 |
| Traore | * | 5-6 | 0-0 | 4-4 | 4 | 4 | 14 | 1 | 2 | 0 | 1 | 24 |
| Robinson | * | 2-10 | 1-7 | 0-0 | 3 | 5 | 5 | 0 | 1 | 0 | 1 | 20 |
| Williams | * | 6-12 | 1-5 | 2-4 | 4 | 1 | 15 | 3 | 8 | 3 | 0 | 29 |
| Johnson | * | 7-11 | 3-5 | 0-0 | 7 | 2 | 17 | 1 | 2 | 0 | 0 | 33 |
| Waterman | | 0-1 | 0-0 | 1-2 | - 1 | 3 | 1 | 0 | 0 | 0 | 0 | 10 |
| Ally Atiki | | 1-5 | 0-0 | 1-3 | 4 | 2 | 3 | 0 | 0 | 0 | 2 | 16 |
| Stewart | | 1-6 | 1-5 | 1-2 | 1 | 3 | 4 | 1 | 1 | 1 | 0 | 12 |
| Hall | | 1-2 | 0-0 | 0-0 | 1 | 2 | 2 | 2 | 4 | 0 | 0 | 15 |
| Saunders | | 1-1 | 1-1 | 0-0 | 3 | 0 | 3 | 0 | 0 | 0 | 0 | 11 |
| TEAM | | | | | 3 | | | | 0 | | | |
| Totals | 2 | 28-61 | 9-26 | 10-16 | 37 | 26 | 75 | 10 | 20 | 5 | 4 | 200 |
| | | | | | | | | | | | | |
| San Diego | Stat | e FG | 3FG | FT | R | F | TP | Α | TO | S | В | MP |
| Johnson | * | 2-3 | 0-0 | 0-0 | 2 | 2 | 4 | 0 | 0 | 0 | 0 | 7 |
| Mensah | * | 4-6 | 0-0 | 6-8 | 10 | 2 | 14 | 1 | 1 | 4 | 3 | 28 |
| Butler | * | 2-4 | 1-2 | 0-0 | 2 | 4 | 5 | 4 | 4 | 6 | 0 | 23 |
| Trammell | * | 6-13 | 3-5 | 6-8 | 3 | 1 | 21 | 4 | 1 | 1 | 0 | 35 |
| Bradley | * | 3-16 | 0-1 | 0-0 | 4 | 2 | 6 | 2 | 0 | 0 | 0 | 29 |
| Seiko | | 0-1 | 0-1 | 0-0 | 2 | 3 | 0 | 1_ | 0 | 0 | 0 | 16 |
| LeDee | | 8-16 | 0-2 | 7-11 | 6 | 3 | 23 | 0 | 3 | _1_ | _1_ | 29 |
| Parrish | | 0-3 | 0-2 | 7-8 | 2 | 0 | 7 | 2 | _1_ | 3 | 0 | 19 |
| Arop | | 1-3 | 0-1 | 0-2 | 4 | 2 | 2 | 1 | 0 | 1 | 0 | 16 |
| TEAM | | | | | 4 | | | | 0 | | | |
| Totals | | 26-65 | 4-14 | 26-37 | 39 | 19 | 82 | 15 | 10 | 16 | 4 | 200 |

Halftime: Brigham Young 40, San Diego State 36. FG%: Brigham Young 45.9, San Diego State 40.0. 3FG%: Brigham Young 34.6, San Diego State 28.6. FT%: San Diego State 70.3, Brigham Young 62.5. Officials: David Hall, Randy McCall, Verne Harris. Technicals: none.



GAME 3 No. 17 San Diego State 74 Stanford 62

Nov. 15, 2022 | Stanford, Calif. Maples Pavilion | Att.: 3.945

STANFORD, Calif. — Jaedon LeDee scored 10 of his 14 points in the first half and No. 17 San Diego State beat Stanford for the first time, 74-62 on Tuesday night.

The Aztecs (3-0) never trailed to improve to 1-4 in the series. "We play pretty hard against anybody we play," San Diego State coach Brian Dutcher said. "I told them that we're on a really hard five-game stretch — BYU at home, Stanford at home and then three in Maui. Let's see how we do, if we're ready for that kind of challenge."

Lamont Butler had 11 points and six assists and Keshad Johnson added 11 points for the Aztecs.

Spencer Jones led Stanford (1-2) with 15 points, six rebounds and three blocks. Harrison Ingram had 11 points.

"We knew coming in it would be a battle and we'd have to play our A game to be able to get there," Stanford coach Jerod Haase said. "I don't think we played our A game but I also think that they certainly deserve a lot of credit for playing really well."

San Diego State had a 10-0 run early to open a 17-5 advantage and led by 17 in the first half.

Stanford closed the half on a 6-0 spurt to cut it to 41-30. The Cardinal later had a 10-2 run to get within six with 10:10 remaining, but the Aztecs answered with a 16-6 surge to put it out of reach.

"We kind of jumped on them in that first half a little bit and then they kind of fought back, as I thought," LeDee said. "We knew that they were going to fight back. They're at home. They're talented. It's just a little adversity for us. But we just kept wearing them down."

San Diego State scored 21 points off 17 Stanford turnovers. The Aztecs shot 51% from the field, making 8 of 21 3-point attempts. "I was most pleased that our point guards had 12 assists and one turnover," Dutcher said. "That kind of play from the point guard position will get you wins."

BIG PICTURE

The Aztecs were victorious in their first road game of the season, fighting off every Stanford run in the second half. San Diego State displayed its depth and balance offensively, along with its usual tenacious defense. The Aztecs showed why they were picked first in the preseason Mountain West poll.

| San Diego | 510 | ite FG | 316 | - H | K | _ t_ | 11 | A | 10 | ٥. | B | MP |
|--|-----|---|---|--|--------------------------------------|-----------------------|--|--------------------------------------|--------------------------------------|----------------------------|--------------------------------------|--|
| Johnson | * | 5-8 | 1-3 | 0-1 | 2 | 1 | 11 | 0 | 1 | 1 | 0 | 24 |
| Mensah | * | 1-2 | 0-0 | 0-1 | 6 | 2 | 2 | 0 | 3 | 0 | 0 | 22 |
| Butler | * | 3-5 | 2-3 | 3-4 | 0 | 3 | - 11 | 6 | 0 | 1 | 1 | 28 |
| Trammell | * | 0-5 | 0-2 | 6-7 | 3 | 6 | 6 | 6 | 1 | 4 | 0 | 29 |
| Bradley | * | 3-10 | 1-5 | 0-0 | 5 | 4 | 7 | 0 | 2 | 0 | _1_ | 22 |
| <u>Seiko</u> | | 2-3 | 2-3 | 2-2 | 3 | 1 | 8 | 1 | 1 | 0 | 0 | 22 |
| <u>Parrish</u> | | 3-7 | 2-5 | 1-1 | 2 | 4 | 9 | 0 | 0 | 0 | 0 | 18 |
| LeDee | | 6-8 | 0-0 | 2-2 | 4 | 2 | 14 | 0 | 1 | 0 | 0 | 22 |
| Arop | | 3-3 | 0-0 | 0-0 | 0 | 4 | 6 | 2 | 1 | 3 | 0 | 12 |
| TEAM | | | | | 2 | | | | 1 | | | |
| Totals | | 26-51 | 8-21 | 14-18 | 27 | 21 | 74 | 15 | 11 | 9 | 2 | 200 |
| | | | | | | | | | | | | |
| | | | | | | | | | | | | |
| Stanford | | FG | 3FG | FT | R | F | TP | Α | TO | S | В | MP |
| Stanford Keefe | * | FG 3-5 | 3FG 0-0 | FT 3-5 | R 4 | F 2 | TP 9 | A | TO 2 | S 0 | B | MP 24 |
| | * | | | | | | | | | | | |
| Keefe | | 3-5 | 0-0 | 3-5 | 4 | 2 | 9 | 0 | 2 | 0 | 0 | 24 |
| Keefe Angel | * | 3-5 3-5 | 0-0 0-2 | 3-5 3-4 | 4 | 2 | 9 9 | 0 | 2 | 0 | 0 | 24 28 |
| Keefe Angel Ingram O'Connell Jones | * | 3-5 3-5 4-9 | 0-0 0-2 1-3 | 3-5 3-4 2-2 | 4 4 | 2 2 5 4 3 | 9 9 11 1 0 | 0 1 2 1 3 | 3 3 | 0 0 | 0 0 1 | 24 28 32 22 27 |
| Keefe Angel Ingram O'Connell | * | 3-5 3-5 4-9 0-2 | 0-0 0-2 1-3 0-2 | 3-5 3-4 2-2 1-2 | 4 4 4 2 | 2 2 5 4 | 9 9 11 1 | 0 1 2 1 | 2 3 3 2 | 0 0 0 | 0 0 1 0 | 24 28 32 22 |
| Keefe Angel Ingram O'Connell Jones | * | 3-5 3-5 4-9 0-2 0-4 | 0-0 0-2 1-3 0-2 0-1 | 3-5 3-4 2-2 1-2 0-1 | 4 4 4 2 3 | 2 2 5 4 3 | 9 9 11 1 0 | 0 1 2 1 3 | 2 3 3 2 2 | 0 0 0 1 | 0 0 1 0 | 24 28 32 22 27 |
| Keefe Angel Ingram O'Connell Jones Silva | * | 3-5 3-5 4-9 0-2 0-4 2-5 | 0-0 0-2 1-3 0-2 0-1 0-1 | 3-5 3-4 2-2 1-2 0-1 1-1 | 4 4 4 2 3 0 | 2 2 5 4 3 | 9 9 11 1 0 5 | 0 1 2 1 3 2 | 2 3 3 2 2 2 | 0 0 0 1 1 | 0 0 1 0 0 | 24 28 32 22 27 16 |
| Keefe Angel Ingram O'Connell Jones Silva Jones | * | 3-5 3-5 4-9 0-2 0-4 2-5 4-15 | 0-0 0-2 1-3 0-2 0-1 0-1 2-7 | 3-5 3-4 2-2 1-2 0-1 1-1 5-7 | 4 4 4 2 3 0 6 | 2 2 5 4 3 | 9 9 11 1 0 5 15 | 0 1 2 1 3 2 | 2 3 3 2 2 2 2 | 0 0 0 1 1 0 | 0 0 1 0 0 0 | 24 28 32 22 27 16 26 |
| Keefe Angel Ingram O'Connell Jones Silva Jones Raynaud | * | 3-5 3-5 4-9 0-2 0-4 2-5 4-15 3-5 | 0-0 0-2 1-3 0-2 0-1 0-1 2-7 0-1 | 3-5 3-4 2-2 1-2 0-1 1-1 5-7 1-2 | 4 4 4 2 3 0 6 3 | 2 2 5 4 3 | 9 9 11 1 0 5 15 7 | 0 1 2 1 3 2 1 0 | 2 3 3 2 2 2 2 0 | 0 0 0 1 1 0 | 0 0 1 0 0 0 0 3 | 28 32 22 27 16 26 15 |
| Keefe Angel Ingram O'Connell Jones Silva Jones Raynaud Murrell | * | 3-5 3-5 4-9 0-2 0-4 2-5 4-15 3-5 | 0-0 0-2 1-3 0-2 0-1 0-1 2-7 0-1 1-1 | 3-5 3-4 2-2 1-2 0-1 1-1 5-7 1-2 | 4 4 2 3 0 6 3 | 2 2 5 4 3 | 9 9 11 1 0 5 15 7 | 0 1 2 1 3 2 1 0 | 2 3 3 2 2 2 0 1 | 0 0 0 1 1 0 | 0 0 1 0 0 0 0 3 | 24 28 32 22 27 16 26 15 |

Halftime: San Diego State 41, Stanford 30. FG%: San Diego State 59.3, Stanford 40.7. 3FG%: San Diego State 50.0, Stanford 22.2. FT%: San Diego State 100.0, Stanford 85.7. Officials: Tony Padilla. Mike Reed. Greaory Nixon. Technicals: none.



GAME 4

No. 17 San Diego State 88 Ohio State 77

Nov. 21, 2022 | Lahaina, Maui Lahaina Civic Center| Att.: 2,400

LAHAINA, Maui — Matt Bradley scored 18 points before fouling out in the final minutes and helped No. 17 San Diego State rally from a slow start to beat Ohio State 88-77 Monday night in the first round of the Maui Invitational.

Lamont Butler and Micah Parrish had 15 points apiece and Adam Seiko added 14 for the Aztecs (4-0).

Sean McNeil scored 20 of his 22 points in the second half for Ohio State (3-1), which was playing away from Columbus for the first time this season. Brice Sensabuagh scored 17 and Bruce Thornton 13.

Ohio State threatened to turn the momentum three times in the final minutes but the Aztecs answered each time.

Tanner Holden made a dunk and was fouled by Bradley, which was determined to be flagrant. He made both free throws to pull the Buckeyes to 80-72. Sensabaugh made one of two free throws for the Buckeyes before Parrish drained a 3 to give the Aztecs a double-digit lead.

Bradley fouled out with 2:53 left and Thornton made both free throws to pull the Buckeyes to 83-75.

Darrion Trammell of SDSU then made two free throws with 1:49 left.

In a crazy sequence with more than 13 minutes left, the Buckeyes closed within four points but then saw SDSU extend the lead back to double digits. Sensabaugh made a 3-pointer and there was a foul away from the play allowing the Buckeyes to keep the ball, and McNeil made a jumper to pull OSU to 51-47.

But the Aztecs came back to score eight points in less than a minute to jump ahead 59-47. Parrish had consecutive 3s and Butler had a steal and fed Aguek Arop for a layup. The Aztecs extended the run to 17-5 on a 3-pointer by Seiko.

Bradley made 4 of 6 3-pointers, including one to start the second half for a 40-26 lead. He scored 10 points in the first half, when the Aztecs missed their first eight shots and fell behind 5-0 before Seiko made a jumper about five minutes in to get SDSU on the board. Bradley began to heat up, including hitting two 3-pointers.

Seiko and Lamont Butler also hit big 3s to help the Aztecs to a 37-26 halftime lead.

GAME 5



No. 14 Arizona 87 No. 17 San Diego State 70

Nov. 22, 2022 | Lahaina, Maui Lahaina Civic Center| Att.: 2,400

LAHAINA, Maui — Courtney Ramey and Kerr Kriisa scored 21 points apiece and No. 14 Arizona pulled away in the second half to beat 17th-ranked San Diego State 87-70 on Tuesday night in the semifinals of the Maui Invitational.

Arizona (5-0) will play No. 10 Creighton in Wednesday's championship game. San Diego State will take on No. 9 Arkansas in the consolution finals

Azuola Tubelis had all 14 of his points in the first half and Ramey scored 12 for Arizona. A twisting layup by Tubelis on an alley-oop pass gave the Wildccats a 31-15 lead at 5:06 before intermission. Darrion Trammell hit a 3-pointer for San Diego State and turned two steals into layups to help the Aztecs close out the half on an 18-6 run to get within 37-33.

Keshad Johnson had two rebound baskets and a three-point play dunk and San Diego State used a 9-3 spurt to grab a 42-40 lead just 2:40 into the second half. It was the Aztecs first and only lead of the game.

Pelle Larsson sank a 3-pointer, Trammell missed a 3 and Oumar Ballo followed with a three-point play to put Arizona up 46-42. The Wildcats upped their lead to 10 on a Ballo free throw with 11:43 remaining and pushed it to 71-56 on a Cedric Henderson jumper with 6:58 left to play.

Ramey, a graduate transfer from the University of Texas, hit all five of his 3-point shots in his second game with Arizona. Kerr added five assists. Ballo finished with 12 points and nine rebounds before fouling out. Henderson scored 10.

Trammell topped San Diego State with 21 points. Micah Parrish scored 10.

Arizona, which came in leading the nation shooting 62.9% from the floor, shot 58.6% against the Aztecs and made 9 of 20 from beyond the arc. SDSU shot 38% overall and made only 3 of 19 from distance



GAME 6

No. 9 Arkansas 78 No. 17 San Diego State 74

Nov. 23, 2022 | Lahaina, Maui Lahaina Civic Center| Att.: 2,400

LAHAINA, Maui - Trevon Brazile had 20 points and nine rebounds off the bench, Ricky Council scored 19 points, and No. 9 Arkansas defeated No. 17 San Diego State 78-74 in overtime on Wednesday night to take third place at the Maui Invitational.

Kamani Johnson's two-handed follow of a missed layup tied the game as time ran out in regulation. In overtime, a 3-pointer by Darrion Trammell gave the Aztecs a 70-69 lead with 3:56 left but Council countered with a jumper that gave the Razorbacks a lead they would not surrender. In the final seconds, the Aztecs' Matt Bradley missed a potential tying layup with 3 seconds left and Johnson made a pair of free throws to seal the win.

San Diego State had a couple of chances to wrap up a win in the final minute or so of regulation. Bradley's reverse layup gave the Aztecs a 65-63 lead with 1:02 remaining and Adam Seiko added two free throws for a 67-63 lead with 17 seconds left. But the Aztecs' Lamont Butler fouled Anthony Black, who made both free throws, then the Razorbacks trapped the inbounds pass and Brazile came up with a steal. A few seconds later, Johnson followed a miss by Black and the game went to overtime.

Bradley scored 23 points, making 9 of 20 shots and grabbing seven rebounds for the Aztecs (4-2). Trammell scored 13 points and Keshad Johnson added 10 points with seven rebounds.

Black finished with 15 points for Arkansas (5-1).

The teams combined to miss their first 17 3-point attempts before Brazile hit one for Arkansas with 19:41 left in the game. Arkansas finished 3 for 17 from distance and San Diego State made 2 of 18.

Despite the rough 3-point shooting, Arkansas managed to shoot 40% from the field and San Diego State finished at 43.5%.

| Ohio State | | FG | 3FG | FT | R | F | TP | Α | TO | S | В | MP |
|--|----------|--|--|--|---------------------------------|---------------------------------|--|----------------------------|---------------------------------|---------------------------------|---------------------------------|--|
| Sueing | * | 3-11 | 0-1 | 0-0 | 6 | 2 | 6 | 1 | 1 | 1 | 1 | 23 |
| Key | * | 3-8 | 0-0 | 1-1 | 3 | 4 | 7 | 1 | 0 | 0 | 1 | 21 |
| Thorton | * | 4-8 | 2-5 | 3-3 | 3 | 5 | 13 | 3 | 1 | 2 | 0 | 25 |
| McNeil | * | 9-14 | 3-7 | 1-1 | 2 | 3 | 22 | _1_ | _1_ | 0 | 0 | 31 |
| Likekele | * | 0-5 | 0-1 | 2-2 | 5 | _1_ | 2 | _1_ | 3 | 0 | 0 | 29 |
| Sensabaugh | | 5-10 | 2-4 | 5-6 | 5 | 1 | 17 | 0 | 1 | 0 | 1 | 24 |
| Holden | | 1-3 | 0-1 | 2-2 | 3 | 1 | 4 | 1 | 0 | 0 | 0 | 23 |
| Gayle Jr. | | 1-5 | 0-3 | 0-0 | 0 | 1 | 1 | 2 | 1 | 1 | 0 | 11 |
| Okpara | | 2-2 | 0-0 | 0-0 | 2 | 0 | 4 | 0 | _1_ | 0 | _1_ | 12 |
| TEAM | | | | | 5 | | | | 0 | | | |
| Totals | | 28-66 | 7-22 | 14-15 | 34 | 20 | 77 | 9 | 8 | 4 | 4 | 200 |
| | | | | | | | | | | | | |
| | | | | | | | | | | | | |
| San Diego | Sta | te FG | 3FG | FT | R | F | TP | Α | TO | S | В | MP |
| San Diego Johnson | Sta * | te FG | 3FG 0-1 | FT 2-3 | R 5 | F | TP 6 | A 2 | TO | S | B | MP 21 |
| | | | | | | | | | | | | |
| Johnson | * | 2-4 | 0-1 | 2-3 | 5 | 1 | 6 | 2 | 0 | 0 | 0 | 21 |
| Johnson Mensah | * | 2-4 1-3 | 0-1 0-0 | 2-3 0-0 | 5 5 | 1 2 | 6 2 | 2 | 0 | 0 | 0 4 | 21 23 |
| Johnson Mensah Butler Trammell Bradley | * | 2-4 1-3 6-12 | 0-1 0-0 1-3 | 2-3 0-0 2-2 | 5 5 2 | 2 2 | 6 2 15 | 2 0 3 | 0 1 0 | 0 0 1 | 0 4 0 | 21 23 31 23 18 |
| Johnson Mensah Butler Trammell | * * * | 2-4 1-3 6-12 1-8 | 0-1 0-0 1-3 0-3 | 2-3 0-0 2-2 4-6 | 5 5 2 2 | 1 2 2 | 6 2 15 6 | 2 0 3 4 | 0 1 0 | 0 0 1 1 | 0 4 0 0 | 21 23 31 23 |
| Johnson Mensah Butler Trammell Bradley | * * * | 2-4 1-3 6-12 1-8 6-11 | 0-1 0-0 1-3 0-3 4-6 | 2-3 0-0 2-2 4-6 2-2 | 5 5 2 2 1 | 1 2 2 1 5 | 6 2 15 6 18 | 2 0 3 4 | 0 1 0 1 2 | 0 0 1 1 0 | 0 4 0 0 | 21 23 31 23 18 |
| Johnson Mensah Butler Trammell Bradley Seiko | * * * | 2-4 1-3 6-12 1-8 6-11 5-6 | 0-1 0-0 1-3 0-3 4-6 2-3 | 2-3 0-0 2-2 4-6 2-2 2-2 | 5 5 2 2 1 5 | 1 2 2 1 5 | 6 2 15 6 18 14 | 2 0 3 4 1 | 0 1 0 1 2 | 0 0 1 1 0 0 | 0 4 0 0 0 | 21 23 31 23 18 21 |
| Johnson Mensah Butler Trammell Bradley Seiko Parrish | * * * | 2-4 1-3 6-12 1-8 6-11 5-6 6-8 | 0-1 0-0 1-3 0-3 4-6 2-3 3-5 | 2-3 0-0 2-2 4-6 2-2 2-2 0-1 | 5 5 2 2 1 5 5 | 1 2 2 1 5 | 6 2 15 6 18 14 15 | 2 0 3 4 1 0 | 0 1 0 1 2 1 0 | 0 0 1 1 0 0 | 0 4 0 0 0 0 | 21 23 31 23 18 21 22 |
| Johnson Mensah Butler Trammell Bradley Seiko Parrish LeDee | * * * | 2-4 1-3 6-12 1-8 6-11 5-6 6-8 2-6 | 0-1 0-0 1-3 0-3 4-6 2-3 3-5 0-0 | 2-3 0-0 2-2 4-6 2-2 2-2 0-1 2-2 | 5 5 2 2 1 5 5 | 1 2 2 1 5 1 1 | 6 2 15 6 18 14 15 6 | 2 0 3 4 1 0 | 0 1 0 1 2 1 0 | 0 0 1 1 0 0 0 | 0 4 0 0 0 0 0 | 21 23 31 23 18 21 22 20 |

Halftime: San Diego State 37, Ohio State 26. FG%: San Diego State 50.8, Ohio State 42.4. 3FG%: San Diego State 47.6, Ohio State 42.4. FT%: Ohio State 93.3, San Diego State 80.0. Officials: Jeff Clark, Lee Cassell, Tommy Morissey. Technicals: none.

| San Diego | Stat | e FG | 3FG | FT | R | F | TP | Α | TO | S | В | MP |
|-----------|------|-------|------|-------|----|----|----|----|----|----|---|-----|
| Johnson | * | 3-6 | 0-0 | 2-3 | 5 | 2 | 8 | 0 | 1 | 0 | 0 | 16 |
| Mensah | * | 3-3 | 0-0 | 3-4 | 7 | 2 | 9 | 0 | 0 | 2 | 1 | 24 |
| Butler | * | 2-8 | 0-2 | 0-0 | 0 | 4 | 4 | 1 | 5 | 1 | 0 | 25 |
| Trammell | * | 6-16 | 1-7 | 8-9 | 2 | 4 | 21 | 2 | 1 | 3 | 0 | 30 |
| Bradley | * | 1-8 | 0-2 | 3-4 | 3 | 2 | 5 | 0 | 2 | 0 | 0 | 22 |
| Seiko | | 1-2 | 0-1 | 0-0 | 1 | 0 | 2 | 0 | 0 | 1 | 0 | 21 |
| Parrish | | 4-7 | 2-5 | 0-0 | 4 | 2 | 10 | 0 | 2 | 1 | 0 | 24 |
| LeDee | | 1-7 | 0-0 | 3-4 | 3 | 2 | 5 | 1 | 1 | 3 | 0 | 14 |
| Arop | | 3-4 | 0-1 | 0-0 | 3 | 1 | 6 | 0 | 1 | 0 | 0 | 18 |
| Saunders | | 0-2 | 0-1 | 0-0 | 0 | 1 | 0 | 0 | 0 | 0 | 0 | 4 |
| TEAM | | | | | 3 | | | | 0 | | | |
| Totals | | 24-63 | 3-19 | 19-24 | 30 | 20 | 22 | 70 | 4 | 11 | 1 | 200 |

| Arizona | | FG | 3FG | FT | R | F | TP | Α | TO | S | В | MP |
|-----------|---|-------|------|-------|-----|-----|----|-----|-----|---|---|-----|
| Tuebelus | * | 6-8 | 0-0 | 2-2 | 7 | 4 | 14 | 1 | 4 | 0 | 2 | 27 |
| Ballo | * | 5-6 | 0-0 | 2-5 | 9 | 5 | 12 | 2 | 2 | 2 | 1 | 29 |
| Ramey | * | 8-12 | 5-5 | 0-0 | 6 | 4 | 21 | - 1 | - 1 | 1 | 0 | 27 |
| Larrson | * | 3-6 | 1-3 | 0-0 | 5 | 3 | 7 | 3 | 3 | 0 | 0 | 31 |
| Krissa | * | 6-14 | 3-10 | 6-6 | 4 | 0 | 21 | 5 | 5 | 1 | 0 | 32 |
| Henderson | | 5-9 | 0-2 | 0-1 | 2 | 2 | 10 | 2 | 1 | 0 | 0 | 27 |
| Bal | | 0-1 | 0-0 | 0-0 | 3 | 2 | 0 | 2 | 2 | 1 | 1 | 14 |
| Veesaar | | 1-2 | 0-0 | 0-0 | - 1 | - 1 | 2 | 0 | 0 | 1 | 0 | 10 |
| Boswell | | 0-0 | 0-0 | 0-0 | 0 | 1 | 0 | 1 | 0 | 0 | 0 | 3 |
| TEAM | | | | | 4 | | | | 0 | | | |
| Totals | | 34-58 | 9-20 | 10-14 | 41 | 22 | 87 | 16 | 19 | 6 | 4 | 200 |

Halftime: Arizona 37, San Diego State 33. FG%: Arizona 58.6, San Diego State 38.1. 3FG%: Arizona 45.0, San Diego State 15.8. FT%: San Diego State 79.2, Arizona 71.4. Officials: Jeff Clark. Rob Rilev. Jeb Hartness. Technicals: none.

| San Diego | Sta | ite FG | 3FG | FT | R | F | TP | Α | TO. | S | В | MP |
|-----------|-----|--------|------|-------|-----|-----|----|-----|-----|-----|-----|-----|
| Johnson | * | 4-6 | 0-1 | 2-3 | 7 | 5 | 10 | - 1 | 1 | 0 | - 1 | 35 |
| Mensah | * | 1-2 | 0-0 | 0-0 | 4 | 5 | 2 | - 1 | 2 | - 1 | 0 | 11 |
| Butler | * | 3-9 | 0-1 | 3-5 | 2 | 2 | 9 | 0 | 3 | - 1 | 0 | 21 |
| Trammell | * | 5-13 | 1-4 | 2-2 | 2 | 0 | 13 | 2 | 2 | 2 | 0 | 33 |
| Bradley | * | 9-20 | 1-7 | 4-5 | 7 | 1 | 23 | 1 | 1 | 3 | 0 | 35 |
| LeDee | | 2-4 | 0-0 | 2-2 | - 1 | 3 | 6 | 0 | 0 | 0 | 0 | 15 |
| Seiko | | 0-1 | 0-1 | 2-2 | 2 | - 1 | 2 | 1 | 3 | - 1 | 0 | 16 |
| Parrish | | 0-4 | 0-4 | 2-2 | _1_ | 2 | 2 | 1_ | 2 | 1 | 0 | 28 |
| Arop | | 3-3 | 0-0 | 1-2 | 3 | 4 | 7 | 1 | 0 | 0 | 1 | 28 |
| TEAM | | | | | 4 | | | | 1 | | | |
| Totals | | 27-62 | 2-18 | 18-23 | 34 | 23 | 74 | 8 | 15 | 9 | 2 | 225 |

| Arkansas | | FG | 3FG | FT | R | F | TP | Α | TO | S | В | MP |
|-------------|---|-------|------|-------|----|-----|----|---|-----|---|---|------|
| Walsh | * | 3-7 | 0-2 | 1-2 | 5 | 4 | 7 | 2 | 1 | 0 | 1 | 33 |
| Mitchell | * | 0-0 | 0-0 | 2-2 | 3 | - 1 | 2 | 0 | 0 | 1 | 0 | - 11 |
| Black | * | 3-11 | 0-2 | 9-10 | 5 | 2 | 15 | 1 | 4 | 1 | 0 | 39 |
| Council IV | * | 6-19 | 0-3 | 7-11 | 3 | 3 | 19 | 4 | 3 | 2 | 0 | 41 |
| Davis | * | 1-4 | 0-2 | 0-0 | 2 | 0 | 2 | 1 | 1 | 0 | 0 | 17 |
| Brazile | | 6-14 | 3-8 | 5-8 | 9 | 3 | 20 | 0 | 1 | 2 | 0 | 40 |
| Mitchell | | 3-3 | 0-0 | 0-0 | 3 | 3 | 6 | 0 | 1 | 0 | 2 | 14 |
| Graham | | 0-0 | 0-0 | 0-0 | 0 | 0 | 0 | 0 | 0 | 0 | 0 | 2 |
| Dunning Jr. | | 0-0 | 0-0 | 0-0 | 0 | - 1 | 0 | 0 | - 1 | 1 | 0 | 8 |
| Johnson | | 2-2 | 0-0 | 3-5 | 7 | 3 | 7 | 0 | 1 | 2 | 0 | 19 |
| TEAM | | | | | 3 | | | | 3 | | | |
| Totals | | 24-60 | 3-17 | 27-38 | 40 | 20 | 78 | 8 | 16 | 9 | 3 | 225 |

Halftime: San Diego State 35, Arkansas 26. FG%: San Diego State 43.5, Arkansas 40.0.
3FG%: Arkansas 17.6, San Diego State 11.1. FT%: San Diego State 78.3, Arkansas 71.1.
Officials: Terry Oglesby, Byron Jarrett, Jeb Hartness. Technicals: Matt Bradley (San Diego State)



GAME 7

No. 24 San Diego State 72 UC Irvine 69

Nov. 29, 2022 | San Diego, Calif. Steve Fisher Court at Viejas Arena | Att.: 12,414

SAN DIEGO — Micah Parrish hit a 3-pointer from the left corner with 2.4 seconds left to give host No. 24 San Diego State a come-from-behind 72-69 win over UC Irvine on Tuesday night.

"I knew it was good," Parrish said of his winning shot. "As soon as it left my hand, I looked away. I looked back and I saw it was in."

Nathan Mensah scored 18 points to lead the Aztecs (5-2), who came into the game looking to rebound after consecutive defeats to Arizona and Arkansas at the Maui Invitational last week.

"Players are just tired from the flight. It is a long trip," Mensah said of the journey back from Hawaii and having to face a tough Anteaters squad. "It was not just a hangover from Maui but also we played good competition in UC Irvine."

DJ Davis scored 28 points to lead the Anteaters (6-2), who had a three-game winning streak snapped.

"UC Irvine's guards are dynamic," San Diego State coach Brian Dutcher said. "You go out there to take away the three away, you can't give him (Davis) the three."

Davis was 4-for-6 on threes despite the attempt by the Aztecs defense to limit his perimeter shots.

"He shot so far away I couldn't believe it," Dutcher said of Davis.
"So you are going to give him angles. You are guarding him 30 feet from the hoop and he is going to get by you."

It was a tight game throughout, especially in the second half when the lead see-sawed between the teams. San Diego State maintained a small advantage throughout the first half and lead 32-30 at the break.

"The first game after Hawaii is always tough. I have been around long enough to know that. It's super tough when you schedule a team that is 6-1 and playing really good basketball," Dutcher said. "We made a lot of mistakes in the first half. Offensively too careless with the ball."

Matt Bradley had 14 points for the Aztecs and had the crucial assist to Parrish for the game-winner.

"Matt is one of the best passers on the team. I know last year he led the team in assists and he doesn't get enough credit for that," Parrish said. "He is a brilliant passer when he doesn't have a shot." San Diego State shot 6-for-21 for three-point shooting but hit several huge threes in the final minutes, which clinched the win.

| UC Irvine | | _FG | 3FG | FT | R | F | TP | Α | TO | S | В | MP |
|--------------|------|------|------|-------|-----|-----|----|-----|-----|-----|-----|-----|
| Tillis | * | 3-6 | 1-2 | 0-0 | 8 | 1 | 7 | 1 | 2 | 3 | 0 | 21 |
| Leuchten | * | 0-2 | 0-1 | 0-0 | 5 | 3 | 0 | 0 | - 1 | 0 | 0 | 20 |
| Baker | * | 6-11 | 2-4 | 0-0 | 1 | 4 | 14 | 0 | 2 | 1 | 0 | 23 |
| Crockrell II | * | 2-5 | 0-0 | 0-0 | 1 | 1 | 4 | 2 | 1 | 0 | 0 | 23 |
| Davis | * | 9-17 | 4-6 | 6-7 | 2 | 2 | 28 | 2 | 4 | 2 | 0 | 31 |
| Keeler | | 3-4 | 0-0 | 2-2 | 2 | 2 | 8 | 0 | 0 | 0 | 1 | 16 |
| McBirney-Gri | ffin | 0-0 | 0-0 | 0-0 | 0 | 0 | 0 | _1_ | 0 | 0 | 0 | 5 |
| Butler | | 0-2 | 0-1 | 0-0 | - 1 | 0 | 0 | 1 | 0 | 0 | 0 | 12 |
| Hohn | | 0-4 | 0-1 | 4-5 | 5 | 1 | 4 | 4 | 3 | 1 | 0 | 17 |
| Hutchison | | 1-1 | 0-0 | 0-0 | 2 | 2 | 0 | 0 | 0 | 0 | 0 | 7 |
| Henry | | 1-3 | 0-1 | 0-0 | _1_ | 1 | 2 | 2 | 1 | 0 | 0 | 14 |
| Ujadughele | | 0-1 | 0-1 | 0-0 | 0 | 2 | 0 | 0 | 0 | 0 | 0 | 12 |
| TEAM | | | | | 3 | | | | 2 | | | |
| Totals | 2 | 5-56 | 7-17 | 12-14 | 31 | 19 | 69 | 13 | 16 | 7 | 1 | 200 |
| | | | | | | | | | | | | |
| San Diego S | | | 3FG | FT | R | F | TP | Α_ | TO. | S | В | MP |
| Johnson | * | 3-5 | 1-3 | 3-6 | 4 | 3 | 10 | 1 | 2 | 1_ | 1 | 26 |
| Mensah | * | 7-11 | 0-0 | 4-6 | 6 | 2 | 18 | 0 | 2 | 1_ | _1_ | 26 |
| Butler | * | 3-7 | 0-3 | 0-0 | 4 | 4 | 6 | 4 | 1 | 3 | 1 | 30 |
| Trammell | * | 3-8 | 1-3 | 0-0 | _1_ | 3 | 7 | 5 | 3 | _1_ | 0 | 31 |
| Bradley | * | 5-12 | 1-5 | 3-4 | 6 | _1_ | 14 | 2 | 4 | 1_ | 0 | 24 |
| Parrish | | 3-7 | 2-3 | 1-2 | 5 | _1_ | 9 | 0 | 2 | _1_ | 0 | 21 |
| LeDee | | 0-2 | 0-1 | 0-0 | 3 | 0 | 0 | 3 | 0 | 0 | 0 | 13 |
| Arop | | 1-2 | 0-0 | 0-0 | 3 | 1 | 2 | 0 | 0 | 0 | 0 | 12 |
| Seiko | | 2-4 | 1-3 | 1-2 | 0 | 0 | 6 | 1 | 0 | 1 | 0 | 17 |
| TEAM | | | | | 2 | | | | 0 | | | |
| Totals | | | | | | | | | | | | |

Halftime: San Diego State 32, UC Irvine 30. FG%: UC Irvine 43.5, San Diego State 38.7. 3FG%: UC Irvine 50.0, San Diego State 21.4. FT%: UC Irvine 75.0, San Diego State 55.6. Officials: Gerry Pollard, Keith Kimble, Larry Spaulding. Technicals: DJ Davis, Pierre Cockrell II (UC Irvine)



GAME 8

No. 24 San Diego State 95 Occidental 57

Dec. 2, 2022 | San Diego, Calif. Steve Fisher Court at Viejas Arena | Att.: 12,115

SAN DIEGO - Adam Seiko scored 20 points, including six 3s, to lead No. 24 San Diego State over Division III Occidental 95-57 on Friday night.

The Aztecs (6-2) hit 19 of 37 shots from 3-point range. They won their second in a row after consecutive defeats to Arizona and Arkansas at the Maui Invitational.

"We found our mission, we were moving the ball around. It was good to see it go in for everybody," Seiko said. "We put that (Maui Invitational losses) behind us. ...We want to just get better from here on out."

San Diego State did not use regulars Aguek Arup (knee) and Darrion Trammell (hamstring).

"We sat them intentionally, they could have both played if we needed them," coach Brian Dutcher said. "We tried to get them extra rest leading into Monday because Monday will be a difficult game (hosting Troy)."

Occidental (2-3) trailed 30-18 with 7:40 left in the first half. The Aztecs then broke loose and led 59-29 at the break.

"It was the first zone we have seen all year," Dutcher said.
"So that is good because Troy plays some zone and they will zone
us on Monday."

Seven players for the Aztecs hit 3s, including four for Micah Parrish. Dutcher said his team needs to hit seven 3s a game in the Mountain West Conference on average.

Against Occidental, the Aztecs were hitting 3s in bunches, including 13 for 22 in the first half.

"It's fun to see the basketball go in and to make 19 3s, I think it was an arena record ... 26 assists, everybody that played scored a basket," Dutcher said. "I thought Matt Bradley was absolutely sensational."

Bradley had nine points and dished out eight assists.

"Matt moved it freely, he got everybody sharing the ball," Dutcher said. "He is by far our best playmaker so when he is playing like that everybody gets involved."

Aiden Williams scored 14 points for the overmatched Tigers.

| Occidental | | 10 | 316 | 11 | <u> </u> | <u> </u> | <u> </u> | A | 10 | | <u> </u> | MP |
|----------------|---|-------|-------|------|----------|----------|----------|-----|-----|-----|----------|-----|
| Hollerich | * | 6-10 | 0-2 | 0-0 | 5 | 1 | 12 | 3 | 4 | 0 | 1 | 27 |
| Hakl | * | 2-4 | 0-0 | 0-0 | 2 | 2 | 4 | 1 | 3 | 3 | 0 | 22 |
| Cassidy | * | 1-2 | 0-0 | 0-0 | 1 | 0 | 2 | 2 | 1_ | 1 | 1 | 16 |
| Shipp | * | 5-11 | 1-3 | 0-0 | 2 | 2 | - 11 | 6 | 2 | 1 | 0 | 34 |
| Waldman | * | 3-9 | 1-3 | 0-0 | 5 | 1 | 7 | 1 | 1 | 0 | 0 | 28 |
| Williams | | 5-11 | 4-8 | 0-0 | 5 | 2 | 14 | 1 | 3 | 1 | 0 | 26 |
| Nolet | | 0-2 | 0-1 | 0-0 | 1 | 1 | 0 | 0 | 1 | 0 | 0 | 9 |
| Koretz | | 0-2 | 0-1 | 0-0 | 0 | 2 | 0 | 1 | 1 | 1 | 0 | 15 |
| Clotfelter | | 2-3 | 1-2 | 2-2 | 0 | 2 | 7 | 0 | 0 | 0 | 0 | 9 |
| Ellis | | 0-0 | 0-0 | 0-0 | 1 | 0 | 0 | 0 | 0 | 0 | 0 | 3 |
| Wilson | | 0-1 | 0-0 | 0-0 | _1_ | _1_ | 0 | 0 | 0 | 0 | 0 | 3 |
| Miller | | 0-2 | 0-0 | 0-0 | 2 | 0 | 0 | 0 | 0 | 0 | 0 | 3 |
| Cheung | | 0-0 | 0-0 | 0-0 | 0 | 0 | 0 | 0 | 0 | 0 | 0 | 3 |
| Preston | | 0-0 | 0-0 | 0-0 | 0 | 0 | 0 | 0 | 0 | 0 | 0 | 1 |
| Amsler | | 0-0 | 0-0 | 0-0 | 0 | 0 | 0 | 0 | 0 | 0 | 0 | 1 |
| TEAM | | | | | 1 | | | | 1 | | | |
| Totals | | 24-57 | 7-21 | 2-2 | 26 | 14 | 57 | 15 | 17 | 7 | 2 | 200 |
| | | | | | | | | | | | | |
| San Diego | | | 3FG | FT | R | F | TP | A | TO | S | В | MP |
| <u>Johnson</u> | * | 3-3 | 0-0 | 0-0 | 5 | 1 | 6 | 1 | 1_ | 0 | 1 | 15 |
| Parrish | * | 5-11 | 4-9 | 0-1 | 2 | 0 | 14 | 0 | 2 | 1 | 0 | 25 |
| Mensah | * | 2-4 | 0-0 | 0-0 | 2 | 0 | 4 | _1_ | 0 | _1_ | _1_ | 9 |
| Butler | * | 3-5 | 2-3 | 1-2 | 4 | 0 | 9 | 3 | _1_ | 0 | 0 | 17 |
| Bradley | * | 3-4 | 3-4 | 0-0 | 4 | 0 | 9 | 8 | 1_ | 1_ | 0 | 24 |
| <u>Seiko</u> | | 7-11 | 6-9 | 0-0 | 1 | 0 | 20 | 1 | 0 | 0 | 0 | 18 |
| LeDee | | 2-4 | 0-0 | 3-4 | 5 | 1 | 7 | 2 | 0 | 0 | 0 | 17 |
| Saunders | | 2-5 | 0-1 | 0-2 | 8 | 0 | 4 | 3 | 2 | 0 | 1 | 25 |
| Byrd | | 3-9 | 2-4 | 0-0 | 1 | 0 | 8 | 6 | 3 | _1_ | 0 | 20 |
| Johnson Jr. | | 3-5 | 0-0 | 2-2 | 3 | 0 | 8 | 1 | 1_ | 0 | 1 | 14 |
| Barnett | | 1-4 | 1-2 | 0-0 | 2 | 1 | 3 | 0 | 1 | 1_ | 0 | 11 |
| <u>Alger</u> | | 1-2 | 1-2 | 0-0 | 2 | - 1 | 3 | 0 | 0 | 0 | 0 | 5 |
| | | | 1.2 | 0-0 | | | | | | | | |
| TEAM | | | 19-37 | 6-11 | 2 | | 95 | 26 | 0 | 5 | | 200 |

Halftime: San Diego State 59, Occidental 29. FG%: San Diego State 52.2, Occidental 42.1.
3FG%: San Diego State 51.4, Occidental 33.3. FT%: Occidental 100.0, San Diego State 54.5.
Officials: John Higgins, Paul Szelc, Ryan Holmes. Technicals: none.



GAME 9

No. 22 San Diego State 60 Troy 55

Dec. 5, 2022 | San Diego, Calif. Steve Fisher Court at Viejas Arena | Att.: 12,038

SAN DIEGO - Matt Bradley scored 19 points and No. 22 San Diego State beat Troy 60-55 on Monday night.

Darrion Trammell made a layup in traffic, converted two free throws and forced a key steal in the final three minutes to seal the win for the Aztecs (7-2).

"Another hard-fought game," San Diego State coach Brian Dutcher said. "The schedule has been tough on us, there is no question about that. We knew Troy was good, they had our full attention."

Aamer Muhammad scored 21 points for the Trojans (6-4).

"Muhammad was dynamic," Dutcher said. "He created space and shoots it. Whether we had a guard or a big on him, you weren't doing anything about that."

Both teams had been averaging about 80 points per game. Troy relied on a pesky defense to limit the Aztecs to 4-for-22 shooting on 3-pointers.

"Troy took away all of our entries, they do a great job denying," Dutcher said. "We were 12 of 13 from the line, that is really good free throw shooting in a close game so that was part of the win."

San Diego State's defense limited the Trojans to 32.8% shooting for the game. The Aztecs shot 41.5% from the floor.

"The key to the game is Troy hit seven 3s in the first half and if they would have made seven in the second half they would have won, but they only made two," Dutcher said. "We guarded like crazy tonight. . . . Our defense won the game."

Troy played without guard Duke Miles and forward Nate Tshimanga, who were both in concussion protocol. Additionally, forward Lydell Geffrard left the game with an apparent right knee injury after playing only two minutes in the first half.

"We are grinding games out -- we have had a hard schedule.
We have played a lot of great teams," Trammell said. "But we are
a tough group of guys, so it is going to pay off."

The Aztecs won points in the paint versus Troy, 30-16, allowing them to get just enough offense to win.

"We our pulling out a lot of tough games," Bradley said. "It's been tough but I'm happy with our record and where we sit right now."

| Troy | | FG | 3FG | FT | R | F | TP | Α | TO | S | В | MP |
|-----------|-----|-------|------|-------|----|-----|----|-----|-----|---|-----|-----|
| Williams | * | 3-9 | 0-1 | 2-2 | 6 | 4 | 8 | 1 | 3 | 1 | 1 | 30 |
| Turner | * | 1-4 | 0-0 | 1-3 | 4 | 2 | 3 | - 1 | 2 | 2 | 0 | 31 |
| Punter | * | 1-7 | 1-5 | 0-0 | 7 | 1 | 3 | 0 | 1 | 1 | 0 | 27 |
| McNeill | * | 0-1 | 0-0 | 0-0 | 1 | 1 | 0 | 1 | 2 | 0 | 1 | 17 |
| Phillips | * | 3-9 | 1-6 | 0-0 | 5 | 2 | 7 | 2 | 2 | 0 | 0 | 26 |
| Muhammad | | 6-17 | 4-10 | 5-6 | 1 | 3 | 21 | 2 | 0 | 2 | 0 | 26 |
| Eugene | | 4-8 | 2-4 | 0-0 | 1 | 2 | 10 | 3 | 4 | 1 | 0 | 29 |
| Fields | | 1-3 | 1-2 | 0-0 | 1 | 1 | 3 | 0 | 1 | 0 | 0 | 12 |
| Geffrard | | 0-0 | 0-0 | 0-0 | 0 | 0 | 0 | 0 | 1 | 0 | 0 | 2 |
| TEAM | | | | | 6 | | | | 1 | | | |
| Totals | | 19-58 | 9-28 | 8-11 | 32 | 16 | 55 | 10 | 17 | 1 | 2 | 200 |
| | | | | | | | | | | | | |
| San Diego | Sto | te FG | 3FG | FT | R | F | TP | Α | TO. | S | В | MP |
| Johnson | * | 0-3 | 0-2 | 0-0 | 2 | 0 | 0 | 0 | 2 | 0 | 0 | 14 |
| Mensah | * | 3-5 | 0-0 | 1-2 | 9 | 0 | 7 | 2 | 1 | 1 | _1_ | 31 |
| Butler | * | 2-6 | 1-4 | 0-0 | 2 | 3 | 5 | 3 | 2 | 2 | 0 | 22 |
| Trammell | * | 4-13 | 1-6 | 5-5 | 4 | 4 | 14 | 4 | 2 | 2 | 0 | 36 |
| Bradley | * | 7-10 | 1-3 | 4-4 | 4 | 1 | 19 | 2 | 2 | 0 | 0 | 30 |
| Arop | | 4-5 | 0-0 | 0-0 | 5 | 2 | 8 | 1 | 1 | 1 | 0 | 20 |
| Parrish | | 0-4 | 0-2 | 0-0 | 2 | _1_ | 0 | 0 | 2 | 1 | 0 | 14 |
| Seiko | | 1-6 | 1-5 | 0-0 | 2 | 0 | 3 | 0 | 0 | 2 | 0 | 19 |
| LeDee | | 1-1 | 0-0 | 2-2 | 2 | 2 | 4 | 0 | 2 | 0 | 0 | 11 |
| Saunders | | 0-0 | 0-0 | 0-0 | 1 | 0 | 0 | 0 | 1 | 0 | 0 | 3 |
| TEAM | | | | | 4 | | | | 2 | | | |
| Totals | | 22-53 | 4-22 | 12-13 | 37 | 13 | 60 | 12 | 17 | 9 | -1 | 200 |
| | | | | | | | | | | | | |

Halftime: Troy 33, San Diego State 29. FG%: San Diego State 41.5, Troy 32.8. 3FG%: Troy, 32.1, San Diego State 18.2. FT%: San Diego State 92.3, Troy 72.7. Officials: Verne Harris, May Bonner, Marcus Hicks. Technicals: Parrish (San Diego State), Williams (Troy).



GAME 10 Saint Mary's 68 No. 22 San Diego State 61

Dec. 10, 2022 | Phoenix, Ariz. Footprint Center | Att.: 4,781

PHOENIX — Aidan Mahaney scored 20 points, Alex Ducas added 17 and Saint Mary's knocked off No. 22 San Diego State 68-61 in the Jerry Colangelo Classic on Saturday.

Two of the nation's best defensive teams got offensive early at the home of the NBA's Phoenix Suns before the Gaels (8-3) tightened up to take a nine-point second-half lead.

The Aztecs (7-3) took their turn clamping down to pull within 59-56, but Saint Mary's quickly pushed the lead back to seven. Saint Mary's hit 7 of 8 free throws down the stretch to knock off the Aztecs a week after playing a close game again top-ranked Houston.

Matt Bradley had 13 points and Keshad Johnson added 12 to lead San Diego State, which shot 3 of 15 from the 3-point arc.

Saint Mary's arrived in the desert No. 8 in defensive efficiency according to KenPom.com, and San Diego State was No. 18.

So, of course, the game turned into an offensive showdown.

Ducas scored in a variety of ways, putting up 10 points in the first 7 1/2 minutes and 14 by halftime. Johnson took his turn next, scoring eight quick points, and the Gaels shot 13 of 24 in the first half.

San Diego State made 13 of 26 shots in the first half, the last Micah Parrish's 3-point half-court heave at the buzzer to tie the game at 35-all.

Saint Mary's started clamping down defensively in the second half, holding San Diego State scoreless for more than five minutes to build a five-point lead. The Aztecs finally hit a shot, but went on another scoreless drought of nearly four minutes, falling behind 59-50 on a 3-pointer by Ducas.

San Diego State tried to fight back, but the Gaels pushed them away to pull out a key nonconference win.

| Saint Mar | y's | FG | 3FG | FT | R | F | TP | Α | TO | S | В | MP |
|------------------------|-----|------------|------------|-------|-----|----|------|-----|-----|-----|---|-----|
| Bowen | * | 1-4 | 1-3 | 0-0 | 5 | 5 | 3 | 0 | 0 | 0 | 0 | 33 |
| Saxen | * | 3-6 | 0-0 | 0-0 | 9 | 4 | 6 | 3 | 0 | 2 | 3 | 31 |
| <u>Johnson</u> | * | 6-12 | 0-3 | 3-5 | 6 | 4 | 15 | 2 | 2 | 4 | 0 | 34 |
| Mahaney | * | 6-9 | 2-3 | 6-6 | 1 | 4 | 20 | 1 | 4 | 0 | 0 | 33 |
| Ducas | * | 6-13 | 2-5 | 3-3 | 4 | 4 | 17 | 0 | _1_ | 2 | 0 | 38 |
| Wessels | | 1-1 | 0-0 | 1-2 | 3 | 1 | 3 | 1 | 0 | 0 | 0 | 9 |
| <u>Marciulionis</u> | | 1-3 | 1-3 | 0-1 | 0 | 2 | 3 | 1 | 0 | 0 | 0 | 12 |
| Jefferson | | 0-1 | 0-1 | 0-0 | 0 | 0 | 0 | 0 | 0 | 0 | 0 | 5 |
| Howell | | 0-0 | 0-0 | 1-2 | _1_ | 0 | 1_ | 0 | 1_ | _1_ | 0 | 6 |
| TEAM | | | | | 3 | | | | 3 | | | |
| Totals | | 24-49 | 6-18 | 14-20 | 32 | 24 | 68 | 8 | 11 | 9 | 3 | 200 |
| | | | | | | | | | | | | |
| San Diego | Sta | te FG | 3FG | FT | R | F | TP | Α | TO | S | В | MP |
| <u>Johnson</u> | * | 5-6 | 1-2 | 1-1 | 4 | 0 | 12 | 0 | 0 | 1_ | 0 | 20 |
| Mensah | * | 2-4 | 0-0 | 0-0 | 4 | 5 | 4 | 0 | 2 | 0 | 1 | 18 |
| Butler | * | 3-7 | 0-1 | 5-8 | 3 | 2 | - 11 | 2 | 0 | 1 | 0 | 30 |
| Trammell | * | 3-11 | 1-4 | 0-1 | 2 | 3 | 7 | 4 | 2 | 0 | 0 | 27 |
| Bradley | * | 4-13 | 0-4 | 5-5 | 5 | 2 | 13 | 0 | 3 | 0 | 0 | 30 |
| Seiko | | 0-2 | 0-2 | 0-1 | _1_ | 2 | 0 | 0 | 1_ | 0 | 0 | 16 |
| LeDee | | 2-4 | 0-0 | 0-0 | 8 | 2 | 4 | _1_ | 2 | 0 | 0 | 18 |
| | | | | 1.0 | - 1 | 1 | 4 | 0 | 1 | 0 | 0 | 18 |
| Parrish | | 1-4 | 1-2 | 1-2 | | | | | | | | |
| <u>Parrish</u> Arop | | 1-4 3-5 | 1-2 0-0 | 0-0 | 3 | 2 | 6 | 4 | i | 1 | 1 | 21 |
| | | | | | | | | | | _ | | |

Halftime: San Diego State 25, Saint Mary's 35. FG%: Saint Mary's 49.0, San Diego State 41.1.
3FG%: Saint Mary's 33.3, San Diego State 20.0. FT%: Saint Mary's 70.0, San Diego State 66.7.
Officials: Nate Harris, Justin Sharrian Tom Nunez Technicals: none



GAME 11

San Diego State 88 Kennesaw State 54

Dec. 12, 2022 | San Diego, Calif. Steve Fisher Court at Viejas Arena | Att.: 11,532

SAN DIEGO — San Diego State's men's basketball team, led by a game-high 19 points off the bench from Micah Parrish, defeated Kennesaw State 88-54 on Monday night at Steve Fisher Court at Viejas Arena.

"Well, it felt great to be back in Viejas, we had a great crowd," Aztec head coach Brian Dutcher said. "They brought the energy and that's what I put on the board: we have to bring energy. It feels like we're playing every other night, but we've had a pretty good schedule. It's balanced out. Sometimes it just feels like you're playing every other night and so I was concerned about this game. I knew Kennesaw had a week off before us. We played a tough game against Saint Mary's in Phoenix, [had a] one day prep, but we did a really good job on that one day."

The 34-point loss was the Owls worst since a 35-point loss to No. 9-ranked Creighton in the 2020-21 season.

Parrish's 19 points are a season-high and one off his career-high, 20 points, which he achieved three times at Oakland.

Leading 39-25 at the intermission, SDSU shot 65.2 percent in the second half (15-of-23), finished the game at 50.8 percent (31-of-61) and had 21 assists on their 31 made buckets.

Joining Parrish in double-digits were Darrion Trammell and Jaedon LeDee, who each finished with 14 points. LeDee was 10-for-11 from the free throw line and pulled down seven rebounds.

Up 18-14 with 11:03 to play in the first half, SDSU went on an 11-0 run over the succeeding 3:30 to take its first double digit lead, 29-14 and had at 14-point advantage going into the half.

The Aztecs put together another double-digit scoring run in the second half, 10-0, led by eight points from LeDee. San Diego State pushed its lead to 40 points with 5:11 to play before earning the 34-point win.

SDSU used a size advantage to outscore the Owls 40-to-16 in the paint and 14-2 in second chance points

SDSU outrebounded the Owls 39-28 with Nathan Mensah pulling down a game-high nine boards and added three blocked shots.

Kennesaw State was led by Kasen Jennings' 17 points.

| Kennesaw St | ate FG | 3FG | FT | R | F | TP | Α | TO | S | В | MP |
|------------------|--------|------|-------|-----|----|----|-----|-----|-----|-----|-----|
| Robinson * | 1-5 | 0-0 | 1-2 | 2 | 1 | 3 | 2 | _1_ | 1 | 0 | 18 |
| Burden * | 2-8 | 0-2 | 2-2 | 2 | 2 | 6 | 3 | 2 | _1_ | 0 | 24 |
| Youngblood * | 2-3 | 2-2 | 0-0 | 1 | 3 | 6 | 1 | 5 | 0 | 0 | 20 |
| Stroud * | 0-7 | 0-4 | 0-0 | 5 | 1 | 0 | 0 | _1_ | 1 | 0 | 22 |
| Jennings * | 4-9 | 4-8 | 5-6 | 2 | 2 | 17 | 2 | 1 | 3 | 0 | 28 |
| Peterson | 2-2 | 0-0 | 1-2 | 1 | 4 | 5 | 1 | 1 | 0 | 0 | |
| Rodgers | 2-4 | 1-2 | 0-0 | 4 | 1 | 5 | 1 | 2 | 2 | 0 | 25 |
| <u>Ademokoya</u> | 1-2 | 1-2 | 1-3 | 2 | 3 | 4 | 1 | 1 | 0 | 0 | 18 |
| Cottle | 3-6 | 0-2 | 2-3 | 1 | 4 | 8 | 0 | 4 | 1 | _1_ | 19 |
| <u>LaRue</u> | 0-2 | 0-1 | 0-0 | 2 | 4 | 0 | 1 | 2 | 0 | 1 | 2 |
| Nkomba | 0-1 | 0-0 | 0-2 | 1 | 0 | 0 | 0 | 0 | 0 | 0 | 4 |
| <u>Harris</u> | 0-0 | 0-0 | 0-0 | 0 | 0 | 0 | 0 | 0 | 0 | 0 | 4 |
| TEAM | | | | 5 | | | | 1 | | | |
| Totals | 17-49 | 8-23 | 12-20 | 28 | 25 | 54 | 12 | 21 | 9 | 2 | 200 |
| | | | | | | | | | | | |
| San Diego St | | 3FG | FT | R | F | TP | Α | TO | S | В | MP |
| Johnson * | 2-2 | 0-0 | 3-4 | 6 | 1 | 7 | 2 | 0 | 0 | 0 | 20 |
| Mensah * | 2-4 | 0-0 | 2-2 | 9 | 1 | 6 | 0 | 0 | 0 | 3 | 19 |
| Butler * | 4-7 | 1-2 | 0-2 | _1_ | 4 | 9 | 3 | 2 | 4 | 0 | 23 |
| Trammell * | 5-13 | 2-7 | 2-2 | 4 | 2 | 14 | 4 | 0 | 2 | 0 | 24 |
| Bradley * | 2-7 | 0-3 | 0-0 | 2 | 1 | 4 | 4 | 3 | 1 | 0 | 22 |
| <u>Parrish</u> | 8-13 | 3-7 | 0-1 | 2 | 4 | 19 | 0 | 0 | 2 | 0 | 26 |
| <u>LeDee</u> | 2-3 | 0-0 | 10-11 | 7 | 3 | 14 | 2 | 1_ | 2 | 0 | 17 |
| Arop | 1-2 | 0-0 | 0-0 | 0 | 2 | 2 | _1_ | 1_ | 0 | 0 | 5 |
| Saunders | 2-5 | 2-4 | 0-1 | 3 | 0 | 6 | 3 | 1_ | 0 | 0 | 15 |
| Byrd | 3-3 | 0-0 | 1-2 | 0 | 2 | 7 | 0 | 0 | _1_ | 0 | 11 |
| Johnson Jr. | 0-0 | 0-0 | 0-0 | 1 | 0 | 0 | 0 | 2 | 0 | 0 | 6 |
| Barnett | 0-1 | 0-0 | 0-0 | 0 | 1 | 0 | 2 | 1 | 0 | 0 | 5 |
| Alger | 0-1 | 0-1 | 0-0 | 0 | 0 | 0 | 0 | 0 | 0 | 0 | 4 |
| Broughton, Ty. | 0-0 | 0-0 | 0-0 | 1 | 0 | 0 | 0 | _1_ | 1 | 0 | 3 |
| TEAM | | | | 3 | | | | 0 | | | |
| Totals | 31-61 | 8-24 | 18-25 | 39 | 21 | 88 | 21 | 12 | 13 | 3 | 200 |

Halftime: San Diego State 39, Kennesaw State 25. FG%: San Diego State 50.8, Kennesaw State 34.7. 3FG%: Kennesaw State 34.8, San Diego State 33.3. FT%: San Diego State 72.0, Kennesaw State 60.0. Officials: David Hall. Kelly Pfeifer. Chad Shepherd. Technicals: none.



GAME 12

San Diego State 62 UC San Diego 46

Dec. 20, 2022 | San Diego, Calif. Steve Fisher Court at Viejas Arena | Att.: 12,414

SAN DIEGO — San Diego State wrapped up non-conference play Tuesday with a 62-46 triumph over UC San Diego at Viejas Arena.

With the victory, the Aztecs remain unbeaten in 13 all-time meetings against the Tritons.

Darrion Trammell was the lone player to reach double figures for SDSU (9-3), finishing with 18 points on 6-of-11 from the floor, including a 4-of-6 from beyond the arc, while Jaedon LeDee grabbed a career-high 12 rebounds.

However, both teams witnessed their share of offensive struggles, with the Aztecs shooting 36.1 percent from the floor (22-61) compared to the Tritons' 31.6 percent pace (18-57).

SDSU connected on 10-of-24 tries from three-point range (41.7 percent), while UCSD (5-7) was just 5-for-28 (17.9 percent) on its long-range attempts.

In addition, the Scarlet and Black maintained a sizeable 47-31 advantage in rebounds and a 17-10 edge in points off turnovers to help fuel their win.

The Aztecs never trailed, opening a 11-0 lead through the first five-plus minutes, capped by a Keshad Johnson dunk.

SDSU limited the Tritons to 22.2 percent shooting (6-27) in the first half, including draining just 2-of-15 from three-point range (13.3 percent).

Conversely, Trammell shouldered much of the Aztecs' offensive burden, nailing triples on three consecutive possessions late in the half to give the hosts a commanding 35-16 lead by intermission.

SDSU missed its first nine shots of the second period; however, UCSD could draw no closer than 13 points after Justin DeGraaf's layup cut the margin to 35-22 with 15 minutes remaining.

Unfazed, the Aztecs responded with a 16-3 blitz to quash any Triton comeback hopes. Nathan Mensah scored all six of his points during the run, including his first trey of the season at the 10:05 mark to give SDSU its largest lead of the night at 51-26.

In addition to Trammell's production, which included four assists, the Aztecs received nine points from Johnson, while Matt Bradley and Micah Parrish pulled down six rebounds apiece, with the latter notching a collegiate best.

After a slow start, UCSD's Bryce Pope scored 16 of his game-high 20 points on 7-of-11 shooting in the second half, while Francis Nwaokorie totaled nine points and seven boards for the Tritons in the loss.

UC San Diego FG 3FG FT R F TP A

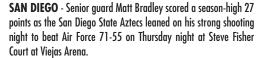
| Nwaokorie | ~ | 3-11 | 0-3 | 3-5 | | 3 | 9 | | - 2 | U | | 36 |
|----------------|-----|-------|-------|------|-----|----|----|-----|-----|-----|---|-----|
| Tshimanga | * | 1-4 | 0-0 | 2-2 | 6 | 4 | 4 | 0 | 3 | 0 | 0 | 20 |
| Anderson III | * | 1-6 | 0-3 | 0-0 | 2 | 3 | 2 | 0 | 4 | 1 | 1 | 20 |
| Pope | * | 9-17 | 2-8 | 0-1 | 4 | 0 | 20 | 0 | 1 | 5 | 0 | 34 |
| Roquemore | * | 1-5 | 1-2 | 0-0 | 5 | 0 | 3 | 0 | 2 | 5 | 0 | 34 |
| Kosakowski | | 1-7 | 1-6 | 0-0 | _1_ | 0 | 3 | _1_ | 0 | 0 | 0 | 17 |
| DeGraff | | 1-1 | 0-0 | 0-0 | 1 | 2 | 2 | 0 | 2 | 0 | 0 | 11 |
| Patterson | | 0-3 | 0-3 | 0-0 | 0 | 1 | 0 | 1 | 0 | 0 | 0 | 14 |
| <u>Vulikic</u> | | 1-3 | 1-3 | 0-0 | 1 | 1 | 3 | 1 | 1 | 1 | 0 | 14 |
| TEAM | | | | | 4 | | | | 1 | | | |
| Totals | | 18-57 | 5-28 | 5-8 | 31 | 14 | 46 | 4 | 16 | 12 | 2 | 200 |
| | | | | | | | | | | | | |
| San Diego S | Sta | te FG | 3FG | FT | R | F | TP | Α | TO | S | В | MP |
| <u>Johnson</u> | * | 3-9 | 0-2 | 3-4 | 5 | 2 | 9 | 0 | 1 | 1 | 1 | 20 |
| LeDee | * | 1-7 | 0-0 | 0-0 | 12 | 3 | 2 | 3 | 2 | 1 | 0 | 23 |
| Butler | * | 2-8 | 1-3 | 0-0 | 3 | 3 | 5 | 3 | 2 | _1_ | 0 | 24 |
| Trammell | * | 6-11 | 4-6 | 2-2 | 5 | 0 | 18 | 4 | 1 | 3 | 0 | 28 |
| Bradley | * | 2-4 | 1-3 | 0-0 | 6 | 0 | 5 | 1 | 2 | 1 | 2 | 23 |
| Seiko | | 2-6 | 2-5 | 0-0 | 2 | 1 | 6 | 0 | 0 | 0 | 0 | 17 |
| Parrish | | 2-6 | 1-3 | 0-0 | 6 | 4 | 5 | 0 | 1_ | _1_ | 2 | 21 |
| Mensah | | 2-7 | 1-1 | 1-2 | 3 | 1 | 6 | 0 | 4 | 1 | 2 | 17 |
| Arop | | 2-2 | 0-0 | 0-0 | _1_ | 0 | 4 | 0 | 0 | 0 | 0 | 10 |
| Saunders | | 0-1 | 0-1 | 2-2 | 0 | 0 | 2 | 1 | 1 | 0 | 0 | 10 |
| Byrd | | 0-0 | 0-0 | 0-0 | 1 | 1 | 0 | 0 | 1 | 0 | 0 | 6 |
| TEAM | | | | | 3 | | | | 0 | | | |
| Totals | | 22-61 | 10-24 | 8-10 | 47 | 13 | 62 | 12 | 15 | 9 | 7 | 200 |
| | | | | | | | | | | | | |
| | | | | | | | | | | | | |

Halftime: San Diego State 35, UC San Diego 16. FG%: San Diego State 36.1, UC San Diego 31.6. 3FG%: San Diego State 41.7, UC San Diego 17.9. FT%: San Diego State 80.0, UC San Diego 62.5. Officials: Tony Padilla, Keith Kimble, Rick Batsell. Technicals: none.



GAME 13 San Diego State 71 Air Force 55

Dec. 28, 2022 | San Diego, Calif. Viejas Arena | Att.: 12,414



The win was SDSU's 15th straight at Steve Fisher Court, the eighth longest streak in program history, and improved to 31-1 in its last 31 games played at home. In addition, the Aztecs have defeated Air Force for the 16th consecutive time In Viejas Arena and overall is 20-3 in the venue against the Falcons.

Bradley finished the game 9-of-12 from the field, including 6-of-7 from the bonus distance and 3-of-5 from the line. He added three rebounds and an assist and a steal without turning the ball over. He the eighth Aztec, since at least the 1996-97 season, to score at least 25 points without committing a turnover. Of those eight, he played the fewest minutes (31).

The Aztecs (10-3, 1-0 Mountain West) started the game knocking down five of its first six shots to take a 12-2 lead capped off by a Bradley first of a career-high six 3-pointers. With just over 12 minutes left in the half, Bradley continued his hot start when he drove into the lane, beat the first defender, and then acrobatically put the ball in the basket to extend the Aztecs lead to 21-9.

Air Force (9-5, 0-1 Mountain West) would respond with an 11-4 run of its own to cut its defecit to five points with six minutes to go before the half. Bradley would again respond with another triple, his third of the half, to push the Aztecs' advantage to 28-20. After a Jaedon LeDee bucket on the next possession the lead back to double digits, 30-20. Adam Seiko would hit the Aztecs fifth triple of the half, and SDSU took a 36-23 advantage into the break.

Both teams would find buckets hard to come by to begin the second half, but Bradley put the Aztecs offense into high gear again. He sank a 3-pointer on back-to-back possessions to push the lead to a game-high 19 points, 44-25, with 15:13 left in the game.

The teams would trade buckets over the next few minutes, and each time Air Force would close the gap, SDSU would respond with a triple. First it was Micah Parrish nailing a corner three, before Seiko re-established the 19-point advantage on his second trey of the night to put the Aztecs up 59-40 with 7:58 remaining.

Bradley would sink his sixth and final three with just over four minutes to play, putting SDSU out front 66-47 and from there the Aztecs finished the game with a 71-55 victory.

| Air Force | | FG | 3FG | FT | R | F | TP | Α | TO | S | В | MP |
|-------------|------|-------|-------|-------|----|-----|----|-----|-----|----|-----|-----|
| Green | * | 1-5 | 0-0 | 0-0 | 3 | 2 | 2 | 1 | 0 | 0 | 0 | 22 |
| Heidbreder | * | 2-9 | 2-7 | 0-0 | 4 | 0 | 6 | 0 | 3 | 0 | 0 | 26 |
| Taylor | * | 3-6 | 3-5 | 0-0 | 2 | 3 | 9 | - 1 | 2 | -1 | 0 | 24 |
| Mills | * | 4-6 | 2-3 | 0-0 | 0 | 2 | 10 | 2 | 2 | 2 | 0 | 27 |
| Vander Zwaa | q* | 1-4 | 0-2 | 0-0 | 0 | 0 | 2 | 1 | 0 | 0 | 0 | 15 |
| Murphy | | 2-5 | 1-3 | 2-2 | 1 | 2 | 7 | 2 | 1 | 1 | 0 | 19 |
| Petraitis | | 2-7 | 0-1 | 2-2 | 4 | 2 | 6 | 5 | 3 | 2 | 1 | 25 |
| McCreary | | 3-4 | 0-1 | 0-0 | 3 | - 1 | 6 | 3 | 3 | -1 | 0 | 22 |
| Becker | | 3-3 | 0-0 | 1-1 | 0 | 4 | 7 | 0 | 0 | 0 | - 1 | 18 |
| Murphy | | 0-0 | 0-0 | 0-0 | 0 | 0 | 0 | 0 | 0 | 0 | 0 | 2 |
| TEAM | | | | | 3 | | | | 1 | | | |
| Totals | | 21-49 | 8-22 | 5-5 | 20 | 16 | 55 | 15 | 15 | 7 | 2 | 200 |
| San Diego | Stat | e FG | 3FG | FT | R | F | TP | Α | TO | s | В | MP |
| Johnson | * | 3-6 | 0-1 | 3-5 | 5 | 2 | 9 | 1 | - 1 | 1 | 1 | 24 |
| Mensah | * | 1-4 | 0-0 | 0-0 | 7 | - 1 | 2 | 0 | 1 | 0 | 2 | 18 |
| Butler | * | 3-6 | 0-2 | 0-0 | 2 | 2 | 6 | 2 | 4 | 2 | 0 | 21 |
| Trammell | * | 2-8 | 1-5 | 1-2 | 0 | 1 | 6 | 5 | 2 | 1 | 1 | 31 |
| Bradley | * | 9-12 | 6-7 | 3-5 | 3 | 1 | 27 | 1 | 0 | 1 | 0 | 31 |
| LeDee | | 2-3 | 0-0 | 2-3 | 6 | 2 | 6 | 0 | 2 | 1 | 1 | 22 |
| Parrish | | 1-3 | 1-3 | 3-3 | 1 | 2 | 6 | 0 | 2 | 0 | 0 | 12 |
| Seiko | | 3-7 | 3-5 | 0-0 | 4 | 1 | 9 | 0 | 1 | 1 | 0 | 25 |
| Saunders | | 0-0 | 0-0 | 0-0 | 1 | 0 | 0 | 0 | 0 | 0 | 0 | 6 |
| Arop | | 0-0 | 0-0 | 0-0 | 1 | 1 | 0 | 1 | 0 | 1 | 0 | 11 |
| TEAM | | | | | 0 | | | | 1 | | | |
| Totals | | 24-49 | 11-23 | 12-18 | 30 | 13 | 71 | 10 | 14 | 8 | 5 | 200 |

Halftime: San Diego State 36, Air Force 23. FG%: San Diego State 49.0, Air Force 42.9. 3FG%: San Diego State 47.8, Air Force 36.4. FT%: Air Force 100.0, San Diego State 66.7. Officials: Greeory Nixon. Randy Richardson. Deron White. Technicals: none.



GAME 14

San Diego State 76 UNLV 67

Dec. 31, 2022 | Las Vegas, Nev. Thomas & Mack Center | Att.: 7,249

LAS VEGAS — Matt Bradley surpassed 2,000 career points and the Aztecs had another strong offensive performance on Saturday afternoon, en-route to a 76-67 win over UNLV at the Thomas and Mack Center.

The Aztecs (11-3, 2-0 MW) and Rebels (11-3, 0-2 MW) traded buckets early on, with Bradley and Lamont Butler scoring five early points each, before UNLV used an 8-0 run to take a 17-10 lead with just over 12 minutes to play in the first half.

Aguek Arop ended the Rebels run with a dunk off a nice feed from Darrion Trammell to make it a 17-12 game. Trammell would get on the scoresheet himself a few minutes later, connecting on a tough three pointer, making it a two point UNLV lead, 19-17, with 10 minutes to go in the half.

Arop would tie the game at 21-21 and then give the Aztecs the lead 23-21 when he scored on two straight possessions before Trammell made another three to give the Aztecs a 26-23 lead with 7:02 left in the first half. Bradley then sank his second triple of the game to give the Aztecs a 31-23 lead, which capped a 14-2 San Diego State run to retake control of the game. That three gave Bradley 2,000 career points for his career, making him the eighth active player to reach that milestone.

San Diego State would end the half on a 34-16 run over the final 12 minutes to take a 44-33 lead at the halftime break. Bradley finished the half with 14 points, while Arop was a perfect 5-5 from the field for 10 points.

Both teams would find scoring hard to come by to begin the second half, with only the Rebels able to sink a basket in the opening four minutes of the half. Arop then came through again, for his sixth bucket of the game, this one a monster slam to get the Aztecs on the board in the half. and still lead 48-36.

UNLV would then go on a 7-0 run to make it a 48-43 game with 12:30 left, before Bradley and Trammell would answer with a run of their own, sinking back-to-back threes, extending the Aztecs lead to 57-43.

The Rebels would go on another run to make it a five point game, 59-54, with 4:08 left before Bradley made two free throws to bring the SDSU lead back to seven, 61-54. Trammell would then ice the game with another three with 1:40 to go to make it a 66-57 game. UNLV would result to fouling for the remainder of the game, but the Aztecs made their free throws to secure the 76-67 win.

| San Diego | Sto | ate FG | 3FG | FT | R | F | TP | Α | TO | S | В | MP |
|---|-----|--|--|--|---------------------------------|-----------------|--------------------------------|-----------------------|----------------------------------|----------------------------------|----------------------------|--|
| Johnson | * | 0-2 | 0-1 | 0-0 | 1 | 3 | 0 | 0 | 4 | 0 | 0 | 12 |
| Mensah | * | 0-5 | 0-0 | 3-4 | 11 | 3 | 3 | 1 | 1_ | 1 | 3 | 26 |
| Butler | * | 4-5 | 1-1 | 0-0 | 0 | 4 | 9 | 0 | 2 | 0 | 0 | 15 |
| Trammell | * | 4-8 | 4-5 | 9-11 | 6 | 0 | 21 | 5 | 3 | _1_ | 0 | 34 |
| Bradley | * | 6-14 | 5-10 | 6-8 | 4 | 2 | 23 | 1 | 4 | 3 | 0 | 35 |
| Seiko | | 1-2 | 1-2 | 1-4 | 0 | 0 | 4 | 0 | 0 | 0 | 0 | 20 |
| <u>LeDee</u> | | 0-3 | 0-0 | 0-0 | 4 | 2 | 0 | 0 | 0 | 1 | 0 | 13 |
| Arop | | 6-7 | 0-0 | 0-0 | 5 | 3 | 12 | 0 | 3 | 0 | 0 | 23 |
| <u>Parrish</u> | | 2-5 | 0-2 | 0-0 | 5 | 1 | 4 | 1 | 2 | 2 | 1 | 18 |
| Saunders | | 0-0 | 0-0 | 0-0 | 0 | 0 | 0 | 0 | _1_ | 0 | 0 | 3 |
| TEAM | | | | | 3 | | | | 2 | | | |
| w . I | | ~~ | | | | | | | | | | |
| Totals | | 23-51 | 11-21 | 19-27 | 39 | 16 | 76 | 8 | 22 | 8 | 4 | 200 |
| | | 23-51 FG | | 19-27 FT | | 16 F | | - | | - | 4 B | |
| UNLV Muoka | * | | 3FG 0-0 | | 39 R 5 | | 76 <u>TP</u> 6 | 8 A 0 | 22 TO | S 0 | - | 200 MP 18 |
| UNLV | * | FG | 3FG | FT | R | F | TP | A | TO | s | В | MP |
| UNLV Muoka | _ | FG 3-5 | 3FG 0-0 | FT 0-0 | R 5 | F 3 | TP 6 | A | TO | S | B | MP 18 |
| UNLV Muoka Webster | * | FG 3-5 3-9 | 3FG 0-0 3-9 | FT 0-0 | R 5 | F 3 | TP 6 | A 0 0 | TO | S 0 | B | MP 18 36 |
| UNLV Muoka Webster Gilbert | * | FG 3-5 3-9 0-4 | 3FG 0-0 3-9 0-3 | FT 0-0 1-1 1-3 | R 5 0 2 | F 3 2 3 | TP 6 10 1 | A 0 0 3 | 10 1 1 6 | \$ 0 1 2 | B 1 0 | MP 18 36 28 |
| UNLV Muoka Webster Gilbert Rodriguez | * | FG 3-5 3-9 0-4 8-14 | 3FG 0-0 3-9 0-3 4-8 | FT 0-0 1-1 1-3 4-4 | R 5 0 2 | F 3 2 3 5 | TP 6 10 1 24 | A 0 0 3 | 1 1 6 0 | \$ 0 1 2 | B 1 0 0 | MP 18 36 28 36 |
| UNLV Muoka Webster Gilbert Rodriguez Harkless | * | FG 3-5 3-9 0-4 8-14 6-19 | 3FG 0-0 3-9 0-3 4-8 2-10 | FT 0-0 1-1 1-3 4-4 4-4 | R 5 0 2 6 3 | F 3 2 3 5 4 | TP 6 10 1 24 18 | A 0 0 3 1 | 1 1 6 0 | \$ 0 1 2 2 | B 1 0 0 1 1 0 | MP 18 36 28 36 37 |
| UNLV Muoka Webster Gilbert Rodriguez Harkless Iwuakor | * | FG 3-5 3-9 0-4 8-14 6-19 1-2 | 3FG 0-0 3-9 0-3 4-8 2-10 0-0 | FT 0-0 1-1 1-3 4-4 4-4 2-2 | R 5 0 2 6 3 6 | F 3 2 3 5 4 3 | TP 6 10 1 24 18 4 | A 0 0 3 1 8 0 0 | 10 1 1 6 0 4 2 | S 0 1 2 2 2 | B 1 0 0 1 | MP 18 36 28 36 37 22 |
| UNLV Muoka Webster Gilbert Rodriguez Harkless Iwuakor McCabe | * | FG 3-5 3-9 0-4 8-14 6-19 1-2 | 3FG 0-0 3-9 0-3 4-8 2-10 0-0 | FT 0-0 1-1 1-3 4-4 4-4 2-2 1-1 | R 5 0 2 6 3 6 3 | F 3 2 3 5 4 3 5 | TP 6 10 1 24 18 4 4 | A 0 0 0 3 1 1 8 0 0 3 | TO 1 6 0 4 2 0 | \$ 0 1 2 2 2 0 | B 1 0 0 1 0 | MP 18 36 28 36 37 22 20 |

Halftime: San Diego State 44, UNLY 33. FG%: San Diego State 45.1, UNLY 36.7. 3FG%: San Diego State 52.4, UNLY 27.8. FT%: UNLY 86.7, San Diego State 70.4. Officials: Tony Padilla, Larry Scirotto, Rick O'Neil. Technicals: Bradley, Parrish (San Diego State).



GAME 15

San Diego State 80 Wyoming 75

Jan. 7, 2023 | Laramie, Wyo. Arena-Auditorium | Att.: 4,346

LARAMIE, Wyo. – Lamont Butler scored a career-high 23 points, and the Aztecs played tough at altitude to earn an 80-75 win at Wyoming on Saturday afternoon.

The Aztecs (12-3, 3-0 MW) and Cowboys (5-10, 0-3 MW) traded buckets early on, with Butler scoring nine early points and was 3-3 from the three-point line as SDSU took a 14-11 lead early.

Wyoming would respond with a 7-2 run to take a 18-16 lead before Darrion Trammell hit another three for the Aztecs, who took a 19-18 lead with 12:36 left in the first half. San Diego State started the game 5-6 from beyond the arc.

SDSU would stretch the lead to seven, 31-24 with 9:40 remaining in the half when Adam Seiko sank another three. The teams would continue their hot shooting for the rest of the first half, and the Aztecs took a 43-42 lead into the halftime break. In total the Aztecs finished the half 17-29 (58.6%) from the field and 8-14 (57%) from behind the arc.

Wyoming would take an early second half lead, 48-47, with 17 minutes to go before Nathan Mensah made a contested basket at the rim to give SDSU a 49-48 lead. A few possessions later, Seiko picked off a pass and fed Micah Parrish who drilled the triple, giving the Aztecs a 54-50 lead with 15 minutes left in the game.

The Cowboys would respond with a 7-0 run of their own to take a 57-54 lead before Butler sank back-to-back triples, making it a 60-59 Aztecs advantage. Wyoming then took a 69-68 lead with 5:31 remaining before the Aztecs forced their 13th turnover of the game and followed that up with a Jaedon LeDee bucket down low to edge in front, 70-69. On the next possession, Matt Bradley drove to the basket and scored, giving SDSU a 72-69 lead with 3:54 remaining

Bradley would come up clutch on the next possession to put the game out of reach for the Aztecs when he drained a three to give SDSU a 75-70 lead, and the Aztecs left Laramie with a 80-75 win.

Bradley and Butler finished with a combined 41 points in the win, and the Aztecs made 12 threes on Saturday afternoon.

| San Diego S | Sta | te ru | 316 | | K_ | t_ | <u> </u> | A_ | 10 | | B | MP |
|---|---------|---|---|---|---------------------------------|----------------------------|--------------------------------|----------------------------|----------------------------|----------------------------|-----------------------|----------------------------------|
| Johnson | * | 3-8 | 1-2 | 0-0 | 2 | 2 | 7 | 0 | 0 | 0 | 0 | 17 |
| Mensah | * | 3-6 | 0-0 | 1-1 | 3 | 2 | 7 | 2 | 0 | 1 | 1 | 18 |
| Butler | * | 8-15 | 5-11 | 2-2 | 2 | 2 | 23 | 2 | 0 | 1 | 0 | 28 |
| Trammell | * | 1-5 | 1-2 | 1-2 | 0 | 2 | 4 | 3 | 2 | 2 | 0 | 26 |
| Bradley | * | 7-13 | 2-4 | 2-3 | 2 | 0 | 18 | 3 | _1_ | 0 | 0 | 31 |
| <u>LeDee</u> | | 2-2 | 0-0 | 4-4 | 9 | 2 | 8 | 0 | 1 | 1 | 0 | 18 |
| Arop | | 1-2 | 0-1 | 0-0 | 1 | 3 | 2 | 0 | 1 | 1 | 0 | 9 |
| Seiko | | 2-3 | 2-3 | 0-0 | 2 | 3 | 6 | 3 | 2 | 1 | 0 | 29 |
| Parrish | | 2-4 | 1-3 | 0-0 | 4 | 4 | 5 | _1_ | 2 | _1_ | _1_ | 24 |
| TEAM | | | | | 4 | | | | _1_ | | | |
| Totals | | 29-58 | 12-26 | 10-12 | 29 | 20 | 80 | 14 | 10 | 8 | 2 | 200 |
| | | | | | | | | | | | | |
| | | | | | | | | | | | | |
| Wyoming | | FG | 3FG | FT | R | F | TP | Α | TO | s | В | MP |
| | * | FG 0-4 | 3FG 0-3 | FT 0-0 | R 3 | F 2 | TP | A 2 | TO 2 | S | B | MP 28 |
| <u>Agbonkpolo</u> | * | | | | | | | | | | | |
| <u>Agbonkpolo</u> | | 0-4 | 0-3 | 0-0 | 3 | 2 | 0 | 2 | 2 | | 2 | 28 |
| Agbonkpolo Oden | * | 0-4 6-9 | 0-3 1-4 | 0-0 2-2 | 3 | 2 | 0 15 | 2 | 2 | 2 | 2 | 28 39 |
| Agbonkpolo Oden Wenzel Anderson | * | 0-4 6-9 5-5 | 0-3 1-4 4-4 | 0-0 2-2 0-0 | 3 7 | 3 | 0 15 14 | 2 2 0 | 2 2 0 | 1 0 | 0 | 28 39 23 |
| Agbonkpolo Oden Wenzel Anderson | * | 0-4 6-9 5-5 3-6 | 0-3 1-4 4-4 0-1 | 0-0 2-2 0-0 3-3 | 3 7 1 5 | 2 3 1 0 | 0 15 14 9 | 2 2 0 3 | 2 2 0 3 | 2 1 0 | 2 0 0 | 28 39 23 36 |
| Agbonkpolo Oden Wenzel Anderson Maldonado | * | 0-4 6-9 5-5 3-6 7-12 | 0-3 1-4 4-4 0-1 1-2 | 0-0 2-2 0-0 3-3 5-8 | 3 7 1 5 4 | 2 3 1 0 2 | 0 15 14 9 20 | 2 2 0 3 3 | 2 2 0 3 4 | 2 1 0 0 2 | 2 0 0 0 | 28 39 23 36 40 |
| Agbonkpolo Oden Wenzel Anderson Maldonado DuSell | * | 0-4 6-9 5-5 3-6 7-12 4-5 | 0-3 1-4 4-4 0-1 1-2 4-5 | 0-0 2-2 0-0 3-3 5-8 3-3 | 3 7 1 5 4 | 2 3 1 0 2 3 | 0 15 14 9 20 15 | 2 2 0 3 3 | 2 2 0 3 4 0 | 2 1 0 0 2 | 2 0 0 0 0 | 28 39 23 36 40 |
| Agbonkpolo Oden Wenzel Anderson Maldonado DuSell Powell | * | 0-4 6-9 5-5 3-6 7-12 4-5 0-0 | 0-3 1-4 4-4 0-1 1-2 4-5 0-0 | 0-0 2-2 0-0 3-3 5-8 3-3 0-0 | 3 7 1 5 4 2 | 2 3 1 0 2 3 | 0 15 14 9 20 15 | 2 2 0 3 3 1 | 2 0 3 4 0 | 2 1 0 0 2 1 | 2 0 0 0 0 | 28 39 23 36 40 23 |
| Agbonkpolo Oden Wenzel Anderson Maldonado DuSell Powell Kyman | * * * * | 0-4 6-9 5-5 3-6 7-12 4-5 0-0 1-4 | 0-3 1-4 4-4 0-1 1-2 4-5 0-0 | 0-0 2-2 0-0 3-3 5-8 3-3 0-0 | 3 7 1 5 4 2 0 | 2 3 1 0 2 3 | 0 15 14 9 20 15 | 2 2 0 3 3 1 | 2 0 3 4 0 0 | 2 1 0 0 2 1 | 2 0 0 0 0 | 28 39 23 36 40 23 |

Halftime: San Diego State 43, Wyoming 42. FG%: Wyoming 57.8, San Diego State 50.0. 3FG%: San Diego State 46.2, Wyoming 45.5. FT%: San Diego State 83.3, Wyoming 81.3. Officials: Randy McCall, Mike Reed, Mike 0'Neill. Technicals: none.



GAME 16 No. 23 San Diego State 74

Nevada 65

Jan. 10, 2023 | San Diego, Calif.
Steve Fisher Court at Viejas Arena | Att.: 12,183

SAN DIEGO — Matt Bradley had 17 points and 10 rebounds and Lamont Butler added 15 points for No. 23 San Diego State, which beat Nevada 74-65 Tuesday night to take sole possession of first place in the Mountain West Conference.

"We've got to hold onto it," Bradley said. "We have a big target on our back now."

The Aztecs (13-3, 4-0 MWC) dominated on both ends of Steve Fisher Court in a showdown between the last two undefeated teams in the conference to extend their winning streak to six games. Keshad Johnson added 11 points for SDSU, which has beaten Nevada nine straight times.

Nick Davidson had 17, Kenan Blackshear 12 and Jarod Lucas 11 or Nevada (14-4, 4-1), whose six-game winning streak was snapped.

SDSU led 65-43 with 9:10 left before Nevada began pressing in the closing minutes, forcing the Aztecs into turnovers and bad shots and allowing the close to single digits. SDSU didn't make a field goal in the final 5:09.

"That was a great performance," coach Brian Dutcher said. "I thanked them after the game for the last three minutes. I said if they'd have played 40 minutes like they did the whole game, then they wouldn't need any coaching. I thanked them because now I get to coach them a little bit again. We'll work on the press offense.

The Aztecs marked their return to The AP Top 25 by dominating from the opening minute. Keshad Johnson had a steal and scored on an alley-oop slam dunk on a pass from Lamont Butler. Johnson and Butler hit consecutive 3-pointers to give the Aztecs a 10-0 lead and force Wolf Pack coach Steve Alford to take a timeout.

Johnson had a steal and slam dunk for a 42-23 lead late in the first half. It was 44-27 at halftime.

SDSU shot 50% while holding Nevada to 39.7%. The Aztecs outrebounded Nevada 33-29 and made 8 of 21 3-pointers.

BIG PICTURE

<u>Nevada:</u> The Wolf Pack committed three early turnovers in falling behind 10-0 and never recovered. They had six turnovers total in the first half and, although they enjoyed a height advantage, were outrebounded 19-13.

San Diego State: The Aztecs improved to 11-0 at home against Nevada in the MWC era and to 13-1 all-time at home against the Wolf Pack.

| Nevada | | FG | 3FG | FT | R | F | TP | Α | TO | S | В | MP |
|--|-------|---|--|---|---------------------------------------|---------------------------------|------------------------------------|---------------------------------|---------------------------------|---------------------------------|-----------------------|--|
| Williams | * | 4-8 | 2-5 | 0-0 | 6 | 3 | 10 | - 1 | 2 | 4 | 0 | 32 |
| Coleman | * | 0-2 | 0-2 | 1-2 | 1 | 1 | 1 | 2 | 0 | 1 | 0 | 29 |
| Baker | * | 2-7 | 1-3 | 2-2 | 3 | 2 | 7 | 0 | 1 | 0 | 0 | 20 |
| Lucas | * | 3-10 | 1-4 | 4-6 | 1 | 2 | -11 | 0 | 1 | 0 | 0 | 33 |
| Blackshear | * | 6-18 | 0-6 | 0-0 | 5 | 2 | 12 | 5 | 4 | _1_ | _1_ | 36 |
| Davidson | | 5-10 | 1-5 | 6-6 | 7 | 4 | 17 | 0 | 0 | _1_ | 0 | 20 |
| Foster | | 0-0 | 0-0 | 0-0 | 0 | 1 | 0 | 0 | 0 | 1 | 0 | 10 |
| Powell | | 0-0 | 0-0 | 0-0 | 2 | 1 | 0 | 0 | 0 | 0 | 0 | 7 |
| Pettigrew | | 3-3 | 0-0 | 1-2 | 3 | 2 | 7 | 1 | 0 | 1 | 0 | 13 |
| TEAM | | | | | _1_ | | | | 0 | | | |
| Totals | | 23-58 | 5-25 | 14-18 | 29 | 18 | 65 | 9 | 8 | 9 | - 1 | 200 |
| | | | | | | | | | | | | |
| | | | | | | | | | _ | - | - | |
| San Diego | | te FG | 3FG | FT | R | F | TP | A | TO | s | В | MP |
| Johnson | * | te FG 4-8 | 1-3 | 2-2 | 3 | 1 | 11 | 2 | 0 | 3 | 1 | MP 26 |
| Johnson Mensah | * | 4-8 3-4 | 1-3 0-0 | 2-2 2-2 | 3 5 | 1 0 | 11 8 | 2 | 0 | 3 | 1 0 | MP 26 29 |
| Johnson Mensah Butler | * | te FG 4-8 | 1-3 | 2-2 | 3 | 1 0 4 | 11 | 2 | 0 0 4 | 3 | 1 | MP 26 |
| Johnson Mensah Butler Trammell | * | 4-8 3-4 | 1-3 0-0 | 2-2 2-2 | 3 5 | 1 0 4 3 | 11 8 15 6 | 2 2 4 4 | 0 | 3 | 1 0 | MP 26 29 31 28 |
| Johnson Mensah Butler Trammell Bradley | * | 4-8 3-4 5-9 2-3 5-14 | 1-3 0-0 2-5 | 2-2 2-2 3-4 | 3 5 2 | 1 0 4 3 | 11 8 15 6 17 | 2 2 4 | 0 0 4 2 | 3 1 2 0 | 0 | MP 26 29 31 28 27 |
| Johnson Mensah Butler Trammell | * * * | 4-8 3-4 5-9 2-3 | 1-3 0-0 2-5 2-3 | 2-2 2-2 3-4 0-0 | 3 5 2 | 1 0 4 3 | 11 8 15 6 | 2 2 4 4 | 0 0 4 2 | 3 1 2 0 | 1 0 0 | MP 26 29 31 28 |
| Johnson Mensah Butler Trammell Bradley | * * * | 4-8 3-4 5-9 2-3 5-14 | 1-3 0-0 2-5 2-3 2-6 | 2-2 2-2 3-4 0-0 5-7 | 3 5 2 1 10 | 1 0 4 3 | 11 8 15 6 17 | 2 2 4 4 2 | 0 0 4 2 | 3 1 2 0 | 0 0 0 | MP 26 29 31 28 27 |
| Johnson Mensah Butler Trammell Bradley Seiko | * * * | 4-8 3-4 5-9 2-3 5-14 | 1-3 0-0 2-5 2-3 2-6 1-1 | 2-2 2-2 3-4 0-0 5-7 2-2 | 3 5 2 1 10 | 1 0 4 3 2 | 11 8 15 6 17 5 | 2 2 4 4 2 1 | 0 0 4 2 1 2 | 3 1 2 0 0 | 1 0 0 0 1 | MP 26 29 31 28 27 20 |
| Johnson Mensah Butler Trammell Bradley Seiko Parrish | * * * | 4-8 3-4 5-9 2-3 5-14 1-1 1-6 | 1-3 0-0 2-5 2-3 2-6 1-1 0-2 | 2-2 2-2 3-4 0-0 5-7 2-2 1-2 | 3 5 2 1 10 1 4 | 1 0 4 3 2 0 2 | 11 8 15 6 17 5 | 2 2 4 4 2 1 | 0 0 4 2 1 2 2 | 3 1 2 0 0 0 | 1 0 0 0 1 | MP 26 29 31 28 27 20 15 |
| Johnson Mensah Butler Trammell Bradley Seiko Parrish LeDee | * * * | 1-6 4-8 3-4 5-9 2-3 5-14 1-1 1-6 | 1-3 0-0 2-5 2-3 2-6 1-1 0-2 0-1 | 2-2 2-2 3-4 0-0 5-7 2-2 1-2 | 3 5 2 1 10 1 4 6 | 1 0 4 3 2 0 2 | 11 8 15 6 17 5 3 | 2 2 4 4 2 1 1 | 0 0 4 2 1 2 2 | 3 1 2 0 0 0 0 | 0 0 0 1 0 | 26 29 31 28 27 20 15 |

Halftime: San Diego State 47, Nevada, 27. FG%: San Diego State 50.0, Nevada 39.7. 3FG%: San Diego State 38.1, Nevada 20.0. FT%: San Diego State 80.0, Nevada 77.8. Officials: Tony Padilla, John Higgins, Eric Curry. Technicals: Trammell (San Diego State).



GAME 17

New Mexico 76 No. 23 San Diego State 67

Jan. 14, 2023 | San Diego, Calif Viejas Arena | Att.: 12,414

SAN DIEGO — Jaelen House scored 29 points, including three clutch 3-pointers down the stretch, and Jamal Mashburn Jr. had 22 for New Mexico, which used a 12-0 run to take control in beating No. 23 San Diego State 76-67 on Saturday night.

House had 10 points during the 12-0 run that gave the Lobos a 60-49 lead, and 13 points in a span of about three minutes. He scored 21 in the second half.

Morris Udeze had 10 points and 15 rebounds, and Javonte Johnson had 10 points for the Lobos (16-2, 3-2 Mountain West). The Lobos fell out of The Associated Press Top 25 after two losses last week while the Aztecs jumped back into the poll.

The Lobos "were ready to go," coach Richard Pitino said. "They were juiced up for this game."

Matt Bradley scored 14, Adam Seiko 13 and Keshad Johnson 10 for the Aztecs (13-4, 4-1), who had their six-game winning streak snapped.

Mashburn made a jumper and House made a 3-pointer and another jumper for a 60-49 lead with 6:01 to go. SDSU's Micah Parrish made one of two free throws to end New Mexico's run before House made another 3-pointer for a 63-50 lead.

Mensah fouling out changed the tone of the second half.

"I'd say that was a big part because he's a big body down there and he's affecting shots," House said. "They don't really have a backup that's doing the same things he's doing."


The Aztecs scored five straight points after House was called for a technical but it wasn't nearly enough.

"We've both got learning experiences in our locker room. Celebrate after the game," Pitino said. "House was terrific, but sometimes you've just got to like stun gun him a little bit and slow him down. But he was so good. Those refs, when you celebrate like that, they're going to get you."

The Aztecs pulled within four points before Udeze scored inside. Mashburn hit a jumper and two free throws in the final 1:20.

Mashburn and Udeze led the Lobos to a 38-28 halftime lead before the Aztecs tightened their defense and caught up seven minutes into the second half. Keshad Johnson scored six points for the Aztecs early in the second half and Parrish's putback tied it at 45.

The Lobos twice led by 11 points in the first half.



Halftime: New Mexico 38, San Diego State 28. FG%: New Mexico 46.6, San Diego State 42.4.
3FG%: New Mexico 33.3, San Diego State 25.0. FT%: New Mexico 72.7, San Diego State 52.4.
Officials: Gerry Pollard, Tommy Nunez, Olandis Poole. Technicals: Mashburn Jr., House (New Mexico), Mensch (San Diego State).



GAME 18

San Diego State 82 Colorado State 76

Jan. 18, 2023 | Fort Collins, Colo. Moby Arena | Att.: 6,008

FORT COLLINS, Colo. — Lamont Butler scored a team-high 19 points and Micah Parrish was perfect from the field as the Aztecs earned an 82-76 overtime win at Colorado State.

SDSU (14-4, 5-1 MW) would set the tone early in overtime when Matt Bradley sank two foul shots and then the Aztecs made back-to-back threes. Parrish nailed his third of the game and Butler sank his second to give San Diego State a 75-70 lead with two minutes to play. Then with 39 seconds left Bradley iced the game with another from the bonus distance to give the Aztecs an 80-73 lead and eventually their fifth conference win of the year.

Earlier on it was Colorado State (10-10, 2-5 MW) who jumped out to a 9-2 lead, before the Aztecs settled into the game courtesy of a Butler triple. Later in the half Jaedon Ledee threw down a monster dunk courtesy of a pass from Darrion Trammell, before Parrish picked off a pass and went the other way with it for another dunk, making it 19-17 Colorado State with 11:23 left in the first.

The Aztecs would take the lead with just over four minutes to go in the half when LeDee scooped up a loose ball in the paint and dunked to give SDSU a 26-25 lead with 4:22 left. However, it was the Rams who would close strong and take a 34-28 lead into the halftime break.

Both teams opened the second half with multiple defensive stops, and then the Aztecs ratched up its defense. On back-to-back possessions the Aztecs picked off passes leading to an Adam Seiko triple and another Parish dunk to cut the deficit to three, 40-37 with 13:59 left in the game.

A few minutes later Parrish drilled a three to give the Aztecs their second lead of the game, 44-43. The teams would trade buckets for the next few minutes as the Rams took a 54-53 lead with six minutes to go.

Parrish would make his basket of the game a few minutes later, this one a triple and the foul to tie the game at 56-56. He then made the following free-throw to give the Aztecs a 57-56 advantage with 4:59 remaining. Matt Bradley scored on a tough drive to the hoop with 2:59 to go to make it a 59-56 lead for SDSU.

The squads would trade baskets down the stretch and the Rams tied the game with five seconds left to force the game to overtime with the score tied at 65-65. The Aztecs then ran out 82-76 winners in overtime.

| Johnson | * | 2-4 | 0-0 | 1-1 | | 0 | 5 | 0 | 0 | 0 | _1_ | <u> 16</u> |
|---|------|--|---|--|----------------------------|----------------------------|--------------------------------|-----------------------------|----------------------------|-----------------------|-----------------------|----------------------------------|
| Mensah | * | 2-6 | 0-0 | 2-3 | 6 | 3 | 6 | 0 | 0 | 1 | 3 | 25 |
| Butler | * | 7-14 | 2-4 | 3-4 | 2 | 2 | 19 | 2 | 1 | 2 | 0 | 34 |
| Trammell | * | 4-11 | 0-5 | 3-4 | 3 | 0 | 11 | 6 | 5 | 3 | 0 | 32 |
| Bradley | * | 4-14 | 1-4 | 5-6 | 4 | 2 | 14 | 7 | 1 | 0 | 0 | 30 |
| Seiko | | 1-4 | 1-3 | 0-0 | 0 | 3 | 3 | 0 | 0 | 0 | 0 | 23 |
| Parrish | | 5-5 | 3-3 | 2-3 | 5 | 2 | 15 | 0 | 2 | 3 | 0 | 30 |
| Arop | | 2-3 | 0-0 | 1-1 | 3 | 2 | 5 | 0 | _1_ | 0 | 0 | 23 |
| LeDee | | 2-3 | 0-0 | 0-3 | 6 | 3 | 4 | 2 | 0 | 1 | 0 | 13 |
| TEAM | | | | | 2 | | | | 0 | | | |
| Totals | | 29-64 | 7-19 | 17-25 | 38 | 17 | 82 | 17 | 10 | 10 | 4 | 200 |
| | | | | | | | | | | | | |
| Colorado | Stat | e FG | 3FG | FT | R | F | TP | Α | TO | S | В | MP |
| Moors | * | 0-1 | 0-0 | 1-2 | 8 | 4 | 1 | 0 | 2 | 0 | 4 | 24 |
| Tonje | | | | | | | | | | | | |
| | * | 4-8 | 3-7 | 2-2 | 3 | 4 | 13 | 0 | 1_ | 0 | 2 | 22 |
| Stevens | * | 4-8 6-17 | 3-7 1-7 | 2-2 3-3 | <u>3</u> | 4 2 | 13 16 | 0 11 | 1 | 2 | 2 1 | 22 44 |
| | | | | | | | | | | | | |
| Stevens | * | 6-17 | 1-7 | 3-3 | 5 | 2 | 16 | 11 | i | 2 | 1 | 44 |
| Stevens Lake | * | 6-17 6-8 | 1-7 5-7 | 3-3 0-0 | 5 | 2 | 16 17 | 11 | 1 | 2 | 1 0 | 44 35 |
| Stevens Lake Rivera | * | 6-17 6-8 5-12 | 1-7 5-7 1-6 | 3-3 0-0 3-4 | 5 1 5 | 4 | 16 17 14 | 11 3 2 | 1 3 | 1 2 | 0 | 44 35 40 |
| Stevens Lake Rivera Cartier | * | 6-17 6-8 5-12 4-6 | 1-7 5-7 1-6 0-0 | 3-3 0-0 3-4 4-4 | 5 1 5 | 2 4 1 2 | 16 17 14 12 | 11 3 2 2 | 1 3 0 | 2 1 2 0 | 1 0 1 0 | 44 35 40 21 |
| Stevens Lake Rivera Cartier Jackson | * | 6-17 6-8 5-12 4-6 0-2 | 1-7 5-7 1-6 0-0 0-0 | 3-3 0-0 3-4 4-4 0-0 | 5 1 5 1 0 | 2 4 1 2 | 16 17 14 12 0 | 11 3 2 2 1 | 1 1 3 0 4 | 2 1 2 0 | 1 0 1 0 | 44 35 40 21 11 |
| Stevens Lake Rivera Cartier Jackson Palmer | * | 6-17 6-8 5-12 4-6 0-2 1-3 | 1-7 5-7 1-6 0-0 0-0 1-2 | 3-3 0-0 3-4 4-4 0-0 0-0 | 5 1 5 1 0 6 | 2 4 1 2 1 4 | 16 17 14 12 0 3 | 11 3 2 2 1 0 | 1 1 3 0 4 | 2 1 2 0 1 | 1 0 1 0 0 | 44 35 40 21 11 23 |
| Stevens Lake Rivera Cartier Jackson Palmer Hebb | * | 6-17 6-8 5-12 4-6 0-2 1-3 | 1-7 5-7 1-6 0-0 0-0 1-2 0-0 | 3-3 0-0 3-4 4-4 0-0 0-0 | 5 1 5 1 0 6 | 2 4 1 2 1 4 | 16 17 14 12 0 3 | 11 3 2 2 1 0 | 1 1 3 0 4 1 | 2 1 2 0 1 | 1 0 1 0 0 | 44 35 40 21 11 23 |

Halftime: Colorado State 34, San Diego State 28. FG%: Colorado State 45.6, San Diego State 45.3. 3FG%: Colorado State 37.9, San Diego State 36.8. FT%: Colorado State 86.7, San Diego State 68.0. Officials: David McCall, Gergory Nixon, DG Nelson. Technicals: none.



GAME 19 San Diego State 70 Air Force 60

Jan. 21, 2023 | USAF Academy, Colo. Clune Arena | Att.: 1.489

COLORADO SPRINGS, Colo. — Keshad Johnson and Matt Bradley scored 13 points each and four Aztecs scored in double figures, as San Diego State beat Air Force 70-60 on Saturday night. The Aztecs used a 24-7 run late in the first half to take control of the game and earn the win.

"We found a way to do it (win the game)," said head men's basketball coach Brian Dutcher said. "And these games are so different from one another. In the first game at our place, we made 11 threes. I mean, that's a huge number for us. But today we made four and so we had a win at a different way. We had to win it on the glass and win it at the foul line. We were 22-for-23 from the foul line, and we outrebounded them by 20. That's a difference in the game. You got to find ways to win games. They're not always easy and sometimes you've got to figure it out as the games going on. As a team we did a great job at the line, and we did a great job on the glass and that was a difference in the game."

The Aztecs (15-4, 6-1 MW) and the Falcons (12-8, 3-4 MW) traded buckets for the majority of the first half before San Diego State came to life with just over five minutes remaining in the half.

With the Falcons leading 17-15 and 7:16 left in the half, SDSU responded in a big way and went on a 24-7 run to end the half. Over the course of those seven minutes the Aztecs sank two from bonus distance and Jaedon LeDee had two and-one opportunities which he converted into 3-point plays, to help SDSU take a 39-24 lead at the half.

San Diego State shot 12-12 from the free throw line in the first half, while Butler lead the Aztecs with nine points on 3-7 shooting from the field in the opening period.

Air Force put together a run to begin the second period. The Falcons used a 10-0 run to make it a single digit lead for the Aztecs, 48-40 with 11:00 to go. Butler then sank two free throws to stem the tide and re-establish the double-digit lead for the Aztecs, 50-40. The teams would trade blows for the next few minutes as the Falcons continued to push SDSU. Johnson sank a triple to make it 53-43 with 9:26 left in the game.

The teams would trade baskets the rest of the way, and the Aztecs made 9-10 free throws in the second half as SDSU ran out 70-60 winners on Saturday evening. The Aztecs shot 22-23 (95.7%) from the free throw line in the win.

| San Diego S | tate F | G 3FG | FT | R | F | TP | Α | TO | S | В | MP |
|--|--|--|---|---------------------------------|---------------------------------|------------------------------------|---------------------------------|---------------------------------|---------------------------------|--------------------------------------|--|
| Johnson | * 3 | -5 1-2 | 6-7 | 10 | 2 | 13 | 0 | 0 | 0 | 1 | 28 |
| Mensah | * 2 | -6 0-0 | 0-0 | 6 | 3 | 4 | 0 | 1 | 0 | 2 | 14 |
| Butler | * 3-1 | 1 1-4 | 4-4 | 3 | 3 | - 11 | 0 | 2 | 0 | 0 | 32 |
| Trammell | * 5-1 | 1 1-4 | 1-1 | 2 | - 1 | 12 | 2 | 2 | 1 | 0 | 30 |
| Bradley | * 5-1 | 1 1-4 | 2-2 | | 0 | 13 | _1_ | 1_ | 0 | 0 | 30 |
| Parrish | 0 | -4 0-1 | 7-7 | 2 | 3 | 7 | 2 | 0 | 0 | 0 | 24 |
| <u>LeDee</u> | 2 | -5 0-0 | 2-2 | 7 | 2 | 6 | 1 | 1 | 0 | 0 | 19 |
| Arop | 2 | -4 0-0 | 0-0 | 8 | 3 | 4 | 0 | 1 | 0 | 1 | 23 |
| TEAM | | | | 0 | | | | 0 | | | |
| Totals | 22-5 | 7 4-15 | 22-23 | 45 | 17 | 70 | 6 | 8 | 1 | 4 | 200 |
| | | | | | | | | | | | |
| | | | | | | | | | | | |
| Air Force | F | G 3FG | FT | R | F | TP | A | TO | S | В | MP |
| | | G 3FG | | R | <u>F</u> | TP 6 | A 2 | TO | S | B | MP 15 |
| Becker | | -4 1-1 | 1-1 | | | | | | | | |
| Becker Heidbreder | * 2 | -4 1-1 5 3-8 | 1-1 0-0 | 1 | 4 | 6 | 2 | 0 | 0 | 0 | 15 |
| Becker Heidbreder Taylor | * <u>2</u> * 7-1 | -4 1-1 5 3-8 0 2-6 | 1-1 0-0 0-0 | 1 6 | 4 | 6 17 | 2 | 0 | 0 | 0 | 15 37 |
| Becker Heidbreder Taylor Petraitis | * 2 * 7-1 * 5-1 * 4 | -4 1-1 5 3-8 0 2-6 | 1-1 0-0 0-0 2-6 | 1 6 1 | 3 | 6 17 12 | 2 0 3 | 0 1 2 | 0 1 4 | 0 0 | 15 37 38 |
| Becker Heidbreder Taylor Petraitis | * 2 * 7-1 * 5-1 * 4 * 0 | -4 1-1 5 3-8 0 2-6 -7 1-4 -2 0-1 | 1-1 0-0 0-0 2-6 0-0 | 1 6 1 5 | 4 3 1 4 | 17 12 11 | 2 0 3 5 | 0 1 2 0 | 0 1 4 0 | 0 0 0 | 15 37 38 40 |
| Becker Heidbreder Taylor Petraitis McCreary | * 2 * 7-1 * 5-1 * 4 * 0 | .4 1-1 5 3-8 0 2-6 -7 1-4 -2 0-1 1-1 1-1 | 1-1 0-0 0-0 2-6 0-0 | 1 6 1 5 | 4 3 1 4 | 6 17 12 11 0 | 2 0 3 5 | 0 1 2 0 | 0 1 4 0 | 0 0 0 1 | 15 37 38 40 14 |
| Becker Heidbreder Taylor Petraitis McCreary Vander Zwaac Green | * 2 * 7-1 * 5-1 * 4 * 0 1 1 | .4 1-1 5 3-8 0 2-6 -7 1-4 -2 0-1 1-1 1-1 | 1-1 0-0 0-0 2-6 0-0 0-0 1-3 | 1 6 1 5 | 4 3 1 4 1 | 6 17 12 11 0 3 | 2 0 3 5 0 | 0 1 2 0 1 2 | 0 1 4 0 0 | 0 0 0 1 0 | 15 37 38 40 14 18 |
| Becker Heidbreder Taylor Petraitis McCreary Vander Zwaag | * 2 * 7-1 * 5-1 * 4 * 0 1 1 | -4 1-1 5 3-8 0 2-6 -7 1-4 -2 0-1 -1 1-1 -7 0-1 -4 0-2 | 1-1 0-0 0-0 2-6 0-0 0-0 1-3 | 1 6 1 5 1 2 3 | 4 3 1 4 1 1 3 | 6 17 12 11 0 3 | 2 0 3 5 0 1 2 | 0 1 2 0 1 2 0 | 0 1 4 0 0 1 | 0 0 0 1 0 0 3 | 15 37 38 40 14 18 25 |
| Becker Heidbreder Taylor Petraitis McCreary Vander Zwaac Green Murphy | * 2 * 7-1 * 5-1 * 4 * 0 1 1 | -4 1-1 5 3-8 0 2-6 -7 1-4 -2 0-1 -1 1-1 -7 0-1 -4 0-2 | 1-1 0-0 0-0 2-6 0-0 0-0 1-3 | 1 6 1 5 1 2 3 | 4 3 1 4 1 1 3 | 6 17 12 11 0 3 9 | 2 0 3 5 0 1 2 | 0 1 2 0 1 2 0 | 0 1 4 0 0 1 0 | 0 0 0 1 0 0 0 3 | 15 37 38 40 14 18 25 |

Halftime: San Diego State 39, Air Force 24. FG%: Air Force 46.2, San Diego State 38.6. 3FG%: Air Force 30.8, San Diego State 26.7. FT%: San Diego State 95.7, Air Force 40.0. Officials: David Hall, Jim Schipper, Eric Anderson. Technicals: none.



GAME 20 San Diego State 85

San Diego State 85 Utah State 75

Jan. 25, 2023 | San Diego, Calif. Viejas Arena | Att.: 12,239

SAN DIEGO — Adam Seiko drained seven three pointers, including six in the first half, and the Aztecs beat Utah State on Wednesday night, 85-75. Seiko finished seven of nine from bonus distance and totaling a career-high 25 points.

Seiko's seven 3-pointers tie David Abramowitz (Feb. 10, 2000 vs. Utah) for the most in a game by an Aztec coming off the bench since at least the 1996-97 season.

In addition to Seiko, it was the Keshad Johnson show early in the game. The junior forward set the tone with a monster block in the opening minute, had five points and three rebounds in the first four minutes, helping the Aztecs (16-4, 7-1 MW) to an early 7-3 lead. He would finish with his second double double in as many games, (11 points & 10 rebounds) and cracked double figure scoring for the fourth time in the last five games.

Up next it was Seiko who took over for the Aztecs. The senior made three straight from bonus distance to give the Aztecs an 18-11 lead with 11:40 remaining in the first half. He then hit his next two to give him five made threes over seven minutes played as the Aztecs lead ballooned to 17, 28-11 with 7:30 left in the opening stanza.

Utah State (16-5, 5-3 MW) would go on a run of their own to close the gap to 12, 39-27 with 1:30 left in the half, before Seiko hit his sixth triple in the first 20 minutes, tying his career-high. He finished the half a perfect 6-6 from deep and the Aztecs took a 42-27 lead into the break.

The Aggies would begin a comeback in the second half, and cut the Aztecs advantage to nine, 64-55 with just under 10 minutes left in the game. Micah Parrish then hit a deep three to give San Diego State a double-digit advantage again, this time 69-55 with 7:28 left in the game.

Utah State would make another run to cut it to six, 72-66, but Darrion Trammell made a basket to put the SDSU back up eight with 3:20 left. A few possessions later, Lamont Butler drilled another three, San Diego State's 12th of the night, putting SDSU up by double digits again, 79-68 with 2:05 remaining.

Down eight with 1:05 left, the Aggies were forced to foul, but the Aztecs knocked down their last six free throw attempts and emerged 85-75 winners.

The victory is the 16th for San Diego State in the last 22 games against the Aggies and in Viejas Arena, SDSU has defeated Utah State in each of its last nine meetings.

| Utah State | • | FG | 3FG | FT | R | F | TP | Α | TO | S | В | MP |
|---|-------|--|--|--|---------------------------------------|---------------------------------|------------------------------------|---------------------------------|---------------------------------|---------------------------------|----------------------------|--|
| Funk | * | 8-13 | 4-9 | 2-3 | 4 | 0 | 22 | 1 | 0 | 3 | 0 | 33 |
| Dorius | * | 1-2 | 0-0 | 0-0 | 3 | 3 | 2 | 0 | 3 | 0 | 2 | 15 |
| Bairstow | * | 7-16 | 3-6 | 1-2 | 5 | 3 | 18 | 4 | 3 | 0 | 0 | 34 |
| Ashworth | * | 3-10 | 2-7 | 0-0 | 2 | 2 | 8 | 7 | 2 | 0 | 0 | 37 |
| Shugla | * | 3-9 | 2-8 | 0-0 | - 1 | 3 | 8 | 2 | 0 | 0 | 0 | 22 |
| Akin | | 6-7 | 0-0 | 3-5 | 10 | 4 | 15 | 1 | _1_ | 2 | 1 | 31 |
| Eytle-Rock | | 0-1 | 0-1 | 0-0 | 0 | 0 | 0 | 1 | 1 | 0 | 0 | 9 |
| Hamoda | | 0-2 | 0-2 | 0-0 | 2 | 1 | 0 | 0 | 0 | 0 | 0 | 15 |
| Zapala | | 1-1 | 0-0 | 0-0 | 1 | 1 | 2 | 0 | 0 | 0 | 0 | 5 |
| TEAM | | | | | 2 | | | | 0 | | | |
| Totals | | 29-61 | 11-33 | 6-10 | 30 | 17 | 75 | 16 | 10 | 5 | 3 | 200 |
| San Diego | Sta | te FG | 3FG | FT | R | F | TD | | | | | |
| | | ie ru | 3FU | r i | ĸ | r | TP | Α | TO | S | В | MP |
| Johnson | * | 4-9 | 0-1 | 3-3 | 10 | <u>r_</u> | <u> 11</u> | A | 10 | 0 |] R | <u>MP</u> 29 |
| <u>Johnson</u> Mensah | | | | | | | | | | | | |
| | * | 4-9 | 0-1 | 3-3 | 10 | 0 | 11 | 1 | 1 | 0 | 1 | 29 |
| Mensah | * | 4-9 4-6 | 0-1 0-0 | 3-3 2-4 | 10 | 0 | 11 10 | 1 0 | 1 0 | 0 | 1 | 29 20 |
| Mensah Butler | * | 4-9 4-6 2-5 | 0-1 0-0 2-2 | 3-3 2-4 2-2 | 10 4 | 0 1 3 | 11 10 8 | 1 0 4 | 0 3 | 0 | 0 | 29 20 24 |
| Mensah Butler Trammell | * * * | 4-9 4-6 2-5 2-7 | 0-1 0-0 2-2 1-3 | 3-3 2-4 2-2 2-2 | 10 4 2 3 | 0 1 3 0 | 11 10 8 7 | 1 0 4 4 | 1 0 3 1 | 0 1 2 1 | 0 0 0 | 29 20 24 29 |
| Mensah Butler Trammell Bradley | * * * | 4-9 4-6 2-5 2-7 2-10 | 0-1 0-0 2-2 1-3 0-3 | 3-3 2-4 2-2 2-2 0-0 | 10 4 2 3 | 0 1 3 0 2 | 11 10 8 7 4 | 1 0 4 4 3 | 1 0 3 1 0 | 0 1 2 1 | 1 0 0 0 | 29 20 24 29 21 |
| Mensah Butler Trammell Bradley LeDee | * * * | 4-9 4-6 2-5 2-7 2-10 4-4 | 0-1 0-0 2-2 1-3 0-3 0-0 | 3-3 2-4 2-2 2-2 2-2 0-0 | 10 4 2 3 1 | 0 1 3 0 2 2 | 11 10 8 7 4 9 | 1 0 4 4 3 2 | 1 0 3 1 0 | 0 1 2 1 1 0 | 0 0 0 0 | 29 20 24 29 21 17 |
| Mensah Butler Trammell Bradley LeDee Seiko | * * * | 4-9 4-6 2-5 2-7 2-10 4-4 7-10 | 0-1 0-0 2-2 1-3 0-3 0-0 7-9 | 3-3 2-4 2-2 2-2 0-0 1-1 4-4 | 10 4 2 3 1 3 3 | 0 1 3 0 2 2 | 11 10 8 7 4 9 | 1 0 4 4 3 2 1 | 1 0 3 1 0 0 | 0 1 2 1 1 0 | 0 0 0 0 0 | 29 20 24 29 21 17 27 |
| Mensah Butler Trammell Bradley LeDee Seiko Parrish | * * * | 4-9 4-6 2-5 2-7 2-10 4-4 7-10 2-6 | 0-1 0-0 2-2 1-3 0-3 0-0 7-9 2-4 | 3-3 2-4 2-2 2-2 0-0 1-1 4-4 3-4 | 10 4 2 3 1 3 3 2 | 0 1 3 0 2 2 2 | 11 10 8 7 4 9 25 | 1 0 4 4 3 2 1 | 1 0 3 1 0 0 2 | 0 1 2 1 1 0 0 | 0 0 0 0 0 0 | 29 20 24 29 21 17 27 21 |

Halftime: San Diego State 42, Utah State 27. FG%: San Diego State 48.3, Utah State 47.5.
3FG%: San Diego State 54.5, Utah State 33.3. FT%: San Diego State 85.0, Utah State 60.0.
Officials: John Higgins, Doug Shows, Deron White. Technicals: none.



GAME 21

San Diego State 72 San Jose State 51

Jan. 28, 2023 | San Diego, Calif. Vieigs Arena | Att.: 12.414

SAN DIEGO — Keshad Johnson scored 16 points and had eight rebounds, while Matt Bradley added 14 points, as the Aztecs beat San Jose State 72-51 on Saturday evening.

In the opening 12 minutes the Aztecs (17-1, 8-1 MW) limited the Spartans (13-9, 4-5 MW) to 5-17 from the field and 1-8 from deep.

Aguek Arop got the crowd into it with a nice pass to Jaedon LeDee who slammed it home to spark an Aztec run, and SDSU took a 22-13 lead with 6:20 left in the first half. Johnson then had another slam, putting the Aztecs up double digits, 24-13.

On the defensive end both Johnson and Arop had blocks in the first half. Arop's came with just under 3 minutes to go in the half, keeping the Aztec advantage in the double digits, 27-14. Then with 1:48 left in the first half, Darrion Trammell picked up a loose ball on the defensive end, threw it ahead to Micah Parrish, who threw a perfect lob to Johnson for his second slam of the night.

SDSU held the Spartans to 0-14 from the field in the final 10 minutes of the first half, taking a 33-14 lead into the halftime break. The Aztecs held San Jose State to 5-20 (25%) from the field in the first half and finished the first half on a 25-3 run.

San Diego State would open the second half on another run, outscoring the Spartans 13-5 over the opening 4:14 in the half, taking a 46-19 lead. During that span Matt Bradley scored six points, while Nathan Mensah added another dunk for the Aztecs.

San Jose State would then punch back, and go on a 18-4 run of their own, cutting the deficit to 51-37 with 10:40 left in the game. The Spartans would continue to chip away at the lead, and made it a 13 point game with 5:31 to play, 59-48.

A few minutes later, Adam Seiko, fresh off of his career-high 25 points on Thursday, drilled a three to give the Aztecs a 66-48 lead and they never looked back from there. Lamont Butler followed that up with a three on the next possession and put SDSU up 69-48 with 3:00 to play. Between the 6:45 mark and the 3:00 mark the Aztecs did not give up a point, and went on a 13-0 run to reestablish control of the game.

| Anderson * | 2-6 | 2-2 | 2-2 | 2 | 2 | 8 | 1 | 0 | 0 | 0 | 18 |
|--------------|--------|------|-------|----|-----|----|----|----|---|---|-----|
| Tolbert * | 0-3 | 0-2 | 2-2 | 7 | 4 | 2 | 0 | 1 | 0 | 1 | 28 |
| Diallo * | 0-1 | 0-0 | 2-3 | 6 | 3 | 2 | 1 | 1 | 0 | 1 | 18 |
| Moore * | 3-10 | 2-5 | 3-4 | 7 | 0 | 11 | 3 | 2 | 0 | 1 | 36 |
| Cardenas* | 3-12 | 0-5 | 3-4 | 3 | 4 | 9 | 3 | 3 | 0 | 0 | 31 |
| Gorener | 2-6 | 0-4 | 0-0 | 1 | 3 | 4 | -1 | 2 | 0 | 0 | 20 |
| Vaihola | 6-7 | 0-0 | 0-0 | 3 | 2 | 12 | 0 | 2 | 0 | 0 | 23 |
| Anderson | 0-2 | 0-0 | 0-1 | 0 | 0 | 0 | 0 | 0 | 1 | 0 | 8 |
| Elder | 1-1 | 0-0 | 0-0 | 1 | 0 | 2 | 0 | 1 | 0 | 0 | 7 |
| Torbor | 0-0 | 0-0 | 1-2 | 0 | - 1 | 1 | 0 | 0 | 0 | 0 | 5 |
| Simeth | 0-0 | 0-0 | 0-0 | 1 | 0 | 0 | 0 | 0 | 0 | 0 | 2 |
| Perry | 0-1 | 0-1 | 0-0 | 1 | 0 | 0 | 0 | 1 | 0 | 0 | 2 |
| King | 0-0 | 0-0 | 0-0 | 0 | 0 | 0 | 0 | 0 | 0 | 0 | 1 |
| TEAM | | | | 4 | | | | 0 | | | |
| Totals | 17-49 | 4-19 | 13-18 | 36 | 19 | 51 | 9 | 13 | 1 | 3 | 200 |
| San Diego St | ate FG | 3FG | FT | R | F | TP | Α | TO | s | В | MP |
| Iohncon * | 7 10 | 0.1 | 2.5 | Q | Λ | 16 | Λ | 1 | Λ | 1 | 26 |

San Jose State

FG

| Juli Diego Ji | uic io | 310 | | | | | | | | | 1111 |
|----------------|--------|------|-------|----|-----|----|----|---|---|---|------|
| Johnson * | 7-10 | 0-1 | 2-5 | 8 | 0 | 16 | 0 | 1 | 0 | 1 | 26 |
| Mensah * | 3-5 | 0-0 | 2-2 | 8 | 3 | 8 | 0 | 1 | 0 | 0 | 17 |
| Butler * | 3-7 | 1-3 | 1-3 | 3 | 4 | 8 | 5 | 0 | 1 | 0 | 27 |
| Trammell * | 2-7 | 2-5 | 1-1 | 3 | 3 | 7 | 2 | 0 | 1 | 0 | 23 |
| Bradley * | 5-13 | 1-2 | 3-3 | 0 | 1 | 14 | 2 | 0 | 0 | 0 | 22 |
| Seiko | 1-5 | 1-4 | 0-0 | 0 | 0 | 3 | 0 | 0 | 0 | 0 | 25 |
| Parrish | 1-2 | 0-0 | 0-0 | 4 | 2 | 2 | 1 | 1 | 1 | 0 | 20 |
| LeDee | 4-7 | 0-0 | 1-3 | 4 | 2 | 9 | 0 | 0 | 0 | 0 | 17 |
| Arop | 1-1 | 0-0 | 3-4 | 1 | - 1 | 5 | 2 | 0 | 0 | 2 | 17 |
| Saunders | 0-1 | 0-1 | 0-1 | 0 | 0 | 0 | 0 | 0 | 0 | 0 | 2 |
| Barnett | 0-0 | 0-0 | 0-0 | 0 | 0 | 0 | 0 | 0 | 0 | 0 | 1 |
| Alger | 0-0 | 0-0 | 0-0 | 0 | 0 | 0 | 0 | 0 | 0 | 0 | 1 |
| Broughton, Ty. | 0-0 | 0-0 | 0-0 | 0 | 0 | 0 | 0 | 0 | 0 | 0 | 1 |
| Brougton, Tr. | 0-0 | 0-0 | 0-0 | 0 | - 1 | 0 | 0 | 0 | 0 | 0 | 1 |
| TEAM | | | | 3 | | | | 0 | | | |
| Totals | 27-58 | 5-16 | 13-22 | 34 | 17 | 72 | 12 | 3 | 3 | 3 | 200 |

Halftime: San Diego State 33, San Jose State 14. FG%: San Diego State 46.6, San Jose State 34.7. 5FG%: San Diego State 31.3, San Jose State 21.1. FT%: San Jose State 72.2, San Diego State 59.1. Officials: Shawn Lehigh, Randy Richardson, James Ford. Technicals: Perry (San Jose State 59.1)

SAN DIEGO STATE SCHEDULE/RESULTS

Record: 17-4 (Home: 11-1, Away: 5-0, Neutral: 1-3) **Mountain West: 8-1** (Home: 4-1, Away: 4-0)

| | SDSU | • | 4541 | | *** | | | | Diego State High | | A., 1 |
|----------------|-------------|--------------------------------------|------|-------|-----------|--------|-----|-----------------------|---------------------------|------------------------------|------------|
| <u>Date</u> | NR 10/00 | Opponent CAL STATE SILL STATE | SDSU | | W-L | Record | MW | Scorer | Rebounder | Assists Butler - 6 | Attendance |
| Nov. 7 | 19/20 | CAL STATE FULLERTON BRIGHAM YOUNG | W | 80-57 | W1 | 1-0 | | Trammell - 18 | Mensah - 6 Mensah - 10 | | 11,934 |
| Nov. 11 | 19/20 | | W | 82-75 | W2 | 2-0 | | LeDee - 23 | | Butler, Trammell - 4 | 12,414 |
| Nov. 15 | 17/19 | at Stanford | W | 74-62 | W3 | 3-0 | | LeDee - 14 | Mensah - 6 | Butler, Trammell - 6 | 3,954 |
| Nov. 21 | 17/19 | #vs. Ohio State (D) | W | 88-77 | W4 | 4-0 | | Bradley - 18 | four players - 5 | Trammell - 4 | 2,400 |
| Nov. 22 | 17/19 | #vs. 14/12 Arizona | L | 70-87 | <u>L1</u> | 4-1 | | Trammell - 21 | Mensah - 7 | Trammell - 2 | 2,400 |
| Nov. 23 | 17/19 | #vs. 9/9 Arkansas | ot-L | 74-78 | L2 | 4-2 | | Bradley - 23 | Bradley, Johnson - 7 | Trammell - 2 | 2,400 |
| Nov. 29 | 24/24 | UC IRVINE | W | 72-69 | WI | 5-2 | | Mensah - 18 | Bradley, Mensah - 6 | Trammell - 5 | 12,414 |
| Dec. 2 | 24/24 | OCCIDENTAL | W | 95-57 | W2 | 6-2 | | Seiko - 20 | Saunders - 8 | Bradley - 8 | 12,115 |
| Dec. 5 | 22/22 | TROY | W | 60-55 | W3 | 7-2 | | Bradley - 19 | Mensah - 9 | Trammell - 4 | 12,038 |
| Dec. 10 | 22/22 | ^vs. Saint Mary's (D) | L | 61-68 | <u>L1</u> | 7-3 | | Bradley - 13 | LeDee - 8 | Arop, Trammell - 4 | 4,781 |
| Dec. 12 | rv/rv | KENNESAW STATE | W | 88-54 | W1 | 8-3 | | Parrish - 19 | Mensah - 9 | Bradley, Trammell - 4 | 11,532 |
| Dec. 20 | rv/rv | UC SAN DIEGO | W | 62-46 | W2 | 9-3 | | Trammell - 18 | LeDee - 12 | Trammell - 4 | 12,414 |
| Dec. 28 | rv/rv | *AIR FORCE | W | 71-55 | W3 | 10-3 | 1-0 | Bradley - 27 | Mensah - 7 | Trammell - 5 | 12,414 |
| Dec. 31 | rv/rv | *at UNLV (D) | W | 76-67 | W4 | 11-3 | 2-0 | Bradley - 23 | Mensah - 11 | Trammell - 5 | 7,249 |
| <u>Jan. 7</u> | rv/rv | *at Wyoming (D) | W | 80-75 | W5 | 12-3 | 3-0 | Butler - 23 | LeDee - 9 | Bradley, Seiko, Trammell - 3 | 4,346 |
| Jan. 10 | 23/25 | *NEVADA | W | 74-65 | W6 | 13-3 | 4-0 | Bradley - 17 | Bradley - 10 | Butler, Trammell - 4 | 12,183 |
| Jan. 14 | 23/25 | *NEW MEXICO | L | 67-76 | LI | 13-4 | 4-1 | Bradley - 14 | Johnson - 7 | Bradley - 5 | 12,414 |
| Jan. 18 | rv/rv | *at Colorado State | ot-W | 82-76 | W1 | 14-4 | 5-1 | Butler - 19 | Johnson - 7 | Bradley - 7 | 6,008 |
| Jan. 21 | rv/rv | *at Air Force | W | 70-60 | W2 | 15-4 | 6-1 | Bradley, Johnson - 13 | Johnson - 10 | Parrish, Trammell - 2 | 1,489 |
| <u>Jan. 25</u> | rv/rv | *UTAH STATE | W | 85-75 | W3 | 16-4 | 7-1 | Seiko - 25 | Johnson - 10 | Butler, Trammell - 4 | 12,239 |
| Jan. 28 | rv/rv | *SAN JOSE STATE | W | 72-51 | W4 | 17-4 | 8-1 | Johnson - 16 | Johnson, Mensah - 8 | Butler - 5 | 12,414 |
| Jan. 31 | | *at Nevada | | | | | | | | | |
| Feb. 3 | | *BOISE STATE | | | | | | | | | |
| Feb. 8 | | *at Utah State | | | | | | | | | |
| Feb. 11 | | *UNLV | | | | | | | | | |
| Feb. 15 | | *at Fresno State | | | | | | | | | |
| Feb. 21 | | *COLORADO STATE | | | | | | | | | |
| Feb. 25 | | *at New Mexico | | | | | | | | | |
| Feb. 28 | | *at Boise State | | | | | | | | | |
| March 4 | | *WYOMING | | | | | | | | | |
| March 9 | | +MW Quarterfinal | | | | | | | | | |
| March 10 | | +MW Semifinal | | | | | | | | | |
| March 11 | | +MW Championship | | | | | | | | | |

Caps denotes home game. # - Maui Jim Maui Invitational (Lahaina, Maui). ^ - Jerry Colangelo Classic (Phoenix, Ariz.). * — Mountain West Game. + - Mountain West Men's Basketball Championship (Thomas & Mack Center; Las Vegas, Nevada). SDSU NR - San Diego State national ranking (Associated Press and USA Today coaches polls at game time). Time to the right of opponent name indicates time remaining on a game-winning shot. D - Indicates game played during the afternoon.

Record/Attendance Summary

| | G | W-L | Total | Average | High |
|---------------|----|------|---------|---------|---|
| Home | 12 | 11-1 | 146,525 | 12,219 | 12,414 vs. Brigham Young (Nov. 11), UC Irvine (Nov. 29), UC San Diego (Dec. 20), Air Force (Dec. 28), New Mexico (Jan. 14), San |
| | | | | | Jose State (Jan. 28) |
| Mountain West | 5 | 4-1 | 61,664 | 12,332 | 12,414 vs. Air Force (Dec. 28), New Mexico (Jan. 14), San Jose State (Jan. 28) |
| Away | 5 | 5-0 | 23,037 | 4,607 | 7,249 at UNLV (Dec. 31) |
| Mountain West | 4 | 4-0 | 19,092 | 4,773 | 7,249 at UNLV (Dec. 31) |
| Neutral | 4 | 1-3 | 11,981 | 2,995 | 4,781 vs. Saint Mary's (Dec. 10) |
| Total | 21 | 17-4 | 181,543 | 8,644 | 12,414 vs. Brigham Young (Nov. 11), UC Irvine (Nov. 29), UC San Diego (Dec. 20), Air Force (Dec. 28), New Mexico (Jan. 14), San |
| | | | | | Jose State (Jan. 28) |
| Mountain West | 9 | 8-1 | 80,756 | 8,972 | 12,414 vs. Air Force (Dec. 28), New Mexico (Jan. 14), San Jose State (Jan. 28) |

| Win | /Loss | Ma | rgin | | | | | | | | | | | | | | | | | | | | | | | | | | |
|------|-------|----|------|---|---|---|---|---|---|----|-----|----|----|----|----|----|----|----|----|----|----|----|----|----|----|----|-----|-----|------|
| | 1 | 2 | 3 | 4 | 5 | 6 | 7 | 8 | 9 | 10 | -11 | 12 | 13 | 14 | 15 | 16 | 17 | 18 | 19 | 20 | 21 | 22 | 23 | 25 | 34 | 38 | =<3 | =<5 | =<10 |
| Win | | | 1 | | 2 | 1 | 1 | | 2 | 2 | 1 | 1 | | | | 2 | | | | | 1 | | 1 | | 1 | 1 | 1 | 3 | 9 |
| Loss | | | | 1 | | | 1 | | 1 | | | | | | | | 1 | | | | | | | | | | | 1 | 3 |

SAN DIEGO STATE OPPONENTS

262

11

-600

SEASON STATISTICS

Record: 17-4 (Home: 11-1, Away: 5-0, Neutral: 1-3)

| | | | | | | | TOTAL | | | 3-PTS | | | | | | REBO | UNDS | | | | | | | | | |
|------|----------------------|----|------------|-----|------|-----|-------------|----------|-----|-------|-------|-----|-----|-------|-----|------|------|------|-----|----|-----|-----|-----|-----|-------|------|
| No. | Player | GP | GS | Min | Avg | FG | FGA | Pct | 3FG | FGA | Pct | FT | FTA | Pct | Off | Def | Tot | Avg | PF | FO | Α | TO | Blk | Stl | Pts | Avg |
| 20 | BRADLEY, Matt | 21 | 21 | 561 | 26.7 | 95 | 239 | .397 | 32 | 90 | .356 | 53 | 65 | .815 | 16 | 70 | 86 | 4.1 | 35 | 1 | 48 | 34 | 4 | 13 | 275 | 13.1 |
| 12 | TRAMMELL, Darrion | 20 | 20 | 578 | 28.9 | 68 | 186 | .366 | 30 | 89 | .337 | 57 | 73 | .781 | 6 | 43 | 49 | 2.5 | 33 | 0 | 71 | 33 | 1 | 32 | 223 | 11.2 |
| 05 | BUTLER, Lamont | 21 | 21 | 534 | 25.4 | 76 | 169 | .450 | 25 | 68 | .368 | 31 | 44 | .705 | 3 | 40 | 43 | 2.0 | 59 | 0 | 61 | 40 | 2 | 37 | 208 | 9.9 |
| 00 | JOHNSON, Keshad | 21 | 21 | 447 | 21.3 | 64 | 117 | .547 | 6 | 26 | .231 | 35 | 56 | .625 | 38 | 65 | 103 | 4.9 | 30 | 1 | 14 | 17 | 9 | 10 | 169 | 8.0 |
| 03 | PARRISH, Micah | 21 | 1 | 447 | 21.3 | 50 | 120 | .417 | 26 | 70 | .371 | 33 | 43 | .767 | 14 | 49 | 63 | 3.0 | 35 | 0 | 13 | 26 | 5 | 20 | 159 | 7.6 |
| 02 | SEIKO, Adam | 19 | 0 | 390 | 20.5 | 41 | 81 | .506 | 34 | 66 | .515 | 19 | 24 | .792 | 7 | 26 | 33 | 1.7 | 19 | 0 | 12 | 14 | 0 | 8 | 135 | 7.1 |
| 13 | LEDEE, Jaedon | 21 | 1 | 376 | 17.9 | 51 | 105 | .486 | 0 | 5 | .000 | 45 | 61 | .738 | 42 | 66 | 108 | 5.1 | 43 | 0 | 24 | 20 | 4 | 12 | 147 | 7.0 |
| 31 | MENSAH, Nathan | 21 | 20 | 439 | 20.9 | 55 | 103 | .534 | 1 | 1 | 1.000 | 29 | 41 | .707 | 42 | 84 | 126 | 6.0 | 44 | 3 | 10 | 22 | 32 | 18 | 140 | 6.7 |
| 33 | AROP, Aguek | 19 | 0 | 292 | 15.4 | 37 | 51 | .725 | 0 | 3 | .000 | 7 | 13 | .538 | 20 | 28 | 48 | 2.5 | 37 | 0 | 18 | 13 | 5 | 10 | 81 | 4.3 |
| 21 | BYRD, Miles | 4 | 0 | 40 | 10.0 | 7 | 13 | .538 | 2 | 7 | .286 | 1 | 2 | .500 | 0 | 2 | 2 | 0.5 | 3 | 0 | 6 | 4 | 0 | 2 | 17 | 4.3 |
| 11 | JOHNSON JR, Demarsha | 3 | 0 | 24 | 8.0 | 3 | 5 | .600 | 0 | 0 | .000 | 2 | 2 | 1.000 | 1 | 3 | 4 | 1.3 | 1 | 0 | 1 | 3 | 1 | 0 | 8 | 2.7 |
| 14 | ALGER, Cade | 4 | 0 | 12 | 3.0 | 2 | 4 | .500 | 2 | 4 | .500 | 0 | 0 | .000 | 0 | 2 | 2 | 0.5 | 1 | 0 | 0 | 0 | 0 | 0 | 6 | 1.5 |
| 25 | SAUNDERS, Elijah | 10 | 0 | 81 | 8.1 | 4 | 16 | .250 | 2 | 10 | .200 | 2 | 6 | .333 | 4 | 11 | 15 | 1.5 | 2 | 0 | 8 | 7 | 1 | 0 | 12 | 1.2 |
| 04 | BARNETT, Jared | 4 | 0 | 21 | 5.3 | 1 | 5 | .200 | 1 | 2 | .500 | 0 | 0 | .000 | 1 | 2 | 3 | 0.8 | 2 | 0 | 3 | 4 | 0 | 1 | 3 | 8.0 |
| 42 | BROUGHTON, Triston | 2 | 0 | 3 | 1.5 | 0 | 0 | .000 | 0 | 0 | .000 | 0 | 0 | .000 | 0 | 0 | 0 | 0.0 | 1 | 0 | 0 | 0 | 0 | 0 | 0 | 0.0 |
| 24 | BROUGHTON, Tyler | 3 | 0 | 5 | 1.7 | 0 | 0 | .000 | 0 | 0 | .000 | 0 | 0 | .000 | 0 | 1 | 1 | 0.3 | 0 | 0 | 0 | 2 | 0 | 1 | 0 | 0.0 |
| | TEAM | | | | | | | | | | | | | | 25 | 35 | 60 | 3.0 | 0 | | | 12 | | | 0 | |
| SAN | DIEGO STATE | 21 | | | | 554 | 1,214 | .456 | 161 | 441 | .365 | 314 | 430 | .730 | 219 | 527 | 746 | 35.5 | 345 | 5 | 289 | 251 | 64 | 164 | 1,583 | 75.4 |
| OPP | ONENTS | 21 | | | | 497 | 1,163 | .427 | 151 | 490 | .308 | 240 | 328 | .732 | 171 | 484 | 655 | 31.2 | 404 | 8 | 234 | 303 | 61 | 141 | 1,385 | 66.0 |
| | DE DV DEDIADO | | | | 0 1 | | 0. T | . | ı | | | | | | | | | | | | | | | | | |
| | RE BY PERIODS: | | <u>1st</u> | | 2nd | | <u>OT</u> | Total | - | | | | | | | | | | | | | | | | | |
| | DIEGO STATE | | 780 | | 779 | | 24 | -1,583 | | | | | | | | | | | | | | | | | | |
| OPPC | NENTS | | 614 | | 749 | | 22 | -1,385 | 1 | | | | | | | | | | | | | | | | | |

Mountain West: 8-1 (Home: 4-1, Away: 4-0)

| | | | | | | | TOTAL | | | 3-PTS | | | | | | REBO | UNDS | | | | | | | | | |
|-------|--------------------|----|--------------|-----|------|-----|-----------|--------------|-----|-------|------|------|-----|------|-----|------|------|------|-----|----|-----|-----|-----|-----|-----|------|
| No. | Player | GP | GS | Min | Avg | FG | FGA | Pct | 3FG | FGA | Pct | FT | FTA | Pct | Off | Def | Tot | Avg | PF | FO | Α | TO | Blk | Stl | Pts | Avg |
| 20 | BRADLEY, Matt | 9 | 9 | 257 | 28.6 | 48 | 117 | .410 | 20 | 45 | .444 | 28 | 37 | .757 | 8 | 27 | 35 | 3.9 | 14 | 0 | 25 | 11 | 1 | 5 | 144 | 16.0 |
| 05 | BUTLER, Lamont | 9 | 9 | 238 | 26.4 | 38 | 81 | .469 | 15 | 37 | .405 | 17 | 21 | .810 | 2 | 15 | 17 | 1.9 | 27 | 0 | 23 | 19 | 0 | 12 | 108 | 12.0 |
| 00 | JOHNSON, Keshad | 9 | 9 | 208 | 23.1 | 31 | 58 | .534 | 3 | 11 | .273 | 17 | 27 | .630 | 19 | 34 | 53 | 5.9 | 12 | 0 | 5 | 7 | 6 | 6 | 82 | 9.1 |
| 12 | TRAMMELL, Darrion | 9 | 9 | 258 | 28.7 | 23 | 68 | .338 | 12 | 37 | .324 | 20 | 29 | .690 | 3 | 16 | 19 | 2.1 | 11 | 0 | 31 | 17 | 1 | 10 | 78 | 8.7 |
| 02 | SEIKO, Adam | 8 | 0 | 190 | 23.8 | 20 | 38 | .526 | 19 | 32 | .594 | 9 | 12 | .750 | 3 | 10 | 13 | 1.6 | 9 | 0 | 6 | 8 | 0 | 3 | 68 | 8.5 |
| 03 | PARRISH, Micah | 9 | 0 | 185 | 20.6 | 17 | 43 | .395 | 7 | 22 | .318 | 19 | 23 | .826 | 10 | 21 | 31 | 3.4 | 17 | 0 | 7 | 12 | 3 | 8 | 60 | 6.7 |
| 31 | MENSAH, Nathan | 9 | 9 | 187 | 20.8 | 22 | 46 | .478 | 0 | 0 | .000 | 12 | 16 | .750 | 21 | 34 | 55 | 6.1 | 19 | 1 | 5 | 6 | 13 | 6 | 56 | 6.2 |
| 13 | LEDEE, Jaedon | 9 | 0 | 158 | 17.6 | 20 | 34 | .588 | 0 | 1 | .000 | - 11 | 17 | .647 | 21 | 27 | 48 | 5.3 | 19 | 0 | 8 | 6 | 2 | 4 | 51 | 5.7 |
| 33 | AROP, Aguek | 8 | 0 | 125 | 15.6 | 13 | 18 | .722 | 0 | 1 | .000 | 4 | 5 | .800 | 8 | 13 | 21 | 2.6 | 16 | 0 | 6 | 6 | 3 | 2 | 30 | 3.8 |
| 24 | BROUGHTON, Tyler | 1 | 0 | 1 | 1.0 | 0 | 0 | .000 | 0 | 0 | .000 | 0 | 0 | .000 | 0 | 0 | 0 | 0.0 | 0 | 0 | 0 | 0 | 0 | 0 | 0 | 0.0 |
| 14 | ALGER, Cade | 1 | 0 | 1 | 1.0 | 0 | 0 | .000 | 0 | 0 | .000 | 0 | 0 | .000 | 0 | 0 | 0 | 0.0 | 0 | 0 | 0 | 0 | 0 | 0 | 0 | 0.0 |
| 04 | BARNETT, Jared | 1 | 0 | 1 | 1.0 | 0 | 0 | .000 | 0 | 0 | .000 | 0 | 0 | .000 | 0 | 0 | 0 | 0.0 | 0 | 0 | 0 | 0 | 0 | 0 | 0 | 0.0 |
| 42 | BROUGHTON, Triston | 1_ | 0 | 1 | 1.0 | 0 | 0 | .000 | 0 | 0 | .000 | 0 | 0 | .000 | 0 | 0 | 0 | 0.0 | 1 | 0 | 0 | 0 | 0 | 0 | 0 | 0.0 |
| 25 | SAUNDERS, Elijah | 4 | 0 | 15 | 3.8 | 0 | 1 | .000 | 0 | 1 | .000 | 0 | 1 | .000 | 0 | 3 | 3 | 0.8 | 0 | 0 | 1 | 1 | 0 | 0 | 0 | 0.0 |
| | TEAM | | | | | | | | | | | | | | 7 | 14 | 21 | 2.6 | 0 | | | 7 | | | 0 | |
| SAN | DIEGO STATE | 9 | | | | 232 | 504 | .460 | 76 | 187 | .406 | 137 | 188 | .729 | 102 | 214 | 316 | 35.1 | 145 | 1 | 117 | 100 | 29 | 56 | 677 | 75.2 |
| OPP | ONENTS | 9 | | | | 215 | 489 | .440 | 73 | 230 | .317 | 97 | 129 | .752 | 72 | 188 | 260 | 28.9 | 165 | 3 | 113 | 107 | 27 | 57 | 600 | 66.7 |
| | | | | | | | | | | | | | | | | | | | | | | | | | | |
| SCO | RE BY PERIODS: | | <u>1 s t</u> | | 2nd | | <u>OT</u> | <u>Total</u> | | | | | | | | | | | | | | | | | | |
| SAN I | DIEGO STATE | | 337 | | 323 | | 17 | -677 | | | | | | | | | | | | | | | | | | |
| 0000 | MENTE | | 0/0 | | 007 | | | | | | | | | | | | | | | | | | | | | |

HOME/AWAY STATISTICS

Home: 11-1

| | | | | | | | TOTAL | | | 3-PTS | | | | | | REBO | UNDS | | | | | | | | | |
|-----|----------------------|-----|----|-----|------|-----|-------|------|-----|-------|-------|-----|-----|-------|-----|------|------|------|-----|----|-----|-----|-----|-----|-----|------|
| No. | Player | GP | GS | Min | Avg | FG | FGA | Pct | 3FG | FGA | Pct | FT | FTA | Pct | Off | Def | Tot | Avg | PF | FO | Α | TO | Blk | Stl | Pts | Avg |
| 20 | BRADLEY, Matt | 12 | 12 | 307 | 25.6 | 50 | 125 | .400 | 17 | 44 | .386 | 24 | 30 | .800 | 10 | 38 | 48 | 4.0 | 17 | 0 | 34 | 17 | 3 | 7 | 141 | 11.8 |
| 12 | TRAMMELL, Darrion | -11 | 11 | 313 | 28.5 | 39 | 98 | .398 | 21 | 53 | .396 | 23 | 30 | .767 | 4 | 23 | 27 | 2.5 | 19 | 0 | 37 | 14 | 1 | 15 | 122 | 11.1 |
| 02 | SEIKO, Adam | 11 | 0 | 220 | 20.0 | 29 | 58 | .500 | 26 | 48 | .542 | 12 | 13 | .923 | 6 | 13 | 19 | 1.7 | 8 | 0 | 7 | 6 | 0 | 5 | 96 | 8.7 |
| 31 | MENSAH, Nathan | 12 | 11 | 257 | 21.4 | 40 | 66 | .606 | 1 | 1 | 1.000 | 20 | 28 | .714 | 21 | 53 | 74 | 6.2 | 19 | 1 | 6 | 12 | 17 | 12 | 101 | 8.4 |
| 00 | JOHNSON, Keshad | 12 | 12 | 253 | 21.1 | 37 | 68 | .544 | 2 | 14 | .143 | 21 | 37 | .568 | 23 | 37 | 60 | 5.0 | 15 | 0 | -11 | 10 | 6 | 8 | 97 | 8.1 |
| 05 | BUTLER, Lamont | 12 | 12 | 289 | 24.1 | 37 | 83 | .446 | 13 | 38 | .342 | 9 | 15 | .600 | 1 | 28 | 29 | 2.4 | 37 | 0 | 45 | 27 | 1 | 29 | 96 | 8.0 |
| 13 | LEDEE, Jaedon | 12 | 1 | 224 | 18.7 | 32 | 63 | .508 | 0 | 5 | .000 | 30 | 42 | .714 | 26 | 35 | 61 | 5.1 | 23 | 0 | 18 | 13 | 3 | 6 | 94 | 7.8 |
| 03 | PARRISH, Micah | 12 | 1 | 239 | 19.9 | 27 | 72 | .375 | 14 | 40 | .350 | 20 | 27 | .741 | 9 | 25 | 34 | 2.8 | 15 | 0 | 7 | 15 | 3 | 12 | 88 | 7.3 |
| 21 | BYRD, Miles | 4 | 0 | 40 | 10.0 | 7 | 13 | .538 | 2 | 7 | .286 | 1 | 2 | .500 | 0 | 2 | 2 | 0.5 | 3 | 0 | 6 | 4 | 0 | 2 | 17 | 4.3 |
| 33 | AROP, Aguek | 10 | 0 | 119 | 11.9 | 12 | 17 | .706 | 0 | 1 | .000 | 3 | 8 | .375 | 7 | 11 | 18 | 1.8 | 14 | 0 | 9 | 3 | 2 | 4 | 27 | 2.7 |
| 11 | JOHNSON JR, Demarsha | 3 | 0 | 24 | 8.0 | 3 | 5 | .600 | 0 | 0 | .000 | 2 | 2 | 1.000 | 1 | 3 | 4 | 1.3 | 1 | 0 | - 1 | 3 | 1 | 0 | 8 | 2.7 |
| 25 | SAUNDERS, Elijah | 8 | 0 | 74 | 9.3 | 4 | 14 | .286 | 2 | 9 | .222 | 2 | 6 | .333 | 4 | 11 | 15 | 1.9 | 1 | 0 | 8 | 6 | 1 | 0 | 12 | 1.5 |
| 14 | ALGER, Cade | 4 | 0 | 12 | 3.0 | 2 | 4 | .500 | 2 | 4 | .500 | 0 | 0 | .000 | 0 | 2 | 2 | 0.5 | 1 | 0 | 0 | 0 | 0 | 0 | 6 | 1.5 |
| 04 | BARNETT, Jared | 4 | 0 | 21 | 5.3 | 1 | 5 | .200 | 1 | 2 | .500 | 0 | 0 | .000 | 1 | 2 | 3 | 0.8 | 2 | 0 | 3 | 4 | 0 | 1 | 3 | 0.8 |
| 42 | BROUGHTON, Triston | 2 | 0 | 3 | 1.5 | 0 | 0 | .000 | 0 | 0 | .000 | 0 | 0 | .000 | 0 | 0 | 0 | 0.0 | 1 | 0 | 0 | 0 | 0 | 0 | 0 | 0.0 |
| 24 | BROUGHTON, Tyler | 3 | 0 | 5 | 1.7 | 0 | 0 | .000 | 0 | 0 | .000 | 0 | 0 | .000 | 0 | 1 | 1 | 0.3 | 0 | 0 | 0 | 2 | 0 | 1 | 0 | 0.0 |
| | TEAM | | | | | | | | | | | | | | 12 | 23 | 35 | 2.9 | 0 | | | 6 | | | 0 | |
| SAN | DIEGO STATE | 12 | | | | 320 | 691 | .463 | 101 | 266 | .380 | 167 | 240 | .696 | 125 | 307 | 432 | 36.0 | 176 | 1 | 192 | 142 | 38 | 102 | 908 | 75.7 |
| OPP | ONENTS | 12 | | | | 268 | 664 | .404 | 83 | 282 | .294 | 116 | 161 | .720 | 99 | 268 | 367 | 30.6 | 219 | 3 | 124 | 183 | 26 | 83 | 735 | 61.2 |
| | | | | | | | | | | | | | | | | | | | | | | | | | | |

 SCORE BY PERIODS:
 1st
 2nd
 Total

 SAN DIEGO STATE
 445
 463
 -908

 OPPONENTS
 327
 408
 -735

287

341

22

-650

OPPONENTS

Away/Neutral: 6-3 (Away: 5-0, Neutral: 1-3)

| | | | | | | | TOTAL | | | 3-PTS | | | | | | REBO | UNDS | | | | | | | | | |
|-----|-------------------------------|----|--------------------|-----|-------------------|-----|-----------------|----------------------|-----|-------|------|-----|------|------|-----|------|------|------|-----|----|-----|------|-----|-----|-----|------|
| No. | Player | GP | GS | Min | Avg | FG | FGA | Pct | 3FG | FGA | Pct | FT | FTA | Pct | Off | Def | Tot | Avg | PF | FO | Α | TO | Blk | Stl | Pts | Avg |
| 20 | BRADLEY, Matt | 9 | 9 | 254 | 28.2 | 45 | 114 | .395 | 15 | 46 | .326 | 29 | 35 | .829 | 6 | 32 | 38 | 4.2 | 18 | 1 | 14 | 17 | 1 | 6 | 134 | 14.9 |
| 05 | BUTLER, Lamont | 9 | 9 | 245 | 27.2 | 39 | 86 | .453 | 12 | 30 | .400 | 22 | 29 | .759 | 2 | 12 | 14 | 1.6 | 22 | 0 | 16 | 13 | 1 | 8 | 112 | 12.4 |
| 12 | TRAMMELL, Darrion | 9 | 9 | 265 | 29.4 | 29 | 88 | .330 | 9 | 36 | .250 | 34 | 43 | .791 | 2 | 20 | 22 | 2.4 | 14 | 0 | 34 | 19 | 0 | 17 | 101 | 11.2 |
| 00 | JOHNSON, Keshad | 9 | 9 | 194 | 21.6 | 27 | 49 | .551 | 4 | 12 | .333 | 14 | 19 | .737 | 15 | 28 | 43 | 4.8 | 15 | 1 | 3 | 7 | 3 | 2 | 72 | 8.0 |
| 03 | PARRISH, Micah | 9 | 0 | 208 | 23.1 | 23 | 48 | .479 | 12 | 30 | .400 | 13 | 16 | .813 | 5 | 24 | 29 | 3.2 | 20 | 0 | 6 | - 11 | 2 | 8 | 71 | 7.9 |
| 33 | AROP, Aguek | 9 | 0 | 173 | 19.2 | 25 | 34 | .735 | 0 | 2 | .000 | 4 | 5 | .800 | 13 | 17 | 30 | 3.3 | 23 | 0 | 9 | 10 | 3 | 6 | 54 | 6.0 |
| 13 | LEDEE, Jaedon | 9 | 0 | 152 | 16.9 | 19 | 42 | .452 | 0 | 0 | .000 | 15 | 19 | .789 | 16 | 31 | 47 | 5.2 | 20 | 0 | 6 | 7 | 1 | 6 | 53 | 5.9 |
| 02 | SEIKO, Adam | 8 | 0 | 170 | 21.3 | 12 | 23 | .522 | 8 | 18 | .444 | 7 | - 11 | .636 | 1 | 13 | 14 | 1.8 | 11 | 0 | 5 | 8 | 0 | 3 | 39 | 4.9 |
| 31 | MENSAH, Nathan | 9 | 9 | 182 | 20.2 | 15 | 37 | .405 | 0 | 0 | .000 | 9 | 13 | .692 | 21 | 31 | 52 | 5.8 | 25 | 2 | 4 | 10 | 15 | 6 | 39 | 4.3 |
| 25 | SAUNDERS, Elijah | 2 | 0 | 7 | 3.5 | 0 | 2 | .000 | 0 | 1 | .000 | 0 | 0 | .000 | 0 | 0 | 0 | 0.0 | 1 | 0 | 0 | 1_ | 0 | 0 | 0 | 0.0 |
| | TEAM | | | | | | | | | | | | | | 13 | 12 | 25 | 3.1 | 0 | | | 6 | | | 0 | |
| SAN | DIEGO STATE | 9 | | | | 234 | 523 | .447 | 60 | 175 | .343 | 147 | 190 | .774 | 94 | 220 | 314 | 34.9 | 169 | 4 | 97 | 109 | 26 | 62 | 675 | 75.0 |
| OPP | ONENTS | 9 | | | | 229 | 499 | .459 | 68 | 208 | .327 | 124 | 167 | .743 | 72 | 216 | 288 | 32.0 | 185 | 5 | 110 | 120 | 35 | 58 | 650 | 72.2 |
| | RE BY PERIODS: DIEGO STATE | | <u>1 st</u> 335 | | 2nd 316 | | <u>OT</u> 24 | <u>Total</u> -675 | | | | | | | | | | | | | | | | | | |

WIN/LOSS STATISTICS

Wins: 17

| | | | | | | | TOTAL | | | 3-PTS | | | | | | REBO | UNDS | | | | | | | | | |
|-------|----------------------|----|-------------|-----|------------|-----|----------|------|-------------|-------|-------|-----|-----|-------|-----|------|------|------|-----|----|-----|------|-----|-----|-------|------|
| No. | Player | GP | GS | Min | Avg | FG | FGA | Pct | 3FG | FGA | Pct | FT | FTA | Pct | Off | Def | Tot | Avg | PF | FO | Α | TO | Blk | Stl | Pts | Avg |
| 20 | BRADLEY, Matt | 17 | 17 | 444 | 26.1 | 76 | 182 | .418 | 29 | 72 | .403 | 39 | 48 | .813 | 14 | 53 | 67 | 3.9 | 26 | 1 | 42 | 25 | 4 | 10 | 220 | 12.9 |
| 12 | TRAMMELL, Darrion | 16 | 16 | 461 | 28.8 | 53 | 138 | .384 | 27 | 69 | .391 | 45 | 55 | .818 | 6 | 36 | 42 | 2.6 | 25 | 0 | 63 | 28 | 1 | 27 | 178 | 11.1 |
| 05 | BUTLER, Lamont | 17 | 17 | 432 | 25.4 | 65 | 136 | .478 | 24 | 59 | .407 | 21 | 29 | .724 | 3 | 34 | 37 | 2.2 | 48 | 0 | 54 | 29 | 2 | 32 | 175 | 10.3 |
| 03 | PARRISH, Micah | 17 | 1 | 355 | 20.9 | 42 | 97 | .433 | 23 | 55 | .418 | 27 | 35 | .771 | 12 | 41 | 53 | 3.1 | 29 | 0 | 12 | 20 | 5 | 18 | 134 | 7.9 |
| 02 | SEIKO, Adam | 15 | 0 | 316 | 21.1 | 36 | 70 | .514 | 31 | 57 | .544 | 15 | 19 | .789 | 6 | 20 | 26 | 1.7 | 15 | 0 | 10 | 9 | 0 | 5 | 118 | 7.9 |
| 13 | LEDEE, Jaedon | 17 | 1 | 305 | 17.9 | 46 | 88 | .523 | 0 | 5 | .000 | 40 | 55 | .727 | 37 | 56 | 93 | 5.5 | 33 | 0 | 20 | 15 | 3 | 9 | 132 | 7.8 |
| 00 | JOHNSON, Keshad | 17 | 17 | 346 | 20.4 | 47 | 93 | .505 | 5 | 23 | .217 | 30 | 45 | .667 | 31 | 49 | 80 | 4.7 | 21 | 0 | 12 | 15 | 8 | 7 | 129 | 7.6 |
| 31 | MENSAH, Nathan | 17 | 16 | 363 | 21.4 | 45 | 90 | .500 | 1 | 1 | 1.000 | 26 | 37 | .703 | 35 | 71 | 106 | 6.2 | 27 | 0 | 9 | 16 | 28 | 14 | 117 | 6.9 |
| 21 | BYRD, Miles | 4 | 0 | 40 | 10.0 | 7 | 13 | .538 | 2 | 7 | .286 | 1 | 2 | .500 | 0 | 2 | 2 | 0.5 | 3 | 0 | 6 | 4 | 0 | 2 | 17 | 4.3 |
| 33 | AROP, Aguek | 16 | 0 | 225 | 14.1 | 28 | 39 | .718 | 0 | 2 | .000 | 6 | 11 | .545 | 15 | 24 | 39 | 2.4 | 30 | 0 | 13 | - 11 | 3 | 9 | 62 | 3.9 |
| 11 | JOHNSON JR, Demarsha | 3 | 0 | 24 | 8.0 | 3 | 5 | .600 | 0 | 0 | .000 | 2 | 2 | 1.000 | 1 | 3 | 4 | 1.3 | 1 | 0 | 1 | 3 | 1 | 0 | 8 | 2.7 |
| 25 | SAUNDERS, Elijah | 8 | 0 | 73 | 9.1 | 4 | 14 | .286 | 2 | 9 | .222 | 2 | 6 | .333 | 4 | 9 | 13 | 1.6 | 1 | 0 | 7 | 7 | 1 | 0 | 12 | 1.5 |
| 14 | ALGER, Cade | 4 | 0 | 12 | 3.0 | 2 | 4 | .500 | 2 | 4 | .500 | 0 | 0 | .000 | 0 | 2 | 2 | 0.5 | 1 | 0 | 0 | 0 | 0 | 0 | 6 | 1.5 |
| 04 | BARNETT, Jared | 4 | 0 | 21 | 5.3 | 1 | 5 | .200 | 1 | 2 | .500 | 0 | 0 | .000 | 1 | 2 | 3 | 0.8 | 2 | 0 | 3 | 4 | 0 | 1 | 3 | 8.0 |
| 42 | BROUGHTON, Triston | 2 | 0 | 3 | 1.5 | 0 | 0 | .000 | 0 | 0 | .000 | 0 | 0 | .000 | 0 | 0 | 0 | 0.0 | 1 | 0 | 0 | 0 | 0 | 0 | 0 | 0.0 |
| 24 | BROUGHTON, Tyler | 3 | 0 | 5 | 1.7 | 0 | 0 | .000 | 0 | 0 | .000 | 0 | 0 | .000 | 0 | 1 | 1 | 0.3 | 0 | 0 | 0 | 2 | 0 | 1 | 0 | 0.0 |
| | TEAM | | | | | | | | | | | | | | 16 | 28 | 44 | 2.8 | 0 | | | 10 | | | 0 | |
| SAN | DIEGO STATE | 17 | | | | 455 | 974 | .467 | 147 | 365 | .403 | 254 | 344 | .738 | 181 | 431 | 612 | 36.0 | 263 | 1 | 252 | 198 | 56 | 135 | 1,311 | 77.1 |
| OPP | ONENTS | 17 | | | | 388 | 938 | .414 | 127 | 417 | .305 | 173 | 234 | .739 | 140 | 366 | 506 | 29.8 | 323 | 5 | 197 | 245 | 50 | 109 | 1,076 | 63.3 |
| | | | _ | | | | | _ | | | | | | | | | | | | | | | | | | |
| | RE BY PERIODS: | | <u>l st</u> | | <u>2nd</u> | | <u> </u> | | <u>otal</u> | | | | | | | | | | | | | | | | | |
| SAN I | DIEGO STATE | | 649 | | 645 | | 17 | -1, | 311 | | | | | | | | | | | | | | | | | |
| OPPO | NENTS | | 478 | | 587 | | 11 | -1, | 076 | | | | | | | | | | | | | | | | | |

Losses: 4

| | | | | | TOTAL | | | 3-PTS | | | | | | REBO | UNDS | | | | | | | | | |
|----------------------|-------|-----|------|-----|-------|------|-----|-------|------|----|------|------|-----|------|------|------|----|----|----|----|-----|-----|-----|------|
| No. Player | GP GS | Min | Avg | FG | FGA | Pct | 3FG | FGA | Pct | FT | FTA | Pct | Off | Def | Tot | Avg | PF | FO | Α | TO | Blk | Stl | Pts | Avg |
| 20 BRADLEY, Matt | 4 4 | 117 | 29.3 | 19 | 57 | .333 | 3 | 18 | .167 | 14 | 17 | .824 | 2 | 17 | 19 | 4.8 | 9 | 0 | 6 | 9 | 0 | 3 | 55 | 13.8 |
| 12 TRAMMELL, Darrion | 4 4 | 117 | 29.3 | 15 | 48 | .313 | 3 | 20 | .150 | 12 | 18 | .667 | 0 | 7 | 7 | 1.8 | 8 | 0 | 8 | 5 | 0 | 5 | 45 | 11.3 |
| 00 JOHNSON, Keshad | 4 4 | 101 | 25.3 | 17 | 24 | .708 | 1 | 3 | .333 | 5 | - 11 | .455 | 7 | 16 | 23 | 5.8 | 9 | 1 | 2 | 2 | 1 | 3 | 40 | 10.0 |
| 05 BUTLER, Lamont | 4 4 | 102 | 25.5 | 11 | 33 | .333 | 1 | 9 | .111 | 10 | 15 | .667 | 0 | 6 | 6 | 1.5 | 11 | 0 | 7 | 11 | 0 | 5 | 33 | 8.3 |
| 33 AROP, Aguek | 3 0 | 67 | 22.3 | 9 | 12 | .750 | 0 | 1 | .000 | 1 | 2 | .500 | 5 | 4 | 9 | 3.0 | 7 | 0 | 5 | 2 | 2 | 1 | 19 | 6.3 |
| 03 PARRISH, Micah | 4 0 | 92 | 23.0 | 8 | 23 | .348 | 3 | 15 | .200 | 6 | 8 | .750 | 2 | 8 | 10 | 2.5 | 6 | 0 | 1 | 6 | 0 | 2 | 25 | 6.3 |
| 31 MENSAH, Nathan | 4 4 | 76 | 19.0 | 10 | 13 | .769 | 0 | 0 | .000 | 3 | 4 | .750 | 7 | 13 | 20 | 5.0 | 17 | 3 | 1 | 6 | 4 | 4 | 23 | 5.8 |
| 02 SEIKO, Adam | 4 0 | 74 | 18.5 | 5 | 11 | .455 | 3 | 9 | .333 | 4 | 5 | .800 | 1 | 6 | 7 | 1.8 | 4 | 0 | 2 | 5 | 0 | 3 | 17 | 4.3 |
| 13 LEDEE, Jaedon | 4 0 | 71 | 17.8 | 5 | 17 | .294 | 0 | 0 | .000 | 5 | 6 | .833 | 5 | 10 | 15 | 3.8 | 10 | 0 | 4 | 5 | 1 | 3 | 15 | 3.8 |
| 25 SAUNDERS, Elijah | 2 0 | 8 | 4.0 | 0 | 2 | .000 | 0 | 1 | .000 | 0 | 0 | .000 | 0 | 2 | 2 | 1.0 | 1 | 0 | 1 | 0 | 0 | 0 | 0 | 0.0 |
| TEAM | | | | | | | | | | | | | 9 | 7 | 16 | 4.0 | 0 | | | 2 | | | 0 | |
| SAN DIEGO STATE | 4 | | | 99 | 240 | .413 | 14 | 76 | .184 | 60 | 86 | .698 | 38 | 96 | 134 | 33.5 | 82 | 4 | 37 | 53 | 8 | 29 | 272 | 68.0 |
| OPPONENTS | 4 | | | 109 | 225 | .484 | 24 | 73 | .329 | 67 | 94 | .713 | 31 | 118 | 149 | 37.2 | 81 | 3 | 37 | 58 | 11 | 32 | 309 | 77.2 |
| | _ | | | | | | | | | | | | | | | | | | | | | | | |

| SCORE BY PERIODS: | <u>1 s t</u> | <u>2nd</u> | <u> </u> | <u>Total</u> |
|-------------------|--------------|------------|----------|--------------|
| SAN DIEGO STATE | 131 | 134 | 7 | -272 |
| OPPONENTS | 136 | 162 | 11 | -309 |

2022 MAUI JIM MAUI INVITATIONAL TOURNAMENT

Record: 1-2 (Neutral: 1-2)

| | | | | | | | TOTAL | | | 3-PTS | | | | | | REBO | UNDS | | | | | | | | | |
|-----|-------------------|----|----|-----|------|------|-------|------|-----|-------|------|----|-----|-------|-----|------|------|------|----|----|----|----|-----|-----|-----|------|
| No. | Player | GP | GS | Min | Avg | FG | FGA | Pct | 3FG | FGA | Pct | FT | FTA | Pct | Off | Def | Tot | Avg | PF | FO | Α | TO | Blk | Stl | Pts | Avg |
| 20 | BRADLEY, Matt | 3 | 3 | 76 | 25.3 | 16 | 39 | .410 | 5 | 15 | .333 | 9 | 11 | .818 | 1 | 10 | - 11 | 3.7 | 8 | 1 | 2 | 5 | 0 | 3 | 46 | 15.3 |
| 12 | TRAMMELL, Darrion | 3 | 3 | 87 | 29.0 | 12 | 37 | .324 | 2 | 14 | .143 | 14 | 17 | .824 | 0 | 6 | 6 | 2.0 | 5 | 0 | 8 | 4 | 0 | 6 | 40 | 13.3 |
| 05 | BUTLER, Lamont | 3 | 3 | 77 | 25.7 | - 11 | 29 | .379 | 1 | 6 | .167 | 5 | 7 | .714 | 0 | 4 | 4 | 1.3 | 8 | 0 | 4 | 8 | 0 | 3 | 28 | 9.3 |
| 03 | PARRISH, Micah | 3 | 0 | 76 | 25.3 | 10 | 19 | .526 | 5 | 14 | .357 | 2 | 3 | .667 | 0 | 10 | 10 | 3.3 | 5 | 0 | 2 | 4 | 0 | 2 | 27 | 9.0 |
| 00 | JOHNSON, Keshad | 3 | 3 | 74 | 24.7 | 9 | 16 | .563 | 0 | 2 | .000 | 6 | 9 | .667 | 6 | -11 | 17 | 5.7 | 8 | 1 | 3 | 2 | 1 | 0 | 24 | 8.0 |
| 33 | AROP, Aguek | 3 | 0 | 63 | 21.0 | 8 | 10 | .800 | 0 | 1 | .000 | 3 | 4 | .750 | 3 | 7 | 10 | 3.3 | 6 | 0 | 3 | 2 | 1 | 1 | 19 | 6.3 |
| 02 | SEIKO, Adam | 3 | 0 | 59 | 19.7 | 6 | 9 | .667 | 2 | 5 | .400 | 4 | 4 | 1.000 | 0 | 8 | 8 | 2.7 | 2 | 0 | 1 | 4 | 0 | 2 | 18 | 6.0 |
| 13 | LEDEE, Jaedon | 3 | 0 | 50 | 16.7 | 5 | 17 | .294 | 0 | 0 | .000 | 7 | 8 | .875 | 2 | 7 | 9 | 3.0 | 7 | 0 | 2 | 2 | 1 | 3 | 17 | 5.7 |
| 31 | MENSAH, Nathan | 3 | 3 | 59 | 19.7 | 5 | 8 | .625 | 0 | 0 | .000 | 3 | 4 | .750 | 6 | 10 | 16 | 5.3 | 9 | 1 | 1 | 3 | 5 | 3 | 13 | 4.3 |
| 25 | SAUNDERS, Elijah | 1 | 0 | 4 | 4.0 | 0 | 2 | .000 | 0 | 1 | .000 | 0 | 0 | .000 | 0 | 0 | 0 | 0.0 | 1 | 0 | 0 | 0 | 0 | 0 | 0 | 0.0 |
| | TEAM | | | | | | | | | | | | | | 7 | 3 | 10 | 3.3 | 0 | | | 1 | | | 0 | |
| SAN | DIEGO STATE | 3 | | | | 82 | 186 | .441 | 15 | 58 | .259 | 53 | 67 | .791 | 25 | 76 | 101 | 33.7 | 59 | 3 | 26 | 35 | 8 | 23 | 232 | 77.3 |
| OPP | ONENTS | 3 | | | | 86 | 184 | .467 | 19 | 59 | .322 | 51 | 67 | .761 | 27 | 88 | 115 | 38.3 | 62 | 2 | 33 | 43 | 11 | 19 | 242 | 80.7 |

 SCORE BY PERIODS:
 1st
 2nd
 OT
 Total

 SAN DIEGO STATE
 105
 120
 7
 -232

 OPPONENTS
 89
 142
 11
 -242

2022 JERRY COLANGELO CLASSIC

Record: 0-1 (Neutral: 0-1)

| | | | | | | | TOTAL | | | 3-PTS | | | | | | REBO | UNDS | | | | | | | | | |
|-----|-------------------|----|----|-----|------|----|-------|------|-----|-------|------|----|-----|-------|-----|------|------|------|----|----|----|----|-----|-----|-----|------|
| No. | Player | GP | GS | Min | Avg | FG | FGA | Pct | 3FG | FGA | Pct | FT | FTA | Pct | Off | Def | Tot | Avg | PF | FO | Α | TO | Blk | Stl | Pts | Avg |
| 20 | BRADLEY, Matt | 1 | 1 | 29 | 29.0 | 4 | 13 | .308 | 0 | 4 | .000 | 5 | 5 | 1.000 | 1 | 4 | 5 | 5.0 | 2 | 0 | 0 | 3 | 0 | 0 | 13 | 13.0 |
| 00 | JOHNSON, Keshad | 1 | 1 | 21 | 21.0 | 5 | 6 | .833 | 1 | 2 | .500 | 1 | 1 | 1.000 | 1 | 3 | 4 | 4.0 | 0 | 0 | 0 | 0 | 0 | 1 | 12 | 12.0 |
| 05 | BUTLER, Lamont | 1 | 1 | 30 | 30.0 | 3 | 7 | .429 | 0 | 1 | .000 | 5 | 8 | .625 | 0 | 3 | 3 | 3.0 | 2 | 0 | 2 | 0 | 0 | 1 | 11 | 11.0 |
| 12 | TRAMMELL, Darrion | 1 | 1 | 27 | 27.0 | 3 | - 11 | .273 | 1 | 4 | .250 | 0 | 1 | .000 | 0 | 2 | 2 | 2.0 | 3 | 0 | 4 | 2 | 0 | 0 | 7 | 7.0 |
| 33 | AROP, Aguek | 1 | 0 | 21 | 21.0 | 3 | 5 | .600 | 0 | 0 | .000 | 0 | 0 | .000 | 3 | 0 | 3 | 3.0 | 2 | 0 | 4 | 1 | 1 | 1 | 6 | 6.0 |
| 31 | MENSAH, Nathan | 1 | 1 | 19 | 19.0 | 2 | 4 | .500 | 0 | 0 | .000 | 0 | 0 | .000 | 2 | 2 | 4 | 4.0 | 5 | 1 | 0 | 2 | 1 | 0 | 4 | 4.0 |
| 03 | PARRISH, Micah | 1 | 0 | 19 | 19.0 | 1 | 4 | .250 | 1 | 2 | .500 | 1 | 2 | .500 | 0 | 1 | 1 | 1.0 | 1 | 0 | 0 | 1 | 0 | 0 | 4 | 4.0 |
| 13 | LEDEE, Jaedon | 1 | 0 | 18 | 18.0 | 2 | 4 | .500 | 0 | 0 | .000 | 0 | 0 | .000 | 3 | 5 | 8 | 8.0 | 2 | 0 | 1 | 2 | 0 | 0 | 4 | 4.0 |
| 02 | SEIKO, Adam | 1 | 0 | 16 | 16.0 | 0 | 2 | .000 | 0 | 2 | .000 | 0 | 1 | .000 | 0 | 1 | 1 | 1.0 | 2 | 0 | 0 | 1 | 0 | 0 | 0 | 0.0 |
| | TEAM | | | | | | | | | | | | | | 2 | 2 | 4 | 4.0 | 0 | | | 1 | | | 0 | |
| SAN | DIEGO STATE | 1 | | | | 23 | 56 | .411 | 3 | 15 | .200 | 12 | 18 | .667 | 12 | 23 | 35 | 35.0 | 19 | 1 | 11 | 13 | 2 | 3 | 61 | 61.0 |
| OPP | ONENTS | 1 | | | | 24 | 49 | .490 | 6 | 18 | .333 | 14 | 20 | .700 | 5 | 27 | 32 | 32.0 | 24 | 1 | 8 | 11 | 3 | 9 | 68 | 68.0 |

 SCORE BY PERIODS:
 1st
 2nd
 Total

 SAN DIEGO STATE
 35
 26
 -61

 OPPONENTS
 35
 33
 -68

QUADRANT 1 & 2 GAMES

Record: 6-4 (Home: 2-1, Away: 3-0, Neutral: 1-3)

| | | | | | | TOTAL | | | 3-PTS | | | | | | REBO | UNDS | | | | | | | | | |
|-----|-------------------|-------|-----|------|-----|-------|------|------|-------|------|------|-----|------|------|------|------|------|-----|----|-----|------|-----|-----|-----|-------------|
| No. | Player | GP GS | Min | Avg | FG | FGA | Pct | 3FG | FGA | Pct | FT | FTA | Pct | Off | Def | Tot | Avg | PF | FO | Α | TO | Blk | Stl | Pts | Avg |
| 20 | BRADLEY, Matt | 10 10 | 271 | 27.1 | 45 | 130 | .346 | 16 | 52 | .308 | 32 | 40 | .800 | 7 | 37 | 44 | 4.4 | 26 | 1 | 20 | 19 | 2 | 7 | 138 | 13.8 |
| 05 | BUTLER, Lamont | 10 10 | 263 | 26.3 | 38 | 83 | .458 | - 11 | 27 | .407 | 23 | 31 | .742 | 0 | 14 | 14 | 1.4 | 27 | 0 | 26 | 21 | 1 | 13 | 110 | 11.0 |
| 12 | TRAMMELL, Darrion | 10 10 | 291 | 29.1 | 28 | 90 | .311 | 10 | 41 | .244 | 36 | 48 | .750 | 2 | 23 | 25 | 2.5 | 15 | 0 | 37 | 18 | 0 | 15 | 102 | 10.2 |
| 00 | JOHNSON, Keshad | 10 10 | 232 | 23.2 | 34 | 59 | .576 | 3 | 12 | .250 | 13 | 21 | .619 | 18 | 33 | 51 | 5.1 | 14 | 1 | 7 | 8 | 4 | 7 | 84 | 8.4 |
| 03 | PARRISH, Micah | 10 0 | 219 | 21.9 | 27 | 60 | .450 | 13 | 36 | .361 | 13 | 19 | .684 | 9 | 24 | 33 | 3.3 | 16 | 0 | 5 | 12 | 2 | 8 | 80 | 8.0 |
| 02 | SEIKO, Adam | 10 0 | 209 | 20.9 | 22 | 37 | .595 | 17 | 30 | .567 | 15 | 19 | .789 | 3 | 16 | 19 | 1.9 | 10 | 0 | 5 | _11_ | 0 | 3 | 76 | 7.6 |
| 13 | LEDEE, Jaedon | 10 0 | 172 | 17.2 | 23 | 46 | .500 | 0 | 1 | .000 | - 11 | 15 | .733 | 12 | 31 | 43 | 4.3 | 22 | 0 | 10 | 7 | 2 | 5 | 57 | 5.7 |
| 33 | AROP, Aguek | 9 0 | 161 | 17.9 | 23 | 29 | .793 | 0 | 1 | .000 | 4 | 5 | .800 | - 11 | 12 | 23 | 2.6 | 20 | 0 | 12 | 8 | 2 | 5 | 50 | 5.6 |
| 31 | MENSAH, Nathan | 10 10 | 221 | 22.1 | 21 | 39 | .538 | 0 | 0 | .000 | 12 | 18 | .667 | 20 | 37 | 57 | 5.7 | 26 | 3 | 4 | _11_ | 14 | 8 | 54 | 5.4 |
| 25 | SAUNDERS, Elijah | 3 0 | 11 | 3.7 | 0 | 2 | .000 | 0 | 1 | .000 | 0 | 0 | .000 | 0 | 2 | 2 | 0.7 | 1 | 0 | 1 | 1 | 0 | 0 | 0 | 0.0 |
| | TEAM | | | | | | | | | | | | | 14 | 16 | 30 | 3.0 | 0 | | | 8 | | | 0 | |
| SAN | DIEGO STATE | 10 | | | 261 | 575 | .454 | 70 | 201 | .348 | 159 | 216 | .736 | 96 | 245 | 341 | 34.1 | 177 | 5 | 127 | 124 | 27 | 71 | 751 | 75.1 |
| OPP | ONENTS | 10 | | | 258 | 579 | .446 | 72 | 236 | .305 | 143 | 191 | .749 | 91 | 243 | 334 | 33.4 | 204 | 6 | 115 | 130 | 34 | 68 | 731 | 73.1 |

| SCORE BY PERIODS: | 1 st | 2nd | OT | Total |
|-------------------|------|-----|----|-------|
| SAN DIEGO STATE | 367 | 360 | 24 | -751 |
| OPPONENTS | 313 | 396 | 22 | -731 |

TEAM GAME-BY-GAME

| Opponent Opponent | Site/Date | FG-FGA | Pct | 3P-3PA | Pct | FT-FTA | Pct | Off-Def | Tot | PF | AT | TO | ST | BS | 1st-2nd | Pts |
|---------------------|-----------|--------|------|--------|------|--------|-------|---------|-----|----|----|----|----|-----|----------|-----|
| at (19/20) SDSU | H | 28-52 | .538 | 8-18 | .444 | 16-23 | .696 | 5-25 | 30 | 16 | 18 | 12 | 12 | 1 | 32-48 | 80 |
| Cal State Fullerton | 11/7 | 20-51 | .392 | 4-22 | .182 | 13-17 | .765 | 8-23 | 31 | 20 | 6 | 18 | 6 | | 25-32 | 57 |
| at (19/20) SDSU | H | 26-65 | .400 | 4-14 | .286 | 26-37 | .703 | 14-25 | 39 | 19 | 15 | 10 | 16 | 4 | 36-46 | 82 |
| Brigham Young | 11/11 | 28-61 | .459 | 9-26 | .346 | 10-16 | .625 | 10-27 | 37 | 26 | 10 | 20 | 5 | | 40-35 | 75 |
| (17/19) SDSU | A | 26-51 | .510 | 8-21 | .381 | 14-18 | .778 | 3-24 | 27 | 21 | 15 | 11 | 9 | 2 | 41-33 | 74 |
| at Stanford | 11/15 | 21-52 | .404 | 4-18 | .222 | 16-24 | .667 | 12-20 | 32 | 19 | 10 | 17 | 3 | 4 | 30-32 | 62 |
| (17/19) SDSU | N | 31-61 | .508 | 10-21 | .476 | 16-20 | .800 | 7-30 | 37 | 16 | 14 | 7 | 3 | 5 | 37-51 | 88 |
| vs. Ohio State | 11/21 | 28-66 | .424 | 7-22 | .318 | 14-15 | .933 | 8-26 | 34 | 20 | 9 | 8 | 4 | 4 | 26-51 | 77 |
| (17/19) SDSU | N | 24-63 | .381 | 3-19 | .158 | 19-24 | .792 | 11-19 | 30 | 20 | 4 | 13 | 11 | 1 | 33-37 | 70 |
| vs. (14/12) Arizona | 11/22 | 34-58 | .586 | 9-20 | .450 | 10-14 | .714 | 9-32 | 41 | 22 | 16 | 19 | 6 | 4 | 37-50 | 87 |
| (17/19) SDSU | N | 27-63 | .435 | 2-18 | .111 | 18-23 | .783 | 7-27 | 34 | 23 | 8 | 15 | 9 | 2 | 35-32-7 | 74 |
| vs. (9/9) Arkansas | 11/23 | 24-60 | .400 | 3-17 | .176 | 27-38 | .711 | 10-30 | 40 | 20 | 8 | 16 | 9 | | 26-41-11 | 78 |
| at (24/24) SDSU | H | 27-58 | .466 | 6-21 | .286 | 12-20 | .600 | 10-24 | 34 | 15 | 16 | 14 | 9 | 3 | 32-40 | 72 |
| UC Irvine | 11/29 | 25-56 | .446 | 7-17 | .412 | 12-14 | .857 | 7-24 | 31 | 19 | 13 | 16 | 7 | 1 | 30-39 | 69 |
| at (24/24) SDSU | H | 35-67 | .522 | 19-37 | .514 | 6-11 | .545 | 15-26 | 41 | 4 | 26 | 12 | 5 | 4 | 59-36 | 95 |
| Occidental | 12/2 | 24-57 | .421 | 7-21 | .333 | 2-2 | 1.000 | 5-21 | 26 | 14 | 15 | 17 | 7 | 2 | 29-28 | 57 |
| at (22/22) SDSU | H | 22-53 | .415 | 4-22 | .182 | 12-13 | .923 | 11-26 | 37 | 13 | 12 | 17 | 9 | 1 2 | 29-31 | 60 |
| Troy | 12/5 | 19-58 | .328 | 9-28 | .321 | 8-11 | .727 | 13-19 | 32 | 16 | 10 | 17 | 7 | | 33-22 | 55 |
| (22/22) SDSU | N | 23-56 | .411 | 3-15 | .200 | 12-18 | .667 | 12-23 | 35 | 19 | 11 | 13 | 3 | 2 | 35-26 | 61 |
| vs. Saint Mary's | 12/10 | 24-49 | .490 | 6-18 | .333 | 14-20 | .700 | 5-27 | 32 | 24 | 8 | 11 | 9 | | 35-33 | 68 |
| at (rv/rv) SDSU | H | 31-61 | .508 | 8-24 | .333 | 18-25 | .720 | 9-30 | 39 | 21 | 21 | 22 | 13 | 3 | 39-49 | 88 |
| Kennesaw State | 12/12 | 17-49 | .347 | 8-23 | .348 | 12-20 | .600 | 6-22 | 28 | 25 | 12 | 21 | 9 | 2 | 25-29 | 54 |
| at (rv/rv) SDSU | H | 22-61 | .361 | 10-24 | .417 | 8-10 | .800 | 13-34 | 47 | 13 | 12 | 15 | 9 | 7 | 35-27 | 62 |
| UC San Diego | 12/20 | 18-57 | .316 | 5-28 | .179 | 5-8 | .625 | 6-25 | 31 | 14 | 4 | 16 | 12 | 2 | 16-30 | 46 |
| at (rv/rv) SDSU | H | 24-49 | .490 | 11-23 | .478 | 12-18 | .667 | 9-21 | 30 | 13 | 10 | 14 | 8 | 5 | 36-35 | 71 |
| Air Force | 12/28 | 21-49 | .429 | 8-22 | .364 | 5-5 | 1.000 | 6-14 | 20 | 16 | 15 | 15 | 7 | 2 | 23-32 | 55 |
| (rv/rv) SDSU | A | 23-51 | .451 | 11-21 | .524 | 19-27 | .704 | 14-25 | 39 | 16 | 8 | 22 | 8 | 4 | 44-32 | 76 |
| at UNLV | 12/31 | 22-60 | .367 | 10-36 | .278 | 13-15 | .867 | 13-15 | 28 | 26 | 15 | 15 | | 3 | 33-34 | 67 |
| (rv/rv) SDSU | A | 29-58 | .500 | 12-26 | .462 | 10-12 | .833 | 11-18 | 29 | 20 | 14 | 10 | 8 | 2 2 | 43-37 | 80 |
| at Wyoming | 1/7 | 26-45 | .578 | 10-22 | .455 | 13-16 | .813 | 4-20 | 24 | 12 | 11 | 14 | 6 | | 42-33 | 75 |
| at (23/25) SDSU | H | 25-50 | .500 | 8-21 | .381 | 16-20 | .800 | 7-26 | 33 | 15 | 18 | 12 | 6 | 3 | 44-30 | 74 |
| Nevada | 1/10 | 23-58 | .397 | 5-25 | .200 | 14-18 | .778 | 8-21 | 29 | 18 | 9 | 8 | 9 | 1 | 27-38 | 65 |
| at (23/25) SDSU | H | 25-59 | .424 | 6-24 | .250 | 11-21 | .524 | 8-27 | 35 | 20 | 14 | 12 | 6 | 3 | 28-39 | 67 |
| New Mexico | 1/14 | 27-58 | .466 | 6-18 | .333 | 16-22 | .727 | 7-29 | 36 | 15 | 5 | 12 | 8 | 1 | 38-38 | 76 |
| (rv/rv) SDSU | A | 29-64 | .453 | 7-19 | .368 | 17-25 | .680 | 14-24 | 38 | 17 | 17 | 10 | 10 | 4 | 28-37-17 | 82 |
| at Colorado State | 1/18 | 26-57 | .456 | 11-29 | .379 | 13-15 | .867 | 7-25 | 32 | 23 | 19 | 14 | 7 | 8 | 34-31-11 | 76 |
| (rv/rv) SDSU | A | 22-57 | .386 | 4-15 | .267 | 22-23 | .957 | 15-30 | 45 | 17 | 6 | 8 | 1 | 4 4 | 39-31 | 70 |
| at Air Force | 1/21 | 24-52 | .462 | 8-26 | .308 | 4-10 | .400 | 4-21 | 25 | 19 | 14 | 6 | 6 | | 24-36 | 60 |
| at (rv/rv) SDSU | H | 28-58 | .483 | 12-22 | .545 | 17-20 | .850 | 13-20 | 33 | 10 | 18 | 9 | 6 | 1 | 42-43 | 85 |
| Utah State | 1/25 | 29-61 | .475 | 11-33 | .333 | 6-10 | .600 | 12-18 | 30 | 17 | 16 | 10 | 5 | | 27-48 | 75 |
| at (rv/rv) SDSU | H | 27-58 | .466 | 5-16 | .313 | 13-22 | .591 | 11-23 | 34 | 17 | 12 | 3 | 3 | 3 | 33-39 | 72 |
| San Jose State | 1/28 | 17-49 | .347 | 4-19 | .211 | 13-18 | .722 | 11-25 | 36 | 19 | 9 | 13 | 1 | 3 | 14-37 | 51 |
| | | | | | | | | | | | | | | | | |

INDIVIDUAL GAME-BY-GAME (POINTS/REBOUNDS/ASSISTS)

| | 0 Keshad | 2 Adam | 3 Micah | 4 Jared | 5 Lamont | 11 Demarshay | 12 Darrion | 13 Jaedon | 14 Cade | 20 Matt | 21 Miles | 24 Tyler | 25 Elijah | 31 Nathan | 33 Aguek | 42 Triston |
|---------------------|-------------|-----------|------------|------------|-------------|-----------------|---------------|--------------|------------|------------|-------------|-------------|--------------|--------------|-------------|---------------|
| Opponent | Johnson | Seiko | Parrish | Barnett | Butler | Johnson Jr. | | LeDee | Alger | Bradley | Byrd | | Saunders | Mensah | Arop | Broughton |
| CAL STATE FULLERTON | 4/3/2 | 6/1/1 | 5/0/2 | 0/1/1 | 11/3/6 | 0/0/0 | 18/2/1 | 11/4/3 | 3/0/0 | 8/4/2 | 2/0/0 | 0/0/0 | 0/0/0 | 10/6/0 | 2/1/0 | 0/0/0 |
| BRIGHAM YOUNG | 4/2/0 | 0/2/1 | 7/2/2 | CD | 5/2/4 | CD | 21/3/4 | 23/6/0 | CD | 6/4/2 | CD | CD | CD | 14/10/1 | 2/4/1 | CD |
| at Stanford | 11/2/0 | 8/3/1 | 9/2/0 | CD | 11/0/6 | CD | 6/3/6 | 14/4/0 | CD | 7/5/0 | CD | DNT | CD | 2/6/0 | 6/0/2 | DNT |
| #vs. Ohio State | 6/5/2 | 14/5/0 | 15/5/1 | CD | 15/2/3 | CD | 6/2/4 | 6/5/1 | INJ | 18/1/1 | INJ | DNT | CD | 2/5/0 | 5/4/2 | DNT |
| #vs. Arizona | 8/5/0 | 2/1/0 | 10/4/0 | CD | 4/0/1 | CD | 21/2/2 | 5/3/1 | INJ | 5/3/0 | INJ | DNT | 0/0/0 | 9/7/0 | 6/3/0 | DNT |
| #vs. Arkansas | 10/7/1 | 2/2/1 | 2/1/1 | CD | 9/2/0 | CD | 13/2/2 | 6/1/0 | INJ | 23/7/1 | INJ | DNT | CD | 2/4/1 | 7/3/1 | DNT |
| UC IRVINE | 10/4/1 | 6/0/1 | 9/5/0 | CD | 6/4/4 | CD | 7/1/5 | 0/3/0 | INJ | 14/6/2 | INJ | INJ | CD | 18/6/0 | 2/3/0 | INJ |
| OCCIDENTAL | 6/5/1 | 20/1/1 | 14/2/0 | 3/2/0 | 9/4/3 | 8/3/1 | INJ | 7/5/2 | 3/2/0 | 9/4/8 | 8/1/6 | INJ | 4/8/3 | 4/2/1 | INJ | INJ |
| TROY | 0/2/0 | 3/2/0 | 0/2/0 | CD | 5/2/3 | CD | 14/4/4 | 4/2/0 | CD | 19/4/2 | CD | CD | 0/1/0 | 7/9/2 | 8/5/1 | CD |
| ^vs. Saint Mary's | 12/4/0 | 0/1/0 | 4/1/0 | CD | 11/3/2 | CD | 7/2/4 | 4/8/1 | CD | 13/5/0 | CD | DNT | CD | 4/4/0 | 6/3/4 | DNT |
| KENNESAW STATE | 7/6/2 | INJ | 19/2/0 | 0/0/2 | 9/1/3 | 0/1/0 | 14/4/4 | 14/7/2 | 0/0/0 | 4/2/4 | 7/0/0 | 0/1/0 | 6/3/3 | 6/9/0 | 2/0/1 | INJ |
| UC SAN DIEGO | 9/5/0 | 6/2/0 | 5/6/0 | CD | 5/3/3 | CD | 18/5/4 | 2/12/3 | CD | 5/6/1 | 0/1/0 | CD | 2/0/1 | 6/3/0 | 4/1/0 | CD |
| *AIR FORCE | 9/5/1 | 9/4/0 | 6/1/0 | CD | 6/2/2 | CD | 6/0/5 | 6/6/0 | CD | 27/3/1 | INJ | CD | 0/1/0 | 2/7/0 | 0/1/1 | CD |
| *at UNLV | 0/1/0 | 4/0/0 | 4/5/1 | CD | 9/0/0 | CD | 21/6/5 | 0/4/0 | CD | 23/4/1 | CD | DNT | 0/0/0 | 3/11/1 | 12/5/0 | DNT |
| *at Wyoming | 7/2/0 | 6/2/3 | 5/4/1 | CD | 23/2/2 | CD CD | 4/0/3 | 8/9/0 | DNT | 18/2/3 | Œ | DNT | Œ | 7/3/2 | 2/1/0 | DNT |
| *NEVADA | 11/3/2 | 5/1/1 | 3/4/1 | INJ | 15/2/4 | DND | 6/1/4 | 9/6/1 | CD | 17/10/2 | CD | INJ | O | 8/5/2 | 0/0/1 | CD |
| *NEW MEXICO | 10/7/1 | 13/3/1 | 9/4/0 | INJ | 9/1/4 | CD | 4/1/0 | 0/3/2 | CD | 14/4/5 | CD | O | 0/2/1 | 8/5/0 | INJ | CD |
| *at Colorado State | 5/7/0 | 3/0/0 | 15/5/0 | CD | 19/2/2 | Œ | 11/3/6 | 4/6/2 | CD | 14/4/7 | Œ | DNT | Œ | 6/6/0 | 5/3/0 | DNT |
| *at Air Force | 13/10/0 | DNT | 7/2/2 | CD | 11/3/0 | CD | 12/2/2 | 6/7/1 | CD | 13/7/1 | INJ | DNT | Œ | 4/6/0 | 4/8/0 | DNT |
| *UTAH STATE | 11/10/0 | 21/3/1 | 9/2/1 | CD | 8/2/4 | CD | 7/3/4 | 9/3/2 | CD | 4/1/3 | CD | CD | Œ | 10/4/0 | 2/2/2 | CD CD |
| *SAN JOSE STATE | 16/8/0 | 3/0/0 | 2/4/1 | 0/0/0 | 8/3/5 | CD | 7/3/2 | 9/4/0 | 0/0/0 | 14/0/2 | CD | 0/0/0 | 0/0/0 | 8/8/0 | 5/1/2 | 0/0/0 |

*at Nevada

*BOISE STATE

*at Utah State

*UNLV

*at Fresno State

*COLORADO STATE

*at New Mexico

*at Boise State

*WYOMING

+vs. (MWC-QF)

+vs. MWC-SF)

+vs. (MWC-CH)

Red indicates players started. CD — Did Not Play-Coach's Decision. DND - Did Not Dress. DNT - Did Not Travel. INJ — Did Not Play-Injured. SUSP - Suspension. Caps denotes home game. # - Lahaina Civic Center (Lahaina, Maui). ^ - Footprint Center, (Phoenix, Ariz.).
* - Mountain West Game. + - Mountain West Men's Basketball Championship (Thomas & Mack Center; Las Vegas, Nevada).

STARTING LINEUPS

| F | F | G | G | G | W-L | Record As SDSU Starter | Season | Career* |
|---------|--------|---------|--------|----------|------|------------------------|--------|---------|
| Johnson | Mensah | Bradley | Butler | Trammell | 15-4 | Matt Bradley | 17-4 | 40-13 |
| Johnson | Mensah | Bradley | Butler | Parrish | 1-0 | Lamont Butler | 17-4 | 37-11 |
| Johnson | LeDee | Bradley | Butler | Trammell | 1-0 | Keshad Johnson | 17-4 | 40-13 |
| | | | | | | Jaedon LeDee | 1-0 | 1-0 |
| | | | | | | Nathan Mensah | 16-4 | 87-25 |
| | | | | | | Micah Parrish | 1-0 | 1-0 |
| | | | | | | Darrion Trammell | 16-4 | 16-4 |

^{* -} Aztec career

INDIVIDUAL SUPERLATIVES

| Category | San Diego State | Opponent |
|---|---|---|
| Points Scored | 27, Matt Bradley vs. Air Force* (12-28-22) | 29, Jaelen House, New Mexico* (1-14-23) |
| Field Gogls | 9 - two times, last: Matt Bradley vs. Air Force* (12-28-22) | 10, Jaelen House, New Mexico* (1-14-23) |
| Field Goals Attempted | 20, Matt Bradley vs. Arkansas (11-23-22) | 21, Jaelen House, New Mexico* (1-14-23) |
| Highest FG Percentage (min. 5 made) | 1.000 (5-5), Micah Parrish at Colorado State* (1-18-23) | .857 (6-7), Dan Akin, Utah State* (1-25-23) |
| Highest FG Percentage (min. 10 made) | , | .476 (10-21), Jaelen House, New Mexico* (1-14-23) |
| 3-Point Field Goals Made | 7, Adam Seiko vs. Utah State* (1-25-23) | 5 - two times, last: Jalen Lake at Colorado State* (1-18-23) |
| 3-Point Field Goals Attempted | 11, Lamont Butler at Wyoming* (1-7-23) | 10 - three times, last: Elijah Harkless, UNLV*, (12-31-22) |
| 3-Point Field Goal Percentage (min. 4 made) | .857 (6-7), two times, last: Matt Bradley vs. Air Force* (12-28-22) | 1.000 (5-5), Courtney Ramey, Arizona (11-22-22) |
| 3-Point Field Goal Percentage (min. 5 made) | .857 (6-7), two times, last: Matt Bradley vs. Air Force* (12-28-22) | 1.000 (5-5), Courtney Ramey, Arizona (11-22-22) |
| Free Throws | 10, Jaedon LeDee vs. Kennesaw State (12-12-22) | 9, Anthony Black, Arkansas (11-23-22) |
| Free Throws Attempted | 11 - three times, last: Darrion Trammell at UNLV* (12-31-22) | 11, Ricky Council IV, Arkansas (11-23-22) |
| Free Throw Percentage (min. 7 made) | 1.000 (7-7), Micah Parrish at Air Force* (1-21-23) | .900 (9-10), Anthony Black, Arkansas (11-23-22) |
| Free Throw Percentage (min. 10 made) | .909 (10-11), Jaedon LeDee vs. Kennesaw State (12-12-22) | |
| Offensive Rebounds | 6, Keshad Johnson vs. Utah State* (1-25-23) | 4 - four times, last: Dan Akin, Utah State* (1-25-23) |
| Defensive Rebounds | 8 - two times, last: Matt Bradley vs. Nevada* (1-10-23) | 12, Morris Udeze, New Mexico* (1-14-23) |
| Total Rebounds | 12, Jaedon LeDee, vs. UC San Diego (12-20-22) | 15, Morris Udeze, New Mexico* (1-14-23) |
| Assists | 8, Matt Bradley vs. Occidental (12-2-22) | 11, Isaiah Stevens, Colorado State* (1-18-23) |
| Blocked Shots | 4, Nathan Mensah vs. Ohio State (11-21-22) | 4, James Moors, Colorado State* (1-18-23) |
| Steals | 6, Lamont Butler vs. Brigham Young (11-11-22) | 5 - two times, last: Bryce Pope & Jace Roquemore, UC San Diego (12-20-22) |
| Minutes Played | 35:46, Darrion Trammell vs. Troy (12-5-22) | 44:12, Isaiah Stevens, Colorado State* (1-18-23) |

^{* -} Mountain West game

TEAM SUPERLATIVES

| CDCII III: I | CDCILI | | 0 | 0 |
|---|--|-------------------------------|---|---|
| SDSU High | SDSU Low | Category | Opponent High | Opponent Low |
| 95, vs. Occidental (12-2-22) | 60, vs. Troy (12-5-22) | Points Scored | 87, Arizona (11-22-22) | 46, UC San Diego (12-20-22) |
| 35, vs. Occidental (12-2-22) | 22 - three times, last: at Air Force* (1-2 | | 34, Arizona (11-22-22) | 17, Kennesaw State (12-12-22) |
| 67, vs. Occidental (12-2-22) | 49, vs. Air Force* (12-28-22) | Field Goals Attempted | 66, Ohio State (11-21-22) | 45, Wyoming* (1-7-23) |
| .538, vs. Cal State Fullerton (11-7-22) | .361, vs. UC San Diego (12-20-22) | FG Percentage | .586, Arizona (11-22-22) | .316, UC San Diego (12-20-22) |
| 19, vs. Occidental (12-2-22) | 2, vs. Arkansas (11-23-22) | 3-Point Field Goals Made | 11 - two times, last: vs. Utah State* (1-25-23) | 3, Arkansas (11-23-22) |
| 37, vs. Occidental (12-2-22) | 14, vs. Brigham Young (11-11-22) | 3-Point Field Goals Attempted | 36, UNLV* (12-31-22) | 17 - two times, last: UC Irvine (11-29-22) |
| .545, vs. Utah State* (1-25-23) | .111, vs. Arkansas (11-23-22) | 3-Point Field Goal Percentage | .455, Wyoming* (1-7-23) | .176, Arkansas (11-23-22) |
| 26, vs. Brigham Young (11-11-22) | 6, vs. Occidental (12-2-22) | Free Throws Made | 27, Arkansas (11-23-22) | 2, Occidental (12-2-22) |
| 37, vs. Brigham Young (11-11-22) | 10, vs. UC San Diego (12-20-22) | Free Throws Attempted | 38, Arkansas (11-23-22) | 2, Occidental (12-2-22) |
| .957, at Air Force* (1-21-23) | .524, vs. New Mexico* (1-14-23) | Free Throw Percentage | 1.000 - two times, last: Air Force* (12-28-22) | .600 - two times, last: Utah State* (1-25-23) |
| 15 - two times, last: at Air Force* (1-21-23) | 3, at Stanford (11-15-22) | Offensive Rebounds | 13 - two times, last: UNLV* (12-31-22) | 4 - two times, last: at Air Force* (1-21-23) |
| 34, vs. UC San Diego (12-20-22) | 18, at Wyoming* (1-7-23) | Defensive Rebounds | 32, Arizona (11-22-22) | 14, Air Force* (12-28-22) |
| 47, vs. UC San Diego (12-20-22) | 27, at Stanford (11-15-22) | Total Rebounds | 41, Arizona (11-22-22) | 20 - two times, last: Wyoming* (1-7-23) |
| 23, vs. Arkansas (11-23-22) | 4, vs. Occidental (12-2-22) | Fouls | 26 - two times, last: UNLV* (12-31-22) | 12, Wyoming* (1-7-23) |
| 2, vs. Arkansas (11-23-22) | 0 - 16 times, last: vs. San Jose State* (| 1-28-23) Fouled Out | 2, UNLV* (12-31-22) | 0 - 12 times, last: vs. San Jose State* (1-28-23) |
| 26, vs. Occidental (12-2-22) | 4, vs. Arizona (11-22-22) | Assists | 19, Colorado State* (1-18-23) | 4, UC San Diego (12-20-22) |
| 22, at UNLV* (12-31-22) | 3, vs. San Jose State* (1-28-23) | Turnovers | 21, Kennesaw State (12-12-22) | 6, at Air Force* (1-21-23) |
| 7, vs. UC San Diego (12-20-22) | 1 - four times, last: vs. Utah State* (1-2 | 25-23) Blocked Shots | 8, Colorado State* (1-18-23) | 1 - three times, last vs. New Mexico* (1-14-23) |
| 16, vs. Brigham Young (11-11-22) | 1 at Air Force* (1-21-23) | Steals | 12, UC San Diego (12-20-22) | 1, vs. San Jose State* (1-28-23) |
| | | | · · | |
| 59 (1st), vs. Occidental (12-2-22) | 26 (2nd), vs. Saint Mary's (12-10-22) | Points/Half | 51 (2nd), Ohio State (11-21-22) | 14 (1st), San Jose State* (1-28-23) |
| .654 (2nd), vs. Cal State Fullerton (11-7-22) | .286 (2nd), at UNLV* (12-31-22) | FG Percentage/Half | .677 (2nd), Arizona (11-22-22) | .207 (2nd), Troy (12-5-22) |
| 4 - four times, last at Air Force* (1-21-23) | 1 - two times, last: vs. Air Force* (12-2 | 8-22) Double-Figure Scorers | 5 - two times, last: Colorado State (1-19-23) | 1 - three times, last: Air Force (12-28-22) |
| +20, at Air Force* (1-21-23) | -11, vs. Arizona (11-22-22) | Rebound Margin | -20, at Air Force* (1-21-23) | -16, UC San Diego (12-20-22) |
| +30, vs. Occidental (12-2-22) | -10, vs. New Mexico* (1-14-23) | Halftime Scoring Margin | +10, vs. New Mexico* (1-14-23) | -30, Occidental (12-2-22) |

^{* -} Mountain West game

BIGGEST LEADS/TIME IN LEAD/SPECIALTY STATISTICS

| | | | | SDSU Big | Opp Big | | | SDSU in | Opp in | | Po | iint | Off | TO _s | 2nd | l Ch. | Bei | nch |
|--|--|------------------------------------|--|---|---------------------------------------|------------------------|---------------------------------|---|--|--|--|--|---|--|--|------------------------------|--|---|
| Date | Opponent | SDSI | J Result | Lead | Lead | Ties | LC | Lead | Lead | Tied | SD | Орр | SD | Орр | SD | Орр | SD | Орр |
| Nov. 7 | CAL STATE FULLERTON | W | 80-57 | 28 | 0 | 0 | 0 | ! 39:47 | 0:00 | 0:13 | 32 | 24 | 22 | 12 | 7 | 9 | 29 | 17 |
| Nov. 11 | BRIGHAM YOUNG | W | 82-75 | 9 | 10 | 5 | 8 | 5:46 | 30:54 | 3:20 | 36 | 34 | 17 | 9 | 19 | 14 | 32 | 13 |
| Nov. 15 | at Stanford | W | 74-62 | 17 | 0 | 0 | 0 | ! 39:35 | 0:00 | 0:25 | 26 | 34 | 21 | 7 | 0 | 11 | 37 | 32 |
| Nov. 21 | #vs. Ohio State | W | 88-77 | 16 | 5 | 0 | 1 | 32:37 | 5:07 | 2:16 | 28 | 26 | 9 | 8 | 9 | 9 | 41 | 27 |
| Nov. 22 | #vs. Arizona | L | 70-87 | 2 | 21 | 1 | 2 | 0:15 | 38:59 | 0:46 | 28 | 36 | 23 | 14 | 13 | 10 | 23 | 12 |
| Nov. 23 | #vs. Arkansas | ot-L | 74-78 | 13 | 4 | 5 | 10 | 33:47 | 8:52 | 2:21 | 34 | 32 | 16 | 16 | 4 | 11 | 17 | 33 |
| Nov. 29 | UC IRVINE | W | 72-69 | 9 | 4 | 3 | 8 | 29:08 | 8:27 | 2:25 | 32 | 30 | 9 | 16 | 5 | 8 | 17 | 16 |
| Dec. 2 | OCCIDENTAL | W | 95-57 | 43 | 2 | 1 | 3 | ! 36:05 | 2:22 | 1:33 | 30 | 24 | 15 | 10 | 19 | 2 | 53 | 21 |
| Dec. 5 | TROY | W | 60-55 | 8 | 8 | 6 | 4 | 15:50 | 18:47 | 5:23 | 30 | 16 | 14 | 7 | 15 | 5 | 15 | 34 |
| Dec. 10 | ^vs. Saint Mary's | L | 61-68 | 4 | 9 | 11 | 9 | 7:37 | 25:04 | 7:19 | 36 | 28 | 11 | 14 | 13 | 2 | 14 | 7 |
| Dec. 12 | KENNESAW STATE | W | 88-54 | 40 | 3 | 2 | 6 | ! 35:03 | 4:14 | 0:43 | 40 | 16 | 19 | 17 | 14 | 2 | 48 | 22 |
| Dec. 20 | UC SAN DIEGO | W | 62-46 | 26 | 0 | 0 | 0 | ! 38:18 | 0:00 | 1:42 | 18 | 16 | 17 | 10 | 8 | 10 | 23 | 8 |
| Dec. 28 | *AIR FORCE | W | 71-55 | 19 | 0 | 1 | 0 | ! 38:57 | 0:00 | 1:03 | 20 | 22 | 26 | 8 | 17 | 7 | 21 | 26 |
| Dec. 31 | *at UNLV | W | 76-67 | 14 | 7 | 2 | 5 | ! 31:10 | 7:03 | 1:47 | 18 | 20 | 16 | 18 | 12 | 17 | 20 | 8 |
| Jan. 7 | *at Wyoming | W | 80-75 | 8 | 3 | 17 | 9 | 27:35 | 7:20 | 5:05 | 28 | 28 | 20 | 16 | 6 | 8 | 21 | 17 |
| Jan. 10 | *NEVADA | W | 74-65 | 22 | 0 | 0 | 0 | ! 39:35 | 0:00 | 0:25 | 26 | 24 | 14 | 14 | 13 | 17 | 17 | 24 |
| Jan. 14 | *NEW MEXICO | L | 67-76 | 2 | 13 | 5 | 3 | 1:26 | 35:17 | 3:17 | 28 | 34 | 8 | 14 | 8 | 2 | 22 | 5 |
| Jan. 18 | *at Colorado State | ot-W | 82-76 | 7 | 9 | 6 | 7 | 13:27 | 29:03 | 2:30 | 28 | 28 | 20 | 10 | 6 | 9 | 27 | 15 |
| Jan. 21 | *at Air Force | W | 70-60 | 18 | 5 | 1 | 2 | ! 29:06 | 9:44 | 1:10 | 32 | 30 | 10 | 4 | 18 | 0 | 17 | 14 |
| Jan. 25 | *UTAH STATE | W | 85-75 | 20 | 1 | 0 | 2 | ! 38:48 | 1:00 | 0:12 | 28 | 34 | 14 | 17 | 17 | 12 | 45 | 17 |
| Jan. 28 | *SAN JOSE STATE | W | 72-51 | 27 | 2 | 2 | 2 | ! 36:50 | 1:25 | 1:45 | 32 | 24 | 16 | 2 | 14 | 8 | 19 | 19 |
| Dec. 12 Dec. 20 Dec. 28 Dec. 31 Jan. 7 Jan. 10 Jan. 14 Jan. 18 Jan. 21 Jan. 25 | KENNESAW STATE UC SAN DIEGO *AIR FORCE *at UNLV *at Wyoming *NEVADA *NEW MEXICO *at Colorado State *at Air Force | W W W W L ot-W W | 88-54 62-46 71-55 76-67 80-75 74-65 67-76 82-76 70-60 85-75 | 26 19 14 8 22 2 7 18 20 | 0 0 7 3 0 13 9 5 | 17 0 5 6 1 | 0 0 5 9 0 3 7 | ! 35:03 ! 38:18 ! 38:57 ! 31:10 27:35 ! 39:35 1:26 13:27 ! 29:06 ! 38:48 | 4:14 0:00 0:00 7:03 7:20 0:00 35:17 29:03 9:44 1:00 | 0:43 1:42 1:03 1:47 5:05 0:25 3:17 2:30 1:10 0:12 | 40 18 20 18 28 26 28 28 32 28 | 16 16 22 20 28 24 34 28 30 34 | 19 17 26 16 20 14 8 20 10 | 10 8 18 16 14 14 10 4 | 14 8 17 12 6 13 8 6 18 | 7 17 8 17 2 9 | 48 23 21 20 21 17 22 27 17 45 | 8 26 8 17 24 5 15 14 |

Caps denotes home game. ! - Game in which San Diego State never trailed in the second half. D - Game what was played during the day (tip prior to 5 p.m. local time). # - Maui Jim Maui Invitational (Lahaina Civic Center; Lahaina, Maui). ^ - Jerry Colangelo Classic (Footprint Center; Phoenix, Ariz.). * — Mountain West Game. + - Mountain West Men's Basketball Championship (Thomas & Mack Center; Las Vegas, Nevada).

LARGEST LEADS/DEFICITS

| LEADS AND DEFICITS | SEASON | MOUNTAIN WEST GAME | |
|--|---------------------------------|-----------------------------------|--|
| SDSU Biggest Halftime Lead | 30, vs. Occidental (12-2-22) | 19, vs. San Jose State* (1-28-23) | |
| SDSU Biggest Halftime Lead Lost | 9, vs. Arkansas (11-23-22) | | |
| SDSU Biggest Halftime Lead Lost in a Loss | 9, vs. Arkansas (11-23-22) | | |
| SDSU Biggest Halftime Deficit | 10, vs. New Mexico* (1-14-23) | 10, vs. New Mexico* (1-14-23) | |
| SDSU Biggest Halftime Deficit Overcome | 10, vs. New Mexico* (1-14-23) | 10, vs. New Mexico* (1-14-23) | |
| SDSU Biggest Halftime Deficit Overcome for Victory | 6, at Colorado State* (1-18-23) | 6, at Colorado State* (1-18-23) | |
| SDSU Biggest Lead | 43, vs. Occidental (12-2-22) | 27, vs. San Jose State* (1-28-23) | |
| SDSU Biggest Lead Lost | 13, vs. Arkansas (11-23-22) | 8, at Wyoming* (1-7-23) | |
| SDSU Biggest Lead Lost in a Loss | 13, vs. Arkansas (11-23-22) | | |
| SDSU Biggest Deficit | 21 vs. Arizona (11-22-22) | 13, vs. New Mexico* (1-14-23) | |
| SDSU Biggest Deficit Overcome | 16 vs. Arizona (11-22-22) | 11, vs. New Mexico* (1-14-23) | |
| SDSU Biggest Deficit Overcome in a Victory | 10 vs. Brigham Young (11-11-22) | 9, at Colorado State* (1-18-23) | |

MISCELLANEOUS STATISTICS

| | SDSU Team I | .eader | | Games With | | | | | - Double-Doubles | |
|-----------------------|-------------|----------|---------|------------|--------|--------|---------|--------|------------------|------------|
| SEASON | Points | Rebounds | Assists | 10+ Pts | 20+Pts | 30+Pts | 10+Rebs | 10+Ast | Point/Reb. | Point/Ast. |
| Cade Alger | | | | | | | | | | |
| Aguek Arop | | | 1 | | | | | | | |
| Jared Barnett | | | | | | | | | | |
| Matt Bradley | 9 | 3 | 5 | 13 | 3 | | 1 | | 1 | |
| Triston Broughton | | | | | | | | | | |
| Tyler Broughton | | | | | | | | | | |
| Lamont Butler | 2 | | 6 | 8 | 1 | | | | | |
| Miles Byrd | | | | | | | | | | |
| Demarshay Johnson Jr. | | | | | | | | | | |
| Keshad Johnson | 2 | 7 | | 9 | | | 2 | | 2 | |
| Cam Lawin | | | | | | | | | | |
| Jaedon LeDee | 2 | 4 | | 4 | 1 | | 1 | | | |
| Nathan Mensah | 1 | 11 | | 4 | | | 2 | | 1 | |
| Micah Parrish | 1 | 1 | 1 | 5 | | | | | | |
| Elijah Saunders | | 1 | | | | | | | | |
| Adam Seiko | 2 | 1 | 1 | 4 | 2 | | | | | |
| Darrion Trammell | 3 | | 16 | 10 | 3 | | | | | |

| 440000 | SDSU Team | Leader | | Games With | | | | | Double-Doubles- | |
|-----------------------|-----------|----------|---------|------------|--------|--------|---------|--------|-----------------|------------|
| CAREER | Points | Rebounds | Assists | 10+ Pts | 20+Pts | 30+Pts | 10+Rebs | 10+Ast | Point/Reb. | Point/Ast. |
| Cade Alger | | | | | | | | | | |
| Aguek Arop | | 4 | 4 | 4 | | | | | | |
| Jared Barnett | | | | | | | | | | |
| Matt Bradley | 28 | 18 | 18 | 110 | 38 | 1 | 5 | | 5 | |
| Triston Broughton | | | | | | | | | | |
| Tyler Broughton | | | | | | | | | | |
| Lamont Butler | 4 | | 10 | 20 | 1 | | | | | _ |
| Miles Byrd | | | | | | | | | | |
| Demarshay Johnson Jr. | | | | | | | | | | |
| Keshad Johnson | 3 | 13 | 3 | 21 | | | 6 | | 4 | |
| Cam Lawin | | | | | | | | | | |
| Jaedon LeDee | 2 | 4 | | 12 | 2 | | 1 | | | |
| Nathan Mensah | 7 | 47 | 1 | 31 | | | 17 | | 7 | _ |
| Micah Parrish | 1 | 1 | 1 | 38 | 3 | | 5 | | 4 | |
| Elijah Saunders | | 1 | | | | | | | | _ |
| Adam Seiko | 3 | 2 | 2 | 13 | 2 | | | | | |
| Darrion Trammell | 3 | | 16 | 59 | 24 | 5 | | 1 | | 1 |

SEASON BESTS

| DUNKS Keshad Johnson | 17 12 8 2 2 | Gm. High 3 3 2 3 2 2 2 2 1 |
|--|-------------------------|---|
| Lamont Butler | | <u>i</u> |
| TOP SCORING PERFORMANCES Matt Bradley vs. *Air Force (12-28-22) | | 25 23 23 23 23 23 21 21 21 20 19 19 |
| TOP REBOUNDING PERFORMANCES Jaedon LeDee vs. UC San Diego (12-20-22) Nathan Mensah at "UNLY (12-31-22) Keshad Johnson vs. *Utah State (1-25-23) Keshad Johnson at *Air Force (1-21-23) | | 12 11 |

| | _ |
|--|---|
| Matt Bradley vs. *Nevada (1-10-23) |) |
| Nathan Mensah vs. Brigham Young (11-11-22) | |
| Jaedon LeDee at *Wyoming (1-7-23) |) |
| Nathan Mensah vs. Troy (12-5-22) |) |
| Keshad Johnson vs. *San Jose State (1-28-23) | 2 |
| Nathan Mensah vs. *San Jose State (1-28-23) | |
| Jaedon LeDee vs. Saint Mary's (12-10-22) | |
| Elijah Saunders vs. Occidental (12-2-22) | 3 |
| | |
| TOP ASSISTS PERFORMANCES Matt Bradley vs. Occidental (12-2-22) 8 Matt Bradley at Colorado State* (1-18-23) 7 | |
| Matt Bradley vs. Uccidental (12-2-22) | |
| Matt Bradley at Colorado State* (1-18-23) | |
| Darrion Trammell at Colorado State* (1-18-23) | 1 |
| Miles Byrd vs. Occidental (12-2-22) | 1 |
| Lamont Butler at Stanford (11-15-22) | 1 |
| Lamont Butler vs. Cal State Fullerton (11-7-22) | |
| Lamont Butler vs. *San Jose State (1-28-23) | ! |
| Matt Bradley vs. *New Mexico (1-14-23) | |
| Darrion Trammell at *UNLY (12-31-22) | |
| Darrion Tranmell vs. *Air Force (12-28-22) | |
| Darrion Trammell vs. UC Irvine (11-29-22) | |
| Durion Hummon 13. Oct 11 mio (11 27 22) | ' |
| TOP 3-POINT FG PERFORMANCES Adam Seiko vs. *Utah State (1-25-23) | |
| Adam Seiko vs. *Utah State (1-25-23)7 | • |
| Matt Bradley vs. *Air Force (12-28-22) | , |
| Adam Seiko vs. Occidental (12-2-22)6 | |
| Lamont Butler at *Wyoming (1-7-23)5 | |
| Matt Bradley at *UNLV (12-31-22) | į |
| Darrion Trammell at *UNLV (12-31-22) | } |
| Darrion Trammell vs. UC San Diego (12-20-22) | 1 |
| Matt Bradley vs. Ohio State (11-21-22)4 | ł |
| | |

| Darrion Trammell vs. Cal State Fullerton (11-7-22)4 | | |
|---|--|--|
| TOP STEALS PERFORMANCES | | |
| Lamont Butler vs. Brigham Young (11-11-22) | | |
| Lamont Butler vs. Kennesaw State (12-12-22)4 | | |
| Darrion Trammell at Stanford (11-15-22) | | |
| Nathan Mensah vs. Brigham Young (11-11-22)4 | | |
| Lamont Butler vs. Cal State Fullerton (11-7-22)4 | | |
| Micah Parrish at Colorado State* (1-18-23) | | |
| Darrion Trammell at Colorado State* (1-18-23) | | |
| Keshad Johnson vs. *Nevada (1-10-23) | | |
| Darrion Trammell at *UNLV (12-31-22) | | |
| Darrion Trammell vs. UC San Diego (12-20-22) | | |
| Lamont Butler vs. UC Irvine (11-29-22) | | |
| Matt Bradley vs. Arkansas (11-23-22) | | |
| Jaedon LeDee vs. Arizona (11-22-22) | | |
| Darrion Trammell (11-22-22) | | |
| Aguek Arop at Stanford (11-15-22) | | |
| Micah Parrish vs. Brigham Young (11-11-22) | | |
| Darrion Trammell vs. Cal State Fullerton (11-7-22) | | |
| | | |
| GAMES MISSED | | |
| Miles Byrd6 | | |
| Cade Alger5 | | |
| Tyler Broughton | | |
| Jared Barnett | | |
| Triston Broughton | | |
| Aguek Arop2 | | |
| Adam Seiko | | |
| Demarshay Johnson Jr 1 | | |
| Darrion Trammoll | | |

Darrion Trammell* - conference tournament game. red - career high

SEASON/CAREER HIGHS

#0 • KESHAD JOHNSON

| | Season | Career |
|----------------------|--|------------------------------------|
| Points | 16 vs. San Jose State*, 1-28-23 | 16 vs. San Jose State*, 1-28-23 |
| Rebounds | 10 - 2x; last: vs. Utah State*, 1-25-23 | 13 vs. San Jose State*, 2-8-21 |
| Assists | 2 - 4x; last: vs. Nevada*, 1-10-23 | 4 vs. UC San Diego, 12-22-21 |
| Steals | 3 vs. Nevada*, 1-10-23 | 3 - 3x; last: vs. Nevada*, 1-10-23 |
| Blocked Shots | 1 - 10x; last: vs. 16 vs. SJSU*, 1-28-23 | 3 - 2x; last: at Nevada*, 3-5-22 |
| Minutes | 35:16 vs. Arkansas, 11-23-22 | 42:06 vs. Fresno State*, 3-3-22 |
| 10+ Scoring Games | 9 times (6-3) | 21 times (18-3) |
| 10+ Rebounding Games | 2 times (2-0) | 6 times (6-0) |
| Double-Doubles | 2 times (2-0) | 4 times (4-0) |

#2 • ADAM SEIKO

| | Season | Career |
|-------------------|------------------------------|---|
| Points | 25 vs. Utah State* (1-26-23) | 25 vs. Utah State* (1-26-23) |
| Rebounds | 5 vs. Ohio State, 11-21-22 | 7 at UNLV*, 1-1-22 |
| Assists | 3 at Wyoming* (1-7-23) | 5 - 2x; last: vs. San Jose State*, 2-8-21 |
| Steals | 2 vs. Troy (12-5-22) | 3 vs. Jackson State, 11-27-18 |
| Blocked Shots | • | 1 at New Mexico*, 2-5-19 |
| Minutes | 28:52 at Wyoming* (1-7-23) | 38:06 at UNLV*, 1-1-22 |
| 20+ Scoring Games | 2 times (2-0) | 2 times (2-0) |
| 10+ Scoring Games | 4 times (3-1) | 13 times (11-2) |

#3 • MICAH PARRISH

| | Season | Career |
|----------------------|---|---|
| Points | 19 vs. Kennesaw State, 12-12-22 | 20 - 3x; last Wright State#, 3-3-22 |
| Rebounds | 6 vs. UC San Diego, 12-20-22 | 12 - 3x; last: at West Virginia#, 11-9-21 |
| Assists | 2 - 3x; last: at Air Force*, 1-21-23 | 4 - 5x; last: at Robert Morris#, 2-11-22 |
| Steals | 3 - 2x; last: at Colorado State*, 1-18-23 | 4 - 7x; last: vs. IUPUI#, 3-1-22 |
| Blocked Shots | 2 vs. UC San Diego, 12-20-22 | 2 - 5x; last: vs. UC San Diego, 12-20-22 |
| Minutes | 29:45 at Colorado State*, 1-18-23 | 48:09 at Milwaukee#, 2-20-21 |
| 20+ Scoring Games | | 3 times (1-2) |
| 10+ Scoring Games | 5 times (4-1) | 38 times (21-17) |
| 10+ Rebounding Games | | 5 times (0-5) |
| Double-Doubles | | 4 times (0-4) |

#4 • JARED BARNETT

| Season | Career |
|--------------------------------|---|
| 3 vs. Occidental, 12-2-22 | 3 vs. Occidental, 12-2-22 |
| 2 vs. Occidental, 12-2-22 | 2 vs. Occidental, 12-2-22 |
| 2 vs. Kennesaw State, 12-12-22 | vs. Kennesaw State, 12-12-22 |
| 1 vs. Occidental, 12-2-22 | 1 - 6x; last: vs. Occidental, 12-2-22 |
| | |
| 11:13 vs. Occidental, 12-2-22 | 11:13 vs. Occidental, 12-2-22 |
| | 3 vs. Occidental, 12-2-22 2 vs. Occidental, 12-2-22 2 vs. Kennesaw State, 12-12-22 1 vs. Occidental, 12-2-22 |

#5 • LAMONT BUTLER

| | Season | Career |
|-------------------|---------------------------------------|---------------------------------------|
| Points | 23 at Wyoming* (1-7-23) | 23 at Wyoming* (1-7-23) |
| Rebounds | 4 - 2x; last: vs. Occidental, 12-2-22 | 6 - 3x; last: vs. Creighton, 3-17-22 |
| Assists | 6 - 2x; last: at Stanford, 11-15-22 | 6 - 3x; last: at Stanford, 11-15-22 |
| Steals | 6 vs. Brigham Young, 11-11-22 | 6 vs. Brigham Young, 11-11-22 |
| Blocked Shots | 1 - 2x; last: vs. UC Irvine, 11-29-22 | 1 - 7x; last: vs. UC Irvine, 11-29-22 |
| Minutes | 33:51 at Colorado State*, 1-18-23 | 35:16 at San Jose State*, 2-9-22 |
| 20+ Scoring Games | 1 time (1-0) | 1 time (1-0) |
| 10+ Scoring Games | 8 times (7-1) | 20 times (16-4) |

#11 • DEMARSHAY JOHNSON JR.

| | Season | Career |
|-------------------|-------------------------------|-------------------------------|
| Points | 8 vs. Occidental, 12-2-22 | 8 vs. Occidental, 12-2-22 |
| Rebounds | 3 vs. Occidental, 12-2-22 | 3 vs. Occidental, 12-2-22 |
| Assists | 1 vs. Occidental, 12-2-22 | 1 vs. Occidental, 12-2-22 |
| Steals | | |
| Blocked Shots | 1 vs. Occidental, 12-2-22 | 1 vs. Occidental, 12-2-22 |
| Minutes | 13:54 vs. Occidental, 12-2-22 | 13:54 vs. Occidental, 12-2-22 |
| 10+ Scoring Games | · · | · |

#12 • DARRION TRAMMELL

| | Season | Career |
|-------------------|---|-------------------------------------|
| Points | 21 - 3x; last: at UNLV*, 12-31-22 | 39 vs. Abilene Christian+, 3-11-22 |
| Rebounds | 6 at UNLV*, 12-31-22 | 8 vs. Utah Valley+, 1-12-22 |
| Assists | 6 - 2x; last: at Colorado State* (1-18- | 23) 13 vs. Portland+, 12-30-20 |
| Steals | 4 at Stanford, 11-15-22 | 6 - 3x; last: at Stanford, 11-15-22 |
| Blocked Shots | 1 vs. Air Force*, 12-28-22 | 2 vs. CSUN+, 11-30-20 |
| Minutes | 35:46 vs. Troy (12-5-22) | 41 at Cal Baptist+, 1-17-22 |
| 20+ Scoring Games | 3 times (2-1) | 25 times (14-11) |
| 10+ Scoring Games | 10 times (8-2) | 59 times (40-19) |
| 10+ Assist Games | | 1 time (1-0) |
| Double-Doubles | | 1 time (1-0) |

#13 • JAEDON LeDEE

| Season | Career |
|--|--|
| 23 vs. Brigham Young, 11-11-22 | 23 vs. Brigham Young, 11-11-22 |
| 12 vs. UC San Diego, 12-20-22 | 12 vs. UC San Diego, 12-20-22 |
| 3 - 3x; last: vs. UC San Diego, 12-20-22 | 3 - 3x; last: vs. UC San Diego, 12-20-22 |
| 3 vs. Arizona, 11-22-22 | 3 - 2x; last: vs. Arizona, 11-22-22 |
| 1 - 4x; last: vs. New Mexico*, 1-14-23 | 4 vs. Purdue Fort Wayne@, 11-11-18 |
| 28:35 vs. Brigham Young, 11-11-22 | 24 vs. UC Irvine&, 11-21-19 |
| 1 time (1-0) | 2 times (1-1) |
| 4 times (4-0) | 12 times (8-4) |
| 1 time (1-0) | 1 time (1-0) |
| | 23 vs. Brigham Young, 11-11-22 12 vs. UC San Diego, 12-20-22 3 - 3x; last: vs. UC San Diego, 12-20-22 3 vs. Arizona, 11-22-22 1 - 4x; last: vs. New Mexico*, 1-14-23 28:35 vs. Brigham Young, 11-11-22 1 time (1-0) 4 times (4-0) |

#14 • CADE ALGER

| | Season | Career |
|-------------------|---------------------------------------|--|
| Points | 3 - 2x; last: vs. Occidental, 12-2-22 | 6 vs. Wyoming, 1-30-21 |
| Rebounds | 2 vs. Occidental, 12-2-22 | 2 - 2x; last: vs. Occidental, 12-2-22 |
| Assists | | |
| Steals | | 1 - 2x; last: vs. Long Beach State, 11-30-21 |
| Blocked Shots | | 1 vs. UNLV, 1-24-22 |
| Minutes | 5:08 vs. Occidental, 12-2-22 | 5:08 vs. Occidental, 12-2-22 |
| 10+ Scoring Games | | |

#20 • MATT BRADLEY

| | Season | Career |
|----------------------|--------------------------------------|--|
| Points | 27 vs. Air Force*, 12-28-22 | 30 at Wyoming*, (2-28-22) |
| Rebounds | 10 vs. Nevada*, 1-10-23 | 10 - 5x; last: vs. Nevada*, 1-10-23 |
| Assists | 8 vs. Occidental, 12-2-22 | 8 vs. Occidental, 12-2-22 |
| Steals | 3 - 2x; last: at UNLV*, 12-31-22 | 4 vs. Colorado~, 3-13-19 |
| Blocked Shots | 2 vs. UC San Diego, 12-20-22 | 2 - 3x; last: vs. UC San Diego, 12-20-22 |
| Minutes | 35:29 - 2x; last: at UNLV*, 12-31-22 | 42 vs. Washington~, 1-11-20 |
| 20+ Scoring Games | 3 times (2-1) | 38 times (21-17) |
| 10+ Scoring Games | 13 times (10-3) | 110 times (55-55) |
| 10+ Rebounding Games | 1 time (1-0) | 5 times (3-2) |
| Double-Doubles | 1 times (1-0) | 5 times (3-2) |

#21 • MILES BYRD

| | Season | Career |
|-------------------|--|--|
| Points | 8 vs. Occidental, 12-2-22 | 8 vs. Occidental, 12-2-22 |
| Rebounds | 1 - 2x; last: vs. UC San Diego, 12-20-22 | 1 - 2x; last: vs. UC San Diego, 12-20-22 |
| Assists | 6 vs. Occidental, 12-2-22 | 6 vs. Occidental, 12-2-22 |
| Steals | 1 - 2x; last: vs. Kennesaw St., 12-12-22 | 1 - 2x; last: vs. Kennesaw St., 12-12-2 |
| Blocked Shots | | |
| Minutes | 19:35 vs. Occidental, 12-2-22 | 19:35 vs. Occidental, 12-2-22 |
| 10+ Scoring Games | | |

#25 • ELIJAH SAUNDERS

| | Season | Career |
|-------------------|--|--|
| Points | 6 vs. Kennesaw State, 12-12-22 | 6 vs. Kennesaw State, 12-12-22 |
| Rebounds | 8 vs. Occidental, 12-2-22 | 8 vs. Occidental, 12-2-22 |
| Assists | 3 - 2x; last: vs. Kennesaw St., 12-12-22 | 3 - 2x; last: vs. Kennesaw St., 12-12-22 |
| Steals | | |
| Blocked Shots | 1 vs. Occidental, 12-2-22 | 1 vs. Occidental, 12-2-22 |
| Minutes | 24:58 vs. Occidental, 12-2-22 | 24:58 vs. Occidental, 12-2-22 |
| 10+ Scoring Games | | · |

^{* -} Mountain West game; ^ - Mountain West Tournament game; ~ - at California; # - at Oakland; @ - at Ohio State; + - at Seattle U; & - at TCU

SEASON/CAREER HIGHS

#31 • NATHAN MENSAH

| | Season | Career |
|----------------------|------------------------------------|--------------------------------|
| Points | 18 vs. UC Irvine, 11-29-22 | 19 vs. UC San Diego, 12-22-21 |
| Rebounds | 11 at UNLV*, 12-31-22 | 15 at Arizona State, 12-10-20 |
| Assists | 2 - 3x; last: vs. Nevada*, 1-10-23 | 4 vs. San Jose State*, 3-2-19 |
| Steals | 4 vs. Brigham Young, 11-11-22 | 5 vs. New Mexico*, 1-31-22 |
| Blocked Shots | 4 vs. Ohio State, 11-21-22 | 6 vs. Saint Mary's, 12-22-20 |
| Minutes | 30:38 vs. Troy (12-5-22) | 34:12 vs. Utah State*, 2-15-22 |
| 10+ Scoring Games | 4 times (4-0) | 31 times (27-5) |
| 10+ Rebounding Games | 2 time (2-0) | 17 times (15-2) |
| Double-Doubles | 1 time (1-0) | 7 times (6-1) |

#33 • AGUEK AROP

| | Season | Career |
|-------------------|----------------------------------|--|
| Points | 12 at UNLV*, 12-31-22 | 14, at Air Force*, 1-22-21 |
| Rebounds | 5 - 2x; last: at UNLV*, 12-31-22 | 8 - 3x; last: at Colorado State*, 2-4-22 |
| Assists | 4 vs. Saint Mary's, 12-10-22 2 | 4 vs. Saint Mary's, 12-10-22 |
| Steals | 3 at Stanford, 11-15-22 | 4 - 2x; last:: at UNLV*, 1-1-22 |
| Blocked Shots | 2 vs. San Jose State* (1-28-23) | 3 - 9x; last: vs. San Jose State*, 1-28-23 |
| Minutes | 28:09 vs. Arkansas, 11-23-22 | 30:34 vs. Creighton, 3-17-22 |
| 10+ Scoring Games | 1 time (1-0) | 6 times (5-1) |

^{* -} Mountain West game; ^ - Mountain West Tournament game

LARGEST SAN DIEGO STATE RUNS (runs of at least 10-0)

| | | | | | SDSU First | Opponent | SDSU | SDSU | SDSU | Орр. | Opp. | Орр. | San Diego State |
|---------|---------------------|------|---------|-------------|------------|-----------|-------|-------|-------|-------|-------|-------|--|
| Date | Opponent | Run | нт | ime Elapsed | Scored | Scored | FGM-A | 3FG-A | FTM-A | FGM-A | 3FG-A | FTM-A | Points By: |
| Nov. 7 | CAL STATE FULLERTON | 13-0 | 2nd | 3:43 | 18:44 | 15:01 | 5-8 | 2-3 | 1-2 | 0-3 | 0-3 | 0-0 | Butler 5, Johnson 3, Trammell 3, Bradley 2 |
| Nov. 11 | BRIGHAM YOUNG | 12-0 | 1st | 2:46 | 14:32 | 11:46 | 3-6 | 1-3 | 5-5 | 0-2 | 0-0 | 0-0 | Parrish 5, LeDee 4, Trammell 3 |
| Nov. 15 | at Stanford | 10-0 | 1 st | 1:56 | 14:22 | 12:26 | 3-3 | 3-3 | 1-1 | 0-5 | 0-0 | 0-0 | Parrish 4, Johnson 3, Butler 3 |
| Nov. 23 | #vs. Arkansas | 11-0 | 1 st | 5:03 | 9:47 | 5:44 | 3-5 | 0-1 | 5-7 | 0-6 | 0-3 | 0-0 | Bradley 4, LeDee 4, Butler 3 |
| Dec. 2 | OCCIDENTAL | 13-0 | 1st/2nd | 3:35 | 0:59/1st | 17:19/2nd | 5-8 | 3-3 | 0-0 | 0-5 | 0-1 | 0-0 | Bradley 6, Byrd 3, Johnson 2, Mensah 2 |
| Dec. 5 | TROY | 11-0 | 2nd | 6:14 | 10:24 | 4:10 | 4-8 | 2-3 | 1-1 | 0-9 | 0-1 | 0-0 | Butler 3, Seiko 3, Arop 2, Bradley 2, |
| | | | | | | | | | | | | | Trammell 1 |
| Dec. 12 | KENNESAW STATE | 11-0 | 1st | 3:30 | 11:03 | 7:33 | 4-9 | 1-7 | 2-2 | 0-5 | 0-2 | 0-0 | Butler 5, Bradley 2, Johnson 2, Mensah 2 |
| | | 10-0 | 2nd | 2:36 | 14:16 | 11:40 | 2-2 | 0-0 | 6-6 | 0-4 | 0-2 | 0-0 | LeDee 8, Trammell 2 |
| Dec. 20 | UC SAN DIEGO | 11-0 | 1st | 4:23 | 18:18 | 13:55 | 5-7 | 1-2 | 0-0 | 0-4 | 0-2 | 0-0 | Johnson 4, Buter 3, Bradley 2, Trammell 2 |
| Dec. 28 | *AIR FORCE | 13-0 | 1 st | 4:05 | 18:23 | 14:18 | 5-7 | 2-4 | 1-1 | 0-4 | 0-1 | 0-0 | Johnson 5, Bradley 3, Trammell 2, |
| | | | | | | | | | | | | | Mensah 2 |
| Jan. 10 | *NEVADA | 10-0 | 1 st | 3:27 | 19:35 | 16:08 | 4-7 | 2-4 | 0-0 | 0-4 | 0-2 | 0-0 | Johnson 5, Butler 3, Mensah 2 |
| Jan. 25 | *UTAH STATE | 18-0 | 1st | 6:00 | 12:47 | 6:47 | 6-10 | 4-5 | 2-2 | 0-8 | 0-8 | 0-0 | Seiko 12, Butler 2, LeDee 2, Mensah 2 |
| Jan. 28 | *SAN JOSE STATE | 11-0 | 1st/2nd | 6:05 | 4:15/1st | 18:10/2nd | 5-7 | 0-2 | 1-4 | 0-7 | 0-0 | 0-2 | Johnson 6, Bradley 2, Mensah 2, Arop 1 |
| | | 13-0 | 2nd | 4:21 | 5:06 | 0:45 | 3-4 | 3-3 | 4-4 | 0-5 | 0-3 | 0-1 | Butler 3, LeDee 3, Seiko 3, Arop 2, |
| | | | | | | | | | | | | | Johnson 2 |

Caps denotes home game. D - Game what was played during the day. # - Maui Jim Maui Invitational (Lahaina, Maui). @ - Jerry Colangelo Classic (Phoenix, Ariz.). * — Mountain West Game. + - Mountain West Men's Basketball Championship (Thomas & Mack Center; Las Vegas, Nevada).

MISCELLANEOUS STATISTICS

San Diego State's Record When...

| | 2022-23 | Dutcher | SDSU | |
|--|-------------|----------------|------------------|--|
| Category | Season | Era | Streak | Note |
| Home | 11-1 | 78-10 | Won 2 | SDSU is 34-2 in its last 36, 52-5 in its last 57 and 61-6 in its last 67 home games; 16-game homecourt win streak snapped vs. New Mexico (1-14-23) |
| Away | 5-0 | 36-21 | Won 7 | SDSU is 28-7 in its last 35 road games and 91-50 in its last 141 road games; Aztecs are 88-40 in last 128 road games vs. non-AP top 25 teams. |
| Neutral | 1-3 | 21-13 | Lost 3 | Aztecs have won 54 of the last 84 games at neutral sites (54-30); Won four of last nine meetings with AP Top 25 teams |
| Scoring First | 12-2 | 95-22 | Won 3 | SDSU is 212-56 in its last 268 games in which it has scored first. Last loss: vs. New Mexico (1-14-23) |
| Opponent Scores First | 5-2 | 41-22 | Won 4 | SDSU is 30-10 in its last 40 and 112-48 in its last 160 games in which the opponent has scored first |
| Leading at Half | 14-1 | 118-14 | Won 11 | SDSU is 49-3 in its last 52; 87-6 in its last 93 and 181-22 in its last 203 games when ahead at half; 145-9 in last 154 at home when leading at half |
| Trailing at Half | 3-2 | 16-27 | Won 1 | SDSU is 21-38 the last 59 times trailing at the half and 46-67 since the start of '10-11 |
| Tied at Half | 0-1 | 1-3 | Lost 1 | SDSU is 8-6 in last 14 games that have been tied at half |
| Leading with 5:00 Left | 13-1 | 123-9 | Won 10 | Won 376 of last 390; 164-game win streak snapped vs. Boise (2-27-16); Last loss before 164-game win streak: at WYO (1-9-10); 37-game streak snapped vs. Creighton (3-17-22) |
| Trailing with 5:00 Left | 4-3 | 10-32 | Won 1 | SDSU is 17-75 in its last 92; Last wins: at Colorado State (1-19-23), at Wyoming (1-7-23), vs. UC Irvine (11-29-22), vs. Brigham Young (11-11-22), vs. Fresno State (3-4-22) |
| Tied with 5:00 Left | | 3-3 | Lost 2 | SDSU is 6-6 in last 12 outings |
| In Overtime | 1-1 | 3-2 | Won 1 | SDSU is 24-4 in its last 28 in OT; Last loss: vs. Arkansas (11-23-22); Won last nine OT home games |
| SDSU Outrebounds Opp. | 14-1 | 99-11 | Won 9 | SDSU is 51-2 in its last 53; 68-3 in its last 71; 130-18 in its last 148 and 240-37 in its last 277 games |
| SDSU is Outrebounded | 3-3 | 31-33 | Won 1 | SDSU is 21-18 in its last 39 and 71-63 in its last 134 games when outrebounded; Last win: vs. San Jose State (1-28-23) |
| SDSU Commits Fewer TOs | 13-2 | 95-18 | Won 9 | SDSU is 67-12 in its last 79 and 140-25 in its last 165 when committing fewer turnovers. Last loss: vs. Arkansas (11-23-22) |
| Opp. Commits Fewer TOs | 3-1 | 29-22 | Won 3 | SDSU is 92-56 in its last 148 games when committing more turnovers; Last win: at Air Force (1-21-23) |
| SDSU More FT Attempts Opp. More FT Attempts | 14-1 3-3 | 89-8 43-31 | Won 12 Lost 1 | SDSU is 60-3 in its last 63 and 227-33 in its last 260 games in the category. Last loss: vs. Arizona (11-22-22) SDSU is 86-62 in its last 148 games in this category. Last win: at Wyoming (1-7-23) |
| Opp. More Fr Allempis | J-J | 43-31 | LUSI I | 3D3U IS 00-0Z III IIS 10SI 140 Yulies III IIIIS Culeyul Y. Lusi Wili. UI Wyuliiniig (1-7-Z3) |
| SDSU Shoots Better than Opp. | 13-1 | 114-8 | Won 10 | SDSU is 32-2 in last 34; 86-4 in last 90; 116-8 in last 124; 276-18 in last 294 with higher FG pct. Last loss: vs. Arkansas (11-23-22) |
| Opp. Shoots Better than SDSU | 4-3 | 21-36 | Won 2 | SDSU is 55-84 since the start of '10-11 when the opponent has a higher FG pct.; Last win: at Air Force (1-21-23) |
| SDSU Shoots 50% or Better | 7-0 | 50-1 | Won 38 | 70-game win streak snapped at California (12-8-18). Have won 94 straight at home when FG pct. >= 50.0 pct. (last loss: UNLY, 1-26-02) |
| SDSU Shoots Between 40-50% SDSU Shoots 40% or Less | 8-3 2-1 | 63-21 22-22 | Won 3 Won 2 | Since March 3, 2010, SDSU is 158-39 overall and 85-11 at home SDSU is 164-31 when shooting 38.9 pct. or better (since Jan. 31, 2015); SDSU is 124-8 since Feb. 22, 2012, at home, when shooting at least 38.9 pct. |
| 3D3U 3H00IS 40% 01 Less | Z-1 | ZL-LL | WUII Z | 30.5 I ST4-31 WHEN SHOUNING 30.7 PUT. OF DEFICE JUIL. 31, 2013), 3030 IS 124-0 SINCE FEB. 22, 2012, OF HOME SHOUNING OF HERS HOUSE |
| Opp. Shoots 50% or Better | 1-1 | 3-12 | Won 1 | Last win: at Wyoming (1-7-23) |
| Opp. Shoots Between 40-50% | 9-2 | 46-23 | Won 3 | Last loss; vs. New Mexico (1-14-23); Last win: vs. Utah State (1-25-23) |
| Opp. Shoots 40% or Less | 7-1 | 87-9 | Won 6 | SDSU is 65-6 in last 71; 296-39 in last 335 times the opponent has shot 40 pct. or less; Last loss: vs. Arkansas (11-23-22) |
| Opp. Shoots 35% or Less | 4-0 | 41-2 | Won 5 | Had won 35 straight until vs. Boise State (1-22-22); Prior last loss in the category was at CSU (2-25-17); SDSU 38-1 in last 39 gms. at Viejas dating back to 12-18-15 (GCU) |
| SDSU Bench Outscores Opp. | 13-3 | 86-21 | Won 3 | SDSU is 65-13 in its last 78 and 213-45 in this category since the beginning of the 2010-11 season; Aztecs are 181-41 in last 222 games |
| Opp. Bench Outscores SDSU | 3-1 | 46-22 | Won 3 | SDSU is 102-56 in this category since the beginning of the 2010-11 season |
| | | | | · · · · · · · · · · · · · · · · · · · |
| SDSU Scores Less Than 60 | | 2-16 | Lost 1 | SDSU is 25-44 in its last 69 games when scoring less than 60 points; Last win: vs. Fresno State (3-10-22), snapped 9-game losing streak |
| SDSU Scores At Least 60 & Less Than 70 | | 36-18 | Lost 1 | SDSU is 92-41 in its last 133 games. Last loss: vs.New Mexico (1-14-23); 69-4 since March 15, 2019 |
| SDSU Scores Between 70-79 SDSU Scores Between 80-89 | 7-2 7-0 | 50-7 33-3 | Won 6 Won 26 | SDSU is 52-7 in last 59, 139-15 in its last 154 when scoring 70-79; 31-game win streak snapped vs. Arizona (11-22-22); 51-3 at home in last 54 SDSU is 54-5 in its last 59 games when scoring between 80-89 points |
| SDSU Scores Between 90-99 | 1-0 | 14-0 | Won 29 | The Aztecs have won 29 straight games and are 39-2 since 1999-2000 when scoring 90+ points |
| SDSU Scores 100+ | | 1-0 | Won 27 | The Aztecs have won 27 straight games when reaching triple digits. SDSU is 4-0 in games where it has scored 100+ points since the 1999-2000 season. |
| | | | | |
| Opp. Scores Less Than 50 | 1-0 | 14-1 | Won 3 | SDSU is 18-1 in last 19; 67-4 in last 71 in this category (losses: at UW, 12-7-14; vs. Wyo., 3-14-15; Little Rock, 11-21-15; vs. Boise 1-22-22) |
| Opp. Scores Less Than 60 | 7-0 | 73-7 | Won 7 | SDSU is 82-7 in its last 89 games in the category; Last loss: vs. Boise State (3-12-22) SDSU is 137-4 the last 141 home games when holding the opponent to 60 points or less (last loss: vs. Boise State, 1-22-22) |
| Opp. Scores Between 50-59 | 5-0 | 56-5 | Won 5 | SDSU is 56-5 in its last 61 games and 96-13 in last 109 games in this category |
| Opp. Scores Between 60-69 | 5-1 | 41-9 | Won 3 | SDSU is 24-3 in last 27 games; 96-31 in the category since the start of 2010-11. |
| Opp. Scores Between 70-79 | 5-2 | 21-14 | Won 2 | SDSU is 37-35 in its last 72 games when allowing between 70-79 points |
| Opp. Scores Between 80-89 | 0-1 | 1-11 | Lost 5 | SDSU is 3-16 since the beginning of the 2010-11 season in this category. |
| Opp. Scores Between 90-99 Opp. Scores 100+ | | 0-3 | Lost 3 Lost 9 | SDSU snapped a 24-game losing streak in the category by winning at TCU (3-3-12) The Azters are 0-3 in this category since the 1999-2000 season. |
| opp. stores 100+ | | | LUSI 7 | nie Aziets uie v-3 in niis tuiegury sinte nie 1777-2000 Seuson. |
| Wearing Black | 4-1 | 44-27 | Won 4 | SDSU is 30-10 in last 40 and 87-58 in its last 145 in the black uniforms; Last worn at home: vs. Air Force (2-12-22) |
| Wearing Alternate Black (Red Writi | ing) 2-0 | 16-4 | Won 2 | Worn for first time of season at Colorado State (1-18-23) and again at Air Force (1-21-23), both wins |
| Wearing Red | 10.0 | 2-0 | Won 3 | Aztecs are 17-5 in their last 22 when wearing red since the start of 2010-11; Last worn: vs. Nevada (1-18-20) |
| Wearing White Wearing Retro White | 12-2 | 84-16 3-1 | Won 2 Won 2 | 55-7 in last 62; Last worn on the road at Stanford (11-15-22); Last neutral: vs. Arkansas (11-23-22); 15-game win streak ended vs. Utah State (3-7-20) Wore vs. USD and vs. No. 2/3 Kansas in 2015-16; vs. Alabama State, Wyoming, Air Force in 2016-17; vs. Georgia and California, USU, CSU in 2017-18 |
| Wearing Retro White Shorts | | 7-0 | Won 7 | Debuted vs. Colorado State (1-4-21) |
| Wearing Camouflage | | | Lost 1 | SDSU lost to No. 9/9 Syracuse (11-11-12) |
| Wearing Pewter Gray | | | Won 2 | Uniforms made its debut vs. USD (12-15-12); Also worn against UNLV (1-16-13), FS (2-9-13), BSU (3-13-13) |
| Wearing Turquoise | 1-1 | 6-1 | Lost 1 | Made its debut vs. Bakersfield (11-20-14); Also vs. SD Christian (11-18-15), vs. Savannah St. (11-28-16), vs. McNeese (11-17-17), vs. Jackson St. (11-27-18), |
| | | | | vs. Tennessee State (11-25-19), vs. UC Irvine (11-27-20), vs. UT Arlington (11-20-21), vs. UC Irvine (11-29-22). vs. Saint Mary's (12-10-22) |
| On Monday | 4-0 | 11-1 | Won 10 | Aztecs are 23-3 on Monday since the beginning of 2010-11. Last loss: vs. (1/1) Duke (11-19-18) |
| On Tuesday | 4-1 | 23-7 | Won 3 | SDSU is 55-14 in its last 69 games played on Tuesday. Last loss: vs. Arizona (11-22-22) |
| On Wednesday | 3-1 | 24-7 | Won 3 | SDSU is 39-11 in last 50 and 69-19 in its last 88 games played on Wednesday |
| On Thursday | | 17-3 | Lost 1 | Aztecs played just 42 Thursday games since the start of the 2010-11 season. |
| On Friday On Saturday | 2-0 4-2 | 16-5 38-20 | Won 4 Won 2 | SDSU is 38-10 in its last 48 games played on the day SDSU is 92-44 in its last 136 games played on Saturday. Seven-game win streak snapped vs. UNLY (2-22-20) |
| On Saturday On Sunday | 4-2 | 38-20 7-1 | Won 7 | The Azters have played only 28 Sunday games since the beginning of the 2010-11 campaign (20-8) |
| | | | | , - 3 |
| In November | 5-2 | 30-8 | Won 1 | SDSU is 64-17 in November since the beginning of the 2010-11 campaign |
| In December | 6-1 | 24-8 | Won 4 | The Azters are 68-17 in their last 85 games played in December. Last loss: vs. Saint Mary's (12-10-22) |
| In January | 6-1 | 34-13 | Won 4 | SDSU is 62-20 in last 82 and 78-24 in last 102 January games |
| In February In March | | 31-7 17-8 | Won 2 Lost 2 | SDSU is 58-20 in its last 78 games played during the month The Aztecs are 63-25 in their last 88 March games |
| | | • | 200. 2 | |