

SAN DIEGO STATE BASKETBALL

2017-18 MEN'S BASKETBALL GAME NOTES

Mike May, Senior Associate Athletics Director of Communications and Media Relations 🔶 E-Mail: mmay@mail.sdsu.edu 🔶 Office: 619.594.5547 🔶 Cell: 619.957.8372 Darin Wong, Assistant Athletics Director of Media Relations 🔶 E-Mail: dwong@mail.sdsu.edu 🔶 Office: 619.594.5548 🔶 Cell: 310.489.2378

GAME INFORMATION

Date / Time: Saturday, December 9 / 2 p.m. PT Site: Steve Fisher Court at Viejas Arena (12,414) / San Diego, Calif. Television: CBS Sports Network

Talent: Rich Waltz (play-by-play), Steve Lappas (analysis), Amanda Balionis (sideline)

SDSU Radio: 101.5 KGB, XTRA 1360, FOX Sports IE 1350

Talent: Ted Leitner (play-by-play): Jon Schaeffer (pre. half and post) Live Stats: GoAztecs.com

Series vs. California: San Diego State leads, 7-4

Streak: San Diego State, W4

at San Diego: San Diego State leads, 3-2

at Berkeley: Tied, 2-2

Neutral: San Diego State leads, 2-0

First Meeting: Jan. 15, 1940 - CAL, 36-34, at San Diego Last Meeting: Nov. 21, 2016 - SDSU, 77-65, at Sacramento

Dutcher vs. California: First Meeting

SCHEDULE / RESULTS

Date	SDSU	Opp.	Opponent (TV/Stream) Ti	ime / Result
N.2			UC San Diego - Exhibition	W, 98-79
N.10			San Diego Christian	W, 91-52
N.14			at Arizona State (Pac-12 Networks)	L, 68-90
N.17			McNeese (FOX Sports SD/Prime Ticket)	W, 83-52
N.20			Eastern Illinois (FOX Sports SD/Prime Ticket) W, 94-63
N.23			#vs. Sacramento State (ESPNU)	W, 89-52
N.24		/rv	#vs. Georgia (ESPN2)	W, 75-68
N.26			#vs. Washington State (ESPN2)	L, 86-93
N.30			at San Diego (FOX Sports West)	W, 66-57
D.3			Bradley (STADIUM on Facebook Watch)	W, 75-52
D.9	/rv		California (CBS Sports Network)	2 p.m. PT
D.21			Gonzaga (CBS Sports Network)	7 p.m. PT
D.27			*at Wyoming (ESPN3)	7 p.m. MT
D.30			*Utah State (ESPN3)	7 p.m. PT
J.2			*at Colorado State (CBS Sports Network)	7 p.m. MT
J.9			*San José State (CBS Sports Network)	8 p.m. PT
J.13			*at Boise State (ESPN2)	8 p.m. MT
J.17			*Fresno State (ESPNU/3)	8 p.m. PT
J.20			*at New Mexico (CBS Sports Network)	5 p.m. MT
J.24			*Colorado State (CBS Sports Network)	8 p.m. PT
J.27			*at UNLV (CBS Sports Network)	7 p.m. PT
F.3			*Air Force (espnu/3)	5 p.m. PT
F.6			*at Fresno State (CBS Sports Network)	8 p.m. PT
F.10			*at Nevada (ESPN2)	5 p.m. PT
F.14			*Wyoming (CBS Sports Network)	8 p.m. PT
F.17			*UNLV (CBS Sports Network)	1 p.m. PT
F.21			*at Air Force (CBS Sports Network)	7:30 p.m. MT
F.24			*at San José State (ESPNU/3)	7 p.m. PT
F.27			*Boise State (CBS Sports Network)	8 p.m. PT
M.3			*Nevada (CBS Sports Network)	7 p.m. PT
M.7-10	0		+at MW Championship (TBD)	TBD

- Wooden Legacy (Titan Gym; Fullerton, Calif.); * - Mountain West game; + - Mountain West Championship (Thomas & Mack Center; Las Vegas, Nev.)

GAME 10



[--/rv] SAN DIEGO STATE AZTECS Record: 7-2 (0-0 Mountain West) Head Coach: Brian Dutcher

Career Record: 7-2 (1st Season), Record at San Diego State: Same

CALIFORNIA GOLDEN BEARS

Record: 3-6 (0-0 Pac-12) Head Coach: Wyking Jones Career Record: 3-6 (1st Season), Record at California: Same

NEWS AND NOTES Through games of Wednesday, Dec. 6

- SDSU continues its three-game homestand when California visits for a Saturday afternoon contest at Viejas Arena. CBS Sports Network will have the game on television with Ted Leitner providing the details on radio (101.5 KGB, XTRA 1360, FOX Sports IE 1350).
- The Aztecs recently concluded a stretch where they played five games in 11 days vs. schools from five different conferences at three different venues, one of which was at home. SDSU escaped with a 4-1 record after dismissing previously 7-1 Bradley on Sunday afternoon, 75-52, at Viejas Arena.
- The win moved SDSU and head coach Brian Dutcher to 7-2 on the season, which matches the best nine-game start for a first-year Aztec coach in the 97-year history of the program. The legendary coaching duo of Don Delauer and Dick Mitchell led San Diego State to an identical 7-2 mark in their first season (1942-43) as co-head coaches.
- Redshirt freshman Jalen McDaniels recorded his first career double-double with game highs of 14 points (6-8 FG) and 12 rebounds vs. the Braves. The forward has two double-doubles in his first nine games of his career, which is the most by an Aztec freshman since Kawhi Leonard had three in his first nine outinas during the 2009-10 campaign.
- In addition to McDaniels, Jeremy Hemsley and Malik Pope both reached double figures in scoring vs. Bradley. Hemsley, starting his second straight game due to Trey Kell's ankle injury suffered vs. Washington State (Nov. 26), scored a season-high 13 points to ao with five rebounds and a game-high five assists. Pope, meanwhile, chipped in 13 points and six rebounds in 18 minutes. Eleven of Pope's points came in 13 second-half minutes.
- The game vs. Bradley marked the return of Max Montana. The junior forward played only four minutes in the first half, but his return was a welcomed sight after perhaps SDSU's top three-point shooter missed six consecutive games due to a hyperextended left knee suffered in the second half at Arizona State (second game of the season).
- SDSU, which is inchina closer to having all of its players available with the return of Montana, has won two straight games and six of its last seven. This week, the Aztecs are receiving votes in the USA Today Coaches Poll.
- San Diego State will have its third chance this season at earning a win over a Pac-12 school. The Aztecs have so far come up empty after injuries played a role in both losses. At ASU, SDSU lost Montana with 9:02 left in the game after he made four first-half threepointers and led by nine in the early moments of the second half. In the Wooden Legacy championship game vs. Washington State, which was the Aztecs' third in four games, San Diego State lost Pope in the first half (foot), but he ultimately returned and was credited with 14 first-half minutes. Pope did not return for the second half. Then with 6:38 left in the game and the Aztecs up by five. Kell went down with an ankle injury. When he returned with 3:58 to ao, SDSU was down by one and never recovered.
- San Diego State will look to improve upon its four-game series winning streak vs. California. This is the third straight season in which the schools have played. The teams met last season on a neutral court at Golden 1 Center in Sacramento and the Aztecs emerged with the 77-65 victory.
- SDSU has won in four different cities during its four-game run vs. the Golden Bears. The Aztecs' streak began in Berkeley in 2010 (W, 77-57), and moved to Viejas Arena in 2011, when they defeated the No. 24/23 Bears, 64-63. Prior to the date in Sacramento, the schools convened in 2015 in Las Vegas, where SDSU upset No. 14/13 California, 72-58.

HIGHEST SCORING AVERAGES

GETTING IN A DEFENSIVE STANCE

THREE-POINT ARC Below is a list of the lowest opponent field-Below is a list of the lowest opponent threegoal percentages in San Diego State Divipoint field-goal percentages in San Diego

State Division I history.

Below is a list of the top team scoring averages in San Diego State Division I history, which dates to the 1970-71 season.

Season (W-L)	Scoring Average	Season (W-L)	Opp. FG Pct.	Season (W-L)	Opp. 3FG Pct.
1970-71 (12-14)	86.9	2015-16 (28-10)	37.3	2013-14 (31-5)*	28.8
1971-72 (18-10)	81.5	2017-18 (7-2)	38.0	2017-18 (7-2)	29.2
2017-18 (7-2)	80.8	2014-15 (27-9)	38.4	2015-16 (28-10)	30.0
1978-79 (15-12)	80.7	2013-14 (31-5)*	38.6	2014-15 (27-9)	30.3
1984-85 (23-8)	80.42	2016-17 (19-14)	38.8	1989-90 (13-18)	31.0
1977-78 (19-9)	80.39	2012-13 (23-11)	39.3	1994-95 (11-17)	31.3

sion I history.

* SDSU reached NCAA Sweet 16

* SDSU reached NCAA Sweet 16

CLOSING OUT AT THE

vs. California Dec. 9, 2017	2017-18 Record	v] SDSU Aztecs d: 7-2; 0-0 MW Berths in Last 12 Years, 10-Time MW Champions	 The Azters have won at least 19 games 12 straight years, which is tied for the 10th-longest active streak in the nation. San Diego State has advanced to postseason play in 11 of the last 12 seasons (2006 NCAA, 2007-09 NIT, 2010-15 NCAA, 2016 NIT). Trends: Trends: SDSU is 10th nationally in winning percentage since the beginning of 2010-11, trailing Gonzaga, Wichita State, Kansas, Kentucky, Duke, Arizona, Louisville, North Carolina and Saint Mary's percent or better from the field.
vs. C Dec.	0	Devin Watson Guard, 6-1, 172, JrTR Oceanside, Calif. (San Francisco)	PPG RPG APG FG 3FG FT Wooden Legacy all-tourney 1,001 career points (accomplished vs 17-18 14.7 3.0 4.1 42.2 28.6 81.8 Bradley) 48 career double-figure scoring games, six this season. MW -<
	2	Adam Seiko Guard, 6-3, 195, FrHS Boston, Mass. (Sierra Canyon HS (Calif.))	PPG RPG APG FG 3FG FT Pronounced SAY-ko Redshirt candidate Three-star signee by Rivals 17-18
	3	Trey Kell Guard, 6-4, 216, Sr3L San Diego, Calif. (St. Augustine HS)	PPG RPG APG FG 3FG FT Preseason all-MW Wooden Legacy all-tourney Team co-captain 17-18 13.6 4.6 3.3 44.0 42.3 72.0 MW Career Highs: Points: 27 vs. Fresno State (1-19-16) <u>Rebounds</u> : 12 vs. Air Force (3-1-17) <u>Assists</u> : 7 - three times Points: 12 vs. Air Force (3-1-17) high 16 pts., 10 rebs. at ASU 14 pts., 7 asts. vs. EUU 19 pts., rebs., 3 ast., 4 stl. vs. Washington State DNP at San Diego (ankle). First game missed due to injury in his career DNP vs. Bradley.
TES	5	Jalen McDaniels Forward, 6-10, 195, FrRS Federal Way, Wash. (Federal Way HS)	PPG RPG APG FG 3FG FT Wooden Legacy honorable mention Named the preseason MW Co 17-18 5.0 5.3 0.4 45.7 1/7 66.7 MW Career Highs: Points: 14 vs. Bradley (12-3-17) <u>Rebounds</u> : 13 vs. Sacramento State (11-23-17) <u>Assists</u> : 2 - two times Points: 13 vs. Sacramento State (11-23-17) State 11 pts., 8 rebs. vs. Georgia 7.0 ppg, 7.3 rpg at Woode Legacy Career-high 14 pts., 12 rebs., career-high 2 ast. vs. Bradley
PLAYER NOTES	10	Max Montana Forward, 6-9, 210, Jr1L Calabasas, Calif. (Indiana)	PPG RPG APG FG 3FG FT Started 10 of 29 games last year, his first at SDSU 40 3FG in last 2: games played Min. 1 3FG in 24 of 32 games at SDSU Career-hig 17-18 8.0 2.0 0.3 43.8 38.5 5/6 MW Career Highs: Points: 21 vs. Boise State (3-9-17) Rebounds: 9 - two times Assists: 2 - four times 9 - two times, assists: 2 - four times
YER	11	Matt Mitchell Foward, 6-6, 230, FrHS Riverside, Calif. (Roosevelt HS)	PPG RPG APG FG 3FG FT 17-18 10.7 4.8 1.3 39.1 34.1 82.4 MW Career Highs: Points: 31 vs. Eastern Illinois (11-20-17) No. Career-high 31 pts. (was fourth most by Div. I freshman thi season) (10-14 FG, 7-11 3FG), 6 rebs., 3 ast. vs. E. Illinois 13 pts Visites: 9 vs. Wash. St. (11-26-17) vs. Georgia 12 pts., 9 rebs. vs. Washington State 12.0 ppg a Wooden Legacy 13 pts., (4-4 FG, 1-1 3FG) at USD. Wooden Legacy 13 pts., (4-4 FG, 1-1 3FG) at USD.
PLA	20	Jordan Schakel Guard, 6-6, 195, FrHS Torrance, Calif. (Bishop Montgomery HS)	PPG RPG APG FG 3FG FT 17-18 4.1 3.0 0.7 38.7 33.3 5/6 MW - - - - - - - Career Highs: Points: 8 vs. McNeese (11-17-17) Rebounds: 7 vs. Wash. St. (11-26-17) Assists: 2 vs. Wash. St. (11-26-17) 4 star signee by ESPN and Scout No 1.37 on the Rivals 150 at th time of his signing Won a school-record 118 games in his prep co reer at Bishop Montgomery Scored 1,607 points to rank 10th of BMHS Averaging 17.2 mins. and has 8 3FG in 9 games this sea son 5 pts., 4 rebs. vs. Sac St 3 pts., 3 rebs., 2 charges taken, 1 mins. vs. Georgia 6 pts., career-high 7 rebs., 2 ast. vs. Wash. St.
ΔTE	21	Malik Pope Forward, 6-10, 220, Sr3L Sacramento, Calif. (Laguna Creek HS)	PPG RPG APG FG 3FG FT Wooden Legacy honorable mention Team co-captain SDSU is 25 17-18 11.8 6.9 1.0 54.4 54.5 60.9 9 when he scores 10+ pts 33 career double-figure scoring games including a career-high 13 in '16-17 16 pts., 9 rebs. vs. McNeese. NW - 17 pts., 11 rebs. vs. ElU 9 pts., 7 rebs., 2 blks. vs. Georgia DN in 2d half vs. Washington State (foot) Career-high 4 blks., game high 9 rebs. at USD 13
ST	24	Nolan Narain Forward, 6-10, 226, So1L Hamilton, Ontario, Canada (La Lumiere School (Ind.))	PPG RPG APG FG 3FG FT One of six returners from last season Is a former 4-star high schoor player by Scout Averaging career highs across the board Aver aging 14.8 mins Has made 23 of 32 FGA this season 5.0 rebs: in last 3 games 7 pts. (3-3 FG) vs. EIU 8 pts., in career-high 2 mins. vs. Sacramento State CH 10 pts., 7 rebs. vs. Washingto State 4 rebs. at USD 9 pts., 4 rebs., 2 asts., 2 stls. vs. Bradley.
0 9	31	Montaque Gill-Caesar ^{Guard, 6-6, 216, Jr11} Vaughn, Ontario, Canada (Missouri)	PPG RPG APG FG 3FG FT Pronounced MON-take Played in 26 of 33 games last season 17-18 4.0 2.2 0.7 36.4 2/9 6/8 Started 2 games in his first season w/SDSU in 2016-17 Had games with at least 10+ pts. last season Has 17 career double-fig ure scoring games Played in 6 games this season 10.7 mgg thi year 9 pts., 5 rebs. vs. Sacramento State 2 pts., 2 rebs., 1 blk at San Diego 6 pts., 3 rebs. in 10 mins. vs. Bradley.
SAN DIEGO STAT	42	Jeremy Hemsley Guard, 6-3, 200, Jr21 Rancho Cucamonga, Calif. (Damien HS)	PPG RPG APG FG 3FG FT 17-18 8.2 2.8 3.0 38.1 14.3 69.7 MW
SAN	45	Kameron Rooks Center, 7-1, 266, SrTR San Marcos, Calif. (California)	PPG RPG APG FG 3FG FT Grad transfer from California Has 70 career blocked shots Has 4 career double-figure scoring games with 3 coming last year Is a career double-figure scoring games with 3 coming last year Is a career double-figure scoring games with 3 coming last year Is a career double-figure scoring games with 3 coming last year Is a career 54.0-percent shooter from the floor 6.1 rebs. last 7 games Cousi of former SDSU forward/MW champ JJ 0'Brien Son of the late Sea Rooks 6 pts., season-high 9 rebs. in 12 mins. vs. Sac State SH 6 pts 7 rebs., Q blks. at USD 4 pts., 5 rebs., 2 blks. vs. Bradley. red indicates probable starter, black indicates reserve, gold indicates inactive

SCHEDULE / RESULTS

Date	Opponent (Television/Stream)	Time/Result	Note
N.2	UC San Diego - Exhibition	W, 98-79	► SDSU shoots 60.7 percent from the floor; Six Aztecs reach double figures in scoring; SDSU commits only six turnovers
N.10	San Diego Christian	W, 91-52	▶ Pope: Game-high 20 points (9-11 FG); Hemsley: 10 points, game-high six assists; SDSU shoots 56.1 percent from floor
N.14	at Arizona State (Pac-12 Networks)	L, 68-90	SDSU rallies from 10-point first-half deficit to lead by six at halftime; ASU shoot 66.7 percent in the second half; Kell: 16 pts., 10 rebs.
N.17	McNeese (FOX Sports San Diego/Prime Ticket)	W, 83-52	► Aztecs lead at halftime, 46-19; SDSU shoots 49.3 percent for the game; Watson: 20 points, game-high eight assists, one turnover
N.20	Eastern Illinois (FOX Sports San Diego/Prime Ticket)	W, 94-63	▶ Mitchell scores 26 points in second half en route to 31 points (10-14 FG, 7-11 3FG); SDSU shoots 52.5 percent from floor (.520 3FG)
N.23	#vs. Sacramento State (ESPNU)	W, 89-52	▶ SDSU leads at halftime, 49-14, and by as many as 47 points; All 11 Aztecs scored; Watson: 12 pts.; McDaniels: Career-high 13 rebs.
N.24	#vs. [/rv] Georgia (ESPN2)	W, 75-68	► Aztecs rally from 12-point first-half deficit; Four players score at least 11 points; Last 5 minutes: SDSU 14, Georgia 7
N.26	#vs. Washington State (ESPN2)	L, 86-93	SDSU's 9-point 2nd-half lead gets erased; Pope misses 2nd half due to injury; Kell suffers 2nd-half injury w/SDSU up 5, returns down
N.30	at San Diego (FOX Sports West)	W, 66-57	Aztecs win without Trey Kell (ankle) and Max Montana (knee); Watson: season-high 26 pts., 5 stls.; USD: .377 FG, .233 3FG, 4-7 FT
D.3	Bradley (STADIUM on Facebook Watch)	W, 75-52	► SDSU forced Bradley into missing nine of its first 10 attempts from the field in building a 22-3 lead; McDaniels: 14 pts., 12 rebs.
D.9	California (CBS Sports Network)	2 p.m. PT	► Aztecs have won four straight in series, including last season in Sacramento; SDSU leads series, 7-4
D.21	Gonzaga (CBS Sports Network)	7 p.m. PT	► The conclusion of a home-and-home series that started last season; The teams have split the last two meetings
D.27	*at Wyoming (ESPN3)	7 p.m. MT	▶ First trip to Laramie since 2016; SDSU has won two straight and four of the last six at Arena-Auditorium
D.30	*Utah State (ESPN3)	7 p.m. PT	► Only meeting of the season; SDSU has won all four home games vs. USU in the Mountain West era
J.2	*at Colorado State (CBS Sports Network)	7 p.m. MT	► SDSU dropped a 56-55 decision last year at Moby Arena; Aztecs are 11-26 in Fort Collins and split last four
J.9	*San José State (CBS Sports Network)	8 p.m. PT	► The Aztecs have won five straight home games vs. SJSU; 18.7 avg. winning margin at home vs. SJSU in MW era
J.13	*at Boise State (ESPN2)	8 p.m. MT	▶ Teams have split six games inside Taco Bell Arena; SDSU lost, 78-68, last season in Boise
J.17	*Fresno State (ESPNU/3)	8 p.m. PT	► San Diego State has won six of the last seven home games vs. Fresno State, but lost last season at Viejas Arena, 63-55
J.20	*at New Mexico (CBS Sports Network)	5 p.m. MT	► SDSU has won two of the last three meetings at The Pit, but fell five points short in last year's season finale
J.24	*Colorado State (CBS Sports Network)	8 p.m. PT	► San Diego State has won 13 of the last 14 home games vs. the Rams, but lost last season, 78-77
J.27	*at UNLV (CBS Sports Network)	7 p.m. PT	► SDSU has won seven straight games vs. UNLV inside Thomas & Mack Center and won both games last year
F.3	*Air Force (espnu/3)	5 p.m. PT	► San Diego State has won 12 consecutive home games vs. Air Force; The Aztecs are 31-6 all-time vs. the Falcons at home
F.6	*at Fresno State (CBS Sports Network)	8 p.m. PT	► The Aztecs snapped a two-game road losing streak at Fresno State last year; SDSU has won five of last seven at FS
F.10	*at Nevada (ESPN2)	5 p.m. PT	► SDSU has won three of the last four games at Nevada; The Aztecs are 5-3 all-time vs. the Wolf Pack in Reno
F.14	*Wyoming (CBS Sports Network)	8 p.m. PT	► San Diego State has won nine straight vs. Wyoming inside Viejas Arena; SDSU is 25-11 all-time vs. the Cowboys at home
E.17	*UNLV (CBS Sports Network)	1 p.m. PT	► SDSU has won four home games in a row and eight of the last nine vs. UNLV; SDSU is 15-12 vs. UNLV at home
F.21	*at Air Force (CBS Sports Network)	7:30 p.m. MT	► The Aztecs have won two of the last three games at Air Force and lost by three points a year ago
F.24	*at San José State (ESPNU/3)	7 p.m. PT	► SDSU has won three of the last four games at SJSU in the Mountain West era; SDSU lost last year, 76-71
F.27	*Boise State (CBS Sports Network)	8 p.m. PT	San Diego State will welcome Boise State to Viejas Arena for first time since Jan. 16, 2016; SDSU is 4-2 vs. Boise at home
M.3	*Nevada (CBS Sports Network)	7 p.m. PT	▶ Second time in four years SDSU will play Nevada on Senior Night; San Digeo State has won 12 straight Senior Night games
M.7-10	+at Mountain West Championship (TBD)	TBD	► San Diego State has reached the MW championship game seven of the last nine years
# Ma-	dan Lannas (Titan Cumu Fullentan Calif) * Ma		HW Champing the other of March Contant and Kampa March

- Wooden Legacy (Titan Gym; Fullerton, Calif.), * - Mountain West game, + - MW Championship (Thomas & Mack Center; Las Vegas, Nev.)

SERIES HISTORY VS. CALIFORNIA

San Diego State leads the all-time series, 7-4, and will be meeting California for the third straight season.

- SDSU has won four straight in the series, which is the longest winning streak by any team.
- The last two get-togethers have been on neutral courts, once in Las Vegas (2015) and last year in Sacramento.
- San Diego State has won four of the last five meetings, with two of those wins coming in San Diego (2006, 2011).
- The teams met three straight years in the 1940s (1940, 1941, 42) with the Aztecs taking two games.
- In SDSU's four most recent victories (2006, 2010, 2011, 2015, 2016), the Aztecs have won by an average of 11.8 points.

SDSU VS. THE PAC-12

San Diego State is 16-9 in its last 25 vs. current members of the Pac-12 Conference and 17-10 since the start of the 2009-10 season.

- San Diego State has gone 12-10 vs. teams in the Pac-12 Conference at <u>game time</u> since the start of the 2009-10 campaign.
- Last season, SDSU split two games vs. the league, defeating California in Sacramento, 77-65, before falling to Arizona State.

This season, the Aztecs are 0-2 vs. the league. SDSU fell to now-No. 16/17 Arizona State on the road and played without Max Montana for the final nine minutes after he suffered a knee injury. In the first half of that game, he hit four three-pointers to help the Aztecs take a six-point lead at halftime. San Diego State also dropped a decision to Washington State, in what was SDSU's third game in four days. The Cougars were 5-0 at game time and Malik Pope was limited to just 14 first-half minutes due to injury and did not see the floor in the second half. SDSU was also ahead by five points with 6:38 left in the second half when Trey Kell went down with an ankle injury. By the time the senior returned, the Aztecs were down one with 3:58 to go and could not rally for the victory.

WATSON REACHES 1,000

Devin Watson scored his 1,000th career point vs. Bradley. The junior guard entered the game with 992 career points and finished the Mountain West-Missouri Valley Challenge game with nine. Watson arrived at SDSU from San Francisco with 869 points in 61 games.

CRASHING THE BOARDS

Jalen McDaniels' 13-rebound effort vs. Sacramento State occurred in the freshman's fifth game of his career. It marked the fastest double-figure rebounding performance to start a career since Skylar Spencer accomplished the feat in his fifth game in 2012-13.
 McDaniels' two double-digit rebounding efforts in his first nine games of his career is the best performance by a freshman since Kawhi Leonard had three in his first nine games back in 2009-10.

MEDIA RELATIONS

MEDIA RELATIONS OFFICE

Fowler Athletics Center 5302 55th Street, Suite 3014 San Diego, CA 92182

- Office: 619.594.5547
- Fax: 619.582.6541

MIKE MAY

Senior Associate A.D. of Communications and Media Relations

- Coach Dutcher Interviews
- E-Mail: mmay@mail.sdsu.edu
 Office: 619.594.5547
- Cell: 619.957.8372
- Cen. 017.73/.03/

DARIN WONG

- Assistant A.D. Media Relations
- Student-Athlete Interviews
- E-Mail: dwong@mail.sdsu.edu
 Office: 619.594.5547
- Cell: 310.489.2378
- Twitter: @dwong_

STAY CONNECTED

- Athletics Website: goaztecs.com
- Twitter: @GoAztecs / @Aztec_MBB
- Facebook: facebook.com/goaztecs
- Instagram: @goaztecs / @aztec_mbb
- YouTube: youtube.com/goaztecscom

SERIES HISTORY VS. CALIFORNIA

SAN DIEGO STATE LEADS, 7-4

Home:	3-2,	Away	: 2-2,	Neutra	: 2-0
-------	------	------	--------	--------	-------

Date	Location		Score
J.15.40	San Diego (AG)	L	34-36
J.4.41	Berkeley	W	29-28
J.12.42	San Diego (AG)	W	27-26
D.11.04	San Diego (SL) (CA)	L	57-60
D.6.05	Berkeley	L	64-82
N.18.06	San Diego (CA)	W	86-79
N.24.07	Berkeley (d)	L	69-77
D.8.10	Berkeley	W	77-57
D.4.11	San Diego (VA) (d) (24/23)	W	64-63
N.26.15	N-Las Vegas (LI) (14/13)	W	72-58
N.21.16	N-Sacramento	W	77-65
AC Artes Cu	m CA Cax Arong VA Visias Arong	d Day	Camo N

AG - Aztec Gym, CA - Cox Arena, VA - Viejas Arena, d - Day Game, N -Neutral Site, SL - San Diego SLAM, LI - Las Vegas Invitational, (#/#) - Opponent National Ranking

CASHING IN

The Aztecs are shooting 72.8 percent from the free-throw line, which would tie the Division I school record with the 2005-06 team.

SDSU is 158-for-217 from the line compared to its foe's effort of 91-for-125.

LOTS OF HEAD SHAKING

SDSU has made its living on the defensive end and this season the Aztecs have left their opponents shaking their heads after shots. San Diego State is limiting its foes to 38.0-percent shooting. That type of effort would rank second in SDSU Division I history, just ahead of the 2014-15 squad (.384).

The Aztecs are holding opponents to 29.2-percent shooting from three-point distance. That ranks second in Division I school history, behind the 2013-14 team (.288) and ahead of the 2015-16 squad (.300).

THREE AMIGOS

Devin Watson's 26-point, 5-steal effort at San Diego put him in a select group in recent SDSU history. The junior joined Jason Richey (Dec. 3, 1996) and Jamaal Franklin (Dec. 30, 2011) as the only players to put up a line of at least 25 points and five steals in a single game.

At the end of the night in Linda Vista, Watson was the ninth Division I player to accomplish the feat this season.

QUICKER TEMPO

San Diego State ranks 51st nationally in adjusted tempo, according to KenPom.com (through Dec. 3). That number is a huge improvement over the last several seasons when the Aztecs ranked 309th last year (2016-17) and 321st the season before (2015-16). Since 2007-08, SDSU's average ranking in adjusted tempo has been 263rd nationally.

PART OF THE LEGACY

Devin Watson and Trey Kell etched their names in the Wooden Legacy record book with their all-tournament team appointment. Watson in three games averaged a team-best 17.0 points, while adding 3.0 rebounds, 4.0 assists and 1.3 steals. Kell, meanwhile, averaged 14.3 points, 4.7 rebounds, 3.3 assists and 1.7 steals. Combined, they were 20-for-26 from the free-throw line.

Jalen McDaniels (7.0 ppg, 7.3 rpg), Matt Mitchell (12.0 ppg, 4.7 rpg) and Malik Pope (6.7 ppg, 4.3 rpg) were named to the Wooden Legacy honorable mention list.

QUIETING UGA

SDSU defeated Georgia in the semifinals of the Wooden Legacy and in the process, picked up its first win over a current SEC school since Dec. 21, 1985, when it beat Florida in Las Vegas.

San Diego State rallied from a 12-point first-half deficit to earn the hard-fought 75-68 victory 18 hours after beating Sacramento State.

The win marked the Aztecs' third vs. a current SEC school. They also defeated Missouri in San Diego on Dec. 21, 1978.

TOURNAMENT SUCCESS

San Diego State, which won the 2016 Hawaiian Airlines Diamond Head Classic last season, has experienced success in 8-team tournament events. SDSU is 15-3 in those type of events since the start of the 2008-09 campaign after going 2-1 at the Wooden Legacy.

During the current run, Aztecs have made the championship game all six times, winning the 2009 Great Alaska Shootout, the 2013 Wooden Legacy and the 2016 Diamond Head Classic. SDSU fell short in the 2012 Diamond Head Classic, the 2014 Maui Invitational and the 2017 Wooden Legacy.

Next season, the Aztecs will be part of the 2018 Maui Invitational field that includes Arizona, Auburn, Duke, Gonzaga, Illinois, Iowa State and Xavier.

NEW TO YOU, BUT NOT TO SDSU

Although new to head coaching at SDSU, Brian Dutcher is no stranger to the university or the program. The 19th-year Aztec coach experienced 386 victories and 10 Mountain West titles while atop Montezuma Mesa in the 18 seasons with Steve Fisher at the wheel.
 In those 18 years, Dutcher also helped the Aztecs to 13 postseason tournaments, including eight NCAA appearances and a pair of Sweet 16 berths (2011, 2014).

OPTIONS GALORE

The SDSU roster features versatility and it has given Brian Dutcher options when it comes to his starting lineup. Including the exhibition game, Dutcher used three different lineups in as many outings to begin his coaching career. The constants have been Trey Kell, Malik Pope, Kameron Rooks and Devin Watson. For the fourth slot, Dutcher went with Max Montana (UC San Diego - exhibition), Matt Mitchell (San Diego Christian) and Jeremy Hemsley (at Arizona State).

With Montana out with an injury, Dutcher repeated a starting unit for the first time, in the third game of the regular season vs. McNeese, when he went with Kell, Pope, Rooks, Watson and Mitchell, which was the same lineup he used in the opener vs. San Diego Christian. It was also the lineup he went with vs. Eastern Illinois and all three games at the Wooden Legacy.

• With Kell out due to injury at San Diego vs. Bradley, Dutcher elected to go with the ASU lineup, which included Hemsley.

ALL-AROUND PERFORMANCE

Jeremy Hemsley turned in 10 points, six assists and three steals, while committing just one turnover in 22 minutes vs. San Diego Christian. He is the 11th Aztec to have at least that stat line in a game since at least 1996-97, and the first to do so since Chase Tapley vs. Bryant on Nov. 11, 2011.

He is the second Aztec to accomplish the feat while playing less than 30 minutes, joining Chad Nelson, who did it on Jan. 25, 1997, in 25 minutes vs. Hawai'i.

STAR-STUDDED COMPANY

Matt Mitchell received the starting nod for Brian Dutcher, making him the first true freshman since Jeremy Hemsley to start in their debut. Hemsley was later named Mountain West Freshman of the Year and is a two-time all-conference selection. Prior to Hemsley, Trey Kell earned the nod in his first game at SDSU and has become a two-time all-MW performer.

Mitchell is just the 15th freshman to start a season-opening game with Dutcher on the bench, dating back to the 1988-89 campaign, and the 10th while Dutcher has been at SDSU. The others are Juwan Howard, Jalen Rose, Chris Webber, Jerod Ward, Albert White, Bradley Jackson, Steve Sir, Brandon Heath, Richie Williams, D.J. Gay, Tim Shelton, Kawhi Leonard, Kell and Hemsley.

HEMSLEY CLOSING IN ON A GRAND

• Jeremy Hemsley is quickly closing in on 1,000 points for his career. In 78 career games, the junior has scored 929 points. Once he hits the milestone, he will be the 32nd member of the Aztecs' 1,000-point club and the first since Trey Kell accomplished the feat on Feb. 12, 2017.

HIGH-END EXPERIENCE

The Aztecs welcomed six new players to the roster, but two came loaded with high-level experience in Devin Watson and Kameron Rooks. The childhood friends from North San Diego County transferred to SDSU from a pair of Bay Area schools (Watson - San Francisco; Rooks - California).

Watson brought 61 career games, including 47 starts, with him to the table, while Rooks saw action in 83 games (20 starts) and played in the NCAA tournament (2016) and the NIT (2017).

POINTS ON POINTS ON POINTS

San Diego State scored 98 points in the exhibition vs. UC San Diego. The Aztecs scored more than that just once last season (100 vs. Savannah State on Nov. 28). Outside of that, SDSU scored more than 80 points just three other times (San Diego Christian, vs. Tulsa, vs. Boise State) in 2016-17.

• In the opener vs. San Diego Christian, the Aztecs closed in on 100, but fell nine points short.

Against McNeese, SDSU turned in 83 points on 49.3 percent shooting, but then followed it with 94 points vs. Eastern Illinois and an 89-point performance vs. Sacramento State.

More recently, the Aztecs put up 86 vs. Washington State and 75 vs. Bradley.

The last three seasons, the Aztecs have averaged 61.8 points per game in 2014-15, 68.6 in 2015-16, and 68.5 in 2016-17.

The school record for points per game for an entire season is 86.9, which occurred in SDSU's first season as a Division I member (1970-71). San Diego State is currently averaging 80.8 points.

AZTEC STAPLE: DEFENSE

• The Aztecs have been one of the elite defensive teams in the nation over the last few seasons and this year they returned six letterwinners off a team that finished eighth in the nation in field-goal percentage defense and 15th in scoring defense. Both were tops in the MW.

 According to KenPom.com, SDSU ranks 30th defensive adjusted efficiency and 37th in defensive effective field-goal percentage (through Dec. 3 games).

= 2013-14 ranks: 2nd in scoring defense, 6th in scoring margin, 8th in field-goal percentage defense.

= 2014-15 ranks: 2nd in scoring defense, 7th in field-goal percentage defense, 24th in blocked shots.

• 2015-16 ranks: 1st in field-goal percentage defense, 3rd in scoring defense, 10th in blocked shots.

= 2016-17 ranks: 8th in field-goal percentage defense, 15th in scoring defense, 34th in blocked shots.

TOUGH OUT AT HOME

SDSU has been one of the hardest teams to beat at home since the start of the 2005-06 campaign.

BEST HOME RECORDS, SINCE START OF 2005-06 (through Dec. 6)

Rk.	Team	W	L	Pct.
1.	Kansas	205	11	94.9
2.	Duke	191	15	92.7
3.	Gonzaga	170	17	90.9
4.	Kentucky	192	23	89.3
5.	Belmont	141	17	89.2
6.	Brigham Young	177	22	88.9
7.	Stephen F. Austin	162	21	88.5
8.	Michigan State	176	24	88.0
9.	VCU	167	23	87.9
10.	San Diego State	173	24	87.8

TOUGH AWAY FROM HOME

SDSU is 93-49 (65.5 percent) in road/neutral games since March 6, 2010, which is the ninth-best winning percentage nationally.

BEST ROAD/NEUTRAL RECORDS, SINCE MARCH 6, 2010 (through Dec. 6)

Rk.	Team	W	L	Pct.
1.	Gonzaga	114	33	77.6
2.	Wichita State	106	36	74.6
3.	Kansas	108	41	72.5
4.	Duke	109	43	71.7
5.	Kentucky	104	46	69.3
6.	Villanova	95	47	66.9

AMONG THE BEST

BEST FOOTBALL AND MEN'S BASKETBALL WINNING PERCENT-AGE SINCE THE BEGINNING OF THE 2010-11 ACADEMIC YEAR (through Dec. 2)

Rk.	Team	W	L	Pct.
1.	Ohio State	277	88	75.9
2.	Louisville	271	90	75.1
3.	Wisconsin	275	96	74.1
4.	San Diego State	267	94	74.0
5.	Oregon	272	98	73.5
6.	Arizona	263	102	72.1
7.	Michigan State	263	103	71.9
8.	Duke	262	103	71.8
9.	North Carolina	267	107	71.4
10.	Kentucky	260	110	70.3

BEST MEN'S BASKETBALL WINNING PERCENTAGE SINCE THE BEGINNING OF THE 2010-11 SEASON (through Dec. 6)

Rk.	Team	W	L	Pct.
1.	Gonzaga	219	42	83.9
2.	Wichita State	215	44	83.0
3.	Kansas	221	46	82.8
4.	Kentucky	221	51	81.3
5.	Duke	214	51	80.8
6.	Arizona	210	54	79.5
7.	Louisville	201	59	77.3
8.	North Carolina	211	62	77.3
9.	Saint Mary's	189	57	76.8
10.	San Diego State	195	62	75.9

PRESEASON MOUNTAIN WEST POLL

Rk.	Team	Points	1P Votes
1.	Nevada	257	19
2.	San Diego State	229	2
3.	Boise State	211	2
4.	Fresno State	188	
5.	Colorado State	154	
6.	UNLV	138	1
7.	Wyoming	133	
8.	Utah State	102	
9.	New Mexico	93	
10.	San José State	41	
11.	Air Force	38	

All-MW Team

Trey Kell, Sr., G, San Diego State
Chandler Hutchison, Sr., G, Boise State
Jordan Caroline, Jr., G/F, Nevada
Koby McEwen, So., G, Utah State
Justin James, Jr., G, Wyoming

Player of the Year: Chandler Hutchison, Sr., G, Boise State Freshman of the Year: Brandon McCoy, F, UNLV Newcomer of the Year: Caleb Martin, Jr., F, Nevada

QUICK FACTS

GENERAL

Location	. San Diego, Calif., 92182
Founded	
Enrollment	
Nickname	Aztecs
Colors	Scarlet and Black
PMS Color	
Arena	Viejas Arena at Aztec Bowl
Opened	
Capacity	
Affiliation	
Conference	
President	
Athletics Director	
Alma Mater (Year)	Mississippi State (1992)
Athletic Department Phone	
Ticket Office Phone	

HISTORY

Instant	
Seasons of Basketball (Entering 2017-18)	97th
First Season of Basketball	1921-22
All-Time Record (Entering 2017-18)	1,442-1,101-1
NCAA Tournament Appearances	
Seasons of Div. I Basketball (Entering 2017-18)	
First Season of Div. I Basketball	
All-Time Div. I Record (Entering 2017-18)	754-656
NCAA Div. I Tournament Appearances	
Last NCAA Appearance	2015
NIT Appearances	
Last NIT Appearance	

MEDIA RELATIONS

Sr. Assoc. AD/Communications & Media	Relations Mike May
May Cell Phone	
May E-mail	mmay@mail.sdsu.edu
Asst. AD/Media Relations	Darin Wong
Wong Cell Phone	
Wong E-mail	dwong@mail.sdsu.edu
SID Mailing Address	Aztec Media Relations
-	Fowler Athletics Center
	. 5302 55th Street, Suite 3014
	San Diego State University
	San Diego, CA 92182
SID Main Office Number	
SID Fax Number	619-582-6541

7.	North Carolina	107	53	66.9
8.	Arizona	94	47	66.7
9.	San Diego State	93	49	65.5
10.	Saint Mary's	77	42	64.7

Included in that stretch are victories at Kansas, at Arizona, at Gonzaga, at New Mexico (four times), at UNLV (nine times), at California, at Utah State (twice), at Utah and at USC. Also included are neutral court victories over UCLA, California (twice), Marquette, Creighton, Georgia, New Mexico, BYU (twice), Oklahoma, Pittsburgh and St. John's.

STREAKING THROUGH CALIFORNIA

SDSU had won 47 straight games vs. teams from the state of California, a streak that dated to Dec. 2, 2009, before falling at Fresno State, 59-57, on Jan. 3, 2015.

The Aztecs are now 65-6 in their last 71 vs. California schools and 53-1 in their last 54 vs. non-league California teams (53-0 in last 53 in games played indoors).

San Diego State has also beaten seven Pac-12 schools during this remarkable run.

The 47-game winning streak vs. California schools was the longest active streak in the country ahead of second-place BYU (22 straight vs. Colorado teams) and Pittsburgh (22 straight vs. Pennsylvania teams).

NICE RUN

San Diego State is a member of the California State University system and it had won 22 straight home games against CSU schools dating to the 2000-01 campaign. The streak ended on Feb. 22, 2017, when Fresno State earned a 63-55 victory. Prior to the defeat, the Aztecs' last loss to a Cal State school at home happened back on Jan. 5, 2000, against Cal State Fullerton.

SDSU has also won 22 consecutive non-conference games vs. its fellow CSU institutions. The Aztecs have not suffered a loss since Nov. 27, 2000, at Fresno State (WAC).

PRETTY GOOD WHEN LOW ON TIME

The Aztecs have been good at preparing when short on time. When there is less than 24 hours to prepare, SDSU is 18-2 in its last 20 regular-season tries.

ATOP THE MOUNTAIN

Since the beginning of the Mountain West in 1999-00, San Diego State has the most men's basketball championships than any other current member of the league, which is a remarkable feat considering the Aztecs went 0-14 in league play the first season (1999-2000) and 4-10 the second year (2000-01). Here is the list of current Mountain West schools with their regular-season championships (includes ties) and tournament championships: 1. San Diego State 10, 2. New Mexico 8, t-3. UNLV 3, t-3. Wyoming 3, 5. Nevada 2, t-6. Air Force 1, t-6. Colorado State 1, t-6. Boise State 1, t-6. Fresno State 1.

MOUNTAIN WEST RECORDS (through 2016-17), SINCE 2010-11 SEASON (includes MW Championship)

Rk.	Team	W	L	Pct.	RS Championships	Tourney Championships
1.	San Diego State	102	36	73.9	5	1
2.	New Mexico	83	49	62.9	2	3
3.	Colorado State	76	56	57.6	0	0
4.	Boise State	61	50	55.0	1	0
5.	Fresno State	53	44	54.6	0	1
6.	UNLV	67	65	50.8	0	0
7.	Nevada	46	50	47.9	1	1
8.	Utah State	35	44	44.3	0	0
9.	Wyoming	52	76	40.6	0	1
10.	Air Force	40	87	31.5	0	0
11.	San José State	12	63	16.0	0	0

AZTECS PICKED SECOND IN MW PRESEASON POLL

SDSU was picked to finish second in the Mountain West media poll. It marked the 13th consecutive year in which San Diego State was picked to finish in the top four of the MW preseason poll and the fourth year in a row that it has been selected either first or second.
 SDSU earned 229 points and two first-place votes and trailed only Nevada (257 points; 19 first-place votes). The Aztecs, however, were ahead of third-place Boise State (211; 2), fourth-place Fresno State (188) and fifth-place Colorado State (154). The remaining first-place tally went to UNLV, which was predicted to finish in sixth (138). The rest of the poll: Wyoming (7th; 133), Utah State (8th; 102), New Mexico (9th; 93), San José State (10th; 41), Air Force (11th; 38).

KELL NAMED PRESEASON ALL-MW

Trey Kell was named a preseason all-Mountain West selection at the conference's media summit in Las Vegas in October. With the recognition, he became just the third Aztec to be named to the preseason team multiple times in MW history, joining Brandon Heath (2005-06, 2006-07) and Winston Shepard (2014-15, 2015-16).

SDSU BROADCAST ROSTER

California at [--/rv] San Diego State | Steve Fisher Court at Viejas Arena | December 9, 2017



0 DEVIN WATSON

Guard 6-1, 172, Junior-TR Oceanside, Calif. San Francisco

#4

#11


PPG: 14.7 RPG: 3.0 APG: 4.1 FG%: 42.2 3FG: 28.6 FT%: 81.8



2 **ADAM SEIKO**

Guard 6-3, 195, Freshman-HS Boston, Mass. Sierra Canyon High (Calif.)

PPG: RPG: -- APG -- <u>3FG</u>: -- <u>FT%</u>: FG%:



#3 TREY KELL

Guard 6-4, 216, Senior-3L San Diego, Calif. St. Augustine High

PPG: 13.6 RPG: 4.6 APG: 3.3 F6%: 44.0 3FG: 42.3 FT%: 72.0



MICHAEL SOHIKISH Guard 5-9, 160, Junior-HS San Diego, Calif. University City High

PPG: 1.0 RPG: 0.3 APG: 0.2 FG%: 2/4 3FG: 0/1 FT%: 2/4




JALEN MCDANIELS Forward 6-10, 195, Freshman-RS Federal Way, Wash. Federal Way High

PPG: 5.0 RPG: 5.3 APG: 0.4 FG%: 45.7 3FG: 1/7 FT%: 66.7



#10 MAX MONTANA Forward 6-9, 210, Junior-1L

Calabasas, Calif. Indiana PPG: 8.0 RPG: 2.0 APG: 0.3 FG%: 43.8 3FG: 38.5 FT%: 5/6



MATT MITCHELL Forward 6-6, 230, Freshman-HS Riverside, Calif. **Roosevelt High**

10.7 <u>RPG</u>: 4.8 <u>APG</u>: 1.3 PPG: FG%: 39.1 3FG: 34.1 FT%: 82.4



JORDAN SCHAKEL Guard 6-6, 195, Freshman-HS Torrance, Calif. **Bishop Montgomery High**

20

PPG:

4.1 RPG: 3.0 APG: 0.7 FG%: 38.7 3FG: 33.3 FT%: 5/6



21 MALIK POPE
Forward
6-10, 220, Senior-3L
Sacramento, Calif.
Laguna Creek High

11.8 <u>RPG</u>: 6.9 <u>APG</u>: 1.0 PPG: FG%: 54.4 3FG: 54.5 FT%: 60.9



24 **NOLAN NARAIN** Forward 6-10, 226, Sophomore-1L Hamilton, Ontario, Canada La Lumiere School (Ind.)

5.8 <u>RPG</u>: 3.1 <u>APG</u>: PPG: 0.4 FG%: 71.9 3FG: 1/4 FT%: 5/9



31 **MONTAQUE GILL-CAESAR** Guard

6-6, 216, Junior-1L Vaughan, Ontario, Canada Huntington Prep (W.Va.)

4.0 RPG: 2.2 APG: 0.7 PPG: FG%: 36.4 <u>3FG</u>: 2/9 FT%: 6/8

42 JEREMY HEMSLEY Guard 6-3, 200, Junior-2L Rancho Cucamonga, Calif. Damien Hiah PPG:

8.2 RPG: 2.8 APG: 3.0 FG%: 38.1 3FG: 14.3 FT%: 69.7



45 **KAMERON ROOKS** Center 7-1, 266, Senior-TR San Marcos, Calif. California 4.0 RPG: 5.2 APG: 0.4 **PPG**·

FG%: 53.3 3FG: 0/0 FT%:

4/7



HEAD COACH BRIAN DUTCHER

- 1st season as head coach
- 19th year at SDSU
- 1989 NCAA champion
- 3 NCAA title game appearances
- 16 NCAA tournament appearances • 10-time Mountain West champion

2017-18 SAN DIEGO STATE ALPHABETICAL ROSTER

	Most Recent Div. I Season										
No.	Name	Pos.	Ht.	Wt.	Yr.	Exp.	PPG	RPG	APG	Hometown (High School/Previous School)	
31	Montaque Gill-Caesar	G	6-6	216	Jr.	1Ĺ	3.3	1.8	0.2	Vaughan, Ontrario, Canada (Huntington Prep (W.Va.)/Missouri)	
42	Jeremy Hemsley	G	6-3	200	Jr.	2L	12.9	2.4	2.1	Rancho Cucamonga, Calif. (Damien High)	
3	Trey Kell	G	6-4	216	Sr.	3L	13.2	4.9	2.9	San Diego, Calif. (St. Augustine High)	
5	Jalen McDaniels	F	6-10	195	Fr.	RS				Federal Way, Wash. (Federal Way High)	
11	Matt Mitchell	F	6-6	230	Fr.	HS				Riverside, Calif. (Roosevelt High)	
10	Max Montana	F	6-9	210	Jr.	1L	7.7	3.8	0.4	Calabasas, Calif. (Wilbraham & Monson Academy (Mass.)/Indiana)	
24	Nolan Narain	F	6-10	226	So.	1L	1.4	1.0	0.0	Hamilton, Ontario, Canada (La Lumiere School (Ind.))	
21	Malik Pope	F	6-10	220	Sr.	3L	11.0	6.1	1.5	Sacramento, Calif. (Laguna Creek High)	
45	Kameron Rooks	C	7-1	266	Sr.	TR	4.9	4.5	0.3	San Marcos, Calif. (Mission Hills High/California)	
20	Jordan Schakel	G	6-6	195	Fr.	HS				Torrance, Calif. (Bishop Montgomery High)	
2	Adam Seiko	G	6-3	195	Fr.	HS				Boston, Mass. (Sierra Canyon High (Calif.))	
4	Michael Sohikish	G	5-9	160	Jr.	HS				San Diego, Calif. (University City High)	
0	Devin Watson	G	6-1	172	Jr.	TR	20.3	2.5	4.9	Oceanside, Calif. (El Camino High/San Francisco)	

2017-18 SAN DIEGO STATE NUMERICAL ROSTER

	Most Recent Div. I Season												
No.	Name	Pos.	Ht.	Wt.	Yr.	Exp.	PPG	RPG	APG	Hometown (High School/Previous School)			
0	Devin Watson	G	6-1	172	Jr.	TŔ	20.3	2.5	4.9	Oceanside, Calif. (El Camino High/San Francisco)			
2	Adam Seiko	G	6-3	195	Fr.	HS				Boston, Mass. (Sierra Canyon High (Calif.))			
3	Trey Kell	G	6-4	216	Sr.	3L	13.2	4.9	2.9	San Diego, Calif. (St. Augustine High)			
4	Michael Sohikish	G	5-9	160	Jr.	HS				San Diego, Calif. (University City High)			
5	Jalen McDaniels	F	6-10	195	Fr.	RS				Federal Way, Wash. (Federal Way High)			
10	Max Montana	F	6-9	210	Jr.	1L	7.7	3.8	0.4	Calabasas, Calif. (Wilbraham & Monson Academy (Mass.)/Indiana)			
11	Matt Mitchell	F	6-6	230	Fr.	HS				Riverside, Calif. (Roosevelt High)			
20	Jordan Schakel	G	6-6	195	Fr.	HS				Torrance, Calif. (Bishop Montgomery High)			
21	Malik Pope	F	6-10	220	Sr.	3L	11.0	6.1	1.5	Sacramento, Calif. (Laguna Creek High)			
24	Nolan Narain	F	6-10	226	So.	1L	1.4	1.0	0.0	Hamilton, Ontario, Canada (La Lumiere School (Ind.))			
31	Montaque Gill-Caesar	G	6-6	216	Jr.	1L	3.3	1.8	0.2	Vaughan, Ontrario, Canada (Huntington Prep (W.Va.)/Missouri)			
42	Jeremy Hemsley	G	6-3	200	Jr.	2L	12.9	2.4	2.1	Rancho Cucamonga, Calif. (Damien High)			
45	Kameron Rooks	C	7-1	266	Sr.	TR	4.9	4.5	0.3	San Marcos, Calif. (Mission Hills High/California)			

Head Coach: Associate Head Coach: Assistant Coaches:

Assistant Couches: Duvia Velasquez Tim Shelton (San Assistant to the Head Coach: Mark Fisher (Mic Assistant A.D.-Director of Operations: Director of Player Development: JD Pollock (Kenn

Brian Dutcher (Minnesota, 1982), First Season (19th Season Overall at SDSU) Justin Hutson (CSU Bakersfield, 1994), First Season (10th Season Overall at SDSU) David Velasquez (San Diego State, 2007), Fifth Season (16th Season Overall at SDSU) Tim Shelton (San Diego State, 2011), First Season (11th Season Overall at SDSU) Mark Fisher (Michigan, 2001), Fifth Season (16th Season Overall at SDSU) Matt Soria (San Diego State, 2002), 11th Season (18th Season Overall at SDSU) JD Pollock (Kennesaw State, 2009), First Season (First Season Overall at SDSU)

ELIGIBLE IN 2018-19

Most Recent Div. I Season										
No.	Name	Pos.	Ht.	Wt.	Yr.	Exp.	PPG	RPG	APG	Hometown (High School/Previous School)
13	Patrick Fisher	G	6-4	200	So.	TŔ	2.0	0.0	0.0	Carlsbad, Calif. (Vermont Academy/Winthrop)

PRONUNCIATIONS

Montaque Gill-Caesar Mahn-take Gill-Caesar

Jordan Schakel Jordan SHACK-kull

Adam Seiko Adam SAY-ko

Michael Sohikish Michael so-HE-kish



BRIAN DUTCHER

Head Coach

1st Season • 19th Season Overall at SDSU • Minnesota, 1982

Brian Dutcher, a long-time San Diego State men's basketball assistant coach, is entering his first season as head coach following Steve Fisher's retirement announcement on April 11, 2017. Dutcher, who was on Montezuma Mesa for all of Fisher's 18 seasons, held the title of associate head coach/head coach in waiting the previous six years and is the program's 15th head coach.

Over the course of his time at San Diego State, Dutcher helped the Aztecs reach the postseason 13 times, including eight trips to the NCAA tournament, win a conference-best 10 Mountain West titles and record 12 seasons of at least 20 victories.

Since 2008-09, Dutcher and SDSU twice advanced to the NCAA Sweet 16 (2011, 2014) and NIT semifinal round (2009, 2016), won at least 25 games seven times and captured seven MW championships (five regular season, two tournament).

Dutcher arrived at SDSU shortly after Fisher was hired on March 26, 1999. In his first year in "America's Finest City," the Aztecs won only five games, but improved upon their win total from the season before. After that, San Diego State posted a 14-14 record in 2000-01, before winning the 2002 MW Championship, earning an NCAA tournament bid and finishing with a 21-12 record. The 2002-03 campaign saw SDSU receive an NIT invitation, which culminated in the program's first Division I postseason victory.

After helping attract the first McDonald's All-American to the 2002-03 squad, Dutcher assisted in securing the signatures of future starters and all-league performers Brandon Heath and Marcus Slaughter. The duo started their first two seasons on The Mesa, leading to the 2005-06 season that produced the school's first Mountain West regular-season and tournament title sweep.

The Aztecs advanced to the NCAA tournament and ultimately won a then-school-record 24 games. That appearance led to a string of 10 consecutive postseason berths.

From the 2006-07 campaign through 2008-09, San Diego State registered 20 or more wins and went to three straight NITs. In 2009, the Aztecs advanced to the NIT semifinals and broke the previous school record with 26 victories.

The run to the NIT semifinals was a springboard to the most successful run in SDSU basketball history. Led by future NBA first-round draft pick and NBA champion Kawhi Leonard, the 2009-10 Aztecs won the MW Championship, advanced to the NCAA tournament and fell four points shy of moving on to the second round before finishing with a 25-9 record.

The NCAA experience from the 2009-10 squad proved fruitful in 2010-11 when it returned all five starters, including Leonard, and a freshman named Jamaal Franklin, who would turn out to be a future MW Player of the Year and NBA draft selection. With Dutcher on staff, SDSU won its first 20 games of the year, shared the MW regular-season title and captured the MW tournament crown. The Aztecs moved on to the NCAA tournament as a No. 2 seed and won the program's first Division I NCAA tournament game. San Diego State, which was ranked as high as No. 4 and received first-place votes at one point in the season, advanced to the Sweet 16 and fell to the eventual national champion, finishing with a school-record 34 wins, a mark that still stands today. The Aztecs' also found themselves in the final top-25 polls, ranking sixth in the AP and 11th in the USA Today Coaches Poll.

Five months after SDSÚ's record-setting 2010-11 campaign, the University elevated Dutcher from associate head coach to associate head coach/head coach in waiting.

In his first season with his new title, Dutcher and the Aztecs advanced to the 2011-12 NCAA tournament as an at-large team and recorded 26 wins. The next season, SDSU was again an at-large selection to the 2013 NCAA tournament, moved on to the round of 32 for the second time in three years and finished with 23 victories.

Another NCAA Sweet 16 run was in the cards in Dutcher's third season as the head coach in waiting. The Aztecs opened the season by winning 21 of their first 22 games, including 20 in a row at one point, and were led by seniors Xavier Thames, who would become an NBA draft pick, and Josh Davis. SDSU won the program's second outright Mountain West regular-season title and later swept through two games in Spokane, Washington, to secure its second Sweet 16 appearance in four seasons. San Diego State compiled 31 wins and finished the season ranked 13th in the AP and 12th in the Coaches after rising to as high as fifth nationally in both polls.

The 2014-15 campaign saw the Aztecs spend their fifth straight season in the top 25. In the process of winning 27 games, San Diego State grabbed its second straight MW regular-season crown and earned an atlarge invitation to the NCAA tournament where they defeated St. John's in the round of 64. One season later, the Aztecs found themselves in the NIT after winning the MW by three games with a 16-2 record. Nevertheless, San Diego State won three games and qualified for the NIT national semifinals, eventually logging 28 victories.

More recently, San Diego State completed the 2016-17 slate with a 19-14 record despite experiencing a rash of injuries. The 2016 Hawaiian Airlines Diamond Head Classic champions will enter 2017-18 as one of 12 teams to have won at least 19 games in 12 consecutive seasons.

Before Dutcher arrived at San Diego State, he served as assistant coach and later associate head coach at Michigan under Fisher. He spent 10 seasons on the Wolverine staff, establishing himself as one of the nation's top assistant coaches. His first year in Ann Arbor was 1989 and resulted in a national title for Michigan as he assisted then-interim head coach Fisher on the bench. The Bloomington, Minn., native led UM's recruiting efforts in 1990-91 when the Wolverines inked Juwan Howard, Ray Jackson, Jimmy King, Jalen Rose and Chris Webber. The "Fab Five" is considered perhaps the best recruiting class in NCAA history. Dutcher helped lead that group to nearly 100 wins, two berths in the NCAA championship game and a regional final over a four-year period. He was also on the Michigan staff for an NIT championship (1997).

Dutcher's recruiting prowess, however, was demonstrated by more than just the "Fab Five" haul. Michigan had the nation's top-ranked recruiting class in 1993-94 and in 1994-95, with a group that included Maurice Taylor and Jerod Ward. The accomplishment marked the first time that a university had the nation's top class in consecutive years, according to recruiting analyst Bob Gibbons.

Dutcher was born Oct. 30, 1959, in Alpena, Mich. He attended Jefferson High School in Bloomington, Minn., and went on to earn a bachelor's degree in physical education from Minnesota in 1982. While an undergraduate, he worked for his father, then-Gopher head coach Jim Dutcher. He then spent one season in the prep ranks at Apple Valley (Minn.) High School before becoming a graduate assistant at Illinois, where he earned his master's degree in physical education and athletic administration.

While in Champaign, Dutcher helped Lou Henson lead the Illini to a Big Ten championship, two appearances in the Sweet 16 and one regional final.

Dutcher's first full-time coaching job came at South Dakota State, where he spent three seasons helping turn around the Division II program before departing in 1988 for Michigan.

His final season in Ann Arbor ended with the Wolverines claiming the first-ever Big Ten Tournament championship.

Brian Dutcher Year-By-Year (Division I Only)

		Over	all	Confer	ence	
Year	School (Position)	W-L	Pct.	W-L	Pct.	Postseason; Championships
1988-89	Michigan (AC)	30-7	.811	12-6	.667	NCAA Champions
1989-90	Michigan (AC)	23-8	.742	12-6	.667	NCAA 2nd Round
1990-91	Michigan (AC)	14-15	.483	7-11	.389	NIT 1st Round
1991-92	Michigan (AC)	25-9	.735	11-7	.611	NCAA Runner-Up
1992-93	Michigan (AC)	31-5	.861	15-3	.833	NCAA Runner-Up
1993-94	Michigan (AC)	24-8	.750	13-5	.722	NCAA Regional Finalist
1994-95	Michigan (AC)	17-14	.548	11-7	.611	NCAA 1st Round
1995-96	Michigan (AC)	20-12	.625	10-8	.556	NCAA 1st Round
1996-97	Michigan (AC)	24-11	.686	9-9	.500	NIT Champions
1997-98	Michigan (AC)	25-9	.735	11-5	.688	NCAA 2nd Round; Big 10 Tournament
10 Seasons	at UM	233-98	.704	111-67	.624	8 NCAAs, 10 Postseason Appearances

		Over	all	Confer	ence	
Year	School (Position)	W-L	Pct.	W-L	Pct.	Postseason; Championships
1999-00	SDSU (Asst. HC)	5-23	.179	0-14	.000	
2000-01	SDSU (Asst. HC)	14-14	.500	4-10	.286	
2001-02	SDSU (Asst. HC)	21-12	.636	7-7	.500	NCAA 1st round; MW Tournament
2002-03	SDSU (Asst. HC)	16-14	.533	6-8	.429	NIT second round
2003-04	SDSU (Asst. HC)	14-16	.467	5-9	.357	
2004-05	SDSU (Asst. HC)	11-18	.379	4-10	.286	
2005-06	SDSU (Asst. HC)	24-9	.727	13-3	.813	NCAA 1st Round; MW RS, Tournament
2006-07	SDSU (Asst. HC)	22-11	.667	10-6	.625	NIT 2nd Round
2007-08	SDSU (Asst. HC)	20-13	.606	9-7	.563	NIT 1st Round
2008-09	SDSU (Asst. HC)	26-10	.722	11-5	.688	NIT Semifinals
2009-10	SDSU (Asst. HC)	25-9	.735	11-5	.688	NCAA 1st Round; MW Tournament
2010-11	SDSU (Asst. HC)	34-3	.919	14-2	.875	NCAA Sweet 16; MW RS,Tournament
2011-12	SDSU (HCIW)	26-8	.765	10-4	.714	NCAA 2nd Round; MW RS
2012-13	SDSU (HCIW)	23-11	.676	9-7	.563	NCAA 3rd Round
2013-14	SDSU (HCIW)	31-5	.861	16-2	.889	NCAA Sweet 16; MW RS
2014-15	SDSU (HCIW)	27-9	.750	14-4	.778	NCAA 3rd Round; MW Co-RS
2015-16	SDSU (HCIW)	28-10	.737	16-2	.889	NIT Semifinals; MW RS
2016-17	SDSU (HCIW)	19-14	.576	9-9	.500	
2017-18	SDSU (HC)	7-2	.778			
19 Seasons	s at SDSU	393-211	.651	168-114	.596	8 NCAAs, 13 Postseason Appearances
		Over	_11	Confer		
		W-L	nı Pct.	W-L	Pct.	Postseason
20 Comer	Canoor Totale			=		
73-26020U	Career Totals	626-309	.670	279-181	.607	16 NCAAs, 23 Postseason Appearances

n	•		
- 14	oir	ITS	
	•		

Season	26 at San Diego (11-30-17)
Career	33 vs. Pepperdine (3-5-16)
	33 vs. Gonzaga (1-2-16)

Rebounds

Season	4 vs. Washington State (11-26-17)
Jouron	4 vs. Georgia (11-24-17)
	4 vs. McNeese (11-17-17)
	4 at Arizona State (11-14-17)
Career	8 vs. Coppin State (12-18-15)

Assists

Season	9 at Arizona State (11-14-17)
Career	9 at Arizona State (11-14-17)

Field Goals

Season	8 vs. Washington State (11-26-17)
	8 vs. McNeese (11-17-17)
Career	12 vs. Gonzaga (1-2-16)

Field Goals Attempted

Season 20 vs. Washington State (11-26-17) 26 vs. Gonzaga (1-2-16) Career

Three-Point Field Goals

2 at San Diego (11-30-17) Season 2 vs. Washington State (11-26-17) 2 vs. Sacramento State (11-23-17) 5 vs. Gonzaga (1-2-16) Career

Three-Point FG Attempted

7 vs. Washington State (11-26-17) Season 12 vs. Gonzaga (1-2-16) Career

Free Throws

10 at San Diego (11-30-17) Season 14 vs. UC Riverside (11-21-15) Career

Free Throws Attempted

11 at San Diego (11-30-17) Season 17 at Pacific (2-25-16) Career

Steals

5 at San Diego (11-30-17) Season 6 at Florida Gulf Coast (11-25-14) Career

Blocked Shots

Season Career

Minutes Played

Season	40 at San Diego (11-30-17)
Career	42 vs. Santa Clara (2-6-16)
	42 vs. Gonzaga (1-2-16)



0 • DEVIN WATSON

GUARD • 6-1 • 172 • JUNIOR - TR OCEANSIDE, CALIF. (SAN FRANCISCO)

Quick Hits

* Surpassed the 1,000-career-point mark vs. Bradley (12-3-17).

- * Named to the Wooden Legacy all-tournament team.
- * Scored in double figures in six of his last seven games and has not scored less than eight points in a game this season.
- * Had eight games of at least 25 points in his career.
- * Has had multiple assists in 17 of his last 18 games.

Season Highlights

* Posted eight points and a game-high-tying three steals in his SDSU debut vs. San Diego Christian (11-10-17).

* Set a career high with nine assists at Arizona State (11-14-17)... It marked the first time an Aztec has had at least nine helpers against a Pac-12 opponent (or any major non-conference foe) since Wesley Stokes dished out nine assists against Washington (12-27-03). * Put up a game-high 20 points and eight assists vs. McNeese (11-17-17)... Became the fourth Aztec (seventh occurrence) since 1996-97 to record at least 20 points and eight assists in a game, and the first since Brandon Heath (1-11-06).

* Led the team with 12 points and three steals vs. Sacramento State (11-23-17).

* Scored a team-high 16 points to go with four assists and four rebounds vs. Georgia (11-24-17).

* Led the team with a then-season-high 23 points and a game-high-tying six assists vs. Washington State (11-26-17).

* Dropped a season-high 26 points on the strength of 7-for-11 shooting, including a 6for-6 start, and a season-high five steals at San Diego (11-30-17)... His 26-point, 5-steal effort marked the ninth time this season a Division I player has recorded at least 25 points and 5 steals in a game... He is the third Aztec to do so since 1996-97 and first since Jamaal Franklin on Dec. 30, 2011.

* Scored nine points vs. Bradley (12-3-17) to give him 1,001 career points.

	20	17-18	GAM	E-BY-	GAME S	TATIS	TICS					
Opponent	GS	FG	3FG	FT	O-D-R	PF	TP	A	TO	B	S	MP
San Diego Christian	*	2-5	0-2	4-4	0-2-2	1	8	2	2	0	3	24
at Arizona State	*	4-14	0-2	0-1	1-3-4	1	8	9	2	0	0	36
McNeese	*	8-14	1-3	3-3	0-4-4	1	20	8	1	0	1	27
Eastern Illinois	*	2-6	1-2	5-6	0-2-2	2	10	3	4	0	1	26
vs. Sacramento State	*	4-9	2-6	2-2	1-0-1	1	12	2	1	0	3	23
vs. Georgia	*	5-12	1-4	5-5	0-4-4	0	16	4	1	0	0	36
vs. Washington State	*	8-20	2-7	5-8	2-2-4	4	23	6	1	0	1	37
at San Diego	*	7-11	2-5	10-11	0-3-3	1	26	1	1	0	5	40
Bradley	*	3-11	1-4	2-4	1-2-3	1	9	2	4	0	1	34
California												
Gonzaga												
at Wyoming												
Utah State												
at Colorado State												
San Jose State												
at Boise State												
Fresno State												
at New Mexico												
Colorado State												
at UNLV												
Air Force												
at Fresno State												
at Nevada												
Wyoming												
UNLV												
at Air Force												
at San Jose State												
Boise State												
Nevada												

MISCELLANEOUS STATS / SAN DIEGO STATE RECORD

2017-	18 Season		Career	Caree
Category	Games	SDSU W/L	Games	SDSU W/I
Double-Figure Scoring	6	5-1	48	5-1
Double-Figure Assists	0	0-0	0	0-0
Double-Doubles	0	0-0	0	0-0
Led SDSU in Scoring	5	4-1	5	4-1
Led SDSU in Rebounding	0	0-0	0	0-0
Led SDSU in Assists	3	1-2	3	13
15+ Point Games	4	3-1	31	3-
5+ Assist Games	3	1-2	26	13
Consecutive Games	Current	Long		
Double-Figure Scoring	0	19		
With At Least 1 Assist	18	37		
Played 30 or More Minutes	4	18		
Consecutive Made FTs	2	N/A		

WATCON CAREER STATISTICS

► W/	ATSON	CAREER S	TATISTIC	CS														* - San F	rancisco
Year	G-GS	MinAvg.	FG-FGA	Pct.	3P-3PA	Pct.	FT-FTA	Pct.	OR	DR	Reb	Avg.	PF-D	AT	TO	BS	ST	Pts	Avg.
14-15*	31-17	732-23.6	82-214	.383	16-64	.250	81-111	.730	13	39	52	1.7	58-2	78	59	0	31	261	8.4
15-16*	30-30	1,041-34.7	192-459	.418	65-186	.349	159-217	.733	9	65	74	2.5	53-2	146	89	0	27	608	20.3
17-18	9-9	283-31.4	43-102	.422	10-35	.286	36-44	.818	5	22	27	3.0	12-0	37	17	0	15	132	14.7
Totals	70-56	2,056-29.4	317-775	.409	91-285	.319	276-372	.742	27	126	153	2.2	123-4	261	165	0	73	1,001	14.3

CAREER HIGHS

Points Career

Rebounds Career

Assists

Career

Field Goals Career

Field Goals Attempted Career

Three-Point Field Goals Career

Three-Point FG Attempted Career

Free Throws Career

Free Throws Attempted Career

Steals Career

Blocked Shots Career

Minutes Played Career



2 • ADAM SEIKO

GUARD • 6-3 • 195 • FRESHMAN - HS BOSTON, MASS. (SIERRA CANYON HIGH (CALIF.))

Quick Hits

* Rated a three-star player by Rivals at the time of his signing.

* Averaged 10.4 points (.430 3FG), 3.2 rebounds, 2.0 assists and 1.6 steals as a senior, according to MaxPreps.

* Helped SCHS to a 27-3 record (7-0 Gold Coast League), a No. 5 state ranking and a No. 15 national ranking in 2016-17, according to MaxPreps.

. .					-GAME S				-			
Opponent	GS	FG	3FG	FT P-Red	O-D-R	PF	TP	A	TO	B	S	MP
San Diego Christian				P-Red								
at Arizona State McNeese				r-keds P-Reds								
Eastern Illinois				P-Reds								
vs. Sacramento State				P-Reds								
vs. Georgia				P-Reds								
vs. Washington State				P-Red								
at San Diego				P-Red								
Bradley			DN	P-Red	shirt							
California												
Gonzaga												
at Wyoming												
Utah State												
at Colorado State												
San Jose State												
at Boise State												
Fresno State												
at New Mexico												
Colorado State												
at UNLV												
Air Force												
at Fresno State												
at Nevada												
Wyoming												
UNLV												
at Air Force												
at San Jose State												
Boise State												
Nevada												

MISCELLANEOUS STATS / SAN DIEGO STATE RECORD 2017-18 Season Category Games SDSU W/L Double-Figure Scoring 0 0-0 0-0 15-Point Games 0 0-0 0-0 Led SDSU in Scoring 0 0-0 0-0 Led SDSU in Assists 0 0-0 0-0

Multiple Steals	0	0-0	
One Turnover or Less	0	0-0	
Consecutive Games	Current	Long	
Consecutive Games Played	0	Ō	
Without Fouling Out	0	0	
Scoring A Point	0	0	
One Turnover or Less	0	0	

SEIKO CAREER STATISTICS

Year G-GS 3P-3PA TO Pts Avg. Min.-Avg. FG-FGA Pct. Pct. FT-FTA Pct. OR DR Reb Avg. PF-D AT BS ST 17-18

Points

Season 19 vs. Washington State (11-26-17) Career 27 vs. Fresno State (1-19-16)

Rebounds

Season 10 at Arizona State (11-14-17) Career 12 vs. Air Force (3-1-17)

Assists

 Season
 7 vs. Eastern Illinois (11-20-17)

 Career
 7 vs. Eastern Illinois (11-20-17)

 7 vs. UNLV (2-19-17)
 7 vs. Savannah State (11-28-16)

Field Goals

 Season
 7 vs. Washington State (11-26-17)

 Career
 9 at UNLV (1-17-17)

 9 vs. Fresno State (1-19-16)

Field Goals Attempted

Season 17 vs. Georgia (11-24-17) Career 17 vs. Georgia (11-24-17) 17 vs. New Mexico (2-6-16) 17 at Colorado State (1-13-16)

Three-Point Field Goals

Season 3 vs. Eastern Ilinois (11-20-17) Career 4 - seven times

Three-Point FG Attempted

Season 6 vs. Washington State (11-26-17) Career 12 vs. Air Force (2-13-16)

Free Throws

Season 5 vs. Eastern Illinois (11-20-17) Career 9 at Wyoming (1-14-15)

Free Throws Attempted

Season	8 vs. Eastern Ilinois (11-20-17)
Career	12 vs. Fresno State (1-19-16)
	12 vs. St. John's (3-20-15)

Steals


Season 4 vs. Washington State (11-26-17) Career 5 vs. Tulsa (12-23-16) 5 vs. Arizona State (12-10-16)

Blocked Shots

Season 1 vs. Washington State (11-26-17) 1 at Arizona State (11-14-17) Career 2 vs. Boise State (3-9-17) 2 vs. San José State (1-10-17) 2 vs. Utah State (3-10-16)

Minutes Played

Season	38 vs. Georgia (11-24-17)
Career	38 vs. Georgia (11-27-17)



3 • TREY KELL

GUARD • 6-4 • 216 • SENIOR - 3L SAN DIEGO, CALIF. (ST. AUGUSTINE HIGH)

Quick Hits

* Suffered an ankle sprain in the second half vs. Washington State (11-26-17) and has not played since.

* Named to the Wooden Legacy all-tournament team.

* Scored in double figures in six straight games and has scored at least nine points in every game he has played this season.

* Has 17 assists in his last four games played.

* Owns the most starting experience of any Aztec on the roster with 92 career starting assignments, including 77 of the last 78 games he has played after not starting on Senior Night last year.

* Has at least one three-pointer in every game played this year.

Season Highlights

* Went a perfect 3-for-3 from the field en route to nine points in 18 minutes vs. San Diego Christian (11-10-17).

* Led the team with 16 points and 10 rebounds to go with four assists at Arizona State (11-14-17).

* Made a trio of three-pointers vs. Eastern Illinois (11-20-17) en route to 14 points and a career-high-tying seven assists.

* Posted 13 points and game-high numbers of nine rebounds and five assists, while committing zero turnovers in 38 minutes vs. Georgia (11-24-17).

* Scored 19 points to go with five rebounds, three assists and a season-high four steals vs. Washington State (11-26-17).

20)17-18	GAM	E-BY-	GAME ST	TATIS	TICS					
GS	FG	3FG	FT	O-D-R	PF	TP	A	T0	B	s	MP
*	3-3	2-2	1-2	0-1-1	3	9	1	1	0	0	18
*	6-14	2-3	2-2	2-8-10	1	16	4	4	1	0	33
*	5-11	1-5	2-2	0-2-2	1	13	1	0	0	0	24
*	3-8	3-5	5-8	1-4-5	1	14	7	2	0	0	30
*	4-6	1-1	2-2	0-0-0	2	11	2	2	0	0	14
*	5-17	0-4	3-4	2-7-9	0	13	5	0	0	1	38
*	7-16	2-6	3-5	1-4-5	2	19	3	2	1	4	35
		DN	IP-Inju	red							
		DN	IP-Inju	red							
	GS * * * * *	GS FG * 3-3 * 6-14 * 5-11 * 3-8 * 4-6 * 5-17	GS FG 3FG * 3.3 2.2 * 6.14 2.3 * 5.11 1.5 * 3.8 3.5 * 4.6 1.1 * 5.17 0.4 * 5.17 0.4 * 7.16 2.6	GS FG 3FG FT * 3-3 2-2 1-2 * 6-14 2-3 2-2 * 5-11 1-5 2-2 * 3-8 3-5 5-8 * 4-6 1-1 2-2 * 5-17 0-4 3-4 * 7-16 2-6 3-5 DNP-Inu DNP-Inu 5-17	65 F6 3F6 F1 0-D-R * 3.3 2.2 1.2 0.1-1 * 6-14 2.3 2.2 2.8-10 * 5-11 1.5 2.2 0.2-2 * 3.8 3.5 5.8 1.4-5 * 4.6 1.1 2.2 0.0-0 * 5.17 0.4 3.4 2.7.9	GS FG 3FG FT 0-D-R PF * 3-3 2-2 1-2 0-1-1 3 * 6-14 2-3 2-2 2-8-10 1 * 5-11 1-5 2-2 2-8-10 1 * 3-8 3-5 5-8 1-4-5 1 * 4-6 1-1 2-2 0-0-0 2 * 5-17 0-4 3-4 2-7.9 0 * 5-16 2-6 3-5 1-4-5 1 0 2-6 3-5 14-5 2 * 1-1 2-2 0-0-0 2 * 5-17 0-4 3-4 2-7.9 0 * 7-16 2-6 3-5 14-5 1	* 3.3 2.2 1.2 0.1.1 3 9 * 6.14 2.3 2.2 2.8-10 1 16 * 5.11 1.5 2.2 2.2 1.21 13 * 3.8 3.5 5.8 1.45 1 14 * 4.6 1.1 2.2 0.0.0 2 11 * 5.17 0.4 3.4 2.7.9 0 13 * 7.16 2.6 3.5 1.4-5 2 19 DNP-Injured DNP-Injured DNP-Injured DNP-Injured 14	GS FG 3FG FT O-D-R PF TP A * 3-3 2-2 1-2 0-1-1 3 9 1 * 6-14 2-3 2-2 2-8-10 1 16 4 * 5-11 1-5 2-2 0-2-2 1 13 1 * 3-8 3-5 5-8 1-4-5 1-4 7 * 4-6 1-1 2-2 0-0-0 2 11 2 * 5-17 0-4 3-4 2-7.9 0 13 5 * 5-17 0-4 3-4 2-7.9 0 13 5 * 7-16 2-6 3-5 1-4-5 2 19 3	GS FG 3F6 FT 0-D-R PF TP A TO * 3-3 2-2 1-2 0-1-1 3 9 1 1 * 6-14 2-3 2-2 2-8-10 1 16 4 4 * 5-11 1-5 2-2 2-8-10 1 16 4 4 * 5-11 1-5 2-2 2-8-10 1 16 4 4 * 3-8 5 5-8 1-45 1 14 7 2 * 3-6 1-1 2-2 0-00 2 11 2 2 * 5-17 0-4 3-4 2-7.9 0 13 5 0 * 7-16 2-6 3-5 1-45 2 19 3 2	GS FG 3F6 FT 0-D-R PF TP A TO B * 3-3 2-2 1-2 0-1-1 3 9 1 1 0 * 6-14 2-3 2-2 2-8-10 1 16 4 4 1 * 5-11 1-5 2-2 2-8-10 1 16 4 4 1 * 5-11 1-5 2-2 2-22 1 13 1 0 0 * 3-8 5 5-8 1-45 1 4 7 2 0 * 4-6 1-1 2-2 0-00 2 11 2 2 0 * 5-17 0-4 3-4 2-7.9 0 13 5 0 0 * 7-16 2-6 3-5 1-4.5 2 19 3 2 1	GS FG 3F6 FT 0-D-R PF TP A TO B S * 3-3 2-2 1-2 0-1-1 3 9 1 1 0 0 * 6-14 2-3 2-2 2-8-10 1 16 4 4 1 0 * 5-11 1-5 2-2 2-9-12 1 13 1 0 0 0 * 3-80 5-5 8-14-5 1 4 7 0 0 0 0 0 * 4-6 1-1 2-2 0-0-0 2 11 2 2 0 0 0 * 4-6 1-1 2-2 0-0-0 2 11 2 2 0 0 1 * 5-17 0-4 3-4 2-7.9 0 13 5 0 0 1 * 7-16 2-6

MISCELLANEOUS STATS / SAN DIEGO STATE RECORD

2017-	18 Season		Career	Caree
Category	Games	SDSU W/L	Games	SDSU W/I
Double-Figure Scoring	6	4-2	64	47-17
Double-Figure Assists	0	0-0	0	0-0
Double-Doubles	1	0-1	2	1-1
Led SDSU in Scoring	1	0-1	29	20-9
Led SDSU in Rebounding	2	1-1	10	5-:
Led SDSU in Assists	2	2-0	32	22-10
15+ Point Games	2	0-2	34	25-9
5+ Assist Games	2	2-0	10	9-
Consecutive Games	Current	Long		
Double-Figure Scoring	6	20		
With At Least 1 Assist	33	33		
Played 30 or More Minutes	4	13		
Consecutive Made FTs	0	17		

► KELL CAREER STATISTICS

Year	G-GS	MinAvg.	FG-FGA	Pct.	3P-3PA	Pct.	FT-FTA	Pct.	OR	DR	Reb	Avg.	PF-D	AT	TO	BS	ST	Pts	Avg.
14-15	35-15	709-20.3	62-186	.333	15-68	.221	58-91	.637	19	79	98	2.8	33-0	56	38	3	20	197	5.6
15-16	38-38	1,084-28.5	158-390	.405	71-185	.384	90-135	.667	29	113	142	3.7	51-1	54	68	7	30	477	12.6
16-17	33-32	1,050-31.8	143-381	.375	38-142	.268	111-145	.766	17	145	162	4.9	56-2	96	57	14	45	435	13.2
17-18	7-7	192-27.4	33-75	.440	11-26	.423	18-25	.720	6	26	32	4.6	10-0	23	11	2	5	95	13.6
Totals	113-92	3,035-26.9	396-1,032	.384	135-421	.321	277-396	.699	71	363	434	3.8	150-3	229	174	26	100	1,204	10.7

CAREER HIGHS

Points

4 vs. SD Christian (11-10-17) Career

Rebounds

Career 1 vs. Eastern Illinois (11-20-17) 1 vs. SD Christian (11-10-17)

Assists Career

Career

Field Goals 1 vs. SD Christian (11-10-17)

1 vs. Sacramento State (11-23-17)

Field Goals Attempted 1 vs. Eastern Illinois (11-20-17) Career 1 at Arizona State (11-14-17) 1 vs. SD Christian (11-10-17)

Three-Point Field Goals Career

Three-Point FG Attempted Career

Free Throws

2 vs. SD Christian (11-10-17) Career

Free Throws Attempted 2 vs. Bradley (12-3-17) Career 2 vs. SD Christian (11-10-17)

Steals

1 vs. Sacramento State (11-23-17) Career

Blocked Shots Career

Minutes Played

Career 6 vs. Sacramento State (11-23-17)



4 • MICHAEL SOHIKISH

GUARD • 5-9 • 160 • JUNIOR - RS SAN DIEGO, CALIF. (UNIVERSITY CITY HIGH)

Quick Hits * Played in six games this season.

* Named team co-captain for the Centurions and was a San Diego Union-Tribune All-Academic Team selection in 2013 and 2014.

* Led University City in scoring his final two seasons.

* During his senior season in 2014, he helped the Centurions to a 15-12 record, which was a seven-win improvement over the year before, while averaging 13.6 points, 5.6 assists and 2.1 steals.

Season Highlights

* Finished with four points in three minutes in his SDSU debut vs. San Diego Christian (11-10-17).

* Logged one minute of action in back-to-back games at Arizona State (11-14-17) and against McNeese (11-17-17).

* Grabbed a rebound in three minutes vs. Eastern Illinois (11-20-17).

* Had two points, one assist and one steals in six minutes vs. Sacramento State (11-23-17).

* Played for the first time in four games vs. Bradley (12-6-17), logging two minutes.

	20	17-18	B GAM	E-BY-	GAME ST	TATIS	TICS					
Opponent	GS	FG	3FG	FT	O-D-R	PF	TP	A	T0	B	S	MP
San Diego Christian		1-1	0-0	2-2	0-1-1	1	4	0	0	0	0	3
at Arizona State		0-1	0-1	0-0	0-0-0	0	0	0	0	0	0	1
McNeese		0-0	0-0	0-0	0-0-0	0	0	0	0	0	0	1
Eastern Illinois		0-1	0-0	0-0	0-1-1	0	0	0	0	0	0	3
vs. Sacramento State		1-1	0-0	0-0	0-0-0	0	2	1	1	0	1	6
vs. Georgia				DNP-CI)							
vs. Washington State				DNP-CI)							
at San Diego				DNP-CI)							
Bradley		0-0	0-0	0-2	0-0-0	0	0	0	0	0	0	2
California												
Gonzaga												
at Wyoming												
Utah State												
at Colorado State												
San Jose State												
at Boise State												
Fresno State												
at New Mexico												
Colorado State												
at UNLV												
Air Force												
at Fresno State												
at Nevada												
Wyoming												
UNLV												
at Air Force												
at San Jose State												
Boise State												
Nevada												

MISCELLANEOUS STATS / SAN DIEGO STATE RECORD

Category	Games	SDSU W/L	
Double-Figure Scoring	0	0-0	
15-Point Games	0	0-0	
Led SDSU in Scoring	0	0-0	
Led SDSU in Rebounding	0	0-0	
Led SDSU in Assists	0	0-0	
Multiple Steals	0	0-0	
One Turnover or Less	6	5-1	
Consecutive Games	Current	Long	
Consecutive Games Played	1	5	
Without Fouling Out	6	6	
Scoring A Point	0	1	
One Turnover or Less	6	6	

SOHIKISH CAREER STATISTICS

Year	G-GS	MinAvg.	FG-FGA	Pct.	3P-3PA	Pct.	FT-FTA	Pct.	OR	DR	Reb	Avg.	PF-D	AT	TO	BS	ST	Pts	Avg.
		16-2.7																	

CAREER HIGHS

Points Career 14 vs. Bradley (12-3-17)

Rebounds Career 13 vs. Sacramento State (11-23-17)

Assists Career 2 vs. Bradley (12-3-17) 2 vs. SD Christian (11-10-17)

Field Goals Career 6 vs. Bradley (12-3-17)

Field Goals Attempted Career 8 vs. Bradley (12-3-17)

Three-Point Field Goals Career 1 vs. Bradley (12-3-17)

 Zareer
 2 vs. Bradley (12-3-17)

 2 vs. Eastern Illinois (11-20-17)

Free Throws Career 7 vs. Georgia (11-24-17)

Free Throws Attempted Career 8 vs. Georgia (11-24-17)

Steals

Career 1 vs. Bradley (12-3-17) 1 vs. Georgia (11-24-17)

Blocked Shots

Career 2 vs. SD Christian (11-10-17)

Minutes Played Career 28 vs. Sacramento State (11-23-17)



5 • JALEN MCDANIELS

FORWARD • 6-10 • 195 • FRESHMAN - RS FEDERAL WAY, WASH. (FEDERAL WAY HIGH)

Quick Hits

* Posted two double-digit rebounding performances in the first nine games of his career. It is the most by an Aztec freshman since Kawhi Leonard had three in the first nine games of his career back in 2009-10.

* Averaged 7.3 rebounds in three Wooden Legacy games to rank second among the tournament field and earned Wooden Legacy honorable mention accolades.

* Has made 12 of his last 14 free throws after starting his career 0-for-4, covering four games.

Season Highlights

* In his first career game, he had two points, five rebounds, two assists and a game-high two blocked shots vs. San Diego Christian (11-10-17).

 * Turned in four points and four rebounds, both season highs at the time, vs. McNeese (11-17-17).

* Had eight points and a career-high 13 rebounds vs. Sacramento State (11-23-17).
 * Posted his first career double-digit game with 11 points to go with eight rebounds vs.
 Georgia (11-24-17).

 * Recorded his first career double-double with 14 points and 12 rebounds vs. Bradley (12-3-17).

20 gs	17-18 FG 1-3 0-1 2-4	GAM 3FG 0-1 0-0	E-BY- FT 0-2	GAME S O-D-R	IATIS PF	TICS TP	Δ	70			
GS	1-3 0-1	0-1		O-D-R	PF	TD	٨	70			
	0-1	• •	0.2			11	А	TO	В	S	M
	• •	0.0	U-Z	0-5-5	0	2	2	1	2	0	20
	2-4	0-0	0-0	0-1-1	0	0	0	0	0	0	9
		0-0	0-0	1-3-4	3	4	0	1	1	0	17
	1-3	0-2	0-2	0-2-2	0	2	0	0	1	0	10
	2-7	0-1	4-4	5-8-13	4	8	0	2	0	0	28
	2-6	0-0	7-8	2-6-8	2	11	0	0	0	1	26
	1-2	0-1	0-0	0-1-1	2	2	0	1	0	0	14
	1-1	0-0	0-0	0-2-2	2	2	0	1	0	0	8
	6-8	1-2	1-2	5-7-12	1	14	2	1	0	1	26
		1-1	1-1 0-0	1-1 0-0 0-0	1-1 0-0 0-0 0-2-2	1-1 0-0 0-0 0-2-2 2	1-1 0-0 0-0 0-2-2 2 2	1-1 0-0 0-0 0-2-2 2 2 0	1-1 0-0 0-0 0-2-2 2 2 0 1	1-1 0-0 0-0 0-2-2 2 2 0 1 0	1-1 0-0 0-0 0-2-2 2 2 0 1 0 0

MISCELLANEOUS STATS / SAN DIEGO STATE RECORD

	-18 Season	CDCII W//I	
Category	Games	SDSU W/L	
Double-Figure Scoring	2	2-0	
15-Point Games	0	0-0	
Led SDSU in Scoring	1	1-0	
Led SDSU in Rebounding	2	2-0	
Led SDSU in Assists	0	0-0	
Multiple Steals	0	0-0	
One Turnover or Less	8	6-2	
Consecutive Games	Current	Long	
Consecutive Games Played	9	9	
Without Fouling Out	9	9	
Scoring A Point	7	7	
One Turnover or Less	4	4	

MCDANIELS CAREER STATISTICS

Year	G-GS	MinAvg.	FG-FGA	Pct.	3P-3PA	Pct.	FT-FTA	Pct.	OR	DR	Reb	Avg.	PF-D	AT	TO	BS	ST	Pts	Avg.
		158-17.6																	

Points

15 at Arizona State (11-14-17) Season 21 vs. Boise State (3-9-17) Career

Rebounds

4 vs. SD Christian (11-10-17) Season 9 vs. San José State (1-10-17) Career 9 vs. Miss. Valley State (11-14-14)

Assists

1 at Arizona State (11-14-17) Season 2 at Air Force (1-24-17) Career 2 vs. San José State (1-10-17) 2 vs. Georgetown (12-27-14) 2 vs. Savannah State (12-6-14)

Field Goals

5 at Arizona State (11-14-17) Season 7 vs. Boise State (3-9-17) Career

Field Goals Attempted

8 at Arizona State (11-14-17) Season Career 13 at Boise State (1-7-17)

Three-Point Field Goals

Season	4 at Arizona State (11-14-17)
Career	5 vs. Boise State (3-9-17)
curoor	5 at Boise State (1-7-17)
	5 at Nevada (1-4-17)
	5 u

Three-Point FG Attempted

Season	6 at Arizona State (11-14-17)
Career	9 vs. San José State (1-10-17)
	9 at Nevada (1-4-17)
	9 vs. Tulsa (12-23-16)

Free Throws

Season	4 vs. SD Christian (11-10-17)
Career	6 vs. Fresno State (2-22-17)
	6 vs. Alabama State (12-12-16)
	6 vs. Miss. Valley State (11-14-14)

Free Throws Attempted

Season	4 vs. SD Christian (11-10-17)
Career	9 vs. Fresno State (2-22-17)

Steals

2 vs. SD Christian (11-10-17) Season Career 3 at UNLV (1-17-17)

Blocked Shots

Season 1 - 10 times Career

Minutes Played

21 at Arizona State (11-14-17) Season Career 34 at Boise State (1-7-17)



10 • MAX MONTANA

FORWARD • 6-9 • 210 • JUNIOR - 1L CALABASAS, CALIF. (INDIANA)

Quick Hits

* Hyperextended his left knee in the second half of the game at Arizona State (11-14-17) and missed the next six games before returning vs. Bradley (12-3-17).

* Made 52 three-pointers, just four behind the team leader last season, despite missing four games due to injury.

* Is one of five returners to have started at least one game in 2016-17.

* Ranked fifth on the team last season in offensive rebounds (31) while only playing the seventh most minutes.

Season Highlights

* Made all four free throws and finished with nine points and two steals vs. San Diego Christian (11-10-17).

* Knocked down his first four three-pointers, all of which came in the first half, and finished with 15 points at Arizona State (11-14-17).

Opponent	GS	FG	3FG	FT	O-D-R	PF	TP	A	TO	B	S	MF
San Diego Christian		2-6	1-5	4-4	1-3-4	1	9	0	2	0	2	19
at Arizona State		5-8	4-6	1-2	0-2-2	2	15	1	1	0	1	21
McNeese			DN	IP-Inju	red							
Eastern Illinois				IP-Inju								
vs. Sacramento State			DN	IP-Inju	red							
vs. Georgia			DN	IP-Inju	red							
vs. Washington State			DN	IP-Inju	red							
at San Diego			DN	IP-Inju	red							
Bradley		0-2	0-2	0-0	0-0-0	0	0	0	0	0	0	4
California												
Gonzaga												
at Wyoming												
Utah State												
at Colorado State												
San Jose State												
at Boise State												
Fresno State												
at New Mexico												
Colorado State												
at UNLV												
Air Force												
at Fresno State												
at Nevada												
Wyoming												
UNLV												
at Air Force												
at San Jose State												
Boise State												
Nevada												

MISCELLANEOUS STATS / SAN DIEGO STATE RECORD

2017	-18 Season		Career	Career
Category	Games	SDSU W/L	Games	SDSU W/L
Double-Figure Scoring	1	1-0	12*	5-6
Double-Figure Rebounds	0	0-0	0	0-0
Double-Doubles	0	0-0	0	0-0
Led SDSU in Scoring	0	0-0	1	1-0
Led SDSU in Rebounding	0	0-0	6	5-1
Led SDSU in Assists	0	0-0	0	0-0
15+ Point Games	1	0-1	6	2-3
One Turnover or Less	2	1-1	54	16-10
Multiple Three-Pointers	1	0-1	15	6-9
Consecutive Games	Current	Long		
Double-Figure Scoring	0	4		
With At Least 1 Assist	0	2		
Played 30 or More Minutes	0	1		
Consecutive Made FTs	0	10		

- Indiana

Avg.

2.4

7.7 8.0

5.1

* - One career double-digit scoring game came while at Indiana.

► MC	ONTAN/	A CAREER	STATIS	ICS														* -
Year	G-GS	MinAvg.	FG-FGA	Pct.	3P-3PA	Pct.	FT-FTA	Pct.	OR	DR	Reb	Avg.	PF-D	AT	TO	BS	ST	Pts
14-15*	31-0	240-7.7	24-56	.429	10-29	.345	15-21	.714	10	31	41	1.3	32-1	10	13	3	4	73
16-17	29-10	556-19.2	68-187	.364	52-150	.347	34-42	.810	31	80	111	3.8	50-2	12	25	7	17	222
17-18	3-0	44-14.7	7-16	.438	5-13	.385	5-6	.833	1	5	6	2.0	3-0	1	3	0	3	24
Totals	63-10	840-13.3	99-259	.382	67-192	.349	54-69	.783	42	116	158	2.5	85-3	23	41	10	24	319

CAREER HIGHS

Points Career 31 vs. Eastern Illinois (11-20-17)

Rebounds

Career 9 vs. Washington State (11-26-17)

 Assists

 Career
 3 vs. Eastern Illinois (11-20-17) 3 vs. McNeese (11-17-17)

Field Goals Career 10 vs. Eastern Illinois (11-20-17)

Field Goals Attempted

Career 14 vs. Eastern Illinois (11-20-17)

Three-Point Field Goals Career 7 vs. Eastern Illinois (11-20-17)

Three-Point FG Attempted Career 11 vs. Eastern Illinois (11-20-17)

Free Throws

Career 4 at San Diego (11-30-17) 4 vs. Washington State (11-26-17) 4 vs. Georgia (11-24-17) 4 vs. Eastern Illinois (11-20-17) 4 vs. SD Christian (11-10-17)

Free Throws Attempted

Career 6 vs. Washington State (11-26-17)

Steals

Career 3 vs. Eastern Illinois (11-20-17)

Blocked Shots Career 1 vs. SD Christian (11-10-17)

Minutes Played

Career 32 at San Diego (11-30-17)



11 • MATT MITCHELL

O Sa

at Ma

Ea vs. vs.

vs. at

Br Ca Ga at Ut

at Sa

at Fre

Co

at Air

Wy

at

Boise State

Nevada

FORWARD • 6-6 • 230 • FRESHMAN - HS RIVERSIDE, CALIF. (ROOSEVELT HIGH)

Quick Hits

* Earned Wooden Legacy honorable mention accolades.

* Has made 14 of his last 31 three-point attempts after starting his career by going 0for-10, covering three games.

* Scored in double figures in five of his last six games.

* Entered the Eastern Illinois game having made just two of his first 18 shots (0-10 3FG) on the season before exploding for 31 points (10-14 FG, 7-11 3FG) in 29 minutes.

Season Highlights

* Started the first game of his career in his SDSU debut and finished with six points, a team-high eight rebounds, two assists, one blocked shot and two steals vs. San Diego Christian (11-10-17)... Was the 15th freshman to start a season-opening game with Dutcher on the bench, dating back to the 1988-89 campaign, and the 10th while Dutcher has been at SDSU... The others are Juwan Howard, Jalen Rose, Chris Webber, Jerod Ward, Albert White, Bradley Jackson, Steve Sir, Brandon Heath, Richie Williams, D.J. Gay, Tim Shelton, Kawhi Leonard, Trey Kell and Jeremy Hemsley.

* Dished a season-high three assists vs. McNeese (11-17-17) in a career-high 19 minutes. * Set career highs in points (31), assists (3), steals (3), field goals (10), three-pointers (7), free throws (4) and free throws attempted (5) to go with six rebounds vs. Eastern Illinois (11-20-17)... His seven treys were tied for the fourth most in school history, the most ever by an SDSU freshman, and tied for the second most by an Aztec in Viejas Arena history... He had the most points by an Aztec freshman since 2003 (Evan Burns)... His 31 points were the fourth most by a freshman this season... He became one of five freshmen this season to score at least 30 points... His seven three-pointers were tied for the second most nationally this season.

* Scored 13 points, including a big three-pointer down the stretch vs. Georgia (11-24-17), to give SDSU a four-point lead with 2:44 left.

* Turned in 12 points and a career-high nine rebounds vs. Washington State (11-26-17).
* Made all four of his shot attempts en route to 13 points at San Diego (11-30-17).

	20	017-18	GAM	E-BY-	GAME ST	TATIS	TICS					
pponent	GS	FG	3FG	FT	O-D-R	PF	TP	A	TO	В	S	MP
an Diego Christian	*	1-8	0-5	4-4	1-7-8	1	6	2	3	1	2	18
Arizona State		0-4	0-2	3-4	0-2-2	5	3	1	2	0	0	17
cNeese	*	1-6	0-3	0-0	0-3-3	0	2	3	1	0	0	19
astern Illinois	*	10-14	7-11	4-5	1-5-6	2	31	3	2	0	3	29
s. Sacramento State	*	3-8	2-6	3-4	1-2-3	1	11	1	1	0	0	20
s. Georgia	*	4-11	1-5	4-4	1-1-2	3	13	0	2	0	0	27
. Washington State	*	3-10	2-6	4-6	3-6-9	4	12	1	5	0	1	28
San Diego	*	4-4	1-1	4-5	0-4-4	2	13	0	5	0	0	32
radley	*	1-4	1-2	2-2	0-6-6	0	5	1	2	0	2	25
alifornia												
onzaga												
Wyoming												
tah State												
Colorado State												
an Jose State												
Boise State												
esno State												
New Mexico												
olorado State												
UNLV												
ir Force												
Fresno State												
Nevada												
/yoming												
ŇLV												
Air Force												
San Jose State												

MISCELLANEOUS STATS / SAN DIEGO STATE RECORD

	18 Season	CDCII W/ /I	
Category	Games	SDSU W/L	
Double-Figure Scoring	5	4-1	
15-Point Games	1	1-0	
Led SDSU in Scoring	1	1-0	
Led SDSU in Rebounding	2	1-1	
Led SDSU in Assists	0	0-0	
Multiple Steals	3	3-0	
One Turnover or Less	2	2-0	
Consecutive Games	Current	Long	
Consecutive Games Played	9	9	
Without Fouling Out	7	7	
Scoring A Point	9	9	
One Turnover or Less	0	1	

MITCHELL CAREER STATISTICS

Year	G-GS	MinAvg.	FG-FGA	Pct.	3P-3PA	Pct.	FT-FTA	Pct.	OR	DR	Reb	Avg.	PF-D	AT	TO	BS	ST	Pts	Avg.
17-18	9-8	215-23.9	27-69	.391	14-41	.341	28-34	.824	7	36	43	4.8	18-1	12	23	1	8	96	10.7

CAREER HIGHS

Points Career 8 vs. McNeese (11-17-17)

Rebounds

Career 7 vs. Washington State (11-26-17)
Assists

Career 2 vs. Washington State (11-26-17)

Field Goals Career 3 vs. McNeese (11-17-17)

Field Goals Attempted Career 7 vs. Sacramento State (11-23-17)

Three-Point Field Goals

Career 2 vs. Washington State (11-26-17) 2 vs. McNeese (11-17-17)

Three-Point FG Attempted Career 5 vs. McNeese (11-17-17)

Free Throws

Career 2 vs. Bradley (12-3-17) 2 vs. SD Christian (11-10-17)

Free Throws Attempted

Career 2 vs. Bradley (12-3-17) 2 vs. Eastern Illinois (11-20-17) 2 vs. SD Christian (11-10-17)

Steals

Career 1 at San Diego (11-30-17) 1 vs. Washington State (11-26-17) 1 vs. McNeese (11-17-17) 1 vs. SD Christian (11-10-17)

Blocked Shots

Career 1 vs. McNeese (11-17-17)

Minutes Played

Career 26 vs. Washington State (11-26-17)



20 • JORDAN SCHAKEL

GUARD • 6-6 • 195 • FRESHMAN - HS TORRANCE, CALIF. (BISHOP MONTGOMERY HIGH)

Quick Hits

- * Grabbed at least one rebound in every game this season.
- * Made eight three-pointers in nine games.
- * Has 16 rebounds over his last five games (3.2).

Season Highlights

* Recorded seven points and zero turnovers in his SDSU debut vs. San Diego Christian (11-10-17).

* Put up eight points after knocking down a pair of three-pointers and pulled down four rebounds vs. McNeese (11-17-17).

* Played the most minutes off the bench (20), along with Jeremy Hemsley, and recorded his first career assist vs. Eastern Illinois (11-20-17).

- * Had five points and four boards in 23 minutes vs. Sacramento State (11-23-17).
- * Scored three points and grabbed three rebounds, but took two charges to help SDSU defeat Georgia (11-24-17).
- * Finished with six points, a career-high seven rebounds, a personal-best two assists and a career-high-tying one steal in 26 minutes vs. Washington State (11-26-17).

Opponent GS FG 3FG FT O-D-R PF TP A TO B S MP San Diego Christion 2-5 1-4 2-2 0-3-3 3 7 0 0 0 1 15 at Arizono State 1-2 0-1 0-0 0-3-3 0 2 0 0 0 0 8 McNeese 3-6 2-5 0-0 1-3.4 1 8 0 1 1 1 1 1 1 1 1 0 0 0 2 0 0 0 1 1 1 1 1 1 1 1 0 1 0 0 0 1 0 0 0 0 0		20	17-18	GAM	E-BY-	GAME S	TATIS	TICS					
af Arizona Storle 1-2 0-1 0-0 0-3-3 0 2 0 0 0 8 McNeese 3-6 2-5 0-0 1-3-4 1 8 0 1 1 1 19 Eastern Illinois 1-3 1-2 1-2 0-1-1 1 4 1 0 0 0 2 x Scoregia 1 1 1 19 y Scoregia 1-2 1-2 0-1-1 1 4 1 0 0 0 0 2 x Scoregia 1 2 0 1.2 0 0 3 3 3 1 1 0 0 2.2 x Scoregia 1 2 0 0 0 0 1 12 1 1 0 0 1 1 1 0 0 1 1 1 0 0 0 1 12 1 1 0 0 1 12 1 1 1 0 0 1 12	Opponent	GS	FG	3FG	FT	O-D-R	PF	TP	A	TO	B	s	MP
McNeese 3-6 2-5 0-0 1-3-4 1 8 0 1	San Diego Christian		2-5	1-4	2-2	0-3-3	3	7	0	0	0	1	15
Desire Illinois 1-3 1-2 1-1 1 4 1 0 0 20 vs. Sacamento State 2-7 1-4 0-0 1-3.4 1 5 1 1 0 0 20 23 vs. Georgia 1-2 1-2 0-0 0-3.3 3 3 1 1 0 0 15 vs. Washington State 2-4 2-4 0-0 2-5.3 6 2 0 1 2 0 1 5 1 1 0 0 1 1 2 0 0 1 1 2 0 0 0 1 1 2 0 0 0 1 1 0 1 0 0 1 1 1 0 0 0 1 1 1 0 0 0 1 1 0 0 0 1 1 0 0 0 1 1 0 1 0 1 0 0 0 1 1 0 1 <td>at Arizona State</td> <td></td> <td>1-2</td> <td>0-1</td> <td>0-0</td> <td>0-3-3</td> <td>0</td> <td>2</td> <td>0</td> <td>0</td> <td>0</td> <td>0</td> <td>8</td>	at Arizona State		1-2	0-1	0-0	0-3-3	0	2	0	0	0	0	8
vs. Sacramento State 2.7 1.4 0.0 1.34 1 5 1 1 0 0 23 vs. Georgia 1.2 1.2 0.0 0.33 3 3 1 1 0 15 vs. Georgia 2.4 2.4 0.0 2.5.7 3 6 2 2 0 1 25 Bradley 0.0 0.0 0.0 0.0 0.1 1 0 1 1 1 0 0 1 12 Bradley 0.2 0.2 2.2 0.1.1 4 2 0 0 0 1 12 Gooraga 0 0.0 0.0 0.1 1 4 2 0 0 0 1 12 Gooraga 0.2 0.2 2.2 0.1.1 4 2 0 0 0 1 15 Gooraga 0.2 0.2 2.2 0.1.1 4 2 0 0 0 1 15 16 15 16	McNeese		3-6	2-5	0-0	1-3-4	1	8	0	1	1	1	19
vs. Georgia 1-2 1-2 0-0 0-3-3 3 3 1 1 0 0 15 vs. Washington State 2.4 2.4 0-0 0-25-7 3 6 2 2 0 1 26 af San Diego 0-0 0-0 0-0 0-1 1 0 0 1 0 0 1 22 0 0 0 1 12 Bradley 0-2 0-2 2-2 0-1-1 1 0 0 0 0 0 0 0 17 Gaifornia Gonzaga	Eastern Illinois		1-3	1-2	1-2		1		1	0	0	0	20
vs. Washington State 2.4 2.4 0.0 2.5.7 3 6 2 2 0 1 26 at San Diego 0.0 0.0 0.0 0.1 1 0 0 1 1 0 1 1 0 1 1 1 0 1 1 1 0 1 1 1 0 1 1 1 0 1 1 0 1 1 1 0 1 1 1 0 1 0 1 1 0 0 0 1 1 2 0 0 0 1 1 1 0 1 0 0 0 0 1 1 1 0 0 0 1 1 1 0 0 0 1 1 1 1 1 1 1 1 1 0 1 1 1 1 1 1 <t< td=""><td>vs. Sacramento State</td><td></td><td>2-7</td><td>1-4</td><td>0-0</td><td>1-3-4</td><td>1</td><td>5</td><td>1</td><td>1</td><td>0</td><td>0</td><td>23</td></t<>	vs. Sacramento State		2-7	1-4	0-0	1-3-4	1	5	1	1	0	0	23
at San Diego 0.0 0.0 0.0 0.1 1 0 0 1 12 Bradley 0.2 0.2 2.2 0.1.1 1 0 1 0 0 1 12 Galfarmia Gonzaga at Wyoming Uta State San Jose State at Rew Mexico Colorado State at New Mexico	vs. Georgia		1-2	1-2	0-0	0-3-3	3	3	1	1	0	0	15
Brodley 0-2 0-2 2-2 0-1-1 4 2 0 0 17 Colfromia Gonzaga at Wyoning 1 18	vs. Washington State		2-4		0-0		3	6	2	2	0	1	
California Gonzaga at Wyoming Utuh State at Colorado State San Jose State at Boise State at Boise State at Boise State at New Mexico Colorado State at New Mexico Colorado State at New Mexico Colorado State at UNUV Air Force at UNUV Air Force at Newada Wyoming UNUV at Air Force at Nevada Wyoming UNUV at Air Force at San Jose State Boise State	at San Diego		0-0	0-0	0-0	0-1-1	1	0	1	0	0	1	12
Gonzaga at Wyoming Uhah State at Colorado State San Jose State San Jose State at Boise State Fresno State at New Mexico Colorado State Colorado State at New Mexico Colorado State at New Mexico Colorado State at New Mexico Colorado State at WUV Air Force at Nevado Wyoming UNLV at Air Force at San Jose State Boise State Boise State			0-2	0-2	2-2	0-1-1	4	2	0	0	0	0	17
at Wyoning Utuh State at Colorado State San Jose State at Boise State at New Maxico Colorado State at New Maxico Colorado State at UNUV Air Force at Fresno State at Air State at Nexodo Wyoning UNUV at Air Force at San Jose State Boise State	California												
Urah State at Colorado State San Jose State at Boise State at Boise State at New Mexico Colorado State at New Mexico Colorado State at UNUV Air Force at Fresso State at Nevada Wyonning UNUV at Air Force at Air Force at Air Force at Air Force at Air State Boise State Boise State	Gonzaga												
at Colorado State San Jose State Tessno State Tessno State Tessno State Air Force Tessno State Tessno Tessn													
Son Jose State at Boise State Tessno State at New Mexico Colorado State at UNLV Air Force at Fresno State at Nevudo WNLV at Air Force at Stan Jose State Boise Boi													
ar Boise State Fressio State ar New Mexico Colorado State ar UNLV Air Force ar Force ar Nevada Wyoming UNLV at Air Force ar Air Force ar Air Force ar Air Force ar Air Force ar San Jose State Boise State	at Colorado State												
Fresno State at New Mexico Colorado State at UNLY Air Force at Fresno State at Nevada Wyonning UNLY at Air Force at Gan Jose State Boise Boise State Boise B	San Soso State												
at New Mexico Colorado State at UNLV Air Force at Fresno State at Nevada WNLV UNLV ut Air Force at San Jose State Boise State Boise State													
Clorado State at UNLY Air Force at Nevado Wyoming UNLY uNLY at Air Force at Air Force at San Jose State Boise State													
at UNLV Air Force at Fresno State of Nevada Wyoming UNLV at Air Force at San Jose State Boise State													
Air Force at Fresno State at Nevada Wyonning UNLV at Air Force at San Jose State Boise State													
at Fresno State at Nevada Wyoming UNLV at Air Force at San Jose State Boise State													
at Nevada Wyoming UNLV at Air Force at San Jose State Boise State													
Wyoning UNLV at Air Force of San Jose State Boise State													
UNLY or at Air Force and Son Jose State Boke	at Nevada												
at Air Force at San Jose State Boise State													
at San Jose State Boise State	UNLV												
Boise State													
Nevada													
	Nevada												

MISCELLANEOUS STATS / SAN DIEGO STATE RECORD

Category	Games	SDSU W/L	
Double-Figure Scoring	0	0-0	
15-Point Games	0	0-0	
Led SDSU in Scoring	0	0-0	
Led SDSU in Rebounding	0	0-0	
Led SDSU in Assists	0	0-0	
Multiple Steals	0	0-0	
One Turnover or Less	8	7-1	
Consecutive Games	Current	Long	
Consecutive Games Played	9	9	
Without Fouling Out	9	9	
Scoring A Point	1	7	
One Turnover or Less	2	6	

SCHAKEL CAREER STATISTICS

Year	G-GS	MinAvg.	FG-FGA	Pct.	3P-3PA	Pct.	FT-FTA	Pct.	OR	DR	Reb	Avg.	PF-D	AT	TO	BS	ST	Pts	Avg.
		155-17.2																	

Points	

20 vs. SD Christian (11-10-17)
22 vs. Boise State (3-9-17)
22 at Colorado State (1-24-15)

Rebounds

Season	11 vs. Eastern Illinois (11-20-17
Career	12 at UNLV (3-8-17
	12 vs. Washington (3-21-16)

Assists

2 at San Diego (11-30-17)
2 vs. Sacramento State (11-23-17)
2 vs. Eastern Illinois (11-20-17)
5 vs. UNLV (3-5-16)

Field Goals

Season	9 vs. SD Christian (11-10-17)
Career	9 vs. SD Christian (11-10-17)
	9 at Colorado State (1-24-15)

Field Goals Attempted

Season 14 vs. Eastern Illinois (11-20-17) Career 16 vs. Fresno State (3-12-16)

Three-Point Field Goals

Season 2 at Arizona State (11-14-17) Career 4 at Colorado State (1-24-15)

Three-Point FG Attempted

Season 4 at Arizona State (11-14-17) Career 5 - nine times

Free Throws

 Season
 3 vs. McNeese (11-17-17)

 Career
 7 vs. Boise State (3-9-17)

Free Throws Attempted

Season	4 vs. McNeese (11-17-17)
JEUSOII	
	4 vs. SD Christian (11-10-17)
Career	8 vs. Boise State (3-9-17)
	8 at New Mexico (3-4-17)
	8 vs. Wyoming (1-31-17)

Steals

Season	3 at Arizona State (11-14-17)
Career	4 vs. Wyoming (1-31-17)

Blocked Shots

Season	4 at San Diego (11-30-17)
Career	4 at San Diego (11-30-17)

Minutes Played

Season	32 at San Diego (11-30-17)
Career	37 at New Mexico (3-1-16)



21 • MALIK POPE

FORWARD • 6-10 • 220 • SENIOR - 3L SACRAMENTO, CALIF. (LAGUNA CREEK HIGH)

<u>Quick Hits</u> * Wooden Legacy honorable mention performer.

- * Scored in double figures in eight of his last 12 games.
- * Entered the season as the team's top returning rebounder (6.1) and shot blocker (23), and third-leading scorer (11.0).

* In his final 14 games of 2016-17, he averaged 13.1 points and 7.1 rebounds, while shooting 46.0 percent, including 46.9 percent from three-point range.

* In his final three games of the season, at the MW Championship, he averaged 17.7 points (.474 FG, .667 3FG, .813 FT), 9.0 rebounds, 2.0 assists, 1.0 blocked shots and 1.0 steals.

Season Highlights

* Poured in a game-high 20 points on 9-of-11 shooting and six rebounds in only 18 minutes vs. San Diego Christian (11-10-17).

* Recorded 14 points, eight rebounds and a gam-high three steals at Arizona State (11-14-17).

* Put up 16 points and a game-high nine rebounds vs. McNeese (11-17-17).

* Posted his first double-double of the season with 17 points and a game-high 11 rebounds to go with two assists, one blocked shot and one steal vs. Eastern Illinois (11-20-17).

* Battled foul trouble to record nine points, seven rebounds and a team-high two blocked shots vs Georgia (11-24-17).

* Pulled down a game-high nine rebounds, blocked a career-high four shots and shared the team lead with two assists at San Diego (11-30-17).

* Had 13 points and six rebounds in only 18 minutes vs. Bradley (12-3-17).

	20)17-18	GAM	E-BY-	GAME ST	TATIS	TICS					
Opponent	GS	FG	3FG	FT	O-D-R	PF	TP	Α	T0	B	s	MP
San Diego Christian	*	9-11	1-2	1-4	2-4-6	0	20	0	0	1	0	18
at Arizona State	*	5-10	2-4	2-3	4-4-8	3	14	0	3	1	3	25
McNeese	*	6-9	1-1	3-4	0-9-9	0	16	1	0	0	0	26
Eastern Illinois	*	8-14	1-1	0-0	3-8-11	1	17	2	1	1	1	30
vs. Sacramento State	*	3-5	1-1	0-1	0-5-5	2	7	2	0	0	1	16
vs. Georgia	*	4-12	0-2	1-2	3-4-7	4	9	1	1	2	0	19
vs. Washington State	*	2-3	0-0	0-0	0-1-1	2	4	0	0	1	0	14
at San Diego	*	3-9	0-0	0-1	1-8-9	1	6	2	6	4	2	32
Bradley	*	3-6	0-0	7-8	2-4-6	2	13	1	3	0	1	18
California												
Gonzaga												
at Wyoming												
Utah State												
at Colorado State												
San Jose State												
at Boise State												
Fresno State												
at New Mexico												
Colorado State												
at UNLV												
Air Force												
at Fresno State												
at Nevada												
Wyoming												
UNLV												
at Air Force												
at San Jose State												
Boise State												
Nevada												

MISCELLANEOUS STATS / SAN DIEGO STATE RECORD

2017-	18 Season		Career	Caree
Category	Games	SDSU W/L	Games	SDSU W/I
Double-Figure Scoring	5	4-1	34	25-9
Double-Doubles	1	1-0	8	7-1
Led SDSU in Scoring	1	1-0	15	10-5
Led SDSU in Rebounding	3	3-0	25	18-1
Led SDSU in Assists	1	1-0	10	7-3
15+ Point Games	3	3-0	16	12-4
2+ Assist Games	3	3-0	25	18-1
Consecutive Games	Current	Long		
Double-Figure Scoring	1	7		
With At Least 1 Assist	2	5		
Played 30 or More Minutes	0	3		
Consecutive Made FTs	1	8		

► POPE CAREER STATISTICS

Year	G-GS	MinAvg.	FG-FGA	Pct.	3P-3PA	Pct.	FT-FTA	Pct.	OR	DR	Reb	Avg.	PF-D	AT	TO	BS	ST	Pts	Avg.
14-15	31-0	459-14.8	56-123	.455	20-49	.408	27-40	.675	25	59	84	2.7	30-0	19	25	24	8	159	5.1
15-16	38-16	810-21.3	101-252	.401	38-102	.373	37-57	.649	33	156	189	5.0	56-1	29	41	29	10	277	7.3
16-17	24-21	621-25.9	96-212	.453	20-51	.392	52-74	.703	42	105	147	6.1	52-1	36	34	23	18	264	11.0
17-18	9-9	198-22.0	43-79	.544	6-11	.545	14-23	.609	15	47	62	6.9	15-0	9	14	10	8	106	11.8
Totals	102-46	2,088-20.5	296-666	.444	84-213	.394	130-194	.670	115	367	482	4.7	153-2	93	114	86	44	806	7.9

Points

Season 10 vs. Washington State (11-26-17) Career 10 vs. Washington State (11-26-17)

Rebounds

 Season
 7 vs. Washington State (11-26-17)

 7 vs. SD Christian (11-10-17)

 Career
 7 vs. Washington State (11-26-17)

 7 vs. SD Christian (11-10-17)

Assists

 Season
 2 vs. Bradley (12-3-17)

 Career
 2 vs. Bradley (12-3-17)

Field Goals

Season	5 vs. Washington State (11-26-17)
Career	5 vs. Washington State (11-26-17)

Field Goals Attempted

Season 6 vs. Washington State (11-26-17) Career 6 vs. Washington State (11-26-17) 6 vs. SD Christian (11-16-16)

Three-Point Field Goals

Season 1 vs. McNeese (11-17-17) Career 1 vs. McNeese (11-17-17) 1 at Utah State (2-15-17)

Three-Point FG Attempted

Season	1 at San Diego (11-30-17)
	1 vs. Washington State (11-26-17)
	1 vs. Sacramento State (11-23-17)
	1 vs. McNeese (11-17-17)
Career	1 at San Diego (11-30-17)
	1 vs. Washington State (11-26-17)
	1 vs. Sacramento State (11-23-17)
	1 vs. McNeese (11-17-17)
	1 vs. Fresno State (2-22-17)
	1 at Utah State (2-15-17)
	1 vs. SD Christian (11-16-16)
	1 at Gonzaga (11-14-16)

Free Throws

Season	1 vs. Eastern Illinois (11-20-17)
	1 vs. SD Christian (11-10-17)
Career	1 vs. Eastern Illinois (11-20-17)
	1 vs. SD Christian (11-10-17)

Free Throws Attempted

Season	2 vs. Eastern Illinois (11-20-17)
Career	2 vs. Eastern Illinois (11-20-17)

Steals

 Season
 2 vs. Bradley (12-3-17)

 Career
 2 vs. Bradley (12-3-17)

Blocked Shots

Season 1 vs. Washington State (11-26-17) Career 1 vs. Washington State (11-26-17)

Minutes Played

Season	24 vs. Sacramento State (11-23-17)
Career	24 vs. Sacramento State (11-23-17)



24 • NOLAN NARAIN

FORWARD • 6-10 • 226 • SOPHOMORE - 1L HAMILTON, ONTARIO, CANADA (LA LUMIERE SCHOOL (IND.))

Quick Hits

* Ranks 27th nationally in field-goal percentage (.719) among players with at least 30 field-goal attempts (through Dec. 6 games) and is one of three with at least on three-pointer.

* Averaging 5.0 rebounds in his last three games.

- * Grabbed at least one rebound in 15 of his last 16 outings.
- * Has only missed nine shots this season.

Season Highlights

- * Notched a then-career-high nine points after making all four of his shots in a careerhigh 19 minutes vs. San Diego Christian (11-10-17).
- * Made his first three-pointer of the season en route to five points, two rebounds and one assist vs. McNeese (11-17-17).
- * Was a perfect 3-for-3 from the field en route to seven points in 11 minutes vs. Eastern Illinois (11-20-17).

* Scored eight points in 24 minutes off the bench vs. Sacramento State (11-23-17).
 * Posted his first career double-digit scoring game with 10 points to go with a career-high seven rebounds vs. Washington State (11-26-17).

* Recorded nine points and career highs in assists (2) and steals (2) in 15 minutes vs. Bradley (12-3-17).

				_								
	20	17-18	B GAM	E-BY-	GAME S	TATIS	TICS					
Opponent	GS	FG	3FG	FT	O-D-R	PF	TP	Α	T0	B	s	MP
San Diego Christian		4-4	0-0	1-1	4-3-7	0	9	1	1	0	0	19
at Arizona State		2-3	0-0	0-0	1-0-1	4	4	0	0	0	0	14
McNeese		2-3	1-1	0-0	2-0-2	4	5	1	1	0	0	15
Eastern Illinois		3-3	0-0	1-2	0-1-1	2	7	0	0	0	0	11
vs. Sacramento State		3-5	0-1	2-4	1-1-2	3	8	0	4	0	1	24
vs. Georgia		0-0	0-0	0-0	0-0-0	0	0	0	0	0	0	1
vs. Washington State		5-6	0-1	0-1	5-2-7	4	10	0	1	1	0	18
at San Diego		0-3	0-1	0-0	2-2-4	2	0	0	1	0	1	16
Bradley		4-5	0-0	1-1	2-2-4	2	9	2	2	0	2	15
California												
Gonzaga												
at Wyoming												
Utah State												
at Colorado State												
San Jose State												
at Boise State												
Fresno State												
at New Mexico												
Colorado State												
at UNLV												
Air Force												
at Fresno State												
at Nevada												
Wyoming												
UNLV												
at Air Force												
at San Jose State												
Boise State												
Nevada												

MISCELLANEOUS STATS / SAN DIEGO STATE RECORD

2017	-18 Season		Career	Caree	
Category	Games	SDSU W/L	Games	SDSU W/	
Double-Figure Scoring	1	0-1	1	0-1	
15-Point Games	0	0-0	0	0-0	
Led SDSU in Scoring	0	0-0	0	0-0	
Led SDSU in Rebounding	0	0-0	0	0-	
Led SDSU in Assists	0	0-0	0	0-	
Multiple Steals	1	1-0	1	1-	
One Turnover or Less	7	5-2	16	12-	
Consecutive Games	Current	Long			
Consecutive Games Played	9	9			
Without Fouling Out	18	18			
Scoring A Point	1	5			
One Turnover or Less	0	13			

► NARAIN CAREER STATISTICS

				-															
Year	G-GS	MinAvg.	FG-FGA	Pct.	3P-3PA	Pct.	FT-FTA	Pct.	OR	DR	Reb	Avg.	PF-D	AT	TO	BS	ST	Pts	Avg.
16-17	9-0	55-6.1	6-18	.333	1-4	.250	0-0	.000	2	7	9	1.0	9-0	0	3	0	1	13	1.4
17-18	9-0	133-14.8	23-32	.719	1-4	.250	5-9	.556	17	11	28	3.1	21-0	4	10	1	4	52	5.8
Totals	18-0	188-10.4	29-50	.580	2-8	.250	5-9	.556	19	18	37	2.1	30-0	4	13	1	5	65	3.6

Points

9 vs. Sacramento State (11-23-17) Season 21 vs. UMKC (11-14-14) Career

Rebounds

5 vs. Sacramento State (11-23-17) Season Career 7 vs. UMKC (11-14-14)

Assists

eason	1 vs. Bradley (12-3-17)
	1 vs. Sacramento State (11-23-17)
	1 vs. Eastern Illinois (11-20-17)
	1 vs. McNeese (11-17-17)
areer	3 vs. Florida (2-24-15)

Field Goals

Season	3 vs. Bradley (12-3-17)
Career	9 vs. UMKC (11-14-14)

Field Goals Attempted

Season	5 at San Diego (11-30-17)
	5 vs. Sacramento State (11-23-17)
	5 vs. McNeese (11-17-17)
Career	23 vs. UMKC (11-14-14)

Three-Point Field Goals

Season 2 vs. Sacramento State (11-23-17) Career 4 at Chaminade (11-26-14)

Three-Point FG Attempted

Season	3 vs. Sacramento State (11-23-17
Career	8 at Chaminade (11-26-14)

Free Throws

3 vs. Sacramento State (11-23-17) Season 8 vs. Arizona (11-24-14) Career

Free Throws Attempted

3 vs. Sacramento State (11-23-17) Season 12 vs. Arizona (11-24-14) Career

Steals

Season	1 vs. Sacramento State (11-23-17)
	1 vs. McNeese (11-17-17)
Career	3 at Chaminade (11-26-14)

Blocked Shots

Season 1 at San Diego (11-30-17) 1 at San Diego (11-30-17) Career 1 at New Mexico (3-4-17) 1 vs. San José State (1-10-17) 1 vs. Oklahoma State (12-30-14) 1 vs. Elon (12-11-14)

Minutes Played

Season	18 vs. Sacramento State (11-23-17)
Career	36 vs. UMKC (11-14-14)



31 • MONTAQUE GILL-CAESAR

GUARD • 6-6 • 216 • JUNIOR - 1L VAUGHAN, ONTARIO, CANADA (MISSOURI)

Quick Hits

- * Has 17 points and 10 rebounds in his last three games.
- * Is one of five returning Aztecs who started at least one game in 2016-17.

* Entered the season with 17 career double-figure scoring games, the fifth most among active Aztecs.

* Committed one turnover or less in 25 of 32 games at SDSU.

Season Highlights

- * Registered three points in nine minutes vs. San Diego Christian (11-10-17). * Posted four points, three rebounds, one assist and one steal in 11 minutes vs. McNeese (11-17-17).
- * Recorded nine points, made his first two treys of the season and grabbed five rebounds vs. Sacramento State (11-23-17).
- * Pulled down a pair of rebounds and tied his career high with one blocked shot at San Diego (11-30-17).

* Made all three field-goal attempts en route to six points vs. Bradley (12-3-17).

Opponent	GS	FG	3FG	FT	O-D-R	PF	TP	Α	TO	B	S	M
San Diego Christian		1-4	0-2	1-2	0-0-0	1	3	0	0	0	0	9
at Arizona State												
McNeese		2-5	0-2	0-0	1-2-3	1	4	1	1	0	1	11
Eastern Illinois		0-0	0-0	0-0	0-0-0	0	0	1	0	0	0	5
vs. Sacramento State		2-5	2-3	3-4	1-4-5	1	9	1	5	0	1	18
vs. Georgia				DNP-CI)							
vs. Washington State				DNP-CI)							
at San Diego		0-5	0-2	2-2	0-2-2	0	2	0	0	1	0	11
Bradley		3-3	0-0	0-0	1-2-3	0	6	1	1	0	0	10
California												
Gonzaga												
at Wyoming												
Utah State												
at Colorado State												
San Jose State												
at Boise State												
Fresno State												
at New Mexico												
Colorado State												
at UNLV												
Air Force												
at Fresno State												
at Nevada												
Wyoming												
UNLV												
at Air Force												
at San Jose State												
Boise State												
Nevada												

MISCELLANEOUS STATS / SAN DIEGO STATE RECORD

2017-	-18 Season		Career	Career
Category	Games	SDSU W/L	Games	SDSU W/L
Double-Figure Scoring	0	0-0	17	4-0
Double-Figure Rebounds	0	0-0	0	0-0
Double-Doubles	0	0-0	0	0-0
Led SDSU in Scoring	0	0-0	0	0-0
Led SDSU in Rebounding	0	0-0	1	0-1
Led SDSU in Assists	0	0-0	0	0-0
15+ Point Games	0	0-0	7	0-0
One Turnover or Less	6	6-0	37	18-8
Multiple Three-Pointers	1	1-0	10	2-0
Consecutive Games	Current	Long		
Double-Figure Scoring	0	1		
With At Least 1 Assist	1	3		
Played 30 or More Minutes	0	1		
Consecutive Made FTs	2	13		

► GUI-CAFSAR CARFER STATISTICS

🕨 GII	► GILL-CAESAR CAREER STATISTICS															*-	Missouri		
Year	G-GS	MinAvg.	FG-FGA	Pct.	3P-3PA	Pct.	FT-FTA	Pct.	OR	DR	Reb	Avg.	PF-D	AT	TO	BS	ST	Pts	Avg.
14-15*	27-13	647-24.0	84-231	.364	29-94	.309	49-66	.742	20	60	80	3.0	55-1	14	52	2	19	246	9.1
16-17	26-2	320-12.3	28-100	.280	5-36	.139	25-33	.758	15	31	46	1.8	25-0	6	23	2	9	86	3.3
17-18	6-0	64-10.7	8-22	.364	2-9	.222	6-8	.750	3	10	13	2.2	3-0	4	7	1	2	24	4.0
Totals	59-15	1,031-17.5	120-353	.340	36-139	.259	80-107	.748	38	101	139	2.4	83-1	24	82	5	30	356	6.0

Points

Season 13 vs. Bradley (12-3-17) Career 30 at Nevada (1-4-17)

Rebounds

 Season
 5 vs. Bradley (12-3-17)

 5 vs. Eastern Illinois (11-20-17)

 Career
 7 vs. San José State (1-10-17)

Assists

Season 6 vs. SD Christian (11-10-17) Career 9 vs. Savannah State (11-28-16)

Field Goals

Season 4 at San Diego (11-30-17) 4 vs. SD Christian (11-10-17) 12 at Nevada (1-4-17)

Field Goals Attempted

Season 11 vs. Washington State (11-26-17) Career 25 at Nevada (1-4-17)

Three-Point Field Goals

Season 1 vs. Bradley (12-3-17) 1 vs. Sacramento State (11-23-17) 1 vs. McNeese (11-17-17) Career 7 at Grand Canyon (12-7-16)

Three-Point FG Attempted

Season	5 vs. Washington State (11-26-17)
Career	12 at Nevada (1-4-17)

Free Throws

Season	8 vs. Bradley (12-3-17)
Career	10 vs. New Mexico (2-6-16)

Free Throws Attempted

Season	8 vs. Bradley (12-3-17)
Career	10 vs. New Mexico (2-6-16

Steals

Season	3 vs. SD Christian (11-10-17)
Career	4 at Wyoming (2-24-16)

Blocked Shots

Season	1 vs. Eastern Illinois (11-20-17)
	1 vs. McNeese (11-17-17)
Career	2 vs. San José State (1-10-17)
	2 vs. California (11-21-16)
	2 vs. Wyoming (12-30-15)
	2 at Utah (11-16-15)

Minutes Played

Season	32 vs. Bradley (12-3-17)
	32 at San Diego (11-30-17)
Career	38 vs. New Mexico (2-6-16)



42 • JEREMY HEMSLEY

GUARD • 6-3 • 200 • JUNIOR - 2L RANCHO CUCAMONGA, CALIF. (DAMIEN HIGH)

Quick Hits * Is 71 points shy of reaching the 1,000-point plateau.

- * Scored in double figures in back-to-back games for the first time this season.
- * SDSU is 13-2 when he has at least four assists, 15-5 when he scores at least 15 points and 26-8 when he commits one turnover or less.

* Has multiple assists in seven of nine games this season and at least three in six of them.

Season Highlights

* Posted 10 points, a game-high six assists and a game-high-tying three steals vs. San Diego Christian (11-10-17).

* Came off the bench to contribute nine points, two assists and a blocked shot vs. McNeese (11-17-17).

* Played the most minutes off the bench (20), along with Jordan Schakel, and had five points, a season-high five rebounds, four assists, one blocked shot and a pair of steals vs. Eastern Illinois (11-20-17).

* Had 10 points, three rebounds and a team-high three assists in just 16 minutes vs. Sacramento State (11-23-17).

* Started his second game of the season and produced 11 points and three boards at San Diego (11-30-17).

* Recorded 13 points on an 8-for-8 performance from the free-throw line, five rebounds and a team-high five assists vs. Bradley (12-3-17).

	20)17-18	B GAM	E-BY-	GAME ST	TATIS	TICS					
Opponent	GS	FG	3FG	FT	O-D-R	PF	TP	Α	T0	В	s	MP
San Diego Christian		4-5	0-0	2-4	0-1-1	0	10	6	1	0	3	22
at Arizona State	*	1-8	0-2	2-2	0-3-3	1	4	3	2	0	0	26
McNeese		3-5	1-2	2-6	0-1-1	3	9	2	1	1	0	21
Eastern Illinois		2-6	0-2	1-1	1-4-5	0	5	4	3	1	2	20
vs. Sacramento State		3-5	1-2	3-4	0-3-3	4	10	3	3	0	1	16
vs. Georgia		2-8	0-2	2-2	0-1-1	1	6	0	0	0	0	18
vs. Washington State		3-11	0-5	0-0	1-2-3	0	6	4	1	0	0	18
at San Diego	*	4-7	0-2	3-6	0-3-3	3	11	0	1	0	0	32
Bradley	*	2-8	1-4	8-8	1-4-5	2	13	5	2	0	1	32
California												
Gonzaga												
at Wyoming												
Utah State												
at Colorado State												
San Jose State												
at Boise State												
Fresno State												
at New Mexico												
Colorado State												
at UNLV												
Air Force												
at Fresno State												
at Nevada												
Wyoming												
UNLV												
at Air Force												
at San Jose State												
Boise State												
Nevada												

MISCELLANEOUS STATS / SAN DIEGO STATE RECORD

2017-	-18 Season		Career	Career
Category	Games	SDSU W/L	Games	SDSU W/I
Double-Figure Scoring	4	4-0	51	36-15
Double-Figure Assists	0	0-0	0	0-0
Double-Doubles	0	0-0	0	0-0
Led SDSU in Scoring	0	0-0	26	16-10
Led SDSU in Rebounding	0	0-0	0	0-0
Led SDSU in Assists	3	3-0	28	19-9
15+ Point Games	0	0-0	20	15-5
5+ Assist Games	2	2-0	10	9-1
One Turnover or Less	5	4-1	34	26-8
Consecutive Games	Current	Long		
Double-Figure Scoring	2	8		
With At Least 1 Assist	1	11		
Played 30 or More Minutes	2	4		
Consecutive Made FTs	9	17		

HEMSLEY CAREER STATISTICS

Year	G-GS	MinAvg.	FG-FGA	Pct.	3P-3PA	Pct.	FT-FTA	Pct.	OR	DR	Reb	Avg.	PF-D	AT	TO	BS	ST	Pts	Avg.
15-16	37-25	1,014-27.4	147-342	.430	42-118	.356	107-141	.759	19	70	89	2.4	82-3	68	71	12	27	443	12.0
16-17	32-31	917-28.7	146-352	.415	56-150	.373	64-102	.627	16	62	78	2.4	67-1	66	64	9	20	412	12.9
17-18	9-3	205-22.8	24-63	.381	3-21	.143	23-33	.697	3	22	25	2.8	14-0	27	14	2	7	74	8.2
Totals	78-59	2,136-27.4	317-757	.419	101-289	.349	194-276	.703	38	154	192	2.5	163-4	161	149	23	54	929	11.9

Points

Season 6 at San Diego (11-30-17) 6 vs. Sacramento State (11-23-17) 15 vs. UC Irvine (11-16-16) Career

Rebounds

9 vs. Sacramento State (11-23-17) Season 14 at Washington (2-18-16) Career

Assists

2 at San Diego (11-30-17) Season 2 at San Diego (11-30-17) Career 2 vs. Stanford (2-6-16) 2 at Utah (1-27-16)

Field Goals

Season	2 vs. Bradley (12-3-17)
	2 at San Diego (11-30-17)
	2 vs. Washington State (11-26-17)
	2 vs. Georgia (11-24-17)
	2 vs. Sacramento State (11-23-17)
	2 vs. Eastern Illinois (11-20-17)
	2 vs. SD Christian (11-10-17)
Career	4 vs. Oregon (2-22-17)
	4 vs. Colorado (2-5-17)
	4 at Washington State (2-21-16)
	4 vs. Stanford (2-6-16)
Career	2 vs. Sacramento State (11-23-17 2 vs. Eastern Illinois (11-20-17) 2 vs. SD Christian (11-10-17) 4 vs. Oregon (2-22-17) 4 vs. Colorado (2-5-17) 4 at Washington State (2-21-16)

Field Goals Attempted

Season	5 vs. Bradley (12-3-17)
	5 at San Diego (11-30-17)
	5 vs. Georgia (11-24-17)
Career	8 at Washington State (2-21-16)

Three-Point Field Goals

Season Career

Three-Point FG Attempted

Season Career

Free Throws

Season	2 at San Diego (11-30-17)
	2 vs. Sacramento State (11-23-17
Career	7 vs. UC Irvine (11-16-16)

7)

Free Throws Attempted

Season	3 at San Diego (11-30-17)
Career	12 vs. UC Irvine (11-16-16)

Steals

Season	2 vs. McNeese (11-17-17)
Career	2 vs. McNeese (11-17-17)
	2 vs. UC Irvine (11-16-16)

Blocked Shots

Season	3 vs. McNeese (11-17-17)
Career	4 vs. San Diego State (11-21-16)
	4 vs. South Dakota State (11-11-16)

Minutes Played

Season	20 vs. Georgia (11-24-17)
	20 vs. McNeese (11-17-17)
Career	34 vs IIC Irvine (11-16-16)

45 • KAMERON ROOKS

CENTER • 7-1 • 266 • SENIOR - TR SAN MARCOS, CALIF. (CALIFORNIA)

Quick Hits

- * Is a 54.0-percent shooter for his career.
- * Aveaging 6.1 rebounds over his last seven games.
- Wyoming) on this season's schedule.

Season Highlights

* Had four points and one blocked shot in his SDSU debut vs. San Diego Christian (11-10-17).

* Pulled down seven rebounds, including four on the offensive glass, blocked three shots and tied his career high with two steals vs. McNeese (11-17-17).

* Scored four points and had five rebounds, including three offensive, vs. Eastern Illinois (11-20-17).

* Posted six points, nine rebounds, one blocked shot and one steal in 12 minutes vs. Sacramento State (11-23-17).

* Totaled four points, six rebounds and one assist in 20 minutes vs. Georiga (11-24-17). * Tallied six points, seven rebounds, a career- and game-high two assists, and two blocked shots at San Diego (11-30-17).

* Blocked a game-high two shots to go with four points and five rebounds vs. Bradley (12-3-17).

	20	17-18	3 GAM	E-BY-	GAME ST	TATIS	TICS					
Opponent	GS	FG	3FG	FT	O-D-R	PF	TP	A	T0	B	S	MF
San Diego Christian	*	2-2	0-0	0-0	1-2-3	0	4	0	0	1	0	15
at Arizona State	*	1-1	0-0	0-0	1-0-1	3	2	0	1	0	0	10
McNeese	*	1-4	0-0	0-0	4-3-7	1	2	1	1	3	2	20
Eastern Illinois	*	2-3	0-0	0-0	3-2-5	0	4	0	1	1	0	16
vs. Sacramento State	*	2-3	0-0	2-2	4-5-9	2	6	0	0	1	1	12
vs. Georgia	*	2-5	0-0	0-2	4-2-6	3	4	1	0	0	0	20
vs. Washington State	*	2-2	0-0	0-0	2-2-4	0	4	0	0	0	0	10
at San Diego	*	2-5	0-0	2-3	2-5-7	1	6	2	2	2	0	17
Bradley	*	2-5	0-0	0-0	2-3-5	0	4	0	1	2	0	17
California												
Gonzaga												
at Wyoming												
Utah State												
at Colorado State												
San Jose State												
at Boise State												
Fresno State												
at New Mexico												
Colorado State												
at UNLV												
Air Force												
at Fresno State												
at Nevada												
Wyoming												
UNLV												
at Air Force												
at San Jose State												
Boise State												
Nevada												

MISCELLANEOUS STATS / SAN DIEGO STATE RECORD

2017-	18 Season		Career	Career
Category	Games	SDSU W/L	Games	SDSU W/I
Double-Figure Scoring	0	0-0	4	0-0
Double-Figure Rebounds	0	0-0	3	0-0
Double-Doubles	0	0-0	1	0-0
Led SDSU in Scoring	0	0-0	0	0-0
Led SDSU in Rebounding	0	0-0	0	0-0
Led SDSU in Assists	1	1-0	1	1-0
15+ Point Games	0	0-0	1	0-0
One Turnover or Less	8	6-2	60	6-2
Multiple Blocked Shots	3	3-0	19	3-0
Consecutive Games	Current	Long		
Double-Figure Scoring	0	1		
With At Least 1 Blocked Shot	2	4		
With At Least 1 Assist	0	3		
One Turnover or Less	1	12		

ROOKS CAREER STATISTICS * - California G-GS FG-FGA **OR** 13 **Avg.** 1.6 Year Min.-Avg. Pct. 3P-3PA FT-FTA PF-D TO Pts Avg. 1.3 Pct. Pct. DR Reb A1 BS ST .429 0-0 .529 3 13-14 26-0 182-7.0 12-28 .000 9-17 28 41 31-0 4 6 10 33 3.6 4.9 12 15-16* 33-10 566-17.2 47-82 .573 0-0 .000. 26-46 .565 63 42 98 161 4.9 98-6 18 28 5 120 65 16-17* 24-10 411-17.1 41-75 .547 0-0 .000 36-60 .600 107 4.5 60-4 8 20 22 4 118 17-18 9_9 137-15.2 16-30 533 0-0 .000 4-7 571 23 24 47 10-0 4 6 10 36 4.0 Totals 92-29 1,296-14.1 116-215 .540 0-0 .000 75-130 .577 141 215 356 3.9 199-10 28 50 70 15 307 3.3

- * Has made two field goals in six straight games.

 - * Has previously played against four teams (Arizona State, Fresno State, Nevada,



Game 1

San Diego State 91 San Diego Christian 52 Nov. 10, 2017 + San Diego, Calif. Viejas Arena + Att.: 11,285

SAN DIEGO - San Diego State opened the Brian Dutcher Era with a 91-52 victory over San Diego Christian at Viejas Arena. The game marked the first of Dutcher's head coaching career after serving as an assistant under Steve Fisher for 18 seasons.

The Dutcher-led Aztecs opened the night by scoring 14 unanswered points and were never threatened the rest of the night. SDSU kept the Hawks from reaching double digits for almost 10 minutes. A basket by Derrick Novsek gave San Diego Christian its ninth and 10th points with 10:43 left in the first half to make it a 27-10 game.

The Aztecs led at halftime, 46-24, thanks to 56.7-percent shooting. On two-point attempts alone, SDSU was connecting at a 76.2-percent clip (16-21).

The second half was more of the same from San Diego State as it made 55.6 percent from the floor and made 11 of 13 attempts from the charity stripe. Defensively, SDSU did not allow the Hawks to get to the free-throw line. For the game, San Diego Christian was 3-for-4 from the charity stripe.

SDSU had two players reach double figures in scoring, but had six others score at least six points. Malik Pope made nine of his 11 shot attempts for a game-high 20 points. Jeremy Hemsley chipped in 10 points to go with a game-high six assists.

Pope received the starting assignment and was joined by three players who had never suited up for the Aztecs in graduate transfer Kameron Rooks, junior transfer Devin Watson and true freshman Matt Mitchell. Senior Trey Kell filled out the group.

SDC	FG	3FG	FT	R	F	TP	A	TO	B	S	MP
Short*	4-7	1-2	0-0	2	3	9	1	0	0	1	17
Crankshaw*	2-4	2-3	0-0	6	3	6	3	4	1	2	29
Frederick*	4-11	2-8	0-0	1	3	10	3	3	0	1	25
Novsek*	6-16	1-6	0-0	5	1	13	4	3	0	2	36
Stanley*	0-4	0-3	0-0	1	3	0	0	0	0	0	20
Dumas	0-3	0-3	0-0	0	1	0	0	0	0	0	8
Watkins	0-3	0-0	0-0	0	0	0	1	0	0	0	11
Gonzalez	1-4	0-1	2-2	0	3	4	1	1	0	1	11
Corbett	0-1	0-1	0-0	0	1	0	0	0	0	0	6
Williams	0-0	0-0	1-2	1	1	1	1	0	0	0	7
Van Ommerin	0-4	0-3	0-0	3	0	0	1	0	0	0	11
Limon	1-2	1-2	0-0	0	1	3	0	1	0	0	4
Halloway	3-5	0-0	0-0	5	2	6	1	2	0	0	15
Team				3				1			
Totals	21-64	7-32	3-4	27	22	52	16	15	1	7	200
SDSU	FG	3FG	FT	R	F	TP	A	T0	B	S	MP
Mitchell*	1-8	0-5	4-4	8	1	6	2	3	1	2	18
Pope*	9-11	1-2	1-4	6	0	20	0	0	1	0	18
Rooks*	2-2	0-0	0-0	3	0	4	0	0	1	0	15
Watson*	2-5	0-2	4-4	2	1	8	2	2	0	3	24
Kell*	3-3	2-2	1-2	1	3	9	1	1	0	0	18
Sohikish	1-1	0-0	2-2	1	1	4	0	0	0	0	3
McDaniels	1-3	0-1	0-2	5	0	2	2	1	2	0	20
Montana	2-6	1-5	4-4	4	1	9	0	2	0	2	19
Schakel	2-5	1-4	2-2	3	3	7	0	0	0	1	15
Narain	4-4	0-0	1-1	7	0	9	1	1	0	0	19
Gill-Caesar	1-4	0-2	1-2	0	1	3	0	0	0	0	9
Hemsley	4-5	0-0	2-4	1	0	10	6	1	0	3	22
Team				3							
Totals	32-57	5-232	2-31	44	11	91	14	11	5	11	200

Halftime: San Diego State 46, San Diego Christian 24. FG%: San Diego State 56.1, San Diego Christian 32.8. 3FG%: San Diego Christian 21.9, San Diego State 21.7. FT%: San Diego Christian 75.0, San Diego State 71.0. Officials: Jeff Wooten, Wilson Holland, Ryan McDaniel. Technicals: None.



Game 2

Arizona State 90 San Diego State 68 Nov. 14, 2017 ◆ Tempe, Ariz. Wells Fargo Arena ◆ Att.: 6,640

TEMPE, Ariz. - San Diego State rallied from a 10-point first-half deficit to lead at halftime, but could not hold its advantage as Arizona State stormed back in the second half to defeat the Aztecs, 90-68, at Wells Fargo Arena.

SDSU scored the first five points of the game and enjoyed a three-point lead through the first media timeout. The tide began to turn with a De'Quon Lake layup, which led to another by Kodi Justice, but Devin Watson and Malik Pope connected for an alleyoop to help the Aztecs regain the lead at 11-10 with 13:41 left.

The Pope dunk, however, would be a blip on ASU's radar as the hosts responded by scoring nine straight points. Max Montana briefly stopped the run with a three-pointer only to have the Sun Devils score five additional points to go up, 24-14.

San Diego State then made its next nine field goal attempts to move in front, 38-32. Of the those nine buckets, three were Montana treys, giving him four in four tries. The Aztecs ultimately led at halftime, 40-34.

Things started well for SDSU out of the break as Pope banked in a three-pointer to move its advantage to nine. ASU scored seven unanswered points to get within two, but Pope answered with a dunk.

With the Aztecs up, 47-45, the Sun Devils outscored the Aztecs, 31-5, over the next 10:11, to take a 76-52 lead with 6:56 left in the game. SDSU never got closer than 18 points the rest of the way.

Trey Kell led the Aztecs with 16 points and 10 rebounds with Pope adding 14 points and eight boards. Montana finished with 15 points.

Tra Holder had 24 points for an ASU side that featured five double-figures scorers.

SDSU	FG	3FG	FT	R	F	TP	A	T0	B	S	MP
Pope*	5-10	2-4	2-3	8	3	14	0	3	1	3	25
Rooks*	1-1	0-0	0-0	1	3	2	0	1	0	0	10
Watson*	4-14	0-2	0-1	4	1	8	9	2	0	0	36
Kell*	6-14	2-3	2-2	10	1	16	4	4	1	0	33
Hemsley*	1-8	0-2	2-2	3	1	4	3	2	0	0	26
Sohikish	0-1	0-1	0-0	0	0	0	0	0	0	0	1
McDaniels	0-1	0-0	0-0	1	0	0	0	0	0	0	9
Montana	5-8	4-6	1-2	2	2	15	1	1	0	1	21
Mitchell	0-4	0-2	3-4	2	5	3	1	2	0	0	17
Schakel	1-2	0-1	0-0	3	0	2	0	0	0	0	8
Narain	2-3	0-0	0-0	1	4	4	0	0	0	0	14
Team				1							
Totals	25-66	8-21	0-14	36	20	68	18	15	2	4	200
ASU	FG	3FG	FT	R	F	TP	A	TO	B	s	MP
Shibel*	0-2	0-2	0-0	0	2	0	1	0	0	0	14
Shibel* White*				0 15	2 3	0 16		0 6	0 1	0 1	14 32
	0-2	0-2	0-0	•	-	•	1	•	•	•	
White*	0-2 5-10	0-2 0-0	0-0 6-9	15	3	16	1 1	6	1	1	32
White* Holder*	0-2 5-10 7-14	0-2 0-0 4-9	0-0 6-9 6-7	15 8	3 3	16 24	1 1 6	6 2	1 0	1 2	32 36
White* Holder* Evans II*	0-2 5-10 7-14 4-9	0-2 0-0 4-9 1-4	0-0 6-9 6-7 5-6	15 8 6	3 3 2	16 24 14	1 1 6 6	6 2 1	1 0 0	1 2 2	32 36 36
White* Holder* Evans II* Justice*	0-2 5-10 7-14 4-9 4-7	0-2 0-0 4-9 1-4 1-3	0-0 6-9 6-7 5-6 0-0	15 8 6 1	3 3 2 0	16 24 14 9	1 1 6 6 0	6 2 1 2	1 0 0 2	1 2 2 2	32 36 36 32
White* Holder* Evans II* Justice* Martin	0-2 5-10 7-14 4-9 4-7 4-12	0-2 0-0 4-9 1-4 1-3 2-7	0-0 6-9 6-7 5-6 0-0 2-2	15 8 6 1 3	3 3 2 0 2	16 24 14 9 12	1 6 6 0 3	6 2 1 2 1	1 0 0 2 0	1 2 2 2 2	32 36 36 32 33
White* Holder* Evans II* Justice* Martin Witherill	0-2 5-10 7-14 4-9 4-7 4-12 0-0	0-2 0-0 4-9 1-4 1-3 2-7 0-0	0-0 6-9 6-7 5-6 0-0 2-2 0-0	15 8 6 1 3 1	3 3 2 0 2 0	16 24 14 9 12 0	1 6 6 0 3 0	6 2 1 2 1 0	1 0 2 0 0	1 2 2 2 2 0	32 36 36 32 33 1
White* Holder* Evans II* Justice* Martin Witherill Fogerty	0-2 5-10 7-14 4-9 4-7 4-12 0-0 0-0	0-2 0-0 4-9 1-4 1-3 2-7 0-0 0-0	0-0 6-9 5-6 0-0 2-2 0-0 0-0	15 8 6 1 3 1 0	3 3 2 0 2 0 0 0	16 24 14 9 12 0 0	1 6 6 0 3 0 0	6 2 1 2 1 0 0	1 0 2 0 0 0	1 2 2 2 2 0 0	32 36 36 32 33 1 1

Halftime: San Diego State 40, Arizona State 34. FG%: Arizona State 50.8, San Diego State 37.9. 3FG%: San Diego State 38.1, Arizona State 32.0. FT%: Arizona State 80.0, San Diego State 71.4. Officials: Randy McCall, David Hall, Eric Curry. Technicals: None.



Game 3

San Diego State 83 McNeese 52 Nov. 17, 2017 + San Diego, Calif. Viejas Arena + Att.: 10,702

SAN DIEGO - San Diego State bounced back from its first loss of the season and handled McNeese, 83-52, at Viejas Arena.

The Aztecs scored the first nine points of the game and never looked back, leading from wire-to-wire. The Cowboys, however, made it somewhat of a game shortly after SDSU's ninth point, rallying to get within 13-11. From there, San Diego State put up seven unanswered points to lead by nine again.

The 7-0 run was a glimpse of what was to come the rest of the first half as it was a part of an opening-period-ending 26-8 blitz of McNeese, which trailed at halftime, 46-19. The Cowboys made just eight of their 32 attempts from the field, including a 1-for-11 effort from three-point distance in the first 20 minutes.

The second half was more of the same from the Aztecs, so much so that head coach Brian Dutcher sat all five of his starters with 10:47 left in the game. SDSU led by as many as 32 points in the final 10 minutes to cruise to the 31-point win.

Three of the Aztecs' five starters reached double figures in scoring and the group was led by Devin Watson's season-high 20 points. The junior added eight assists and just one turnover, giving him 17 assists and three miscues in his last two games.

Malik Pope chipped in 16 points and nine rebounds with Trey Kell contributing 13 points. Jeremy Hemsley and Jordan Schakel, meanwhile, scored nine and eight points, respectively, off the bench.

Quattarius Wilson had 15 points and eight rebounds to pace McNeese.

MCN	FG	3FG	FT	R	F	TP	A	TO	B	s	MP
Wilson*	7-11	0-0	1-1	8	3	15	1	3	1	1	32
Ugochukwu*	1-5	0-1	0-0	2	2	2	1	0	1	2	19
Ledoux, K.*	2-15	1-6	0-0	5	2	5	1	2	0	1	26
Harvey*	1-8	1-7	0-0	1	0	3	1	0	0	0	26
Greenwood*	2-5	1-4	4-4	4	4	9	0	1	0	0	26
Laku	2-3	0-1	0-0	1	1	4	0	0	1	1	12
Haywood	1-1	0-0	0-0	0	0	2	0	0	0	0	2
Hutchinson	0-2	0-0	0-0	1	1	0	0	0	0	1	5
Ledoux, J.	0-3	0-1	1-2	4	1	1	0	5	0	0	14
Bonnington	0-1	0-0	0-0	0	0	0	0	0	0	0	4
Hill	0-1	0-0	0-0	2	1	0	0	1	0	0	10
Henry Jr.	0-1	0-0	0-0	1	1	0	1	1	0	0	8
Brown	2-3	0-0	0-1	0	0	4	0	0	0	0	5
Owens	2-5	0-0	3-4	4	1	7	2	1	0	0	11
Team				3				2			
Totals	20-64	3-20	9-12	36	17	52	7	16	3	6	200
SDSU	FG	3FG	FT	R	F	TP	A	TO	B	S	MP
Mitchell*	1-6	0-3	0-0	3	0	2	3	1	0	0	19
Pope*	6-9	1-1	3-4	9	0	16	1	0	0	0	26
Rooks*	1-4	0-0	0-0	7	1	2	1	1	3	2	20
Watson*	8-14	1-3	3-3	4	1	20	8	1	0	1	27
Kell*	5-11	1-5	2-2	2	1	13	1	0	0	0	24
Sohikish										•	1
JOHIKISH	0-0	0-0	0-0	0	0	0	0	0	0	0	- 1
McDaniels	0-0 2-4	0-0		0 4	3	4	0 0	1	1	0	17
U U I I I I I I I I I I I I I I I I I I	2-4 3-6	0-0 2-5	0-0	4 4	3 1	4 8	•	•	1 1	0 1	17 19
McDaniels Schakel Narain	2-4 3-6 2-3	0-0 2-5 1-1	0-0 0-0 0-0 0-0 0-0	4 4 2	3	4	0	1 1 1	1 1 0	0 1 0	17 19 15
McDaniels Schakel Narain Gill-Caesar	2-4 3-6 2-3 2-5	0-0 2-5 1-1 0-2	0-0 0-0 0-0 0-0 0-0	4 4 2 3	3 1 4 1	4 8 5 4	0 0 1 1	1 1 1 1	1 1 0 0	0 1 0 1	17 19 15 11
McDaniels Schakel Narain	2-4 3-6 2-3	0-0 2-5 1-1	0-0 0-0 0-0 0-0 0-0	4 4 2 3 1	3 1 4	4 8 5	0 0 1	1 1 1	1 1 0	0 1 0	17 19 15
McDaniels Schakel Narain Gill-Caesar	2-4 3-6 2-3 2-5	0-0 2-5 1-1 0-2	0-0 0-0 0-0 0-0 0-0 2-6	4 4 2 3	3 1 4 1	4 8 5 4	0 0 1 1	1 1 1 1	1 1 0 0	0 1 0 1 0	17 19 15 11

Halftime: San Diego State 46, McNeese 19. FG%: San Diego State 49.3, McNeese 31.3. 3FG%: San Diego State 31.8, McNeese 15.0. FT%: McNeese 75.0, San Diego State 66.7. Officials: Bill Vinovich, Frank Harvey III, Rick Randall. Technicals: None.



Game 4

San Diego State 94 Eastern Illinois 63 Nov. 20, 2017 + San Diego, Calif. Viejas Arena + Att.: 9,821

SAN DIEGO - Freshman Matt Mitchell totaled 31 points on 10-14 shooting, including a 7-11 mark from three-point range as SDSU defeated Eastern Illinois, 94-63, at Viejas Arena on Monday night.

The Aztecs never trailed in the contest, and jumped out to an 18-point lead (26-8) just 9:54 into the first half. SDSU went into halftime with a 40-25 lead.

After Malik Pope nearly had a double double in the first half alone with 13 points and seven rebounds, Mitchell stole the show in the second half, recording 26 of SDSU's 54 second-half points in just 16 minutes of action.

SDSU used a 20-4 run in the second half to build a 76-45 lead with 8:25 left. During the run, Mitchell erupted for 16 points in only four and a half minutes, while the Aztecs as a team converted on seven of its eight shot attempts.

Pope finished with his first double double of the year and eighth of his career, tallying 17 points and 11 rebounds. Trey Kell and Devin Watson reached double figures with 14 and 10 points, respectively, while Kell tied his career-high with seven assists.

Mitchell's 31 points were the most by a freshman since Evan Burns scored 31 vs. New Mexico in 2003. With seven three-pointers on the night, Mitchell set a new freshman record, while his 31 points were the fourth most by any freshman in the nation this season. The seven converted three-pointers were also tied for second most nationally and the fourth most by an Aztec since 1996-97.

Eastern Illinois was led by Jajuan Starks' 17 points and seven rebounds.

EIU	FG	3FG	FT	R	F	TP	A	TO	B	S	MP
Starks*	7-10	3-4	0-0	7	2	17	1	2	2	1	31
Dama*	1-9	0-0	0-0	6	5	2	0	1	1	0	18
Jackson*	1-6	1-3	1-2	3	2	4	3	5	0	2	19
Lewis*	1-5	1-5	0-0	1	3	3	3	2	0	1	34
Goodwin*	6-14	1-5	1-1	4	1	14	1	3	0	2	26
Smith	1-6	0-5	2-2	2	2	4	4	1	0	0	23
Crossland	1-6	1-3	0-0	3	3	3	1	2	0	0	22
Chavers	4-5	1-1	2-2	3	1	11	0	0	1	0	10
Green	2-5	1-4	0-0	0	1	5	0	0	0	1	5
Price	0-0	0-0	0-0	1	1	0	0	1	0	0	3
Jones	0-0	0-0	0-0	0	0	0	0	0	0	0	2
Diallo	0-0	0-0	0-0	1	0	0	0	0	0	0	7
Team				4				1			
Totals	24-66	9-30	6-7	35	21	63	13	18	4	7	200
			• •		~ · ·				-		200
			• ·								200
SDSU	FG	3FG	FT	R	F	TP	A	<u>T0</u>	B	s	MP
SDSU Mitchell*			• ·						•		
	FG	3FG	FT	R	F	TP	A	TO	B	s	MP
Mitchell*	FG 10-14	3FG 7-11	FT 4-5	<u>R</u> 6	F	TP 31	A 3	TO 2	B	S 3	<u>MP</u> 29
Mitchell* Pope*	FG 10-14 8-14	3FG 7-11 1-1	FT 4-5 0-0	R 6 11 5 2	F 2	TP 31 17	A 3 2	TO 2 1	B 0	S 3 1	<u>MP</u> 29 30
Mitchell* Pope* Rooks*	FG 10-14 8-14 2-3	3FG 7-11 1-1 0-0	FT 4-5 0-0 0-0	R 6 11 5	F 2 1 0	TP 31 17 4	A 3 2 0	TO 2 1 1	0 1	s 3 1 0	<u>MP</u> 29 30 16
Mitchell* Pope* Rooks* Watson*	FG 10-14 8-14 2-3 2-6	3FG 7-11 1-1 0-0 1-2	FT 4-5 0-0 0-0 5-6	R 6 11 5 2	F 2 1 0 2	TP 31 17 4 10	A 3 2 0 3	TO 2 1 1 4	0 1 1 0	S 3 1 0 1	<u>MP</u> 29 30 16 26
Mitchell* Pope* Rooks* Watson* Kell*	FG 10-14 8-14 2-3 2-6 3-8	3FG 7-11 1-1 0-0 1-2 3-5	FT 4-5 0-0 0-0 5-6 5-8	R 6 11 5 2 5	F 2 1 0 2 1	TP 31 17 4 10 14	A 3 2 0 3 7	TO 2 1 1 4 2	B 0 1 1 0 0	S 3 1 0 1 0	MP 29 30 16 26 30
Mitchell* Pope* Rooks* Watson* Kell* Sohikish	FG 10-14 8-14 2-3 2-6 3-8 0-1	3FG 7-11 1-1 0-0 1-2 3-5 0-0	FT 4-5 0-0 0-0 5-6 5-8 0-0	R 6 11 5 2 5 1	F 2 1 0 2 1 0	TP 31 17 4 10 14 0	A 3 2 0 3 7 0	TO 2 1 1 4 2 0	0 1 1 0 0 0	s 3 1 0 1 0 0	MP 29 30 16 26 30 3
Mitchell* Pope* Rooks* Watson* Kell* Sohikish McDaniels	FG 10-14 8-14 2-3 2-6 3-8 0-1 1-3	3FG 7-11 1-1 0-0 1-2 3-5 0-0 0-2	FT 4-5 0-0 0-0 5-6 5-8 0-0 0-2	R 6 11 5 2 5 1 2	F 2 1 0 2 1 0 0 0	TP 31 17 4 10 14 0 2	A 3 2 0 3 7 0 0	TO 2 1 1 4 2 0 0	B 0 1 0 0 0 0	s 3 1 0 1 0 0 0	MP 29 30 16 26 30 3 10
Mitchell* Pope* Rooks* Watson* Kell* Sohikish McDaniels Schakel	FG 10-14 8-14 2-3 2-6 3-8 0-1 1-3 1-3	3FG 7-11 1-1 0-0 1-2 3-5 0-0 0-2 1-2	FT 4-5 0-0 5-6 5-8 0-0 0-2 1-2	R 6 11 5 2 5 1 2 1	F 2 1 0 2 1 0 0 1	TP 31 17 4 10 14 0 2 4	A 3 2 0 3 7 0 0 1	TO 2 1 1 4 2 0 0 0 0	B 0 1 1 0 0 0 1 0	S 3 1 0 1 0 0 0 0 0	MP 29 30 16 26 30 3 10 20
Mitchell* Pope* Rooks* Watson* Kell* Sohikish McDaniels Schakel Narain	FG 10-14 8-14 2-3 2-6 3-8 0-1 1-3 1-3 3-3	3FG 7-11 1-1 0-0 1-2 3-5 0-0 0-2 1-2 0-0	FT 4-5 0-0 5-6 5-8 0-0 0-2 1-2 1-2	R 6 11 5 2 5 1 2 1 1	F 2 1 0 2 1 0 0 1 2	TP 31 17 4 10 14 0 2 4 7	A 3 2 0 3 7 0 0 0 1 0	TO 2 1 1 4 2 0 0 0 0 0 0	B 0 1 0 0 0 0 1 0 0	S 3 1 0 1 0 0 0 0 0 0	MP 29 30 16 26 30 3 10 20 11
Mitchell* Pope* Rooks* Watson* Kell* Sohikish McDaniels Schakel Narain Gill-Caesar	FG 10-14 8-14 2-3 2-6 3-8 0-1 1-3 1-3 3-3 0-0	3FG 7-11 1-1 0-0 1-2 3-5 0-0 0-2 1-2 0-0 0-0 0-0	FT 4-5 0-0 0-0 5-6 5-8 0-0 0-2 1-2 1-2 1-2 0-0	R 6 11 5 2 5 1 2 1 1 0	F 2 1 0 2 1 0 0 1 2 0	TP 31 17 4 10 14 0 2 4 7 0	A 3 2 0 3 7 0 0 0 1 0 1	TO 2 1 1 4 2 0 0 0 0 0 0 0	B 0 1 1 0 0 0 1 0 0 0 0	s 3 1 0 1 0 0 0 0 0 0 0 0	MP 29 30 16 26 30 10 20 11 5

Halftime: San Diego State 40, Eastern Illinois 25. FG%: San Diego State 52.5, Eastern Illinois 36.4. **3FG%:** San Diego State 52.0, Eastern Illinois 30.0. FT%: Eastern Illinois 85.7, San Diego State 65.4. **Officials:** Michael Irving, Glen Mayberry, Brent Meaux. **Technicals:** None.



Game 5

San Diego State 89 Sacramento State 52 Nov. 23, 2017 + Fullerton, Calif. Titan Gym + Att.: 2,131

FULLERTON, Calif. - San Diego State led Sacramento State, 12-0, before the game was three minutes old and cruised to victory in the quarterfinal round of the Wooden Legacy, 89-52, at Titan Gym on the campus of Cal State Fullerton.

The Hornets committed three turnovers and missed both of their shots, each of which were three-point attempts, and the Aztecs made five of their first six shots to race out to the 12-0 lead.

Both teams went scoreless for the next 1:42 before Sacramento State snapped its scoreless streak with a Izayah Mauriohooho-Le'afa free throw with 15:24 left. SDSU ended up closing the half on a 37-13 run to take a 49-14 lead at halftime.

In the first half, San Diego State limited Sacramento State to 23.1-percent shooting, including an 0-for-13 effort from behind the three-point arc. The Aztecs, meanwhile, knocked down seven three-pointers and were 12-of-15 from the charity stripe.

When action resumed, SDSU grew its lead to 47 points, leading 65-18, with 15:12 to play. Soon thereafter, all of the Aztecs' starters were out of the game.

The Hornets nearly outscored San Diego State in the second half, putting up 40 points and allowing 38 to the Aztecs. Despite the nearly equal half, SDSU never let the Hornets get closer than 37 points.

Devin Watson led the Aztecs with 12 points and Jalen McDaniels grabbed a career-high 13 rebounds. Kell and Matt Mitchell each had 11 points and Jeremy Hemsley added 10.

SDSU	FG	3FG	FT	R	F	TP	A	T0	B	S	MP
Mitchell*	3-8	2-6	3-4	3	1	11	1	1	0	0	20
Pope*	3-5	1-1	0-1	5	2	7	2	0	0	1	16
Rooks*	2-3	0-0	2-2	9	2	6	0	0	1	1	12
Watson*	4-9	2-6	2-2	1	1	12	2	1	0	3	23
Kell*	4-6	1-1	2-2	0	2	11	2	2	0	0	14
Sohikish	1-1	0-0	0-0	0	0	2	1	1	0	1	6
McDaniels	2-7	0-1	4-4	13	4	8	0	2	0	0	28
Schakel	2-7	1-4	0-0	4	1	5	1	1	0	0	23
Narain	3-5	0-1	2-4	2	3	8	0	4	0	1	24
Gill-Caesar	2-5	2-3	3-4	5	1	9	1	5	0	1	18
Hemsley	3-5	1-2	3-4	3	4	10	3	3	0	1	16
Team				5							
Totals	29-61	0-25	21-27	50	21	89	13	20	1	9	200
SSU	FG	3FG	FT	R	F	TP	A	TO	B	S	MP
<u>SSU</u> Strings*	FG 3-10	0-5	FT 4-5	R 7	F	10	2	2	1	S 0	28
Strings* Patton*		0-5 0-0	4-5 1-4	7 4	1	10 5	2	2	1	0 0	28 19
Strings* Patton* M. Le'afa*	3-10 2-4 1-6	0-5 0-0 0-2	4-5 1-4 1-2	7 4 1	1	10 5 3	2 0 2	2 3 4	1	0	28 19 22
Strings* Patton* M. Le'afa* Hicks*	3-10 2-4 1-6 2-5	0-5 0-0 0-2 2-5	4-5 1-4 1-2 2-3	7 4 1 0	1 1 3 4	10 5 3 8	2 0 2 2	2 3 4 2	1	0 0 1 1	28 19 22 20
Strings* Patton* M. Le'afa* Hicks* Tolbert*	3-10 2-4 1-6 2-5 2-9	0-5 0-0 0-2 2-5 0-2	4-5 1-4 1-2	7 4 1 0 2	1 1 3 4 5	10 5 3 8 4	2 0 2	2 3 4 2 4	1 2 0	0 0 1	28 19 22
Strings* Patton* M. Le'afa* Hicks* Tolbert* Jacobs	3-10 2-4 1-6 2-5 2-9 0-1	0-5 0-0 0-2 2-5 0-2 0-0	4-5 1-4 1-2 2-3	7 4 1 0 2 2	1 1 3 4 5 2	10 5 3 8 4 0	2 0 2 2 2 1	2 3 4 2 4 2	1 2 0 0	0 0 1 1	28 19 22 20 22 14
Strings* Patton* M. Le'afa* Hicks* Tolbert* Jacobs Wu	3-10 2-4 1-6 2-5 2-9	0-5 0-0 0-2 2-5 0-2 0-2 0-0 1-5	4-5 1-4 1-2 2-3 0-1	7 4 1 0 2 2 2	1 1 3 4 5 2 1	10 5 3 8 4	2 0 2 2 2 1 2	2 3 4 2 4	1 2 0 0 0 0 0 0	0 0 1 1 1	28 19 22 20 22 14 29
Strings* Patton* M. Le'afa* Hicks* Tolbert* Jacobs Wu Wright	3-10 2-4 1-6 2-5 2-9 0-1 3-8 2-2	0-5 0-0 0-2 2-5 0-2 0-0 1-5 2-2	4-5 1-4 1-2 2-3 0-1 0-0	7 4 1 0 2 2 2 1	1 1 3 4 5 2 1 0	10 5 3 8 4 0 7 6	2 0 2 2 2 1	2 3 4 2 4 2	1 2 0 0 0 0	0 0 1 1 1 0 0 0	28 19 22 20 22 14 29 3
Strings* Patton* M. Le'afa* Hicks* Tolbert* Jacobs Wu	3-10 2-4 1-6 2-5 2-9 0-1 3-8	0-5 0-0 0-2 2-5 0-2 0-2 0-0 1-5	4-5 1-4 1-2 2-3 0-1 0-0 0-0	7 4 1 0 2 2 2	1 1 3 4 5 2 1	10 5 3 8 4 0 7	2 0 2 2 2 1 2	2 3 4 2 4 2 4 2 0	1 2 0 0 0 0 0 0	0 0 1 1 0 0	28 19 22 20 22 14 29
Strings* Patton* M. Le'afa* Hicks* Tolbert* Jacobs Wu Wright	3-10 2-4 1-6 2-5 2-9 0-1 3-8 2-2 1-1 1-2	0-5 0-0 0-2 2-5 0-2 0-0 1-5 2-2 0-0 0-0	4-5 1-4 1-2 2-3 0-1 0-0 0-0 0-0 0-0 0-0 0-3	7 4 1 2 2 2 1 1 2	1 1 3 4 5 2 1 0 3 4	10 5 3 8 4 0 7 6 2 2	2 0 2 2 2 1 2 0	2 3 4 2 4 2 0 1 1 1	1 2 0 0 0 0 0 0 0	0 0 1 1 0 0 0 1 0	28 19 22 20 22 14 29 3 12 15
Strings* Patton* M. Le'afa* Hicks* Tolbert* Jacobs Wu Wright Fowler	3-10 2-4 1-6 2-5 2-9 0-1 3-8 2-2 1-1	0-5 0-0 0-2 2-5 0-2 0-0 1-5 2-2 0-0 0-0 1-2	4-5 1-4 1-2 2-3 0-1 0-0 0-0 0-0 0-0 0-0	7 4 1 0 2 2 2 1 1 2 1	1 1 3 4 5 2 1 0 3	10 5 3 8 4 0 7 6 2 2 3	2 0 2 2 2 2 2 1 2 0 0 0 0 0	2 3 4 2 4 2 4 2 0 1 1 1 2	1 2 0 0 0 0 0 0 0 0	0 0 1 1 0 0 0 1 0	28 19 22 20 22 14 29 3 12 15 8
Strings* Patton* M. Le'afa* Hicks* Tolbert* Jacobs Wu Wright Fowler Martin	3-10 2-4 1-6 2-5 2-9 0-1 3-8 2-2 1-1 1-2	0-5 0-0 0-2 2-5 0-2 0-0 1-5 2-2 0-0 0-0	4-5 1-4 1-2 2-3 0-1 0-0 0-0 0-0 0-0 0-0 0-3	7 4 1 0 2 2 2 2 1 1 2 1 1	1 1 3 4 5 2 1 0 3 4	10 5 3 8 4 0 7 6 2 2	2 0 2 2 2 1 2 0 0 0	2 3 4 2 4 2 0 1 1 1	1 2 0 0 0 0 0 0 0 0 0 0 0	0 0 1 1 0 0 0 1 0	28 19 22 20 22 14 29 3 12 15
Strings* Patton* M. Le'afa* Hicks* Tolbert* Jacobs Wu Wright Fowler Martin Perez	3-10 2-4 1-6 2-5 2-9 0-1 3-8 2-2 1-1 1-2 1-3	0-5 0-0 0-2 2-5 0-2 0-0 1-5 2-2 0-0 0-0 1-2 00	4-5 1-4 1-2 2-3 0-1 0-0 0-0 0-0 0-0 0-0 0-3 0-0	7 4 1 0 2 2 2 1 1 2 1	1 1 3 4 5 2 1 0 3 4 0	10 5 3 8 4 0 7 6 2 2 3	2 0 2 2 2 2 1 2 0 0 0 0 0	2 3 4 2 4 2 4 2 0 1 1 1 2	1 2 0 0 0 0 0 0 0 0 0 0 0 0	0 0 1 1 0 0 0 1 0 1 0	28 19 22 20 22 14 29 3 12 15 8

Halftime: San Diego State 49, Sacramento State 14. FG%: San Diego State 47.5, Sacramento State 35.8. 3FG%: San Diego State 40.0, Sacramento State 26.1. FT%: San Diego State 77.8, Sacramento State 44.4. Officials: Mike Scyphers, Ed Crenshaw, Rick Batsell. Technicals: None.



Game 6

San Diego State 75 Georgia 68 Nov. 24, 2017 + Fullerton, Calif. Titan Gym + Att.: 2,513

FULLERTON, Calif. - San Diego State rallied from a 12-point firsthalf deficit and defeated Georgia, 75-68, in the semifinals of the Wooden Legacy.

The Aztecs won by doing the little things, such as outrebounding the Bulldogs, 48-44, taking and making more free throws, and committing a season-low five turnovers. All of that, however, was not present during an opening-game run that saw Georgia jump out to a 16-4 lead nearly eight minutes into the game.

The Bulldogs led 6-0 before Trey Kell ended SDSU's 0-for-8 start from the field to begin the contest. On the Aztecs' second possession following the Kell bucket, Malik Pope was issued a foul and then a technical, giving him three personal fouls with 15:11 left. He did not return until the second half.

SDSU, meanwhile, plugged away without its leading scorer and rebounder, and went on a 7-0 run to get within five points. Georgia, however, answered with back-to-back threes to push its lead back to double figures.

The Aztecs later went on an 18-3 run to take a 31-27 lead with four minutes to go and eventually went into halftime down, 34-33.

The second half was a back-and-forth affair and the score was tied at 61 with 5:12 remaining after Matt Mitchell made two free throws. Georgia moved ahead, 64-63, on a trey by William Jackson II, but the Aztecs responded with a Pope tip-in and a Mitchell three. The four points were part of a larger 13-3 run that put SDSU ahead by eight in a game it won by seven.

Devin Watson had a team-high 16 points, Kell turned in 13 points and a game-high nine rebounds, and Mitchell finished with 13 points. Jalen McDaniels added a career-high 11 points and eight rebounds.

UGA	FG	3FG	FT	R	F	TP	A	TO	B	S	MP
Maten*	4-15	1-5	8-8	7	3	17	0	5	1	2	32
Wilridge*	1-2	0-1	0-0	1	2	2	1	0	1	1	10
Hammonds*	1-5	0-2	0-0	5	2	2	0	1	0	0	20
Ogbeide*	2-6	0-0	3-4	7	3	7	2	0	0	0	17
Jackson II*	6-13	4-7	1-2	3	2	17	4	0	1	0	34
Harris	0-0	0-0	0-0	1	1	0	1	1	0	0	2
Parker	2-3	1-2	0-0	3	2	5	0	0	0	0	18
Crump	3-7	1-5	0-0	1	3	7	1	2	0	0	23
Diatta	0-1	0-0	0-0	3	1	0	1	1	0	0	12
Hightower	2-4	0-0	0-0	3	1	4	2	0	0	0	8
Claxton	3-7	1-2	0-3	7	2	7	0	2	3	0	24
Team				3							
Totals	24-63	8-241	2-17	44	22	68	12	12	6	3	200
SDSU	FG	3FG	FT	R	F	TP	A	TO	B	S	MP
Mitchell*	4-11	1-5	4-4	2	3	13	0	2	0	0	27
Pope*	4-12	0-2	1-2	7	4	9	1	1	2	0	19
Rooks*	2-5	0-0	0-2	6	3	4	1	0	0	0	20
Watson*	5-12	1-4	5-5	4	0	16	4	1	0	0	36
Kell*	5-17	0-4	3-4	9	0	13	5	0	0	1	38
McDaniels	2-6	0-0	7-8	8	2	11	0	0	0	1	26
Schakel	1-2	1-2	0-0	3	3	3	1	1	0	0	15
Narain	0-0	0-0	0-0	0	0	0	0	0	0	0	1
Hemsley	2-8	0-2	2-2	1	1	6	0	0	0	0	18
Team				8							
Totals	25-73	3-192	22-27	48	16	75	12	5	2	2	200

Halftime: Georgia 34, San Diego State 33. FG%: Georgia 38.1, San Diego State 34.2. 3FG%: Georgia 33.3, San Diego State 15.8. FT%: San Diego State 81.5, Georgia 70.6. Officials: Mike Greenstein, Chance Moore, Ken Ditty. Technicals: Georgia - Maten, San Diego State - Pope.



Game 7

Washington State 93 San Diego State 86 Nov. 26, 2017 * Fullerton, Calif. Titan Gym * Att.: 1,733

FULLERTON, Calif. - San Diego State fell short in its bid for a second Wooden Legacy championship, dropping a 93-86 decision in the title game to Washington State.

The Aztecs took a 73-64 lead after Matt Mitchell knocked down a three-pointer with 8:25 left in the second half, but the advantage soon evaporated. An 11-2 Cougar run buoyed by a trio of three-pointers, including a pair from Viont'e Daniels, leveled the score at 75.

The game was tied twice more, but only briefly, as Malachi Flynn made his first free throw to make it 79-79 and then converted the second with 3:58 to play. From there, Washington State scored five straight points to move ahead by six.

The Aztecs got to within three points on two different occasions in the final 1:23 only to have WSU answer with two points of its own each time to end the threat.

The first-half was a see-saw battle with Washington State taking threes on every other shot. Of WSU's 30 field-goal attempts, 16 were from behind the arc. Its effort, however, helped it take a 46-43 lead at halftime after it connected on eight treys.

As for the Aztecs, they struggled to shoot the three, making eight for the game, with six coming in the first half. Half of their threes came from SDSU's starting backcourt of Devin Watson and Trey Kell as both made a pair en route to 23 and 19 points, respectively. Watson added six assists and Kell had four steals.

San Diego State, however, suffered a pair of big blows, losing leading scorer and rebounder Malik Pope, and Kell to ankle injuries. Pope played 14 first-half minutes and was unavailable in the second. Kell, meanwhile, suffered his injury with 6:38 left in the game before returning with 3:58 to go. The Aztecs were up by five when Kell left the game and were down one when he returned.

WSU	FG	3FG	FT	R	F	TP	A	TO	B	S	MP
Franks*	6-13	3-5	7-7	5	1	22	2	1	0	0	31
Bernstine*	4-6	0-0	0-0	6	1	8	1	2	1	0	17
Daniels*	2-3	2-3	2-2	4	4	8	3	1	0	1	35
Acquaah*	1-6	0-3	0-0	2	5	2	6	4	0	1	28
Flynn*	7-16	6-11	4-4	5	0	24	6	1	0	0	36
Pollard	6-8	0-0	4-4	3	2	16	1	1	0	0	21
Chidom	2-7	1-3	2-2	3	2	7	2	0	0	3	12
Skaggs	1-2	1-2	2-2	3	2	5	0	2	0	1	16
Hinson	0-1	0-1	1-4	2	0	1	0	1	0	0	4
Team				2							
Totals	29-62	3-282	2-25	35	17	93	21	13	1	6	200
SDSU	FG	3FG	FT	R	F	TP	A	TO	B	S	MP
Mitchell*	3-10	2-6	4-6	9	4	12	1	5	0	1	28
Pope*	2-3	0-0	0-0	1	2	4	0	0	1	0	14
Rooks*	2-2	0-0	0-0	4	0	4	0	0	0	0	10
Watson*	8-20	2-7	5-8	4	4	23	6	1	0	1	37
Kell*	7-16	2-6	3-5	5	2	19	3	2	1	4	35
McDaniels	1-2	0-1	0-0	1	2	2	0	1	0	0	14
Schakel	2-4	2-4	0-0	7	3	6	2	2	0	1	26
Narain	5-6	0-1	0-1	7	4	10	0	1	1	0	18
Hemsley	3-11	0-5	0-0	3	0	6	4	1	0	0	18
Team				3							
Totals	33-74	8-301	2-20	44	21	86	16	13	3	7	200

Halftime: Washington State 46, San Diego State 43. FG%: Washington State 46.8, San Diego State 44.6. **3FG%**: Washington State 46.4, San Diego State 26.7. FT%: Washington State 88.0, San Diego State 60.0. Officials: Mike Greenstein, Mike Scyphers, Michael Irving. Technicals: None.



Game 8

San Diego State 66 San Diego 57 Nov. 30, 2017 + San Diego, Calif. Jenny Craig Pavilion + Att.: 4,536

SAN DIEGO - San Diego State, playing without two of its top six players, defeated San Diego, 66-57, at Jenny Craig Pavilion to notch its 11th win in its last 12 series meetings.

The Aztecs, who were without Max Montana and Trey Kell due to injuries, rode the back of Devin Watson. The junior guard knocked down all six of his shot attempts in the first half to lead SDSU offensively, while the defense collectively shut down the Toreros attack.

USD took a 7-6 lead with 16:11 left in the first half after Isaiah Pineiro connected on a jumper. After that, the Aztec defense forced the Toreros into missing eight straight shots before a Juwan Gray snapped San Diego's scoring drought. By then, the Aztecs were ahead, 13-8, and then responded by making USD miss an additional six shots in a row.

The Aztecs only led, 30-22, at halftime as a result of seven first-half turnovers, but it was their defense that stole the headlines. SDSU limited USD to just 27.3-percent shooting, including a 2-for-15 effort from behind the three-point line, in the first half.

Despite its shooting woes, San Diego stuck with it and cut its deficit to four points on two different occasions, the last coming with 15:23 left in regulation. The Aztecs, however, answered with seven consecutive points to keep the Toreros at bay.

USD later trailed by nine points with just over 10 minutes to play, but that would be as close as it would get until the waning moments when it decided to send the Aztecs to the free-throw line.

With Montana out with a knee injury and Kell unable to go due to an ankle injury despite giving it a go during warm-ups, Watson scored a season-high 26 points to go with five steals. Matt Mitchell was a perfect 4-for-4 from the floor en route to 13 points and Jeremy Hemsley added 11 points in just his second start of the year.

SDSU	FG	3FG	FT	R	F	TP	A	TO	B	S	MP
Mitchell*	4-4	1-1	4-5	4	2	13	0	5	0	0	32
Pope*	3-9	0-0	0-1	9	1	6	2	6	4	2	32
Rooks*	2-5	0-0	2-3	7	1	6	2	2	2	0	17
Watson*	7-11	2-5	10-11	3	1	26	1	1	0	5	40
Hemsley*	4-7	0-2	3-6	3	3	11	0	1	0	0	32
McDaniels	1-1	0-0	0-0	2	2	2	0	1	0	0	8
Schakel	0-0	0-0	0-0	1	1	0	1	0	0	1	12
Narain	0-3	0-1	0-0	4	2	0	0	1	0	1	16
Gill-Caesar	0-5	0-2	2-2	2	0	2	0	0	1	0	11
Team				2							
Totals	21-45	3-112	21-28	37	13	66	6	17	7	9	200
USD	FG	3FG	FT	R	F	TP	A	TO	B	s	MP
USD Pineiro*	FG 8-18	3FG 2-6	FT 1-1	R 5	F 5	TP 19	A 1	TO 2	B 3	S 3	<u>MP</u> 30
	-										
Pineiro*	8-18	2-6	1-1	5	5	19	1	2	3	3	30
Pineiro* Floresca*	8-18 1-1	2-6 1-1	1-1 0-0	5 3	5	19 3	1 1	2 1	3 0	3 1	30 14
Pineiro* Floresca* Neubauer*	8-18 1-1 1-4	2-6 1-1 0-2	1-1 0-0 0-0	5 3 3	5 0 2	19 3 2	1 1 2	2 1 1	3 0 0	3 1 4	30 14 27
Pineiro* Floresca* Neubauer* Carter III*	8-18 1-1 1-4 4-11	2-6 1-1 0-2 2-8	1-1 0-0 0-0 2-2	5 3 3 1	5 0 2 3	19 3 2 12	1 1 2 2	2 1 1 2	3 0 0 0	3 1 4 1	30 14 27 32
Pineiro* Floresca* Neubauer* Carter III* Wright*	8-18 1-1 1-4 4-11 4-15	2-6 1-1 0-2 2-8 2-9	1-1 0-0 0-0 2-2 0-0	5 3 3 1 6	5 0 2 3 4	19 3 2 12 10	1 1 2 2 6	2 1 1 2 3	3 0 0 0 0	3 1 4 1 2	30 14 27 32 37
Pineiro* Floresca* Neubauer* Carter III* Wright* Williams	8-18 1-1 1-4 4-11 4-15 1-5	2-6 1-1 0-2 2-8 2-9 0-3	1-1 0-0 0-0 2-2 0-0 0-0	5 3 3 1 6 0	5 0 2 3 4 3	19 3 2 12 10 2	1 1 2 2 6 2	2 1 1 2 3 1	3 0 0 0 0 0	3 1 4 1 2 0	30 14 27 32 37 21
Pineiro* Floresca* Neubauer* Carter III* Wright* Williams Gray	8-18 1-1 1-4 4-11 4-15 1-5 2-4	2-6 1-1 0-2 2-8 2-9 0-3 0-1	1-1 0-0 0-0 2-2 0-0 0-0 1-2	5 3 1 6 0 3	5 0 2 3 4 3 2	19 3 12 10 2 5	1 2 2 6 2 0	2 1 2 3 1 0	3 0 0 0 0 0 0	3 1 4 1 2 0 0	30 14 27 32 37 21 16
Pineiro* Floresca* Neubauer* Carter III* Wright* Williams Gray Martinez	8-18 1-1 1-4 4-11 4-15 1-5 2-4 0-0	2-6 1-1 0-2 2-8 2-9 0-3 0-1 0-0	1-1 0-0 0-0 2-2 0-0 0-0 1-2 0-0	5 3 1 6 0 3 0	5 0 2 3 4 3 2 1	19 3 12 10 2 5 0	1 2 2 6 2 0 0	2 1 2 3 1 0 0	3 0 0 0 0 0 0 0	3 1 4 1 2 0 0 0	30 14 27 32 37 21 16 1

Halftime: San Diego State 30, San Diego 22. FG%: San Diego State 46.7, San Diego 37.7. 3FG%: San Diego State 27.3, San Diego 23.3. FT%: San Diego State 75.0, San Diego 57.1. Officials: Randy McCall, David Hall, Tony Padilla. Technicals: None.



Game 9

San Diego State 75 Bradley 52 Dec. 3, 2017 * San Diego, Calif. Viejas Arena * Att.: 11,102

SAN DIEGO - San Diego State used a stifling defense early in the game to pull away from Bradley in what ended in a 75-52 home win for the Aztecs in the Mountain West-Missouri Valley Challenge.

SDSU forced the Braves into missing nine of their first 10 fieldgoal attempts and built a 22-3 lead before Bradley could record its fourth and fifth points with 9:58 left in the first half.

The Aztecs led, 11-3, after BU's JoJo McGlaston made the first of two free-throw attempts. After that, Jalen McDaniels provided seven of SDSU's next 11 points, four coming off of two offensive rebounds and the other three coming on a trey.

Bradley cut into its deficit and trailed by 13 points with 1:44 to go before halftime, but San Diego State ultimately led, 37-23, at intermission.

With the Braves within reasonable striking distance, SDSU ended all hope as play resumed. The Aztecs made four straight free throws and then received buckets from Kameron Rooks and Malik Pope to push their advantage to 22.

A McDaniels basket stretched SDSU's lead to 24 points with 13:27 left and Bradley answered to back-to-back three-pointers from Ryan Stipanovich to get within 18 points. That would be as close as the visitors would get as San Diego State enjoyed a 20point margin the rest of the way.

McDaniels led the way for the Aztecs with a career-high 14 points and 12 rebounds. Pope and Jeremy Hemsley each added 13 points. Max Montana, meanwhile, played four minutes in his first game back from a knee injury suffered in the second game of the year.

BU	FG	3FG	FT	R	F	TP	A	TO	B	S	MP
Thomas*	0-3	0-0	0-0	4	3	0	0	1	1	1	14
Bar*	2-3	0-0	0-0	1	1	4	1	2	0	0	16
Brown*	4-13	0-2	4-5	2	3	12	2	4	0	2	27
Lautier-Ogunle	ye* 3-3	1-1	0-0	0	2	7	1	1	0	0	15
Kennell*	1-6	1-4	0-0	2	3	3	0	0	0	0	19
Lundy	0-4	0-1	1-2	0	0	1	1	0	0	0	5
Childs	0-4	0-1	0-0	7	1	0	2	4	2	2	18
van Bree	3-6	2-4	0-0	2	4	8	0	1	1	0	17
Stipanovich	2-3	2-2	0-0	1	1	6	0	1	1	3	14
McGlaston	3-9	0-3	2-3	3	0	8	2	1	0	4	24
Barker	0-1	0-0	0-0	2	2	0	0	0	0	0	8
Hodgson	1-3	1-3	0-0	2	1	3	1	1	0	1	23
Team				0							
Totals	19-58	7-21	7-10	26	21	52	10	16	5	13	200
SDSU	FG	3FG	FT	R	F	TP	A	то	B	s	MP
SDSU Mitchell*	FG 1-4	1-2	FT 2-2	R 6	0	5	A 1	2	B 0	s 2	<u>MP</u> 25
Mitchell* Pope*					-			2 3	0	-	_
Mitchell*	1-4 3-6 2-5	1-2	2-2	6 6 5	0	5	1 1 0	2	0 0 2	2	25 18 17
Mitchell* Pope*	1-4 3-6	1-2 0-0	2-2 7-8	6 6	0	5 13 4 9	1 1 0 2	2 3	0	2 1	25 18
Mitchell* Pope* Rooks* Watson* Hemsley*	1-4 3-6 2-5	1-2 0-0 0-0	2-2 7-8 0-0	6 6 5	0 2 0	5 13 4	1 1 0	2 3 1	0 0 2	2 1 0	25 18 17
Mitchell* Pope* Rooks* Watson*	1-4 3-6 2-5 3-11	1-2 0-0 0-0 1-4	2-2 7-8 0-0 2-4	6 6 5 3	0 2 0 1	5 13 4 9	1 1 0 2	2 3 1 4	0 0 2 0	2 1 0 1	25 18 17 34
Mitchell* Pope* Rooks* Watson* Hemsley*	1-4 3-6 2-5 3-11 2-8	1-2 0-0 0-0 1-4 1-4 0-0 1-2	2-2 7-8 0-0 2-4 8-8	6 6 5 3 5	0 2 0 1 2	5 13 4 9 13	1 1 0 2 5	2 3 1 4 2	0 0 2 0 0	2 1 0 1 1	25 18 17 34 32
Mitchell* Pope* Rooks* Watson* Hemsley* Sohikish	1-4 3-6 2-5 3-11 2-8 0-0	1-2 0-0 0-0 1-4 1-4 0-0	2-2 7-8 0-0 2-4 8-8 0-2	6 5 3 5 0	0 2 0 1 2 0	5 13 4 9 13 0	1 1 2 5 0	2 3 1 4 2 0	0 0 2 0 0 0	2 1 0 1 1 0	25 18 17 34 32 2
Mitchell* Pope* Rooks* Watson* Hemsley* Sohikish McDaniels	1-4 3-6 2-5 3-11 2-8 0-0 6-8	1-2 0-0 0-0 1-4 1-4 0-0 1-2	2-2 7-8 0-0 2-4 8-8 0-2 1-2	6 5 3 5 0 12	0 2 0 1 2 0 1	5 13 4 9 13 0 14	1 0 2 5 0 2	2 3 1 4 2 0 1	0 0 2 0 0 0 0 0	2 1 0 1 1 0 1	25 18 17 34 32 2 26
Mitchell* Pope* Rooks* Watson* Hemsley* Sohikish McDaniels Montana Schakel Narain	1-4 3-6 2-5 3-11 2-8 0-0 6-8 0-2 0-2 4-5	1-2 0-0 0-0 1-4 1-4 1-4 0-0 1-2 0-2 0-2 0-2 0-0	2-2 7-8 0-0 2-4 8-8 0-2 1-2 0-0	6 5 3 5 0 12 0 1 4	0 2 0 1 2 0 1 0 4 2	5 13 4 9 13 0 14 0	1 0 2 5 0 2 0	2 3 1 4 2 0 1 0 0 2	0 0 2 0 0 0 0 0 0	2 1 0 1 1 0 1 0	25 18 17 34 32 2 26 4 17 15
Mitchell* Pope* Rooks* Watson* Hemsley* Sohikish McDaniels Montana Schakel	1-4 3-6 2-5 3-11 2-8 0-0 6-8 0-2 0-2	1-2 0-0 0-0 1-4 1-4 0-0 1-2 0-2 0-2	2-2 7-8 0-0 2-4 8-8 0-2 1-2 0-0 2-2	6 5 3 5 0 12 0 1 4 3	0 2 0 1 2 0 1 0 1 0 4	5 13 4 9 13 0 14 0 2	1 0 2 5 0 2 0 0	2 3 1 4 2 0 1 0 0	0 0 2 0 0 0 0 0 0	2 1 0 1 1 0 1 0 0	25 18 17 34 32 2 26 4 17
Mitchell* Pope* Rooks* Watson* Hemsley* Sohikish McDaniels Montana Schakel Narain Gill-Caesar Team	1-4 3-6 2-5 3-11 2-8 0-0 6-8 0-2 0-2 4-5 3-3	1-2 0-0 0-0 1-4 1-4 0-0 1-2 0-2 0-2 0-2 0-0 0-0	2-2 7-8 0-0 2-4 8-8 0-2 1-2 0-0 2-2 1-1 0-0	6 5 3 5 0 12 0 1 4 3 2	0 2 0 1 2 0 1 0 4 2 0	5 13 4 9 13 0 14 0 2 9 6	1 0 2 5 0 2 0 0 2 1	2 3 1 4 2 0 1 0 2 1	0 0 2 0 0 0 0 0 0 0 0	2 1 0 1 1 0 1 0 2 0	25 18 17 34 32 26 4 17 15 10
Mitchell* Pope* Rooks* Watson* Hemsley* Sohikish McDaniels Montana Schakel Narain Gill-Caesar	1-4 3-6 2-5 3-11 2-8 0-0 6-8 0-2 0-2 4-5	1-2 0-0 0-0 1-4 1-4 1-4 0-0 1-2 0-2 0-2 0-2 0-0	2-2 7-8 0-0 2-4 8-8 0-2 1-2 0-0 2-2 1-1 0-0	6 5 3 5 0 12 0 1 4 3	0 2 0 1 2 0 1 0 4 2	5 13 4 9 13 0 14 0 2 9	1 0 2 5 0 2 0 0 2	2 3 1 4 2 0 1 0 0 2	0 0 2 0 0 0 0 0 0 0 0 0	2 1 0 1 1 0 1 0 2 0	25 18 17 34 32 2 26 4 17 15

Halftime: San Diego State 37, Bradley 23. FG%: San Diego State 44.4, Bradley 32.8. 3FG%: Bradley 33.3, San Diego State 25.0. FT%: San Diego State 79.3, Bradley 70.0. Officials: Gerry Pollard, Kelly Self, Randy Heimerman. Technicals: None.

SAN DIEGO STATE SCHEDULE/RESULTS

Record: 7-2 (Home: 4-0, Away: 1-1, Neutral: 2-1) Mountain West: 0-0 (Home: 0-0, Away: 0-0)

	SDSU							Ś	an Diego State High		
Date	NR	Opponent	SDSU F	lesult	W-L	Record	MW	Scorer	Rebounder	Assists	Attendance
Nov. 10		SAN DIEGO CHRISTIAN	W	91-52	W1	1-0		Pope - 20	Mitchell - 8	Hemsley - 6	11,285
Nov. 14		at Arizona State	L	68-90	L1	1-1		Kell - 16	Kell - 10	Watson - 9	6,640
Nov. 17		MCNEESE	W	83-52	W1	2-1		Watson - 20	Pope - 9	Watson - 8	10,702
Nov. 20		EASTERN ILLINOIS	W	94-63	W2	3-1		Mitchell - 31	Pope - 11	Kell - 7	9,821
Nov. 23		vs. Sacramento State#	W	89-52	W3	4-1		Watson - 12	McDaniels - 13	Hemsley - 3	2,131
Nov. 24		vs. [/rv] Georgia#	W	75-68	W4	5-1		Watson - 16	Kell - 9	Kell - 5	2,513
Nov. 26		vs. Washington State#	L	86-93	L1	5-2		Watson - 23	Mitchell - 9	Watson - 6	1,733
Nov. 30		at San Diego	W	66-57	W1	6-2		Watson - 26	Pope - 9	Pope, Rooks - 2	4,536
Dec. 3		BRADLEY	W	75-52	W2	7-2		McDaniels - 14	McDaniels - 12	Hemsley - 5	11,102
Dec. 9		CALIFORNIA									
Dec. 21		GONZAGA									
Dec. 27		at Wyoming*									
Dec. 30		UTAH STATE*									
Jan. 2		at Colorado State*									
Jan. 9		SAN JOSÉ STATE*									
Jan. 13		at Boise State*									
Jan. 17		FRESNO STATE*									
Jan. 20		at New Mexico*									
Jan. 24		COLORADO STATE*									
Jan. 27		at UNLV*									
Feb. 3		AIR FORCE*									
Feb. 6		at Fresno State*									
Feb. 10		at Nevada*									
Feb. 14		WYOMING*									
Feb. 17		UNLV*									
Feb. 21		at Air Force*									
Feb. 24		at San José State*									
Feb. 27		BOISE STATE*									
March 3		NEVADA*									

Caps denotes home game. # - Wooden Legacy (Titan Gym; Fullerton, Calif.). * – Mountain West Game. ` - Mountain West Men's Basketball Championship (Thomas & Mack Center; Las Vegas, Nevada). c - Capacity crowd. SDSU NR - San Diego State national ranking (Associated Press and USA Today coaches polls at game time). Time to the right of opponent name indicates time remaining on a game-winning shot.

Record/Attendance Summary

	G	W-L	Total	Average	High			
Home	4	4-0	42,910	10,728	11,285			
Mountain West								
Away	2	1-1	11,176	5,588	6,640			
Mountain West								
Neutral	3	2-1	6,377	2,126	2,513			
Total	9	7-2	60,463	6,718	11,285			
Mountain West								

	1	2	3	4	5	6	7	9	10	11	12	13	14	15	16	19	20	22	23	24	31	39	37	=<3	=<5	=<10	_
Win							1	1											1		2	1	1			2	
Loss							1											1								1	

SEASON STATS

Record: 7-2 (Home: 4-0, Away: 1-1, Neutral: 2-1)

							TOTAL			3-PTS						REBO	UNDS									
No.	Player	GP	GS	Min	Avg	FG	FGA	Pct	3FG	FGA	Pct	FT	FTA	Pct	Off	Def	Tot	Avg	PF	FO	Α	TO	Blk	Stl	Pts	Avg
00	WATSON, Devin	9	9	283	31.4	43	102	.422	10	35	.286	36	44	.818	5	22	27	3.0	12	0	37	17	0	15	132	14.7
21	POPE, Malik	9	9	198	22.0	43	79	.544	6	11	.545	14	23	.609	15	47	62	6.9	15	0	9	14	10	8	106	11.8
11	MITCHELL, Matt	9	8	215	23.9	27	69	.391	14	41	.341	28	34	.824	7	36	43	4.8	18	1	12	23	1	8	96	10.7
03	KELL, Trey	7	7	192	27.4	33	75	.440	11	26	.423	18	25	.720	6	26	32	4.6	10	0	23	11	2	5	95	13.6
42	HEMSLEY, Jeremy	9	3	205	22.8	24	63	.381	3	21	.143	23	33	.697	3	22	25	2.8	14	0	27	14	2	7	74	8.2
24	NARAIN, Nolan	9	0	133	14.8	23	32	.719	1	4	.250	5	9	.556	17	11	28	3.1	21	0	4	10	1	4	52	5.8
05	MCDANIELS, Jalen	9	0	158	17.6	16	35	.457	1	7	.143	12	18	.667	13	35	48	5.3	14	0	4	7	4	2	45	5.0
20	SCHAKEL, Jordan	9	0	155	17.2	12	31	.387	8	24	.333	5	6	.833	4	23	27	3.0	17	0	6	5	1	4	37	4.1
45	ROOKS, Kameron	9	9	137	15.2	16	30	.533	0	0	.000	4	7	.571	23	24	47	5.2	10	0	4	6	10	3	36	4.0
31	GILL-CAESAR, Montaqu	6	0	64	10.7	8	22	.364	2	9	.222	6	8	.750	3	10	13	2.2	3	0	4	7	1	2	24	4.0
10	MONTANA, Max	3	0	44	14.7	7	16	.438	5	13	.385	5	6	.833	1	5	6	2.0	3	0	1	3	0	3	24	8.0
04	SOHIKISH, Michael	6	0	16	2.7	2	4	.500	0	1	.000	2	4	.500	0	2	2	0.3	1	0	1	1	0	1	6	1.0
	TEAM														21	8	29	3.2	0			0			0	
SAN	DIEGO STATE	9				254	558	.455	61	192	.318	158	217	.728	118	271	389	43.2	138	1	132	118	32	62	727	80.8
OPPO	NENTS	9				210	552	.380	68	233	.292	91	125	.728	82	220	302	33.6	182	-	123	135	32	67	579	64.3

SCORE BY PERIODS:	1 st	2nd	OT	2 0 T	Total
SAN DIEGO STATE	364	363			727
OPPONENTS	241	338			579

HOME/AWAY STATS

											Home	e: 4-0														
							TOTAL			3-PT	5					REBO	UNDS									
No.	Player	GP	GS	Min	Avg	FG	FGA	Pct	3FG	FGA	Pct	FT	FTA	Pct	Off	Def	Tot	Avg	PF	FO	A	TO	Blk	Stl	Pts	Avg
21	POPE, Malik	4	4	92	23.0	26	40	.650	3	4	.750	11	16	.688	7	25	32	8.0	3	0	4	4	2	2	66	16.5
00	WATSON, Devin	4	4	111	27.8	15	36	.417	3	11	.273	14	17	.824	1	10	11	2.8	5	0	15	11	0	6	47	11.8
11	MITCHELL, Matt	4	4	91	22.8	13	32	.406	8	21	.381	10	11	.909	2	21	23	5.8	3	0	9	8	1	7	44	11.0
42	HEMSLEY, Jeremy	4	1	95	23.8	11	24	.458	2	8	.250	13	19	.684	2	10	12	3.0	5	0	17	7	2	6	37	9.3
03	KELL, Trey	3	3	72	24.0	11	22	.500	6	12	.500	8	12	.667	1	7	8	2.7	5	0	9	3	0	0	36	12.0
24	NARAIN, Nolan	4	0	60	15.0	13	15	.867	1	1	1.000	3	4	.750	8	6	14	3.5	8	0	4	4	0	2	30	7.5
05	MCDANIELS, Jalen	4	0	73	18.3	10	18	.556	1	5	.200	1	6	.167	6	17	23	5.8	4	0	4	3	4	1	22	5.5
20	SCHAKEL, Jordan	4	0	71	17.8	6	16	.375	4	13	.308	5	6	.833	1	8	9	2.3	9	0	1	1	1	2	21	5.3
45	ROOKS, Kameron	4	4	68	17.0	7	14	.500	0	0	.000	0	0	.000	10	10	20	5.0	1	0	1	3	7	2	14	3.5
31	GILL-CAESAR, Montaqu	4	0	35	8.8	6	12	.500	0	4	.000	1	2	.500	2	4	6	1.5	2	0	3	2	0	1	13	3.3
10	MONTANA, Max	2	0	23	11.5	2	8	.250	1	7	.143	4	4	1.000	1	3	4	2.0	1	0	0	2	0	2	9	4.5
04	SOHIKISH, Michael	4	0	9	2.3	1	2	.500	0	0	.000	2	4	.500	0	2	2	0.5	1	0	0	0	0	0	4	1.0
	TEAM														7	3	10	2.5	0			0			0	
SAN	DIEGO STATE	4				121	239	.506	29	86	.337	72	101	.713	48	126	174	43.5	47	0	67	48	17	31	343	85.8
OPPC	NENTS	4				84	252	.333	26	103	.252	25	33	.758	40	84	124	31.0	81	-	46	65	13	33	219	54.8

SCORE BY PERIODS:	1 st	2nd	OT	20T	Total
SAN DIEGO STATE	169	174			343
OPPONENTS	91	128			219

							TOTAL			3-PTS	5					REBO	UNDS									
No.	Player	GP	GS	Min	Avg	FG	FGA	Pct	3FG	FGA	Pct	FT	FTA	Pct	Off	Def	Tot	Avg	PF	FO	Α	TO	Blk	Stl	Pts	Avg
00	WATSON, Devin	5	5	172	34.4	28	66	.424	7	24	.292	22	27	.815	4	12	16	3.2	7	0	22	6	0	9	85	17.0
03	KELL, Trey	4	4	120	30.0	22	53	.415	5	14	.357	10	13	.769	5	19	24	6.0	5	0	14	8	2	5	59	14.8
11	MITCHELL, Matt	5	4	124	24.8	14	37	.378	6	20	.300	18	23	.783	5	15	20	4.0	15	1	3	15	0	1	52	10.4
21	POPE, Malik	5	5	106	21.2	17	39	.436	3	7	.429	3	7	.429	8	22	30	6.0	12	0	5	10	8	6	40	8.0
42	HEMSLEY, Jeremy	5	2	110	22.0	13	39	.333	1	13	.077	10	14	.714	1	12	13	2.6	9	0	10	7	0	1	37	7.4
05	MCDANIELS, Jalen	5	0	85	17.0	6	17	.353	0	2	.000	11	12	.917	7	18	25	5.0	10	0	0	4	0	1	23	4.6
24	NARAIN, Nolan	5	0	73	14.6	10	17	.588	0	3	.000	2	5	.400	9	5	14	2.8	13	0	0	6	1	2	22	4.4
45	ROOKS, Kameron	5	5	69	13.8	9	16	.563	0	0	.000	4	7	.571	13	14	27	5.4	9	0	3	3	3	1	22	4.4
20	SCHAKEL, Jordan	5	0	84	16.8	6	15	.400	4	11	.364	0	0	.000	3	15	18	3.6	8	0	5	4	0	2	16	3.2
10	MONTANA, Max	1	0	21	21.0	5	8	.625	4	6	.667	1	2	.500	0	2	2	2.0	2	0	1	1	0	1	15	15.0
31	GILL-CAESAR, Montaqu	2	0	29	14.5	2	10	.200	2	5	.400	5	6	.833	1	6	7	3.5	1	0	1	5	1	1	11	5.5
04	SOHIKISH, Michael	2	0	7	3.5	1	2	.500	0	1	.000	0	0	.000	0	0	0	0.0	0	0	1	1	0	1	2	1.0
	TEAM														14	5	19	3.8	0			0			0	
SAN	DIEGO STATE	5				133	319	.417	32	106	.302	86	116	.741	70	145	215	43.0	91	1	65	70	15	31	384	76.8
OPPO	DNENTS	5				126	300	.420	42	130	.323	66	92	.717	42	136	178	35.6	101	-	77	70	19	34	360	72.0

SCORE BY PERIODS:	1 st	2nd	OT	20T	Total
SAN DIEGO STATE	195	189			384
OPPONENTS	150	210			360

WIN/LOSS STATS

TOTAL 3-PTS REBOUNDS No. Player GP GS Min Avg FG FGA Pct 3FG FGA Pct FT FTA Pct Off Def Tot Avg PF FO A TO Blk Stl Pts Avg WATSON, Devin 30.0 .456 .308 .886 2.7 14.4 POPE, Malik 22.7 .545 .571 .600 7.6 12.6 MITCHELL, Matt .875 24.3 .436 .364 4.6 11.6 HEMSLEY, Jeremy 23.0 .455 .214 .677 2.7 9.1 KELL, Trey .412 .722 24.8 .444 3.4 12.0 MCDANIELS, Jalen 19.3 .469 .167 .667 6.6 6.1 NARAIN, Nolan 14.4 .696 .333 .625 2.9 5.4 ROOKS, Kameron 16.7 .481 .000 .571 6.0 4.3 .833 4.1 SCHAKEL, Jordan 17.3 .360 .316 2.4 GILL-CAESAR, Montaqu 10.7 .364 .222 .750 2.2 4.0 MONTANA, Max 23 11.5 .250 .143 1.000 2.0 4.5 SOHIKISH, Michael 3.0 .667 .000 .500 0.4 1.2 TEAM 3.6 SAN DIEGO STATE .469 45 141 .319 .743 90 219 309 44.1 27 51 573 81.9 **OPPONENTS** .350 47 180 .653 66 159 225 32.1 26 52 396 56.6 .261 -84 110

SCORE BY PERIODS:	1 st	2nd	OT	2 0 T	Total
SAN DIEGO STATE	281	292			573
OPPONENTS	161	235			396

Losses: 2

							TOTAI	L		3-PTS	5					REBO	UNDS									
No.	Player	GP	GS	Min	Avg	FG	FGA	Pct	3FG	FGA	Pct	FT	FTA	Pct	Off	Def	Tot	Avg	PF	FO	Α	TO	Blk	Stl	Pts	Avg
03	KELL, Trey	2	2	68	34.0	13	30	.433	4	9	.444	5	7	.714	3	12	15	7.5	3	0	7	6	2	4	35	17.5
00	WATSON, Devin	2	2	73	36.5	12	34	.353	2	9	.222	5	9	.556	3	5	8	4.0	5	0	15	3	0	1	31	15.5
21	POPE, Malik	2	2	39	19.5	7	13	.538	2	4	.500	2	3	.667	4	5	9	4.5	5	0	0	3	2	3	18	9.0
11	MITCHELL, Matt	2	1	45	22.5	3	14	.214	2	8	.250	7	10	.700	3	8	11	5.5	9	1	2	7	0	1	15	7.5
10	MONTANA, Max	1	0	21	21.0	5	8	.625	4	6	.667	1	2	.500	0	2	2	2.0	2	0	1	1	0	1	15	15.0
24	NARAIN, Nolan	2	0	32	16.0	7	9	.778	0	1	.000	0	1	.000	6	2	8	4.0	8	0	0	1	1	0	14	7.0
42	HEMSLEY, Jeremy	2	1	44	22.0	4	19	.211	0	7	.000	2	2	1.000	1	5	6	3.0	1	0	7	3	0	0	10	5.0
20	SCHAKEL, Jordan	2	0	34	17.0	3	6	.500	2	5	.400	0	0	.000	2	8	10	5.0	3	0	2	2	0	1	8	4.0
45	ROOKS, Kameron	2	2	20	10.0	3	3	1.000	0	0	.000	0	0	.000	3	2	5	2.5	3	0	0	1	0	0	6	3.0
05	MCDANIELS, Jalen	2	0	23	11.5	1	3	.333	0	1	.000	0	0	.000	0	2	2	1.0	2	0	0	1	0	0	2	1.0
04	SOHIKISH, Michael	1	0	1	1.0	0	1	.000	0	1	.000	0	0	.000	0	0	0	0.0	0	0	0	0	0	0	0	0.0
	TEAM														3	1	4	2.0	0			0			0	
SAN I	DIEGO STATE	2				58	140	.414	16	51	.314	22	34	.647	28	52	80	40.0	41	1	34	28	5	11	154	77.0
OPPO	NENTS	2				60	123	.488	21	53	.396	42	50	.840	16	61	77	38.5	34	-	39	25	6	15	183	91.5

SCORE BY PERIODS:	1 st	2nd	OT	20T	Total	
SAN DIEGO STATE	83	71			154	
OPPONENTS	80	103			183	

Wins: 7

TEAM GAME-BY-GAME

Opponent	Site/Date	FG-FGA	Pct	3P-3PA	Pct	FT-FTA	Pct	Off-Def	Tot	PF	AT	TO	BS	ST	1 st-2nd	Pts
at SDSU San Diego Christian	H 11/10	32-57 21-64	.561 .328	5-23 7-32	.217 .219	22-31 3-4	.710 .750	11-33 8-19	44 27	11 22	14 16	11 15	5 1	11 7	46-45 24-28	91 52
SDSU	A	21-64	.320	8-21	.381	-4 10-14	.730	10-26	36	20	18	15	2	4	40-28	68
at Arizona State	11/14	31-61	.508	8-25	.320	20-25	.800	8-34	42	17	18	12	5	9	34-56	90
at SDSU McNeese	H 11/17	33-67 20-64	.493 .313	7-22 3-20	.318 .150	10-15 9-12	.667 .750	11-31 12-24	42 36	15 17	18 7	8 16	6 3	5 6	46-37 19-33	83 52
at SDSU	Н	32-61	.525	13-25	.520	17-26	.654	11-30	41	9	21	13	4	7	40-54	94
Eastern Illinois	11/20	24-66	.364	9-30	.300	6-7	.857	12-23	35	21	13	18	4	7	25-38	63
SDSU vs. Sacramento State	N 11/23	29-61 19-53	.475 .358	10-25 6-23	.400 .261	21-27 8-18	.778 .444	18-32 7-19	50 26	21 25	13 11	20 22	1 3	9 5	49-40 14-38	89 52
SDSU	N	25-73	.342	3-19	.158	22-27	.815	18-30	48	16	12	5	2	2	33-42	75
vs. Georgia SDSU	11/24	24-63	.381	8-24	.333	12-17	.706	11-33	44	22	12	12	6	3	34-34	68
vs. Washington State	N 11/26	33-74 29-62	.446 .468	8-30 13-28	.267 .464	12-20 22-25	.600 .880	18-26 8-27	44 35	21 17	16 21	13 13	3 1	7 6	43-43 46-47	86 93
SDSU at San Diana	A 11/20	21-45 23-61	.467 .377	3-11 7-30	.273 .233	21-28 4-7	.750 .571	6-31 8-23	37 31	13 20	6 15	17 11	7 4	9 11	30-36 22-35	66 57
at San Diego at SDSU	11/30 H	23-01	.377	4-16	.255	23-29	.571	0-23 15-32	47	12	15	16	4	8	37-38	75
Bradley	12/3	19-58	.328	7-21	.333	7-10	.700	8-18	26	21	10	16	5	13	23-29	52
at [/rv] SDSU California	H 12/9															
at SDSU Gonzaga	H 12/21															
SDSU	A															
at Wyoming	12/27															
at SDSU Utah State	H 12/30															
SDSU at Colorado State	A 1/2															
at SDSU San José State	H 1/9															
SDSU at Boise State	A 1/13															
at SDSU Fresno State	H 1/17															
SDSU at New Mexico	A 1/20															
at SDSU Colorado State	H 1/24															
SDSU at UNLV	H 1/27															
at SDSU Air Force	H 2/3															
SDSU at Fresno State	A 2/6															
SDSU at Nevada	A 2/10															
at SDSU Wyoming	H 2/14															
at SDSU UNLV	H 2/17															
SDSU at Air Force	A 2/21															

TEAM GAME-BY-GAME

Opponent	Site/Date	FG-FGA	Pct	3P-3PA	Pct	FT-FTA	Pct	Off-Def	Tot	PF	AT	TO	BS	ST	1 st-2nd	Pts
SDSU San José State	A 2/24															
at SDSU Boise State	H 2/27															
at SDSU Nevada	H 3/3															

INDIVIDUAL GAME-BY-GAME (POINTS/REBS./ASTS.)

	0	2	3	4	5	10	11	20	21	24	31	42	45
	Devin	Adam	Trey	Michael	Jalen	Max	Matt	Jordan	Malik	Nolan	Montaque	Jeremy	Kameron
Opponent	Watson	Seiko	Kell	Sohikish	McDaniels	Montana	Mitchell	Schakel	Pope	Narain	Gill-Caesar	Hemsley	Rooks
SAN DIEGO CHRISTIAN	8/2/2	DND	9/1/1	4/1/0	2/5/2	9/4/0	6/8/2	7/3/0	20/6/0	9/7/1	3/0/0	10/1/6	4/3/0
at Arizona State	8/4/9	DND	16/10/4	0/0/0	0/1/0	15/2/1	3/2/1	2/3/0	14/8/0	4/1/0	CD	4/3/3	2/1/0
MCNEESE	20/4/8	DND	13/2/1	0/0/0	4/4/0	INJ	2/3/3	8/4/0	16/9/1	5/2/1	4/3/1	9/1/2	2/7/1
EASTERN ILLINOIS	10/2/3	DND	14/5/7	0/1/0	2/2/0	INJ	31/6/3	4/1/1	17/11/2	7/1/0	0/0/1	5/5/4	4/5/0
vs. Sacramento State#	12/1/2	DND	11/0/2	2/0/1	8/13/0	INJ	11/3/1	5/4/1	7/5/2	8/2/0	9/5/1	10/3/3	6/9/0
vs. Georgia#	16/4/4	DND	13/9/5	CD	11/8/0	INJ	13/2/0	3/3/1	9/7/1	0/0/0	CD	6/1/0	4/6/1
vs. Washington State#	23/4/6	DND	19/5/3	CD	2/1/0	INJ	12/9/1	6/7/2	4/1/0	10/7/0	CD	6/3/4	4/4/0
at San Diego	26/3/1	DND	INJ	CD	2/2/0	INJ	13/4/0	0/1/1	6/9/2	0/4/0	2/2/0	11/3/0	6/7/2
BRADLEY	9/3/2	DND	INJ	0/0/0	14/12/2	0/0/0	5/6/1	2/1/0	13/6/1	9/4/2	6/3/1	13/5/5	4/5/0
CALIFORNIA													
GONZAGA													
at Wyoming*													
UTAH STATE*													
at Colorado State*													
SAN JOSÉ STATE*													
at Boise State*													
FRESNO STATE*													
at New Mexico*													
COLORADO STATE*													
at UNLV*													
AIR FORCE*													
at Fresno State*													
at Nevada*													
WYOMING*													
UNLV*													
at Air Force*													
at San José State*													
BOISE STATE*													
NEVADA*													

Red indicates players started. CD – Did Not Play-Coach's Decision. DND - Did Not Dress. DNT - Did Not Travel. INJ – Did Not Play-Injured. SUSP - Suspension. Caps denotes home game. # - Wooden Legacy (Titan Gym; Fullerton, Calif.). * – Mountain West Game. ` - Mountain West Men's Basketball Championship (Thomas & Mack Center; Las Vegas, Nevada).

STARTING LINEUPS

G/F	F	C	G	G	W-L	Record As SDSU Starter	Season	Career*
Mitchell	Роре	Rooks	Kell	Watson	5-1	Montaque Gill-Caesar		2-0
Kell	Pope	Rooks	Hemsley	Watson	0-1	Jeremy Hemsley	2-1	37-22
Mitchell	Pope	Rooks	Hemsley	Watson	2-0	Matt Mitchell	7-1	7-1
						Max Montana		5-5
						Trey Kell	5-2	62-30
						Malik Pope	7-2	30-16
						Kameron Rooks	7-2	7-2
						Devin Watson	7-2	7-2

* Aztec career

INDIVIDUAL SUPERLATIVES

Category	San Diego State	Opponent
Points Scored	31 - Matt Mitchell vs. Eastern Illinois (11-20-17)	24 - Malachi Flynn, Washington State (11-26-17); Tra Holder, Arizona State (11-14-17)
Field Goals	10 - Matt Mitchell vs. Eastern Illinois (11-20-17)	8 - Isaiah Pineiro, San Diego (11-30-17)
Field Goals Attempted	20 - Devin Watson vs. Washington State (11-26-17)	18 - Isaiah Pineiro, San Diego (11-30-17)
Highest FG Percentage (min. 5 made)	.818 (9-11) - Malik Pope vs. San Diego Christian (11-10-17)	1.000 (7-7) - De'Quon Lake, Arizona State (11-14-17)
Highest FG Percentage (min. 10 made)	.714 (10-14) - Matt Mitchell vs. Eastern Illinois (11-20-17)	N/A
3-Point Field Goals Made	7 - Matt Mitchell vs. Eastern Illinois (11-20-17)	6 - Malachi Flynn, Washington State (11-26-17)
3-Point Field Goals Attempted	11 - Matt Mitchell vs. Easten Illinois (11-20-17)	11 - Malachi Flynn, Washington State (11-26-17)
3-Point Field Goal Percentage (min. 4 made)	.667 (4-6) - Max Montana at Arizona State (11-14-17)	.571 (4-7) - William Jackson II, Georgia (11-24-17)
3-Point Field Goal Percentage (min. 5 made)	.636 (7-11) - Matt Mitchell vs. Eastern Illinois (11-20-17)	.545 (6-11) - Malachi Flynn, Washington State (11-26-17)
Free Throws	10 - Devin Watson at San Diego (11-30-17)	8 - Yante Maten, Georgia (11-24-17)
Free Throws Attempted	11 - at San Diego (11-30-17)	9 - Romello White, Arizona State (11-14-17)
Free Throw Percentage (min. 7 made)	1.000 (8-8) - Jeremy Hemsley (12-3-17)	1.000 (8-8) - Yante Maten, Georgia (11-24-17); (7-7) Robert Franks, Wash. St. (11-26-17)
Free Throw Percentage (min. 10 made)	.909 (10-11) - Devin Watson at San Diego (11-30-17)	N/A
Offensive Rebounds	5 - McDaniels vs. Bradley (12-3); Narain vs. WSU (11-26); McDaniels vs. Sac St. (11-23)	
Defensive Rebounds	9 - Malik Pope vs. McNeese (11-17-17)	10 - Romello White, Arizona State (11-14-17)
Total Rebounds	13 - Jalen McDaniels vs. Sacramento State (11-23-17)	15 - Romello White, Arizona State (11-14-17)
Assists	9 - Devin Watson at Arizona State (11-14-17)	6 - five times
Blocked Shots	4 - Malik Pope at San Diego (11-30-17)	3 - Isaiah Pineiro, San Diego (11-30-17); Nicolas Claxton, Georgia (11-24-17)
Steals	5 - Devin Watson at San Diego (11-30-17)	4 - JoJo McGlaston, Bradley (12-3-17); Cameron Neubauer, San Diego (11-30-17)
Minutes Played	40 - Devin Watson at San Diego (11-30-17)	37 - Isaiah Wright, San Diego (11-30-17)

TEAM SUPERLATIVES

SDSU High	SDSU Low	Category	Opponent High	Opponent Low
94 vs. Eastern Illinois (11-20-17)	66 at San Diego (11-30-17)	Points Scored	93, Washington State (11-26-17)	52, four times
33 vs. Wash. St. (11-26-17); vs. McNeese (11-17-17)	21 at San Diego (11-30-17)	Field Goals	31, Arizona State (11-14-17)	19, Bradley (12-3-17), Sac State (11-23-17)
74 vs. Washington State (11-26-17)	45 at San Diego (11-30-17)	Field Goals Attempted	66, Eastern Illinois (11-20-17)	53, Sacramento State (11-23-17)
.561 vs. San Diego Christian (11-10-17)	.342 vs. Georgia (11-24-17)	FG Percentage	.508, Arizona State (11-14-17)	.313, McNeese (11-17-17)
13 vs. Eastern Illinois (11-20-17)	3 at San Diego (11-30-17), vs. Georgia (11-24-17)	3-Point Field Goals Made	13, Washington State (11-26-17)	3, McNeese (11-17-17)
30 vs. Washington State (11-26-17)	11 at San Diego (11-30-17)	3-Point Field Goals Attempted	32, San Diego Christian (11-10-17)	21, Bradley (12-3-17)
.520 vs. Eastern Illinois (11-20-17)	.158 vs. Georgia (11-24-17)	3-Point Field Goal Percentage	.464, Washington State (11-26-17)	.150, McNeese (11-17-17)
23 vs. Bradley (12-3-17)	10 vs. McNeese (11-17-17), at Arizona State (11-14-17)	Free Throws Made	22, Washington State (11-26-17)	3, San Diego Christian (11-10-17)
31 vs. San Diego Christian (11-10-17)	14 at Arizona State (11-14-17)	Free Throws Attempted	25, Arizona State (11-14-17)	4, San Diego Christian (11-10-17)
.815 vs. Georgia (11-24-17)	.600 vs. Washington State (11-26-17)	Free Throw Percentage	.880, Washington State (11-26-17)	.444, Sacramento State (11-23-17)
18 vs. Wash. St. (11-26); vs. UGA (11-24); vs. Sac State (11-23) 6 at San Diego (11-30-17)	Offensive Rebounds	12, Eastern Illinois (11-20-17), McNeese (11-17-17)	7, Sacramento State (11-23-17)
33 vs. San Diego Christian (11-10-17)	26 vs. Wash. St. (11-26-17); at Ariz. St. (11-14-17)	Defensive Rebounds	34, Arizona State (11-14-17)	18, Bradley (12-3-17)
50 vs. Sacramento State (11-23-17)	36 at Arizona State (11-14-17)	Total Rebounds	44, Georgia (11-24-17)	26, Bradley (12-3-17); Sac State (11-23-17)
21 vs. Washington State (11-26); vs. Sac State (11-23)	9 vs. Eastern Illinois (11-20-17)	Fouls	25, Sacramento State (11-24-17)	17, three times
1 at Arizona State (11-14-17)	0 - eight times	Fouled Out	1, five times	0, four times
21 vs. Eastern Illinois (11-20-17)	6 at San Diego (11-30-17)	Assists	21, Washington State (11-26-17)	7, McNeese (11-17-17)
20 vs. Sacramento State (11-23-17)	5 vs. Georgia (11-24-17)	Turnovers	22, Sacramento State (11-23-17)	11 at San Diego (11-30-17)
7 at San Diego (11-30-17)	1 vs. Sacramento State (11-23-17)	Blocked Shots	6, Georgia (11-24-17)	1, Washington State (11-26); SD Christian (11-10)
11 vs. San Diego Christian (11-10-17)	2 vs. Georgia (11-24-17)	Steals	13, Bradley (12-3-17)	3, Georgia (11-24-17)
54 (2nd) vs. Eastern Illinois (11-20-17)	28 (2nd) at Arizona State (11-14-17)	Points/Half	56 (2nd), Arizona State (11-14-17)	14 (1st), Sacramento State (11-23-17)
.583 (2nd) vs. Sac State (11-23); (2nd) vs. EIU (11-20)	.297 (1st) vs. Georgia (11-24-17)	FG Percentage/Half	.667 (2nd), Arizona State (11-14-17)	.231 (1st), Sacramento State (11-23-17)
4 - four times	2 vs. San Diego Christian (11-10-17)	Double-Figure Scorers	5, Arizona State (11-14-17)	1, Bradley (12-3); Sac State (11-23); McNeese (11-17)
+24 vs. Sacramento State (11-23-17)	-6 at Arizona State (11-14-17)	Rebound Margin	+6, Arizona State (11-14-17)	-24, Sacramento State (11-23-17)
+35 vs. Sacramento State (11-23-17)	-6 at Arizona State (11-14-17)	Halftime Scoring Margin	+6, Arizona State (11-14-17)	-35, Sacramento State (11-23-17)

BIGGEST LEADS/TIME IN LEAD/SPECIALTY STATS

				SDSU Big	Opp Big			SDSU in	Opp in		Pa	int	Off 1	TO s	2nd	Ch.	Ben	ch
Date	Opponent	SE	SU Result	Lead	Lead	Ties	LC	Lead	Lead	Tied	SD	Орр	SD	Opp	SD	Орр	SD	Орр
Nov. 10	SAN DIEGO CHRISTIAN	W	91-52	41	0	0	0	39:45	0:00	0:15	50	20	17	12	17	1	44	14
Nov. 14	at Arizona State	L	68-90	9	26	4	5	12:45	24:55	2:20	34	42	8	13	20	12	24	27
Nov. 17	MCNEESE	W	83-52	33	0	0	0	39:17	0:00	0:43	48	24	14	9	13	18	30	18
Nov. 20	EASTERN ILLINOIS	W	94-63	33	0	0	0	39:27	0:00	0:33	34	16	25	16	11	8	23	18
Nov. 23	vs. Sacramento State#	W	89-52	47	0	0	0	39:15	0:00	0:18	30	20	26	15	8	8	42	22
Nov. 24	vs. Georgia#	W	75-68	8	12	8	15	13:42	21:10	5:08	34	18	17	2	15	9	20	23
Nov. 26	vs. Washington State#	L	86-93	9	7	12	14	20:11	14:14	5:34	42	24	11	14	18	7	24	29
Nov. 30	at San Diego	W	66-57	14	3	1	5	35:37	2:05	2:18	18	14	8	14	2	2	4	11
Dec. 3	BRADLEY	W	75-52	29	0	0	0	39:48	0:00	0:12	38	18	27	13	17	8	31	26
Dec. 9	CALIFORNIA																	
Dec. 21	GONZAGA																	
Dec. 27	at Wyoming*																	
Dec. 30	UTAH STATE*																	
Jan. 2	at Colorado State*																	
Jan. 9	SAN JOSÉ STATE*																	
Jan. 13	at Boise State*																	
Jan. 17	FRESNO STATE*																	
Jan. 20	at New Mexico*																	
Jan. 24	COLORADO STATE*																	
Jan. 27	at UNLV*																	
Feb. 3	AIR FORCE*																	
Feb. 6	at Fresno State*																	
Feb. 10	at Nevada*																	
Feb. 14	WYOMING*																	
Feb. 17	UNLV*																	
Feb. 21	at Air Force*																	
Feb. 24	at San Jose State*																	
Feb. 27	BOISE STATE *																	
March 3	NEVADA*																	

Caps denotes home game. # - Wooden Legacy (Titan Gym; Fullerton, Calif.). * – Mountain West Game. ` - Mountain West Men's Basketball Championship (Thomas & Mack Center; Las Vegas, Nevada).

LEADS AND DEFICITS	SEASON	MOUNTAIN WEST GAME
SDSU Biggest Halftime Lead	27 vs. McNeese (11-17-17)	
SDSU Biggest Halftime Lead Lost	6 at Arizona State (11-14-17)	
SDSU Biggest Halftime Lead Lost in a Loss	6 at Arizona State (11-14-17)	
SDSU Biggest Halftime Deficit	3 vs. Washington State (11-26-17)	
SDSU Biggest Halftime Deficit Overcome	3 vs. Washington State (11-26-17)	
SDSU Biggest Halftime Deficit Overcome for Victory	1 vs. Georgia (11-24-17)	
SDSU Biggest Lead	47 vs. Sacramento State (11-23-17)	
SDSU Biggest Lead Lost	9 vs. Washington State (11-26-17); at Arizona State (11-14-17))
SDSU Biggest Lead Lost in a Loss	9 vs. Washington State (11-26-17); at Arizona State (11-14-17))
SDSU Biggest Deficit	26 at Arizona State (11-14-17)	
SDSU Biggest Deficit Overcome	12 vs. Georgia (11-24-17)	
SDSU Biggest Deficit Overcome in a Victory	12 vs. Georgia (11-24-17)	

MISCELLANEOUS STATISTICS

	Team Leader		Games With					Double-Doubles		
SEASON	Points	Rebounds	Assists	10+ Pts	20+Pts	30+Pts	10+Rebs	10+Ast	Point/Reb.	Point/Ast.
Montaque Gill-Caesar										
Jeremy Hemsley			3	4						
Trey Kell	1	2	2	6			1		1	
Jalen McDaniels	1	2		2			2		1	
Matt Mitchell	1	2		5	1	1				
Max Montana				1						
Nolan Narain				1						
Malik Pope	1	3	1	5	1		2		1	
Kameron Rooks			1							
Jordan Schakel										
Adam Seiko										
Michael Sohikish										
Devin Watson	5		3	6	3					

	Team Leader			Games With					Double-Doubl	es
CAREER	Points	Rebounds	Assists	10+ Pts	20+Pts	30+Pts	10+Rebs	10+Ast	Point/Reb.	Point/Ast.
Montaque Gill-Caesar		1		17	1					
Jeremy Hemsley	26		28	51	9	1				
Trey Kell	29	10	32	64	7		3		2	
Jalen McDaniels	1	2		2			2		1	
Matt Mitchell	1	2		5	1	1				
Max Montana	1	6		12	1					
Nolan Narain				1						
Malik Pope	15	24	10	34	4		8		8	
Kameron Rooks			1	4			3		1	
Jordan Schakel										
Adam Seiko										
Michael Sohikish										
Devin Watson	5		3	48	22	3				

DUNKS		GM. HIGH
Malik Pope	8	3
Trey Kell		1
Jalen McDaniels	1	1
Matt Mitchell	1	1
Nolan Narain	1	1
TOTAL	12	5

- 31, Matt Mitchell vs. Eastern Illinois (11-20-17) 26, Devin Watson at San Diego (11-30-17) 23, Devin Watson vs. Washington State (11-26-17) 20, Devin Watson vs. McNeese (11-17-17) 20, Malik Pope vs. San Diego Christian (11-10-17)
- 19, Trey Kell vs. Washington State (11-26-17) 17, Malik Pope vs. Eastern Illinois (11-20-17) 16, Devin Watson vs. Georgia (11-24-17) 16, Malik Pope vs. McNeese (11-17-17) 16, Trey Kell at Arizona State (11-14-17) 15, Max Montana at Arizona State (11-14-17)

TOP REBOUNDING PERFORMANCES

13, Jalen McDaniels vs. Sacramento State (11-24-17) 12, Jalen McDaniels vs. Bradley (12-3-17) 11, Malik Pope vs. Eastern Illinois (11-20-17) 10, Trey Kell at Arizona State (11-14-17) 9, Malik Pope at San Diego (11-30-17) 9, Matt Mitchell vs. Washington State (11-26-17) 9, Trey Kell vs. Georgia (11-24-17) 9, Kameron Rooks vs. Sacramento State (11-23-17) 9, Malik Pope vs. McNeese (11-17-17) 8, Jalen McDaniels vs. Georgia (11-24-17) 8, Malik Pope at Arizona State (11-14-17) 8, Matt Mitchell vs. San Diego Christian (11-10-17)

- 7, Kameron Rooks at San Diego (11-30-17) 7, Nolan Narain vs. Washington State (11-26-17)
- 7, Jordan Schakel vs. Washington State (11-26-17)
- 7, Malik Pope vs. Georgia (11-24-17)

- 7, Kameron Rooks vs. McNeese (11-17-17)
- 7, Nolan Narain vs. San Diego Christian (11-10-17)

TOP ASSIST PERFORMANCES

9, Devin Watson at Arizona State (11-14-17) 8, Devin Watson vs. McNeese (11-17-17) 7, Trey Kell vs. Eastern Illinois (11-20-17) 6, Devin Watson vs. Washington State (11-26-17) 6, Jeremy Hemsley vs. San Diego Christian (11-10-17) 5, Jeremy Hemsley vs. Bradley (12-3-17) 5, Trey Kell vs. Georgia (11-24-17) 4, Jeremy Hemsley vs. Washington State (11-26-17) 4, Devin Watson vs. Georgia (11-24-17) 4, Trey Kell at Arizona State (11-14-17)

TOP 3-POINT FG PERFORMANCES

7, Matt Mitchell vs. Eastern Illinois (11-20-17) 4, Max Montana at Arizona State (11-14-17) 3, Trey Kell vs. Eastern Illinois (11-20-17) 2, Devin Watson at San Diego (11-30-17) 2, Trey Kell vs. Washington State (11-26-17) 2, Matt Mitchell vs. Washington State (11-26-17) 2, Jordan Schakel vs. Washington State (11-26-17) 2, Devin Watson vs. Washington State (11-26-17) 2, Montaque Gill-Caesar vs. Sacramento State (11-23-17) 2, Matt Mitchell vs. Sacramento State (11-23-17) 2. Devin Watson vs. Sacramento State (11-23-17) 2, Jordan Schakel vs. McNeese (11-17-17) 2, Trey Kell at Arizona State (11-14-17) 2, Malik Pope at Arizona State (11-14-17)

2, Trey Kell vs. San Diego Christian (11-10-17)

TOP STEALS

- 5, Devin Watson at San Diego (11-30-17)
- 4, Trey Kell vs. Washington State (11-26-17)
- 3, Devin Watson vs. Sacramento State (11-23-17)
- 3, Matt Mitchell vs. Eastern Illinois (11-20-17)
- 3, Malik Pope at Arizona State (11-14-17)
- 3, Jeremy Hemsley vs. San Diego Christian (11-10-17)
- 3, Devin Watson vs. San Diego Christian (11-10-17)
- 2, Matt Mitchell vs. Bradley (12-3-17) 2, Nolan Narain vs. Bradley (12-3-17)
- 2, Kameron Rooks vs. McNeese (11-17-17)
- GAMES MISSED

Max Montana	5
Trey Kell	2
TOTAL	

* - conference game. ` - conference tournament game.

#0 • DEVIN WATSON

	Season	Career
Points	26 at San Diego, 11-30-17	33 - two times
Rebounds	4 - four times	8 vs. Coppin State, 12-18-15
Assists	9 at Arizona State, 11-14-17	9 at Arizona State, 11-14-17
Steals	5 at San Diego, 11-30-17	6 at Florida Gulf Coast, 11-25-14
Blocked Shots		
Minutes	40 at San Diego, 11-30-17	42 - two times
10+ Scoring Games	6 times (5-1)	47 times
20+ Scoring Games	3 times (2-1)	21 times
30+ Scoring Games		3 times

#2 • ADAM SEIKO

	Season/Career	
Points		
Points Rebounds Assists Steals Blocked Shots		
Assists		
Steals		
Blocked Shots		
Minutes		

#3 • TREY KELL

	Season	Career
Points	19 vs. Washington State, 11-26-17	27 vs. Fresno State*, 1-19-16
Rebounds	10 at Arizona State, 11-14-17	12 vs. Air Force*, 3-1-17
Assists	7 vs. Eastern Illinois, 11-20-17	7 - three times
Steals	4 vs. Washington State, 11-26-17	5 - two times
Blocked Shots	1 - two times	2 - three times
Minutes	38 vs. Georgia, 11-24-17	38 vs. Georgia, 11-24-17
10+ Scoring Games	6 times (4-2)	63 times (47-16)
20+ Scoring Games		7 times (6-1)

#4 • MICHAEL SOHIKISH

	Season/Career	
Points	4 vs. San Diego Christian, 11-10-17	
Rebounds	1 vs. San Diego Christian, 11-10-17	
Assists	1 vs. Sacramento State, 11-23-17	
Steals	1 vs. Sacramento State, 11-23-17	
Blocked Shots		
Minutes	6 vs. Sacramento State, 11-23-17	

#5 • JALEN MCDANIELS

	Season/Career
Points	14 vs. Bradley, 12-3-17
Rebounds	13 vs. Sacramento State, 11-23-17
Assists	2 - two times
Steals	1 - two times
Blocked Shots	2 vs. San Diego Christian, 11-10-17
Minutes	28 vs. Sacramento State, 11-23-17
10+ Scoring Games	2 times (2-0)
10+ Rebounding Games	2 times (2-0)
Double-Doubles	1 time (1-0)

#10 • MAX MONTANA

	Season	Career		
Points	15 at Arizona State, 11-14-17	21 vs. Boise State`, 3-9-17		
Rebounds	4 vs. San Diego Christian, 11-10-17	9 - two times		
Assists	1 at Arizona State, 11-14-17 2 - four times			
Steals	2 vs. San Diego Christian, 11-10-17	3 at UNLV*, 1-17-17		
Blocked Shots		1 - nine times		
Minutes	21 at Arizona State, 11-14-17	34 at Boise State*, 1-7-17		
10+ Scoring Games 1 time (1-0) 12 times		12 times		

#11 • MATT MITCHELL

	Season/Career			
Points	31 vs. Eastern Illinois, 11-20-17			
Rebounds	9 vs. Washington State, 11-26-17			
Assists	3 - two times			
Steals	3 vs. Eastern Illinois 11-20-17			
Blocked Shots	1 vs. San Diego Christian, 11-10-17			
Minutes	32 at San Diego, 11-30-17			
10+ Scoring Games	5 times (4-1)			
20+ Scoring Games	1 time (1-0)			

#20 • JORDAN SCHAKEL

	Season/Career
Points	8 vs. McNeese, 11-17-17
Rebounds	7 vs. Washington State, 11-26-17
Assists	2 vs. Washington State, 11-26-17
Steals	1 - four times
Blocked Shots	1 vs. McNeese, 11-17-17
Minutes	26 vs. Washington State, 11-26-17

#21 • MALIK POPE

	Season	Career		
Points	20 vs. San Diego Christian, 11-10-17	22 - two times		
Rebounds	11 vs. Eastern Illinois, 11-20-17 12 - two times			
Assists	2 - three times 5 vs. UNLV*, 3-5-16			
Steals	3 at Arizona State, 11-14-17	4 vs. Wyoming*, 1-31-17		
Blocked Shots	4 at San Diego, 11-30-17	4 at San Diego, 11-30-17		
Minutes	32 at San Diego, 11-30-17 37 at New Mex			
10+ Scoring Games	coring Games 5 times (4-1) 33 times (24			
20+ Scoring Games	s 1 time 4 times (3-1)			
Double-Doubles	1 time 8 times (7-1)			

#24 • NOLAN NARAIN

	Season	Career	
Points	10 vs. Washington State, 11-26-17	9 vs. San Diego Christian, 11-10-17	
Rebounds	7 - two times	7 vs. San Diego Christian, 11-10-17	
Assists	2 vs. Bradley, 12-3-17	2 vs. Bradley, 12-3-17	
Steals	2 vs. Bradley, 12-3-17	2 vs. Bradley, 12-3-17	
Blocked Shots	1 vs. Washington State, 11-26-17	1 vs. Washington State, 11-26-17	
Minutes	24 vs. Sacramento State, 11-23-17	24 vs. Sacramento State, 11-23-17	

#31 • MONTAQUE GILL-CAESAR

	Season	Career	
Points	9 vs. Sacramento State, 11-23-17	21 vs. UMKC, 11-14-14	
Rebounds	5 vs. Sacramento State, 11-23-17	7 vs. UMKC, 11-14-14	
Assists	1 - four times	3 vs. Florida, 2-24-15	
Steals	1 - two times	3 at Chaminade, 11-26-14	
Blocked Shots	1 at San Diego, 11-30-17	1 - fivetimes	
Minutes	18 vs. Sacramento State, 11-23-17	36 vs. UMKC, 11-14-14	
10+ Scoring Games		17 times	

#42 • JEREMY HEMSLEY

	Season	Career	
Points	13 vs. Bradley, 12-3-17	30 at Nevada*, 1-4-17	
Rebounds	5 - two times	7 vs. San José State*, 1-10-17	
Assists	6 vs. San Diego Christian, 11-10-17	9 vs. Savannah State, 11-28-16	
Steals	3 vs. San Diego Christian, 11-10-17	4 at Wyoming, 2-24-16	
Blocked Shots	1 - two times	2 - four times	
Minutes	32 - two times	38 vs. New Mexico*, 2-6-16	
10+ Scoring Games	4 times (4-0)	50 times (35-15)	
20+ Scoring Games		9 times (7-2)	
30+ Scoring Games		1 time (0-1)	

#45 • KAMERON ROOKS

	Season	Career
Points	6 - two times	15 vs. UC Irvine, 11-16-16
Rebounds	9 vs. Sacramento State, 11-23-17	14 at Washington, 2-18-16
Assists	2 at San Diego, 11-30-17	2 - three times
Steals	2 vs. McNeese, 11-17-17	2 - two times
Blocked Shots	3 vs. McNeese, 11-17-17	4 - two times
Minutes	20 vs. McNeese, 11-17-17	34 vs. UC Irvine, 11-16-16
10+ Scoring Games		4 times
10+ Rebounding Games	3 times	
Double-Doubles		1 times

MISCELLANEOUS STATISTICS

San Diego State's Record When...

<i>c</i> .	2017-18		SDSU	н.
Category Home	Season 4-0	1999-2000 232-61	Won 5	Note SDSU is 60-9 in its last 69 home games and 37-5 in its last 42 MW home games (since Jan. 26, 2013)
Away	1-1	105-116	Won 1	SDSU is 56-30 in its last 86 road games; Aztecs are 55-23 in last 78 road games (since dail: 24, 2015)
Neutral	2-1	57-33	Lost 1	Aztecs have won 35 of the last 53 games at neutral sites (35-18)
				· · · · · · · · · · · · · · · · · · ·
Scoring First	5-1		Won 4	SDSU is 122-35 in its last 157 games in which it has scored first
Opponent Scores First	2-1		Won 1	SDSU is 73-27 in its last 100 games in which the opponent has scored first
Leading at Half	6-1	307-52	Won 5	SDSU is 68-9 in its last 77 games when ahead at half; 76-4 in last 80 at home when leading at half
Trailing at Half	1-1	70-153	Lost 1	SDSU is 6-12 the last 18 times trailing at the half and 32-41 since the start of '10-11
Tied at Half		16-6	Won 1	SDSU is 7-3 in last 10 games that have been tied at half
· · · · · · · · · · · · · · · · · · ·				
Leading with 5:00 Left	6-1		Won 2	Won 259 of last 265; 164-game winning streak snapped vs. Boise (2-27-16); Last loss before 164-game winning streak: at Wyoming (1-9-10)
Trailing with 5:00 Left	0-1		Lost 12	SDSU is 7-44 in its last 51; Last win: vs. Utah State (3-10-16)
Tied with 5:00 Left In Overtime	1-0	22-14	Won 1 Won 3	SDSU is 4-3 in last seven outings SDSU is 21-2 in its last 23 in OT; Last loss: at Cincinnati (12-17-14); Won last seven OT home games
in Overlime		22-14	won 3	SUSU is 21-2 in its last 23 in 01, Last loss: al Circinnali (12-17-14); won last seven 01 nome games
SDSU Outrebounds Opp.	7-1	291-87	Won 2	SDSU is 38-8 in its last 46 and 148-27 in its last 175 games. Last loss: vs. Washington State (11-26-17)
SDSU Correbounded	0-1	91-116	Lost 3	SDSU is 40-31 in its last 71 games when outrebounded; Last win: at Utah State (2-15-17)
SDSU Commits Fewer TOs	5-0	233-67	Won 5	SDSU is 50-7 in its last 57 when committing fewer turnovers. Last loss: vs. Colorado State (3-10-17)
Opp. Commits Fewer TOs	1-1	132-127	Won 1	SDSU is 64-35 in its last 99 games when committing more turnovers; Last win: at San Diego (11-30-17)
SDSU More FT Attempts	7-0	290-75	Won 9	SDSU is 145-25 in its last 170 games in the category. Last loss: at New Mexico (3-4-17)
Opp. More FT Attempts	0-2	90-129	Lost 4	SDSU is 43-33 in its last 76 games in this category. Last win: vs. UNLV (2-19-17)
SDSU Shoots Better than Opp.	6-0	317-43	Won 8	SDSU is 169-10 in last 179 with higher FG pct. Last loss: at Colorado State (2-25-17)
Opp. Shoots Better than SDSU	1-2	71-165	Lost 1	SDSU is 35-50 since the start of '10-11 when the opponent has a higher FG pct.; Last win: vs. Georgia (11-24-17)
SDSU Shoots 50% or Better	2-0	131-14	Won 60	Won 60 straight; Last loss: at No. 15 UNM (2-6-10); Won 67 straight at home when FG pct. >= 50.0 pct. (UNLY, 1-26-02)
SDSU Shoots 40-50%	4-1	194-87	Won 2	Since March 3, 2010, SDSU is 99-19 overall and 52-5 at home
SDSU Shoots 40% or Less	1-1	68-110	Won 1	SDSU is 52-8 when shooting 38.9 pct. or better (since Jan. 31, 2015); SDSU is 59-3 since Feb. 22, 2012, at home when shooting at least 38.9 pct.
Opp. Shoots 50% or Better	0-1	24-61	Lost 3	Duke snapped streak of 41 straight SDSU foes to shoot less than 50 pct. in the '15 NCAA tourney
Opp. Shoots 40-50%	0-1	147-115	Lost 2	Suffered seven losses last season. Last loss: vs. Washington State (11-26-17)
Opp. Shoots 40% or Less	7-0	222-35	Won 8	SDSU is 216-30 in last 246 games. Last loss: at New Mexico (3-4-17)
	4.0	000.04	W 4	
SDSU Bench Outscores Opp. Opp. Bench Outscores SDSU	<u>4-0</u> 3-2	229-84 155-118	Won 4 Won 1	SDSU is 131-24 in this category since the beginning of the 2010-11 season; Aztecs are 99-20 in last 119 games SDSU is 59-36 in this category since the beginning of the 2010-11 season
opp. Bench ouiscoles 3030	3-2	122-110	WUIII	יאר איז
SDSU Scores Less Than 60		37-78	Lost 1	SDSU is 23-28 in its last 51 games when scoring less than 60 points; Last win: vs. Air Force (3-1-17)
SDSU Scores At Least 60 & Less Than 70	1-1	110-85	Won 1	SDSU is 57-24 in its last 81 games. Last loss: vs. Colorado State (3-10-17)
SDSU Scores Between 70-79	2-0	150-29	Won 4	SDSU is 91-8 in their last 99 when scoring 70-79. Last loss: at San José State (2-7-17); 27-1 at home in last 28
SDSU Scores Between 80-89	2-1	71-17	Lost 1	SDSU is 23-3 in its last 26 games when scoring between 80-89 points
SDSU Scores Between 90-99	2-0	22-2	Won 17	The Aztecs have won 17 straight games and are 22-2 since 1999-2000 in this category
SDSU Scores 100+		3-0	Won 26	The Aztecs have won 26 straight games when reaching triple digits
Opp. Scores Less Than 60	5-0	202-22	Won 7	SDSU is 129-12 in the category in last 141 games; Last loss: at Colorado State (2-25-17)
				SDSU is 108-4 the last 112 home games when holding the opponent to 60 points or less
Opp. Scores Less Than 50	4.0	68-4	Won 4	SDSU is 53-3 in last 56 in this category (at UW, 12-7-14; vs. Wyo., 3-14-15; Little Rock, 11-21-15)
Opp. Scores Between 50-59	4-0	132-18	Won 5	SDSU is 46-7 in last 53 games in this category; 53-2 in last 55 home games
Opp. Scores Between 60-69 Opp. Scores Between 70-79	2-0	125-58 59-73	Won 3 Lost 7	SDSU is 57-22 in the category since the start of 2010-11. SDSU is 16-21 in its last 37 games when allowing between 70-79 points
Opp. Scores Between 80-89		6-39	Lost 7	SDSU is 7-27 in its last 37 games when allowing between 70-79 points SDSU is 2-5 since the beginning of the 2010-11 season in this category.
Opp. Scores Between 90-99	0-2	1-16	Lost 2	SDSU snapped a 24-game losing streak in the category by winning at TCU (3-3-12)
Opp. Scores 100+	0-2	0-3	Lost 2	soso snappou a 2 i guine iosny sneuk in nie cureyery by mining ar ree (0°0°12)
-FF: Stores Feet				
Wearing Black	1-1		Won 1	SDSU is 17-14 in last 31 and 45-32 in its last 77 in the black uniforms; Last worn at home vs. UNM (1-1-17)
Wearing Red			Won 1	Aztecs are 15-5 in their last 20 when wearing red since the start of 2010-11; Last worn: at San Jose St. (2-21-15)
Wearing White	4-1		Won 2	SDSU is 126-23 in white uniforms since the beginning of the 2010-11 season
Wearing Retro White	1-0	4-2	Won 4	Wore vs. USD and vs. No. 2/3 Kansas in 2015-16; vs. Alabama State, Wyoming, Air Force in 2016-17; vs. Georgia in 2017-18
Wearing Camouflage		0-1	Lost 1	SDSU lost to No. 9/9 Syracuse (11-11-12)
Wearing Pewter Gray		3-1	Won 2	Uniforms made its debut vs. USD (12-15-12); also worn against UNLV (1-16-13), FS (2-9-13), BSU (3-13-13)
Wearing Turqouise	1-0	4-0	Won 4	Uniforms made its debut vs. Bakersfield (11-20-14); Also worn vs. SD Christian (11-18-15), vs. Savannah St. (11-28-16), vs. McNeese (11-17-17)
o. u l				
On Monday	1-0		Won 4	Azters are 13-2 on Monday since the beginning of 2010-11
On Tuesday	0-1		Lost 2	SDSU is 32-8 in its last 40 games played on Tuesday. Last loss: at Arizona State (11-14-17)
On Wednesday On Thursday	0.0		Won 2	SDSU is 15-4 in last 19 and 45-12 in its last 57 games played on Wednesday
· · · · · · · · · · · · · · · · · · ·	2-0 3-0		Won 10	Azters played just 24 Thursday games since the start of the 2010-11 season
On Friday On Saturday	3-0		Won 3 Lost 2	SDSU is 26-5 in its last 31 games played on the day SDSU is 55-24 in its last 79 games played on Saturday
On Saturday On Sunday	1-1		Won 1	The Aztecs have played only 22 Sunday games since the beginning of the 2010-11 campaign (14-8)
	1-1			nie Aziels nure piuyeu oniy 22 Joniuuy gunies since nie veginining of nie 2010-11 (unipuign (14-0)
In November	6-2		Won 1	SDSU is 40-11 in November since the beginning of the 2010-11 campaign
In December	1-0		Won 5	The Aztecs are 45-9 in their last 54 games played in December. Last loss: vs. Arizona State (12-10-16)
In January	1-0		Won 1	SDSU is 28-7 in last 35 and 44-11 in last 55 January games
In February			Lost 2	SDSU is 27-13 in its last 40 games played during the month
In March			Lost 1	The Aztecs are 46-17 in their last 63 March games