## SAN DIEGO STATE BASKETBALL

14 NCAA Tournament Appearances (9 times in last 13 years) • Record 14-Time Mountain West Conference Champion Contacts: Richard Stern, Assistant Athletic Director - Media Relations (e-mail: rstern@sdsu.edu) • Michael Abbott, Assistant Media Relations Director (e-mail: mjabbott@sdsu.edu)

### LIVE COVERAGE

TV/Stream: CBS Sports Network

Rich Waltz (play-by-play) Dan Dickau (commentary) Brian Seeling (producer)



### No. rv/rv SAN DIEGO STATE AZTECS (144, 5-1 MW) at AIR FORCE FALCONS (12-7, 3-3 MW)

Saturday., January 21 • 8 p.m. MT/8:05 p.m. PT (tip) • Clune Arena • USAF Academy, Colo.



(pregame starts at 6:30 p.m. PT) Ted Leitner (play-by-play) Jon Schaeffer (pre-half-post)



### Live Stats: GoAztecs.com

SiriusXM: Channel 121 or 205 SiriusXM App: Channel 968

### SCHEDULE / RESULTS

Record: 14-4 | Home: 9-1, Away: 4-0, Neutral: 1-3 MW Record: 5-1 | Home: 2-1, Away: 3-0

Date	SDSU	Opp.	Opponent (TV/Stream)	Time/Results
<u>N.7</u>	19/20		CAL STATE FULLERTON (YurView)	<u>W, 80-57</u>
<u>N.11</u>	19/20		BRIGHAM YOUNG (YurView)	W, 82-75
<u>N.15</u>	17/19		at Stanford (Pac-12 Network)	W, 74-62
<u>N.21</u>	17/19		^vs. Ohio State (ESPN2)	W, 88-77
<u>N.22</u>	17/19	14/12	^vs. Arizona (ESPN)	L, 70-87
<u>N.23</u>	17/19	9/9	vs. Arkansas (ESPN2)	ot-L, 74-78
<u>N.29</u>	24/24		UC IRVINE (YurView)	W, 72-69
D.2	24/24		OCCIDENTAL (YurView)	W, 95-57
D.5	22/22		TROY (YurView)	W, 60-55
<u>D.10</u>	22/22		#vs. Saint Mary's (ESPN+)	L, 61-68
<u>D.12</u>	rv/rv		KENNESAW STATE (YurView)	W, 88-54
<u>D.20</u>	rv/rv		UC SAN DIEGO (FS1)	W, 62-46
<u>D.28</u>	rv/rv		*AIR FORCE (FS1)	W, 71-55
D.31	rv/rv		*at UNLV (CBS)	W, 76-67
<u>J.7</u>	rv/rv		*at Wyoming (CBS)	W, 80-75
<u>J.10</u>	23/25	rv/rv	*NEVADA (CBSSN)	W, 74-65
<u>J.14</u>	23/25	rv/rv	*NEW MEXICO (CBSSN)	L, 67-76
<u>J.18</u>	rv/rv		*at Colorado State (FS1)	ot-W, 82-76
<u>J.21</u>	rv/rv		*at Air Force (CBSSN)	<u>8 p.m. MT</u>
<u>J.25</u>			*UTAH STATE (CBSSN)	<u>8 p.m. PT</u>
<u>J.28</u>			*SAN JOSE STATE (FS1)	<u>6 p.m. PT</u>
<u>J.31</u>			*at Nevada (CBSSN)	<u>8 p.m. PT</u>
<u>F.</u> 3			*BOISE STATE (FS1)	<u>6 p.m. PT</u>
<u>F.8</u>			*at Utah State (CBSSN)	<u>8 p.m. MT</u>
<u>F.11</u>			*UNLV (FOX)	<u>1 p.m. PT</u>
<u>F.15</u>			*at Fresno State (CBSSN)	
<u>F.21</u>			*COLORADO STATE (CBSSN)	<u>8 p.m. PT</u>
F.25			*at New Mexico (CBSSN)	<u>8 p.m. MT</u>
<u>F.28</u>			*at Boise State (CBSSN)	7 p.m. MT
<u>M.4</u>			*WYOMING (CBSSN)	7 p.m. PT
<u>M.9</u>			+MWT Quarterfinal (CBSSN)	TBA
<u>M.10</u>			+MWT Semifinal (CBSSN)	TBA
<u>M.11</u>			+MWT Championship (CBS)	TBA
^ - Maui J	lim Maui In	vitational	(Lahaina, Maui)	


# - Jerry Colangelo Classic (Phoenix, Ariz.)

\* - Mountain West Game. + - MW Tournament (Thomas & Mack Center, Las Vegas Nev.)

### Saturday., January 21 • 8 p.m. MI/8:05 SAN DIEGO STATE Head Coach: Brian Dutcher Career Record: 133-44 (6th Season) Record at San Diego State: Same Record vs. Air Force: 9-1

### **OFF THE BOUNCE** (through games of Wednesday, January 18)

- Putting a bow on its two game road trip to the state of Colorado, the San Diego State men's basketball team looks to make it a clean sweep when it plays at the Air Force Academy on Saturday evening in Clune Arena, a venue that SDSU has emerged from with a win in 23 of 40 appearances.
- San Diego State has won 22 of its 27 conference road contests (22-5) since the start of the 2019-20 campaign, and overall has emerged the victor in 14 of its last 16 Mountain West games.
- The Aztecs are battle tested having played the fifth toughest schedule in the nation based on its average opponent's NET rank. Only two schools in the AP Top 25 have played a tougher schedule than the Aztecs; No. 2 Kansas with the toughest schedule and No. 4 Alabama with the third meet difficult schedule. Tought's appaged that Air Ec



Series: San Diego State leads, 63-24 / SDSU won 7 strt.

Career Record: 263-285 (19th season)

Record at Air Force: 78-108 (7th season)

**Record vs. San Diego State: 3-9** 

- ule and No. 4 Alabama with the third most difficult schedule. Tonight's opponent, Air Force, has played the 272nd most difficult schedule.
   Since the beginning of the 2009-10 campaign, San Diego State's 97-57 record in true road games is the sixth best in the nation and overall the Aztecs' 346-113 record is the seventh best in the nation (see boxes on page 8).
- The last time out, San Diego State bounced back from its first conference loss of the season with an 82-86 overtime victory at Colorado State.
- SDSU is 19-2 in its last 21 Mountain West home games since January 1, 2021.
- SDSU is 50-1 in its last 51 games, and has won 38 straight games, in which it has shot at least 50.0 percent from the field which it last did against Nevada on January 10 in a 74-65 win.
- With its 82-76 win at Colorado State in its last game, the Aztecs improved to 18-3 in their last 21 games immediately following a loss. In situations where a loss is followed immediately by a home game, San Diego State has won 24 consecutive games.
- On Saturday evening, San Diego State and Air Force will meet for the 88th time overall and the second time during the 2022-23 campaign. The Aztecs own a 63-24 series advantage. At the USAF Academy, SDSU is 23-17, including wins in six of the last eight meetings there.
- The last time San Diego State played at Air Force was in the 2020-21 season and in a pair of games at Clune Arena, blew the Falcons
  out by scores of 98-61 & 91-59.
- San Diego State's calling card is defense, and it is playing it at an elite level, according to Kenpom, which has the Aztecs ranked No. 26
  nationally in adjusted defense. In addition, the SDSU offense, which ended the 2021-22 campaign ranked No. 167 in adjusted offense,
  slots in at No. 61 through 18 games this year and SDSU is No. 29 in adjusted efficiency margin.
- San Diego State has appeared in the Associated Press' Top 25 Poll for 94 weeks since the start of 2010-11 season. SDSU's 94 weeks in the top 25 are the 18th most nationally and are the most for any California school in that time frame (see graphic on page 9).
- SDSU enters tonight's game with a 14-4 record, with its losses coming against then No. 5 Arizona and No. 9 Arkansas at the 2022 Maui Jim Maui Invitational, Saint Mary's at the Jerry Colangelo Classic and New Mexico last Saturday night. All four are Quad 1 games played on either a neutral court, and with New Mexico, a game at Viejas Arena. The first three rank among the top-25 in Kenpom rankings. In addition, the Aztecs victory over Ohio State, No. 21 in Kenpom and receiving votes in the AP Poll, is also a Quad 1 game. The Ohio State,

### **CAREER BLOCKS**

Nathan Mensah, 2021-22 MW Defensive B Player of the Year, is one of 10 Aztecs with n 100 career blocked shots.

Rk.	Player, Seasons	GP	Blks.
1.	Skylar Spencer, 13-14-15-16	144	303
2.	Leonard Allen, 82-83-84-85	116	214
3.	Nathan Mensah, 19-20-21-22-23	125	201
4.	Malcolm Thomas, 10-11	71	127
5.	Michael Cage, 81-82-83-84	112	118
6.	Joe McNaull, 91-92-93	86	114
7.	Malik Pope, 15-16-17-18	125	113
8.	Aerick Sanders, 01-02-03-04	109	105
9.	Billy White, 08-09-10-11	134	102
10.	Marcelo Correa, 97-98-99-00-01	112	100

### **AZTEC METRICS**

Below is a look at the Aztecs rankings in major metrics, as of January 19.

Metric	Rank
NET	30
NET SOS	5
KenPom	29
BPI	34
BPI SOR	6
Sagarin	35
KPI	25
T-Rank	17

### **BEST OF THE MW**

Below are the best records in Mountain West games among current members of the conference, since the start of 1999-00.

Rk.	Team	W	L	Pct.
1.	San Diego State	239	137	.636
2.	Boise State	123	77	.615
3.	Nevada	105	79	.571
4.	UNLV	212	166	.561
5.	Utah State	94	75	.556
6.	Fresno State	98	87	.530
7.	New Mexico	199	177	.529
8.	Colorado State	171	208	.451
9.	Wyoming	159	217	.423
10.	Air Force	132	247	.348
11.	San Jose State	24	142	.145

### Record

GAME 19

### SERIES INFORMATION

**AIR FORCE** 

Head Coach: Joe Scott

at Air Force ın. 21, 2023	2022-23 Record	iego State Azi : 14-4 (H: 9-1; A: 4-0; N: 1-3) 5-1 MW ampions, 13 Postseason Berths in Last 15	NII, 2010-15 NCAA, 2016 NII, 2018, 2021 SDSU has won 46 of last 49 ams. when leadi	of the last 16 sea-       Since its founding in 1999, no men's basketball program has won more Mountain West championships (regular season and tournament) than San Diego State's 14.         Ng at the half.       Since 2006, SDSU's 13 appearances in its conference championship game are tied for second most in Division I.
at Clune Arena   USAF Academy, Colo.   Jan.	0	Keshad Johnson Forward, 6-7, 225, Sr3L Oakland, Calif: (San Leandro HS)	PPG         RPG         APG         FG         3FG         FT           2022-23         7.2         4.2         0.7         .538         5/22         .585           MW         7.0         4.2         0.7         .500         2/7         6/12           Career Highs: Pis: 15, Wyoming (1-30-21)   Rebs: 13, San Jose State (2-8-21)   Asts: 4, UC San Diego (12-22-21)	Scored in double figures in 13 of his last 39 games (did it 4 times in his first 52) Last 3 gms: 8.7 ppg, 5.7 rpg, 11-of-18 FGs (61.1 pct) Shot .500+ FG pct. in 51 career games & SDSU is 44-7 in those games SDSU is 15-3 when he scores 10+ Has made 10- of-35 3FGA to date after opening 2021-22 1-for-20 (.050) Has played in 67 straight games (2nd most among active players who started their career at SDSU).
F Academy,	2	Adam Seiko Guard, 6-3, 210 Sr4L Boston, Mass. (Sierra Canyon HS (Calif.))	PPG         RPG         APG         FG         3FG         FT           2022-23         6.3         1.8         0.6         .500         .491         15/20           MW         6.7         1.7         0.8         12/23         11/19         5/8           Career Highs:         Pis:         20, Occidental (12-2-22)   Rebs:         7, at           UNLV (1-1-22)   Asts:         5, 2x, last:         San Jose State (2-8-21)	Last 4 gms.: 6.8 ppg, 7-of-12 3FGs (58.3 pct.), 8-of-14 FG (57.1 pct.) 32 career gms. w/multiple treys (27-5) CH 6 3s vs. Occidental (12/2) <u>Made 10 straight 3s from</u> <u>CSF (12-8-21) to UCSD (12-22-21)</u> 84 TOs in 2,299 career mins. (1 TO every 27.4 mins.) 77.2 pct. of career FGs are threes (125-of-162) Career 1.32:1 A/TO ratio Competed for the Ugandan NT in AfroBasket 2021 Know for "3 & D" 6th yr. Aztec
rena   USA	3	Micah Parrish Forward, 6-6, 200, JrTR Detroit, Mich. (River Rouge HS/Oakland Univ.)	PPG         RPG         APG         FG         3FG         FT           2022-23         7.8         3.1         0.5         .435         .369         .719           MW         7.0         3.8         0.5         .452         .5/17         .9/12           Career Highs:         Ph; 20, 3x, last at Wright St. (3-3-22)         Rebs; 12, 3x, last: at W. Virginia (11-9-21)         Ash: 4, 5x, last: vs. N. Kentucky (3-8-21)	2021-22 Horizon League All-Def. Team Hit game-winning 3 w/ 2.4 secs. to play vs. UC Irivne Last 4 gms.: 8.0 ppg (47.8 FG%), 4.3 rpg, 1.0 spg Has multiple steals in 36 games (95 total - 2.6/g) Has grabbed 5+ rebounds 43 times, incl. 5 games w/ double digit boards One t/o or less in 41-of-77 career games Shot .400+ from field in 47-of-77 games Went 5-of-5 FG (3-of-3 3PFG) at Colorado State.
Clune A	5	<b>Lamont Butler</b> Guard, 6-2, 195, Jr2L Moreno Valley, Calif. (Riverside Poly HS)	PPG         RPG         APG         FG         3FG         FT           2022-23         10.1         1.9         2.9         .466         .356         .686           MW         13.5         1.5         2.3         .517         .393         10/12           Career Highs: Pts: 23, at Wyoming (1-7-23)         Rebs: 6, 3x, last: vs. Creighton (3-17-22)         Asts: 6, 3x, last: at Stanford (11-15-22)	2021-22 MW All-Def. Team23 pts (CH), 8-15 FG, 5-11 3FG at Wyoming (1-7-23) Last 5 gms.: 15.0 ppg, 27-52 FG (51.9%), 11-26 3PFG (42.3%) 32 assists in his last 12 games & 57 in his last 21 games 1st Aztec in last 26 yrs w/ a perfect shooting night (6-of-6 FG & 3-of-3 3FG vs. Georgetown, 11-25-21) w/ those minimums 2nd Aztec w/ 6:1 a-to-t/o ratio & 4 stls in a game vs. CS Fullerton (11-7-22) since 1999-00.
TES	11	Demarshay Johnson Jr. Forward, 6-9, 225, R-FrHS Richmond, Calif. (Salesian College Prep)	PPG         RPG         APG         FG         3FG         FT           2022-23         2.7         1.3         0.3         3/5         -         2/2           MW         -         -         -         -         -         -         -         -         -         -         -         -         -         -         -         -         -         -         -         -         -         -         -         -         -         -         -         -         -         -         -         -         -         -         -         -         -         -         -         -         -         -         -         -         -         -         -         -         -         -         -         -         -         -         -         -         -         -         -         -         -         -         -         -         -         -         -         -         -         -         -         -         -         -         -         -         -         -         -         -         -         -         -         -         -         -         -         -         -         -	Set CHs in points (8), rebounds (3) assists & blocks (1) vs Occidental 3-star recruit out of HS & ranked the No. 27 center in the nation by 247Sports.com Was 101-12 in his HS career, including a 37-0 record in Tri-County Athletic League contests Was back-to-back (Fr. & So. yr) CIF North Coast Section Division III champion In first three HS yrs, Salesian HS finished ranked No. 16, No. 14 & No. 31 nationally, respectively.
<b>NOTES</b>	12	Darrion Trammell           Guard, 5-10, 175, SrTR         (DAIRY-on TRAH-mel)           Marin City, Calif. (Saint Ignatius HS/CCSF/Seattle U)	PPG         RPG         APG         FG         3FG         FT           2022-23         11.6         2.4         3.7         .366         .338         .768           MW         8.7         1.8         3.8         .326         .320         .640           Career Highs:         Pis:         39, Abilene Christian (3-11-22) <u>Rebs:</u> 8,           Utah Valley (1-12-22) <u>Asis:</u> 13, Portland (12-30-20)	2022-23 MW Preseason Newcomer of the Year MW Player of the Week (11/14) 2021-22 1st team NABC District 6, 1st team All-WAC, WAC All-Def. Team Ranked 5th most productive pick & roll scorer in the nation (6.9 ppg) according to Synergy Sports in 20221-22 Last 8 gms.: 10.5 ppg, 2.5 rpg, 3.9 apg, 1.3 spg In 71 career games: 10+ point gms: 58; 20+ point gms: 25 3+ assists in 59 of 71 college games.
YER	13	Jaedon LeDee Forward, 6-9, 240, SrTR (JAY-din) Houston, Texas (The Kinkaid School/Ohio State/TCU)	PPG         RPG         APG         FG         3FG         FT           2022-23         6.8         5.2         1.2         .461         0/5         .745           MW         4.5         5.7         0.8         10/18         0/1         7/11           Career Highs:         Pis:         23, vs. BYU         11-11-21)         Rebs:         12, vs. UC           San Diego         (12-20-22)         Asts:         3, 3x, last:         UC San Diego         12-20-22)	Four 10+pts games at SDSU (18 total gms)/8 in 79 games at OSU & TCU Hit .500+ FG in 41 career games 23 pts (career high), 8-16 FG, 7-11 FT, 6 rebs vs. BYU (11/11) One turnover or less in 81 of 97 career games In his first start as an Aztec, vs. UC San Diego, grabbed a career-high 12 rebounds <u>Career per 40 mins.</u> played avg. 13.9 pts, 10.6 rebs, 1.2 assists, 1.2 steals, 0.8 blocks, 48.3 FG%.
	20	Matt Bradley Guard, 6-4, 220, Sr1L San Bernardino, Calif. (Wasatch Academy/Cal)	PPG         RPG         APG         FG         3FG         FT           2022-23         13.6         4.3         2.3         .405         .370         .800           MW         18.8         4.5         3.2         .434         .500         .719           Career Highs:         Pis:         30, at Wyoming (2-28-22) <u>Rebs:</u> 10,         5x, last: Nevada (1-10-23) <u>Asts:</u> 8, Occidental (12-2-22)	Preseason All-MW Jerry West Award Watch List In 23 MW gms.: 19.5 ppg, 5.4 rpg, <u>2.9 apg, 149-of-323 FG (46.1 pct.), 60-of-123 3FG (48.8 pct.)</u> Has a trey in 32 of last 40 gms (79 total) Multiple treys in 17 of last 34 gms (56 total) 126 rebs. in last 26gms. (4.8 rpg) Multiple assists in 76 career gms (243 total) <u>135 career gms: 10+</u> points: 108 times; 20+ points: 38 times <u>1-of-10 active players w/2,000-career pts.</u>
H	21	Miles Byrd <sup>Guard,</sup> 6-7, 175, FrHS Stockton, Calif. (Lincoln HS)	PPG         RPG         APG         FG         3FG         FT           2022-23         4.3         0.5         1.5         7/13         2/7         1/2           MW         -         -         -         -         -         -         -         -         -         -         -         -         -         -         -         -         -         -         -         -         -         -         -         -         -         -         -         -         -         -         -         -         -         -         -         -         -         -         -         -         -         -         -         -         -         -         -         -         -         -         -         -         -         -         -         -         -         -         -         -         -         -         -         -         -         -         -         -         -         -         -         -         -         -         -         -         -         -         -         -         -         -         -         -         -         -         -         -         - <t< th=""><th>Set CHs in pts (8) &amp; assts (6) vs Occidental 6 assts equals 2nd most for Frosh in the Dutcher/Fisher era (Chase Tapley 9 on 12/31/09) 53.8 FG% this year <u>4-star</u> prospect rated No. 89 nationally, No. 20 shooting guard &amp; No. 10 overall in Calif Sr. yr. avg 17.2 pts, 5.2 rebs, 3.3 assists, 2.8 steals and 1.2 blocks 1st tm All-Nor Cal, first-team all-state CalHiSports, SacHiSports PoY &amp; Tri-City AL MVP &amp; PoY.</th></t<>	Set CHs in pts (8) & assts (6) vs Occidental 6 assts equals 2nd most for Frosh in the Dutcher/Fisher era (Chase Tapley 9 on 12/31/09) 53.8 FG% this year <u>4-star</u> prospect rated No. 89 nationally, No. 20 shooting guard & No. 10 overall in Calif Sr. yr. avg 17.2 pts, 5.2 rebs, 3.3 assists, 2.8 steals and 1.2 blocks 1st tm All-Nor Cal, first-team all-state CalHiSports, SacHiSports PoY & Tri-City AL MVP & PoY.
STA	25	Elijah Saunders Forward, 6-8, 240, FrHS (ee-LIE-zha SAWN-ders) Phoenix, Ariz. (Sunnyslope HS)	PPG         RPG         APG         FG         3FG         FT           2022-23         1.3         1.7         0.9         4/15         2/9         2/5           MW         0.0         1.0         0.0         -         -         -         -           Career Highs:         Pis:         6, Kennesaw St. (12-12-22)           Rebs:         8,         Occidental (12-2-22)           Asts:         3, 2x, last: Kennesaw St. (12-12-22)	Set career highs in rebs (8) assts (3) vs Occidental & pts (6) vs. Kennesaw St <u>4-star</u> prospect, <u>1,000-pt scorer &amp; McDonald's All-American nominee</u> As a Jr. & Sr., earned back-to-back Conference 6A Player of the Year, 6A Southwest Section Player of the Year, and Arizona Republic All-Arizona Team honors In his final 2 seasons, was 46-4 and 14-0 in Conference 6A play & won a state championship.
00	31	Nathan Mensah Forward, 6-10, 230, Sr4L Labadi, Accra, Ghana (Findlay Prep (Nev.))	PPG         RPG         APG         FG         3FG         FT           2022-23         6.6         6.0         0.6         .535         1/1         .714           MW         5.7         6.2         0.8         .448         -         8/10           Career Highs:         Pis:         19, UC San Diego (12-22-21)   Rebs:         15, at Arizona State (12-10-20)   Asts: 4, San Jose State (3-12-19)	2021-22 MW Def. PoY/2nd team All-MW No. 3 on SDSU career blocks list (201) Had a 4-block, 5-steal gm. vs. UNM (1-31-22), the 1st Aztec to do that in the Dutcher/ Fisher erg Shot 50.0 percent or better from the field in 21 of his last 33 games (87-163 FG, 53.4 pct.) When he shoots at least 50.0 pct., SDSU is 60-17 <u>A block</u> in 53 of last 59 games & multiple blocks in 32 (89 total - 2.8/g) of those 53 games.
0	33	Aguek Arop Forward, 6-7, 225, Sr4L (ah-GWUK ah-ROPE) Omaha, Neb. (Omaha South HS)	PPG         RPG         APG         FG         3FG         FT           2022-23         4.4         2.3         0.9         .733         0/3         4/9           MW         3.8         2.0         0.4         9/12         0/1         1/1           Career Highs:         Pis:         14, at Air Force (11-22-21)         Rebs:         8, 3x, last: at Colorado St. (2-4-22)         Asts: 4, vs. Saint Mary's (12-10-22)	Avg. 11.5 pts. and 6.1 rebs. per 40 minutes played this year 6-of-7 FGs at UNLY & season-best 12 pts 112-of-215 rebs since 2019-20 are on off. glass Multiple offensive rebounds in 19 of the last 52 games he has played Avg. 4.2 off. rebounds per 40 mins. last season When he grabs at least 2 off. boards, SDSU is 30-9 Has a 7-foot wingspan Good mid-range game.
SAN DIEGO STATE PI	RED indicates probable starter,	Brian Dutcher 6th year Head Coad 24th season at SDSU / 34th seas BLACK indicates reserve, GOLD indicates player is injured and is not exp		<ul> <li>His teams are 112-8 when owning a higher FG pct.</li> <li>Eassons as HC.</li> <li>His teams are 85-10 when the opponent shoots 40 pct. or less from the floor.</li> <li>His teams are 77-10 at home &amp; 50-5 in its last 55 hm gms.</li> </ul>

Date	Opponent (Television/Stree	im)	Note
N.1	SAN DIEGO CHRISTIAN (exhibition)	W, 102-52	» The Aztecs are 10-0 vs. San Diego Christian; SDSU has outscored SDCC 864-to-500 in the series, an average of 86.4-to-50.0 points per game.
N.7	CAL STATE FULLERTON (YurView)	W, 80-57	» San Diego State is 23-10 all-time against the Titans including wins in each of the last four; On its home floor SDSU is 14-4 against the Titans.
N.11	BRIGHAM YOUNG (YurView)	W, 82-75	» The Aztecs improve to 8-9 against the Cougars in Viejas Arena & have wins in five of the last seven games against Brigham Young.
N.15	at Stanford (Pac-12 Network)	W, 74-62	» In its first game agaisnt Stanford since the 1997-98 season, SDSU (1-4) wins its first game in the series.
N.21	^vs. Ohio State (ESPN2)	W, 88-77	» San Diego State is 3-1 vs. the Buckeyes, including back-to-back wins in the quarterfinal round of the Maui Jim Maui Invitational.
N.22	^vs. Arizona (ESPN)	L, 70-87	» Arizona has won 25-of-32 all-time, including the last two matchups, both in the Maui Invitational.
N.23	^vs. Arkansas (ESPN)	ot-L, 74-78	» The Aztecs are 0-3 vs. Arkansas and the last matchup prior to this year's Maui Invitational coming on 12/3/85.
N.29	UC IRVINE (YurView)	W, 72-69	» SDSU has won 12 of the 19 games in the series, including the last four straight, the longest win streak in the series.
D.2	OCCIDENTAL (YurView)	W, 95-57	» Overall SDSU is 26-8 in a series which began in 1927, incl. wins in the last 11 straight.
D.5	TROY (YurView)	W, 60-55	» SDSU ties series w/ victory (1-1); 6 FGs allowed in the 2nd half are the 3rd fewest in a half since the start of 1999-00 (5 FG - 11 times, 3 FG - 2 times)
D.10	#vs. Saint Mary's (ESPN+)	L, 61-68	» The Aztecs & Gaels are 7-7 all-time & SDSU is 2-3 on a neutral court
D.12	KENNESAW STATE (YurView)	W, 88-54	» SDSU is 1-0 in the all-times series and its 34-point margin of victory is the worst the Owls have suffered since a 35-point loss to No. 9 Creighton (12/4/20)
D.20	UC SAN DIEGO (FS1)	W, 62-46	» Aztecs are 13-0 vs. UC San Diego. SDSU has handed the Tritons to its two lowest scoring games (40 & 46 pts) since 11/21/04.
D.28	*AIR FORCE (FS1)	W, 71-55	» SDSU is 35-6 vs. Air Force in games played in San Diego; Aztecs are 16-0 in Viejas against the Falcons since the 2005 season.
D.31	*at UNLV (CBS)	W, 76-67	» Aztecs 20-2 in last 22 vs. UNLV (any location); SDSU 13-1 in its last 14 games vs. UNLV at Thomas & Mack Center.
J.7	*at Wyoming (CBS)	W, 80-75	» SDSU is 11-1 in last 12 games vs. Cowboys regardless of location; The Aztecs were the only visitor to win in the Arena-Auditorium last year.
J.10	*NEVADA (CBSSN)	W, 75-64	» SDSU is 11-0 vs. Nevada at home in the MW era and is 13-1 all-time at home vs. the Wolf Pack.
J.14	*NEW MEXICO (CBSSN)	L, 67-76	» The Aztecs 16-game home win streak snapped on Jan. 1, SDSU is 7-2 in last nine vs. UNM at home.
J.18	*at Colorado State (FS1)	ot-W, 82-76	» SDSU is 12-5 in its last 17 at CSU. Two of the last four times CSU lost by double digits in Moby Arena, it has been at the hands of the Aztecs.
J.21	*at Air Force (CBSSN)	8 p.m. MT	» The Aztecs are 23-17 all-time in games played at USAFA; Aztecs are 6-2 in last eight visits to the Academy, including wins in its last three in a row.
J.25	*UTAH STATE (CBSSN)	8 p.m. PT	» SDSU is 8-0 vs. Utah State at home since Aggies joined the league in '13-14 & seven of those eight wins are by double digits.
J.28	*SAN JOSE STATE (FS1)	6 p.m. PT	» The Aztecs are 31-8 all-time vs. SJSU at home and 13-1 in their last 14, including 10 in a row.
J.31	*at Nevada (cbssn)	8 p.m. PT	» SDSU snapped Nevada's 20-game home NW winning streak on 2/29/20, its last game in Reno before a 79-78 win to cap last year's regular season.
F.3	*BOISE STATE (FS1)	6 p.m. PT	» San Diego State is 7-3 all-time at home against the Broncos & had a five-game win streak snapped last year in a 37-42 loss.
F.8	*at Utah State (CBSSN)	8 p.m. MT	» SDSU is 4-4 at USU in the MW era & has dropped the last three in Logan, equaling its longest losing streak on the Aggies home floor.
E11	*UNLV (FOX)	1 p.m. PT	» SDSU had gone 342 days without a loss & had a 26-game win streak snapped the last time UNLV was in Viejas (2-22-20). SDSU is 7-1 in the last 8 in VA.
F.15	*at Fresno State (CBSSN)	8 p.m. PT	» Dating back to 1941, SDSU is 25-33 in Fresno, but in the 13 games since the Save Mart Center opened the Aztecs are 9-4.
F.21	*COLORADO STATE (CBSSN)	8 p.m. PT	» SDSU has won eight of the last 10 meetings regardless of location; 19-4 vs. Colorado State all-time in Viejas Arena.
F.25	*at New Mexico (CBSSN)	8 p.m. MT	» The 28-point win (85-57 on 1-29-20) in its last game at New Mexico is SDSU's largest in The Pit in 42 all-time games.
F.28	*at Boise State (CBSSN)	7 p.m. MT	» SDSU is 4-6 all-time in Boise; the Aztecs were swept in the season series last year for just the second time since the series started in 1976-77.
M.4	*WYOMING (CBSSN)	7 p.m. PT	» San Diego State closes the regular season against Wyoming for the first time in the MW era & is 30-11 vs. the Cowboys in SD.
Mounte	ain West Championship (Thoma	s & Mack Cente	
<u>M.8</u>	First Round (MWN)	TBA	» The Aztecs will be in search of their seventh Mountain West tournament championship.
M.9	Quarterfinal (CBSSN)	TBA	» San Diego State has won tourney titles in 2002, 2006, 2010, 2011, 2018, and 2021.
M.10	Semifinal (CBSSN)	TBA	» SDSU is 37-16 all-time at the MW Championship, representing the best overall record in the event in league history.
	Chamai an china an	TDA	

M.11 Championship (css) TBA » San Diego State has won a Mountain West-high 14 conference crowns (regular season, tournament).

^ - Maui Jim Maui Invitational, Lahaina Givic Center, Lahaina, Maui; # - Jerry Colangelo Classic, Footprint Center, Phoenix, Ariz.; \* - Mountain West game. All times local to the site. Games and times are subject to change.

Arizona, Saint Mary's and Arkansas are Quad 1 games.

 San Diego State, which in 2021-22 reached the Mountain West championship game for the fifth time in head coach Brian Dutcher's five seasons, looks for its unprecedented 15th Mountain West men's basketball title. Entering the 2022-23 season, San Diego State, the most successful program in conference history, has won eight regular season and six Mountain West tournament titles.

San Diego State owns a 90-20 record (81.8 percent) since the start of the 2019-20 campaign. That's the fifth best record in the nation, trailing
only Gonzaga (106-10), Houston (101-19), Baylor (94-18), and Kansas (99-20).

Junior Lamont Butler led the Aztecs attack against Colorado State with a game-high 19 points. He led the team in scoring for the second
time this season and the fourth time in his Aztec career. He has reached double fugure scoring in three of the last four games. At CSU he was
7-of-14 from the field, including 2-of-4 from the bonus distance and made 3-of-4 from the line.

- Junior Micah Parrish totaled 15 points at Colorado State, going 5-of-5 from the field, including 3-of-3 from beyond the arc and the only
  shot he hoisted that didn't go in was a free throw, Finishing at 3-of-4 from the stripe. Parrish hit double figures for the fifth time this season
  and the 38th time in his college career. The game in Fort Collins, marks the first time he has made at least three 3-pointers without a miss
  in 77 games.
- Senior Matt Bradley finished the CSU game with 14 points, all of which came with less than 10 minutes in regulation and the overtime
  period. It was the 11th time this season and 108th time in his career (135 games) he has reached double figure scoring.
- Darrion Trammell, a senior guard, equaled his season-best with six assists and scored in double figures, 11 points, for the 58th time in his college career and the ninth time as an Aztec.
- Brian Dutcher is now in his sixth season as San Diego State's head coach and his 24th season on the Aztec sidelines. In his five-plus seasons
  as head coach, he has led the Aztecs to four conference titles, five Mountain West championship game appearances, a 133-44 (.751) overall
  record, and has been named the national coach of the year and twice the Mountain West Conference Coach of the Year.

### **MEDIA RELATIONS**

### MEDIA RELATIONS OFFICE

Fowler Athletics Center 5302 55th Street, Suite 3014 San Diego, CA 92182 Office: 619.594.5547 Fax: 619.582.6541

### **RICHARD STERN**

Assistant Athletic Director - Media Relations Coaching Staff & Student-Athlete Interviews E-Mail: rstern@sdsu.edu Office: 619.594.5548 Cell: 408.318.8111

### **MICHAEL ABBOTT**

Assistant Media Relations Director E-Mail: mjabbott@sdsu.edu Office: 619.594.5242 Cell: 949.241.9243

### SFRIFS VS AIR FORCE

SERIES VS. AIR FORCE						
Series: San Dieg						
Home (Viejas A	Arena	)	35-6	(20-3)		
Away (Clune Arena)23-17 (23-17)						
Neutral (Thomas & Mack)						
		<b>1m</b> 7-2 (H: 3-0				
vs. Top 25 AFA	<b>Tea</b>	<b>m</b> 1-1	(H: 1-0,	A: 0-1)		
MWC Era		San Diego St	ate leads	, 33-14		
Dutcher vs. AF	A	9-1 (H: 4-0				
Date SD	AF			Score		
D.8.73		N-Omaha, Neb. (CI)	W	87-68		
J.15.81		*San Diego (SA)	W	58-43		
<u>F.21.81</u>		*USAFA	2ot-W	63-61		
J.25.82		*USAFA	W	58-57		
F.4.82		*San Diego (SA)	W	67-55		
J.31.83		*San Diego (SA)	W	71-47		
F.26.83		*USAFA	W	64-58		
F.2.84		*USAFA	L	43-55		
<u>M.3.84</u>		*San Diego (SA)	W	74-58		
J.5.85		*USAFA	W	88-73		
<u>J.28.85</u>		*San Diego (SA)	W	74-64		
J.2.86		*San Diego (SA)	W	69-50		
<u>J.31.86</u>		*USAFA	W	<u>69-63</u>		
J.8.87		*USAFA	L	75-86		
<u>F.7.87</u>		*San Diego (SA)	_L	77-81		
J.21.88		*USAFA	L	57-60		
<u>M.5.88</u>		*San Diego (SA)		79-67		
J.7.89		*San Diego (SA)	W	64-61		
<u>F.4.89</u>		*USAFA (d)		<u>69-87</u>		
J.13.90		*USAFA	W	72-68		
F.15.90		*San Diego (SA)	L	59-65		
<u>M.7.90</u>		<u>^N-El Paso (1R)</u>	ot-L	64-70		
J.10.91		*USAFA	W	52-48		
F.16.91		*San Diego (SA)	W	76-59		
<u>M.6.91</u> F.1.92		<u>^N-Laramie (1R)</u> *USAFA	 L	<u>58-51</u> 47-65		
F.1.92 F.20.92		*San Diego (SA)	L	47-05 58-60		
J.28.93		*San Diego (PG)	W	<u>59-50</u>		
F.4.93		*USAFA	W	72-62		
J.29.94		*USAFA	W	68-60		
F.5.94		*San Diego (PG)	W	82-69		
J.19.95		*San Diego (PG)	W	<u>69-49</u>		
<u>F.9.95</u>		*USAFA	L	53-81		
J.20.96		*USAFA	W	77-69		
F.10.96		*San Diego (SA)	Ŵ	81-72		
<u>M.6.96</u>		<u>^N-Albuquerque (1R)</u>	Ŵ	80-69		
J.11.97		*USAFA	ot-W	77-69		
F.6.97		*San Diego (SA)	W	83-67		
J.5.98		USAFA	W	84-81		
F.7.98		San Diego (CA)	W	66-55		
J.20.00		*San Diego (CA)	3ot-L	77-81		
F.24.00		*USAFA	L	55-63		
J.20.01		*San Diego (CA)	W	67-43		
<u>F.19.01</u>		*USAFA	W	62-48		
F.4.02		*USAFA	L	54-67		
M.2.02		*San Diego (CA) (:02.6)	W	49-47		
J.11.03		*USAFA (d)	W	63-48		
F.22.03		*San Diego (CA)	W	67-53		
J.31.04		*San Diego (CA)	L	43-57		
<u>M.1.04</u>		*USAFA	L	<u>49-61</u>		
J.29.05		*USAFA (d)	L	50-62		
F.28.05		*San Diego (CA)	L	57-77		
<u>M.10.05</u>		^N-Denver (QF)	W	73-68		
J.7.06		*USAFA	L	62-65		

### SEIKO WITH MORE MOUNTAIN WEST WINS THAN ANY PLAYER IN LEAGUE HISTORY

Playing in the Aztecs 82-76 win at Colorado State on January 18, senior guard Adam Seiko racked up his 56th career win in a Mountain West game. Those 56 wins are the most for any player in Mountain West & Aztec history (The league's initial year of existence was 1999-2000).

- With 12 Mountain West games remaining on the schedule for the Aztecs and if SDSU goes 6-6 in those contests (below the program's conference winning percentage since 2009-10 - 74.6 percent) and the Boston native stavs healthy. Seiko could complete his career with 62 conference wins.
- Seiko entered the CSU game in a tie with former Aztecs Winston Shepard and Skylar Spencer for the lead with 55 wins.
- Tied for fourth place on the list are two more SDSU graduates, Dakari Allen and Matt Mitchell, who each played in 51 Mountain West victories.
- The first non-Aztecs among the top-10 of the most Mountain West wins are Justin Bean (Utah State) and Chandler Hutchinson (Boise State) who are tied for sixth place with 50 victories.
- To round out the top-10, you have to head back to America's Finest City and former Aztecs Matt Shrigley (49 conference wins) and Trey Kell and Malik Pope (48 conference victories).
- Current SDSU players Nathan Mensah (45 wins & tied for 15th place), Aguek Arop (44 wins & tied for 18th place) and Keshad Johnson (38 wins & tied for 43rd place).
- Among active players in the Mountain West, who are not Aztecs and are currently within 18 wins of Seiko. Boise State's Max Rice has 45 wins (tied for 15th place), Colorado State's Isaiah Stevens (41 wins & tied for 24th place) and John Tonje (40 wins & tied for 31st place) and New Mexico's Sean Bairstow (38 wins & tied for 43rd place).

### **MENSAH SWATS HIS WAY TO HISTORY**

Senior forward Nathan Mensah, the reigning Mountain West Defensive Player of the Year, cemented his place in Aztec history in SDSU's 82-76 overtime victory on Jan. 18, 2023 at Colorado State.

- With his second blocked shot of the game, with 16 seconds remaining in the extra period, the Accra, Ghana native reached 200 blocked shots for his career achieving the final milestone of a three part record. He became the second Aztec in the 102 years of the program to score at least 800 points, grab at least 700 rebounds and block at least 200 shots. He joins Leonard Allen, who accomplished the triumvirate during his career from 1982-1985, as the only two SDSU players to reach all three milestones.
- Mensah enters the Air Force game with 850 career points, 775 rebounds (tied at No. 3 on the program's career list) and 201 blocked shots (No. 3 on the program's career list).
- With his next rebound he will stand alone in third place in Aztec history and with 13 more blocks he will equal Allen's 214 career rejections as the No. 2 shot blocker in the annals of SDSU basketball.

### **ROAD (AND NEUTRAL) WARRIORS**

With San Diego State having played 8-of-14 regular season road/neutral contests, here are some road and neutral site facts about SDSU:

- Since the start of the 2009-10 season. San Diego State's 97-57 (.630) record in road games is the sixth best in the nation.
- Since the start of the 2009-10 season, San Diego State's 153-88 (.635) record in road/neutral games is the 10th best in the nation.
- Since the start of the 2009-10 season, among teams that have played at least 80 neutral site games, San Diego State's 56-31 (.645) record is the 12th best in the nation.
- Since the start of the 2009-10 season, San Diego State's 69-43 (.616) record in road games against the Mountain West leads the conference.

### **BRADLEY IS BRADLEY, AGAIN**

Senior Matt Bradley is one of the nation's elite scoring guards. In 2021-22 he was one of six players in the nation to average 16.9 points and 5.4 rebounds, while shooting 43.8 percent from the floor, 40.1 percent from the bonus distance, 77.9 percent from the line. In addition, he was one of two players, who in a minimum of 15 home games, averaged 18.2 points while shooting at least 48.2 percent from the floor (with a minimum of 195 shot attempts) and 46.4 percent (on a minimum of 69 3-point attempts)...and is the only Division I player who has returned in 2022-23 with those stats.

- In the team's first eight games he averaged 8.8 points on 15-of-52 FG (28.8 percent), with 3.4 rebounds and 1.0 assist.
- Since then, in the last 10 games, he is averaging 15.4 points on 51-of-117 FG (43.6 percent), including 20-of-49 3PFG (40.8 percent), with 4.4 rebounds and 2.6 assists and tallied his first double double of the season (17 points and 10 rebounds vs. Nevada - 1/10/23) and second as an Aztec.
- For his career, Bradley is a 15.4 points per game scorer on 43.2 percent shooting with 4.6 rebounds and 2.0 assists per game.

### **MORE ON BRADLEY**

Senior Matt Bradley finished the team's game against Air Force with a season-high 27 points on 9-of-12 shooting, including 6-of-7 from bevond the arc. 3-of-5 from the charity stripe and added three rebounds, an assist, a steal and did not turn the ball over in 31 minutes of action. He is the eighth Aztec, since at least the start of the 1996-97 season, to enjoy a game of at least 25 points without a turnover and is the first to do is since Jeremey Hemsley (2016-19) scored 30 points in 33 minutes at Nevada without a turnover on January 4, 2017. The other Aztecs to accomplish those minimums are:

- Xavier Thames (January 25, 2014 at Utah State) 31 points, zero turnovers in 39 minutes.
- Xavier Thames (January 15, 2014 vs. Fresno State) 28 points, zero turnovers in 34 minutes. •
  - Chase Tapley (December 22, 2012 vs. San Francisco) 33 points, zero turnovers in 35 minutes.
- Brandon Heath (January 24, 2004 vs. Colorado State) 26 points, zero turnovers in 43 minutes.
- Aerick Sanders (December 31, 2003 vs. Portland) 34 points, zero turnovers in 40 minutes.
- Evan Burns (February 24, 2003 vs. New Mexico) 31 points, zero turnovers in 34 minutes.
- Jason Richey (December 2, 1997 vs. Oregon) 25 points, zero turnovers in 38 minutes.

### 2,000 POINTS AND COUNTING

Matt Bradley emerged from the UNLV game (12/31) the eighth active player in Division I to score 2,000 career points. He has since been joined by two more players. Below are the active player who have totaled 2,000 career points (through January 15):

- Anotine Davis (Detroit) 3,232 points Taevion Kinsey (Marshall) - 2,338 points
- Darius McGhee (Liberty) 2,271 points
- Max Abmas (Oral Roberts) 2,211 points

- Jayden Gardner (Virginia) 2,175 points
- Souley Boum (Xavier) 2,173 points
- Sam Sessoms (Coppin State) 2,141 points
- Matt Bradley (San Diego State) 2,075 points
- Marcus Carr (Texas) 2,055 points
- Desmond Cambridge Jr. (Arizona State) 2,043 points

### **KEYS TO VICTORY**

- San Diego State is 11-1 this season when leading at the half. (SDSU is 143-9 (.941) in the last 152 at Viejas Arena)
- San Diego State is 10-1 this season when leading with five minutes to play. (SDSU is 373-14 (.964) in the last 387)
- San Diego State 9-2 this season when scoring first. (SDSU is 209-56 (.789) in the last 265)
- San Diego State is 12-1 this season when it outrebounds its opponent. (SDSU is 238-37 (.865) in the last 275)
- San Diego State is 11-1 this season when it shoots a higher field goal percentage. (SDSU is 274-18 (.938) in the last 292)
- San Diego State is 6-1 this season when its opponent shoots 40% or lower. (SDSU is 295-39 (.883) in the last 334)
- San Diego State is 6-0 this season when it holds its opponent to under 60 points. (SDSU is 136-4 (.971) in the last 140 at home)
   San Diego State is 11-2 this season when it commits fewer turnovers than its opponent. (SDSU is 138-25 (.847) in the last 163)

### AZTECS PASS HEAT CHECK FROM THE BONUS DISTANCE

San Diego State has hit 10 or more 3-pointers in six contests this season, including four of the team's last seven games, and has won each of the six contests when it knocks down double digit treys. How effective has the 3-point shooting been in the last seven games?

- In the last seven contests, the Aztecs have totaled 65 treys and have shot 41.1 percent from the bonus distance (65-of-158).
- In its four previous games against Division I opponents, before this surge, SDSU made 13 threes and shot 25.6 percent (21-of-82).

### **OFF THE BENCH**

San Diego State's bench scored 53 of the team's 95 points (55.8 percent) vs. Occidental (12/2), and this group of reserves may be the program's best since the start of the Dutcher/Fisher era (1999-00 season).

- The Aztecs bench is averaging 26.5 points per game, 3.6 more than the 22.9 of the 2020-21 team's bench, the highest since the start of the 1999-00 season.
- The Aztecs bench scoring ranks No. 2 in the Mountain West and No. 38 in the nation.
- SDSU's 12.9 rebounds from the bench are 1.3 more than the average of the 2015-16 reserves, the best in the Dutcher/Fisher era.
- In addition, the 2022-23 bench's, 9.0 defensive rebounds, 9.3 field goals, 3.0 three-pointers, 3.8 offensive rebounds, and 4.9 free throws
  are all currently single-season bests, since the inception of the Mountain West (1999-00).
- The 2.8 steals, and 70.6 free throw percentage rank second for the bench since the start of the Dutcher/Fisher era.
- The Aztec bench has outscored its opponents bench 477-to-337 (26.5-to-18.7 points per game).
- San Diego State's bench has outscored its opponents bench in 14 of the team's 18 games and in those 14 games, SDSU has come away with 11 wins (11-3).

### STREAKS ON THE LINE FOR THE AZTECS ON SATURDAY

When the Aztecs play Colorado State on Wednesday here are some of the streaks that are on the line for SDSU:

- 38-game win streak when shooting 50 percent or better.
- 25-game win streak in games in which it scores between 80-89 points.
- 8-game win streak when leading at the half.
- 7-game win streak when leading with five minutes to play.
- 7-game win streak when outrebounding its opponent.
- 7-game win streak against Air Force regardless of location.
- 6-game win streak in road contests.
- 3-game win streak in Clune Arena.
- 2-game win streak of 30+ points against Air Force in Clune Arena

### **DUTCHER KEEPS THE BALL ROLLING...AND ROLLING**

Brian Dutcher is on The Mesa in now his 24th season, 18 of them as the top man on San Diego State Hall of Fame Head Coach Steve Fisher's bench. In that time, he's experienced 519 victories, 14 Mountain West titles and helped the Aztecs to 15 postseason tournaments, including 10 NCAA appearances and a pair of Sweet 16 berths (2011, 2014).

- Since his ascension to the top job, prior to the 2017-18 season, he has captured four Mountain West crowns and guided his team to the championship game in the league tournament each of his five years.
- In his inaugural campaign, in 2017-18, he was the only first-year Division I head coach to guide his team to the NCAA Tournament.
- He is the only head coach in program history to win at least 21 games in each of his first five seasons.
- His 119 wins in his first five seasons are a program record for victories in a coach's first five campaigns.
- His 133 wins to date are the most of any head coach who started at his current institution at the start of the 2017-18 season.

### **SERIES HISTORY VS. AIR FORCE**

- This is the 88th meeting between the schools with San Diego State winning 24 of the last 28 and overall holding a 63-24 advantage in the all-time series.
- San Diego State owns a commanding 35-6 lead in games played on the Aztecs home court and have won the last 16 in a row, while at the USAF Academy, SDSU is 23-17, including wins in six of the last eight meetings there.
- Since the 2008-09 season, SDSU has won the regular-season series (home-and-home) in seven of the last 10 seasons in which the teams
  played at both locations.
- The last time San Diego State played at Air Force was in the 2020-21 season and in a pair of games at Clune Arena, blew the Falcons out by scores of 98-61 & 91-59.
- The Aztecs started the series in 1973 by winning 12 of the first 13 meetings, including an 87-68 win in the first matchup at the Creighton Invite on December 8, 1973. As the series progressed, Air Force won the next three, its second longest win streak in the series. SDSU then picked up 22 of the next 31 games, from March 8, 1988 to February 22, 2003. The Falcons then won four consecutive games,

SERIE	S VS.	AIR	FORCE (continued)		
F.8.06			*San Diego (CA)	W	61-51
J.20.07		13	*USAFA (d)	L	51-56
F.6.07		15	*San Diego (CA)	W	62-41
F.6.08			*San Diego (CA)	W	49-38
M.8.08			*USAFA (d)	L	43-46
<u>M.13.08</u>			^N-Las Vegas (d) (QF)	W	<u>53-49</u>
J.3.09			*USAFA	W	61-44
<u>F.7.09</u>			*San Diego (CA)	W	<u>65-34</u>
F.2.10			*San Diego (VA)	W	70-48
<u>M.6.10</u>			*USAFA	W	61-42
J.19.11	6		*San Diego (VA)	W	68-55
<u>F.19.11</u>	6		*USAFA	W	70-58
J.21.12	16		*San Diego (VA)	W	57-44
<u>F.18.12</u>	13		*USAFA (d)	L	<u>56-58</u>
F.2.13		22	*USAFA (d)	L	67-70
<u>M.6.13</u>			*San Diego (VA)	W	58-51
J.12.14	13		*USAFA (d)	W	79-72
<u>F.15.14</u>	5		*San Diego (VA)	W	64-56
D.31.14			*San Diego (VA) (d)	W	53-49
<u>J.20.15</u>			*USAFA	W	<u>77-4</u> 5
<u>F.13.16</u>			*San Diego (VA)	W	<u>70-6</u> 1
J.24.17			*USAFA	L	67-70
<u>M.1.17</u>			*San Diego (VA)	W	<u>51-38</u>
F.3.18			*San Diego (VA)	W	81-50
<u>F.21.18</u>			*USAFA	W	67-56
J.12.19			*USAFA (d)	L	48-62
<u>J.30.19</u>			*San Diego (VA)	W	66-61
F.8.20	4		*USAFA	W	89-74
<u>M.5.20</u>	5		^N-Las Vegas (d) (QF)	W	<u>73-60</u>
J.22.21			*USAFA	W	98-61
<u>J.24.21</u>			*USAFA	W	<u>91-59</u>
<u>F.12.21</u>			*San Diego (VA)	W	<u>76-64</u>
<u>D.28.22</u>			*San Diego (VA)	W	71-55

d - day; N - neutral site; CI - Creighton Invite (Omaha, Neb.); PG - Peterson Gym; SA - Sports Arena; CA - Cox Arena; VA - Viejas Arena; QF - Quarterfinal; \* - conference game; ^ - conference tournament; IR - First Round; 0:00 – Time remaining when winning shot was made in the final 10 seconds; The number under the team's initials is its AP ranking at game time.

### **BEST FB & MBB RECORDS**

Below is a look at the best combined football and basketball records in the nation since fall 2009-10. (through the games of January 18)

Rk.	Team	W	L	Pct.
<u>l.</u>	Ohio State	444	156	74.0
2.	San Diego State	434	158	73.3
3.	Oregon	436	174	71.5
4.	Wisconsin	425	178	70.5
5.	Duke	424	180	70.2
6.	Michigan State	422	180	70.1
7.	Cincinnati	409	176	69.9
8.	Kentucky	421	187	69.2
9.	Michigan	414	186	69.0
10.	Alabama	414	189	68.7

### 2022-23 MW STANDINGS (through the games of Jan. 18)

L 4 4	Pct .779
-	
4	770
	.778
5	.750
2	.895
4	.789
7	.632
7	.632
1	.353
0	.500
6	.667
3	.278
	5 2 4 7 7 1 0 6 3

### 2022-23 MW PREDICTED ORDER OF FINISH

Place	Team	Points (1st place votes)
1.	San Diego State	216 (16)
2.	Wyoming	204 (4)
3.	Boise State	166
4.	Colorado State	156
5.	New Mexico	136
6.	UNLV	110
7.	Fresno State	101
8.	Utah State	96
9.	Nevada	73
10.	San Jose State	35
11.	Air Force	27

### 2022-23 MW PRESEASON AWARDS

Preseason All-Conference Team

Matt Bradley, Sr., G, San Diego State Isaiah Stevens, Sr., G, Colorado State Jamal Mashburn Jr., Jr., G, New Mexico Graham Ike, Jr., F, Wyoming Hunter Maldonado, Sr., G, Wyoming

Preseason Player of the Year

Graham Ike, Jr., F, Wyoming

<u>Preseason Newcomer of the Year</u> Darrion Trammell, Sr., G, San Diego State

<u>Preseason Freshman of the Year</u> Joseph Hunter, G, Fresno State

### 2022-23 MW PLAYERS OF THE WEEK

Date	Player
Nov. 14	Darrion Trammell, Sr., G, San Diego State
	(Freshman) Darrion Williams, F, Nevada
Nov. 21	Ed Harkless, Sr., G, UNLV
	(Freshman) Darrion Williams, F, Nevada
Nov. 28	Maurice Udeze, Sr., F, New Mexico
	(Freshman) Corbin Green, F. Air Force
Dec. 5	Max Rice, Sr., G, Boise State
	(Freshman) Donavan Dent, G, New Mexico
Dec. 12	Noah Reynolds, So., G, Wyoming
	(Freshman) Rytis Petraitis, F, Air Force
Dec. 19	Isiah Stevens, Sr., G, Colorado State
	(Freshman) Rytis Petraitis, F, Air Force
Dec. 26	Will Baker, Jr., C, Nevada
	(Freshman) Rytis Petraitis, F, Air Force
Jan. 2	Matt Bradley, Sr., G, San Diego State
	(Freshman) Rytis Petraitis, F, Air Force
Jan. 9	Ed Harkless, Sr., G, UNLV
	(Freshman) Nick Davidson, F, Nevada
Jan. 16	Jaelen House, Sr., G, New Mexico
	(Freshman) Marcell McCreary, F, Air Force

its longest streak of the series, before San Diego State locked up 12 of the next 15, including eighth straight from March 13, 2008 to January 21, 2012, the longest such streak by either team in the series. In the last 19 games, the Aztecs have 15 wins, including a 73-60 win in the quarterfinal of the 2020 Mountain West Championship on March 5, 2020 and a 71-55 win in Viejas Arena earlier this season.

- All-time series meetings against Air Force can be found in the columns on page four and five.
- Career stats of current San Diego State student-athletes against the Falcons are located below..

Player	Record	GP (	GS	MinAvg.	FG-A	Pct.	3FG-A	Pct.	FT-A	Pct.	OR	DR	TR	RPG	Ast.	TO	Blk.	Stl.	Pts.	PPG
Matt Bradley	2-0	2	2	59-29.5	13-20	.650	8-11	.727	6-9	.667	2	6	8	4.0	6	4	0	2	40	20.0
Darrion Tramme	ell 2-0	2	1	60-30.0	6-18	.333	2-9	.222	4-6	.667	0	2	2	1.0	10	2	1	1	18	9.0
Nathan Mensah	5-1	6	6	115-19.2	16-24	.667	0-0	.000	10-14	.714	14	19	33	5.5	2	9	8	2	42	7.0
Micah Parrish	1-0	1	0	11-11.0	1-3	.333	1-3	.333	3-3	1.000	0	1	1	1.0	0	2	0	0	6	6.0
Lamont Butler	4-0	4	4	89-22.3	7-20	.350	1-7	.143	4-5	.800	2	7	9	2.3	11	12	0	6	19	4.8
Keshad Johnson	5-0	5	2	94-18.8	10-18	.556	0-3	.000	8-15	.533	6	16	22	4.4	9	6	2	2	28	5.6
Aguek Arop	7-1	8	0	84-10.5	13-18	.722	0-0	.000	9-12	.750	10	3	13	1.6	1	5	4	6	35	4.4
Adam Seiko	7-1	8	0	143-16.8	16-25	.640	15-21	.714	0-6	.000	2	14	16	2.0	12	4	0	6	47	5.9
Jared Barnett	2-0	2	0	6-3.0	0-0	.000	0-0	.000	0-0	.000	0	0	0	0.0	1	2	0	1	0	0.0
Cade Alger	2-0	2	0	5-2.5	3-4	.750	0-0	.000	1-3	.333	2	0	2	1.0	0	0	0	0	7	3.5
Jaedon LeDee	2-0	2	0	31-15.5	2-3	.667	0-0	.000	2-3	.667	4	6	10	5.0	0	2	2	2	6	3.0

### LAST TIME VS. AIR FORCE

San Diego State 71, Air Force 55

December 28, 2022 | Steve Fisher Court at Viejas Arena | San Diego, Calif. | Attn: 12,414

SAN DIEGO – Senior guard Matt Bradley scored a season-high 27 points as the San Diego State Aztecs leaned on his strong shooting night to beat Air Force 71-55 on Thursday night at Steve Fisher Court at Viejas Arena. It was the 2022-23 conference opener for each team.

"First of all, Air Force is always a tough game to get ready for," head men's basketball coach Brian Dutcher said, "They're patient, they make you guard for 30 seconds almost every possession, they can shoot the three, so they're dangerous. Then they play switching man where they switch every single screen on the floor. I felt good because we had three good days of practice. I told (our team) that a coach takes comfort if he likes practice going into a game, and I liked practice. I thought we would play well, and we did."

The win was SDSU's 15th straight at Steve Fisher Court, the eighth longest streak in program history, and improved to 31-1 in its last 31 games played at home. In addition, the Aztecs have defeated Air Force for the 16th consecutive time In Viejas Arena and overall is 20-3 in the venue against the Falcons.

Bradley finished the game 9-of-12 from the field, including 6-of-7 from the bonus distance and 3-of-5 from the line. He added three rebounds and an assist and a steal without turning the ball over. He is the eighth Aztec, since at least the 1996-97 season, to score at least 25 points without committing a turnover. Of those eight, he played the fewest minutes (31).

"It's always good to see Matt assert himself at the offensive end," Dutcher added. "When that happens, the offense looks better. I look like a better coach, and we look like a better team. So hopefully Matt has hit a little bit of rhythm now heading into the conference and we'll take it on the road. Home teams went 5-0 in the Mountain West tonight. I think you're going to see that this is a (hard conference in which to win on the road) and we're going to try to do it at UNLV on the 31st."

The Aztecs (10-3, 1-0 Mountain West) started the game off by knocking down five of its first six shots to take a 12-2 lead capped off by a Bradley first of a career-high six 3-pointers. With just over 12 minutes left in the half, Bradley continued his hot start when he drove into the lane, beat the first defender, and then acrobatically put the ball in the basket to extend the Aztecs lead to 21-9.

"Yeah, it was a much-needed break," Bradley said of the team's eight-day break between its two most recent games. "During that time a lot of things happened, a lot of good things. That gave me good mojo coming into the game. I got a new puppy, got to spend some time with my family and girlfriend, so coming in I was feeling fresh and rejuvenated. I played free out there."

Air Force (9.5, 0-1 Mountain West) would respond with a 11-4 run of its own to make it a 25-20 San Diego State lead with six minutes to go before the intermission. Bradley would again respond with another triple, his third of the half, to push the Aztecs' advantage to 28-20. After a Jaedon LeDee finished down low on the teams next possession the lead was back to double digits, 30-20, with 3:45 left in the half.

Adam Seiko would hit the Aztecs fifth triple of the half, giving San Diego State a 33-20 lead, before taking a 36-23 advantage into the break. Bradley finished the half 3-of-3 from bonus distance and 13 points.

Both teams would find buckets hard to come by to begin the second half, but Bradley put the Aztecs offense into high gear again. He sank a 3-pointer on back-to-back possessions to push the lead to a game-high 19 points, 44-25, with 15:13 left in the game.

The teams would trade buckets over the next few minutes, and each time Air Force would close the gap, SDSU would respond with a triple. First it was Micah Parrish nailing a corner three, before Seiko re-established the 19-point advantage on his second trey of the night to put the Aztecs up 59-40 with 7:58 remaining.

Bradley would sink his sixth and final three with just over four minutes to play, putting SDSU out front 66-47 and from there the Aztecs finished the game with a 71-55 victory.

### LAST TIME OUT

San Diego State 82, Colorado State 76

January 18, 2023 | Moby Arena | Fort Collins, Colo. | Attn: 6,008

FORT COLLINS, Colo. – Lamont Butler scored a team-high 19 points and Micah Parrish was perfect from the field as the Aztecs earned an 82-76 overtime win at Colorado State on Wednesday evening. Colorado State tied the game with five seconds left in regulation before the Aztecs took control in overtime to earn the win.

SDSU (14-4, 5-1 MW) would set the tone early in overtime when Matt Bradley sank two foul shots and then the Aztecs made back-toback threes. Parrish nailed his third of the game and Butler sank his second of the game to give San Diego State a 75-70 lead with two minutes to play. Then with 39 seconds to play Bradley iced the game with another from bonus distance to give the Aztecs an 80-73 lead and eventually their fifth conference win of the year.

Earlier on it was Colorado State (10-10, 2-5 MW) who jumped out to a 9-2 lead early on, before the Aztecs settled into the game courtesy of a Butler triple. Later in the half Jaedon Ledee threw down a monster dunk courtesy of a pass from Darrion Trammell, before Parrish picked off a pass and went the other way with it for another dunk, making it a 19-17 Colorado State lead with 11:23 left in the first half.

The Aztecs would take the lead with just over four minutes remaining in the half when Ledee scooped up a loose ball in the paint and dunked it home to give San Diego State a 26-25 lead with 4:22 left in the half. However, it was the Rams who would close the half strong and took a 34-28 lead into the halftime break.

Both teams opened the second half with multiple defensive stops, with the score 37-30 Colorado State with 15 minutes to play. Then the Aztecs defense continued to make plays. On back-to-back possessions the Aztecs picked off passes leading to an Adam Seiko triple and another Parish dunk to cut the deficit to three, 40-37 with 13:59 left in the game.

A few minutes later Parrish drilled a three to give the Aztecs their second lead of the game, 44-43. The teams would trade buckets for the next few minutes as the Rams took a 54-53 lead with six minutes to go.

Parrish would make his basket of the game a few minutes later, this one a triple and the foul to tie the game at 56-56. He then made the following free-throw to give the Aztecs a 57-56 advantage with 4:59 remaining. Matt Bradley scored on a tough drive to the hoop with 2:59 to go to make it a 59-56 lead for SDSU.

The squads would trade baskets down the stretch and the Rams tied the game with five seconds left to force the game to overtime with the score tied at 65-65. The Aztecs then ran out 82-76 winners in overtime.

### WHAT HAPPENS IN LAS VEGAS... IS USUALLY GOOD FOR SAN DIEGO STATE

- Overall, San Diego State has a 42-37 lead in the all-time series with UNLY. At one time, the Aztecs trailed 26-6 in the series, but is 36-11 in the last 47 meetings between the tegms.
- Since the start of the 2008-09 campaign, San Diego State has 42 victories at Thomas & Mack Center. That is the most victories by any school in the nation in any venue in which they have not played a home game during that span. In second place is Villanova in Madison Square Garden with 34 victories.
- San Diego State is 13-1 in its last 14 games at UNLV (games played at Thomas & Mack Center).
- San Diego State is 20-2 in the last 22 games played between the Aztecs and Rebels.
- Brian Dutcher has been on the sidelines for 37 of San Diego State's 41 victories in the series. While Dutcher has been on the Aztec sidelines for the 36 series wins, the victories have come against nine different UNLV head coaches (Bill Bayno, Max Good, Charlie Spoonhour, Jay Spoonhour, Lon Kruger, Dave Rice, Todd Simon, Marvin Menzies, T.J. Otzelberger and Kevin Kruger).

### PLAYER TIDBITS

Senior Guard Matt Bradley 2022-23: 13.6 points, 4.3 rebounds, 2.3 assists, 40.5 FG%, 37.0 3FG%, 80.0 FT%

- Career: 15.4 points, 4.6 rebounds, 2.0 assists, 43.2 FG%, 39.8 3FG%, 81.6 FT% 2022-23 - Preseason All-Mountain West, Mountain West Player of the Week (Jan. 2)
- 2021-22 2nd-team NABC All District 17, MW Newcomer of the Year, 1st-team All-Mountain West At UNLY (12/31), became the eighth active player in Division I to surpass 2,000-career points.
- No. 8 active scorer in Division I (2,075 career points)
- In 23 career MW games averages 19.5 points on 46.1 percent shooting (149-of-323), including 48.8 percent from distance (60-of-123), w/ 5.4 rebs. & 2.9 assists.
- Is one of two active players with 2,000 career points, 600 rebounds and 250 assists (also: Taevion Kinsey of Marshall).
- Is utilizing the extra year of eligibility offered by the NCAA due to the COVID-19 pandemic.
- The only active player in Division I, whose first collegiate season was in 2018-19, who has at least 2,000 points, 600 rebounds and has • shot at least .432 from both the field and at least .398 from 3-point range.
- As an Aztec, when he shoots at least .400 from the floor, overall SDSU is 24-3 and when he does it at home, SDSU is 17-0.
- Is shooting 43.6 percent (51-of-117) and 40.8 percent from long range (20-of-49) in the last 10 games vs. 36.4 percent (32-of-88), including 31.3 percent from distance (10-of-32) in the season's first eight contests.
- In 25 career games with at least four FTA without a miss, his team is 16-9.
- With 27 points & zero turnovers against Air Force, he is the eighth Aztec since at least the start of the 1996-97 season to total at least 25 points without suffering a turnover in a game.
- One of three Aztecs to start all 32 agmes and played at least 30 minutes in 23 contests last year.
- In 2021-22, was one of nine players in the nation and the second Aztec since the start of the 1996-97 season, to shoot at least 43.8 percent from the field (minimum 425 shots attempts), 40.1 percent from the bonus distance (minimum 142 shot attempts).
- Led the team in scoring 18 times (14-4), in assists 13 times (8-5) & rebounds nine times (7-2) in 2021-22.
- One of six players in the nation to average 16.9 points and 5.4 rebounds, while shooting 43.8 percent from the floor, 40.1 percent from the bonus distance, 77.9 percent from the line in 2021-22.
- Became the 37th Aztec to score at least 30 points in a game when he totaled 30 at Wyoming (2/28/22).
- One of two players in the nation, who in a minimum of 15 home games, averaged 18.2 points while shooting at least 48.2 percent from the floor (with a minimum of 195 shot attempts) and 46.4 percent (on a minimum of 69 3-point attempts)... and is the only Division I player returning in 2022-23 with those stats.
- Won 23 games in 2021-22, matching the win total from his last two years at Cal combined (2019-20 & 2020-21).
- In 2020-21, was one of just five players in Division I to average 18.0 points per game, while shooting at least .455 from the field, .364 from the bonus distance, a minimum of .821 from the line, and grabbing 4.6 rebounds per game.

### Senior Guard Darrion Trammell

2022-23: 11.6 points, 2.4 rebs, 3.7 assists, 1.6 steals, 36.6 FG%, 33.8 3FG%, 76.8 FT%

Career: 17.0 points, 4.8 assists, 3.5 rebounds, 2.2 steals, 40.0 FG%, 34.3 3FG%, 82.9 FT%

2022-23 - Preseason Mountain West Newcomer of the Year, MW Player of the Week (Nov. 14)

- 2021-22 1st-team NABC All District 6, 1st-team All-WAC, WAC All-Defensive Team, WAC All-Tournament Team Can play both point and shooting guard, score from all three levels & among 71 career games, has 58 scoring at least 10 points and his team is 39-19 in those contests.
- Versus Cal State Fullerton (11/7) became the first Aztec to shoot at least .857 (6-of-7 FG), with a minimum six made field goals, in an SDSU debut since the start of the 1996-97 season.
- As an Aztec in Viejas Arena, is averaging 12.0 pts on 35-of-84 shooting (41.7 percent), incl. 18-of-45 from distance (40.0 percent) with 3.4 assists, 2.3 rebs., & 1.4 steals.
- Is the only player in the MW with at least 60 assists, no more than 25 turnovers and at least 30 steals this year.
- One of three active players in Division I, since the start of the 2020-21 campaign, who has shot at least 82.9 percent from the line with a minimum of 414 attempts. (also: Kendric Davis of Memphis & Souley Boum of Xavier)
- Is the fourth active player in the nation to score at least 1,000 points, while shooting at least 40.0 percent from the floor, and dish out 330 assists since the start of the 2020-21 season.
- In three MW road games is averaging 12.0 points, including 5-of-12 from distance (41.7 percent), 4.7 assists, 3.0 rebounds & 2.0 steals.

### **AZTECS VS. MOUNTAIN WEST**

### vs. CURRENT MEMBERSHIP

Record: 416-310 (H: 242-91, A: 138-198, N: 36-21) Streak: W1 (last: J.18.23 at Colorado State)

	Overall W-L	Home W-L	Away W-L	Neu. W-L	Strk
Air Force	63-24	35-6	23-17	5-1	W7
<b>Boise State</b>	17-10	9-3	4-6	4-1	L3
Colorado State	e 49-43	29-14	15-27	5-2	W2
Fresno State	69-56	41-20	25-33	3-3	W7
Nevada	25-6	13-1	7-5	5-0	W9
New Mexico	43-49	28-14	12-30	3-5	L1
San Jose State	45-35	31-8	13-26	]-]	W9
UNLV	41-37	18-13	22-22	1-2	W4
Utah State	15-9	8-1	4-5	3-3	W1
Wyoming	49-41	30-11	13-27	6-3	W9
TOTAL	416-310	242-91	138-198	36-21	

### 30-WIN SEASONS IN CALIFORNIA (since 2010-11)

California schools that have compiled 30 win seasons since the start of the 2010-11 campaign.

San Diego State (3) 34-3 (2010-11) 31-5 (2013-14) 30-2 (2019-20) Saint Mary's (1) 30-6 (2017-18) UCLA(1) 31-5 (2016-17)

### **AZTEC HISTORY ACHIEVED**

Senior Nathan Mensah entered the 2022-23 season on the precipice of Aztec history and at Colorado State he achieved it.

With two blocked shots he beame the second player in program history to amass at least 800 points, 700 rebounds and 200 blocked shots in the course of a career.

At the start of this season, Mensah had 732 points, has added 118 more in the first 18 games, and surpassed the 800 point plateau, currently at 850 caareer points.

The Accra, Ghana native, has grabbed 108 rebounds since the start of the season to eclipse the 700-rebound milestone. He surpassed 700 boards vs. No. 14 Arizona in the Maui Invitational, and currently sits at 775 (No. 4 in program history).

At Colorado State, he swatted three shots to move past 200 blocks as an Aztec and curently sits at 201 for his career (No. 3 in program history).

Mensah will joined Leonard Allen (1982-85) as the only Aztec to compile those combined numbers in their careers. Allen ranks No. 32 in points (1,019), and No. 7 in rebounds (716) and No. 2 in blocks (214).

### BEST OF THE BEST...OF THE BEST

Below is a look at the best records since the start of the 2009-10 campaign. (through the games of Jan. 18)

Rk.	Team	w	L	Pct.
1.	Gonzaga	410	66	.861
2.	Kansas	403	86	.824
3.	Duke	382	99	.794
4.	Kentucky	377	107	.779
5.	Saint Mary's	344	109	.759
6.	Wichita State	343	111	.756
7.	San Diego State	346	113	.754
8.	Villanova	351	116	.752
9.	Arizona	350	116	.751
10.	Belmont	335	112	.749

### **BEST HOME RECORDS**

Below is a look at the best home records in the nation since the start of the 2009-10 campaign. (through the games of Jan. 18)

Rk.	Team	W	L	Pct.
1.	Kansas	217	12	.948
2.	Gonzaga	201	13	.939
3.	Kentucky	216	18	.923
4.	Belmont	168	16	.913
5.	Duke	202	21	.906
6.	South Dakota State	164	18	.901
7.	San Diego State	193	25	.885
8.	Stephen F. Austin	182	25	.879
9.	Arizona	201	28	.878
10.	Murray State	177	25	.876

### **BEST ROAD RECORDS**

Below is a look at the best road records in the nation since the start of the 2009-10 campaign. (through the games of Jan. 18)

Rk.	Team	W	L	Pct.
1.	Gonzaga	108	24	.818
2.	Wichita State	103	44	.701
3.	Saint Mary's	93	42	.689
4.	Kansas	94	47	.667
5.	Villanova	103	60	.632
6.	San Diego State	97	57	.630
7.	Belmont	132	78	.629
8.	Vermont	131	80	.621
9.	Stephen F. Austin	107	67	.615
10.	Murray State	109	70	.609

### BEST ROAD & NEUTRAL RECORDS

Below is a look at the best road and neutral records in the nation since the start of the 2009-10 campaign. (through the games of Jan. 18)

Rk.	Team	W	L	Pct.
1.	Gonzaga	209	53	.798
2.	Kansas	186	74	.715
3.	Duke	180	78	.698
4.	Villanova	180	88	.672
5.	Wichita State	152	80	.655
6.	Kentucky	161	89	.644
_7.	Virginia	143	82	.636
8.	Saint Mary's	136	78	.636
9.	Belmont	167	96	.635
10.	San Diego State	153	88	.635

- Tallied 44 points (14.7 ppg.) over three games at the Maui Jim Maui Invitational.
- In two games in week one, averaged 19.5 pts, 2.5 rebs, 2.5 assists, 2.0 steals vs. Cal State Fullerton & Brigham Young & earned <u>MW</u> <u>Player of the Week</u>.
- One of four players in Division I who totaled at least 539 points, dished out at least 157 assists and had a 1.73:1 assist-to-turnover ratio and if you add his 5-10 height to the mix, he is the only player to accomplish those statistics in 2021-22.
- Left Seattle U ranked No. 2 in free throw percentage (.840), No. 2 in steals average (2.3/g), No. 3 in assists average (5.1), No. 9 in steals (123) and No. 10 in scoring average (18.7 ppg) on its career lists.
- Ranked as the 5th most productive pick and roll scorer in the nation (6.9 ppg) according to Synergy Sports.
- In the 21 games in 2021-22 in which he made a minimum of four field goals, his team was 15-6, and in the 16 games in which he shot at least 40.0 percent from the floor, the Redhawks were 11-5.
- Reached double figure scoring in 28-of-31 games averaging 17.3 ppg (No. 5 in the WAC) in his final season at Seattle U.
- Led the WAC in steals (78), assists (155) and assists per game.

### Senior Forward Nathan Mensah

2022-23: 6.6 points, 6.0 rebounds, 1.6 blocks, 53.5 FG%, 100.0 3FG%, 71.4 FT%

Career: 6.8 points, 6.2 rebounds, 1.6 blocks, 53.9 FG%, 25.0 3FG%, 62.5 FT%

- 2021-22 Mountain West Defensive Player of the Year, Mountain West All-Defensive Team, Third-Team All-MW
- Is utilizing the extra year of eligibility offered by the NCAA due to the COVID-19 pandemic.
- Is the second player in program history to achieve 800 points, 700 rebounds and 200 blocked shots (also: Leonard Allen 1982-85).
- No. 11 active shot blocker in Division I (201 career blocks)
- Only Aztec, since the start of the 1996-97 season, to shoot 100 percent with a minimum 3 FGA and grab 7 rebounds in a game. Has
  done it three times, including vs. Arizona (11/21).
- One of four active Division I players who have amassed at least 850 points, 775 rebounds, 200 blocks and hit two 3-pointers & the only
  one playing for the school where he started his college career.
- Ranks No. 3 on the program's list for career blocked shots (201) and has averaged 1.6 blocks per game in his 125 career games. At that
  pace, he can pass Leonard Allen (1982-85), who is No. 2 with 214 blocks, in nine games. The program leader in career blocked shots is
  Skylar Spencer who swatted 303 shots in his Aztec career (2013-16).
  - Last season, he was one of five players nationally who are 6-10 or taller to block at least 71 shots and make at least one 3-pointer.
- In his last 28 games has totaled 54 blocked shots (1.9 per game).
- Has shot at least 50.0 percent in 13-of-18 games this season & for his career, when he shoots at least 40.0 percent, SDSU is 69-22.
- Has at least one block in 53 of his last 59 games, including two or more in 32 of those 53 outings.
- In the 58 career games in which he has at least two blocks, SDSU is 45-13 and when he rejects three or more, the Aztecs are 22-4.
- Among seven double-digit scoring games in 2021-22, he established a career-high vs. UC San Diego (12/22) with 19 points.
- Six of his 16 career double-digit rebounding games came in 2021-22 led by a pair of 13 rebound efforts: vs. Saint Mary's (12/17) and vs. San Jose State (2/25).
- Equaled a career-high with seven offensive boards vs. Boise State (3/12/22) in the championship game of the Mountain West tournament.
- In games in which he had a minimum of three blocks, the Aztecs are 11-3 since the start of the 2021-22 season (34 games).
- He became the first Aztec player in at least 25 seasons to produce a game with at least 18 points, 13 rebounds and six blocked shots (vs. Saint Mary's on 12/22/20). He was one of just two players to do it in Division I basketball that season (also: Charles Bassey, Western Kentucky).

### Junior Guard Lamont Butler

2022-23: 10.1 points, 1.9 rebounds, 2.9 assists, 46.6 FG%, 35.6 3FG%, 68.6 FT%

Career: 6.8 points, 1.9 rebounds, 2.1 assists, 1.4 steals, 41.8 FG%, 33.1 3FG%, 70.9 FT%

- 2021-22 Mountain West All-Defensive Team, Paycom Wooden Legacy All-Tournament Team
- A physical guard who can score from all three levels and is an elite defender.
- In the last four games averaging 16.5 pts on 23-of-47 (48.9 percent) shooting from the floor, with 3.0 assists.
- The team is 56-17 in games in which he has played, and is 34-11 in his starts where he is averaging 8.4 points, 2.2 rebounds & 2.5 assists.
- His 10 assists in the first two games of 2022-23, and again in games two & three equals the best two game total in his collegiate career.
- In MW games this year, is averaging 13.5 pts on 30-of-58 (51.7 percent) from the field, and 11-of-28 (39.3 percent) from deep and 10-of-12 (83.3 percent) from the line.
- Since the start of the Dutcher/Fisher era (1999-00) he is just the second Aztec to have four steals and a 6:1 assist-to-turnover ratio in a game (also Deandre Moore vs. Wyoming on March 1, 2001). He did it in the season opener vs. Cal State Fullerton (11/7).
- Dished out six assists without a turnover at Stanford (11/15).
- With 23 points without a turnover at Wyoming (1/7), became the sixth Aztec, since the inception of the Mountain West, to score at least 23 points without turning the ball over.
- In games in which he has one or fewer turnovers San Diego State has a 33-7 record & in games in which he has started and recorded one
  or fewer turnovers, SDSU is 15-5.
- In MW road games in 2022-23, is averaging 17.0 points and is shooting 55.9 percent (19-of-34), including 50.0 from long range (8-of-16).
- Has totaled 12 games of three or more steals and in those contests San Diego State has an 11-1 record.
- SDSU is undefeated in the 11 games this season (11-0) in which he has shot at least 50.0 percent and for his career the Aztecs are 27-4 when he makes at least half of his field goal attempts.
- In Viejas in 2022-23, he is averaging 87.9 points and is shooting 46.8 percent (29-of-62) with 3.6 assists and 2.6 rebounds.
- A starter in his last 43 appearances.
- Was the only Aztec true Freshman (2020-21) to start back-to-back games since Nathan Mensah on March 15 & 16, 2019 and is just the third freshman in the last five seasons to start a game for SDSU (Matt Mitchell & Nathan Mensah).
- Led the team and was second in the Mountain West in steals (46) in his sophomore campaign.
- Recorded multiple steals in 15 contests last season with the Aztecs, going 13-2 in those games, and when he had a minimum of three steals San Diego State was 6-0.
- Scored a career-best 16 points (6-of-6 FG & 3-of-3 3FG) vs. Georgetown in the semifinal of the Paycom Wooden Legacy (the first SDSU
  player in 26 seasons to post a perfect night shooting from the field with at least six field goal attempts and at least three 3-point field
  goal attempts).

• In 2021-22, shot 50.0 percent or better in nine games (6-3) and 40.0 percent or better in 13 games (9-4).

### Junior Guard Micah Parrish

2022-23: 7.8 points, 3.1 rebounds, 0.5 assists, 1.0 steals, 43.5 FG%, 36.9 3FG%, 71.9 FT% Career: 9.8 points, 5.2 rebounds, 1.5 steals, 1.1 assists, 47.4 FG%, 35.7 3FG%, 75.6 FT% 2021-22 - Horizon League All-Defensive Team

- A wing who can score from all three levels, plays Aztec-level defense and is an accomplished rebounder.
- Hit the game-winner against UC Irvine (11/29) when he drained a 3-pointer from the corner with 2.4 seconds left, putting the Aztecs up 71-69 to seal a 72-69 victory.
- In his last eight games, is averaging 8.3 pts on .480 shooting (24-of-50), 3.9 rebounds and 1.1 steals.
- In 10 home games this season, is averaging 7.7 points, 2.8 rebounds and 0.5 assists & 50.0 percent of his buckets (12-of-24) are from the bonus distance.
- Streak of 57 consecutive starts halted vs. Cal State Fullerton (11/7) and failed to grab at least one rebound for just the second time in his collegiate career (70 games).
- Versus Troy (12/5) failed to score a point for just the third time in his college career (70 games) and the first time as an Aztec.
- In nine games this season in which he has grabbed at least four rebounds, the Aztecs are 7-2.
- In four true road games this year, is averaging 8.3 pts on 57.1 percent shooting (12-of-21), including 46.2 percent from the bonus distance (6-of-13).
- In seven games as an Aztec, in which he's hit multiple 3-pointers, the team is 6-1 and he is averaging 13.0 points & 3.6 rebounds.
- A starter in his last 57 appearances at Oakland, including all 30 last season.
- In 2021-22, reached double figure scoring in 19 games, including three times reaching a career high 20 points at Northern Kentucky (2/4), Cleveland State (2/26) and at Wright State (3/3).
- Recorded two doubles 10 points and 12 rebounds at West Virginia (11/9) and 15 points and 11 rebounds at Bowling Green (12/7) last season.
- Shot at least 40.0 percent in 17 contests and 50.0 percent or better in 12 games as a sophomore.
- Would have been the fourth player in the MW in 2021-22 to have scored 363 points, dished out 43 assists, and totaled 51 steals. Add in his 179 rebounds and he is one of two and the only one who will compete in the Mountain West in 2022-23.

### Senior Forward Jaedon LeDee

2022-23: 6.8 points, 5.2 rebounds, 1.2 assists, 0.6 steals, 46.1 FG%, 74.5 FT% Career: 4.3 points, 3.2 rebounds, 0.4 steals, 0.4 assists, 48.3 FG%, 72.5 FT%

- Sat out the 2021-22 season due to NCAA transfer rules.
- In the last four games is shooting 66.7 percent from the floor (8-of-12) and is grabbing 6.0 rebounds and dishing out 1.3 assists.
- Reached double figure scoring in three consecutive games (Cal State Fullerton to Stanford) for the first time in his career.
- A career 3.2 rebound per game player, in his last eight contests, is averaging 6.8 boards and set a career-high with 12 vs. UC San Diego (12/20).
- Set a career-best with 12 rebounds vs. UC San Diego (12/20) and is the second Aztec two grab at least 12 boards and score two or fewer points in a game since the start of the 1996-97 season (also: Josh Davis vs. Fresno State January 15, 2014, 13 rebounds, 0 points).
- In 10 home games this year is averaging 7.6 points (46.2 FG%), 5.4 rebs, 1.6 assists and SDSU is 9-1, compared to 3.0 points (45.5 FG%), 2.5 rebs & 0.3 assists & his team was 28-17 in home games at both Ohio State and TCU.
- One of 11 Aztecs, since the start of the Dutcher/Fisher era (1999-00), to have a game with at least 11 free throw attempts in which he shot at least .900 from the line.
- At Stanford, shot 75.0 percent (6-of-8 FG) and scored 14 points. It was the first time in his career he shot at least 75 percent on a minimum of 8 FGAs.
- In 28 career games in which he grabs at least 5 rebounds, his team has a 20-8 record and he is 9-1 as an Aztec when he does it.
- For the season, averages 15.3 points (46.1 FG percentage), 11.7 rebounds, 1.5 steals, 2.6 assists and 0.5 blocks per 40 minutes played.
- Four of his 12 career double digit scoring games have come in his first 11 games as an Aztec, incl. a career-high 23 vs. Brigham Young.
- Set career-highs in points, points per game, assists, rebounds, minutes, field goals, field goal attempts and field goal percentage in 2020-21, his last season at TCU.
- Totaled five double figure scoring contests in 53 games at TCU & three in 26 games at Ohio State. Has four in his 18 SDSU contests.
- As a junior, ranked No. 5 on the Horned Frogs in points per game (5.8) despite playing fewer minutes than any of the top-9 regular players.
- Twice, at Iowa (2/9/21) & at Vest Virginia (3/4/21) equaled a career-best with 8 rebounds, among 10 games of 5+ rebounds.
- His 3.9 rebounds per game ranked No. 3 on the team & his 40 offensive boards were the second most among the Horned Frogs in 2020-21.

### Senior Forward Keshad Johnson

2022-23: 7.2 points, 4.2 rebounds, 0.7 assists, 53.8 FG%, 22.7 FG%, 58.5 FT% Career: 5.3 points, 3.6 rebounds, 0.7 assists, 51.0 FG%, 23.4 3FG%, 58.2 FT%

- 2021-22 Mountain West Player of the Week (Jan. 3)
- The prototypical Aztec wing with strength, speed and the ability to play above and finish at the rim.
- His 67 consecutive games played for SDSU rank No. 2 on the team among active players (No. 1 Nathan Mensah, 78 games).
   In his career, when he grabs at least 4 rebounds in a game the Aztecs are 34-9, and he averages 7.6 points, 5.9 rebounds and 1.0 assists in those games.
- Shot 50.0 percent or better from the floor in 13 of the final 14 regular season games of the 2021-22 season and in 28 of his last 37 overall and SDSU is 27-10 in those games..
- In the last nine games is averaging 7.8 pts., on 52.9 percent shooting, is grabbing 4.4 rebounds and the Aztecs are 7-2.
- Has one or fewer turnovers in 75 career games and in those games San Diego State has a 60-15 record.
- In the 30 career games in which he has grabbed multiple offensive boards, SDSU is 23-7.
- As starter in the last 50 games (37-13) after coming off the bench in his first 42 games (37-5) as an Aztec.
- Averaged 7.2 points, 4.5 rebounds & 1.0 assists in 23.8 minutes per game last year.
- Shot a career-best 88-of-159 (55.3 percent) from the field, including 6-of-33 (18.2 percent) from beyond the arc, but was 5-of-11 (54.6 percent) in the final 10 games of the 2021-22 season.
- In his junior campaign, established career-best in nearly every statistical category, including field goal percentage.
- Reached double figure scoring 10 times last season after achieving the mark twice in his first two seasons.
- Recorded his first double double (10 points & 11 rebounds) vs. UNLV (1/1/22) and collected his first MW Player of the Week honor.

### **AZTEC COACHING STAFF**

### HEAD COACH

### **BRIAN DUTCHER**

- Sixth season as head coach (133-44 record, 71-23 MW)
- 24th year at San Diego State
- 1989 NCAA Champion
- 3 NCAA title game appearances
- 19 NCAA tournament appearances
- 14-time Mountain West champion
- 2020 USA Today National Coach of the Year
- 2020 & 2021 MW Coach of the Year (coaches & media)
- 2020 & 2021 NABC District 17 Coach of the Year
- 2020 USBWA District IX Coach of the Year

### ASSISTANT COACH

### **DAVE VELASQUEZ**

- 10th season as assistant coach (238-82 record, 126-40 MW)
- 21st season at San Diego State / 10th as AC
- Started as a student manager in 2002-03, then head manager, walk-on, scholarship athlete, director of player development and now AC

### **ASSISTANT COACH**

### **CHRIS ACKER**

- 4th season with San Diego State (90-20 record, 49-9 MW)
- 8th year as a Division I AC
- Was 92-9 in six years as HC at Citrus College in Los Angeles
- Won a state title w/Citrus College in 2008
- Played professionally both internationally and domestically

### **ASSISTANT COACH**

### **JAYDEE LUSTER**

- 2nd season with San Diego State (37-13 record, 18-5 MW)
- 7th as a Division I AC

### ELITE LEADERS

Through his first five seasons, head coach Brian Dutcher has led the Aztecs to 133 wins, the most by any SDSU coach in the 101 seasons of basketball on The Mesa.

Since the start of the 2017-18, the wo first time head coaches who were hired that year that have the most victories are:

1. Brian Dutcher, San Diego State (133)

2. Bob Richey, Furman (125)

### AP APPEARANCES (since 2010-11)

California schools ranked by total number of appearances.

<u>Rk.</u>	Team	No.
1.	San Diego State	94
2.	UCLA	77
3.	Saint Mary's	44
4.	USC	35
5.	California	11

### STAY CONNECTED

- Athletics Website: goaztecs.com
- Twitter:@GoAztecs / @Aztec\_MBB
- Facebook: facebook.com/goaztecs / AztecMBB
- Instagram: @goaztecs / aztec\_mbb
- YouTube: youtube.com/goaztecscom

### AZTECS IN THE TOP-100 NATIONALLY (through Jan. 18)

### TEAM RANKINGS

778
26.50
8.6
15.22
311
+2.4/g
+8.7/g
20.3
361
+3.9/g

### PLAYER RANKINGS

### Lamont Butler (Guard)

Steals per Game (No. 76)	
Steals (No. 78)	
Nathan Mensah (Forward	
Blocks (No. 56) Blocks per Game (No. 56)	

### Darrion Trammell (Guard)

### AZTECS IN THE MOUNTAIN WEST (through Jan. 18)

### TEAM RANKINGS

Scoring Offense (No. 5)	
Scoring Defense (No. 6)	66.61/
Scoring Margin (No. 5)	+8.72/
Field Goal Percentage (No. 5)	
Field Goal Percentage Defense (No. 9)	
Three-Point Field Goals Made (No. 7)	
Three-Point Field Goal Percentage (No. 5)	
Three-Point Field Goal Percentage Defense (No. 4)	
Free Throw Percentage (No. 7)	
Rebounding Offense (No. 5)	
Rebounding Defense (No. 3)	
Rebounding Margin (No. 5)	+3.89/
Offensive Rebounds per Game (No. 4)	10.00/
Defensive Rebounds per Game (No. 6)	25.22/
Assists (No. 5)	
Assist-to-Turnover Ratio (No. 6)	
Turnover Margin (No. 3)	+2.39/
Steals (No. 2)	8.56/
Blocked Shots (No. 8)	

### PLAYER RANKINGS

Matt Bradley (Guard)				
Free Throw Percentage (No. 8)				
3-Point Field Goals (No. 12)				
Scoring (No. 14)	13.30/g			
Lamont Butler (Guard)				
Steals (No. 4)	1.89/g			
Jaedon LeDee (Forward)	-			
Offensive Rebounds (No. 10)	1 89/a			
Rebounding (No. 16)				
Nathan Mensah (Forward)	/			
Blocked Shots (No. 3)				
Rebounding (No. 9)	6.00/g			
Offensive Rebounds (No. 10)				
Defensive Rebounds (No. 13)	4.11/g			
Micah Parrish (Guard)				
Steals (No. 15)	1.00/g			
Darrion Trammell (Guard)				
	0 1 0 1			

Durrien frummen (ovuru)	
Assist-to-Turnover Ratio (No. 5)	
Steals (No. 6)	
Assists (No. 8)	3.71/a
Free Throw Percentage (No. 11)	

• Second double double (14 points, 10 rebounds) came against New Mexico (1/31/22).

### Senior Guard Adam Seiko

2022-23: 6.3 points, 1.8 rebounds, 0.6 assists, 50.0 FG%, 49.1 3FG%, 75.0 FT%

- Career: 3.9 points, 1.5 rebounds, 0.8 assists, 0.4 steals, 41.5 FG%, 39.6 3FG%, 74.5 FT%
- Utilizing the extra year of eligibility offered by the NCAA due to the COVID-19 pandemic.
- <u>56 career conference wins are the most in Mountain West history.</u>
- One of six players in program history to earn 100-career victories (103) and can set the program record if SDSU wins seven more games by the end of the season.
- His calling card is "3 and D"... 3-pointers and defense.
- 125-of-162 career buckets (77.2 percent) have been from distance and 316-of-390 shots (81.0) percent) have come from beyond the
  three-point line & is one of 12 active players in Division 1 to have made at least 77.0 percent of his buckets from the bonus distance
  (minimum 125 3-pointers).
- Competed for the Ugandan National Team in AfroBasket 2021 & in 5 games, averaged 13.0 points (.488 FG%, .469 3FG% & 1.000 FT%), 3.4 rebounds, 2.5 assists & 1.2 steals.
- Made 10 consecutive 3-pointers over the course of three games (from Cal State Fullerton (12/22/21) to UC San Diego (12/28/21). In
  available information, was the only player to reach double-digit consecutive made 3-pointers in 2021-22 and the first to do it since Kyle
  Guy (Virginia) made 11 in a row in the 2018-19 season.
- Has 32 career games with multiple 3-pointers & the Aztecs are 27-5 in those games and have won 20 of the last 22.
- His 4-of-4 shooting from beyond the arc vs. Saint Mary's (12/17/22) marked the ninth time in the Dutcher/Fisher era that an SDSU player has been perfect from three-point range, minimum four attempts, in a game.
- San Diego State is 59-14 (.808) in games in which Seiko has at least one 3-pointer and is 55-12 (.821) when he shoots at least 40.0
  percent from the field.
- One of four Aztecs, since 1999-00, to record multiple seasons of shooting at least 41.0 percent from both the field and beyond the 3-point line with a minimum of 25 3-point attempts (also: Al Faux, John Sharper & Jordan Schakel).
- Has at least one 3-pointer in 13-of-17 appearances this season and multiple threes in seven of those 12 games.

### Senior Forward Aguek Arop

2022-23: 4.4 points, 2.3 rebounds, 0.9 assists, 0.7 steals, 73.3 FG%, 44.4 FT%

- <u>Career:</u> 3.6 points, 2.6 rebounds, 0.7 assists, 0.7 steals, 50.4 FG%, 17.4 3FG%, 51.9 FT%
- Is utilizing the extra year of eligibility offered by the NCAA due to the COVID-19 pandemic.
- Generally does not practice, to limit wear and tear on his body.
- When he grabs at least one offensive rebound, the Aztecs are 57-22, and when he has two or more offensive boards, SDSU has a 30-9 record.
- Has shot .500 or better in 13-of-16 appearances this season and in 57 career games is 46-11 when he shoots at least .500 from the field.
- For his career, per 40 minutes played, averages 10.4 points, 7.6 rebounds, 2.0 assists, 1.9 steals and 0.9 blocks.
- In 66-of-114 career games, his defensive boards are fewer than or equal to his offensive rebounds.
- When he totals more offensive than defensive boards in a game (36 times), SDSU is 29-7 and in games where his offensive rebounds are greater than or equal his defensive numbers (65 times) SDSU is 52-13.
- Grabbed 95 offensive rebounds in 869 minutes in the last three seasons, an average of 4.4 offensive boards per 40 minutes played.
- Since the start of the 2019-20 season has pulled down more offensive boards (112) than defensive (103).
- Does all the little things that don't end up in the box score but are needed to win games.
- Pound-for-pound the strongest player on the team who can play from the three to the five and can guard any position.
- 6-7 tall with a 7-1 wingspan.

### **SWEET HOME CALIFORNIA**

In the first 16 games of the campaign, from Cal State Fullerton (11/7) to vs. New Mexico (1/14), the Aztecs have played and won 10-of-11 contests in the state of California. Here is how important that is:

- Since the start of the 2010-11 season, San Diego State is 210-36 (.854) in games played in the state of California.
- Since the start of the 2010-11 season, San Diego State is 179-24 (.882) in games played in Viejas Arena.

### **HOME COURT ADVANTAGE**

San Diego State has advanced to the NCAA tournament 10 of the last 12 seasons in which a national championship has been crowned, and has an NIT national semifinalist appearance during that span as well. One reason for the success is that Viejas Arena is a very tough place for opponents. Since the start of the 2009-10 campaign, and after nine home games this season, San Diego State has the seventh-highest winning percentage in the country, amassing a 193-24 home record, winning 88.9 percent of its home games during that span. In the midst of the 2022-23 season, here are a few of the categories to keep an eye on.

- In its last 228 home games, San Diego State has compiled a 202-26 mark (88.6 percent), including a 108-12 record (90.0 percent) against
  - non-conference competition at Viejas Arena.
- Since the start of the 2002-03 season, San Diego State has a 139-30 (82.2 percent) home record against conference opponents.
- Since the start of the 2012-13 campaign, the Aztecs are 148-21 (87.6 percent) at home, including a 67-9 (88.2 percent) record in non-conference home contests during that stretch (64-7, 90.1 percent) against non-top 25 non-conference foes).
- The Aztecs are 72-11 (86.7 percent) in their last 83 conference home games and 71-9 (88.8 percent) in their last 80 non-conference home games.

### **MORE HOME COOKING**

- In the last 53 home games, San Diego State is 48-5, with an average scoring margin of +14.2 points in those victories. Thirty five of those
  48 home wins were decided in the Aztecs' favor by at least nine points.
- The Aztecs current 13-game non-conference home court win streak, started on November 11, 2021, against UC Riverside, equals the sixth-longest in school history; a win streak that began on December 16, 2000 and ran to November 23, 2002.
  - San Diego State is 59-6 in its last 65 home games dating back to January 1, 2019.
- The Aztecs are 41-5 in their 46 Mountain West Conference home games since Jan. 24, 2018.
- San Diego State has never had an undefeated home season as a Division I program. The last time the Aztecs made it through the home
  portion of the schedule unscathed was 1966-67. That season, San Diego State went 16-0 at home en route to a 24-5 record. In the Division

I era, SDSU has ended the home portion of its schedule with a single loss on seven occasions (1977-78, 2009-10, 2010-11, 2012-13, 2013-14, 2014-15 and 2019-20).

### BRADLEY NAMED MW PLAYER OF THE WEEK

Senior Matt Bradley was named the Mountain West men's basketball Player of the Week, for the week ending on Sunday January 1.

- A native of San Bernardino, Calif., Bradley shot 57.7 percent from the field (15-of-26), 64.7 percent from beyond the arc (11-of-17) and sank 69.2 percent of his free throws (9-of-13) in a home win over Air Force and a road victory at UNLV last week. In addition, he averaged 3.4 rebounds, 2.0 steals and 1.0 assists in 33 minutes of action per game.
- Last Wednesday, the 6-4 guard opened the 2022-23 MW slate with a season-high 27 points against Air Force. He was 9-of-12 (75.0 percent) from the floor, including 6-of-7 (85.7 percent) from distance, and 3-of-5 from the line without turning the ball over once. In doing so, he became the eighth Aztec since at least the 1996-97, the ninth time overall, to score at least 25 points without committing a turnover. Out of those eight players and nine occasions, he accomplished it in the fewest minutes, 31.
- With 23 points in a 76-67 victory at UNLV last Saturday, Bradley became the eighth active player in Division 1 to surpass 2,000 career points.
- He finished the game shooting a comparatively pedestrian 6-of-14 from the floor (42.9 percent), including 5-of-10 from long range (50.0 percent) and was successful on 6-of-8 free throws (75.0 percent). He added four rebounds, three steals and an assist in the 76-67 win at Thomas & Mack Center.

### **MOUNTAIN WEST OPENERS**

With its 71-55 victory over Air Force in its 2022-23 Mountain West Conference opener on Wednesday, here is some San Diego State Mountain West opener info:

- In its 24 openers to Mountain West play, the Aztecs have a 16-8 record.
- San Diego State is 8-5 when its league opener is at home.
- San Diego State head coach Brian Dutcher is 3-3 in league openers, with only two of those games played at Steve Fisher Court at Viejas Arena.
- San Diego State and Air Force have played in a Mountain West opener four times, in 2002-03 & 2008-09 in Clune Arena, SDSU defeated the Falcons 63-48 and 61-44, respectively, and in Viejas Arena in 2014-15, 53-49, and on Wednesday, 71-55.

### **RECORDS SET VS. OCCIDENTAL**

San Diego State set or equaled team and individual and team records in its 95-57 win over Occidental on December 2.

- The Aztecs knocked down 19 three-pointers, setting the program record, and matching the Viejas Arena record which was established by Troy on Nov. 30, 2003, the team it faced on December 5.
- SDSU committed just four personal fouls which are the fewest for the team since at least the start of the 1996-97, bettering the previous low of seven fouls vs. Boise State on Feb. 16, 2020, vs. St. Katherine on Dec. 27, 2013, and vs. Southern California on Nov. 17, 2011. Only six teams have had fewer fouls in a Division I game since at least the 1996-97 season.
- Senior Adam Seiko hit a career-record six 3-pointers and scored a career-high 20 points off the bench.
- Senior Matt Bradley had a career-best eight assists.
- Freshman Miles Byrd set career-highs in points (8), assists (6), rebounds (1) and steals (1). <u>His six assists are the most by an Aztec</u> true freshman since Chase Tapley recorded nine vs. Pomona-Pitzer on Dec. 31, 2009 and equals Jeremey Hemsley vs. East Carolina (11/23/15) and Lamont Butler vs. Wyoming on Jan. 28, 2021 among those who have competed in the Dutcher/Fisher era.
- Freshman Demarshay Johnson Jr. set career-highs in points (8), rebounds (2), assists (1) and blocks (1).
- Freshman Elijah Saunders set career-highs in points (4), rebounds (8), assists (1) and blocks (1).

### SAN DIEGO STATE FINISHES IN FOURTH PLACE IN THE MAUI INVITATIONAL

In 2022 San Diego State participated in the Maui Invitational for the fourth time.

- With its 78-74 defeat versus Arkansas on Wednesday, the Aztecs went 1-2 in the 2022 edition of the Maui Invitational, have a 6-6 overall
  record, and in its four trips to Maui have second, third, fourth and sixth place finishes.
- In 2003, the team went 2-1, defeated Ohio State 83-61 in the quarterfinal, then lost to Dayton 76-71 before winning the tournament's third-place game 75-67 over host Chaminade.
- The 2014 edition also saw No. 15 SDSU post a 2-1 record. The team opened with a double-overtime victory against Brigham Young, 92-87, and followed that up with a 74-57 win against Pittsburgh. In the championship game, the No. 3 Arizona Wildcats got the better of the Scarlet and Black 61-59.
- The last time the Aztecs competed in the Maui Invitational prior to 2022 was in 2018, opening against No. 1 Duke, which resulted in a 90-64 loss. The team bounced back against Xavier with a 79-74 victory, but Iowa State handed SDSU another lopsided loss, 87-57.
- Three current Aztecs Aguek Arop, Nathan Mensah and Adam Seiko, were on the squad which competed in 2018 and are the largest number
  of players who are on the same team to have competed twice in the Maui Invitational.

### **TOP-25 FACTS**

- San Diego State opened the 2022-23 season ranked No. 19 in the Associated Press Top 25 Poll. It is the fourth time that SDSU has been
  included in the AP's preseason poll; all coming during the Dutcher/Fisher era, and is the second highest ranking for the program in the
  initial poll of a year.
- The previous three occasions when San Diego State was ranked in the preseason poll by the AP voters was prior to the 2010-11 season
  when the Aztecs were initially No. 25; prior to the 2012-13 campaign, when SDSU was No. 20; and the most recent appearance before this
  year, was 2014-15 when the Scarlet and Black was No. 16, the program's highest ranking in the preseason poll.
- How important is the preseason ranking or what does it portend? The three previous Aztec teams which were ranked in the preseason AP
  poll, finished a combined 84-23, including a 44-3 mark in Viejas Arena. Each squad made at least the round of 32 in the NCAA tournament
  with the 2010-11 team reaching the Sweet 16 and finishing the season with a 34-3 record.
- San Diego State's longest consecutive streak of weeks ranked in the AP Top-25 is 22 straight (Dec. 2, 2013 to Dec. 15, 2014).
- Entering this season, the Aztecs had appeared in the AP Poll for 88 weeks, and all have come since the start of the 2010-11 campaign.
- As of the Monday, Dec. 19 poll, San Diego State's 93 appearances since the start of the 2010-11 campaign, are the most of any school in California. (See box in the left column of page 5)
- Prior to this season's ranking, the last time the Aztecs appeared in the AP poll was March 15, 2021, the final poll of the 2020-21 season,

### SDSU AS A NATIONALLY-RANKED TEAM

Date*	AP	Pts.	(0	Rcrd.	W	/ks.
2010-11 season	- 19 weeks	Highest Ran	ik: 4   Fina	l Rank: 6		
Oct. 28, 2010	25	158		0-0	PS	1
Nov. 15, 2010	25	162		1-0		2
Nov. 22, 2010	18	567	22	4-0		3
Nov. 29, 2010	17	594	19	6-0		4
Dec. 6, 2010	14	759	15	8-0		5
Dec. 13, 2010	11	914	10	10-0		6
Dec. 20, 2010	7	1,134	7	12-0		7
Dec. 27, 2010	7	1,157	7	14-0		8
Jan. 3, 2011	6	1,198	6	15-0		9
Jan. 10, 2011	6	1,249	6	17-0		10
Jan. 17, 2011	6	1,294	6	19-0		11
Jan. 24, 2011	4	1,386	4	20-0		12
Jan. 31, 2011	7	1,218	7	21-1		13
Feb. 7, 2011	6	1,259	6	23-1		14
Feb. 14, 2011	6	1,256	6	25-1		15
Feb. 21, 2011	6	1,327	4	27-1		16
Feb. 28, 2011	9	1,151	9	27-2		17
Mar. 7, 2011 Mar. 14, 2011	76	1,197	6 5	29-2	F	18
Mar. 14, 2011	0	1,322	5	32-2	г	19
2011-12 season	- 12 weeks	l Hiahest Ran	k: 13   Fin	al Rank: S	77	
Dec. 26, 2011	25	119		11-2		1
Jan. 2, 2012	24	196	25	12-2		2
Jan. 9, 2012	22	313	22	13-2		3
Jan. 16, 2012	16	621	16	15-2		4
Jan. 23, 2012	13	832	12	17-2		5
Jan. 30, 2012	17	566	17	18-3		6
Feb. 6, 2012	13	728	14	20-3		7
Feb. 13, 2012	13	688	15	20-4		8
Feb. 20, 2012	24	176	25	20-6		9
Feb. 27, 2012	21	304	23	22-6		10
Mar. 5, 2012	18	441	21	24-6		11
Mar. 12, 2012	22	223	23	26-7	F	12
0010 10	10 1	Lue Loon	1.10			
2012-13 season				0.0	ъс	10
Oct. 26, 2012	20	463	20	0-0	PS	13
Nov. 12, 2012	25	128	23	0-1		14
Nov. 19, 2012 Nov. 26, 2012	25 23	98 182	25 21	2-1 4-1		15 16
Dec. 3, 2012	23 17	410	15	4-1 5-1		17
Dec. 10, 2012	18	410	15	7-1		18
Dec. 17, 2012	18	493	15	8-1		19
Dec. 24, 2012	17	557	16	11-1		20
Dec. 31, 2012	19	437	17	11-2		21
Jan. 7, 2013	16	591	15	12-2		22
Jan. 14, 2013	15	704	14	14-2		23
Jan. 28, 2013	22	302	20	16-4		1
1						
2013-14 season	- 16 weeks	Highest Ran	ik: 5   Fina	l Rank: 13	3	
Dec. 2, 2013	24	150		5-1		1
Dec. 9, 2013	25	159	24	7-1		2
Dec. 16, 2013	24	176	23	7-1		3
Dec. 23, 2013	20	378	20	9-1		4
Dec. 30, 2013	21	371	19	10-1		5
Jan. 6, 2014	13	823	15	12-1		6
Jan. 13, 2014	10	1,020	11	14-1		7
Jan, 20, 2014	7	1,211	7	16-1		8
Jan. 27, 2014	5	1,337	5	18-1		9
Feb. 3, 2014	5	1,370	5	19-1		10
Feb. 10, 2014	5	1,373	5	21-1		11
Feb. 17, 2014	6	1,232	7	22-2		12
Feb. 24, 2014	13	886	13	23-3		13
Mar. 3, 2014 Mar. 10, 2014	10 8	995 11/13	10 7	25-3 27-3		14 15
Mar. 10, 2014 Mar. 17, 2014	8 12	1,143 890		27-3 29-4	F	
mui. 17, 2014	13	070	11	29-4	ſ	16

\* - indicates date of poll. PS - preseason ranking. F - final ranking. Continued in the column on the next page.

SDSU AS A	NATION	VALLY R	ANKED	TEAM	(continu	ued)
Date*	AP	Pts.	(0	Rcrd.	V	/ks.
2014-15 season -	7 weeks   H	lighest Rank	c 13			
Oct. 31, 2014	16	560	17	0-0	PS	17
Nov. 17, 2014	16	564	16	1-0		18
Nov. 24, 2014	15	736	15	3-0		19
Dec. 1, 2014	13	784	14	5-1		20
Dec. 8, 2014	18	390	16	6-2		21
Dec. 15, 2014	19	424	17	7-2		22
Feb. 23, 2015	24	117	22	22-6		1
2019-20 season -	15 weeks	Highest Rar	ık: 4   Fino	al Rank: 6		
Dec. 9, 2019	25	197	24	10-0		1
Dec. 16, 2019	20	431	20	10-0		2
Dec. 23, 2019	15	763	14	12-0		3
Dec. 30, 2019	13	780	12	13-0		4
Jan. 6, 2020	7	1,130	7	15-0		5
Jan. 13, 2020	7	1,266	6	17-0		6
Jan. 20, 2020	4	1,422	4	19-0		7
Jan. 27, 2020	4	1,408	4	21-0		8
Feb. 3, 2020	4	1,447	4	23-0		9
Feb. 10, 2020	4	1,422	4	24-0		10
Feb. 17, 2020	4	1,404	4	26-0		11
Feb. 24, 2020	5	1,287	5	26-1		12
March 2, 2020	5	1,375	5	28-1		13
March 9, 2020	6	1,261	6	30-2		14
March 18, 2020	6	1,279	6	30-2	F	15
2020-21 season -	7 weeks   H	lighest Rank	c: 16			
Dec. 7, 2020	24	123		4-0		1
Dec. 14, 2020	18	455	20	5-0		2
Dec. 28, 2020			23	6-1		1
Feb. 15, 2021	25	75		15-4		1
Feb. 22, 2021	22	222	25	17-4		2
March 1, 2021	19	406	21	19-4		3
March 8, 2021	19	462	19	20-4		4
March 15, 2021	16	521	18	23-4	F	5
2022-23 season -	6 weeks   H	lighest Rank	c 17			
Oct. 17, 2022	19	394	20	0-0	PS	1
Nov. 14, 2022	17	524	19	2-0		2
Nov. 21, 2022	17	601	19	4-0		3
Nov. 28, 2022	24	189	24	4-2		4
Dec. 5, 2022	22	265	22	6-2		5
Jan. 9, 2023	23	222	25	12-3		1

\* - indicates date of poll. PS - preseason ranking. F - final ranking.

and the Aztecs were ranked No. 16.

Since the start of the 2019-20 season San Diego State has appeared in the USA Today Coaches Poll 21 times, including this year's preseason ranking of No. 20 and each successive week this year.

### TRAMMELL EARNS MOUNTAIN WEST PLAYER OF THE WEEK

Darrion Trammell, a senior guard, is the Mountain West men's basketball Player of the Week, for the week ending Sunday, Nov. 13. The announcement was made Monday morning at the league office in Colorado Springs, Colo.

- The Marin City, Calif., native, shot 60.0 percent from the floor (12-of-20), 70.0 percent from distance (7-of-10), and sank 80.0 percent of his free throws (8-of-10) in wins over Cal State Fullerton and Brigham Young, a pair of 2022 NCAA tournament teams.
- Trammell opened the 2022-23 season, his first as an Aztec, with 18 points against Cal State Fullerton. Trammell was 6-of-7 from the field, including 4-of-5 five from beyond the arc. and knocked down both his free throw attempts. He added three steals, two rebounds, and an assist in 24 minutes of action.
- Trammell hit his first two shots against CSF, a 3-pointer, 13 seconds in to stake the Aztecs to a 3-0 lead, and just before the first media timeout, a jumper to extend the advantage to five points, 9-4. His next shot was off the mark, but for the rest of the contest he did not miss in SDSU's 80-57 win over the Titans.
- Against Brigham Young, Trammell totaled 21 points, hitting 6-of-13 shot attempts from the floor (46.2 percent), 3-of-5 from the bonus distance (60.0 percent), and 6-of-8 from the line (75.0 percent), with four assists, three rebounds and a steal in a team-high 35 minutes on the floor.
- Trailing 60-58 with 8:23 to play, Trammell hit a jumper in the paint and was fouled. He sank the free throw to give SDSU its first lead, 61-60, since a 20-18 advantage with 11:55 to play in the first half.
- The Cougars jumped back in front 67-61, but Trammell hit a three and followed that with a free throw to bring SDSU back to within a bucket. He dished out assists on the team's next two possessions and with 3:48 left, helped put the Aztecs up 71-68.
- With 2:03 to go in the contest and the score 73-70 in San Diego State's favor, Trammell nailed a baseline three as the shot clock expired to extend the Aztecs' cushion to six points. Down the stretch he sank each of his four free throw attempts to secure the 82-75 victory over the program's longtime rival.
- This is the first Mountain West men's basketball Player of the Week award in Trammell's career and the first for an Aztec this season.

### SDSU INKS TWO IN EARLY SIGNING PERIOD

San Diego State's men's basketball program bolstered its roster on Thursday signing guard B.J. Davis and forward Miles Heide to National Letters of Intent. The pair will compete for the Scarlet and Black beginning in the 2023-24 school year.

Davis, a 6-1, 170-pound point quard, will graduate in May from Modesto (Calif.) Christian High School. He is a three-star prospect who is ranked as the No. 137 recruit in the country, including a No. 22 national ranking at his position, and a No. 20 ranking overall within the state of California according to 247Sports.com.

Davis is a lanky ball handler whose athletic ability and crafty playing style make him explosive on both ends of the court. He possesses an impressive offensive skill set: able to create shots for both him and his teammates, as well as knockina down spot-up opportunities at an efficient rate. Defensively, Davis has proven to have great hands, finding ways to get into passing lanes and poke balls free consistently. He is an exciting and explosive addition for the Aztecs, who already have a strong backcourt coming back next year.

Davis, a team captain, led Modesto Christian as the primary ball handler in the 2021-22 campaian, averaging 17.0 points, 6.5 rebounds, 4.5 assists, and 2.6 steals per game, according to Maxpreps. He was very efficient offensively, completing the season shooting 52.4 percent from the field, 41.7 percent from the bonus distance, 88.6 percent from the line, and a 2.18:1 assist-to-turnover ratio.

He led Modesto Christian to a second-place finish at the 2022 CIF State Finals Open Division and an overall record of 30-6. Highlighting the playoff run was a 28-point performance in routing touted San Jose's Archbishop Mitty, 77-55, to reach the tournament's semifinals and was named to the All-Northern California basketball team in his junior year as well as the first-team All-Tri City Athletic League.

Davis chose the Aztecs over offers from 15 other schools including Washington and Ole Miss as well as Mountain West programs Wyoming, Boise State, and Fresno State.

Heide is a 6-9, 225-pound forward who is set to graduate from Mount Si High School in Snogualmie, Washington, at the conclusion of the school year. He is a three-star recruit who ranks No. 274 player in the nation according to PrepHoops, the No. 30 rated center in the country, and the No. 3 recruit out of the state of Washington, according to 247 Sports.

Heide is a lean bia man who is a skilled interior player. His athleticism allows him to swallow up rebounds on both ends of the court, and his efficient offensive close to the basket is elite. Heide's defensive presence shows up in his block statistics, 2.3 per outing. He is a skilled big who can run the floor and contribute to the Aztecs fast-paced offense.

Heide's most productive year is his most recent, finishing his junior campaign averaging 14.5 points, 10.1 rebounds, and 2.3 blocks per game according to Maxpreps. He led Mount Si to an impressive 25-1 record on the year, including a 16-0 mark in 4A KingCo District play. Perhaps most impressive from Heide, apart from his double-double average, is his efficiency scoring the ball, shooting 71.0 percent from the field. Even more, the big man improved from his offensive totals as a sophomore significantly, more than doubling his point production which suggests he will continue to grow as a scorer within the Aztecs offense.

Heide chose the Aztecs over 13 other programs, including BYU, Iowa, and Loyola Chicago, as well as Mountain West programs Fresno State and New Mexico.

### **SEASON OPENERS**

- With its 80-57 victory over Cal State Fullerton on November 7, San Diego State improved its record to 69-33 (.676) in season opening games, regardless of location.
- In its now 53rd season of Division I basketball, San Diego State is 34-19 (.642) in DI season-opening games.
- San Diego State has won its last 18 home openers, regardless of whether the game was the season opener.
- The Aztecs have won 10 consecutive season openers, regardless of location.

### AZTECS PREDICTED TO FINISH FIRST IN MOUNTAIN WEST PRESEASON MEDIA POLL

- San Diego State has won an unprecedented 14 Mountain West titles in men's basketball (eight regular season & six tournament), six more than any other Mountain West program, and despite not winning either the regular season and tournament crowns in 2021-22, but returning four starters, has been predicted to finish in first by a poll of the media that regularly cover the conference.
  - SDSU has been predicted to finish either first or second in the Mountain West media's preseason poll in each of the last nine years.
- It is also the 14th time in the last 18 years that San Diego State has been picked first or second in the Mountain West's preseason poll.
- San Diego State received 16 of a possible 20 first place votes.

### 2022-23 SAN DIEGO STATE ALPHABETICAL ROSTER

Most R	Most Recent Division I Season									
No.	Name	Pos.	Ht.	Wt.	Yr.	Exp.	PPG	RPG	APG	Hometown (High School/Previous School)
14	Cade Alger	F	6-9	195	Jr.	SQ	0.6	0.3	0.0	Oakdale, Calif. (Ripon Christian High/Seattle U)
33	Aguek Arop	F	6-7	225	*Sr.	4L	3.5	3.3	0.5	Omaha, Neb. (Omaha South High)
4	Jared Barnett	G	6-1	155	Sr.	1L	0.5	0.3	0.1	Los Angeles, Calif. (Westchester High)
20	Matt Bradley	G	6-4	220	*Sr.	1L	16.9	5.4	2.6	San Bernardino, Calif. (Wasatch Academy (Utah)/California)
42	Triston Broughton	G	6-4	190	Jr.	SQ	0.0	0.3	0.3	Ladera Ranch, Calif. (Tesoro High)
24	Tyler Broughton	G	6-4	190	Jr.	SQ	0.0	0.8	0.2	Ladera Ranch, Calif. (Tesoro High)
5	Lamont Butler	G	6-2	195	Jr.	2L	7.3	2.1	2.1	Moreno Valley, Calif. (Riverside Poly High)
21	Miles Byrd	G	6-7	175	Fr.	HS				Stockton, Calif. (Lincoln High)
11	Demarshay Johnson	Jr. F	6-10	235	R-Fr.	HS				Oakland, Calif. (Salesian College Prep)
0	Keshad Johnson	F	6-7	225	Sr.	3L	7.2	4.5	1.0	Oakland, Calif. (San Leandro High)
10	Cam Lawin	G	6-3	175	Fr.	HS				Chicago, Ill. (Orr Academy)
13	Jaedon LeDee^	F	6-9	240	Sr.	TR	5.8	3.9	0.3	Houston, Texas (The Kincaid School/Ohio State/TCU)
31	Nathan Mensah	F	6-10	230	*Sr.	4L	7.0	6.9	0.6	Labadi, Accra, Ghana (Findlay Prep (Nev.))
3	Micah Parrish^	G/F	6-6	200	Jr.	TR	12.1	6.0	1.4	Detroit, Mich. (River Rouge High/Oakland University)
25	Elijah Saunders	F	6-8	240	Fr.	HS				Phoenix, Ariz. (Sunnyslope High)
2	Adam Seiko	G	6-3	210	*Sr.	4L	5.3	2.0	0.9	Boston, Mass. (Sierra Canyon High (Calif.))
12	Darrion Trammell	^ G	5-10	175	Sr.	TR	17.4	3.8	5.1	Marin City, Calif. (St. Ignatius High/City College of San Francisco/Seattle U)

^ - Stats from the final full season at his previous Division I institution. \* - utilizing the extra year of eligibility offered by the NCAA due to COVID-19. + - Will sit out the 2021-22 season due to NCAA transfer rules

### 2021-22 SAN DIEGO STATE NUMERICAL ROSTER

Most R	Most Recent Division I Season									
No.	Name	Pos.	Ht.	Wt.	Yr.	Exp.	PPG	RPG	APG	Hometown (High School/Previous School)
0	Keshad Johnson	F	6-7	225	Sr.	3L	7.2	4.5	1.0	Oakland, Calif. (San Leandro High)
2	Adam Seiko	G	6-3	210	*Sr.	4L	5.3	2.0	0.9	Boston, Mass. (Sierra Canyon High (Calif.))
3	Micah Parrish	G/F	6-6	200	Jr.	TR	12.1	6.0	1.4	Detroit, Mich. (River Rouge High/Oakland University)
4	Jared Barnett	G	6-1	155	Sr.	11	0.5	0.3	0.1	Los Angeles, Calif. (Westchester High)
5	Lamont Butler	G	6-2	195	Jr.	2L	7.3	2.1	2.1	Moreno Valley, Calif. (Riverside Poly High)
10	Cam Lawin	G	6-3	175	Fr.	HS				Chicago, Ill. (Orr Academy)
11	Demarshay Johnson	Jr. F	6-10	235	R-Fr.	HS				Oakland, Calif. (Salesian College Prep)
12	Darrion Trammell	G	5-10	175	Sr.	TR	17.4	3.8	5.1	Marin City, Calif. (St. Ignatius High/City College of San Francisco/Seattle U)
13	Jaedon LeDee	F	6-9	240	Sr.	TR	5.8	3.9	0.3	Houston, Texas (The Kincaid School/Ohio State/TCU)
14	Cade Alger	F	6-9	195	Jr.	SQ	0.6	0.3	0.0	Oakdale, Calif. (Ripon Christian High/Seattle U)
20	Matt Bradley	G	6-4	220	Sr.	11	16.9	5.4	2.6	San Bernardino, Calif. (Wasatch Academy (Utah)/California)
21	Miles Byrd	G	6-7	175	Fr.	HS				Stockton, Calif. (Lincoln High)
24	Tyler Broughton	G	6-4	190	Jr.	SQ	0.0	0.8	0.2	Ladera Ranch, Calif. (Tesoro High)
25	Elijah Saunders	F	6-8	240	Fr.	HS				Phoenix, Ariz. (Sunnyslope High)
31	Nathan Mensah	F	6-10	230	*Sr.	4L	7.0	6.9	0.6	Labadi, Accra, Ghana (Findlay Prep (Nev.))
33	Aguek Arop	F	6-7	225	*Sr.	4L	3.5	3.3	0.5	Omaha, Neb. (Omaha South High)
42	Triston Broughton	G	6-4	190	Jr.	SQ	0.0	0.3	0.3	Ladera Ranch, Calif. (Tesoro High)

^ - Stats from the final full season of competition at previous Division I institution

\* - Utilizing extra year of eligibility offered by the NCAA due to COVID-19

Head Coach: Assistant Coaches:

Assistant to the Head Coach: Assistant A.D. - Director of Operations: Director of Player Development: Graduate Assistant: Brian Dutcher (Minnesota, 1982), Sixth Season (24th Season Overall at SDSU) David Velasquez (San Diego State, 2007), 10th Season (21st Season Overall at SDSU) Chris Acker (Chaminade, 2004), Fourth Season (Fourth Season Overall at SDSU) JayDee Luster (Wyoming, 2011) Second Season (Second Season Overall at SDSU) Mark Fisher (Michigan, 2001), 10th Season (21st Season Overall at SDSU) Matt Soria (San Diego State, 2002), 16th Season (23rd Season Overall at SDSU) JD Pollock (Kennesaw State, 2009), Sixth Season (Sixth Season Overall at SDSU) Ali Tavakol (San Diego State, 2022) First Season (First Season Overall at SDSU)

### PRONUNCIATIONS

Cade **Alger** AL-jer (like Alger Hiss)

Aguek Arop uh-GWUK uh-ROPE BROUGHT-in Keshad Johnson

KEY-shawd

Triston & Tyler Broughton

**Jaedon** LeDee JAY-den

Nathan Mensah

MEN-suh

**Jaedon** LeDee JAY-den Nathan **Mensah** 

MEN-suh

**Micah** Parrish MIKE-uh

Elijah Saunders ee-LIE-zhah SAWN-ders Adam **Seiko** SAY-ko

Darrion Trammell DAIRY-on truh-MEL

### **SDSU BROADCAST ROSTER** San Diego State at Air Force | Clune Areng | USAF Academy, Colo. | January 21, 2023

# 2



# 0 Keshad Johnson Forward 6-7, 225, Senior - 3L Oakland, Calif. San Leandro High PPG: 7.2 RPG: 4.2 APG: 0.7 FG%: 53.8 3FG: 22.7 FT%: 58.5



#4 Jared Barnett Guard 6-1, 155, Senior - SQ Los Angeles, Calif. Westchester High PPG: 1.0 RPG: 1.0 APG: 1.0 FG%: 20.0 3FG%: 50.0 FT%:



#12 Darrion Trammell Guard 5-10, 175, Senior - TR Marin City, Calif. Saint Ignatius High/Seattle U

PPG: 11.6 RPG: 2.4 APG: 3.7 FG%: 36.6 3FG%: 33.8 FT%: 76.8



### # 20 Matt Bradley Guard

6-4, 220, Senior - 1L San Bernardino, Calif. Wasatch Academy/California PPG: 13.6 RPG: 4.3 APG: 2.3 FG%: 40.5 3FG%: 37.0 FT%: 80.0





6-10, 230, Senior - 4L Labadi, Accra, Ghana Findley Prep (Nev.) PPG: 6.6 RPG: 6.0 BPG: 1.7 FG%: 53.5 3FG%:100.0 FT%: 71.4



Assistant Coach Dave Velasquez 10th season (238-82, 126-40 MW) **Defensive emphasis** 21st season overall at SDSU In 2002-03 was a student manager, then head manager, walk-on, scholarship athlete, director of player development and now AC



### Adam Seiko Guard

6-3, 210, Senior - 4L Boston, Mass. Sierra Canyon High (Calif.) PPG: **6.3** RPG: **1.8** APG: **0.6** FG%: **50.0** 3FG%: **49.1** FT%: **75.0** 

### #5 Lamont Butler

Guard 6-2, 195, Junior - 2L Moreno Valley, Calif. **Riverside Poly High** 

PPG: 10.1 RPG: 1.9 APG: 2.9 FG%: 46.6 3FG%: 35.6 FT%: 68.6

### #13 Jaedon LeDee

Forward 6-9, 240, Senior - TR Houston, Texas The Kinkaid School/Ohio State/TCU PPG: 6.8 RPG: 5.2 APG: 1.2 FG%: 46.1 3FG%: 0.0 FT%: 74.5

Miles Byrd Guard Stockton, Calif. Lincoln Hiah PPG: 4.3 RPG: 0.5 APG: 1.5 FG%: 53.8 3FG%: 28.6 FT%: 50.0

# 33 Aquek Arop Forward 6-6, 220, Senior - 4L Omaha, Neb. Omaha South High PPG: 4.4 RPG: 2.3 APG: 0.9 FG%: 73.3 3FG%: 0.0 FT%: 44.4


Assistant Coach Chris Acker 4th season (90-20, 49-9 MW) Offensive emphasis 8th season as a Division 1 AC In 6 seasons as HC at Citrus College (92-9), and led Citrus to a California state title in 2008













### #3

Micah Parrish Guard

6-6, 200, Junior - TR Detroit, Mich. River Rogue High/Oakland PPG: 7.8 RPG: 3.1 APG: 0.5 FG%: 43.5 3FG%: 36.9 FT%: 71.9

### # 11

Demarshay Johnson Jr. Forward 6-10, 235, Redshirt Freshman - HS Oakland, Calif. Salesian College Prep PPG: 2.7 RPG: 1.3 APG: 0.3 FG%: 60.0 3FG%: - FT%:100.0

### #14

Cade Alaer Forward 6-9, 195, Junior - SQ Ripon, Calif. Ripon Christian High/Seattle U PPG: 2.0 RPG: 0.7 APG: 0.0 FG%: **50.0** 3FG%: **50.0** FT%:

# 25 Elijah Saunders Forward 6-8, 240, Freshman - HS Phoenix, Ariz. Sunnyslope High PPG: 1.3 RPG: 1.7 APG: 0.9 FG%: 26.7 3FG%: 22.2 FT%: 40.0

### Head Coach

Brian Dutcher 6th season (133-44, 71-23 MW) Honors USA Today National Coach of the Year 2x NABC Division I District 17 Coach of the Year IISBWA District IX Couch of the Year 2x MW Coach of the Year

Naismith Coach of the Year Finalist

### Assistant Coach

JayDee Luster 2nd season (37-13, 18-5 MW) **Recruiting emphasis** 7th season as a Division I AC



# 21 6-7,175, Freshman - HS

## **BRIAN DUTCHER**

### Head Coach Sixth Season • 24th Season Overall at SDSU • Minnesota, 1982

Brian Dutcher enters his sixth season as San Diego State head men's basketball coach, building on the previous five years in which he led the Aztecs to five title games in Mountain West tournament, its conference-record 11th, 12th, 13th & 14th Mountain West crowns, and to a bid to the NCAA tournament three times. He is the only coach in the 101-year history of San Diego State men's basketball to win at least 20 games in each of his first five seasons. His 119 victories in five seasons (119-40) are the most for any Division I head coach whose first year guiding his current program was 2017-18 and the accompanying win percentage, 74.8 percent, is the highest for any head basketball coach in San Diego State history.

Dutcher has been recognized twice, following the 2019-20 and 2020-21 seasons, with Mountain West Coach of the Year honors and was the National Association of Basketball Coaches (NABC) Division I District 17 Coach of the Year in both those years as well. In addition, Dutcher earned USA Today National Coach of the Year and United States Basketball Writers Association (USBWA) District IX Coach of the Year distinction following the 2019-20 campaign and was one of five finalists for the 2020 Werner Ladder Naismith Men's College Coach of the Year Award.

His teams have faced top-25 ranked opponents on 15 occasions and posted a 9-6 record (60.0 percent) and includes wins over Gonzaga, UCLA and Arizona State as well as Nevada (four times) and Colorado State (twice). Since the start of the 2018-19 season, his Aztecs are 4-2 against Pac-12 opponents and 8-4 in multi-team events in season. Since the start of the 2017-18 season, SDSU has the 14th best home win percentage in the nation (88.3 percent), and in the last three years, San Diego State has posted a 91.1-win percentage (41-4) in Viejas Arena, the ninth best in the nation.

The team's success on the court is reflected in the honors his players have earned under his tutelage. In 2020 Malachi Flynn was a consensus All-American, the third Aztecs to earn that honor and the following season Matt Mitchell was recognized by the Associated Press with the All-American moniker.

San Diego State put a player on the USBWA's All-District IX first team in 2020 (Flynn) and 2021 (Mitchell). The NABC has bestowed its All-District 17 honors seven times to an Aztec in the last five years. In 2019, Jalen McDaniels earned first team designation. Flynn, Yanni Wetzell were first team and Mitchell was second team in 2020. In 2021, Mitchell and Jordan Schakel earned first team and second team honors, respectively and in 2022 Matt Bradley was a second team performer.

Within the Mountain West, Flynn was named the 2020 Mountain West Male Athlete of the Year, Player of the Year, Defensive Player of the Year, Newcomer of the Year and a member of the All-Defensive Team. In the same season, KJ Feagin was named to the all-defensive team and one year prior, Jeremy Hemsley was included on the league's all-defensive team. In 2021, Mitchell earned Mountain West Player of the Year, first team All-Mountain West and inclusion on the all-defensive team along with Nathan Mensah. In 2022, Mensah was the Mountain West Defensive Player of the Year and a member of the all-defensive team. Chad Baker-Mazara was named the Sixth Man of the Year and Lamont Butler garnered all-defensive team honors.

His players have earned 14 all-Mountain West designations and 15 player of the week honors. Two Aztecs, Trey Kell in 2018 and Mitchell in 2021, were named Mountain West tournament MVP among 10 SDSU players who have been included on the league's all-tournament team. In his five seasons, his charges have garnered 14 league all-academic team distinctions with Flynn being named to the 2020 NABC Honors Court.

The 2021-22 campaign featured a 23-9 record and SDSU's second straight appearance in the NCAA tournament and its second consecutive single-digit seed, No. 8. Six of its nine losses were by 6 points or less and after Dec. 8, 2021, five of the team's six defeats were by six points or less. Twice during that stretch, the Aztecs defeated nationally ranked Colorado State.

The team's No. 2 ranking in KenPom's adjusted defensive efficiency was the best for a Dutcher coached team and matched the program's best rating since the start of the 2006-07 season (the team was No. 2 following the 2010-11 campaign). Among its national rankings, SDSU was No. 2 in scoring defense, No. 4 in field goal percentage defense, No. 25 in 3-point field goal percentage defense and No. 32 in blocks per game.

The defensive success was in part due to Mountain West Defensive Player of the Year Nathan Mensah. The Acrra, Ghana native averaged 2.2 blocks per game to lead the Mountain West, totaled a career-high 71 blocks for the season, and was No. 5 in offensive rebounds, No. 7 in total rebounds and No. 13 in defensive boards.

Offensively, the team was led by first year player Matt Bradley, who transfered into the program in the summer of 2021. The Mountain West Newcomer of the Year and first-team all-league designee, led the team in virtually every offensive statistical category, including points (542), field goals (186), 3-pointers (57) and free throws (113).

In 2020-21, he guided San Diego State to the Mountain West regular-season and tournament crowns and earned a No. 6-seed in the NCAA tournament. The Aztecs went 23-5 and finished the regular season ranked No. 7 in field goal percentage defense (.387), No. 8 in scoring defense (60.6), No. 12 in scoring margin (+13.5), No. 14 in total steals (233), and No. 16 in turnover margin (+3.9) nationally. Among the Mountain West teams, San Diego State led the league in turnovers forced (15.15), steals per game (8.19), assist-to-turnover ratio (1.25:1), three-point field goal percentage (.381), field goal percentage defense, scoring defense, scoring margin, turnover margin and total steals. The team posted a 14-game win streak, which is the fourth longest in school history and is the third of at least nine games under Dutcher.

The 2019-20 squad ripped off a program-record 26-straight wins to open the season and peaked, for eight weeks, at a No. 4 ranking in both national polls, before finishing the regular season at No. 6. The Aztecs went 30-2, including 17-1 in Mountain West play.

In program history, his team's 30 wins in 2019-20 are the third most in a season and its two defeats are the fewest. SDSU's 17 wins in conference play are the most in program history, and its one loss is the fewest in the Aztecs' Division I era and equals the fewest since 1926-27, when it moved from junior college competition to the National Association of Intercollegiate Athletics (NAIA). San Diego State opened the 2019-20 league slate with a 15-game

winning streak, which set a new Mountain West record.

Led by junior guard and consensus second-team All-American Malachi Flynn, the team won the Continental Tires Las Vegas Invitational with a blowout victory over Creighton and a 16-point comeback win against Iowa in the championship game. A month later, three days after Utah defeated then No. 6 Kentucky, the Aztecs handed the Utes a 28-point drubbing in the Basketball Hall of Fame Classic.

With the expected return for the postseason of forward Nathan Mensah, who had been sidelined for the final 19 games of the year, San Diego State was poised for a deep run in the NCAA Tournament. The Aztecs were projected to be either a No. 1 or No. 2 seed and some felt were a Final Four team, but the corona virus pandemic put an end to the postseason and fans were left to wonder what could have been.

In 2017-18, his first season as head coach, he was the only Division I coach to guide his team to the NCAA Tournament after going 22-10 in the regular season, including winning the 2018 Mountain West Tournament championship.

Over the course of his 23 years at San Diego State, Dutcher has helped the Aztecs reach the postseason 16 times, including 11 trips to the NCAA tournament, win a conference-best 14 Mountain West titles and record 17 seasons of at least 20 victories.


Since 2008-09, SDSU has twice advanced to the NCAA Sweet 16 (2011, 2014) and NIT semifinal (2009, 2016), won at least 25 games eight times and captured 11 MW championships (seven regular season, four tournament).

In his first year on The Mesa (1999-00) the Aztecs won only five games, but improved upon their win total from the season before. After that, San Diego State posted a 14-14 record in 2000-01, before winning the 2002 MW Championship, earning an NCAA tournament bid, and finishing with a 21-12 record. The 2002-03 campaign saw SDSU receive an NIT invitation, which culminated in the program's first Division I postseason victory.

After helping attract the program's first McDonald's All-American to the 2002-03 squad, Dutcher assisted in securing the signatures of future starters and all-league performers Brandon Heath and Marcus Slaughter. The duo started their first two seasons on The Mesa, leading to the 2005-06 campaign that produced the school's first MW regular-season and tournament title sweep. The Aztecs advanced to the NCAA tournament and ultimately won a then-school-record 24 games. That appearance led to a string of 10 consecutive postseason berths.

### Brian Dutcher Year-By-Year (Division I Only)

			-			1.		
		Ove	rall	Confe	erence			
Year	School (Position)	W-L	Pct.	W-L	Pct.	Postseason/Championships		
10 Seasons	at Michigan (AC)	233-98	.704	111-67	.624	8 NCAAs, 10 Postseason Appearances,		
						NCAA Champion (1989), NCAA Runne		
						Up (1992, 93)		
		Ove	rall	Confe	erence			
Year	School (Position)	W-L	Pct.	W-L	Pct.	Postseason/Championships		
1999-00	SDSU (Asst. HC)	5-23	.179	0-14	.000			
2000-01	SDSU (Asst. HC)	14-14	.500	4-10	.286			
2001-02	SDSU (Asst. HC)	21-12	.636	7-7	.500	NCAA 1st round; MW Tournament		
2002-03	SDSU (Asst. HC)	16-14	.533	6-8	.429	NIT second round		
2003-04	SDSU (Asst. HC)	14-16	.467	5-9	.357			
2004-05	SDSU (Asst. HC)	11-18	.379	4-10	.286			
2005-06	SDSU (Asst. HC)	24-9	.727	13-3	.813	NCAA 1st Round; MW RS, Tournament		
2006-07	SDSU (Asst. HC)	22-11	.667	10-6	.625	NIT 2nd Round		
2007-08	SDSU (Asst. HC)	20-13	.606	9-7	.563	NIT 1st Round		
2008-09	SDSU (Asst. HC)	26-10	.722	11-5	.688	NIT Semifinals		
2009-10	SDSU (Asst. HC)	25-9	.735	11-5	.688	NCAA 1st Round; MW Tournament		
2010-11	SDSU (Asst. HC)	34-3	.919	14-2	.875	NCAA Sweet 16; MW RS, Tournament		
2011-12	SDSU (HCIW)	26-8	.765	10-4	.714	NCAA 2nd Round; MW RS		
2012-13	SDSU (HCIW)	23-11	.676	9-7	.563	NCAA 3rd Round		
2013-14	SDSU (HCIW)	31-5	.861	16-2	.889	NCAA Sweet 16; MW RS		
2014-15	SDSU (HCIW)	27-9	.750	14-4	.778	NCAA 3rd Round; MW Co-RS		
2015-16	SDSU (HCIW)	28-10	.737	16-2	.889	NIT Semifinals; MW RS		
2016-17	SDSU (HCIW)	19-14	.576	9-9	.500			
18 Seasons	as Asst. Coach	386-209	.648	168-114	.596	8 NCAAs, 13 Postseason Appearances		
2017-18	SDSU (HC)	22-11	.667	11-7	.611	NCAA 1st Round; MW Tournament		
2018-19	SDSU (HC)	21-13	.617	11-7	.611			
2019-20	SDSU (HC)	30-2	.966	17-1	.944	MW Regular Season (postseason canceled		
2020-21	SDSU (HC)	23-5	.821	14-3	.824	NCAA 1st Round, MW RS & Tourname		
2021-22	SDSU (HC)	23-9	.719	13-4	.765	NCAA 1st Round		
2022-23	SDSU (HC)	14-4	.778	5-1	.833			
5+ Season	as SDSU HC	133-44	.751	71-23	.755	3 NCAA, 4 MW Titles		
23+ Seaso	ns at SDSU	519-253	.672	239-137	.636	11 NCAAs, 16 Postseason Appearance		
		Ove	rall	Confe	erence			
		W-L	Pct.	W-L	Pct.	Postseason		
3320000	n Career Totals	752-351	.682	351-204	.632	19 NCAAs, 26 Postseason Appearance		



Points	
Season	12 vs. Saint Mary's (12/10/22)
Career	15 vs. Wyoming (1/30/21)
Rebound	s
Season	7 at Colorado State (1/18/23)
	7 vs. New Mexico (1/14/23)
	7 vs. Arkansas (11/23/22)
Career	13 vs. San Jose State (2/8/21)
<u>Assists</u>	
Season	2 vs. Nevada (1/10/23)
	2 vs. Kennesaw State (12/12/22)

### 2 vs. UC Irvine (11/29/22)

2 vs. Ohio State (11/21/22) 2 vs. Cal State Fullerton (11/7/22) 4 vs. UC San Diego (12/22/21) Career

**Quick Hits** 

As a Senior (2022-23 Season)

Stanford (11/15).

time in his career.

As a Junior (2021-22 Season)

his first MW Player of the Week honor.

range, and 22-of-40 (55.0 percent) from the line.

As a Sophomore (2020-21 Season)

his career to that point.

in a loss to BYU (12/18).

points and 10 rebounds.

(12/18)

Trending

As a Freshman (2019-20 Season)

•

five aames.

### **Field Goals**

Season	5 vs. New Mexico (1/14/23)
	5 vs. Saint Mary's (12/10/22)
	5 at Stanford (11/15/22)
Career	6 at Fresno State (2/19/22)
	6 vs. New Mexico (1/31/22)
	6 vs. UC San Diego (12/22/21)
	6 vs. Wyoming (1/30/21)

### iold Goals Attom

Season	9 vs. UC San Diego (12/20/22)
Career	12 vs. Texas Southern (11/5/19)
Three-F	Point Field Goals
Season	1 vs. Nevada (1/10/23)
	1 at Wyoming (1/7/23)
	1 vs. Saint Mary's (12/10/22)
	1 vs. UC Irvine (11/29/22)

_	1 vs. UC Irvine (11/29/22) 1 at Stanford (11/15/22)	
Career	3 vs. UC Irvine (11/27/20)	

### Three-Point FG Attempted Season 3 vs. Nevada (1/10/23) 3 vs. UC Irvine (11/29/22) 3 at Stanford (11/15/22) 7 vs. Texas Southern (11/5/19) Career

### Free Throws

Season	3 vs. Air Force (12/28/22)
	3 vs. UC San Diego (12/20/22)
	3 vs. Kennesaw State (12/12/22)
	3 vs. UC Irvine (11/29/22)
Career	6 vs. San Jose State (2/25/22)

### Free Throws Attempted

eason	6 vs. UC Irvine (11/29/22)
areer	6 vs. UC Irvine (11/29/22) 6 vs. San Jose State (2/25/22)
	6 vs. Colorado State (1/8/22)

### Steals

6

Season	3 vs. Nevada (1/10/23)
Career	3 vs. Nevada (1/10/23)
	3 at Colorado State (2/4/22)
	3 vs. Texas Southern (11/5/19)
DI I	

### **Blocked Shots**

1, 7x; last: at Colorado St. (1/18/23)
3 at Nevada (3/5/22)
3 vs. UC San Diego (12/22/21)

### Minutes Played

Season	35:16 vs. Arkansas (11/23/22)
Career	42:06 vs. Fresno State (3/3/22)

### INUNCON CADEED STATISTICS

JUIL	<u> v nuce</u>	<u>LAKEEK JI</u>	<u>AIISTICS</u>																
Year	G-GS	MinAvg.	FG-FGA	Pct.	3P-3PA	Pct.	FT-FTA	Pct.	OR	DR	Reb	Avg.	PF-D	AT	TO	BS	ST	Pts	Avg.
19-20	18-0	107-5.9	12-34	.353	4-18	.222	6-16	.375	12	18	30	1.7	12-0	4	8	1	5	34	1.9
20-21	24-0	321-13.4	33-73	.452	7-21	.333	22-40	.550	25	61	86	3.6	26-1	16	12	13	6	95	4.0
21-22	32-32	762-23.8	88-159	.553	6-33	.182	47-73	.644	43	101	144	4.5	39-0	32	37	20	21	229	7.2
<u>22-23</u>	18-18	363-20.2	50-93	.538	5-22	.227	24-41	.585	26	49	75	4.2	28-1	13	15	6	10	129	7.2
TOTAL	92-50	1,553-16.9	183-359	.510	22-94	.234	99-170	.582	106	229	335	3.6	105-2	65	72	40	42	487	5.3
TOTAL	92-50	1,553-16.9	183-359	.510	22-94	.234	99-170	.582	106	229	335	3.6	105-2	65	72	40	42	487	



The prototypical Aztec wing with strength, speed and the ability to play above and finish at the rim.

Recorded his first double-digit scoring game of the season and 13th of his career, 11 points, at

Totaled 10 points vs. Arkansas in a season-high 35 minutes and has shot .500+ FG% in the last

In the 30 career games in which he has grabbed multiple offensive boards, SDSU is 23-7.

• Has a 74-18 record games in which he has appeared in his college career.

Tallied 10 points vs. UC Irvine, his second consecutive game with 10 points. Season-high 12 points vs. SMC (12/10), where he knocked down a season-best 5 FGs. Scored in double figures in back-to-back games (vs. Nevada and New Mexico) for the seventh

A starter in all 32 games after coming off the bench in the first 42 of his career. Averaged 7.2 points, 4.5 rebounds & 1.0 assists in 23.8 minutes per game.

Second double double (14 points, 10 rebounds) came against New Mexico (1/31).

Appeared in 18 games, all off the bench, averaging 1.9 points and 1.7 rebounds.

Appeared in the first five games of the season, the longest streak of the year for him. Launched a season-high 12 shots, including seven three pointers against Texas Southern. Committed more than one turnover in only 1-of-18 games in which he played.

Twice, against Texas Southern and at New Mexico, hit a season-best three field goals.

Reached double figure scoring 10 times after achieving the mark twice in his first two seasons. Recorded his first double double (10 points & 11 rebounds) vs. UNLV (1/1) and in doing so collected

Played double digit minutes in 18-of-24 contests, with a career-high 22 vs. Wyoming (1/30).

In his first 22 career games, went 22-0, at the time the third longest streak in the nation, snapped

## • KESHAD JOHNSON (KEY-shawd)

### FORWARD • 6-7 • 225 • SENIOR - 3L OAKLAND, CALIF. (SAN LEANDRO HIGH)

### 2021-22 Mountain West Player of the Week (Jan. 3)

### 2022-23 GAME-BY-GAME STATISTICS

Opponent	GS	MP	FG	3FG	FT	O-D-R	PF	TP	A	то	s	B
CAL STATE FULLERTON	*	17	1-4	0-1	2-4	0-3-3	1	4	2	1	0	0
BRIGHAM YOUNG	*	7	2-3	0-0	0-0	1-1-2	2	4	0	0	0	0
at Stanford	*	24	5-8	1-3	0-1	0-2-2	0	11	0	1	1	0
vs. Ohio State	*	22	2-4	0-1	2-3	1-4-5	ĩ	6	2	0	0	Ō
vs. Arizona	*	16	3-6	0-0	2-3	4-1-5	2	8	0	1	0	0
vs. Arkansas	*	35	4-6	0-1	2-3	1-6-7	5	10	1	1	0	1
UC IRVINE	*	26	3-5	1-3	3-6	1-3-4	3	10	1	2	1	1
OCCIDENTAL	*	15	3-3	0-0	0-0	4-1-5	1	6	1	1	0	1
TROY	*	14	0-3	0-2	0-0	0-2-2	0	0	0	2	0	0
vs. Saint Marv's	*	20	5-6	1-2	1.1	1-3-4	0	12	0	0	1	0
KENNESAW STATE	*	20	2-2	0-0	3-4	3-3-6	1	7	2	0	0	0
UC SAN DIEGO	*	20	3-9	0-2	3-4	3-2-5	2	9	0	1	1	1
AIR FORCE	*	24	3-6	0-1	3-5	2-3-5	2	9	1	1	1	1
at UNLV	*	12	0-2	0-1	0-0	0-1-1	3	0	0	4	0	0
at Wyoming	*	17	3-8	1-2	0-0	0-2-2	2	7	0	0	0	0
NEVÁDA	*	26	4-8	1-3	2-2	0-3-3	1	11	2	0	3	1
NEW MEXICO	*	28	5-6	0-0	0-4	1-6-7	2	10	1	0	2	0
at Colorado State	*	16	2-4	0-0	1-1	4-3-7	0	5	0	0	0	1
at Air Force												
UTAH STATE												
SAN JOSE STATE												
at Nevada												
BOISE STATE												
at Utah State												
UNLV												
at Fresno State												
COLORADO STATE												
at New Mexico												
at Boise State												
WYOMING												

### Appeared in the last 17 games of the season, the longest streak of consecutive games played in MISCELLANEOUS STATS/SAN DIEGO STATE RECORD

2022-2	23 Season		Career	
Category	Games	SDSU W/L	Games	SDSU W/L
Double-Figure Scoring	6	3-3	18	15-3
15-Point Games	0	0-0	1	1-0
Double-Figure Rebounding	0	0-0	4	4-0
Dobuble Doubles	0	0-0	2	2-0
Led SDSU in Scoring	0	0-0	1	1-0
Led SDSU in Rebounding	4	2-2	14	10-4
Led SDSU in Assists	0	0-0	2	2-0
Multiple Steals	2	1-1	10	8-2
One Turnover or Less	15	11.4	75	60-15

onsecutive Games	Current	Long
onsecutive Games Played	67	67*
coring A Point	4	21
coring in Double Digits	-	3
Ine Turnover or Less	4	27

In his career, when he grabs at least 4 rebounds in a game the Aztecs are 34-9, and he averages
7.6 points, 5.9 rebounds and 1.0 assists in those games.

Shot 50.0 percent or better from the floor in 13 of the final 14 regular season games of the 2021-22 season and in 28 of his last 37 overall and SDSU is 27-10 in those games. •

<u>S</u>

- In the last nine games is averaging 7.8 pts., on 52.9 percent shooting, is grabbing 4.4 rebounds and the Aztecs are 7-2.
  - Has one or fewer turnovers in 75 career games and in those games San Diego State has a 60-15 record.
  - His 67 consecutive games played for SDSU rank No. 2 on the team among active players (No. 1 Nathan Mensah, 78 games).
- As starter in the last 50 games (37-13) after coming off the bench in his first 42 games (37-5) as an Aztec.
- In Mountain West road contests in the last two seasons is avergaing 6.9 points on 50.0 percent shooting (31-of-62) from the floor, is grabing 4.7 boards and SDSU is 8-3.
- In five career games against Air Force, is shooting 55.6 percent (10-of-18) from the floor and pulling down 4.4 rebounds while dishing out 1.8 assists and has never lost to the Falcons

Made his collegiate debut against Texas Southern on Nov. 5, 2019, recording season-highs of seven Played at least 12 minutes in a contest three times, with a season-high 21 vs. San Diego Christian

### Appeared in 24 games, all off the bench, averaging 4.0 points and 3.6 rebounds. Shot 33-of-73 (45.2 percent) from the floor, including 7-of-21 (33.3 percent) from three-point

l	Points									
l	Season	20 vs. Occidental (12/2/22)								
l	Career	20 vs. Occidental (12/2/22)								
	Rebounds									
l	Season	5 vs. Ohio State (11/21/22)								

7 at UNLV (1/1/22) Career

### Assists

3 at Wyoming (1/7/23) Season 5 vs. San Jose State (2/8/21) Career 5 at Air Force (1/22/21)

### **Field Goals**

7 vs. Occidental (12/2/22) Season Career 7 vs. Occidental (12/2/22)

### **Field Goals Attempted**

11 vs. Occidental (12/2/22) Season 11 vs. Occidental (12/2/22) Career

**Three-Point Field Goals** 

6 vs. Occidental (12/2/22) Season 6 vs. Occidental (12/2/22) Career

### Three-Point FG Attempted

9 vs. Occidental (12/2/22) Season Career 9 vs. Occidental (12/2/22)

### **Free Throws**

3 vs. Cal State Fullerton (11/7/22) Season Career 6 vs. Pepperdine (12/6/20)

### **Free Throws Attempted**

Season	4 at UNLV (12/31/22)
Career	8 - 2x; last: vs. Colorado St. (3/11/22)

### Steals

2 vs. Troy (12/5/22) Season 3 vs. Jackson State (11/27/18) Career

### **Blocked Shots**

1 at New Mexico (2/5/19) Career

### **Minutes Played**

Season	28:52 at Wyoming (1/7/23)
Career	38:06 at UNLV (1/1/22)

### IN THE SDSU RECORD BOOK

### CAREER **Conference Victories**

- No. 1 56 Victories No. 4 - 103 **3-Point Field Goal Percentage** No. 5 - .3955 Games No. 4 - 134 **3-Point Field Goals**
- No. 15 125 **3-Point Field Goal Attempts**

No. 18 - 316

### SINGLE SEASON

**3-Point Field Goal Percentage** No. 19 - .4042 (2021-22)

### CEIVA CAREER CTATICTICS

SEIKO CAREER STATISTICS																			
Year	G-GS	MinAvg.	FG-FGA	Pct.	3P-3PA	Pct.	FT-FTA	Pct.	OR	DR	Reb	Avg.	PF-D	AT	TO	BS	ST	Pts	Avg.
18-19	32-0	389-12.2	17-40	.425	14-33	.424	21-28	.750	3	28	31	1.0	27-0	20	19	1	9	69	2.2
19-20	29-0	359-12.4	28-65	.431	20-54	.370	7-9	.778	4	26	30	1.0	27-0	16	10	0	10	83	2.9
20-21	27-7	542-20.1	34-98	.347	27-82	.329	18-23	.783	6	48	54	2.0	39-0	37	19	0	15	113	4.2
21-22	29-7	681-23.5	50-121	.413	38-94	.404	15-22	.682	7	50	57	2.0	29-0	27	24	0	15	153	5.3
22-23	17-0	338-19.9	33-66	.500	26-53	.491	15-20	.750	6	24	30	1.8	18-0	11	12	0	8	107	6.3
TOTAL	134-14	2,309-17.2	162-390	.415	125-316	.396	76-102	.745	26	176	202	1.5	140-0	111	84	1	57	525	3.9



## $2 \bullet ADAM SEIKO (SAY-ko)$

### GUARD • 6-3 • 210 • SENIOR - 4L BOSTON, MASS. (SIERRA CANYON HIGH (CALIF.))

Utilizing the extra year of eligibility offered by the NCAA due to the COVID-19 pandemic.

Reached double-digit scoring six times and the Aztecs were 6-0 in those games, tripling his career

One of two players in the Mountain West to have at least 76 percent of his total field goals coming

Appeared in 29 games off the bench, including a career-high 23 straight from Nov. 22-to-Feb. 22.

Made his collegiate debut vs. Arkansas-Pine Bluff on Nov. 6, 2018, scoring two points in 11 minutes.

Scored 13 points off the bench in the 3 games (most points off the bench for SDSU) at the Maui Jim

For his career, he averages 0.6 turnovers per game & has a 1.32:1 assist-to-turnover ratio.

Has 32 career games with multiple 3-pointers & the Aztecs are 27-5 in those games and have won 20 of the last 22.

Has at least one 3-pointer in 13-of-17 appearances this season and multiple threes in seven of those 12 games.

San Diego State is 59-14 (.808) in games in which Seiko has at least one 3-pointer and is 55-12 (.821) when he shoots at least 40.0 percent from the field.

One of six players in program history to earn 100-career victories (103) and can set the program record if SDSU wins seven more games by the end of the season.

One of four Aztecs, since 1999-00, to record multiple seasons of shooting at least 41.0 percent from both the field and beyond the 3-point line with a minimum of 25 3-point attempts

Reached double figures for the thrid time in the season w/ 13 vs. New Mexico (1/14).

Made seven starts in 29 total appearances, playing a career-high 23.5 minutes per game.

• Appeared in 27 games and earned the first start of his career vs. Colorado State (1/2).

A team high 71.4 percent of his field goals were from the bonus distance (20-of-28).

Maui Invitational (MJMI), including going 3-for-5 (.600) from three-point range.

### 2022-23 GAME-BY-GAME STATISTICS

	Utilizing the extra year of eligibility offered by the NCAA due to the COVID-19 pandemic.												
	His calling card is "3 and D" 3-pointers and defense.	Opponent	GS	MP	FG	3FG	FT	O-D-R	PF	TP	A T	<u> </u>	В
	Made 10 consecutive 3-pointers over the course of three games (from Cal State Fullerton	CAL STATE FULLERTON		16	1-1	1-1	3-3	0-1-1	2	6	1	0 0	0
		BRIGHAM YOUNG		16	0-1	0-1	0-0	1-1-2	3	0	1	00	0
	(12/22/21) to UC San Diego (12/28/21). Was the only player to reach double-digit consecutive	at Stanford		22	2-3			1-2-3	1	8	1	10	0
	made 3-pointers in 2021-22 and the first to do it since Kyle Guy (Virginia) made 11 in a row in	<u>vs. Ohio State</u>		22	5-6	2-3	2-2	0-5-5		14	0	0	0
	the 2018-19 season.	<u>vs. Arizona</u> vs. Arkansas		16	<u>1-2</u> 0-1	<u>0-1</u> 0-1	<u>0-0</u> 2-2	0-1-1 0-2-2	1	2	1	<u>0 1</u> 2 1	0
	125-of-162 career buckets (77.2 percent) have been from distance and 316-of-390 shots (81.0)	UC IRVINE		10	2-4	1-3		0-2-2		4	1	<u>J I</u> 0 1	0
		OCCIDENTAL		18	7-11			1-0-1	0	20	1	0 0	0
	percent) have come from beyond the three-point line & is one of 12 active players in Division I to	TROY		19	1-6	1-5		1-1-2	0	3	0	0 2	0
	have made at least 77.0 percent of his buckets from the bonus distance (minimum 125 3-pointers).	vs. Saint Marv's		16	0-2	0-2		0-1-1	2	0	0	<u> </u>	0
	Competed for the Ugandan National Team in AfroBasket 2021 & in 5 games, averaged 13.0 points	KENNESAW STATE		INJ									
	(.488 FG%, .469 3FG% & 1.000 FT%), 3.4 rebounds, 2.5 assists & 1.2 steals.	UC SAN DIEGO		17	2-6	2-5	0-0	0-2-2	1	6	0	0 0	0
		AIR FORCE		25	3-7	3-5	0-0	1-3-4	1	9	0	11	0
	His 4-of-4 shooting from beyond the arc vs. Saint Mary's (12/17/21) marks the ninth time in the	at UNLV		20	1-2	1-2	1-4	0-0-0	0	4	0	0 0	0
	Dutcher/Fisher era that an SDSU player has been perfect from three-point range, minimum four	at Wyoming		29	2-3	2-3	0-0	0-2-2	3	6	3	21	0
	attempts, in a game.	NEVADA		20	1-1	1-1	2-2	0-1-1	0	5	1	20	0
	Has been part of more wins (56) in MW games than any player in conference history.	NEW MEXICO		21	4-6	3-5		1-2-3	1	13	1	11	0
	ing been built of more wins (50) in ww guines mun any prayer in conference instory.	at Colorado State		23	1-4	1-3	0-0	0-0-0	3	3	0	00	0
		at Air Force											
٩s	a Senior in 2022-23	UTAH STATE											
	Totaled a then season-best 8 points, including his first game of the year with multiple triples, at	SAN JOSE STATE											
		at Nevada											
	Stanford (11/15).	BOISE STATE at Utah State											
	Equaled a then career-high with 14 points vs. Ohio State (11/21).	al ulan siale UNLV											
	Shot 66.7 percent (6-of-9) from the floor, 40.0 percent (2-of-5) from distance, w/ 8 rebs at 2022	at Fresno State											
	Maui Invitational.	COLORADO STATE											_
		at New Mexico											
	Scored a career-high 20 points and shot 66.7 percent (6-of-9) from bonus distance in just 18	at Boise State											
	minutes of action vs. Occidental (12/2).	WYOMING											
	Posted double figures for the thrid time in the source $u/12$ vs. New Mexico $(1/14)$												

### MISCELLANEOUS STATS/SAN DIEGO STATE RECORD

2022-2	23 Season Games	SDSU W/L	Career Games	SDSU W/L
Double-Figure Scoring	3	2-1	12	10-2
15-Point Games	1	1-0	1	1-0
Led SDSU in Scoring	1	1-0	2	2-0
Led SDSU in Rebounding	1	1-0	2	2-0
Led SDSU in Assists	1	1-0	4	3-1
Multiple Steals	1	1-0	10	9-1
One Turnover or Less	14	11-3	114	89-25

Consecutive Games	Current	Long
Consecutive Games Played	36	36*
Scoring A Point	7	26
One Turnover or Less	2	22
At Least One Three-Pointer	7	7*
* - Denotes an active streak		



**Quick Hits** 

As a Senior in 2021-22

As a Junior in 2020-21

As a Sophomore in 2019-20

As a Redshirt Freshman in 2018-19

(also: Al Faux, John Sharper & Jordan Schakel).

On pace for the finest shooting season of his career.

٠

.

٠

.

.

**Trending** 

total of double digit games (from 3 to 9).

from beyond the arc (minimum: 50 field goals).

Set career-highs with 14 pts and five assists at Air Force (1/22).

.

Season	19 vs. Kennesaw State (12/12/22)
Career	20 at Wright State (3/3/22)*
	20 vs. Cleveland State (2/26/22)*
	20 at Northern Kentucky (2/4/22)

### Rebounds

6 vs. UC San Diego (12/20/22) Season Career 12 at West Virginia (11/9/21)\* 12 at Milwaukee (2/20/21)\* 12 vs. Cleveland State (2/5/21)\*

### Assists

2 vs. Brigham Young (11/11/22) Season 2 vs. Cal State Fullerton (11/7/22) Career 4 at Robert Morris (2/11/22)\* 4 vs. Michigan Dearborn (1/24/22)\* 4 vs. Ohio Christian (1/7/22)\* 4 vs. Cleveland State (3/9/21)\* 4 vs. Northern Kentucky (3/8/21)\*

### **Field Goals**

Season	8 vs. Kennesaw State (12/12/22)
Career	8 vs. Kennesaw State (12/12/22)

### **Field Goals Attempted**

13 vs. Kennesaw State (12/12/22) Season 14 vs. Purdue Fort Wayne (2/24/22) Career 14 at Northern Kentucky (2/4/22)\*

### **Three-Point Field Goals**

4 vs. Occidental (12/2/22) Season 5 vs. Wright State (2/18/22)\* Career

### Three-Point FG Attempted

Season	9 vs. Occidental (12/2/22)
Career	10 vs. IUPUI (3/1/22)*

### **Free Throws**

Season	7 vs. Brigham Young (11/11/22)
Career	11 at Robert Morris (2/13/21)*

### Free Throws Attempted

8 vs. Brigham Young (11/11/22) Season 15 at Robert Morris (2/13/21)\* Career **Steals** 3 at Colorado State (1/18/23) Season 3 vs. Brigham Young (11/11/22) Career 4 vs IIIPIII (3/1/22)\* 4 vs. Purdue Fort Wayne (2/24/22)\* 4 vs. Northern Kentucky (2/20/22)\* 4 vs. Michigan Dearborn (1/24/22)\* 4 vs. Youngstown State (3/2/21)\* 4 at Robert Morris (2/13/21)\* 4 vs. Detroit (2/23/21)\*

### **Blocked Shots**

Season	2 vs. UC San Diego (12/20/22)
Career	2 vs. UC San Diego (12/20/22)
	2 vs. Cleveland State (3/9/21)*
	2 at Milwaukee (2/20/21)*
	2 vs. Youngstown State (1/16/21)*
	2 vs. Wright State (1/2/21)*

### **Minutes Played**

29:45 at Colorado State (1/18/23) Season 48 at Milwaukee (2/20/21)\* Career

\* - at Oakland

A starter in each of his 30 appearances.

and 11 rebounds at Bowling Green (12/7).

in free-throw percentage, No. 285 in free throws, No. 314 in minutes

**Quick Hits** 

•

.

•

## • MICAH PARRISH (MIKE-uh)

### $GUARD/FORWARD \bullet 6-6 \bullet 200 \bullet JUNIOR - TR$ ROCHESTER. MICH. (RIVER ROUGE HIGH/OAKLAND UNIVERSITY)

2021-22 Horizon League All-Defensive Team 2020-21

Horizon League All-Freshman Team, Three-Time Horizon League Freshman of the Week

	2022-23 GAME-BY-GAME STATISTICS											
<ul> <li>First name pronounced MIKE-uh.</li> </ul>												-
• A wing who can score from all three levels, plays Aztec-level defense and is an accomplished re-	Opponent	GS	MP	FG	3FG		0-D-R	PF	TP	<u>A TO</u>	<u>v s</u>	B
bounder.	CAL STATE FULLERTON		21	1-3		2-2	0-0-0		5	2	11	0
	BRIGHAM YOUNG		19	0-3	0-2		0-2-2	0	_/	2	1 3	0
<ul> <li>A starter in his last 57 appearances at Oakland.</li> </ul>	at Stanford		18	3-7	2-5		0-2-2	4	9	<u> </u>	<u>U</u> 0	0
	vs. Ohio State		23	6-8	3-5		0-5-5		15		<u>v 0</u>	0
<u>As a Junior (2022-23 Season)</u>	vs. Arizona		25	<u>4-7</u> 0-4	2-5	2-2	0-4-4	2	10	0	<u>2  </u>	0
	<u>vs. Arkansas</u> UC IRVINE		28	<u>0-4</u> 3-7	<u>0-4</u> 2-3		<u>0-1-1</u> 2-3-5	1		0	<u>2  </u> 2 1	<u> </u>
<u>MW Rankings:</u> No. 15 in steals	OCCIDENTAL	*	25			0-1	0-2-2		14	0	2 1	0
<ul> <li>Debuted as an Aztec vs. Cal State Fullerton (11/7) and finished with 5 points, two assists and a</li> </ul>	TROY		14	0-4	<u>4-9</u> 0-2		0-2-2	1	_ <u>14</u>	0	2 1	<u> </u>
steal in just shy of 21 minutes.	vs. Saint Mary's		14	1-4		1-2	0-2-2	1		0	<u> </u>	0
<ul> <li>Scored 9 points at Stanford (11/15), where he knocked down multiple threes for the first time as</li> </ul>	<u>vs. Saint Mary s</u> KENNESAW STATE			8-13		0-1	0-1-1		19	0	<u>1 U</u> 0 2	0
	UC SAN DIEGO		20	2-6		0-0	2-4-6	- 4	5	0	<u>J</u> 1	2
an Aztec, and for the 19th time in his collegiate career.	AIR FORCE		12	1-3		3-3	0-1-1	2	6	0	2 0	<u>_</u>
<ul> <li>Has a sthen eason-best 15 pts. vs. Ohio State (11/21) on 6-of-8 FG (75.0 percent), the eighth</li> </ul>	at UNLV		18	2-5		0-0	2-3-5	1	4	1	2 2	1
time he has shot at least 75 percent with a minimum of four FGA & the first as an Aztec.	at Wyomina		24	2-3		0-0	0-4-4	4	5	1	2 1	1
• Hit the game-winner against UC Irvine (11/29) when he drained a 3-pointer from the corner with	NEVADA		15	1-6		1-2	1-3-4	2	3	1	20	1
	NEW MEXICO		20	3-8	0-4	3-4	2-2-4	1	9	0	1 0	0
2 seconds left, putting the Aztecs up 71-69 to seal the win.	at Colorado State		30	5-5	3-3	2-3	3-2-5	2	15	0	23	0
• In his first start as an Aztec, reached double figure scoring, 14 pts vs. Occidental (12/2), for the	at Air Force											
third time in the last five games.	UTAH STATE						-					
<ul> <li>Set season-best in points (19), field goals (8) and matched a season-high with 13 field goal</li> </ul>	SAN JOSE STATE											
	at Nevada											
attempts (13) vs. Kennesaw State (12/12).	BOISE STATE											
	<u>at Utah State</u>											
As a Sophomore at Oakland (2021-22 Season)	UNLV											
	at Fresno State											
<u>Horizon League Rankings:</u> No. 6 in steals per game, No. 7 in free-throw percentage, No. 8 in steals,	COLORADO STATE											
No. 8 in minutes per game, No. 9 in free throws, No. 15 in minutes	at New Mexico											
NCAA Rankings: No. 105 in steals per game, No. 115 in steals, No. 122 in minutes per game, No. 154	at Boise State											
in fact the manufacture is the state per game, no. 171 in states in the states	WYOMING											

### MISCELLANEOUS STATS/SAN DIEGO STATE & OAKLAND RECORD

2022-	23 Season			
Category	Games	W/L	Games	SDSU/OAK W/L
Double-Figure Scoring	5	4-1	38	21-17
15-Point Games	3	3-0	19	10-9
10-Rebound Games	0	0-0	5	0-5
Double Doubles	0	0-0	4	0-4
Led TEAM in Scoring	1	1-0	5	4-1
Led TEAM in Rebounding	1	1-0	13	3-10
Led TEAM in Assists	0	0-0	3	2-1
Multiple Three-Pointers	7	6-1	25	15-10
One Turnover or Less	7	5-2	40	20-20

Consecutive Games	Current	Long
Consecutive Games Played	37	37*
Scoring A Point	9	58
One Turnover or Less	2	5
* - Denotes an active streak		

### As a Freshman at Oakland (2020-21 Season)

Horizon League Rankings: No. 1 in steals, No. 3 in steals per game, No. 9 in minutes, No. 10 in offensive rebounds, No. 11 in rebounds, No. 14 in double doubles NCAA Rankings: No. 34 in steals, No. 82 in steals per game, No. 137 in offensive rebounds, No. 186 in rebounds, No. 212 in minutes, No. 333 in double doubles Made his college debut at Xavier (11/25) grabbing eight rebounds, dishing out an assist and having three steals with two points.

- Among 29 appearances, earned a starting assignment in each of the last 27 games.
- Shot over 40.0 percent in 21 games, over 50.0 percent in 19, over 60.0 percent in 15 and 70.0 percent or higher in nine.
- Reached double figure scoring in 14 games, including a season-high 18 points on two occasions: at Detroit (12/26) and at Robert Morris (2/13). •

### Trending

•

- In his last seight games, is averaging 8.3 pts on .480 shooting (24-of-50), 3.9 rebounds and 1.1 steals.
- In seven games as an Aztec, in which he's hit multiple 3-pointers, the team is 6-1 and he is averaging 13.0 points & 3.6 rebounds. •
  - In four true road games this year, is averaging 8.3 pts on 57.1 percent shooting (12-of-21), including 46.2 percent from the bonus distance (6-of-13).
- In eight games this season in which he as grabbed at least four rebounds, the Aztecs are 7-2. •
  - In 10 home games this season, is averaging 7.7 points, 2.8 rebounds and 0.5 assists & 50.0 percent of his buckets (12-of-24) are from the bonus distance.

### DADDICH CADEED CTATICTICS

<u>rakr</u>	<u>ири с</u>	<u>AKEEK JIA</u>															* - at	Oakland	
Year	G-GS	MinAvg.	FG-FGA	Pct.	3P-3PA	Pct.	FT-FTA	Pct.	OR	DR	Reb	Avg.	PF-D	AT	TO	BS	ST	Pts	Avg.
20-21*	29-27	842-29.0	93-169	.550	15-43	.349	53-75	.707	69	98	167	5.8	79-3	33	32	15	50	254	8.8
21-22*	30-30	1030-34.3	114-259	.440	47-133	.353	88-110	.800	50	129	179	6.0	74-3	43	56	7	51	363	12.1
<u>22-23</u>	18-1	382-21.2	47-108	.435	24-65	.369	23-32	.719	12	43	55	3.1	30-0	9	25	5	18	141	7.8
TOTAL	77-58	2,247-29.2	254-536	.474	86-241	.357	164-217	.756	131	270	401	5.2	181-6	85	113	27	119	758	9.8

His 179 rebounds were the second most on the sauad.	nt Games
10 Pa	ound Games
	Doubles
(11/9) and 11 each at Bowling Green (12/7) and at Wright State (2/5).	
Grabbed at least five boards in 20 games and the Golden Grizzlies were 14-6 in those contests.	AM in Scoring
No. 3 among Goldon Grizzlios in stords (51) and accists (73)	AM in Rebounding

### No. 3 among Golden Grizzlies in steals (51) and assists (43).

- Among 13 games with multiple assists, Oakland was 11-2 in those contests.
- His 1.15:1 steal to turnover ratio, would have ranked No. 2 on the 2021-22 Aztecs.
- Would have been the fourth player in the MW in 2021-22 to have scored 363 points, dished out 43 assists, and totaled 51 steals. Add in his 179 rebounds and he is one of two and the only one who will compete in the Mountain West in 2022-23.

Reached double figure scoring in 19 games, including three times reaching a career high 20

Recorded two doubles 10 points and 12 rebounds at West Virginia (11/9) and 15 points

points at Northern Kentucky (2/4), Cleveland State (2/26) and at Wright State (3/3).

Shot at least 40.0 percent in 17 contests and 50.0 percent or better in 12 games.

 In games in which he had multiple steals, Oakland was 12-5, and he averaged 2.6 thefts per outina.

Dointe	
POINTS	

3 vs. Occidental (12/2/22) Season 3 vs. Occidental (12/2/22) Career

### Rebounds Season

2 vs. Occidental (12/2/22) 2 vs. Occidental (12/2/22) Career

### Assists

2 vs. Kennesaw State (12/12/22) Season 2 vs. Kennesaw State (12/12/22) Career

### **Field Goals**

1 vs. Occidental (12/2/22) Season Career 1 vs. Occidental (12/2/22) 1 vs. New Mexico (1/31/22) 1 vs. UNLV (1/24/22) 1 vs. San Jose State (2/8/21) 1 vs. Wyoming (1/28/21) 1 vs. Texas Southern (11/5/19)

### Field Goals Attempted

4 vs. Occidental (12/2/22) Season 4 vs. Occidental (12/2/22) Career

### Three-Point Field Goals

1 vs. Occidental (12/2/22) Season Career 1 vs. Occidental (12/2/22)

### Three-Point FG Attempted

2 vs. Occidental (12/2/22) Season 2 vs. Occidental (12/2/22) Career

### Free Throws

Season 1 vs. Cal Poly (12/28/19) Career

### Free Throws Attempted

Season Career 2 vs. Cal Poly (12/28/19)

### Storly 1

1 vs. Occidental (12/2/22)
1 vs. Occidental (12/2/22)
1 vs. UNLV (1/24/22)
1 vs. San Jose State (2/8/21)
1 vs. Wyoming (1/30/21)
1 at Air Force (1/22/21)
1 vs. Texas Southern (11/5/19)

### **Blocked Shots**

Season

Career

### **Minutes Played**

Season	11:13 vs. Occidental (12/2/22)
Career	11:13 vs. Occidental (12/2/22)

## JARED BARNETT

### **GUARD** • 6-1 • 155 • SENIOR - SQ PLAYA VISTA, CALIF. (WESTCHESTER HIGH)

### Quick Hits

A non-scholarship player who has appeared in 29 games (28-1) in his three seasons as an Aztec.

### As A Senior (2022-23 Season)

• Had a rebound and an assist, both matching a career-high, vs. Cal State Fullerton (11/7).

4

- Sank a 3-pointer and grabbed two rebounds in a career-high 11 minutes vs. Occidental (12/2). •
- Dished out a career-high two assists vs. Kennesaw State (12/12). •

### As A Junior (2021-22 Season)

- Made eight appearances all off the bench, with his season debut coming vs. Georgetown (11/25). •
- Saw a career-high 18 minutes of action, including a season-high 3:13 vs. New Mexico (1/31). •
- Scored buckets against UNLV (1/24) and New Mexico (1/31) matching a career high.
- Snatched his first offensive board vs. UNLV (1/24) and had a defensive rebound vs. Colorado State (1/8).
- Lone assists came vs. New Mexico (1/31) and had a steal vs. UNLV (1/34). .

### As A Sophomore (2020-21 Season)

- Made his season debut vs. UC Irvine (11/27) and grabbed his first collegiate rebound.
- In a season-high 3:44 of action vs. St. Katherine (12/2) picked up his first assist and attempted his first shot of the season.
- Grabbed his first steal of the year at Air Force (1/22).
- Sank his first bucket of the season vs. Wyoming (1/28).
- . Had an assist & a steal vs. Wyoming (1/30).
- Scored his second bucket of the year vs. San Jose State (2/8) and added a steal and rebound in the game.
- Totaled one assist vs. Syracuse in the NCAA Tournament (3/19).

### As A Freshman (2019-20 Season)

- Made his collegiate debut vs. Texas Southern (11/5).
- Averaged 0.3 points, 0.2 assists, 0.1 steals in 1.6 minutes per game. .
- Went 1-of-6 from the floor (16.7 percent) and 1-of-2 from the free throw line (50.0 percent).
- Bucket came vs. Texas Southern where he also picked up his steal.
- Free throw was hit against Cal Poly (12/28), where he also recorded his first collegiate assist. .
- Second assist came versus New Mexico (2/11).

### **High School**

.

- A 2019 graduate of Westchester High School in Los Angeles, Calif.
- Earned second-team All-Western League honors as a senior after averaging 13.0 points, 6.0 assists and 3.0 rebounds per game.
- Helped guide the Comets to a 24-5 record and a berth in the Los Angeles City Section finals in 2018-19.
- Was named to the academic honor roll in each of his four years.
- Also competed in track and field.

### 2020-21 Mountain West Scholar-Athlete, Academic All-Mountain West

	2022-23	GAM	E-BY-	GAN	ie stat	ISTI	CS				
Opponent	GS MP	FG	3FG	FT	O-D-R	PF	TP	A	TO	s	B
CAL STATE FULLERTON	4	0-0	0-0	0-0	0-1-1	0	0	1	2	0	0
BRIGHAM YOUNG	DNP										
at Stanford	DNP										
<u>vs. Ohio State</u>	DNP										
vs. Arizona	DNP										_
<u>vs. Arkansas</u>	DNP										_
UC IRVINE	DNP										
OCCIDENTAL	11	1-4	1-2	0-0	1-1-2	1	3	0	1	1	0
TROY	DNP										
<u>vs. Saint Mary's</u>	DNP										
KENNESAW STATE	5	0-1	0-0	0-0	0-0-0	1	0	2	1	0	0
UC SAN DIEGO	DNP										
AIR FORCE	DNP										_
at UNLV	INJ										
at Wyoming	INJ										
NEVADA	INJ										
NEW MEXICO	INJ										
at Colorado State	DNP										_
at Air Force											
UTAH STATE											
SAN JOSE STATE											
<u>at Nevada</u>											
BOISE STATE											_
<u>at Utah State</u>											
UNLV											
at Fresno State											_
COLORADO STATE											
at New Mexico											_
at Boise State											
WYOMING											

### MISCELLANEOUS STATS/SAN DIEGO STATE RECORD

2022-	23 Season		Career			
Category	Games	SDSU W/L	Games	SDSU W/L		
Double-Figure Scoring	0	0-0	0	0-0		
15-Point Games	0	0-0	0	0-0		
Led SDSU in Scoring	0	0-0	0	0-0		
Led SDSU in Rebounding	0	0-0	0	0-0		
Led SDSU in Assists	0	0-0	0	0-0		
Multiple Three-Pointers	0	0-0	0	0-0		
One Turnover or Less	2	2-0	28	27-1		

Consecutive Games	Current	Long
Consecutive Games Played	-	5
Without Fouling Out	29	29*
Scoring A Point	-	2
At Least One Three-Pointer	-	1
One Turnover or Less	2	26
* - Denotes an active streak		

RARNETT CAREER STATISTICS

PANT		ANELN JIP																	
Year	G-GS	MinAvg.	FG-FGA	Pct.	3P-3PA	Pct.	FT-FTA	Pct.	OR	DR	Reb	Avg.	PF-D	AT	TO	BS	ST	Pts	Avg.
19-20	10-0	16-1.6	1-6	.167	0-1	.000	1-2	.500	0	0	0	0.0	5-0	2	2	0	1	3	0.3
20-21	8-0	17-2.1	2-3	.667	0-0	.000	0-0	.000	0	2	2	0.3	1-0	4	3	0	3	4	0.5
21-22	8-0	18-2.3	2-4	.500	0-0	.000	0-0	.000	1	1	2	0.3	0-0	1	1	0	1	4	0.5
22-23	3-0	20-6.7	1-5	.200	1-2	.500	0-0	.000	1	2	3	1.0	2-0	3	4	0	1	3	1.0
TOTAL	29-0	71-2.4	6-18	.333	1-3	.333	1-2	.500	2	5	7	0.2	8-0	10	10	0	6	14	0.5

- . Saw a season-high four minutes of floor time against San Diego Christian (12/18).
- Appeared in a season-high three consecutive games, from 12/18 (vs. San Diego Christian) to . 12/28 (vs. Cal Poly).

Points	
Season	23 at Wyoming (1/7/23)
Career	23 at Wyoming (1/7/23)
Rebound	ls
Season	4 vs. Occidental (12/2/22)
	4 vs. UC Irvine (11/29/22)

Career	4 vs. UC Irvine (11/29/22) 6 vs. Creighton (3/17/22) 6 vs. New Mexico (1/31/22) 6 vs. Colorado State (1/8/22)

### Assists

Season	6 at Stanford (11/15/22)
	6 vs. Cal State Fullerton (11/7/22)
Career	6 at Stanford (11/15/22)
	6 vs. Cal State Fullerton (11/7/22)
	6 vs. Wyoming (1/28/21)

### Field Goals

Season 8 at Wyoming (1/7/23) Career 8 at Wyoming (1/7/23)

### Field Goals Attempted

 Season
 15 at Wyoming (1/7/23)

 Career
 15 at Wyoming (1/7/23)

### Three-Point Field Goals

Season 5 at Wyoming (1/7/23) Career 5 at Wyoming (1/7/23)

### Three-Point FG Attempted

Season	11 at Wyoming (1/7/23)
Career	11 at Wyoming (1/7/23)

### Free Throws

Season 5 vs. Saint Mary's (12/10/22) Career 5 vs. Saint Mary's (12/10/22) 5 vs. UC Riverside (11/9/21) 5 vs. Nevada (3/12/21)

### Free Throws Attempted

Season Career	8 vs. Saint Mary's (12/10/22) 8 vs. Saint Mary's (12/10/22)
<b>Steals</b>	
Season	6 vs. Brigham Young (11/11/22)
Career	6 vs. Brigham Young (11/11/22)
Career	o vs. brighain toung (11/11/22
Blocked	Shots
-	

# Season 1 vs. UC Irvine (11/29/22) 1 at Stanford (11/15/22) Career 1 vs. UC Irvine (11/29/22) 1 at Stanford (11/15/22) 1 at Stanford (11/15/22) 1 at Utah State (1/26/22) 1 vs. Boise State (1/26/22) 1 vs. Colorado State (1/8/22) 1 vs. Long Beach State (11/30/21) 1 vs. Pepperdine (12/6/20)

### Minutes Played

<b>INUNUTES</b>	riayea
Season	33:51 at Colorado State (1/18/23)
Career	35:16 at San Jose State (2/9/22)



SDSU (Matt Mitchell & Nathan Mensah).

As a Junior (2022-23 Season) MW Rankings: No. 4 in steals

Wyoming on March 1, 2001).

eight made field goals.

MW Rankings: No. 2 in steals

As a Sophomore (2021-22 Season)

As A Freshman (2020-21 Season)

NCAA Rankings: No. 104 in steals per game, No. 191 in steals

• Led the team and was second in the Mountain West in steals (46).

Utah State on 1/16/21) for SDSU in the last 26 years.

Mitchell scored 17 points at Air Force on Feb. 21, 2018.

(Kyle Spain & Richie Williams in 2005-06).

before a wrist injury sidelined him for 40 days.

time this season.

six FG.

A physical guard who can score from all three levels and is an elite defender.

SDSU players, and the first since Deandre Moore vs. Wyoming on 3/1/01.

did it in the season opener vs. Cal State Fullerton (11/7).

NCAA Rankings: No. 76 in steals per game, No. 78 in steals

Was the only Aztec true freshman (2020-21) to start back-to-back games since Nathan Mensah

Is the 25th Aztec since the start of the 1999-00 season to finish a game with a 6:1 assists-to-turn-

over ratio (vs. Cal State Fullerton - 11/7/22) and if you include his 4 steals, he is one of two

Scored 11 pts vs. Cal State Fullerton (11/7) with three boards and a game-high 6 assists & 1
turnover and four steals. Since the start of the Dutcher/Fisher era (1999-00) he is just the second

Aztec to have four steals and a 6:1 assist-to-turnover ratio in a game (also Deandre Moore vs.

Back-to-back double digit scoring games for the first time this season, at Stanford (11/15) & vs. Ohio State (11/21), incl. a season-best 15 pts. vs. Ohio State, where he matched a career-high

• Set a career-high with 23 points at Wyoming (1/7) with a career-best five 3-pointers and overall

Recorded back-to-back double digit scoring games (at Wyoming & vs. Nevada) for the second

 In the first seven games, averaged 9.7 points on 45.8 percent shooting (22-of-48), 47.1 percent from distance (8-of-17) and 72.7 percent from the line (16-of-22), 2.1 rebounds and 2.0 assists,

Scored a career-best 16 points (6-of-6 FG & 3-of-3 3FG) vs. Georgetown in the semifinal of the

the field with at least six field goal attempts and at least three 3-point field goal attempts).

Paycom Wooden Legacy (the first SDSU player in 26 seasons to post a perfect night shooting from

Is the only player, regardless of class, to compile at least 13 points & five steals off the bench (at

Combine his 13 pts & 5 steals at Utah State & he is just the third San Diego State true freshman to have at least that many points and steals in a game since the start of the 1996-97 season

His 13 pts at Utah State (1/16) are the most by a San Diego State true freshman since Matt

Since the start of the Dutcher/Fisher era (1999-00) is just the second Aztec to have four steals & a 6:1 assist-to-turnover ratio in a game (also Deandre Moore vs. Wyoming on March 1, 2001). He

on March 15 & 16, 2019 and is just the third freshman in the last five seasons to start a game for

**Quick Hits** 

•

## • LAMONT BUTLER

### GUARD • 6-2 • 195 • JUNIOR - 2L MORENO VALLEY, CALIF. (RIVERSIDE POLY HIGH)

2021-22 Mountain West All-Defensive Team Paycom Wooden Legacy All-Tournament Team 2020-21

Mountain West Scholar-Athlete, Academic All-Mountain West

### 2022-23 GAME-BY-GAME STATISTICS

Opponent	GS	MP	FG	3FG	FT	O-D-R	PF	TP	A	TO	S	B
CAL STATE FULLERTON	*	23	5-10	1-4	0-0	0-3-3	3	11	6	1	4	0
BRIGHAM YOUNG	*	23	2-4	1-2	0-0	0-2-2	4	5	4	4	6	0
at Stanford	*	28	3-5	2-3	3-4	0-0-0	1	11	6	0	1	1
vs. Ohio State	*	31	6-12	1-3	2-2	0-2-2	2	15	3	0	1	0
vs. Arizona	*	25	2-8	0-2	0-0	0-0-0	4	4	1	5	1	0
<u>vs.</u> Arkansas	*	22	3-9	0-1	3-5	0-2-2	2	9	0	3	1	0
UC IRVINE	*	30	3-7	0-3	0-0	0-4-4	4	6	4	1	3	1
OCCIDENTAL	*	17	3-5	2-3	1-2	1-3-4	0	9	3	1	0	0
TROY	*	22	0-6	1-4	0-0	0-2-2	3	5	3	2	2	0
vs. Saint Mary's	*	30	3-7	0-1	5-8	0-3-3	2	11	2	0	1	0
KENNESAW STATE	*	23	4-7	1-2	0-2	0-1-1	4	9	3	2	4	0
UC SAN DIEGO	*	24	2-8	1-3	0-0	0-3-3	3	5	3	2	1	0
AIR FORCE	*	21	3-6	0-2	0-0	0-2-2	2	6	2	4	2	0
at UNLV	*	15	4-5	1-1	0-0	0-0-0	4	9	0	2	0	0
at Wyoming	*	28	5-15	5-11	2-2	1-1-2	2	23	2	0	1	0
NEVADA	*	31	5-9	2-5	3-4	0-2-2	4	15	4	4	2	0
NEW MEXICO	*	26	3-9	1-5	2-2	0-1-1	3	9	4	3	2	0
at Colorado State	*	34	7-14	2-4	3-4	0-2-2	2	19	2	1	2	0
at Air Force												
UTAH STATE												
SAN JOSE STATE												
at Nevada												
BOISE STATE												
at Utah State												
UNLV												
at Fresno State												
COLORADO STATE												
at New Mexico												
at Boise State												
WYOMING												

### MISCELLANEOUS STATS/SAN DIEGO STATE RECORD

2022-	23 Season		Career	
Category	Games	SDSU W/L	Games	SDSU W/L
Double-Figure Scoring	7	6-1	19	15-4
15-Point Games	4	4-0	6	5-1
Led SDSU in Scoring	2	2-0	4	3-1
Led SDSU in Rebounding	0	0-0	0	0-0
Led SDSU in Assists	3	3-0	11	10-1
Multiple Three-Pointers	5	5-0	12	9-3
Multiple Steals	8	7-1	28	24-4
One Turnover or Less	8	7-1	40	33-7

Current	Long
38	38*
23	32
1	5
	38

### <u>Trending</u>

•

- In the last four games averaging 16.5 pts on 23-of-47 (48.9 percent) shooting from the floor, with 3.0 asissts.
- The team is 56-17 in games in which he has played, and is 34-11 in his starts where he is averaging 8.4 points, 2.2 rebounds & 2.5 assists.
- His 10 assists in the first two games of 2022-23 equals the best two game total in his collegiate career and he then equaled it in the second and third games of the campaign.
  - In MW games this year, is averaging 13.5 pts on 30-of-58 (51.7 percent) from the field, and 11-of-28 (39.3 percent) from deep and 10-of-12 (83.3 percent) from the line.
- In games in which he has one or fewer turnovers San Diego State has a 33-7 record & in games in which he as started and recorded one of fewer turnovers, SDSU is 15-5.
  - Has totaled 12 games of three or more steals and in those contests San Diego State has an 11-1 record.
     In his first two sensors, scored in double figures one out of nearly every five games (12-of-55), this sensors.
    - In his first two seasons, scored in double figures one out of nearly every five games (12-of-55), this season he has done it one out of every 2+ games (7-of-18).
  - SDSU is undefeated in the 11 games this season (11-0) in which he has shot at least 50.0 percent and for his career the Aztecs are 27-4 when he makes at least half of his field goal attempts.
  - In true MW road games in 2022-23, is averaging 17.0 points and is shooting 55.9 percent (19-of-34), including 50.0 from long range (8-of-16).

### **BUTLER CAREER STATISTICS**

DUIL		<u>neen jiai</u>																	
Year	G-GS	MinAvg.	FG-FGA	Pct.	3P-3PA	Pct.	FT-FTA	Pct.	OR	DR	Reb	Avg.	PF-D	AT	TO	BS	ST	Pts	Avg.
20-21	28-2	349-12.4	40-101	.396	9-31	.290	32-48	.667	5	43	48	1.7	49-1	43	35	1	24	121	4.3
21-22	27-25	685-25.4	70-179	.391	23-70	.329	34-44	.773	11	46	57	2.1	67-1	57	53	4	46	197	7.3
<u>22-23</u>	18-18	452-25.1	68-146	.466	21-59	.356	24-35	.686	2	33	35	1.9	49-0	52	35	2	34	181	10.1
TOTAL	73-45	1,485-20.3	178-426	.418	53-160	.331	90-127	.709	18	122	140	1.9	165-2	152	123	7	104	499	6.8

**Points** 8 vs. Occidental (12/2/22) Season Rebounds 3 vs. Occidental (12/2/22) Season

Assists 1 vs. Occidental (12/2/22) Season

**Field Goals** 3 vs. Occidental (12/2/22) Season

**Field Goals Attempted** 5 vs. Occidental (12/2/22) Season

**Three-Point Field Goals** Season

Three-Point FG Attempted Season

Free Throws 2 vs. Occidental (12/2/22) Season

**Free Throws Attempted** 2 vs. Occidental (12/2/22) Season

**Steals** Season

**Blocked Shots** 

1 vs. Occidental (12/2/22) Season

**Minutes Played** 

Season 13:54 vs. Occidental (12/2/22)



### DEMARSHAY JOHNSON JR. 11

FORWARD • 6-10 • 235 • REDSHIRT FRESHMAN - HS OAKLAND, CALIF. (SALESIAN COLLEGE PREP)

### **Quick Hits**

In four high school seasons, led his team to a 101-12 record, including a 37-0 mark in Tri-County Athletic League (TCAL) play.

### As A Sophomore (2022-23 Season)

• Appeared in his first game as an Aztec playing 4 minutes vs. Cal State Fullerton (11/7). • Scored a season-high eight points in the win over Occidental (12/2), also added 3 rebs, a block

### As A Freshman (2021-22 Season)

Utilized his redshirt season.

### **High School**

and an assist.

- A 2021 graduate of Salesian College Prep in Richmond, California.
- A three-star recruit according to Rivals and 247Sports, who also had him rated as the No. 27 center in the nation. •
- The program won three TCAL championships and back-to-back (2017-18 & 2018-19) CIF North Coast Section Division III titles.
- As a sophomore earned honorable mention All-TCAL distinction as Salesian went 31-1, including 10-0 in league play.
- As a junior (2019-20) Salesian posted a 25-7 record, were TCAL champions with a 10-0 mark, • and reached the semifinals of the CIF North Coast Section Open Division playoffs.
- In each of his first three years, Salesian finished the season nationally ranked No. 16 (2017-18), • No. 14 (2018-19) and No. 31 (2019-20) according to maxpreps.com.
- Selected San Diego State among offers from UNLV, Pepperdine, and Cal Poly among others.

### 2022-23 GAME-BY-GAME STATISTICS

Opponent	GS	MP	FG	3FG	FT	O-D-R	PF	TP	A	TO	s	B
CAL STATE FULLERTON		4	0-0	0-0	0-0	0-0-0	1	0	0	0	0	0
BRIGHAM YOUNG		DNP										
at Stanford		DNP										
<u>vs. Ohio State</u>		DNP										
vs. Arizona		DNP										
<u>vs. Arkansas</u>		DNP										
UC IRVINE		DNP										
OCCIDENTAL		14	3-5	0-0	2-2	1-2-3	0	8	1	1	0	1
TROY		DNP										
<u>vs. Saint Mary's</u>		DNP										
KENNESAW STATE		6	0-0	0-0	0-0	0-1-1	0	0	0	2	0	0
UC SAN DIEGO		DNP										
AIR FORCE		DNP										
<u>at UNLV</u>		DNP										
at Wyoming		DND										
NEVADA		DNP										
NEW MEXICO		DNP										
at Colorado State												
<u>at Air Force</u>												
UTAH STATE												
SAN JOSE STATE												
at Nevada												
BOISE STATE												
<u>at Utah State</u>												
UNLV												
at Fresno State												
COLORADO STATE												
at New Mexico												
at Boise State												
WYOMING												

### MISCELLANEOUS STATS/SAN DIEGO STATE RECORD

2022-	23 Season		Career	
Category	Games	SDSU W/L	Games	SDSU W/L
Double-Figure Scoring	0	0-0	0	0-0
15-Point Games	0	0-0	0	0-0
Double Figure Rebounds	0	0-0	0	0-0
· ·				
Led SDSU in Scoring	0	0-0	0	0-0
Led SDSU in Rebounding	0	0-0	0	0-0
Led SDSU in Assists	0	0-0	0	0-0
Multiple Blocked Shots	0	0-0	0	0-0
One Turnover or Less	2	2-0	2	2-0

Consecutive Games	Current	Long
Consecutive Games Played	-	ī
Without Fouling Out	3	3*
Scoring A Point	-	1
At Least One Three-Pointer	-	
One Turnover or Less	-	1
* Denotes an active streak		

otes an active strea

IHOL	NSON J	JR. CAREE	R STATIS	<b>IICS</b>															
Year	G-GS	MinAvg.	FG-FGA	Pct.	3P-3PA	Pct.	FT-FTA	Pct.	OR	DR	Reb	Avg.	PF-D	AT	TO	BS	ST	Pts	Avg.
22-23	3-0	24-8.0	3-5	.600	0-0	.000	2-2	1.000	1	3	4	1.3	1-0	1	3	1	0	8	2.7

Points	
Season	21 at UNLV (12/31/22)
	21 vs. Arizona (11/22/22)
	21 vs. Brigham Young (11/11/22)
Career	39 vs. Abilene Christian (3/11/22)

### Rebounds

Season	6 at UNLV (12/31/22)
Career	8 vs. Utah Valley (1/12/22)*

### Accieta

Season	6 at Colorado State (1/18/23)
	6 at Stanford (11/15/22)
Career	13 vs. Portland (12/30/20)*

### Field Goal

Season	6 vs. UC San Diego (12/20/22)
	6 vs. Arizona (11/22/22)
	6 vs. Brigham Young (11/11/22)
	6 vs. Cal State Fullerton (11/7/22)
Career	12 vs. UC San Diego (12/12/21)*

### Field Goals Attempted

Season	16 vs. Arizona (11/22/22)
Career	24 at Long Beach State (12/6/20)

### Three-Point Field Goals

Season	4 at UNLV (12/31/22)
	4 vs. UC San Diego (12/20/22)
	4 vs. Cal State Fullerton (11/7/22)
Career	5 at California Baptist (3/5/21)*
	5 at Dixie State (2/6/21)*
	5 at Long Beach State (12/6/20)*

### Three-Point FG Attempted

Season	7 vs. Kennesaw State (12/12/22)
	7 vs. Arizona (11/22/22)
Career	12 at California Baptist (3/5/21) *

### Free Throws

11/22)*
l

### **Free Throws Attempted**

Season	11 at UNLV (12/31/22)
Career	20 vs. Abilene Christian (3/11/22)*

### **Steals**

4 at Stanford (11/15/22) Season 6 vs. UC San Diego (12/12/21)\* Career 6 vs. McNeese (12/1/21)\*

### **Blocked Shots**

1 vs. Air Force (12/28/22) Season 2 vs. (SUN (11/30/20)\* Career

### **Minutes Played**

Season Career	35:46 vs. Troy (12/5/22) 42 at California Baptist (1/17/22) '

- at Seattle U



## 12 • DARRION TRAMMELL (DAIRY-on trah-MEL)

### **GUARD • 5-10 • 175 • SENIOR - TR**

MARIN CITY, CALIF. (ST. IGNATIUS HIGH/CITY COLLEGE OF SAN FRANCISCO/SEATTLE U)

NABC First Team All-District 6, First Team All-Western Athletic Conference (WAC), WAC All-Defensive Team, WAC All-Tournament Team 2<u>020-21</u>

GS

### NABC First Team All-District 6, First-Team All-WAC, WAC All-Newcomer Team, WAC All-Tournament Team, Two-Time WAC Player of the Week

### Quick Hits

goal attempts

Sports.

•

- Can play both point and shooting guard & score from all three levels.
- One of four players in Division I who totaled at least 539 points, dished out at least 157 assists and Opponent had a 1.73:1 assist-to-turnover ratio and if you add his 5-10 height to the mix, he is the only player to accomplish those statistics in 2021-22.
- Left Seattle U ranked on its career lists, No. 2 in free throw percentage (.840), No. 2 in steals average (2.3/g), No. 3 in assists average (5.1), No. 9 in steals (123) and No. 10 in scoring average (18.7 ppg).
- Mountain West Player of the Week (Nov. 14)

### As a Senior (2022-23 Season)

### NCAA Rankings: No. 89 in assist-to-turnover ratio

- Made his Aztec debut vs. Cal State Fullerton (11/7) & totaled a team-high 18 pts on 6-of-7 shooting, incl. 4-of-5 from behind the arc.
- Is the first Aztec to shoot at least .857 (6-of-7 FG) with a minimum 6 made field goals in his SDSU debut since at least the start of the 1996-97 season.

7 in field-goal percentage, No. 8 in assist-to-turnover ratio, No. 8 in minutes, No. 9 in 3-point field

attempts, No. 39 in assists per game, No. 45 in assists, No. 96 in points per game, No. 110 in points,

No. 116 in free-throw percentage, No. 143 in field goal attempts, No. 177 in assist-to-turnover ratio Ranked as the 5th most productive pick and roll scorer in the nation (6.9 ppg) according to Synergy

games in which he shot at least 40.0 percent from the floor, the Redhawks were 11-5.

Reached double figure scoring in 28-of-31 games averaging 17.3 ppg (No. 5 in the WAC).

In the 21 games in which he made a minimum of four field goals, the team was 15-6, and in the 16

- Led the team with six assists and four steals at Stanford (11/15). .
- Matched a season-best w/ 21 pts. vs. Arizona (11/22).
- . Tallied 44 points (14.7 ppg.) over three games at the Maui Jim Maui Invitational.
- Set a season-best w/ 5 rebs. & 4 3FGs vs. UC San Diego (12/20)

Led the WAC in steals (78), assists (155) and assists per game.

As a Sophomore at Seattle U (2020-21 Season)

### As a Junior at Seattle U (2021-22 Season) WAC Rankings: No. 1 in assists, No. 1 in assists per game, No. 1 in steals, No. 1 in steals per game, No.

had a 1 79-1 motion to summarian and if you add his E 10 hotals to the mity he is the only almost	CAL SIATE FULLERIUN		Z4	0-/	4-5	Z-7	U-Z-Z		10		2 J	0
had a 1.73:1 assist-to-turnover ratio and if you add his 5-10 height to the mix, he is the only player	BRIGHAM YOUNG	*	35	6-13	3-5	6-8	1-2-3	1	21	4	11	0
to accomplish those statistics in 2021-22.	at Stanford	*	29	0-5	0-2	6-7	0-3-3	3	6	6	14	0
• Left Seattle U ranked on its career lists, No. 2 in free throw percentage (.840), No. 2 in steals	vs. Ohio State	*	23	1-8	0-3	4-6	0-2-2	1	6	4	11	0
average (2.3/g), No. 3 in assists average (5.1), No. 9 in steals (123) and No. 10 in scoring	vs. Arizona	*	30	6-16	1-7	8-9	0-2-2	4	21	2	1 3	0
	vs. Arkansas	*	34	5-13	1-4	2-2	0-2-2	0	13	2	2 2	0
average (18.7 ppg).	UC IRVINE	*	31	3-8	1-3	0-0	0-1-1	3	7	5	3 1	0
<ul> <li><u>Mountain West Player of the Week (Nov. 14)</u></li> </ul>	OCCIDENTAL		INJ									_
	TROY	*	36	4-13	1-6	5-5	0-4-4	4	14	4	2 2	0
As a Senior (2022-23 Season)	<u>vs. Saint Mary's</u>	*	27		1-4	0-1	0-2-2	3	7	4	20	0
<u>MW rankings:</u> No. 5 in assist-to-turnover ratio, No. 6 in steals, No. 8 in assists, No. 11 in free throw	KENNESAW STATE	*		5-13	2-7	2-2	2-2-4	2	14	4	0 2	0
· · · · · · · · · · · · · · · · · · ·	UC SAN DIEGO	*	28		4-6	2-2	0-5-5	0	18	4	1 3	_0
percentage	AIR FORCE	*	31	2-8	1-5	1-2	0-0-0	<u> </u>	_6	5	2 1	_1
<u>NCAA Rankings:</u> No. 89 in assist-to-turnover ratio	<u>at UNLV</u>	*	34	4-8	4-5		2-4-6	0	21	5	3 1	_0
<ul> <li>Made his Aztec debut vs. Cal State Fullerton (11/7) &amp; totaled a team-high 18 pts on 6-of-7 shoot-</li> </ul>	at Wyoming	*	26	1-5	1-2	1-2	0-0-0	2	4	3	2 2	_0
ing, incl. 4-of-5 from behind the arc.	NEVADA	*	28	2-3	2-3	0-0	0-1-1	3	_6	4	2 0	_0_
<ul> <li>Is the first Aztec to shoot at least .857 (6-of-7 FG) with a minimum 6 made field goals in his SDSU</li> </ul>	NEW MEXICO at Colorado State	*	26	<u>1-8</u> 4-11	0-5	<u>2-6</u> 3-4	0-1-1 0-3-3		4		<u>0 0</u>	_0_
debut since at least the start of the 1996-97 season.	at Colorado State at Air Force		32	4-11	0-5	3-4	0-3-3			0	5 5	
	UTAH STATE											_
<ul> <li>Led the team with six assists and four steals at Stanford (11/15).</li> </ul>	SAN JOSE STATE											—
<ul> <li>Matched a season-best w/ 21 pts. vs. Arizona (11/22).</li> </ul>	at Nevada											
<ul> <li>Tallied 44 points (14.7 ppg.) over three games at the Maui Jim Maui Invitational.</li> </ul>	BOISE STATE											—
<ul> <li>Set a season-best w/ 5 rebs. &amp; 4 3FGs vs. UC San Diego (12/20)</li> </ul>	at Utah State											_
- Sei a season-besi w/ 5 16bs. & 4 5105 vs. oc San Diego (12/20)	UNLV											
	at Fresno State										-	-
<u>As a Junior at Seattle U (2021-22 Season)</u>	COLORADO STATE						-					_
<u>WAC Rankings:</u> No. 1 in assists, No. 1 in assists per game, No. 1 in steals, No. 1 in steals per game, No.	at New Mexico											_
2 in free throws, No. 3 in free throw attempts, No. 5 in points, No. 5 in free-throw percentage, No. 5	at Boise State											_
in points per game, No. 6 in field goal attempts, No. 6 in minutes per game, No. 7 in field goals, No.	WYOMING											_

2022-23 GAME-BY-GAME STATISTICS

MP FG 3FG FT O-D-R PF TP A TO S

2021-22

### NCAA Rankings: No. 5 in steals, No. 5 in steals per game, No. 19 in free throws, No. 33 in free throw MISCELLANEOUS STATS/SAN DIEGO STATE & SEATTLE U RECORD

	2022-	23 Season		Career	
	Category	Games	SDSU W/L	Games	SDSU/SU W/L
	Double-Figure Scoring	9	7-2	58	39-19
	15-Point Games	5	4-1	42	27-15
	Double-Figure Assists	0	0-0	1	1-0
	Double Doubles	0	0-0	1	1-0
	Led TEAM in Scoring	3	2-1	29	17-12
	Led TEAM in Rebounding	0	0-0	6	3-3
	Led TEAM in Assists	14	11-3	62	41-21
,	Multiple Steals	9	7-2	42	26-16
1	One Turnover or Less	7	5-2	15	12-3

. . ..

Consecutive Games	Current	Long
Consecutive Games Played	10	26
Scoring A Point	71	71*
One Turnover or Less		4
* Denotes an active streak		

WAC Rankings: No. 1 in points, No. 1 in points per game, No. 1 in field goal attempts, No. 1 in field goals, No. 1 in steals, No. 1 in steals per game, No. 1 in 3-point field goals, No. 1 in 3-point field goal attempts, No. 1 in free throw attempts, No. 1 in free throws, No. 1 in free-throw percentage, No. 1 in minutes, No. 2 in assists, No. 2 in assists per game, No. 2 in 3-point field goals per game, No. 2 in minutes per game, No. 3 in assist-to-turnover ratio, No. 6 in field goal percentage

NCAA Rankings: No. 17 in free throws, No. 19 in points per game, No. 33 in assists per game, No. 34 in free throw attempts, No. 36 in free-throw percentage, No. 38 in steals per game, No. 43 in points, No. 47 in assists, No. 47 in minutes per game, No. 51 in steals, No. 56 in field goal attempts, No. 115 in field goals

- Led the WAC (No. 19 nationally) in scoring at 20.5 ppg, reaching double figure scoring 21 times, including 11 games of 20 or more and three games of 30 or more points. Made at least three buckets in every contest, led by a single-game best 11 field goals at Dixie State (2/6) and also knocked down 10 baskets at Long Beach State (12/6) and at Dixie
- State (2/5). The two Dixie State games marked the sixth time since the start of the 2008-09 season that a Redhawk made 10 or more buckets in back-to-back games Ranked No. 33 nationally and No. 3 in the WAC in assists (5.3/g).
- Led the conference and was No. 36 nationally with a 86.6 percent shooting mark from the line.

### **Trending**

- In 71 career games, has 58 in which he has scored at least 10 points and his team is 39-19 in those contests.
- . Knocked down at least one FG in the first 56 games of his collegiate career, a streak broken at Stanford (11/15).
- For his career, he has a 1.72:1 assist-to-turnover ratio on 343 dimes in 71 career games (4.8 per game). •
- Is the fourth active player in the nation to score at least 1,100 points, while shooting at least 40.0 percent from the floor, and dish out 330 assists since the start of the 2020-21 season. .
- One of three active players in Division I, since the start of the 2020-21 campaian, who has shot at least 82.9 percent from the line with a minimum of 414 attempts, (also: Kendric . Davis of Memphis & Souley Boum of Xavier)
- The only player in the MW with at least 60 assists, no more than 30 turnovers and at least 25 steals this year.

### TDAMAMELI CADEED CTATICTICS

IKAN														*.	<u>- at Seattle l</u>	U			
Year	G-GS	MinAvg.	FG-FGA	Pct.	3P-3PA	Pct.	FT-FTA	Pct.	OR	DR	Reb	Avg.	PF-D	AT	TO	BS	ST	Pts	Avg.
20-21*	23-18	820-35.7	148-359	.412	46-132	.348	129-149	.866	14	73	87	3.8	57-2	123	79	6	45	471	20.5
21-22*	31-31	1036-33.5	162-403	.402	54-158	.342	161-196	.821	15	102	117	3.8	70-1	157	91	4	80	539	17.4
<u>22-23</u>	17-17	496-29.2	59-161	.366	26-77	.338	53-69	.768	5	36	41	2.4	29-0	63	30	1	29	197	11.6
TOTAL	71-66	2,354-33.2	369-923	.400	126-367	.343	343-414	.829	34	211	245	3.5	156-3	343	200	11	154	1,207	17.0

n		•		÷	
	n	п		т	C
	•	L	-	ш	-

romis	
Season	23 vs. Brigham Young (11/11/22)
Career	23 vs. Brigham Young (11/11/22)
Reboun	ds
Season	12 vs. UC San Diego (12/20/22)

Season	12 vs. UC San Diego (12/20/22)
Career	12 vs. UC San Diego (12/20/22)

### Accist

Season	3 vs. UC San Diego (12/20/22)
	3 vs. UC Irvine (11/29/22)
	3 vs. Cal State Fullerton (11/7/22)
Career	3 vs. UC San Diego (12/20/22)
	3 vs. UC Irvine (11/29/22)
	3 vs. Cal State Fullerton (11/7/22)

### **Field Goals**

Season	8 vs. Brigham Young (11/11/22)
Career	8 vs. Brigham Young (11/11/22)

### **Field Goals Attempted**

Season	16 vs. Brigham Young (11/11/22)
Career	16 vs. Brigham Young (11/11/22)

### **Three-Point Field Goals**

Season Career

### Three-Point FG Attempted

Season	2 vs. Brigham Young (11/11/22)
Career	2 vs. Brigham Young (11/11/22)
	2 vs. Northwestern State (12/2/20)*

### Free Throws

Season	10 vs. Kennesaw State (12/12/22)
Career	12 vs. Purdue Ft. Wayne (11/11/18)+

### **Free Throws Attempted**

Season	11 vs. Kennesaw State (12/12/22)
	11 vs. Brigham Young (11/11/22)
Career	14 vs. Purdue Ft. Wayne (11/11/18)-

### **Steals**

Season	3 vs. Arizona (11/22/22)
Career	3 vs. Arizona (11/22/22)
	3 vs. UC Irvine (11/21/19)*

### **Blocked Shots**

Season	1 vs. New Mexico (1/14/23)
	1 vs. Air Force (12/28/22)
	1 vs. Ohio State (11/21/22)
	1 vs. Brigham Young (11/11/22)
Career	4 vs. Purdue Ft. Wayne (11/11/18)+

### **Minutes Played**

28:35 vs. Brigham Young (11/11/22) Season 28:35 vs. Brigham Young (11/11/22) Career

\* - at TCU

### + - at Ohio State

## 13 • JAEDON LEDEE (JAY-den)

### FORWARD $\bullet$ 6-9 $\bullet$ 240 $\bullet$ SENIOR - TR HOUSTON, TEXAS (THE KINKAID SCHOOL/OHIO STATE/TCU)

### Quick Hits • First name is pronounced JAY-den.

Sat out the 2021-22 season due to NCAA transfer rules.

### As a Senior (2022-23 Season)

### MW Rankings: No. 10 in offensive rebounds, No. 16 in rebounding

- Scored 11 points and dished out a career-best 3 assists vs. Cal State Fullerton (11/7), in his first career game as an Aztec.
- Totaled 23 points vs. Brigham Young, a career-high, on 8-of-16 FGs, both also career-bests.
- Was an efficient 6-of-8 (.750) from the floor in a 14-point effort at Stanford (11/15), his third straight double digit scoring effort to start his Aztec career.
- Grabbed a then career-high matching and season-best 8 rebounds vs. Saint Mary's (12/10).
- In his first start as an Aztec, pulled down a career-high 12 rebounds, equaling a career-best w/ 5 offensive boards and three assists.

### As a Senior (2021-22 Season)

Utilized his redshirt season

### As a Junior at TCU (2020-21 Season)

- Played in 23 of the team's 26 games, including his first start for the Horned Frogs vs. Providence (12/9).
- Set career-highs in points, points per game, assists, rebounds, minutes, field goals, field goal attempts and field goal percentage.
- Totaled three double figure scoring games including a career-high 20 points at West Virginia (3/4). Ranked No. 5 on the team in points per game (5.8) despite playing fewer minutes than any of the
- top-9 regular players.
- Twice, at Iowa (2/9) & at Vest Virginia (3/4) equaled a career-best with 8 rebounds, among nine MISCELLANEOUS STATS/OHIO STATE-TCU RECORD games of 5+ rebounds.
- 3.9 rebounds per game ranked No. 3 on the team & his 40 offensive boards were the second most amona the Horned Froas.
- In his most productive college game, went 7-of-10 from the floor, and 6-of-8 from the line with 8 rebounds in 19 minutes at West Virginia.

### As a Sophomore at TCU (2019-20 Season)

- Played in all 30 games for the Horned Frogs.
- Made his TCU debut vs. Air Force (11/18) after transferring from Ohio State.
  - His .523 field goal percentage (23-of-44) ranked No. 2 on the squad.
  - 2.9 rebounds per game was 5th best on the team and tops among non-starters.
- Twice scored a season-high 11 points vs. Winthrop (12/11) & at Oklahoma (1/18). .
- Had seven games of 5+ rebounds, including equaling his career-best 8 at Kansas (3/4).
- Attempted a season-high 10 free throws vs. Winthrop and sank a season-best 7 at Oklahoma.

### As a Freshman at Ohio State (2018-19 Season)

- Made his collegiate debut vs. Purdue Fort Wayne (11/11) and played in 26 games, making two starts
- Reached double-figure scoring three times, including season-highs of 16 points vs. Purdue Fort Wayne (11/11) and at Purdue (3/2). •

### Trending

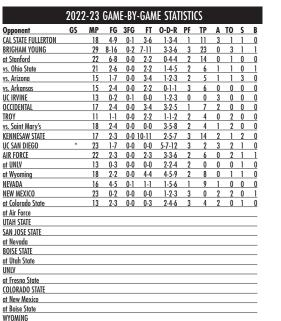
٠

.

- Reached double figure scoring in three consecutive games (Cal State Fullerton to Stanford) for the first time in his career.
- In 27 career games in which he grabs at least 5 rebounds, his team has a 20-8 record and he is 9-1 as an Aztec when he does it.
- For the season, averages 15.3 points (46.1 FG percentage), 11.7 rebounds, 1.5 steals, 2.6 assists and 0.5 blocks per 40 minutes played.
- A career 3.2 rebound per game player, in his last eight contests, is averaging 6.8 boards and set a career-high with 12 vs. UC San Diego (12/20).
- One of 11 Aztecs, since the start of the Dutcher/Fisher era (1999-00), to have a game with at least 11 free throw attempts in which he shot at least .900 from the line (vs. Kennesaw State - 12/12).
- In the last four games is shooting 66.7 percent from the floor (8-of-12) and is grabbing 6.0 rebounds and disheing out 1.3 asissts.

### NEE CADEED CTATICTICS

LEDEE	CAKE	EK SIAIIS	IICS														+ - at Ol	nio State	*- at TCU
Year	G-GS	MinAvg.	FG-FGA	Pct.	3P-3PA	Pct.	FT-FTA	Pct.	OR	DR	Reb	Avg.	PF-D	AT	TO	BS	ST	Pts	Avg.
18-19+	26-2	171-6.6	18-47	.383	0-3	.000	41-55	.745	18	27	45	1.7	27-0	6	12	6	3	77	3.0
19-20*	30-0	348-11.6	23-44	.523	0-0	.000	36-51	.706	45	41	86	2.9	75-2	3	14	12	13	82	2.7
20-21*	23-1	350-15.2	49-91	.538	0-4	.000	35-50	.700	40	50	90	3.9	48-0	6	12	3	7	133	5.8
<u>22-23</u>	18-1	323-17.9	41-89	.461	0-5	.000	41-55	.745	34	60	94	5.2	37-0	21	19	4	12	123	6.8
TOTAL	97-4	1,192-12.3	131-271	.483	0-12	.000	153-211	.725	137	178	315	3.2	184-2	36	57	25	35	415	4.3



t	2022-:	23 Season		Career	SDSU/TCU/OSU
	Category	Games	SDSU W/L	Games	W/L
,	Double-Figure Scoring	4	4-0	12	8-4
)	15-Point Games	1	1-0	4	2-2
	Led TEAM in Scoring	2	2-0	4	2-2
	Led TEAM in Rebounding	4	3-1	10	5-5
	Led TEAM in Assists	0	0-0	0	0-0
	Multiple Blocked Shots	0	0-0	4	4-0
	Multiple Steals	2	1-1	6	5-1
	One Turnover or Less	12	10-2	81	44-37

Consecutive Games	Current	Long
Consecutive Games Played	41	41*
Without Fouling Out	49	49*
Scoring A Point	1	22
At Least One Three-Pointer	-	
One Turnover or Less	1	23
* - Denotes an active streak		

### Point

3 vs. Occidental (12/2/22)
3 vs. Cal State Fullerton (11/7/22)
6 vs. Wyoming (1/30/21)

### **Rebounds**

2 vs. Occidental (12/2/22) Season 2 vs. Occidental (12/2/22) Career 2 at Air Force (1/24/21)

### Assists Season

Career

### **Field Goals**

1 vs. Occidental (12/2/22) Season 1 vs. Cal State Fullerton (11/7/22) Career 2 vs. Wyoming (1/30/21) 2 at Air Force (1/24/21)

### Field Goals Attempted

2 vs. Occidental (12/2/22) Career 3 vs. Long Beach State (11/30/21) 3 at Air Force (1/24/21)

### **Three-Point Field Goals**

Season	1 vs. Occidental (12/2/22)
	1 vs. Cal State Fullerton (11/7/22)
Career	1 vs. Occidental (12/2/22)
	1 vs. Cal State Fullerton (11/7/22)

### **Three-Point FG Attempted**

2 vs. Occidental (12/2/22)
2 vs. Occidental (12/2/22)
2 vs. Long Beach State (11/30/21)

### **Free Throws** Season

Career 2 vs. Wyoming (1/30/21)

### Free Throws Attempted

beason	
Career	2 vs. Wyoming (1/30/21)
	2 at Air Force (1/24/21)

### **Steals**

Seasor Career 1 vs. Long Beach State (11/30/21) 1 vs. Georgetown (11/25/21)

### **Blocked Shots**

euson			
Career	1 vs.	UNLV	(1/24/22

### **Minutes Played**

Season	5:08 vs. Occidental (12/2/22)
Career	5:08 vs. Occidental (12/2/22)



## 14 • CADE ALGER (AL-ier)

Opponent CAL STATE FULLERTON

BRIGHAM YOUNG

at Stanford

vs. Ohio State

vs. Arizona

### FORWARD $\bullet$ 6-9 $\bullet$ 195 $\bullet$ JUNIOR - SQ OAKDALE, CALIF. (RIPON CHRISTIAN HIGH/SEATTLE U)

### **Quick Hits**

 A non-scholarship player who has appeared in 18 games (17-1) in his three seasons as an Aztec. • His .833 field goal percentage (5-of-6), without minimums applied, was the highest on the squad in 2020-21.

### As a Junior (2022-23 Season)

- Knocked down his first career 3-pointer vs. Cal State Fullerton (11/7).
- Scored his second career 3-pointer vs. Occidental, and hauled in 2 rebounds vs. Occidental (12/2).

### As a Sophomore (2021-22 Season)

- Appeared in seven games and played a total of 15 minutes, all of the bench.
- Sank 2-of-8 field goal attempts.
- Set single-season bests with a block vs. UNLV (1/24) and two steals, one each vs. Georgetown (11/25) and Long Beach State (11/30).
- Attempted the first three 3-pointers of his career, including a single-game high two vs. Long Beach State.

### As a Redshirt Freshman (2020-21 Season)

- Made his collegiate debut vs. UC Irvine (11/27). .
- Saw a season-high 3:44 of action vs. St. Katherine (12/2). •
  - Recorded his first collegiate points at Air Force (1/22).
- Scored four points and grabbed the first two rebounds of his career at Air Force (1/24).
- Went 2-of-2 from the floor & the line against Wyoming (1/30) to set a career-high w/ 6 pts. •
- Scored in back-to-back games (at Air Force 1/22 & 1/24) for the first time in his college career. . .
- Five consecutive appearances (Jan. 22 at Air Force-to-Feb. 8 vs. San Jose State) are a career-high.

### As a Freshman at Seattle U (2019-20 Season)

Utilized his redshirt season.

### **High School**

- A graduate of Ripon (Calif.) Christian High School.
- As a senior averaged 18.0 points, 13.2 rebounds and 3.0 assists (according to MaxPreps.com) and finished his career with more than 1,000 points.
- Led his team to a 20-11 record, 10-2 in Trans Valley League (TVL) play, and a berth in the CIF state • tournament in 2018-19 and a two-time first-team All-TVL selection.
- In his senior year (2018-19) was named a first-team Front Row Preps All-Region and CalHiSports. com All-State performer as well as D5 Scholar Athlete of the Year.
- As a junior, led team to the CIF Sac-Joaquin Division 6 Section championship, was named Modesto Bee All-District Team and earned the CIF Sac-Joaquin Sportsmanship Award.
- Named team MVP as a sophomore and senior.

### DNP INI INJ

FG 3FG FT O-D-R PF TP A TO S

1-1 1-1 0-0 0-0-0 0 3 0 0 0

2022-23 GAME-BY-GAME STATISTICS

MP GS

DNP

2

2020-21

Academic All-Mountain West

rs. Arkansas	INJ										
UC IRVINE	INJ										
DCCIDENTAL	5	1-2	1-2	0-0	0-2-2	1	3	0	0	0	0
TROY	DNP										
vs. Saint Mary's	DNP										_
KENNESAW STATE	4	0-1	0-1	0-0	0-0-0	0	0	0	0	0	0
UC SAN DIEGO	DNP										_
AIR FORCE	DNP										_
at UNLV	DNP										
at Wyoming	DNT										_
NEVADA	DNP										_
NEW MEXICO	DNP										_
at Colorado State	DNP										_
at Air Force											_
UTAH STATE											_
SAN JOSE STATE											_
at Nevada											_
BOISE STATE											_
at Utah State											
UNLV											
at Fresno State											_
COLORADO STATE											_
at New Mexico											_
at Boise State											_
WYOMING											

### MISCELLANEOUS STATS/SAN DIEGO STATE RECORD

2022-	23 Season		Career	
Category	Games	SDSU W/L	Games	SDSU W/L
Double-Figure Scoring	0	0-0	0	0-0
15-Point Games	0	0-0	0	0-0
Led SDSU in Scoring	0	0-0	0	0-0
Led SDSU in Rebounding	0	0-0	0	0-0
Led SDSU in Assists	U	0-0	U	0-0
Multiple Three-Pointers	0	0-0	0	0-0
One Turnover or Less	3	3-0	18	17-1

Consecutive Games	Current	Long
<b>Consecutive Games Played</b>	-	5
Without Fouling Out	18	18*
Scoring A Point	-	3
At Least One Three-Pointer	-	2
One Turnover or Less	18	18*

\* - Denotes an active streak

### ALGER CAREER STATISTICS Min.-Avg. Avg. Avg. G-GS FG-FGA Pct. 3P-3PA Pct. FT-FTA Pct. OR DR PF-D TO BS Pts Year Reb ΔT ST 20-21 8-0 17-2.1 .833 0-0 .000 2 0 0.3 0 13 5-6 3-5 .600 2 1-0 1 0 0 1.6 21-22 7-0 15-21 2-8 .250 0-3 .000 0-0 .000 0 2 2 0.3 1-0 0 1 1 2 4 0.6 22-23 3-0 11-3.7 .500 .500 0-0 .000 1-0 2-4 2-4 0 2 0.7 0 0 0 2.0 2 0 6 TOTAL 18-0 43-2.4 9-18 .500 2-7 .286 3-5 .600 2 4 0.3 3-0 ٥ 2 1 2 23 1.3

Points

Season	27 vs. Air Force (12/28/22)
Career	30 at Wyoming (2/28/22)

### Rebounds

10 vs. Nevada (1/10/23) Season 10 - 5x; last: vs. Nevada (1/10/23) Career

### Assists

8 vs. Occidental (12/2/22) Season 8 vs. Occidental (12/2/22) Career

### **Field Goals**

9 vs. Air Force (12/28/22) Season 9 vs. Arkansas (11/23/22) Caree 10 - 4x; last: at Wyoming (2/28/22)

### Field Goals Attempted

20 vs. Arkansas (11/23/22) Season 21 vs. Arizona State (12/3/20)\* Career

### Three-Point Field Goals

6 vs. Air Force (12/28/22) Season Career 6 vs. Air Force (12/28/22)

### Three-Point FG Attempted

10 at UNIV (12/31/22) Season Career 10 at UNLV (12/31/22)

### Free Throws

Season 6 at UNLV (12/31/22 2) Career 11 - 2x; last: at Nevada (3/5/22)

### Free Throws Attempted

8 at UNLV (12/31/22 Season Career 12 at Nevada (3/5/22)

### Steals

Season	3 at UNLV (12/31/22
	3 vs. Arkansas (11/23/22)
Career	4 vs. Colorado (3/13/19)*

### **Blocked Shots**

Season 2 vs. UC San Diego (1 Career 2 - 3x; last: vs. UC San I	
-------------------------------------------------------------------	--

### Minutes Played

35:29 - 2x; last: at UNLV (12/31/22) Season 42 vs. Washington (2/27/20)\* Career

IN THE SDSU RECORD BOOK CAREER

### Free Throw Percentage No. 12 - .7853

### SINGLE SEASON

**Field Goal Attempts** No. 14 - 425 (2021-22)

Points No. 15 - 542 (2021-22)

Points, Rebounds & Assists No. 18 - 801 (2021-22)

**Field Goals** 

No. 21 - 186 (2021-22)

**3-Point Field Goals** No. 21 - 57 (2021-22)

**3-Point Field Goal Percentage** 

### DDADLEV CADEED CTATICTICS

BKA	DLEY (A	<u>AKEEK SI/</u>	AIISTICS													* - (	nt Califor	nia	
Year	G-GS	MinAvg.	FG-FGA	Pct.	3P-3PA	Pct.	FT-FTA	Pct.	OR	DR	Reb	Avg.	PF-D	AT	TO	BS	ST	Pts	Avg.
18-19*	31-19	879-28.0	109-264	.412	50-106	.472	69-87	.763	28	84	112	3.4	84-3	63	58	11	27	337	10.4
19-20*	32-30	1062-33.2	181-414	.437	66-172	.384	131-151	.868	22	136	158	4.9	89-3	49	75	7	15	559	17.5
20-21*	22-19	665-30.2	130-286	.455	40-110	.364	96-117	.821	23	79	102	4.6	59-2	37	61	4	8	396	18.0
21-22	32-32	1007-31.5	186-425	.438	57-142	.401	113-145	.779	28	146	174	5.4	74-0	84	85	7	33	542	16.9
<u>22-23</u>	18-18	488-27.1	83-205	.405	30-81	.370	48-60	.800	15	63	78	4.3	32-1	42	33	4	12	244	13.6
TOTAL	135-118	4,105-30.4	688-1,593	.432	243-611	.398	456-559	.816	116	508	624	4.6	338-9	276	312	33	95	2,075	15.4



No. 8 active scorer in Division I (2,075 career points)

from the bonus distance (minimum 142 shot attempts).

at least 25 points without a turnover since at least 1996-97.

field goal percentage, No. 12 in defensive rebounding, No. 14 in rebounding

points, No. 124 in free throws, No. 129 in field goals, No. 132 in free throw attempts One of three Aztecs to start all 32 games and played at least 30 minutes in 23 contests.

line, and grab 4.6 rebounds per game.

line with a minimum of four attempts.

As a Senior (2022-23 Season)

As a Senior (2021-22 Season)

in 2022-23 with those stats.

in 3-point field goal percentage

As a Junior at California (2020-21 Season)

As a Sophomore at California (2019-20 Season)

in minutes, No. 10 in 3-point field goal percentage

As a Freshman at California (2018-19 Season)

•

(2/28).

Mountain West Player of the Week (Jan. 2)

Is utilizing the extra year of eligibility offered by the NCAA due to the COVID-19 pandemic.

In 2021-22, was one of nine in the nation and the second Aztec, since the start of the 1996-97

season, to shoot at least 43.8 percent from the field (minimum 425 shots attempts), 40.1 percent

In 2020-21, was one of just five players in Division I to average 18.0 points per game, while

shooting at least .455 from the field, .364 from the bonus distance, a minimum of .821 from the

Was 4-of-4 FTs vs. Cal State Fullerton (11/7), the 23rd time in his career he was perfect from the

Totaled a season-beset 27 points vs. Air Force (12/28) & became 1-of-8 Aztecs to have a game w/

MW Rankings: No. 6 in free throw percentage, No. 8 in 3-point field goals, No. 9 in scoring, No. 11 in

NCAA Rankings (top-150): No. 104 in points per game, No. 105 in field goal attempts, No. 107 in

Became the 37th Aztec to score at least 30 points in a game when he totaled 30 at Wyoming

One of two players in the nation, who in a minimum of 15 home games, averaged 18.2 points while shooting at least 48.2 percent from the floor (with a minimum of 195 shot attempts) and 46.4 percent (on a minimum of 69 3-point attempts)... and is the only Division I player returning

Pac-12 Rankings: No. 3 in scoring, No. 8 in free throw percentage, No. 9 in 3-point field goals, No. 24

Pac-12 Rankings: No. 2 in free throw percentage, No. 5 in scoring, No. 7 in 3-point field goals, No. 8

NCAA Rankings (top-100): No. 81 in points, No. 84 in free throws, No. 98 in points per game

Pac-12 Rankings: No. 1 in 3-point field goal percentage, No. 10 in free throw percentage

Led the team in scoring 18 times (14-4), in assists 13 times (8-5) & rebounds nine times (7-2). One of six players in the nation to average 16.9 points and 5.4 rebounds, while shooting 43.8

percent from the floor. 40.1 percent from the bonus distance. 77.9 percent from the line.

MW Rankings: No. 8 in free throw percentage, No. 12 in 3-point field goals, No. 14 in scoring

**Quick Hits** 

## MATT BRADLEY

### GUARD • 6-4 • 220 • SENIOR - 1L SAN BERNARDINO, CALIF. (WASATCH ACADEMY (UTAH)/CALIFORNIA)

2021-22 Second-Team NABC All-District 17

Mountain West Newcomer of the Year (coaches & media), First-Team All-MW (coaches) Second-Team All-MW (media), MW All-Tournament Team, Two-Time MW Player of the Week ESPN National Player of the Week (March 7), NCAA March Madness Player of the Week (Match 7)

	2022	2-23	GAM	E-BY-	GAN	ie stat	ISTI	CS		ļ		
Opponent	GS	MP	FG	3FG	FT	O-D-R	PF	TP	A	TO	s	B
CAL STATE FULLERTON	*	23	2-7	0-2	4-4	2-2-4	2	8	2	1	1	0
BRIGHAM YOUNG	*	29	3-16	0-1	0-0	1-3-4	2	6	2	0	0	0
at Stanford	*	22	3-10	1-5	0-0	0-5-5	4	7	0	2	0	1
vs. Ohio State	*	18	6-11	4-6	2-2	1-0-1	5	18	1	2	0	0
vs. Arizona	*	22	1-8	0-2	3-4	0-3-3	2	5	0	2	0	0
vs. Arkansas	*	35	9-20	1-7	4-5	0-7-7	1	23	1	1	3	0
UC IRVINE	*	24	5-12	1-3	3-4	2-4-6	1	14	2	4	1	0
OCCIDENTAL	*	24	3-4	3-4	0-0	0-4-4	0	9	8	1	1	0
TROY	*	30	7-10	1-3	4-4	1-3-4	1	19	2	2	0	0
<u>vs. Saint Mary's</u>	*	30	4-13	0-4	5-5	1-4-5	2	13	0	3	0	0
KENNESAW STATE	*	22	2-7	0-3	0-0	0-2-2	1	4	4	3	1	0
UC SAN DIEGO	*	23	2-4	1-3	0-0	0-6-6	0	5	1	2	1	2
AIR FORCE	*	31	9-12	6-7	3-5	1-2-3	1	27	1	0	1	0
at UNLV	*	35	6-14	5-10	6-8	0-4-4	2	23	1	4	3	0
at Wyoming	*	31	7-13	2-4	2-3	1-1-2	0	18	3	1	0	0
NEVADA	*	27	5-14	2-6	5-7	2-8-10	2	17	2	1	0	1
NEW MEXICO	*	31	5-16	2-5	2-3	1-3-4	4	14	5	3	0	0
at Colorado State	*	30	4-14	1-4	5-6	2-2-4	2	14	7	1	0	0
at Air Force												
UTAH STATE												
SAN JOSE STATE												
<u>at Nevada</u>												
BOISE STATE												_
<u>at Utah State</u>												
UNLV												
at Fresno State												
COLORADO STATE												
at New Mexico												_
at Boise State												
WYOMING												

### MISCELLANEOUS STATS/CAL & SAN DIEGO STATE RECORD

2022-2	23 Season		Career	
Category	Games	SDSU W/L	Games	SDSU/Cal W/L
Double-Figure Scoring	11	8-3	108	53-55
15-Point Games	7	6-1	69	38-31
Double-Figure Rebounds	1	1-0	5	3-2
Double Dobules	1	1-0	5	3-2
Led TEAM in Scoring	8	5-3	70	34-36
Led TEAM in Rebounding	3	2-1	23	13-10
Led TEAM in Assists	5	4-1	35	21-14
Multiple Three-Pointers	7	6-1	72	37-35
Multiple Assists	9	8-1	75	42-33
Multiple Steals	2	1-1	19	10-9
One Turnover or Less	8	7-1	46	22-24

Consecutive Games	Current	Long
Consecutive Games Played	62	70
Without Fouling Out	14	35
Scoring A Point	116	116*
At Least One Three-Pointer	7	20
* Demotes an active stand		

**Trending** The only active player in Division I, whose first collegiate season was in 2018-19, who has at least 2,000 points, 600 rebounds and has shot at least .432 from both the field and

- at least .398 from 3-point range.
- As an Aztec, when he shoots at least .400 from the floor, overall SDSU is 24-3 and when he does it at home. SDSU is 17-0.
- His 81 points in three games from Feb. 4-9, 2022 are the most in a three-game stretch for an Aztec since Jamaal Franklin scored 84 from Feb. 25-to-March 3, 2012.
- In 25 career games with at least four FTA without a miss, his team is 16-9.

NCAA Rankings (top-100): No. 66 in points per game, No. 78 in free throws

- Is one of two active Division I players to score at least 2,000 points, grab 600 rebounds and dish out 250 assists (also: Taevion Kinsey of Marshall).
  - In 23 career MW games averages 19.5 points on 46.1 percent shooting (149-of-323), including 48.8 percent from distance (60-of-123), w/ 5.4 rebs, & 2.9 assists.
- Is shooting 43.6 percent (51-of-117) and 40.8 percent from long range (20-of-49) in the last 10 games vs. 36.4 percent (32-of-88), including 31.3 percent from distance (10-of-32) in the season's first eight contests.

At UNLV (12/31), became the eighth active player in Division I to surpass 2,000-career points.

• •

No. 21401 (2021-22)
---------------------

### SEASON HIGHS

 Points

 Season
 8 vs. Occidental (12/2/22)

 Rebounds

 Season
 1 vs. UC San Diego (12/20/2)

Season 1 vs. UC San Diego (12/20/22) 1 vs. Occidental (12/2/22)

Assists Season 6 vs. Occidental (12/2/22)

Field Goals Season 3 vs. Kennesaw State (12/12/22)

3 vs. Occidental (12/2/22)

Field Goals Attempted Season 9 vs. Occidental (12/2/22)

Three-Point Field Goals Season 2 vs. Occidental (12/2/22)

Three-Point FG Attempted Season 7 vs. Occidental (12/2/22)

Free Throws Season 1 vs. Kennesaw State (12/12/22)

Free Throws Attempted

Jouson	2 vs. Komiosuw siulo (12/12/22)
<u>Steals</u>	

Season 1 vs. Kennesaw State (12/12/22) 1 vs. Occidental (12/2/22)

Blocked Shots Season

Minutes Played Season 19:35 vs. Occidental (12/2/22)



## 21 • MILES BYRD

GUARD • 6-7 • 175 • FRESHMAN - HS STOCKTON, CALIF. (LINCOLN HIGH)

### Quick Hits

 A four-star prospect according to 247Sports.com who was rated, at the time of his signing, the No. 89 recruit nationally, the No. 20 shooting guard and No. 10 overall in California.

### <u>As a Freshman (2022-23)</u>

- Collegiate debut came vs Cal State Fullerton (11/7) where he knocked down his first FG attempt.
   Scored a season-high eight points, incl. a season-best two 3-pointers, and dished out a season-high six assists vs. Occidental (12/2).
- Was 3-of-3 vs. Kennesaw State (12/12), the second game, out of three appearances, where he is
  perfect from the floor (also: vs. Cal State Fullerton).
- Appeared in back-to-back games (vs. Kennesaw State & UC San Diego) for the first time in his college career.

### High School

- A 2022 graduate of Lincoln High School in Stockton, California.
- A four-star prospect according to 247Sports.com who was rated, at the time of his signing, the No. 89 recruit nationally, the No. 20 shooting guard and No. 10 overall in California.
- In his senior campaign he averaged 17.2 points, 5.2 rebounds, 3.3 assists, 2.8 steals and 1.2 blocks according to MaxPreps.
- As a senior was a McDonald's All-American nominee, named first team All-Northern California by MaxPreps, first-team all-state by CalHiSports and the SacHiSports Winter Player of the Year, TCAL co-Most Valuable Player of the Year.
- In three varsity seasons, according to MaxPreps, his teams went 58-11, including 26-4 in Tri-City Athletic League (TCAL) action and, as a senior, won the TCAL title for the first time since 2018 and its first playoff game since 2013.
- He led the program to the state playoffs for the first time since 1982.
- In the classroom, earned inclusion on the West team of the All-Academic All-America Game as a senior and was an honor roll designee in six of his eight high school semesters
- In a shortened junior campaign, due to COVID, he averaged 16.8 points, 6.8 rebounds 3.5 assists, 3.5 steals and 2.2 blocks
- Chose San Diego State over the likes of Villanova, Washington, Minnesota, Saint Mary's, and Colorado State among others.

### **Trending**

In his last three appearances, is averaging 152.3 minutes, 5.0 points on 6-of-12 shooting (50.0 percent) and is dishing out 2.0 assists.

ZUZZ-Z3 GAME-BY-GAME STATISTICS											
Opponent	GS MP	FG	3FG	FT	O-D-R	PF	TP	A	TO	s	B
CAL STATE FULLERTON	3	1-1	0-0	0-0	0-0-0	0	2	0	0	0	0
BRIGHAM YOUNG	DNP										
at Stanford	DNP										
vs. Ohio State	INJ										
vs. Arizona	INJ										
vs. Arkansas	INJ										
UC IRVINE	INJ										
OCCIDENTAL	20	3-9	2-7	0-0	0-1-1	0	8	6	3	1	0
TROY	DNP										
<u>vs. Saint Mary's</u>	DNP										
KENNESAW STATE	11	3-3	0-0	1-2	0-0-0	2	7	0	0	1	0
UC SAN DIEGO	6	0-0	0-0	0-0	0-1-1	1	0	0	1	0	0
AIR FORCE	INJ										
<u>at UNLV</u>	DNP										
at Wyoming	DNP										_
NEVADA	DNP										
NEW MEXICO	DNP										
at Colorado State	DNP										
at Air Force											
UTAH STATE											
SAN JOSE STATE											
at Nevada											
BOISE STATE											_
<u>at Utah State</u>											
UNLV											
at Fresno State											
COLORADO STATE											
at New Mexico											_
at Boise State											
WYOMING											

2022-23 GAME-RV-GAME STATISTICS

### MISCELLANEOUS STATS/SAN DIEGO STATE RECORD

2022-	23 Season		Career	
Category	Games	SDSU W/L	Games	SDSU W/L
Double-Figure Scoring	0	0-0	0	0-0
15-Point Games	0	0-0	0	0-0
Led SDSU in Scoring	0	0-0	0	0-0
Led SDSU in Rebounding	0	0-0	0	0-0
Led SDSU in Assists	0	0-0	0	0-0
Multiple Three-Pointers	1	1-0	1	1-0
One Turnover or Less	3	3-0	3	3-0

Avg.

4.3

Consecutive Games	Current	Long
Consecutive Games Played	2	2*
Without Fouling Out	4	4*
Scoring A Point	-	3
At Least One Three-Pointer	-	1
One Turnover or Less	2	2*
* - Denotes an active streak		

Δ7

6

τo

4

RS

٥

ST

2

Pts

17

### BYRD CAREER STATISTICS

Year	G-GS	MinAvg.	FG-FGA	Pct.	3P-3PA	Pct.	FT-FTA	Pct.	OR	DR	Reb	Avg.	PF-D	
22-23	4-0	40-10.0	7-13	.538	2-7	.286	1-2	.500	0	2	2	0.5	3-0	

### SEASON HIGHS

I				
I	n		•	÷
I		n	1	Т

Season 6 vs. Kennesaw State (12/12/22)

Rebounds Season 8 vs. Occidental (12/2/22)

Assists Season 3 vs. Kennesaw State (12/12/22) 3 vs. Occidental (12/2/22)

### Field Goals

Season 2 vs. Kennesaw State (12/12/22) 2 vs. Occidental (12/22/22)

### Field Goals Attempted

Season 5 vs. Kennesaw State (12/12/22) 5 vs. Occidental (12/2/22)

### Three-Point Field Goals Season 2 vs. Kennesaw State (12/12/22)

Three-Point FG Attempted Season 4 vs. Kennesaw State (12/12/22)

### Free Throws

Season 2 vs. UC San Diego (12/20/22)

### Free Throws Attempted

2 vs. UC San Diego (12/20/22) 2 vs. Occidental (12/2/22)

### Steals Season

Season

**Blocked Shots** 

Season 1 vs. Occidental (12/2/22)

Minutes Played Season 24:58 vs. Occidental (12/2/22)



## 25 • ELIJAH SAUNDERS

### FORWARD • 6-8 • 240 • FRESHMAN - HS Phoenix, Ariz. (Sunnyslope High)

### Quick Hits

 A four-star prospect by 247Sports.com who was ranked No. 115 at his position nationally and No. 23 at power forward and No. 8 in Arizona.

### As a Freshman (2022-23)

- Made his collegiate debut vs. Cal State Fullerton (11/7) playing nine minutes.
   Scored his first collegiate points vs. Occidental (12/2), also hauled in a game-best eight rebounds
- Schea in Strist conegate points vs. occaental (12/2), also habita in a game-best eight reboold and recorded three assists.
- In hitting his first two 3-ptrs of the year, set a season-best w/ 6 points vs. Kennesaw State (12/12).

### <u>High School</u>

- A 2022 graduate of Sunnyslope High School in Phoenix, Arizona.
- As a senior, averaged 22.3 points, 8.4 rebounds, and 2.4 assists per game according to MaxPreps and had 11 double doubles.
- Physically is ready to play immediately and can score from all three levels.
- In three seasons at Sunnyslope, according to MaxPreps, his teams went 69-10, including 23-3 in league play & never finished worse than second place and won the 2021 6A state championship and 2021-22 6A Southwest title finishing ranked No. 6 in the state.
- The Arizona Republic honored him with inclusion on its All-Arizona team following both his junior and senior campaigns.
- Chose San Diego State over the likes of Miami, Notre Dame, South Carolina, St. John's and Virginia, and multiple teams in the Mountain West.

### <u>Trending</u>

- Has appeared four consecutive games, from Kennesaw State to at UNLY, the longest such streak of his career.
- In the games against Kennesaw State & UC San Diego, averaged 4.0 points on 33.3 percent shooting (2-of-6) from the floor, 40.0 percent (2-of-5) from the bonus distance, with 1.5 rebounds and 2.0 assists.

### 2022-23 GAME-BY-GAME STATISTICS

Opponent	GS	MP	FG	3FG	FT	O-D-R	PF	TP	Α	TO	S	B
CAL STATE FULLERTON		9	0-2	0-2	0-0	0-0-0	1	0	0	1	0	0
BRIGHAM YOUNG		DNP										
at Stanford		DNP										
<u>vs. Ohio State</u>		DNP										
<u>vs. Arizona</u>		4	0-2	0-1	0-0	0-0-0	1	0	0	0	0	0
<u>vs. Arkansas</u>		DNP										
UC IRVINE		DNP										
OCCIDENTAL		25	2-5	0-1	0-2	3-5-8	0	4	3	2	0	1
TROY		3	0-0	0-0	0-0	0-1-1	0	0	0	1	0	0
<u>vs. Saint Mary's</u>		DNP										
KENNESAW STATE		15	2-5	2-4	0-1	1-2-3	0	6	3	1	0	0
UC SAN DIEGO		10	0-1	0-1	2-2	0-0-0	0	2	1	1	0	0
AIR FORCE		6	0-0	0-0	0-0	0-1-1	0	0	0	0	0	0
at UNLV		3	0-0	0-0	0-0	0-0-0	0	0	0	1	0	0
at Wyoming		DNP										
NEVADA		DNP										
NEW MEXICO		4	0-0	0-0	0-0	0-2-2	0	0	1	0	0	0
at Colorado State		DNP										
at Air Force												
UTAH STATE												
SAN JOSE STATE												
<u>at Nevada</u>												
BOISE STATE												
<u>at Utah State</u>												
UNLV												
at Fresno State												
COLORADO STATE												
at New Mexico												_
at Boise State												
WYOMING												

### MISCELLANEOUS STATS/SAN DIEGO STATE RECORD

2022-	23 Season		Career			
Category	Games	SDSU W/L	Games	SDSU W/L		
Double-Figure Scoring	0	0-0	0	0-0		
15-Point Games	0	0-0	0	0-0		
Led SDSU in Scoring	0	0-0	0	0-0		
Led SDSU in Rebounding	1	1-0	1	1-0		
Led SDSU in Assists	0	0-0	0	0-0		
Multiple Three-Pointers	1	1-0	1	1-0		
One Turnover or Less	8	6-2	8	6-2		

Consecutive Games	Current	Long
<b>Consecutive Games Played</b>	1	4
Without Fouling Out	9	9*
Scoring A Point	-	2
At Least One Three-Pointer	-	1
One Turnover or Less	6	6*
* - Denotes an active streak		

SAU	<b>IDERS</b>	<b>CAREER S</b>	TATISTIC	S															
Year	G-GS	MinAvg.	FG-FGA	Pct.	3P-3PA	Pct.	FT-FTA	Pct.	OR	DR	Reb	Avg.	PF-D	AT	TO	BS	ST	Pts	Avg.
22-23	9-0	79-8.8	4-15	.267	2-9	.222	2-5	.400	4	11	15	1.7	2-0	8	7	1	0	12	1.3

Points

Season	18 vs. UC Irvine (11/29/22)
Career	19 vs. UC San Diego (12/22/21
Reboun	łc
<u>KCDUUII</u>	

Season	11 at UNLV (12/31/22
Career	15 at Arizona State (12/10/20)

### Assists

2 vs. Nevada (1/10/23) Season 2 at Wyoming (1/7/23) 2 vs. Troy (12/5/22) 4 vs. San José State (3/2/19) Career

### **Field Goals**

7 vs. UC Irvine (11/29/22) Season 9 vs. UC San Diego (12/22/21) Career

### Field Goals Attempted

11 vs. UC Irvine (11/29/22) Season Career 14 at UNLV (1/1/22)

### Three-Point Field Goals

1 vs. UC San Diego (12/20/22) Season Career 1 - 2x, last: vs. UC San Diego (12/20/22)

### Three-Point FG Attempted

### 1 vs. UC San Diego (12/20/22) Season 2 at Arizona State (12/10/20) Career

Free Throws

6 vs. Briaham Young (11/11/22) Season 8 vs. Nevada (1/7/21) Career

### **Free Throws Attempted**

Season Career	8 vs. Brigham Young (11/11/22) 12 at Brigham Young (11/12/21)
<b>Steals</b>	
Season	4 vs. Brigham Young (11/11/22)
	F N N · /1 /01 /00)

### Career 5 vs. New Mexico (1/31/22)

### **Blocked Shots**

Season 4 vs. Ohio State (11/21/22) Career 6 vs. Saint Mary's (12/22/20)

### Minutes Played

Season	30:38 vs. Troy (12/5/22)
Career	34:12 vs. Utah State (2/15/22)

### IN THE SDSU RECORD BOOK

### CAREER

**Blocked Shots** No. 3 - 201

### **Field Goal Percentage**

No. 10 - 5385 Rebounds

No. 3 - 775

### Victories

No. 9 - 94

### **Conference Victories** No. 10 - 45

Starts

No. 8 - 109 Games

No. 11 - 125

### **SINGLE SEASON**

**Blocked Shots** 

### No. 6 - 71 (2021-22)

Field Goal Percentage

### No. 13 - .578 (2020-21)

MENICALL CAREER CTATICTICS

MEN	<u>ISAH (A</u>	<u>ikfek zia</u>																	
Year	G-GS	MinAvg.	FG-FGA	Pct.	3P-3PA	Pct.	FT-FTA	Pct.	OR	DR	Reb	Avg.	PF-D	AT	TO	BS	ST	Pts	Avg.
18-19	34-20	642-18.9	72-133	.541	0-0	.000	46-65	.708	80	107	187	5.5	94-4	20	22	39	9	190	5.6
19-20	13-13	263-20.2	37-60	.617	0-0	.000	16-25	.640	27	62	89	6.8	30-0	4	14	22	10	90	6.9
20-21	28-27	600-21.4	88-152	.579	0-3	.000	51-85	.600	56	114	170	6.1	75-2	16	32	39	16	227	8.1
21-22	32-32	791-24.7	92-191	.482	1-4	.250	40-75	.533	76	145	221	6.9	89-4	20	40	71	27	225	7.0
<u>22-23</u>	18-17	388-21.6	46-86	.535	]-]	1.000	25-35	.714	34	74	108	6.0	37-3	10	20	30	17	118	6.6
TOTAL	125-109	2,685-21.5	335-622	.539	2-8	.250	178-285	.625	273	502	775	6.2	325-13	70	128	201	79	850	6.8



### NATHAN MENSAH (MEN-suh)

Opponent CAL STATE FULLERTON

BRIGHAM YOUNG

at Stanford

vs. Arizona

vs. Arkansas

UC IRVINE

TROY

OCCIDENTAL

vs. Saint Mary's

UC SAN DIEGO

AIR FORCE

at Wyoming

NEW MEXICO

at Air Force

UTAH STATE

<u>at Nevada</u> BOISE STATE

at Utah State UNLV

at Fresno State

at New Mexico

at Boise State

COLORADO STATE

SAN JOSE STAT

at Colorado State

at UNLV

NEVADA

KENNESAW STATE

vs. Ohio State

### FORWARD • 6-10 • 230 • SENIOR - 4L

LABADI, ACCRA, GHANA (FINDLEY PREP (NEV.)) 2021-22 Mountain West Defensive Player of the Year. Mountain West All-Defensive Team. Third-Team All-Mountain West

2020-21

A TO S

0

0

0

SDSU W/L

Λ 1 0

0

0 0 0

2

0 2

0 0

Honorable Mention All-Mountain West, Mountain West All-Defensive Team, Dr. Jim Malik Academic Achievement Award, Aztec Scholar-Athlete

MP

23

28

22 1-2 0-0 0-1

23

24 3-3 0-0 3-4

11

31

19

17 2-7 1-1 1-2

18

25

4-6

1-3 0-0 0-0

1-2 0-0 0-0

3-6

2-6 0-0 2-3

26 7-11 0-0 4-6

9 2-4 0-0 0-0 1-1-2

2-4 0-0 2-2 1-8-9

0-0 1-1 2-1-3

18 1-4 0-0 0-0 2-5-7

26 0-5 0-0 3-4 4-7-11

29 3-4 0-0 2-2 2-3-5

21 4-4 0-0 0-0

3-5 0-0 1-2

18 2-4 0-0 0-0

2022-23 GAME-BY-GAME STATISTICS

FG 3FG FT O-D-R

5-6 0-0 0-0 1-5-6

0-0 6-8 4-6-10

1-5-6

2-3-5

3-4-7

1-3-4

1-5-6

4-5-9

2-2-4

0-3-3

1-4-5

2-4-6

PF TP

> 10 0 0

14

### Quick Hits

- Utilizing the extra year of eligibility offered by the NCAA due to the COVID-19 pandemic.
- No. 12 active shot blocker in Division I (198 career blocks)
- Entered the season with 171 career blocks (No. 3 on the program's career list), currently at 196. . At Colorado State (1/18/23) became the second player in program history to achieve 800 points,
  - 700 rebounds and 200 blocked shots (also: Leonard Allen 1982-85) in his career. One of four active Division I players who have amassed at least 850 points, 775 rebounds, 200 blocks and hit two 3-pointers & the only one playing for the school where he started his college career

### As a Senior (2022-23 Season)

MW Rankings: No. 3 in blocks, No. 9 in rebounds, No. 10 in offensive rebounds, No. 13 in defensive rehounds

### NCAA Rankings: No. 56 in blocks, No. 56 in blocks per game

- Totaled 10 points, on 5-of-6 from the floor, and grabbed 6 rebounds vs. Cal State Fullerton (11/7). 14-point, 10 rebound double double vs. Brigham Young (11/11) is his first of the campaign and •
- seventh of his career.
- Posted a season-high 18 points off of 7-11 (63.6%) shooting from the floor in the win over UC Irvine (11/29)
- Knocked down his first 3-point attempts on the year, vs. UC San Diego (12/20).

### As a Senior (2021-22 Season)

MW Rankings: No. 1 in blocks, No. 5 in offensive rebs, No. 7 in rebounds, No. 11 in defensive rebounds, No. 15 in steals.

- NCAA Rankings: No. 26 in blocks, No. 30 in blocks per game, No. 146 in offensive rebounds per game, No. 166 in rebounds, No. 168 in rebounds per game, No. 304 in defensive rebounds per game Was one of five players nationally who are 6-10 or taller to block at least 71 shots a least one 3-pointer.
- Against Long Beach State (11/30) grabbed 11 rebounds without scoring a point and only Aztec to grab double digit boards without appearing in the scoring column, since the 1996-97 season.
- Recorded a block in 30-of-32 appearances & had at least two blocks in 22 contests.

### As a Junior (2020-21 Season)

<u>MW Rankings:</u> 3rd in blocks, 9th in offensive rebounds, 9th in rebounds, 14th in defensive NCAA Rankings: 64th in blocks, 97th in blocks per game, 170th in rebounds, 251st in o bounds per game, 314th in rebounds per game, 333rd in double doubles

- Led the team in field goal percentage, offensive, defensive and overall rebounds, and blocks. •
  - Recorded his fifth and sixth career double doubles.
- Was one of three players in Div. I, to record at least 18 points, 13 rebounds and 6 blocks in a game and had the best shooting .889 (8-of-9 FGs) & free throw percentage 1.000 (2-of-2).
- Had nine games with multiple blocks including a career-high six vs. Saint Mary's (12/22). •

### As A Sophomore (2019-20 Season)

- Despite the limited number of games his 22 blocks would have still ranked ninth in the MW and extrapolated out to 32 games, he would have led the league with 54.
- Shot a team-leading 61.7 percent (37-of-60), regardless of the number of games played.

### As a Freshman (2018-19 Season)

- <u>MW Rankings:</u> 5th in blocks, 10th in offensive rebounds, 16th in rebounds.
- 187 rebounds and a team-leading 39 blocks rank eighth and fourth, respectively, in SDSU's Division I freshman record book.
- Shot a team-high .541 (72-of-133) from the floor; the only player to shoot over .500 with a minimum of 100 shot attempts. •
  - Scored a season-high 16 points on 7-of-7 shooting against New Mexico, equaling a Mountain West & Viejas Arena single-game field goal percentage record.

### Trending

- Only Aztec, since 1996-97, to shoot 100 percent with a minimum 3 FGA and 7 rebounds in a game. Has done it three times including vs. Arizona (11/21).
- Has at least one block in 53 of his last 59 games, including two or more in 32 of those 53 outings. • •
- Has shot at least 50.0 percent in 13-of-17 games this season & for his career, when he shoots at least 40.0 percent, SDSU is 69-22.
- In seven career double doubles, averages 13.9 points on 65.5 percent shooting (38-of-58) and 11.7 boards, and the Aztecs are 6-1 in those contests.
- After a medical issue in 2019-20 that cost him 19 games of the season, has played in 77 straight, the most among active Aztecs who have only played for SDSU in their career.

and make at	WYOMING			
became the the start of				
	MISCELLANEOUS	STATS/SAN	DIEGO STATE	RECOR
	2022-23 Season		Career	
	Category	Games	SDSU W/L	G
re rebounds	Double-Figure Scoring	3	3-0	
offensive re-	15-Point Games	1	1-0	
	10-Rebound Games	2	2-0	

Double-Figure Scoring	3	3-0	30	25-5
15-Point Games	1	1-0	8	7-1
10-Rebound Games	2	2-0	17	15-2
Double-Doubles	1	1-0	7	6-1
Led SDSU in Scoring	1	1-0	9	5-4
Led SDSU in Rebounding	10	9-1	51	40-11
Led SDSU in Assists	0	0-0	1	1-0

12 11-1 92 68-24 One Turnover or Less

Consecutive Games	Current	Long
Double-Figure Scoring	-	4
Double-Figure Rebounding	-	2
Consecutive Games Played	78	78*
Without Fouling Out	1	24
Scoring A Point	18	33
With A Block	2	24
One Turnover or Less	1	15

- Denotes an active strea

Points

Season	12 at UNLV (12/31/22)
Career	14 at Air Force (1/22/21)

### Rebounds

Season	5 at UNLV (12/31/22)
	5 vs. Troy (12/5/22)
Career	8 at Colorado State (2/4/22)
	8 vs. Colorado State (1/8/22)
	8 at UNLV (1/1/22)

### **Assists**

Season	4 vs. Saint Mary's (12/10/22)
Career	4 vs. Saint Mary's (12/10/22)

### Field Goal

Season	6 at UNLV (12/31/22)
Career	6 at UNLV (12/31/22)

### **Field Goals Attempted**

Season	7 at UNLV (12/31/22)
Career	9 vs. UCLA (11/25/20)
	9 at Brigham Young (11/9/19)

### Three-Point Field Goals

Season 1 - 8x: last: vs. Colorado St. (3/11/22) Caree

### oint FG Attempted Three

Season	1 at Wyoming	(1/7/23)
	1 vs. Arizona (	11/22/22)
	1 vs. Brigham	Young (11/11/22)
Career	3 vs. Pepperdine	e (12/6/20)

### Free Throws

Season	2 vs. Ohio State (11/21/22)
Career	4 at Air Force (1/22/21)
	4 vs. UC Irvine (11/27/20)
	4 vs. Brown (12/29/18)

### **Free Throws Attempted**

son	2 vs. Arkansas (11/23/22)	
	2 vs. Ohio State (11/21/22)	
	2 vs. Brigham Young (11/11/22)	
	2 vs. Cal State Fullerton (11/7/22)	
er	8 vs. UC Irvine (11/27/20)	

### Steals

Care

Season	3 at Stanford (11/15/22)
Career	4 at UNLV (1/1/22)
	4 at Colorado State (2/12/19)

### **Blocked Shots**

Season	1 vs. Saint Mary's (12/10/22)
	1 vs. Arkansas (11/23/22)
Career	2 - 8x; last: at Wyoming (2/28/22)

### **Minutes Played**

Season	28:09 vs. Arkansas (11/23/22)
Career	30:34 vs. Creighton (3/17/22)

### IN THE SDSU RECORD BOOK

<b>CAREER</b>	

**Victories** No. 16 - 84 **Conference Victories** 

No. 13 - 44

### ADOD CADEED CTATICTICS

AKU	г сакі	<u>er Jiaiij</u>																	
Year	G-GS	MinAvg.	FG-FGA	Pct.	3P-3PA	Pct.	FT-FTA	Pct.	OR	DR	Reb	Avg.	PF-D	AT	TO	BS	ST	Pts	Avg.
18-19	31-0	453-14.6	37-83	.446	3-15	.200	19-31	.613	34	49	83	2.7	48-1	30	26	18	17	96	3.1
19-20	22-0	218-9.9	32-64	.500	0-6	.000	5-8	.625	26	24	50	2.3	23-0	8	13	5	8	69	3.1
20-21	20-7	278-13.9	33-68	.485	2-13	.154	15-31	.484	30	16	46	2.3	45-0	13	18	3	14	83	4.2
21-22	25-0	375-15.0	37-81	.457	3-9	.333	11-25	.440	39	43	82	3.3	36-0	13	21	7	25	88	3.5
<u>22-23</u>	16-0	240-15.0	33-45	.733	0-3	.000	4-9	.444	17	20	37	2.3	32-0	14	12	2	10	70	4.4
TOTAL	114-7	1,564-13.7	172-341	.504	8-46	.174	54-104	.519	146	152	298	2.6	184-1	78	90	35	74	406	3.6



**Quick Hits** 

## 33 • AGUEK AROP (ah-GWOOK ah-ROPE)

### FORWARD $\bullet$ 6-6 $\bullet$ 220 $\bullet$ SENIOR - 4L OMAHA, NEB. (OMAHA SOUTH HIGH)

- Is utilizing the extra year of eligibility offered by the NCAA due to the COVID-19 pandemic. Generally does not practice, to limit wear and tear on his body.
- In 66-of-114 career games, his defensive boards are fewer than or equal to his offensive rebounds.
- When he totals more offensive than defensive boards in a game (36 times), SDSU is 29-7 and in
- games where his offensive rebounds are greater than or equal his defensive numbers (66 times)
- SDSU is 53-13. Grabbed 95 offensive rebounds in 869 minutes in the previous three seasons, an average of 4.4 offensive boards per 40 minutes played.
- In the previous three years has pulled down more offensive (95) than defensive rebounds (83).
- Does all the little things that don't end up in the box score, but are needed to win games. .

### As a Senior (2022-23 Season)

- In 10 minutes vs. Cal State Fullerton (11/7) scored 2 pts, grabbed a rebound & had a steal.
- Against Brigham Young, became the third Aztec on the roster to play in at least 100 career ga for SDSU.
- Picked up a then season-best six points on 3-of-3 shooting from the floor vs. Stanford (11/15 Against Arkansas (11/23) scored 7 pts, the 5th time (4-1) in his career where he shot 100 per in a aame w/ a minimum of 3 FGA.
- Dished out a career-high 4 assists vs. Saint Mary's (12/10).

### As a Senior (2021-22 Season)

- MW Rankings: No. 10 in offensive rebounds • Appeared in 24 games, the most since he played in 31 as a freshman.
- Matched single-season bests for field goals (37) and 3-pointers (3) and set a new career-high 25 steals
- Snatched 39 offensive boards, a single-season high, and his 82 total rebounds was one off his career-best.
- Set a career-high at UNLY (1/1) with 8 rebounds and then matched it vs. Colorado State (1/8), & MISCELLANEOUS STATS/SAN DIEGO STATE RECORD at Colorado State (2/4).
- Was 6-of-7 at UNLV w/ a season-best 12 points, and matched a season best with five rebounds.

### As a Junior (2020-21 Season)

- Limited to 20 games, including earning his first seven career starts.
- In 9-of-20 games, totaled more offensive than defensive boards, including a season and career-high . five offensive boards vs. San Jose State (2/8).
- For the second consecutive season grabbed more offensive (30) than defensive rebounds (16).
- Scored a career-high 14 points at Air Force (1/22) where he went 5-of-5 from the floor and 4-of-6 . from the line.

### As a Sophomore (2019-20 Season

- Due to injury was limited to 22 games, all off the bench.
- The only Aztec to record more offensive rebounds (26) than defensive boards (24).
- In 11-of-22 games he had either more offensive than defensive rebounds or the two stats were • equal.

### As a Freshman (2018-19 Season)

- Had at least one offensive rebound in 10-of-11 aames to finish the season.
- Enjoyed two games in double figure scoring; vs. Brown (11 pts.) and vs. New Mexico (10 pts.)
- Had 83 rebounds in just 453 minutes this season (7.3 rebounds per 40 minutes).

### Trending

- When he grabs at least one offensive rebound, the Aztecs are 57-22, and when he has two or more offensive boards, SDSU has a 30-9 record. •
- Has shot .500 or better in 13-of-16 appearances this season and in 57 career games is 46-11 when he shoots at least .500 from the field.
- . Is playing a career-high 15.0 minutes per game in 2022-23.
  - For his career, per 40 minutes played, averages 10.4 points, 7.6 rebounds, 2.0 assists, 1.9 steals and 0.9 blocks.
- In five of his last nine games has more offensive boards than defensive & 146 of his 298 career rebounds have come on the offensive glass.

	UC SAN DIEGO	10	2-2	0-0	0-0	1-0-1	0	4	0	0	0	0
	AIR FORCE	11	0-0	0-0	0-0	0-1-1	1	0	1	0	1	0
	at UNLV	23	6-7	0-0	0-0	4-1-5	3	12	0	3	0	0
	at Wyoming	9	1-2	0-1	0-0	1-0-1	3	2	0	1	1	0
amoc	NEVADA	8	0-0	0-0	0-0	0-0-0	2	0	1	0	0	0
ames	NEW MEXICO	INJ										
	at Colorado State	23	2-3	0-0	1-1	0-3-3	2	5	0	1	0	0
5).	at Air Force											
ercent	UTAH STATE											_
sitem	SAN JOSE STATE											
	at Nevada											
	BOISE STATE											
	<u>at Utah State</u>											
	UNLV											
	at Fresno State											
	COLORADO STATE											
	at New Mexico											
	at Boise State											
n with	WYOMING											

2022-	23 Season		Career	
Category	Games	SDSU W/L	Games	SDSU W/L
Double-Figure Scoring	1	1-0	6	5-1
15-Point Games	0	0-0	0	0-0
Led SDSU in Scoring	0	0-0	0	0-0
Led SDSU in Rebounding	1	1-0	5	3-2
Led SDSU in Assists	1	0-1	4	2-2
Multiple Steals	1	1-0	14	8-6
One Turnover or Less	14	11-3	91	66-25

onsecutive Games	Current	Long
onsecutive Games Played	1	17
/ithout Fouling Out	111	111*
coring A Point	1	16
ne Turnover or Less	3	12
- Denotes an active streak		

W

PF

0

1-3-4

0-0-0

1-3-4

1-2-3

1-2-3

3-0-3

### FG 3FG FT O-D-R GS MP Opponent CAL STATE FULLERTON 10 1-1 0-0 0-2 0-1-1 16

17

28

12

21

DNP

BRIGHAM YOUNG

at Stanford

vs. Ohio State

vs. Arizona

vs. Arkansas

UC IRVINE

TR<u>OY</u>

OCCIDENTAL

vs. Saint Mary's

**KENNESAW STATE** 

2022-23 GAME-BY-GAME STATISTICS

1-3 0-1 0-2

2-3 0-0 2-2

3-3 0-0 1-2

1-2 0-0 0-0

18 3-4 0-1 0-0 1-2-3

20 4-5 0-0 0-0 3-2-5

5 1-2 0-0 0-0 0-0-0

3-5 0-0 0-0

3-3 0-0 0-0





### GAME 1 No. 19 San Diego State 80 Cal State Fullerton 57

Nov. 7, 2022 | San Diego, Calif. Steve Fisher Court at Viejas Arena | Att: 11,923

SAN DIEGO - Darrion Trammell hit three 3-pointers during a 29-10 run to open the second half and finished with 18 points for No. 19 San Diego State, which beat Cal State Fullerton 80-57 Monday night to begin one of the most eagerly anticipated seasons in school history.

Fellow newcomer Jaedon LeDee and Lamont Butler scored 11 points apiece and Nathan Mensah had 10 for the Aztecs, who won their 10th straight opener and their 17th in 18 seasons.

Vincent Lee scored 11 and Jalen Harris 10 for the Titans, the defending Big West Conference champions.

SDSU was the preseason pick to win the Mountain West Conference and Trammell was selected preseason newcomer of the year.

"I just play basketball," Trammell said. "All the accolades are nice but I came here to win. I have bigger things on my mind, tournament dreams. I'm all about the team."

Trammell made a 3-pointer to open the game. The Titans stayed close throughout the first half and the Aztecs made only two shots in the last five minutes to lead 32-25 at halftime.

But SDSU came to life in the opening minutes of the second half. Trammell hit a 3 and Keshad Johnson and Matt Bradley had slam dunks for a 44-29 lead that prompted the Titans to call a timeout. SDSU continued to pour it on with two more 3-pointers from Trammell and 3s from Butler and Micah Parrish. The Aztecs pushed the lead to 61-35 with 11:25 to go.

"We can wear teams down," Trammell said. "We've got a very deep team. Everyone has their own thing that they do. That's definitely going to carry us deep all year."

San Diego State coach Brian Dutcher said the Aztecs had too many turnovers in the first half so he called more set plays in the second half to get them into a pattern.

"I don't want to do that. I want to run, I want to play free and I want them to make better decisions on the break," Dutcher said. "I think that will come as the season goes on.

Cal State Ful		3FG	FT	R	F	TP	A	TO	S	B	MP
Lee *	3-5	0-0	5-6	5	3	11	2	1	0	1	27
<u>Harris</u> *	5-11	0-2	0-1	0	3	10	1	4	1	0	26
Jones *	2-8	2-5	3-3	2	3	9	0	4	0	0	31
<u>Wrightsell Jr. *</u>	3-10	0-6	2-2	3	2	8	1	5	0	0	28
<u>San Antonio</u> *	1-2	0-0	0-0	3	5	2	1	1	0	0	27
Eaton	2-4	0-1	0-0	3	1	4	1	1	1	0	14
Wade	1-4	0-2	1-1	7	1	3	0	1	0	2	22
Bastian	1-1	0-0	1-2	1	1	3	0	0	2	0	9
Doumbia	0-0	0-0	1-2	1	1	1	0	1	1	0	4
Carper	2-6	2-6	0-0	1	0	6	0	0	1	0	<u>9</u> 3
Blackmore	0-0	0-0	0-0	0	0	0	0	0	0	0	3
TEAM				5				0			
Totals	20-51	4-22	13-17	31	20	57	6	18	6	3	200
San Diego St	ate FG	3FG	FT	R	F	TP	A	TO	s	В	MP
Johnson *	1-4	0-1	2-4	3	1	4	2	1	0	0	17
Mensah *	5-6	0-0	0-0	6	3	10	0	0	1	1	23
Butler *	5-10	1-4	0-0	3	3	11	6	1	4	0	23
Trammell *	6-7	4-5	2-2	2	1	18	1	2	3	0	24
Bradley *	2-7	0-2	4-4	4	2	8	2	1	1	0	23
LeDee	4-9	0-1	3-6	4	1	11	3	1	1	0	18
Seiko	1-1	1-1	3-3	1	1	6	1	0	0	0	16
Parrish	1-3	1-1	2-2	0	0	5	2	1	1	0	21
Arop	1-1	0-0	0-2	1	2	2	0	1	1	0	10
Saunders	0-2	0-2	0-0	0	1	0	0	1	0	0	9
Byrd	1-1	0-0	0-0	0	0	2	0	0	0	0	<u>9</u> 3
Barnett	0-0	0-0	0-0	1	0	0	1	2	0	0	4
Johnson Jr.	0-0	0-0	0-0	0	1	0	0	0	0	0	
Alger	1-1	1-1	0-0	0	0	3	0	0	0	0	2
Ty. Broughton	0-0	0-0	0-0	0	0	0	0	1	0	0	4 2 2 2 2
Tr. Broughton	0-0	0-0	0-0	0	0	0	0	0	0	0	2
TEAM				5				0			
Totals	28-52	8-18	16-23	30	16	80	18	12	12	1	200

Halftime: San Diego State 32, Cal State Fullerton 25. FG%: San Diego State 42.3, Cal State Fullerton 40.7. 3FG%: San Diego State 25.0, Cal State Fullerton 0.0. FT%: Cal State Fullerton 100, San Diego State 66.7. Officials: John Higgins, Mike Reed, Tommy Johnson. Technicals: none.



### GAME 2 No. 19 San Diego State 82 Brigham Young 75

Nov. 11, 2022 | San Diego, Calif. Steve Fisher Court at Viejas Arena | Att.: 12,414

SAN DIEGO - Jaedon LaDee scored 26 points and Darrion Trammell added 21 to help No. 19 San Diego State beat rival BYU 82-75 on Friday night.

San Diego State led by two with 2 minutes left when Trammell hit a 3-pointer with the shot clock winding down to almost zero. BYU then respond to get back within two with 83 seconds left.

LaDee sealed the game with a layup that gave the Aztecs a fivepoint lead.

Spencer Johnson scored 17 points and Rudi Williams added 15 for BYU.

After a lackluster opening half, the Aztecs turned up their offense in the back-and-forth second half, but were unable to solve BYU's aggressive defense until the final minutes.

"I don't know if it was poetry, but it was hard-fought basketball," said Aztecs coach Brian Dutcher. "We've worn teams down in the first couple of games. We continue to play hard, even though we don't play great all the time. We just made enough plays to get a win today."

For BYU, San Diego State proved to be "a different animal" than Idaho State, the Cougars' season-opening opponent last Monday, reflecting Pope's post-game warning to his team after that tight five-point win.

Last Monday, when San Diego State opened its season with a convincing 80-57 win at home over Cal State Fullerton, 14 of its roster players saw action. That wasn't the case against BYU, as Dutcher went with his core starting lineup, with only four subs coming off the bench.

The Aztecs more than lived up to their preseason billing as a Top 20 team, which gave their raucous 2,500-strong student cheering section known as "The Show" plenty to cheer and jeer about.

Despite the loss, the Cougars retain a 50-26 overall advantage against SDSU. A year from now, the two teams are scheduled to meet in a non-conference game after BYU's move to the Big 12, ending 11 seasons in the WCC.

Friday night's first half ended with BYU holding a 4-point lead, 40-36 lead.

### **BIG PICTURE**

San Diego State: The Aztecs are widely favored to win the league title again under sixth-year coach Brian Dutcher.

Brigham Yo	unq	FG	3FG	FT	R	F	TP	Α	TO	S	В	MP
George	*	4-7	2-3	1-1	6	4	11	2	2	1	0	30
	*	5-6	0-0	4-4	4	4	14	1	2	0	1	24
Robinson	*	2-10	1-7	0-0	3	5	5	0	1	0	1	20
Williams	*	6-12	1-5	2-4	4	1	15	3	8	3	0	29
Johnson	*	7-11	3-5	0-0	7	2	17	1	2	0	0	33
Waterman		0-1	0-0	1-2	1	3	1	0	0	0	0	10
Ally Atiki		1-5	0-0	1-3	4	2	3	0	0	0	2	16
Stewart		1-6	1-5	1-2	1	3	4	1	1	1	0	12
Hall		1-2	0-0	0-0	1	2	2	2	4	0	0	15
Saunders		1-1	1-1	0-0	3	0	3	0	0	0	0	11
TEAM					3				0			
Totals	2	8-61	9-26	10-16	37	26	75	10	20	5	4	200
San Diego S	tate	FG	3FG	FT	R	F	TP	A	TO	s	В	MP
Johnson	*	2-3	0-0	0-0	2	2	4	0	0	0	0	7
Mensah	*	4-6	0-0	6-8	10	2	14	1	1	4	3	28
Butler	*	2-4	1-2	0-0	2	4	5	4	4	6	0	23
Trammell	*	6-13	3-5	6-8	3	1	21	4	1	1	0	35
	*	3-16	0-1	0-0	4	2	6	2	0	0	0	29
Seiko		0-1	0-1	0-0	2	3	0	1	0	0	0	16
LeDee		8-16	0-2	7-11	6	3	23	0	3	1	1	29
Parrish		0-3	0-2	7-8	2	0	7	2	1	3	0	19
Arop		1-3	0-1	0-2	4	2	2	1	0	1	0	16
TEAM					4	_			0		_	
Totals	2	6-65	4-14	26-37	39	19	82	15	10	16	4	200

Halftime: Brigham Young 40, San Diego State 36. FG%: Brigham Young 45.9, San Diego State 40.0. 3FG%: Brigham Young 34.6, San Diego State 28.6. FT%: San Diego State 70.3, Brigham Young 62.5. Officials: David Hall, Randy McCall, Verne Harris. Technicals: none.



### GAME 3 No. 17 San Diego State 74 Stanford 62

Nov. 15, 2022 | Stanford, Calif. Maples Pavilion | Att.: 3,945

STANFORD, Calif. — Jaedon LeDee scored 10 of his 14 points in the first half and No. 17 San Diego State beat Stanford for the first time, 74-62 on Tuesday night.

The Aztecs (3-0) never trailed to improve to 1-4 in the series. "We play pretty hard against anybody we play," San Diego State coach Brian Dutcher said. "I told them that we're on a really hard five-game stretch — BYU at home, Stanford at home and then three in Maui. Let's see how we do, if we're ready for that kind of challenge."

Lamont Butler had 11 points and six assists and Keshad Johnson added 11 points for the Aztecs.

Spencer Jones led Stanford (1-2) with 15 points, six rebounds and three blocks. Harrison Ingram had 11 points.

"We knew coming in it would be a battle and we'd have to play our A game to be able to get there," Stanford coach Jerod Haase said. "I don't think we played our A game but I also think that they certainly deserve a lot of credit for playing really well."

San Diego State had a 10-0 run early to open a 17-5 advantage and led by 17 in the first half.

Stanford closed the half on a 6-0 spurt to cut it to 41-30. The Cardinal later had a 10-2 run to get within six with 10:10 remaining, but the Aztecs answered with a 16-6 surge to put it out of reach.

"We kind of jumped on them in that first half a little bit and then they kind of fought back, as I thought," LeDee said. "We knew that they were going to fight back. They're at home. They're talented. It's just a little adversity for us. But we just kept wearing them down."

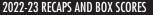
San Diego State scored 21 points off 17 Stanford turnovers. The Aztecs shot 51% from the field, making 8 of 21 3-point attempts. "I was most pleased that our point guards had 12 assists and one turnover," Dutcher said. "That kind of play from the point guard position will get you wins."

### **BIG PICTURE**

The Aztecs were victorious in their first road game of the season, fighting off every Stanford run in the second half. San Diego State displayed its depth and balance offensively, along with its usual tenacious defense. The Aztecs showed why they were picked first in the preseason Mountain West poll.

San Diego	Sto	nte FG	3FG	FT	R	F	TP	Α	TO	S	B	MP
Johnson	*	5-8	1-3	0-1	2	1	11	0	1	1	0	24
Mensah	*	1-2	0-0	0-1	6	2	2	0	3	0	0	22
Butler	*	3-5	2-3	3-4	0	3	11	6	0	1	1	28
Trammell	*	0-5	0-2	6-7	3	6	6	6	1	4	0	29
Bradley	*	3-10	1-5	0-0	5	4	7	0	2	0	1	22
Seiko		2-3	2-3	2-2	3	1	8	1	1	0	0	22
Parrish		3-7	2-5	1-1	2	4	9	0	0	0	0	18
LeDee		6-8	0-0	2-2	4	2	14	0	1	0	0	22
Arop		3-3	0-0	0-0	0	4	6	2	1	3	0	12
TEAM					2				1			
Totals		26-51	8-21	14-18	27	21	74	15	11	9	2	200
e. e .							-			~		
<u>Stanford</u>	~	FG	3FG	FT	R	F	TP	A	<u>T0</u>	S	B	MP
Keefe	*	3-5	0-0	3-5	4	2	9	0	2	0	0	24
	*	3-5 3-5	0-0 0-2	3-5 3-4	4	2	9 9	0 1	2 3	0	0	24 28
<u>Keefe</u> Angel Ingram	*	3-5 3-5 4-9	0-0 0-2 1-3	3-5 3-4 2-2	4 4 4	2 2 5	9 9 11	0 1 2	2 3 3	0 0 0	0 0 1	24 28 32
Keefe Angel	*	3-5 3-5	0-0 0-2	3-5 3-4	4 4 4 2	2 2 5 4	9 9	0 1 2 1	2 3 3 2	0	0	24 28 32 22
<u>Keefe</u> Angel Ingram	*	3-5 3-5 4-9	0-0 0-2 1-3	3-5 3-4 2-2	4 4 4	2 2 5 4 3	9 9 11	0 1 2	2 3 3	0 0 0	0 0 1	24 28 32
<u>Keefe</u> Angel Ingram O'Connell	*	3-5 3-5 4-9 0-2	0-0 0-2 1-3 0-2	3-5 3-4 2-2 1-2	4 4 4 2	2 2 5 4	9 9 11 1	0 1 2 1	2 3 3 2	0 0 0 1	0 0 1 0	24 28 32 22
<u>Keefe</u> Angel Ingram O'Connell Jones	*	3-5 3-5 4-9 0-2 0-4	0-0 0-2 1-3 0-2 0-1	3-5 3-4 2-2 1-2 0-1	4 4 4 2 3	2 2 5 4 3	9 9 11 1 0	0 1 2 1 3	2 3 3 2 2	0 0 0 1 1	0 0 1 0 0	24 28 32 22 27
Keefe Angel Ingram O'Connell Jones Silva	*	3-5 3-5 4-9 0-2 0-4 2-5	0-0 0-2 1-3 0-2 0-1 0-1	3-5 3-4 2-2 1-2 0-1 1-1	4 4 4 2 3 0	2 2 5 4 3 3	9 9 11 1 0 5	0 1 2 1 3 2	2 3 3 2 2 2 2	0 0 1 1 0	0 0 1 0 0 0	24 28 32 22 27 16
Keefe Angel Ingram O'Connell Jones Silva Jones	*	3-5 3-5 4-9 0-2 0-4 2-5 4-15	0-0 0-2 1-3 0-2 0-1 0-1 2-7	3-5 3-4 2-2 1-2 0-1 1-1 5-7	4 4 4 2 3 0 6	2 2 5 4 3 3 1	9 9 11 1 0 5 15	0 1 2 1 3 2 1	2 3 2 2 2 2 0	0 0 1 1 0 1	0 0 1 0 0 0 3	24 28 32 22 27 16 26
Keefe Angel Ingram O'Connell Jones Silva Jones Raynaud	*	3-5 3-5 4-9 0-2 0-4 2-5 4-15 3-5	0-0 0-2 1-3 0-2 0-1 0-1 2-7 0-1	3-5 3-4 2-2 1-2 0-1 1-1 5-7 1-2	4 4 4 2 3 0 6 3	2 2 5 4 3 3 1 1	9 9 11 1 0 5 15 7	0 1 2 1 3 2 1 0	2 3 2 2 2 2 0 1	0 0 1 1 0 1 0	0 0 1 0 0 0 3 0	24 28 32 22 27 16 26 15

Halftime: San Diego State 41, Stanford 30. FG%: San Diego State 59.3, Stanford 40.7. 3FG%: San Diego State 40.0, Stanford 22.2. FT%: San Diego State 100.0, Stanford 85.7. Officials: Tony Padilla, Mike Reed, Gregory Nixon. Technicals: none.





### GAME 4 No. 17 San Diego State 88 Ohio State 77

Nov. 21, 2022 | Lahaina, Maui Lahaina Civic Center| Att.: 2,400

LAHAINA, Maui – Matt Bradley scored 18 points before fouling out in the final minutes and helped No. 17 San Diego State rally from a slow start to beat Ohio State 88-77 Monday night in the first round of the Maui Invitational.

Lamont Butler and Micah Parrish had 15 points apiece and Adam Seiko added 14 for the Aztecs (4-0).

Sean McNeil scored 20 of his 22 points in the second half for Ohio State (3-1), which was playing away from Columbus for the first time this season. Brice Sensabuagh scored 17 and Bruce Thornton 13.

Ohio State threatened to turn the momentum three times in the final minutes but the Aztecs answered each time.

Tanner Holden made a dunk and was fouled by Bradley, which was determined to be flagrant. He made both free throws to pull the Buckeyes to 80-72. Sensabaugh made one of two free throws for the Buckeyes before Parrish drained a 3 to give the Aztecs a double-digit lead.

Bradley fouled out with 2:53 left and Thornton made both free throws to pull the Buckeyes to 83-75.

Darrion Trammell of SDSU then made two free throws with 1:49 left.

In a crazy sequence with more than 13 minutes left, the Buckeyes closed within four points but then saw SDSU extend the lead back to double digits. Sensabaugh made a 3-pointer and there was a foul away from the play allowing the Buckeyes to keep the ball, and McNeil made a jumper to pull OSU to 51-47.

But the Aztecs came back to score eight points in less than a minute to jump ahead 59-47. Parrish had consecutive 3s and Butler had a steal and fed Aguek Arop for a layup. The Aztecs extended the run to 17-5 on a 3-pointer by Seiko.

Bradley made 4 of 6 3-pointers, including one to start the second half for a 40-26 lead. He scored 10 points in the first half, when the Aztecs missed their first eight shots and fell behind 5-0 before Seiko made a jumper about five minutes in to get SDSU on the board. Bradley began to heat up, including hitting two 3-pointers.

Seiko and Lamont Butler also hit big 3s to help the Aztecs to a 37-26 halftime lead.

Ohio State	e	FG	3FG	FT	R	F	TP	Α	TO	S	В	MP
Sueing	*	3-11	0-1	0-0	6	2	6	1	1	1	1	23
Key	*	3-8	0-0	1-1	3	4	7	1	0	0	1	21
Thorton	*	4-8	2-5	3-3	3	5	13	3	1	2	0	25
McNeil	*	9-14	3-7	1-1	2	3	22	1	1	0	0	31
Likekele	*	0-5	0-1	2-2	5	1	2	1	3	0	0	29
Sensabaugh	1	5-10	2-4	5-6	5	1	17	0	1	0	1	24
Holden		1-3	0-1	2-2	3	1	4	1	0	0	0	23
Gayle Jr.		1-5	0-3	0-0	0	1	1	2	1	1	0	11
Okpara		2-2	0-0	0-0	2	0	4	0	1	0	1	12
TEAM					5				0			
						~ ~		•	•		4	200
Totals		28-66	7-22	14-15	34	20	77	9	8	4	4	200
San Diego		ite FG	3FG	FT	R	F	TP	A	TO	s	B	MP
	*				<b>R</b>	<b>F</b>	<u>TP</u>	<b>A</b> 2	-	-	-	
San Diego	*	ite FG	3FG	FT	R 5 5	<b>F</b> 1	<b>TP</b> 6 2	A 2 0	TO	s	B	<u>MP</u> 21 23
<mark>San Diego</mark> Johnson Mensah Butler	* * *	te FG 2-4	<b>3FG</b> 0-1	FT 2-3	R 5 5 2	<b>F</b>	<u>TP</u>	<b>A</b> 2	<b>TO</b>	<b>S</b> 0	B	<u>MP</u> 21
<mark>San Diego</mark> Johnson Mensah Butler Trammell	* * *	te FG 2-4 1-3	3FG 0-1 0-0 1-3 0-3	FT 2-3 0-0	R 5 5	<b>F</b> 1 2 2	TP 6 2 15 6	A 2 0 3 4	<b>TO</b> 0 1 0	<b>S</b> 0	<b>B</b> 0 4	<u>MP</u> 21 23
San Diego Johnson Mensah Butler Trammell Bradley	* * *	te FG 2-4 1-3 6-12	3FG 0-1 0-0 1-3	FT 2-3 0-0 2-2	R 5 5 2	<b>F</b> 1 2 2	<b>TP</b> 6 2 15	A 2 0 3	<b>TO</b> 0 1	<b>S</b> 0 0	<b>B</b> 0 4	MP 21 23 31 23 18
<mark>San Diego</mark> Johnson Mensah Butler Trammell	* * *	te FG 2-4 1-3 6-12 1-8	3FG 0-1 0-0 1-3 0-3	FT 2-3 0-0 2-2 4-6	<b>R</b> 5 5 2 2	<b>F</b> 1 2 2	TP 6 2 15 6	A 2 0 3 4	<b>TO</b> 0 1 0	<b>S</b> 0 1	B 0 4 0	MP 21 23 31 23
San Diego Johnson Mensah Butler Trammell Bradley	* * *	te FG 2-4 1-3 6-12 1-8 6-11	3FG 0-1 0-0 1-3 0-3 4-6	FT 2-3 0-0 2-2 4-6 2-2	<b>R</b> 5 5 2 2 1	<b>F</b> 1 2 2 1 5	TP 6 2 15 6 18	A 2 0 3 4 1	<b>TO</b> 0 1 0 1 2	<b>S</b> 0 1 1 0	B 0 4 0 0 0	MP 21 23 31 23 18
San Diego Johnson Mensah Butler Trammell Bradley Seiko	* * *	te FG 2-4 1-3 6-12 1-8 6-11 5-6	3FG 0-1 0-0 1-3 0-3 4-6 2-3	FT 2-3 0-0 2-2 4-6 2-2 2-2 2-2	<b>R</b> 5 5 2 2 1 5	<b>F</b> 1 2 2 1 5 1	<b>TP</b> 6 2 15 6 18 14	A 2 0 3 4 1 0	<b>TO</b> 0 1 0 1 2 1	<b>S</b> 0 1 1 0 0	B 0 4 0 0 0 0	MP 21 23 31 23 18 21
San Diego Johnson Mensah Butler Trammell Bradley Seiko Parrish	* * *	te FG 2-4 1-3 6-12 1-8 6-11 5-6 6-8	<b>3FG</b> 0-1 0-0 1-3 0-3 4-6 2-3 3-5	FT 2-3 0-0 2-2 4-6 2-2 2-2 2-2 0-1	<b>R</b> 5 5 2 2 2 1 5 5	<b>F</b> 1 2 1 5 1	<b>TP</b> 6 2 15 6 18 14 15	A 2 0 3 4 1 0 1	<b>TO</b> 0 1 0 1 2 1 0	<b>S</b> 0 1 1 0 0 0	B 0 4 0 0 0 0 0 0	MP 21 23 31 23 18 21 22
San Diego Johnson Mensah Butler Trammell Bradley Seiko Parrish LeDee	* * *	te FG 2-4 1-3 6-12 1-8 6-11 5-6 6-8 2-6	<b>3FG</b> 0-1 0-0 1-3 0-3 4-6 2-3 3-5 0-0	FT 2-3 0-0 2-2 4-6 2-2 2-2 2-2 0-1 2-2	<b>R</b> 5 5 2 2 2 1 5 5 5 5	F 1 2 1 5 1 1 2	<b>TP</b> 6 2 15 6 18 14 15 6	A 2 0 3 4 1 0 1	<b>TO</b> 0 1 0 1 2 1 0 1	<b>S</b> 0 1 1 0 0 0 0	B 0 4 0 0 0 0 0 0	MP 21 23 31 23 18 21 22 20

Halftime: San Diego State 37, Ohio State 26. FG%: San Diego State 50.8, Ohio State 42.4. 3FG%: San Diego State 47.6, Ohio State 42.4. FT%: Ohio State 93.3, San Diego State 80.0. Officials: Jeff Clark, Lee Cassell, Tommy Morissey. Technicals: none.



### GAME 5 No. 14 Arizona 87 No. 17 San Diego State 70

Nov. 22, 2022 | Lahaina, Maui Lahaina Civic Center| Att.: 2,400

LAHAINA, Maui – Courtney Ramey and Kerr Kriisa scored 21 points apiece and No. 14 Arizona pulled away in the second half to beat 17th-ranked San Diego State 87-70 on Tuesday night in the semifinals of the Maui Invitational.

Arizona (5-0) will play No. 10 Creighton in Wednesday's championship game. San Diego State will take on No. 9 Arkansas in the consolation finals.

Azuola Tubelis had all 14 of his points in the first half and Ramey scored 12 for Arizona. A twisting layup by Tubelis on an alley-oop pass gave the Wildccats a 31-15 lead at 5:06 before intermission. Darrion Trammell hit a 3-pointer for San Diego State and turned two steals into layups to help the Aztecs close out the half on an 18-6 run to get within 37-33.

Keshad Johnson had two rebound baskets and a three-point play dunk and San Diego State used a 9-3 spurt to grab a 42-40 lead just 2:40 into the second half. It was the Aztecs first and only lead of the game.

Pelle Larsson sank a 3-pointer, Trammell missed a 3 and Oumar Ballo followed with a three-point play to put Arizona up 46-42. The Wildcats upped their lead to 10 on a Ballo free throw with 11:43 remaining and pushed it to 71-56 on a Cedric Henderson jumper with 6:58 left to play.

Ramey, a graduate transfer from the University of Texas, hit all five of his 3-point shots in his second game with Arizona. Kerr added five assists. Ballo finished with 12 points and nine rebounds before fouling out. Henderson scored 10.

Trammell topped San Diego State with 21 points. Micah Parrish scored 10.

Arizona, which came in leading the nation shooting 62.9% from the floor, shot 58.6% against the Aztecs and made 9 of 20 from beyond the arc. SDSU shot 38% overall and made only 3 of 19 from distance. GAME 6 No. 9 Arkansas 78 No. 17 San Diego State 74

> Nov. 23, 2022 | Lahaina, Maui Lahaina Civic Center| Att.: 2,400

LAHAINA, Maui - Trevon Brazile had 20 points and nine rebounds off the bench, Ricky Council scored 19 points, and No. 9 Arkansas defeated No. 17 San Diego State 78-74 in overtime on Wednesday night to take third place at the Maui Invitational.

Kamani Johnson's two-handed follow of a missed layup tied the game as time ran out in regulation. In overtime, a 3-pointer by Darrion Trammell gave the Aztecs a 70-69 lead with 3:56 left but Council countered with a jumper that gave the Razorbacks a lead they would not surrender. In the final seconds, the Aztecs' Matt Bradley missed a potential tying layup with 3 seconds left and Johnson made a pair of free throws to seal the win.

San Diego State had a couple of chances to wrap up a win in the final minute or so of regulation. Bradley's reverse layup gave the Aztecs a 65-63 lead with 1:02 remaining and Adam Seiko added two free throws for a 67-63 lead with 17 seconds left. But the Aztecs' Lamont Butler fouled Anthony Black, who made both free throws, then the Razorbacks trapped the inbounds pass and Brazile came up with a steal. A few seconds later, Johnson followed a miss by Black and the game went to overtime.

Bradley scored 23 points, making 9 of 20 shots and grabbing seven rebounds for the Aztecs (4-2). Trammell scored 13 points and Keshad Johnson added 10 points with seven rebounds.

Black finished with 15 points for Arkansas (5-1).

The teams combined to miss their first 17 3-point attempts before Brazile hit one for Arkansas with 19:41 left in the game. Arkansas finished 3 for 17 from distance and San Diego State made 2 of 18.

Despite the rough 3-point shooting, Arkansas managed to shoot 40% from the field and San Diego State finished at 43.5%.

San Diego	Stat	e FG	3FG	FT	R	F	TP	A	T0	S	B	MP
Johnson	*	3-6	0-0	2-3	5	2	8	0	1	0	0	16
Mensah	*	3-3	0-0	3-4	7	2	9	0	0	2	1	24
Butler	*	2-8	0-2	0-0	0	4	4	1	5	1	0	25
Trammell	*	6-16	1-7	8-9	2	4	21	2	1	3	0	30
Bradley	*	1-8	0-2	3-4	3	2	5	0	2	0	0	22
Seiko		1-2	0-1	0-0	1	0	2	0	0	1	0	21
Parrish		4-7	2-5	0-0	4	2	10	0	2	1	0	24
LeDee		1-7	0-0	3-4	3	2	5	1	1	3	0	14
Arop		3-4	0-1	0-0	3	1	6	0	1	0	0	18
Saunders		0-2	0-1	0-0	0	1	0	0	0	0	0	4
TEAM					3				0			
Totals	2	24-63	3-19	19-24	30	20	22	70	4	11	1	200

Arizona		FG	3FG	FT	R	F	TP	Α	TO	S	В	MP
Tuebelus	*	6-8	0-0	2-2	7	4	14	1	4	0	2	27
Ballo	*	5-6	0-0	2-5	9	5	12	2	2	2	1	29
Ramey	*	8-12	5-5	0-0	6	4	21	1	1	1	0	27
Larrson	*	3-6	1-3	0-0	5	3	7	3	3	0	0	31
Krissa	*	6-14	3-10	6-6	4	0	21	5	5	1	0	32
Henderson		5-9	0-2	0-1	2	2	10	2	1	0	0	27
Bal		0-1	0-0	0-0	3	2	0	2	2	1	1	14
Veesaar		1-2	0-0	0-0	1	1	2	0	0	1	0	10
Boswell		0-0	0-0	0-0	0	1	0	1	0	0	0	3
TEAM					4		_	_	0	_	_	
Totals		34-58	9-20	10-14	41	22	87	16	10	6	4	200

Halftime: Arizona 37, San Diego State 33. FG%: Arizona 58.6, San Diego State 38.1.

3FG%: Arizona 45.0, San Diego State 15.8. FT%: San Diego State 79.2, Arizona 71.4. Officials: Jeff Clark, Rob Riley, Jeb Hartness. Technicals: none.

- <u>37</u> -04	5	10	1	1	0	1	35
	5	0					
		7	1	2	1	0	11
-52	2	9	0	3	1	0	21
-22	0	13	2	2	2	0	33
-5 7	1	23	1	1	3	0	35
-21	3	6	0	0	0	0	15
-22	1	2	1	3	1	0	16
-21	2	2	1	2	1	0	28
-2 3	4	7	1	0	0	1	28
4				1			
23 34	23	74	8	15	9	2	225
	-2         2           -5         7           -2         1           -2         2           -2         1           -2         3           4	$\begin{array}{cccccccccccccccccccccccccccccccccccc$	$\begin{array}{cccccccccccccccccccccccccccccccccccc$	$\begin{array}{cccccccccccccccccccccccccccccccccccc$	$\begin{array}{c ccccccccccccccccccccccccccccccccccc$	$\begin{array}{c ccccccccccccccccccccccccccccccccccc$	$\begin{array}{c ccccccccccccccccccccccccccccccccccc$

Arkansas		FG	3FG	FT	R	F	TP	Α	TO	S	B	MP
Walsh	*	3-7	0-2	1-2	5	4	7	2	1	0	1	33
Mitchell	*	0-0	0-0	2-2	3	1	2	0	0	1	0	11
Black	*	3-11	0-2	9-10	5	2	15	1	4	1	0	39
Council IV	*	6-19	0-3	7-11	3	3	19	4	3	2	0	41
Davis	*	1-4	0-2	0-0	2	0	2	1	1	0	0	17
Brazile		6-14	3-8	5-8	9	3	20	0	1	2	0	40
Mitchell		3-3	0-0	0-0	3	3	6	0	1	0	2	14
Graham		0-0	0-0	0-0	0	0	0	0	0	0	0	2
Dunning Jr.		0-0	0-0	0-0	0	1	0	0	1	1	0	8
Johnson		2-2	0-0	3-5	7	3	7	0	1	2	0	19
TEAM					3				3			
Totals		24-60	3-17	27-38	40	20	78	8	16	9	3	225

Halftime: San Diego State 35, Arkansas 26. FG%: San Diego State 43.5, Arkansas 40.0. 3FG%: Arkansas 17.6, San Diego State 11.1. FT%: San Diego State 78.3, Arkansas 71.1. Officials: Terry Oglesby, Byron Jarrett, Jeb Hartness. Technicals: Matt Bradley (San Diego State)



### GAME 7 No. 24 San Diego State 72 UC Irvine 69

Nov. 29, 2022 | San Diego, Calif. Steve Fisher Court at Viejas Arena | Att.: 12,414

SAN DIEGO — Micah Parrish hit a 3-pointer from the left corner with 2.4 seconds left to give host No. 24 San Diego State a comefrom-behind 72-69 win over UC Irvine on Tuesday night.

"I knew it was good," Parrish said of his winning shot. "As soon as it left my hand, I looked away. I looked back and I saw it was in."

Nathan Mensah scored 18 points to lead the Aztecs (5-2), who came into the game looking to rebound after consecutive defeats to Arizona and Arkansas at the Maui Invitational last week.

"Players are just tired from the flight. It is a long trip," Mensah said of the journey back from Hawaii and having to face a tough Anteaters squad. "It was not just a hangover from Maui but also we played good competition in UC Irvine."

DJ Davis scored 28 points to lead the Anteaters (6-2), who had a three-game winning streak snapped.

"UC Irvine's guards are dynamic," San Diego State coach Brian Dutcher said. "You go out there to take away the three away, you can't give him (Davis) the three."

Davis was 4-for-6 on threes despite the attempt by the Aztecs defense to limit his perimeter shots.

"He shot so far away I couldn't believe it," Dutcher said of Davis. "So you are going to give him angles. You are guarding him 30 feet from the hoop and he is going to get by you."

It was a tight game throughout, especially in the second half when the lead see-sawed between the teams. San Diego State maintained a small advantage throughout the first half and lead 32-30 at the break.

"The first game after Hawaii is always tough. I have been around long enough to know that. It's super tough when you schedule a team that is 6-1 and playing really good basketball," Dutcher said. "We made a lot of mistakes in the first half. Offensively too careless with the ball."

Matt Bradley had 14 points for the Aztecs and had the crucial assist to Parrish for the game-winner.

"Matt is one of the best passers on the team. I know last year he led the team in assists and he doesn't get enough credit for that," Parrish said. "He is a brilliant passer when he doesn't have a shot." San Diego State shot 6-for-21 for three-point shooting but hit several huge threes in the final minutes, which clinched the win.

UC Irvine		FG	3FG	FT	R	F	TP	Α	TO	S	B	MP
Tillis	*	3-6	1-2	0-0	8	1	7	1	2	3	0	21
Leuchten	*	0-2	0-1	0-0	5	3	0	0	1	0	0	20
Baker	*	6-11	2-4	0-0	1	4	14	0	2	1	0	23
Crockrell II	*	2-5	0-0	0-0	1	1	4	2	1	0	0	23
Davis	*	9-17	4-6	6-7	2	2	28	2	4	2	0	31
Keeler		3-4	0-0	2-2	2	2	8	0	0	0	1	16
McBirney-Grif	fin	0-0	0-0	0-0	0	0	0	1	0	0	0	5
Butler		0-2	0-1	0-0	1	0	0	1	0	0	0	12
Hohn		0-4	0-1	4-5	5	1	4	4	3	1	0	17
Hutchison		1-1	0-0	0-0	2	2	0	0	0	0	0	7
Henry		1-3	0-1	0-0	1	1	2	2	1	0	0	14
Ujadughele		0-1	0-1	0-0	0	2	0	0	0	0	0	12
TĖAM					3				2			
Totals	2	5-56	7-17	12-14	31	19	69	13	16	7	1	200
San Dieao S	tat	e FG	3FG	FT	R	F	TP	Δ	TO	s	В	MP
<u>San Diego S</u> Johnson	tat *	e <b>FG</b> 3-5	3FG 1-3	FT 3-6	<b>R</b> 4	<b>F</b> 3	<b>TP</b> 10	<b>A</b>	<u>то</u> 2	<b>s</b>	<b>B</b>	<u>MP</u> 26
Johnson										-		<u>MP</u> 26 26
Johnson Mensah	*	3-5	1-3	3-6	4	3	10 18	1	2	1	1	26 26
Johnson Mensah Butler	*	3-5 7-11	1-3 0-0	3-6 4-6	4	3	10	1 0	2 2	1	1	26 26 30
Johnson Mensah Butler Trammell	* * *	3-5 7-11 3-7	1-3 0-0 0-3	3-6 4-6 0-0	4 6 4	3 2 4	10 18 6	1 0 4	2 2 1	1 1 3	1	26 26 30 31
Johnson Mensah Butler Trammell	* * *	3-5 7-11 3-7 3-8	1-3 0-0 0-3 1-3	3-6 4-6 0-0 0-0	4 6 4 1	3 2 4 3	10 18 6 7	1 0 4 5	2 2 1 3	1 1 3 1	1 1 1 0	26 26 30
Johnson Mensah Butler Trammell Bradley	* * *	3-5 7-11 3-7 3-8 5-12	1-3 0-0 0-3 1-3 1-5	3-6 4-6 0-0 0-0 3-4	4 6 4 1 6	3 2 4 3 1	10 18 6 7 14	1 0 4 5 2	2 2 1 3 4	1 1 3 1	1 1 1 0 0	26 26 30 31 24
Johnson Mensah Butler Trammell Bradley Parrish LeDee	* * *	3-5 7-11 3-7 3-8 5-12 3-7	1-3 0-0 0-3 1-3 1-5 2-3	3-6 4-6 0-0 0-0 3-4 1-2	4 6 4 1 6 5	3 2 4 3 1	10 18 6 7 14 9	1 0 4 5 2 0	2 2 1 3 4 2	1 1 3 1 1	1 1 0 0 0	26 26 30 31 24 21 13
Johnson Mensah Butler Trammell Bradley Parrish	* * *	3-5 7-11 3-7 3-8 5-12 3-7 0-2	1-3 0-0 0-3 1-3 1-5 2-3 0-1	3-6 4-6 0-0 0-0 3-4 1-2 0-0	4 6 4 1 6 5 3	3 2 4 3 1 1 0	10 18 6 7 14 9 0	1 0 4 5 2 0 3	2 2 1 3 4 2 0	1 1 3 1 1 1 0	1 1 0 0 0 0	26 26 30 31 24 21
Johnson Mensah Butler Trammell Bradley Parrish LeDee Arop	* * *	3-5 7-11 3-7 3-8 5-12 3-7 0-2 1-2	1-3 0-0 0-3 1-3 1-5 2-3 0-1 0-0	3-6 4-6 0-0 0-0 3-4 1-2 0-0 0-0	4 6 4 1 6 5 3 3 3	3 2 4 3 1 1 0 1	10 18 6 7 14 9 0 2	1 0 4 5 2 0 3 0	2 2 1 3 4 2 0 0	1 3 1 1 1 0 0	1 1 0 0 0 0 0	26 26 30 31 24 21 13 12

Halftime: San Diego State 32, UC Irvine 30. FG%: UC Irvine 43.5, San Diego State 38.7. 3FG%: UC Irvine 50.0, San Diego State 21.4. FT%: UC Irvine 75.0, San Diego State 55.6. Officials: Gerry Pollard, Keith Kimble, Larry Spaulding. Technicals: DJ Davis, Pierre Cockrell II (UC Irvine)



### GAME 8 No. 24 San Diego State 95 Occidental 57

Dec. 2, 2022 | San Diego, Calif. Steve Fisher Court at Viejas Arena | Att.: 12,115

**SAN DIEGO -** Adam Seiko scored 20 points, including six 3s, to lead No. 24 San Diego State over Division III Occidental 95-57 on Friday night.

The Aztecs (6-2) hit 19 of 37 shots from 3-point range. They won their second in a row after consecutive defeats to Arizona and Arkansas at the Maui Invitational.

"We found our mission, we were moving the ball around. It was good to see it go in for everybody," Seiko said. "We put that (Maui Invitational losses) behind us. ...We want to just get better from here on out."

San Diego State did not use regulars Aguek Arup (knee) and Darrion Trammell (hamstring).

"We sat them intentionally, they could have both played if we needed them," coach Brian Dutcher said. "We tried to get them extra rest leading into Monday because Monday will be a difficult game (hosting Troy)."

Occidental (2-3) trailed 30-18 with 7:40 left in the first half. The Aztecs then broke loose and led 59-29 at the break.

"It was the first zone we have seen all year," Dutcher said. "So that is good because Troy plays some zone and they will zone us on Monday."

Seven players for the Aztecs hit 3s, including four for Micah Parrish. Dutcher said his team needs to hit seven 3s a game in the Mountain West Conference on average.

Against Occidental, the Aztecs were hitting 3s in bunches, including 13 for 22 in the first half.

"It's fun to see the basketball go in and to make 19 3s, I think it was an arena record ... 26 assists, everybody that played scored a basket," Dutcher said. "I thought Matt Bradley was absolutely sensational."

Bradley had nine points and dished out eight assists.

"Matt moved it freely, he got everybody sharing the ball," Dutcher said. "He is by far our best playmaker so when he is playing like that everybody gets involved."

Aiden Williams scored 14 points for the overmatched Tigers.

Occidental		FG	3FG	FT	R	F	TP	Α	TO	S	B	MP
Hollerich	*	6-10	0-2	0-0	5	1	12	3	4	0	1	27
Hakl	*	2-4	0-0	0-0	2	2	4	1	3	3	0	22
Cassidy	*	1-2	0-0	0-0	1	0	2	2	1	1	1	16
Shipp	*	5-11	1-3	0-0	2	2	11	6	2	1	0	34
Waldman	*	3-9	1-3	0-0	5	1	7	1	1	0	0	28
Williams		5-11	4-8	0-0	5	2	14	1	3	1	0	26
Nolet		0-2	0-1	0-0	1	1	0	0	1	0	0	9
Koretz		0-2	0-1	0-0	0	2	0	1	1	1	0	15
Clotfelter		2-3	1-2	2-2	0	2	7	0	0	0	0	9
Ellis		0-0	0-0	0-0	1	0	0	0	0	0	0	3
Wilson		0-1	0-0	0-0	1	1	0	0	0	0	0	3
Miller		0-2	0-0	0-0	2	0	0	0	0	0	0	3
Cheung		0-0	0-0	0-0	0	0	0	0	0	0	0	3
Preston		0-0	0-0	0-0	0	0	0	0	0	0	0	1
Amsler		0-0	0-0	0-0	0	0	0	0	0	0	0	1
TEAM					1				1			
Totals		24-57	7-21	2-2	26	14	57	15	17	7	2	200
Totals San Diego	Sta		7-21 3FG	2-2 FT	26 R	14 F	57 TP	15 A	17 T0	7 S	2 B	200 MP
	Sta *									-	-	
San Diego		te FG	3FG	FT	R	F	TP	A	TO	s	В	MP
San Diego Johnson	*	te FG 3-3	3FG 0-0	<b>FT</b>	<b>R</b>	<b>F</b>	<u>TP</u>	<b>A</b>	<b>TO</b>	<b>S</b> 0	<b>B</b>	<u>MP</u> 15
<mark>San Diego</mark> Johnson Parrish	*	te FG <u>3-3</u> 5-11	<b>3FG</b> 0-0 4-9	<b>FT</b> 0-0 0-1	<b>R</b> 5	<b>F</b>	<b>TP</b> 6	<b>A</b> 1	<b>TO</b> 1 2	<b>S</b> 0	<b>B</b> 1	<u>MP</u> 15 25
<mark>San Diego</mark> Johnson Parrish Mensah	* * *	te FG 3-3 5-11 2-4	<b>3FG</b> 0-0 4-9 0-0	FT 0-0 0-1 0-0	R 5 2 2	<b>F</b> 1 0	<b>TP</b> 6 14 4	A 1 0	<b>TO</b> 1 2 0	<b>S</b> 0 1	<b>B</b> 1 0	<u>MP</u> 15 25 9
San Diego Johnson Parrish Mensah Butler	* * *	te FG 3-3 5-11 2-4 3-5	3FG 0-0 4-9 0-0 2-3	FT 0-0 0-1 0-0 1-2	<b>R</b> 5 2 2 4	<b>F</b> 1 0 0	<b>TP</b> 6 14 4 9	A 1 0 1 3	<b>TO</b> 1 2 0	<b>S</b> 0 1 1 0	B 1 0 1 0	MP 15 25 9 17
San Diego Johnson Parrish Mensah Butler Bradley	* * *	te FG 3-3 5-11 2-4 3-5 3-4	<b>3FG</b> 0-0 4-9 0-0 2-3 3-4	FT 0-0 0-1 0-0 1-2 0-0	R 5 2 2 4 4	F 1 0 0 0	TP 6 14 4 9 9	A 1 0 1 3 8	<b>TO</b> 1 2 0 1	<b>S</b> 0 1 1 0	B 1 0 1 0 0	MP 15 25 9 17 24
San Diego Johnson Parrish Mensah Butler Bradley Seiko	* * *	te FG 3-3 5-11 2-4 3-5 3-4 7-11	3FG 0-0 4-9 0-0 2-3 3-4 6-9	FT 0-0 0-1 0-0 1-2 0-0 0-0	<b>R</b> 5 2 2 4 4	F 1 0 0 0 0	<b>TP</b> 6 14 4 9 9 20	A 1 0 1 3 8 1	<b>TO</b> 1 2 0 1 1 0	<b>S</b> 0 1 1 0 1 0	B 1 0 1 0 0 0	<u>MP</u> <u>15</u> <u>25</u> <u>9</u> <u>17</u> <u>24</u> <u>18</u>
San Diego Johnson Parrish Mensah Butler Bradley Seiko LeDee Saunders	* * *	te FG 3-3 5-11 2-4 3-5 3-4 7-11 2-4	3FG 0-0 4-9 0-0 2-3 3-4 6-9 0-0	FT 0-0 0-1 0-0 1-2 0-0 0-0 3-4	<b>R</b> 5 2 2 4 4 1 5	F 1 0 0 0 0 0	TP 6 14 4 9 9 9 20 7	A 1 0 1 3 8 1 2	<b>TO</b> 1 2 0 1 1 1 0 0	<b>S</b> 0 1 1 0 1 0 0	B 1 0 1 0 0 0 0 0	MP 15 25 9 17 24 18 17
San Diego Johnson Parrish Mensah Butler Bradley Seiko LeDee Saunders	* * *	te FG 3-3 5-11 2-4 3-5 3-4 7-11 2-4 2-5	<b>3FG</b> 0-0 4-9 0-0 2-3 3-4 6-9 0-0 0-1	FT 0-0 0-1 0-0 1-2 0-0 0-0 0-0 3-4 0-2	<b>R</b> 5 2 2 4 4 1 5 8	F 1 0 0 0 0 0 1 0	TP 6 14 4 9 9 20 7 4	A 1 0 1 3 8 1 2 3	<b>TO</b> 1 2 0 1 1 0 0 0 2	<b>S</b> 0 1 1 0 1 0 0 0	B 1 0 1 0 0 0 0 0	MP 15 25 9 17 24 18 17 25
San Diego Johnson Parrish Mensah Butler Bradley Seiko LeDee Saunders Byrd	* * *	te FG 3-3 5-11 2-4 3-5 3-4 7-11 2-4 2-5 3-9	3FG 0-0 4-9 0-0 2-3 3-4 6-9 0-0 0-1 2-4	FT 0-0 0-1 0-0 1-2 0-0 0-0 3-4 0-2 0-0	<b>R</b> 5 2 2 4 4 1 5 8 1	F 1 0 0 0 0 0 1 0 0	TP 6 14 4 9 9 20 7 4 8	A 1 0 1 3 8 1 2 3 6	<b>TO</b> 1 2 0 1 1 0 0 2 3	<b>S</b> 0 1 0 1 0 0 0 0 0	B 1 0 1 0 0 0 0 0 1 0	MP 15 25 9 17 24 18 17 25 20
San Diego Johnson Parrish Mensah Butler Bradley Seiko LeDee Saunders Byrd Johnson Jr.	* * *	te FG 3-3 5-11 2-4 3-5 3-4 7-11 2-4 2-5 3-9 3-5	<b>3FG</b> 0-0 4-9 0-0 2-3 3-4 6-9 0-0 0-1 2-4 0-0	FT 0-0 0-1 0-0 1-2 0-0 0-0 3-4 0-2 0-0 2-2	R 5 2 2 4 4 1 5 8 1 3	F 1 0 0 0 0 0 0 1 0 0 0 0 0 0	TP 6 14 4 9 9 20 7 4 8 8 8	A 1 0 1 3 8 1 2 3 6 1	<b>TO</b> 1 2 0 1 1 0 0 2 3 1	<b>S</b> 0 1 0 1 0 0 0 0 0 1 0	B 1 0 0 0 0 0 0 1 0 1	MP 15 25 9 17 24 18 17 25 20 14
San Diego Johnson Parrish Mensah Butler Bradley Seiko LeDee Saunders Byrd Johnson Jr. Barnett	* * *	te FG 3-3 5-11 2-4 3-5 3-4 7-11 2-4 2-5 3-9 3-5 1-4	3FG 0-0 4-9 0-0 2-3 3-4 6-9 0-0 0-1 2-4 0-0 1-2	FT 0-0 0-1 0-0 1-2 0-0 0-0 3-4 0-2 0-0 2-2 0-0	R 5 2 2 4 4 1 5 8 1 3 2	F 1 0 0 0 0 0 0 1 0 0 0 1	TP 6 14 4 9 9 20 7 4 8 8 8 3	A 1 0 1 3 8 1 2 3 6 1 0	<b>TO</b> 1 2 0 1 1 0 0 2 3 1 1 1	<b>S</b> 0 1 1 0 1 0 0 0 0 1 0 1	B 1 0 0 0 0 0 0 1 0 1 0	MP 15 25 9 17 24 18 17 25 20 14 11

Halftime: San Diego State 59, Occidental 29. FG%: San Diego State 52.2, Occidental 42.1.

Figure 2. and Digg State 57. (Containing 27.) So and Digg State 57.2. (October 12.1.) 3FG%: San Digg State 57.4. (October 101 33.3. FT%- October 101 00.0.) San Digg State 54.5. Officials: John Higgins, Paul Szelc, Ryan Holmes. Technicals: none.



Dec. 5, 2022 | San Diego, Calif. Steve Fisher Court at Viejas Arena | Att.: 12,038

SAN DIEGO - Matt Bradley scored 19 points and No. 22 San Diego State beat Troy 60-55 on Monday night.

Darrion Trammell made a layup in traffic, converted two free throws and forced a key steal in the final three minutes to seal the win for the Aztecs (7-2).

"Another hard-fought game," San Diego State coach Brian Dutcher said. "The schedule has been tough on us, there is no question about that. We knew Troy was good, they had our full attention."

Aamer Muhammad scored 21 points for the Trojans (6-4). "Muhammad was dynamic," Dutcher said. "He created space and shoots it. Whether we had a guard or a big on him, you weren't doing anything about that."

Both teams had been averaging about 80 points per game. Troy relied on a pesky defense to limit the Aztecs to 4-for-22 shooting on 3-pointers.

"Troy took away all of our entries, they do a great job denying," Dutcher said. "We were 12 of 13 from the line, that is really good free throw shooting in a close game so that was part of the win."

San Diego State's defense limited the Trojans to 32.8% shooting for the game. The Aztecs shot 41.5% from the floor.

"The key to the game is Troy hit seven 3s in the first half and if they would have made seven in the second half they would have won, but they only made two," Dutcher said. "We guarded like crazy tonight.... Our defense won the game."

Troy played without guard Duke Miles and forward Nate Tshimanga, who were both in concussion protocol. Additionally, forward Lydell Geffrard left the game with an apparent right knee injury after playing only two minutes in the first half.

"We are grinding games out -- we have had a hard schedule. We have played a lot of great teams," Trammell said. "But we are a tough group of guys, so it is going to pay off."

The Aztecs won points in the paint versus Troy, 30-16, allowing them to get just enough offense to win.

"We our pulling out a lot of tough games," Bradley said. "It's been tough but I'm happy with our record and where we sit right now."

Troy		FG	3FG	FT	R	F	TP	Α	TO	S	В	MP
Williams	*	3-9	0-1	2-2	6	4	8	1	3	1	1	30
Turner	*	1-4	0-0	1-3	4	2	3	1	2	2	0	31
Punter	*	1-7	1-5	0-0	7	1	3	0	1	1	0	27
McNeill	*	0-1	0-0	0-0	1	1	0	1	2	0	1	17
Phillips	*	3-9	1-6	0-0	5	2	7	2	2	0	0	26
Muhammaa		6-17	4-10	5-6	1	3	21	2	0	2	0	26
Eugene		4-8	2-4	0-0	1	2	10	3	4	1	0	29
Fields		1-3	1-2	0-0	1	1	3	0	1	0	0	12
Geffrard		0-0	0-0	0-0	0	0	0	0	1	0	0	2
TEAM					6				1			
Totals		19-58	9-28	8-11	32	16	55	10	17	1	2	200
C D'	<b>.</b>		250			F	TD		-	s	В	
San Diego	510		3FG	FT	R	<u>r</u> 0	TP	<u>A</u>	<u>T0</u>			MP
Johnson	*	0-3	0-2	0-0	2							
Mensah	*			1.0			0	0	2	0	0	14
Butler		3-5	0-0	1-2	9	Ő	7	2	1	1	1	31
		2-6	1-4	0-0	9	0	7	2	1	1	1 0	31 22
Trammell	*	2-6 4-13	1-4 1-6	0-0 5-5	9 2 4	0 3 4	7 5 14	2 3 4	1 2 2	1 2 2	1 0 0	31 22 36
<u>Bradley</u>		2-6 4-13 7-10	1-4 1-6 1-3	0-0 5-5 4-4	9 2 4 4	0 3 4 1	7 5 14 19	2 3 4 2	1 2 2 2 2	1 2 2 0	1 0 0	31 22 36 30
<u>Bradley</u> Arop	*	2-6 4-13 7-10 4-5	1-4 1-6 1-3 0-0	0-0 5-5 4-4 0-0	9 2 4 4 5	0 3 4 1 2	7 5 14 19 8	2 3 4 2 1	1 2 2 2 1	1 2 2 0 1	1 0 0 0 0	31 22 36 30 20
<u>Bradley</u> Arop Parrish	*	2-6 4-13 7-10 4-5 0-4	1-4 1-6 1-3 0-0 0-2	0-0 5-5 4-4 0-0 0-0	9 2 4 4 5 2	0 3 4 1 2 1	7 5 14 19 8 0	2 3 4 2 1 0	1 2 2 2 1 2	1 2 2 0 1	1 0 0 0 0	31 22 36 30 20 14
<u>Bradley</u> Arop	*	2-6 4-13 7-10 4-5	1-4 1-6 1-3 0-0	0-0 5-5 4-4 0-0	9 2 4 4 5	0 3 4 1 2	7 5 14 19 8	2 3 4 2 1	1 2 2 2 1	1 2 2 0 1	1 0 0 0 0	31 22 36 30 20
Bradley Arop Parrish Seiko LeDee	*	2-6 4-13 7-10 4-5 0-4	1-4 1-6 1-3 0-0 0-2	0-0 5-5 4-4 0-0 0-0	9 2 4 4 5 2 2 2 2 2	0 3 4 1 2 1	7 5 14 19 8 0 3 4	2 3 4 2 1 0	1 2 2 2 1 2	1 2 2 0 1	1 0 0 0 0	31 22 36 30 20 14 19 11
<u>Bradley</u> Arop Parrish Seiko	*	2-6 4-13 7-10 4-5 0-4 1-6	1-4 1-6 1-3 0-0 0-2 1-5	0-0 5-5 4-4 0-0 0-0 0-0	9 2 4 4 5 2 2 2	0 3 4 1 2 1 0	7 5 14 19 8 0 3	2 3 4 2 1 0 0	1 2 2 1 2 1 2 0	1 2 2 0 1 1 2	1 0 0 0 0 0	31 22 36 30 20 14 19
Bradley Arop Parrish Seiko LeDee	*	2-6 4-13 7-10 4-5 0-4 1-6 1-1	1-4 1-6 1-3 0-0 0-2 1-5 0-0	0-0 5-5 4-4 0-0 0-0 0-0 0-0 2-2	9 2 4 4 5 2 2 2 2 2	0 3 4 1 2 1 0 2	7 5 14 19 8 0 3 4	2 3 4 2 1 0 0 0	1 2 2 1 2 1 2 0	1 2 2 0 1 1 2 0	1 0 0 0 0 0 0 0 0	31 22 36 30 20 14 19 11

Halftime: Troy 33, San Diego State 29. FG%: San Diego State 41.5, Troy 32.8. 3FG%: Troy, 32.1, San Diego State 18.2. FT%: San Diego State 92.3, Troy 72.7. Officials: Verne Harris, May Bonner, Marcus Hicks. Technicals: Parrish (San Diego State), Williams (Troy).

### 2022-23 RECAPS AND BOX SCORES



### <u>GAME 10</u> Saint Mary's 68 No. 22 San Diego State 61

Dec. 10, 2022 | Phoenix, Ariz. Footprint Center | Att.: 4,781

**PHOENIX** – Aidan Mahaney scored 20 points, Alex Ducas added 17 and Saint Mary's knocked off No. 22 San Diego State 68-61 in the Jerry Colangelo Classic on Saturday.

Two of the nation's best defensive teams got offensive early at the home of the NBA's Phoenix Suns before the Gaels (8-3) tightened up to take a nine-point second-half lead.

The Aztecs (7-3) took their turn clamping down to pull within 59-56, but Saint Mary's quickly pushed the lead back to seven. Saint Mary's hit 7 of 8 free throws down the stretch to knock off the Aztecs a week after playing a close game again top-ranked Houston.

Matt Bradley had 13 points and Keshad Johnson added 12 to lead San Diego State, which shot 3 of 15 from the 3-point arc.

Saint Mary's arrived in the desert No. 8 in defensive efficiency according to KenPom.com, and San Diego State was No. 18.

So, of course, the game turned into an offensive showdown.

Ducas scored in a variety of ways, putting up 10 points in the first 7 1/2 minutes and 14 by halftime. Johnson took his turn next, scoring eight quick points, and the Gaels shot 13 of 24 in the first half.

San Diego State made 13 of 26 shots in the first half, the last Micah Parrish's 3-point half-court heave at the buzzer to tie the game at 35-all.

Saint Mary's started clamping down defensively in the second half, holding San Diego State scoreless for more than five minutes to build a five-point lead. The Aztecs finally hit a shot, but went on another scoreless drought of nearly four minutes, falling behind 59-50 on a 3-pointer by Ducas.

San Diego State tried to fight back, but the Gaels pushed them away to pull out a key nonconference win.

Saint Mar	y's	FG	3FG	FT	R	F	TP	Α	TO	S	B	MP
Bowen	*	1-4	1-3	0-0	5	5	3	0	0	0	0	33
Saxen	*	3-6	0-0	0-0	9	4	6	3	0	2	3	31
Johnson	*	6-12	0-3	3-5	6	4	15	2	2	4	0	34
Mahaney	*	6-9	2-3	6-6	1	4	20	1	4	0	0	33
Ducas	*	6-13	2-5	3-3	4	4	17	0	1	2	0	38
Wessels		1-1	0-0	1-2	3	1	3	1	0	0	0	9
Marciulionis		1-3	1-3	0-1	0	2	3	1	0	0	0	12
Jefferson		0-1	0-1	0-0	0	0	0	0	0	0	0	5
Howell		0-0	0-0	1-2	1	0	1	0	1	1	0	6
TEAM					3				3			
Totals		24-49	6-18	14-20	32	24	68	8	11	9	3	200
								•			•	200
<u>San Diego</u>	Sta	te FG	3FG	FT	R	F	TP	A	то	s	B	MP
<u>San Diego</u> Johnson	*	te FG 5-6	3FG	<b>FT</b>	<b>R</b> 4	0		-	<b>TO</b>	-	-	
							TP	A	TO	s	В	MP
Johnson	*	5-6	1-2	1.1	4	0	<b>TP</b> 12	<b>A</b>	<b>TO</b>	<b>S</b>	<b>B</b>	<u>MP</u> 20
Johnson Mensah	*	5-6 2-4	1-2 0-0	1-1 0-0	4	0	<b>TP</b> 12 4	A 0 0	<b>TO</b> 0 2	<b>S</b> 1	<b>B</b> 0	<u>MP</u> 20 18
Johnson Mensah Butler	* *	5-6 2-4 3-7	1-2 0-0 0-1	1-1 0-0 5-8	4 4 3	0 5 2	<b>TP</b> 12 4 11	A 0 0 2	<b>TO</b> 0 2 0	<b>S</b> 1 0	<b>B</b> 0 1	<u>MP</u> 20 18 30
Johnson Mensah Butler Trammell	* * *	5-6 2-4 3-7 3-11	1-2 0-0 0-1 1-4	1-1 0-0 5-8 0-1	4 4 3 2	0 5 2 3	<b>TP</b> 12 4 11 7	A 0 0 2 4	<b>TO</b> 0 2 0 2	<b>S</b> 1 0 1	B 0 1 0 0	MP 20 18 30 27
Johnson Mensah Butler Trammell Bradley	* * *	5-6 2-4 3-7 3-11 4-13	1-2 0-0 0-1 1-4 0-4	1-1 0-0 5-8 0-1 5-5	4 4 3 2 5	0 5 2 3 2	<b>TP</b> 12 4 11 7 13	A 0 0 2 4 0	<b>TO</b> 0 2 0 2 3	<b>S</b> 1 0 1 0 0	B 0 1 0 0 0	MP 20 18 30 27 30
Johnson Mensah Butler Trammell Bradley Seiko	* * *	5-6 2-4 3-7 3-11 4-13 0-2	1-2 0-0 0-1 1-4 0-4 0-2	1-1 0-0 5-8 0-1 5-5 0-1	4 4 3 2 5 1	0 5 2 3 2 2 2	<b>TP</b> 12 4 11 7 13 0	A 0 0 2 4 0 0	<b>TO</b> 0 2 0 2 3 1	<b>S</b> 1 0 1 0 0 0	B 0 1 0 0 0 0	MP 20 18 30 27 30 16
Johnson Mensah Butler Trammell Bradley Seiko LeDee	* * *	5-6 2-4 3-7 3-11 4-13 0-2 2-4	1-2 0-0 0-1 1-4 0-4 0-2 0-0	1-1 0-0 5-8 0-1 5-5 0-1 0-0	4 4 3 2 5 1 8	0 5 2 3 2 2 2 2 2	<b>TP</b> 12 4 11 7 13 0 4	A 0 2 4 0 0 1	<b>TO</b> 0 2 0 2 3 1 2	<b>S</b> 1 0 1 0 0 0 0	B 0 1 0 0 0 0 0 0	MP 20 18 30 27 30 16 18
Johnson Mensah Butler Trammell Bradley Seiko LeDee Parrish	* * *	5-6 2-4 3-7 3-11 4-13 0-2 2-4 1-4	1-2 0-0 0-1 1-4 0-4 0-2 0-0 1-2	1-1 0-0 5-8 0-1 5-5 0-1 0-0 1-2	4 4 3 2 5 1 8 1	0 5 2 3 2 2 2 2 2 1	TP 12 4 11 7 13 0 4 4	A 0 2 4 0 0 1 0	<b>TO</b> 0 2 0 2 3 1 2 1 2 1	<b>S</b> 1 0 1 0 0 0 0 0	B 0 1 0 0 0 0 0 0 0	MP 20 18 30 27 30 16 18 18

Halftime: San Diego State 25, Saint Mary's 35. FG%: Saint Mary's 49.0, San Diego State 41.1. 3FG%: Saint Mary's 33.3, San Diego State 20.0. FT%: Saint Mary's 70.0, San Diego State 66.7. Officials: Nate Harris, Justin Sharrion, Tom Nunez. Technicals: none.



### <u>GAME 11</u>

### San Diego State 88 Kennesaw State 54

Dec. 12, 2022 | San Diego, Calif. Steve Fisher Court at Viejas Arena | Att.: 11,532

**SAN DIEGO** – San Diego State's men's basketball team, led by a game-high 19 points off the bench from Micah Parrish, defeated Kennesaw State 88-54 on Monday night at Steve Fisher Court at Viejas Arena.

"Well, it felt great to be back in Viejas, we had a great crowd," Aztec head coach Brian Dutcher said. "They brought the energy and that's what I put on the board: we have to bring energy. It feels like we're playing every other night, but we've had a pretty good schedule. It's balanced out. Sometimes it just feels like you're playing every other night and so I was concerned about this game. I knew Kennesaw had a week off before us. We played a tough game against Saint Mary's in Phoenix, [had a] one day prep, but we did a really good job on that one day."

The 34-point loss was the Owls worst since a 35-point loss to No. 9-ranked Creighton in the 2020-21 season.

Parrish's 19 points are a season-high and one off his career-high, 20 points, which he achieved three times at Oakland.

Leading 39-25 at the intermission, SDSU shot 65.2 percent in the second half (15-of-23), finished the game at 50.8 percent (31of-61) and had 21 assists on their 31 made buckets.

Joining Parrish in double-digits were Darrion Trammell and Jaedon LeDee, who each finished with 14 points. LeDee was 10-for-11 from the free throw line and pulled down seven rebounds.

Up 18-14 with 11:03 to play in the first half, SDSU went on an 11-0 run over the succeeding 3:30 to take its first double digit lead, 29-14 and had at 14-point advantage going into the half.

The Aztecs put together another double-digit scoring run in the second half, 10-0, led by eight points from LeDee. San Diego State pushed its lead to 40 points with 5:11 to play before earning the 34-point win.

SDSU used a size advantage to outscore the Owls 40-to-16 in the paint and 14-2 in second chance points

SDSU outrebounded the Owls 39-28 with Nathan Mensah pulling down a game-high nine boards and added three blocked shots.

Kennesaw State was led by Kasen Jennings' 17 points.

Kennesaw St	ate FG	3FG	FT	R	F	TP	Α	TO	S	В	MP
<u>Robinson</u> *	1-5	0-0	1-2	2	1	3	2	1	1	0	18
<u>Burden *</u>	2-8	0-2	2-2	2	2	6	3	2	1	0	24
Youngblood *	2-3	2-2	0-0	1	3	6	1	5	0	0	20
<u>Stroud</u> *	0-7	0-4	0-0	5	1	0	0	1	1	0	22
<u>Jennings</u> *	4-9	4-8	5-6	2	2	17	2	1	3	0	28
Peterson	2-2	0-0	1-2	1	4	5	1	1	0	0	7
<u>Rodgers</u>	2-4	1-2	0-0	4	1	5	1	2	2	0	25
<u>Ademokoya</u>	1-2	1-2	1-3	2	3	4	1	1	0	0	18
Cottle	3-6	0-2	2-3	1	4	8	0	4	1	1	19
LaRue	0-2	0-1	0-0	2	4	0	1	2	0	1	2
Nkomba	0-1	0-0	0-2	1	0	0	0	0	0	0	4
<u>Harris</u>	0-0	0-0	0-0	0	0	0	0	0	0	0	4
TEAM				5				1			
Totals	17-49	8-23	12-20	28	25	54	12	21	9	2	200
San Diego St		3FG	FT	R	F	TP	A	TO	S	B	MP
<u>Johnson</u> *	2-2	0-0	3-4	6	1	7	2	0	0	0	20
<u>Mensah</u> *	2-4	0-0	2-2	9	1	6	0	0	0	3	19
<u>Butler</u> *	4-7	1-2	0-2	1	4	9	3	2	4	0	23
<u>Trammell</u> *	5-13	2-7	2-2	4	2	14	4	0	2	0	24
<u>Bradley</u> *	2-7	0-3	0-0	2	1	4	4	3	1	0	22
Parrish	8-13	3-7	0-1	2	4	19	0	0	2	0	26
LeDee	2-3	0-0	10-11	7	3	14	2	1	2	0	17
Arop	1-2	0-0	0-0	0	2	2	1	1	0	0	5
Saunders	2-5	2-4	0-1	3	0	6	3	1	0	0	15
Byrd	3-3	0-0	1-2	0	2	7	0	0	1	0	11
Johnson Jr.	0-0	0-0	0-0	1	0	0	0	2	0	0	6
Barnett	0-1	0-0	0-0	0	1	0	2	1	0	0	5
Alger	0-1	0-1	0-0	0	0	0	0	0	0	0	4
Broughton, Ty.	0-0	0-0	0-0	1	0	0	0	1	1	0	3
TEAM				3				0			
Totals	31-61	8-24	18-25	39	21	88	21	12	13	3	200

Halftime: San Diego State 39, Kennesaw State 25. FG%: San Diego State 50.8, Kennesaw State 34.7. 3FG%: Kennesaw State 34.8, San Diego State 33.3. FT%: San Diego State 72.0, Kennesaw State 60.0. Officials: David Hall, Kelly Pfeifer, Chad Shepherd. Technicals: none.



### GAME 12 San Diego State 62 UC San Diego 46

Dec. 20, 2022 | San Diego, Calif. Steve Fisher Court at Viejas Arena | Att.: 12,414

SAN DIEGO – San Diego State wrapped up non-conference play Tuesday with a 62-46 triumph over UC San Diego at Viejas Arena.

With the victory, the Aztecs remain unbeaten in 13 all-time meetings against the Tritons.

Darrion Trammell was the lone player to reach double figures for SDSU (9-3), finishing with 18 points on 6-of-11 from the floor, including a 4-of-6 from beyond the arc, while Jaedon LeDee grabbed a career-high 12 rebounds.

However, both teams witnessed their share of offensive struggles, with the Aztecs shooting 36.1 percent from the floor (22-61) compared to the Tritons' 31.6 percent pace (18-57).

SDSU connected on 10-of-24 tries from three-point range (41.7 percent), while UCSD (5-7) was just 5-for-28 (17.9 percent) on its long-range attempts.

In addition, the Scarlet and Black maintained a sizeable 47-31 advantage in rebounds and a 17-10 edge in points off turnovers to help fuel their win.

The Aztecs never trailed, opening a 11-0 lead through the first five-plus minutes, capped by a Keshad Johnson dunk.

SDSU limited the Tritons to 22.2 percent shooting (6-27) in the first half, including draining just 2-of-15 from three-point range (13.3 percent).

Conversely, Trammell shouldered much of the Aztecs' offensive burden, nailing triples on three consecutive possessions late in the half to give the hosts a commanding 35-16 lead by intermission.

SDSU missed its first nine shots of the second period; however, UCSD could draw no closer than 13 points after Justin DeGraaf's layup cut the margin to 35-22 with 15 minutes remaining.

Unfazed, the Aztecs responded with a 16-3 blitz to quash any Triton comeback hopes. Nathan Mensah scored all six of his points during the run, including his first trey of the season at the 10:05 mark to give SDSU its largest lead of the night at 51-26.

In addition to Trammell's production, which included four assists, the Aztecs received nine points from Johnson, while Matt Bradley and Micah Parrish pulled down six rebounds apiece, with the latter notching a collegiate best.

After a slow start, UCSD's Bryce Pope scored 16 of his game-high 20 points on 7-of-11 shooting in the second half, while Francis Nwaokorie totaled nine points and seven boards for the Tritons in the loss.

UC San Dieg	o FG	3FG	FT	R	F	TP	A	TO	S	B	MP
Nwaokorie *	3-11	0-3	3-5	7	3	9	1	2	0	1	36
Tshimanga *	1-4	0-0	2-2	6	4	4	0	3	0	0	20
Anderson III *	1-6	0-3	0-0	2	3	2	0	4	1	1	20
Pope *	9-17	2-8	0-1	4	0	20	0	1	5	0	34
Roquemore *	1-5	1-2	0-0	5	0	3	0	2	5	0	34
Kosakowski	1-7	1-6	0-0	1	0	3	1	0	0	0	17
DeGraff	1-1	0-0	0-0	1	2	2	0	2	0	0	11
Patterson	0-3	0-3	0-0	0	1	0	1	0	0	0	14
Vulikic	1-3	1-3	0-0	1	1	3	1	1	1	0	14
TEAM				4				1			
Totals	18-57	5-28	5-8	31	14	46	4	16	12	2	200
San Diego St	ate FG	3FG	FT	R	F	TP	Α	TO	S	B	MP
Johnson *	3-9	0-2	3-4	5	2	9	0	1	1	1	20
1011112011	3-9	0-2	3-4	J	7	7	0				20
LeDee *		0-2	0-0	12	3	2	3	2	1	0	20
LeDee * Butler *	1-7						· ·		<u> </u>	0	
<u>LeDee *</u> Butler * Trammell *	1-7 2-8	0-0	0-0	12	3	2	3	2	i	<u> </u>	23
LeDee * Butler *	1-7 2-8 6-11	0-0 1-3	0-0 0-0	12 3	3	2	3	2	1	Ő	23 24
<u>LeDee *</u> Butler * Trammell *	1-7 2-8 6-11	0-0 1-3 4-6	0-0 0-0 2-2	12 3 5	3 3 0	2 5 18	3 3 4	2 2 1	1 1 3	0	23 24 28
LeDee * Butler * Trammell * Bradley *	1-7 2-8 6-11 2-4	0-0 1-3 4-6 1-3	0-0 0-0 2-2 0-0	12 3 5 6 2 6	3 3 0 0	2 5 18 5	3 3 4 1	2 2 1 2	1 1 3 1	0 0 2	23 24 28 23
LeDee * Butler * Trammell * Bradley * Seiko	1-7 2-8 6-11 2-4 2-6	0-0 1-3 4-6 1-3 2-5	0-0 0-0 2-2 0-0 0-0	12 3 5 6 2	3 3 0 0 1	2 5 18 5 6	3 3 4 1 0	2 2 1 2 0	1 1 3 1 0	0 0 2 0	23 24 28 23 17
LeDee * Butler * Trammell * Bradley * Seiko Parrish	1-7 2-8 6-11 2-4 2-6 2-6	0-0 1-3 4-6 1-3 2-5 1-3	0-0 0-0 2-2 0-0 0-0 0-0	12 3 5 6 2 6	3 3 0 0 1 4	2 5 18 5 6 5	3 3 4 1 0 0	2 2 1 2 0 1	1 1 3 1 0 1	0 0 2 0 2	23 24 28 23 17 21
LeDee * Butler * Trammell * Bradley * Seiko Parrish Mensah	1-7 2-8 6-11 2-4 2-6 2-6 2-6 2-7	0-0 1-3 4-6 1-3 2-5 1-3 1-1	0-0 0-0 2-2 0-0 0-0 0-0 0-0 1-2	12 3 5 6 2 6 3	3 3 0 0 1 4 1	2 5 18 5 6 5 6	3 3 4 1 0 0 0	2 2 1 2 0 1 4	1 1 3 1 0 1 1	0 0 2 0 2 2 2 2	23 24 28 23 17 21 17
LeDee * Butler * Trammell * Bradley * Seiko Parrish Mensah Arop Saunders	1-7 2-8 6-11 2-4 2-6 2-6 2-6 2-7 2-7 2-2	0-0 1-3 4-6 1-3 2-5 1-3 1-1 0-0	0-0 0-0 2-2 0-0 0-0 0-0 1-2 0-0	12 3 5 6 2 6 3 1	3 3 0 0 1 4 1 0	2 5 18 5 6 5 6 4	3 3 4 1 0 0 0 0	2 2 1 2 0 1 4 0	1 1 3 1 0 1 1 1 0	0 0 2 0 2 2 2 0	23 24 28 23 17 21 17 10
LeDee * Butler * Trammell * Bradley * Seiko Parrish Mensah Arop	1-7 2-8 6-11 2-4 2-6 2-6 2-6 2-7 2-7 2-2 0-1	0-0 1-3 4-6 1-3 2-5 1-3 1-1 0-0 0-1	0-0 0-0 2-2 0-0 0-0 0-0 1-2 0-0 2-2	12 3 5 6 2 6 3 1 0	3 3 0 0 1 4 1 0 0	2 5 18 5 6 5 6 4 2	3 3 4 1 0 0 0 0 0	2 2 1 2 0 1 4 0 1	1 3 1 0 1 1 0 0 0	0 0 2 0 2 2 2 0 0 0	23 24 28 23 17 21 17 10 10
LeDee * Butler * Trammell * Bradley * Seiko Parrish Mensah Arop Saunders Byrd	1-7 2-8 6-11 2-4 2-6 2-6 2-6 2-7 2-2 0-1 0-0	0-0 1-3 4-6 1-3 2-5 1-3 1-1 0-0 0-1	0-0 0-0 2-2 0-0 0-0 0-0 1-2 0-0 2-2	12 3 5 6 2 6 3 1 0 1	3 3 0 0 1 4 1 0 0	2 5 18 5 6 5 6 4 2	3 3 4 1 0 0 0 0 0	2 2 1 2 0 1 4 0 1 1 1	1 3 1 0 1 1 0 0 0	0 0 2 0 2 2 2 0 0 0	23 24 28 23 17 21 17 10 10

Halftime: San Diego State 35, UC San Diego 16. F6%: San Diego State 36.1, UC San Diego 31.6. 3FG%: San Diego State 41.7, UC San Diego 17.9. FT%: San Diego State 80.0, UC San Diego 62.5. Officials: Tony Padilla, Keith Kimble, Rick Batsell. Technicals: none.



### GAME 13 San Diego State 71 Air Force 55

Dec. 28, 2022 | San Diego, Calif. Viejas Arena | Att.: 12,414

**SAN DIEGO** - Senior guard Matt Bradley scored a season-high 27 points as the San Diego State Aztecs leaned on his strong shooting night to beat Air Force 71-55 on Thursday night at Steve Fisher Court at Viejas Arena.

The win was SDSU's 15th straight at Steve Fisher Court, the eighth longest streak in program history, and improved to 31-1 in its last 31 games played at home. In addition, the Aztecs have defeated Air Force for the 16th consecutive time In Viejas Arena and overall is 20-3 in the venue against the Falcons.

Bradley finished the game 9-of-12 from the field, including 6-of-7 from the bonus distance and 3-of-5 from the line. He added three rebounds and an assist and a steal without turning the ball over. He the eighth Aztec, since at least the 1996-97 season, to score at least 25 points without committing a turnover. Of those eight, he played the fewest minutes (31).

The Aztecs (10-3, 1-0 Mountain West) started the game knocking down five of its first six shots to take a 12-2 lead capped off by a Bradley first of a career-high six 3-pointers. With just over 12 minutes left in the half, Bradley continued his hot start when he drove into the lane, beat the first defender, and then acrobatically put the ball in the basket to extend the Aztecs lead to 21-9.

Air Force (9-5, 0-1 Mountain West) would respond with an 11-4 run of its own to cut its defecit to five points with six minutes to go before the half. Bradley would again respond with another triple, his third of the half, to push the Aztecs' advantage to 28-20. After a Jaedon LeDee bucket on the next possession the lead back to double digits, 30-20. Adam Seiko would hit the Aztecs fifth triple of the half, and SDSU took a 36-23 advantage into the break.

Both teams would find buckets hard to come by to begin the second half, but Bradley put the Aztecs offense into high gear again. He sank a 3-pointer on back-to-back possessions to push the lead to a game-high 19 points, 44-25, with 15:13 left in the game.

The teams would trade buckets over the next few minutes, and each time Air Force would close the gap, SDSU would respond with a triple. First it was Micah Parrish nailing a corner three, before Seiko re-established the 19-point advantage on his second trey of the night to put the Aztecs up 59-40 with 7:58 remaining.

Bradley would sink his sixth and final three with just over four minutes to play, putting SDSU out front 66-47 and from there the Aztecs finished the game with a 71-55 victory.

Air Force		FG	3FG	FT	R	F	TP	A	TO	S	B	MP
Green	*	1-5	0-0	0-0	3	2	2	1	0	0	0	22
Heidbreder	*	2-9	2-7	0-0	4	0	6	0	3	0	0	26
Taylor	*	3-6	3-5	0-0	2	3	9	1	2	1	0	24
Mills	*	4-6	2-3	0-0	0	2	10	2	2	2	0	27
Vander Zwaa	g*	1-4	0-2	0-0	0	0	2	1	0	0	0	15
Murphy	-	2-5	1-3	2-2	1	2	7	2	1	1	0	19
Petraitis		2-7	0-1	2-2	4	2	6	5	3	2	1	25
McCreary		3-4	0-1	0-0	3	1	6	3	3	1	0	22
Becker		3-3	0-0	1-1	0	4	7	0	0	0	1	18
Murphy		0-0	0-0	0-0	0	0	0	0	0	0	0	2
TEAM					3				1			
Totals		21-49	8-22	5-5	20	16	55	15	15	7	2	200
San Diego	Sta	te FG	3FG	FT	R	F	TP	A	TO	s	В	MP
<u>San Diego</u> Johnson	Sta *	te FG 3-6	<b>3FG</b> 0-1	FT 3-5	<b>R</b> 5	<b>F</b> 2	<b>TP</b> 9	<b>A</b> 1	<b>TO</b> 1	<b>S</b> 1	<b>B</b> 1	<u>MP</u> 24
	*				5 7	2		1 0	1	1 0	_	
Johnson 🗍	*	3-6	0-1	3-5	5	2	9	1	1	1	1	24
Johnson Mensah	*	3-6 1-4	0-1 0-0	3-5 0-0	5 7	2	9 2	1 0	1	1 0	1	24 18
Johnson Mensah Butler	* * *	3-6 1-4 3-6	0-1 0-0 0-2	3-5 0-0 0-0	5 7 2 0 3	2 1 2 1 1	9 2 6	1 0 2	1 1 4 2 0	1 0 2 1 1	1 2 0	24 18 21
Johnson Mensah Butler Trammell	* * *	3-6 1-4 3-6 2-8	0-1 0-0 0-2 1-5	3-5 0-0 0-0 1-2	5 7 2 0	2 1 2 1	9 2 6 6	1 0 2	1 1 4 2	1 0 2 1	1 2 0 1	24 18 21 31
Johnson Mensah Butler Trammell Bradley	* * *	3-6 1-4 3-6 2-8 9-12	0-1 0-0 0-2 1-5 6-7	3-5 0-0 0-0 1-2 3-5	5 7 2 0 3	2 1 2 1 1	9 2 6 6 27	1 0 2 5 1	1 1 4 2 0	1 0 2 1 1	1 2 0 1	24 18 21 31 31
Johnson Mensah Butler Trammell Bradley LeDee	* * *	3-6 1-4 3-6 2-8 9-12 2-3	0-1 0-0 0-2 1-5 6-7 0-0	3-5 0-0 0-0 1-2 3-5 2-3	5 7 2 0 3 6	2 1 2 1 1 2	9 2 6 6 27 6	1 0 2 5 1 0	1 1 4 2 0 2	1 0 2 1 1 1	1 2 0 1 0 1	24 18 21 31 31 22
Johnson Mensah Butler Trammell Bradley LeDee Parrish	* * *	3-6 1-4 3-6 2-8 9-12 2-3 1-3	0-1 0-0 1-5 6-7 0-0 1-3	3-5 0-0 0-0 1-2 3-5 2-3 3-3	5 7 2 0 3 6 1	2 1 2 1 1 2 2 2	9 2 6 27 6 6	1 0 2 5 1 0 0	1 4 2 0 2 2 2	1 0 2 1 1 1 0	1 2 0 1 0 1 0	24 18 21 31 31 22 12
Johnson Mensah Butler Trammell Bradley LeDee Parrish Seiko	* * *	3-6 1-4 3-6 2-8 9-12 2-3 1-3 3-7	0-1 0-0 1-5 6-7 0-0 1-3 3-5	3-5 0-0 1-2 3-5 2-3 3-3 0-0	5 7 2 0 3 6 1 4	2 1 2 1 1 2 2 2 1	9 2 6 6 27 6 6 6 9	1 0 2 5 1 0 0 0	1 4 2 0 2 2 2 1	1 0 2 1 1 1 0 1	1 2 0 1 0 1 0 0	24 18 21 31 31 22 12 25
Johnson Mensah Butler Trammell Bradley LeDee Parrish Seiko Saunders	* * *	3-6 1-4 3-6 2-8 9-12 2-3 1-3 3-7 0-0	0-1 0-0 1-5 6-7 0-0 1-3 3-5 0-0	3-5 0-0 1-2 3-5 2-3 3-3 0-0 0-0	5 7 2 0 3 6 1 4 1	2 1 2 1 2 2 2 1 0	9 2 6 27 6 6 6 9 9	1 0 2 5 1 0 0 0 0	1 4 2 0 2 2 1 0	1 2 1 1 0 1 0	1 2 0 1 0 1 0 0 0 0	24 18 21 31 31 22 12 25 6

Halftime: San Diego State 36, Air Force 23. FG%: San Diego State 49.0, Air Force 42.9. 3FG%: San Diego State 47.8, Air Force 36.4. FT%: Air Force 100.0, San Diego State 66.7. Officials: Gregory Nixon, Randy Richardson, Deron White. Technicals: none.



### GAME 14 San Diego State 76

Dec. 31, 2022 | Las Vegas, Nev. Thomas & Mack Center | Att.: 7,249

**UNLV 67** 

LAS VEGAS — Matt Bradley surpassed 2,000 career points and the Aztecs had another strong offensive performance on Saturday afternoon, en-route to a 76-67 win over UNLV at the Thomas and Mack Center.

2022-23 RECAPS AND BOX SCORES

The Aztecs (11-3, 2-0 MW) and Rebels (11-3, 0-2 MW) traded buckets early on, with Bradley and Lamont Butler scoring five early points each, before UNLV used an 8-0 run to take a 17-10 lead with just over 12 minutes to play in the first half.

Aguek Arop ended the Rebels run with a dunk off a nice feed from Darrion Trammell to make it a 17-12 game. Trammell would get on the scoresheet himself a few minutes later, connecting on a tough three pointer, making it a two point UNLV lead, 19-17, with 10 minutes to go in the half.

Arop would tie the game at 21-21 and then give the Aztecs the lead 23-21 when he scored on two straight possessions before Trammell made another three to give the Aztecs a 26-23 lead with 7:02 left in the first half. Bradley then sank his second triple of the game to give the Aztecs a 31-23 lead, which capped a 14-2 San Diego State run to retake control of the game. That three gave Bradley 2,000 career points for his career, making him the eighth active player to reach that milestone.

San Diego State would end the half on a 34-16 run over the final 12 minutes to take a 44-33 lead at the halftime break. Bradley finished the half with 14 points, while Arop was a perfect 5-5 from the field for 10 points.

Both teams would find scoring hard to come by to begin the second half, with only the Rebels able to sink a basket in the opening four minutes of the half. Arop then came through again, for his sixth bucket of the game, this one a monster slam to get the Aztecs on the board in the half, and still lead 48-36.

UNLV would then go on a 7-0 run to make it a 48-43 game with 12:30 left, before Bradley and Trammell would answer with a run of their own, sinking back-to-back threes, extending the Aztecs lead to 57-43.

The Rebels would go on another run to make it a five point game, 59-54, with 4:08 left before Bradley made two free throws to bring the SDSU lead back to seven, 61-54. Trammell would then ice the game with another three with 1:40 to go to make it a 66-57 game. UNLV would result to fouling for the remainder of the game, but the Aztecs made their free throws to secure the 76-67 win.

San Diego	Sto	nte FG	3FG	FT	R	F	TP	A	TO	S	B	MP
Johnson	*	0-2	0-1	0-0	1	3	0	0	4	0	0	12
Mensah	*	0-5	0-0	3-4	11	3	3	1	1	1	3	26
Butler	*	4-5	1-1	0-0	0	4	9	0	2	0	0	15
Trammell	*	4-8	4-5	9-11	6	0	21	5	3	1	0	34
Bradley	*	6-14	5-10	6-8	4	2	23	1	4	3	0	35
Seiko		1-2	1-2	1-4	0	0	4	0	0	0	0	20
LeDee		0-3	0-0	0-0	4	2	0	0	0	1	0	13
Arop		6-7	0-0	0-0	5	3	12	0	3	0	0	23
Parrish		2-5	0-2	0-0	5	1	4	1	2	2	1	18
Saunders		0-0	0-0	0-0	0	0	0	0	1	0	0	3
TEAM					3				2			
Totals		23-51	11-21	19-27	39	16	76	8	22	8	4	200
UNLV		FG	3FG	FT	R	F	TP	A	TO	s	В	MP
Muoka	*	3-5	0-0	0-0	5	3	6	0	1	0	1	18
Webster	*	3-9	3-9	1-1	0	2	10	0	1	1	0	36
Gilbert	*	0-4	0-3	1-3	2	3	1	3	6	2	0	28
Rodriguez	*	8-14	4-8	4-4	6	5	24	1	0	2	1	36
Harkless	*	6-19	2-10	4-4	3	4	18	8	4	2	0	37
Iwuakor		1-2	0-0	2-2	6	3	4	0	2	0	1	22
McCabe		1-6	1-6	1-1	3	5	4	3	0	1	0	20
Johnson III		0-1	0-0	0-0	0	1	0	0	1	0	0	4
TEAM					3				0			_
IEAM												

Halftime: San Diego State 44, UNLV 33. FG%: San Diego State 45.1, UNLV 36.7. 3FG%: San Diego State 52.4, UNLV 27.8. FT%: UNLV 86.7, San Diego State 70.4. Officials: Tony Padilla, Larry Scirotto, Rick O'Neil. Technicals: Bradley, Parrish (San Diego State).



### GAME 15 San Diego State 80 Wyoming 75

Jan. 7, 2023 | Laramie, Wyo. Arena-Auditorium | Att.: 4,346

LARAMIE, Wyo. – Lamont Butler scored a career-high 23 points, and the Aztecs played tough at altitude to earn an 80-75 win at Wyoming on Saturday afternoon.

The Aztecs (12-3, 3-0 MW) and Cowboys (5-10, 0-3 MW) traded buckets early on, with Butler scoring nine early points and was 3-3 from the three-point line as SDSU took a 14-11 lead early.

Wyoming would respond with a 7-2 run to take a 18-16 lead before Darrion Trammell hit another three for the Aztecs, who took a 19-18 lead with 12:36 left in the first half. San Diego State started the game 5-6 from beyond the arc.

SDSU would stretch the lead to seven, 31-24 with 9:40 remaining in the half when Adam Seiko sank another three. The teams would continue their hot shooting for the rest of the first half, and the Aztecs took a 43-42 lead into the halftime break. In total the Aztecs finished the half 17-29 (58.6%) from the field and 8-14 (57%) from behind the arc.

Wyoming would take an early second half lead, 48-47, with 17 minutes to go before Nathan Mensah made a contested basket at the rim to give SDSU a 49-48 lead. A few possessions later, Seiko picked off a pass and fed Micah Parrish who drilled the triple, giving the Aztecs a 54-50 lead with 15 minutes left in the game.

The Cowboys would respond with a 7-0 run of their own to take a 57-54 lead before Butler sank back-to-back triples, making it a 60-59 Aztecs advantage. Wyoming then took a 69-68 lead with 5:31 remaining before the Aztecs forced their 13th turnover of the game and followed that up with a Jaedon LeDee bucket down low to edge in front, 70-69. On the next possession, Matt Bradley drove to the basket and scored, giving SDSU a 72-69 lead with 3:54 remaining.

Bradley would come up clutch on the next possession to put the game out of reach for the Aztecs when he drained a three to give SDSU a 75-70 lead, and the Aztecs left Laramie with a 80-75 win.

Bradley and Butler finished with a combined 41 points in the win, and the Aztecs made 12 threes on Saturday afternoon.

San Diego	Sta	ite FG	3FG	FT	R	F	TP	Α	TO	S	B	MP
Johnson	*	3-8	1-2	0-0	2	2	7	0	0	0	0	17
Mensah	*	3-6	0-0	1-1	3	2	7	2	0	1	1	18
Butler	*	8-15	5-11	2-2	2	2	23	2	0	1	0	28
Trammell	*	1-5	1-2	1-2	0	2	4	3	2	2	0	26
Bradley	*	7-13	2-4	2-3	2	0	18	3	1	0	0	31
LeDee		2-2	0-0	4-4	9	2	8	0	1	1	0	18
Arop		1-2	0-1	0-0	1	3	2	0	1	1	0	9
Seiko		2-3	2-3	0-0	2	3	6	3	2	1	0	29
Parrish		2-4	1-3	0-0	4	4	5	1	2	1	1	24
TEAM					4				1			
Totals		29-58	12-26	10-12	29	20	80	14	10	8	2	200
							•••	•••		•	-	
Wyoming		FG	3FG	FT	R	F	TP	A	то	s	В	MP
Wyoming Agbonkpolo	*			FT 0-0						-	<b>B</b> 2	
	*	FG	3FG		R	F	TP	A	TO	s		MP
Agbonkpolo		<b>FG</b> 0-4	3FG 0-3	0-0	<b>R</b> 3	<b>F</b> 2	<b>TP</b>	<b>A</b> 2	<b>TO</b> 2	<b>S</b> 2	2	<u>MP</u> 28
<u>Agbonkpolo</u> Oden	*	FG 0-4 6-9	3FG 0-3 1-4	0-0	<b>R</b> 3 7	<b>F</b> 2 3	<b>TP</b> 0 15	<b>A</b> 2 2	<b>TO</b> 2 2	<b>S</b> 2	2	MP 28 39
Agbonkpolo Oden Wenzel	*	FG 0-4 6-9 5-5	3FG 0-3 1-4 4-4	0-0 2-2 0-0	<b>R</b> 3 7	<b>F</b> 2 3	<b>TP</b> 0 15 14	A 2 2 0	<b>TO</b> 2 2 0	<b>S</b> 2 1 0	2 0 0	MP 28 39 23
Agbonkpolo Oden Wenzel Anderson	* * *	FG 0-4 6-9 5-5 3-6	3FG 0-3 1-4 4-4 0-1	0-0 2-2 0-0 3-3	<b>R</b> 3 7 1 5	F 2 3 1 0	<b>TP</b> 0 15 14 9	A 2 2 0 3	<b>TO</b> 2 2 0 3	<b>S</b> 2 1 0 0	2 0 0 0	MP 28 39 23 36
Agbonkpolo Oden Wenzel Anderson Maldonado	* * *	FG 0-4 6-9 5-5 3-6 7-12	3FG 0-3 1-4 4-4 0-1 1-2	0-0 2-2 0-0 3-3 5-8	<b>R</b> 3 7 1 5 4	F 2 3 1 0 2	TP 0 15 14 9 20	A 2 2 0 3 3	<b>TO</b> 2 2 0 3 4	<b>S</b> 2 1 0 0 2	2 0 0 0 0	MP 28 39 23 36 40
Agbonkpolo Oden Wenzel Anderson Maldonado DuSell	* * *	FG 0-4 6-9 5-5 3-6 7-12 4-5	3FG 0-3 1-4 4-4 0-1 1-2 4-5	0-0 2-2 0-0 3-3 5-8 3-3	<b>R</b> 3 7 1 5 4 2	F 2 3 1 0 2 3	<b>TP</b> 0 15 14 9 20 15	A 2 2 0 3 3 1	<b>TO</b> 2 2 0 3 4 0	<b>S</b> 2 1 0 0 2 1	2 0 0 0 0 0 0	MP 28 39 23 36 40
Agbonkpolo Oden Wenzel Anderson Maldonado DuSell Powell	* * *	FG 0-4 6-9 5-5 3-6 7-12 4-5 0-0	<b>3FG</b> 0-3 1-4 4-4 0-1 1-2 4-5 0-0	0-0 2-2 0-0 3-3 5-8 3-3 0-0	R 3 7 1 5 4 2 0	F 2 3 1 0 2 3 0	TP 0 15 14 9 20 15 0	A 2 2 0 3 3 1 0	<b>TO</b> 2 2 0 3 4 0 0	<b>S</b> 2 1 0 0 2 1 0	2 0 0 0 0 0 0 0	MP 28 39 23 36 40 23 1

Halftime: San Diego State 43, Wyoming 42. FG%: Wyoming 57.8, San Diego State 50.0. 3FG%: San Diego State 46.2, Wyoming 45.5. FT%: San Diego State 83.3, Wyoming 81.3. Officials: Randy McCall, Mike Reed, Mike O'Neill. Technicals: none.



### GAME 16 No. 23 San Diego State 74 Nevada 65

Jan. 10, 2023 | San Diego, Calif. Steve Fisher Court at Viejas Arena | Att.: 12,183

**SAN DIEGO** — Matt Bradley had 17 points and 10 rebounds and Lamont Butler added 15 points for No. 23 San Diego State, which beat Nevada 74-65 Tuesday night to take sole possession of first place in the Mountain West Conference.

"We've got to hold onto it," Bradley said. "We have a big target on our back now."

The Aztecs (13-3, 4-0 MWC) dominated on both ends of Steve Fisher Court in a showdown between the last two undefeated teams in the conference to extend their winning streak to six games. Keshad Johnson added 11 points for SDSU, which has beaten Nevada nine straight times.

Nick Davidson had 17, Kenan Blackshear 12 and Jarod Lucas 11 or Nevada (14-4, 4-1), whose six-game winning streak was snapped.

SDSU led 65-43 with 9:10 left before Nevada began pressing in the closing minutes, forcing the Aztecs into turnovers and bad shots and allowing the close to single digits. SDSU didn't make a field goal in the final 5:09.

"That was a great performance," coach Brian Dutcher said. "I thanked them after the game for the last three minutes. I said if they'd have played 40 minutes like they did the whole game, then they wouldn't need any coaching. I thanked them because now I get to coach them a little bit again. We'll work on the press offense.

The Aztecs marked their return to The AP Top 25 by dominating from the opening minute. Keshad Johnson had a steal and scored on an alley-oop slam dunk on a pass from Lamont Butler. Johnson and Butler hit consecutive 3-pointers to give the Aztecs a 10-0 lead and force Wolf Pack coach Steve Alford to take a timeout.

Johnson had a steal and slam dunk for a 42-23 lead late in the first half. It was 44-27 at halftime.

SDSU shot 50% while holding Nevada to 39.7%. The Aztecs outrebounded Nevada 33-29 and made 8 of 21 3-pointers.

### **BIG PICTURE**

<u>Nevada</u>: The Wolf Pack committed three early turnovers in falling behind 10-0 and never recovered. They had six turnovers total in the first half and, although they enjoyed a height advantage, were outrebounded 19-13.

<u>San Diego State:</u> The Aztecs improved to 11-0 at home against Nevada in the MWC era and to 13-1 all-time at home against the Wolf Pack.

Nevada		FG	3FG	FT	R	F	TP	A	TO	S	B	MP
Williams	*	4-8	2-5	0-0	6	3	10	1	2	4	0	32
Coleman	*	0-2	0-2	1-2	1	1	1	2	0	1	0	29
Baker	*	2-7	1-3	2-2	3	2	7	0	1	0	0	20
Lucas	*	3-10	1-4	4-6	1	2	11	0	1	0	0	33
Blackshear	*	6-18	0-6	0-0	5	2	12	5	4	1	1	36
Davidson		5-10	1-5	6-6	7	4	17	0	0	1	0	20
Foster		0-0	0-0	0-0	0	1	0	0	0	1	0	10
Powell		0-0	0-0	0-0	2	1	0	0	0	0	0	7
Pettigrew		3-3	0-0	1-2	3	2	7	1	0	1	0	13
TEAM					1				0			
Totals		23-58	5-25	14-18	29	18	65	9	8	9	1	200
San Diego			3FG	FT	R	F	TP	A	T0	S	B	MP
Johnson	*	4-8	1-3	2-2	3	1	11	2	0	3	1	26
Mensah	*	3-4	0-0	2-2	5	0	8	2	0	1	0	29
Butler	*	5-9	2-5	3-4	2	4	15	4	4	2	0	31
Trammell	*	2-3	2-3	0-0	1	3	6	4	2	0	0	28
Bradley	*	5-14	2-6	5-7	10	2	17	2	1	0	1	27
Seiko		1-1	1-1	2-2	1	0	5	1	2	0	0	20
Parrish		1-6	0-2	1-2	4	2	3	1	2	0	1	15
LeDee		4-5	0-1	1-1	6	1	9	1	0	0	0	16
Arop		0-0	0-0	0-0	0	2	0	1	0	0	0	8
Arop TEAM			0-0	0-0	0 1	2	0	1	<u>0</u> 1	0	0	8
			0-0 8-21	0-0 16-20	0 1 33	2	0 74	1 18		0 6	0 3	8 200

Halftime: San Diego State 47, Nevada, 27. FG%: San Diego State 50.0, Nevada 39.7. 3FG%: San Diego State 38.1, Nevada 20.0. FT%: San Diego State 80.0, Nevada 77.8. Officials: Tony Padilla, John Higgins, Eric Curry. Technicals: Trammell (San Diego State).



### GAME 17 New Mexico 76 No. 23 San Diego State 67

Jan. 14, 2023 | San Diego, Calif. Viejas Arena | Att.: 12,414

**SAN DIEGO** – Jaelen House scored 29 points, including three clutch 3-pointers down the stretch, and Jamal Mashburn Jr. had 22 for New Mexico, which used a 12-0 run to take control in beating No. 23 San Diego State 76-67 on Saturday night.

House had 10 points during the 12-0 run that gave the Lobos a 60-49 lead, and 13 points in a span of about three minutes. He scored 21 in the second half.

Morris Udeze had 10 points and 15 rebounds, and Javonte Johnson had 10 points for the Lobos (16-2, 3-2 Mountain West). The Lobos fell out of The Associated Press Top 25 after two losses last week while the Aztecs jumped back into the poll.

The Lobos "were ready to go," coach Richard Pitino said. "They were juiced up for this game."

Matt Bradley scored 14, Adam Seiko 13 and Keshad Johnson 10 for the Aztecs (13-4, 4-1), who had their six-game winning streak snapped.

Mashburn made a jumper and House made a 3-pointer and another jumper for a 60-49 lead with 6:01 to go. SDSU's Micah Parrish made one of two free throws to end New Mexico's run before House made another 3-pointer for a 63-50 lead.

Mensah fouling out changed the tone of the second half.

"I'd say that was a big part because he's a big body down there and he's affecting shots," House said. "They don't really have a backup that's doing the same things he's doing."

The Aztecs scored five straight points after House was called for a technical but it wasn't nearly enough.

"We've both got learning experiences in our locker room. Celebrate after the game," Pitino said. "House was terrific, but sometimes you've just got to like stun gun him a little bit and slow him down. But he was so good. Those refs, when you celebrate like that, they're going to get you."

The Aztecs pulled within four points before Udeze scored inside. Mashburn hit a jumper and two free throws in the final 1:20.

Mashburn and Udeze led the Lobos to a 38-28 halftime lead before the Aztecs tightened their defense and caught up seven minutes into the second half. Keshad Johnson scored six points for the Aztecs early in the second half and Parrish's putback tied it at 45.

The Lobos twice led by 11 points in the first half.

New Mexi	ico	FG	3FG	FT	R	F	TP	Α	TO	s	В	MP
Udeze	*	4.7	0-0	2-5	15	2	10	3	3	0	0	34
Allick	*	0-1	0-1	0-0	2	5	0	0	2	0	1	32
Mashburn Jr	r. *	9-18	1-3	3-5	3	3	22	1	3	1	0	37
House	*	10-21	3-8	6-6	6	2	29	0	1	4	0	34
Johnson	*	4-8	2-5	0-0	3	1	10	0	0	0	0	30
Jenkins		0-3	0-1	2-2	2	0	2	1	0	2	0	15
Seck		0-0	0-0	1-2	2	2	1	0	0	0	0	10
Dent		0-0	0-0	2-2	1	0	2	0	2	1	0	8
TEAM					2				1			
Totals		27-58	6-18	16-22	36	15	76	5	12	8	1	200
<u>San Diego</u>	Sta	te FG	3FG	FT	R	F	TP	A	TO	s	B	MP
<u>San Diego</u> Johnson	*	<u>te FG</u> 5-6	<b>3FG</b> 0-0	<b>FT</b> 0-4	<b>R</b> 7	2	<b>TP</b> 10	<b>A</b> 1	0	<b>S</b> 2	<b>B</b> 0	<u>MP</u> 28
Johnson Mensah	*					2	10 8		0 2	2	-	28 21
Johnson	*	5-6	0-0	0-4	7	2	10	1	0	2	0	28
Johnson Mensah	*	5-6 4-4	0-0 0-0	0-4 0-0	7 5	2	10 8	1 0	0 2	2	0	28 21
Johnson Mensah Butler	* * *	5-6 4-4 3-9	0-0 0-0 1-5	0-4 0-0 2-2	7 5 1	2 5 3	10 8 9	1 0 4	0 2 3	2 1 2	0 2 0	28 21 26
Johnson Mensah Butler Trammell	* * *	5-6 4-4 3-9 1-8	0-0 0-0 1-5 0-5	0-4 0-0 2-2 2-6	7 5 1	2 5 3	10 8 9 4	1 0 4 0	0 2 3 0	2 1 2 0	0 2 0 0	28 21 26 26
Johnson Mensah Butler Trammell Bradley	* * *	5-6 4-4 3-9 1-8 5-16	0-0 0-0 1-5 0-5 2-5	0-4 0-0 2-2 2-6 2-3	7 5 1 1 4	2 5 3 1 4	10 8 9 4 14	1 0 4 0 5	0 2 3 0 3	2 1 2 0	0 2 0 0 0	28 21 26 26 31
Johnson Mensah Butler Trammell Bradley LeDee	* * *	5-6 4-4 3-9 1-8 5-16 0-2	0-0 0-0 1-5 0-5 2-5 0-0	0-4 0-0 2-2 2-6 2-3 0-0	7 5 1 1 4 3	2 5 3 1 4 3	10 8 9 4 14 0	1 0 4 0 5 2	0 2 3 0 3 2	2 1 2 0 0 0	0 2 0 0 0 0	28 21 26 26 31 23
Johnson Mensah Butler Trammell Bradley LeDee Seiko	* * *	5-6 4-4 3-9 1-8 5-16 0-2 4-6	0-0 0-0 1-5 0-5 2-5 0-0 3-5	0-4 0-0 2-2 2-6 2-3 0-0 2-2	7 5 1 1 4 3 3	2 5 3 1 4 3 1	10 8 9 4 14 0 13	1 0 4 0 5 2 1	0 2 3 0 3 2 1	2 1 2 0 0 0 1	0 2 0 0 0 0 1 0	28 21 26 26 31 23 21
Johnson Mensah Butler Trammell Bradley LeDee Seiko Parrish	* * *	5-6 4-4 3-9 1-8 5-16 0-2 4-6 3-8	0-0 0-0 1-5 0-5 2-5 0-0 3-5 0-4	0-4 0-0 2-2 2-6 2-3 0-0 2-2 3-4	7 5 1 4 3 3 4	2 5 3 1 4 3 1 1	10 8 9 4 14 0 13 9	1 0 4 0 5 2 1 0	0 2 3 0 3 2 1 1	2 1 2 0 0 0 1 0	0 2 0 0 0 1 0 0	28 21 26 26 31 23 23 21 20

Halftime: New Mexico 38, San Diego State 28. FG%: New Mexico 46.6, San Diego State 42.4. 3FG%: New Mexico 33, San Diego State 25.0. FT%: New Mexico 72.7, San Diego State 52.4. Officials: Gerry Pollard, Tommy Nunez, Olandis Poole. Technicals: Mashburn Jr., House (New Mexico), Mensah (San Diego State).



### <u>GAME 18</u> San Diego State 82 Colorado State 76

Jan. 18, 2023 | Fort Collins, Colo. Moby Arena | Att.: 6,008

FORT COLLINS, Colo. — Lamont Butler scored a team-high 19 points and Micah Parrish was perfect from the field as the Aztecs earned an 82-76 overtime win at Colorado State.

SDSU (14-4, 5-1 MW) would set the tone early in overtime when Matt Bradley sank two foul shots and then the Aztecs made backto-back threes. Parrish nailed his third of the game and Butler sank his second to give San Diego State a 75-70 lead with two minutes to play. Then with 39 seconds left Bradley iced the game with another from the bonus distance to give the Aztecs an 80-73 lead and eventually their fifth conference win of the year.

Earlier on it was Colorado State (10-10, 2-5 MW) who jumped out to a 9-2 lead, before the Aztecs settled into the game courtesy of a Butler triple. Later in the half Jaedon Ledee threw down a monster dunk courtesy of a pass from Darrion Trammell, before Parrish picked off a pass and went the other way with it for another dunk, making it 19-17 Colorado State with 11:23 left in the first.

The Aztecs would take the lead with just over four minutes to go in the half when LeDee scooped up a loose ball in the paint and dunked to give SDSU a 26-25 lead with 4:22 left. However, it was the Rams who would close strong and take a 34-28 lead into the halftime break.

Both teams opened the second half with multiple defensive stops, and then the Aztecs ratched up its defense. On back-to-back possessions the Aztecs picked off passes leading to an Adam Seiko triple and another Parish dunk to cut the deficit to three, 40-37 with 13:59 left in the game.

A few minutes later Parrish drilled a three to give the Aztecs their second lead of the game, 44-43. The teams would trade buckets for the next few minutes as the Rams took a 54-53 lead with six minutes to go.

Parrish would make his basket of the game a few minutes later, this one a triple and the foul to tie the game at 56-56. He then made the following free-throw to give the Aztecs a 57-56 advantage with 4:59 remaining. Matt Bradley scored on a tough drive to the hoop with 2:59 to go to make it a 59-56 lead for SDSU.

The squads would trade baskets down the stretch and the Rams tied the game with five seconds left to force the game to overtime with the score tied at 65-65. The Aztecs then ran out 82-76 winners in overtime.

<u>San Diego</u>	o Stat	e FG	3FG	FT	R	F	TP	A	TO	S	B	M
Johnson	*	2-4	0-0	1-1	7	0	5	0	0	0	1	10
Mensah	*	2-6	0-0	2-3	6	3	6	0	0	1	3	2.
Butler	*	7-14	2-4	3-4	2	2	19	2	1	2	0	34
Trammell	*	4-11	0-5	3-4	3	0	11	6	5	3	0	32
Bradley	*	4-14	1-4	5-6	4	2	14	7	1	0	0	3
Seiko		1-4	1-3	0-0	0	3	3	0	0	0	0	2
Parrish		5-5	3-3	2-3	5	2	15	0	2	3	0	3
Arop		2-3	0-0	1-1	3	2	5	0	1	0	0	2
LeDee		2-3	0-0	0-3	6	3	4	2	0	1	0	13
TEAM					2				0			
			7 10	17-25	38	17	82	17	10	10	4	20
Totals	2	9-64	7-19	17-25	30		02	17	10	10	7	20
											-	
<b>Totals</b> <u>Colorado</u> Moors			7-19 3FG 0-0	FT 1-2	8	F4	<u>TP</u>		10 TO 2	<u>s</u>		M
<b>Colorado</b> Moors	State	FG	3FG	FT 1-2	R	F	TP 1	A	то	s	B	M 2
<mark>Colorado</mark> Moors Tonje	State	<b>FG</b> 0-1 4-8	3FG 0-0 3-7	FT 1-2 2-2	<b>R</b> 8	<b>F</b> 4	<b>TP</b> 1 13	<b>A</b> 0	<b>TO</b> 2	<b>S</b>	<b>B</b> 4	M 2 2
Colorado Moors Tonje Stevens	State	FG 0-1 4-8 6-17	3FG 0-0 3-7 1-7	FT 1-2 2-2 3-3	<b>R</b> 8	<b>F</b> 4 4 2	<b>TP</b> 1 13 16	<b>A</b> 0 0 11	<b>TO</b> 2	<b>S</b> 0	<b>B</b> 4	M 2 2 4
Colorado Moors Tonje Stevens Lake	State	<b>FG</b> 0-1 4-8	3FG 0-0 3-7	FT 1-2 2-2	<b>R</b> 8 3 5	<b>F</b> 4	<b>TP</b> 1 13	<b>A</b> 0	<b>TO</b> 2 1	<b>S</b> 0 0 2	<b>B</b> 4 2	M 2 2 4 3
Colorado Moors Tonje Stevens	State	FG 0-1 4-8 6-17 6-8	<b>3FG</b> 0-0 3-7 1-7 5-7	FT 1-2 2-2 3-3 0-0	<b>R</b> 8 3 5	F 4 4 2 4	TP 1 13 16 17	A 0 0 11 3	<b>TO</b> 2 1 1	<b>S</b> 0 0 2 1	<b>B</b> 4 2	M 2 2 4 3 4
Colorado Moors Tonje Stevens Lake Rivera	State	FG 0-1 4-8 6-17 6-8 5-12	3FG 0-0 3-7 1-7 5-7 1-6	FT 1-2 2-2 3-3 0-0 3-4	<b>R</b> 8 3 5 1 5	<b>F</b> 4 2 4 1	<b>TP</b> 1 13 16 17 14	A 0 11 3 2	<b>TO</b> 2 1 1 3	<b>S</b> 0 0 2 1 2	<b>B</b> 4 2 1 0	M 2 2 4 3 4 2
Colorado Moors Tonje Stevens Lake Rivera Cartier	State	FG 0-1 4-8 6-17 6-8 5-12 4-6	<b>3FG</b> 0-0 3-7 1-7 5-7 1-6 0-0	FT 1-2 2-2 3-3 0-0 3-4 4-4	<b>R</b> 8 3 5 1 5 1	F 4 2 4 1 2	<b>TP</b> 1 13 16 17 14 12	A 0 11 3 2 2	<b>TO</b> 2 1 1 1 3 0	<b>S</b> 0 0 2 1 2 0	B 4 2 1 0 1 0	M 2 2 4 3 4 2 1
Colorado Moors Tonje Stevens Lake Rivera Cartier Jackson	State	FG 0-1 4-8 6-17 6-8 5-12 4-6 0-2	<b>3FG</b> 0-0 3-7 1-7 5-7 1-6 0-0 0-0	FT 1-2 2-2 3-3 0-0 3-4 4-4 0-0	<b>R</b> 8 3 5 1 5 1 0	F 4 2 4 1 2 1	<b>TP</b> 1 13 16 17 14 12 0	A 0 11 3 2 2 1	<b>TO</b> 2 1 1 1 3 0 4	<b>S</b> 0 2 1 2 0 1	B 4 2 1 0 1 0 0	M 2 2 4 3 4 2 1 2
Colorado Moors Tonje Stevens Lake Rivera Cartier Jackson Palmer	State	FG 0-1 4-8 6-17 6-8 5-12 4-6 0-2 1-3	<b>3FG</b> 0-0 3-7 1-7 5-7 1-6 0-0 0-0 1-2	FT 1-2 2-2 3-3 0-0 3-4 4-4 0-0 0-0 0-0	<b>R</b> 8 3 5 1 5 1 0 6	F 4 2 4 1 2 1 2 1 4	<b>TP</b> 1 13 16 17 14 12 0 3	A 0 11 3 2 2 1 0	TO 2 1 1 1 3 0 4 1	<b>S</b> 0 2 1 2 0 1 1	B 4 2 1 0 1 0 0 0 0 0	M 2 2 4 3

Halftime: Colorado State 34, San Diego State 28. FG%: Colorado State 45.6, San Diego State 45.3. 3FG%: Colorado State 37.9, San Diego State 36.8. FT%: Colorado State 86.7, San Diego State 68.0. Officials: David McCall, Gergory Nixon, DG Nelson. Technicals: none.

### SAN DIEGO STATE SCHEDULE/RESULTS

Record: 14-4 (Home: 9-1, Away: 4-0, Neutral: 1-3) Mountain West: 5-1 (Home: 2-1, Away: 3-0)

Nov. 7 1 Nov. 11 1 Nov. 15 1	NR 19/20 19 <b>/20</b>	Opponent CAL STATE FULLERTON	SDSU	Recult	W-L				San Diego State High		
Nov. 11 1 Nov. 15 1		CAL STATE FULLERTON		1100011	W-L	Record	MW	Scorer	Rebounder	Assists	Attendance
Nov. 15 1	19/20		W	80-57	W1	1-0		Trammell - 18	Mensah - 6	Butler - 6	11,934
		BRIGHAM YOUNG	W	82-75	W2	2-0		LeDee - 23	Mensah - 10	Butler, Trammell - 4	12,414
N 01 1	17/19	at Stanford	W	74-62	W3	3-0		LeDee - 14	Mensah - 6	Butler, Trammell - 6	3,954
Nov. 21 1	17/19	#vs. Ohio State (D)	W	88-77	W4	4-0		Bradley - 18	four players - 5	Trammell - 4	2,400
Nov. 22 1	17/19	#vs. 14/12 Arizona	L	70-87	u	4-1		Trammell - 21	Mensah - 7	Trammell - 2	2,400
Nov. 23 1	17/19	#vs. 9/9 Arkansas	ot-L	74-78	L2	4-2		Bradley - 23	Bradley, Johnson - 7	Trammell - 2	2,400
Nov. 29 2	24/24	UC IRVINE	W	72-69	W1	5-2		Mensah - 18	Bradley, Mensah - 6	Trammell - 5	12,414
Dec. 2 2	24/24	OCCIDENTAL	W	95-57	W2	6-2		Seiko - 20	Saunders - 8	Bradley - 8	12,115
Dec. 5 2	22/22	TROY	W	60-55	W3	7-2		Bradley - 19	Mensah - 9	Trammell - 4	12,038
Dec. 10 2	22/22	^vs. Saint Mary's (D)	L	61-68	ព	7-3		Bradley - 13	LeDee - 8	Arop, Trammell - 4	4,781
Dec. 12	rv/rv	KENNESAW STATE	W	88-54	W1	8-3		Parrish - 19	Mensah - 9	Bradley, Trammell - 4	11,532
Dec. 20	rv/rv	UC SAN DIEGO	W	62-46	W2	9-3		Trammell - 18	LeDee - 12	Trammell - 4	12,414
Dec. 28	rv/rv	*AIR FORCE	W	71-55	W3	10-3	1-0	Bradley - 27	Mensah - 7	Trammell - 5	12,414
Dec. 31	rv/rv	*at UNLV (D)	W	76-67	W4	11-3	2-0	Bradley - 23	Mensah - 11	Trammell - 5	7,249
Jan. 7	rv/rv	*at Wyoming (D)	W	80-75	W5	12-3	3-0	Butler - 23	LeDee - 9	Bradley, Seiko, Trammell - 3	4,346
Jan. 10 2	23/25	*NEVADA	W	74-65	W6	13-3	4-0	Bradley - 17	Bradley - 10	Butler, Trammell - 4	12,183
Jan. 14 2	23/25	*NEW MEXICO	L	67-76	LI	13-4	4-1	Bradley - 14	Johnson - 7	Bradley - 5	12,414
<b>Jan. 18</b>	rv/rv	*at Colorado State	ot-W	82-76	W1	14-4	5-1	Butler - 19	Johnson - 7	Bradley - 7	6,008
Jan. 21		*at Air Force									
Jan. 25		*UTAH STATE									
Jan. 28		*SAN JOSE STATE									
Jan. 31		*at Nevada									
Feb. 3		*BOISE STATE									
Feb. 8		*at Utah State									
Feb. 11		*UNLV									
Feb. 15		*at Fresno State									
Feb. 21		*COLORADO STATE									
Feb. 25		*at New Mexico									
Feb. 28		*at Boise State									
March 4		*WYOMING									
March 9		+MW Quarterfinal									
March 10		+MW Semifinal									
March 11		+MW Championship									

Caps denotes home game. # - Maui Jim Maui Invitational (Lahaina, Maui). ^ - Jerry Colangelo Classic (Phoenix, Ariz.). \* — Mountain West Game. + - Mountain West Men's Basketball Championship (Thomas & Mack Center; Las Vegas, Nevada). SDSU NR - San Diego State national ranking (Associated Press and USA Today coaches polls at game time). Time to the right of opponent name indicates time remaining on a game-winning shot. D - Indicates game played during the afternoon.

### **Record/Attendance Summary**

	G	W-L	Total	Average	High
Home	10	9-1	121,872	12,187	12,414 vs. Brigham Young (Nov. 11), UC Irvine (Nov. 29), UC San Diego (Dec. 20), Air Force (Dec. 28), New Mexico (Jan. 14)
Mountain West	3	2-1	37,011	12,337	12,414 vs. Air Force (Dec. 28), New Mexico (Jan. 14)
Away	4	4-0	21,548	5,387	7,249 at UNLV (Dec. 31)
Mountain West	3	3-0	17,603	5,867	7,249 at UNLV (Dec. 31)
Neutral	4	1-3	11,981	2,995	4,781 vs. Saint Mary's (Dec. 10)
 Total	18	14-4	155,401	8,633	12,414 vs. Brigham Young (Nov. 11), UC Irvine (Nov. 29), UC San Diego (Dec. 20), Air Force (Dec. 28), New Mexico (Jan. 14)
Mountain West	6	5-1	54,614	9,102	12,414 vs. Air Force (Dec. 28), New Mexico (Jan. 14)

Win/	/Loss	Ma	rgin																								=<3		
	1	2	3	4	5	6	7	8	9	10	11	12	13	14	15	16	17	18	19	20	21	22	23	25	34	38	=<3	=<5	=<10
Win			1		2	1	1		2		1	1				2							1		1	1	1	3	6
Loss				1			1		1								1											1	3

## **SEASON STATISTICS**

Record: 14-4 (Home: 9-1, Away: 4-0, Neutral: 1-3)

							TOTAL			3-PTS						REBO	UNDS									
No.	Player	GP	GS	Min	Avg	FG	FGA	Pct	3FG	FGA	Pct	FT	FTA	Pct	Off	Def	Tot	Avg	PF	FO	Α	TO	Blk	Stİ	Pts	Avg
20	BRADLEY, Matt	18	18	488	27.1	83	205	.405	30	81	.370	48	60	.800	15	63	78	4.3	32	1	42	33	4	12	244	13.6
12	TRAMMELL, Darrion	17	17	496	29.2	59	161	.366	26	77	.338	53	69	.768	5	36	41	2.4	29	0	63	30	1	29	197	11.6
05	BUTLER, Lamont	18	18	452	25.1	68	146	.466	21	59	.356	24	35	.686	2	33	35	1.9	49	0	52	35	2	34	181	10.1
03	PARRISH, Micah	18	1	382	21.2	47	108	.435	24	65	.369	23	32	.719	12	43	55	3.1	30	0	9	25	5	18	141	7.8
00	JOHNSON, Keshad	18	18	363	20.2	50	93	.538	5	22	.227	24	41	.585	26	49	75	4.2	28	1	13	15	6	10	129	7.2
13	LEDEE, Jaedon	18	1	323	17.9	41	89	.461	0	5	.000	41	55	.745	34	60	94	5.2	37	0	21	19	4	12	123	6.8
31	MENSAH, Nathan	18	17	388	21.6	46	86	.535	1	1	1.000	25	35	.714	34	74	108	6.0	37	3	10	20	30	17	118	6.6
02	SEIKO, Adam	17	0	338	19.9	33	66	.500	26	53	.491	15	20	.750	6	24	30	1.8	18	0	11	12	0	8	107	6.3
33	AROP, Aguek	16	0	240	15.0	33	45	.733	0	3	.000	4	9	.444	17	20	37	2.3	32	0	14	12	2	10	70	4.4
21	BYRD, Miles	4	0	40	10.0	7	13	.538	2	7	.286	1	2	.500	0	2	2	0.5	3	0	6	4	0	2	17	4.3
11	JOHNSON JR, Demarsha	3	0	24	8.0	3	5	.600	0	0	.000	2	2	1.000	1	3	4	1.3	1	0	1	3	1	0	8	2.7
14	ALGER, Cade	3	0	11	3.7	2	4	.500	2	4	.500	0	0	.000	0	2	2	0.7	1	0	0	0	0	0	6	2.0
25	SAUNDERS, Elijah	9	0	79	8.8	4	15	.267	2	9	.222	2	5	.400	4	11	15	1.7	2	0	8	7	1	0	12	1.3
04	BARNETT, Jared	3	0	20	6.7	1	5	.200	1	2	.500	0	0	.000	1	2	3	1.0	2	0	3	4	0	1	3	1.0
42	BROUGHTON, Triston	1	0	2	2.0	0	0	.000	0	0	.000	0	0	.000	0	0	0	0.0	0	0	0	0	0	0	0	0.0
24	BROUGHTON, Tyler	2	0	4	2.0	0	0	.000	0	0	.000	0	0	.000	0	1	1	0.5	0	0	0	2	0	1	0	0.0
	TEAM														23	31	54	3.0	0			10			0	
SAN	DIEGO STATE	18				477	1,041	.458	140	388	.361	262	365	.718	180	454	634	35.2	301	5	253	231	56	154	1,356	75.3
OPP	ONENTS	18				427	1,001	.427	128	412	.311	217	290	.748	144	420	564	31.3	349	8	195	274	51	129	1,199	66.6
500	RE BY PERIODS:		1.04		<b>9</b> md		от	Tata																		
			<u>1 st</u> 666		<u>2nd</u>		<u>OT</u>	Tota																		
	DIEGO STATE				666		24	-1,356																		
UPPU	NENTS		549		628		22	-1,199	/																	

### Mountain West: 5-1 (Home: 2-1, Away: 3-0)

							TOTAL			3-PTS						REBO	UNDS									
No.	Player	GP	GS	Min	Avg	FG	FGA	Pct	3FG	FGA	Pct	FT	FTA	Pct	Off	Def	Tot	Avg	PF	FO	Α	TO	Blk	Stl	Pts	Avg
20	BRADLEY, Matt	6	6	184	30.7	36	83	.434	18	36	.500	23	32	.719	7	20	27	4.5	11	0	19	10	1	4	113	18.8
05	BUTLER, Lamont	6	6	156	26.0	30	58	.517	11	28	.393	10	12	.833	1	8	9	1.5	17	0	14	14	0	9	81	13.5
12	TRAMMELL, Darrion	6	6	176	29.3	14	43	.326	8	25	.320	16	25	.640	2	9	11	1.8	7	0	23	14	1	7	52	8.7
00	JOHNSON, Keshad	6	6	124	20.7	17	34	.500	2	7	.286	6	12	.500	7	18	25	4.2	10	0	4	5	3	6	42	7.0
03	PARRISH, Micah	6	0	120	20.0	14	31	.452	5	17	.294	9	12	.750	8	15	23	3.8	12	0	3	11	3	6	42	7.0
02	SEIKO, Adam	6	0	138	23.0	12	23	.522	11	19	.579	5	8	.625	2	8	10	1.7	8	0	5	6	0	3	40	6.7
31	MENSAH, Nathan	6	6	136	22.7	13	29	.448	0	0	.000	8	10	.800	13	24	37	6.2	12	1	5	4	11	5	34	5.7
13	LEDEE, Jaedon	6	0	105	17.5	10	18	.556	0	1	.000	7	11	.636	13	21	34	5.7	13	0	5	5	2	4	27	4.5
33	AROP, Aguek	5	0	73	14.6	9	12	.750	0	1	.000	1	1	1.000	5	5	10	2.0	11	0	2	5	0	2	19	3.8
25	SAUNDERS, Elijah	3	0	13	4.3	0	0	.000	0	0	.000	0	0	.000	0	3	3	1.0	0	0	1	1	0	0	0	0.0
	TEAM														5	10	15	2.5	0			5			0	
SAN	DIEGO STATE	6				155	331	.468	55	134	.410	85	123	.691	63	141	204	34.0	101	1	81	80	21	46	450	75.0
OPP	ONENTS	6				145	327	.443	50	152	.329	74	91	.813	45	124	169	28.2	110	3	74	78	17	45	414	69.0

SCORE BY PERIODS:	<u>1 st</u>	<u>2nd</u>	<u>0</u>	<u>Total</u>
SAN DIEGO STATE	223	210	17	-450
OPPONENTS	197	206	11	-414

# HOME/AWAY STATISTICS

Home: 9-1

							TOTAL			3-PTS						REBO	UNDS									
No.	Player	GP	GS	Min	Avg	FG	FGA	Pct	3FG	FGA	Pct	FT	FTA	Pct	Off	Def	Tot	Avg	PF	FO	A	TO	Blk	Stl	Pts	Avg
20	BRADLEY, Matt	10	10	264	26.4	43	102	.422	16	39	.410	21	27	.778	10	37	47	4.7	14	0	29	17	3	6	123	12.3
12	TRAMMELL, Darrion	9	9	262	29.1	35	84	.417	18	45	.400	20	27	.741	3	18	21	2.3	16	0	31	13	1	13	108	12.0
31	MENSAH, Nathan	10	9	220	22.0	33	55	.600	1	1	1.000	16	22	.727	17	45	62	6.2	15	1	6	11	17	11	83	8.3
05	BUTLER, Lamont	10	10	239	23.9	32	71	.451	10	33	.303	6	10	.600	1	23	24	2.4	30	0	36	24	1	26	80	8.0
03	PARRISH, Micah	10	1	197	19.7	24	64	.375	12	36	.333	17	23	.739	7	21	28	2.8	13	0	5	14	3	10	77	7.7
13	LEDEE, Jaedon	10	1	190	19.0	24	52	.462	0	5	.000	28	38	.737	21	33	54	5.4	19	0	16	13	3	6	76	7.6
02	SEIKO, Adam	9	0	168	18.7	21	43	.488	18	35	.514	8	9	.889	5	11	16	1.8	7	0	6	4	0	5	68	7.6
00	JOHNSON, Keshad	10	10	197	19.7	26	49	.531	2	12	.167	16	29	.552	15	27	42	4.2	15	0	10	8	4	8	70	7.0
21	BYRD, Miles	4	0	40	10.0	7	13	.538	2	7	.286	1	2	.500	0	2	2	0.5	3	0	6	4	0	2	17	4.3
<u>11</u>	JOHNSON JR, Demarsha	3	0	24	8.0	3	5	.600	0	0	.000	2	2	1.000	1	3	4	1.3	1	0	1	3	1	0	8	2.7
33	AROP, Aguek	8	0	90	11.3	10	15	.667	0	1	.000	0	4	.000	6	9	15	1.9	12	0	5	3	0	4	20	2.5
14	ALGER, Cade	3	0	11	3.7	2	4	.500	2	4	.500	0	0	.000	0	2	2	0.7	1	0	0	0	0	0	6	2.0
25	SAUNDERS, Elijah	7	0	72	10.3	4	13	.308	2	8	.250	2	5	.400	4	11	15	2.1	1	0	8	6	1	0	12	1.7
04	BARNETT, Jared	3	0	20	6.7	1	5	.200	1	2	.500	0	0	.000	1	2	3	1.0	2	0	3	4	0	1	3	1.0
42	BROUGHTON, Triston	1	0	2	2.0	0	0	.000	0	0	.000	0	0	.000	0	0	0	0.0	0	0	0	0	0	0	0	0.0
24	BROUGHTON, Tyler	2	0	4	2.0	0	0	.000	0	0	.000	0	0	.000	0	1	1	0.5	0	0	0	2	0	1	0	0.0
	TEAM														10	19	29	2.9	0			4			0	
SAN	DIEGO STATE	10				265	575	.461	84	228	.368	137	198	.692	101	264	365	36.5	149	1	162	130	34	93	751	75.1
OPP	ONENTS	10				222	554	.401	68	230	.296	97	133	.729	76	225	301	30.1	183	3	99	160	20	77	609	60.9
					0 1	-																				
	RE BY PERIODS:		<u>1 st</u>		<u>2nd</u>		tal																			
	DIEGO STATE		370		381		/51																			
OPPC	INENTS		286		323	-6	509																			

### Away/Neutral: 5-3 (Away: 4-0, Neutral: 1-3)

							TOTAL			3-PTS						REBO	UNDS									
No.	Player	GP	GS	Min	Avg	FG	FGA	Pct	3FG	FGA	Pct	FT	FTA	Pct	Off	Def	Tot	Avg	PF	FO	A	TO	Blk	Stl	Pts	Avg
20	BRADLEY, Matt	8	8	224	28.0	40	103	.388	14	42	.333	27	33	.818	5	26	31	3.9	18	1	13	16	1	6	121	15.1
05	BUTLER, Lamont	8	8	213	26.6	36	75	.480	11	26	.423	18	25	.720	1	10	11	1.4	19	0	16	11	1	8	101	12.6
12	TRAMMELL, Darrion	8	8	234	29.3	24	77	.312	8	32	.250	33	42	.786	2	18	20	2.5	13	0	32	17	0	16	89	11.1
03	PARRISH, Micah	8	0	185	23.1	23	44	.523	12	29	.414	6	9	.667	5	22	27	3.4	17	0	4	11	2	8	64	8.0
00	JOHNSON, Keshad	8	8	166	20.8	24	44	.545	3	10	.300	8	12	.667	11	22	33	4.1	13	1	3	7	2	2	59	7.4
33	AROP, Aguek	8	0	150	18.8	23	30	.767	0	2	.000	4	5	.800	11	11	22	2.8	20	0	9	9	2	6	50	6.3
13	LEDEE, Jaedon	8	0	133	16.6	17	37	.459	0	0	.000	13	17	.765	13	27	40	5.0	18	0	5	6	1	6	47	5.9
02	SEIKO, Adam	8	0	170	21.3	12	23	.522	8	18	.444	7	11	.636	1	13	14	1.8	11	0	5	8	0	3	39	4.9
31	MENSAH, Nathan	8	8	168	21.0	13	31	.419	0	0	.000	9	13	.692	17	29	46	5.8	22	2	4	9	13	6	35	4.4
25	SAUNDERS, Elijah	2	0	7	3.5	0	2	.000	0	1	.000	0	0	.000	0	0	0	0.0	1	0	0	1	0	0	0	0.0
	TEAM														13	12	25	3.1	0			6			0	
SAN	DIEGO STATE	8				212	466	.455	56	160	.350	125	167	.749	79	190	269	33.6	152	4	91	101	22	61	605	75.6
OPP	ONENTS	8				205	447	.459	60	182	.330	120	157	.764	68	195	263	32.9	166	5	96	114	31	52	590	73.8
	<u>RE BY PERIODS:</u>		<u>1 st</u>		<u>2nd</u>		<u>0T</u>	<u>Total</u>																		
SAN I	DIEGO STATE		296		285		24	-605																		
OPPO	INENTS		263		305		22	-590																		

# WIN/LOSS STATISTICS

Wins: 14

							TOTAL			3-PTS						REBO	OUNDS									
No.	Player	GP	GS	Min	Avg	FG	FGA	Pct	3FG	FGA	Pct	FT	FTA	Pct	Off	Def	Tot	Avg	PF	FO	A	TO	Blk	Stl	Pts	Avg
20	BRADLEY, Matt	14	14	371	26.5	64	148	.432	27	63	.429	34	43	.791	13	46	59	4.2	23	1	36	24	4	9	189	13.5
12	TRAMMELL, Darrion	13	13	379	29.2	44	113	.389	23	57	.404	41	51	.804	5	29	34	2.6	21	0	55	25	1	24	152	11.7
05	BUTLER, Lamont	14	14	350	25.0	57	113	.504	20	50	.400	14	20	.700	2	27	29	2.1	38	0	45	24	2	29	148	10.6
03	PARRISH, Micah	14	1	290	20.7	39	85	.459	21	50	.420	17	24	.708	10	35	45	3.2	24	0	8	19	5	16	116	8.3
13	LEDEE, Jaedon	14	1	252	18.0	36	72	.500	0	5	.000	36	49	.735	29	50	79	5.6	27	0	17	14	3	9	108	7.7
02	SEIKO, Adam	13	0	264	20.3	28	55	.509	23	44	.523	11	15	.733	5	18	23	1.8	14	0	9	7	0	5	90	6.9
31	MENSAH, Nathan	14	13	312	22.3	36	73	.493	1	1	1.000	22	31	.710	27	61	88	6.3	20	0	9	14	26	13	95	6.8
00	JOHNSON, Keshad	14	14	262	18.7	33	69	.478	4	19	.211	19	30	.633	19	33	52	3.7	19	0	11	13	5	7	89	6.4
21	BYRD, Miles	4	0	40	10.0	7	13	.538	2	7	.286	1	2	.500	0	2	2	0.5	3	0	6	4	0	2	17	4.3
33	AROP, Aguek	13	0	173	13.3	24	33	.727	0	2	.000	3	7	.429	12	16	28	2.2	25	0	9	10	0	9	51	3.9
11	JOHNSON JR, Demarsha	3	0	24	8.0	3	5	.600	0	0	.000	2	2	1.000	1	3	4	1.3	1	0	1	3	1	0	8	2.7
14	ALGER, Cade	3	0	11	3.7	2	4	.500	2	4	.500	0	0	.000	0	2	2	0.7	1	0	0	0	0	0	6	2.0
25	SAUNDERS, Elijah	7	0	71	10.1	4	13	.308	2	8	.250	2	5	.400	4	9	13	1.9	1	0	7	7	1	0	12	1.7
04	BARNETT, Jared	3	0	20	6.7	1	5	.200	1	2	.500	0	0	.000	1	2	3	1.0	2	0	3	4	0	1	3	1.0
42	BROUGHTON, Triston	1	0	2	2.0	0	0	.000	0	0	.000	0	0	.000	0	0	0	0.0	0	0	0	0	0	0	0	0.0
24	BROUGHTON, Tyler	2	0	4	2.0	0	0	.000	0	0	.000	0	0	.000	0	1	1	0.5	0	0	0	2	0	1	0	0.0
	TEAM														14	24	38	2.7	0			8			0	
	DIEGO STATE	14				378	801	.472	126	312	.404	202	279	.724	142	358		35.7	219	1	216	178	48	125	1,084	77.4
OPP	ONENTS	14				318	776	.410	104	339	.307	150	196	.765	113	302	415	29.6	268	5	158	216	40	97	890	63.6
600	RE BY PERIODS:		1		0		от	т	اسد																	
	DIEGO STATE		<u>1 st</u> 535		2nd		<u>OT</u> 17		otal																	
					532				084																	
UPPO	NENTS		413		466		11	-1	890																	

### Losses: 4

			TC	OTAL		3-PTS						REBO	UNDS									
No. Player	GP GS	Min Avg	FG I	FGA Pct	3FG	FGA	Pct	FT	FTA	Pct	Off	Def	Tot	Avg	PF	FO	A	TO	Blk	Stl	Pts	Avg
20 BRADLEY, Matt	4 4	117 29.3	19	57 .333	3	18	.167	14	17	.824	2	17	19	4.8	9	0	6	9	0	3	55	13.8
12 TRAMMELL, Darrion	4 4	117 29.3	15	48 .313	3	20	.150	12	18	.667	0	7	7	1.8	8	0	8	5	0	5	45	11.3
00 JOHNSON, Keshad	4 4	101 25.3	17	24 .708	1	3	.333	5	11	.455	7	16	23	5.8	9	1	2	2	1	3	40	10.0
05 BUTLER, Lamont	4 4	102 25.5	11	33 .333	1	9	.111	10	15	.667	0	6	6	1.5	11	0	7	11	0	5	33	8.3
33 AROP, Aguek	30	67 22.3	9	12 .750	0	1	.000	1	2	.500	5	4	9	3.0	7	0	5	2	2	1	19	6.3
03 PARRISH, Micah	4 0	92 23.0	8	23 .348	3	15	.200	6	8	.750	2	8	10	2.5	6	0	1	6	0	2	25	6.3
31 MENSAH, Nathan	4 4	76 19.0	10	13 .769	0	0	.000	3	4	.750	7	13	20	5.0	17	3	1	6	4	4	23	5.8
02 SEIKO, Adam	4 0	74 18.5	5	11 .455	3	9	.333	4	5	.800	1	6	7	1.8	4	0	2	5	0	3	17	4.3
13 LEDEE, Jaedon	4 0	71 17.8	5	17 .294	0	0	.000	5	6	.833	5	10	15	3.8	10	0	4	5	1	3	15	3.8
25 SAUNDERS, Elijah	20	8 4.0	0	2 .000	0	1	.000	0	0	.000	0	2	2	1.0	1	0	1	0	0	0	0	0.0
TEAM											9	7	16	4.0	0			2			0	
SAN DIEGO STATE	4		99	240 .413	14	76	.184	60	86	.698	38	96	134	33.5	82	4	37	53	8	29	272	68.0
<b>OPPONENTS</b>	4		109	225 .484	24	73	.329	67	94	.713	31	118	149	37.2	81	3	37	58	11	32	309	77.2
	_																					
SCORE BY PERIODS:	<u>1 st</u>	<u>2nd</u>	<u>01</u>		otal																	
SAN DIEGO STATE	131	134	7	7 -	272																	
OPPONENTS	136	162	11	1 -3	309																	

## **2022 MAUI JIM MAUI INVITATIONAL TOURNAMENT**

Record: 1-2 (Neutral: 1-2)

						TOTAL			3-PTS						REBO	UNDS									
No.	Player	GP GS	Min	Avg	FG	FGA	Pct	3FG	FGA	Pct	FT	FTA	Pct	Off	Def	Tot	Avg	PF	FO	A	TO	Blk	Stl	Pts	Avg
20	BRADLEY, Matt	33	76	25.3	16	39	.410	5	15	.333	9	11	.818	1	10	11	3.7	8	1	2	5	0	3	46	15.3
12	TRAMMELL, Darrion	33	87	29.0	12	37	.324	2	14	.143	14	17	.824	0	6	6	2.0	5	0	8	4	0	6	40	13.3
05	BUTLER, Lamont	3 3	77	25.7	11	29	.379	1	6	.167	5	7	.714	0	4	4	1.3	8	0	4	8	0	3	28	9.3
03	PARRISH, Micah	30	76	25.3	10	19	.526	5	14	.357	2	3	.667	0	10	10	3.3	5	0	2	4	0	2	27	9.0
00	JOHNSON, Keshad	33	74	24.7	9	16	.563	0	2	.000	6	9	.667	6	11	17	5.7	8	1	3	2	1	0	24	8.0
33	AROP, Aguek	30	63	21.0	8	10	.800	0	1	.000	3	4	.750	3	7	10	3.3	6	0	3	2	1	1	19	6.3
02	SEIKO, Adam	30	59	19.7	6	9	.667	2	5	.400	4	4	1.000	0	8	8	2.7	2	0	1	4	0	2	18	6.0
13	LEDEE, Jaedon	30	50	16.7	5	17	.294	0	0	.000	7	8	.875	2	7	9	3.0	7	0	2	2	1	3	17	5.7
31	MENSAH, Nathan	33	59	19.7	5	8	.625	0	0	.000	3	4	.750	6	10	16	5.3	9	1	1	3	5	3	13	4.3
25	SAUNDERS, Elijah	10	4	4.0	0	2	.000	0	1	.000	0	0	.000	0	0	0	0.0	1	0	0	0	0	0	0	0.0
	TEAM													7	3	10	3.3	0			1			0	
SAN	DIEGO STATE	3			82	186	.441	15	58	.259	53	67	.791	25	76	101	33.7	59	3	26	35	8	23	232	77.3
OPP	ONENTS	3			86	184	.467	19	59	.322	51	67	.761	27	88	115	38.3	62	2	33	43	11	19	242	80.7
		_					_																		
	RE BY PERIODS:	<u>1 st</u>		<u>2nd</u>		OT	Tot																		
SAN	DIEGO STATE	105		120		7	-23	32																	
OPPC	INENTS	89		142		11	-24	42																	

## JERRY COLANGELO CLASSIC

Record: 0-1 (Neutral: 0-1)

							TOTAL			3-PTS						REBO	UNDS									
No.	Player	GP	GS	Min	Avg	FG	FGA	Pct	3FG	FGA	Pct	FT	FTA	Pct	Off	Def	Tot	Avg	PF	FO	A	TO	Blk	Stl	Pts	Avg
20	BRADLEY, Matt	1	1	29	29.0	4	13	.308	0	4	.000	5	5	1.000	1	4	5	5.0	2	0	0	3	0	0	13	13.0
00	JOHNSON, Keshad	1	1	21	21.0	5	6	.833	1	2	.500	1	1	1.000	1	3	4	4.0	0	0	0	0	0	1	12	12.0
05	BUTLER, Lamont	1	1	30	30.0	3	7	.429	0	1	.000	5	8	.625	0	3	3	3.0	2	0	2	0	0	1	11	11.0
12	TRAMMELL, Darrion	1	1	27	27.0	3	11	.273	1	4	.250	0	1	.000	0	2	2	2.0	3	0	4	2	0	0	7	7.0
33	AROP, Aguek	1	0	21	21.0	3	5	.600	0	0	.000	0	0	.000	3	0	3	3.0	2	0	4	1	1	1	6	6.0
31	MENSAH, Nathan	1	1	19	19.0	2	4	.500	0	0	.000	0	0	.000	2	2	4	4.0	5	1	0	2	1	0	4	4.0
03	PARRISH, Micah	1	0	19	19.0	1	4	.250	1	2	.500	1	2	.500	0	1	1	1.0	1	0	0	1	0	0	4	4.0
13	LEDEE, Jaedon	1	0	18	18.0	2	4	.500	0	0	.000	0	0	.000	3	5	8	8.0	2	0	1	2	0	0	4	4.0
02	SEIKO, Adam	1	0	16	16.0	0	2	.000	0	2	.000	0	1	.000	0	1	1	1.0	2	0	0	1	0	0	0	0.0
	TEAM														2	2	4	4.0	0			1			0	
SAN	DIEGO STATE	1				23	56	.411	3	15	.200	12	18	.667	12	23	35	35.0	19	1	11	13	2	3	61	61.0
OPP	ONENTS	1				24	49	.490	6	18	.333	14	20	.700	5	27	32	32.0	24	1	8	11	3	9	68	68.0

SCORE BY PERIODS:	1 st	2nd	Total
SAN DIEGO STATE	35	26	-61
OPPONENTS	35	33	-68

# QUADRANT 1 & 2 GAMES

Record: 4-4 (Home: 1-1, Away: 2-0, Neutral: 1-3)

							TOTAL			3-PTS						REBO	UNDS									
No.	Player	GP	GS	Min	Avg	FG	FGA	Pct	3FG	FGA	Pct	FT	FTA	Pct	Off	Def	Tot	Avg	PF	FO	Α	TO	Blk	Stl	Pts	Avg
<u>20</u>	BRADLEY, Matt	8	8	227	28.4	40	110	.364	15	44	.341	32	40	.800	7	31	38	4.8	20	1	17	17	1	6	127	15.9
05	BUTLER, Lamont	8	8	212	26.5	33	73	.452	7	22	.318	18	25	.720	0	12	12	1.5	23	0	16	18	0	10	91	11.4
12	TRAMMELL, Darrion	8	8	233	29.1	26	78	.333	9	36	.250	28	39	.718	2	17	19	2.4	12	0	27	16	0	10	89	11.1
03	PARRISH, Micah	8	0	179	22.4	22	47	.468	9	27	.333	9	14	.643	8	21	29	3.6	12	0	4	12	2	7	62	7.8
00	JOHNSON, Keshad	8	8	179	22.4	25	42	.595	2	8	.250	10	17	.588	12	27	39	4.9	14	1	6	6	3	6	62	7.8
33	AROP, Aguek	7	0	137	19.6	19	25	.760	0	1	.000	4	5	.800	10	11	21	3.0	15	0	8	7	2	2	42	6.0
02	SEIKO, Adam	8	0	160	20.0	13	24	.542	8	18	.444	9	13	.692	1	12	13	1.6	8	0	3	8	0	3	43	5.4
31	MENSAH, Nathan	8	8	179	22.4	16	31	.516	0	0	.000	10	13	.769	17	30	47	5.9	23	3	4	8	14	7	42	5.3
13	LEDEE, Jaedon	8	0	133	16.6	13	34	.382	0	1	.000	8	12	.667	11	25	36	4.5	18	0	8	6	2	5	34	4.3
25	SAUNDERS, Elijah	3	0	11	3.7	0	2	.000	0	1	.000	0	0	.000	0	2	2	0.7	1	0	1	1	0	0	0	0.0
	TEAM														12	13	25	3.1	0			5			0	
<u>SAN</u>	DIEGO STATE	8				207	466	.444	50	158	.316	128	178	.719	80	201	281	35.1	146	5	94	104	24	56	592	74.0
<u>OPP</u>	ONENTS	8				208	466	.446	57	185	.308	121	157	.771	67	205	272	34.0	168	6	89	103	27	60	594	74.2

SCORE BY PERIODS:	1 st	2nd	OT	Total
SAN DIEGO STATE	284	284	24	-592
OPPONENTS	256	316	22	-594

## TEAM GAME-BY-GAME

Opponent	Site/Date	FG-FGA	Pct	3P-3PA	Pct	FT-FTA	Pct	Off-Def	Tot	PF	AT	TO	ST	BS	1 st-2nd	Pts
at (19/20) SDSU	H	28-52	.538	8-18	.444	16-23	.696	5-25	30	16	18	12	12	1	32-48	80
Cal State Fullerton	11/7	20-51	.392	4-22	.182	13-17	.765	8-23	31	20	6	18	6	3	25-32	57
at (19/20) SDSU	H	26-65	.400	4-14	.286	26-37	.703	14-25	39	19	15	10	16	4	36-46	82
Brigham Young	11/11	28-61	.459	9-26	.346	10-16	.625	10-27	37	26	10	20	5	4	40-35	75
(17/19) SDSU	A	26-51	.510	8-21	.381	14-18	.778	3-24	27	21	15	11	9	2	41-33	74
at Stanford	11/15	21-52	.404	4-18	.222	16-24	.667	12-20	32	19	10	17	3	4	30-32	62
(17/19) SDSU	N	31-61	.508	10-21	.476	16-20	.800	7-30	37	16	14	7	3	5	37-51	88
vs. Ohio State	11/21	28-66	.424	7-22	.318	14-15	.933	8-26	34	20	9	8	4	4	26-51	77
(17/19) SDSU	N	24-63	.381	3-19	.158	19-24	.792	11-19	30	20	4	13	11	1	33-37	70
vs. (14/12) Arizona	11/22	34-58	.586	9-20	.450	10-14	.714	9-32	41	22	16	19	6	4	37-50	87
(17/19) SDSU	N	27-63	.435	2-18	.111	18-23	.783	7-27	34	23	8	15	9	2	35-32-7	74
vs. (9/9) Arkansas	11/23	24-60	.400	3-17	.176	27-38	.711	10-30	40	20	8	16	9	3	26-41-11	78
at (24/24) SDSU	H	27-58	.466	6-21	.286	12-20	.600	10-24	34	15	16	14	9	3	32-40	72
UC Irvine	11/29	25-56	.446	7-17	.412	12-14	.857	7-24	31	19	13	16	7	1	30-39	69
at (24/24) SDSU	H	35-67	.522	19-37	.514	6-11	.545	15-26	41	4	26	12	5	4	59-36	95
Occidental	12/2	24-57	.421	7-21	.333	2-2	1.000	5-21	26	14	15	17	7	2	29-28	57
at (22/22) SDSU	H	22-53	.415	4-22	.182	12-13	.923	11-26	37	13	12	17	9	1	29-31	60
Troy	12/5	19-58	.328	9-28	.321	8-11	.727	13-19	32	16	10	17	7	2	33-22	55
(22/22) SDSU	N	23-56	.411	3-15	.200	12-18	.667	12-23	35	19	11	13	3	2	35-26	61
vs. Saint Mary's	12/10	24-49	.490	6-18	.333	14-20	.700	5-27	32	24	8	11	9	3	35-33	68
at (rv/rv) SDSU	H	31-61	.508	8-24	.333	18-25	.720	9-30	39	21	21	22	13	3	39-49	88
Kennesaw State	12/12	17-49	.347	8-23	.348	12-20	.600	6-22	28	25	12	21	9	2	25-29	54
at (rv/rv) SDSU	H	22-61	.361	10-24	.417	8-10	.800	13-34	47	13	12	15	9	7	35-27	62
UC San Diego	12/20	18-57	.316	5-28	.179	5-8	.625	6-25	31	14	4	16	12	2	16-30	46
at (rv/rv) SDSU	H	24-49	.490	11-23	.478	12-18	.667	9-21	30	13	10	14	8	5	36-35	71
Air Force	12/28	21-49	.429	8-22	.364	5-5	1.000	6-14	20	16	15	15	7	2	23-32	55
(rv/rv) SDSU	A	23-51	.451	11-21	.524	19-27	.704	14-25	39	16	8	22	8	4	44-32	76
at UNLV	12/31	22-60	.367	10-36	.278	13-15	.867	13-15	28	26	15	15	8	3	33-34	67
(rv/rv) SDSU	A	29-58	.500	12-26	.462	10-12	.833	11-18	29	20	14	10	8	2	43-37	80
at Wyoming	1/7	26-45	.578	10-22	.455	13-16	.813	4-20	24	12	11	14	6	2	42-33	75
at (23/25) SDSU	H	25-50	.500	8-21	.381	16-20	.800	7-26	33	15	18	12	6	3	44-30	74
Nevada	1/10	23-58	.397	5-25	.200	14-18	.778	8-21	29	18	9	8	9	1	27-38	65
at (23/25) SDSU	H	25-59	.424	6-24	.250	11-21	.524	8-27	35	20	14	12	6	3	28-39	67
New Mexico	1/14	27-58	.466	6-18	.333	16-22	.727	7-29	36	15	5	12	8	1	38-38	76
SDSU	A	29-64	.453	7-19	.368	17-25	.680	14-24	38	17	17	10	10	4	28-37-17	82
at Colorado State	1/18	26-57	.456	11-29	.379	13-15	.867	7-25	32	23	19	14	7	8	34-31-11	76

### **INDIVIDUAL GAME-BY-GAME (POINTS/REBOUNDS/ASSISTS)**

	0 Keshad	2 Adam	3 Micah	4 Jared	5 Lamont	1 1 Demarshay	12 Darrion	13 Jaedon	14 Cade	20 Matt	21 Miles	24 Tyler	25 Elijah	31 Nathan	33 Aguek	42 Triston
Opponent	Johnson	Seiko	Parrish	Barnett	Butler	Johnson Jr.	Trammell	LeDee	Alger	Bradley	Byrd	Broughton	Saunders	Mensah	Årop	Broughton
CAL STATE FULLERTON	4/3/2	6/1/1	5/0/2	0/1/1	11/3/6	0/0/0	18/2/1	11/4/3	3/0/0	8/4/2	2/0/0	0/0/0	0/0/0	10/6/0	2/1/0	0/0/0
BRIGHAM YOUNG	4/2/0	0/2/1	7/2/2	CD	5/2/4	CD	21/3/4	23/6/0	CD	6/4/2	CD	CD	CD	14/10/1	2/4/1	CD
at Stanford	11/2/0	8/3/1	9/2/0	CD	11/0/6	CD	6/3/6	14/4/0	CD	7/5/0	CD	DNT	CD	2/6/0	6/0/2	DNT
#vs. Ohio State	6/5/2	14/5/0	15/5/1	CD	15/2/3	CD	6/2/4	6/5/1	INJ	18/1/1	INJ	DNT	CD	2/5/0	5/4/2	DNT
#vs. Arizona	8/5/0	2/1/0	10/4/0	CD	4/0/1	CD	21/2/2	5/3/1	INJ	5/3/0	INJ	DNT	0/0/0	9/7/0	6/3/0	DNT
#vs. Arkansas	10/7/1	2/2/1	2/1/1	CD	9/2/0	CD	13/2/2	6/1/0	INJ	23/7/1	INJ	DNT	CD	2/4/1	7/3/1	DNT
UC IRVINE	10/4/1	6/0/1	9/5/0	CD	6/4/4	CD	7/1/5	0/3/0	INJ	14/6/2	INJ	INJ	CD	18/6/0	2/3/0	INJ
OCCIDENTAL	6/5/1	20/1/1	14/2/0	3/2/0	9/4/3	8/3/1	INJ	7/5/2	3/2/0	9/4/8	8/1/6	INJ	4/8/3	4/2/1	INJ	INJ
TROY	0/2/0	3/2/0	0/2/0	CD	5/2/3	CD	14/4/4	4/2/0	CD	19/4/2	CD	CD	0/1/0	7/9/2	8/5/1	CD
^vs. Saint Mary's	12/4/0	0/1/0	4/1/0	CD	11/3/2	CD	7/2/4	4/8/1	CD	13/5/0	CD	DNT	CD	4/4/0	6/3/4	DNT
KENNESAW STATE	7/6/2	INJ	19/2/0	0/0/2	9/1/3	0/1/0	14/4/4	14/7/2	0/0/0	4/2/4	7/0/0	0/1/0	6/3/3	6/9/0	2/0/1	INJ
UC SAN DIEGO	9/5/0	6/2/0	5/6/0	CD	5/3/3	CD	18/5/4	2/12/3	CD	5/6/1	0/1/0	CD	2/0/1	6/3/0	4/1/0	CD
*AIR FORCE	9/5/1	9/4/0	6/1/0	CD	6/2/2	CD	6/0/5	6/6/0	CD	27/3/1	INJ	CD	0/1/0	2/7/0	0/1/1	CD
*at UNLV	0/1/0	4/0/0	4/5/1	CD	9/0/0	CD	21/6/5	0/4/0	CD	23/4/1	CD	DNT	0/0/0	3/11/1	12/5/0	DNT
*at Wyoming	7/2/0	6/2/3	5/4/1	CD	23/2/2	CD	4/0/3	8/9/0	DNT	18/2/3	CD	DNT	Ø	7/3/2	2/1/0	DNT
*NEVADA	11/3/2	5/1/1	3/4/1	INJ	15/2/4	DND	6/1/4	9/6/1	CD	17/10/2	CD	INJ	Ø	8/5/2	0/0/1	CD
*NEW MEXICO	10/7/1	13/3/1	9/4/0	INJ	9/1/4	CD	4/1/0	0/3/2	CD	14/4/5	CD	CD	0/2/1	8/5/0	INJ	CD
*at Colorado State	5/7/0	3/0/0	15/5/0	CD	19/2/2	CD	11/3/6	4/6/2	CD	14/4/7	CD	DNT	Ø	6/6/0	5/3/0	DNT
*at Air Force																
*UTAH STATE																
*SAN JOSE STATE																
*at Nevada																
*BOISE STATE																
*at Utah State																
*UNLV																
*at Fresno State																
*COLORADO STATE																
*at New Mexico																
*at Boise State																
*WYOMING																
+vs. (MWC-QF)																
+vs. MWC-SF)																
+vs (MWC-CH)																

+vs. (MWC-CH)

Red indicates players started. CD – Did Not Play-Coach's Decision. DND - Did Not Dress. DNT - Did Not Travel. INJ – Did Not Play-Injured. SUSP - Suspension. Caps denotes home game. # - Lahaina Civic Center (Lahaina, Maui). ^ - Footprint Center, (Phoenix, Ariz.). \* - Mountain West Game. + - Mountain West Man's Basketball Championship (Thomas & Mack Center; Las Vegas, Nevada).

### **STARTING LINEUPS**

F	F	G	G	G	W-L	Record As SDSU Starter	Season	Career*
Johnson	Mensah	Bradley	Butler	Trammell	12-4	Matt Bradley	14-4	37-13
Johnson	Mensah	Bradley	Butler	Parrish	1-0	Lamont Butler	14-4	34-11
Johnson	LeDee	Bradley Butler Trammell	1-0	Keshad Johnson	14-4	37-13		
						Jaedon LeDee	1-0	1-0
						Nathan Mensah	13-4	84-25

\* - Aztec career

Darrion Trammell

Micah Parrish

1-0

13-4

1-0

13-4

# **INDIVIDUAL SUPERLATIVES**

Carbonomi	Can Diana Chata	0-mount
<u>Category</u>	San Diego State	Opponent
Points Scored	27, Matt Bradley vs. Air Force* (12-28-22)	29, Jaelen House, New Mexico* (1-14-23)
Field Goals	9 - two times, last: Matt Bradley vs. Air Force* (12-28-22)	10, Jaelen House, New Mexico* (1-14-23)
Field Goals Attempted	20, Matt Bradley vs. Arkansas (11-23-22)	21, Jaelen House, New Mexico* (1-14-23)
Highest FG Percentage (min. 5 made)	1.000 (5-5), Micah Parrish at Colorado State* (1-18-23)	.833 (5-6) - two times, last: Oumar Ballo, Arizona (11-22-22)
Highest FG Percentage (min. 10 made)		.476 (10-21), Jaelen House, New Mexico* (1-14-23)
3-Point Field Goals Made	6 - two times, last: - two times, last: Matt Bradley vs. Air Force* (12-28-22)	5 - two times, last: Jalen Lake at Colorado State* (1-18-23)
3-Point Field Goals Attempted	11, Lamont Butler at Wyoming* (1-7-23)	10 - three times, last: Elijah Harkless, UNLV*, (12-31-22)
3-Point Field Goal Percentage (min. 4 made)	.857 (6-7), two times, last: Matt Bradley vs. Air Force* (12-28-22)	1.000 (5-5), Courtney Ramey, Arizona (11-22-22)
3-Point Field Goal Percentage (min. 5 made)	.857 (6-7), two times, last: Matt Bradley vs. Air Force* (12-28-22)	1.000 (5-5), Courtney Ramey, Arizona (11-22-22)
Free Throws	10, Jaedon LeDee vs. Kennesaw State (12-12-22)	9, Anthony Black, Arkansas (11-23-22)
Free Throws Attempted	11 - three times, last: Darrion Trammell at UNLV* (12-31-22)	11, Ricky Council IV, Arkansas (11-23-22)
Free Throw Percentage (min. 7 made)	.909 (10-11), Jaedon LeDee vs. Kennesaw State (12-12-22)	.900 (9-10), Anthony Black, Arkansas (11-23-22)
Free Throw Percentage (min. 10 made)	.909 (10-11), Jaedon LeDee vs. Kennesaw State (12-12-22)	
Offensive Rebounds	5, Jaedon LeDee, vs. UC San Diego (12-20-22)	4 - three times, last: Nick Davidson, Nevada* (1-10-23)
Defensive Rebounds	8 - two times, last: Matt Bradley vs. Nevada* (1-10-23)	12, Morris Udeze, New Mexico* (1-14-23)
Total Rebounds	12, Jaedon LeDee, vs. UC San Diego (12-20-22)	15, Morris Udeze, New Mexico* (1-14-23)
Assists	8, Matt Bradley vs. Occidental (12-2-22)	11, Isaiah Stevens, Colorado State* (1-18-23)
Blocked Shots	4, Nathan Mensah vs. Ohio State (11-21-22)	4, James Moors, Colorado State* (1-18-23)
Steals	6, Lamont Butler vs. Brigham Young (11-11-22)	5 - two times, last: Bryce Pope & Jace Roquemore, UC San Diego (12-20-22)
Minutes Played	35:46, Darrion Trammell vs. Troy (12-5-22)	44:12, Isaiah Stevens, Colorado State* (1-18-23)

\* - Mountain West game

## TEAM SUPERLATIVES

		(	One and the	0
SDSU High	SDSU Low	Category	Opponent High	Opponent Low
95, vs. Occidental (12-2-22)	<u>60, vs. Troy (12-5-22)</u>	Points Scored	87, Arizona (11-22-22)	46, UC San Diego (12-20-22)
35, vs. Occidental (12-2-22)	22 - two times, last: vs. UC San Diego (		34, Arizona (11-22-22)	17, Kennesaw State (12-12-22)
<u>67, vs. Occidental (12-2-22)</u>	49, vs. Air Force* (12-28-22)	Field Goals Attempted	66, Ohio State (11-21-22)	<u>45, Wyoming* (1-7-23)</u>
.538, vs. Cal State Fullerton (11-7-22)	.361, vs. UC San Diego (12-20-22)	FG Percentage	.586, Arizona (11-22-22)	.316, UC San Diego (12-20-22)
19, vs. Occidental (12-2-22)	2, vs. Arkansas (11-23-22)	3-Point Field Goals Made	11, Colorado State* (1-18-23)	3, Arkansas (11-23-22)
37, vs. Occidental (12-2-22)	14, vs. Brigham Young (11-11-22)	3-Point Field Goals Attempted	36, UNLV* (12-31-22)	17 - two times, last: UC Irvine (11-29-22)
.524, at UNLV* (12-31-22)	.111, vs. Arkansas (11-23-22)	3-Point Field Goal Percentage	.455, Wyoming* (1-7-23)	.176, Arkansas (11-23-22)
26, vs. Brigham Young (11-11-22)	6, vs. Occidental (12-2-22)	Free Throws Made	27, Arkansas (11-23-22)	2, Occidental (12-2-22)
37, vs. Brigham Young (11-11-22)	10, vs. UC San Diego (12-20-22)	Free Throws Attempted	38, Arkansas (11-23-22)	2, Occidental (12-2-22)
.923, vs. Troy (12-5-22)	.524, vs. New Mexico* (1-14-23)	Free Throw Percentage	1.000 - two times, last: Air Force* (12-28-22)	.600, Kennesaw State (12-12-22)
15, vs. Occidental (12-2-22)	3, at Stanford (11-15-22)	Offensive Rebounds	13 - two times, last: UNLV* (12-31-22)	4, Wyoming* (1-7-23)
34, vs. UC San Diego (12-20-22)	18, at Wyoming* (1-7-23)	Defensive Rebounds	32, Arizona (11-22-22)	14, Air Force* (12-28-22)
47, vs. UC San Diego (12-20-22)	27, at Stanford (11-15-22)	Total Rebounds	41, Arizona (11-22-22)	20 - two times, last: Wyoming* (1-7-23)
23, vs. Arkansas (11-23-22)	4, vs. Occidental (12-2-22)	Fouls	26 - two times, last: UNLV* (12-31-22)	12, Wyoming* (1-7-23)
2, vs. Arkansas (11-23-22)	0 - 14 times, last: at Colorado State* (1	-18-23) Fouled Out	2, UNLV* (12-31-22)	0 - 11 times, last: at Colorado State (1-19-23)
26, vs. Occidental (12-2-22)	4, vs. Arizona (11-22-22)	Assists	19, Colorado State* (1-18-23)	4, UC San Diego (12-20-22)
22, at UNLV* (12-31-22)	7, vs. Ohio State (11-21-22)	Turnovers	21, Kennesaw State (12-12-22)	8 - two times, last vs. Nevada* (1-10-23)
7, vs. UC San Diego (12-20-22)	1 - three times, last: vs. Troy (12-5-22)	Blocked Shots	8, Colorado State* (1-18-23)	1 - three times, last vs. New Mexico* (1-14-23)
16, vs. Brigham Young (11-11-22)	3 - two times, last: vs. Saint Mary's (12	-10-22) Steals	12, UC San Diego (12-20-22)	3, Stanford (11-15-22)
59 (1st), vs. Occidental (12-2-22)	26 (2nd), vs. Saint Mary's (12-10-22)	Points/Half	51 (2nd), Ohio State (11-21-22)	16 (1st), UC San Diego (12-20-22)
.654 (2nd), vs. Cal State Fullerton (11-7-22)	.286 (2nd), at UNLV* (12-31-22)	FG Percentage/Half	.677 (2nd), Arizona (11-22-22)	.207 (2nd), Troy (12-5-22)
4 - three times, last at Colorado State* (1-18-2	3) 1 - two times, last: vs. Air Force* (12-2	8-22) Double-Figure Scorers	5 - two times, last: Colorado State (1-19-23)	1 - three times, last: Air Force (12-28-22)
+16, vs. UC San Diego (12-20-22)	-11, vs. Arizona (11-22-22)	Rebound Margin	+11, Arizona (11-22-22)	-16, UC San Diego (12-20-22)
+30, vs. Occidental (12-2-22)	-10, vs. New Mexico* (1-14-23)	Halftime Scoring Margin	+10, vs. New Mexico* (1-14-23)	-30, Occidental (12-2-22)

\* - Mountain West game

# **BIGGEST LEADS/TIME IN LEAD/SPECIALTY STATISTICS**

				SDSU Big	Opp Big			SDSU in	Opp in		Pa	int	Off	TOs	2nd	Ch.	Be	nch
Date	Opponent	SDS	U Result	Lead	Lead	Ties	LC	Lead	Lead	Tied	SD	Орр	SD	Орр	SD	Орр	SD	Орр
Nov. 7	CAL STATE FULLERTON	W	80-57	28	0	0	0	! 39:47	0:00	0:13	32	24	22	12	7	9	29	17
Nov. 11	BRIGHAM YOUNG	W	82-75	9	10	5	8	5:46	30:54	3:20	36	34	17	9	19	14	32	13
Nov. 15	at Stanford	W	74-62	17	0	0	0	! 39:35	0:00	0:25	26	34	21	7	0	11	37	32
Nov. 21	#vs. Ohio State	W	88-77	16	5	0	1	32:37	5:07	2:16	28	26	9	8	9	9	41	27
Nov. 22	#vs. Arizona	L	70-87	2	21	1	2	0:15	38:59	0:46	28	36	23	14	13	10	23	12
Nov. 23	#vs. Arkansas	ot-L	74-78	13	4	5	10	33:47	8:52	2:21	34	32	16	16	4	11	17	33
Nov. 29	UC IRVINE	W	72-69	9	4	3	8	29:08	8:27	2:25	32	30	9	16	5	8	17	16
Dec. 2	OCCIDENTAL	W	95-57	43	2	1	3	! 36:05	2:22	1:33	30	24	15	10	19	2	53	21
Dec. 5	TROY	W	60-55	8	8	6	4	15:50	18:47	5:23	30	16	14	7	15	5	15	34
Dec. 10	^vs. Saint Mary's	L	61-68	4	9	11	9	7:37	25:04	7:19	36	28	11	14	13	2	14	7
Dec. 12	KENNESAW STATE	W	88-54	40	3	2	6	! 35:03	4:14	0:43	40	16	19	17	14	2	48	22
Dec. 20	UC SAN DIEGO	W	62-46	26	0	0	0	! 38:18	0:00	1:42	18	16	17	10	8	10	23	8
Dec. 28	*AIR FORCE	W	71-55	19	0	1	0	! 38:57	0:00	1:03	20	22	26	8	17	7	21	26
Dec. 31	*at UNLV	W	76-67	14	7	2	5	! 31:10	7:03	1:47	18	20	16	18	12	17	20	8
Jan. 7	*at Wyoming	W	80-75	8	3	17	9	27:35	7:20	5:05	28	28	20	16	6	8	21	17
Jan. 10	*NEVADA	W	74-65	22	0	0	0	! 39:35	0:00	0:00	26	24	14	14	13	17	17	24
Jan. 14	*NEW MEXICO	L	67-76	2	13	5	3	1:26	35:17	3:17	28	34	8	14	8	2	22	5
Jan. 18	*at Colorado State	ot-W	82-76	7	9	6	7	13:27	29:03	2:30	28	28	20	10	6	9	27	15

Caps denotes home game. ! - Game in which San Diego State never trailed in the second half. D - Game what was played during the day (tip prior to 5 p.m. local time). # - Maui Jim Maui Invitational (Lahaina Civic Center; Lahaina, Maui). ^ - Jerry Colangelo Classic (Footprint Center; Phoenix, Ariz.). \* – Mountain West Game. + - Mountain West Men's Basketball Championship (Thomas & Mack Center; Las Vegas, Nevada).

## LARGEST SAN DIEGO STATE RUNS (runs of at least 10-0)

					SDSU First	Opponent	SDSU	SDSU	SDSU	Opp.	Opp.	Opp.	San Diego State
Date	Opponent	Run	H Ti	me Elapsed	Scored	Scored	FGM-A	3FG-A	FTM-A	FGM-A	3FG-A	FTM-A	Points By:
Nov. 7	CAL STATE FULLERTON	13-0	2nd	3:43	18:44	15:01	5-8	2-3	1-2	0-3	0-3	0-0	Butler 5, Johnson 3, Trammell 3, Bradley 2
Nov. 11	BRIGHAM YOUNG	12-0	1 st	2:46	14:32	11:46	3-6	1-3	5-5	0-2	0-0	0-0	Parrish 5, LeDee 4, Trammell 3
Nov. 15	at Stanford	10-0	1 st	1:56	14:22	12:26	3-3	3-3	1-1	0-5	0-0	0-0	Parrish 4, Johnson 3, Butler 3
Nov. 23	#vs. Arkansas	11-0	1 st	5:03	9:47	5:44	3-5	0-1	5-7	0-6	0-3	0-0	Bradley 4, LeDee 4, Butler 3
Dec. 2	OCCIDENTAL	13-0	1st/2nd	3:35	0:59/1st	17:19/2nd	5-8	3-3	0-0	0-5	0-1	0-0	Bradley 6, Byrd 3, Johnson 2, Mensah 2
Dec. 5	TROY	11-0	2nd	6:14	10:24	4:10	4-8	2-3	1-1	0-9	0-1	0-0	Butler 3, Seiko 3, Arop 2, Bradley 2,
													Trammell 1
Dec. 12	KENNESAW STATE	11-0	1 st	3:30	11:03	7:33	4-9	1-7	2-2	0-5	0-2	0-0	Butler 5, Bradley 2, Johnson 2, Mensah 2
		10-0	2nd	2:36	14:16	11:40	2-2	0-0	6-6	0-4	0-2	0-0	LeDee 8, Trammell 2
Dec. 20	UC SAN DIEGO	11-0	1 st	4:23	18:18	13:55	5-7	1-2	0-0	0-4	0-2	0-0	Johnson 4, Buter 3, Bradley 2, Trammell 2
Dec. 28	*AIR FORCE	13-0	1 st	4:05	18:23	14:18	5-7	2-4	1-1	0-4	0-1	0-0	Johnson 5, Bradley 3, Trammell 2,
													Mensah 2
Jan. 10	*NEVADA	10-0	1 st	3:27	19:35	16:08	4-7	2-4	0-0	0-4	0-2	0-0	Johnson 5, Butler 3, Mensah 2
Caps den	otes home game. D - Game	what was	olayed during	the day. # - M	aui Jim Maui I	nvitational (Lah	aina, Maui). @	- Jerry Colan	gelo Classic (P	hoenix, Ariz.).	* — Mountain	West Game.	+ - Mountain West Men's Basketball
Champio	nship (Thomas & Mack Cent	er; Las Veg	as, Nevada).										

# LARGEST LEADS/DEFICITS

	STACON		
LEADS AND DEFICITS	SEASON	MOUNTAIN WEST GAME	
SDSU Biggest Halftime Lead	30, vs. Occidental (12-2-22)	17, vs. Nevada (1-10-23)	
SDSU Biggest Halftime Lead Lost	9, vs. Arkansas (11-23-22)		
SDSU Biggest Halftime Lead Lost in a Loss	9, vs. Arkansas (11-23-22)		
SDSU Biggest Halftime Deficit	10, vs. New Mexico* (1-14-23)	10, vs. New Mexico* (1-14-23)	
SDSU Biggest Halftime Deficit Overcome	10, vs. New Mexico* (1-14-23)	10, vs. New Mexico* (1-14-23)	
SDSU Biggest Halftime Deficit Overcome for Victory	6, at Colorado State* (1-18-23)	6, at Colorado State* (1-18-23)	
SDSU Biggest Lead	43, vs. Occidental (12-2-22)	22, vs. Nevada (1-10-23)	
SDSU Biggest Lead Lost	13, vs. Arkansas (11-23-22)	8, at Wyoming (1-7-23)	
SDSU Biggest Lead Lost in a Loss	13, vs. Arkansas (11-23-22)		
SDSU Biggest Deficit	21 vs. Arizona (11-22-22)	13, vs. New Mexico* (1-14-23)	
SDSU Biggest Deficit Overcome	16 vs. Arizona (11-22-22)	11, vs. New Mexico* (1-14-23)	
SDSU Biggest Deficit Overcome in a Victory	10 vs. Brigham Young (11-11-22)	9, at Colorado State* (1-18-23)	

# **MISCELLANEOUS STATISTICS**

	SDSU Team	Leader		Games With					Double-Doubles-	
SEASON	Points	Rebounds	Assists	10+ Pts	20+Pts	30+Pts	10+Rebs	10+Ast	Point/Reb.	Point/Ast
Cade Alger										
Aguek Arop			1							
Jared Barnett										
Matt Bradley	8	3	5	11	3		1		1	
Triston Broughton										
Tyler Broughton										
Lamont Butler	2		4	7	1					
Miles Byrd										
Demarshay Johnson Jr.										
Keshad Johnson		4		6						
Cam Lawin										
Jaedon LeDee	2	4		4	1		1			
Nathan Mensah	1	10		3			2		1	
Micah Parrish	1	1		5						
Elijah Saunders		1								
Adam Seiko	1	1	1	3	1					
Darrion Trammell	3		14	9	3					
	60 6U 7									
CADEED	SDSU Team			Games With					Double-Doubles-	
CAREER	SDSU Ieam Points	Leader Rebounds	Assists	Games With 10+ Pts	20+Pts	30+Pts	10+Rebs	10+Ast	Double-Doubles- Point/Reb.	Point/Ast
Cade Alger		Rebounds		10+ Pts		30+Pts	10+Rebs	10+Ast		
Cade Alger Aguek Arop			Assists 4			30+Pts	10+Rebs	10+Ast		
Cade Alger Aguek Arop Jared Barnett	Points	Rebounds 4	4	10+ Pts 4	20+Pts	30+Pts		10+Ast	Point/Reb.	
Cade Alger Aguek Arop Jared Barnett Matt Bradley		Rebounds		10+ Pts		<b>30+Pts</b>	10+Rebs 5	10+Ast		
Cade Alger Aguek Arop Jared Barnett Matt Bradley	Points	Rebounds 4	4	10+ Pts 4	20+Pts	<b>30+Pts</b>		10+Ast	Point/Reb.	
Cade Alger Aguek Arop Jared Barnett Matt Bradley Triston Broughton Tyler Broughton	Points	Rebounds 4	4	10+ Pts 4 108	20+Pts	30+Pts		10+Ast	Point/Reb.	
Cade Alger Aguek Arop Jared Barnett Matt Bradley Triston Broughton	Points	Rebounds 4	4	10+ Pts 4	20+Pts	30+Pts		10+Ast	Point/Reb.	
Cade Alger Aguek Arop Jared Barnett Matt Bradley Triston Broughton Tyler Broughton Lamont Butler Miles Byrd	Points 27	Rebounds 4	4	10+ Pts 4 108	20+Pts 38	30+Pts		10+Ast	Point/Reb.	
Cade Alger Aguek Arop Jared Barnett Matt Bradley Triston Broughton Tyler Broughton Lamont Butler Miles Byrd Demarshay Johnson Jr.	Points 27	Rebounds 4 18	4	10+ Pts 4 108 19	20+Pts 38	30+Pts		10+Ast	Point/Reb.	
Cade Alger Aguek Arop Jared Barnett Matt Bradley Triston Broughton Tyler Broughton Lamont Butler Miles Byrd	Points 27	Rebounds 4	4	10+ Pts 4 108	20+Pts 38	30+Pts		10+Ast	Point/Reb.	
Cade Alger Aguek Arop Jared Barnett Matt Bradley Triston Broughton Tyler Broughton Lamont Butler Miles Byrd Demarshay Johnson Jr.	Points 27	Rebounds 4 18	4 18 8	10+ Pts 4 108 19	20+Pts 38	30+Pts	5	10+Ast	Point/Reb.	
Cade Alger Aguek Arop Jared Barnett Matt Bradley Triston Broughton Tyler Broughton Lamont Butler Miles Byrd Demarshay Johnson Jr. Keshad Johnson Cam Lawin	Points 27	Rebounds 4 18	4 18 8	10+ Pts 4 108 19	20+Pts 38	30+Pts	5	10+Ast	Point/Reb.	
Cade Alger Aguek Arop Jared Barnett Matt Bradley Triston Broughton Tyler Broughton Lamont Butler Miles Byrd Demarshay Johnson Jr. Keshad Johnson	Points           27           4           1	Rebounds           4           18           10	4 18 8	10+ Pts 4 108 19 18	20+Pts 38 1	30+Pts	5	10+Ast	Point/Reb.	
Cade Alger Aguek Arop Jared Barnett Matt Bradley Triston Broughton Tyler Broughton Lamont Butler Miles Byrd Demarshay Johnson Jr. Keshad Johnson Cam Lawin Jaedon LeDee	Points 27 4 1 2 2	Rebounds           4           18           10           4	4 18 8 3	10+ Pts 4 108 19 18 12	20+Pts 38 1	30+Pts	5	10+Ast	Point/Reb. 5	
Cade Alger Aguek Arop Jared Barnett Matt Bradley Triston Broughton Tyler Broughton Lamont Butler Miles Byrd Demarshay Johnson Jr. Keshad Johnson Cam Lawin Jaedon LeDee Nathan Mensah	Points 27 4 1 2 7 7	Rebounds           4           18           10           4           4           4	4 18 8 3	10+ Pts 4 108 19 19 18 18 12 30	20+Pts 38 1 2	30+Pts	5 2 1 17	10+Ast	Point/Reb. 5 2 7	
Cade Alger Aquek Arop Jared Barnett Matt Bradley Triston Broughton Tyler Broughton Lamont Butler Miles Byrd Demarshay Johnson Jr. Keshad Johnson Cam Lawin Jaedon LeDee Nathan Mensah Micah Parrish	Points 27 4 1 2 7 7	Rebounds           4           18           10           4           4           4	4 18 8 3	10+ Pts 4 108 19 19 18 18 12 30	20+Pts 38 1 2	30+Pts	5 2 1 17	10+Ast	Point/Reb. 5 2 7	

# **SEASON BESTS**

DUNKS	Season	Gm. High
Keshad Johnson		3
Nathan Mensah	14	3
Jaedon LeDee	9	2
Aguek Arop		3
Demarshav Johnson Jr.		2
Micah Parrish		2
Elijah Saunders		2
Miles Byrd		ī
Lamont Butler		i
Matt Bradley		i
TOTAL	57	5

TOP SCORING PERFORMANCES	
Matt Bradley vs. *Air Force (12-28-22)	27
Lamont Butler at *Wyoming (1-7-23)	
Matt Bradley at *UNLV (12-31-22)	
Matt Bradley vs. Arkansas (11-23-22)	
Jaedon LeDee vs. Brigham Young (11-11-22)	
Darrion Trammell at *UNLV* (12-31-22)	
Darrion Trammell vs. Arizona (11-22-22)	
Darrion Trammell vs. Brigham Young (11-11-22)	
Adam Seiko vs. Occidental (12-2-22)	20
Lamont Butler at Colorado State* (1-18-23)	
Micah Parrish vs. Kennesaw State (12-12-22)	
Matt Bradley vs. Troy (12-5-22)	
Matt Bradley at *Wyoming (1-7-23)	
Darrion Trammell vs. UC San Diego (12-20-22)	
Nathan Mensah vs. UC Irvine (11-29-22)	
Matt Bradley vs. Ohio State (11-21-22)	
Darrion Trammell vs. Cal State Fullerton (11-7-22)	

TOP REBOUNDING PERFORMANCES	
Jaedon LeDee vs. UC San Diego (12-20-22)	12
Nathan Mensah at *UNLV (12-31-22)	11
Matt Bradley vs. *Nevada (1-10-23)	10
Nathan Mensah vs. Brigham Young (11-11-22)	10
Jaedon LeDee at *Wyoming (1-7-23)	
Nathan Mensah vs. Kennesaw State (12-12-22)	
Nathan Mensah vs. Troy (12-5-22)	. 9
Jaedon LeDee vs. Saint Mary's (12-10-22)	
Elijah Saunders vs. Occidental (12-2-22)	
TOP ASSISTS PERFORMANCES	

TOP ASSISTS PERFORMANCES	
Matt Bradley vs. Occidental (12-2-22)	8
Matt Bradley at Colorado State* (1-18-23)	7
Darrion Trammell at Colorado State* (1-18-23)	6
Miles Byrd vs. Occidental (12-2-22)	6
Lamont Butler at Stanford (11-15-22)	6
Darrion Trammell at Stanford (11-15-22)	6
Lamont Butler vs. Cal State Fullerton (11-7-22)	6
Matt Bradley vs. *New Mexico (1-14-23)	5
Darrion Trammell at *UNLV (12-31-22)	5
Darrion Trammell vs. *Air Force (12-28-22)	5
Darrion Trammell vs. UC Irvine (11-29-22)	5

TOP 3-POINT FG PERFORMANCES	
Matt Bradley vs. *Air Force (12-28-22)	
Adam Seiko vs. Occidental (12-2-22)	
Lamont Butler at *Wyoming (1-7-23)	
Matt Bradley at *UNLV (12-31-22)	
Darrion Trammell at *UNLV (12-31-22)	4
Darrion Trammell vs. UC San Diego (12-20-22)	4
Matt Bradley vs. Ohio State (11-21-22)	4

Darrion Trammell vs. Cal State Fullerton (11-7-22)...

TOP STEALS PERFORMANCES	
Lamont Butler vs. Brigham Young (11-11-22)	6
Lamont Butler vs. Kennesaw State (12-12-22)	4
Darrion Trammell at Stanford (11-15-22)	4
Nathan Mensah vs. Brigham Young (11-11-22)	4
Lamont Butler vs. Cal State Fullerton (11-7-22)	
Micah Parrish at Colorado State* (1-18-23)	
Darrion Trammell at Colorado State* (1-18-23)	
Keshad Johnson vs. *Nevada (1-10-23)	
Darrion Trammell at *UNLV (12-31-22)	
Darrion Trammell vs. UC San Diego (12-20-22)	
Lamont Butler vs. UC Irvine (11-29-22)	
Matt Bradley vs. Arkansas (11-23-22)	
Jaedon LeDee vs. Arizona (11-22-22)	
Darrion Trammell (11-22-22)	
Aquek Arop at Stanford (11-15-22)	
Micah Parrish vs. Brigham Young (11-11-22)	
Darrion Trammell vs. Cal State Fullerton (11-7-22)	

### GAMES MISSED

OAMLJ MIJJLU	
Cade Alger	;
Miles Byrd	
Tyler Broughton	
Jared Barnett	
Triston Broughton	3
Aquek Arop	
Demarshay Johnson Jr	
Adam Seiko	
Darrion Trammell	
* - conference game ^ - conference tournament game, red - career high	

## **SEASON/CAREER HIGHS**

### **#0 • KESHAD JOHNSON**

	Season	Career
Points	12 vs. Saint Mary's, 12-10-22	15 vs. Wyoming*, 1-30-21
Rebounds	7 - 3x; last: at Colorado State*, 1-18-23	13 vs. San Jose State*, 2-8-21
Assists	2 - 4x; last: vs. Nevada*, 1-10-23	4 vs. UC San Diego, 12-22-21
Steals	3 vs. Nevada*, 1-10-23	3 - 3x; last: vs. Nevada*, 1-10-23
Blocked Shots	1 - 7x; last: at Colorado State*, 1-18-23	3 - 2x; last: at Nevada*, 3-5-22
Minutes	35:16 vs. Arkansas, 11-23-22	42:06 vs. Fresno State*, 3-3-22
10+ Scoring Games	6 times (3-3)	18 times (15-3)
10+ Rebounding Games		4 times (4-0)
Double-Doubles		2 times (2-0)

#### #2 • ADAM SEIKO

	Season	Career
Points	20 vs. Occidental, 12-2-22	20 vs. Occidental, 12-2-22
Rebounds	5 vs. Ohio State, 11-21-22	7 at UNLV*, 1-1-22
Assists	3 at Wyoming* (1-7-23)	5 - 2x; last: vs. San Jose State*, 2-8-21
Steals	2 vs. Troy (12-5-22)	3 vs. Jackson State, 11-27-18
Blocked Shots		1 at New Mexico*, 2-5-19
Minutes	28:52 at Wyoming* (1-7-23)	38:06 at UNLV*, 1-1-22
20+ Scoring Games	1 time (1-0)	
10+ Scoring Games	3 times (2-1)	12 times (10-2)

#### **#3 • MICAH PARRISH**

	Season	Career
Points	19 vs. Kennesaw State, 12-12-22	20 - 3x; last Wright State#, 3-3-22
Rebounds	6 vs. UC San Diego, 12-20-22	12 - 3x; last: at West Virginia#, 11-9-21
Assists	2 - 2x; last: vs. Brigham Young, 11-11-22	4 - 5x; last: at Robert Morris#, 2-11-22
Steals	3 - 2x; last: at Colorado State*, 1-18-23	4 - 7x; last: vs. IUPUI#, 3-1-22
Blocked Shots	2 vs. UC San Diego, 12-20-22	2 - 5x; last: vs. UC San Diego, 12-20-22
Minutes	29:45 at Colorado State*, 1-18-23	48:09 at Milwaukee#, 2-20-21
20+ Scoring Games		3 times (1-2)
10+ Scoring Games	5 times (4-1)	38 times (21-17)
10+ Rebounding Games		5 times (0-5)
Double-Doubles		4 times (0-4)

### **#4 • JARED BARNETT**

	Season	Career
Points	3 vs. Occidental, 12-2-22	3 vs. Occidental, 12-2-22
Rebounds	2 vs. Occidental, 12-2-22	2 vs. Occidental, 12-2-22
Assists	2 vs. Kennesaw State, 12-12-22	vs. Kennesaw State, 12-12-22
Steals	1 vs. Occidental, 12-2-22	1 - 6x; last: vs. Occidental, 12-2-22
Blocked Shots		
Minutes	11:13 vs. Occidental, 12-2-22	11:13 vs. Occidental, 12-2-22

### **#5 • LAMONT BUTLER**

	Season	Career
Points	23 at Wyoming* (1-7-23)	23 at Wyoming* (1-7-23)
Rebounds	4 - 2x; last: vs. Occidental, 12-2-22	6 - 3x; last: vs. Creighton, 3-17-22
Assists	6 - 2x; last: at Stanford, 11-15-22	6 - 3x; last: at Stanford, 11-15-22
Steals	6 vs. Brigham Young, 11-11-22	6 vs. Brigham Young, 11-11-22
Blocked Shots	1 - 2x; last: vs. UC Irvine, 11-29-22	1 - 7x; last: vs. UC Irvine, 11-29-22
Minutes	33:51 at Colorado State*, 1-18-23	35:16 at San Jose State*, 2-9-22
20+ Scoring Games	1 time (1-0)	1 time (1-0)
10+ Scoring Games	7 times (6-1)	19 times (15-4)

#### **#11 • DEMARSHAY JOHNSON JR.**

	Season	Career
Points	8 vs. Occidental, 12-2-22	8 vs. Occidental, 12-2-22
Rebounds	3 vs. Occidental, 12-2-22	3 vs. Occidental, 12-2-22
Assists	1 vs. Occidental, 12-2-22	1 vs. Occidental, 12-2-22
Steals		
Blocked Shots	1 vs. Occidental, 12-2-22	1 vs. Occidental, 12-2-22
Minutes	13:54 vs. Occidental, 12-2-22	13:54 vs. Occidental, 12-2-22
10+ Scoring Games		

### **#12 • DARRION TRAMMELL**

	Season	Career
Points	21 - 3x; last: at UNLV*, 12-31-22	39 vs. Abilene Christian+, 3-11-22
Rebounds	6 at UNLV*, 12-31-22	8 vs. Utah Valley+, 1-12-22
Assists	6 - 2x; last: at Colorado State* (1-18-	23) 13 vs. Portland+, 12-30-20
Steals	4 at Stanford, 11-15-22	6 - 3x; last: at Stanford, 11-15-22
Blocked Shots	1 vs. Air Force*, 12-28-22	2 vs. CSUN+, 11-30-20
Minutes	35:46 vs. Troy (12-5-22)	41 at Cal Baptist+, 1-17-22
20+ Scoring Games	3 times (2-1)	25 times (14-11)
10+ Scoring Games	9 times (7-2)	58 times (39-19)
10+ Assist Games		1 time (1-0)
Double-Doubles		1 time (1-0)

#### #13 • JAEDON LeDEE

	Season	Career
Points	23 vs. Brigham Young, 11-11-22	23 vs. Brigham Young, 11-11-22
Rebounds	12 vs. UC San Diego, 12-20-22	12 vs. UC San Diego, 12-20-22
Assists	3 - 3x; last: vs. UC San Diego, 12-20-22	3 - 3x; last: vs. UC San Diego, 12-20-22
Steals	3 vs. Arizona, 11-22-22	3 - 2x; last: vs. Arizona, 11-22-22
Blocked Shots	1 - 4x; last: vs. New Mexico*, 1-14-23	4 vs. Purdue Fort Wayne@, 11-11-18
Minutes	28:35 vs. Brigham Young, 11-11-22	24 vs. UC Irvine&, 11-21-19
20+ Scoring Games	1 time (1-0)	2 times (1-1)
10+ Scoring Games	4 times (4-0)	12 times (8-4)
10+ Rebounding Games	1 time (1-0)	1 time (1-0)

#### #14 • CADE ALGER

	Season	Career 6 vs. Wyoming, 1-30-21		
Points	3 - 2x; last: vs. Occidental, 12-2-22			
Rebounds	2 vs. Occidental, 12-2-22 2 - 2x; last: vs. Occidental, 12-2-22			
Assists				
Steals		1 - 2x; last: vs. Long Beach State, 11-30-21		
Blocked Shots		1 vs. UNLV, 1-24-22		
Minutes	5:08 vs. Occidental, 12-2-22	5:08 vs. Occidental, 12-2-22		
10+ Scoring Games				

#### **#20 • MATT BRADLEY**

	Season	Career 30 at Wyoming*, (2-28-22)	
Points	27 vs. Air Force*, 12-28-22		
Rebounds	10 vs. Nevada*, 1-10-23	10 - 5x; last: vs. Nevada*, 1-10-23	
Assists	sts 8 vs. Occidental, 12-2-22 8 vs. Occidental, 12-2-22		
Steals	3 - 2x; last: at UNLV*, 12-31-22 4 vs. Colorado~, 3-13-19		
Blocked Shots	Shots 2 vs. UC San Diego, 12-20-22 2 - 3x; last: vs. U		
Minutes 35:29 - 2x; last: at UNLV*, 12-31-22 42 vs. Washington~,		42 vs. Washington~, 1-11-20	
20+ Scoring Games 3 times (2-1) 38 times (21-17)		38 times (21-17)	
10+ Scoring Games 11 times (8-3) 108 times (1		108 times (53-55)	
10+ Rebounding Games	1 time (1-0)	5 times (3-2)	
Double-Doubles 1 times (1-0) 5 times (3-2)		5 times (3-2)	

#### #21 • MILES BYRD

	Season	Career	
Points	8 vs. Occidental, 12-2-22	8 vs. Occidental, 12-2-22	
Rebounds	1 - 2x; last: vs. UC San Diego, 12-20-22	1 - 2x; last: vs. UC San Diego, 12-20-22	
Assists	6 vs. Occidental, 12-2-22	6 vs. Occidental, 12-2-22	
Steals	1 - 2x; last: vs. Kennesaw St., 12-12-22	1 - 2x; last: vs. Kennesaw St., 12-12-2	
Blocked Shots			
Minutes	19:35 vs. Occidental, 12-2-22	19:35 vs. Occidental, 12-2-22	
10+ Scoring Games			

#### **#25 • ELIJAH SAUNDERS**

	Season	Career 6 vs. Kennesaw State, 12-12-22 8 vs. Occidental, 12-2-22		
Points	6 vs. Kennesaw State, 12-12-22			
Rebounds	8 vs. Occidental, 12-2-22			
Assists	3 - 2x; last: vs. Kennesaw St., 12-12-22 3 - 2x; last: vs. Kennesaw St.,			
Steals				
Blocked Shots	1 vs. Occidental, 12-2-22	1 vs. Occidental, 12-2-22		
Minutes	24:58 vs. Occidental, 12-2-22	24:58 vs. Occidental, 12-2-22		
10+ Scoring Games				

\* - Mountain West game; ^ - Mountain West Tournament game; ~ - at California; # - at Oakland; @ - at Ohio State; + - at Seattle U; & - at TCU

# **SEASON/CAREER HIGHS**

### #31 • NATHAN MENSAH

	Season	Career		
Points	18 vs. UC Irvine, 11-29-22	19 vs. UC San Diego, 12-22-21		
Rebounds	11 at UNLV*, 12-31-22	15 at Arizona State, 12-10-20		
Assists	2 - 3x; last: vs. Nevada*, 1-10-23	4 vs. San Jose State*, 3-2-19		
Steals	4 vs. Brigham Young, 11-11-22	5 vs. New Mexico*, 1-31-22		
Blocked Shots	4 vs. Ohio State, 11-21-22	6 vs. Saint Mary's, 12-22-20		
Minutes	30:38 vs. Troy (12-5-22)	34:12 vs. Utah State*, 2-15-22		
10+ Scoring Games	3 times (3-0)	30 times (26-5)		
10+ Rebounding Games	2 time (2-0)	17 times (15-2)		
Double-Doubles	1 time (1-0)	7 times (6-1)		

### #33 • AGUEK AROP

	Season	<b>Career</b> 14, at Air Force*, 1-22-21		
Points	12 at UNLV*, 12-31-22			
Rebounds	5 - 2x; last: at UNLV*, 12-31-22 8 - 3x; last: at Colorado State*			
Assists	4 vs. Saint Mary's, 12-10-22 2 4 vs. Saint Mary's, 12-10-22			
Steals				
Blocked Shots				
Minutes				
10+ Scoring Games	1 time (1-0)	6 times (5-1)		

\* - Mountain West game; ^ - Mountain West Tournament game

# **MISCELLANEOUS STATISTICS**

#### San Diego State's Record When...

Category	2022-23 Season	Dutcher Era	SDSU Streak	Note
lome	<u>Season</u> 9-1	76-10	Lost 1	Note SDSU is 32-2 in its last 34, 50-5 in its last 55 and 59-6 in its last 65 home games; 16-game homecourt win streak snapped vs. New Mexico (1-14-23)
lway	4-0	35-21	Won 6	SDSU is 22-2 in its last 34, 50-5 in its last 35 and 37-6 in its last 05 nome games, re-game nomecourt win streak snapped vs. non-AP top 25 teams.
Neutral	1-3	21-13	Lost 3	Aztes: have won 54 of the last 84 games at neutral sites (54-30): Won four of last initia meetings with AP Top 25 teams
Scoring First	9-2	92-22	Lost 1	SDSU is 209-56 in its last 265 games in which it has scored first. Last loss: vs. New Mexico (1-14-23)
Opponent Scores First	5-2	41-22	Won 4	SDSU is 30-10 in its last 40 and 112-48 in its last 160 games in which the opponent has scored first
Leading at Half	11-1	115-14	Won 8	SDSU is 46-3 in its last 49; 84-6 in its last 90 and 178-22 in its last 200 games when ahead at half; 143-9 in last 152 at home when leading at half
Frailing at Half	3-2	16-27	Won 1	SDSU is 21-38 the last 59 times trailing at the half and 46-67 since the start of '10-11 SDSU is 8-6 in last 14 aames that have been tied at half
lied at Half	0-1	1-3	Lost 1	Subsidiary and the second s
Leading with 5:00 Left	10-1	120-9	Won 7	Won 373 of last 387; 164-game win streak snapped vs. Boise (2-27-16); Last loss before 164-game win streak: at WYO (1-9-10); 37-game streak snapped vs. Creighton (3-17-2/
Trailing with 5:00 Left	4-3	10-32	Won 1	SDSU is 17-75 in its less 92: Last wirs: at Colorado State (1-19-23), at Wyoming (1-7-23), vs. Uc (1vine (1)-29-22), vs. Brightam Young (1)-11-22), vs. Fresno State (3-4-22)
Tied with 5:00 Left		3-3	Lost 2	SDSU is 6-6 in last 12 outings
In Overtime	1-1	3-2	Won 1	SDSU is 24-4 in its last 28 in OT; Last loss: vs. Arkansas (11-23-22); Won last nine OT home games
SDSU Outrebounds Opp.	12-1	97-11	Won 7	SDSU is 49-2 in its last 51; 66-3 in its last 69; 128-18 in its last 146 and 238-37 in its last 275 games
SDSU is Outrebounded	2-3	30-33	Lost 3	SDSU is 20-18 in its last 38 and 70-63 in its last 133 games when outrebounded; Last win: at Stanford (11-15-22)
SDSU Commits Fewer TOs Dpp. Commits Fewer TOs	<u>11-2</u> 2-1	93-18 28-22	Won 7 Won 2	SDSU is 65-12 in its last 77 and 138-25 in its last 163 when committing fewer turnovers. Last loss: vs. Arkansas (11-23-22) SDSU is 91-56 in its last 147 games when committing more turnovers; Last win: vs. Nevada (1-10-23)
SDSU More FT Attempts	11-1	86-8	Won 9	SDSU is 57-3 in its last 147 games when commining more romovers, cast with vis Nevada (1-10-23) SDSU is 57-3 in its last 60 and 224-33 in its last 257 games in the category. Last loss: vs. Arizona (11-22-22)
Opp. More FT Attempts	3-3	43-31	Lost 1	SDSU is 86-62 in its last 148 games in this category. Last win: at Woming (17-22)
			2001 1	
SDSU Shoots Better than Opp.	11-1	112-8	Won 8	SDSU is 30-2 in last 32; 84-4 in last 88; 114-8 in last 122; 274-18 in last 292 with higher FG pct. Last loss: vs. Arkansas (11-23-22)
Opp. Shoots Better than SDSU	3-3	20-36	Won 1	SDSU is 54-84 since the start of '10-11 when the opponent has a higher FG pct.; Last win: at Colorado State (1-18-23)
DSU Shoots 50% or Better	7-0	50-1	Won 38	70-game win streak snapped at California (12-8-18). Have won 94 straight at home when FG pct. >= 50.0 pct. (last loss: UNLY, 1-26-02)
SDSU Shoots Between 40-50%	6-3	61-21	Won 1	Since March 3, 2010, SDSU is 156-39 overall and 83-11 at home
SDSU Shoots 40% or Less	1-1	21-22	Won 1	SDSU is 164-31 when shooting 38.9 pct. or better (since Jan. 31, 2015); SDSU is 124-8 since Feb. 22, 2012, at home, when shooting at least 38.9 pct.
Opp. Shoots 50% or Better	1-1	3-12	Won 1	Last win: at Wyomina (1-7-23)
Opp. Shoots Between 40-50%	7-2	44-23	Won 1	Last wir, ar wydning (1722) Last loss: vs. New Meixco (1-14-23); Last win: at Colorado State (1-18-23)
Opp. Shoots 40% or Less	6-1	86-9	Won 5	SDSU is 64-6 in last 70; 295-39 in last 334 limes the opponent has shot 40 pct. or less; Last loss: vs. Arkansas (11-23-22)
Opp. Shoots 35% or Less	3-0	40-2	Won 4	Had won 35 straight until vs. Boise State (1-22-22); Prior last loss in the category was at CSU (2-25-17); SDSU 37-1 in last 38 gms. at Viejas dating back to 12-18-15 (GCU)
SDSU Bench Outscores Opp.	11-3	84-21	Won 1	SDSU is 63-13 in its last 76 and 211-45 in this category since the beginning of the 2010-11 season; Aztecs are 179-41 in last 220 games
Opp. Bench Outscores SDSU	3-1	46-22	Won 3	SDSU is 102-56 in this category since the beginning of the 2010-11 season
		0.1/	11	
SDSU Scores Less Than 60 SDSU Scores At Least 60 & Less Than 7(	0 2-2	<u>2-16</u> 36-18	Lost 1 Lost 1	SDSU is 25-44 in its last 69 games when scoring less than 60 points; Last win: vs. Fresno State (3-10-22), snapped 9-game losing streak SDSU is 92-41 in its last 133 games. Last loss: vs.New Mexico (1-14-23); 69-4 since March 15, 2019
SDSU Scores Between 70-79	<u> </u>	48-7	Won 4	SDSU is 52-41 in its last 135 guilles. Lust loss, vs. New Mexico (1-14-23), 07-4 since match 13, 2017 SDSU is 50-7 in last 57, 137-15 in its last 152 when scoring 70-79; 31-game win streak snapped vs. Arizona (11-22-22); 50-3 at home in last 53
SDSU Scores Between 80-89	6-0	32-3	Won 25	SDSU is 33-5 in its last 58 games when scring between 80-89 points
SDSU Scores Between 90-99	1-0	14-0	Won 29	The Aztes have won 29 straight games and are 39-2 since 1999-2000 when scoring 90+ points
SDSU Scores 100+		1-0	Won 27	The Aztecs have won 27 straight games when reaching triple digits. SDSU is 4-0 in games where it has scored 100+ points since the 1999-2000 season.
Opp. Scores Less Than 50	1-0	14-1	Won 3	SDSU is 18-1 in last 19; 67-4 in last 71 in this category (losses: at UW, 12-7-14; vs. Wyo., 3-14-15; Little Rock, 11-21-15; vs. Boise 1-22-22)
Opp. Scores Less Than 60	6-0	72-7	Won 6	SDSU is 81-7 in its last 88 games in the category; Last loss: vs. Boise State (3-12-22)
Opp. Scores Between 50-59	4-0	55-5	Won 4	SDSU is 136-4 the last 140 home games when holding the opponent to 60 points or less (last loss: vs. Boise State, 1-22-22) SDSU is 55-5 in its last 60 games and 95-13 in last 108 games in this category
Opp. Scores Between 60-69	4-0	40-9	Won 2	SDSU is 23-3 in last 26 games; 95-31 in the category since the start of 2010-11.
Opp. Scores Between 70-79	4-2	20-14	Won 1	SDSU is 36-35 in its last 71 games when allowing between 70-79 points
Opp. Scores Between 80-89	0-1	1-11	Lost 5	SDSU is 3-16 since the beginning of the 2010-11 season in this category.
Opp. Scores Between 90-99		0-3	Lost 3	SDSU snapped a 24-game losing streak in the category by winning at TCU (3-3-12)
Opp. Scores 100+			Lost 9	The Aztecs are 0-3 in this category since the 1999-2000 season.
Wearing Black	2-1	42-27	Won 2	SDSU is 28-10 in last 38 and 85-58 in its last 143 in the black uniforms; Last worn at home: vs. Air Force (2-12-22)
Wearing Alternate Black (Red Writi	ng) 1-0	15-4	Won 1	Worn for first time of season at Colorado State (1-18-23) Aztecs are 17-5 in their last 22 when wearing red since the start of 2010-11; Last worn: vs. Nevada (1-18-20)
Wearing Red Wearing White	10-2	2-0 82-16	Won 3 Lost 1	Aziets are 17-5 in their tast 22 when wearing rea since the start of 2010-11; tast worn: vs. Nevada (1-10-20) 53-7 in last 60; Last worn on the road at Stanford (11-15-22); Last neutral: vs. Arkansas (11-23-22); 15-game win streak ended vs. Utah State (3-7-20)
Wearing Retro White	10-2	3-1	Won 2	Wore vs. USD and vs. No. 2/3 Kansas in 2015-16; vs. Alabama State, Wyoming, Air Force in 2016-17; vs. Georgia and California, USU, CSU in 2017-18
Wearing Retro White Shorts		7-0	Won 7	Note 15 and and 15 to 27 bit Matabian 2015 (15, 15, Matabian 2016), in forming, while the control 17, 15, being a data cannot be a set of the control of the
Wearing Camouflage			Lost 1	SDSU lost to No. 9/9 Syracuse (11-11-12)
Wearing Pewter Gray			Won 2	Uniforms made its debut vs. USD (12-15-12); Also worn against UNLV (1-16-13), FS (2-9-13), BSU (3-13-13)
Wearing Turquoise	]-]	6-1	Lost 1	Made its debut vs. Bakersfield (11-20-14); Also vs. SD Christian (11-18-15), vs. Savannah St. (11-28-16), vs. McNeese (11-17-17), vs. Jackson St. (11-27-18),
				vs. Tennessee State (11-25-19), vs. UC Irvine (11-27-20), vs. UT Arlington (11-20-21), vs. UC Irvine (11-29-22). vs. Saint Mary's (12-10-22)
On Monday	4.0	11.1	Wor 10	Artice are 22.2 on Mandau circo the boginning of 2010 11 Last loss up (1/1) Dules (11.10.10)
On Monday On Tuesday	4-0 4-1	23-7	Won 10 Won 3	Aztecs are 23-3 on Monday since the beginning of 2010-11. Last loss: vs. (1/1) Duke (11-19-18) SDSU is 55-14 in its last 69 games played on Tuesday. Last loss: vs. Arizona (11-22-22)
On Wednesday	2-1	23-7	Won 3 Won 2	SDSU is 35-14 in its last 69 games played on livesady. Last 1055, vs. Arizona (11-22-22) SDSU is 38-11 in last 49 and 68-19 in its last 87 games played on Wednesday
Dn Thursday	£-1	17-3	Lost 1	Aztecs played just 42 Thursday games since the start of the 2010-11 season.
	2-0	16-5	Won 4	SDSU is 38-10 in its last 48 games played on the day
	2-2	36-20	Lost 1	SDSU is 90-44 in its last 134 games played on Saturday. Seven-game win streak snapped vs. UNLV (2-22-20)
On Friday		7-1	Won 7	The Aztecs have played only 28 Sunday games since the beginning of the 2010-11 campaign (20-8)
On Friday On Saturday				
On Friday On Saturday On Sunday				
On Friday On Saturday On Sunday In November	5-2	30-8	Won 1	SDSU is 64-17 in November since the beginning of the 2010-11 campaign
On Friday On Saturday On Sunday In November In December	6-1	24-8	Won 4	The Aztecs are 68-17 in their last 85 games played in December. Last loss: vs. Saint Mary's (12-10-22)
On Friday On Saturday On Sunday In November				SDSU is 64-17 in November since the beginning of the 2010-11 campaign The Aztecs are 68-17 in their last 85 games played in December. Last loss: vs. Saint Mary's (12-10-22) SDSU is 59-20 in last 79 and 75-24 in last 99 January games SDSU is 58-20 in its last 78 games played during the month