2024 AMERICAN ATHLETIC CONFERENCE TOURNAMENT CHAMPIONS

SCH	EDULE (23-11, 12-	-6 AAC)
10.30	Morehouse College (Exh.)	W, 88-70
<u>11.6</u>	Bradley	L, 71-73 OT
<u>11.10</u>	vs. Clemson %	L, 76-77
<u>11.12</u>	vs. Maryland %	W, 66-63
<u>11.16</u>	Alcorn State	W, 80-77
<u>11.21</u>	at Middle Tennessee	W, 58-57
<u>11.25</u>	Furman	W, 92-86
11.28	McNeese State	L, 60-81
<u>12.1</u>	Southern Miss	L, 82-85
<u>12.9</u>	at Arkansas State	L, 68-87
<u>12.13</u>	at Alabama A&M	W, 93-82
12.17	Montevallo	W, 92-56
<u>12.22</u>	Drake	<u>W, 79-78 OT</u>
<u>12.29</u>	UNC Asheville	W, 90-85
1.2	at UTSA *	W, 78-76
<u>1.7</u>	South Florida *	W, 75-71
<u>1.14</u>	at No. 24 Florida Atlantic *	L, 73-86
<u>1.17</u>	Tulane *	W, 83-69
<u>1.20</u>	East Carolina *	W, 69-61
<u>1.23</u>	at Charlotte *	L, 70-76
1.28	No. 19 Memphis *	W, 97-88
<u>1.31</u>	at North Texas *	W, 82-79 OT
<u>2.4</u>	at SMU *	L, 69-72
2.8	No. 20 Florida Atlantic *	W, 76-73 OT
<u>2.11</u>	at Tulsa *	W, 70-63
<u>2.18</u>	North Texas *	W, 71-62
2.21	Rice *	L, 71-94
<u>2.25</u>	at Tulane *	W, 78-67
<u>2.28</u>	Wichita State *	L, 74-66
3.3	at Memphis *	L, 87-106
3.7	at Temple *	W, 100-72
<u>3.10</u>	SMU *	W, 74-70
<u>3.15</u>	vs. Wichita State !	W, 72-60
<u>3.16</u>	vs. South Florida !	W, 93-83
<u>3.17</u>	vs. Temple !	W, 85-69
3.22	vs. No. 5 San Diego State #	12:45 p.m.

* American Conference game % Asheville Championship (Asheville, N.C.) ! AAC Tournament (Fort Worth, Texas) # NCAA Tournament (Spokane, Washington)

All times are Central (CT) and dates are subject to change

GAMEDAY INFORMATION

DATE	March 22, 2024
LOCATION	Spokane, Wash.
VENUE (CAPACITY) Spokane Arena (12,210)
UAB RADIO	100.5 ESPN
TALENT	David Crane (pxp) & Mo Finley (analyst)
NATIONAL RADIO	Westwood One
TALENT	<u>Ryan Radtke (pxp) & Dan Dickau (analyst)</u>
TELEVISION	TNT
TALENT L	isa Byington (pxp), Steve Smith (analyst)
Robbie Hur	nmel (analyst), Lauren Shehadi (sideline)

TEAM RESUME			
UAB		SAN DIEGO	STATE
Record	23-11	Record	24-10
<u>Conference</u>	12-6	<u>Conference</u>	11-7
Home	12-5	Home	14-1
Road	7-5	Road	6-8
Neutral	4-1	Neutral	4-1
Last 5	4-1	Last 5	2-3
<u>Streak</u>	W5	<u>Streak</u>	L1

COACHING

Andy Kennedy			
17th Season 4th at UAB			
Record	367-205		
at UAB	101-36		
<u>vs. SDSU</u>	<u>0-0</u>		

RECORD		
Brian Dutch	ier	
7th Season 7	th at SDSU	
Record	174-55	
<u>at SDSU</u>	Same	

0-0

SERIES AT A GLANCE

<u>vs. UAB</u>

OVERALL	UAB leads 1-0
IN BIRMINGHAM	UAB leads 1-0
IN SAN DIEGO	N/A
NEUTRAL	N/A

GAME MATCHUP



77.8	PPG	74.6
+2.6	Margin	+8.0
.451	FG%	.440
.326	3FG%	.313
.746	FT%	.733
38.1	RPG	38.1
13.6	APG	13.1
11.5	TO	11.1
6.7	Steals	7.3
4.6	Blocks	4.0
+3.4	Reb. Margin	+4.6
1.2	A/T Ratio	1.2

PROBABLE STARTERS

3 Lendeborg	4 GAINES	10 Vasquez	13 Coleman	24 Johnson
PPG : 13.9	PPG : 12.2	PPG : 11.3	PPG : 7.9	PPG : 10.9
RPG : 10.7	RPG : 3.9	RPG : 3.5	RPG : 4.6	RPG : 2.3
BPG : 2.1	APG : 5.5	APG : 1.1	BPG : 0.8	APG : 1.7
GP/GS: 34/30	GP/GS: 34/32	GP/GS: 33/24	GP/GS : 34/6	GP/GS : 33/24



GENERAL

OLNENAL	
Location	Birmingham, Ala.
Founded	
Enrollment	
President	Dr. Ray Watts
Athletics Director	Mark Ingram
Faculty Athletics Representative	Dr. Frank Messina
Sport Administrator	Bryant Carter
Nickname	Blazers
School Colors	Forest Green & Old Gold
Bartow Arena (Capacity)	
Affiliation	NCAA Division I
Conference An	nerican Athletic Conference

HISTORY

First Season	
All-Time Record	
All-Time Conference USA Record	
All-Time American Conference Record	
NCAA Tournament Appearances/Last	

COACHING STAFF

Head Coach	Andy Kennedy (4th season)
Alma Mater	
Record at UAB	
Overall Record	
Associate Head Coach	Ryan Cross (4th season)
Alma Mater	Buffalo (1995)
Assistant Coach	Philip Pearson (4th season)
Alma Mater	Alabama (1993)
Assistant Coach	Rob Williams (1st season)
Alma Mater	UAB (2011)

SUPPORT STAFF

Director of Basketball Operations	Sidney Ball (4th season)
Alma Mater	
Director of Basketball Administration	Noah Dartmann (4th season)
Alma Mater	ULM (2020)
Director of Player Relations	Josh Lane (4th season)
Alma Mater	
Director of Player Development	Aaron Johnson (1st season)
Alma Mater	UAB (2010)
Strength and Conditioning	
	UTPB (2014)
Athletic Trainer	Bryan Koch [23rd season]
Alma Mater	Indiana State [1998]

TEAM INFORMATION

Players Returning/Lost	
Starters Returning/Lost	
Newcomers	
Breakdown (Gr./Sr./Jr./So./Fr.)	0/3/9/3/1

ATHLETICS COMMUNICATIONS

Men's Basketball Contact	Paul McCaw
Email	prmccaw@uab.edu
Office Phone	
Cell Phone	
Athletics Communications Fax	205-934-7505
Mailing Address	617 13th Street South
	Birmingham, AL 35294
Website	www.UABSports.com

WE ARE UAB

The University of Alabama at Birmingham (UAB) has been an autonomous member of the University of Alabama system since 1969 and has had an intercollegiate athletic program since 1977.

Please note that there are only two correct versions of our name: <u>UAB</u> and <u>The University of Alabama at Birmingham.</u>

WE ARE NOT:

Alabama-Birmingham Ala.-Birmingham Ala.-Birm. UA-Birmingham U.A.B.



2023-24 ROSTER

No.	Name	CI.	Pos.	Ht.	Wt.	Hometown/High School/Prep School or Transfer/Transfer
0	Javian Davis	R-Jr.	Forward	6-9	265	Canton, Miss./Canton/Alabama/Mississippi State
2	Daniel Ortiz	Jr.	Guard	6-0	185	Shreveport, La./Calvary Baptist/North Alabama
3	Yaxel Lendeborg	Jr.	Forward	6-9	230	Pennsauken, N.J./Pennsauken/Arizona Western
4	Eric Gaines	Jr.	Guard	6-2	165	Lithonia, Ga./Lithonia/LSU
5	James White	Jr.	Guard	6-5	190	Conyers, Ga./Heritage/Ole Miss
10	Alejandro Vasquez	Jr.	Guard	6-4	205	Queens, N.Y./The Patrick School/St. Bonaventure/Salt Lake
11	KJ Satterfield	Fr.	Guard	6-4	180	Bronx, N.Y./The Patrick School
12	Tony Toney	Jr.	Guard	6-2	190	Huntsville, Ala./Mae Jemison
13	Christian Coleman	Jr.	Forward	6-9	200	Winnsboro, La./Franklin Parish/South Plains
<u>15</u>	Marquis Hargrove	Jr.	Guard	6-3	180	Sacramento, Calif./Franklin/Arizona Western
21	Jon Coleman	Sr.	Guard	5-10	165	Little Rock, Ark./Hall
22	Barry Dunning Jr.	So.	Guard	6-6	195	Mobile, Ala./McGill-Toolen/Arkansas
<u>23</u>	Seth Sigmon	Sr.	Forward	6-3	205	Houston, Texas/Huntsville
24	Efrem "Butta" Johnson	So.	Guard	6-4	180	Huntsville, Ala./Grissom
<u>25</u>	Will Shaver	R-So.	Forward	6-10	270	Birmingham, Ala./Oak Mountain/North Carolina
<u>30</u>	Ryan Donohoo	Jr.	Guard	6-0	180	Birmingham, Ala./Briarwood Christian School

COACHES AND SUPPORT STAFF

Head Coach	Andy Kennedy [UAB '91]
Associate Head Coach	Ryan Cross (Buffalo '95)
Assistant Coach	Philip Pearson (Alabama '93)
Assistant Coach	Rob Williams [UAB '11]
Director of Basketball Operations	Sidney Ball (UAB '05)
Director of Basketball Administration	Noah Dartmann [ULM '20]
Director of Player Relations	Josh Lane (UAB '20)
Director of Player Development	Aaron Johnson [UAB '10]
<u>Graduate Assistant</u>	Sean "Pop" Hobson [UAB '23]
<u>Graduate Assistant</u>	Michael Sadler (UAB '21)
Associate Athletics Director - Sports Medicine	Bryan Koch [Indiana State '98]
Strength and Conditioning Coach	Jon Uribe [Texas of the Permian Basin '14)

Returning Starters

No.	Name	Year	Pos.	Ht.	Wt.	Pts.	Reb.	G/GS	Hometown	Quick Facts
4	Eric Gaines	Jr.	G	6-2	165	11.5	3.4	33/20	Lithonia, Ga.	2022-23 HM All-Conference USA

Other Returners

No.	Name	Year	Pos.	Ht.	Wt.	Pts.	Reb.	G/GS	Hometown
0	Javian Davis	R-Sr.	F	6-9	265	6.1	4.0	38/0	Canton, Miss.
12	Tony Toney	Jr.	G	6-2	190	3.4	2.0	36/0	Huntsville, Ala.
21	Jon Coleman	Sr.	G	5-10	165	0.0	0.2	5/0	Little Rock, Ark.
<u>23</u>	Seth Sigmon	Sr.	F	6-4	205	0.5	0.5	4/0	Houston, Texas
24	Efrem "Butta" Johnson	So.	G	6-4	180	3.5	1.3	29/0	Huntsville, Ala.
30	Ryan Donohoo	Jr.	G	6-0	180	0.0	0.3	4/0	Birmingham. Ala.



Newcomers

No.	Name	Year	Pos.	Ht.	Wt.	Hometown
2	Daniel Ortiz	Jr.	Guard	6-0	185	Shreveport, La.
3	Yaxel Lendeborg	Jr.	Forward	6-9	230	Pennsauken, N.J.
10	Alejandro Vasquez	Jr.	Guard	6-4	205	Queens, N.Y.
11	KJ Satterfield	Fr.	Guard	6-4	180	Bronx, N.Y.
13	Christian Coleman	Jr.	Forward	6-9	200	Winnsboro, La.
15	Marquis Hargrove	Jr.	Guard	6-3	180	Sacramento, Calif.
22	Barry Dunning Jr.	So.	Guard	6-6	195	Mobile, Ala.
25	Will Shaver	R-So.	Forward	6-10	270	Birmingham, Ala.

Players not returning from 2022-23

No.	Name	Year	Pos.	Ht.	Wt.	Pts.	Reb.	G/GS	Quick Facts
2	Ledarrius Brewer	Sr.	G	6-5	190	6.7	3.1	34/18	Graduated
3	Tavin Lovan	Sr.	G	6-4	195	5.0	2.6	37/20	Graduated
5	KJ Buffen	Sr.	F	6-8	230	10.6	6.7	37/20	Graduated
10	Jordan Walker	Sr.	G	5-11	170	22.3	2.8	33/32	Graduated
<u>15</u>	Ty Brewer	Sr.	F	6-7	200	7.8	4.3	38/19	Graduated
<u>23</u>	Tyler Bertram	R-Jr.	G	6-3	170	1.5	0.2	13/0	Transferred to Albany
<u>25</u>	Rongie Gordon	So.	F	6-8	225	0.3	1.9	10/0	Transferred to Kennesaw State
55	Trey Jemison	Sr.	С	6-11	260	9.1	8.4	39/39	Graduated

Pronunciation Guide:

0 - Javian Davis (JAY-vee-an)

3 - Yaxel Lendeborg (YAX-el LEN-de-borg)

10 - Alejandro Vasquez (Al-eh-han-dro Vas-kez)

15 - Marquis Hargrove (Mar-keese)

24 - Efrem "Butta" Johnson (EFF-rem BUTT-ta)

30 - Ryan Donohoo (DON-uh-who)





ANDY KENNEDY ALMA MATER: UAB '91 <u>EXPERIENCE: 4TH SEASON at UAB</u>

Andy Kennedy was named the seventh head coach of the UAB men's basketball program, Director of Athletics Mark Ingram announced on March 20, 2020.

Kennedy, who enters his fourth year with the program in 2023-24, returned to his alma mater where he is the second leading scorer in program history. A two-time SEC Coach of the Year and winningest coach in the University of Mississippi history, Kennedy coached at Ole Miss from 2006-2018, before spending two years as a commentator for ESPN and the SEC Network.

On July 21, 2023, Kennedy signed a six-year contract extension which goes through the 2028-29 season.

Kennedy, in his third season at the helm in Birmingham, led UAB to a program-record 29 wins marking the

Blazers' third-straight season of 20+ wins. He is one of just five active head coaches with 20+ wins in 13 of their first 16 seasons, joining John Calipari, Mark Few, Jamie Dixon, and Thad Matta on the distinguished list.

During the 2022-23 season Kennedy led the Blazers to a 3-0 record against SEC competition with wins over Georgia, South Carolina and Vanderbilt. The Blazers reached the NIT Championship game for the first time in program history.

In his second season back in Birmingham, Kennedy led UAB to a then program-record 27 victories and the Blazers' 16th NCAA Tournament appearance, punching his alma mater's ticket to the Big Dance with an 82-73 victory over Louisiana Tech in the Conference USA Tournament Championship Game. UAB's 16th NCAA Tournament appearance also marked Kennedy's third NCAA Tournament appearance as a head coach, taking Ole Miss to the Big Dance in both 2013 and 2015.

Kennedy's Blazers secured their sixth conference tournament title in Frisco on March 12, 2022, marking their second conference tournament championship victory outside of Birmingham in program history. UAB also captured its fifth Conference USA Championship in program history, winning three regular season titles and two postseason titles.

With 27 wins in his second season at UAB, Kennedy surpassed 300 career victories in 2021-22, earning win No. 300 with an 87-59 victory over UTSA on Jan. 1, 2022.

Kennedy's 49 wins in his first two seasons as UAB's head coach are the most in program history, surpassing Mike Anderson's previous record of 43. His 39-11 record through his first 50 games at UAB is also a UAB men's basketball coaching record.

As a team, the Blazers finished with their highest final NET Ranking (No. 46) in program history and won 17 games over conference opponents for the first time in UAB men's basketball's 44-year history. UAB finished first in Conference USA in scoring offense (80.31), scoring margin (+13.57), field-goal percentage (.468), 3-point field-goal percentage (.377), rebounding margin (+4.49), total steals (9.60), turnover margin (+4.26) and offensive rebounding percentage (.337). Nationally, the Blazers ranked fourth in total steals (336), sixth in scoring margin (13.6), sixth in scoring offense (80.3), seventh in steals per game (9.6) and 10th in turnover margin (4.3).

The Blazers led Conference USA in scoring offense for the first time in program history and averaged more than 80 points per game for the first time since 1991, which was Kennedy's senior year as a player at UAB when he led Conference USA with 21.8 points per game (UAB single-season record).

Individually, UAB had multiple all-conference honorees for the first time since 2015-16. Transfer guard Jordan Walker highlighted the group of UAB honorees, taking home C-USA Player of The Year, C-USA Newcomer of the Year, C-USA Tournament MVP, First Team All-Conference USA and First Team NABC District 11 honors in his first season as a Blazer. Walker not only became UAB's third conference Player of the Year in March 2022, but he also joined UAB legend Oliver Robinson as the only two Blazers to earn conference Player of the Year and conference tournament MVP honors in the same season.



Quan Jackson earned Third Team All-Conference USA honors and All-Defensive Team accolades, while KJ Buffen earned All-Conference USA Honorable Mention accolades. Michael Ertel was named to the Conference USA All-Academic Team, which was UAB's first honoree since 2016. Jackson, Ertel and Walker also earned spots on the Conference USA All-Tournament Team.

Overall, UAB ranked inside the Top 55 in NET the entire season, reaching its highest NET ranking in program history (No. 28) on Dec. 13. UAB was the only team in Conference USA with two NET Quadrant I victories during the regular season. The Blazers also reached their highest KenPom ranking in program history (No. 36) on Feb. 9.

In his first season at the helm of his alma mater, Kennedy recorded 22 victories, which was the most for a coach at a new program in 2020-21. He recorded his 20th win in 26 games, the fastest in his head coaching career. The Blazers had 13 Conference USA wins, which was most in the league.

The 2020-21 Blazers were the first squad in program history to begin the season 7-0. The record-setting sixth victory came on Dec. 12 when UAB defeated ETSU 65-61 on the road. The Blazers had one of its best conference starts since the formation of C-USA in 1995-96 as they started off 9-1 for only the second time in league history.

As a team, the Blazers had their highest KenPom ranking to finish the regular season since 2010-11 and highest NET rating in program history (48 on 1/15/21). UAB received votes in AP Poll for the first time since March 7, 2016 and in the Coaches Poll since November 21, 2017.

Individually, Tavin Lovan was named to NABC District 11 Second Team as well as the Conference USA Second Team. Quan Jackson and Trey Jemison were named to the C-USA All-Defensive Team, which was the first time in program history UAB had two members of the All-Defensive Team.

The Blazers' defense was one of the best in the nation. UAB was fourth in the country in scoring defense (60.3 ppg) and turnover margin (5.4).

Kennedy experienced unprecedented success with the Rebels during his tenure in Oxford, securing a school record 245 career victories. Ole Miss captured the SEC Tournament title in 2013 with a 27-9 record, and Kennedy led the Rebels to two NCAA Tournament appearances in 2013 and 2015. Kennedy's teams advanced in both tournament appearances, knocking off fifth-seeded Wisconsin 57-46 in 2013 before rallying from a 17-point halftime deficit in 2015 to defeat BYU 94-90 in the First Four in 2015.

The former Ole Miss coach won SEC Coach of the Year honors twice during his tenure (2007 and 2013). Kennedy also captured two SEC West Division titles and led the Rebels to eight postseason appearances and 11 postseason wins during his time in Oxford. He coached 16 players who earned All-SEC honors as the head coach of the Rebels. In 12 seasons at Ole Miss, Kennedy guided the Rebels to 20 or more wins nine times and ranks top 20 in SEC history for career wins. Kennedy's first head coaching duties were at Cincinnati for the 2006 season. Named interim head coach on August 26, 2005, Kennedy took over the reins from his mentor Bob Huggins who resigned two days earlier.

In a season where the Big East Conference was stacked from top to bottom, Kennedy led the Bearcats a 13-2 start with road wins over Vanderbilt, Marquette, Dayton and LSU, who made the Final Four. While playing only eight scholarships players, Cincinnati cracked the AP Top-25 ranking, and Kennedy was named Mid-Season National Coach of the Year by CBS Sportsline.

The winning continued when Big East Conference play began. The Bearcats stunned Jim Boeheim's Syracuse Orangemen in the Carrier Dome 82-65, knocked off Rick Pitino's Louisville Cardinals 74-68 and upset 14th-ranked West Virginia 78-75 led by John Beilein.

In his only year as UC's head coach, Kennedy had led the Bearcats to a 21-13 record, defeated 12 foes ranked in the top 100 of the RPI and played a schedule rated fifth toughest in college hoops. The New York Post labeled him the Big East Coach of the Year.

Prior to Cincinnati, Kennedy was an assistant coach at UAB from 1996 to 2001.

Kennedy played at UAB from 1988-91 and holds multiple school records. In just three seasons, he scored 1,787 points - the second most in school history - and also holds the school record for career 3-point field goals made (318) and attempted (728), 3-point field goal percentage (.437), free throw percentage (.872) and highest single-season scoring average (21.8 ppg in 1990-91).

Additionally, he holds UAB's record for most points scored by a sophomore (603) and by a senior (676), most career 20+ point games (43), most career 30+ point games (7).



Collegiate Coaching Experience

South Alabama (Assistant Coach, 1994-95) UAB (Assistant Coach, 1995-01) Cincinnati (Assistant Coach, 2001-05) Cincinnati (Head Coach, 2005-06) Ole Miss (Head Coach, 2006-18) UAB (Head Coach, 2020-present)

Kennedy's Career Record

<u>Season</u>	Team	Overall	Conf.	Finish	Postseason
2005-06	Cincinnati	21-13	8-8	8th	NIT Quarterfinals / Big East First Round
<u>2006-07</u>	Ole Miss	21-13	8-8	T-1st (West)	NIT Second Round / SEC Semifinals
<u>2007-08</u>	Ole Miss	24-11	7-9	3rd (West)	NIT Semifinals / SEC First Round
<u>2008-09</u>	Ole Miss	16-15	7-9	T-4th (West)	SEC First Round
<u>2009-10</u>	Ole Miss	24-11	9-7	T-1st (West)	NIT Semifinals / SEC Second Round
<u>2010-11</u>	Ole Miss	20-14	7-9	T-3rd (West)	NIT First Round / SEC Quarterfinals
<u>2011-12</u>	Ole Miss	20-14	8-8	T-6th	NIT First Round / SEC Semifinals
<u>2012-13</u>	Ole Miss	27-9	12-6	T-2nd	NCAA Third Round / SEC Champions
<u>2013-14</u>	Ole Miss	19-14	9-9	T-6th	SEC Quarterfinals
<u>2014-15</u>	Ole Miss	21-13	11-7	T-3rd	NCAA First Round / SEC Second Round
<u>2015-16</u>	Ole Miss	20-12	10-8	T-6th	SEC Second Round
<u>2016-17</u>	Ole Miss	22-14	10-8	T-5th	NIT Quarterfinals / SEC Quarterfinals
<u>2017-18</u>	Ole Miss	11-16	4-10		
<u> 2020-21</u>	UAB	22-7	13-5	2nd (West)	
<u> 2021-22</u>	UAB	27-8	14-4	2nd (West)	NCAA First Round / C-USA Champions
<u> 2022-23</u>	UAB	29-10	14-6	3rd	NIT Championship Game / C-USA Championship Game
<u>2023-24</u>	UAB	23-11	12-6	4th	NCAA First Round / American Conference Champions
Totals	17 years	367-205	163-127		

Head Coaches at their Alma Mater

Casey Alexander	Belmont
Jeff Boals	Ohio
Alvin Brooks	Lamar
Speedy Claxton	Hofstra
Matt Crenshaw	IUPUI
Dan D'Antoni	Marshall
Hubert Davis	North Carolina
<u>Travis DeCuire</u>	Montana
Jamie Dixon	TCU
Quinton Ferrell	Presbyterian
Joe Gallo	Merrimack
Anthony Grant	Dayton
Penny Hardaway	Memphis
<u>Stan Heath</u>	Eastern Michigan
Mitch Henderson	Princeton
Juwan Howard	Michigan
Michael Huger	Bowling Green
Ben Johnson	Minnesota
<u>Thad Matta</u>	Butler
Andy Kennedy	UAB
Rob Krimmel	Saint Francis (Pa.)
Kevin Kruger	UNLV
Jay Ladner	Southern Miss
Carmen Maciarello	Siena
Mike Martin	Brown

LeVelle Moton	N.C. Central
Bryan Mullins	Southern Illinois
Matt Painter	Purdue
David Richman	North Dakota State
Patrick Sellers	Central Connecticut
Mike Woodson	Indiana
Shaheen Holloway	Seton Hall
Kenny Payne	Louisville
Ed Conroy	The Citadel
Fran Dunphy	La Salle
<u>George Ivory</u>	Mississippi Valley State
Jon Scheyer	Duke
John Tauer	St. Thomas (MN)
Stan Gouard	Southern Indiana
Chris Crutchfield	<u>Omaha</u>
Matt McKillop	Davidson



HEAD COACH ANDY KENNEDY

Kennedy Record vs. Opponents	
Alabama	11-9
Alabama A&M	// 0
Alabama State	
Alcorn State	
App State	
Arkansas	
Arkansas State	
Arkansas-Monticello	
Auburn	16-7
Austin Peay	
Baylor	0-1
Bradley	3-1
Brigham Young	
Cal	01
Centenary	
Central Arkansas	1-0
Charleston Southern	
<u>Charlotte</u>	4-2
Chattanooga	0-1
Cincinnati	
Clemson	10
Coastal Carolina	
Colorado State	0-1
UConn	
Creighton	1-1
Dayton	1-6
DePaul	3-0
Drake	2-0
East Carolina	1-0
East Tennessee State	<u> 4-0</u>
Eastern Kentucky	1-0
Fairfield	<u>1-0</u>
<u>Florida</u>	5-11
Florida Atlantic	4-3
Florida A&M	1-0
FIU	0.1
Fordham	1-0
Furman	1-0
<u>George Mason</u>	
Georgetown	
<u>Georgia</u>	8-9
<u>Georgia Southern</u>	1-0
<u>Georgia State</u>	2-0
<u>Georgia Tech</u>	1-1
Grambling State	2-0
Hawaii	1-0
Holy Cross	
Houston	0-1
<u>Illinois State</u>	1-2
<u>Illinois-Chicago</u>	
Indiana	1-0
Indiana State	
Jacksonville	<u>1-0</u>
Jacksonville State	1-0

Kansas State	1-2
Kennesaw State	1-0
Kentucky	2-12
La Salle	1-1
Lamar	1-0
<u>Lipscomb</u>	1-0
Little Rock	<u>3-0</u>
Louisiana	3-0
Louisiana Tech	6-2
Louisiana-Monroe	4-0
Louisville	1-2
Loyola Marymount	
LSU	12-9
Marquette	1-1
Marshall	
Maryland	1-0
<u>McNeese State</u>	
Memphis	
Mercer	
Miami Fla.	
<u>Miami (Ohio)</u>	
<u>Middle Tennessee</u>	7-5
Millsaps	1-0
Minnesota	
<u>Mississippi State</u>	
<u>Mississippi Valley State</u>	7-0
Missouri	9-2
Monmouth	1-0
Montana	1-0
Montevallo	
Morehead State	2-0
Morgan State	
Murray State	3-0
Nebraska	1-0
New Mexico	2-1
New Orleans	
Nicholls State	2-0
North Carolina A&T	
North Texas	6-4
Northern Arizona	1-0
Northwestern State	1-0
<u>Ohio</u>	<u>1-0</u>
<u>Ohio State</u>	0-1
<u>Old Dominion</u>	
<u>Oral Roberts</u>	<u>1-0</u>
Oregon	1-1
Penn State	<u>3-0</u>
Pittsburgh	0-1
Presbyterian	2-0
Providence	
Rhodes College	<u>2-0</u>
Rice	8-2
Rust College	<u>1-0</u>
Rutgers	<u>2-0</u>
Saint Joseph's	1-0

Saint Louis	2-1
Sam Houston State	1-0
<u>San Francisco</u>	1-1
Seton Hall	0-2
SMU	3-1
South Alabama	5-0
South Carolina	9-10
South Dakota State	0-1
Southeast Missouri State	2-0
Southeastern Louisiana	2-0
Southern	3-0
Southern Miss	8-3
Syracuse	2-2
TCU	1-1
Temple	2-0
Tennessee	8-8
Tennessee Tech	2-0
Tennessee-Martin	1-0
Texas	0-1
Texas A&M	2-5
<u>Texas A&M-Corpus Christi</u>	2-0
Texas State	1-0
Texas Tech	1-0
Toledo	0-1
Towson	1-0
Troy	6-0
Tulane	2-0
Tulsa	1-0
Tuskegee	1-0
UCF	3-0
UC-Santa Barbara	1-0
UMass	2-0
UNC Asheville	2-0
USF	4-0
Utah	0-2
<u>Utah Valley</u>	1-0
UTEP	7-0
UTSA	6-1
Vanderbilt	9-7
Villanova	0-2
<u>Virginia Tech</u>	
<u>West Virginia</u>	
Wichita State	
Winthrop	1-0
Wisconsin	1-0
WKU	3-3
Xavier	0-2
TOTAL	367-205



BLAZER BULLETS: 2022-23 SEASON ACCOMPLISHMENTS



• UAB set a program record with 29 wins, reaching the NIT Championship game for the first time in program history.

• The Blazer's won 25+ games in consecutive seasons for only the second time ever, dating back to when Gene Bartow led the Blazer's to 25 wins in 1984-85 and 1985-86.

- The Blazers posted their most wins in Bartow Arena in a single season in program history with 17.
- The Blazers led its conference in scoring for the second-straight season.
- Andy Kennedy surpassed 300-career victories, earning career win No. 300 with an 87-59 victory in Bartow Arena over UTSA
- Kennedy's 39-11 record through his first 50 games at UAB is a UAB men's basketball coaching record
- Kennedy's 78 wins in his first three seasons at UAB are the most in program history, surpassing Mike Anderson's previous record of 65.
- UAB is tied for fifth in the country with 78 wins over the last three seasons.
- Kennedy is the only UAB head coach to start both his three seasons with an 8-2 record or better
- The Blazers went 3-0 against SEC opponents in 2022-23, beating Georgia, South Carolina and Vanderbilt.
- UAB had five different players score at least 20 points in a game last season.
- The Blazers tied their own record of 276 three-point field goals in a season, while attempting the most in program history (778).
- Five different players recorded double-doubles during the season (Buffen, T. Brewer, Davis, Gaines, Jemison).
- The Blazers finished second nationally in rebounding with 40.9 rebounds per game.
- Jordan Walker became the fastest player in program history to reach 1,000 points as a Blazer (47 games).
- Walker finished fifth in the country in points per game (22.3, a school record) while scoring 20+ points in 22 of his 33 appearances.
- "Jelly" scored 32 points in the Conference USA Tournament semifinal against North Texas, his 10th 30-point game at UAB, a school record.
- Trey Jemison grabbed the most rebounds in a single season by a UAB player with 329.
- Eric Gaines was on SportsCenter's Top Ten place twice.
- Four Blazers earned a spot on the All-Conference USA teams Jordan Walker (first team), Trey Jemison (second team), KJ Buffen (honorable mention) and Eric Gaines (honorable mention).

• Trey Jemison led the UAB roster in blocks with a career-high 67 rejections, earning himself a spot on the Conference USA All-Defensive team.

- Jordan Walker was named to numerous watchlists, including the Wooden Award Midseason Top 25 Watchlist, the Preseason Naismith Trophy Watchlist, the Preseason Wooden Award Watchlist and the Preseason Bob Cousy Award Watchlist.
- He also was name first to the NABC All-District first team and was invited to the 2023 NABC Reese's Division I All-Star Game.
- KJ Buffen recorded a seven steals vs. UTEP which is tied for fifth in program history for a single game (12/29/22).



UAB TAKES ON SAN DIEGO STATE IN FIRST ROUND OF NCAA TOURNAMENT

UAB men's basketball will face San Diego State in the first round of the NCAA Tournament on Friday. Tipoff is set for 12:45 p.m. CT.

SERIES HISTORY

The Blazers won the only meeting between the two programs during the 1989-90 season when UAB head coach Andy Kennedy was a player. Kennedy scored 27 points in the win.

LAST TIME OUT

The Blazers captured the American Conference Tournament title on Sunday with an 85-69 win over Temple. Alejandro Vasquez scored a career high 29 points while Eric Gaines added 15 points, six rebounds, nine assists, five steals and three blocks.

ALL-CHAMPIONSHIP TEAM

Yaxel Lendeborg was named the MVP of the American Conference Tournament after recording double-doubles in all three games while Eric Gaines and Alejandro Vasquez were named to the All-Championship team. Lendeborg averaged 15.0 points, 13.7 rebounds, 2.7 assists and 2.3 blocks per game in the tournament.

LENDEBORG NAMED DEFENSIVE PLAYER OF THE YEAR, FIRST TEAM ALL-AAC

After a standout debut season in Birmingham, forward Yaxel Lendeborg was named AAC Defensive Player of the Year and First Team All-Conference. Lendeborg is UAB's first Conference Defensive Player of the Year since William Lee in 2016-17 and he joins Squeaky Johnson and Cameron Moore as the only Blazers to earn first team All-Conference and Defensive Player of the Year honors in the same season.

IN ELITE COMPANY

Andy Kennedy is just one of five active head coaches with 20+ wins in 14 of their first 17 seasons. The four other coaches on the list include John Calipari, Mark Few, Jamie Dixon, and Thad Matta.

YAX SEASON

Yaxel Lendeborg has been a dominant force in his debut season at UAB. He earned AAC Player of the Week honors after putting up 24 points and grabbing 15 rebounds in a win over UNC Asheville and followed up that performance with 23 points, 15 rebounds and seven blocks at UTSA. Lendeborg put up yet another impressive double-double with 23 points, 16 boards and four assists against No. 19 Memphis. He posted an eye-popping 17 points and 21 rebounds in a win over No. 20 Florida Atlantic before earning AAC Player of the Week honors for the second time. His 21 boards are the second-most by a Blazer in program history. Lendeborg's 363 rebounds this season are the most by a Blazer in a single season and the most by a player in the American Conference in a single season. The 6'9" forward is averaging 13.9 points, 10.7 rebounds and 2.1 blocks per game and he is one of 15 players in college basketball averaging a double-double this season.

MOST WINS OVER FOUR SEASONS

With the Blazers' win over East Carolina on January 20, 2024, Andy Kennedy earned his 90th win at UAB, which is the most by a UAB coach over his first four seasons. Mike Anderson previously held the record with 89 wins from 2002-06. Additionally, Kennedy's tenure marks the most wins over any four year period at UAB, surpassing 1983-87 under Gene Bartow. Kennedy reached 100 wins in Birmingham faster than any coach in program history, doing so in only 136 games.

Andy Kennedy	101-36
Mike Anderson	89-41
<u>Mike Davis</u>	85-48
<u>Gene Bartow</u>	81-38
Jerod Haase	80-53
Rob Ehsan	76-57
Murry Bartow	73-52

THREE TOP 10 JUCO PLAYERS JOIN THE BLAZERS

Andy Kennedy took a different approach to this year's signing class than many schools around the country, adding four players from the junior college ranks. However, three of UAB's four JUCO signees ranked in the top 10 of JUCORecruiting.com's class of 2023 rankings. Christian Coleman, a 6'9" forward, was listed at the No. 2 spot nationally while 6'4" guard Alejandro Vasquez and 6'9" forward Yaxel Lendeborg were ranked at No. 6 and No. 9, respectively. The Blazers also added Marquis Hargrove from Arizona Western.

STEPPING UP

Highlight-reel plays marked Eric Gaines' first season in Birmingham with two SportsCenter Top Ten appearances and numerous high-flying dunks. After averaging 11.5 points and 4.3 assists per game, Gaines has played an even larger role this year as the only returning player to average double-digit points per game last season. Gaines has upped his scoring numbers while maintaining his defensive prowess this season for UAB, averaging 12.2 points, 3.9 rebounds, 5.4 assists and 2.4 steals per game. He scored 17 points and dished out 10 assists in a win over Temple, his third 10-assist outing of the year. Gaines is No. 30 in the nation with 5.5 assists per game and No. 9 in the nation with 2.4 steals per game.

VETERAN PRESENCE

Javian Davis enters his final year of eligibility in 2023-24 and is primed to play a big role on this year's UAB team. Davis averaged 6.1 points and 4.0 rebounds per game last season while splitting time with Trey Jemison. Davis opened the 2023-24 season with a career performance against Bradley, scoring 20 points, grabbing 15 rebounds and securing four steals while shooting 8-for-9 from the field. Davis has set a career high in points twice this season against Middle Tennessee with 21 and Montevallo with 22.

SMOOTH LIKE "BUTTA"

Efrem "Butta" Johnson averaged 3.5 points and 1.3 rebounds per game last year while shooting 37.8 percent from beyond the arc and has taken on a



much larger role in year two. Johnson scored 17 points against Clemson early this season while adding three rebounds and three assists. Johnson stepped up once again in the clutch against UTSA, scoring the final 10 points, including the game-winner with two seconds to go. "Butta" put up 15 points and dished out a career high six assists in a win over Tulane before matching his career high of 18 against North Texas. Johnson scored a career high 21 points against top-seeded South Florida to help the Blazers reach the conference championship game.

HIGH ENERGY, HIGH IMPACT

Christian Coleman has made a major impact for the Blazers late in the season, putting together some of his best performances. Coleman had a career high with 19 points and seven rebounds in UAB's win over Temple. He followed that up with his first collegiate double-double in the Blazers' comeback win over SMU with 16 points and 10 rebounds. The junior forward is shooting .547 from the field and averaging 7.9 points and 4.6 rebounds this season. Over his last five games, Coleman is averaging 15.6 points and 6.4 rebounds while shooting .585 from the field.

MAKING AN IMPACT

Daniel Ortiz has begun to find his rhythm on the UAB roster. Ortiz hit a clutch go-ahead three with four seconds to go in regulation in the Blazers' win over Drake. Ortiz also surpassed the 1,000-point mark for his collegiate career in UAB's win over Montevallo. During the Blazers' game vs. Rice, Ortiz hit his 200th career three-point field goal. Against Wichita State in the AAC Tournament Ortiz went 4-for-7 from deep and scored 16 points.

PORTAL TALENT

The Blazers brought in four players from the transfer portal in the offseason. Barry Dunning Jr. transferred to UAB from Arkansas where he played in 16 games during his freshman season. Another newcomer, James White, also came over from an SEC program at Ole Miss. White averaged 4.0 points last season for the Rebels. Daniel Ortiz joined the Blazers from North Alabama where he led the Lions in scoring in back-to-back seasons, averaging 14.6 points per game over two years. The final transfer, Will Shaver, returned home to Birmingham after spending two seasons at North Carolina. Shaver was a member of the UNC team that made a run to the national championship game.

PROTECTING THE RIM

The Blazers have blocked 157 shots over 34 games this season, which ranks 37th in the nations. UAB is led by Yaxel Lendeborg with 72 rejections. Lendeborg's 72 blocks rank 28th in the nation and second in the American Conference. UAB blocked at least five shots in four straight games from Nov. 12-25, its longest such streak since the 2015-16 season. Ten different players have blocked at least one shot this season.

FAST PACED, HIGH POWERED OFFENSE

The Blazers were one of the highest scoring teams in the country yet again under Andy Kennedy. After finishing the 2021-22 season ranking sixth in

points per game nationally, UAB finished the 2022-23 season at No. 13 with 80.7 points per game. The Blazers were also No. 31 according to KenPom in adjusted tempo.

REPLACING 1,000 POINT SCORERS

After losing five 1,000-point scorers from last year's roster, two different Blazers have reached the 1,000-point mark this season.

- Eric Gaines: 1,243
- Daniel Ortiz: 1,151

<u>AK's REVIVAL</u>

Head coach Andy Kennedy often talks about re-establishing the "Bartow Standard" in Birmingham by competing for and winning championships year after year. AK has lived up to that standard. In 2021-22, the Blazers captured their first league tournament championship during his tenure and reached the NCAA Tournament for the first time since 2014-15. He then led the Blazers to a program-record 29 wins in 2022-23 and the school's first appearance in the NIT Championship game. In his fourth season at UAB and the school's first season as a member of the American Conference, Kennedy led the Blazers to an American Conference tournament title and their second NCAA Tournament berth in three seasons.

350 IN THE RECORD BOOKS

Andy Kennedy reached 350 career wins as a head coach on Sunday, December 17 against Montevallo. He is one of only 48 active head coaches to have 350 wins at the Division I level.

GET TO THE LINE

The Blazers are one of the best teams in the country at getting to the charity stripe. UAB is 11th in the nation in free throws made per game at 17.8 while ranking 12th nationally in free throw attempts per game with 23.8. UAB shoots free throws at a 74.6 percent clip which ranks 70th in the country.

CRASH THE BOARDS

The Blazers finished the 2022-23 season at No. 2 in the NCAA in rebounds per game at 40.9 and No. 5 in offensive rebounds per game at 13.5 and are once again a top-100 rebounding team. UAB is 55th nationally, grabbing 38.1 rebounds per game. The Blazers excel on the offensive glass, grabbing 12.9 offensive boards per game, which ranks 28th in the nation. Yaxel Lendeborg leads the Blazers in rebounding, grabbing 10.7 per game. He has grabbed 15 or more rebounds in nine games this season, including a 21-rebound game vs. Florida Atlantic which ranks second in program history. Lendeborg has 363 rebounds this season, which is the most in a single season in UAB history.

WELCOME TO THE 205

Once again, head coach Andy Kennedy's philosophy over the offseason was to target the transfer portal and hit it hard. The Blazers added nine new players over the offseason, including four Division I transfers and four JUCO transfers. From the portal, UAB added Barry Dunning Jr. (Arkansas), Daniel Ortiz (North



2

Alabama), James White (Ole Miss), and Will Shaver (North Carolina). The Blazers also added the top JUCO class in the country with Christian Coleman, Alejandro Vasquez, Yaxel Lendeborg and Marquis Hargrove. First-year guard KJ Satterfield was the only player to join the roster out of high school.

LENDEBORG'S JOURNEY TO UAB

Yaxel Lendeborg joined the Blazers after a standout JUCO career as a two-time NJCAA All-American. The Pennsauken, N.J. native only played 11 games of high school basketball but found his way on to the roster at Arizona Western. The 6'9" forward led NJCAA DI in rebounding in back-to-back seasons after averaging 17.2 points and 13.0 rebounds per game last year. Lendeborg was born in Puerto Rico and played with the Dominican Republic Select National Team.

WALMART TO DI BASKETBALL

When Christian Coleman graduated from high school, he was only 6'1" and had no college basketball offers at any level. After working at Walmart for two years and playing basketball in his free time, Coleman grew to be 6'9". He was eventually presented with the opportunity to play at LSU-Alexandria, an NAIA school, where he played for one season before transferring to South Plains College in Levelland, Texas, a junior college. The Winnsboro, La. native was ranked No. 2 in the JUCORecruiting Top 100 for the 2023 class after averaging 16.0 points and 8.0 rebounds per game.

BONNIE TO A BLAZER

Alejandro Vasquez began his career at St. Bonaventure, helping the Bonnies reach the NCAA Tournament during his freshman season while averaging 6.3 points per game. Vasquez played two seasons with the Bonnies before finding himself at Salt Lake Community College in Utah. He averaged 18.4 points, 3.2 rebounds and 2.9 assists per game last year, earning first team NJCAA All-American honors. Vasquez has been a standout this season for UAB, averaging 10.7 points and 3.5 rebounds per game with four 20+ point performances including a 28-point outburst against Tulane. He closed the regular season with four straight games in double figures.

RECORD SETTER

Yaxel Lendeborg has now set program records for rebounds in a single season for UAB and the American Conference, double-doubles in a single season at UAB, and he ranks in the top ten in UAB history in single-season blocks with 72.

STACKING WINS

The Blazers strung together six-straight victories for the sixth time during Andy Kennedy's four-year tenure at UAB. Kennedy has 15 such streaks during his 17 year coaching career. His 13 straight wins to start the 2007-08 season at Ole Miss is tied for the best start in program history.

RANKED WINS

The Blazers have beaten two ranked opponents in the same season for the first time since the 2009-10 season. UAB downed No. 19 Memphis by a score of 97-88 before beating No. 20 Florida Atlantic, 76-73, in overtime.

SWEET HOME ALABAMA

The Blazers have five players on the 2023-24 roster from the state of Alabama. After retaining Efrem "Butta" Johnson, Tony Toney and Ryan Donohoo, UAB brought two transfers back to the state of Alabama via the portal in Barry Dunning Jr. and Will Shaver.

THERE'S NO PLACE LIKE HOME

Throughout its history, the UAB men's basketball program has seen incredible success in Birmingham, holding a 446-111 record in Bartow Arena since the Blazers' on-campus home opened back in 1988. That success has continued with Andy Kennedy returning to his alma mater, as the fourth year UAB head coach holds a 60-11 record at home (Bartow and Legacy Arena) since taking over the program.

UAB TO THE AMERICAN ATHLETIC CONFERENCE

The Blazers have joined the American Conference for the 2023-24 season along with Charlotte, Florida Atlantic, North Texas, Rice, and UTSA.

CAREER DOUBLE-DOUBLES

19
5
3
1
1

CAREER 30-POINT GAMES

Ortiz

CAREER 20-POINT GAMES (INCLUDES 30-POINT GAMES)

Ortiz	20
Lendeborg	7
Gaines	7
Vasquez	<u>6</u>
Davis	4
Johnson	2
Toney	1

UAB SINGLE SEASON REBOUNDING

<u>1. Yaxel Lendeborg (2023-24)</u>	363
<u>2. Trey Jemison (2022-23)</u>	329
<u>3. Cameron Moore (2011-12)</u>	325
<u>4. Elijah Millsap (2009-10)</u>	324
<u>5. Carlos Williams (1996-97)</u>	318
<u>6. Lawrence Kinnard (2008-09)</u>	312
<u>7. Jerome Mincy (1985-86)</u>	302
<u>8. Jerome Mincy (1984-85)</u>	290
<u>9. Chris Cokley (2017-18)</u>	277
<u>10. Rod Rucker (2012-13)</u>	263



NOTES

UAB SINGLE SEASON REBOUNDING AVERAGE	
1. Yaxel Lendeborg (2023-24)	10.7
2. Cameron Moore (2011-12)	10.5
<u>3. Carlos Williams (1996-97)</u>	<u>9.9</u>
<u>4. Elijah Millsap (2009-10)</u>	<u>9.5</u>
5. Cameron Moore (2010-11)	9.3
<u>6. Lawrence Kinnard (2008-09)</u>	<u>9.2</u>
7. Will Campbell (2001-02)	8.8
<u>8. Chris Cokley (2017-18)</u>	8.7
<u>9</u> . Jerome Mincy (1984-85)	8.5
<u>T10. Carlos Williams (1995-96)</u>	8.4
<u>T10. Jerome Mincy (1985-86)</u>	8.4
T10. Trey Jemison (2022-23)	8.4

1. Aaron Johnson (2010-11)	239
2. Jack Kramer (1990-91)	209
<u>3. Jack Kramer (1988-89)</u>	199
<u>4. Squeaky Johnson (2005-06)</u>	194
5. Eric Gaines (2023-24)	188
<u>6. Steve Mitchell (1985-86)</u>	184
7. Jack Kramer (1989-90)	178
<u>8. Barry Bearden (1988-89)</u>	177
<u>9. Barry Bearden (1987-88)</u>	171
10. Corey Jackson (1992-93)	169

UAB SINGLE GAME REBOUNDING

1. Cameron Moore (12/28/11 vs. George Washington)	24
2. Yaxel Lendeborg (2/8/24 vs. Florida Atlantic)	21
<u>T3. Rod Rucker (11/21/13 vs, New Mexico)</u>	20
<u>T3. Will Campbell (1/31/01 vs. Houston)</u>	20
T3. Carlos Williams (12/1/96 vs. Grambling)	20
<u>6. Will Campbell (1/29/02 vs. TCU)</u>	19
<u> 17. Chris Giles (12/19/82 vs. Georgia)</u>	18
<u> 17. Dylan Howard (12/20/86 vs. SC State)</u>	18
<u>17. Yaxel Lendeborg (1/17/24 vs. Tulane)</u>	18

UAB SINGLE SEASON BLOCKS

<u>1. Alan Ogg (1988-89)</u>	129
2. William Lee (2015-16)	95
<u>3. Alan Ogg (1989-90)</u>	91
4. William Lee (2016-17)	80
5. Norman Anchrum (1981-82)	74
<u>6. Cameron Moore (2011-12)</u>	73
7. Yaxel Lendeborg (2023-24)	72
<u> T8. William Lee (2017-18)</u>	68
<u> T8. Tosin Mehinti (2014-15)</u>	68
10. Trey Jemison (2022-23)	67


UAB SINGLE SEASON STEALS

<u>1. Eric Bush (2002-03)</u>	105
<u>2. Stanley Jackson (1992-93)</u>	83
3. Eric Gaines (2023-24)	82
<u>4. Quan Jackson (2021-22)</u>	81
5. Damon Cobb (1998-99)	76
<u>6. Squeaky Johnson (2004-05)</u>	73
T7. Steve Mitchell (1984-85)	72
<u> 17. Eric Gaines (2022-23)</u>	72
<u>9. Squeaky Johnson (2003-04)</u>	71
10. Paul Delaney III (2008-09)	70


UAB SINGLE SEASON ASSISTS



RADIO / TV ROSTER



Javian Davis R-Sr. | 6-9 | 265 | F Canton, Miss.



Daniel Ortiz Jr: | 6-0 | 185 | G Shreveport, La.



Yaxel Lendeborg Jr. | 6-9 | 230 | F Pennsauken, N.J.



4 Eric Gaines _Jr: | 6-2 | 165 | G Lithonia, Ga.



10 Alejandro Vasquez Jr. | 6-4 | 205 | G Queens, N.Y.



11 KJ Satterfield – Fr. | 6-4 | 180 | G Bronx, N.Y.



12 Tony Toney __Jr. | 6-2 | 190 | G____ Huntsville, Ala.



13 Christian Coleman Jr: | 6-9 | 200 | F Winnsboro, La.




15 Marquis Hargrove Jr: | 6-3 | 180 | G Sacramento, Calif.



21 Jon Coleman _Sr. | 5-10 | 165 | G Little Rock, Ark.




22 Barry Dunning Jr. So. | 6-6 | 195 | G/F Mobile, Ala.



23 Seth Sigmon _Gr. | 6-3 | 205 | F Houston, Texas



24 Efrem "Butta" Johnson So. | 6-4 | 180 | G Huntsville, Ala.



25 Will Shaver __R-So. | 6-10 | 270 | F_ Birmingham, Ala.



30 Ryan Donohoo Jr. | 6-0 | 180 | G Birmingham, Ala.

2023-24 UAB MEN'S BASKETBALL SPOTTER CHART

	JAVIAN DAVIS	F•6-9•265•Canton, Miss.•Canton HS•Alabama/Mississippi State
	- Scored 20 points, grabbed 15 rebounds and had four steals in season opener vs. Bradley (11/6/23)	DAVIS, Javian Field Goals 3-Point F-Throws Rebounds SEASON [TEAM GP-05] MNIAVG [FG-FGA [FGN,]FF-FA [FTN,]GFF [DEF [TOT[AUG [PF-F0] A TO]BLK[ST] [PTS] AVG
		2013 Bund 1344 649(55) 66311 564 24 256 4136 613 467 7111 1785 14 131 131 1366 60 20203 469 245 3467 343 342 124 363 467 7111 785 14 31 31 31 31 31 31 31 31 31 31 31 31 31 31 31 31 31 31 31 31 31 31 31 31 31 31 31 31 31 31 31 31 31 31 31 31 31 31 31 31 31 31 31 31 31 31 31 31 31 31 31 31 31 31 31 31 31 31 31 31 31 31 31 31 31 31 31 31 3
	- Reached double figures 32 times in his career with six double-doubles.	2022-23 UA8 3&0 585/15.4 79-142 .556 0-1 .000 75-114 .658 59 93 152 4.0 860 27 34 9 9 233 6.1 2023-24 UA8 34-31 904/266 107-190 .553 0-0 .000 93-128 .727 89 104 193 5.7 107.7 37 56 13 28 307 9.0
	_ Career High: 22 vs. Montevallo (12/17/23); Season High: Same	TOTAL FOR UAB 72-31 1489;02.7 256-332 566 6-1 .000 168-242 694 148 197 145 4.8 193.7 64 90 22 37 560 7.5 TOTAL 164-47 2696(16.4 300-577 53.6 5.28 .179 29.1455 540 268 543 39 71.24 164 74 914 3.5
	DANIEL ORTIZ	G • 6-0 • 185 • Shreveport, La. • Calvary Baptist HS • North Alabama
26.	- Reached 1,000 career points in UAB's win over Montevallo.	Field Goals 3-Point F-Throws Rebounds Scoring SEASON TEAM GP-GS MINIAVG FG-F4G JFG-3FGA[JFGV] FF-FTA FFV OFF OFF A TO BLK(STL PTS AVG 202-22 LVM 30-16 7752-58 JSS-377 330 S1-37 341 S1-77 207 131 81-92 247 J34 341 347 341 341 341 341 341 341 341 341 341 341 341 341 341 341 341 341 341 341 341 341 341 341 341 341 341 341 341 341 341 341 341 341 341 341 341 341 341 341 341 341 341 341 341 341 341 341 341 341 341 341 341 341 341 341 341 341 <td< td=""></td<>
	- Named ASUN All-Freshman team (2021-22) and Second team All-ASUN (2022-23).	2022-23 UMA 33-33 932/28.3 170-397 -4.28 105-257 -4.09 44.57 .772 11 112 124 3.8 44-0 32 52 6 35 48.9 14.8 2023-24 UMA 34-2 571/16.8 77-210 -367 49-145 -338 27-33 8.18 6 43 40 1.4 25-0 27 19 2 25 230 6.8
	Career High (at UNA): 32 vs. North Florida (1/28/23); Season High: 20 vs. McNeese (11/28/23)	TOTAL FOR UAB 34-2 ST/16.8 77-210 387 493.165 338 27-33 8.18 6 43 49 1.4 25-0 7.3 8.18 6 43 49 1.4 25-0 7.3 1.31 50 237 1.31 1.30 237 2.8 1.32 2.7 2.8 1.32 2.9 2.2 2.25 2.30 6.8 30 237 2.67 2.8 1.30-6 9.8 1.31 1.5 9.1 1.51 1.51 1.51 TOTAL 97.91 227.823.5 403-1004 4.01 215-580 .371 130-165 7.88 30 237 2.67 2.8 103-0 98 113 15 93 115.1 1.1.9
Laine		F • 6-9 • 235 • Pennsauken, N.J. • Pennsauken HS • Arizona Western
	YAXEL LENDEBORG	LENDEBORG, Yaxel
	- AAC Defensive Player of the Year; One of 15 players nationally averaging a double-double	SEASON TEAM GP-GS MINIAVG FG-FGA FG% 3FG-3FGA 3FG% FT-FTA FT% 0FF DEF TOT AVG PF-FO A TO BLK/STL PTS AVG 2023-24 UA8 34-30 1026(302 155-299 518 12-36 .333 149-187 .797 108 255 363 10.7 92-3 71 69 72 23 471 13.9
	- Ranks second in the nation with five games with at least 20 points and 15 rebounds.	TOTAL 34-30 1026(30.2 155-299 518 12-36 .333 149-187 797 108 255 563 10.7 92-3 71 69 72 23 471 13.9
	- Career High: 26 (2x) last at Tulane (2/25/24); Season High: Same	
	ERIC GAINES	G • 6-2 • 165 • Lithonia, Ga. • Lithonia HS • LSU
	- Named the Preseason AAC Player of the Year by The Almanac.	GAINES, Eric Field Goals 3-Point F-Throws Rebounds SEASON TEAM (GP-GS MIN/AVG FG-FGA [FGV; 3FG-3FGA]3FGV; F7-FTA [FT% [GFF]GF]TOT AVG[PF-FG] A TO [BLX]STL [PT5] AVG
		2020-21 LSU 29-1 390/13.5 18.81 222 5-29 .172 32-44 .727 11 31 42 1.4 48.0 35 36 6 30 73 2.5 2021-22 LSU 34.8 912/26.8 95.243 391 20.80 250 95.121 .793 22 91 113 3.3 80.2 100 94 16 70 306 9.0
	- Has made SportsCenter's Top Ten Plays twice since coming to UAB.	2023-24 UAB 34-32 1144(33.7 139-352 395 39-142 2.75 99-134 .739 24 109 133 3.9 72.0 188 80 19 82 416 12.2 TOTAL FOR UAB 73-61 2280/31.2 287-728 394 76-250 .304 214-279 .767 42 225 267 3.7 164-2 356 129 44 154 864 11.8
	- Career High: 22 (2x) last vs. SMU (3/10/24); Season High: Same	TOTAL 136-70 3582/26.3 400-1052 380 101-359 281 342-444 .770 75 347 422 3.1 292-4 491 329 66 254 1243 9.1
	ALEJANDRO VASQUEZ	G • 6-4 • 205 • Queens, N.Y. • The Patrick School (NJ) • St. Bonaventure • Salt Lake CO VASQUEZ, Alejandro
	- Ranked as the No. 4 JUCO Recruit in the nation by JUCORecruiting.com	Field Goals 3-Point F-Throws Rebounds Scoring SEASON TEAM IGP-GSI MIN/AVG FG-FGA FG% 3FG-3FGA 3FG% FT-FTA FT% OFF DEF TOT AVG PF-FO A TO BLK STL PTS AVG
	- Scored 29 points in the AAC Championship game against Temple (3/17/24)	2012-02 SUU 21.7 520,46.2 69,165 418 29,79 347 29,397 44 9 37 46 15 56 418 166 63 2020-21 SUU 21.1 2807,134 2652 283 1646 346 24.31 774 6 16 21 10 13 1 10 92 14 2022-4 U44 313-4 784/2.2 123-20 744 9 77 6 16 20 10 10 92 14 13 1 10 92 14 13 1 10 92 14 13 1 10 92 14 13 1 10 92 14 16 16 16 12 15 15 15 15 14 1 1 10 12 14 14 16 16 16 12 12 15 15 15 16 15
	Career High: 29 vs. Temple (3/17/24); Season High: Same	TOTAL FOR UAB 33-24 754/22.8 129-292 442 39-100 -390 75-92 815 45 70 115 3.5 65-2 37 41 8 18 372 11.3 TOTAL 85-32 1538/18.1 224-549 .408 84-225 .373 128-162 .790 60 123 183 2.2 138-3 76 90 13 43 660 7.8
		G • 6-4 • 180 • Bronx, N.Y. • The Patrick School (NJ)
	KJ SATTERFIELD	SATTERFIELD, KJ
11PSA	- Sole freshman on 2023-24 roster.	Field Goals 3-Point F-Throws Rebounds Scoring SEASON/TEAM (GP-C5 MIN)AVC (FG-FGA (FC)) SIG-3FGA (3FG) (F-FTA (FTA) (FTA
	- Son of ex-NBA player Kenny Satterfield, who played at Cincinnati when Kennedy was an assistant coach.	TOTAL 1-0 5/5.0 1-3 .333 1-3 .333 0-0 .000 0 1 1 1.0 0-0 0 0 0 0 3 3.0
	- Career High: 3 vs. Montevallo (12/17/23); Season High: Same	
	TONY TONEY	G • 6-2 • 195 • Huntsville, Ala. • Mae Jemison HS
	- Averaged 3.4 points and 2.0 rebounds per game last season	TONEY, Tony Field Goals 3-Point F-Throws Rebounds Scoring
		SEASON TEAM GROCE MULANCE FEGAR [FCN, 3FG-3EGA]SEGN, FFFTA [FTN, 0SFF[DEF]TOTTAVCEPF67] A. TO BULSTA. Z02021 U48 150 90(60. 13.25 520 3.7 4.29 6.7 857 2 13 15 10 10.5 10 2 2 13 15 10 7.4 53 2.3 2.3 202122 U48 150 90(60. 13.25 566 9.17 .529 4.9 4.44 6.2 2.10 10 14 7 4.10 7 2.10 17.0 14 7 4.10 7 4.10 7 2.10 17.0 14 7 4.10 7 2.10 17.0 14 7 4.10 12.25 12 10.10 14 7 4.10 13.25 15.0 14 7 14 7 4.10 12.25 12.10 17.0 14 7 4.10 12.25 12.10 17.0 14 7 12.45 12.35 <td< td=""></td<>
	- Only scholarship player on roster that has been at UAB for the entirety of Kennedy's tenure.	2022.22 UAB 3.6.0 446(12.2 45.00 45.00 7.2 29.2 7.39 9.73 60.2 5 7.1 20.2 20.2 5 7.1 20.2 21.3 27.4 20.3 21.3 21.3 21.3 21.3 21.3 21.3 21.3 21.3 21.3 21.3 21.3 21.3 21.3 21.3 21.3 21.3 21.3 21.3 21.3 21.3 21.3 21.3 21.3 21.3 21.3 21.3 21.3 21.3 21.3 21.3 21.3 21.3 21.3 21.3 21.3 21.3 21.3 21.3 21.3 21.3 21.3 21.3 21.3 21.3 21.3 21.3 21.3 21.3 21.3 21.3 21.3 21.3 21.3 21.3 21.3 21.3 21.3 21.3 21.3 21.3 21.3 21.3 21.3 21.3 21.3 21.3 21.3 21.3 21.3 21.3 21.3 <th< td=""></th<>
	- Career High: 23 vs. Rust College (2/22/21); Season High: 10 (2x) last vs. Drake (12/22/23)	
	CHRISTIAN COLEMAN	F • 6-9 • 200 • Winnsboro, La. • Franklin Parish HS • LSU-Alexandria/South Plain:
	- Ranked as the No. 2 JUCO Recruit in the nation by JUCORecruiting.com	Field Goals 3-Point F-Throws Rebounds Scoring SEASON/TEAM/GP-65 MINIAVG F6-F6A FG% FF-TAI FT% OFF TOT AVG/PF-F0 A TO BALK/ST. PTS AVG 2023-24 UAB 3-46 655/13-3 106-193 349 0-0 000 55-88 252 56 102 158 4.6 67-1 17 36 26 127 7.9 26 15 26 7 7 36 26 7 7 36 26 7 7 36 26 7 7 36 26 7 7 36 26 7 7 36 26 7 7 36 26 7 7 36 26 7 7 36 26 7 7 36 26 7 7 36 26 7 7 36 26 7 7 36 26 7 7 36 26 7 7
	- 6'1" when he graduated from HS, worked at Walmart for two years before starting college career.	Z023-241 UMB 34-6 (55)(19.3) 100-133 549 0-0 0.00 55-88 6.25 56 102 158 4.6 67-1 17 36 28 15 202 TOTAL 34-6 655/19.3 106-193 .549 0-0 .000 55-88 .625 56 102 158 4.6 67-1 17 36 28 15 267 7.9
	Career High: 19 at Temple (3/7/24); Season High: Same	
		G • 6-3 • 180 • Sacramento, Calif. • Franklin HS • Arizona Western
	MARQUIS HARGROVE	
	- Redshirting this season.	
	- Averaged 14.5 points, 3.8 rebounds, and 1.9 assists per contest in 2022-23 at Arizona Western	
	- Career High:; Season High:	
	JON COLEMAN	G • 5-10 • 160 • Little Rock, Ark. • Hall HS
	- Appeared in 20 games during four-year career.	Field Goals 3-Point F-Throws Rebounds Scoring
	- Graduated in the Spring of 2023.	2015-20 LME 20 20.5 0.1 000 0.0 000 100 0 0 0 0 0 0 0 0 0 0 0 0 0 0 0 0 0 0 0 0 0 0 0 0 0 0 0 0 0 0 0 0 0 0 0 0 0 0 0 0 0 0 0 0 0 0 0 0 0 0 0 0 0 0 0 0 0 0 0 0 0 0 0 0 0 0 0 0 0 0 0 0 0 0 0 0 0 0 0 0 0 0 0 0 0 0 0 0 0 0 0 0 0 <th0< th=""> <th0< th=""> <th0< th=""> <th0< th=""></th0<></th0<></th0<></th0<>
	1 0	202232 UAB 50 7/15 02 1000 0-1 000 0-1 000 0 1 1 0.2 10 1 0 0 0 0 0 0 0 0 0 0 0 0 0 0 0 0 0
	- Career High: 5 vs. Millsaps (12/12/21) ; Season High: –	101AL 20-0 36/1.8 5-11 .455 2-4 .500 2-6 .333 0 4 4 0.2 2-0 4 4 0 0 14 0.7
	BARRY DUNNING JR.	G/F • 6-6 • 195 • Mobile, Ala. • McGill-Toolen HS • Arkansas
	Ranked as the No. 100 recruit in the nation in the 2022 class according to 247 Sports.	SEASON TEAM GP-GS MIN/AVG FG-FGA FG% 3FG-3FG/3FG% FT-FTA FTM OFF DEF TOTAVG FF-FOA TOTAVG TOTAVG Scoring Scoring 2022-23 Ark 16-1 503.1 2 250 0-2 000 1.2 30.2 4-0 1.2 1.2 5 0.3
	- Scored four points in Sweet 16 game vs. eventual national champion UConn (3/23/23).	2022-23 Ak 164 503.1 2.8 2.50 0.2 .000 1.2 3.00 1.2 2.30 2.2 2.4 1.2 1.2 5 0.3 2022-23 L48 140 644.6 6.19 3.16 1.5 2.00 5.7 7.14 7 8 15 1.1 7.0 1.5 2 1 18 1.3 TOTAL FOR UMB 140 644.6 6.19 3.16 1.5 2.00 5.7 7.14 7 8 15 1.1 7.0 1.5 2 1 18 1.3
	Career High: 6 at Alabama A&M (12/13/23); Season High: Same	TOTAL 30-1 114/3.8 8-27 .296 1.7 .143 6-9 .667 8 10 18 0.6 11-0 2 7 2 3 23 0.8
		F • 6·3 • 200 • Houston, Texas • Huntsville HS (Ala.)
	SETH SIGMON	SIGMON, Seth
23 🞯	- Joined the roster after serving as a student manager two seasons.	Field Goals 3-Point F-Throws Rebounds Scoring SEASON/TEAM/GP-GS/MIN/AVG/FG-FGA FG% 3FG-3FGA/3FG%/FT-FTA FT% OFF/DEF/TOT/AVG/PF-FO/A/TOBLK/STL/PTS/AVG 2022.23 M/M 4.0 7.0 7.0 7.0 7.0 7.0 7.0 7.0 7.0 7.0 7.0 7.0 7.0 7.0 7.0 7.0 7.0 7.0 7.0 7.0 7.0 7.0 7.0 7.0 7.0 7.0 7.0 7.0 7.0 7.0 7.0 7.0 7.0 7.0 7.0 7.0 7.0 7.0 7.0 7.0 7.0 7.0 7.0 7.0 7.0 7.0 7.0 7.0 7.0 7.0 7.0 7.0 7.0 7.0 7.0 7.0 7.0 7.0 7.0 7.0 7.0 7.0 7.0 7.0 7.0 7.0 7.0 7.0 7.0 7.0 7.0 7.0 7.0 7.0 7.0 7.0 7.0 7.
	- Made Blazers debut vs. Rhodes (11/26/22).	2022-23 UAB 4-0 7/1.7 1-1 1.000 0-0 .000 0-1 1 1 2 0.5 0-0 0 0 2 0.5 TOTAL 4-0 7/1.7 1-1 1.000 0-0 .000 0-0 .000 1 1 2 0.5 0-0 0 0 2 0.5
	- Career High: 2 vs. Rhodes (11/26/22) ; Season High:	
	EFREM "BUTTA" JOHNSON	G • 6-4 • 180 • Huntsville, Ala. • Grissom HS
	- Scored 18 points and hit the game-winning three with 27 seconds to go vs. Alcorn St. (11/16)	JOHNSON, Efrem Field Goals 3-Point F-Throws Rebounds Scoring
	- Scored 21 points in UAB's win over top-seeded South Florida in AAC Semifinal.	SEASON/TEAM/GPACS IMIN.XVP F6-FGA F6-X BFG-38GA3FC% FF-FA FF DFDEF TOT ANG/P-FO A TO BEX/TUPE TANG/P-FO 2022-23 U48 28-0 375/02 33-79 418 14-37 376 22-26 846 12 26 38 13 250 15 12 15 10 0.5 12 32.9 12 32.9 12 10 0.5 12 32.9 12 10 0.5 12 10 0.5 12 12 10 10 10 10 10 10 10 10 10 10 10 10 10 10 10 10 10 10 10 10 10 10 10 10 10 10 10 10 10 10 10 10 10 10 10 10 10 10 10 10 10 10 10 10 10 10 10 10
		20/3 24* 0x8 32-4* 125-62* -4.6 31-4*0 -3*9 0*7.6 .421 20 35 35 35 35 35 35 35 35 35 35 35 35 35 35 35 35 35 35 35 35 35 35 35 35 35 35 35 35 35 35 35 35 35 35 35 35 35 35 35 35 35 35 35 35 35 35 35 35 35 35 35 35 35 35 35 35 35 35 35 35 35 35 35 35 35 35 35 35 35 35 35 35 35 35 35 35 35 35 35 35 35 35 35 35 35 35 35 35 35 35
	- Career High: 21 vs. South Florida (2/4/24); Season High: Same	F • 6-10 • 270 • Birmingham, Ala. • Oak Mountain HS
	WILL SHAVER	F • 0 10 • 210 • DITITITIYIATI, ATA. • UAK MUUTILATI H5 SHAVER, WIII
25 🚳	On UNC Roster that reached National Championship game after enrolling midyear.	Field Goals 3-Point F-Throws Rebounds Scoring SEASON TEAM GP-GS MIN/AVG FG-FGA FG% 3FG-3FGA 3FG% FT-FTA FT% OFF DEF TOT AVG PF-FO A TO BLK STL PTS AVG
	- Won state title in Bartow Arena while at Oak Mountain HS.	2022-23 UMC 3-0 6/2.2 0.1 .000 0-0 .000 2.2 I.000 0 1 1 3 2.01 1<0 0 2 0.70 2022-24 UME 170 84(49 6-17 353 0-2 .000 7.14 .500 4 14 11 1.5 0 6 3 2 19 1.1 TOTAL FOR UMB 17-0 84(4.9 6-17 .353 0-2 .000 7.14 .500 4 14 11 1.1 5.0 6 3 2 19 1.1
	- Career High: 6 vs. Montevallo (12/17/23); Season High: Same	TOTAL 20-0 91/4.5 6-18 333 0-2 000 9-16 563 4 15 19 1.0 7.0 1 6 3 2 1.1
	RYAN DONOHOO	G•6-O•180•Birmingham, Ala.•Briarwood Christian School
	- Made collegiate debut vs. Rice (2/17/22) and recorded an assist.	DONOHOO, Ryan Field Goals 3-Point F-Throws Rebounds Scoring SEASON/TEAM/GP-GS/MIN/AVG/FG-FGA/FG%/3FG-3FGA/3FG%/FF-FA/FT%/GFF/DEF/TOT/AVG/PF-F0/A/TO/BLK/3TL/PTS/AVG
	-	2021-22 UAB 1-0 1/1.0 0-0 .000 0-0 .000 0 0 0 0 0 0 0 0 0 0 0 0 0 0 0 0 0 0 0 0 0 0 0 0 0 0 0 0 0 0 0 0 0 0 0 0 0 0 0 0 0 0 0 0 0 0 0 0 0 0 0 0 0 0 0 0 0 0 0 0 0 0 0 0 0 0 0 0 0 0 0 0 0 0 0 0 0 0 0 0 0 0 0 0 0 0 0 0 0 0 0 0 0 0 0 0 0 0
	- Grabbed a rebound vs. Rhodes (11/26/22).	2023-24 UAB 1.0 2/2.5 0.2 .000 0.2 .000 0.0 0.00 0 0 0.0 1 0 0 0 0 0 0 0 0 0 0 0 0 0 0 0 0 0 0 0 0 0 0 0 0 0 0 0 0 0 0 0 0 0 0 0 0 0 0 0 0 0 0 0 0 0 0 0 0 0 0 0 0 0 0 0 0 0 0 0 0 0 0 0 0 0 0 0 0 0 0 0 0 0 0 0 0 0 0 0 0 0 0 0 0 0 0 0 0 0 0 0 <
	- Career High: : Season High:	



STARTING LINEUPS

DATE	OPPONENT	1	2	3	4	5	OUTCOME
Nov. 6	Bradley	Gaines	Toney	Vasquez	Lendeborg	Davis	L, 71-73 OT
Nov. 10	Clemson	Gaines	Toney	White	Lendeborg	Davis	L, 76-77
Nov. 12	Maryland	Gaines	Toney	White	Coleman	Davis	W, 66-63
Nov. 16	Alcorn State	Gaines	Ortiz	Vasquez	Coleman	Davis	W, 80-77
Nov. 21	Middle Tennessee	Gaines	Toney	Vasquez	White	Davis	W, 58-57
Nov. 25	Furman	Gaines	Toney	Vasquez	Lendeborg	Davis	W, 92-86
Nov. 28	McNeese	Gaines	Toney	Vasquez	Lendeborg	Davis	L, 60-81
Dec. 1	Southern Miss	Gaines	Toney	Vasquez	Lendeborg	Davis	L, 82-85
Dec. 9	Arkansas State	Gaines	Toney	Vasquez	Coleman	Davis	L, 68-87
Dec. 13	Alabama A&M	Gaines	Toney	Johnson	Lendeborg	Davis	W, 93-82
Dec. 17	Montevallo	Gaines	Toney	Johnson	Lendeborg	Davis	W, 92-56
Dec. 22	Drake	Gaines	Toney	Johnson	Lendeborg	Davis	W, 79-78 OT
Dec. 29	UNC Asheville	Gaines	Toney	Johnson	Lendeborg	Davis	W, 90-85
Jan. 2	UTSA	Gaines	Toney	Johnson	Lendeborg	Davis	W, 78-76
Jan. 7	South Florida	Gaines	Toney	Johnson	Lendeborg	Davis	W, 75-71
Jan. 14	Florida Atlantic	Gaines	Toney	Johnson	Lendeborg	Davis	L, 73-86
Jan. 17	Tulane	Gaines	Johnson	Vasquez	Lendeborg	Davis	W, 83-69
Jan. 20	East Carolina	Gaines	Johnson	Vasquez	Lendeborg	Davis	W, 69-61
Jan. 23	Charlotte	Gaines	Johnson	Vasquez	Lendeborg	Davis	L, 70-76
Jan. 28	Memphis	Gaines	Johnson	Vasquez	Lendeborg	Davis	W, 97-88
Jan. 31	North Texas	Johnson	Toney	Vasquez	Lendeborg	Davis	W, 82-79
Feb. 4	SMU	Gaines	Johnson	Vasquez	Lendeborg	Davis	L, 69-72
Feb. 8	Florida Atlantic	Gaines	Johnson	Vasquez	Lendeborg	Davis	W, 76-73
Feb. 11	Tulsa	Johnson	Toney	Vasquez	Lendeborg	Davis	W, 70-63
Feb. 18	North Texas	Gaines	Johnson	Vasquez	Lendeborg	Davis	W, 71-62
Feb. 21	Rice	Gaines	Johnson	Vasquez	Lendeborg	Davis	L, 71-94
Feb. 25	Tulane	Gaines	Johnson	Vasquez	Lendeborg	Davis	W, 78-67
Feb. 28	Wichita State	Gaines	Johnson	Vasquez	Lendeborg	Davis	L, 74-66
	Memphis	Gaines	Johnson	Vasquez	Lendeborg	Davis	L, 87-106
March 7	•	Gaines	Toney	Vasquez	Lendeborg	Davis	W, 100-72
March 10		Gaines	Johnson	Vasquez	Lendeborg	Davis	W, 74-70
	5 Wichita State	Gaines	Johnson	Vasquez	Coleman	Lendeborg	W, 72-60
	6 South Florida	Gaines	Ortiz	Johnson	Coleman	Lendeborg	W, 93-83
March 17	7 Temple	Gaines	Johnson	Vasquez	Coleman	Lendeborg	W, 85-69



INDIVIDUAL GAME-BY-GAME LEADERS

DATE	OPPONENT	POINTS	REBOUNDS	ASSISTS	STEALS
Nov. 6	Bradley	J. Davis (20)	J. Davis (15)	Lendeborg & Gaines (2)	J. Davis (4)
Nov. 10	Clemson	E. Gaines (18)	Davis & Shaver (6)	Johnson & Gaines (3)	E. Gaines (4)
Nov. 12	Maryland	E. Gaines (20)	J. Davis (7)	E. Gaines (3)	E. Gaines (4)
Nov. 16	Alcorn State	A. Vasquez (25)	J. Davis (9)	Three Players (2)	J. Davis (4)
Nov. 21	Middle Tennessee	J. Davis (21)	Y. Lendeborg (12)	A. Vasquez (3)	E. Gaines (2)
Nov. 25	Furman	Y. Lendeborg (19)	Y. Lendeborg (10)	E. Gaines (6)	Gaines & Lendeborg (2)
Nov. 28	McNeese State	D. Ortiz (20)	J. Davis (11)	E. Gaines (3)	Five Players (1)
Dec. 1	Southern Miss	A. Vasquez (26)	Y. Lendeborg (7)	E. Gaines (6)	E. Gaines (3)
Dec. 9	Arkansas State	Y. Lendeborg (17)	Y. Lendeborg (10)	Gaines & Lendeborg (5)	E. Gaines (3)
Dec. 13	Alabama A&M	Y. Lendeborg (16)	Y. Lendeborg (16)	E. Gaines (8)	Y. Lendeborg (4)
Dec. 17	Montevallo	J. Davis (22)	C. Coleman (8)	E. Gaines (10)*	E. Gaines (7)*
Dec. 22	Drake	J. Davis (15)	Y. Lendeborg (8)	E. Gaines (9)	J. Davis (4)
Dec. 29	UNC Asheville	Y. Lendeborg (24)	Y. Lendeborg (15)	E. Gaines (7)	E. Gaines (3)
Jan. 2	UTSA	Y. Lendeborg (23)	Y. Lendeborg (15)	E. Gaines (6)	E. Gaines (3)
Jan. 7	South Florida	Y. Lendeborg (23)	Y. Lendeborg (15)	E. Johnson (3)	Five Players (1)
Jan. 14	Florida Atlantic	Gaines & Johnson (13)	J. Davis (7)	Y. Lendeborg (4)	Y. Lendeborg (2)
Jan. 17	Tulane	A. Vasquez (28)	Y. Lendeborg (18)	E. Johnson (6)	Johnson & Ortiz (2)
Jan. 20	East Carolina	E. Gaines (17)	J. Davis (9)	E. Gaines (8)	C. Coleman (3)
Jan. 23	Charlotte	A. Vasquez (13)	Davis & Lendeborg (5)	E. Gaines (6)	E. Gaines (2)
Jan. 28	Memphis	Y. Lendeborg (23)	Y. Lendeborg (16)	Gaines & Lendeborg (4)	E. Gaines (4)
Jan. 31	North Texas	E. Johnson (18)	Y. Lendeborg (10)	E. Gaines (5)	Gaines & Vasquez (3)
Feb. 4	SMU	E. Johnson (20)	Y. Lendeborg (13)	E. Gaines (10)*	A. Vasquez (2)
Feb. 8	Florida Atlantic	Y. Lendeborg (17)	Y. Lendeborg (21)*	E. Gaines (8)	Y. Lendeborg (2)
Feb. 11	Tulsa	Gaines & Lendeborg (17)	Davis & Lendeborg (11)	E. Gaines (7)	Lendeborg & Toney (2)
Feb. 18	North Texas	Y. Lendeborg (26)	Lendeborg & Toney (8)	E. Gaines (4)	E. Gaines (2)
Feb. 21	Rice	Y. Lendeborg (16)	Y. Lendeborg (11)	E. Gaines (5)	J. Davis (2)
Feb. 25	Tulane	Y. Lendeborg (26)	Y. Lendeborg (12)	Gaines & Johnson (5)	Davis & Toney (2)
Feb. 28	Wichita State	A. Vasquez (22)	Y. Lendeborg (15)	E. Gaines (5)	Gaines & Ortiz (2)
March 3	Memphis	A. Vasquez (18)	Y. Lendeborg (8)	E. Gaines (8)	Gaines & Ortiz (2)
March 7	Temple	Lendeborg & Coleman (19)	Y. Lendeborg (14)	E. Gaines (10)*	Gaines & Vasquez (2)
March 10	O SMU	E. Gaines (22)	Y. Lendeborg (12)	E. Gaines (3)	E. Gaines (6)
March 15	5 Wichita State	Y. Lendeborg (18)	Y. Lendeborg (14)	E. Gaines (7)	E. Gaines (5)
March 16	6 South Florida	E. Johnson (21)	Y. Lendeborg (11)	E. Gaines (5)	Gaines & Lendeborg (2)
		A. Vasquez (29)*	Y. Lendeborg (16)	E. Gaines (9)	E. Gaines (5)

*Denotes an individual team-high for the season



2023-24 UAB MEN'S BASKETBALL CAREER HIGHS

#22 Barry Dunning Jr.

29 vs. Temple (3/17/24)	PTS:	6 at Alabama A&M (12/13/23)
7 vs. Wichita State (2/28/24)	REB:	4 vs. Alcorn State (11/16/23)
4 vs. St. Joseph's (3/4/20)	AST:	1 (2x) last vs. Clemson (11/10/23)
3 (2x) last at North Texas (1/31/24)	STL:_	1 (2x) last vs. Clemson (11/10/23)
_1 (12x) last vs. South Florida (3/16/24)	BLK:	1 at Florida Atlantic (1/14/24)
11 vs. Temple (3/17/24)	FGM:	3 at Alabama A&M (12/13/23)
5 (3x) last vs. Temple (3/17/24)	3PM:	1 vs. Clemson (11/10/23)
8 vs. Maryland (11/12/23)	FTM:	3 vs. Montevallo (12/17/23)
37 vs. Temple (3/17/24)	MIN:	19 vs. Clemson (11/10/23)

#2 Daniel Ortiz

#O Javian Davis

PTS:

REB:

AST: STL:

BLK:

FGM:

3PM:

FTM:

MIN:

PTS:	32 vs. North Florida (1/28/23)	PTS
REB:	11 vs. Austin Peay (2/9/23)	REB
AST:	6 at Virgin Islands (11/13/21)	AST
STL:	4 (2x) last vs. Montevallo (12/17/23)	STL:
BLK:	2 (3x) last vs. Queens (NC) (1/14/23)	BLK
FGM:	12 vs. FGCU (3/1/22)	FGN
3PM:	10 vs. North Florida (1/28/23)	3PN
FTM:	7 (2x) last vs. McNeese State (11/28/23)	FTM
MIN:	40 (4x) last at Eastern Ky. (2/18/23)	MIN

22 vs. Montevallo (12/17/23) PTS:

3 (4x) last at Charlotte (1/23/24) AST:

9 vs. Montevallo (12/17/23)

11 vs. South Carolina (2/29/20) |FTM:

41 vs. Drake (12/22/23) MIN:

1 (5x) last vs. Richmond (3/25/21) 3PM:

3 (3x) last vs. North Texas (2/18/24)

4 (3x) last vs. Drake (12/22/23) STL:_

15 vs. Bradley (11/6/23) REB:

BLK:

FGM:

#3 Yaxel Lendeborg

PTS:	26 (2x) last at Tulane (2/25/24)	PT
REB:	21 vs. Florida Atlantic (2/8/24)	RE
AST:	5 at Arkansas State (12/9/23)	AS
STL:	4 at Alabama A&M (12/13/23)	ST
BLK:	7 at UTSA (1/2/24)	BL
FGM:	10 at Tulane (2/25/24)	FG
3PM:	5 at UTSA (1/2/24)	3P
FTM:	11 vs. South Florida (1/7/24)	FT
MIN:	45 vs. Florida Atlantic (2/8/24)	M]

#4 Eric Gaines

PTS:	22 (2x) last vs. SMU (3/10/24)	F
REB:	8 (2x) last vs. Tulane (1/17/24)	F
AST:	10 (5x) last at Temple (3/7/24)	ŀ
STL:	7 vs. Montevallo (12/17/23)	g
BLK:	3 (4x) last vs. Temple (3/18/24)	E
FGM:	8 vs. Maryland (11/12/23)	F
3PM:	4 at Louisiana Tech (1/14/23)	3
FTM:		F
MIN:	45 vs. UTEP (12/29/22)	Ν

#5 James White

PTS:	14 at Missouri (3/4/23)	PTS:
REB:	10 vs. South Carolina (3/8/23)	REB:
AST:	3 (4x) last vs. LSU (2/25/23)	AST:
STL:	2 vs. Alcorn State (11/16/23)	STL:
BLK:	_1 (4x) last vs. Oklahoma State (1/28/23)	BLK:
FGM:	7 at Missouri (3/4/23)	FGM:
3PM:	2 at Auburn (2/22/23)	3PM:
FTM:	4 vs. Alcorn State (11/7/22)	FTM:
MIN:	32 at Missouri (3/4/23)	MIN:
		1

#11 KJ Satterfield

#10 Alejandro Vasquez

PTS:	3 vs. Montevallo (12/17/23)
REB:	1 vs. Montevallo (12/17/23)
AST:	
STL:	
BLK:	
FGM:	_
3PM:	1 vs. Montevallo (12/17/23)
FTM:	-
MIN:	5 vs. Montevallo (12/17/23)

#12 Tony Toney

PTS:	23 vs. Rust (2/22/21)
REB:	8 vs. North Texas (2/18/24)
AST:	<u>5 vs. Rhodes (11/26/22)</u>
STL:	4 vs. Rhodes (11/14/21)
BLK:	1 (6x) last vs. MTSU (11/21/23)
FGM:	6 vs. Rhodes (11/26/22)
3PM:	3 at Arkansas State (12/9/23)
FTM:	<u>5 vs. Bradley (11/6/23)</u>
MIN:	29 (2x) last vs. Drake (11/6/23)

#13 Christian Coleman

PTS:	19 at Temple (3/7/24)	F
REB:	10 vs. SMU (3/10/24)	F
AST:	2 (4x) last vs. Temple (3/17/24)	ŀ
STL:	3 vs. East Carolina (1/20/24)	ç
BLK:	4 vs. Maryland (11/12/23)	E
FGM:	7 (3x) last vs. Temple (3/17/24)	F
3PM:		ŝ
FTM:	7 at Temple (3/7/24)	F
MIN:	29 (2x) last vs. Maryland (11/12/23)	I

#21 Jon Coleman

PTS:	5 vs. Millsaps (12/12/21)
REB:	1 (4x) last vs. Montevallo (12/17/23)
AST:	1 (4x) last vs. Montevallo (12/17/23)
STL:	-
BLK:	-
FGM:	2 vs. Millsaps (12/12/21)
3PM:	1 vs. Millsaps (12/12/21)
FTM:	2 vs. Rust (2/22/21)
MIN:	4 (2x) last vs. Rust (2/22/21)

#23 Seth Sigmon

	PTS:_ REB:	2 vs. Rhodes (11/26) 2 vs. Rhodes (11/26)
	AST:	
	STL:_	
	BLK:_	
	FGM:	
3)	3PM:	
	FTM:	
3)	MIN:	8 vs. North Dakota State (11/7/22)
	1	

#24 Efrem "Butta" Johnson

[]	PTS:_	21 vs. South Florida (3/16/24)
ł)	REB:_	8 vs. UTEP (12/29/22)
<u>)</u>	AST:_	6 vs. Tulane (1/17/24)
[]	STL:_	4 vs. Temple (3/18/24)
3)	BLK:_	2 vs. Florida Atlantic (2/8/24)
<u>)</u>	FGM:	8 at SMU (2/4/24)
3)	3PM:	4 (2x) last at Alabama A&M (12/13/23)
3)	FTM:	8 vs. South Florida (3/16/24)
3)	MIN:	40 at North Texas (1/31/24)

#25 Will Shaver

4)	PTS:	6 vs. Montevallo (12/17/23)
4)	REB:	6 vs. Clemson (11/10/23)
4)	AST:	1 vs. The Citadel (12/13/22)
4)	STL:	1 vs. Montevallo (12/17/23)
3)	BLK:	1 (3x) last at Memphis (3/3/24)
4)	FGM:	3 vs. Montevallo (12/17/23)
	3PM:	-
4)	3PM: FTM:	2 (2x) last at Tulsa (2/11/24)
	MIN:	14 vs. Clemson (11/10/23)

#30 Ryan Donohoo

1715:	
REB:	1 vs. Rhodes (11/26/22)
AST:	1 (2x) last vs. Montevallo (12/17/23)
STL:	
BLK:	
FGM:	
3PM:	
FTM:	
MIN:	3 vs. Rhodes (11/26/22)



2023-24 UAB MEN'S BASKETBALL SEASON HIGHS

#10 Alejandro Vasquez 29 vs. Temple (3/17/2

23)
23)
23)
23)
24)
23)
23)
23)
23)

#2 Daniel Ortiz

#O Javian Davis

PTS:

REB:

AST: STL:

BLK:

FGM:

3PM:

FTM:

MIN:

PTS:	20 vs. McNeese State (11/28/23)	PTS
REB:	4 (2x) last vs. Tulane (1/17/24)	REB
AST:	3 (3x) last vs. Wichita State (3/15/24)	AST:
STL:	4 vs. Montevallo (12/17/23)	STL:
BLK:	1 (2x) last vs. Drake (12/22/23)	BLK:
FGM:	6 vs. Montevallo (12/17/23)	FGM
3PM:	4 (2x) last vs. Wichita State (3/15/24)	3PN
FTM:	7 vs. McNeese State (11/28/23)	FTM
MIN:	30 vs. McNeese State (11/28/23)	MIN

22 vs. Montevallo (12/17/23) PTS:

9 vs. Montevallo (12/17/23) FGM:

41 vs. Drake (12/22/23) MIN:

3 (2x) last at Charlotte (1/23/24) AST:

3 vs. North Texas (2/18/24)

10 vs. UNC Asheville (12/29/23)

4 (3x) last vs. Drake (12/22/23) STL:_

15 vs. Bradley (11/6/23) REB:

BLK:

3PM:

FTM:

#3 Yaxel Lendeborg

PTS:	26 (2x) last at Tulane (2/25/24)	F
REB:	21 vs. Florida Atlantic (2/8/24)	F
AST:	5 at Arkansas State (12/9/23)	ŀ
STL:	4 at Alabama A&M (12/13/23)	g
BLK:	7 at UTSA (1/2/24)	E
FGM:	10 at Tulane (2/25/24)	F
3PM:	5 at UTSA (1/2/24)	3
FTM:	11 vs. South Florida (1/7/24)	F
MIN:	45 vs. Florida Atlantic (2/8/24)	N

#4 Eric Gaines

PTS:	22 vs. SMU (3/10/24)	P
REB:	8 vs. Tulane (1/17/24)	R
AST:	10 (3x) last at Temple (3/7/24)	A
STL:	7 vs. Montevallo (12/17/23)	S
BLK:	2 (4x) last vs. Wichita State (3/15/24)	B
FGM:		F
3PM:	3 (7x) last vs. SMU (3/10/24)	3
FTM:	9 vs. UNC Asheville (12/29/23)	F
MIN:	40 (2x) last vs. East Carolina (1/20/24)	N

#5 James White

PTS:	9 vs. Alcorn State (11/16/23)	F
REB:	5 vs. Alcorn State (11/16/23)	F
AST:	2 vs. Alcorn State (11/16/23)	A
STL:	2 vs. Alcorn State (11/16/23)	9
BLK:		E
FGM:	4 vs. Alcorn State (11/16/23)	F
3PM:		3
FTM:	2 vs. MTSU (11/21/23)	F
MIN:	18 vs. Alcorn State (11/16/23)	N
		1

#11 KJ Satterfield

PTS:	3 vs. Montevallo (12/17/23)	F
REB:	1 vs. Montevallo (12/17/23)	F
AST:		ŀ
GTL:		ç
BLK:	-	E
FGM:	-	F
3PM:	1 vs. Montevallo (12/17/23)	3
TM:	-	F
MIN:	5 vs. Montevallo (12/17/23)	

#12 Tony Toney

PTS	10 at Arkansas State (12/9/23)
REB	:8 vs. North Texas (2/18/24)
AST:	4 vs. Montevallo (12/17/23)
STL:	2 (4x) last at Tulane (2/25/24)
BLK	1 at MTSU (11/21/23)
FGN	4 vs. Furman (11/25/23)
3PN	1: 3 at Arkansas State (12/9/23)
FTM	: 5 vs. Bradley (11/6/23)
MIN	1:29 vs. Bradley (11/6/23)

#13 Christian Coleman

PTS:	19 at Temple (3/7/24)	
REB:	10 vs. SMU (3/10/24)	I
AST:	2 (4x) last vs. Temple (3/17/24)	ł
STL:	3 vs. East Carolina (1/20/24)	ļ
BLK:	4 vs. Maryland (11/12/23)	
FGM:	7 (3x) last vs. Temple (3/17/24)	
3PM:		1
FTM:	7 at Temple (3/7/24)	
MIN:	29 (2x) last vs. Maryland (11/12/23)	

#21 Jon Co	oleman
PTS:	-
REB:	1 vs. Montevallo (12/17/23)
AST:	1 vs. Montevallo (12/17/23)
STL:	-
BLK:	
FGM:	
3PM:	
FTM:	
MIN:	3 vs. Montevallo (12/17/23)

#23 Seth Siamon

	J	
3)	PTS:	
3)	REB:	
	AST:	
	STL:	
	BLK:	
	FGM:	
3)	3PM:	
	FTM:	
3)	MIN:	-

#24 Efrem "Butta" Johnson

]	PTS:_	21 vs. South Florida (3/16/24)
]	REB:	5 (3x) last at Tulane (2/25/24)
]	AST:	6 vs. Tulane (1/17/24)
]	STL:	4 vs. Temple (3/18/24)
]	BLK:	2 vs. Florida Atlantic (2/8/24)
]	FGM:_	8 at SMU (2/4/24)
]	3PM:_	4 (2x) last at Alabama A&M (12/13/23)
]	FTM:_	6 vs. North Texas (2/18/24)
]	MIN:_	40 at North Texas (1/31/24)

#25 Will Shaver

4)	PTS:_	6 vs. Montevallo (12/17/23)
4)	REB:	6 vs. Clemson (11/10/23)
4)	AST:	_
4)	STL:	1 vs. Montevallo (12/17/23)
3)	BLK:	1 (3x) last at Memphis (3/3/24)
4)	FGM:	3 vs. Montevallo (12/17/23)
	3PM:	
4)	3PM: FTM:_	2 at Tulsa (2/11/24)
3)	MIN:	14 vs. Clemson (11/10/23)

#30 Ryan Donohoo PTS:

	FIJ	
}]	REB:	
}]	AST:	1 vs. Montevallo (12/17/23)
	STL:	
-	BLK:	
	FGM:	
-	3PM:	
-	FTM:	
}]	MIN:	2 vs. Montevallo (12/17/23)



When UAB scores	
<u>30-39</u>	0-0
40-49	0-0
50-59	1-0
60-69	2-4
<u>70-79</u>	<u>9-5</u>
80-89	4-2
90+	7-0

When Opponent scores	
<u>25-39</u>	0-0
40-49	0-0
<u>50-59</u>	2-0
<u>60-69</u>	8-0
<u>70-79</u>	8-5
<u>80-89</u>	5-4
90+	0-2

THE LAST TIME UAB

When UAB shoots

When UAB shoots		When Opponent shoots	
<u>.200299</u>	0-1	<u>.150299</u>	0-0
<u>.300399</u>	3-3	<u>.300399</u>	8-0
.400499	13-5	.400499	14-6
.500599	6-2	.500599	1-4
.600699	1-0	.600699	0-1
<u>.700+</u>	0-0	.700+	0-0

REBOUNDS

When UAB out-rebounds its opponent	15-5
When opponent out-rebounds UAB	6-5
When rebounds are equal	2-1

TURNOVERS

When UAB has more turnovers	7-7
When opponent has more turnovers	13-3
When turnovers are equal	3-1

LEADS

When UAB leads after the 1st half	12-4
When opponent leads after the 1st half	9-6
When tied after the 1st half	2-1
In Overtime	3-1

RECORD BY MONTH

Games in November	4-3
Games in December	4-2
Games in January	6-2
Games in February	4-3
Games in March	5-1

AGAINST CONFERENCES

MVC	1-1
ACC	0-1
Big Ten	1-0
SWAC	2-0
C-USA	1-0
SoCon	1-0
Southland	0-1
Sun Belt	0-2
<u>Gulf South</u>	1-0
Big South	1-0
AAC	15-6

THE LAST TIME UAB		
Scored 100+ points at home	110 vs. Rhodes	11/26/22
Scored 100+ points on the road	100 at Temple	3/7/24
Scored 100+ points at a neutral site	102 vs. Middle Tennessee	3/11/22
Scored 100+ points and lost	N/A	
Scored 110+ points	110 vs. Rhodes	11/26/22
Scored 50 points or less	44 at Charlotte	1/2/20
Scored 40 points or less	37 at UTEP	2/8/06
Scored 50 points or less and won	47-28 at SMU	2/15/12
Held opponent to 50 points or less	29 vs. Millsaps	12/12/21
Held opponent to 30 points or less	29 vs. Millsaps	12/12/21
Held opponent to 10 points or less in a half	9 vs. Millsaps (First Half)	12/12/21
Won an overtime game	76-73 vs. No. 20 Florida Atlantic	2/8/24
Lost an overtime game	71-73 vs. Bradley	11/6/23
Won a double overtime game	93-91 at Charlotte	3/4/23
Lost a double overtime game	79-82 at North Texas	2/9/23
Played a triple overtime game	W, 102-98 vs. Middle Tennessee	3/11/22
Played a quadruple overtime game		12/22/79
Made 10+ 3-pointers	10 at Temple	3/7/24
Made 12+ 3-pointers	13 vs. Middle Tennessee	2/11/23
Made 15+ 3-pointers	15 vs. Southern Miss	2/2/09
Allowed 10+ 3-pointers	11 by Rice	2/21/24
Allowed 15+ 3-pointers	15 by Middle Tennessee	2/5/22
Had 20+ rebound margin	22 at Temple	<u>3/7/24</u>
Had 25+ rebound margin	26 vs. Rust College	2/22/21
Had 50+ rebounds	50 vs. Rice	
Had 60+ rebounds	62 vs. New Mexico	<u>2/23/23</u> 11/21/13
-	vs. SMU (Coleman & Lendeborg)	
Had two players with 10+ rebounds		3/10/24
Had three players with 10+ rebounds	N/A N/A CMUL (Colomon & Londoborn)	2/10/2/1
Had two players record a double-double		3/10/24
Attempted 30+ free throws	30 vs. South Florida	3/16/24
Attempted 40+ free throws	41 vs. South Florida	1/7/24
Attempted 50+ free throws	54 vs. Charlotte	2/25/91
Made 25+ free throws	27 vs. SMU	3/10/24
Made 25+ free throws Made 30+ free throws	27 vs. SMU 30 vs. South Florida	<u>3/10/24</u> 1/7/24
Made 25+ free throws Made 30+ free throws Made 35+ free throws	27 vs. SMU 30 vs. South Florida 35 vs. Southern Miss	3/10/24 <u>1/7/24</u> 2/7/15
Made 25+ free throws Made 30+ free throws Made 35+ free throws Shot 90% or better from FT line	27 vs. SMU 30 vs. South Florida 35 vs. Southern Miss 94.4%, 34-36 vs. UNC Asheville	3/10/24 1/7/24 2/7/15 12/29/23
Made 25+ free throws Made 30+ free throws Made 35+ free throws Shot 90% or better from FT line Had 20+ assists	27 vs. SMU 30 vs. South Florida 35 vs. Southern Miss 94.4%, 34-36 vs. UNC Asheville 22 at Temple	3/10/24 1/7/24 2/7/15 12/29/23 3/8/24
Made 25+ free throws Made 30+ free throws Made 35+ free throws Shot 90% or better from FT line Had 20+ assists Had 25+ assists	27 vs. SMU 30 vs. South Florida 35 vs. Southern Miss 94.4%, 34-36 vs. UNC Asheville 22 at Temple 27 vs. Rhodes	3/10/24 1/7/24 2/7/15 12/29/23 3/8/24 11/26/22
Made 25+ free throws Made 30+ free throws Made 35+ free throws Shot 90% or better from FT line Had 20+ assists Had 25+ assists Had 30+ assists	27 vs. SMU 30 vs. South Florida 35 vs. Southern Miss 94.4%, 34-36 vs. UNC Asheville 22 at Temple 27 vs. Rhodes 31 vs. UTSA	3/10/24 1/7/24 2/7/15 12/29/23 3/8/24 11/26/22 1/7/16
Made 25+ free throws Made 30+ free throws Made 35+ free throws Shot 90% or better from FT line Had 20+ assists Had 20+ assists Had 30+ assists Had 20+ assists Had 20+ assists Had 20+ assists Had 20+ assists	27 vs. SMU 30 vs. South Florida 35 vs. Southern Miss 94.4%, 34-36 vs. UNC Asheville 22 at Temple 27 vs. Rhodes 31 vs. UTSA 27 vs. Jackson State	3/10/24 1/7/24 2/7/15 12/29/23 3/8/24 11/26/22 1/7/16 11/23/14
Made 25+ free throws Made 30+ free throws Made 35+ free throws Shot 90% or better from FT line Had 20+ assists Had 25+ assists Had 30+ assists Had 25+ turnovers Forced 20+ turnovers	27 vs. SMU 30 vs. South Florida 35 vs. Southern Miss 94.4%, 34-36 vs. UNC Asheville 22 at Temple 27 vs. Rhodes 31 vs. UTSA 27 vs. Jackson State 22 vs. Memphis	3/10/24 1/7/24 2/7/15 12/29/23 3/8/24 11/26/22 1/7/16 11/23/14 1/28/24
Made 25+ free throws Made 30+ free throws Made 35+ free throws Shot 90% or better from FT line Had 20+ assists Had 20+ assists Had 30+ assists Had 20+ assists Had 20+ assists Had 20+ assists Had 20+ assists	27 vs. SMU 30 vs. South Florida 35 vs. Southern Miss 94.4%, 34-36 vs. UNC Asheville 22 at Temple 27 vs. Rhodes 31 vs. UTSA 27 vs. Jackson State 22 vs. Memphis 25 vs. UTEP	3/10/24 1/7/24 2/7/15 12/29/23 3/8/24 11/26/22 1/7/16 11/23/14
Made 25+ free throws Made 30+ free throws Made 35+ free throws Shot 90% or better from FT line Had 20+ assists Had 20+ assists Had 30+ assists Had 25+ turnovers Forced 20+ turnovers Forced 20+ turnovers Forced 30+ turnovers	27 vs. SMU 30 vs. South Florida 35 vs. Southern Miss 94.4%, 34-36 vs. UNC Asheville 22 at Temple 27 vs. Rhodes 31 vs. UTSA 27 vs. Jackson State 22 vs. Memphis 25 vs. UTEP 31 vs. Millsaps	3/10/24 1/7/24 2/7/15 12/29/23 3/8/24 11/26/22 1/7/16 11/23/14 1/28/24 12/29/22 12/12/21
Made 25+ free throws Made 30+ free throws Made 35+ free throws Shot 90% or better from FT line Had 20+ assists Had 25+ assists Had 30+ assists Had 25+ turnovers Forced 20+ turnovers Forced 20+ turnovers Forced 30+ turnovers Forced 30+ turnovers Forced 30+ turnovers	27 vs. SMU 30 vs. South Florida 35 vs. Southern Miss 94.4%, 34-36 vs. UNC Asheville 22 at Temple 27 vs. Rhodes 31 vs. UTSA 27 vs. Jackson State 22 vs. Memphis 25 vs. UTEP 31 vs. Millsaps 31 T0/29 PA vs. Millsaps	3/10/24 1/7/24 2/7/15 12/29/23 3/8/24 11/26/22 1/7/16 11/23/14 1/28/24 12/29/22 12/12/21 12/12/21
Made 25+ free throws Made 30+ free throws Made 35+ free throws Shot 90% or better from FT line Had 20+ assists Had 20+ assists Had 30+ assists Had 30+ assists Had 25+ turnovers Forced 20+ turnovers Forced 20+ turnovers Forced 30+ turnovers Forced 30+ turnovers Forced 30+ turnovers Forced 10+ turnovers Forced 30+ turnovers Forced more turnovers Forced 30+ turnovers Hord 30+ turnovers Hord 30+ turnovers	27 vs. SMU 30 vs. South Florida 35 vs. Southern Miss 94.4%, 34-36 vs. UNC Asheville 22 at Temple 27 vs. Rhodes 31 vs. UTSA 27 vs. Jackson State 22 vs. Memphis 25 vs. UTEP 31 vs. Millsaps 31 T0/29 PA vs. Millsaps 15 vs. Presbyterian	3/10/24 1/7/24 2/7/15 12/29/23 3/8/24 11/26/22 1/7/16 11/23/14 1/28/24 12/29/22 12/12/21
Made 25+ free throws Made 30+ free throws Made 35+ free throws Shot 90% or better from FT line Had 20+ assists Had 25+ assists Had 30+ assists Had 25+ turnovers Forced 20+ turnovers Forced 20+ turnovers Forced 30+ turnovers Forced 30+ turnovers Forced 30+ turnovers	27 vs. SMU 30 vs. South Florida 35 vs. Southern Miss 94.4%, 34-36 vs. UNC Asheville 22 at Temple 27 vs. Rhodes 31 vs. UTSA 27 vs. Jackson State 22 vs. Memphis 25 vs. UTEP 31 vs. Millsaps 31 T0/29 PA vs. Millsaps	3/10/24 1/7/24 2/7/15 12/29/23 3/8/24 11/26/22 1/7/16 11/23/14 1/28/24 12/29/22 12/12/21 12/12/21
Made 25+ free throws Made 30+ free throws Made 35+ free throws Shot 90% or better from FT line Had 20+ assists Had 20+ assists Had 30+ assists Had 30+ assists Had 25+ turnovers Forced 20+ turnovers Forced 20+ turnovers Forced 30+ turnovers Forced 30+ turnovers Forced 30+ turnovers Forced 10+ turnovers Forced 30+ turnovers Forced more turnovers Forced 30+ turnovers Hord 30+ turnovers Hord 30+ turnovers	27 vs. SMU 30 vs. South Florida 35 vs. Southern Miss 94.4%, 34-36 vs. UNC Asheville 22 at Temple 27 vs. Rhodes 31 vs. UTSA 27 vs. Jackson State 22 vs. Memphis 25 vs. UTEP 31 vs. Millsaps 31 T0/29 PA vs. Millsaps 15 vs. Presbyterian	3/10/24 1/7/24 2/7/15 12/29/23 3/8/24 11/26/22 1/7/16 11/23/14 1/28/24 12/29/22 12/12/21 12/12/21 11/16/22
Made 25+ free throws Made 30+ free throws Made 35+ free throws Shot 90% or better from FT line Had 20+ assists Had 20+ assists Had 30+ assists Had 30+ assists Had 25+ turnovers Forced 20+ turnovers Forced 20+ turnovers Forced 30+ turnovers Forced 30+ turnovers Forced 30+ turnovers Had 15+ steals Had 20+ steals	27 vs. SMU 30 vs. South Florida 35 vs. Southern Miss 94.4%, 34-36 vs. UNC Asheville 22 at Temple 27 vs. Rhodes 31 vs. UTSA 27 vs. Jackson State 22 vs. Memphis 25 vs. UTEP 31 vs. Millsaps 31 T0/29 PA vs. Millsaps 15 vs. Presbyterian 23 vs. Rhodes College	3/10/24 1/7/24 2/7/15 12/29/23 3/8/24 11/26/22 1/7/16 11/23/14 1/28/24 12/29/22 12/12/21 12/12/21 11/16/22 11/14/21
Made 25+ free throws Made 30+ free throws Made 35+ free throws Shot 90% or better from FT line Had 20+ assists Had 20+ assists Had 30+ assists Had 30+ assists Had 25+ turnovers Forced 20+ turnovers Forced 20+ turnovers Forced 30+ turnovers Had 20+ steals Had 20+ steals Bloc	27 vs. SMU 30 vs. South Florida 35 vs. Southern Miss 94.4%, 34-36 vs. UNC Asheville 22 at Temple 27 vs. Rhodes 31 vs. UTSA 27 vs. Jackson State 22 vs. Memphis 25 vs. UTEP 31 vs. Millsaps 31 T0/29 PA vs. Millsaps 15 vs. Presbyterian 23 vs. Rhodes College 5 vs. Temple	3/10/24 1/7/24 2/7/15 12/29/23 3/8/24 11/26/22 1/7/16 11/23/14 1/28/24 12/29/22 12/12/21 12/12/21 11/16/22 11/14/21 3/17/24
Made 25+ free throws Made 30+ free throws Made 35+ free throws Shot 90% or better from FT line Had 20+ assists Had 25+ assists Had 25+ assists Had 30+ assists Had 30+ assists Had 25+ turnovers Forced 20+ turnovers Forced 20+ turnovers Forced 30+ turnovers Forced 30+ turnovers Forced 30+ turnovers Had 15+ steals Had 20+ steals Blocked 5+ shots Blocked 10+ shots	27 vs. SMU 30 vs. South Florida 35 vs. Southern Miss 94.4%, 34-36 vs. UNC Asheville 22 at Temple 27 vs. Rhodes 31 vs. UTSA 27 vs. Jackson State 22 vs. Memphis 25 vs. UTEP 31 vs. Millsaps 31 T0/29 PA vs. Millsaps 15 vs. Presbyterian 23 vs. Rhodes College 5 vs. Temple 10 vs. Presbyterian	3/10/24 1/7/24 2/7/15 12/29/23 3/8/24 11/26/22 1/7/16 11/23/14 1/28/24 12/29/22 12/12/21 12/12/21 12/12/21 11/16/22 11/14/21 3/17/24 11/16/22
Made 25+ free throws Made 30+ free throws Made 35+ free throws Shot 90% or better from FT line Had 20+ assists Had 25+ assists Had 25+ assists Had 25+ assists Had 30+ assists Had 25+ turnovers Forced 20+ turnovers Forced 20+ turnovers Forced 30+ turnovers Forced 30+ turnovers Had 15+ steals Had 20+ steals Blocked 5+ shots Blocked 10+ shots Beat a ranked team	27 vs. SMU 30 vs. South Florida 35 vs. Southern Miss 94.4%, 34-36 vs. UNC Asheville 22 at Temple 27 vs. Rhodes 31 vs. UTSA 27 vs. Jackson State 22 vs. Memphis 25 vs. UTEP 31 vs. Millsaps 31 T0/29 PA vs. Millsaps 15 vs. Presbyterian 23 vs. Rhodes College 5 vs. Temple 10 vs. Presbyterian 76-73 vs. No. 20 Florida Atlantic	3/10/24 1/7/24 2/7/15 12/29/23 3/8/24 11/26/22 1/7/16 11/23/14 1/28/24 12/29/22 12/12/21 12/12/21 11/16/22 11/14/21 3/17/24 11/16/22 2/8/24
Made 25+ free throws Made 30+ free throws Made 35+ free throws Shot 90% or better from FT line Had 20+ assists Had 25+ assists Had 25+ assists Had 30+ assists Had 25+ turnovers Forced 20+ turnovers Forced 20+ turnovers Forced 30+ turnovers Forced 30+ turnovers Forced 30+ turnovers Borced more turnovers than allowed points Had 15+ steals Had 20+ steals Blocked 5+ shots Blocked 10+ shots Beat a ranked team Beat a ranked team on the road	27 vs. SMU 30 vs. South Florida 35 vs. Southern Miss 94.4%, 34-36 vs. UNC Asheville 22 at Temple 27 vs. Rhodes 31 vs. UTSA 27 vs. Jackson State 22 vs. Memphis 25 vs. UTEP 31 vs. Millsaps 31 T0/29 PA vs. Millsaps 31 T0/29 PA vs. Millsaps 15 vs. Presbyterian 23 vs. Rhodes College 5 vs. Temple 10 vs. Presbyterian 76-73 vs. No. 20 Florida Atlantic 65-52 at No. 20 Marquette	3/10/24 1/7/24 2/7/15 12/29/23 3/8/24 11/26/22 1/7/16 11/23/14 1/28/24 12/29/22 12/12/21 12/12/21 11/16/22 11/14/21 3/17/24 11/16/22 2/8/24 1/7/98
Made 25+ free throws Made 30+ free throws Made 35+ free throws Shot 90% or better from FT line Had 20+ assists Had 20+ assists Had 20+ assists Had 30+ assists Had 25+ turnovers Forced 20+ turnovers Forced 20+ turnovers Forced 30+ turnovers Forced 30+ turnovers Forced 30+ turnovers Bocked 30+ steals Blocked 5+ shots Blocked 10+ shots Beat a ranked team Beat a ranked team on the road No opposing player in double figures	27 vs. SMU 30 vs. South Florida 35 vs. Southern Miss 94.4%, 34-36 vs. UNC Asheville 22 at Temple 27 vs. Rhodes 31 vs. UTSA 27 vs. Jackson State 22 vs. Memphis 25 vs. UTEP 31 vs. Millsaps 31 T0/29 PA vs. Millsaps 31 T0/29 PA vs. Millsaps 15 vs. Presbyterian 23 vs. Rhodes College 5 vs. Temple 10 vs. Presbyterian 76-73 vs. No. 20 Florida Atlantic 65-52 at No. 20 Marquette vs. Rhodes	3/10/24 1/7/24 2/7/15 12/29/23 3/8/24 11/26/22 1/7/16 11/23/14 1/28/24 12/29/22 12/12/21 12/12/21 11/16/22 11/14/21 3/17/24 11/16/22 2/8/24 1/7/98 11/26/22
Made 25+ free throws Made 30+ free throws Made 35+ free throws Shot 90% or better from FT line Had 20+ assists Had 20+ assists Had 30+ assists Had 30+ assists Had 25+ turnovers Forced 20+ turnovers Forced 20+ turnovers Forced 30+ turnovers Forced 30+ turnovers Forced 30+ turnovers Bocked 5+ shots Blocked 10+ shots Beat a ranked team Beat a ranked team on the road No opposing player in double figures All five starters in double figures Five players score in double figures	27 vs. SMU 30 vs. South Florida 35 vs. Southern Miss 94.4%, 34-36 vs. UNC Asheville 22 at Temple 27 vs. Rhodes 31 vs. UTSA 27 vs. Jackson State 22 vs. Memphis 25 vs. UTEP 31 vs. Millsaps 31 T0/29 PA vs. Millsaps 15 vs. Presbyterian 23 vs. Rhodes College 5 vs. Temple 10 vs. Presbyterian 76-73 vs. No. 20 Florida Atlantic 65-52 at No. 20 Marquette vs. Rhodes vs. Middle Tennessee	3/10/24 1/7/24 2/7/15 12/29/23 3/8/24 11/26/22 1/7/16 11/23/14 1/28/24 12/29/22 12/12/21 12/12/21 12/12/21 11/16/22 11/16/22 2/8/24 1/7/98 11/26/22 2/2/19
Made 25+ free throws Made 30+ free throws Made 35+ free throws Shot 90% or better from FT line Had 20+ assists Had 20+ assists Had 20+ assists Had 30+ assists Had 25+ turnovers Forced 20+ turnovers Forced 20+ turnovers Forced 30+ turnovers Forced 30+ turnovers Forced 30+ turnovers Bocked 5+ steals Had 20+ steals Blocked 5+ shots Blocked 10+ shots Beat a ranked team Beat a ranked team on the road No opposing player in double figures Five players score in double figures No players score in double figures	27 vs. SMU 30 vs. South Florida 35 vs. Southern Miss 94.4%, 34-36 vs. UNC Asheville 22 at Temple 27 vs. Rhodes 31 vs. UTSA 27 vs. Jackson State 22 vs. Memphis 25 vs. UTEP 31 vs. Millsaps 31 T0/29 PA vs. Millsaps 15 vs. Presbyterian 23 vs. Rhodes College 5 vs. Temple 10 vs. Presbyterian 76-73 vs. No. 20 Florida Atlantic 65-52 at No. 20 Marquette vs. Rhodes vs. Middle Tennessee vs. South Florida	3/10/24 1/7/24 2/7/15 12/29/23 3/8/24 11/26/22 1/7/16 11/23/14 1/28/24 12/29/22 12/12/21 12/12/21 12/12/21 11/16/22 11/14/21 3/17/24 11/16/22 2/8/24 1/7/98 11/26/22 2/2/19 3/16/24
Made 25+ free throws Made 30+ free throws Made 35+ free throws Shot 90% or better from FT line Had 20+ assists Forced 20+ turnovers Forced 30+ turnovers Bocked 5+ shots Blocked 10+ shots Beat a ranked team Beat a ranked team on the road No opposing player in double figures Five players score in double figures No players score in double figures Four players score in 15+ points	27 vs. SMU 30 vs. South Florida 35 vs. Southern Miss 94.4%, 34-36 vs. UNC Asheville 22 at Temple 27 vs. Rhodes 31 vs. UTSA 27 vs. Jackson State 22 vs. Memphis 25 vs. UTEP 31 vs. Millsaps 31 T0/29 PA vs. Millsaps 15 vs. Presbyterian 23 vs. Rhodes College 5 vs. Temple 10 vs. Presbyterian 76-73 vs. No. 20 Florida Atlantic 65-52 at No. 20 Marquette vs. Rhodes vs. Middle Tennessee vs. South Florida N/A vs. South Florida	3/10/24 1/7/24 2/7/15 12/29/23 3/8/24 11/26/22 1/7/16 11/23/14 1/28/24 12/29/22 12/12/21 12/12/21 12/12/21 11/16/22 11/14/21 3/17/24 11/26/22 2/2/19 3/16/24
Made 25+ free throws Made 30+ free throws Made 35+ free throws Shot 90% or better from FT line Had 20+ assists Had 20+ turnovers Forced 20+ turnovers Forced 30+ turnovers Forced 40+ steals Blocked 5+ shots Blocked 10+ shots Beat a ranked team Beat a ranked team on the road No opposing player in double figures Five players score in double figures Four players score in double figures Four players score in 50+ points	27 vs. SMU 30 vs. South Florida 35 vs. Southern Miss 94.4%, 34-36 vs. UNC Asheville 22 at Temple 27 vs. Rhodes 31 vs. UTSA 27 vs. Jackson State 22 vs. Memphis 25 vs. UTEP 31 vs. Millsaps 31 T0/29 PA vs. Millsaps 15 vs. Presbyterian 23 vs. Rhodes College 5 vs. Temple 10 vs. Presbyterian 76-73 vs. No. 20 Florida Atlantic 65-52 at No. 20 Marquette vs. Rhodes vs. Middle Tennessee vs. South Florida N/A vs. South Florida at Charlotte [Walker (41) & Jemison (12]	3/10/24 1/7/24 2/7/15 12/29/23 3/8/24 11/26/22 1/7/16 11/23/14 1/28/24 12/29/22 12/12/21 12/12/21 12/12/21 11/16/22 11/14/21 3/17/24 11/26/22 2/2/19 3/16/24 3/4/23
Made 25+ free throws Made 30+ free throws Made 35+ free throws Shot 90% or better from FT line Had 20+ assists Had 20+ turnovers Forced 20+ turnovers Forced 30+ turnovers Bocked 10+ shots Beat a ranked team Beat a ranked team on the road No opposing player in double figures Five players score in double figures Four players score in double figures No players score in double figures Had two players combine for 50+ points	27 vs. SMU 30 vs. South Florida 35 vs. Southern Miss 94.4%, 34-36 vs. UNC Asheville 22 at Temple 27 vs. Rhodes 31 vs. UTSA 27 vs. Jackson State 22 vs. Memphis 25 vs. UTEP 31 vs. Millsaps 31 T0/29 PA vs. Millsaps 15 vs. Presbyterian 23 vs. Rhodes College 5 vs. Temple 10 vs. Presbyterian 76-73 vs. No. 20 Florida Atlantic 65-52 at No. 20 Marquette vs. Rhodes vs. Rhodes vs. Middle Tennessee vs. South Florida at Charlotte [Walker (41) & Jemison (12)] vs. Middle TN [Walker (40) & Ertel (26)]	3/10/24 1/7/24 2/7/15 12/29/23 3/8/24 11/26/22 1/7/16 11/23/14 1/28/24 12/29/22 12/12/21 12/12/21 12/12/21 11/16/22 11/14/21 3/17/24 11/26/22 2/2/19 3/16/24 3/11/22
Made 25+ free throws Made 30+ free throws Made 35+ free throws Shot 90% or better from FT line Had 20+ assists Had 20+ turnovers Forced 20+ turnovers Forced 30+ turnovers Forced 40+ steals Blocked 5+ shots Blocked 10+ shots Beat a ranked team on the road No opposing player in double figures Five players score in double figures Four players score in double figures No players score in double figures Had two players combine for 50+ points <	27 vs. SMU 30 vs. South Florida 35 vs. Southern Miss 94.4%, 34-36 vs. UNC Asheville 22 at Temple 27 vs. Rhodes 31 vs. UTSA 27 vs. Jackson State 22 vs. Memphis 25 vs. UTEP 31 vs. Millsaps 31 T0/29 PA vs. Millsaps 15 vs. Presbyterian 23 vs. Rhodes College 5 vs. Temple 10 vs. Presbyterian 76-73 vs. No. 20 Florida Atlantic 65-52 at No. 20 Marquette vs. Rhodes vs. Middle Tennessee vs. South Florida at Charlotte [Walker (41) & Jemison (12)] vs. Middle TN [Walker (40) & Ertel (26)] 7 vs. No. 20 Florida Atlantic	3/10/24 1/7/24 2/7/15 12/29/23 3/8/24 11/26/22 1/7/16 11/23/14 1/28/24 12/29/22 12/12/21 12/12/21 12/12/21 11/16/22 2/8/24 1/7/98 11/26/22 2/2/19 3/16/24 3/11/22 2/8/24
Made 25+ free throws Made 30+ free throws Made 35+ free throws Shot 90% or better from FT line Had 20+ assists Had 20+ turnovers Forced 20+ turnovers Forced 30+ turnovers Blocked 5+ shots Blocked 5+ shots Blocked 10+ shots Beat a ranked team Beat a ranked team on the road No opposing player in double figures Five players score in double figures Four players score in double figures Four players score in double figures Had two pla	27 vs. SMU 30 vs. South Florida 35 vs. Southern Miss 94.4%, 34-36 vs. UNC Asheville 22 at Temple 27 vs. Rhodes 31 vs. UTSA 27 vs. Jackson State 22 vs. Memphis 25 vs. UTEP 31 vs. Millsaps 31 T0/29 PA vs. Millsaps 15 vs. Presbyterian 23 vs. Rhodes College 5 vs. Temple 10 vs. Presbyterian 76-73 vs. No. 20 Florida Atlantic 65-52 at No. 20 Marquette vs. Rhodes vs. Middle Tennessee vs. South Florida at Charlotte [Walker (41) & Jemison (12)] vs. Middle TN [Walker (40) & Ertel [26]] 7 vs. No. 20 Florida Atlantic 12 vs. UNC Asheville	3/10/24 1/7/24 2/7/15 12/29/23 3/8/24 11/26/22 1/7/16 11/23/14 1/28/24 12/29/22 12/12/21 12/12/21 12/12/21 11/16/22 11/14/21 3/17/24 11/16/22 2/8/24 1/7/98 11/26/22 2/2/19 3/16/24 3/11/22 2/8/24 12/29/23
Made 25+ free throws Made 30+ free throws Made 35+ free throws Shot 90% or better from FT line Had 20+ assists Had 20+ turnovers Forced 20+ turnovers Forced 30+ turnovers Forced 40+ steals Blocked 5+ shots Blocked 10+ shots Beat a ranked team on the road No opposing player in double figures All five starters in double figures Five players score in double figures No players score in double figures Had two players combine for 50+ points Had two players combine for 60+ points	27 vs. SMU 30 vs. South Florida 35 vs. Southern Miss 94.4%, 34-36 vs. UNC Asheville 22 at Temple 27 vs. Rhodes 31 vs. UTSA 27 vs. Jackson State 22 vs. Memphis 25 vs. UTEP 31 vs. Millsaps 31 T0/29 PA vs. Millsaps 15 vs. Presbyterian 23 vs. Rhodes College 5 vs. Temple 10 vs. Presbyterian 76-73 vs. No. 20 Florida Atlantic 65-52 at No. 20 Marquette vs. Rhodes vs. Middle Tennessee vs. South Florida at Charlotte [Walker (41) & Jemison (12)] vs. Middle TN [Walker (40) & Ertel (26)] 7 vs. No. 20 Florida Atlantic	3/10/24 1/7/24 2/7/15 12/29/23 3/8/24 11/26/22 1/7/16 11/23/14 1/28/24 12/29/22 12/12/21 12/12/21 12/12/21 11/16/22 11/14/21 3/17/24 11/16/22 2/8/24 1/7/98 11/26/22 2/2/19 3/16/24 3/11/22 2/8/24 12/29/23 3/10/24
Made 25+ free throws Made 30+ free throws Made 35+ free throws Shot 90% or better from FT line Had 20+ assists Had 20+ assists Had 20+ assists Had 20+ assists Had 30+ assists Had 20+ turnovers Forced 20+ turnovers Forced 20+ turnovers Forced 30+ turnovers Had 15+ steals Blocked 5+ shots Blocked 10+ shots Beat a ranked team Beat a ranked team Beat a ranked team No opposing player in double figures Five players score in double figures Four players score in double figures Four players combine for 50+ points Had two	27 vs. SMU 30 vs. South Florida 35 vs. Southern Miss 94.4%, 34-36 vs. UNC Asheville 22 at Temple 27 vs. Rhodes 31 vs. UTSA 27 vs. Jackson State 22 vs. Memphis 25 vs. UTEP 31 vs. Millsaps 31 T0/29 PA vs. Millsaps 15 vs. Presbyterian 23 vs. Rhodes College 5 vs. Temple 10 vs. Presbyterian 76-73 vs. No. 20 Florida Atlantic 65-52 at No. 20 Marquette vs. Rhodes vs. Middle Tennessee vs. South Florida at Charlotte [Walker (41) & Jemison (12)] vs. Middle TN [Walker (40) & Ertel (26)] 7 vs. No. 20 Florida Atlantic 12 vs. UNC Asheville 14 vs. SMU	3/10/24 1/7/24 2/7/15 12/29/23 3/8/24 11/26/22 1/7/16 11/23/14 1/28/24 12/29/22 12/12/21 12/12/21 12/12/21 11/16/22 2/8/24 1/7/98 11/26/22 2/8/24 1/7/98 11/26/22 2/8/24 3/16/24 3/11/22 2/8/24 12/29/23 3/10/24 2020-21
Made 25+ free throws Made 30+ free throws Made 35+ free throws Shot 90% or better from FT line Had 20+ assists Had 20+ turnovers Forced 20+ turnovers Forced 30+ turnovers Forced 40+ steals Blocked 5+ shots Blocked 10+ shots Beat a ranked team on the road No opposing player in double figures All five starters in double figures Five players score in double figures No players score in double figures Had two players combine for 50+ points Had two players combine for 60+ points	27 vs. SMU 30 vs. South Florida 35 vs. Southern Miss 94.4%, 34-36 vs. UNC Asheville 22 at Temple 27 vs. Rhodes 31 vs. UTSA 27 vs. Jackson State 22 vs. Memphis 25 vs. UTEP 31 vs. Millsaps 31 T0/29 PA vs. Millsaps 15 vs. Presbyterian 23 vs. Rhodes College 5 vs. Temple 10 vs. Presbyterian 76-73 vs. No. 20 Florida Atlantic 65-52 at No. 20 Marquette vs. Shodes vs. Middle Tennessee vs. South Florida at Charlotte [Walker (41) & Jemison (12)] vs. Middle TN [Walker (40) & Ertel (26)] 7 vs. No. 20 Florida Atlantic 12 vs. UNC Asheville 14 vs. SMU 6 games	3/10/24 1/7/24 2/7/15 12/29/23 3/8/24 11/26/22 1/7/16 11/23/14 1/28/24 12/29/22 12/12/21 12/12/21 12/12/21 11/16/22 11/14/21 3/17/24 11/16/22 2/8/24 1/7/98 11/26/22 2/2/19 3/16/24 3/11/22 2/8/24 12/29/23 3/10/24

#O JAVIAN DAVIS R-Senior | Forward | 6-9 | 265 | Canton, Miss | Canton | Alabama/Mississippi State



THE DAVIS FILE

Hometown	Canton, Miss.
Birthday	Sept. 9. 1999
High School	Canton
Height	<u> </u>
Weight	265
<u>Major</u>	Interdisciplinary Graduate Studies

DAVIS, Javian

				Field G	oals	3-Poir	nt	F-Thro	ws		Rebo	unds							Sco	ring
SEASON	TEAM	GP-GS	MIN/AVG	FG-FGA	FG%	3FG-3FGA	3FG%	FT-FTA	FT%	OFF	DEF	тот	AVG	PF-FO	Α	то	BLK	STL	PTS	AVG
2019-20	Bama	31-14	494/15.9	60-101	.594	2-8	.250	64-104	.615	46	72	118	3.8	76-5	14	34	13	19	186	6.0
2020-21	MSU	29-1	340/11.7	28-67	.418	3-19	.158	17-43	.395	34	62	96	3.3	58-1	15	29	5	10	76	2.6
2021-22	MSU	32-1	374/11.7	35-77	.455	0-0	.000	42-66	.636	40	35	75	2.3	44-1	13	31	4	8	112	3.5
2022-23	UAB	38-0	585/15.4	79-142	.556	0-1	.000	75-114	.658	59	93	152	4.0	86-0	27	34	9	9	233	6.1
2023-24	UAB	34-31	904/26.6	107-190	.563	0-0	.000	93-128	.727	89	104	193	5.7	107-7	37	56	13	28	307	9.0
TOTAL FO	R UAB	72-31	1489/20.7	186-332	.560	0-1	.000	168-242	.694	148	197	345	4.8	193-7	64	90	22	37	540	7.5
тоти	AL	164-47	2696/16.4	309-577	.536	5-28	.179	291-455	.640	268	366	634	3.9	371-14	106	184	44	74	914	5.6

Statistic	Value	
Points	22	vs Montevallo 12/17/23
Rebounds	15	vs Bradley 11/06/23
Assists	3	4 times
Steals	4	vs Bradley 11/06/23, vs Alcorn 11/16/23, vs Drake 12/22/23
Blocks	3	vs Arkansas 02/01/20, at Vanderbilt 01/22/20, vs North Texas 02/18/24
FG Made	9	vs Montevallo 12/17/23
FG Attempts	14	at Middle Tenn. 11/21/23
3FG Made	1	5 times
3FG Attempts	3	vs South Carolina 02/29/20, vs Clemson 11/25/20
FT Made	11	vs South Carolina 02/29/20
FT Attempts	15	vs South Carolina 02/29/20



#2 DANIEL ORTIZ Junior | Guard | 6-0 | 185 | Shreveport, La. | Calvary Baptist | North Alabama



THE ORTIZ FILE

Hometown	Shreveport, La.
Birthday	October 21, 2002
High School	Calvary Baptist
Height	<u> </u>
Weight	185
<u>Major</u>	General Studies

ORTIZ, Daniel

- /																				
		Field Goals			3-Point F-Throws			Rebounds									Scoring			
SEASON	TEAM	GP-GS	MIN/AVG	FG-FGA	FG%	3FG-3FGA	3FG%	FT-FTA	FT%	OFF	DEF	тот	AVG	PF-FO	Α	то	BLK	STL	PTS	AVG
2021-22	UNA	30-16	775/25.8	156-397	.393	61-178	.343	59-75	.787	13	81	94	3.1	34-0	39	42	7	33	432	14.4
2022-23	UNA	33-33	932/28.3	170-397	.428	105-257	.409	44-57	.772	11	113	124	3.8	44-0	32	52	6	35	489	14.8
2023-24	UAB	34-2	571/16.8	77-210	.367	49-145	.338	27-33	.818	6	43	49	1.4	25-0	27	19	2	25	230	6.8
TOTAL FO	R UAB	34-2	571/16.8	77-210	.367	49-145	.338	27-33	.818	6	43	49	1.4	25-0	27	19	2	25	230	6.8
тоти	AL.	97-51	2278/23.5	403-1004	.401	215-580	.371	130-165	.788	30	237	267	2.8	103-0	98	113	15	93	1151	11.9

Statistic	Value	
Points	32	vs North Florida 01/28/23
Rebounds	11	vs Alabama St. 12/07/22, vs Austin Peay 02/09/23
Assists	6	at Virgin Islands 11/13/21
Steals	4	at Virgin Islands 11/13/21, vs Montevallo 12/17/23
Blocks	2	vs Oakwood 11/23/21, at Central Ark. 01/15/22, at Queens (NC) 01/14/23
FG Made	12	at Jacksonville St. 02/26/22, at FGCU 03/01/22
FG Attempts	28	vs Central Ark. 02/23/22
3FG Made	10	vs North Florida 01/28/23
3FG Attempts	14	vs Central Ark. 02/23/22, vs Central Ark. 01/21/23, vs North Florida 01/28/23
FT Made	7	vs Central Ark. 02/23/22, vs McNeese 11/28/23
FT Attempts	8	vs McNeese 11/28/23



#3 YAXEL LENDEBORG Junior | Forward | 6-9 | 235 | Pennsauken, N.J. | Pennsauken | Arizona Western



THE LENDEBORG FILE

Hometown	Pennsauken, N.J.
Birthday	September 30, 2002
High School	Pennsauken
Height	<u>6-9</u>
Weight	230
<u>Major</u>	General Studies

LENDEBORG, Yaxel

			Field G	oals	3-Poi	nt	F-Thro	ws		Rebo	unds							Sco	oring
SEASON TEAM	GP-GS	MIN/AVG	FG-FGA	FG%	3FG-3FGA	3FG%	FT-FTA	FT%	OFF	DEF	тот	AVG	PF-FO	Α	то	BLK	STL	PTS	AVG
2023-24 UAB	34-30	1026/30.2	155-299	.518	12-36	.333	149-187	.797	108	255	363	10.7	92-3	71	69	72	23	471	13.9
TOTAL	34-30	1026/30.2	155-299	.518	12-36	.333	149-187	.797	108	255	363	10.7	92-3	71	69	72	23	471	13.9

Statistic	Value	
Points	26	vs North Texas 02/18/24, at Tulane 02/25/24
Rebounds	21	vs Fla. Atlantic 02/08/24
Assists	5	at Arkansas St. 12/09/23
Steals	4	at Alabama A&M 12/13/23
Blocks	7	at UTSA 01/02/24
FG Made	10	at Tulane 02/25/24
FG Attempts	15	vs UNC Asheville 12/29/23, at Tulsa 02/11/24
3FG Made	5	at UTSA 01/02/24
3FG Attempts	6	at UTSA 01/02/24
FT Made	11	vs South Fla. 01/07/24
FT Attempts	13	vs South Fla. 01/07/24



#4 ERIC GAINES Junior | Guard | 6-2 | 160 | Lithonia, Ga. | Lithonia | LSU



THE GAINES FILE

Hometown	Lithonia, Ga.
Birthday	Jan. 19, 2001
High School	Lithonia
Height	<u>6-2</u>
Weight	160
<u>Major</u>	General Studies

GAINES, Eric

				Field Goals		3-Point		F-Throws		Rebounds									Scol	ring
SEASON	TEAM	GP-GS	MIN/AVG	FG-FGA	FG%	3FG-3FGA	3FG%	FT-FTA	FT%	OFF	DEF	тот	AVG	PF-FO	Α	то	BLK	STL	PTS	AVG
2020-21	LSU	29-1	390/13.5	18-81	.222	5-29	.172	32-44	.727	11	31	42	1.4	48-0	35	36	6	30	73	2.5
2021-22	LSU	34-8	912/26.8	95-243	.391	20-80	.250	96-121	.793	22	91	113	3.3	80-2	100	94	16	70	306	9.0
2022-23	UAB	39-29	1136/29.1	148-376	.394	37-108	.343	115-145	.793	18	116	134	3.4	92-2	168	119	25	72	448	11.5
2023-24	UAB	34-32	1144/33.7	139-352	.395	39-142	.275	99-134	.739	24	109	133	3.9	72-0	188	80	19	82	416	12.2
TOTAL FO	OR UAB	73-61	2280/31.2	287-728	.394	76-250	.304	214-279	.767	42	225	267	3.7	164-2	356	199	44	154	864	11.8
TOTAL		136-70	3582/26.3	400-1052	.380	101-359	.281	342-444	.770	75	347	422	3.1	292-4	491	329	66	254	1243	9.1

Statistic	Value	
Points	22	at Louisiana Tech 01/14/23, vs SMU 03/10/24
Rebounds	8	at Rice 01/28/23, vs Tulane 01/17/24
Assists	10	5 times
Steals	7	vs Montevallo 12/17/23
Blocks	3	4 times
FG Made	8	vs Maryland 11/12/23
FG Attempts	18	vs Bradley 11/06/23
3FG Made	4	at Louisiana Tech 01/14/23
3FG Attempts	9	at Louisiana Tech 01/14/23
FT Made	10	vs Fla. Atlantic 02/02/23
FT Attempts	12	vs Texas A&M 01/26/22



#10 ALEJANDRO VASQUEZ Junior | Guard | 6-4 | 205 | Queens, N.Y. | The Patrick School (N.J.) | St. Bonaventure | Salt Lake CC



THE VASQUEZ FILE

Hometown	Queens, N.Y.
High School	The Patrick School (N.J.)
Birthday	October 21, 2000
Height	6-4
Weight	200
<u>Major</u>	General Studies

VASQUEZ, Alejandro

				Field Goals		3-Point		F-Throws		Rebounds									Sco	ring
SEASON	TEAM	GP-GS	MIN/AVG	FG-FGA	FG%	3FG-3FGA	3FG%	FT-FTA	FT%	OFF	DEF	тот	AVG	PF-FO	Α	то	BLK	STL	PTS	AVG
2019-20	SBU	31-7	503/16.2	69-165	.418	29-79	.367	29-39	.744	9	37	46	1.5	54-1	25	36	4	15	196	6.3
2020-21	SBU	21-1	282/13.4	26-92	.283	16-46	.348	24-31	.774	6	16	22	1.0	19-0	14	13	1	10	92	4.4
2023-24	UAB	33-24	754/22.8	129-292	.442	39-100	.390	75-92	.815	45	70	115	3.5	65-2	37	41	8	18	372	11.3
TOTAL FO	R UAB	33-24	754/22.8	129-292	.442	39-100	.390	75-92	.815	45	70	115	3.5	65-2	37	41	8	18	372	11.3
TOTAL		85-32	1538/18.1	224-549	.408	84-225	.373	128-162	.790	60	123	183	2.2	138-3	76	90	13	43	660	7.8

Single Game Highs

Statistic	Value	
Points	29	vs Temple 03/17/24
Rebounds	7	vs Wichita St. 02/28/24
Assists	4	vs Saint Joseph's 03/04/20
Steals	3	vs Dayton 03/01/21, at North Texas 01/31/24
Blocks	1	13 times
FG Made	11	vs Temple 03/17/24
FG Attempts	18	vs Southern Miss. 12/01/23
3FG Made	5	vs George Washington 02/26/21, vs Southern Miss. 12/01/23, vs Temple 03/17/24
3FG Attempts	10	vs Southern Miss. 12/01/23
FT Made	8	vs Maryland 11/12/23
FT Attempts	9	vs SMU 03/10/24

......



#11 KJ SATTERFIELD Freshman | Guard | 6-4 | 180 | Bronx, N.Y. | The Patrick School (N.J.)



THE SATTERFIELD FILE

Hometown	Bronx, N.Y.
Birthday	April 26, 2005
High School	The Patrick School (N.J.)
<u>Height</u>	<u> </u>
Weight	180
Major	Philosophy

SATTERFIELD, Kj **Field Goals** 3-Point **F-Throws** Rebounds Scoring SEASON TEAM GP-GS MIN/AVG FG-FGA FG% 3FG-3FGA 3FG% FT-FTA FT% OFF DEF TOT AVG PF-FO A TO BLK STL PTS AVG 2023-24 UAB 1-0 5/5.0 1-3 .333 1-3 .333 0-0 .000 0 1 1.0 0-0 0 0 0 0 3 3.0 1 TOTAL 1-0 5/5.0 1-3 .333 1-3 .333 0-0 .000 1 1 1.0 0-0 0 0 0 3 3.0 0 0

Statistic	Value	
Points	3	vs Montevallo 12/17/23
Rebounds	1	vs Montevallo 12/17/23
FG Made	1	vs Montevallo 12/17/23
FG Attempts	3	vs Montevallo 12/17/23
3FG Made	1	vs Montevallo 12/17/23
3FG Attempts	3	vs Montevallo 12/17/23



#12 TONY TONEY Junior | Guard | 6-2 | 195 | Huntsville, Ala. | Mae Jemison



THE TONEY FILE

Hometown	Huntsville, Ala.
Birthday	June 20, 2002
High School	Mae Jemison
<u>Height</u>	<u> </u>
Weight	190
Major	Communication Studies

TONEY, Tony

				Field Goals		3-Point		F-Throws		Rebounds									Sco	ring
SEASON	TEAM	GP-GS	MIN/AVG	FG-FGA	FG%	3FG-3FGA	3FG%	FT-FTA	FT%	OFF	DEF	тот	AVG	PF-FO	Α	то	BLK	STL	PTS	AVG
2020-21	UAB	15-0	90/6.0	13-25	.520	3-7	.429	6-7	.857	2	13	15	1.0	7-0	5	3	0	5	35	2.3
2021-22	UAB	29-0	243/8.4	30-53	.566	9-17	.529	4-9	.444	6	22	28	1.0	17-0	14	7	4	14	73	2.5
2022-23	UAB	36-0	476/13.2	45-100	.450	7-27	.259	27-39	.692	20	53	73	2.0	29-0	21	13	7	19	124	3.4
2023-24	UAB	34-18	595/17.5	58-142	.408	16-57	.281	26-44	.591	13	52	65	1.9	40-0	24	23	3	19	158	4.6
TOTAL		114-18	1404/12.3	146-320	.456	35-108	.324	63-99	.636	41	140	181	1.6	93-0	64	46	14	57	390	3.4

Statistic	Value	
Points	23	vs Rust 02/22/21
Rebounds	8	vs North Texas 02/18/24
Assists	5	vs Rhodes 11/26/22
Steals	4	vs Rhodes 11/14/21
Blocks	1	14 times
FG Made	10	vs Rust 02/22/21
FG Attempts	14	vs Rust 02/22/21
3FG Made	3	at Arkansas St. 12/09/23
3FG Attempts	5	at Arkansas St. 12/09/23, vs Rice 02/21/24
FT Made	5	vs Bradley 11/06/23
FT Attempts	7	vs Bradley 11/06/23



#13 CHRISTIAN COLEMAN Junior | Forward | 6-9 | 200 | Winnsboro, La. | Franklin Parish | South Plains College



THE COLEMAN FILE

Hometown	Winnsboro, La.
Birthday	August 28, 2000
High School	Franklin Parish
Prev. School	South Plains College
Height	6-9
Weight	200
Major	General Studies

COLEMAN, Christian

				Field Goals		3-Point		F-Throws		Rebounds									Scoring	
SEASON	TEAM	GP-GS	MIN/AVG	FG-FGA	FG%	3FG-3FGA	3FG%	FT-FTA	FT%	OFF	DEF	тот	AVG	PF-FO	Α	то	BLK	STL	PTS	AVG
2023-24	UAB	34-6	655/19.3	106-193	.549	0-0	.000	55-88	.625	56	102	158	4.6	67-1	17	36	28	15	267	7.9
TOTAL		34-6	655/19.3	106-193	.549	0-0	.000	55-88	.625	56	102	158	4.6	67-1	17	36	28	15	267	7.9

Statistic	Value	
Points	19	at Temple 03/07/24
Rebounds	10	vs SMU 03/10/24
Assists	2	4 times
Steals	3	vs East Carolina 01/20/24
Blocks	4	vs Maryland 11/12/23
FG Made	7	vs Fla. Atlantic 02/08/24, vs Temple 03/17/24, vs South Fla. 03/16/24
FG Attempts	14	vs Fla. Atlantic 02/08/24
FT Made	7	at Temple 03/07/24
FT Attempts	10	at Temple 03/07/24



#15 MARQUIS HARGROVE Junior | Guard | 6-3 | 180 | Sacramento, Calif. | Franklin | Arizona Western



THE HARGROVE FILE

Hometown	Sacremento, Calif.
Birthday	February 14, 2001
High School	Franklin
Prev. School	Arizona Western
Height	<u> </u>
Weight	180



#21 JON COLEMAN Senior | Guard | 5-10 | 165 | Little Rock, Ark. | Hall



THE COLEMAN FILE

Hometown	Little Rock, Ark.
Birthday	April 18, 2001
High School	Hall
Height	5-10
Weight	165
Major	Masters of Communication Management

COLEMAN, Jon

				Field Goals		3-Point		F-Throws		Rebounds						Scoring				
SEASON TE	EAM G	P-GS	MIN/AVG	FG-FGA	FG%	3FG-3FGA	3FG%	FT-FTA	FT%	OFF	DEF	тот	AVG	PF-FO	A	то	BLK	STL	PTS	AVG
2019-20 L	JAB	2-0	5/2.5	0-1	.000	0-0	.000	0-0	.000	0	0	0	0.0	0-0	0	0	0	0	0	0.0
2020-21 L	JAB	5-0	10/2.0	1-2	.500	0-0	.000	2-4	.500	0	2	2	0.4	1-0	1	3	0	0	4	0.8
2021-22 L	JAB	5-0	10/2.0	4-6	.667	2-3	.667	0-1	.000	0	0	0	0.0	0-0	1	0	0	0	10	2.0
2022-23 L	JAB	5-0	7/1.5	0-2	.000	0-1	.000	0-1	.000	0	1	1	0.2	1-0	1	1	0	0	0	0.0
2023-24 L	JAB	3-0	4/1.2	0-0	.000	0-0	.000	0-0	.000	0	1	1	0.3	0-0	1	0	0	0	0	0.0
TOTAL	. 2	20-0	36/1.8	5-11	.455	2-4	.500	2-6	.333	0	4	4	0.2	2-0	4	4	0	0	14	0.7

Statistic	Value	
Points	5	vs Millsaps 12/12/21
Rebounds	2	vs Rust 02/22/21
Assists	1	4 times
FG Made	2	vs Millsaps 12/12/21
FG Attempts	2	vs Millsaps 12/12/21, vs Mississippi Val. 12/22/21
3FG Made	1	vs Millsaps 12/12/21, vs Rice 02/17/22
3FG Attempts	1	4 times
FT Made	2	vs Rust 02/22/21
FT Attempts	2	vs Southern U. 12/16/20, vs Rust 02/22/21



#22 BARRY DUNNING JR. Sophomore | Guard/Forward | 6-6 | 190 | Mobile, Ala. | McGill-Toolen | Arkansas



THE DUNNING FILE

Hometown	Mobile, Ala.
Birthday	October 26, 2003
High School	McGill-Toolen
<u>Height</u>	6-6
Weight	195
<u>Major</u>	General Studies

DUNNING JR., Barry

	Field Goal				ioals	3-Poir	F-Thr	Rebounds					Scoring							
SEASON	TEAM	GP-GS	MIN/AVG	FG-FGA	FG%	3FG-3FGA	3FG%	FT-FTA	FT%	OFF	DEF	тот	AVG	PF-FO	Α	то	BLK	STL	PTS	AVG
2022-23	Ark	16-1	50/3.1	2-8	.250	0-2	.000	1-2	.500	1	2	3	0.2	4-0	1	2	0	2	5	0.3
2023-24	UAB	14-0	64/4.6	6-19	.316	1-5	.200	5-7	.714	7	8	15	1.1	7-0	1	5	2	1	18	1.3
TOTAL FO	R UAB	14-0	64/4.6	6-19	.316	1-5	.200	5-7	.714	7	8	15	1.1	7-0	1	5	2	1	18	1.3
тоти	AL .	30-1	114/3.8	8-27	.296	1-7	.143	6-9	.667	8	10	18	0.6	11-0	2	7	2	3	23	0.8

Statistic	Value	
Points	6	at Alabama A&M 12/13/23
Rebounds	4	vs Alcorn 11/16/23
Assists	1	vs San Jose St. 12/03/22, vs Clemson 11/10/23
Steals	1	vs North Dakota St. 11/07/22, vs San Diego St. 11/23/22, vs Clemson 11/10/23
Blocks	1	vs McNeese 11/28/23, at Fla. Atlantic 01/14/24
FG Made	3	at Alabama A&M 12/13/23
FG Attempts	5	vs Montevallo 12/17/23
3FG Made	1	vs Clemson 11/10/23
3FG Attempts	2	vs Clemson 11/10/23
FT Made	3	vs Montevallo 12/17/23
FT Attempts	4	vs Montevallo 12/17/23



#23 SETH SIGMON Senior | Forward | 6-3 | 205 | Houston, Texas | Huntsville (Ala.)



THE SIGMON FILE

Hometown	Houston, Texas
Birthday	Nov. 22, 2000
High School	Huntsville (Ala.)
Height	6-3
Weight	205
<u>Major</u>	Biomedical Sciences

SIGMON, Seth

			Field (Goals	3-Poir	nt	F-Thr	ows	R	ebou	Inds						Sco	ring
SEASON TE	AM GP-G	5 MIN/AVG	FG-FGA	FG%	3FG-3FGA	3FG%	FT-FTA	FT%	OFF [DEF T	TOT AVC	PF-FO	Α	то	BLK	STL	PTS	AVG
2022-23 U/	AB 4-0	7/1.7	1-1	1.000	0-0	.000	0-0	.000	1	1	2 0.5	0-0	0	0	0	0	2	0.5
TOTAL	4-0	7/1.7	1-1	1.000	0-0	.000	0-0	.000	1	1	2 0.5	0-0	0	0	0	0	2	0.5

Statistic	Value	
Points	2	vs Rhodes 11/26/22
Rebounds	2	vs Rhodes 11/26/22
FG Made	1	vs Rhodes 11/26/22
FG Attempts	1	vs Rhodes 11/26/22



#24 EFREM "BUTTA" JOHNSON Sophomore | Guard | 6-4 | 180 | Huntsville, Ala. | Grissom



THE JOHNSON FILE

Nickname	"Butta"
Hometown	Huntsville, Ala.
Birthday	June 25, 2003
High School	Grissom
Height	6-4
Weight	180

JOHNSON, Efrem

				Field G	oals	3-Poir	F-Thro	ows		Rebo	ounds	5						Sco	ring	
SEASON	TEAM	GP-GS	MIN/AVG	FG-FGA	FG%	3FG-3FGA	3FG%	FT-FTA	FT%	OFF	DEF	тот	AVG	PF-FO	Α	то	BLK	STL	PTS	AVG
2022-23	UAB	29-0	375/12.9	33-79	.418	14-37	.378	22-26	.846	12	26	38	1.3	25-0	17	14	0	15	102	3.5
2023-24	UAB	33-24	1015/30.7	123-289	.426	51-146	.349	64-78	.821	20	55	75	2.3	55-0	56	43	7	12	361	10.9
тот	TOTAL 62-24 1390/22.		1390/22.4	156-368	.424	65-183	.355	86-104	.827	32	81	113	1.8	80-0	73	57	7	27	463	7.5

Statistic	Value	
Points	21	vs South Fla. 03/16/24
Rebounds	8	vs UTEP 12/29/22
Assists	6	vs Tulane 01/17/24
Steals	4	vs Temple 03/17/24
Blocks	2	vs Fla. Atlantic 02/08/24
FG Made	8	at SMU 02/04/24
FG Attempts	14	vs Wichita St. 03/15/24
3FG Made	4	vs Alcorn 11/16/23, at Alabama A&M 12/13/23
3FG Attempts	8	at Arkansas St. 12/09/23, vs Rice 02/21/24, at Memphis 03/03/24
FT Made	8	vs South Fla. 03/16/24
FT Attempts	10	vs UTEP 12/29/22



#25 WILL SHAVER R-Sophomore | Forward | 6-10 | 270 | Birmingham, Ala. | Oak Mountain | North Carolina



THE SHAVER FILE

Hometown	Birmingham, Alabama
Birthday	September 17, 2003
High School	Oak Mountain
Height	6-10
Weight	270
<u>Major</u>	General Studies

SHAVER, Will

				Field Goals		3-Point		F-Throws			Rebo	und	5		Sco	ring				
SEASON	EASON TEAM GP-GS MIN/AVG FG-FG		FG-FGA	FG%	3FG-3FGA	3FG%	FT-FTA	FT%	OFF	DEF	тот	AVG	PF-FO	Α	то	BLK	STL	PTS	AVG	
2022-23	2022-23 UNC 3-0		6/2.2	0-1	.000	0-0	.000	2-2	1.000	0	1	1	0.3	2-0	1	0	0	0	2	0.7
2023-24	2023-24 UAB 17-0		84/4.9	6-17	.353	0-2	.000	7-14	.500	4	14	18	1.1	5-0	0	6	3	2	19	1.1
TOTAL FO	R UAB	17-0	84/4.9	6-17	.353	0-2	.000	7-14	.500	4	14	18	1.1	5-0	0	6	3	2	19	1.1
TOT	\L	20-0	91/4.5	6-18	.333	0-2	.000	9-16	.563	4	15	19	1.0	7-0	1	6	3	2	21	1.1

Statistic	Value	
Points	6	vs Montevallo 12/17/23
Rebounds	6	vs Clemson 11/10/23
Assists	1	vs The Citadel 12/13/22
Steals	1	vs Montevallo 12/17/23, vs SMU 03/10/24
Blocks	1	vs Fla. Atlantic 02/08/24, vs Wichita St. 02/28/24, at Memphis 03/03/24
FG Made	3	vs Montevallo 12/17/23
FG Attempts	6	vs Montevallo 12/17/23
3FG Attempts	1	vs Montevallo 12/17/23, at Fla. Atlantic 01/14/24
FT Made	2	4 times
FT Attempts	3	at Charlotte 01/23/24, at Tulsa 02/11/24



#30 RYAN DONOHOO Junior | Guard | 6-0 | 180 | Birmingham, Ala. | Briarwood Christian School



THE DONOHOO FILE

Hometown	Birmingham, Alabama
Birthday	April 9, 2001
High School	Briarwood Christian School
<u>Height</u>	<u>6-0</u>
Weight	180
Major	Communication Studies

DONOHOO, Ryan

				Field G	ioals	3-Poir	F-Thr		Rebo	5		Sco	ring							
SEASON	TEAM	GP-GS	MIN/AVG	FG-FGA	FG%	3FG-3FGA	3FG%	FT-FTA	FT%	OFF	DEF	тот	AVG	PF-FO	Α	то	BLK	STL	PTS	AVG
2021-22	UAB	1-0	1/1.0	0-0	.000	0-0	.000	0-0	.000	0	0	0	0.0	0-0	1	0	0	0	0	0.0
2022-23	UAB	4-0	6/1.6	0-3	.000	0-3	.000	0-0	.000	0	1	1	0.3	1-0	0	0	0	0	0	0.0
2023-24	UAB	1-0	2/2.5	0-2	.000	0-2	.000	0-0	.000	0	0	0	0.0	0-0	1	0	0	0	0	0.0
тоти	۱L	6-0	10/1.6	0-5	.000	0-5	.000	0-0	.000	0	1	1	0.2	1-0	2	0	0	0	0	0.0

Statistic	Value	
Rebounds	1	vs Rhodes 11/26/22
Assists	1	vs Rice 02/17/22, vs Montevallo 12/17/23
FG Attempts	3	vs Rhodes 11/26/22
3FG Attempts	3	vs Rhodes 11/26/22



-				Seaso	n Stat	tistics					Career Statistics											
Player	GP-GS	MIN/G	FG%	3FG%	FT%	R/G	A/G	STL	BLK	PTS/G	GP-GS	MIN/G	FG%	3FG%	FT%	R/G	A/G	STL	BLK	PTS/G		
COLEMAN, Christian	34-6	19.3	.549	.000	.625	4.6	0.5	15	28	7.9	34-6	19.3	.549	.000	.625	4.6	0.5	15	28	7.9		
COLEMAN, Jon	3-0	1.2	.000	.000	.000	0.3	0.3	0	0	0.0	20-0	1.8	.455	.500	.333	0.2	0.2	0	0	0.7		
DAVIS, Javian	34-31	26.6	.563	.000	.727	5.7	1.1	28	13	9.0	164-47	16.4	.536	.179	.640	3.9	0.6	74	44	5.6		
DONOHOO, Ryan	1-0	2.5	.000	.000	.000	0.0	1.0	0	0	0.0	6-0	1.6	.000	.000	.000	0.2	0.3	0	0	0.0		
DUNNING JR., Barry	14-0	4.6	.316	.200	.714	1.1	0.1	1	2	1.3	30-1	3.8	.296	.143	.667	0.6	0.1	3	2	0.8		
GAINES, Eric	34-32	33.7	.395	.275	.739	3.9	5.5	82	19	12.2	136-70	26.3	.380	.281	.770	3.1	3.6	254	66	9.1		
JOHNSON, Efrem	33-24	30.7	.426	.349	.821	2.3	1.7	12	7	10.9	62-24	22.4	.424	.355	.827	1.8	1.2	27	7	7.5		
LENDEBORG, Yaxel	34-30	30.2	.518	.333	.797	10.7	2.1	23	72	13.9	34-30	30.2	.518	.333	.797	10.7	2.1	23	72	13.9		
ORTIZ, Daniel	34-2	16.8	.367	.338	.818	1.4	0.8	25	2	6.8	97-51	23.5	.401	.371	.788	2.8	1.0	93	15	11.9		
SATTERFIELD, KJ	1-0	5.0	.333	.333	.000	1.0	0.0	0	0	3.0	1-0	5.0	.333	.333	.000	1.0	0.0	0	0	3.0		
SHAVER, Will	17-0	4.9	.353	.000	.500	1.1	0.0	2	3	1.1	20-0	4.5	.333	.000	.563	1.0	0.1	2	3	1.1		
TONEY, Tony	34-18	17.5	.408	.281	.591	1.9	0.7	19	3	4.6	114-18	12.3	.456	.324	.636	1.6	0.6	57	14	3.4		
VASQUEZ, Alejandro	33-24	22.8	.442	.390	.815	3.5	1.1	18	8	11.3	85-32	18.1	.408	.373	.790	2.2	0.9	43	13	7.8		
WHITE, James	7-3	10.9	.417	.000	.800	1.9	0.4	4	0	3.4	54-11	11.1	.402	.220	.448	1.6	0.7	10	4	3.3		

Scoring

			Seas	on Sta	tistics						Care	er Stat	tistics			
Player	FG-FGA	FG%	3FG-3FGA	3FG%	FT-FTA	FT%	PTS	PTS/G	FG-FGA	FG%	3FG-3FGA	3FG%	FT-FTA	FT%	PTS	PTS/G
COLEMAN, Christian	106-193	.549	0-0	.000	55-88	.625	267	7.9	106-193	.549	0-0	.000	55-88	.625	267	7.9
COLEMAN, Jon	0-0	.000	0-0	.000	0-0	.000	0	0.0	5-11	.455	2-4	.500	2-6	.333	14	0.7
DAVIS, Javian	107-190	.563	0-0	.000	93-128	.727	307	9.0	309-577	.536	5-28	.179	291-455	.640	914	5.6
DONOHOO, Ryan	0-2	.000	0-2	.000	0-0	.000	0	0.0	0-5	.000	0-5	.000	0-0	.000	0	0.0
DUNNING JR., Barry	6-19	.316	1-5	.200	5-7	.714	18	1.3	8-27	.296	1-7	.143	6-9	.667	23	0.8
GAINES, Eric	139-352	.395	39-142	.275	99-134	.739	416	12.2	400-1052	.380	101-359	.281	342-444	.770	1243	9.1
JOHNSON, Efrem	123-289	.426	51-146	.349	64-78	.821	361	10.9	156-368	.424	65-183	.355	86-104	.827	463	7.5
LENDEBORG, Yaxel	155-299	.518	12-36	.333	149-187	.797	471	13.9	155-299	.518	12-36	.333	149-187	.797	471	13.9
ORTIZ, Daniel	77-210	.367	49-145	.338	27-33	.818	230	6.8	403-1004	.401	215-580	.371	130-165	.788	1151	11.9
SATTERFIELD, KJ	1-3	.333	1-3	.333	0-0	.000	3	3.0	1-3	.333	1-3	.333	0-0	.000	3	3.0
SHAVER, Will	6-17	.353	0-2	.000	7-14	.500	19	1.1	6-18	.333	0-2	.000	9-16	.563	21	1.1
TONEY, Tony	58-142	.408	16-57	.281	26-44	.591	158	4.6	146-320	.456	35-108	.324	63-99	.636	390	3.4
VASQUEZ, Alejandro	129-292	.442	39-100	.390	75-92	.815	372	11.3	224-549	.408	84-225	.373	128-162	.790	660	7.8
WHITE, James	10-24	.417	0-0	.000	4-5	.800	24	3.4	78-194	.402	9-41	.220	13-29	.448	178	3.3

Totals

	С	areer S	tatistic	5												
Player	O-REB	D-REB	TOTAL	PF	FO	Α	то	A/TO	O-REB	D-REB	TOTAL	PF	FO	Α	то	A/TO
COLEMAN, Christian	56	102	158	67	1	17	36	0.5	56	102	158	67	1	17	36	0.5
COLEMAN, Jon	0	1	1	0	0	1	0	0.0	0	4	4	2	0	4	4	1.0
DAVIS, Javian	89	104	193	107	7	37	56	0.7	268	366	634	371	14	106	184	0.6
DONOHOO, Ryan	0	0	0	0	0	1	0	0.0	0	1	1	1	0	2	0	0.0
DUNNING JR., Barry	7	8	15	7	0	1	5	0.2	8	10	18	11	0	2	7	0.3
GAINES, Eric	24	109	133	72	0	188	80	2.4	75	347	422	292	4	491	329	1.5
JOHNSON, Efrem	20	55	75	55	0	56	43	1.3	32	81	113	80	0	73	57	1.3
LENDEBORG, Yaxel	108	255	363	92	3	71	69	1.0	108	255	363	92	3	71	69	1.0
ORTIZ, Daniel	6	43	49	25	0	27	19	1.4	30	237	267	103	0	98	113	0.9
SATTERFIELD, KJ	0	1	1	0	0	0	0	0.0	0	1	1	0	0	0	0	0.0
SHAVER, Will	4	14	18	5	0	0	6	0.0	4	15	19	7	0	1	6	0.2
TONEY, Tony	13	52	65	40	0	24	23	1.0	41	140	181	93	0	64	46	1.4
VASQUEZ, Alejandro	45	70	115	65	2	37	41	0.9	60	123	183	138	3	76	90	0.8
WHITE, James	4	9	13	2	0	3	3	1.0	17	70	87	45	0	36	26	1.4