SAN DIEGO STATE BASKETBALL

15 NCAA Tournament Appearances (10 times in last 14 years) • Record 16-Time Mountain West Conference Champion

Contact: Richard Stern, Assistant Athletic Director - Media Relations (e-mail: rstern@sdsu.edu)

LIVE COVERAGE

TV/Stream: CBS

Spero Dedes (play-by-play) Bill Raftery (analyst) Deb Boulac (producer)



Aztec Radio Network: San Diego Sports 760

(pregame starts at 10:30 a.m. PT) Ted Leitner (play-by-play) Jon Schaeffer (pre, half, post)



Live Stats: GoAztecs.com

SiriusXM: Channel 390 SiriusXM App: Channel 980

SCHEDULE / RESULTS

Record: 14-2 | Home: 8-0, Away: 3-2, Neutral: 3-0 MW Record: 3-0 | Home: 2-0, Away: 1-0

			· •	
Date	SDSU	Орр.	Opponent (TV/Stream)	Time/Results
<u>N.6</u>	17/15		CAL STATE FULLERTON (FS1)	W, 83-57
<u>N.10</u>	17/15		at Brigham Young (ESPN+)	L, 65-74
<u>N.14</u>	rv/rv		LONG BEACH STATE (YurView)	W, 88-76
<u>N.17</u>	rv/rv	rv/rv	^vs. Saint Mary's (ESPN+)	W, 79-54
<u>N.19</u>			and the second s	
<u>N.25</u>	rv/rv		#vs. California (MWN)	ot-W, 76-67
<u>N.27</u>	rv/rv		POINT LOMA NAZARENE (YurVie	w) W, 71-51
<u>D.1</u>	rv/rv		at UC San Diego (ESPN+)	W, 63-62
D.5	25/rv			
D.9	25/rv		UC IRVINE (FS1)	
D.19	rv/rv		SAINT KATHERINE (YurView)	W, 91-57
D.21	rv/rv		STANFORD (CBSSN)	W, 74-60
D.29	rv/rv	13/16	at Gonzaga (ESPN2)	W, 84-74
<u>J.3</u>	rv/rv			
J.6	rv/rv		*UNLV (CBS)	W, 72-61
<u>J.9</u>	19/19		*at San Jose State (CBSSN)	
			*at New Mexico (CBS)	
<u>J.17</u>			*NEVADA (CBSSN)	
J.20			*at Boise State (CBS)	
J.23			*WYOMING (CBSSN)	
<u>J.30</u>			*at Colorado State (CBSSN)	
F.3			*UTAH STATE (Fox)	
F.6			*at Air Force (FS1)	8:30 p.m. MT
F.9			*at Nevada (CBSSN)	5 p.m. PT
F.13			*COLORADO STATE (CBSSN)	
F.16			*NEW MEXICO (FS1)	7 p.m. PT
F.20			*at Utah State (CBSSN)	
F.24			*at Fresno State (CBSSN)	
F.27			*SAN JOSE STATE (CBSSN)	8 p.m. PT
M.5			*at UNLV (CBSSN)	8 p.m. PT
M.8			*BOISE STATE (FS1)	
M.14			+MWT Quarterfinal (CBSSN)	•
			+MWT Semifinal (CBSSN)	
M.16			+MWT Championship (CBS)	
A - Contin	ontal Tiroc	Main Fyon	t (Inc Vanne Nav.)	

- ^ Continental Tires Main Event (Las Vegas, Nev.)
- #- SoCal Showcase (San Juan Capistrano, Calif.)
- * Mountain West Game. + MW Tournament (Thomas & Mack Center, Las Vegas Nev.)

GAME 17

No. 19/19 SAN DIEGO STATE AZTECS (14-2, 3-0 MW) AT rV/TV NEW MEXICO LOBOS (13-3, 1-2 MW)

Saturday, January 13 • noon MT/11 a.m. PT • The Pit • Albuquerque, N.M.



SAN DIEGO STATE

Head Coach: Brian Dutcher Career Record: 165-49 (7th Season) Record at San Diego State: Same Record vs. New Mexico: 6-3



NEW MEXICO

SERIES INFORMATION

Home (Viejas Arena)......

Head Coach: Richard Pitino Career Record: 207-171 (12th season) Record at UNM: 48-34 (3rd season) Record vs. SDSU: 1-2

OFF THE BOUNCE (through the games of January 10)

- Having opened the conference slate 3-0 for the seventh time since the start of the 2007-08 season, San Diego State looks to move to 4-0 in Mountain West play when it plays at New Mexico on Saturday at noon MT/11 a.m. PT at The Pit in Albuquerque, N.M.
- The Aztecs and Lobos are meeting for the 94th time, with New Mexico owning a 49-44 advantage in the all-time series. In the Mountain West era, SDSU owns a 27-23 lead in the series, including a 10-12 record at The Pit. (complete list of results between San Diego State and New Mexico are listed in the columns on second and S.)

Series: New Mexico leads, 49-44/SDSU 1 gm. win streak

..28-14 (15-8)

- In the midst of a seven-game win streak, including a victory at Gonzaga which has lost just twice in the last 92 home games, San Diego
 State jumped back in both national polls at No. 19/19. It is the 104th week the Aztecs have been ranked since the start of the 2010-11
 season, the most for any Division I program in the state of California.
- Since the start of the 2019-20 season, SDSU has a 33-11 (.750) record in Mountain West road games, easily the best in the league in the time frame. Utah State ranks second with a 23-21 (.523) mark.
- Once again San Diego State's metrics rank among the best in the nation. Through the games of January 10, the Aztecs were ranked No. 21 in the NET, No. 27 in T-Rank, No. 22 in Kenpom, No. 18 in KPI and No. 39 in BPI. San Diego State RPI strength of schedule is No. 5 and its strenath of record is No. 11.
- The Aztecs are among the elite programs in the country and that includes winning on their opponent's floor. Since the beginning of the
 2009-10 campaign, SDSU has the fifth best road record in the nation, 104-61 (63.0 percent). Since the start of the 2019-20 campaign,
 SDSU has lost just 11 times in 44 road games (33-11, 75.0 percent), which is tied for the second fewest in the nation trailing only Gonzaga
 (5 losses) and tied with Baylor (11 losses) in that time frame.
- The last time out, San Diego State defeated San Jose State at Provident Credit Union Event Center in San Jose. It was the Aztecs' 12 straight
 win against SJSU, and has won 18 of the last 19 (18-1) in the series.
- Five of SDSU's last six victories have been by double-digits (the two previous San Diego State wins were by one point apiece), the Aztecs' longest streak of double-digit wins inside a winning streak since a nine-game stretch from Jan. 22-Feb. 25, 2021 (SDSU won 12 straight games overall from Jan. 22-Nov. 9, 2021).
- SDSU is 137-9 the last 146 times it has shot better than its opponent and the Aztecs have won 30 straight games when scoring between 80.89 points
- San Diego State, which won both the 2022-23 Mountain West regular season and tournament titles and reached the league tournament championship game for the sixth time in head coach Brian Dutcher's six seasons, looks for its unprecedented 17th Mountain West men's basketball title. Entering the 2023-24 season, San Diego State has won nine regular season and seven Mountain West tournament titles.
- San Diego State owns a 122-25 record (83.0 percent) since the start of the 2019-20 campaign. That is the third best record in the nation trailing only Gonzaga (132-17, 88.6 percent) and Houston (130-22, 85.5 percent).
- At San Jose State, senior forward Jaedon LeDee recorded his eighth double-double of the season with 31 points and 10 rebounds. It was

A UNICORN

Below is a list of men's basketball players who, in the history of the NCAA Tournament, have scored the game-winning basket in the Final Four, with his team trailing.

Rk.	Player	Yr.	Time Lef
1.	Lamont Butler	2023	0.0 secs

CLASS OF THE MW

The most men's basketball championships (regular season & tournament) won by current Mountain West teams

Team	Titles
San Diego State	16
New Mexico	8
UNLV	4
Boise State	3
Nevada	3
Utah State	3
Wyoming	3
Air Force	1
Colorado State	1
Fresno State	1
	Utah State Wyoming Air Force Colorado State

MW ROAD WARRIORS

Below are the records in MW road games for the current members of the league.

Rk.	Team	W	L_	Pct.
1.	San Diego State	146	140	.510
2.	Nevada	64	78	.451
3.	UNLV	123	153	.446
4.	Utah State	53	66	.445
5.	Boise State	65	85	.433
6.	Fresno State	63	90	.412
7.	New Mexico	109	172	.388
8.	Colorado State	92	195	.321
9.	Wyoming	85	208	.290
10.	Air Force	69	226	.234
11.	San Jose State	17	117	.127

San Diego State Aztecs:

2023-24 Record: 14-2 (H: 8-0; A: 3-2; N: 3-0) 3-0 MW 16-Time MW Champions, 15 Postseason Berths in Last 17 Years

- SDSU has won at least 19 games in 18 straight seasons SDSU has advanced to the postseason in 15 of the last 17 seasons in which a champion was crowned (2006 NCAA, 2007-09 NIT, 2010-15 NCAA, 2016 NIT, 2018, 2021-23 NCAA). SDSU has won 71 of last 76 gms. when leading at the half.

- SDSU has won its last 107-of-114 when having a higher FG pct.
- SDSU is 4th nationally in winning percentage (.745)
- since the beginning of the 2005-06 season.
 Since its founding in 1999, no men's basketball program has won more Mountain West championships (regular-season and tournament) than San Diego State's 16.
- Since 2006, SDSU's 14 appearances in its conference champi onship game are tied for second most in Division I.

less from the floor.

appearances, incl. the program's first national title in 1989 His teams are 135-10 when owning a higher FG. Pct.

His teams are 106-9 when the opponent shoots 40 pct. or

His teams are 91-10 at home & 64-5 in its last 69 hm gms.

2	Cade Alger Forward, 6-9, 196, SrSQ (AL-jer) Oakdale, Calif. (Ripon Christian HS/Seattle U)	PPG RPG APG FG 3FG FT 2023-24 0.5 0.5 0.3 0/5 0/2 2/2 MW 0.0 0.0 0.0 0.0 Career Highs: Pts: 6, Wyoming (1-30-21) Rebs: 2, 3x, last: Saint Katherine (12-19-23) Asts: 1, Saint Katherine (12-19-23)	Awarded a scholarship prior to the season after three years as a non-scholarship player After breaking his nose, made season debut vs. PLNU Played in a career-high 9 games in 2022-23 all off the bench Sank his first two career 3-point FGs vs. CSF (11-7-22) & Occidental (12-2-22) A career 47.4 percent FG shooter (9-of-19) Averages 20.0 points, 5.2 rebounds and 1.7 steals per 40 minutes played.
3	Micah Parrish Forward, 6-6, 195, Sr1L Detroit, Mich. (River Rouge HS/Oakland Univ.)	PPG RPG APG FG 3FG FT 2023-24 10.6 4.2 2.1 .455 .369 .619 MW 12.7 3.3 1.7 .577 4/13 4/6 Career Highs: Pts: 20, 3x, last: Wright St. (3-3-22) Rebs: 12, 3x, last: W. Virginia (11-9-21) Asts: 4, 7x, last: PNLU (11-27-23)	1st double double as an Aztec (15 pts, 10 rebs) at UCSD (12-1-23) - 5th of career Multiple steals in 45 games (118 total - 2.6/g) 5+ rebs 60 times in 114 career games, incl. 6 games in double digits 19-3 at SDSU w/ 2+ 3F6M One t/o or less in 40 SDSU games (34-6) Shot .400+ in 66-of-114 games Equaled CH w/ 5-3-ptrs vs. CS Fullerton (11-6-23) 2021-22 Horizon League All-Def. Team
4	Jay Pal Forward, 6-9, 185, SrTR Omaha, Neb. (Omaha Central HS/Campbell)	PPG RPG APG FG 3FG FT	SH 15 pts vs. UC Irvine on 4-of-6 FG, incl. 2-of-3 3FGs & SH 4 rebs In last 6 gms shooting 57.1 FG%, 66.7 3FG%, 82.2 FT% - avg. 7.2 pts & 5.0 rebs in 19.5 mins No. 3 in blocks & rebounding in Big South last year Averaged 12.3 pts (58.0% FG) & 6.9 rebs in 2022-23 32 starts last season a CH Prototypical Aztec wing who can run the floor and score from all three levels 2023 Big South All-Tournament Team.
5	Lamont Butler Guard, 6-2, 205, Sr3L Moreno Valley, Calif. (Riverside Poly HS)	PPG RPG APG FG 3FG FT 2023-24 8.4 1.8 3.3 .409 .304 .459 MW 10.7 1.0 2.7 11/21 3/9 7/9 Career Highs: Pts: 23, Wyoming (1-7-23) Rebs: 7, UNLV (2-11-23) Asts: 7, 2x, last Cal State Fullerton (11-6-23)	2023 NCAA All-Tournament Team 2023 NCAA South Regional All-Tounament Team 2023-24 Preseason All-MW 2x MW All-Def. Team Only player in Final Four history w/a game-winning bucket w/team trailing (vs. FAU, 4-1-23) SDSU is 27-5 when he has 10+ pts Matched CH w/ 7 assts vs. CS Fullerton (11-6-23) SDSU is 48-6 when he has 3+ assists & 28-4 when he has 4+ Is avg. a CH 3.3 assists/gm. this season.
10	BJ Davis Guard, 6-2, 160, FrHS Modesto, Calif. (Modesto Christian HS)	PPG RPG APG FG 3FG FT 2023-24 1.1 0.6 0.1 1/12 1/10 5/6 MW 1.0 2.0 0.0 1/2 1/1 1/2 Career Highs: Pts: 5, St. Katherine (12-19-23) Rebs: 2, 2x, Fresno State (1-3-24), Asts: 1, St. Katherine (12-19-23)	CH 5 pts vs. St. Katherine (12/19) A 4-star recruit ranked No. 17 PG in the nation by 247Sports.com Completed HS career with more than 1,400 pts, 500 rebs & 400 assits As a senior averaged 18.4 pts, 5.8 rebs, 4.4 assists & 1.9 steals Sac-Joaquin Section Division I champs, named a California All-State third-team honoree, Sac-Joaquin Section co-MVP, and Sacramento Bee Player of the Year as a senior.
11	Demarshay Johnson Jr. Forward, 6-9, 205, SoSQ Richmond, Calif. (Salesian College Prep)	PPG RPG APG FG 3FG FT 2023-24 0.5 1.6 0.1 2/4 - 0/3 MW 0.0 0.0 0.0 Career Highs: Pts: 8, Occidental (12-2-22) Rebs: 8, Saint Katherine (12-19-23) Asts: 1, 2x; last: UC Irvine (12-9-23)	Set CHs in pts (8) vs Occidental (12-2-22), rebs (8) vs. St. Katherine (12/19) 3-star recruit ranked the No. 27 center in the nation by 2475ports.com Was 101-12 in his HS career, including a 37-0 record in Tri-County Athletic League contests Was back-to-back (Fr. & So. yr) CIF North Coast Section Division III champion In first three HS yrs, Salesian HS finished ranked No. 16, No. 14 & No. 31 nationally, respectively.
12	Darrion Trammell Guard, 5-10, 175, Sr1L (DAIRY-on TRAH-mel) Marin City, Calif. (Saint Ignatius HS/CCSF/Seattle U)	PPG RPG APG FG 3FG FT 2023-24 7.5 1.9 2.2 .343 .280 .800 MW 6.3 2.0 1.0 7/22 1/6 4/4 Career Highs: Pts: 39, Abilene Christian (3-11-22) Rebs: 8, Utah Valley (1-12-22) Asts: 13, Portland (12-30-20)	NCAA Tournament South Region Most Outsanding Player 11.2 pts (38.9 F6%), 3.8 rebs in 2023 NCAA Tourney Hit GW FT vs. Creighton to send SDSU to Final Four Has scored in double figures in 5 of last 8 games (incl. SH 17 at Gonzaga) after not getting there in first 7 games this year In 107 career gms: 10+ point gms: 72; 20+ point gms: 26 3+ assists in 70 of 107 gms (51-19 record).
13	Jaedon LeDee Forward, 6-9, 240, Sr1L Houston, Texas (The Kinkaid School/Ohio State/TCU)	PPG RPG APG FG 3FG FT 2023-24 22.0 8.8 1.5 .574 .400 .734 MW 24.0 7.3 1.3 .625 1/4 .656 Career Highs: Pts: 34, Washington (11-19-23) Rebs: 17, Washington (11-19-23) Asts: 3, 6x, last: Gonzaga (12-29-23)	No. 5 scorer in the nation (22.2 ppg) 26 10+pts gms at SDSU (54 gms) vs. 8 in 79 games at OSU & TCU Main Event MVP & 4 National Player of the Week honors (11/20) Shot .500+ in 68 career games/36 as an Aztec One turnover or less in 113-of-133 gms 31-4 at SDSU when he has 5+ rebs 10 career double double, all w/SDSU & 8 in 15 games of the year No. 1 scorer & No. 2 rebounder in MW.
14	Reese Waters Guard, 6-6, 212, JrTR Long Beach, Calif. (St. Bernard HS/Southern Calif.)	PPG RPG APG FG 3FG FT 2023-24 12.3 3.7 1.5 .442 .421 .977 MW 3.7 2.0 1.0 5/17 1/6 - Career Highs: Pts: 24, California (11-25-23) Rebs: 12, UC Irvine (12-9-23) Asts: 4, 2x, last: Utah (1-14-23)	No. 2 FT percentage shooter in the nation .977 (43-of-44) Posted first career double double (11 pts, 12 rebs) vs. UCI (12/9) 2nd Aztec w/ 12 rebs in a game w/o an off board since 1999-00 27 career 10+ pt gms (20-79-2 at SDSU) Double figure scoring in 11-of-16 gms w/ SDSU 14 starts at SDSU are a career high 17-3 record when he hits multiple 3-ptrs (7-0 at SDSU) 2022-23 Pac-12 Sixth Player of the Year.
21	Miles Byrd Guard, 6-7, 185, SoSQ Stockton, Calif. (Lincoln HS)	PPG RPG APG FG 3FG FT	CHs 9 pts at Gonzaga, 6 assts vs. Occidental (12/2/22) equal 2nd most for Frosh in the Dutcher/Fisher era (Chase Tapley 9 pts on 12/31/09) CH 6 boards vs. St. Katherine (12/19) Played 4 games last season & 13 so far this year 4-star prospect rated No. 89 nationally, No. 20 shooting guard & No. 10 overall in Calif 1st team All-NorCal, all-state CalHiSports, SacHiSports PoY & Tri-City AL MVP & PoY.
25	Elijah Saunders Forward, 6-8, 225, SoSQ Phoenix, Ariz. (Sunnyslope HS)	PPG RPG APG FG 3FG FT 2023-24 6.6 4.5 1.2 .422 .289 17/18 MW 4.7 3.7 1.3 5/14 2/9 2/2 Career Highs: Pts 16, Washington (11-19-23) Rebs 8, 2x, last: Washington (11-19-23) Asts: 3, 3x, last: Saint Katherine (12-19-23)	CH 15 starts this year 4 blocks vs. SMC are a team-high & most since Nathan Mensah swatted five vs. Ala. in the Sweet 16 1st 10+ scoring gms (3 in total) have come this season SDSU is 9-0 when he grabs 5+ rebs 4-star prospect, 1,000-pt scorer & McDonald's All-American nominee As a HS Jr. & Sr., earned back-to-back Conference 6A Player of the Year. 6A Southwest Section Player of the Year.
40	Miles Heide Forward, 6-10, 224, FrHS North Bend. Wash. (Mount Si HS) (HIGH-dee)	PPG RPG APG FG 3FG FT 2023-24 2.3 2.8 0.2 5.86 0/3 2/5 MW 2.3 2.3 0.0 3/7 0/1 1/1 Career Highs: Pts: 5, Fresno State (1-3-24) Rebs: 9, St. Withouter (13 10 32) Acts: 2 Leng People State (11 14 22)	1st career start vs. UCI (12/9) No. 17 nationally in off reb/40 mins (6.3/g) No. 32 power forward in the nation by 247Sports.com 2022-23 4A KingCo Player of the Year As a sr. averaged 17.4 pts (.687 FG), 13.4 rebs, 2.0 blks In 3 varsity seasons (not including 2020-21 due to COVID-19 pandemic) was 76-9, incl. 44-1 in league play & won 3 4A KingCo titles State champs in 2020, runner up in 2022 & 4th in 2023.

Katherine (12-19-23) | Asts: 2, Long Beach State (11-14-23)

The only first year coach in the country to guide his team to the NCAA tournament in 2017-18 season.

At least 21 victories in each of his first 6 seasons as HC. A member of all of SDSU's record 16 MW championships. Helped Michigan to 3 NCAA national championship game

7th year Head Coach / 165-49 •

Dutcher

North Bend, Wash. (Mount Si HS)

Brian

SCHE	DULE/RESULTS		
Date	Opponent (Television/Str	eam)	Note
<u>0ct. 30</u>	CSU SAN MARCOS (exhibition)	W, 81-50	» The Aztecs and Cougars met for the first time despite being only 31 miles apart, and SDSU won its 30th consecutive exhibition game.
<u>Nov. 6</u>	CAL STATE FULLERTON (FS1)	W, 83-57	» San Diego State is 24-10 all-time against CSF; on its home floor SDSU is 15-4 against the Titans, incl. an 80-57 victory last season.
Nov. 10	at Brigham Young (ESPN+)	L, 65-74	» San Diego State is 4-31 in games at the Marriott Center; overall Coach Dutcher is 3-3 vs. the Cougars.
<u>Nov. 14</u>	LONG BEACH STATE (YurView)	W, 88-76	» SDSU is 22-10 at home against the Beach, including wins in 10-of-the last 11 at home since 1978 & are 8-0 in the Dutcher/Fisher Era vs. LBSU.
<u>Nov. 17</u>	^vs. Saint Mary's (ESPN+)	W, 79-54	» Aztecs are one of two teams since the start of 2010-11 to hand Saint Mary's multiple 23 point or worse losses (also: Gonzaga)
Nov. 19	^vs. Washington (ESPN2)	ot-W, 100-97	» SDSU & Washington are tied 3-3 in the all-time series, and the Aztecs move to 2-0 in the program's last two meetings.
Nov. 25	#vs. California (MWN)	ot-W, 76-67	» The Aztecs are 8-6 vs. California all-time incl. three neutral site wins.
Nov. 27	POINT LOMA NAZARENE (YurView	w) W, 71-51	» San Diego State is 10-5 all-time vs. PNLU, but 9-1 at home against the Sea Lions. Since moving to DI, SDSU is 3-0 w/a 19-pt win margin vs. PNLU.
<u>Dec. 1</u>	at UC San Diego (ESPN+)	W, 63-62	» SDSU leads 14-0 in the all-time series and is 3-0 w/ UCSD as a Division I opponents, including 1-0 at UC San Diego.
<u>Dec. 5</u>	at Grand Canyon (ESPNU)	L, 73-79	» Return game from 2019; Aztecs trail 1-4 in the series incl. losses of 74-79 (12-7-16) & 73-79 (12-5-23) in appearances at GCU.
<u>Dec. 9</u>	UC IRVINE (FS1)	W, 63-62	» SDSU is 13-7 all-time & 9-3 in home games vs. the Anteaters, but have met only three since 1997, all Aztec victories.
<u>Dec. 19</u>	SAINT KATHERINE (YurView)	W, 91-57	» SDSU is 3-0 vs. the Firebirds and and has won those games by an average of 53.0 points.
<u>Dec. 21</u>	STANFORD (CBSSN)	W, 74-60	» SDSU is 2-4 vs. the Cardinal with the Aztecs winning both matchups against Stanford in the two games played since 1997.
<u>Dec. 29</u>	at Gonzaga (ESPN2)	W, 84-74	» SDSU leads the series 3-2 w/ the Aztecs going 2-1 in games in Spokane. SDSU is 2-0 in its last two meetings, both w/ Gonzaga nationlly ranked.
<u>Jan. 3</u>	*FRESNO STATE (FS1)	W, 74-47	» SDSU leads 71-56 in the all-time series; 27-point win is the 2nd-highest in the series for SDSU which has won nine straight vs. FS
Jan. 6	*UNLV (CBS)	W, 72-61	» Aztecs are 9-1 in the last 10 vs. UNLV in VA; Had gone 342 days w/o a loss & had a 26-game win streak snapped by UNLV in Viejas (2-22-20).
<u>Jan. 9</u>	*at San Jose State (CBSSN)	W, 81-78	» SDSU has won 12 straight (regardless of location), and is 6-4 at The Event Center, but just 14-26 in San Jose against the Spartans.
<u>Jan. 13</u>	*at New Mexico (CBS) 11	a.m. PT/noon MT	» Aztecs' last 2 games at NM; a 28-point win (85-57 on 1-29-20), SDSU's largest in The Pit in 43 games & Lamont Butler buzzer-beater last year.
<u>Jan. 17</u>	*NEVADA (CBSSN)	8 p.m. PT	» SDSU is 11-0 vs. Nevada in Viejas Arena in the MW era and is 13-1 all-time at home vs. the Wolf Pack.
<u>Jan. 20</u>	*at Boise State (CBS)	11 a.m. MT	» SDSU is 4-7 all-time in Boise incl. a 60-66 loss last year in one of the team's only two true road losses.
<u>Jan. 23</u>	*WYOMING (CBSSN)	6 p.m. PT	» Aztecs are 31-11 vs. the Cowboys in San Diego incl. 18-5 in VA. SDSU has won 15 straight in VA and has not lost at home since 2007 vs. Wyo.
<u>Jan. 30</u>	*at Colorado State (CBSSN)	7 p.m. MT	» SDSU is 12-5 in its last 17 at CSU incl. a 4-1 record in Moby Arena in the last five & 3 of those 4 Aztec wins have been by double digits.
<u>Feb. 3</u>	*UTAH STATE (Fox)	12:30 p.m. PT	» SDSU is 9-0 vs. Utah State at home since the Aggies joined the MW in '13-14 & seven of those nine wins are by double digits.
<u>Feb. 6</u>	*at Air Force (FS1)	8:30 p.m. MT	» The Aztecs are 24-17 all-time at USAFA; Aztecs are 7-2 in the last nine visits to Clune Arena, including wins in its last four in a row, all by double digits.
<u>Feb. 9</u>	*at Nevada (cBSSN)	5 p.m. PT	» Last year's loss in Reno snapped a 9-game win streak, regardless of location; Overall SDSU is 7-6 in games in Reno & 6-5 in Lawlor.
<u>Feb. 13</u>	*COLORADO STATE (CBSSN)	6 p.m. PT	» SDSU has won 11 of the last 13 regardless of location & swept (3-0) last season's meetings; 20-4 vs. Colorado State all-time in Viejas Arena .
<u>Feb. 16</u>	*NEW MEXICO (FS1)	7 p.m. PT	» The Aztecs 19.4 average margin of victory since 2019-20 is largest by any opponent in at least 25 years; 7-2 in last nine vs. UNM at home.
<u>Feb. 20</u>	*at Utah State (CBSSN)	7 p.m. MT	» SDSU is 5-4 at USU in the MW era & snapped the Aggies 3-game win streak in Logan, its longest losing streak on the USU home floor.
<u>Feb. 24</u>	*at Fresno State (CBSSN)	7 p.m. PT	» SDSU is 10-4 in Save Mart Center and has won the last five including a 45-43 rock fight-win last year in Fresno.
<u>Feb. 27</u>	*SAN JOSE STATE (CBSSN)	8 p.m. PT	» The Aztecs are 32-8 all-time vs. SJSU at home incl. 12-0 at VA and are 18-1 in their last 19 regardless of location, including 11 in a row.
March 5	*at UNLV (CBSSN)	8 p.m. PT	» Aztecs 21-2 in last 23 vs. UNLV (any location); SDSU 13-1 in its last 14 games vs. UNLV at Thomas & Mack Center
March 8	*BOISE STATE (FS1)	7 p.m. PT	» San Diego State is 8-3 all-time at home against the Broncos & its 20-pt loss at VA last year, is its second worst MW road loss since 2013-14.
	in West Championship (Thon		
	First Round (MWN)	TBA	» The Aztecs will be in search of their eighth Mountain West tournament championship.
	Quarterfinal (CBSSN)	TBA	» San Diego State has won tourney titles in 2002, 2006, 2010, 2011, 2018, 2021 & 2023.
	Semifinal (CBSSN)	TBA	» SDSU is 40-16 (.714) all-time at the MW Championship, representing the best overall record in league history.
March 16	Championship (CBS)	TBA	» San Diego State has won a Mountain West-high 16 conference crowns (regular season, tournament).

^{^ -} Continental Tires Main Event (Las Vegas, Nev.). # - SoCal Showdown (San Juan Capistrano, Calif.). * - Mountain West game. MW bye dates are Saturday, January 27 and March 2. SDSU will play single MW games vs. Wyoming and at Air Force. All times local to the site. Games and times are subject to change.

also the second time this season that the Houston native has totaled at least 30 points and at least 10 rebounds in a game. LeDee and Kansas' Hunter Dickinson, are the only Division I players with two games of at least 30/10 this year. LeDee joins Jamaal Franklin as the only Aztecs to have multiple 30/10 games and those two make up half of the number of times an Aztec has accomplished the feat.

- At SJSU, senior guard Lamont Butler reached double figure scoring for the fifth time in the last 10 games with 16 points. It was the sixth
 10-plus point effort of the year & 32nd of his career. Butler made multiple three-pointers for the 22nd time in his career (17-5) and fifth
 time this season (5-0).
- Senior wing Micah Parrish finished the San Jose State game with 13 points and led the team with three assists and added a rebound, steal and block. He reached double figure scoring for the 11th time in 15 appearances this year and for the 53rd time in his college career
- Senior forward Jay Pal scored 10 points at SJSU, his third double digit game of the year and 30th of his college career. In addition to his
 scoring, the senior from Omaha, Neb., pulled down a season-best nine boards and blocked two shots for the fourth time on the season and
 23rd time in his career.
- Brian Dutcher is in his seventh season as San Diego State's head coach and his 25th season on the Aztec sidelines. In his six-plus seasons
 as head coach, he has led the Aztecs to five conference titles, six Mountain West championship game appearances, a 165-49 (.771) overall
 record, the 2023 NCAA national championship game, has been named the national coach of the year, and twice the Mountain West Conference
 Coach of the Year.

BIG NOTES

- Forward Jaedon LeDee recorded his second game of at least 30 points and at least 10 rebounds of the season (also: vs. Washington —
 11/19/23) at San Jose State and is one of two players in the country who have accomplished the feat twice this season (also: Kansas' Hunter
 Dickinson).
- At San Jose State, Jacdon LeDee had San Diego State's eighth game of at least 30 points and at least 10 rebounds since the start of the 1996-97 campaign. LeDee and Jamaal Franklin have done it twice (Franklin did it on 2/25/12 vs. Colorado State and on 3/3/12 vs. TCU).

MEDIA RELATIONS

MEDIA RELATIONS OFFICE

Fowler Athletics Center 5302 55th Street, Suite 3014 San Diego, CA 92182 Office: 619.594.5547 Fax: 619.582.6541

RICHARD STERN

Assistant Athletic Director - Media Relations

Coaching Staff & Player Interviews E-Mail: rstern@sdsu.edu Office: 619.594.4348

STAY CONNECTED

- Athletics Website: goaztecs.com
- Twitter:@GoAztecs / @Aztec_MBB
- Facebook: facebook.com/goaztecs / AztecMBB
- Instagram: @goaztecs / aztec_mbb
- YouTube: youtube.com/goaztecscom

SERIES VS. NEW MEXICO

		leads, 49-44	00 1	A (1 E 0)
		na)		
		& Mack Center)		
		'eam 7-5 (H:		
ט נענ us iu us Ton 95	IINM I	Feam 5-7 (H:	Δ-1 Λ· Ω-4	I, IN. U-Z) I N· 1.91
MWC Fra	OIII	San Dieg	n State lead	r, IV. 1-27 lc 97-93
Dutcher vs	New	Mexico 6-3 (H:	3-1 A· 2-2	., 27 20 N·1-N
Date SD	NM	Location	0 1, A. Z Z	Score
.2.76		San Diego (SA)	W	78-58
0.20.76		Albuquerque *San Diego (SA)	L W	104-107
1.25.79 5.24.79		*Albuquerque	vv L	78-72 78-84
.19.80		*Albuquerque	Ĺ	72-73
14.80		*San Diego (SA)	W	76-74
.30.81 A.7.81		*Albuquerque *San Diego (SA)	L W	98-100 92-84
<u>w.7.01</u> l.14.82		*San Diego (SA)	W	78-62
20.82		*Albuquerque	W	86-79
3.83		*Albuquerque	W	61-37
<u>M.5.83</u> I.14.84		*San Diego (SA) (d) *Albuquerque	W W	77-73 74-68
11.84		*San Diego (SA) (d)	W	61-60
.18.85		*Albuquerque	Ĺ	85-94
16.85		*San Diego (SA)	W	99-80
<u>M.8.85</u> I.16.86		^N-El Paso, Texas (SF) *San Diego (SA)	W W	98-84 71-68
и.1.86		*Albuquerque	ot-L	92-95
1.3.87		*San Diego (SA)	L	84-88
F.14.87	10	*Albuquerque	L	66-76
I.14.88 F.12.88	18	*San Diego (SA) *Albuquerque	W L	64-59 85-93
1.21.89		*San Diego (SA) (d)	i	76-83
N.2.89		*Albuquerque	L	72-102
1.18.90		*San Diego (SA)	W	78-62
<u>:24.90</u> I.17.91		*Albuquerque *San Diego (SA)	L W	69-91 52-51
1.24.91		*Albuquerque	ï	68-79
1.16.92		*Albuquerque	L	68-90
l.25.92 l.17.93		*San Diego (SA) (d) *San Diego (PG) (d)	L	61-71 52-77
20.93		*Albuquerque	Ĺ	55-71
1.13.94		*Albuquerque	L	59-72
17.94		*San Diego (PG)	L	61-65
<u>N.10.94</u> I.9.95		^N-Salt Lake City (QF) *San Diego (PG)	L ot-W	46-61 72-69
25.95		*Albuquerque	L	42-67
.8.96	25	*Albuquerque	L	74-77
22.96		*San Diego (SA)	L	78-83
<u>N.7.96</u> I.7.99	15	^Albuquerque (QF) *Albuquerque	<u> </u>	75-94 60-90
8.99	17	*San Diego (CA)	Ĺ	60-85
5.00		*San Diego (CA) (d)	L	57-78
<u>:26.00</u> I.8.01		*Albuquerque *San Diego (CA)	<u>L</u> L	49-78 67-75
1.0.01		*Albuquerque (d)	Ĺ	54-72
2.02		*Albuquerque	W	78-65
28.02		*San Diego (CA)	W	84-71
1.25.03 1 .24.03		*Albuquerque *San Diego (CA)	L W	62-66 89-73
2.04		*San Diego (CA)	W	72-68
28.04		*Albuquerque	L	60-72
1.31.05		*Albuquerque	L	71-88
F.26.05 W.11.05		*San Diego (CA) ^N-Denver (PC) (SF)	L L	61-78 67-77
1.25.06		*San Diego (CA)	W	75-69
F.25.06		*Albuquerque (d)	W	73-66
1.17.07		*San Diego (CA) *Albuquerque	W ot-W	73-68
F.20.07 J.12.08		*Albuquerque	OT-VV W	81-74 72-67
F.13.08		*San Diego (CA)	Ľ	63-73
1.21.09		*San Diego (CA)	W	81-76
<u> 521.09</u>	1.5	*Albuquerque (d)	<u>L</u> W	49-75
J.5.10 F.6.10	15 15	*San Diego (VA) *Albuquerque (d) (:02.7)	w ot-L	74-64 86-88
M.12.10	8	^N-Las Vegas (SF)	W	72-69

- With their 72-61 victory over UNLV, the Aztecs won their 14th straight home game and have won 45 of their last 47 home games (45-2), 63 of their last 68 (63-5) and 72 of their last 78 (72-6).
- SDSU improved to 47-5 (.904) in their last 52 Mountain West home games and 27-2 (.931) in their last 29 MW home contests, following
 its win over UNLY.
- San Diego State's 27-point win against Fresno State was its largest margin of victory of the season against a Division I opponent and largest since a 34-point triumph over Kennesaw State on Dec. 12. 2022 (W. 88-54).
- The Aztecs improve to 46-5 (.902) in their last 51 Mountain West home games and 26-2 (.929) in their last 27 MW home contests.
- The Aztecs snap Gonzaga's 59-game home winning streak against non-conference opponents (last loss was a 71-66 setback against UCLA
 on Dec. 12, 2015).
- SDSU hands Gonzaga its second home loss in its last 90 games (88-2) (since Jan. 27, 2018).
- The Aztecs hand Gonzaga their largest home loss since an 11-point setback on Dec. 8, 2012 vs. No. 13 Illinois.
- Gonzaga had gone 173 straight home games without losing by 10 or more points prior to the Aztecs 84-74 win, which was the second-longest active streak in the country since at least the 1996-97 season.
- Gonzaga has now lost by 10 or more points at home just three times since the 2007-08 campaign.
- San Diego State improves to 12-9 (.571) under Brian Dutcher against AP Top-25 teams. The Aztecs were 29-98 (.228) against AP Top-25 teams prior to Dutcher taking over as head coach in 2017-18.
- San Diego State has won 63 of its 68 home games (62-5) since the start of the 2019-20 season, and its five home losses are tied for the
 third fewest in the nation in that time frame.
- The 14-point victory over Stanford is the Aztecs largest over a Pac-12 opponent since beating No. 20 UCLA by 15 points (73-58) on Nov. 5, 2020.
- San Diego State committed just seven turnovers in the game against Stanford. In its three games against Pac-12 opponents this season, SDSU has only 20 turnovers (6.7 per game) while its three Pac-12 opponents have 43 (14.3 per game).
- Against Saint Katherine, junior guard Reese Waters became the first Aztec since at least the 1996-97 season to score 15 points in a
 game with multiple assists and no turnovers in 16 or less minutes.
- Micah Parrish (15 points, 10 rebounds) and Jaedon LeDee (13 points, 10 rebounds) finished the UC San Diego game with double doubles. It marked the 54 time since 1979 that two Aztecs had a double double in the same game and first since Winston Shepard (20 points, 10 rebounds) and Malik Pope (10 points, 12 rebounds) did it against Washington on March 21, 2016, in the second round of the 2016 NIT.
- Reese Waters was named the SoCal Showcase MVP; scored a career-high 24 points and grabbed a career-best seven rebounds while also
 going 10-of-10 from the charity stripe vs. California.
- Against Washington, Jaedon LeDee became the first Aztec since at least 1996-97 to have at least 34 points and 17 rebounds in a game
 and is the only player in Mountain West history to do it and shoot at least 50.0 percent.
- Following the Washington game, Jaedon LeDee was the second Division I player over the last 10 seasons to score 20+ points on at least 55.0 percent shooting in the first five games of a season, joining Obi Toppin in 2019-20 enroute to the Wooden Award.
- San Diego State won the Continental Tire Main Event (CTME) championship and has won the tournament title in three of its four appearances in MTEs in Las Vegas. (also: 2010 Las Vegas Holiday Hoops Classic & 2019 Continental Tire Las Vegas Invitational and was the runner up at the 2015 Continental Tire Las Vegas Invitational).
- Jaedon LeDee was named the Tournament MVP and along with Micah Parrish were selected for the all-tournament team at the
 Continental Tire Main Event.
- A day after being named the CTME Most Valuable Player, LeDee was honored as the Mountain West Player of the Week and earned
 National Player of the Week distinction by NCAA March Madness National, the Lute Olson Award, Oscar Robertson Award and ESPN.

CLOSING THEM OUT

San Diego State is one of the elite teams when it comes to closing out opponents and chalking up the wins.

- SDSU is 11-0 this year, 147-10 under Brian Dutcher and 400-14 in its last 414 games in which it has a lead with five minutes to play.
- The Aztecs have won 13 in a row in games that have been decided by one possession or which have gone into overtime.
- Since Brian Dutcher took control of the program (since the start of the 2017-18 season), San Diego State has won 23 of 35 games (23-12) which have been decided by one possession or which have gone into overtime.

LEDEE GARNERS INCLUSION ON MID-SEASON NATIONAL PLAYER OF THE YEAR WATCH LISTS

Senior forward Jaedon LeDee received national recognition when both the Lute Olson and John R. Wooden Awards released their mid-season watch lists and LeDee earned inclusion on both.

A senior out of Houston, LeDee is the nation's fifth leading scorer, averaging 22.0 points per game, and ranks in the top-20 nationally in six additional statistical categories, including No. 9 in free throw attempts (128), No. 12 in points (330), free throws (94) and double doubles (8). In addition, he is No. 17 in field goals (113), and No. 19 in offensive rebounds per game (3.60).

LeDee has scored in double figures in each of his 15 appearances this season, reached 20 points in 10 of those contests, and totaled 30-plus points twice. He is one of two players in the nation who have multiple 30-plus point, 10-plus rebound games (also: Kansas' Hunter Dickinson). He has led the Aztecs in scoring in 11 games, in rebounding 12 times and in assists twice.

Sponsored by the Los Angeles Athletic Club and chosen by a poll of national college basketball experts based on their performances during the 2023-24 season thus far, the list comprises 25 student-athletes who are front-runners for the sport's most prestigious honor, the John R. Wooden Award. The winner of the Award will be announced following the NCAA Tournament in April.

The Lute Olson Award is named in honor of Hall of Fame coach Lute Olson, who won 776 games in 34 seasons, and was enshrined in the Naismith Memorial Basketball Hall of Fame in 2002. The recipient of the award is determined by a 10-member voting committee, which consists of current and former head coaches, as well as two senior staff members of collegeinsider.com. The Lute Olson Award winner will be announced at the 2024 Final Four in Phoenix, Ariz.

ROAD (AND NEUTRAL) WARRIORS

San Diego State will play three neutral site and 13 true road games during the 2023-24 regular season and here are some road and neutral site facts about SDSU:

- Since the start of the 2009-10 season, San Diego State's 104-61 (.630) record in road games is the fifth best in the nation.
- Since the start of the 2009-10 season, San Diego State's 67-32 (.677) record in neutral site games (min. 95 games) is the sixth best in the nation.
- Since the start of the 2009-10 season, in a minimum of 250 games, San Diego State's 171-93 (.648) record in road/neutral games is
 the fifth best in the nation.

Since the start of the 2009-10 season, San Diego State's 74-45 (.622) record in road games against the Mountain West, leads the
conference.

AZTECS AT NO. 19/19 IN NATIONAL POLLS

Winners of its last six games, including a 10-point victory at Gonzaga, which has only lost twice in its last 92 home games, the San Diego State men's basketball team returned to both the Associated Press Top 25 and USA Today Coaches Polls, slotting in at No. 19 in both organization's rankings. SDSU totaled 386 points in the AP poll and 198 in the Coaches poll and is one of three Mountain West programs to be ranked this week.

With its appearance in this week's AP poll, San Diego State is ranked for the 104th week since the start of the 2010-11 season, more than any other program in the state of California in that time frame.

San Diego State is ranked No. 19 for the sixth time in school history. SDSU has appeared in every position in the poll between No. 4 and No. 25, except for No. 12.

3-0 STARTS

Since the start of the 2007-08 season, San Diego State has opened its Mountain West slate with a 2-0 record 11 times in 18 seasons.

- In seven of the previous 10 years in which it has had 2-0 starts (7-3, 70.0 percent), SDSU has won its next game to go 3-0.
- In that time frame, San Diego State has gone on to open its conference slate 4-0 three times (2007-08, 2011-12, 2022-23) and 5-0
 one time (2010-11).
- The Aztecs have opened its league schedule with double digit wins three times (10-0 in 2013-14, 11-0 in 2015-16 and 15-0 in 2019-20)
- San Diego State has never had an undefeated season in Mountain West games. Its best league record is 17-1 in 2019-20.

CALIFORNIA DREAMIN' FOR SDSU...CALIFORNIA NIGHTMARE FOR IN-STATE OPPONENTS

- Since the start of the Coach Dutcher/Fisher era (1999-2000), the Aztecs are 142-35 (.802) against 24 of the other 25 current Division I schools in California (SDSU has not played Cal Baptist), and have a winning record against all but four of those 24 opponents.
- In the last 103 home games against those 24 opponents, San Diego State is 92-11 (.893).
- In program history against the 24 schools, the Aztecs are 476-325 (.594) overall.

San Diego State is 9-0 against in-state competition this year, having already defeated Cal State Fullerton, Long Beach State, Saint Mary's, California, UC San Diego, UC Irvine, Stanford, Fresno State, at San Jose State, with games at Fresno State (2/24) and vs. San Jose State (2/27) to come.

STREAKS ON THE LINE FOR THE AZTECS ON SATURDAY

When the Aztecs play New Mexico on Saturday here are the streaks that are on the line for SDSU:

- 44-game win streak when shooting 50 percent or better.
- 31-game win streak when scoring between 80-89 points.
- 31-game win streak when attempting more free throws than its opponent.
- 25-game win streak when holding its opponent 40.0 percent or less shooting from the floor.
- 21-game win streak when holding its opponent to under 60 points.
- 21-game win streak when outrebounding its opponent.
- 19-game win streak when leading with five minutes to play.
- 19-game win streak when leading at the half.
- 13-game win streak in games decided by one score (three or fewer points) or which have gone into overtime.
- 11-game win streak in games played on Saturday.
- 6-game win streak when it's bench outscores its opponents.

DUTCHER KEEPS THE PARTY GOING

Brian Dutcher has been on The Mesa for now 25 seasons, 18 of them as the top man on San Diego State Hall of Fame Head Coach Steve Fisher's bench. In that time, he's experienced 551 victories, 16 Mountain West titles and helped the Aztecs to 17 postseason tournaments, including 12 NCAA appearances, a three of Sweet 16 berths (2011, 2014, 20223) and last season past the Sweet 16, to the Elite 8, Final Four and 2023 national championship game.

- Since his ascension to the top job, prior to the 2017-18 season, he has captured six Mountain West crowns and guided his team to the championship game in the league tournament each of his six years.
- In his inaugural campaign, in 2017-18, he was the only first-year Division I head coach to guide his team to the NCAA Tournament.
- He is the only head coach in program history to win at least 21 games in each of his first six seasons.
- His 151 wins in his first six seasons are a program record for victories in a coach's first six campaigns.
- His 165 wins to date are the most of any head coach who started at his current institution at the start of the 2017-18 season.
- At the start of the 2023-24, in a minimum of 100 games coached, Brian Dutcher ranked No. 4 among winningest head coaches nationally with a .763 winning percentage.
- Dutcher is the No. 24-ranked head coach in the nation according to CBSSport.com top-25 and 1 coaches' rating.

KEYS TO VICTORY

- San Diego State is 13-0 this season when leading at the half. (SDSU is 204-24 (.895) in the last 228)
- San Diego State is 12-0 this season when leading with five minutes to play. (SDSU is 401-15 (.964) in the last 416)
- San Diego State 6-1 this season when scoring first. (SDSU is 228-57 (.800) in the last 285)
- San Diego State is 10-0 this season when it outrebounds its opponent. (SDSU is 261-38 (.873) in the last 299)
- San Diego State is 10-0 this season when it attempts more free throws than its opponent. (SDSU is 245-33 (.881) in the last 278)
- San Diego State is 11-1 this season when it shoots a higher field goal percentage. (SDSU is 297-19 (.940) in the last 316)
- San Diego State is 8-0 this season when its opponent shoots 40% or lower. (SDSU is 314-39 (.890) in the last 353)
- San Diego State is 5-0 this season when it holds its opponent to under 60 points. (SDSU is 96-7 (.932) in the last 103)
- San Diego State is 8-2 this season when it commits fewer turnovers than its opponent. (SDSU is 157-29 (.844) in the last 186)

CEDII	EC V	C VIE	W MEXICO (continu	ls.	
SEVII	E) A	J. NE	W MEXICO (confini	Jed)	
J.15.11	6		*Albuquerque (d)	W	87-77
<u>F.16.11</u>	6		*San Diego (VA)	W	68-62
J.18.12	16		*Albuquerque	W	75-70
F.15.12	13		*San Diego (VA)	L	67-77
M.10.12	18		^N-Las Vegas (CH) (d)	L	59-68
J.26.13		15	*San Diego (VA) (d)	W	55-34
F.27.13		14	*Albuquerque	L	60-70
M.15.13		15	^N-Las Vegas (SF)	L	50-60
F.22.14	6		*Albuquerque	L	44-58
M.8.14	10	21	*San Diego (VA) %	W	51-48
M.15.14	8	20	^N-Las Vegas (CH) (d)	L	58-64
J.6.15			*San Diego (VA)	W	56-42
F.17.15			*Albuquerque	W	63-46
F.6.16			*San Diego (VA) (d)	ot-W	78-71
M.1.16			*Albuquerque	W	83-56
J.1.17			*San Diego (VA) (d)	L	62-68
M.4.17			*Albuquerque	L	59-64
J.20.18			*Albuquerque	L	75-79
M.10.18			^N-Las Vegas (CH) (d)	W	82-75
J.15.19			*San Diego (VA)	W	97-77
F.5.19			*Albuquerque	L	70-83
J.29.20	4		*Albuquerque	W	85-57
F.11.20	4		*San Diego (VA) %	W	82-59
F.3.21			*N-Lubbock, Texas	NM forefit,	no contest
F.5.21			*N-Lubbock, Texas	NM forefit,	no contest
J.31.22			*San Diego (VA)	W	72-47
J.14.23	23		*San Diego (VA)	L	67-76
F.25.23	22		*Albuquerque (:00)	W	73-71
% - clinched	outrigh	regular-se	ason title.		

d - day; PG - Peterson Gym; SA - Sports Arena; CA - Cox Arena; VA - Viejas Arena; PC - PCAA Tournament; SF - Semifinal; QF - Quarterfinal; CH - Championship; N - Neutral site; * - conference game; ^ - conference tournament; 0:00 - The time denotes when a game-winning shot, within the final 10 seconds was made. The number below team name in the top column refers to Associated Press ranking at game time.

AZTECS IN THE NCAA TOP-100 (through Jan. 10)

TEAM RANKINGS

W/L Percentage (No. 8)	
Three-Point Percentage Defense (No. 37)	
Field Goal Percentage Defense (No. 36)	
Free Throws Made per Game (No. 35)	
Scoring Defense (No. 63)	66.0
Free Throw Attempts per Game (No. 47)	
Scoring Margin (No. 53)	+11.3
Free Throw Percentage (No. 82)	
Turnover Margin (No. 84)	
Defensive Rebounds per Game (No. 98)	
Rebound Margin (No. 88)	+4.5
Turnovers per Game (No. 81)	

PLAYER RANKINGS

Lamont Butler (Guard) Assist-to-Turnover Ratio (No. 49).....

Jaedon LeDee (Forward)					
Points per Game (No. 5)	22.0				
Free Throw Attempts (No. 9)	128				
Double Doubles (No. 12)					
Free Throws (No. 12)					
Points (No. 12)	330				
Field Goals (No. 17)	113				
Offensive Rebounds per Game (No.19)	3.60				
Field Goal Percentage (No. 49)					

Reese Waters (Guard)

Rebounds (No. 55)

2023-24 MW STANDINGS (through Jan. 9)

	Cor	ıferer	ıce	Overa	ıll
	W	L	Pct.	W L	. Pct
Utah State (20/23)	3	0	1.000	15 1	.938
San Diego State (19/19)	3	0	1.000	14 2	.875
Nevada (rv/rv)	2	0	1.000	15 1	.938
Boise State	2	0	1.000	11 4	.733
UNLV	1	1	.500	8 6	.571
Colorado State (17/18)	1	2	.333	13 3	.813
New Mexico (/rv)	1	2	.333	13 3	.813
Wyoming	1	2	.333	8 8	.500
Air Force	0	2	.000	7 7	.500
Fresno State	0	2	.000	7 8	.467
San Jose State	0	3	.000	7 9	.438

AZTECS VS. MOUNTAIN WEST

vs. CURRENT MEMBERSHIP

Record: 432-312 (H: 250-91, A: 143-200, N: 39-21)

Streak: W7 (last: J.9.24 at San Jose State)

	Overall W-L	Home W-L	Away W-L	Neu. W-L	Strk
Air Force	64-24	35-6	24-17	5-1	W8
Boise State	18-11	10-3	4-7	4-1	Ll
Colorado State	51-43	30-14	15-27	6-2	W4
Fresno State	71-56	41-20	26-33	3-3	W9
Nevada	25-7	13-1	7-6	5-0	<u>L1</u>
New Mexico	44-49	28-14	13-30	3-5	W1
San Jose State	48-35	32-8	14-26	2-1	W11
UNLV	43-37	20-13	22-22	1-2	W6
Utah State	18-9	9-1	5-5	4-3	W4
Wyoming	50-41	31-11	13-27	6-3	W10
TOTAL	432-312	248-91	143-200	39-21	

MOUNTAIN WEST PLAYER OF THE WEEK

Nov. 13	Kenan Blackshear, Gr., G, Nevada
	(Freshman) Cam Manyawu, F, Wyoming
Nov. 20	Jaedon LeDee, Sr., F, San Diego State
	(Freshman) JT Toppin, F, New Mexico
Nov. 27	Isaiah Stevens, Gr., G, Colorado State
	(Freshman) JT Toppin, F, New Mexico
Dec. 4	Isaiah Stevens, Gr., G, Colorado State
	(Freshman) Tru Washington, G, New Mexico
Dec. 11	Donovan Dent, So., G, New Mexico
	(Freshman) JT Toppin, F, New Mexico
Dec. 18	Ian Martinez, Sr., G, Utah State
	(Freshman) Dedan Thomas Jr., G, UNLV
Dec. 26	Jarod Lucas, Sr., G, Nevada
	(Freshman) JT Toppin, F, New Mexico
Jan. 2	
	Grest Osobor, Jr., F, Utah State
	(Freshman) Mason Falslev, G, Utah State

2023-24 MW PREDICTED ORDER OF FINISH

Place	Team	Points (1st place votes)
1.	San Diego State	333 (25)
2.	Boise State	299 (4)
3.	New Mexico	278 (1)
4.	Nevada	240 (1)
5.	Colorado State	218
6.	UNLV	199
7.	San Jose State	124
8.	Fresno State	115
9.	Utah State	105
10.	Wyoming	74
_11.	Air Force	61

HOW WE WIN

For San Diego State, defense is the calling card. Following the games of Jan. 6, SDSU is ranked No. 18 in KenPom's Adjusted Defensive Efficiency.

- San Diego State has won 108 of its last 117 games (108-9; 92.3 percent) when holding its opponent to less than 60 points.
- San Diego State is 89-4 (95.7 percent) the last 93 times it has outrebounded its opponent.
- San Diego State has won 199 of its last 227 games (199-28; 87.7 percent) when it limits its opponent to 30.0 percent or less from 3-point range.
- In its last 416 games in which it has forced at least 10 turnovers, San Diego State has won 333 times (333-83; 80.0 percent).
- San Diego State is 66-10 (86.8 percent) in its last 76 games in which it had blocked at least three shots.
- San Diego State has won 32 of its last 36 games (32-4; 88.9 percent) when it limits its opponent to five or fewer offensive rebounds.
- San Diego State is 67-16 (80.7 percent) in its last 83 games in which it has at least five steals.
- San Diego State is 33-4 (89.2 percent) when Lamont Butler has multiple steals in a game.
- San Diego State is 17-2 (89.5 percent) when Jacdon LeDee has at least five defensive rebounds.

NON-CONFERENCE RECAP

Here is a brief look at the Aztecs non-conference slate:

- San Diego State finished the non-conference schedule with a 6-0 home record and owns a 98-10 mark in non-conference home games since the start of the 2002-10 season.
- Since the start of the 2019-20 campaign, San Diego State is 27-1 in non-conference home games and, including this season, has not lost
 a non-conference home contest in four of the last five seasons. It's lone non-conference home loss since the start of the 2019-20 was a
 62-72 defeat at the hands of Brigham Young on Dec. 18, 2020.
- San Diego State finished the non-conference slate 4-2 in Quad 1 & Quad 2 games, with both its losses coming in Quad 1 road games (at Brigham Young and Grand Canyon) and a Quad 1 win at Gonzaga.
- The Aztecs went 3-0 in neutral site games and won the 2023 Continental Tire Main Event in Las Vegas after defeating Saint Mary's 79-54
 and Washington 100-97. They then played California in the SoCal Showcase in San Juan Capistrano, Calif., and beat the Golden Bears
 76-67 to win that event.
- Three of San Diego State's four true road games were Quad 1 games and SDSU went 2-2 on the road in those games including 1-2 in Quad 1 contests.
- Senior forward Jaedon LeDee, following the Continental Tire Main Event, was named Mountain West Player of the Week, NCAA March
 Madness National Player of the Week, Lute Olson Award National Player of the Week, ESPN National Player of the Week, Oscar Robertson
 Award National Player of the Week, and Continental Tire Main Event Most Valuable Player.
- Junior wing Reese Waters was named the SoCal Showcase Most Valuable Player.

HOME COURT ADVANTAGE

San Diego State has advanced to the NCAA tournament 10 of the last 12 seasons in which a national championship has been crowned, and has an NIT national semifinalist appearance during that span as well. One reason for the success is that Viejas Arena is a very tough place for opponents. Since the start of the 2009-10 campaign, San Diego State has the seven-highest winning percentage in the country, amassing a 207-25 home record, winning 89.2 percent of its home games during that span.

In the midst of the 2023-24 season, here are a few of the categories to keep an eye on.

- In its last 243 home games, San Diego State has compiled a 217-26 mark (89.3 percent), including a 114-12 record (90.5 percent) in its last 126 home games against non-conference competition.
- Since the start of the 2002-03 season, San Diego State has a 147-30 (83.1 percent) home record against conference opponents.
- Since the start of the 2012-13 campaign, the Aztecs are 162-21 (88.5 percent) at home, including a 73-9 (89.0 percent) record in non-conference home contests during that stretch and 71-7 (91.0 percent) against non-top 25 non-conference foes.
- The Aztecs are 79-11 (87.8 percent) in their last 90 conference home games and 79-9 (89.8 percent) in their last 88 non-conference home games.

MORE HOME COOKING

- In the last 67 home games, San Diego State is 62-5 (.925), with an average scoring margin of +16.9 points in those victories. In 48 of
 those 62 home wins, the game was decided in the Aztecs' favor by at least nine points.
- The Aztecs current 19-game non-conference home court win streak, started on November 9, 2021, against UC Riverside, is the second-longest in school history, trailing a 27-game win streak from Nov. 22, 2008 to Nov. 30, 2011.
- The Aztecs are 49-5 (90.7 percent) in their 54 Mountain West Conference home games since January 24, 2018.
- San Diego State is 73-6 (92.4 percent) in its last 79 home games dating back to January 1, 2019.
- San Diego State has never had an undefeated home season as a Division I program. The last time the Aztecs made it through the home
 portion of the schedule unscathed was 1966-67. That season, San Diego State went 16-0 at home enroute to a 24-5 record. In the Division
 I era, SDSU has ended the home portion of its schedule with a single loss on nine occasions (1977-78, 2009-10, 2010-11, 2012-13, 201314. 2014-15. 2019-20. 2021-22 and 2022-23).

WATERS NAMED MW PLAYER OF THE WEEK & TO OSCAR ROBERTSON NATIONAL TEAM OF THE WEEK

For leading all scorers with 22 points with five rebounds, two assists and two steals without committing a turnover or foul in the Aztecs' 84-74 victory at No. 13/16 Gonzaga on Dec. 29, junior wing Reese Waters was named the Mountain West Men's Basketball Player of the Week and was included on the USBWA's Oscar Robertson National Team of the Week.

- Waters went 8-of-11 from the floor (.727), including hitting 3-of-5 three-pointers (.600) and was 3-of-4 (.750) from the free throw line
 in a team-high 35:28 of action.
- Scored 15 of his 22 points in the second half, including nine points in an 18-3 run over 3:40 (from 17:0- to-13:26), which gave SDSU its largest lead of the game, 15-points at 62-47.
- Four of his eight buckets came with the scored tied or SDSU up or down by three points, including a 3-pointer with 6:03 to play and the Zags within three, 68-65.
- He became just the second Aztec under Brian Dutcher to record at least 20 points, two assists, two steals and zero turnovers in a game (also Malichi Flynn at UNLV on Jan. 26, 2020).

The honors are the first for Waters this year and the second each for an Aztec this season.

PERFECT FROM THE LINE GOES BY THE WAYSIDE

Junior wing Reese Waters began the season a perfect 40-of-40 from the free throw line through the 12th game of the year.

- At Gonzaga, Waters pushed the streak to 43-of-43, but with 23 seconds to play saw his final attempt rim out.
- Nationally through the games of Jan. 3, he has made 43-of-44 attempts (97.7 percent) from the charity stripe which is the best percentage
 in the nation. (qualifying players need to make a minimum of 2.5 made per game & compete in 75 percent of his team's games)
- In available records, no Aztec has finished a season without a miss. The single-season free throw percentage leader at San Diego State is Kim Goetz who was 74-of-82 (90.2 percent) from the charity stripe in the 1978-79 campaign.

SEEING DOUBLES

Through its first 16 games, three Aztecs have combined to record 10 double doubles.

- San Diego State's nine double doubles so far in 2023-24 are the most in a season since the 2018-19 squad totaled 13.
- If SDSU maintains its current pace of a double double every 0.5 games, it will finish the regular season with 16, tied for seventh most since
 the start of the 1975-76 season.
- The Aztecs' record for double doubles in a season since the start of 1975-76 is 36 in 2010-11, followed by 30 in 1983-84 and 1975-76.
- The most players in a single season to achieve a double double since the start of the 1975-76 campaign is seven in the 1976-77 season.
- Senior forward Jaedon LeDee leads the team with eight double doubles in 15 appearances, Reese Waters and Micah Parrish have one each.
- LeDee has a double double in three of his last five games. The record for consecutive games with a double double in a single season, since
 the start of 1975-76, is eight by Michael Cage in 1983-84...and he did it twice that year.
- The most consecutive double doubles for the program are Michael Cage's nine, which covered the final game of 1982-83 and the first eight of 1983-84.

CHECK THE COLLAR

If you look closely at the back of the Aztecs uniforms, you'll notice a silver tag on the collar, and here is what is signifies:

- On the outside of the tag is the intertwined San Diego State "SD" logo and on the inside of the collar is the term "Elite."
- The collar tags are given by Nike to signify a team that has participated in the Final Four.
- The Aztecs will wear the tag on their home, away and N7 jerseys.

PASSING 1,000 POINTS

When the Aztecs played at Grand Canyon on Dec. 5, senior wing Micah Parrish started the game with 996-career points, scored 10 points in the game to pass the 1,000-point milestone and enters the New Mexico matchup with 1,077-career points.

Parrish is the fifth player to reach 1,000-career points while wearing an Aztec kit since the start of the 2019-20 season. (also: Malachi Flynn
& Matt Mitchell in 2019-20, Jordan Schakel in 2020-21 and Matt Bradley in 2022-23). Note: Flynn scored 564 of his 1,355-career points
while at SDSU, Bradley, who scored 2,322-career points, had 1,033 at San Diego State and 1,289 at California, and Parrish has scored 460
in Scarlet and Black & 617 at Oakland.

SERIES HISTORY VS. NEW MEXICO

This is the 94th meeting between New Mexico and San Diego State with the Lobos owning a 49-44 advantage in the series.

- Since 2010, San Diego State has won 17 of the 29 meetings (17-12) with New Mexico, regardless of location.
- Since the 2005-06 campaign, San Diego State has won 23 of the last 36 meetings (23-14).
- Brian Dutcher has been on the Aztec sideline for 27 of SDSU's 44 all-time wins vs. New Mexico and 10 of the school's 13 victories at The Pit
- Since 2006, San Diego State has beaten the Lobos on Bob King Court nine times. Since that MW championship season, the Aztecs are
 9-7 at The Pit
- San Diego State has handed New Mexico nine of its last 58 losses at The Pit (since Feb. 25, 2006). SDSU is 9-6 (57.1 percent) during
 that time frame, while the rest of the nation is 49-217 (18.4 percent).
- San Diego State has won nine of the last 12 (9-3) and 11 of the last 15 (11-4) at Viejas Arena vs. New Mexico.
- Twelve of the last 18 meetings between SDSU and UNM at Viejas Arena have been decided by 10 points or less, and 13 of the last 27
 have also had a winning margin of 10 or less.
- At neutral sites, New Mexico has won five of the eight all-time meetings (5-3).
- San Diego State has made at least 11 free throws in 11 of the last 13 meetings against the Lobos (171 total; 14.3 FTM/gm).
- The Aztecs have held New Mexico to 42.9 percent shooting or less in 13 of the last 16 meetings between the teams. During that stretch New Mexico is 341-of-883 from the field (38.6 percent).
- Since the start of the 2014-15 campaign, three of New Mexico's seven lowest field goal percentage games have come against San Diego State, including a 30.8 percent shooting effort in a 47-72 loss to the Aztecs on Jan, 1, 2022.
- All-time series meetings against New Mexico can be found in the columns on page four and five.
- Career stats of current San Diego State student-athletes against the Lobos are located below:

Pl	ayer R	ecord	GP	GS	MinAvg.	FG-A	Pct.	3FG-A	Pct.	FT-A	Pct.	OR	DR	TR	RPG	Ast.	T0	Blk.	Stl.	Pts.	PPG
TR	AMMELL, Darrion	1-1	2	2	58-29.0	7-23	.304	4-14	.286	4-10	.400	0	3	3	1.5	3	2	0	2	22	11.0
Bl	UTLER, Lamont	2-1	3	3	73-24.3	11-28	.393	4-11	.364	2-2	1.000	3	8	11	3.7	10	7	0	5	28	9.3
P/	ARRISH, Micah	1-1	2	0	40-20.0	6-13	.462	1-5	.200	3-7	.750	2	3	5	2.5	2	2	0	0	16	8.0
LE	DEE, Jaedon	1-1	2	0	32-16.0	2-5	.400	0-1	.000	0-0	.000	1	2	3	1.5	2	2	2	0	4	2.0
Αl	LGER, Cade	1-0	1	0	3-3.0	0-0	.000	0-0	.000	0-0	.000	0	0	0	0.0	0	0	0	0	0	0.0
SA	AUNDERS Fliigh	0-1	- 1	0	4-4 0	0-0	000	0-0	.000	0-0	000	0	2	2	2.0	- 1	0	0	0	0	0.0

LAST TIME VS. NEW MEXICO

No. 22 San Diego State 73, New Mexico 71

Feb. 25, 2023 | The Pit | Albuquerque, N.M. | Attn: 15,431

AZTEC COACHING STAFF

HEAD COACH

BRIAN DUTCHER

- Seventh season as head coach (165-49 record)
- 25th year at San Diego State
- 1989 NCAA Champion
- 4 NCAA title game appearances
- 20 NCAA tournament appearances
- 16-time Mountain West champion
- 2020 USA Today National Coach of the Year
- 2020 &2021 MW Coach of the Year (coaches & media)
- 2020 & 2021 NABC District 17 Coach of the Year
- 2020 USBWA District IX Coach of the Year

ASSISTANT COACH

DAVE VELASQUEZ

- 22nd season at San Diego State / 11th as AC
- Started as a student manager in 2002-03, then head manager, walk-on, scholarship athlete, director of player development and now AC

ASSISTANT COACH

CHRIS ACKER

- 5th season with San Diego State
- 9th year as a Division I AC
- Was 92-9 in six years as HC at Citrus College in Los Angeles
- Won a state title w/Citrus College in 2008
- Played professionally both internationally and domestically

ASSISTANT COACH

JAYDEE LUSTER

- 3rd season with San Diego State
- 8th as a Division I AC

ELITE LEADERS

Through his first six-plus seasons, head coach Brian Dutcher has led the Aztecs to 165 wins, the most by any SDSU coach in the 102+ seasons of basketball on The Mesa.

Since the start of the 2017-18 season only two first time head coaches who were hired that year, have amassed at least 145 victories:

1. Brian Dutcher, San Diego State (165)

2. Bob Richey, Furman (145)

AP APPEARANCES (since 2010-11)

 California schools ranked by total number of appearances.

 Rk.
 Team
 No.

 1.
 San Diego State
 104

 2.
 UCLA
 86

 3.
 Saint Mary's
 53

 4.
 USC
 38

 5.
 California
 11

AZTECS IN THE MOUNTAIN WEST (through games of Jan. 9)

TEAM RANKINGS

Scoring Offense (No. 5)				
Scoring Defense (No. 4)				
Scoring Margin (No. 5)+11.31/g				
Field Goal Percentage (No. 11)				
Field Goal Percentage Defense (No. 2)				
Three-Point Field Goals Made (No. 6)7.13/g				
Three-Point Field Goal Percentage (No. 10)				
Three-Point Field Goal Percentage Defense (No. 2)				
Free Throw Percentage (No. 3)				
Rebounding Offense (No. 2)				
Rebounding Defense (No. 8)				
Rebounding Margin (No. 4)+4.50/g				
Offensive Rebounds per Game (No. 2)11.13/g				
Defensive Rebounds per Game (No. 4)				
Assists (No. 8)				
Assist-to-Turnover Ratio (No. 7)				
Turnover Margin (No. 6)+2.06/g				
Steals (No. 5)				
Turnover Margin (No. 6) +2.06/g Steals (No. 5) 7.63/g Blocked Shots (No. 7) 3.56/g				
DI AVED DANIVINCE				

PLAYER RANKINGS

<u> Luliioili Dollei (Odulu)</u>	
Assist-to-Turnover Ratio (No. 4)	2.65:1
Assists (No. 9)	3.31/g
Miles Heide (Forward) Offensive Rebounds (No. 14)	1.56/g
Jaedon LeDee (Forward)	
Scoring (No. 1)	22.00/g
Offensive Rebounds (No. 1)	
Rebounding (No. 2)	8.80/g
Defensive Rebounds (No. 5)	
ield Goal Percentage (No. 7)	574
ree Throw Percentage (No. 9)	
Micah Parrish (Guard)	

Reese Waters (Guard)

2023-24 PLAYER HONORS

Free Throw Percentage (No. 1).....

Jaedon LeDee

Mountain West Player of the Week (Nov. 20)

Lute Olson Award Mid-Season Watch List (Jan. 10)
John R. Wooden Award Mid-Season Watch List (Jan. 10)
NCAA March Madness National Player of the Week (Nov. 20)
Lute Olson Award National Player of the Week (Nov. 20)
ESPN National Player of the Week (Nov. 20)
Oscar Robertson Award National Player of the Week (Nov. 21)
Continental Tire Main Event Most Valuable Player

Micah Parrish

Continental Tire Main Event All-Tournament Team

Continental Tire Main Event All-Tournament Team

Lamont Butler

Preseason All-Mountain West

Reese Waters

Mountain West Player of the Week (Jan. 2)

Oscar Robertson Award National Player of the Week (Jan. 3) SoCal Showcase Most Valuable Player

Preseason Mountain West Newcomer of the Year

Purple - denotes in-season Mountain West honors

Black - denoted in-season honors Red - denotes preseason honors Saturday night.

After Jaelen House's steal and end-to-end run for a layup with 5.6 seconds left gave New Mexico a 71-70 lead, Butler unhurriedly brought the ball up court before dropping his shot, giving him 10 points for the Aztecs (23-5, 14-2 Mountain West).

"I got the ball with around 5 seconds to go," Butler said. "I got to half court and I fumbled it a little bit. As soon as I looked up, there were 2 seconds left and I knew I had to let it go. I'm just happy the shot went in."

It appeared Micah Parrish's 3-pointer with 23 seconds left that put San Diego State up 70-66 was going to be enough. But Jamal Mashburn Jr. was fouled on a 3-point attempt with 16.7 seconds remaining and he hit all three free throws - setting the stage for the wild closing sequence.

"I was calm," Butler said. "I knew Dutch (Aztecs coach Brian Dutcher) drew up the play for me, so I knew I had to make a play to win the game. So many hours I put in, I came out today and shot the shot and I'm glad it went in."

Dutcher said the play was actually designed for Butler to take the ball to the basket.

"Obviously, I didn't draw a play up for Lamont to come down and shoot a 3 with 6 seconds," he said. "I said we have six dribbles with 6 seconds. We tried to get him up the sidelines and get him to the rim, try to win it at the rim.

"But he came to the middle, I don't know if they sent him to the middle or he came there, but he had the poise to raise up and knock down a really hard 3-point shot."

New Mexico coach Richard Pitino said the long shot took the Lobos by surprise.

"We played hard. We shared the ball pretty well. They just made a big 3 at the end," he said. "I thought they would go to Bradley with something. I thought it was kind of gutsy for them to knock down a 3."

Darrion Trammell scored 18 points to lead the Aztecs, while Matt Bradley added 11 as San Diego State won a sixth straight.

Mashburn finished with 20 for New Mexico (20-9, 7-9) and House had 15.

BIG PICTURE

While the Aztecs' vaunted defense was absent for the first 30 minutes of the game, it clamped down by holding New Mexico without a bucket for more than four minutes late in the second half as they climbed back from a 56-47 deficit. Before forcing seven straight misses, San Diego State was allowing the Lobos to score at almost a 55% clip.

The loss left the Lobos a game out of fifth place behind San Jose State in the conference with two games remaining.

SAN DIEGO STATE VS. THE MOUNTAIN WEST CONFERENCE

- San Diego State is 432-312 (.581) overall against current members of the Mountain West Conference. (H: 250-91, A: 143-200, N: 39-21)
- The Aztecs are 154-44 (.778) all-time at home against all members of the Mountain West (since the start of the 1999-00 season). Of those 154 victories, 93 have come by 10 or more points.
- SDSU has won 27 of its last 29 (27-2; 93.1 percent) league games at Steve Fisher Court and has outscored its opponents by 16.5 points
 per game in those contests.
- Historically in league contests, against all members of the Mountain West, San Diego State has a 252-139 (.645) record.

LAST TIME OUT

..... 1.63/c

San Diego State 81, UNLV 78

Jan. 9, 2024 | Provident Credit Union Event Center | San Jose, Calif. | Attn: 4,299

SAN JOSE, Calif - Jaedon LeDee had 31 points and 10 rebounds, and No. 19 San Diego State held off San Jose State 81-78 on Tuesday night for its seventh straight win.

LeDee, the Mountain West's leading scorer at 21.4 points per game, has scored at least 20 in four straight games.

"Just credit to the work and my God-given ability," LeDee said. "Coaches put me in great positions to be successful, and credit to them as well "

Lamont Butler added 16 points and Micah Parrish had 13 for the Aztecs (14-2, 3-0 Mountain West).

Jay Pal scored 10 points and blocked a potential tying layup by Trey Anderson with three seconds remaining to secure the victory for San Diego State.

"He went from goat, and I'm not saying greatest of all-time, to hero," Aztecs coach Brian Dutcher joked. "He basically messed the (defensive) switch up. ... To his credit, he kept playing and made a timely block."

Alvaro Cardenas led the Spartans (7-9, 0-3) with 21 points and six assists, but San Jose State lost its third in a row.

Myron Amey Jr. added 20 points and Tibet Gorener had 15.

"I told our guys I was very proud of them," Spartans coach Tim Miles said. "I thought they followed the game plan, they adjusted when we needed to adjust, we played different lineups and they did it with eagerness and they did it with aggression."

San Jose State forced a shot clock violation with 13.6 seconds remaining to get the ball trailing 80-78. Cardenas found Anderson inside, but Pal swatted away his layup attempt and Butler recovered the loose ball for the Aztecs.

Butler was fouled and made one of two free throws. Diogo Seixas attempted a full-court heave for the tie but missed wide left.

"As crazy as it may sound, this is exactly how I thought the game would go," Dutcher said. "They're dynamic offensively. ... Tim Miles has got a good team this year. They just have not won the close game. And that's the difference between having the year we're having and the year they're having."

San Diego State won the rebound battle 37-28 and outscored San Jose State 38-24 in the paint.

The game featured 15 lead changes and 14 ties.

"I've been saying we can play with anybody in the country," Amey said. "We proved it to people tonight. ... It's going to come together. We work too hard as a team and it's going to come together."

The Aztecs have won 12 in a row against the Spartans and 18 of 19 since San Jose State joined the Mountain West in 2013.

BIG PICTURE

San Diego State: The Aztecs survived a scare to keep a couple of streaks alive. They've won 19 straight games when leading at halftime and 19 in a row when leading with five minutes remaining. San Diego State led 42-41 at the half and 70-67 with five minutes left.

San Jose State: The Spartans came out with a spirited effort and pushed the Aztecs to the brink. But after a 5-2 start, San Jose State has now lost seven of its last nine games and finds itself at the bottom of the Mountain West standings.

SOCAL SHOWCASE

On its 76-67 overtime victory over California on Saturday, Nov. 25 in San Juan Capistrano, Calif., SDSU won the inaugural SoCal Showcase.

With the win, SDSU has won each of its three regular-season neutral site games in the 2023-24 season.

- The Aztecs complete a regular season sweep of its neutral site games, a minimum of three games played, for the fifth time in the Dutcher/ Fisher era (also: 2019-20, 3-0; 2016-17, 3-0; 2011-12, 3-0; 2010-11, 5-0)
- Junior wing Reese Waters was named the game's inaugural Most Valuable Player, finishing with career-highs with 24 points and seven
 rebounds.
- In combination with its 100-97 overtime win against Washington at the Continental Tire Main Event, San Diego State has played in backto-back overtime games for the first time since Feb. 12. 2005 vs. UNLV & Feb. 19. 2005 at Colorado State.
- San Diego State won back-to-back overtime games for the first time since Dec. 21, 1993 vs. CSUN & Dec. 23, 1993 at Loyola Marymount.

OVERTIME GAMES

When San Diego State went to overtime in its 76-67 win against California at the SoCal Showcase in San Juan Capistrano, Calif.

- It improved its overtime record to 42-41 since it went to the Division I level prior to the 1970-71 season.
- In the California game, the Aztecs won their straight overtime affair and since the 2005-06 season SDSU is 27-4 in overtime games.
- In neutral site games which have gone into overtime, San Diego State improved to 8-3.
- Since the start of the 1970-71 campaign, the Aztecs are 5-4 in double overtime contests and 0-2 in triple overtime games.

CONTINENTAL TIRE MAIN EVENT

With its 100-97 win in overtime against Washington on Nov. 19, San Diego State won the Continental Tire Main Event at T-Mobile Arena in Las Vegas.

- With the win, SDSU has emerged the champion in three of its four MTEs (Multi-Team Event) played in Las Vegas 2010 Las Vegas Holiday
 Hoops Classic, 2019 Continental Tire Las Vegas Invitational & 2023 Continental Tire Main Event & was the runner-up at the 2015 Continental Tire Las Vegas Invitational.
- Jaedon LeDee, in two games, averaged 29.5 points, 12.5 rebounds and 2.5 assists while adding three steals and a block. LeDee shot 54.1 percent from the floor (20-of-37), 33.3 percent from the bonus distance (1-of-3) and 78.3 percent from the line (18-of-23). Among his 25 boards, 12 were on the offensive glass and he drew 19 fouls.
- LeDee was named the Most Valuable Player for the event and earned inclusion on the all-tournament team.
- Micah Parrish was named to the all-tournament team after averaging 13.0 points, 3.5 assists, 3.0 rebounds and added seven assists, three
 steals and a block. Parrish shot 42.9 percent from both the floor and 3-point range, knocking down 6-of-14 shots from the field and 3-of-7
 from distance, and 91.7 percent from the line (11-of-12).

A JAEDON LEDEE WEEK

For Jaedon LeDee, his three games during the week of Nov. 14 are to be remembered for a number of reasons:

- LeDee matched his career-high in points on Nov. 14 vs. Long Beach State and then bettered it on Sunday against Washington with 34 and also grabbed a career-best 17 rebounds.
- LeDee is the first Aztec since at least 1996-97 to have at least 34 points and 17 rebounds in a game and is the only player in Mountain West history to do it and shoot at least 50.0 percent (10-of-20 FG).
- Is the first Aztecs with at least 34 points in a game since Aerick Sanders vs. Portland on Dec. 31, 2003.
- Had two of his four double doubles on the year: 27pts/11 rebs vs. Long Beach State & 34 pts/17 rebs vs. Washington.
- Had his fifth 20+ point effort to start the season, becoming the first Aztec to accomplish that in the first five games of a season since at least the start of the 1996-97 campaign.
- He is the first Mountain West player ever to average 25.0+ points and 10.0+ rebounds over his first five games of a season.
- LeDee is the second Division I player over the last 10 seasons to score 20+ points on at least 55.0 percent shooting in the first five games
 of a season, joining Obi Toppin in 2019-20 enroute to the Wooden Award.
- His 86 points in three games last week mark the first time an Aztec has totaled at-least 80 points in three games since Matt Bradley
 combined for 80 points in a three-game stretch at the end of the 2021-22 season. LeDee's 86 points are the most since Jamaal Franklin
 scored 84 in three games from Feb. 25-March 3, 2012.
- He finished the week averaging 28.7 points, 12.0 rebounds, 2.3 assists, 2.0 steals and added a block. In three games he shot 57.1 percent from the floor (28-of-39), including 50.0 percent from the bonus distance (2-of-4) and 84.8 percent from the line (28-of-33).

JAEDON LEDEE GARNERS FOUR NATIONAL PLAYER OF THE WEEK AWARDS

On the heels of his Continental Tire Main Event Most Valuable Player honor and the Mountain West Player of the Week Award, senior forward Jaedon LeDee received four the national awards listed below:

- NCAA March Madness National Player of the Week (Nov. 20)
- Lute Olson Award National Player of the Week (Nov. 20)
- Oscar Robertson National Player of the Week (Nov. 21)
- ESPN National Player of the Week (Nov. 20)
- LeDee is the first Aztec to receive national player of the week recognition since Matt Bradley was honored by ESPN and NCAA March Madness on March 7, 2022.

JAEDON LEDEE NAMED MW PLAYER OF THE WEEK

Senior forward Jaedon LeDee was named the Mountain West Conference Player of the Week for the week ending Sunday, November 19. The announcement was made for the conference office in Colorado Springs, Colorado on Monday, Nov. 20.

The Houston, Texas native, led the Aztecs to a 3-0 record while averaging 28.7 points, 12.0 rebounds, 2.3 assists, 2.0 steals and added a block. In three games he shot 57.1 percent from the floor (28-of-39), including 50.0 percent from the bonus distance (2-of-4) and 84.8 percent from the line (28-of-33). In addition, he dished out seven assists, had six steals and a block.

After wins over Saint Mary's on Friday night and Washington on Sunday evening at the Continental Tire Main Event in Las Vegas, LeDee earned inclusion on the all-tournament team and was honored as the tournament MVP.

In the championship game, a 100-97 overtime thriller against Washington on Sunday evening, he became the first Aztec since at least the start of the 1996-97 season to total at least 34 points and 17 rebounds in a game and is the only player in Mountain West history to do it and shoot at least 50.0 percent from the field. It was his second double double of the week. He shot 50.0 percent from the field (10-of-20), and 77.8 percent from the charity stripe (14-of-18), with three assists, a steal and a block.

His 34 points against the Huskies marked the first time that an Aztec had scored 34 points in a game since Aerick Sanders versus Portland on Dec. 31, 2003.

To start the week, LeDee equaled his career-high with 27 points against Long Beach State where he was 8-of-12 (66.7 percent) from the

BEST OF THE BEST...OF THE BEST

Below is a look at the best records since the start of the 2009-10 campaign, (through Jan. 10)

Rk.	Team	W	L	Pct.
_1.	Gonzaga	436	73	.857
_2.	Kansas	428	94	.820
_ 3.	Duke	408	106	.794
_4.	Kentucky	399	115	.776
5.	San Diego State	378	118	.762
_ 6.	Saint Mary's	366	119	.755
_7	Arizona	375	123	.753
_ 8.	Belmont	353	122	.743
9.	Villanova	369	128	.742
10.	Wichita State	359	125	.742

BEST HOME RECORDS

Below is a look at the best home records in the nation since the start of the 2009-10 campaign. (through Jan. 10)

Team	W	L	Pct.
Kansas	230	13	.947
Gonzaga	215	15	.935
Belmont	179	17	.913
Kentucky	228	22	.912
Duke	217	22	.908
South Dakota State	175	21	.893
San Diego State	207	25	.892
Arizona	215	29	.881
Stephen F. Austin	191	29	.868
Saint Mary's	220	34	.866
	Kansas Gonzaga Belmont Kentucky Duke South Dakota State San Diego State Arizona Stephen F. Austin	Kansas 230 Gonzaga 215 Belmont 179 Kentucky 228 Duke 217 South Dakota State 175 San Diego State 207 Arizona 215 Stephen F. Austin 191	Kansas 230 13 Gonzaga 215 15 Belmont 179 17 Kentucky 228 22 Duke 217 22 South Dakota State 175 21 San Diego State 207 25 Arizona 215 29 Stephen F. Austin 191 29

BEST ROAD RECORDS

Below is a look at the best road records in the nation since the start of the 2009-10 campaign. (through Jan. 10)

Rk.	Team	W	L	Pct.
_1.	Gonzaga	112	26	.812
2.	Saint Mary's	100	44	.694
3.	Wichita State	109	48	.694
_4.	Kansas	99	51	.660
5.	San Diego State	104	61	.630
_ 6.	Vermont	139	83	.626
8.	VCU	101	61	.623
9.	Villanova	108	66	.621
_7.	Belmont	138	85	.619
10.	Arizona	93	60	.608

BEST NEUTRAL SITE RECORDS

Below is a look at the best neutral site records (min. 95 games) in the nation since the start of the 2009-10 campaign. (through Jan. 10)

Team	W	L	Pct.
Duke	108	25	.812
Gonzaga	109	32	.773
Kansas	99	30	.767
Villanova	81	30	.730
Kentucky	84	35	.706
San Diego State	67	32	.677
Connecticut	66	32	.673
Michigan	73	37	.664
Arizona	67	34	.663
Baylor	66	34	.660
	Duke Gonzaga Kansas Villanova Kentucky San Diego State Connecticut Michigan Arizona	Duke 108 Gonzaga 109 Kansas 99 Villanova 81 Kentucky 84 San Diego State 67 Connecticut 66 Michigan 73 Arizona 67	Duke 108 25 Gonzaga 109 32 Kansas 99 30 Villanova 81 30 Kentucky 84 35 San Diego State 67 32 Connecticut 66 32 Michigan 73 37 Arizona 67 34

SDSU AS A	A NATIO	NALLY-F	RANKED	TEAM		
Date*	AP	Pts.	CO	Rcrd.	٧	/ks.
2010-11 season	- 19 weeks	Highest Ro	ank: 4 Fin	al Rank: 6		
Oct. 28, 2010	25	158		0-0	PS	1
Nov. 15, 2010	25	162		1-0		2
Nov. 22, 2010 Nov. 29, 2010	18 17	567 594	22 19	4-0 6-0		3 4
Dec. 6, 2010	17	759	15	8-0		5
Dec. 13, 2010	11	914	10	10-0		6
Dec. 20, 2010	7	1,134	7	12-0		7
Dec. 27, 2010	7	1,157	7	14-0		8
Jan. 3, 2011	6	1,198	6	15-0		9
Jan. 10, 2011	6	1,249	6	17-0		10
Jan. 17, 2011	6	1,294	6	19-0		11
Jan. 24, 2011	4 7	1,386	4	20-0		12
Jan. 31, 2011 Feb. 7, 2011	6	1,218 1,259	7 6	21-1 23-1		13 14
Feb. 14, 2011	6	1,256	6	25-1		15
Feb. 21, 2011	6	1,327	4	27-1		16
Feb. 28, 2011	9	1,151	9	27-2		17
Mar. 7, 2011	7	1,197	6	29-2		18
Mar. 14, 2011	6	1,322	5	32-2	F	19
2011-12 season					22	
Dec. 26, 2011	25	119	 0.c	11-2]
Jan. 2, 2012 Jan. 9, 2012	24 22	196 313	25 22	12-2 13-2		2
Jan. 16, 2012	16	621	16	15-2		4
Jan. 23, 2012	13	832	12	17-2		5
Jan. 30, 2012	17	566	17	18-3		6
Feb. 6, 2012	13	728	14	20-3		7
Feb. 13, 2012	13	688	15	20-4		8
Feb. 20, 2012	24	176	25	20-6		9
Feb. 27, 2012	21	304	23	22-6		10
Mar. 5, 2012	18	441	21	24-6	-	11
Mar. 12, 2012	22	223	23	26-7	F	12
2012-13 season	- 12 weeks	Highest Ro	ınk: 15			
Oct. 26, 2012	20	463	20	0-0	PS	13
Nov. 12, 2012	25	128	23	0-1		14
Nov. 19, 2012	25	98	25	2-1		15
Nov. 26, 2012	23	182	21	4-1		16
Dec. 3, 2012	17	410	15	5-1		17
Dec. 10, 2012	18	491	15	7-1		18
Dec. 17, 2012	18 17	493 557	15 16	8-1 11 1		19 20
Dec. 24, 2012 Dec. 31, 2012	17	437	17	11-1 11-2		21
Jan. 7, 2013	16	591	15	12-2		22
Jan. 14, 2013	15	704	14	14-2		23
Jan. 28, 2013	22	302	20	16-4		1
2013-14 season			ank: 5 Fin		3	
Dec. 2, 2013	24	150		5-1		1
Dec. 9, 2013	25	159	24	7-1 7 1		2
Dec. 16, 2013 Dec. 23, 2013	24 20	176 378	23 20	7-1 9-1		3 4
Dec. 30, 2013	21	371	19	10-1		5
Jan. 6, 2014	13	823	15	12-1		6
Jan. 13, 2014	10	1,020	11	14-1		7
Jan, 20, 2014	7	1,211	7	16-1		8
Jan. 27, 2014	5	1,337	5	18-1		9
Feb. 3, 2014	5	1,370	5	19-1		10
Feb. 10, 2014	5	1,373	5	21-1		11
Feb. 17, 2014 Feb. 24, 2014	6 13	1,232 886	7 13	22-2 23-3		12 13
Mar. 3, 2014	10	995	10	25-3		14
Mar. 10, 2014	8	1,143	7	27-3		15
Mar. 17, 2014	13	890	11	29-4	F	16

^{* -} indicates date of poll. PS - preseason ranking. F - final ranking. Continued in the column on the next page.

field, including 1-of-1 from beyond the arc, and 10-of-10 from the line with eight rebounds, three steals and two assists.

In the opener of the Continental Tire Main Event against Saint Mary's, LeDee went for 25 points on 10-of-17 shooting (58.8 percent), including 1-of-2 from distance (50.0 percent) and 4-of-5 from the line (80.0 percent). He had eight boards, two assists and two steals.

LeDee is the second Division I player over the last 10 seasons to score 20+ points on at least 55.0 percent shooting in the first five games of a season, joining Obi Toppin in 2019-20 en route to the Wooden Award.

This is LeDee's first Mountain West Player of the Week award of the year and his career and the first for an Aztec this season.

JAEDON LEDEE NAMED CONTINENTAL TIRE MAIN EVENT MVP: PARRISH HONORED

For averaging 29.5 points, 12.5 rebounds, 2.5 assists while adding five steals and a block in wins over Saint Mary's, 79-54, and Washington, 100-97 in overtime, Jaedon LeDee was named the Most Valuable Player of the tournament and was included on the all-tournament team. He totaled 77 minutes and committed just three turnovers while drawing 19 fouls.

Micah Parrish scored at a 13.0 points per game clip at the tournament while dishing out 3.5 assists and grabbing 3.0 rebounds to go along with three steals and a block to garner all-tournament team honors.

THE CENTURY MARK

When San Diego State defeated Washington 100-97 on Sunday, Nov. 19, it was the 43rd time in its Division I history that the Aztecs reached the century mark.

- With the win, San Diego State moves to 40-3 when it scores at least 100 points in a game and has won 28 straight when reaching 100 points.
- SDSU cracked triple digits for the first time in 169 games: a first since a 103-64 win over Texas Southern on Nov. 14, 2018.
- All three losses, when scoring at least 100 points, occurred in the 1976-77 season and within a six-game span. The first two came within
 nine days and three games of each other: a 113-118 loss to then No. 5-ranked UNLV on Dec. 11, 1976 in the Sports Arena and a 104107 defeat at New Mexico on Dec. 20, 1976. The third came on Jan. 3, 1977 against North Texas in Peterson Gym with the final score
 of 100-108.

AZTECS PREDICTED TO FINISH FIRST IN MOUNTAIN WEST PRESEASON MEDIA POLL

- San Diego State has won an unprecedented 16 Mountain West titles in men's basketball (nine regular season & seven tournament), double
 the next highest Mountain West program (New Mexico 8), and after its run to the 2023 NCAA Tournament national championship game,
 but losing despite losing five seniors and 50.7 percent of its scoring from a year ago, has been predicted to finish in first by a poll of the
 media that regularly cover the conference.
- SDSU has been predicted to finish either first or second in the Mountain West media's preseason poll in each of the last 10 years.
- It is also the 15th time in the last 19 years that San Diego State has been picked first or second in the Mountain West's preseason poll.
- San Diego State received 25 of a possible 31 first place votes.
- The Aztecs have garnered at least one first-place vote in the preseason poll in nine of the last 10 years.
- Complete Mountain West media preseason predicted order of finish is located in the column on page 6.

BUTLER AND WATERS EARN PRESEASON MOUNTAIN WEST HONORS

- In addition to SDSU being predicted to win its Mountain West-record 17th league title in 2023-24, a pair of Aztec players, Lamont Butler
 and Reese Waters, were included on the conference's list of preseason honors. Butler was included on the All-MW Team and Waters was
 named the Newcomer of the Year by the media who regularly cover the Mountain West.
- Last season Butler, a physical guard, was a member of the league's All-Defensive Team and a third-team all-league performer who
 exploded in the postseason being named to the NCAA All-South Regional Team and a spot on the NCAA All-Tournament Team after hitting
 the biggest shot in program history, the game winner against Florida Atlantic to send the Aztecs to the national championship game.
- Butler led the Aztecs in 2022-23 in assists (126) and steals (57), ranked No. 2 in field goals (128), and No. 3 in points (345) and minutes
 (1,010). Among returners from last year's team, he leads the squad in made baskets, assists, steals and ranks second in points, minutes,
 and assists-to-turnover ratio (1.59:1), and is third in 3-pointers (40) and rebounds (105).
- Butler is the third Aztec to be named to the preseason All-Mountain West in the last four seasons, joining Matt Mitchell who was named to
 the team prior to the 2020-21 campaign and Matt Bradley, who garnered the distinction prior to the 2022-23 season. Mitchell went on to
 be named the Mountain West Player of the Year and a first-team performer following the 2021-22 season and Bradley was a first-team
 all-league honoree last season.
- Waters, a transfer from Southern California and the reigning Pac-12 Sixth Player of the Year, is one of four players in the nation in the last two seasons to have shot at least .439 from the field, .359 from the distance, and .809 from the line while playing in at least 62 games and starting no more than eight times.
- In 2022-23, Waters, the Trojans' third leading scorer, averaged 9.8 points, 3.2 rebounds and 1.1 assists in 25.3 minutes per game. A starter in eight of 29 appearances, the native of Long Beach, Calif., shot 43.8 percent (102-of-233) from the field, 29.6 percent (24-of-81) from beyond the arc, and 77.5 percent (55-of-71) from the line. In addition, he set career-bests in rebounds (93), steals (21), blocks (12) and minutes (734). He reached double figure scoring in 13 contests, including a career-best 20 points vs. Long Beach State on December 14.
- Joining Malachi Flynn (2019-20), Matt Bradley (2021-22), and Darrion Trammell (2022-23), Waters becomes the fourth Aztec in the last five seasons to be recognized by the media as the preseason Newcomer of the Year. Both Flynn and Bradley proved the prognosticators correct by earning the award when the season was complete.
- Complete Mountain West media preseason awards are located in the column on page 6.

PLAYER TIDBITS

Senior Forward Jaedon LeDee

2023-24: 22.0 points, 8.8 rebounds, 1.5 assists, 57.4 FG%, 40.0 3FG%, 73.4 FT%

MW: 24.0 points, 7.3 rebounds, 1.3 assists, 62.5 FG%, 25.0 3FG%, 65.6 FT%

Career: 7.0 points, 4.2 rebounds, 0.6 assists, 51.8 FG%, 24.4 3FG%, 72.6 FT%

2023-24 - Mountain West Player of the Week (Nov. 20), John R. Wooden Award Mid-Season Watch List (Jan. 10), Lute olson Award Mid-Season Watch List (Jan. 10), Continental Tire Main Event MVP & All-Tournament Team, NCAA March Madness National Player of the Week (Nov. 20), Oscar Robertson Award National Player of the Week (Nov. 20), Lute Olson National Player of the Week (Nov. 20), ESPN National Player of the Week (Nov. 20) 2022-23 - Mountain West All-Tournament Team

- Nationally: No. 5 in scoring (22.0/g) & in the top-25 of six other statistical categories.
- One of two player in the nation w/ two games of at least 30 point and at least 10 rebounds this season (also: Kansas' Hunter Dickinson).
- As of Jan. 10 Is the only player in the nation to average at least 22 pts and 8.5 rebs while shooting at least 57.0 percent from the floor.
- Only player in the nation who is averaging at least 22.0 points and 8.8 rebounds while also have hit 10 3-pointers.
- Has two of SDSU's three games with at least 20 points, 10 rebounds and 3 steals in the last 10-plus seasons (since 2013-14) (Jan. 6 vs. UNLV and Nov. 14 vs. Long Beach State), joining Jalen McDaniels (Jan. 26, 2019 vs. UNLV).
- The first Aztec since at least 1996-97 to have at least 34 points and 17 rebounds in a game (vs. Washington) and is the only player in Mountain West history to do it and shoot at least 50.0 percent.
- The first Aztecs to score 34 points in a game since Aerick Sanders vs. Portland on Dec. 31, 2003.
- The second Division I player over the last 10 seasons to score 20+ points on at least 55.0 percent shooting in the first five games of a season, joining Obi Toppin in 2019-20 who did it en route to the Wooden Award.
- The first Mountain West player ever to average 25.0+ points and 10.0+ rebounds over his first five games of a season.
- Became the seventh Aztec since 1996-97 with at least 27 points and 10 rebounds & repeated it two games later (10th & 11th occasions overall) and the first since Jalen McDaniels had 30 and 13 vs. UNLV on Jan. 26, 2019.
- One of two players nationally in 2022-23 to compete in at least 30 games with no more than one start, who shot at least 48.0 percent from the field, grabbed at least 200 rebounds and averaged at least 7.9 points per game.
- In six NCAA Tournament games, averaged 7.8 points, shooting 43.5 percent (20-of-46) from the field, and 6.0 rebounds per game. Set career-highs for points (34) and rebounds (17) vs. Washington (11/19).
- Has eight double doubles in 15 games and all 10 of his career double doubles have come in the 54 games of his Aztec career.
- First player in the Dutcher/Fisher era to score at least 20 points in each of the opening five games of a season.
- Averaged 8.3 points, 6.0 rebounds. 1.7 assists and 1.0 block per game at the Mountain West Tournament (March 9-11/23), including 10 points and 8 rebounds against Colorado State in the quarterfinal game (3/9) and 13 points and 10 rebounds in the championship (3/11).
- Averaged 5.1 pts & 3.6 rebs in his first three seasons, in his last 15 games he is averaging 22.0 points and 8.8 rebounds.
- Is the second Aztec to grab at least 12 boards and score two or fewer points in a game since the start of the 1996-97 season (also: Josh Davis vs. Fresno State - January 15, 2014, 13 rebounds, 0 points).
- In 23 home games at SDSU averages 12.5 points (58.7 FG%), 6.0 rebs, 1.2 assists and SDSU is 22-1, compared to 3.0 points (45.5 FG%), 2.5 rebs & 0.3 assists & his team was 28-17 in combined home games at both Ohio State and TCU.
- One of 11 Aztecs, since the start of the Dutcher/Fisher era (1999-00), to have a game with at least 11 free throw attempts in which he shot at least .900 from the line.
- At Stanford (11/15/22), shot 75.0 percent (6-of-8 FG) and scored 14 points. It was the first time in his career he shot at least 75 percent on a minimum of 8 FGAs.
- In 53 career games in which he grabs at least 5 rebounds, his team has a 42-11 record, and he is 31-4 as an Aztec when he does it.
- In 26 of his 34-career double digit scoring games have come in 54 games as an Aztec, incl. a career-high 34 vs. Washington (11/19).
- Totaled five double figure scoring contests in 53 games at TCU & three in 26 games at Ohio State. Has 26 in his 54 SDSU contests.

Junior Guard Reese Waters

2023-24: 12.3 points, 3.7 rebounds, 1.5 assists, 44.2 FG%, 42.1 3FG%, 97.7 FT%

MW: 3.7 points, 2.0 rebounds, 1.0 assists, 29.4 FG%, 16.7 3FG%

Career: 7.3 points, 2.5 rebounds, 0.9 assists, 43.7 FG%, 37.1 3FG%, 85.5 FT%

2023-24 - SoCal Showcase Most Valuable Player, Oscar Robertson Award National Player of the Week (Jan. 3), Mountain West Player of the Week (Jan. 2), Preseason Mountain West Newcomer of the Year 2022-23 - Pac-12 Sixth Player of the Year

- Has scored in double figures in 13 of the last 18 games, including 11-of-16 to start his Aztec career.
- Recorded his first collegiate double double with 11 points & 12 rebounds vs. UC Irvine (12/9).
- Each of Waters' 12 boards vs. UC Irvine came on the defensive glass and he joined Trey Kell (March 1, 2017 vs. Air Force) as the only Aztecs in the Dutcher/Fisher era to have a game of at least 12 rebounds without at least one coming on the offensive glass.
- Ranks No. 2 in free throw percentage (.977; 43-of-44) in the nation and attempted more free throws (43) without a miss to start the season than any player in the country.
- A starter in 14-of-16 games as an Aztec, a career best & his seven starts to begin of the season matched his career-high.
- One of four players in the nation in the past two seasons to have shot at least .439 from the field, .359 from the distance, and .809 from the line while playing in at least 62 games and starting no more than eight times.
- With 24 points, including 10-of-10 from the line, vs. California, becomes the eighth Aztec to score at least 20 points in a game and be perfect from the line with a minimum of 10 free throw attempts in the Dutcher/Fisher era.
- In his last 23 games (seven as a Trojan), has averaged 12.1 points on 93-of-208 shooting from the floor (44.7 percent), including 34-of-79 from the bonus distance (43.0 percent), 3.9 rebounds and 1.3 assists.
- Shot 40.0 percent or better in 15-of-29 appearances in 2022-23 and 8-of-16 games as an Aztec.
- Has knocked down multiple 3-pointers in 20 college games and his team is 17-3 when he does and in those games he is hitting treys at a 59.7 percent clip (46-of-77).
- In the 22 career games (18-4) in which he records at least two assists, he is averaging 11.2 points, 2.7 rebounds and 2.3 assists.
- In his first 45 career games, averaged 4.0 points, 1.6 rebounds & 0.4 assists vs. the last 43 games in which those numbers have gone up to 10.7 points, 3.4 rebounds & 1.3 assists, which includes 12.3 points, 3.7 rebounds and 1.5 assists in 16 games as an Aztec.
- Among 24 players in the Pac-12 last year who played in at least 29 games w/no more than 8 starts, his 9.8 pts ranked No. 1 in the league.
- Is the fourth Aztec transfer in the last seven years to start his first career game at SDSU and score in double figures. (15 vs. Cal State Fullerton, 11/6).

Senior Guard Micah Parrish

2023-24: 10.6 points, 4.2 rebounds, 2.1 assists, 45.5 FG%, 36.9 3FG%, 61.9 FT%

MW: 12.7 points, 3.3 rebounds, 1.7 assists, 57.7 FG%, 30.8 3FG%, 66.7 FT%

Career: 9.4 points, 4.9 rebounds, 1.0 assists, 44.7 FG%, 35.5 3FG%, 74.2 FT%

2023-24 - Continental Tire Main Event All-tournament Team

2021-22 - Horizon League All-Defensive Team

- In the GCU game passed the 1,000-career point milestone (1,077 total entering the New Mexico game).
- Is one of four active players, who began their career in 2020-21, with at least 1,075 points, 550 rebounds and 150 steals in their careers.
- At UCSD (12/1) recorded first double double as an Aztec (15 pts, 10 rebs) & the fifth of his career, but it was the first in a winning effort.
- Averaged 6.3 points and 5.0 rebounds per game in the NCAA Tournament with shooting splits of 29.3 pct. FG (12-of-41), 29.3 pct. 3PFG

Date AP	SDSU AS A	NATIOI	NALLY R	ANKED	TEAM	(continu	ued)
2014-15 season - 7 weeks Highest Rank: 13	Date*	AP	Pts.	(0			
Nov. 17, 2014 16 564 16 1-0 18 Nov. 24, 2014 15 736 15 3-0 19 Dec. 1, 2014 13 784 14 5-1 20 Dec. 8, 2014 18 390 16 6-2 21 Dec. 15, 2014 19 424 17 7-2 22 Feb. 23, 2015 24 117 22 22-6 1 2019-20 season - 15 weeks Highest Rank: 4 Final Rank: 6 Dec. 9, 2019 25 197 24 10-0 1 Dec. 16, 2019 20 431 20 10-0 2 Dec. 23, 2019 15 763 14 12-0 3 Dec. 30, 2019 13 780 12 13-0 4 Jan. 6, 2020 7 1,130 7 15-0 5 Jan. 13, 2020 7 1,266 6 17-0 6 Jan. 20, 2020 4 1,422 4 19-0 7 Jan. 27, 2020 4 1,442 4 21-0 8 Feb. 3, 2020 4 1,447 4 23-0 9 Feb. 10, 2020 4 1,442 4 24-0 10 Feb. 17, 2020 4 1,404 4 26-0 11 Feb. 24, 2020 5 1,287 5 26-1 12 March 2, 2020 5 1,287 5 26-1 12 March 18, 2020 6 1,261 6 30-2 14 March 18, 2020 6 1,261 6 30-2 14 March 18, 2020 6 1,279 6 30-2 F 15 2020-21 season - 7 weeks Highest Rank: 16 Dec. 7, 2020 24 123 - 4-0 1 Dec. 14, 2020 18 455 20 5-0 2 Dec. 28, 2020 - 22 222 25 17-4 Dec. 22, 2021 22 222 25 17-4 2 March 15, 2021 19 406 21 19-4 3 March 15, 2021 19 406 21 19-4 3 March 15, 2021 19 406 21 19-4 4 March 15, 2021 19 406 21 19-4 3 March 17, 2021 19 406 21 19-4 3 March 18, 2021 19 462 19 20-4 4 March 15, 2021 16 521 18 23-4 F 5 2022-23 season - 13 weeks Highest Rank: 17 Oct. 17, 2022 17 524 19 2-0 2 Nov. 21, 2021 27 524 19 2-0 2 Nov. 22, 2021 22 225 12-3 1 Jan. 30, 2023 22 170 - 17-4 1 Feb. 6, 2023 25 96 23 18-5 2 Feb. 13, 2023 21 27 7 529 15 0-0 PS 1 April 4, 2023 37 529 15 0-0 PS 1 Dec. 4, 2023 25 168 7-1 1		- 7 weeks F		c: 13			
Nov. 24, 2014	Oct. 31, 2014	16	560	17	0-0	PS	17
Dec. 1, 2014 13 784 14 5-1 20 Dec. 8, 2014 18 390 16 6-2 21 Dec. 15, 2014 19 424 17 7-2 22 Feb. 23, 2015 24 117 22 22-6 1 2019-20 season - 15 weeks Highest Rank: 4 Final Rank: 6 Dec. 9, 2019 25 197 24 10-0 1 Dec. 16, 2019 20 431 20 10-0 2 Dec. 23, 2019 15 763 14 12-0 3 Dec. 30, 2019 13 780 12 13-0 4 Jan. 6, 2020 7 1,130 7 15-0 5 Jan. 13, 2020 7 1,266 6 17-0 6 Jan. 20, 2020 4 1,422 4 19-0 7 Jan. 27, 2020 4 1,408 4 21-0 8 Feb. 3, 2020 4 1,447 4 23-0 9 Feb. 10, 2020 4 1,447 4 23-0 9 Feb. 10, 2020 4 1,447 4 23-0 9 Feb. 11, 2020 4 1,422 4 24-0 10 Feb. 17, 2020 4 1,404 4 26-0 11 Feb. 24, 2020 5 1,287 5 26-1 12 March 2, 2020 5 1,375 5 28-1 13 March 9, 2020 6 1,261 6 30-2 F 15 2020-21 season - 7 weeks Highest Rank: 16 Dec. 7, 2020 24 123 - 4-0 1 Dec. 14, 2020 18 455 20 5-0 2 Dec. 28, 2020 23 6-1 1 Feb. 15, 2021 25 75 - 15-4 1 Feb. 22, 2021 22 222 25 17-4 March 1, 2021 19 406 21 19-4 March 15, 2021 16 521 18 23-4 F 5 2022-23 season - 13 weeks Highest Rank: 17 Oct. 17, 2022 27 28 29 25 12-3 1 Jan. 30, 2023 23 222 25 12-3 1 Jan. 30, 2023 22 170 - 17-4 1 Feb. 6, 2023 23 28 25 168 7-1 1 2023-24 season - 3 weeks Highest Rank: 17 Oct. 16, 2023 18 550 18 27-6 F 7 April 4, 2023 35 168 7-1	Nov. 17, 2014	16	564	16	1-0		18
Dec. 8, 2014 18 390 16 6-2 21 Dec. 15, 2014 19 424 17 7-2 22 Feb. 23, 2015 24 117 22 22-6 1 2019-20 season - 15 weeks Highest Rank: 4 Final Rank: 6 Dec. 9, 2019 25 197 24 10-0 1 Dec. 16, 2019 20 431 20 10-0 2 Dec. 23, 2019 15 763 14 12-0 3 Dec. 30, 2019 13 780 12 13-0 4 Jan. 6, 2020 7 1,130 7 15-0 5 Jan. 13, 2020 7 1,266 6 17-0 6 Jan. 20, 2020 4 1,422 4 19-0 7 Jan. 27, 2020 4 1,408 4 21-0 8 Feb. 3, 2020 4 1,447 4 23-0 9 Feb. 10, 2020 4 1,422 4 24-0 10 Feb. 17, 2020 4 1,404 4 26-0 11 Feb. 24, 2020 5 1,287 5 26-1 12 March 2, 2020 5 1,287 5 26-1 12 March 18, 2020 6 1,261 6 30-2 F 15 2020-21 season - 7 weeks Highest Rank: 16 Dec. 7, 2020 24 123 - 4-0 1 Dec. 14, 2020 18 455 20 5-0 2 Dec. 28, 2020 23 6-1 Feb. 15, 2021 25 75 - 15-4 1 Feb. 15, 2021 19 406 21 19-4 3 March 8, 2021 19 406 21 19-4 3 March 8, 2021 19 406 21 19-4 3 March 18, 2020 16 521 18 23-4 F 5 2022-23 season - 13 weeks Highest Rank: 17 Oct. 17, 2022 24 189 24 4-2 Dec. 5, 2022 24 189 24 4-2 Dec. 5, 2022 25 17-3 19 Nov. 14, 2022 17 524 19 2-0 Sov. 21, 2022 17 601 19 4-0 Sov. 21, 2022 17 601 19 4-0 Sov. 21, 2023 23 222 25 12-3 Jan. 30, 2023 22 170 - 17-4 Feb. 6, 2023 25 96 23 18-5 2 Feb. 13, 2023 18 550 18 27-6 F 7 April 4, 2023 18 550 18 27-6 F 7 April 4, 2023 17 529 15 0-0 PS 1 Dec. 4, 2023 25 168 - 7-1 1		15	736	15	3-0		19
Dec. 15, 2014	Dec. 1, 2014	13	784	14	5-1		20
Dec. 15, 2014	Dec. 8, 2014	18	390	16	6-2		21
2019-20 season - 15 weeks Highest Rank: 4 Final Rank: 6 Dec. 9, 2019 25 197 24 10-0 1 Dec. 16, 2019 20 431 20 10-0 2 Dec. 23, 2019 15 763 14 12-0 3 Dec. 30, 2019 13 780 12 13-0 4 Jan. 6, 2020 7 1,130 7 15-0 5 Jan. 13, 2020 7 1,266 6 17-0 6 Jan. 20, 2020 4 1,422 4 19-0 7 Jan. 27, 2020 4 1,408 4 21-0 8 Feb. 3, 2020 4 1,447 4 23-0 9 Feb. 10, 2020 4 1,447 4 23-0 9 Feb. 10, 2020 4 1,404 4 26-0 11 Feb. 24, 2020 5 1,287 5 26-1 12 March 2, 2020 5 1,287 5 26-1 12 March 18, 2020 6 1,261 6 30-2 14 March 18, 2020 6 1,261 6 30-2 14 March 18, 2020 6 1,279 6 30-2 F 15 2020-21 season - 7 weeks Highest Rank: 16 Dec. 7, 2020 24 123 4-0 1 Feb. 15, 2021 25 75 15-4 1 Feb. 22, 2021 22 222 25 17-4 2 March 1, 2021 19 406 21 19-4 3 March 8, 2021 19 462 19 20-4 4 March 15, 2021 16 521 18 23-4 F 5 2022-23 season - 13 weeks Highest Rank: 17 Oct. 17, 2022 27 29 394 20 0-0 PS 1 Nov. 28, 2022 24 189 24 4-2 4 Dec. 5, 2022 27 29 394 20 0-0 PS 1 Nov. 28, 2022 24 189 24 4-2 4 Dec. 5, 2022 27 265 22 6-2 5 Jan. 9, 2023 23 222 25 12-3 1 Jan. 30, 2023 22 170 17-4 1 Feb. 27, 2023 18 552 19 23-5 5 March 6, 2023 27 75 75 75 75 75 75 75		19	424	17	7-2		22
Dec. 9, 2019 25 197 24 10-0 1 Dec. 16, 2019 20 431 20 10-0 2 Dec. 23, 2019 15 763 14 12-0 3 Dec. 30, 2019 13 780 12 13-0 4 Jan. 6, 2020 7 1,130 7 15-0 5 Jan. 13, 2020 7 1,266 6 17-0 6 Jan. 20, 2020 4 1,422 4 19-0 7 Jan. 27, 2020 4 1,408 4 21-0 8 Feb. 3, 2020 4 1,447 4 23-0 9 Feb. 10, 2020 4 1,447 4 23-0 9 Feb. 10, 2020 4 1,447 4 23-0 9 Feb. 17, 2020 4 1,404 4 26-0 11 Feb. 24, 2020 5 1,287 5 26-1 12 March 2, 2020 5 1,375 5 28-1 13 March 9, 2020 6 1,261 6 30-2 14 March 18, 2020 6 1,261 6 30-2 F 15 2020-21 season - 7 weeks Highest Rank: 16 Dec. 7, 2020 24 123 4-0 1 Dec. 14, 2020 18 455 20 5-0 2 Dec. 28, 2020 23 6-1 1 Feb. 15, 2021 25 75 15-4 1 Feb. 22, 2021 22 222 25 17-4 2 March 1, 2021 19 406 21 19-4 3 March 8, 2021 19 462 19 20-4 4 March 15, 2021 16 521 18 23-4 F 5 2022-23 season - 13 weeks Highest Rank: 17 Oct. 17, 2022 24 189 24 4-2 Dec. 5, 2022 22 265 22 6-2 Jan. 9, 2023 23 22 170 17-4 1 Feb. 6, 2023 25 96 23 18-5 2 Feb. 13, 2023 21 77 524 19 2-0 Sec. 13, 2023 22 170 17-4 1 Feb. 6, 2023 25 96 23 18-5 2 Feb. 27, 2023 18 550 18 27-6 F 7 April 4, 2023 17 529 15 0-0 PS 1 Oct. 16, 2023 17 529 15 0-0 PS 1 Dec. 4, 2023 25 168 7-1 1	Feb. 23, 2015	24	117	22	22-6		1
Dec. 9, 2019 25 197 24 10-0 1 Dec. 16, 2019 20 431 20 10-0 2 Dec. 23, 2019 15 763 14 12-0 3 Dec. 30, 2019 13 780 12 13-0 4 Jan. 6, 2020 7 1,130 7 15-0 5 Jan. 13, 2020 7 1,266 6 17-0 6 Jan. 20, 2020 4 1,422 4 19-0 7 Jan. 27, 2020 4 1,408 4 21-0 8 Feb. 3, 2020 4 1,447 4 23-0 9 Feb. 10, 2020 4 1,447 4 23-0 9 Feb. 10, 2020 4 1,447 4 23-0 9 Feb. 17, 2020 4 1,404 4 26-0 11 Feb. 24, 2020 5 1,287 5 26-1 12 March 2, 2020 5 1,375 5 28-1 13 March 9, 2020 6 1,261 6 30-2 14 March 18, 2020 6 1,261 6 30-2 F 15 2020-21 season - 7 weeks Highest Rank: 16 Dec. 7, 2020 24 123 4-0 1 Dec. 14, 2020 18 455 20 5-0 2 Dec. 28, 2020 23 6-1 1 Feb. 15, 2021 25 75 15-4 1 Feb. 22, 2021 22 222 25 17-4 2 March 1, 2021 19 406 21 19-4 3 March 8, 2021 19 462 19 20-4 4 March 15, 2021 16 521 18 23-4 F 5 2022-23 season - 13 weeks Highest Rank: 17 Oct. 17, 2022 24 189 24 4-2 Dec. 5, 2022 22 265 22 6-2 Jan. 9, 2023 23 22 170 17-4 1 Feb. 6, 2023 25 96 23 18-5 2 Feb. 13, 2023 21 77 524 19 2-0 Sec. 13, 2023 22 170 17-4 1 Feb. 6, 2023 25 96 23 18-5 2 Feb. 27, 2023 18 550 18 27-6 F 7 April 4, 2023 17 529 15 0-0 PS 1 Oct. 16, 2023 17 529 15 0-0 PS 1 Dec. 4, 2023 25 168 7-1 1	2010-20 concon	. 15 wooks I	Highart Ray	nk: A Fine	d Rank: 6		
Dec. 16, 2019 20 431 20 10-0 2 Dec. 23, 2019 15 763 14 12-0 3 Dec. 30, 2019 13 780 12 13-0 4 Jan. 6, 2020 7 1,130 7 15-0 5 Jan. 13, 2020 7 1,266 6 17-0 6 Jan. 20, 2020 4 1,422 4 19-0 7 Jan. 27, 2020 4 1,408 4 21-0 8 Feb. 3, 2020 4 1,447 4 23-0 9 Feb. 10, 2020 4 1,422 4 24-0 10 Feb. 17, 2020 4 1,404 4 26-0 11 Feb. 17, 2020 4 1,404 4 26-0 11 Feb. 24, 2020 5 1,287 5 26-1 12 March 2, 2020 5 1,375 5 28-1 13 March 9, 2020 6 1,261 6 30-2 14 March 18, 2020 6 1,261 6 30-2 F 15 2020-21 season - 7 weeks Highest Rank: 16 Dec. 7, 2020 24 123 4-0 1 Dec. 14, 2020 18 455 20 5-0 2 Dec. 28, 2020 23 6-1 1 Feb. 15, 2021 25 75 15-4 1 Feb. 22, 2021 22 222 25 17-4 2 March 1, 2021 19 406 21 19-4 3 March 8, 2021 19 462 19 20-4 4 March 15, 2021 16 521 18 23-4 F 5 2022-23 season - 13 weeks Highest Rank: 17 Oct. 17, 2022 17 524 19 2-0 2 Jan. 9, 2023 23 22 170 17-4 1 Feb. 6, 2023 25 96 23 18-5 2 Feb. 13, 2023 21 271 20 20-5 3 Feb. 27, 2023 22 336 20 21-5 4 Feb. 27, 2023 22 336 20 21-5 4 Feb. 27, 2023 18 550 18 27-6 F 7 April 4, 2023 17 529 15 0-0 PS 1 Oct. 16, 2023 17 529 15 0-0 PS 1 Oct. 16, 2023 17 529 15 0-0 PS 1 Dec. 4, 2023 25 168 7-1							1
Dec. 23, 2019							
Dec. 30, 2019 13 780 12 13-0 4 Jan. 6, 2020 7 1,130 7 15-0 5 Jan. 13, 2020 7 1,266 6 17-0 6 Jan. 20, 2020 4 1,422 4 19-0 7 Jan. 27, 2020 4 1,408 4 21-0 8 Feb. 3, 2020 4 1,447 4 23-0 9 Feb. 10, 2020 4 1,422 4 24-0 10 Feb. 17, 2020 4 1,404 4 26-0 11 Feb. 24, 2020 5 1,287 5 26-1 12 March 2, 2020 5 1,375 5 28-1 13 March 9, 2020 6 1,261 6 30-2 F 15 2020-21 season - 7 weeks Highest Rank: 16 Dec. 7, 2020 24 123 - 4-0 1 Dec. 14, 2020 18 455 20 5-0 2 Dec. 28, 2020 23 6-1 1 Feb. 15, 2021 25 75 - 15-4 1 Feb. 15, 2021 25 75 - 15-4 1 Feb. 22, 2021 22 222 25 17-4 March 1, 2021 19 406 21 19-4 March 15, 2021 16 521 18 23-4 F 5 2022-23 season - 13 weeks Highest Rank: 17 Oct. 17, 2022 19 394 20 0-0 PS 1 Nov. 14, 2022 17 524 19 2-0 2 Nov. 14, 2022 17 524 19 2-0 2 Nov. 14, 2022 17 524 19 2-0 2 Jan. 9, 2023 23 222 25 12-3 1 Jan. 30, 2023 22 170 - 17-4 1 Feb. 6, 2023 25 96 23 18-5 2 Feb. 13, 2023 21 271 20 20-5 3 Feb. 20, 2023 22 336 20 21-5 4 Feb. 27, 2023 18 550 18 27-6 F 7 April 4, 2023 17 529 15 0-0 PS 1 Cot. 16, 2023 17 529 15 0-0 PS 1 Dec. 4, 2023 25 168 7-1							
Jan. 6, 2020 7 1,130 7 15-0 5 Jan. 13, 2020 7 1,266 6 17-0 6 Jan. 20, 2020 4 1,422 4 19-0 7 Jan. 27, 2020 4 1,408 4 21-0 8 Feb. 3, 2020 4 1,447 4 23-0 9 Feb. 10, 2020 4 1,404 4 26-0 11 Feb. 17, 2020 4 1,404 4 26-0 11 Feb. 24, 2020 5 1,287 5 26-1 12 March 2, 2020 5 1,375 5 28-1 13 March 9, 2020 6 1,261 6 30-2 14 March 18, 2020 6 1,279 6 30-2 F 15 2020-21 season - 7 weeks Highest Rank: 16 Dec. 7, 2020 24 123 4-0 1 Dec. 14, 2020 18 455 20 5-0 2 Dec. 28, 2020 23 6-1 1 Feb. 15, 2021 25 75 15-4 1 Feb. 22, 2021 22 222 25 17-4 2 March 1, 2021 19 406 21 19-4 3 March 8, 2021 19 466 21 19-4 3 March 8, 2021 19 466 21 19-4 3 March 15, 2021 16 521 18 23-4 F 5 2022-23 season - 13 weeks Highest Rank: 17 Oct. 17, 2022 19 394 20 0-0 PS 1 Nov. 14, 2022 17 524 19 2-0 2 Nov. 21, 2022 27 265 22 6-2 5 Jan. 9, 2023 23 222 25 12-3 1 Jan. 30, 2023 22 1770 17-4 1 Feb. 6, 2023 25 96 23 18-5 2 Feb. 13, 2023 21 271 20 20-5 3 Feb. 27, 2023 18 552 19 23-5 5 March 6, 2023 25 96 23 18-5 2 Feb. 27, 2023 18 552 19 23-5 5 March 6, 2023 27 37 20 20 24-6 6 March 13, 2023 18 550 18 27-6 F 7 April 4, 2023 17 529 15 0-0 PS 1 Dec. 4, 2023 25 168 7-1							
Jan. 13, 2020 7 1,266 6 17-0 6 Jan. 20, 2020 4 1,422 4 19-0 7 Jan. 27, 2020 4 1,408 4 21-0 8 Feb. 3, 2020 4 1,447 4 23-0 9 Feb. 10, 2020 4 1,404 4 26-0 10 Feb. 17, 2020 4 1,404 4 26-0 11 Feb. 24, 2020 5 1,287 5 26-1 12 March 2, 2020 5 1,375 5 28-1 13 March 9, 2020 6 1,261 6 30-2 14 March 18, 2020 6 1,279 6 30-2 F 15 2020-21 season - 7 weeks Highest Rank: 16 Dec. 7, 2020 24 123 4-0 1 Dec. 14, 2020 18 455 20 5-0 2 Dec. 28, 2020 23 6-1 1 Feb. 15, 2021 25 75 15-4 1 Feb. 22, 2021 22 222 25 17-4 2 March 1, 2021 19 406 21 19-4 3 March 8, 2021 19 406 21 19-4 3 March 8, 2021 19 462 19 20-4 4 March 15, 2021 16 521 18 23-4 F 5 2022-23 season - 13 weeks Highest Rank: 17 Oct. 17, 2022 19 394 20 0-0 PS 1 Nov. 14, 2022 17 524 19 2-0 2 Nov. 21, 2022 27 265 22 6-2 5 Jan. 9, 2023 23 222 25 12-3 1 Jan. 30, 2023 22 1770 17-4 1 Feb. 6, 2023 25 96 23 18-5 2 Feb. 13, 2023 21 271 20 20-5 3 Feb. 20, 2023 22 336 20 21-5 4 Feb. 27, 2023 18 552 19 23-5 5 Feb. 27, 2023 18 550 18 27-6 F 7 April 4, 2023 2 32-7 F 2023-24 season - 3 weeks Highest Rank: 17 Oct. 16, 2023 17 529 15 0-0 PS 1 Dec. 4, 2023 25 168 7-1							
Jan. 20, 2020							
Jan. 27, 2020							
Feb. 3, 2020							
Feb. 10, 2020			,				
Feb. 17, 2020		-	,				
Feb. 24, 2020 5 1,287 5 26-1 12 March 2, 2020 5 1,375 5 28-1 13 March 9, 2020 6 1,261 6 30-2 14 March 18, 2020 6 1,279 6 30-2 F 15 2020-21 season - 7 weeks Highest Rank: 16 Dec. 7, 2020 24 123 4-0 1 Dec. 14, 2020 18 455 20 5-0 2 Dec. 28, 2020 23 6-1 1 Feb. 15, 2021 25 75 15-4 1 Feb. 22, 2021 22 222 25 17-4 2 March 1, 2021 19 406 21 19-4 3 March 8, 2021 19 462 19 20-4 4 March 15, 2021 16 521 18 23-4 F 5 2022-23 season - 13 weeks Highest Rank: 17 Oct. 17, 2022 17 524 19 2-0 2 Nov. 21, 2022 17 601 19 4-0 3 Nov. 28, 2022 24 189 24 4-2 4 Dec. 5, 2022 22 265 22 6-2 5 Jan. 9, 2023 23 222 25 12-3 1 Jan. 30, 2023 25 96 23 18-5 2 Feb. 13, 2023 27 170 17-4 1 Feb. 6, 2023 25 96 23 18-5 2 Feb. 20, 2023 25 96 23 18-5 2 Feb. 20, 2023 27 370 20 24-6 6 March 13, 2023 18 550 18 27-6 F 7 April 4, 2023 2 2 33-7 F 2023-24 season - 3 weeks Highest Rank: 17 Oct. 16, 2023 17 529 15 0-0 PS 1 Dec. 4, 2023 17 529 15 0-0 PS 1 Dec. 4, 2023 25 168 7-1			•				
March 2, 2020 5 1,375 5 28-1 13 March 9, 2020 6 1,261 6 30-2 14 March 18, 2020 6 1,279 6 30-2 F 15 2020-21 season - 7 weeks Highest Rank: 16 Dec. 7, 2020 24 123 4-0 1 Dec. 14, 2020 18 455 20 5-0 2 Dec. 28, 2020 23 6-1 1 Feb. 15, 2021 25 75 15-4 1 Feb. 22, 2021 22 222 25 17-4 2 March 1, 2021 19 406 21 19-4 3 March 8, 2021 19 466 19 20-4 4 March 15, 2021 16 521 18 23-4 F 5 2022-23 season - 13 weeks Highest Rank: 17 Oct. 17, 2022 17 524 19 2-0 2 Nov. 21, 2022 17 524 19 2-0 2 Nov. 21, 2022 17 601 19 4-0 3 Nov. 28, 2022 24 189 24 4-2 4 Dec. 5, 2022 22 265 22 6-2 5 Jan. 9, 2023 23 222 25 12-3 1 Jan. 30, 2023 25 96 23 18-5 2 Feb. 13, 2023 27 77 27 20 20-5 3 Feb. 20, 2023 28 36 20 21-5 4 Feb. 27, 2023 18 552 19 23-5 5 March 6, 2023 20 370 20 24-6 6 March 13, 2023 18 550 18 27-6 F 7 April 4, 2023 2 32-7 F 2023-24 season - 3 weeks Highest Rank: 17 Oct. 16, 2023 17 529 15 0-0 PS 1 Dec. 4, 2023 25 168 7-1			,				
March 9, 2020 6 1,261 6 30-2 14 March 18, 2020 6 1,279 6 30-2 F 15 2020-21 season - 7 weeks Highest Rank: 16 Dec. 7, 2020 24 123 4-0 1 Dec. 14, 2020 18 455 20 5-0 2 Dec. 28, 2020 23 6-1 1 Feb. 15, 2021 25 75 15-4 1 Feb. 22, 2021 22 222 25 17-4 2 March 1, 2021 19 406 21 19-4 3 March 8, 2021 19 462 19 20-4 4 March 15, 2021 16 521 18 23-4 F 5 2022-23 season - 13 weeks Highest Rank: 17 Oct. 17, 2022 17 524 19 2-0 2 Nov. 21, 2022 17 524 19 2-0 2 Nov. 21, 2022 17 601 19 4-0 3 Nov. 28, 2022 24 189 24 4-2 4 Dec. 5, 2022 22 265 22 6-2 5 Jan. 9, 2023 23 222 25 12-3 1 Jan. 30, 2023 25 96 23 18-5 2 Feb. 13, 2023 27 77 27 20 20-5 3 Feb. 20, 2023 27 336 20 21-5 4 Feb. 27, 2023 18 552 19 23-5 5 March 6, 2023 20 370 20 24-6 6 March 13, 2023 18 550 18 27-6 F 7 April 4, 2023 17 529 15 0-0 PS 1 Dec. 4, 2023 17 529 15 0-0 PS 1 Dec. 4, 2023 25 168 7-1			•				
March 18, 2020 6 1,279 6 30-2 F 15 2020-21 season - 7 weeks Highest Rank: 16 Dec. 7, 2020 24 123 4-0 1 Dec. 14, 2020 18 455 20 5-0 2 Dec. 28, 2020 23 6-1 1 Feb. 15, 2021 25 75 15-4 1 Feb. 22, 2021 22 222 25 17-4 2 March 1, 2021 19 406 21 19-4 3 March 8, 2021 19 462 19 20-4 4 March 15, 2021 16 521 18 23-4 F 5 2022-23 season - 13 weeks Highest Rank: 17 Oct. 17, 2022 17 524 19 2-0 2 Nov. 21, 2022 17 524 19 2-0 2 Nov. 21, 2022 17 601 19 4-0 3 Nov. 28, 2022 24 189 24 4-2 4 Dec. 5, 2022 22 265 22 6-2 5 Jan. 9, 2023 23 222 25 12-3 1 Jan. 30, 2023 25 96 23 18-5 2 Feb. 13, 2023 27 70 17-4 1 Feb. 6, 2023 25 96 23 18-5 2 Feb. 20, 2023 22 336 20 21-5 4 Feb. 27, 2023 18 552 19 23-5 5 March 6, 2023 20 370 20 24-6 6 March 13, 2023 18 550 18 27-6 F 7 April 4, 2023 17 529 15 0-0 PS 1 Dec. 4, 2023 17 529 15 0-0 PS 1 Dec. 4, 2023 25 168 7-1							
2020-21 season - 7 weeks Highest Rank: 16 Dec. 7, 2020						F	
Dec. 7, 2020 24 123 4-0 1 Dec. 14, 2020 18 455 20 5-0 2 Dec. 28, 2020 23 6-1 1 Feb. 15, 2021 25 75 15-4 1 Feb. 22, 2021 22 222 25 17-4 2 March 1, 2021 19 406 21 19-4 3 March 8, 2021 19 462 19 20-4 4 March 15, 2021 16 521 18 23-4 F 5 2022-23 season - 13 weeks Highest Rank: 17 Oct. 17, 2022 19 394 20 0-0 PS 1 Nov. 14, 2022 17 524 19 2-0 2 Nov. 21, 2022 17 601 19 4-0 3 Nov. 28, 2022 24 189 24 4-2 4 Dec. 5, 2022 22 265 22 6-2 5 Jan. 9, 2023 23 222 25 12-3 1 Jan. 30, 2023 22 170 17-4 1 Feb. 6, 2023 25 96 23 18-5 2 Feb. 13, 2023 21 271 20 20-5 3 Feb. 20, 2023 27 336 20 21-5 4 Feb. 27, 2023 18 552 19 23-5 5 March 6, 2023 20 370 20 24-6 6 March 13, 2023 18 550 18 27-6 F 7 April 4, 2023 17 529 15 0-0 PS 1 Dec. 4, 2023 17 529 15 0-0 PS 1 Dec. 4, 2023 17 529 15 0-0 PS 1 Dec. 4, 2023 25 168 7-1	Marcii 10, 2020	·	1,217	·	00 2	•	13
Dec. 7, 2020 24 123 4-0 1 Dec. 14, 2020 18 455 20 5-0 2 Dec. 28, 2020 23 6-1 1 Feb. 15, 2021 25 75 15-4 1 Feb. 22, 2021 22 222 25 17-4 2 March 1, 2021 19 406 21 19-4 3 March 8, 2021 19 462 19 20-4 4 March 15, 2021 16 521 18 23-4 F 5 2022-23 season - 13 weeks Highest Rank: 17 Oct. 17, 2022 19 394 20 0-0 PS 1 Nov. 14, 2022 17 524 19 2-0 2 Nov. 21, 2022 17 601 19 4-0 3 Nov. 28, 2022 24 189 24 4-2 4 Dec. 5, 2022 22 265 22 6-2 5 Jan. 9, 2023 23 222 25 12-3 1 Jan. 30, 2023 22 170 17-4 1 Feb. 6, 2023 25 96 23 18-5 2 Feb. 13, 2023 21 271 20 20-5 3 Feb. 20, 2023 27 336 20 21-5 4 Feb. 27, 2023 18 552 19 23-5 5 March 6, 2023 20 370 20 24-6 6 March 13, 2023 18 550 18 27-6 F 7 April 4, 2023 17 529 15 0-0 PS 1 Dec. 4, 2023 17 529 15 0-0 PS 1 Dec. 4, 2023 17 529 15 0-0 PS 1 Dec. 4, 2023 25 168 7-1	2020-21 season	7 weeks F	liahest Rank	c: 16			
Dec. 14, 2020 18 455 20 5-0 2 Dec. 28, 2020 23 6-1 1 Feb. 15, 2021 25 75 15-4 1 Feb. 22, 2021 22 222 25 17-4 2 March 1, 2021 19 406 21 19-4 3 March 8, 2021 19 462 19 20-4 4 March 15, 2021 16 521 18 23-4 F 5 2022-23 season - 13 weeks Highest Rank: 17 Oct. 17, 2022 19 394 20 0-0 PS 1 Nov. 14, 2022 17 524 19 2-0 2 Nov. 21, 2022 17 601 19 4-0 3 Nov. 21, 2022 17 601 19 4-0 3 Nov. 22, 2022 24 189 24 4-2 4 Dec. 5, 2022 22 <t< td=""><td></td><td></td><td>-</td><td></td><td>4-0</td><td></td><td>1</td></t<>			-		4-0		1
Dec. 28, 2020 23 6-1 1 Feb. 15, 2021 25 75 15-4 1 Feb. 22, 2021 22 222 25 17-4 2 March 1, 2021 19 406 21 19-4 3 March 8, 2021 19 462 19 20-4 4 March 15, 2021 16 521 18 23-4 F 5 2022-23 season - 13 weeks Highest Rank: 17 Oct. 17, 2022 19 394 20 0-0 PS 1 Nov. 14, 2022 17 524 19 2-0 2 Nov. 21, 2022 17 601 19 4-0 3 Nov. 28, 2022 24 189 24 4-2 4 Dec. 5, 2022 22 265 22 6-2 5 Jan. 9, 2023 23 222 25 12-3 1 Jan. 30, 2023 22 170 17-4 1 Feb. 6, 2023 25 96 23 18-5 2 Feb. 13, 2023 21 271 20 20-5 3 Feb. 20, 2023 22 336 20 21-5 4 Feb. 27, 2023 18 550 18 27-6 F 7 April 4, 2023 2 2 32-7 F 2023-24 season - 3 weeks Highest Rank: 17 Oct. 16, 2023 17 529 15 0-0 PS 1 Dec. 4, 2023 25 168 7-1		18	455	20	5-0		2
Feb. 15, 2021 25 75 15-4 1 Feb. 22, 2021 22 222 25 17-4 2 March 1, 2021 19 406 21 19-4 3 March 8, 2021 19 462 19 20-4 4 March 15, 2021 16 521 18 23-4 F 5 2022-23 season - 13 weeks Highest Rank: 17 Oct. 17, 2022 19 394 20 0-0 PS 1 Nov. 14, 2022 17 524 19 2-0 2 Nov. 21, 2022 17 601 19 4-0 3 Nov. 28, 2022 24 189 24 4-2 4 Dec. 5, 2022 22 265 22 6-2 5 Jan. 9, 2023 23 222 25 12-3 1 Jan. 30, 2023 23 1222 25 12-3 1 Jan. 30, 2023 22 170 17-4 1 Feb. 6, 2023 25 96 23 18-5 2 Feb. 13, 2023 21 271 20 20-5 3 Feb. 20, 2023 22 336 20 21-5 4 Feb. 27, 2023 18 550 18 27-6 F 7 April 4, 2023 2 2 32-7 F 2023-24 season - 3 weeks Highest Rank: 17 Oct. 16, 2023 17 529 15 0-0 PS 1 Dec. 4, 2023 25 168 7-1				23	6-1		1
Feb. 22, 2021 22 222 25 17-4 2 March 1, 2021 19 406 21 19-4 3 March 8, 2021 19 462 19 20-4 4 March 15, 2021 16 521 18 23-4 F 5 2022-23 season - 13 weeks Highest Rank: 17 Oct. 17, 2022 19 394 20 0-0 PS 1 Nov. 14, 2022 17 524 19 2-0 2 Nov. 21, 2022 17 601 19 4-0 3 Nov. 28, 2022 24 189 24 4-2 4 Dec. 5, 2022 22 265 22 6-2 5 Jan. 9, 2023 23 222 25 12-3 1 Jan. 30, 2023 22 170 17-4 1 Feb. 6, 2023 25 96 23 18-5 2 Feb. 13, 2023 21 271 20 20-5 3 Feb. 20, 2023 22 336 20 21-5 4 Feb. 27, 2023 18 552 19 23-5 5 March 6, 2023 20 370 20 24-6 March 13, 2023 18 550 18 27-6 F 7 April 4, 2023 2 32-7 F 2023-24 season - 3 weeks Highest Rank: 17 Oct. 16, 2023 17 529 15 0-0 PS 1 Dec. 4, 2023 25 168 7-1		25	75		15-4		1
March 1, 2021 19 406 21 19-4 3 March 8, 2021 19 462 19 20-4 4 March 15, 2021 16 521 18 23-4 F 5 2022-23 season - 13 weeks Highest Rank: 17 Oct. 17, 2022 19 394 20 0-0 PS 1 Nov. 14, 2022 17 524 19 2-0 2 Nov. 21, 2022 17 601 19 4-0 3 Nov. 28, 2022 24 189 24 4-2 4 Dec. 5, 2022 22 265 22 6-2 5 Jan. 9, 2023 23 222 25 12-3 1 Jan. 30, 2023 22 170 17-4 1 Feb. 6, 2023 25 96 23 18-5 2 Feb. 13, 2023 21 271 20 20-5 3 Feb. 27, 2023 18 552 19 23-5 5 March 6, 2023 20 370 20		22	222	25	17-4		2
March 8, 2021 19 462 19 20-4 4 March 15, 2021 16 521 18 23-4 F 5 2022-23 season - 13 weeks Highest Rank: 17 Oct. 17, 2022 19 394 20 0-0 PS 1 Nov. 14, 2022 17 524 19 2-0 2 Nov. 21, 2022 17 601 19 4-0 3 Nov. 28, 2022 24 189 24 4-2 4 Dec. 5, 2022 22 265 22 6-2 5 Jan. 9, 2023 23 222 25 12-3 1 Jan. 30, 2023 22 170 17-4 1 Feb. 6, 2023 25 96 23 18-5 2 Feb. 13, 2023 21 271 20 20-5 3 Feb. 20, 2023 22 336 20 21-5 4 Feb. 27, 2023 18 552 19 23-5 5 March 6, 2023 20 370 20 24-6 6 March 13, 2023 18 550 18 27-6 F 7 April 4, 2023 2 32-7 F 2023-24 season - 3 weeks Highest Rank: 17 Oct. 16, 2023 17 529 15 0-0 PS 1 Dec. 4, 2023 25 168 7-1		19	406	21	19-4		3
March 15, 2021 16 521 18 23-4 F 5 2022-23 season - 13 weeks Highest Rank: 17 Oct. 17, 2022 19 394 20 0-0 PS 1 Nov. 14, 2022 17 524 19 2-0 2 Nov. 21, 2022 17 601 19 4-0 3 Nov. 28, 2022 24 189 24 4-2 4 Dec. 5, 2022 22 265 22 6-2 5 Jan. 9, 2023 23 222 25 12-3 1 Jan. 30, 2023 22 170 17-4 1 Feb. 6, 2023 25 96 23 18-5 2 Feb. 13, 2023 21 271 20 20-5 3 Feb. 20, 2023 22 336 20 21-5 4 Feb. 27, 2023 18 552 19 23-5 5 March 6, 2023 20 370 20<		19	462	19	20-4		4
Oct. 17, 2022 19 394 20 0-0 PS 1 Nov. 14, 2022 17 524 19 2-0 2 Nov. 21, 2022 17 601 19 4-0 3 Nov. 28, 2022 24 189 24 4-2 4 Dec. 5, 2022 22 265 22 6-2 5 Jan. 9, 2023 23 222 25 12-3 1 Jan. 30, 2023 22 170 17-4 1 Feb. 6, 2023 25 96 23 18-5 2 Feb. 13, 2023 21 271 20 20-5 3 Feb. 20, 2023 22 336 20 21-5 4 Feb. 27, 2023 18 552 19 23-5 5 March 6, 2023 20 370 20 24-6 6 March 13, 2023 18 550 18 27-6 F 7 April 4, 2023 2 32-7 F 2023-244 season - 3 weeks		16	521	18	23-4	F	5
Oct. 17, 2022 19 394 20 0-0 PS 1 Nov. 14, 2022 17 524 19 2-0 2 Nov. 21, 2022 17 601 19 4-0 3 Nov. 28, 2022 24 189 24 4-2 4 Dec. 5, 2022 22 265 22 6-2 5 Jan. 9, 2023 23 222 25 12-3 1 Jan. 30, 2023 22 170 17-4 1 Feb. 6, 2023 25 96 23 18-5 2 Feb. 13, 2023 21 271 20 20-5 3 Feb. 20, 2023 22 336 20 21-5 4 Feb. 27, 2023 18 552 19 23-5 5 March 6, 2023 20 370 20 24-6 6 March 13, 2023 18 550 18 27-6 F 7 April 4, 2023 2 32-7 F 2023-24 season - 3 weeks Highest Rank: 17 Oct. 16, 2023 17 529 15 0-0 PS 1 Dec. 4, 2023 25 168	0000 00	10	ue L. on	1 17			
Nov. 14, 2022 17 524 19 2-0 2 Nov. 21, 2022 17 601 19 4-0 3 Nov. 28, 2022 24 189 24 4-2 4 Dec. 5, 2022 22 265 22 6-2 5 Jan. 9, 2023 23 222 25 12-3 1 Jan. 30, 2023 22 170 17-4 1 Feb. 6, 2023 25 96 23 18-5 2 Feb. 13, 2023 21 271 20 20-5 3 Feb. 20, 2023 22 336 20 21-5 4 Feb. 27, 2023 18 552 19 23-5 5 March 6, 2023 20 370 20 24-6 6 March 13, 2023 18 550 18 27-6 F 7 April 4, 2023 2 32-7 F 2023-24 season - 3 weeks Highest Rank: 17 Oct. 16, 2023 17 529 15 0-0 PS 1 Dec. 4, 2023 25 168 7-1			•		0.0	DC.	,
Nov. 21, 2022						12	
Nov. 28, 2022 24 189 24 4-2 4 Dec. 5, 2022 22 265 22 6-2 5 Jan. 9, 2023 23 222 25 12-3 1 Jan. 30, 2023 22 170 17-4 1 Feb. 6, 2023 25 96 23 18-5 2 Feb. 13, 2023 21 271 20 20-5 3 Feb. 20, 2023 22 336 20 21-5 4 Feb. 27, 2023 18 552 19 23-5 5 March 6, 2023 20 370 20 24-6 6 March 13, 2023 18 550 18 27-6 F 7 April 4, 2023 2 32-7 F 2023-24 season - 3 weeks Highest Rank: 17 Oct. 16, 2023 17 529 15 0-0 PS 1 Dec. 4, 2023 25 168 7-1							
Dec. 5, 2022 22 265 22 6-2 5 Jan. 9, 2023 23 222 25 12-3 1 Jan. 30, 2023 22 170 17-4 1 Feb. 6, 2023 25 96 23 18-5 2 Feb. 13, 2023 21 271 20 20-5 3 Feb. 20, 2023 22 336 20 21-5 4 Feb. 27, 2023 18 552 19 23-5 5 March 6, 2023 20 370 20 24-6 6 March 13, 2023 18 550 18 27-6 F 7 April 4, 2023 2 2 32-7 F 2023-24 season - 3 weeks Highest Rank: 17 Oct. 16, 2023 17 529 15 0-0 PS 1 Dec. 4, 2023 25 168 7-1							
Jan. 9, 2023 23 222 25 12-3 1 Jan. 30, 2023 22 170 17-4 1 Feb. 6, 2023 25 96 23 18-5 2 Feb. 13, 2023 21 271 20 20-5 3 Feb. 20, 2023 22 336 20 21-5 4 Feb. 27, 2023 18 552 19 23-5 5 March 6, 2023 20 370 20 24-6 6 March 13, 2023 18 550 18 27-6 F 7 April 4, 2023 2 2 32-7 F 2023-24 season - 3 weeks Highest Rank: 17 Oct. 16, 2023 17 529 15 0-0 PS 1 Dec. 4, 2023 25 168 7-1							
Jan. 30, 2023 22 170 17-4 1 Feb. 6, 2023 25 96 23 18-5 2 Feb. 13, 2023 21 271 20 20-5 3 Feb. 20, 2023 22 336 20 21-5 4 Feb. 27, 2023 18 552 19 23-5 5 March 6, 2023 20 370 20 24-6 6 March 13, 2023 18 550 18 27-6 F 7 April 4, 2023 2 32-7 F 2023-24 season - 3 weeks Highest Rank: 17 Oct. 16, 2023 17 529 15 0-0 PS 1 Dec. 4, 2023 25 168 7-1 1							
Feb. 6, 2023 25 96 23 18-5 2 Feb. 13, 2023 21 271 20 20-5 3 Feb. 20, 2023 22 336 20 21-5 4 Feb. 27, 2023 18 552 19 23-5 5 March 6, 2023 20 370 20 24-6 6 March 13, 2023 18 550 18 27-6 F 7 April 4, 2023 2 32-7 F 2023-24 season - 3 weeks Highest Rank: 17 Oct. 16, 2023 17 529 15 0-0 PS 1 Dec. 4, 2023 25 168 7-1 1							
Feb. 13, 2023 21 271 20 20-5 3 Feb. 20, 2023 22 336 20 21-5 4 Feb. 27, 2023 18 552 19 23-5 5 March 6, 2023 20 370 20 24-6 6 March 13, 2023 18 550 18 27-6 F 7 April 4, 2023 2 32-7 F 2023-24 season - 3 weeks Highest Rank: 17 Oct. 16, 2023 17 529 15 0-0 PS 1 Dec. 4, 2023 25 168 7-1 1							
Feb. 20, 2023 22 336 20 21-5 4 Feb. 27, 2023 18 552 19 23-5 5 March 6, 2023 20 370 20 24-6 6 March 13, 2023 18 550 18 27-6 F 7 April 4, 2023 2 32-7 F 2023-24 season - 3 weeks Highest Rank: 17 Oct. 16, 2023 17 529 15 0-0 PS 1 Dec. 4, 2023 25 168 7-1 1							
Feb. 27, 2023 18 552 19 23-5 5 March 6, 2023 20 370 20 24-6 6 March 13, 2023 18 550 18 27-6 F 7 April 4, 2023 2 32-7 F 2023-24 season - 3 weeks Highest Rank: 17 Oct. 16, 2023 17 529 15 0-0 PS 1 Dec. 4, 2023 25 168 7-1 1							
March 6, 2023 20 370 20 24-6 6 March 13, 2023 18 550 18 27-6 F 7 April 4, 2023 2 32-7 F 2023-24 season - 3 weeks Highest Rank: 17 Oct. 16, 2023 17 529 15 0-0 PS 1 Dec. 4, 2023 25 168 7-1 1	Feb. 20, 2023						
March 13, 2023 18 550 18 27-6 F 7 April 4, 2023 2 32-7 F 2023-24 season - 3 weeks Highest Rank: 17 Oct. 16, 2023 17 529 15 0-0 PS 1 Dec. 4, 2023 25 168 7-1 1	Feb. 27, 2023						
April 4, 2023 2 32-7 F 2023-24 season - 3 weeks Highest Rank: 17 Oct. 16, 2023 17 529 15 0-0 PS 1 Dec. 4, 2023 25 168 7-1 1						-	
2023-24 season - 3 weeks Highest Rank: 17 Oct. 16, 2023 17 529 15 0-0 PS 1 Dec. 4, 2023 25 168 7-1 1	,						/
Oct. 16, 2023 17 529 15 0-0 PS 1 Dec. 4, 2023 25 168 7-1 1	April 4, 2023			2	32-/	ŀ	
Oct. 16, 2023 17 529 15 0-0 PS 1 Dec. 4, 2023 25 168 7-1 1	2023-24 season	- 3 weeks F	lighest Rank	c: 17			
Dec. 4, 2023 25 168 7-1 1			-		0-0	PS	1
		19	386	19	13-2		1

TO 1.000-POINTS & BEYOND

Below is the list of current Aztecs who have scored 700 or more points in their college careers.

Rk.	Player	Points (at SDSU)
1.	Darrion Trammell	1,495 (485)
2.	Micah Parrish	1,077 (460)
3.	Jaedon LeDee	931 (639)
4.	Lamont Butler	798 (798)

AZTEC SINGLE-SEASON DOUBLE DOUBLES

Below is the list of the most Aztec single-season double doubles since the start of the 1975-76 season.

Rk.	Player	Year	No.
1.	Kawhi Leonard (So.)	2010-11	23
	Michael Cage (Sr.)	1983-84	23
11.	Jalen McDaniels (So.)	2018-19	11
	Gerald Murray (Sr.)	1986-87	11
13.	Marcus Slaughter	2004-05	10
	Roy Kruiswyk (Sr.)	1997-98	10
	Keith Smith (Jr.)	1981-82	10
	Michael Cage (So.)	1981-82	10
	Michael Cage (Fr.)	1980-81	10
	Eddy Gordon (So.)	1979-80	10
	•		
	Jaedon LeDee (Sr.)	2023-24	8

30-WIN SEASONS IN CALIFORNIA (since 2010-11)

California schools that have compiled 30 win seasons since the start of the 2010-11 campaign.

San Diego State (4)

34-3 (2010-11)

31-5 (2013-14)

30-2 (2019-20)

32-7 (2022-23)

Saint Mary's (1)

30-6 (2017-18)

UCLA (2)

31-5 (2016-17)

31-6 (2022-23)

2023-24 MW PRESEASON AWARDS

Preseason All-Conference Team

Lamont Butler, Sr., G, San Diego State Isaiah Stevens, Gr., G, Colorado State Jamal Mashburn Jr., Sr., G, New Mexico Jaelen House, Gr., G, New Mexico Tyson Degenhart, Jr., F, Boise State

Preseason Player of the Year

Isaiah Stevens, Gr., G, Colorado State

Preseason Newcomer of the Year

Reese Waters, Jr., G, San Diego State

Preseason Freshman of the Year

Dedan Thomas Jr., G, UNLV

(7-of-26) and 70.0 pct. FT (7-of-10).

- In 10 true road games last year, averaged 8.2 pts on 44.8 percent shooting, including 50.0 percent from the bonus distance.
- Five 3-pointers vs. Cal State Fullerton (11/6) matches a single game career-high.
- Hit the game-winner against UC Irvine (11/29/22) when he drained a 3-pointer from the corner with 2.4 seconds left, putting the Aztecs
 up 71-69 to seal a 72-69 victory & a game-winning layup vs. the Anteaters (12/9/23) with 11 seconds to play in a 63-62 victory.
- In 22 games as an Aztec in which he's hit multiple 3-pointers, the team is 19-3 and he is shooting 49.7 percent from the floor (90-of-181) and .505 (54-of-107) from beyond the arc.
- Streak of 57 consecutive starts halted vs. Cal State Fullerton (11/7/22) and failed to grab at least one rebound for just the second time
 in his collegiate career (70 games).
- In the 30 games in which he has grabbed at least four rebounds, the Aztecs are 27-3.

Senior Guard Lamont Butler

2023-24: 8.4 points, 1.8 rebounds, 3.3 assists, 40.9 FG%, 30.4 FG%, 45.9 FT%

MW: 10.7 points, 1.0 rebounds, 2.7 assists, 52.4 FG%, 33.3 3FG%, 77.8 FT%

Career: 7.3 points, 2.2 rebounds, 2.5 assists, 40.8 FG%, 32.6 3FG%, 67.3 FT%

2023-24 - Presegson All-Mountain West

2023 - NCAA All-Tournament Team, NCAA South Regional All-Tournament Team, Mountain West All-Defensive Team, Third-team All-Mountain West

2021-22 - Mountain West All-Defensive Team, Paycom Wooden Legacy All-Tournament Team

- Knocked down two game-winning buzzer-beaters in 2022-23: at New Mexico & vs. Florida Atlantic to send the Aztecs to the national championship game.
- The only player in Final Four history to hit a game-winning buzzer beater, when his team was trailing.
- In eight career NCAA tournament games, has 67 points (8.4 ppg), 28 rebounds (3.5 rpg) and 24 assists (3.0 apg) in 24.5 minutes.
- In his first two seasons, 55 total games, had 12 double figure scoring games, versus 21 in his last 55 games.
- Recorded career-highs in rebounds (7) and assists (7) vs. UNLV (Feb. 11, 2023).
- Matched career-high with 7 assists vs. Cal State Fullerton (Nov. 6, 2023).
- The team is 88-22 in games in which he has played and is 65-16 in his starts.
- In MW games last year, he averaged 8.6 pts. on 56-of-142 (39.4percent) from the field, 20-of-59 (33.9 percent) from beyond the arc and 23-of-28 (82.1 percent) from the line.
- With 23 points without a turnover at Wyoming (1/7/22), became the sixth Aztec, since the inception of the Mountain West, to score at least 23 points without turning the ball over.
- Since the start of the Dutcher/Fisher era (1999-00) he is just the second Aztec to have four steals and a 6:1 assist-to-turnover ratio in a game (also Deandre Moore vs. Wyoming on March 1, 2001). He did it in the season opener vs. Cal State Fullerton (11/7).
- Dished out six assists without a turnover at Stanford (11/15/22) & at Grand Canyon (12/5/23).
- When he totals at least four assists and one or fewer turnovers, the team is 13-1 and all those wins have come when he starts.
- In games in which he has one or fewer turnovers San Diego State has a 48-9 record & in games in which he has started and recorded one
 or fewer turnovers, SDSU is 30-7.
- Has 15 games of three or more steals and in those contests San Diego State has an 15-0 record.
- SDSU has won 22 of its last 23 games in which he has shot at least 50.0 percent and for his career the Aztecs are 38-5 when he makes at least half of his field goal attempts.
- Was the only Aztec true freshman (2020-21) to start back-to-back games since Nathan Mensah on March 15 & 16, 2019 and is just the
 third freshman in the last five seasons to start a game for SDSU (Matt Mitchell & Nathan Mensah).
- Scored a then-best 16 points (6-of-6 FG & 3-of-3 3FG) vs. Georgetown in the semifinal of the Paycom Wooden Legacy (the first SDSU
 player in 26 seasons to post a perfect night shooting from the field with at least six field goal attempts and at least three 3-point field
 goal attempts).

Senior Guard Darrion Trammell

2023-24: 7.5 points, 1.9 rebs, 2.2 assists, 34.3 FG%, 28.0 3FG%, 80.0 FT%

MW: 6.3 points, 2.0 rebounds, 1.0 assists, 31.8 FG%, 16.7 3FG%, 1.000 FT%

Career: 14.0 points, 3.0 rebounds, 4.0 assists, 38.9 FG%, 32.9 3FG%, 81.6 FT%

2023 - South Region Most Outstanding Player, NCAA South Regional All-Tournament Team, MW Player of the Week (Nov. 14)

2021-22 - 1st-team NABC All District 6, 1st-team All-WAC, WAC All-Defensive Team, WAC All-Tournament Team

- Is one of five active players to have scored at least 1,495 points, dished out at least 425 assists and committed no more than 246 turnovers since the start of the 2020-21 season.
- When he totals at least four assists in a game, his team is 49-14, but as an Aztec he is 20-2 when he does it.
- In four games in the South Regional, averaged 12.8 points, 4.0 rebounds w/a .413 shooting percentage, including .381 from the bonus
 distance & hit the game winning FT to send SDSU to the Final Four.
- Can play both point and shooting guard, score from all three levels & in 107 career games, has 72 in which he has scored at least 10 points
 and his team is 50-22 in those contests.
- In six NCAA Tournament games last year, averaged 11.5 points, 3.7 rebounds and 0.8 assist per game.
- Scored 19 points (6.3 avg.) with 8 rebounds (2.7 avg.) in the Mountain West Tournament (3 games).
- Versus Cal State Fullerton (11/7/22) became the first Aztec to shoot at least .857 (6-of-7 FG), with a minimum six made field goals, in an SDSU debut since the start of the 1996-97 season.
- Seven (7) assists vs. Boise State (2/3/23) was a season high last year & six (6) vs. Long Beach State is his high this season.
- The only player in the MW with at least 110 assists, at least 46 steals, and no more than 59 turnovers last year.
- One of five active players in Division I, since the start of the 2020-21 campaign, who has shot at least 81.5 percent from the line with a
 minimum of 480 attempts.
- Only active player in the nation to score at least 1,495 points, while shooting at least 38.9 percent, getting 189 steals and dishing out at least 425 assists since the start of 2020-21.
- Only active player under 5' 11" in the nation, who since the start of 2020-21 has at least 425 assists, 189 steals and 15 blocked shots.
- One of four players in Division I who totaled at least 539 points, dished out at least 157 assists and had a 1.73:1 assist-to-turnover ratio
 and if you add his 5-10 height to the mix, he is the only player to accomplish those statistics in 2021-22.
- Ranked as the 5th most productive pick and roll scorer in the nation (6.9 ppg) in 2021-22, according to Synergy Sports.

2023	2023-24 SAN DIEGO STATE ALPHABETICAL ROSTER												
Most R	ecent Division I Se	ason											
No.	Name	Pos.	Ht.	Wt.	Yr.	Exp.	PPG	RPG	APG	Hometown (High School/Previous School)			
2	Cade Alger	F	6-9	196	*Sr.	SQ	7.4	3.6	0.6	Oakdale, Calif. (Ripon Christian High/Seattle U)			
5	Lamont Butler	G	6-2	205	Sr.	3L	8.7	2.7	3.2	Moreno Valley, Calif. (Riverside Poly High)			
21	Miles Byrd	G	6-7	185	So.	SQ	4.3	0.5	1.5	Stockton, Calif. (Lincoln High)			
10	B.J. Davis	G	6-2	165	Fr.	HS				Modesto, Calif. (Modesto Christian High)			
0	Magoon Gwath	F	7-0	190	Fr.	HS				Euless, Texas (Veritas Prep (Ca.))			
40	Miles Heide	F	6-10	224	Fr.	HS				North Bend, Wash. (Mount Si High)			
11_	Demarshay Johnson	Jr. F	6-10	205	So.	SQ	0.9	0.6	0.1	Oakland, Calif. (Salesian College Prep)			
8	Cameron Lawin	G	6-3	180	R-Fr.	RS				Chicago, Ill. (Orr Academy)			
13	Jaedon LeDee	F	6-9	240	*Sr.	1L	7.9	5.3	0.9	Houston, Texas (The Kincaid School/Ohio State/TCU)			
32	Desai Lopez	G	6-3	195	Jr.	TR				Fremont, Calif. (Saint Francis High/College of San Mateo)			
4	Jay Pal	F	6-9	185	*Sr.	TR	^12.3	6.9	1.4	Omaha, Neb. (Omaha Central High/Jacksonville State/Campbell)			
3	Micah Parrish	G/F	6-6	195	Sr.	1L	7.4	3.6	0.6	Detroit, Mich. (River Rouge High/Oakland University)			
42	Ryan Raad	G	6-5	190	Fr.	HS				La Crescenta, Calif. (Crescenta Valley High)			
25	Elijah Saunders	F	6-8	225	So.	SQ	0.9	1.1	0.5	Phoenix, Ariz. (Sunnyslope High)			
24	Ryan Schwarz	G	6-1	175	Jr.	HS				Orinda, Calif. (Miramonte High)			
12	Darrion Trammell	G	5-10	175	*Sr.	1L	9.8	2.4	2.9	Marin City, Calif. (St. Ignatius High/CCSF/Seattle U)			

^{3.2} ^ - Stats from the final full season at his previous Division I institution. * - utilizing the extra year of eligibility offered by the NCAA due to COVID-19. + - Will sit out the 2021-22 season due to NCAA transfer rules

1.1

Long Beach, Calif. (St. Bernard High/Southern California)

2023-24 SAN DIEGO STATE NUMERICAL ROSTER

G

6-6

Reese Waters

212

Sr.

Most Recent Division I Season													
No.	Name	Pos.	Ht.	Wt.	Yr.	Exp.	PPG	RPG	APG	Hometown (High School/Previous School)			
0	Magoon Gwath	F	7-0	190	Fr.	HS				Euless, Texas (Veritas Prep (Ca.))			
2	Cade Alger	F	6-9	196	*Sr.	SQ	0.7	0.2	0.0	Oakdale, Calif. (Ripon Christian High/Seattle U)			
3	Micah Parrish	G/F	6-6	195	Sr.	1L	7.4	3.6	0.6	Detroit, Mich. (River Rouge High/Oakland University)			
4	Jay Pal	F	6-9	185	*Sr.	TR	^12.3	6.9	1.4	Omaha, Neb. (Omaha Central High/Jacksonville State/Campbell)			
5	Lamont Butler	G	6-2	205	Sr.	3L	8.7	2.7	3.2	Moreno Valley, Calif. (Riverside Poly High)			
8	Cameron Lawin	G	6-3	180	R-Fr.	RS				Chicago, Ill. (Orr Academy)			
10	B.J. Davis	G	6-2	165	Fr.	HS				Modesto, Calif. (Modesto Christian High)			
11	Demarshay Johnson	Jr. F	6-10	205	So.	SQ	0.9	0.6	0.1	Oakland, Calif. (Salesian College Prep)			
12	Darrion Trammel	G	5-10	175	*Sr.	1L	9.8	2.4	2.9	Marin City, Calif. (St. Ignatius High/City College of San Francisco/Seattle U)			
13	Jaedon LeDee	F	6-9	240	*Sr.	1L	7.9	5.3	0.9	Houston, Texas (The Kincaid School/Ohio State/TCU)			
14	Reese Waters	G	6-6	212	Sr.	TR	^9.8	3.2	1.1	Long Beach, Calif. (St. Bernard High/Southern California)			
21	Miles Byrd	G	6-7	185	So.	SQ	4.3	0.5	1.5	Stockton, Calif. (Lincoln High)			
24	Ryan Schwarz	G	6-1	175	Jr.	HS				Orinda, Calif. (Miramonte High)			
25	Elijah Saunders	F	6-8	225	So.	SQ	0.9	1.1	0.5	Phoenix, Ariz. (Sunnyslope High)			
32	Desai Lopez	G	6-3	195	Jr.	TR				Fremont, Calif. (Saint Francis High/College of San Mateo)			
40	Miles Heide	F	6-10	224	Fr.	HS				North Bend, Wash. (Mount Si High)			
42	Ryan Raad	G	6-5	190	Fr.	HS				La Crescenta, Calif. (Crescenta Valley High)			

^{^ -} Stats from the final full season of competition at previous Division I institution * - Utilizing extra year of eligibility offered by the NCAA due to COVID-19

Head Coach: Brian Dutcher (Minnesota, 1982), Seventh Season (25th Season Overall at SDSU)

Assistant Coaches: David Velasquez (San Diego State, 2007), 11th Season (22nd Season Overall at SDSU)

Chris Acker (Chaminade, 2004), Fifth Season (Fifth Season Overall at SDSU) JayDee Luster (Wyoming, 2011) Third Season (Third Season Overall at SDSU) Mark Fisher (Michigan, 2001), 11th Season (22nd Season Overall at SDSU) Matt Soria (San Diego State, 2002), 17th Season (24th Season Overall at SDSU) Aguek Arop (San Diego State, 2022), First Season (First Season Overall at SDSU) Ali Tavakol (San Diego State, 2022) Second Season (Second Season Overall at SDSU)

Assistant Director of Athletic Medicine: Sergio Ibarra (Alfred University, 2006), Eighth Season (Eighth Season Overall at SDSU) **Assistant Director of Strength & Conditioning:** Daniel Marshall (Arizona, 2008), First Season (First Season Overall at SDSU)

Assistant A.D. - Director of Operations:

PRONUNCIATIONS

Graduate Assistant:

Assistant to the Head Coach:

Director of Player Development:

Cade Alger Miles Heide Jaedon LeDee Micah Parrish Elijah Saunders **Darrion Trammell** AL-jer (like Alger Hiss) HIGH-dee JAY-den LUH-dee MIKE-uh ee-LIE-zhah SAWN-ders DAIRY-on truh-MEL

Magoon Gwath Ryan Raad Cam Lawin Desai Lopez Ryan Schwarz MAH-goon GA-wath lah-WEEN DEH-sigh SH-war-zz

SDSU BROADCAST ROSTER

San Diego State at New Mexico | The Pit | Albuquerque, N.M. | Jan. 13, 2024



Magoon Gwath

Forward 7-0. 190. Freshman - HS Euless, Texas Veritas Prep (Calif.)

PPG: - RPG: - APG: FG%: - 3FG: - FT%:



2 Cade Alaer

Forward 6-9, 196, Senior - SQ Ripon, Calif. Ripon Christian High/Seattle U


PPG: **0.5** RPG: **0.5** APG: **0.3** FG%: 0.0 3FG%: 0.0 FT%: 100



#3 Micah Parrish

Guard 6-6, 195, Senior - 1L Detroit, Mich. River Rogue High/Oakland

PPG: 10.6 RPG: 4.2 APG: 2.1 FG%: 45.5 3FG%: 36.9 FT%: 61.9



4 Jay Pal Forward

6-9, 185, Senior - TR Omaha, Neb. Omaha Central High/Campbell

PPG: 5.1 RPG: 3.3 APG: 0.8 FG%: **53.1** 3FG%: **50.0** FT%:80.0



5 Lamont Butler

Guard 6-2, 205, Senior - 3L Moreno Valley, Calif. Riverside Poly High

PPG: **8.4** RPG: **1.8** APG: **3.3** FG%: 40.9 3FG%: 30.4 FT%: 45.9



10 **BJ Davis**

Guard 6-2, 165, Freshman - HS Modesto, Calif. Modesto Christian High

PPG: 1.1 RPG: 0.6 APG: 0.1 FG%: **8.3** 3FG%: **10.0** FT%: **83.3**



#11 Demarshay Johnson Jr.

6-10, 205, Sophomore - SQ Oakland, Calif. Salesian College Prep

PPG: **0.5** RPG: **1.6** APG: **0.1** FG%: **50.0** 3FG%: - FT%: **0.0**



12 Darrion Trammell

5-10, 175, Senior - 1L Marin City, Calif. Saint Ignatius High/Seattle U

PPG: **7.5** RPG: **1.9** APG: **2.2** FG%: **34.3** 3FG%: **28.0** FT%: **80.0**



13 Jaedon LeDee

Forward 6-9, 240, Senior - 1L Houston, Texas The Kinkaid School/Ohio State/TCU

PPG: 22.0 RPG: 8.8 APG: 1.5 FG%: 57.4 3FG%: 40.0 FT%: 73.4



14 Reese Waters

Guard 6-6, 212, Junior - TR Long Beach, Calif. St. Bernard High/Southern California PPG: 12.3 RPG: 3.7 APG: 1.5 FG%: 44.2 3FG%: 42.1 FT%: 97.7



21 Miles Byrd

Guard 6-7, 185, Sophomore - SQ Stockton, Calif. Lincoln Hiah

PPG: 3.8 RPG: 2.7 APG: 0.8 FG%: **37.2** 3FG%: **24.1** FT%: **83.3**



25 Elijah Saunders

Forward 6-8, 225, Sophomore - SQ Phoenix, Ariz. Sunnyslope High


PPG: 6.6 RPG: 4.5 APG: 1.2 FG%: 42.2 3FG%: 28.9 FT%: 94.4



40 Miles Heide

Forward 6-10. 224. Freshman - HS North Bend, Wash. Mount Si High

PPG: **2.3** RPG: **2.8** BPG: **0.2** FG%: **58.6** 3FG%: **0.0** FT%: **40.0**



USA Today National Coach of the Year 2x NABC Division I District 17 Coach of the Year USBWA District IX Coach of the Year Naismith Coach of the Year Finalist





Assistant Coach

Dave Velasquez

11th season (270-87, 139-42 MW) Defensive emphasis

22nd season overall at SDSU In 2002-03 was a student manager, then head manager, walk-on, scholarship athlete, director of player development and



Assistant Coach

Chris Acker

5th season (122-25, 62-11 MW) Offensive emphasis


9th season as a Division 1 AC In 6 seasons as HC at Citrus College (92-9), and led Citrus to a California state title



Assistant Coach

JayDee Luster 3rd season (69-18, 31-7 MW)

Recruiting emphasis 8th season as a Division I AC



BRIAN DUTCHER

Head Coach Seventh Season ◆ 25th Season Overall at SDSU ◆ Minnesota, 1982

Brian Dutcher enters his seventh season as head coach after leading the Aztecs to six Mountain West title games, their conference-high 11th, 12th, 13th, 14th, 15th and 16th Mountain West titles and four trips to the NCAA tournament, including a run to the 2023 national championship game.

Dutcher, who ascended to head coach following Steve Fisher's retirement announcement on April 11, 2017, was on The Mesa for all of Fisher's 18 seasons. He held the title of associate head coach/head coach in waiting for six years and is the program's 15th head coach.

Over the course of his 24 years at San Diego State, Dutcher has helped the Aztecs reach the postseason 17 times, including 12 trips to the NCAA tournament, win a conference-best 16 Mountain West titles and record 18 seasons of at least 20 victories. He is the only coach in the 102-year history of San Diego State men's basketball to win at least 20 games in each of his first six seasons and his 151 victories are the most of any first-time Division I head coach who began at their current institution since the start of the 2017-18 season.

His .763-win percentage (151-47) entering the 2023-24 season is the best in program history, as is his .550-win percentage (11-9) against top-25 opposition.

In 2017-18, Dutcher's first roster as head coach featured a pair of seniors, Trey Kell and Malik Pope, that had won multiple league titles and had NCAA tournament experience. The Aztecs won six consecutive games to end the regular season and captured the program's 11th crown, the Mountain West tournament title, and returned to the NCAA tournament. Dutcher was the only first-year head coach to guide his team to the 2018 NCAA tourney and one of six to have won at least 20 games. SDSU finished the campaign with a 22-11 record, with the 22 wins representing the most by a first-year Aztec men's basketball head coach and the second-most among first-year coaches that season.

The 2018-19 season saw the Aztecs return to the Mountain West championship game after twice defeating nationally ranked Nevada, including a 65-56 victory over the Wolf Pack in the semifinal of the MW tournament. The team was 21-13, the 13th consecutive season with at least 19 victories.

In 2019-20, his squad ripped off a program-record 26 straight wins to open the season and peaked, for eight weeks, at No. 4 in both the AP and Coaches top-25 polls, before finishing the regular season at No. 6. The Aztecs went 30-2 on the year, including 17-1 in Mountain West play and Dutcher earned USA Today National Coach of the Year, Mountain West Coach of the Year (in both the coaches and media polls), NABC Division I District 17 Coach of the Year and USBWA District IX Coach of the Year. In addition, he was a finalists for the 2020 Werner Ladder Naismith Men's College Coach of the Year Award.

In program history, the team's 30 wins are the fifth most and its two defeats are the fewest. SDSU's 17 wins in MW play are the most in program history. Its one loss in league action is the fewest in the Aztecs' Division I era and equals the fewest since 1926-27, when it moved from junior college to the National Association of Intercollegiate Athletics (NAIA). San Diego State opened the 2019-20 league slate with a 15-game winning streak also which set a Mountain West record.

Led by junior guard and consensus All-American Malachi Flynn, who would be a first-round selection of the NBA Toronto Raptors, the team won the Continental Tires Las Vegas Invitational with a blowout victory over Creighton and a 16-point comeback win against Iowa in the championship game. In addition, the Aztecs handed Utah a 28-point loss in the Basketball Hall of Fame Classic, three days after the Utes beat No. 6 Kentucky.

In the COVID-affected season of 2020-21, the Aztecs were once again the cream of the Mountain West crop posting a 23-5 record, including a 14-3 mark in league play. San Diego State earned the league's regular season and tournament crowns an in the NCAA tournament were a 6-seed. For the second consecutive campaign, Dutcher was named Coach of the Year of both the Mountain West and NABC Division I District 17.

The Aztecs opened 2020-21 with a win over No. 22 UCLA and later won at No. 23 Arizona State. The team reached the MW title game for the fourth straight season earning a measure of revenge in the championship game, defeating Utah State, 68-57, which had had knocked them off in the previous two league title games.

The team was led by seniors Matt Mitchell and Jordan Schakel, who became the 34th and 35th players in program history, respectively, to score 1,000 points in their careers. Mitchell was named an honorable-mention AP All-American honors, Mountain West Player of the Year, first-team All-Mountain West, Mountain West All-Defensive Team, NABC first-team All-District 17, USBWA first-team All-District IX, Basketball Times West Coast All-District Team, Mountain West Tournament Most Valuable Player, Mountain West All-Tournament Team and was the sixth player, and first Aztec, in Mountain West history to earn Player of the Year & Tournament MVP in the same year. Schakel was second-team All-Mountain West, NABC second-team All-District 17 and a Mountain West All-Tournament Team honoree.

The 2021-22 campaign demonstrated that despite losing its top three scorers from the previous

season, the Aztecs reload while other programs rebuild. For the fifth consecutive year, Dutcher guided the Aztecs to 20-plus wins (23-9), and a bid to the NCAA tournament, the third since taking the helm of the program. If not for the cancellation of the 2020 NCAA tournament, SDSU, which was projected to be a No. 1 or No. 2 seed with a 30-2 record, the 2021-22 season would have marked the program's third straight, and fourth overall, NCAA appearance under Dutcher.

San Diego State authored a 79-49 dismantling of No. 20 Colorado State at Viejas Arena, the worst beating SDSU has ever handed to a ranked opponent, and a 63-58 win over the No. 23 Rams in the semifinal of the Mountain West Championship. Entering 2022-23, Dutcher was 5-0 against top-25 opponents in Viejas Arena and 9-6 overall against ranked teams.

Matt Bradley, a transfer from California, slipped seamlessly into the Aztecs offense, led the team in scoring, 16.9 points per game, and was named the Mountain West Newcomer of the Year, first-team All-Mountain West, second team NABC All-District 17 and earned both ESPN and NCAA March Madness National Player of the Week honors. In addition, sophomore guard Lamont Butler was a Mountain West All-Defensive Team designee and Chad Baker was the league's sixth man of the year.

The years leading to 2022-23 set the stage for men's basketball history. Following its 15th and 16th Mountain West Crowns, San Diego State earned a No. 5-seed in the NCAA Tournament and began the most epic run in program history. In its 10th appearance in the last 13 NCAA Tournaments, the Aztecs ended five multi-game win streaks in snapping the College of Charleston's 10-game win streak in the NCAA First Round and Furman's seven-game win streak in the second round. It then ended No. 1/2 Alabama's five-game win streak in the Sweet 16, Creighton's three-game win streak in the Elite 8 and Florida Atlantic's 11-game win streak in the Final Four.

Brian Dutcher Year-By-Year (Division I Only)

34-Season Career Totals

		Ove	Overall Confe		erence	
Year	School (Position)	W-L	Pct.	W-L	Pct.	Postseason/Championships
10 Seasons	at Michigan (AC)	233-98	.704	111-67	.624	8 NCAAs, 10 Postseason Appearances, NCAA Champion (1989), NCAA Runner Up (1992, 93)

		Ove	rall	Confe	ronco	
Year	School (Position)	W-L	Pct.	W-L	Pct.	Postseason/Championships
1999-00	SDSU (Asst. HC)	5-23	.179	0-14	.000	1 0313eu3011/ Cilumpion3111p3
2000-01	SDSU (Asst. HC)	14-14	.500	4-10	.286	
2001-02	SDSU (Asst. HC)	21-12	.636	7-7	.500	NCAA 1st round; MW Tournament
2001-02	SDSU (Asst. HC)	16-14	.533	6-8	.429	NIT second round
2002-03	SDSU (Asst. HC)	14-16	.467	5-9	.357	WIT Second Footid
2003-04	SDSU (Asst. HC)	11-18	.379	4-10	.286	
2005-06	SDSU (Asst. HC)	24-9	.727	13-3	.813	NCAA 1st Round; MW RS, Tournament
2006-07	SDSU (Asst. HC)	22-11	.667	10-6	.625	NIT 2nd Round
2007-08	SDSU (Asst. HC)	20-13	.606	9-7	.563	NIT 1st Round
2008-09	SDSU (Asst. HC)	26-10	.722	11-5	.688	NIT Semifinals
2009-10	SDSU (Asst. HC)	25-9	.735	11-5	.688	NCAA 1st Round; MW Tournament
2010-11	SDSU (Asst. HC)	34-3	.919	14-2	.875	NCAA Sweet 16; MW RS, Tournament
2011-12	SDSU (HCIW)	26-8	.765	10-4	.714	NCAA 2nd Round; MW RS
2012-13	SDSU (HCIW)	23-11	.676	9-7	.563	NCAA 3rd Round
2013-14	SDSU (HCIW)	31-5	.861	16-2	.889	NCAA Sweet 16; MW RS
2014-15	SDSU (HCIW)	27-9	.750	14-4	.778	NCAA 3rd Round; MW Co-RS
2015-16	SDSU (HCIW)	28-10	.737	16-2	.889	NIT Semifinals; MW RS
2016-17	SDSU (HCIW)	19-14	.576	9-9	.500	,
18 Seasons	as Asst. Coach	386-209	.648	168-114	.596	8 NCAAs, 13 Postseason Appearances
2017-18	SDSU (HC)	22-11	.667	11-7	.611	NCAA 1st Round; MW Tournament
2018-19	SDSU (HC)	21-13	.617	11-7	.611	,
2019-20	SDSU (HC)	30-2	.966	17-1	.944	MW Regular Season (postseason canceled)
2020-21	SDSU (HC)	23-5	.821	14-3	.824	NCAA 1st Round, MW RS & Tournament
2021-22	SDSU (HC)	23-9	.719	13-4	.765	NCAA 1st Round
2022-23	SDSU (HC)	32-7	.821	15-3	.833	NCAA title game, MW RS & Tournament
2023-24	SDSU (HC)	14-2	.875	3-0	1.000	
6+ Seasons	as SDSU HC	165-49	.771	84-25	.771	4 NCAA, 6 MW Titles
24 Seasons	at SDSU	551-258	.681	252-139	.645	12 NCAAs, 17 Postseason Appearances
	Overall Conference					
		W-L	Pct.	W-L	Pct.	Postseason

21 NCAAs, 27 Postseason Appearances

Points

2 vs. Saint Katherine (12/19/23) Season 6 vs. Wyoming (1/30/21) Career

Rebounds 8 4 1

2 vs. Saint Katherine (12/19/23) Career 2 vs. Saint Katherine (12/19/23) 2 vs. Occidental (12/2/22) 2 at Air Force (1/24/21)

Assists

1 vs. Saint Katherine (12/19/23) Season 1 vs. Saint Katherine (12/19/23) Career

Field Goals

Career

2 vs. Wyoming (1/30/21) 2 at Air Force (1/24/21)

Field Goals Attempted

5 vs. Saint Katherine (12/19/23) 5 vs. Saint Katherine (12/19/23) Career

Three-Point Field Goals

Season

1 vs. Occidental (12/2/22) Career

1 vs. Cal State Fullerton (11/7/22)

Three-Point FG Attempted

2 vs. Saint Katherine (12/19/23) 2 vs. Saint Katherine (12/19/23)

> 2 vs. Occidental (12/2/22) 2 vs. Long Beach State (11/30/21)

Free Throws

2 vs. Saint Katherine (12/19/23) 2 vs. Saint Katherine (12/19/23) Career

2 vs. Wyoming (1/30/21)

Free Throws Attempted

2 vs. Saint Katherine (12/19/23) Career 2 vs. Saint Katherine (12/19/23) 2 vs. Wyoming (1/30/21) 2 at Air Force (1/24/21)

Steals

Season

Career 1 vs. Long Beach State (11/30/21) 1 vs. Georgetown (11/25/21)

Blocked Shots

Season Career

1 vs. UNLV (1/24/22)

Minutes Played

7:50 vs. Saint Katherine (12/19/23) Season 7:50 vs. Saint Katherine (12/19/23) Career

2 • CADE ALGER (AL-ier)

FORWARD • 6-9 • 196 • SENIOR - SQ OAKDALE, CALIF. (RIPON CHRISTIAN HIGH/SEATTLE U)

SDSU Record: 26-2 (.929) MW Record: 13-0 (1.000)

Quick Hits

- Earned a scholarship prior to 2023-24 after three years (24 appearances in the last three seasons) as a non-scholarship player.
- Utilizing the NCAA's offer of an additional year of eligibility due to the COVID-19 pandemic.
- His .833 field goal percentage (5-of-6), without minimums applied, was the highest on the squad in 2020-21.

As a Senior (2023-24 Season)

- Made his season debut vs. Saint Mary's (11/17).
- Logged a season-high two minutes against Point Loma Nazarene (11/27).
- Scored his first points of the season and recorded his first career assist vs. Saint Katherine (12/19).
- Played for two minutes against Fresno State (1/3).

As a Junior (2022-23 Season)

- Appeared in a career-high nine contests.
- Knocked down his first career 3-pointer vs. Cal State Fullerton (11/7).
- Scored his second career 3-pointer vs. Occidental, and hauled in 2 rebounds vs. Occidental (12/2).
- Was on the floor for a career-high 5:08 vs. Occidental.
- Attempted one shot vs. UConn (4/3) in the NCAA national championship game.

As a Sophomore (2021-22 Season)

- Appeared in seven games and played a total of 15 minutes, all of the bench.
- Sank 2-of-8 field goal attempts.
- Set single-season bests with a block vs. UNLV (1/24) and two steals, one each vs. Georgetown (11/25) and Long Beach State (11/30).
- Attempted the first three 3-pointers of his career, including a single-game high two vs. Long Beach

As a Redshirt Freshman (2020-21 Season)

- Made his collegiate debut vs. UC Irvine (11/27).
- Saw a season-high 3:44 of action vs. St. Katherine (12/2).
- Recorded his first collegiate points at Air Force (1/22).
- Scored four points and grabbed the first two rebounds of his career at Air Force (1/24).
- Went 2-of-2 from the floor & the line against Wyoming (1/30) to set a career-high w/ 6 pts.
- Scored in back-to-back games (at Air Force 1/22 & 1/24) for the first time in his college career.
- Five consecutive appearances (Jan. 22 at Air Force-to-Feb. 8 vs. San Jose State) are a career-high.

As a Freshman at Seattle U (2019-20 Season)

Utilized his redshirt season.

High School

- A graduate of Ripon (Calif.) Christian High School.
- As a senior averaged 18.0 points, 13.2 rebounds and 3.0 assists (according to MaxPreps.com) and finished his career with more than 1,000 points.
- Led his team to a 20-11 record, 10-2 in Trans Valley League (TVL) play, and a berth in the CIF state *- Denotes an active streak tournament in 2018-19 and a two-time first-team All-TVL selection.
- In his senior year (2018-19) was named a first-team Front Row Preps All-Region and CalHiSports. com All-State performer as well as D5 Scholar Athlete of the Year.
- As a junior, led team to the CIF Sac-Joaquin Division 6 Section championship, was named Modesto Bee All-District Team and earned the CIF Sac-Joaquin Sportsmanship Award.
- Named team MVP as a sophomore and senior.

Opponent FG 3FG FT O-D-R PF TP A TO S CAL STATE FULLERTON at Brigham Young INJ LONG BEACH STATE DNP vs. Saint Marv's 0-0 0-0 0-0 0-0-0 0 0 1 0 vs. Washington DNP vs. California DNP POINT LOMA NAZARENE 0-0 0-0 0-0 0-0-0 1 at UC San Diego DNP at Grand Canyon DNP UC IRVINE INJ SAINT KATHERINE 0-5 0-2 2-2 1-1-2 0 2 1 0 0 STANFORD DNP at Gonzaaa DNP FRESNO STATE 0-0 0-0 0-0 0-0-0 0 0 0 0 0 DNP at San Jose State at New Mexico NEVADA at Boise State WYOMING <u>at Colorado State</u> UTAH STATE at Air Force at Nevada COLORADO STATE NEW MEXICO at Utah State at Fresno State SAN JOSE STATE

2023-24 GAME-BY-GAME STATISTICS

MISCELLANEOUS STATS/SAN DIEGO STATE RECORD

2023-	24 Season		Career	er		
Category	Games	SDSU W/L	Games	SDSU W/L		
Double-Figure Scoring	0	0-0	0	0-0		
15-Point Games	0	0-0	0	0-0		
Led SDSU in Scoring	0	0-0	0	0-0		
Led SDSU in Rebounding	0	0-0	0	0-0		
Led SDSU in Assists	0	0-0	0	0-0		
Multiple Three-Pointers	0	0-0	0	0-0		
One Turnover or Less	3	3-0	27	25-2		

Consecutive Games	Current	Long		
Consecutive Games Played	-	5		
Without Fouling Out	28	28*		
Scoring A Point	-	3		
At Least One Three-Pointer	-	2		
One Turnover or Less	28	28*		

HONORS

2020-21

Academic All-Mountain West

ALGER CAREER STATISTICS

ALVE	II AVII	FEIL SIVII	91149																
Year	G-GS	MinAvg.	FG-FGA	Pct.	3P-3PA	Pct.	FT-FTA	Pct.	OR	DR	Reb	Avg.	PF-D	AT	TO	BS	ST	Pts	Avg.
20-21	8-0	17-2.1	5-6	.833	0-0	.000	3-5	.600	2	0	2	0.3	1-0	0	1	0	0	13	1.6
21-22	7-0	15-2.1	2-8	.250	0-3	.000	0-0	.000	0	2	2	0.3	1-0	0	1	1	2	4	0.6
22-23	9-0	18-2.0	2-5	.400	2-5	.400	0-0	.000	0	2	2	0.2	2-0	0	0	0	0	6	0.7
23-24	4-0	13-3.3	0-5	.000	0-2	.000	2-2	1.000	11	1	2	0.5	1-0	1	2	0	0	2	0.5
TOTAL	28-0	59-2.1	9-24	.375	2-10	.200	5-7	.714	3	5	8	0.3	5-0	1	4	1	2	25	0.9

Points

Rahounds

Season	10 at UC San Diego (12/1/23)
Career	12 at West Virginia (11/9/21)*
	12 at Milwaukee (2/20/21)*
	12 vs. Claveland State (2/5/21)*

Assists

Season 4 vs. Point Loma Nazarene (11/27/23) 4 vs. Saint Mary's (11/17/23)

Career 4 vs. Point Loma Nazarene (11/27/23) 4 vs. Saint Mary's (11/17/23)

4 vs. Saint Mary's (11/11/23)
4 at Robert Morris (2/11/22)*

4 vs. Michigan Dearborn (1/24/22)* 4 vs. Ohio Christian (1/7/22)* 4 vs. Cleveland State (3/9/21)*

4 vs. Northern Kentucky (3/8/21)*

Field Goals

Season 6 at UC San Diego (12/1/23) 6 vs. Cal State Fullerton (11/6/23)

Career 8 vs. Kennesaw State (12/12/22)

Field Goals Attempted

Season 12 at UC San Diego (12/1/23)

Career 14 vs. Purdue Fort Wayne (2/24/22)*

14 at Northern Kentucky (2/4/22)*

Three-Point Field Goals

Season 5 vs. Cal State Fullerton (11/6/23)
Career 5 vs. Cal State Fullerton (11/6/23)
5 vs. Wright State (2/18/22)*

Three-Point FG Attempted

Season 7 at Grand Canyon (12/5/23) Career 10 vs. IUPUI (3/1/22)*

Free Throws

Season 6 vs. Saint Mary's (11/17/23) Career 11 at Robert Morris (2/13/21)*

Free Throws Attempted

Season 7 vs. Saint Mary's (11/17/23) Career 15 at Robert Morris (2/13/21)*

<u>Steals</u>

Season 4 at Grand Canyon (12/5/23) 4 vs. Cal State Fullerton (11/6/23) Career 4 - 9x; last: at GCU (12/5/23)

Blocked Shots

Season 2 vs. Long Beach State (11/14/23) Career 2 - 8x; last vs. LBSU (11/14/23)

Minutes Played

Season 37:11 vs. Washington (11/19/23) Career 48 at Milwaukee (2/20/21)* * - at Oakland

HONORS

2023-24

Continental Tire Main Event All-Tournament Team

2021-22

Horizon League All-Defensive Team

2020-2

Horizon League All-Freshman Team
Three-Time Horizon League Freshman of the Week



3 • MICAH PARRISH (MIKE-uh)

GUARD/FORWARD ● 6-6 ● 195 ● SENIOR - 1L
ROCHESTER, MICH. (RIVER ROUGE HIGH/OAKLAND UNIVERSITY)

SDSU Record: 46-9 (.836) MW Record: 18-3 (.857)

Quick Hits

- First name pronounced MIKE-uh.
- A wing who can score from three levels, plays Aztec-level def. and is an accomplished rebounder.
- Has two years of eligibility available.

As a Senior (2023-24 Season)

- Equaled season best w/ six rebs. at Brigham Young (11/10).
- Scored in double figures & matched a career high w/ 2 blocks against Long Beach State (11/14).
- Against Saint Mary's (11/17) recorded four assists for the first time as an Aztec.
- Versus Washington (11/19) reached double figure scoring for the fourth time in five games.
- Put together his first double-double as an Aztec at UC San Diego (12/1).
- Scored in double figures for the sixth time this season at Grand Canyon (12/5).
- Made the game winning shot with 11 seconds left to beat UC Irvine (12/9).
- Reached double figues for the 50th time in his career against Stanford (12/21).
- Scored in double figures while also grabbing a team leading seven rebounds vs. Fresno State (1/3).
- Reached double figures for the seventh time in nine games at San Jose State (1/9).

As a Junior (2022-23 Season)

- Scored nine points at Stanford (11/15), where he knocked down multiple threes for the first time as an Aztec, and for the 19th time in his collegiate career.
- Hit the game-winner against UC Irvine (11/29) when he drained a 3-pointer from the corner with 2 seconds left, putting the Aztecs up 71-69 to seal the win.
- Set season-best in points (19), field goals (8) and matched a season-high with 13 field goal attempts (13) vs. Kennesaw State (12/12).
- Is the second Azter (also: Winston Shepard) since at least 1999-00 to go scoreless from the floor, but be successful on at least 7 free throws without a miss (at Air Force, 1/21).
- Scored 16 points (6-for-11 FG, 2-for-5 3PFG) with 6 rebounds off the bench vs. Furman in the NCAA Second Round, including 14 in the first half.

As a Sophomore at Oakland (2021-22 Season)

<u>Horizon League Rankings:</u> No. 6 in steals per game, No. 7 in free-throw percentage, No. 8 in steals, No. 8 in minutes per game, No. 9 in free throws, No. 15 in minutes

<u>NCAA Rankings:</u> No. 105 in steals per game, No. 115 in steals, No. 122 in minutes per game, No. 154 in free-throw percentage, No. 285 in free throws, No. 314 in minutes

- Reached double figure scoring in 19 games, including three times reaching a career high 20 points at Northern Kentucky (2/4), Cleveland State (2/26) and at Wright State (3/3).
- Recorded two double doubles 10 points and 12 rebounds at West Virginia (11/9) and 15 points and 11 rebounds at Bowling Green (12/7).
- Shot at least 40.0 percent in 17 contests and 50.0 percent or better in 12 games.
- His 179 rebounds were the second most on the squad.
- Grabbed at least five boards in 20 games and the Golden Grizzlies were 14-6 in those contests.
- Among 13 games with multiple assists, Oakland was 11-2 in those contests.
- Would have been the fourth player in the MW in 2021-22 to have scored 363 points, dished out 43
 assists, and totaled 51 steals. Add in his 179 rebounds and he is one of two and the only one who
 will compete in the Mountain West in 2022-23.

Opponent	GS	MP	FG	3FG	FT	O-D-R	PF	TP	Α	ΤO	s	_
CAL STATE FULLERTON	*	21	6-8	5-6	0-2	0-6-6	4	17	3	1	4	_
at Brigham Young	*	27	2-4	1-3	0-1	0-6-6	5	5	1	4	1	-
LONG BEACH STATE	*	36	5-10	1-4	2-4	0-5-5	1	13	2	0	2	
vs. Saint Mary's	*	31	2-7	1-3	6-7	0-5-5	1	11	4	1	1	
vs. Washington	*	37	4-7	2-4	5-5	0-1-1	3	15	3	2	2	1
vs. California	*	34	3-9	1-1	1-3	0-3-3	3	8	1	0	2	-
POINT LOMA NAZARENE	*	25	2-6	1-3	0-0	1-4-5	3	5	4	1	0	_
at UC San Diego	*	36	6-12	2-5	1-1	5-5-10	2	15	1	2	2	_
at Grand Canyon	*	31	3-10	3-7	1-4	1-2-3	4	10	1	0	4	(
UC IRVINE	*	34	4-9	2-5	4-5	1-4-5	3	14	3	1	1	(
SAINT KATHERINE	*	18	3-9	0-4	1-1	0-2-2	2	7	1	2	1	
STANFORD	*	30	4-9	1-4	1-3	2-3-5	4	10	3	0	2	
at Gonzaga	*	16	1-6	0-3	0-0	0-1-1	2	2	1	0	0	
FRESNO STATE	*	28	5-9	1-4	0-0	1-6-7	2	11	2	1	0	
UNLV	*	25	5-8	2-5	2-2	1-1-2	2	14	0	1	3	
at San Jose State	*	27	5-9	1-4	2-4	0-1-1	4	13	3	0	1	
at New Mexico												
NEVADA												
at Boise State												
WYOMING												
at Colorado State												
UTAH STATE												
at Air Force												
at Nevada												
COLORADO STATE												
NEW MEXICO												
at Utah State												
at Fresno State												
SAN JOSE STATE												
at UNLV												
BOISE STATE												

2023-24 GAME-BY-GAME STATISTICS

MISCELLANEOUS STATS/SAN DIEGO STATE-OAKLAND RECORD

2023-	24 Season		Career	
Category	Games	SDSU W/L	Games	SDSU/OAK W/L
Double-Figure Scoring	11	10-1	53	34-19
15-Point Games	3	3-0	23	14-9
10-Rebound Games	1	1-0	6	1-5
Double Doubles	1	1-0	5	1-4
Led TEAM in Scoring	1	1-0	7	6-1
Led TEAM in Rebounding	2	2-0	16	6-10
Led TEAM in Assists	3	3-0	7	6-1
Multiple Three-Pointers	6	5-1	40	28-12
One Turnover or Less	12	11-1	73	49-24

	Consecutive Games	Current	Long
	Consecutive Games Played	74	7
	Scoring A Point	16	58
3	One Turnover or Less	5	19

^{* -} Denotes an active strea

As a Freshman at Oakland (2020-21 Season)

<u>Horizon League Rankings:</u> No. 1 in steals, No. 3 in steals per game, No. 9 in minutes, No. 10 in offensive rebounds, No. 11 in rebounds, No. 14 in double doubles <u>NCAA Rankings:</u> No. 34 in steals, No. 82 in steals per game, No. 137 in offensive rebounds, No. 186 in rebounds, No. 212 in minutes, No. 333 in double doubles

- Made his college debut at Xavier (11/25) grabbing eight rebounds, dishing out an assist and having three steals with two points.
- Shot over 40.0 percent in 21 games, over 50.0 percent in 19, over 60.0 percent in 15 and 70.0 percent or higher in nine.

Trending

- In 20 games as an Aztec in which he's hit multiple 3-pointers, the team is 19-3 and he is shooting 49.7 percent from the floor (90-of-181) and .505 (54-of-107) from beyond the arc.
- In the 30 games in which he has grabbed at least four rebounds, the Aztecs are 27-3.
- In MW games last season, he averaged 7.4 points, 3.6 rebounds and 0.8 assists & 48.8 percent of his buckets are from the bonus distance (21-of-43).
- At UCSD (12/1) recorded first double double as an Aztec (15 pts, 10 rebs) & the fifth of his career, but it was the first in a winning effort.
- Is one of six active players with at least 1,000 points, 500 rebounds and 150 steals in their careers in less than 3,200 minutes.

<u> Pari</u>	<u>RISH C</u>	<u>AREER SIA</u>	<u>ATISTICS</u>														* - a	t Oakland	
Year	G-GS	MinAvg.	FG-FGA	Pct.	3P-3PA	Pct.	FT-FTA	Pct.	OR	DR	Reb	Avg.	PF-D	ΑT	TO	BS	ST	Pts	Avg.
20-21*	29-27	842-29.0	93-169	.550	15-43	.349	53-75	.707	69	98	167	5.8	79-3	33	32	15	50	254	8.8
21-22*	30-30	1030-34.3	114-259	.440	47-133	.353	88-110	.800	50	129	179	6.0	74-3	43	56	7	51	363	12.1
22-23	39-1	838-21.5	93-246	.378	49-139	.353	55-72	.764	33	108	141	3.6	81-1	25	40	12	27	290	7.4
23-24	16-16	461-28.8	60-132	.455	24-65	.369	26-42	.619	12	55	67	4.2	45-1	33	16	5	26	170	10.6
TOTAL	114-74	3,160-27.7	360-806	.447	135-380	.355	222-299	.742	164	390	554	4.9	279-8	134	144	39	154	1,077	9.4

15 vs. UC Irvine (12/9/23) Season 26 vs. UNC Asheville (3/5/23)* Career

Rebounds

9 at San Jose State (1/9/24) 12 at Radford (2/25/23)* Career

Assists

3 vs. Long Beach State (11/14/23) Season 5 vs. Tennessee State (1/14/21)+ Career

Field Goals

4 vs. UC Irvine (12/9/23) Season 11 vs. UNC Asheville (3/5/23)* Career

Field Goals Attempted

6 at San Jose State (1/9/24) Season 6 vs. UC Irvine (12/9/23) 18 vs. UNC Asheville (3/5/23)* Career

Three-Point Field Goals

2 vs. Stanford (12/21/23) 2 vs. UC Irvine (12/9/23) Career

3 vs. Charleston Southern (2/15/23)* 3 at Longwood (2/4/23)*

Three-Point FG Attempted

3 vs. UC Irvine (12/9/23) 7 vs. UNC Asheville (3/5/23)* 7 at Longwood (2/4/23)* 7 vs. UNC Asheville (1/28/23)*

Free Throws

7 vs. UNLV (1/6/24) Season Career 8 vs. Presbyterian (3/1/23)*

Free Throws Attempted

8 vs. UNLV (1/6/24) Career 10 vs. Presbyterian (3/1/23)*

Steals

Career

1 at Brigham Young (11/10/23) Season 4 vs. Jacksonville (11/23/22)* Career

Blocked Shots

2 at San Jose State (1/9/24) 2 vs. Fresno State (1/3/24) 2 vs. Saint Katherine (12/19/23) 2 vs. Cal State Fullerton (11/6/23)

> 4 vs. Jacksonville (11/23/22)* 4 vs. St. Augustine's College (11/7/22)*

Minutes Played

26:07 at Gonzaga (12/29/23) Season 40 at Charleston Southern (1/21/23)* Career

* - at Campbell + - at Jacksonville State



FORWARD • 6-9 • 185 • SENIOR - TR OMAHA, NEBRASKA (OMAHA CENTRAL HIGH/JACKSONVILLE STATE/CAMPBELL)

SDSU Record: 14-2 (.875) MW Record: 3-0 (1.000)

Quick Hits

- The prototypical Aztec wing with strength, speed and the ability to play above and finish at the rim.
- In 2022-23 was the only player in Division I who on a minimum of 250 field goal attempts shot at least 58.0 percent from the field and at least 32.5 percent from the bonus distance in a minimum of 75 3-point shot attempts.
- Utilizing the NCAA's offer of an additional year of eligibility due to the COVID-19 pandemic.

As a Senior (2023-24 Season)

- Recorded a game-high two blocks in his first game as an Aztec vs. Cal State Fullerton (11/6).
- Set a season high with three assists while matching a season high with two rebounds against Long Beach State (11/14).
- Set a season-high and led the team with 15 points against UC Irvine (12/9).
- Blocked multiple shots and scored in double figures each for the second time as an Aztec vs. Saint Katherine (12/19).
- Made multiple 3-pointers for the second time as an Aztec against Stanford (12/21).
- Matched a season-high with four rebounds in a season-high 26 minutes at Gonzaga (12/29).
- Made his most free throws as an Aztec (7) while grabbing six rebounds for the second straight game against UNLV (1/6).
- Grabbed his most rebounds as an Aztec (9) at San Jose State (1/9).

As a Senior at Campbell (2022-23 Season)

Big South Rankings: No. 3 in blocks, No. 3 in defensive rebounding, No. 5 in rebounding, No. 8 in offensive rebounding, No. 16 in scoring

NCAA Rankings: No. 59 in blocks per game, No. 63 in blocks, No. 107 in double doubles, No. 175 in rebounds per game, No. 178 in defensive rebounds per game, No. 186 in rebounds, No. 279 in offensive rebounds per game

- A starter in all 32 games in which he appeared.
- Averaged 12.3 points and 6.9 rebounds in 31.1 minutes per game.
- Shot 58.0 percent (149-of-257) from the floor, including 32.9 percent (26-of-79) from the bonus distance, and 73.4 percent (69-of-94) from the line.
- More than doubled his steals (13-to-30) and quadrupled his blocks (12-to-48) from 2021-22 to MISCELLANEOUS STATS/SDSU-CAMPBELL-JACKSONVILLE ST 2022-23.
- Shot at least 40.0 percent 30-of-31 games in which he attempted at least one field goal.
- Scored in double figures in 23 games and among them recorded seven double doubles.

As a Junior at Jacksonville State (2021-22 Season)

- Appeared in 28 games including one start for the ASUN regular-season champs.
- Averaged 2.9 points and 2.5 rebounds in 11.4 minutes per game.
- Shot 29-of-57 (50.9 percent) from the field, including 8-of-13 (61.5 percent) in the final nine games of the campaign.
- The team finished 21-11 overall, 13-3 in the ASUN and played 2-seed Auburn in the NCAA Tour-

As a Sophomore at Jacksonville State (2020-21 Season)

NCAA Rankings: No. 318 in blocks

- Appeared in 27 games, earning starting assignments in 21.
- Averaged 5.2 points, 4.4 rebounds and 1.7 assists in 24.3 minutes per game.
- Shot 52-of-126 (41.3 percent) from the floor, including 16-of-62 (25.8 percent) from three-point *- Denotes an active streak range, and 20-of-31 (64.5 percent) from the line.
- Played at least 20 minutes in 23-of-27 appearances, including a season-high 36 at Morehead State (1/9).

As a Freshman at Clarendon (Texas) College (2019-20 Season)

- Appeared in 16 games, including nine starts, averaging 10.3 points and 5.6 rebounds.
- Shot 59.0 percent from the field, including 55.3 percent from distance.
- Helped lead the program to a 29-3 record and a top-10 National Junior College Athletic Association (NJCAA) ranking.

- In the last 34 games in which he has attempted at least one field goal, he's shot 50.0 percent from the floor in 26 contests.
- In the 23 career games in which he has at least two blocked shots, he is averaging 11.4 points (53.6 FG%) and grabs 7.4 boards.
- In 68 career games in which he has committed one or fewer turnovers, his teams are 46-22, but as an Aztec when he does it he is 10-2.

	UZJ	-24 (AIVII	רו ער.	UAII	IL JIA	וכוו	IC)				
Opponent	GS	MP	FG	3FG	FT	O-D-R	PF	TP	Α	TO	S	В
CAL STATE FULLERTON		12	1-3	0-2	1-1	0-1-1	1	3	1	0	0	2
at Brigham Young		15	1-3	0-1	0-1	0-2-2	2	2	1	0	1	0
LONG BEACH STATE		10	1-1	0-0	0-0	0-2-2	3	2	3	1	0	0
vs. Saint Mary's		4	1-3	0-0	0-0	1-1-2	0	2	0	0	0	0
vs. Washington		8	2-5	0-0	1-2	1-0-1	1	5	1	0	0	0
vs. California		- 11	0-1	0-0	2-2	3-0-3	1	2	0	2	0	0
POINT LOMA NAZARENE		14	3-4	0-0	0-0	0-3-3	_1_	6	1	_1_	0	0
at UC San Diego		8	0-1	0-0	0-0	1-1-2	1	0	0	1	0	_1
at Grand Canyon		- 11	1-1	0-0	0-0	1-1-2	3	2	1	0	0	_1
UC IRVINE		24	4-6	2-3	5-7	1-3-4	1	15	2	1	0	0
SAINT KATHERINE		18	3-5	0-0	4-4	1-2-3	3	10	0	1	0	2
STANFORD		12	2-2	2-2	0-0	0-2-2	3	6	0	3	0	0
at Gonzaga		26	2-4	0-1	0-0	2-2-4	2	4	0	0	0	_1
FRESNO STATE		19	2-2	1-1	1-2	2-4-6	2	6	2	5	0	2
UNLV		20	0-2	0-1	7-8	2-4-6	3	7	0	3	0	0
at San Jose State		22	3-6	1-1	3-3	3-6-9	4	10	0	0	0	2
at New Mexico												_
NEVADA												_
at Boise State												_
WYOMING												
at Colorado State												
UTAH STATE												_
at Air Force												_
at Nevada												_
COLORADO STATE												
NEW MEXICO												
at Utah State												_
at Fresno State												_
SAN JOSE STATE												_
at UNLV												_
BOISE STATE												

2023-24 GAME-RY-GAME STATISTICS

2023-2	4 Season		Career	
Category	Games	SDSU W/L	Games	SDSU/CU/JSU W/L
Double-Figure Scoring	3	3-0	30	17-13
15-Point Games	1	1-0	14	8-6
Double-Figure Rebounding	0	0-0	8	4-4
Double Doubles	0	0-0	7	3-4
Led Team in Scoring	1	1-0	10	6-4
Led Team in Rebounding	0	0-0	22	10-12
Led Team in Assists	0	0-0	3	1-2
Multiple Blocks	4	4-0	23	14-9
One Turnover or Less	12	10-2	68	46-22

Consecutive Games	Current	Lone
Consecutive Games Played	31	31
Scoring A Point	8	3
Scoring in Double Digits	1	
One Turnover or Less	1	1

PAL (<u>CAREER</u>	<u>r statisti</u>	<u>CS</u>												+ - at Jac	ksonville St	ate *- at	Campbell	
Year	G-GS	MinAvg.	FG-FGA	Pct.	3P-3PA	Pct.	FT-FTA	Pct.	OR	DR	Reb	Avg.	PF-D	ΑT	TO	BS	ST	Pts	Avg.
20-21+	27-21	655-24.3	52-126	.413	16-62	.258	20-31	.645	34	86	120	4.4	56-2	46	39	18	17	140	5.2
21-22+	28-1	320-11.4	29-57	.509	4-21	.190	18-32	.563	20	51	71	2.5	15-0	18	13	12	13	80	2.9
22-23*	32-32	994-31.1	149-257	.580	26-79	.329	69-94	.734	65	156	221	6.9	88-7	45	57	48	30	393	12.3
23-24	16-0	231-14.4	26-49	.531	6-12	.500	24-30	.800	18	34	52	3.3	31-0	12	18	- 11	1	82	5.1
TOTAL	103-54	2,203-21.4	256-489	.524	52-174	.299	131-187	.701	137	327	464	4.5	190-9	121	127	89	61	695	6.7

18vs. Stanford (12/21/23) 23 at Wyoming (1/7/23)

Rebounds Season 4 vs. California (11/25/23) 4 vs. Cal State Fullerton (11/6/23) 7 vs. UNLV (2/11/23) Career

Assists

7 vs. Cal State Fullerton (11/6/23) 7 vs. Cal State Fullerton (11/6/23) 7 vs. UNLV (2/11/23)

Field Goals

7 vs. Stanford (12/21/23) Season 8 vs. Creighton (3/26/23) 8 at Wyoming (1/7/23)

Field Goals Attempted
Season 13 vs. Stanford (12/21/23) Career 15 at Wyoming (1/7/23)

Three-Point Field Goals
Season 3 vs. Stanford (12/21/23) 5 at Wyoming (1/7/23)

Three-Point FG Attempted
Season 6 vs. Stanford (12/21/23) 6 vs. Long Beach State (11/14/23) 11 at Wyoming (1/7/23) Career

Free Throws

3 vs. UNLV (1/6/24)

5 vs. Colorado State (2/21/23) 5 vs. Saint Mary's (12/10/22) 5 vs. UC Riverside (11/9/21) 5 vs. Nevada (3/12/21)

Free Throws Attempted
Season 5 vs. Saint Mary's (11/17/23)
Career 8 vs. Saint Mary's (12/10/22)

<u>Steals</u>

Career

5 vs. Washington (11/19/23) Career 6 vs. Brigham Young (11/11/22)

Blocked Shots

1 vs. Stanford (12/21/23) vs. Washington (11/19/23)

1 vs. Long Beach State (11/14/23) 1 vs. Cal State Fullerton (11/6/23) 1 - 13x: last vs. Stanford (12/21/23)

 Minutes
 Played

 Season
 33:54 vs. Long Beach State (11/10/23)

 Career
 35:12 at Utah State (2/8/23)

HONORS

2023-24

Preseason All-Mountain West

2022-23

NCAA All-Tournament Team NCAA All-South Regional Team Mountain West All-Defensive Team Third Team All-Mountain West

2021-22

Mountain West All-Defensive Team

Paycom Wooden Legacy All-Tournament Team Academic All-Mountain West

2020-21

Mountain West Scholar-Athlete Academic All-Mountain West



5 • LAMONT BUTLER

GUARD • 6-2 • 205 • SENIOR - 3L MORENO VALLEY, CALIF. (RIVERSIDE POLY HIGH)

SDSU Record: 88-22 (.800) MW Record: 44-10 (.815)

Quick Hits

- A physical guard who can score from all three levels and is an elite defender.
- Had two game-winning shots at the buzzer (no time left) in 2022-23, including in the Final Four vs. <u>Florida Atlantic on April 1 and at New Mexico on Feb. 25</u>
- Completed his high school career as the leading scorer in Riverside Poly history, passing NBA Hallof-Fame inductee Reggie Miller.
- Was the only Aztec true freshman (2020-21) to start back-to-back games since Nathan Mensah on March 15 & 16, 2019 and is just the third freshman in the last five seasons to start a game for SDSU (Matt Mitchell & Nathan Mensah).
- Since the start of the Dutcher/Fisher era (1999-00) is just the second Aztec to have four steals & <u>a 6:1 assist-to-turnover ratio in a game (also Deandre Moore vs. Wyoming on March 1, 2001). He</u> did it in the 2022-23 season opener vs. Cal State Fullerton (11/7).

As a Senior (2023-24 Season)

- Matched his single-game high with 7 assists vs. Cal State Fullerton (11/6).
- Recorded five steals against Washington (11/19), a season-high and one shy of a career-high.
- Matched a season high vs. California (11/25) with four rebounds.
- Scored in double figures in consecutive games against Point Loma Nazarene (11/27) and at UC San Diego (12/1).
- Led San Diego State with six assists at Grand Canyon (12/5).
- Led the team with four assists and a season-high 18 points vs. Stanford (12/21).
- Reached double figures for the fifth time in his last ten games at San Jose State (1/9).

As a Junior (2022-23 Season)

MW Rankings: No. 7 in steals, No. 10 in assists-to-turnover ratio, No. 12 in assists

NCAA Rankings: No. 82 in steals, No. 141 in assists, No. 199 in steals per game, No. 209 in assist-to-turnover ratio, No. 179 in assists per game.

- Scored game-winning jumper as time expired in Aztec win over Florida Atlantic (4/1) in Final Four, making the first buzzer beater in an NCAA Final Four game when trailing.
- Set a career-high with 23 points at Wyoming (1/7) with a career-best five 3-pointers and overall eight made field goals.
- Hit the game-winning three at New Mexico (2/25) to secure at least a share of the MW RS title.
- Became the second Aztec to record at least 12 points, 6 rebounds and 6 assists in an NCAA Tournament game against Furman (3/18), joining Richie Williams vs. Indiana on March 16, 2006.

As a Sophomore (2021-22 Season)

MW Rankings: No. 2 in steals

NCAA Rankings: No. 104 in steals per game, No. 191 in steals

- In the first seven games, averaged 9.7 points on 45.8 percent shooting (22-of-48), 47.1 percent from distance (8-of-17) and 72.7 percent from the line (16-of-22), 2.1 rebounds and 2.0 assists, before a wrist injury sidelined him for 40 days.
- Scored a then CH 16 points (6-of-6 FG & 3-of-3 3FG) vs. Georgetown in the SF of the Paycom <u>Wooden Legacy (the first SDSU player in 26 seasons to post a perfect night shooting from the field</u> with at least six field goal attempts and at least three 3-point field goal attempts).

As A Freshman (2020-21 Season)

- Is the only player, regardless of class, to compile at least 13 points & five steals off the bench (at Utah State on 1/16/21) for SDSU in the last 26 years.
- Combine his 13 pts & 5 steals at Utah State & he is just the third San Diego State true freshman to have at least that many points and steals in a game since the start of the 1996-97 season (Kyle Spain & Richie Williams in 2005-06).
- His 13 pts at Utah State (1/16) are the most by a San Diego State true freshman since Matt Mitchell scored 17 points at Air Force on Feb. 21, 2018

Trending

- As an Aztec is 88-22 in games in which he has played, and is 65-16 in his starts.
- In 32 career games with at least 10 points, SDSU has a 27-5 record.
- In games in which he has one or fewer turnovers San Diego State has a 48-9 record & in games in which he has started and recorded one or fewer turnovers, SDSU is 30-7.
- Has 16 career games of three or more steals and in those contests San Diego State has an 15-1 record.
- One of seven players in the nation who will compete in 2023-24, that last season shot at least 42.0 percent from the field, 34.0 percent from distance (min. 115 attempts), had 126
- In six 2023 NCAA Tourney games, averaged 10.5 pts, 3.3 rebs, and 3.3 assists. while shooting 50.0 percent (25-of-50) from the floor, incl. 38.9 percent (7-of-18) from distance.
- In MW games last year, he averaged 8.6 pts. on 56-of-142 (39.4 percent) from the field, 20-of-59 (33.9 percent) from beyond the arc and 23-of-28 (82.1 percent) from the line.

RIITIFR CARFFR STATISTICS

POIL	LIV CAI	KLLIK JIAI																	
Year	G-GS	MinAvg.	FG-FGA	Pct.	3P-3PA	Pct.	FT-FTA	Pct.	OR	DR	Reb	Avg.	PF-D	AT	TO	BS	ST	Pts	Avg.
20-21	28-2	349-12.4	40-101	.396	9-31	.290	32-48	.667	5	43	48	1.7	49-1	43	35	1	24	121	4.3
21-22	27-25	685-25.4	70-179	.391	23-70	.329	34-44	.773	11	46	57	2.1	67-1	57	53	4	46	197	7.3
22-23	39-38	1010-25.9	128-304	.421	40-117	.342	49-67	.731	17	88	105	2.7	106-1	126	79	4	57	345	8.8
23-24	16-16	421-26.3	52-127	.409	14-46	.304	17-37	.459	5	24	29	1.8	36-1	53	20	4	19	135	8.4
TOTAL	110-81	2464-22.4	290-711	.408	86-264	.326	132-196	.673	38	201	239	2.2	258-4	279	187	13	146	798	7.3

	2023	-24 (SAMI	E-BY-	GAN	ne sta	TIST	ICS				
Opponent	GS	MP	FG	3FG	FT	O-D-R	PF	TP	Α	TO	S	В
CAL STATE FULLERTON	*	28	3-9	0-3	2-2	0-4-4	4	8	7	2	1	_1
at Brigham Young	*	32	3-11	2-4	1-2	0-0-0	- 1	9	3	- 1	0	0
LONG BEACH STATE	*	34	5-10	2-6	2-3	0-2-2	2	14	4	3	1	_1
vs. Saint Mary's	*	23	3-8	0-0	2-5	2-1-3	2	8	3	_1_	0	0
vs. Washington	*	32	3-7	1-3	0-3	1-2-3	3	7	4	1	5	_1
vs. California	*	18	0-5	0-1	1-2	1-3-4	3	1	1	0	1	0
POINT LOMA NAZARENE	*	28	4-9	1-4	1-3	1-2-3	_1_	10	3	2	1	0
at UC San Diego	*	33	4-11	2-4	0-0	0-2-2	3	10	5	2	0	0
at Grand Canyon	*	27	3-6	0-2	0-4	0-1-1	5	6	6	_1_	1	0
UC IRVINE .	*	25	1-7	0-1	0-0	0-1-1	3	2	1	0	1	0
SAINT KATHERINE	*	15	3-6	0-2	0-0	0-1-1	1	6	3	1	1	0
STANFORD	*	32	7-13	3-6	1-4	0-0-0	_1_	18	4	_1_	4	_1
at Gonzaga	*	11	2-4	0-1	0-0	0-2-2	4	4	1	3	1	0
FRESNO STATE	*	24	4-8	1-4	2-2	0-1-1	0	-11	4	0	1	0
UNLV	*	28	1-3	0-1	3-4	0-0-0	3	5	3	1	0	0
at San Jose State	*	30	6-10	2-4	2-3	0-2-2	0	16	1	1	1	0
at New Mexico												_
NEVADA												_
at Boise State												
WYOMING												
at Colorado State												
UTAH STATE												_
at Air Force												_
at Nevada												_
COLORADO STATE												
NEW MEXICO												
at Utah State												_
at Fresno State												_
SAN JOSE STATE												
at UNLV												
BOISE STATE												

MISCELLANEOUS STATS/SAN DIEGO STATE RECORD

2023-	24 Season		Career	
Category	Games	SDSU W/L	Games	SDSU W/L
Double-Figure Scoring	6	6-0	32	27-5
15-Point Games	2	2-0	10	9-1
Led SDSU in Scoring	1	1-0	7	6-1
Led SDSU in Rebounding	0	0-0	0	0-0
Led SDSU in Assists	10	8-2	35	30-5
Multiple Three-Pointers	5	4-1	22	17-5
Multiple Steals	2	2-0	37	33-4
One Turnover or Less	11	9-2	57	48-9

Consecutive Games	Current	Long
Consecutive Games Played	75	75
Scoring A Point	25	34
One Turnover or Less	3	

SEASON HIGHS

<u>Points</u>

Season 6 vs. Saint Katherine (12/19/23)

Rebounds Season

1 vs. Fresno State (1/3/24)

Assists

Season 1 vs. Cal State Fullerton (11/6/23)

Field Goals

Season 2 vs. Saint Katherine (12/19/23)

Field Goals Attempted

Season 4 vs. Saint Katherine (12/19/23)

Three-Point Field Goals

Season 1 vs. Saint Katherine (12/19/23)

Three-Point FG Attempted

Season 2 vs. Saint Katherine (12/19/23)

Free Throws

Season 1 vs. Saint Katherine (12/19/23)

Free Throws Attempted

son 2 vs. Saint Katherine (12/19/23)

Steals

Season

Blocked Shots

Season

Minutes Played

Season 6:29 vs. Saint Katherine (12/19/23)



8 - CAM LAWIN (lah-WEEN)

GUARD ● 6-3 ● 180 ● REDSHIRT-FRESHMAN - HS CHICAGO, ILL. (ORR ACADEMY)

SDSU Record: 5-0 (1.000) MW Record: 1-0 (1.000)

Quick Hits

A non-scholarship player who is in his second season as an Aztec and has appeared in five contests.

As a Sophomore (2023-24 Season)

- Made his college debut vs. Cal State Fullerton (11/6), where he had an assist.
- Played a career-high 2:03 against Point Loma Nazarene (11/27).
- Scored the first points of his collegiate careeer vs. Saint Katherine (12/19).
- Grabbed his first career rebound against Fresno State (1/3).

As a Freshman (2022-23 Season)

• Utilized his redshirt season.

High School

- A 2022 graduate of Orr High School in Chicago, Ill.
- As a senior was a fourth-team *Chicago Sun-Times* All-City Team performer.
- Chose to attend San Diego State after offers from De Paul and Detroit Mercy.

2	023	-24 0	AMI	E-BY-	GAN	AE STA	TIST	ICS				
Opponent	GS	MP	FG	3FG	FT	O-D-R	PF	TP	Α	TO	S	В
CAL STATE FULLERTON		2	0-1	0-1	0-0	0-0-0	0	0	1	0	0	0
at Brigham Young		DNP										
LONG BEACH STATE		DNP										_
vs. Saint Mary's		1	0-0	0-0	0-0	0-0-0	0	0	0	0	0	0
vs. Washington		DNP										
vs. California		DNP										
POINT LOMA NAZARENE		2	0-0	0-0	0-0	0-0-0	0	0	0	0	0	0
at UC San Diego		DNP										_
at Grand Canyon		DNP										_
UC IRVINE		DNP										
SAINT KATHERINE		6	2-4	1-2	1-2	0-0-0	0	6	0	0	0	0
STANFORD		DNP										_
at Gonzaga		DNP										
FRESNO STATE		4	0-1	0-1	0-0	0-1-1	0	0	0	0	0	0
UNLV		DND										
at San Jose State		DNT										
at New Mexico												
NEVADA												
at Boise State												
WYOMING												
at Colorado State												
UTAH STATE												
at Air Force												
at Nevada												
COLORADO STATE												
NEW MEXICO												
at Utah State												
at Fresno State												
SAN JOSE STATE												
at UNLV												
BOISE STATE												_

MISCELLANEOUS	STATS/SA	N DIEGO STAT	E RECORD	
2023-	24 Season		Career	
Category	Games	SDSU W/L	Games	SDSU W/L
Double-Figure Scoring	0	0-0	0	0-0
15-Point Games	0	0-0	0	0-0
Led SDSU in Scoring	0	0-0	0	0-0
Led SDSU in Rebounding	0	0-0	0	0-0
Led SDSU in Assists	0	0-0	0	0-0
Multiple Three-Pointers	0	0-0	0	0-0
One Turnover or Less	5	5-0	5	5-0
Consecutive Games	Current	Long		
Consecutive Games Played	-	<u> 1</u>		
Without Fouling Out	5	5*		
Scoring A Point	-	1		

At Least One Three-Pointer									
One Turnover or Less									

I AW	IN <i>(1</i>	AREER S	PITATS	POITS

	11 4111		<u> </u>																
Year	G-GS	MinAvg.	FG-FGA	Pct.	3P-3PA	Pct.	FT-FTA	Pct.	OR	DR	Reb	Avg.	PF-D	AT	TO	BS	ST	Pts	Avg.
23-24	5-0	15-3.0	2-6	.333	1-4	.250	1-2	.500	0	1	1	0.2	0-0	1	0	0	0	6	1.2

SEASON HIGHS

Points

Season 5 vs. Saint Katherine (12/19/23)

Rebounds

Season 2 vs. Fresno State (1/3/24) 2 vs. Saint Katherine (12/19/23)

<u>Assists</u>

Season 1 vs. Saint Katherine (12/19/23)

Field Goals

Season 1 vs. Saint Katherine (12/19/23)

Field Goals Attempted

eason 4 vs. Cal State Fullerton (11/6/23)

Three-Point Field Goals

Season 1 vs. Saint Katherine (12/19/23)

Three-Point FG Attempted

Season 4 vs. Cal State Fullerton (11/6/23)

Free Throws

Season 2 vs. Saint Katherine (12/19/23)

2 vs. Point Loma Nazarene (11/27/23)

Free Throws Attempted

ison 2 vs. Fresno State (1/3/24)

2 vs. Saint Katherine (12/19/23)

2 vs. Point Loma Nazarene (11/27/23)

Steals

Season 2 vs. P

2 vs. Point Loma Nazarene (11/27/23)

Blocked Shots

Season 1 vs. Fresno State (1/3/24)

Minutes Played

Season 13:38 vs. Cal State Fullerton (11/6/23)



10 • BJ DAVIS

GUARD • 6-2 • 165 • FRESHMAN - HS MODESTO, CALIF. (MODESTO CHRISTIAN HIGH)

SDSU Record: 6-1 (.857) MW Record: 1-0 (1.000)

Quick Hits

 A four-star prospect according to 247Sports.com who was rated, at the time of his signing, the No. 122 recruit nationally, the No. 17 point guard and No. 18 overall in California.

As a Freshman (2023-24 Season)

- Made his college debut in 14 minutes of action vs. Cal State Fullerton (11/6).
- Recorded the first two points and first two steals of his college career against Point Loma Nazarene
 (11,77)
- Made his first career field goal and had his first rebounds and assists vs. Saint Katherine (12/19).
- Blocked a shot for the first time in his career against Fresno State (1/3).

High School

- A 2023 graduate of Modesto (Calif.) High School.
- In his senior campaign he averaged 18.4 points, 5.8 rebounds, 4.4 assists, and 1.9 steals, while shooting 44.8 percent from the field, 43.9 percent from distance and 82.4 percent from the line according to MaxPreps.
- In leading the Crusaders to a Sac-Joaquin Section Division I championship and the NorCal Regional Open Division final, was named a California All-State third-team honoree, the Sac-Joaquin Section co-MVP, and the Sacramento Bee's Player of the Year in his senior campaign.
- In two varsity seasons, according to MaxPreps, his teams went 57-13, including 23-1 in Tri-City Athletic League (TCAL) action.
- Completed his high school career with over 1,400 points, 500 rebounds and 400 assists.
- Chose San Diego State over the likes of Washington, Ole Miss, Washington State as well as Boise State, Fresno State, Wyoming and San Francisco among others.

2	2023	-24 (BAMI	E-BY-	GAN	NE STA	TIST	ICS				
Opponent	GS	MP	FG	3FG	FT	O-D-R	PF	TP	Α	то	s	В
CAL STATE FULLERTON		14	0-4	0-4	0-0	0-0-0	3	0	0	1	0	0
at Brigham Young		4	0-0	0-0	0-0	0-0-0	0	0	0	0	0	0
LONG BEACH STATE		4	0-1	0-0	0-0	0-0-0	0	0	0	- 1	0	0
vs. Saint Mary's		1	0-0	0-0	0-0	0-0-0	0	0	0	0	0	0
vs. Washington		DNP										
vs. California		DNP										
POINT LOMA NAZARENE		7	0-2	0-2	2-2	0-0-0	2	2	0	- 1	2	0
at UC San Diego		DNP										
at Grand Canyon		DNP										
UC IRVINE		DNP										
SAINT KATHERINE		13	1-3	1-3	2-2	0-2-2	2	5	1	0	0	0
STANFORD		DNP										
at Gonzaga		DNP										_
FRESNO STATE		10	0-2	0-1	1-2	0-2-2	2	1	0	0	0	_1
UNLV		DNP										
at San Jose State		DNP										_
at New Mexico												
NEVADA												
at Boise State												_
WYOMING												
at Colorado State												
UTAH STATE												
at Air Force												_
at Nevada												
COLORADO STATE												
NEW MEXICO												_
at Utah State												_
at Fresno State												_
SAN JOSE STATE												
at UNLV												_
BOISE STATE												_

MISCELLANEOUS STATS/SAN DIEGO STATE RECORD												
2023-	24 Season Games	SDSU W/L	Career Games	SDSU W/L								
Double-Figure Scoring	0	0-0	0	0-0								
15-Point Games	0	0-0	0	0-0								
Led SDSU in Scoring Led SDSU in Rebounding	0	0-0 0-0	0	0- <u>0</u> 0- <u>0</u>								
Led SDSU in Assists	0	0-0	0	0-0								
Multiple Three-Pointers One Turnover or Less	0	0-0 5-1	0	0-0 5-1								

Consecutive Games	Current	Lon
Consecutive Games Played	-	
Without Fouling Out	6	(
Scoring A Point	2	- 1
At Least One Three-Pointer	1	1
One Turnover or Less	6	6

One Turnover or Less * - Denotes an active streak

DAVIS CAREER STATISTICS

	<u> </u>																		
Year	G-GS	MinAvg.	FG-FGA	Pct.	3P-3PA	Pct.	FT-FTA	Pct.	OR	DR	Reb	Avg.	PF-D	ΑT	TO	BS	ST	Pts	Avg.
23-24	7-0	52-7.4	1-12	.083	1-10	.100	5-6	.833	0	4	4	0.6	9-0	1	3	1	2	8	1.1

Points

Season 2 vs. Saint Katherine (12/19/23) 2 vs. UC Irvine (12/9/23) Career 8 vs. Occidental (12/2/22)

Rebounds

Season 8 vs. Saint Katherine (12/19/23) Career 8 vs. Saint Katherine (12/19/23)

Assists

Season 1 vs. UC Irvine (12/9/23) Career 1 vs. UC Irvine (12/9/23) 1 vs. Occidental (12/2/22)

Field Goals

Season 1 vs. Saint Katherine (12/19/23) 1 vs. UC Irvine (12/9/23)

Career 3 vs. Occidental (12/2/22)

Field Goals Attempted

Season 2 vs. UC Irvine (12/9/23) Career 5 vs. Occidental (12/2/22)

Three-Point Field Goals

Career

Three-Point FG Attempted

Season Career

Free Throws

Season

Career 2 vs. Occidental (12/2/22)

Free Throws Attempted

Season 2 vs. Point Loma Nazarene (11/27/23)
Career 2 vs. Point Loma Nazarene (11/27/23)

2 vs. Occidental (12/2/22)

Steals

Season 2 vs. Saint Katherine (12/19/23) Career 2 vs. Saint Katherine (12/19/23)

Blocked Shots

Season 2 vs. Saint Katherine (12/19/23)
Career 2 vs. Saint Katherine (12/19/23)

Minutes Played

Season 16:39 vs. UC Irvine (12/9/23) Career 16:39 vs. UC Irvine (12/9/23)



I 1 • DEMARSHAY JOHNSON JR.

FORWARD ● 6-10 ● 205 ● SOPHOMORE - SQ OAKLAND, CALIF. (SALESIAN COLLEGE PREP)

SDSU Record: 15-2 (.882) MW Record: 5-0 (1.000)

Quick Hits

 In four high school seasons, led his team to a 101-12 record, including a 37-0 mark in Tri-County Athletic League (TCAL) play.

As a Sophomore (2023-24 Season)

- Played seven minutes, grabbing two rebounds and one steal vs. Cal State Fullerton (11/6).
- Played five minutes and grabbed a rebound against Point Loma Nazarene (11/27).
- Matched a season-high with two rebounds at Grand Canyon (12/5).
- Recorded his first two points and first rebound of the season vs. UC Irvine (12/9).
- Blocked multiple shots for the first time in his career and reached a career-high with eight rebounds against Saint Katherine (12/19).
- Appeared in a career-high fourth straight game vs. Stanford (12/21).

As A Redshirt Freshman (2022-23 Season)

- Appeared in his first game as an Aztec playing 4 minutes vs. Cal State Fullerton (11/7).
- Scored a season-high eight points in the win over Occidental (12/2), also added three rebounds, a block and an assist in a career-high 13:54 of court time.
- In total, saw time in nine games.

As A Freshman (2021-22 Season)

• Utilized his redshirt season.

High School

- A 2021 graduate of Salesian College Prep in Richmond, California.
- A three-star recruit according to Rivals and 247Sports, who also had him rated as the No. 27
 center in the nation
- The program won three TCAL championships and back-to-back (2017-18 & 2018-19) CIF North Coast Section Division III titles.
- As a sophomore earned honorable mention All-TCAL distinction as Salesian went 31-1, including 10-0 in league play.
- As a junior (2019-20) Salesian posted a 25-7 record, were TCAL champions with a 10-0 mark, and reached the semifinals of the CIF North Coast Section Open Division playoffs.
- In each of his first three years, Salesian finished the season nationally ranked No. 16 (2017-18),
 No. 14 (2018-19) and No. 31 (2019-20) according to maxpreps.com.
- Selected San Diego State among offers from UNLY, Pepperdine, and Cal Poly among others.

	UZJ	-24 U	AIVI	-וע-	UAII	NE SIA	וכוו	103				
Opponent	GS	MP	FG	3FG	FT	O-D-R		TP	A	TO	S	В
CAL STATE FULLERTON		7	0-0	0-0	0-1	1-1-2	2	0	0	0	1_	0
at Brigham Young		INJ										
LONG BEACH STATE		INJ										
vs. Saint Mary's		INJ										
vs. Washington		INJ										
vs. California		DNP										
POINT LOMA NAZARENE		5	0-0	0-0	0-2	0-1-1	0	0	0	0	0	0
at UC San Diego		DNP										
at Grand Canyon		3	0-1	0-0	0-0	1-1-2	0	0	0	0	0	0
UC IRVINE		17	1-2	0-0	0-0	0-0-0	4	2	1	2	0	0
SAINT KATHERINE		15	1-1	0-0	0-0	3-5-8	3	2	0	1	2	2
STANFORD		2	0-0	0-0	0-0	0-0-0	0	0	0	0	0	0
at Gonzaga		DNP										_
FRESNO STATE		6	0-0	0-0	0-0	0-0-0	0	0	0	0	0	_1
UNLV		3	0-0	0-0	0-0	0-0-0	0	0	0	0	0	0
at San Jose State		DNP										
at New Mexico												_
NEVADA												_
at Boise State												
WYOMING												
at Colorado State												
UTAH STATE												
at Air Force												_
at Nevada												
COLORADO STATE												
NEW MEXICO												
at Utah State												
at Fresno State												
SAN JOSE STATE												_
at UNLV												
BOISE STATE												_

2022 24 CAME DV CAME CTATICTICS

MISCELLANEOUS STATS/SAN DIEGO STATE RECORD

2023-	24 Season		Career	
Category	Games	SDSU W/L	Games	SDSU W/L
Double-Figure Scoring	0	0-0	0	0-0
15-Point Games	0	0-0	0	0-0
Double Figure Rebounds	0	0-0	0	0-0
Led SDSU in Scoring	0	0-0	0	0-0
Led SDSU in Rebounding	0	0-0	0	0-0
Led SDSU in Assists	0	0-0	0	0-0
Multiple Blocked Shots	1	1-0	1	1-0
One Turnover or Less	7	6-1	15	13-2

Consecutive Games	Current	Lon
Consecutive Games Played	-	
Without Fouling Out	17	17
Scoring A Point	-	
One Turnover or Less	4	

^{* -} Denotes an active streak

JOHNSON JR. CAREER STATISTICS

30111	15011 3	III SAILEE	I SIMIIS	1145															
Year	G-GS	MinAvg.	FG-FGA	Pct.	3P-3PA	Pct.	FT-FTA	Pct.	OR	DR	Reb	Avg.	PF-D	AT	TO	BS	ST	Pts	Avg.
22-23	9-0	28-3.1	3-5	.600	0-0	.000	2-2	1.000	1	4	5	0.6	1-0	1	4	1	0	8	0.9
23-24	8-0	57-7.1	2-4	.500	0-0	.000	0-3	.000	5	8	13	1.6	9-0	1	3	3	3	4	0.5
TOTAL	17-0	85-5.0	5-9	.556	0-0	.000	2-5	.400	6	12	18	1.1	10-0	2	7	4	3	12	0.7

17 at Gonzaga (12/29/23) 39 vs. Abilene Christian (3/11/22)* Career

Rebounds Season 4 vs. Fresno State (1/3/24) 8 vs. Utah Valley (1/12/22)* Career

Assists Season

6 vs. Long Beach State (11/14/23) 13 vs. Portland (12/30/20)* Career

Field Goals

7 at Gonzaga (12/29/23) 12 vs. UC San Diego (12/12/21)* Season

Field Goals Attempted
Season 13 at Gonzaga (12/29/23)
Career 24 at Long Beach State (12/6/20)*

5 at Long Beach State (12/6/20)*

Three-Point FG Attempted
Season 7 at Gonzaga (12/29/23)
Career 12 at California Baptist (3/5/21) *

Free Throws

4 vs. Stanford (12/21/23) 4 vs. UC Irvine (12/9/23) 4 at Grand Canyon (12/5/23) 17 vs. Abilene Christian (3/11/22)* Career

4 vs. Long Beach State (11/14/23) 20 vs. Abilene Christian (3/11/22)* Career

Steals

3 vs. Point Loma Nazarene (11/27/23) 6 vs. UC San Diego (12/12/21)* 6 vs. McNeese (12/1/21)* Career

Blocked Shots
Season 1 at Gonzaga (12/29/23)
Career 2 vs. UNLV (2/11/23) 2 vs. CSUN (11/30/20)*

 Minutes
 Played

 Season
 33: 13 at Gonzaga (12/29/23)

 Career
 42 at California Baptist (1/17/22) *

* - at Seattle U

HONORS

2022-23

NCAA South Regional Most Outstanding Player **All-South Regional Team**

Mountain West Player of the Week (Nov. 14)

NABC First Team All-District 6 First Team All-Western Athletic Conference (WAC) WAC All-Defensive Team **WAC All-Tournament Team**

2020-21

NABC First Team All-District 6 First-Team All-WAC WAC All-Newcomer Team WAC All-Tournament Team



DARRION TRAMMELL (DAIRY-on trah-MEL)

GUARD • 5-10 • 175 • SENIOR - 1L MARIN CITY, CALIF. (ST. IGNATIUS HIGH/CITY COLLEGE OF SAN FRANCISCO/SEATTLE U)

SDSU Record: 44-9 (.830) MW Record: 18-3 (.857)

Quick Hits

- Can play both point and shooting guard & scores from all three levels.
- Utilizing the NCAA's offer of an additional year of eligibility due to the COVID-19 pandemic.
- One of four players in Division I who totaled at least 539 points, dished out at least 157 assists and had a 1.73:1 assist-to-turnover ratio and if you add his 5-10 height to the mix, he is the only player to accomplish those statistics in 2021-22.

As a Senior (2023-24 Season)

- Made his season debut at Brigham Young (11/10) scoring 7 points & getting a steal.
- Led the team with a season-best six assists against Long Beach State (11/14).
- has led the team in assists in games from Long Beach State to Washington.
- Set a season high with nine points vs. California (11/25).
- Led the Aztecs with five assists against Point Loma Nazarene (11/27).
- Earned his first start of the season at UC San Diego (12/1).
- Scored in double figures for the first time this season at Grand Canyon (12/5) with 11 points.
- Reached double figures again while making multiple 3-pointers for the first time this season vs. UC Irvine (12/9).
- Scored at least ten points for the third straight game against Saint Katherine (12/19).
- Scored a season-high 17 points including 15 on 6-of-9 shooting in the first half at Gonzaga (12/29).
- Set a season-high with four rebounds vs. Fresno State (1/3).

As a Senior (2022-23 Season)

MW rankings: No. 1 in field goal percentage, No. 1 in 3-point field goal percentage, No. 1 in 3-point field goals made, No. 5 in points scored, No. 6 in steals

NCAA Rankings: No. 38 in field goal percentage

- Made his Aztec debut vs. Cal State Fullerton (11/7) & totaled a team-high 18 pts on 6-of-7 shooting, incl. 4-of-5 from behind the arc.
- Is the first Aztec to shoot at least .857 (6-of-7 FG) with a minimum 6 made field goals in an SDSU debut since the start of the 1996-97 season.

As a Junior at Seattle U (2021-22 Season)

WAC Rankings: No. 1 in assists, No. 1 in assists per game, No. 1 in steals, No. 1 in steals per game, No. 2 in free throws, No. 3 in free throw attempts, No. 5 in points, No. 5 in free-throw percentage, No. 5 in points per game, No. 6 in field goal attempts, No. 6 in minutes per game, No. 7 in field goals, No. 7 in field-goal percentage, No. 8 in assist-to-turnover ratio, No. 8 in minutes, No. 9 in 3-point field goal attempts

NCAA Rankings: No. 5 in steals, No. 5 in steals per game, No. 19 in free throws, No. 33 in free throw attempts, No. 39 in assists per game, No. 45 in assists, No. 96 in points per game, No. 110 in points, No. 116 in free-throw percentage, No. 143 in field goal attempts, No. 177 in assist-to-turnover ratio

Ranked as the 5th most productive pick and roll scorer in the nation (6.9 ppg) according to Synergy

- In the 21 games in which he made a minimum of four field goals, the team was 15-6, and in the 16 games in which he shot at least 40.0 percent from the floor, the Redhawks were 11-5.
- Reached double figure scoring in 28-of-31 games averaging 17.3 ppg (No. 5 in the WAC).
- Led the WAC in steals (78), assists (155) and assists per game.
- In 20 games recorded at least five assists and the Redhawks has a 16-4 record in those contests.

As a Sophomore at Seattle U (2020-21 Season)

WAC Rankings: No. 1 in points, No. 1 in points per game, No. 1 in field goal attempts, No. 1 in field goals, No. 1 in steals, No. 1 in steals per game, No. 1 in 3-point field goals, No. 1 in 3-point field goal attempts, No. 1 in free throw attempts, No. 1 in free throws, No. 1 in free-throw percentage, No. 1 in minutes, No. 2 in assists, No. 2 in assists per game, No. 2 in 3-point field goals per game, No. 2 in minutes per game, No. 3 in assist-to-turnover ratio, No. 6 in field goal percentage

NCAA Rankings: No. 17 in free throws, No. 19 in points per game, No. 31 in assists per game, No. 34 in free throw attempts, No. 36 in free-throw percentage, No. 38 in steals per game, No. 43 in points, No. 47 in assists, No. 47 in minutes per game, No. 51 in steals, No. 56 in field goal attempts, No. 115 in field goals

- Led the WAC (No. 19 nationally) in scoring at 20.5 ppg, reaching double figure scoring 21 times, including 11 games of 20 or more and three games of 30 or more points.
 Made at least three buckets in every contest, led by a single-game best 11 field goals at Dixie State (2/6) and also knocked down 10 baskets at Long Beach State (12/6) and at Dixie State (2/5). The two Dixie State games marked the sixth time since the start of the 2008-09 season that a Redhawk made 10 or more buckets in back-to-back games

- Has 72 career games scoring at least 10 points and his team is 50-22 in those contests, but when he does it as an Aztec he is 18-5.
- Knocked down at least one FG in the first 56 games of his collegiate career, a streak broken at Stanford (11/15/22).
- When he totals at least four assists in a game, his team is 49-14, but as an Aztec he is 20-2 when he does it.
- Has made at least one 3-pointer in 39 of his 53 games as an Aztec and the team is 32-7, when he knocks down a minimum of one trey in a game.

Two-Time	WAC Playe	r of the Week	•	Is one o	t seven active	olayers to	nave scored at I	<u>east 1,400</u>	points, dish	ed out at	least 410 c	issists and c	ommitted no	more tha	n 250 turno	vers since t	<u>he start o</u>	t the 2020-	21 season.
TRA	RAMMELL CAREER STATISTICS															*	*- at Seattle U		
Year	G-GS	MinAvg.	FG-FGA	Pct.	3P-3PA	Pct.	FT-FTA	Pct.	OR	DR	Reb	Avg.	PF-D	AT	TO	BS	ST	Pts	Avg.
20-21*	23-18	820-35.7	148-359	.412	46-132	.348	129-149	.866	14	73	87	3.8	57-2	123	79	6	45	471	20.5
21-22*	31-31	1036-33.5	162-403	.402	54-158	.342	161-196	.821	15	102	117	3.8	70-1	157	91	4	80	539	17.4
22-23	38-37	1033-27.2	123-340	.362	50-159	.314	77-104	.740	11	80	91	2.4	60-0	112	61	4	50	373	9.8
23-24	15-2	366-24.4	35-102	.343	14-50	.280	28-35	.800	6	22	28	1.9	16-0	33	15	1	14	112	7.5
TOTAL	107-88	3,254-30.4	468-1,204	.389	164-499	.329	395-484	.816	46	277	323	3.0	203-3	425	246	15	189	1,495	14.0

7	2023	-24 (SAME	-BY-	GAN	NE STAT	IST	ICS				
Opponent	GS	MP	FG	3FG	FT	O-D-R	PF	TP	Α	TO	s	В
CAL STATE FULLERTON		INJ										
at Brigham Young		22	3-6	1-2	0-1	0-1-1	0	7	0	1	1	0
LONG BEACH STATE		24	1-3	1-2	1-4	1-1-2	2	4	6	3	2	0
vs. Saint Mary's		19	1-4	1-2	1-3	0-2-2	1	4	4	0	0	0
vs. Washington		20	1-5	1-4	0-0	0-3-3	1	3	4	1	0	0
vs. California		31	2-7	1-5	0-0	0-3-3	0	9	1	1	2	0
POINT LOMA NAZARENE		25	3-8	1-3	1-1	1-2-3	0	8	5	_1_	3	0
at UC San Diego	*	33	1-11	0-4	2-3	0-3-3	1	4	5	0	0	0
at Grand Canyon		20	3-7	1-4	4-4	0-1-1	1	11	1	2	1	0
UC IRVINE		23	2-8	2-6	4-4	1-1-2	0	10	1	3	1	0
SAINT KATHERINE		17	3-4	1-2	3-4	0-0-0	2	10	0	1	1	0
STANFORD		25	1-4	0-3	4-4	0-1-1	2	6	2	0	0	0
at Gonzaga		33	7-13	3-7	0-0	0-1-1	1	17	1	_1_	0	_1
FRESNO STATE		28	4-9	0-2	1-1	2-2-4	0	9	0	0	1	0
UNLV	*	29	3-10	1-3	3-3	1-1-2	2	10	1	1	2	0
at San Jose State		20	0-3	0-1	0-0	0-0-0	3	0	2	0	0	0
at New Mexico												_
NEVADA												_
at Boise State												_
WYOMING												_
at Colorado State												_
UTAH STATE												_
at Air Force												_
at Nevada												_
COLORADO STATE												
NEW MEXICO												_
at Utah State												_
at Fresno State												_
SAN JOSE STATE												_
at UNLV												
BOISE STATE												_

MISCELLANEOUS STATS/SAN DIEGO STATE-SEATTLE U RECORD

2023-	24 Season		Career	
Category	Games	SDSU W/L	Games	SDSU/SU W/L
Double-Figure Scoring	5	4-1	72	50-22
15-Point Games	11	1-0	46	31-15
Double-Figure Assists	0	0-0	1	1-0
Double Doubles	0	0-0	1	1-0
Led TEAM in Scoring	0	0-0	32	20-12
Led TEAM in Rebounding	0	0-0	6	3-3
Led TEAM in Assists	4	4-0	71	49-22
Multiple Steals	3	3-0	50	32-18
One Turnover or Less	12	11-1	39	35-4

Current	Lone
15	3
23	77
6	6
	15

Points

34 vs. Washington (11/19/23) Season 34 vs. Washington (11/19/23) Career

Rebounds

17 vs. Washington (11/19/23) 17 vs. Washington (11/19/23) Career

Assists

3 at Gonzaga (12/29/23) 3 vs. Washington (11/19/23) Season 3 - 6x; last: at Gonzaga (12/29/23) Career

Field Goals

10 vs. Washington (11/19/23) 10 vs. Saint Mary's (11/17/23) Season 10 vs. Washington (11/19/23) Career 10 vs. Saint Mary's (11/17/23)

Field Goals Attempted

20 vs. Washington (11/19/23) 20 vs. Washington (11/17/23) Season Career

Three-Point Field Goals

2 at Grand Canyon (12/5/23) Season 2 at Grand Canyon (12/5/23) Career

Three-Point FG Attempted

3 at Grand Canyon (12/5/23) 3 at Brigham Young (11/10/23) 3 vs. Cal State Fullerton (11/6/23) 3 at Grand Canyon (12/5/23) Career 3 at Brigham Young (11/10/23) 3 vs. Cal State Fullerton (11/6/23)

Free Throws

14 at San Jose State (1/9/24) 14 vs. Washington (11/19/23) 14 at San Jose State (1/9/24) Career 14 vs. Washington (11/19/23)

Free Throws Attempted

19 at San Jose State (1/9/24) Season 19 at San Jose State (1/9/24) Career

Steals

3 vs. UNLV (1/6/24) Season 3 vs. Long Beach State (11/14/23) 3 vs. UNLV (1/6/24) Career

3 vs. Long Beach State (11/14/23) 3 vs. Arizona (11/22/22)

3 vs. UC Irvine (11/21/19)*

Blocked Shots

2 at UC San Diego (12/1/23) Season 4 vs. Purdue Ft. Wayne (11/11/18)+ Career

Minutes Played

42:22 vs. California (11/25/23) Season 42:22 vs. California (11/25/23) Career - at TCU + - at Ohio State

HONORS

2023-24

MW Player of the Week (11/20)

NCAA March Madness National POW (11/20) Oscar Robertson Award National POW (11/20) ESPN National POW (11/20) Lute Olson National POW (11/20)

2022-23

Arthur Ashe Jr. Sports Scholar

Mountain West Scholar-Athlete

13 • JAEDON LEDEE (JAY-den luh-DEE)

FORWARD • 6-9 • 240 • SENIOR - 1L HOUSTON, TEXAS (THE KINKAID SCHOOL/OHIO STATE/TCU)

SDSU Record: 45-9 (.833) MW Record: 18-3 (.857)

Quick Hits

- Name is pronounced JAY-den luh-DEE.
- Is the second Division I player over the last 10 seasons to score 20+ points on at least 55.0 percent Opponent <u>shooting in the first five games of a season, joining Obi Toppin in 2019-20 en route to the Wooden</u>
- Utilizing the NCAA's offer of an additional year of eligibility due to the COVID-19 pandemic.
- Nationally: No. 5 in scoring (22.0/g) & in the top-14 of nine other statistical categories.

As a Senior (2023-24 Season)

- Became the seventh Aztec since 1996-97 with at least 27 points and 10 rebounds (against Cal State Fullerton (11/6)) and the first since Jalen McDaniels had 30 and 13 vs. UNLV on Jan. 26, 2019 & repeated it two games later (10th & 11th occasions overall).
- Recorded 27 pts and 11 rebs. & matched a career high with 3 steals vs. Long Beach State (11/14). Set career highs against Washington (11/19) in points (34), free throws (14), free throw attempts (18), rebs (17), off. rebs (9), assists (3), field goals (10) and minutes (40:56).
- His 34 pts vs. Washington marked the first time since Aerick Sanders vs. Portland on Dec. 31, 2003
- tha an Aztec finished a game with that point total.

 With two assists vs. California (11/25), he led the team for the second time in his career.
- Scored at least 15 points in seven straight games to start the season & double figures in all eight. Finished with his fifth double-double of the season at UC San Diego (12/1).
- Logged another double-double including his first career game with multiple 3-pointers at Grand Canyon (12/5). Led San Diego State with 17 points vs. Saint Katherine (12/19).

- Continued his streak of scoring double digit points in every game against Stanford (12/21).

 Scored 20 points and led the team with three assists at Gonzaga (12/29).

 Led the team with 21 points on season-high .750 shooting (9-of-12) vs. Fresno State (1/3).

 Paced San Diego State with another double-double (20 points, 11 rebounds) against UNLV (1/6).

 Posted the eighth 30 point, ten rebound performance by an Aztec since 1996-97 at San Jose State

As a Senior (2022-23 Season)

- MW Rankings: No. 6 in assists-to-turnover ratio, No. 11 in assists

 One of two players nationally in 2022-23 to compete in at least 30 games with no more than one start, who shot at least 48.0 percent from the field, grab at least 200 rebounds and average at <u>east 7.9 points per game.</u>
- In three years before competing for SDSU (79 games) scored in double figures 8 times (4-4 record), vs. in 2022-23 (39 games) he did it 11 times and SDSU was 11-0 in those contests.
- Led SDSU in rebounds 13 times and in those games the Aztecs went 11-2.
- In games in which he grabs at least 5 rebounds, the Aztecs went 20-2.
- Committed one or fewer turnovers in 28 games (SDSU was 25-3 in those contests).

 First two career-double doubles came vs. Utah State & at the time all four 10+ rebounding games
- have come at SDSU.

As a Senior (2021-22 Season) Utilized his redshirt season

- As a Junior at TCU (2020-21 Season)

 Played in 23 games, including his first start for the Horned Frogs vs. Providence (12/9).
- Ranked No. 5 on the team in points per game (5.8) despite playing fewer minutes than any of the top-9 regular players.

- As a Sophomore at TCU (2019-20 Season)

 Made his TCU debut vs. Air Force (11/18) after transferring from Ohio State.

 His _523 field goal percentage (23-of-44) ranked No. 2 on the squad.
- 2.9 rebounds per game was 5th best on the team and tops among non-starters.

- As a Freshman at Ohio State (2018-19 Season)

 Made his collegiate debut vs. Purdue Fort Wayne (11/11) and played in 26 games w/ two starts.

 Reached double-figure scoring three times, including season-highs of 16 points vs. Purdue Fort Wayne (11/11) and at Purdue (3/2).

- Is the only player in the nation to average at least 22 points and 8.8 rebounds.

 Is the first Aztec to average 25.0 ppg over six games to open a season since at least the start of the 1996-97 campaign.

 Is the first Aztec since at least 1996-97 to have at least 34 pts and 17 rebs in a game and is the only player in Mountain West history to do it and shoot at least 50.0 percent.

 First player in Mountain West history to average 25.0+ points and 10.0+ rebounds over his first five games of a season.

 In games in which he grabs at least 5 rebounds in his career, his team is 42-11.8 when he has done it as an Aztec, SDSU is 31-4.

- Averaged 5.1 ppg scorer & 3.6 rebounder in his first three seasons, in his last 15 games he is averaging 22.0 points (57.4 FG%) and 8.8 rebounds. Started his career 0-of-18 from the bonus distance, but snapped the streak w/ his first collegiate triple vs. Cal State Fullerton (11/6/23).

ř	Opponent	GS	MP	FG	3FG	FT	O-D-R	PF	TP	Α	TO	S	В
	CAL STATE FULLERTON	*	34	8-12	1-3	10-15	4-6-10	1	27	1	2	1	1
!	at Brigham Young	*	32	9-16	0-3	3-5	3-4-7	1	21	1	3	1	1
	LONG BEACH STATE	*	34	8-12	1-1	10-10	4-7-11	3	27	2	4	3	0
	vs. Saint Mary's	*	36	10-17	1-2	4-5	3-5-8	2	25	2	1	2	0
	vs. Washington	*	41	10-20	0-1	14-18	9-8-17	3	34	3	2	1	1
	vs. California	*	42	6-13	0-2	7-10	2-5-7	3	19	2	0	1	1
	POINT LOMA NAZARENE	*	29	5-8	1-2	4-5	4-9-13	2	15	0	4	1	1
,	at UC San Diego	*	30	6-12	1-1	0-0	3-7-10	2	13	2	1	0	2
ì	at Grand Canyon	*	35	9-16	2-3	4-6	6-4-10	2	24	0	2	1	0
•	UC IRVINE		INJ										_
	SAINT KATHERINE	*	15	7-11	1-1	2-2	3-3-6	0	17	0	1	1	0
	STANFORD	*	22	5-8	0-1	6-8	0-4-4	3	16	2	0	1	1
•	at Gonzaga	*	33	5-12	1-1	9-12	2-5-7	3	20	3	3	0	0
	FRESNO STATE	*	25	9-12	0-1	3-4	0-1-1	2	21	2	0	1	1
3	UNLV	*	33	8-14	0-1	4-9	4-7-11	3	20	0	4	3	0
	at San Jose State	*	36	8-14	1-2	14-19	7-3-10	3	31	2	3	0	0
	at New Mexico												
	NEVADA												
	at Boise State												
ł	WYOMING												_
•	at Colorado State												
	UTAH STATE												
	at Air Force												
	at Nevada												_
	COLORADO STATE												_
	NEW MEXICO												
	at Utah State												
,	at Fresno State												
	SAN JOSE STATE												
	at UNLV												_
	BOISE STATE												Ī

2023-24 GAME-BY-GAME STATISTICS

MISCELLANEOUS STATS/SDSU-OHIO STATE-TCU RECORD

,	2023-2	24 Season		Career	SDSU/TCU/OSU
	Category	Games	SDSU W/L	Games	W/L
	Double-Figure Scoring	15	13-2	34	28-6
	15-Point Games	14	12-2	19	15-4
	Double Figure Rebounding	8	7-1	12	11-1
	Double Doubles	8	7-1	10	9-1
•					
	Led TEAM in Scoring	11	9-2	19	15-4
	Led TEAM in Rebounding	12	10-2	31	23-8
	Led TEAM in Assists	2	2-0	3	3-0
	Multiple Blocked Shots	1	1-0	8	8-0
	Multiple Steals	3	3-0	10	8-2
	One Turnover or Less	6	6-0	103	65-38

Consecutive Games	Current	Long
Consecutive Games Played	6	71
Without Fouling Out	26	60
Scoring A Point	37	37*
One Turnover or Less	-	23

^{* -} Denotes an active streat

LEDE	LEDEE CAREER STATISTICS + - at Ohio State *- at TCU																		
Year	G-GS	MinAvg.	FG-FGA	Pct.	3P-3PA	Pct.	FT-FTA	Pct.	OR	DR	Reb	Avg.	PF-D	ΑT	TO	BS	ST	Pts	Avg.
18-19+	26-2	171-6.6	18-47	.383	0-3	.000	41-55	.745	18	27	45	1.7	27-0	6	12	6	3	77	3.0
19-20*	30-0	348-11.6	23-44	.523	0-0	.000	36-51	.706	45	41	86	2.9	75-2	3	14	12	13	82	2.7
20-21*	23-1	350-15.2	49-91	.538	0-4	.000	35-50	.700	40	50	90	3.9	48-0	6	12	3	7	133	5.8
22-23	39-1	706-18.1	109-223	.489	0-9	.000	91-125	.728	80	125	205	5.3	75-1	37	39	14	19	309	7.9
23-24	15-15	475-31.7	113-197	.574	10-25	.400	94-128	.734	54	78	132	8.8	33-0	22	30	9	17	330	22.0
TOTAL	133-19	2,047-15.4	312-602	.518	10-41	.244	297-409	.726	237	321	558	4.2	258-3	74	107	44	59	931	7.0

Points

Season 24 vs. California (11/25/23) Career 24 vs. California (11/25/23)

Rebounds

Season 12 vs. UC Irvine (12/9/23) Career 12 vs. UC Irvine (12/9/23)

Assists

Season 3 vs. Washington (11/19/23)

3 vs. Cal State Fullerton (11/6/23) Career 4 vs. Long Beach State (12/14/22)*

4 vs. Utah (1/14/23)*

Field Goals

Season 8 at Gonzaga (12/29/23) Career 8 at Gonzaga (12/29/23) 8 vs. Long Beach State (12/14/22)*

Field Goals Attempted

Season 13 vs. Cal State Fullerton (11/6/23) Career 15 vs. Arizona (3/2/23)*

Three-Point Field Goals

Season 3 at Gonzaga (12/29/23) 3 vs. Saint Katherine (12/19/23) 3 vs. Point Loma Nazarene (11/27/23)

3 vs. Saint Mary's (11/17/23)

Career 3 at Gonzaga (12/29/23) 3 vs. Saint Katherine (12/19/23)

3 vs. Point Loma Nazarene (11/27/23) 3 vs. Saint Mary's (11/17/23) 3 vs. Alabama State (11/10/22)*

Three-Point FG Attempted

| Season | 6 vs. Point Lomo Nazarene (11/27/23) | 6 vs. Long Beach State (11/14/23) | Career | 6 vs. Point Loma Nazarene (11/27/23) | 6 vs. Long Beach State (11/14/23) |

Free Throws

Season 10 vs. Callifornia (11/25/23) Career 10 vs. California (11/25/23)

Free Throws Attempted

Season 10 vs. California (11/25/23) Career 10 vs. California (11/25/23)

Steals

Season 2 vs. California (11/25/23) 2 at Brigham Young (11/10/23) 2 vs. Cal State Fullerton (11/6/23) Career 3 at Washington State (12/4/21)*

3 at Washington State (12/4/21)* 3 vs. Saint Joseph's (11/25/21)*

Blocked Shots

Season 2 at Brigham Young (11/10/23) Career 2 at Brigham Young (11/10/23) 2 vs. Utah (1/14/23)*

2 vs. Colorado (1/12/23)* 2 vs. Long Beach State (12/14/22)*

2 vs. Tennessee (11/24/22)*

Minutes Played

Season 39:55 vs. California (11/25/23) Career 40 vs. Tennessee (11/24/22)*

* - at Southern California

HONORS

2023-24

Oscar Robertson Award National POW (12/31) SoCal Showcase Most Valuable Player Mountain West Newcomer of the Year Blue Ribbon Yearbook - Newcomer of the Year

2022-23

Pac-12 Sixth Player of the Year



14 • REESE WATERS

GUARD ● 6-6 ● 212 ● JUNIOR - TR Long Beach, Calif. (St. Bernard High/Southern California)

SDSU Record: 14-2 (.875) MW Record: 3-0 (1.000)

Quick Hits

- A transfer who is immediately available and has two years of eligibility remaining.
- Reigning Pac-12 Sixth Player of the Year.
- 2023 SoCal Showcase Most Valuable Player

As a Junior (2023-24 Season)

- Made his Aztec debut vs. Cal State Fullerton (11/6) w/ 15 points, 3 assists & 2 steals.
- Vs. Long Beach State (11/14), recorded 15 points for the third consecutive game.
- Scored 19 points on 7/9 shooting vs. Saint Mary's (11/17) to set a season high.
- Matched a career high with six free throws against Washington (11/19).
- Set career highs in points (24) and rebounds (7) vs. California (11/25).
- Tied his career high with three 3-pointers against Point Loma Nazarene (11/27).
- Grabbed exactly four rebounds for the third straight game at Grand Canyon (12/5).
- Set a career-high with 12 rebounds and recorded his first career double-double with 11 points vs. UC Irvine (12/9).
- Reached the 15 point threshold for the first time in five games against Saint Katherine (12/19).
- Finished with 22 points while matching career highs with eight field goals and three 3-pointers at Gonzaga (12/19).

As a Sophomore (2022-23 Season)

- Earned his first career start in the season opener, vs. Florida Gulf Coast (11/7), and then started the
 next six contests, as well as the team's regular-season finale vs. Arizona State (3/4).
- Averaged 9.8 points and 3.2 rebounds in 25.3 minutes per game.
- Added 33 assists, 21 steals and 12 blocks in 734 minutes
- Shot 102-of-233 (43.8 percent), 24-of-81 from distance (29.6 percent), & 55-of-71 from the line (77.5 percent).
- Scored in double figures in 13 times, including a career-high 20 vs. Long Beach State (12/14).
- Shot 40.0 percent or better in 15 contests, including a 7-of-7 effort at No. 10 UCLA (1/5).
- Established a career-high when he made three 3-pointers vs. Alabama State (11/10).
- In four games pulled down a career-best six rebounds at California (11/30), vs. Utah (1/14), at Utah (2/25) and vs No. 8 Arizona (3/2).
- Dished out a season-best four assists vs. Long Beach State and Utah among 10 multi-assist games, including a season-high two assists vs. Mount Saint Mary's (11/18), Cal State Fullerton (12/7), Long Beach State, No. 19 Auburn (12/18), Washington State (12/2) and Stanford.
- Set and then equaled a career-best two blocks vs. No. 22 Tennessee (11/24), Long Beach State, Colorado (1/12) and Utah.
- Saw a career-high 40 minutes of action vs. Tennessee.

As a Freshman (2021-22 Season)

- Appeared in 33 of the team's 34 games, all off the bench.
- Averaged 4.8 points and 1.8 rebounds in 13.8 minutes per game.
- Led the Trojans in both three-point (46.0 percent) and free throw shooting (86.4 percent on 38 of 44)
- In games in which he attempted multiple field goals, the team went 20-5 and he shot 46.2 percent (49-of-106).
- When he grabbed at least three rebounds, the team posted an 11-2 mark.

As a Freshman (2020-21 Season)

- Joined the team in midseason and made his collegiate debut against Santa Clara (12/29) hitting
 his first shot attempt, a 3-pointer, and grabbing a rebound while scoring five points in five minutes.
- Played a season-best 10 minutes vs. Stanford (3/3), where he grabbed a season-high two rebounds.

Tranding

- In his last 23 games (seven as a Trojan), has averaged 12.1 points on 93-of-208 shooting from the floor (44.7 percent), including 34-of-79 from the bonus distance (43.0 percent), 3.9 rebounds and 1.3 assists.
- Has knocked down multiple 3-pointers in 20 college games and his team is 17-3 when he does and in those games he is hitting treys at a 59.7 percent clip (46-of-77).
- In the 22 career games (18-4) in which he records at least two assists, he is averaging 11.2 points, 2.7 rebounds and 2.3 assists.
- In his first 45 career games, averaged 4.0 points, 1.6 rebounds & 0.4 assists vs. the last 42 games in which those numbers have gone up to 10.7 points, 3.4 rebounds & 1.4 assists, which includes 12.3 points, 3.7 rebounds and 1.5 assists in 16 games as an Aztec.
- Has scored in double figures in 12 of the last 17 games, including 11-of-16 to start his Aztec career.
- Ranks No. 2 in free throw percentage (.977) in the nation (min. 16 attempts).
- Attempted more free throws (43) without a miss to start the season than any player in the country.

Opponent	GS	MP	FG	3FG	FT	O-D-R	PF	TP	Α	TO	S	В
CAL STATE FULLERTON	*	34	5-13	2-5	3-3	0-3-3	0	15	3	_1_	2	0
at Brigham Young	*	36	5-11	1-3	4-4	0-4-4	3	15	2	2	2	2
LONG BEACH STATE	*	22	5-10	3-6	2-2	1-1-2	4	15	1	_1_	0	0
vs. Saint Mary's	*	32	7-9	3-4	2-2	0-4-4	1	19	2	_1_	1	0
vs. Washington	*	37	3-11	1-5	6-6	0-0-0	3	13	2	0	0	1
vs. California	*	40	6-11	2-31	0-10	0-7-7	0	24	0	1	2	0
POINT LOMA NAZARENE	*	23	4-9	3-6	3-3	0-4-4	2	14	2	3	1	0
at UC San Diego		17	2-7	0-2	0-0	0-4-4	1	4	0	_1_	0	_1
at Grand Canyon	*	34	2-9	1-4	6-6	0-4-4	2	11	_1_	0	1	0
UC IRVINE	*	35	3-7	1-1	4-4	0-12-12	0	11	1	1	1	0
SAINT KATHERINE	*	15	6-10	3-3	0-0	0-1-1	0	15	2	0	1	0
STANFORD	*	33	4-12	0-4	0-0	0-3-3	1	8	3	1	0	0
at Gonzaga	*	35	8-11	3-5	3-4	1-4-5	0	22	2	0	2	0
FRESNO STATE	*	10	0-3	0-2	0-0	0-2-2	1	0	0	_1_	0	0
UNLV		22	2-6	0-1	0-0	0-3-3	1	4	2	3	0	0
at San Jose State	*	34	3-8	1-3	0-0	0-1-1	1	7	1	0	0	_1
at New Mexico												_
NEVADA												_
at Boise State												_
WYOMING												
at Colorado State												_
UTAH STATE												_
at Air Force												_
at Nevada												_
COLORADO STATE												
NEW MEXICO												_
at Utah State												_
at Fresno State												_
SAN JOSE STATE												_
at UNLV												_
BOISE STATE												_

2023-24 GAME-BY-GAME STATISTICS

MISCELLANEOUS	STATS/SD	SU-SOUTHER	N CALIFORN	IIA RECORD
2023- Category	24 Season Games	SDSU W/L	Career Games	SDSU/USC W/L
Double-Figure Scoring	11	9-2	27	20-7
15-Point Games	7	6-1	14	9-5
Led TEAM in Scoring	2	2-0	6	4-2
Led TEAM in Rebounding	2	2-0	2	2-0
Led TFAM in Assists	0	0-0	1	1-0

12-1

Consecutive Games	Current	Long
Consecutive Games Played	23	23*
Without Fouling Out	49	49*
Scoring A Point	2	48
One Turnover or Less	1	19

^{* -} Denotes an active streak

Multiple Steals

One Turnover or Less

WATERS' CAREER STATISTICS *- at Southern California																			
Year	G-GS	MinAvg.	FG-FGA	Pct.	3P-3PA	Pct.	FT-FTA	Pct.	OR	DR	Reb	Avg.	PF-D	AT	TO	BS	ST	Pts	Avg.
20-21*	10-0	33-3.3	2-8	.250	1-6	.167	0-0	.000	2	4	6	0.6	6-0	0	2	1	0	5	0.5
21-22*	33-0	454-13.8	49-111	.441	23-50	.496	38-44	.864	21	38	59	1.8	45-2	18	21	6	13	159	4.8
22-23*	29-8	734-25.3	102-233	.438	24-81	.296	55-71	.775	22	71	93	3.2	62-0	33	55	12	21	283	9.8
23-24	16-14	459-28.7	65-147	.442	24-57	.421	43-44	.977	2	57	59	3.7	20-0	24	16	5	13	197	12.3
TOTAL	88-22	1,679-19.1	218-499	.437	72-194	.371	136-159	.855	47	170	217	2.5	133-2	75	94	24	47	644	7.3

SEASON HIGHS

Points

Season 9 at Gonzaga (12/29/23) Career 9 at Gonzaga (12/29/23)

Rebounds

Season 6 vs. Saint Katherine (12/19/23) Career 6 vs. Saint Katherine (12/19/23)

<u>Assists</u>

Season 4 vs. Saint Mary's (11/7/23) Career 6 vs. Occidental (12/2/22)

Field Goals

Season 4 vs. Gonzaga (12/29/23) Career 4 at Gonzaga (12/29/23)

Field Goals Attempted

Season 8 at Gonzaga (12/29/23) Career 9 vs. Occidental (12/2/22)

Three-Point Field Goals

Season 2 vs. Stanford (12/21/23) Career 2 vs. Stanford (12/21/23) 2 vs. Occidental (12/2/22)

Three-Point FG Attempted

Season 4 at Gonzaga (12/29/23) 4 vs. Stanford (12/21/23) 4 vs. California (11/25/23)

Career 7 vs. Occidental (12/2/22)

Free Throws

Season 4 vs. California (11/25/23) Career 4 vs. California (11/25/23)

Free Throws Attempted

Season 4 vs. California (11/25/23)
Career 4 vs. California (11/25/23)

Steals

2 vs. UC Irvine (12/9/23) 2 at Grand Canyon (12/5/23) Career 2 vs. Stanford (12/21/23) 2 vs. UC Irvine (12/9/23)

2 vs. Stanford (12/21/23)

2 at Grand Canyon (12/5/23)

| Blocked Shots | 1 vs. UNLV (1/6/24) | 1 vs. Fresno State (1/3/24) | 1 vs. Saint Mary's (11/17/23) | 1 vs. Cal State Fullerton (11/6/23)

Career 1 vs. UNLV (1/6/24)

1 vs. Fresno State (1/3/24) 1 vs. Saint Mary's (11/17/23)

1 vs. Cal State Fullerton (11/6/23)

Minutes Played

Season 22:57 at Gonzaga (12/29/23) Career 22:57 at Gonzaga (12/29/23)



21 • MILES BYRD

GUARD ● 6-7 ● 185 ● SOPHOMORE - SQ STOCKTON, CALIF. (LINCOLN HIGH)

SDSU Record: 16-1 (.941) MW Record: 3-0 (1.000)

Quick Hits

 A four-star prospect according to 247Sports.com who was rated, at the time of his signing, the No. 89 recruit nationally, the No. 20 shooting guard and No. 10 overall in California.

As a Sophomore (2023-24 Season)

- Pulled down a career-best three rebounds vs. Cal State Fullerton (11/6).
- Tied for the team lead with four assists vs. Saint Mary's (11/17), a career best.
- Scored a season-best five points against Washington (11/19), incl. his first trey of the campaign.
- Set a career high for free throws (4) while matching a career high for rebounds (3) vs. California (11/25).
- Recorded multiple steals for the first time in his career while matching a career-high with three rebounds at Grand Canyon (12/5).
- Logged multiple steals for the second consecutive game against UC Irvine (12/9).
- Grabbed a career-high six rebounds vs. Saint Katherine (12/19).
- Set a career-high with nine points at Gonzaga (12/29).
- Made a 3-pointer for a career-high third straight game against Fresno State (1/3).
- Extended career-long streaks in games played, games without fouling out, games scoring a point, games making a 3-pointer and games without multiple turnovers vs. UNLV (1/6).

As a Freshman (2022-23)

- Collegiate debut came vs Cal State Fullerton (11/7) where he knocked down his first FG attempt.
- Scored a season-high eight points, incl. a season-best two 3-pointers, and dished out a season-high six assists vs. Occidental (12/2).
- Was 3-of-3 vs. Kennesaw State (12/12), the second game, out of three appearances, where he is
 perfect from the floor (also: vs. Cal State Fullerton).
- Appeared in back-to-back games (vs. Kennesaw State & UC San Diego) for the first time in his
 college career.

High School

- A 2022 graduate of Lincoln High School in Stockton, California.
- A four-star prospect according to 247Sports.com who was rated, at the time of his signing, the No. 89 recruit nationally, the No. 20 shooting guard and No. 10 overall in California.
- In his senior campaign he averaged 17.2 points, 5.2 rebounds, 3.3 assists, 2.8 steals and 1.2 blocks according to MaxPreps.
- As a senior was a McDonald's All-American nominee, named first team All-Northern California by MaxPreps, first-team all-state by CalHiSports and the SacHiSports Winter Player of the Year, TCAL co-Most Valuable Player of the Year.
- In three varsity seasons, according to MaxPreps, his teams went 58-11, including 26-4 in Tri-City
 Athletic League (TCAL) action and, as a senior, won the TCAL title for the first time since 2018 and
 its first playoff game since 2013.
- He led the program to the state playoffs for the first time since 1982.
- In the classroom, earned inclusion on the West team of the All-Academic All-America Game as a senior and was an honor roll designee in six of his eight high school semesters
- In a shortened junior campaign, due to COVID, he averaged 16.8 points, 6.8 rebounds 3.5 assists, 3.5 steals and 2.2 blocks
- Chose San Diego State over the likes of Villanova, Washington, Minnesota, Saint Mary's, and Colorado State among others.

Opponent CAL STATE FULLERTON FG 3FG FT O-D-R PF TP A TO S 19 0-3 0-3 1-2 0-3-3 2 at Briaham Youna INJ LONG BEACH STATE vs. Saint Mary's 1-3 0-2 0-0 0-2-2 vs. Washington 2-3 1-2 0-1 1-1-2 0 1 0-4 0-4 4-4 0-3-3 vs. California POINT LOMA NAZARENE 1-3 1-3 0-0 at UC San Diego 1-4 0-2 0-0 at Grand Canyon UC IRVINE 9 0-1 0-1 2-2 0-0-0 SAINT KATHERINE 1-3 0-1 1-1 1-5-6 STANFORD 3-6 2-4 0-0 0-2-2 at Gonzaga 23 4-8 1-4 0-0 0-4-4 FRESNO STATE 8 1-1 1-1 0-0 0-2-2 UNLV 1-2 2-2 at San Jose State 13 0-1 0-0 0-0 0-3-3 0 0 0 at New Mexico at Boise State WYOMING at Colorado State UTAH STATE at Air Force at Nevada COLORADO STATE NEW MEXICO at Utah State at Fresno State SAN JOSE STATE at UNLV BOISE STATE

2023-24 GAME-BY-GAME STATISTICS

MISCELLANEOUS STATS/SAN DIEGO STATE RECORD

2023-	24 Season		Career	
Category	Games	SDSU W/L	Games	SDSU W/L
Double-Figure Scoring	0	0-0	0	0-0
15-Point Games	0	0-0	0	0-0
Led SDSU in Scoring	0	0-0	0	0-0
Led SDSU in Rebounding	0	0-0	0	0-0
Led SDSU in Assists	1	1-0	1	1-0
Multiple Three-Pointers	1	1 -0	2	2-0
One Turnover or Less	12	11 -1	15	14-1

Consecutive Games	Current	Long
Consecutive Games Played	8	8*
Without Fouling Out	17	17*
Scoring A Point	-	12
At Least One Three-Pointer	-	4
One Turnover or Less	12	12*

* - Denotes an active streak

Trending

- When he hits multiple field goals, the team is 6-0 and he is knocking down shots at a 53.1 percent rate (17-of-32).
- When he dishes out at least two assists in a game, the team is 4-0.

RYRD CARFFR STATISTICS

PINE	CAIL	LLIX JIAIIS	11123																
Year	G-GS	MinAvg.	FG-FGA	Pct.	3P-3PA	Pct.	FT-FTA	Pct.	OR	DR	Reb	Avg.	PF-D	AT	TO	BS	ST	Pts	Avg.
22-23	4-0	40-10.0	7-13	.538	2-7	.286	1-2	.500	0	2	2	0.5	3-0	6	4	0	2	17	4.3
23-24	13-0	166-12.8	16-43	.372	7-29	.241	10-12	.833	3	32	35	2.7	19-0	10	11	4	10	49	3.8
TOTAL	17-0	206-12.1	23-56	.411	9-36	.250	11-14	.786	3	34	37	2.2	22-0	16	15	4	12	66	3.9

SEASON/CAREER HIGHS Season Rebounds 1 vs. Saint Katherine (12/19/23) Season **Assists** Season Field Goals Season **Field Goals Attempted** 2 vs. Saint Katherine (12/19/23) **Three-Point Field Goals** Season **Three-Point FG Attempted** 3 vs. Saint Katherine (12/19/23) Season **Free Throws Attempted** Season Steals Season **Blocked Shots**

Minutes Played

8:59 vs. Saint Katherine (12/19/23)



24 • RYAN SCHWARZ

GUARD ● 6-1 ● 175 ● JUNIOR - HS ORINDA, CALIF. (MIRAMONTE HIGH)

SDSU Record: 3-0 (1.000) MW Record: 1-0 (1.000)

Quick Hits

 A non-scholarship player who has been a member of the program since the start of the 2021-22 season as a student manager.

As a Junior (2023-24 Season)

- Made his college debut in two minutes of action vs. Cal State Fullerton (11/6).
- Grabbed his first career rebound in nine minutes against Saint Katherine (12/19).
- Played for two minutes vs. Fresno State (1/3).

High School

- A 2021 graduate of Miramonte High School in Orinda, Calif.
- A three-year letterwinner who, as a senior, earned first-team All-Diablo Athletic League (DAL)
 honors and was named the team's most inspirational player.
- In his junior season, he garnered the squads most improved player award and second-team All-DAL
 designation
- In each of his four years at Miramonte High, he participated in Boys Team Charity, a volunteer service organization dedicated to developing an altruistic spirit in young men through active participation in philanthropic projects in their communities.
- Chose San Diego State over UC Santa Cruz and Cal Lutheran among others.

ZUZ5-Z4 GAME-BY-GAME STATISTICS												
Opponent	GS	MP	FG	3FG	FT	O-D-R	PF	TP	Α	TO	S	В
CAL STATE FULLERTON		2	0-0	0-0	0-0	0-0-0	0	0	0	0	0	0
at Brigham Young		DNP										_
LONG BEACH STATE		INJ										
vs. Saint Mary's		INJ										
vs. Washington		INJ										
vs. California		INJ										
POINT LOMA NAZARENE		INJ										
at UC San Diego		INJ										_
at Grand Canyon		DNP										_
UC IRVINE		DNP										
SAINT KATHERINE		9	0-3	0-2	0-0	0-1-1	0	0	0	3	0	0
STANFORD		DNP										
at Gonzaga		DNP										_
FRESNO STATE		2	0-0	0-0	0-0	0-0-0	0	0	0	0	0	0
UNLV		DNP										
at San Jose State		DNP										_
at New Mexico												_
NEVADA												_
at Boise State												_
WYOMING												_
at Colorado State												_
UTAH STATE												_
at Air Force												
at Nevada												_
COLORADO STATE												
NEW MEXICO												_
at Utah State												_
at Fresno State												_
SAN JOSE STATE												_
at UNLV												_
BOISE STATE												_

2023-24 GAME-RY-GAME STATISTICS

MISCELLANEOUS STATS/SAN DIEGO STATE RECORD 2023-24 Senson Career SDSU W/L SDSU W/L Category Double-Figure Scoring 0-0 0-0 Led SDSU in Scoring 0-0 0-0 Led SDSU in Rebounding 0-0 0-0 Led SDSU in Assists 0-0 0-0 0-0 **Multiple Three-Pointers** 0-0 One Turnover or Less

Consecutive Games	Current	Long
Consecutive Games Played	-	ì
Without Fouling Out	3	3*
Scoring A Point	-	
At Least One Three-Pointer		
One Turnover or Less	1	1*

One Turnover or Less
* - Denotes an active streak

Year	G-GS	MinAvg.	FG-FGA	Pct.	3P-3PA	Pct.	FT-FTA	Pct.	OR	DR	Reb	Avg.	PF-D	AT	TO	BS	ST	Pts	Avg.
23-24	3-0	13-4.3	0-3	.000	0-2	.000	0-0	.000	0	1	1	0.3	0-0	0	3	0	0	0	0.0

SEASON HIGHS

Points

16 vs. Washington (11/19/23) Season 16 vs. Washington (11/19/23) Career

Rebounds

8 vs. Washington (11/19/23) Season 8 vs. Washington (11/9/23) 8 vs. Occidental (12/2/22) Career

Assists

3 vs. Saint Katherine (12/19/23) Season 3 vs. Saint Katherine (12/19/23) Career 3 vs. Kennesaw State (12/12/22)

3 vs. Occidental (12/2/22)

Field Goals

5 at UC San Diego (12/1/23) Season 5 at UC San Diego (12/1/23) Career

Field Goals Attempted

8 vs. Washington (11/19/23) 8 vs. Cal State Fullerton (11/6/23) Career 8 vs. Washington (11/19/23) 8 vs. Cal State Fullerton (11/6/23)

Three-Point Field Goals

3 at UC San Diego (12/1/23) 3 vs. Washington (11/19/23) 3 at UC San Diego (12/1/23) Career 3 vs. Washington (11/19/23)

Three-Point FG Attempted

4 at UC San Diego (12/1/23) 4 vs. Long Beach State (11/14/23) 4 vs. Cal State Fullerton (11/6/23) Career 4 vs. Fresno State (1/3/24) 4 at UC San Diego (12/1/23)

4 vs. Fresno State (1/3/24)

4 vs. Long Beach State (11/14/23) 4 vs. Cal State Fullerton (11/6/23) 4 vs. Kennesaw State (12/12/22)

Free Throws

6 vs. Long Beach State (11/14/23) Season 6 vs. Long Beach State (11/14/23) Career

Free Throws Attempted

6 vs. Washington (11/19/23) 6 vs. Long Beach State (11/14/23) Career 6 vs. Washington (11/19/23) 6 vs. Long Beach State (11/14/23)

Steals

4 at Brigham Young (11/10/23) Season Career 4 at Brigham Young (11/10/23)

Blocked Shots

4 vs. Saint Mary's (11/17/23) Season Career 4 vs. Saint Mary's (11/17/23)

Minutes Played

35:23 vs. Washington (11/19/23) Season 35:23 vs. Washington (11/19/23) Career



25 • ELIJAH SAUNDERS

FORWARD • 6-8 • 225 • SOPHOMORE - SQ PHOENIX, ARIZ. (SUNNYSLOPE HIGH)

SDSU Record: 27-5 (.844) MW Record: 9-1 (.900)

Quick Hits

A four-star prospect by 247Sports.com who was ranked No. 115 at his position nationally and No. 23 at power forward and No. 8 in Arizona at the time of his signing.

As a Sophomore (2023-24 Season)

- First career start vs. Cal State Fullerton (11/6) & established a then career-high w/9 points.
- Played a CH 25 minutes at Brigham Young (11/10) while dishing out a season-best two dimes.
- Versus Long Beach State (11/14) reached double figures for the first time w/ 11 points while setting a career high going 6-of-6 from the line.
- Recorded a career high four blocks vs. Saint Mary's (11/17).
- Dropped a career high 16 points against Washington (11/19).
- Set career-highs in made baskets (5) and made 3-pointers (3) at UC San Diego (12/1).
- Matched a season-high with two assists vs. UC Irvine (12/9).
- Tied a career-high with three assists against Saint Katherine (12/19).
- Finished second on the team with five rebounds vs. Stanford (12/21).
- Grabbed five rebounds for the second straight game at Gonzaga (12/29).
- Scored seven points for the first time in his last four games against Fresno State (1/3).
- Led the team with two steals at San Jose State (1/9).

As a Freshman (2022-23)

- Made his collegiate debut vs. Cal State Fullerton (11/7) playing nine minutes.
- Scored his first collegiate points vs. Occidental (12/2), also hauled in a game-best eight rebounds and recorded three assists.
- In hitting his first two 3-ptrs of the year, set a season-best w/ 6 points vs. Kennesaw State (12/12).

High School

- A 2022 graduate of Sunnyslope High School in Phoenix, Arizona.
- As a senior, averaged 22.3 points, 8.4 rebounds, and 2.4 assists per game according to MaxPreps and had 11 double doubles.
- Physically is ready to play immediately and can score from all three levels.
- In three seasons at Sunnyslope, according to MaxPreps, his teams went 69-10, including 23-3 in league play & never finished worse than second place and won the 2021 6A state championship and 2021-22 6A Southwest title finishing ranked No. 6 in the state.
- The Arizona Republic honored him with inclusion on its All-Arizona team following both his junior and senior campaigns.
- Chose San Diego State over the likes of Miami, Notre Dame, South Carolina, St. John's and Virginia, and multiple teams in the Mountain West.

Trending

- Collected five of his seven career blocks in two games (vs. Saint Mary's & Washington), including a career-high 4 vs. Saint Mary's (11/17).
- In 16 starts this season, is averaging 6.6 points, 4.5 rebounds while shooting 42.2 percent (38-of-90) vs. 0.9 points, 1.1 rebounds while shooting 27.8 percent (5-of-18) in 16 games last season.
- 17 consecutive appearances, from vs. Connecticut-to-at San Jose State, is the longest such streak **-Denotes an active streak of his career.

	ZUZJ	-24 U	AIWI	-D 1-	UAN	IE SIA	וכוו	ıcı				
Opponent	GS	MP	FG	3FG	FT	O-D-R	PF	TP	Α	TO	S	В
CAL STATE FULLERTON	*	18	4-8	1-4	0-0	1-4-5	3	9	1	2	2	0
at Brigham Young	*	25	3-7	0-2	0-0	1-3-4	4	6	2	1	4	0
LONG BEACH STATE	*	25	2-7	1-4	6-6	2-4-6	3	11	0	1	0	0
vs. Saint Mary's	*	24	2-3	0-1	0-0	2-3-5	3	4	0	2	0	4
vs. Washington	*	35	4-8	3-3	5-6	3-5-8	2	16	1	1	1	_1
vs. California	*	30	2-6	1-3	2-2	1-4-5	4	7	2	0	0	0
POINT LOMA NAZARENE		22	2-6	0-2	0-0	2-2-4	0	4	2	0	0	0
at UC San Diego	*	31	5-6	3-4	0-0	2-3-5	1	13	1	2	0	0
at Grand Canyon	*	23	2-7	1-3	0-0	1-1-2	3	5	0	0	0	0
UC IRVINE	*	20	3-6	1-3	0-0	1-3-4	3	7	2	2	0	0
SAINT KATHERINE	*	13	1-3	0-1	2-2	1-2-3	0	4	3	0	1	0
STANFORD	*	20	1-4	0-3	0-0	0-5-5	2	2	0	0	0	0
at Gonzaga	*	15	2-5	0-3	0-0	0-5-5	3	4	1	1	1	0
FRESNO STATE	*	21	3-7	1-4	0-0	1-3-4	2	7	1	1	1	0
UNLV	*	20	1-2	1-2	2-2	1-1-2	1	5	2	2	0	_1
at San Jose State	*	13	1-5	0-3	0-0	0-5-5	1	2	1	2	2	0
at New Mexico												
NEVADA												
at Boise State												
WYOMING												
at Colorado State												
UTAH STATE												
at Air Force												_
at Nevada												
COLORADO STATE												
NEW MEXICO												
at Utah State												
at Fresno State												
SAN JOSE STATE												_
at UNLV												
BOISE STATE												_

2023-24 GAME-RY-GAME STATISTICS

MISCELLANEOUS STATS/SAN DIEGO STATE RECORD

2023-	24 Season		Career						
Category	Games	SDSU W/L	Games	SDSU W/L					
Double-Figure Scoring	3	3-0	3	3-0					
15-Point Games	1	1-0	1	1-0					
Led SDSU in Scoring	0	0-0	0	0-0					
Led SDSU in Rebounding	0	0-0	1	1-0					
Led SDSU in Assists	2	2-0	2	2-0					
Multiple Three-Pointers	2	2-0	3	3-0					
One Turnover or Less	10	8-2	25	20-5					

Consecutive Games	Current	Lone
Consecutive Games Played	17	17
Without Fouling Out	33	33
Scoring A Point	16	16
At Least One Three-Pointer	-	
One Turnover or Less	-	13

In a small sample size, when he grabs at least four rebounds, the team is 13-1.

SAUNDERS CARFFR STATISTICS

JAUI	IPEILS	CAILLIN 5	IAIIJII	_															
Year	G-GS	MinAvg.	FG-FGA	Pct.	3P-3PA	Pct.	FT-FTA	Pct.	OR	DR	Reb	Avg.	PF-D	AT	TO	BS	ST	Pts	Avg.
22-23	16-0	92-6.1	5-18	.278	2-11	.182	2-6	.333	5	12	17	1.1	3-0	8	8	1	1	14	0.9
23-24	16-16	356-22.3	38-90	.422	13-45	.289	17-18	.944	19	53	72	4.5	35-0	19	17	6	12	106	6.6
TOTAL	32-16	449-14.0	43-108	.398	15-56	.268	19-24	.792	24	65	89	2.8	38-0	27	25	7	13	120	3.8

Points

Season 5 vs. Fresno State (1/3/24)

Rebounds

Season 9 vs. Saint Katherine (12/19/23)

Assists

Season 2 vs. Long Beach State (11/14/23)

Field Goals

Season 2 vs. Fresno State (1/3/24) 2 vs. Saint Katherine (12/19/23)

2 at UC San Diego (12/1/23) 2 vs. Point Loma Nazarene (11/27/23)

2 vs. Saint Mary's (11/17/23)

Field Goals Attempted

eason 4 vs. Saint Katherine (12/19/23) 4 vs. Long Beach State (11/14/23)

Three-Point Field Goals

Season

Three-Point FG Attempted

eason 1 vs. Fresno State (1/3/24)
1 at UC San Diego (12/1/23)
1 vs. Long Beach State (11/14/23)

Free Throws

Season 1 vs. Fresno State (1/3/24) 1 vs. Cal State Fullerton (11/6/23)

Free Throws Attempted

Season 2 vs. Cal State Fullerton (11/6/23)

Steals

Season 3 vs. Long Beach State (11/14/23)

Blocked Shots

Season 3 vs. UC Irvine (12/9/23)

Minutes Played

Season 15:32 vs. Saint Mary's (11/17/23)



40 • MILES HEIDE (HIGH-dee)

FORWARD • 6-10 • 224 • FRESHMAN - HS NORTH BEND, WASH. (MOUNT SI HIGH)

SDSU Record: 14-2 (.875) MW Record: 3-0 (1.000)

Quick Hits

- Last name pronounced HIGH-dee
- A three-star prospect by 247Sports.com who was ranked No. 218 nationally and No. 32 at power forward and No. 3 in Washington.

As a Freshman (2023-24 Season)

- Made his college debut vs. Cal State Fullerton (11/6) w/ three points and five boards.
- Notched his first career assists (2) and set season-high with 3 steals vs. Long Beach State (11/14).
- Set a season-high four points while getting his first college block vs. Saint Mary's (11/17).
- Made his only attempt in a win over California (11/25).
- Put together his first career multi-block game against Point Loma Nazarene (11/27).
- Made multiple shots for the third time in his career at UC San Diego (12/1).
- Made his first career start and set a career-high with three blocks vs. UC Irvine (12/9).
- Grabbed a career-high nine rebounds against Saint Katherine (12/19).
- Led San Diego State with seven rebounds vs. Stanford (12/21).
- Set a career-high with five points against Fresno State (1/3/24).

High School

- A 2023 graduate of Mount Si High School in Snoqualmie, Washington.
- As a senior, averaged 17.4 points (shooting 68.7 percent), 13.4 rebounds, 2.7 assists and 2.0 blocks per game according to MaxPreps and had 26 double doubles in 29 games.
- Named the 2022-23 4A KingCo Player of the Year.
- In three seasons at Mount Si (not including 2020-21 due to the COVID-19 pandemic), according
 to MaxPreps, his teams went 76-9, including 44-1 in league play & won three 4A KingCo
 championships and won the 2020 4A state championship and was the state runner-up in 2022
 and finished fourth in 2023.
- Chose San Diego State over offers from Brigham Young, Iowa, Washington State, and multiple teams in the Mountain West among others.

Trendina

- Has scored in 12 of his first 16 games as an Aztec.
- In his last 13 games is shooting 62.5 percent (15-of-24) from the field, scoring 2.4 points & grabbing 2.8 boards.
- Has shot 100% from the field in seven of the 12 games that he has scored in.
- Ranks 16th in the nation in offensive rebounds/40 minutes with 6.4.

	.023	-Z-T (AIIII	יועי	ווחט	IL JIN	וכוו	103				
Opponent	GS	MP	FG	3FG	FT	O-D-R	PF	TP	A	TO	S	В
CAL STATE FULLERTON		9	1-1	0-0	1-2	3-2-5	1	3	0	2	0	0
at Brigham Young		8	0-0	0-0	0-0	0-1-1	2	0	0	_1_	1	0
LONG BEACH STATE		_11_	1-4	0-1	0-1	2-0-2	_1_	2	2	_1_	3	0
vs. Saint Mary's		16	2-2	0-0	0-1	2-2-4	2	4	0	0	0	_1
vs. Washington		6	1-3	0-0	0-0	2-0-2	1	2	0	0	0	0
vs. California		6	1-1	0-0	0-0	0-0-0	0	2	0	0	0	0
POINT LOMA NAZARENE		9	2-2	0-0	0-0	0-1-1	2	4	0	1	0	2
at UC San Diego		13	2-3	0-1	0-0	0-1-1	0	4	1	0	0	0
at Grand Canyon		7	1-1	0-0	0-0	1-0-1	0	2	0	0	0	0
UC IRVINE .	*	13	0-1	0-0	0-0	1-2-3	4	0	0	2	0	3
SAINT KATHERINE		12	2-4	0-0	0-0	5-4-9	0	4	0	0	0	0
STANFORD		17	0-2	0-0	0-0	4-3-7	_1_	0	0	0	0	_1
at Gonzaga		7	1-1	0-0	0-0	1-1-2	_1_	2	0	_1_	0	0
FRESNO STATE		13	2-3	0-1	1-1	2-2-4	2	5	0	0	0	0
UNLV		5	0-0	0-0	0-0	1-1-2	2	0	0	0	1	1
at San Jose State		4	1-1	0-0	0-0	1-0-1	1	2	0	1	0	0
at New Mexico												
NEVADA												
at Boise State												
WYOMING												
at Colorado State												
UTAH STATE												
at Air Force												
at Nevada												
COLORADO STATE												
NEW MEXICO												
at Utah State												
at Fresno State												
SAN JOSE STATE												
at UNLV												
BOISE STATE												

2023-24 GAMF-BY-GAMF STATISTICS

MISCELLANEOUS STATS/SAN DIEGO STATE RECORD

	2023-	24 Season		Career						
k	Category	Games	SDSU W/L	Games	SDSU W/L					
	Double-Figure Scoring	0	0-0	0	0-0					
	15-Point Games	0	0-0	0	0-0					
	Led SDSU in Scoring	0	0-0	0	0-0					
	Led SDSU in Rebounding	2	2-0	2	2-0					
	Led SDSU in Assists	0	0-0	0	0-0					
	Multiple Three-Pointers	0	0-0	0	0-0					
	One Turnover or Less	14	12-2	14	12-2					

Consecutive Games	Current	Long
Consecutive Games Played	16	16*
Without Fouling Out	16	16*
Scoring A Point	1	7
At Least One Three-Pointer	-	
O T I		

^{* -} Denotes an active streak

HEIDE CAREER STATISTICS

IILID	LCANL	<u>LIN JIMIIJ</u>	<u> </u>																
Year	G-GS	MinAvg.	FG-FGA	Pct.	3P-3PA	Pct.	FT-FTA	Pct.	OR	DR	Reb	Avg.	PF-D	ΑT	TO	BS	ST	Pts	Avg.
23-24	16-1	156-9.8	17-29	.586	0-3	.000	2-5	.400	25	20	45	2.8	20-0	3	9	8	5	36	2.3



No. 17 San Diego State 83 Cal State Fullerton 57

Nov. 6, 2023 | San Diego, Calif Vieias Arena | Att: 12.414

SAN DIEGO - Jaedon LeDee scored six of his career-high 27 points in the first three minutes of the second half and No. 17 San Diego State broke open a close game to beat Cal State Fullerton 83-57 in their season opener Monday night.

LeDee also pulled down 10 rebounds for SDSU, runner-up for last season's national title. Before the game, the school unveiled banners for being an NCAA finalist and for winning the Mountain West regular-season and tournament crowns. The Aztecs reached their first Final Four, beat Florida Atlantic 72-71 on Lamont Butler's buzzer-beater and then lost to UConn 76-59 in the championship game.

"It's great. I'm going to look at it every day and then go to work," coach Brian Dutcher said. "Step onto Steve Fisher Court and look at a Final Four banner. A lot of good stuff's happened here. And the crowd tonight, come on. The energy in the building was incredible. We feed off that. It's a fun place to play and a fun place to come watch a game. It was exciting."

Micah Parrish had five 3-pointers and scored 17 for SDSU, while newcomer Reese Waters added 15.

The Aztecs went on a 15-4 run after the Titans closed to 39-38 on Grayson Carper's 3 early in the second half. The spurt started when LeDee scored six straight points, including a coast-to-coast dunk and a 3-point play. Elijah Saunders had a steal and dunk, Parrish hit a 3 and Butler sank a jumper to make it 54-42.

The Aztecs say it's time to move on from last year's thrilling run through March Madness.

Dominic Brewton scored 13 for the Titans. Max Jones had 11 points and Donovan Oday added 10.

San Diego State lost five key players from last season's team, including leading scorer Matt Bradley and leading rebounder Nathan Mensah. Aztecs guard Darrion Trammell, the leading returning scorer, has been sidelined with a shoulder injury since early October.

SDSU is at former league rival BYU on Friday night, where the Aztecs are 4-30 overall but have split the last two games there.

Cal State F			3FG	FT	R	F	TP	A	TO	S	В	MP
Lee	*	4-4	0-0	1-1	4	2	9	0	_1_	0	0	12
Square	*	0-0	0-0	2-2	3	4	2	0	0	0	0	11
Jones	*	4-18	3-9	0-0	8	3	-11	_1_	6	1	0	30
Brewton	*	4-15	1-5	4-6	2	1	13	6	2	4	0	34
Carper	*	2-5	1-4	0-0	9	2	5	0	_1_	0	_1_	23
Kabamba		1-3	0-0	1-3	4	3	3	_1_	2	0	0	24
<u>Oday</u>		3-9	0-2	4-6	2	2	10	0	3	2	0	21
De Luna		1-1	0-0	0-0	2	1	2	0	1	0	1	14
Cooper		1-3	0-1	0-0	4	4	2	0	1_	0	0	15
Robinson		0-3	0-3	0-0	0	0	0	1	1_	0	0	13
Shipp		0-0	0-0	0-0	1	0	0	0	0	0	0	2
Williams		0-0	0-0	0-0	0	0	0	0	0	0	0	2
TEAM					3				0			
Totals		20-61	5-24	12-18	42	22	57	9	18	7	2	200
								•		-		
								-		-		
San Diego		ite FG	3FG	FT	R	F	TP	A	TO	s	В	MP
Parrish	*	ite FG 6-8	5-6	0-2	R	F	TP	A	TO	4	0	MP 21
Parrish LeDee	*	1te FG 6-8 8-12	5-6 1-3	0-2 10-15	R 6	F 4	TP 17 27	A 3	10 1	4	0	MP 21 34
Parrish LeDee Saunders	*	6-8 8-12 4-8	5-6 1-3 1-4	0-2 10-15 0-0	R 6 10	F 4 1	TP 17 27 9	A 3 1	10 1 2	1 2	0 1 0	MP 21 34 18
Parrish LeDee Saunders Butler	* * *	6-8 8-12 4-8 3-9	5-6 1-3 1-4 0-3	0-2 10-15 0-0 2-2	R 6 10 5	F 4 1 3 4	TP 17 27 9 8	3 1 1 7	10 1 2 2 2	4 1 2	0 1 0 1	MP 21 34 18 28
Parrish LeDee Saunders	*	6-8 8-12 4-8 3-9 5-13	5-6 1-3 1-4 0-3 2-5	0-2 10-15 0-0 2-2 3-3	R 6 10 5 4 3	F 4 1 3 4 0	TP 17 27 9 8 15	A 3 1 1 7 3	10 2 2 2 2	4 1 2 1 2	0 1 0 1	MP 21 34 18 28 34
Parrish LeDee Saunders Butler	* * *	6-8 8-12 4-8 3-9	5-6 1-3 1-4 0-3	0-2 10-15 0-0 2-2	R 6 10 5 4 3	F 4 1 3 4 0 2	TP 17 27 9 8 15 1	A 3 1 1 7 3 2	10 2 2 2 2 1 3	4 1 2 1 2 1	0 1 0 1	MP 21 34 18 28 34 19
Parrish LeDee Saunders Butler Waters Byrd Davis	* * *	6-8 8-12 4-8 3-9 5-13 0-3 0-4	5-6 1-3 1-4 0-3 2-5	0-2 10-15 0-0 2-2 3-3 1-2 0-0	R 6 10 5 4 3 3	F 4 1 3 4 0	TP 17 27 9 8 15 1 0	A 3 1 1 7 3	10 2 2 2 2	4 1 2 1 2	0 1 0 1 0	MP 21 34 18 28 34 19
Parrish LeDee Saunders Butler Waters Byrd	* * *	6-8 8-12 4-8 3-9 5-13 0-3	5-6 1-3 1-4 0-3 2-5 0-3	0-2 10-15 0-0 2-2 3-3 1-2	R 6 10 5 4 3	F 4 1 3 4 0 2	TP 17 27 9 8 15 1 0 3	A 3 1 1 7 3 2	TO 1 2 2 2 1 3 3 1 0	4 1 2 1 2 1	0 1 0 1 0	MP 21 34 18 28 34 19
Parrish LeDee Saunders Butler Waters Byrd Davis	* * *	6-8 8-12 4-8 3-9 5-13 0-3 0-4	5-6 1-3 1-4 0-3 2-5 0-3 0-4	0-2 10-15 0-0 2-2 3-3 1-2 0-0	R 6 10 5 4 3 3	F 4 1 3 4 0 2	TP 17 27 9 8 15 1 0 3 3	A 3 1 7 3 2 0	10 2 2 2 2 1 3	4 1 2 1 2 1 0	0 1 0 1 0	MP 21 34 18 28 34 19 14 12
Parrish LeDee Saunders Butler Waters Byrd Davis Pal	* * *	1te FG 6-8 8-12 4-8 3-9 5-13 0-3 0-4 1-3	5-6 1-3 1-4 0-3 2-5 0-3 0-4 0-2	0-2 10-15 0-0 2-2 3-3 1-2 0-0	R 6 10 5 4 3 3 0 1	F 4 1 3 4 0 2 2 3 1	TP 17 27 9 8 15 1 0 3	A 3 1 1 7 3 2 0 1	TO 1 2 2 2 1 3 3 1 0	4 1 2 1 2 1 0	0 1 0 1 0 1 0 2	MP 21 34 18 28 34 19 14 12 9
Parrish LeDee Saunders Butler Waters Byrd Davis Pal Heide	* * *	1te FG 6-8 8-12 4-8 3-9 5-13 0-3 0-4 1-3	5-6 1-3 1-4 0-3 2-5 0-3 0-4 0-2 0-0	0-2 10-15 0-0 2-2 3-3 1-2 0-0 1-1 1-2	R 6 10 5 4 3 3 0 1 5	F 4 1 3 4 0 2 3 1	TP 17 27 9 8 15 1 0 3 3	3 1 7 3 2 0	TO 1 2 2 2 1 3 3 1 0 2 2	4 1 2 1 2 1 0 0	0 1 0 1 0 1 0 2	MP 21 34 18 28 34 19 14 12
Parrish LeDee Saunders Butler Waters Byrd Davis Pal Heide Johnson Jr.	* * *	1te FG 6-8 8-12 4-8 3-9 5-13 0-3 0-4 1-3 1-1	5-6 1-3 1-4 0-3 2-5 0-3 0-4 0-2 0-0	0-2 10-15 0-0 2-2 3-3 1-2 0-0 1-1 1-2 0-1	R 6 10 5 4 3 3 0 1 5	F 4 1 3 4 0 2 3 1 1	TP 17 27 9 8 15 1 0 3 3 0	3 1 7 3 2 0 1	TO 1 2 2 2 1 3 3 1 0 2 2 0	4 1 2 1 2 1 0 0	0 1 0 1 0 1 0 2	MP 21 34 18 28 34 19 14 12 9
Parrish LeDee Saunders Butler Waters Byrd Davis Pal Heide Johnson Jr. Schwarz	* * *	5-13 0-3 0-4 1-3 0-0 0-0	5-6 1-3 1-4 0-3 2-5 0-3 0-4 0-2 0-0 0-0	0-2 10-15 0-0 2-2 3-3 1-2 0-0 1-1 1-2 0-1	R 6 10 5 4 3 3 0 1 5 2	F 4 1 3 4 0 2 3 1 1 1 2	TP 17 27 9 8 15 1 0 3 3 0	A 3 1 7 3 2 0 1 0 0	10 1 2 2 2 1 3 1 0 2 0	4 1 2 1 2 1 0 0 0	0 1 0 1 0 1 0 2 0 0	MP 21 34 18 28 34 19 14 12 9 7

Halftime: San Diego State 37, Cal State Fullerton 35. FG%: San Diego State 45.1, Cal State Fullerton 32.8. 3FG%: San Diego State 29.0, Cal State Fullerton 20.8. FT%: Cal State Fullerton 66.7, San Diego State 64.2. Officials: Bill Vinovich, Frank Harvey III, Janetta Graham. Technicals: Cooper, Cal State Fullerton.



GAME 2

Brigham Young 74 No. 17 San Diego State 65

Nov. 10, 2023 | Provo, Utah Marriott Center | Att.: 15,689

PROVO, Utah - Dallin Hall scored 16 of his 18 points in the second half to lead BYU to a 74-65 victory over No. 17 San Diego State on Friday night.

Jaxson Robinson, Richie Saunders and Fousseyni Traore each finished with 12 points for the Cougars and Traore grabbed a teamhigh eight rebounds as BYU earned just its fifth victory over an AP Top 25 opponent in coach Mark Pope's tenure.

Hall and Trevin Knell combined for three 3-pointers to fuel a 9-0 run that gave BYU a 57-50 lead with 5:30 left.

Micah Parrish cut the deficit to two on back-to-back baskets, but the Aztecs were unable to draw closer. Hall made a pair of free throws and followed with a pair of baskets to help boost BYU's lead to 66-57 with 2:34 remaining.

Hall, who is working his way back from a knee injury, played for 25 minutes.

Jaedon LeDee led San Diego State with 21 points and seven rebounds and Reese Waters chipped in 15 points.

Keeping BYU off the glass proved to be a chore for the Aztecs. The Cougars outrebounded San Diego State 42-32.

The Cougars missed 13 of their first 17 shots as they struggled to create a consistent rhythm against a stifling Aztec defense.

Once Robinson got going, however, San Diego State struggled to cool off the Cougars.

BYU took its first lead midway through the half, going up 17-15 on Robinson's 3-pointer that capped a 7-0 run. Robinson then made back-to-back baskets to fuel a 10-0 run that put the Cougars up 29-20.

The Aztecs went 5 1/2 minutes without making a basket late in the first half. They missed seven straight shots and committed four turnovers in that stretch.

BYU outscored San Diego 42-9 in bench points. Hall, Robinson, and Saunders — three of the Cougars' top four scorers — did not start. Hall and Robinson combined for six of BYU's 10 3-pointers.

The Aztecs were thin on bench depth because of injuries to rotation players Miles Byrd and Demarshay Johnson, Jr.

San Diego State: Prolonged scoring droughts and a lack of depth put the Aztecs in a tough position. San Diego State has some work to do to reach a similar level it enjoyed a season ago when it reached the national championship game.

San Diego State: Hosts Long Beach State on Tuesday.

San Diego	State	FG	3FG	FT	R	F	TP	A	TO	S	В	MP
Parrish	*	2-4	1-3	0-1	6	5	5	1	4	1	0	27
LeDee	*	9-16	0-3	3-5	7	- 1	21	1	3	1	1	32
Saunders	*	3-7	0-2	0-0	4	4	6	2	- 1	4	0	25
Butler	*	3-11	2-4	1-2	0	- 1	9	3	- 1	0	0	32
Waters	*	5-11	1-3	4-4	4	3	15	2	2	2	2	36
Heide		0-0	0-0	0-0	- 1	2	0	0	- 1	1	0	8
Pal		1-3	0-1	0-1	2	2	2	1	0	1	0	15
Trammell		3-6	1-2	0-0	-1	0	7	0	- 1	- 1	0	22
Davis		0-0	0-0	0-0	0	0	0	0	0	0	0	4
TEAM					7				0			
Totals	2	6-58	5-18	8-13	32	18	65	10	13	11	3	200
Brigham Y	oung	FG	3FG	FT	R	F	TP	A	TO.	S	В	MP
Waterman	*	0-3	0-1	0-0	5	5	0	1	1	0	0	18
Traore	*	5-9	0-0	2-2	8	1	12	4		_		- 00
Stewart	*						1.2	4	2	0	_1_	30
		1-4	1-3	0-0	2	2	3	0	3	0	0	30 15
Johnson	*	1-4 4-11	1-3 2-5									
	*			0-0	2	2	3	0	3	0	Ö	15 33
Johnson Knell Hall		4-11	2-5	0-0 0-2	2 7	2	3 10	0	3	0	0	15 33 30
Knell		4-11 2-7	2-5 1-4	0-0 0-2 2-3	2 7 4	2 2 2	3 10 7	2	3 2 0	0 0 2	0 0	15 33
Knell Hall		4-11 2-7 6-13	2-5 1-4 4-8	0-0 0-2 2-3 2-3	2 7 4 2	2 2 2 2	3 10 7 18	0 2 1 3	3 2 0 4	0 0 2	0 0 0 0	15 33 30 25
Knell Hall Khalifa		4-11 2-7 6-13 0-0	2-5 1-4 4-8 0-0	0-0 0-2 2-3 2-3 0-0	2 7 4 2 0	2 2 2 2 2	3 10 7 18 0	0 2 1 3 0	3 2 0 4 0	0 0 2 1 0	0 0 0 0	15 33 30 25 5 21
Knell Hall Khalifa Robinson		4-11 2-7 6-13 0-0 5-10	2-5 1-4 4-8 0-0 2-5	0-0 0-2 2-3 2-3 0-0 0-0	2 7 4 2 0 4	2 2 2 2 2 2	3 10 7 18 0	0 2 1 3 0	3 2 0 4 0	0 0 2 1 0	0 0 0 0 0	15 33 30 25 5
Knell Hall Khalifa Robinson Saunders		4-11 2-7 6-13 0-0 5-10 3-4	2-5 1-4 4-8 0-0 2-5 0-1	0-0 0-2 2-3 2-3 0-0 0-0 6-6	2 7 4 2 0 4 3	2 2 2 2 2 2 1	3 10 7 18 0 12 12	0 2 1 3 0	3 2 0 4 0	0 0 2 1 0	0 0 0 0 0	15 33 30 25 5 21 22

Halftime: Brigham Young 33, San Diego State 28. FG%: San Diego State 44.8, Brigham Young 42.6. 3FG%: Brigham Young 37.0, San Diego State 27.8. FT%: Brigham Young 75.0, San Diego State 61.5. Officials: Kipp Kissinger, Keith Kimble, Brooks Wells. Technicals: None.



GAME 3 San Diego State 88

Long Beach State 76

Nov. 14, 2023 | San Diego, Calif.
Vieias Arena | Att.: 12.414

SAN DIEGO - Senior forward Jaedon LeDee matched his career-high with 27 points to lead the San Diego State Aztecs in an 88-76 win over Long Beach State on Tuesday evening at Steve Fisher Court at Viejas Arena.

LeDee also contributed 11 rebounds and three steals for the Aztecs who improve to 2-1 on the year. Reese Waters scored 15 points for the third time in as many games while shooting 5-of-10, including 3-of-6 from beyond the arc. Lamont Butler had 14 points and shot 5-for-10 (2-of- 6 from 3-point range) and 2-of 3-from the free throw line. Micah Parrish added 13 points also on 5-of-10 from the floor and Elijah Saunders set a career-best with 11 points and pulled down six rebounds. Each of the aforementioned five players started the game and the contest marked the first time all five SDSU starters reached double digits in the scoring column since Feb. 16, 2020, when the Aztecs won 72-55 at Boise State.

SDSU won its 36th straight game against a current Big West school. In addition, SDSU defeated Long Beach State for the 16th time in the last 17 meeting between these programs, regardless of location, and for the eighth straight time.

San Diego State got the first bucket of the contest, a LeDee layup just 16 second in, and never trailed in the game for the second time in three games this season. SDSU used a 10-0 run over 2:08 of the first half to turn a 15-12 lead into a 25-12 advantage with 10:36 to play before intermission and took a 47-39 lead into the break.

The Beach (1-2) which were led in scoring by Marcus Tsohonis, who finished with 17 points, cut the lead to three twice early in the second half. But the Aztecs put together a 12-2 run midway through the half to go up 78-63 and never looked back in the 12 point victory.

San Diego State returns to action on Friday, when it plays Saint Mary's College in it's opening game at the Continental Tire Main Event in Las Vegas.

L. Traore	*	3-6	0-0	0-0	4	5	6	0	_1_	0	0	21
A. Traore	*	4-4	0-0	6-9	6	4	14	8	3	1	2	30
Tsohonis	*	7-17	3-7	0-0	5	4	17	0	3	1	0	33
Silva	*	0-1	0-0	2-3	- 1	1	2	2	- 1	2	0	20
Jones	*	3-6	2-5	2-3	- 1	5	10	0	2	2	2	16
Stroud		1-1	1-1	0-0	2	3	2	0	3	_1_	0	21
Thompson		3-7	0-3	0-0	0	1	6	0	3	3	0	24
George		5-10	0-0	5-5	3	1	15	0	1	1	0	29
Lewis		1-1	1-1	0-0	0	1	3	0	- 1	- 1	0	7
TEAM					2				0			
Totals		27-54	7-17	15-20	24	25	76	10	18	12	4	200
San Dieao	Sto	ıte FG	3FG	FT	R	F	TP	Δ	TO	S	B	MP
San Diego Parrish	Sto *		3FG 1-4	FT 2-4	<u>R</u>	F	13	A	TO	S	B	<u>MP</u> 36
<mark>San Diego</mark> Parrish LeDee	Sto	5-10 8-12	3FG 1-4 1-1	FT 2-4 10-10	R 5	1 3	13 27	2 2	TO 0 4	2 3		MP 36 34
Parrish	*	5-10	1-4	2-4	5	1	13	2	0	2	2	36
Parrish LeDee	*	5-10 8-12	1-4 1-1	2-4 10-10	5	1	13 27	2	0	2	2	36 34
Parrish LeDee Saunders	*	5-10 8-12 2-7	1-4 1-1 1-4	2-4 10-10 6-6	5 11 6	3	13 27 11	2 2	0 4 1	3	2	36 34 25
Parrish LeDee Saunders Butler	* * *	5-10 8-12 2-7 5-10	1-4 1-1 1-4 2-6	2-4 10-10 6-6 2-3	5 11 6 2	3 3 2	13 27 11 14	2 2	0 4 1	2 3 0	2 0 0	36 34 25 34
Parrish LeDee Saunders Butler Waters	* * *	5-10 8-12 2-7 5-10 5-10	1-4 1-1 1-4 2-6 3-6	2-4 10-10 6-6 2-3 2-2	5 11 6 2	1 3 3 2 4	13 27 11 14 15	2 2 0 4	0 4 1 3	2 3 0 1	2 0 0 1	36 34 25 34 22
Parrish LeDee Saunders Butler Waters Trammell	* * *	5-10 8-12 2-7 5-10 5-10 1-3	1-4 1-1 1-4 2-6 3-6 1-2	2-4 10-10 6-6 2-3 2-2 1-4	5 11 6 2 2	1 3 3 2 4 2	13 27 11 14 15 4	2 2 0 4 1 6	0 4 1 3 1 3	2 3 0 1 0 2	2 0 0 1 0	36 34 25 34 22 22 24
Parrish LeDee Saunders Butler Waters Trammell Pal	* * *	5-10 8-12 2-7 5-10 5-10 1-3	1-4 1-1 1-4 2-6 3-6 1-2 0-0	2-4 10-10 6-6 2-3 2-2 1-4 0-0	5 11 6 2 2 2 2	1 3 3 2 4 2	13 27 11 14 15 4	2 2 0 4 1 6 3	0 4 1 3 1 3	2 3 0 1 0 2	2 0 0 1 0 0	36 34 25 34 22 24 10
Parrish LeDee Saunders Butler Waters Trammell Pal Heide	* * *	5-10 8-12 2-7 5-10 5-10 1-3 1-1	1-4 1-1 1-4 2-6 3-6 1-2 0-0	2-4 10-10 6-6 2-3 2-2 1-4 0-0 0-1	5 11 6 2 2 2 2 2	1 3 3 2 4 2 3	13 27 11 14 15 4 2	2 2 0 4 1 6 3	0 4 1 3 1 3	2 3 0 1 0 2 0 3	2 0 0 1 0 0 0	36 34 25 34 22 24 10

FT R

F TP

A TO S

Long Beach State FG 3FG

Halftime: San Diego State 47, Long Beach State 35. FG%: Long Beach State 50.0, San Diego State 48.3. 3FG%: Long Beach State 41.2, San Diego State 37.5. FT%: San Diego State 76.7, Long Beach State 75.0. Officials: Eric Curry, Robert Lehigh, De Selle Dean. Technicals: None.



San Diego State 79 Saint Mary's 54

Nov. 17, 2023 | Las Vegas, Nev. T-Mobile Arena | Att.: 2.307

LAS VEGAS - Jaedon LeDee scored 25 points as San Diego State beat Saint Mary's 79-54 in the Main Event at T-Mobile Arena on Friday night.

LeDee added eight rebounds for the Aztecs (3-1). Reese Waters shot 7 for 9, including 3 for 4 from beyond the arc to add 19 points. Micah Parrish shot 2 for 7 (1 for 3 from 3-point range) and 6 of 7 from the free throw line to finish with 11 points.

Mitchell Saxen led the Gaels (2-2) in scoring, finishing with 16 points, eight rebounds and two blocks. Joshua Jefferson added 12 points and four assists. Aidan Mahaney also had eight points.



GAME 5

San Diego State 100 Washington 97 (OT)

Nov. 19, 2023 | Las Vegas, Nev. T-Mobile Arena | Att.: 2,064

LAS VEGAS - Jaedon LeDee scored a career-high 34 points - 10 after regulation - and grabbed 17 rebounds to help San Diego State beat Washington 100-97 in overtime Sunday night and win the Continental Tire Main Event championship.

Elijah Saunders made 3 of 3 from 3-point range and scored 16 points for San Diego State (4-1). Micah Parrish added 15 points and Reese Waters 13

Keion Brooks Jr. scored eight of his 22 points in overtime, Sahvir Wheeler finished with 19 points and six assists, and Moses Wood added 18 points for Washington (3-2). Paul Mulcahy had 11 points and tied his career-high with 13 of the Huskies' 27 assists - their most since recording 30 against California on February 10, 2011.

LeDee made two free throws with 1:17 to play and hit layup with 36 seconds left gave the Aztecs the lead for good at 98-97. Waters made two free throws to cap the scoring with 9 seconds left and Moses Wood missed a potential tying 3-point shot as time expired.

Wheeler made a layup with 50 seconds left in regulation, Mulcahy also made a layup and Wheeler followed with a third that trimmed Washington's deficit to 85-84 with 7 seconds left. After a tie-up on the inbounds, Washington gained possession, threw the ball in to Mulcahy, who drove into the lane and drew a foul on a fadeaway with 1.0 seconds left. The grad transfer from Rutgers missed the first of two free throws but made the second to force overtime.

San Diego State plays California at the SoCal Showcase on Saturday and Washington is off until the Huskies play host to UC San Diego on Nov. 28.



GAME 6 San Diego State 76 California 67 (OT)

Nov. 25, 2023 | San Juan Capistano, Calif. The Pavilion | Att.: 2.293

SAN JUAN CAPISTRANO, Calif. - Jaedon Ledee knocked down a pair of jumpers and Reese Waters was 4-for-4 from the line in overtime and San Diego State hit 9-of-10 free-throw attempts in overtime as the Aztecs beat California 76-67 in the SoCal Showcase Saturday in San Juan Capistrano.

San Diego State is now 8-6 all-time against the Golden Bears and 3-0 in games played on a neutral court this season. The Aztecs (5-1) entered the game after winning the 2023 Continental Main Event tournament while Cal (2-5) lost both of its games at the SoCal Classic tournament.

Ledee hit two free throws with 6:15 left to take a 63-54 lead but did not score again in regulation. Rodney Brown Jr. hit back-to-back 3-pointers and Fardaws Aimaq hit 3 of 4 from the line to tie the game with 1:42 left and force overtime.

Waters hit 6 of 11 from the field, including 2 of 3 from long range, and was 10-for-10 from the line to lead the Aztecs with 24 points. Ledee added 19 points, going 7 of 10 from the line. The Aztecs collectively were 31 of 37 from the line (83.8%).

Jaylon Tyson hit 9 of 21 from the field, including 2 of 10 from distance, to lead the Golden Bears with 23 points before fouling out of the game. Aimaq had a double-double, scoring 14 points and grabbing 18 rebounds.

San Diego State plays host to Point Loma Nazarene Monday. Cal will look to snap a four-game losing streak when it plays host to Santa Clara December 2.

Saint Mary	,/e	FG	3FG	FT	R	F	TP	Α	TO	s	В	MP
Jefferson	*	5-11	0-4	2-2	5	3	12	4	3	1	1	23
Saxen	*	7-13	0-0	2-5	8	3	16	Ö	0	i	2	30
Marciulionis	*	0-5	0-3	0-0	2	1	0	0	1	0	0	17
Mahanev	*	3-12	2-5	0-1	1	3	8	1	0	0	0	37
Ducas	*	2-7	2-5	1-2	4	2	7	1	0	0	0	26
Wessels		0-1	0-0	0-0	0	2	0	0	1	0	0	8
Forbes		0-1	0-0	0-2	3	1	0	0	1	0	0	10
Barrett		2-4	1-2	0-0	4	1	5	0	0	0	0	21
Howell		0-4	0-3	1-2	0	1	1	2	1	0	0	14
Ross		1-1	0-0	0-0	2	0	2	1	1	1	0	9
Bennett		0-1	0-1	0-0	0	0	0	1	0	0	0	3
Hawke		1-1	1-1	0-0	0	0	3	0	0	0	0	1
TEAM					4				2			
Totals		21-61	6-24	6-14	33	17	54	10	10	3	3	200
San Diego	Sto	ate FG	3FG	FT	R	F	TP	A	TO	s	В	MP
San Diego Parrish	Sto	ate FG 2-7	3FG	FT 6-7	R	F	TP	A	TO	S	B	MP 31
Parrish	*	2-7	1-3	6-7	5	1	11	4	1	1	1	31
Parrish LeDee	*	2-7 10-17	1-3 1-2	6-7 4-5	5 8	1 2	11 25	4 2	1	1 2	1	31 36
Parrish LeDee Saunders	*	2-7 10-17 2-3	1-3 1-2 0-1	6-7 4-5 0-0	5 8 5 3 4	2	11 25 4	4 2 0	1 2	2	0	31 36 24
Parrish LeDee Saunders Butler Waters Trammell	* * *	2-7 10-17 2-3 3-8 7-9 1-4	1-3 1-2 0-1 0-0	6-7 4-5 0-0 2-5	5 8 5 3 4 2	1 2 3 2 1	11 25 4 8 4 4	4 2 0 3	1 2 1 0 0	1 2 0 0 0	1 0 4 0	31 36 24 23 32 19
Parrish LeDee Saunders Butler Waters	* * *	2-7 10-17 2-3 3-8 7-9	1-3 1-2 0-1 0-0 3-4	6-7 4-5 0-0 2-5 2-2	5 8 5 3 4	1 2 3 2	11 25 4 8 4	4 2 0 3 4	1 1 2 1 0	1 2 0 0	1 0 4 0	31 36 24 23 32
Parrish LeDee Saunders Butler Waters Trammell	* * *	2-7 10-17 2-3 3-8 7-9 1-4 2-2 1-3	1-3 1-2 0-1 0-0 3-4 1-2 0-0	6-7 4-5 0-0 2-5 2-2 1-3 0-1 0-0	5 8 5 3 4 2 4 2	1 2 3 2 1 1 2 0	11 25 4 8 4 4 4 2	4 2 0 3 4 4 0	1 2 1 0 0 0	1 2 0 0 0 0 0	0 4 0 0 0	31 36 24 23 32 19 16 4
Parrish LeDee Saunders Butler Waters Trammell Heide	* * *	2-7 10-17 2-3 3-8 7-9 1-4 2-2 1-3 1-3	1-3 1-2 0-1 0-0 3-4 1-2 0-0	6-7 4-5 0-0 2-5 2-2 1-3 0-1	5 8 5 3 4 2 4 2 2	1 2 3 2 1 1 2 0 2	11 25 4 8 4 4 4 2	4 2 0 3 4 4 0 0	1 2 1 0 0 0	1 2 0 0 0 0 0 0	1 0 4 0 0 0 1	31 36 24 23 32 19 16 4
Parrish LeDee Saunders Butler Waters Trammell Heide Pal	* * *	2-7 10-17 2-3 3-8 7-9 1-4 2-2 1-3	1-3 1-2 0-1 0-0 3-4 1-2 0-0	6-7 4-5 0-0 2-5 2-2 1-3 0-1 0-0	5 8 5 3 4 2 4 2	1 2 3 2 1 1 2 0	11 25 4 8 4 4 4 2	4 2 0 3 4 4 0	1 2 1 0 0 0	1 2 0 0 0 0 0	0 4 0 0 0	31 36 24 23 32 19 16 4 11
Parrish LeDee Saunders Butler Waters Trammell Heide Pal Byrd	* * *	2-7 10-17 2-3 3-8 7-9 1-4 2-2 1-3 1-3 0-0	1-3 1-2 0-1 0-0 3-4 1-2 0-0 0-0	6-7 4-5 0-0 2-5 2-2 1-3 0-1 0-0 0-0	5 8 5 3 4 2 4 2 2 2 0	1 2 3 2 1 1 2 0 2 0	11 25 4 8 4 4 4 2 2 0	4 2 0 3 4 4 0 0 0 0	1 2 1 0 0 0 0 0	1 2 0 0 0 0 0 0 0	1 0 4 0 0 0 1 0	31 36 24 23 32 19 16 4 11
Parrish LeDee Saunders Butler Waters Trammell Heide Pal Byrd Alger	* * *	2-7 10-17 2-3 3-8 7-9 1-4 2-2 1-3 1-3 0-0	1-3 1-2 0-1 0-0 3-4 1-2 0-0 0-0 0-2	6-7 4-5 0-0 2-5 2-2 1-3 0-1 0-0 0-0	5 8 5 3 4 2 4 2 2 0 0	1 2 3 2 1 1 2 0 2	11 25 4 8 4 4 4 2 2	4 2 0 3 4 4 0 0 0	1 2 1 0 0 0 0 0	1 2 0 0 0 0 0 0	1 0 4 0 0 0 1 0	31 36 24 23 32 19 16 4 11
Parrish LeDee Saunders Butler Waters Trammell Heide Pal Byrd Alger Lawin	* * *	2-7 10-17 2-3 3-8 7-9 1-4 2-2 1-3 1-3 0-0	1-3 1-2 0-1 0-0 3-4 1-2 0-0 0-0 0-2 0-0	6-7 4-5 0-0 2-5 2-2 1-3 0-1 0-0 0-0	5 8 5 3 4 2 4 2 2 2 0	1 2 3 2 1 1 2 0 2 0	11 25 4 8 4 4 4 2 2 0	4 2 0 3 4 4 0 0 0 0	1 2 1 0 0 0 0 0	1 2 0 0 0 0 0 0 0	1 0 4 0 0 0 1 0	31 36 24 23 32 19 16 4 11

Halftime: San Diego State 34, Saint Mary's 33. FG%: San Diego State 51.8, Saint Mary's 34.4. 3FG%: San Diego State 42.9, Saint Mary's 25.0. FT%: San Diego State 65.2, Saint Mary's 42.9. Officials: Tony Padilla, Ray Natili, Michael Irving. Technicals: Heide, San Diego State; Waters, San Dieno State.

Washington	n	FG	3FG	FT	R	F	TP	A	TO	S	В	MP
Brooks Jr.	*	9-15	1-4	3-3	6	2	22	3	4	0	0	41
Wood	*	7-15	4-11	0-0	4	4	18	- 1	2	0	0	36
Kepnana	*	4-6	0-0	2-2	8	5	10	0	1	0	0	23
Wheeler	*	8-13	2-5	1-1	2	3	19	6	4	4	0	42
Mulcahy	*	3-9	0-0	5-8	4	3	- 11	13	- 1	3	1	39
Johnson		3-8	0-3	3-3	- 1	2	9	4	0	0	- 1	19
Meah		2-2	0-0	4-4	4	5	8	0	1	0	0	14
Holland		0-0	0-0	0-0	0	1	0	0	0	0	0	4
Breidenbach	1	0-0	0-0	0-0	2	2	0	0	0	0	0	7
TEAM					4				0			
Totals		36-68	7-23	18-21	35	27	97	27	13	7	2	225
C D:	۲.	FC	250		ь		TD		τ0		ь	MD
San Diego	Sto		3FG	FT	R	F	TP	A	TO	S	B	<u>MP</u>
Parrish	*	4-7	2-4	5-5	1	3	15	3	2	2	0	37
Parrish LeDee	*	4-7 10-20	2-4 0-1	5-5 14-18	1 17	3	15 34	3	2	2	0	37 41
Parrish LeDee Saunders	*	4-7 10-20 4-8	2-4 0-1 3-3	5-5 14-18 5-6	1 17 8	3 3 2	15 34 16	3 3 1	2	1	0	37 41 35
Parrish LeDee Saunders Butler	* * *	4-7 10-20 4-8 3-7	2-4 0-1 3-3 1-3	5-5 14-18 5-6 0-3	1 17 8 3	3 3 2 3	15 34 16 7	3 3 1 4	2 2 1	2 1 1 5	0 1 1	37 41 35 32
Parrish LeDee Saunders Butler Waters	*	4-7 10-20 4-8 3-7 3-11	2-4 0-1 3-3 1-3 1-5	5-5 14-18 5-6 0-3 6-6	1 17 8 3 0	3 3 2 3 3	15 34 16 7 13	3 3 1 4 2	2 2 1 1 0	2 1 1 5 0	0 1 1 1	37 41 35 32 37
Parrish LeDee Saunders Butler Waters Pal	* * *	4-7 10-20 4-8 3-7 3-11 2-5	2-4 0-1 3-3 1-3 1-5 0-0	5-5 14-18 5-6 0-3 6-6 1-2	1 17 8 3 0	3 3 2 3 3	15 34 16 7 13 5	3 3 1 4 2 1	2 2 1 1 0	2 1 1 5 0	0 1 1 1 1 0	37 41 35 32 37 8
Parrish LeDee Saunders Butler Waters	* * *	4-7 10-20 4-8 3-7 3-11	2-4 0-1 3-3 1-3 1-5	5-5 14-18 5-6 0-3 6-6	1 17 8 3 0	3 3 2 3 3	15 34 16 7 13	3 3 1 4 2	2 2 1 1 0	2 1 1 5 0	0 1 1 1	37 41 35 32 37
Parrish LeDee Saunders Butler Waters Pal	* * *	4-7 10-20 4-8 3-7 3-11 2-5	2-4 0-1 3-3 1-3 1-5 0-0	5-5 14-18 5-6 0-3 6-6 1-2	1 17 8 3 0	3 3 2 3 3	15 34 16 7 13 5	3 3 1 4 2 1	2 2 1 1 0	2 1 1 5 0	0 1 1 1 1 0	37 41 35 32 37 8
Parrish LeDee Saunders Butler Waters Pal Trammell	* * *	4-7 10-20 4-8 3-7 3-11 2-5 1-5	2-4 0-1 3-3 1-3 1-5 0-0 1-4	5-5 14-18 5-6 0-3 6-6 1-2 0-0	1 17 8 3 0 1 3	3 3 2 3 3 1	15 34 16 7 13 5	3 3 1 4 2 1 4	2 2 1 1 0 0	2 1 1 5 0 0	0 1 1 1 1 0	37 41 35 32 37 8 20
Parrish LeDee Saunders Butler Waters Pal Trammell Byrd	* * *	4-7 10-20 4-8 3-7 3-11 2-5 1-5 2-3	2-4 0-1 3-3 1-3 1-5 0-0 1-4 1-2	5-5 14-18 5-6 0-3 6-6 1-2 0-0 0-1	1 17 8 3 0 1 3 2	3 3 2 3 3 1 1 2	15 34 16 7 13 5 3	3 3 1 4 2 1 4	2 2 1 1 0 0 0	2 1 1 5 0 0 0	0 1 1 1 1 0 0	37 41 35 32 37 8 20 9

Halftime: San Diego State 43, Washington 40. FG%: Washington 52.9, San Diego State 43.5.
3FG%: San Diego State 40.9, Washington 30.4. FT%: Washington 85.7, San Diego State 75.6.
Officials: Tony Padilla, Ray Natili, Michael Irving. Technicals: None.

California		FG	3FG	FT	R	F_	TP	A	TO	S	В	MP
Bowser	*	0-2	0-2	0-0	6	1	0	0	0	0	0	17
Newell	*	4-12	2-7	1-2	8	3	- 11	0	4	1	0	34
Aimag	*	4-11	1-1	5-9	18	3	14	1	1	0	1	39
Cone	*	2-14	1-9	3-3	6	2	8	5	2	1	0	42
Tyson	*	9-21	2-10	3-4	5	5	23	1	4	0	0	41
Brown Jr.		3-4	3-3	0-0	3	2	9	0	1	1	0	25
Larson		1-4	0-2	0-0	3	4	2	0	0	0	0	- 11
Pavlovic		0-0	0-0	0-0	0	1	0	0	0	0	0	1
Okafor		0-0	0-0	0-0	0	2	0	0	0	0	0	6
Robinson		0-4	0-4	0-0	2	2	0	0	0	0	0	9
TEAM					1				2			
Totals		23-72	9-38	12-18	52	26	67	7	14	3	1	225
San Diego	Sto	ate FG	3FG	FT	R	F	TP	Α	TO	S	В	MP
Parrish	*	3-9	1-1	1-3	3	3	8	1	0	2	0	34
LeDee	*	6-13	0-2	7-10	7	3	19	2	0	1	- 1	42
Saunders	*	2-6	1-3	2-2	5	4	7	2	0	0	0	30
Butler	*	0-5	0-1	1-2	4	3	- 1	- 1	0	1	0	18
Waters	*	6-11	2-3	10-10	7	0	24	0	1	2	0	40

Halftime: San Diego State 39, California 34. FG%: San Diego State 35.1, California 31.9. 3FG%: San Diego State 26.3, California 23.7. FT%: San Diego State 83.8, California 66.7. Officials: Michael Littlewood, Deron White, Larry Spaulding. Technicals: California Coach 2nd 9:24.

38 15

0-0

1-1 0-0

20-57 5-19 31-37

<u>Trammel</u> Byrd Pal Heide

TEAM



San Diego State 71 Point Loma Nazarene 51

Nov. 27, 2023 | San Diego, Calif. Viejas Arena | Att.: 12,240

SAN DIEGO - Three Aztecs scored in double figures led by senior forward Jaedon LeDee's 15 points, 13 rebound double double, his fourth in seven games this season, as San Diego State beat Point Loma Nazarene 71-51 on Monday evening at Steve Fisher Court at Viejas Arena.

"That was a good game for us" Aztec head men's basketball coach Brian Dutcher said. "Point Loma is a ranked Division II program. They played us without their best player tonight. They stretch the floor, they shoot threes, and they provide a whole different challenge than we have faced this year. We've played teams where we're not even guarding certain players because they can't shoot, and we're trying to over-help, and this is a game where you really can't help off anybody because they shoot the ball so well. They do a good job spreading the floor, they run a good offense, and they have a good team. We played a pretty good first half, even though we got down, we had 15 baskets, and 13 of them assisted. We shot 51% from the field, made a lot of threes, and we played good offensive basketball."

Junior wing Reese Waters shot 4-of-9 from the floor, including 3-of-6 from 3-point range, and was 3-of-3 from the free throw line for 14 points and added four rebounds, two assists and a steal. Lamont Butler, a senior guard, had 10 points shooting 4-of-9 from the field with three rebounds, three assists and a steal. Senior guard Darrion Trammell finished with game-highs of five assists and three steals while totaling eight points.

Point Loma Nazarene hit two early 3-pointers to forge a 6-2 lead, but the Aztecs (6-1) responded with a 14-0 run over the next 3:38 of game time to turn that four-point deficit into a 16-6 advantage and never looked back. SDSU led by 15 at the half on its way to a 20-point victory.

San Diego State shot 45.6 percent for the game (26-of-57) while limiting the Sea Lions (4-3) to just 29.3 percent (17-of-58). It is SDSU's 15th straight win when holding its opponent to under 35 percent and the team improved to 50-2 in Brian Dutcher era when holding its opponent to less than 35 percent.

Luke Smith led the way for the Sea Lions with 19 points. Zack

Paulsen	ac	ided 13	3 poir	ıts, six	rebo	ound	s and	two	steals	i.		
Pt Loma No	ıza	rene FG	3FG	FT	R	F	TP	Α	TO	S	В	MP
Smith	*	6-11	5-7	2-2	4	2	19	0	1	0	0	34
Brown	*	2-6	0-1	0-1	4	4	4	3	2	1	_1_	24
T. Paulsen	*	2-8	1-5	0-0	_1_	2	5	_1_	_1_	0	2	30
Barnes	*	0-12	0-8	2-2	1	1	2	4	3	0	0	29
Z. Paulsen	*	5-11	3-8	0-0	6	4	13	_1_	2	2	0	36
Davis		0-0	0-0	0-0	2	0	0	0	0	0	0	7
<u>Matingou</u>		0-7	0-3	2-2	2	3	2	2	3	_1_	0	19
Dhal		2-2	0-0	2-2	4	0	6	0	0	2	0	15
Carlson		0-1	0-1	0-0	0	0	0	0	0	0	0	3 3
<u>Watkins</u>		0-0	0-0	0-0	0	0	0	0	0	0	0	3
TEAM					7				0			
Totals		17-58	9-33	8-9	31	17	51	11	12	6	3	200
C D:	٠.		250	FT		F	TP		τ0		В	
San Diego Parrish	*	ate FG 2-6	3FG 1-3	0-0	R 5	<u>r_</u>	<u> 1P</u>	A 4	<u>TO</u>	S 0	B 0	MP 25
LeDee	*	<u>Z-6</u> 5-8	1-3	4-5	13	2	15	0	4	1	1	29
Saunders	*	2-6	0-2	0-0	4	0	4	2	0	0	0	22
Saunaers Butler	*	4-9	1-4	1-3	3	U_	10	3	2	1	0	28
Waters	*	4-9	3-6	3-3	<u>3</u> 4	2	14	2	3	-	0	23
Pal		3-4	0-0	0-0	3	1	6	1		0	0	14
Trammell		3-8	1-3	1-1	3	0	8	5	i	3	0	25
Byrd		1-3	1-3	0-0	1	1	3	0	0	0	0	7
Heide		2-2	0-0	0-0			4	0	1	0	2	9
Davis		0-2	0-2	2-2	0	2	2	0	i	2	0	
Johnson Jr.		0-2	0-0	0-2	ì	0	0	0	0	0	0	
Alger		0-0	0-0	0-0	Ö	0	0	0	0	0	0	2
Lawin		0-0	0-0	0-0	0	0	0	0	0	0	0	2
Lopez		0-0	0-0	0-0	0	0	0	0	0	0	0	2
TEAM		- 00	- 0 0	- 00	7				0			
Totals		26-57	8-25	11-16	45	15	71	17	14	8	3	200

Halftime: San Diego State 41, Point Loma Nazarene 26. FG%: San Diego State 45.6, Point Loma Nazarene 29.3. 3FG%: San Diego State 32.0, Point Loma Nazarene 27.3. FT%: Point Loma Nazarene 88.9, San Diego State 68.8. Officials: Bill Vinovich, Tommy Nunez, Frank Harvey III. Tachnizals: Nane



GAME 8

San Diego State 63 UC San Diego 62

Dec. 1, 2023 | La Jolla, Calif. LionTree Arena | Att.: 4,000

LA JOLLA, Calif. - Four Aztecs reached double figures highlighted by double-doubles from Micah Parrish and Jaedon LeDee as San Diego State beat UC San Diego at the buzzer 63-62 on Friday night in LionTree Arena in La Jolla, California.

LeDee had a layup with 38 seconds left to play to pull the Aztecs (7-1) within 62-61. Bryce Pope missed a 3-pointer with 10 seconds to go and LeDee grabbed the rebound. Lamont Butler misfired from beyond the arc at the other end with two seconds remaining, but LeDee was there to grab the miss and score the winning basket.

Parrish topped San Diego State with 15 points and 10 rebounds. LeDee and Elijah Saunders scored 13 apiece with LeDee adding 10 boards. Butler scored 10 with five assists.

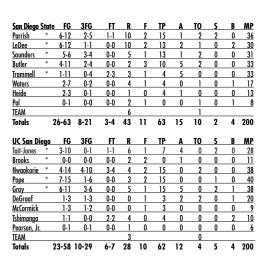
Francis Nwaokorie, Hayden Gray and Pope all finished with 15 points for the Tritons (4-4). Gray added five assists.

Prior to LeDee's game winner, San Diego State only led for 28 seconds at the beginning of the second half. With 7:36 remaining in the game, the Aztecs trailed 57-43 following a 10-0 Triton run. The Aztecs did not lose faith, going on a 13-0 run to bring the score to 57-56 with just over two minutes to go.

"We've got to weather the storm." Parrish said on the team's attitude when they trailed by 14. "We knew they were going to come in here and play hard. They had a great environment tonight. They have a great team. We knew we had to come in and step it up. We knew that we had to get stops and rely on defense getting stops and getting stops. We got three stops in a row at the end of the game. We knew we were going to go down and score. We just needed to get stops."

The Scarlet and Black outshot UC San Diego 41.3 percent (26-of-63) to 39.7 percent (23-of-58) from the field and 38.1 percent (8-of-21) to 34.5 percent (10-of-29) from beyond the arc. The biggest Aztec advantage came in rebounds, where SDSU led by a 43-28 margin overall and 14-5 on the offensive glass.

San Diego State faces a tough road test in its next matchup, when it travels to Phoenix to face the Grand Canyon Antelopes at 7 p.m. MT on Tuesday night. The game will be broadcast by ESPNU on television and San Diego Sports 760 on radio.



Halftime: UC San Diego 31, San Diego State 30. FG%: San Diego State 41.3, UC San Diego 39.7.
3FG%: San Diego State 38.1, UC San Diego 34.5. FT%: UC San Diego 85.7, San Diego State
75.0. Officials: Randy McCall. Mike Reed. Michael Kashirsky. Technicals: None.



GAME 9

Grand Canyon 79 No. 25 San Diego State 73

Dec. 5, 2023 | Phoenix, Ariz. GCU Arena | Att.: 7,282

PHOENIX - Jadeon LeDee recorded his sixth double double in nine games, 24 points and 10 rebounds and Micah Parrish passed the 1,000-point milestone for his career, but No. 25 San Diego State fell to Grand Canyon at GCU Arena 79-73 on Tuesday night.

"We didn't make enough plays to win a game like this," Aztecs coach Brian Dutcher said. "We played well in the second half. We shot 48% and scored one more basket than them. They beat us at the foul line. We both made eight threes. Rebounding was a little difference, but we had 13 offensive and they had 10. The difference was that they scored on theirs and we didn't score on ours."

Joining LeDee in double figure scoring were Reese Waters and Darrion Trammell, each with 11 points, and the aforementioned Parrish who finished the game the 10 points.

The game started as a defensive struggle and turned into an offensive outburst to start the second half.

The Antelopes (7-1) got hot and didn't stop until late, using a 17-4 run to take a 13-point lead with 4 1/2 minutes left. Grand Canyon kept the Aztecs at bay from there despite not hitting a field goal over the final 4:27 to win its first game in 10 tries against ranked opponents.

Tyon Grant-Foster added 18 points for the Antelopes, off to their best start since joining Division I in 2013-14.

The Aztecs made shots early in the second half but faded during a key stretch, going more than four minutes without a field goal while the Antelopes revved up the crowd even more.

San Diego State has been one of the nation's best defensive teams, a hard-nosed identity that took the Aztecs to last season's national championship.

Grand Canyon collapsed in the lane to force difficult shots and the Aztecs missed several open 3s. San Diego State missed 13 of its first 16 shots and went scoreless over the final 2:54 of the first half.

McGlothian scored the final four points of a closing 9-0 run that put Grand Canyon up 35-28.

The teams switched gears to start the second half, trading baskets and leads until GCU went on an 17-4 run to go up 69-56.

Totals		24-50	8-25	23-31	40	21	79	13	13	6	5	200
TEAM					_1_				1			
Wur		0-0	0-0	0-0	0	1	0	0	0	0	0	3
Shaw		0-1	0-1	1-2	_1_	3	1_	0	0	0	0	12
Baker		0-0	0-0	0-0	_1	1	0	0	1	0	0	9
Curry		1-2	0-0	0-2	3	2	2	0	1	1	0	13
Moore	*	6-12	3-7	0-0	5	4	15	3	1	1	1	30
Grant-Foster	*	5-15	2-8	6-9	5	1	18	5	3	2	2	36
Harrison	*	6-11	2-6	9-10	8	3	23	1	3	1	0	34
McGlothan	*	4-7	1-3	6-6	13	3	15	2	3	1	_1	37
Brennan	*	2-2	0-0	1-2	3	3	5	2	0	0	1	27
Grand Can	100		3FG	FT	R	F	TP	A	TO	s	В	MP
Totals		25-62	8-25	15-24	32	22	73	10	6	10	1	200
TEAM		- ' '		- 0 0	3				0			
Heide		1-1	0-0	0-0	1	0	2	0	0	0	0	7
Byrd		1-4	0-2	0-0	3	2	2	0	1	2	0	9
Pal		1-1	0-0	0-0		3	- 11	i	0	Ö	1	11
Trammell		3-7	1-4	4-4	1	1	11	1	- 2	1	0	20
Johnson Jr.		0-1	0-0	0-0	2	0	- 11	0	0	<u> </u>	0	3
Waters	*	2-9	1-4	6-6	4	2	11	1	0	<u> </u>	0	34
<u>Saunaers</u> Butler	*	3-6	0-2	0-0	1	<u>5</u>	6	6	U1	1	0	23 27
<u>LeDee</u> Saunders	*	<u>9-10</u> 2-7	1-3	4-6 0-0	2	3	<u>24</u> 5	0	0	0	0	35
I-D	*	9-16	2-3	A .	10	2	24	0	2	1	0	25

Halftime: Grand Canyon 35, San Diego State 28. FG%: Grand Canyon 48.0, San Diego State 40.3. 3FG%: San Diego State 32.0, Grand Canyon 32.0. FT%: Grand Canyon 74.2, San Diego State 62.5. Officials: Michael Irving, Brook: Wells, Mike Littlewood. Technicals: None.



GAME 10 San Diego State 63 UC Irvine 62

Dec. 9, 2023 | San Diego, Calif. Viejas Arena | Att.: 12,414



Darrion Trammell missed a 3-pointer, Jay Pal rebounded and fed Parrish, who made the bucket and drew a foul. He missed the free throw, UC Irvine rebounded and Justin Hohn missed a 3-pointer with about four seconds left.

The Aztecs (8-2) were playing without leading scorer Jaedon LeDee. Reese Waters recorded his first career double-double with 11 points and 12 rebounds. Pal scored 15 points, his most while playing with San Diego State. Trammell chipped in 10 points of his own.

Hohn banked in a 3-pointer with 58.4 seconds left for a 62-57 lead but missed two free throws with 41.5 seconds to go. Pal made a free throw and Trammell hit a 3-pointer with 30.5 seconds to pull the Aztecs within one before Parrish's winning shot.

Hohn had 16 and Derin Saran 14 for UC Irvine (6-4), which lost its third straight game. Prior to that, the Anteaters had won six straight, including a 10-point upset win at then-No. 16 Southern California on Nov. 14.

SDSU beat the Anteaters on a Parrish shot for the second straight season.

The Aztecs led 42-26 with 16:40 left before the Anteaters came racing back behind Saran to tie it at 50-50. The Anteaters then took the lead on a 3-pointer by Hohn.

LeDee, the nation's sixth-leading scorer with an average of 22.8 points, sprained his right elbow in a 79-73 loss at Grand Canyon on Tuesday night.

SDSU hosts Saint Katherine on Dec. 19.



GAME 11

San Diego State 91 Saint Katherine 57

Dec. 19, 2023 | San Diego, Calif. Viejas Arena | Att.: 11,932

SAN DIEGO - Four Aztecs scored in double figures highlighted by Jaedon LeDee's 17 points as San Diego State cruised by Saint Katherine 91-57 on Tuesday evening at Viejas Arena.

Reese Waters dropped 15 points and Jay Pal and Darrion Trammell each scored 10 to join him in double figures.

Saint Katherine was led by Maur Tablada's 23 points and Xavier Cooper's 13 points.

True to their name, the Firebirds (9-3) started out hot, making their first four attempts, including a trio of 3-pointers, to take an 11-7 lead. Their shots went cold as they finished the first half 4-of-21. The Aztecs (9-2) led by 30 at halftime, the 13th time that they have accomplished the feat since 1996-97, and coasted the rest of the way.

Miles Heide and Demarshay Johnson Jr. each set a career-high with nine and eight rebounds, respectively.

San Diego State's younger players earned more experience with Cade Alger scoring his first points of the season and BJ Davis and Cam Lawin both making their first collegiate baskets.

The Aztecs outshot Saint Katherine from the field: 45.8 percent (33-72) to 32.8 percent (19-58). The Firebirds shot better from deep: 35.7 percent (10-28) to 30.4 percent (7-23) and from the line: 100 percent (9-9) to 90 percent (18-20). SDSU led in most other fascets of the game: 42-4 in bench points, 46-12 in the paint, 33-2 off turnovers and 19-2 on second chance points. San Diego State had twice as many rebounds as Saint Katherine 50 (19 offensive. 31 defensive) to 25 (five offensive. 20 defensive).

San Diego State does not have a lot of time to prepare for its next game with a home matchup against the Stanford Cardinal set for 6 p.m. on Thursday night at Viejas Arena. The game will be broadcast on CBS Sports Network and San Diego Sports 760.



GAME 12 San Diego State 74 Stanford 60

Dec. 21, 2023 | San Diego, Calif. Viejas Arena | Att.: 12,414

SAN DIEGO - San Diego State opened the second half on a 15-3 scoring run to pull away from Stanford, defeating the Cardinal 74-60 on Thursday night.

The Aztecs (10-2) started the game on just 2-of-9 shooting but rallied to end the half with four makes on their final five attempts. Darrion Trammell sent SDSU into the break with a two-point lead, hitting a floater at the buzzer to make it 34-32 at half.

SDSU carried that momentum into the second half, increasing their lead to double digits within the first three and a half minutes. From that point on, Stanford (5-5) never brought it back to a single-digit game the rest of the night.

Lamont Butler led all scorers with 18 points on 7-of-13 shooting. He also led the game with four assists on the night. Jaedon LeDee put up 16 points despite playing just 1:34 in the first half after being called for two quick fouls out of the gate. Micah Parrish also finished in double-figures with 10 points to go along with five rebounds and three assists.

The Aztecs outshot Stanford 45% to 41% on the back of a 53.8% shooting effort in the second half. They were 8-of-27 (30%) from beyond the arc compared to the Cardinal's 3-of-20 (15%). The Scarlet and Black also held the advantage in bench points (20-10), points off forced turnovers (15-6), and second chance points (10-4).

San Diego State will end the calendar year and their non-conference slate on the road at No. 15 Gonzaga on Friday, December 29.

UC Irvine		FG	3FG	FT	R	F	TP	A	TO	S	В	MP
H. Welling	*	0-2	0-0	1-2	5	0	1	0	0	0	0	14
C. Welling	*	1-4	0-1	1-1	1	2	3	0	- 1	0	- 1	18
Hohn	*	6-13	4-10	0-2	2	4	16	2	2	0	0	20
Crockrell II	*	5-11	0-0	0-0	2	2	10	3	3	0	0	27
Henry	*	2-6	2-3	0-1	7	1	6	2	0	0	0	32
Redfield		0-3	0-3	0-0	1	1	0	0	1	1	0	14
Saran		6-10	1-3	1-1	6	1	14	0	2	4	0	22
<u>Ujadughele</u>		1-3	0-0	2-2	5	2	4	_1_	0	1_	0	24
Keeler		1-3	0-0	0-2	4	4	2	1	1	0	0	22
Thoerner		1-2	0-1	4-4	1	2	6	0	1	0	0	7
TEAM					0				1_			
Totals		23-57	7-21	9-15	34	19	62	9	12	6	- 1	200
San Diego	Stat		3FG	FT	R	F	TP	A	TO	s	В	MP
Parrish	*	te FG 4-9	3FG 2-5	FT 4-5	5	3		3		S	B	
Parrish Saunders	*				5	3	TP		10 1 2		0	MP 34 20
Parrish	*	4-9	2-5	4-5	5	3	TP	3	TO	1	0	MP 34
Parrish Saunders	*	4-9 3-6	2-5 1-3	4-5 0-0	5	3	TP 14	3 2	10 1 2	1	0	MP 34 20
Parrish Saunders Heide	*	4-9 3-6 0-1	2-5 1-3 0-0	4-5 0-0 0-0	5 4 3	3 3 4	TP 14 7 0	3 2	1 2 2	0 0	0 0 3	MP 34 20 13
Parrish Saunders Heide Butler Waters Pal	* * *	4-9 3-6 0-1 1-7	2-5 1-3 0-0 0-1	4-5 0-0 0-0 0-0	5 4 3	3 3 4 3	TP 14 7 0	3 2	1 2 2 0	1 0 0	0 0 3 0	MP 34 20 13 25
Parrish Saunders Heide Butler Waters	* * *	4-9 3-6 0-1 1-7 3-7	2-5 1-3 0-0 0-1 1-1	4-5 0-0 0-0 0-0 4-4	5 4 3 1	3 3 4 3 0	TP 14 7 0 2	3 2 0 1	1 2 2 0	1 0 0 1	0 0 3 0	MP 34 20 13 25 35
Parrish Saunders Heide Butler Waters Pal	* * *	4-9 3-6 0-1 1-7 3-7 4-6	2-5 1-3 0-0 0-1 1-1 2-3	4-5 0-0 0-0 0-0 4-4 5-7	5 4 3 1 12 4	3 3 4 3 0	TP 14 7 0 2 11 15	3 2 0 1 1 2	1 2 2 0 1	1 0 0 1 1	0 0 3 0 0	MP 34 20 13 25 35 24
Parrish Saunders Heide Butler Waters Pal Trammell	* * *	4-9 3-6 0-1 1-7 3-7 4-6 2-8	2-5 1-3 0-0 0-1 1-1 2-3 2-6	4-5 0-0 0-0 0-0 4-4 5-7 4-4	5 4 3 1 12 4 2	3 3 4 3 0 1	TP 14 7 0 2 11 15	3 2 0 1 1 2	1 2 2 0 1 1 3	1 0 0 1 1 0	0 0 3 0 0 0	MP 34 20 13 25 35 24 23
Parrish Saunders Heide Butler Waters Pal Trammell Johnson Jr.	* * *	4-9 3-6 0-1 1-7 3-7 4-6 2-8 1-2	2-5 1-3 0-0 0-1 1-1 2-3 2-6 0-0	4-5 0-0 0-0 0-0 4-4 5-7 4-4 0-0	5 4 3 1 12 4 2 0	3 3 4 3 0 1 0 4	TP 14 7 0 2 11 15 10 2	3 2 0 1 1 2 1	1 2 2 0 1 1 3	1 0 0 1 1 0	0 0 3 0 0 0	MP 34 20 13 25 35 24 23 17

Halftime: San Diego State 33, UC Irvine 24. FG%: UC Irvine 40.4, San Diego State 38.3. 3FG%: San Diego State 40.0, UC Irvine 33.3. FF%: San Diego State 86.4, UC Irvine 60.0. Officials: Bill Vinovich, Justin Shamion, Mike O'Neill. Technicals: Hohn, UC Irvine (2nd, 17:09); Parrish, San Diego State (2nd, 17:09); Johnson Jr., San Diego State (2nd, 13:41).

Saint Kath	<u>erine</u>	FG	3FG	FT_	R	F_	TP	A_	TO	S	В	<u>MP</u>
Scott IV	*	2-4	2-3	0-0	4	1	6	3	1	1	0	23
Tablada	*	8-17	5-10	2-2	3	_1_	23	_1_	4	_1_	0	29
Gallegos	*	2-5	0-0	4-4	2	3	8	3	2	_1_	0	26
Harris	*	1-7	1-2	0-0	3	1	3	1	0	0	1	29
Cooper	*	5-13	2-9	1-1	3	3	13	2	3	0	0	26
<u>Turner</u>		0-2	0-0	0-0	_1_	0	0	0	1_	0	0	8
<u>Odinigwe</u>		0-2	0-0	0-0	_1_	0	0	0	0	0	_1_	12
<u>Phillips</u>		0-1	0-1	2-2	_1_	2	2	0	0	_1_	0	18
<u>Harper</u>		0-2	0-2	0-0	1	2	0	0	6	0	0	
<u>Parker</u>		1-2	0-1	0-0	2	2	2	0	0	0	0	11
<u>Amador</u>		0-1	0-0	0-0	0	0	0	0	0	0	0	<u>6</u>
McManus		0-0	0-0	0-0	0	0	0	0	0	0	0	2
Amiot		0-0	0-0	0-0	0	00	0	0	0	0	0	1
Swanson		0-0	0-0	0-0	0	1	0	0	0	0	0	1
TEAM					3				1			
Totals	1	9-58	10-28	9-9	25	16	57	10	18	4	2	200
San Diego	State		3FG	FT	R	F	TP	A	TO	S	В	MP
Parrish	*	3-9	0-4	1-1	2	2	7	1	2	1	0	18
Parrish LeDee	*	3-9 7-11	0-4 1-1	1-1 2-2	6	2	7 17	1 0	2 1]]	0	18 15
Parrish LeDee Saunders	*	3-9 7-11 1-3	0-4 1-1 0-1	1-1 2-2 2-2	6	0	7 17 4	1 0 3	2 1 0	1 1 1	0 0	18 15 13
Parrish LeDee Saunders Butler	* * * *	3-9 7-11 1-3 3-6	0-4 1-1 0-1 0-2	1-1 2-2 2-2 0-0	2 6 3	2 0 0	7 17 4 6	1 0 3 3	2 1 0 1	1 1 1	0 0 0 0	18 15 13 15
Parrish LeDee Saunders Butler Waters	*	3-9 7-11 1-3 3-6 6-10	0-4 1-1 0-1 0-2 3-3	1-1 2-2 2-2 0-0 0-0	2 6 3 1	2 0 0 1	7 17 4 6	1 0 3 3 2	2 1 0 1	1 1 1 1	0 0 0 0	18 15 13 15 15
Parrish LeDee Saunders Butler Waters Pal	* * * *	3-9 7-11 1-3 3-6 6-10 3-5	0-4 1-1 0-1 0-2 3-3 0-0	1-1 2-2 2-2 2-2 0-0 0-0 4-4	2 6 3 1 1 3	2 0 0 1 0 3	7 17 4 6 14 10	1 0 3 3 2 0	2 1 0 1 0	1 1 1 1 1 0	0 0 0 0 0	18 15 13 15 15 15
Parrish LeDee Saunders Butler Waters Pal Trammell	* * * *	3-9 7-11 1-3 3-6 6-10 3-5 3-4	0-4 1-1 0-1 0-2 3-3 0-0 1-2	1-1 2-2 2-2 0-0 0-0 4-4 3-4	2 6 3 1 1 3 0	2 0 0 1 0 3 2	7 17 4 6 14 10	1 0 3 3 2 0	2 1 0 1 0	1 1 1 1 0	0 0 0 0 0 0	18 15 13 15 15 15 18 17
Parrish LeDee Saunders Butler Waters Pal Trammell Byrd	* * * *	3-9 7-11 1-3 3-6 6-10 3-5 3-4 1-3	0-4 1-1 0-1 0-2 3-3 0-0 1-2 0-1	1-1 2-2 2-2 0-0 0-0 4-4 3-4 1-1	2 6 3 1 1 3 0 6	2 0 0 1 0 3 2	7 17 4 6 14 10 10	1 0 3 3 2 0 0	2 1 0 1 0 1	1 1 1 1 0 1	0 0 0 0 0 0 2	18 15 13 15 15 15 18 17 21
Parrish LeDee Saunders Butler Waters Pal Trammell Byrd Heide	* * * *	3-9 7-11 1-3 3-6 6-10 3-5 3-4 1-3 2-4	0-4 1-1 0-1 0-2 3-3 0-0 1-2 0-1	1-1 2-2 2-2 0-0 0-0 4-4 3-4 1-1 0-0	2 6 3 1 1 3 0 6	2 0 0 1 0 3 2 1	7 17 4 6 14 10 10 3	1 0 3 3 2 0 0	2 1 0 1 0 1 1 1	1 1 1 1 0 1 0	0 0 0 0 0 2 0 0	18 15 13 15 15 18 17 21
Parrish LeDee Saunders Butler Waters Pal Trammell Byrd Heide Davis	* * * *	3-9 7-11 1-3 3-6 6-10 3-5 3-4 1-3 2-4 1-3	0-4 1-1 0-1 0-2 3-3 0-0 1-2 0-1 0-0 1-3	1-1 2-2 2-2 0-0 0-0 4-4 3-4 1-1 0-0 2-2	2 6 3 1 1 3 0 6 9	2 0 0 1 0 3 2 1 0	7 17 4 6 14 10 10 3 4	1 0 3 3 2 0 0 1	2 1 0 1 0 1 1 1 0	1 1 1 1 0 1 0 0	0 0 0 0 0 2 0 0	18 15 13 15 15 18 17 21 12
Parrish LeDee Saunders Butler Waters Pal Trammell Byrd Heide Davis Johnson Jr.	* * * *	3-9 7-11 1-3 3-6 6-10 3-5 3-4 1-3 2-4 1-3 1-1	0-4 1-1 0-1 0-2 3-3 0-0 1-2 0-1 0-0 1-3	1-1 2-2 2-2 0-0 0-0 4-4 3-4 1-1 0-0 2-2 0-0	2 6 3 1 1 3 0 6 9	2 0 0 1 0 3 2 1 0 2 3	7 17 4 6 14 10 10 3 4 5	1 0 3 3 2 0 0 1 0	2 1 0 1 0 1 1 1 0 0	1 1 1 1 0 1 0 0 0	0 0 0 0 0 2 0 0 0	18 15 13 15 15 18 17 21 12 13
Parrish LeDee Saunders Butler Waters Pal Trammell Byrd Heide Davis Johnson Jr. Schwarz	* * * *	3-9 7-11 1-3 3-6 6-10 3-5 3-4 1-3 2-4 1-3 1-1 0-3	0-4 1-1 0-1 0-2 3-3 0-0 1-2 0-1 0-0 1-3 0-0	1-1 2-2 2-2 0-0 0-0 4-4 3-4 1-1 0-0 2-2 0-0	2 6 3 1 1 3 0 6 9 2 8	2 0 0 1 0 3 2 1 0 2 3 0	7 17 4 6 14 10 10 3 4 5 2	1 0 3 3 2 0 0 1 0	2 1 0 1 0 1 1 1 0 0 0 1 1 3	1 1 1 1 0 1 0 0 0 0	0 0 0 0 0 2 0 0 0 0	18 15 13 15 15 18 17 21 12 13 15
Parrish LeDee Saunders Butler Waters Pal Trammell Byrd Heide Davis Johnson Jr. Schwarz Alger	* * * *	3-9 7-11 1-3 3-6 6-10 3-5 3-4 1-3 2-4 1-3 1-1 0-3 0-5	0-4 1-1 0-1 0-2 3-3 0-0 1-2 0-1 0-0 1-3 0-0 0-2	1-1 2-2 2-2 0-0 0-0 4-4 3-4 1-1 0-0 2-2 0-0 0-0	2 6 3 1 1 3 0 6 9 2 8 1 2	2 0 0 1 0 3 2 1 0 2 3 0	7 17 4 6 14 10 10 3 4 5 2	1 0 3 3 2 0 0 1 0 1 0	2 1 0 1 0 1 1 1 0 0 0 1 1 3	1 1 1 1 0 1 0 0 0 0 2	0 0 0 0 0 2 0 0 0 0 0	18 15 13 15 15 18 17 21 12 13 15 9
Parrish LeDee Saunders Butler Waters Pal Trammell Byrd Heide Davis Johnson Jr. Schwarz	* * * *	3-9 7-11 1-3 3-6 6-10 3-5 3-4 1-3 2-4 1-3 1-1 0-3 0-5 2-4	0-4 1-1 0-1 0-2 3-3 0-0 1-2 0-1 0-0 1-3 0-0 0-2 1-2	1-1 2-2 2-2 0-0 0-0 4-4 3-4 1-1 0-0 2-2 0-0 0-0 2-2	2 6 3 1 1 3 0 6 9 2 8 1 2	2 0 0 1 0 3 2 1 0 2 3 0 0	7 17 4 6 14 10 10 3 4 5 2 0	1 0 3 3 2 0 0 1 0 1 0 0	2 1 0 1 0 1 1 1 0 0 0 1 3 0	1 1 1 1 0 1 0 0 0 2 0 0	0 0 0 0 0 2 0 0 0 0 2 0 0	18 15 13 15 15 18 17 21 12 13 15 9
Parrish LeDee Saunders Butler Waters Pal Trammell Byrd Heide Davis Johnson Jr. Schwarz Alger Lawin Lopez	* * * *	3-9 7-11 1-3 3-6 6-10 3-5 3-4 1-3 2-4 1-3 1-1 0-3 0-5	0-4 1-1 0-1 0-2 3-3 0-0 1-2 0-1 0-0 1-3 0-0 0-2	1-1 2-2 2-2 0-0 0-0 4-4 3-4 1-1 0-0 2-2 0-0 0-0	2 6 3 1 1 3 0 6 9 2 8 1 2 0	2 0 0 1 0 3 2 1 0 2 3 0	7 17 4 6 14 10 10 3 4 5 2	1 0 3 3 2 0 0 1 0 1 0	2 1 0 1 1 1 1 0 0 1 3 0 0	1 1 1 1 0 1 0 0 0 0 2	0 0 0 0 0 2 0 0 0 0 0	18 15 13 15 15 18 17 21 12 13 15 9
Parrish LeDee Saunders Butler Waters Pal Irammell Byrd Heide Johnson Jr. Schwarz Alger Lawin	* * * * * *	3-9 7-11 1-3 3-6 6-10 3-5 3-4 1-3 2-4 1-3 1-1 0-3 0-5 2-4	0-4 1-1 0-1 0-2 3-3 0-0 1-2 0-1 0-0 1-3 0-0 0-2 0-2 1-2 0-0	1-1 2-2 2-2 0-0 0-0 4-4 3-4 1-1 0-0 2-2 0-0 0-0 2-2	2 6 3 1 1 3 0 6 9 2 8 1 2	2 0 0 1 0 3 2 1 0 2 3 0 0	7 17 4 6 14 10 10 3 4 5 2 0	1 0 3 3 2 0 0 1 0 1 0 0	2 1 0 1 0 1 1 1 0 0 0 1 3 0	1 1 1 1 0 1 0 0 0 2 0 0	0 0 0 0 0 2 0 0 0 0 2 0 0	18 15 13 15 15 18 17 21 12 13 15 9

Halftime: San Diego State 52, Saint Katherine 22. FG%: San Diego State 45.8, Saint Katherine 32.8. 3FG%: Saint Katherine 35.7, San Diego State 30.4. FT%: Saint Katherine 100.0, San Diego State 90.0. Officials: Verne Harris, Michael Mojica, Randy Richardson. Technicals: Saint Katherine temm (2nd. 1-29)

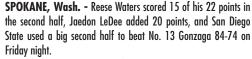
Stanford		FG	3FG	FT	R	F	TP	A	TO	S	В	MP
Angel	*	3-5	1-2	3-3	6	3	10	2	1	0	0	33
Raynaud	*	6-9	0-1	3-3	7	3	15	1	2	1	0	32
Bynum	*	1-6	1-3	2-2	2	3	5	3	3	0	0	26
Stojakovic	*	2-9	0-3	2-2	3	0	6	1	3	0	0	21
M. Jones	*	4-6	0-2	6-7	2	0	14	3	1	1	0	34
Carlyle		1-7	0-5	0-0	3	1	2	0	2	0	1	17
Gealer		3-7	1-4	0-0	4	4	7	_1_	_1_	1	0	22
Murrell		0-0	0-0	0-0	2	2	0	0	0	0	1	11
Keefe		0-0	0-0	1-2	1	0	1	0	0	0	0	4
Thompson		0-0	0-0	0-0	0	1	0	0	0	0	0	1
TEAM					2				3			
Totals		20-49	3-20	17-19	32	17	60	11	16	3	2	200
San Diego	Sta	te FG	3FG	FT	R	F	TP	A	TO	s	В	MP
San Diego Parrish	Sta *	te FG 4-9	3FG	FT 1-3	R	<u>F</u>	TP	A	TO	S	B	MP 30
Parrish	*	4-9	1-4	1-3	5	4	10	3	0	2	0	30
Parrish LeDee	*	4-9 5-8	1-4 0-1	1-3 6-8	5 4	4	10 16	3	0	2	0	30 22
Parrish LeDee Saunders	*	4-9 5-8 1-4	1-4 0-1 0-3	1-3 6-8 0-0	5 4 5	3 2	10 16 2	3 2 0	0 0	2 1 0	0 1 0	30 22 20
Parrish LeDee Saunders Butler	* * *	4-9 5-8 1-4 7-13	1-4 0-1 0-3 3-6	1-3 6-8 0-0 1-4	5 4 5 0	4 3 2	10 16 2 18	3 2 0 4	0 0 0	2 1 0 4	0 1 0	30 22 20 32
Parrish LeDee Saunders Butler Waters	* * *	4-9 5-8 1-4 7-13 4-12	1-4 0-1 0-3 3-6 0-4	1-3 6-8 0-0 1-4 0-0	5 4 5 0	4 3 2 1	10 16 2 18 8	3 2 0 4 3	0 0 0 1	2 1 0 4 0	0 1 0 1 0	30 22 20 32 33
Parrish LeDee Saunders Butler Waters Heide Pal	* * *	4-9 5-8 1-4 7-13 4-12 0-2	1-4 0-1 0-3 3-6 0-4 0-0	1-3 6-8 0-0 1-4 0-0 0-0	5 4 5 0 3 7	4 3 2 1 1	10 16 2 18 8 0	3 2 0 4 3 0	0 0 0 1 1	2 1 0 4 0	0 1 0 1 0	30 22 20 32 33 17
Parrish LeDee Saunders Butler Waters Heide	* * *	4-9 5-8 1-4 7-13 4-12 0-2 2-2	1-4 0-1 0-3 3-6 0-4 0-0 2-2	1-3 6-8 0-0 1-4 0-0 0-0	5 4 5 0 3 7 2	4 3 2 1 1 1 3	10 16 2 18 8 0 6	3 2 0 4 3 0	0 0 0 1 1 0 3	2 1 0 4 0 0	0 1 0 1 0 1	30 22 20 32 33 17 12
Parrish LeDee Saunders Butler Waters Heide Pal Trammell	* * *	4-9 5-8 1-4 7-13 4-12 0-2 2-2 1-4	1-4 0-1 0-3 3-6 0-4 0-0 2-2 0-3	1-3 6-8 0-0 1-4 0-0 0-0 0-0 4-4	5 4 5 0 3 7 2	4 3 2 1 1 1 3 2	10 16 2 18 8 0 6	3 2 0 4 3 0 0	0 0 0 1 1 0 3	2 1 0 4 0 0 0	0 1 0 1 0 1 0	30 22 20 32 33 17 12 25
Parrish LeDee Saunders Butler Waters Heide Pal Trammell Byrd	* * *	4-9 5-8 1-4 7-13 4-12 0-2 2-2 1-4 3-6	1-4 0-1 0-3 3-6 0-4 0-0 2-2 0-3 2-4	1-3 6-8 0-0 1-4 0-0 0-0 0-0 4-4 0-0	5 4 5 0 3 7 2 1	4 3 2 1 1 1 3 2	10 16 2 18 8 0 6 6	3 2 0 4 3 0 0	0 0 0 1 1 0 3 0	2 1 0 4 0 0 0 0	0 1 0 1 0 1 0 0	30 22 20 32 33 17 12 25

Halftime: San Diego State 34, Stanford 32. FG%: San Diego State 45.0, Stanford 40.8. 3FG%: San Diego State 29.6, Stanford 15.0. FT%: Stanford 89.5, San Diego State 63.2. Officials: Poul Szelc, Deron White, Glen Mayberry. Technicals: None.



San Diego State 84 No. 13 Gonzaga 74

Dec. 29, 2023 | Spokane, Wash. McCarthey Athletic Center | Att.: 6,000



The Aztecs (11-2) won their fourth straight and dominated long stretches late in the first half and early in the second half to take the nonconference matchup between two of the better programs on the West Coast.

"We're definitely happy. We came into a hostile environment, a team that's really good, ranked high and we came out and did what we were supposed to do," Waters said. "I think we're a really good team. We had two losses unfortunately but I don't think that defines who we are as a team."

San Diego State handed Gonzaga (9-4) its first nonconference loss on its home floor since falling to UCLA on Dec. 12, 2015. It was just the third home loss overall for the Zags since the start of the 2017 season and their first double-digit home loss since falling to Illinois 85-74 in December 2012.

"I thought we fought and hung in there and battled and played with great spirit, but we didn't play smart enough during this whole game," Gonzaga coach Mark Few said. "They deserve a lot of credit to come on the road and they played great."

After reaching the national title game last season, the Aztecs played a difficult nonconference schedule and lost road games at No. 14 BYU and at Grand Canyon. Winning at Gonzaga will likely be significant for San Diego State's NCAA tournament resume come March.

"We challenged ourselves. Most teams play a lot of these games at neutral sites and we decided we were going to go to Grand Canvon, we were going to go to BYU, we were going to go to Gonzaga and challenge ourselves," San Diego State head coach Brian Dutcher said.

Darrion Trammell added a season-high 17 points, including 15 in the first half and kept the Aztecs hanging around through some early struggles. But it was the end of the first half and start of the second half where the Aztecs took control and built a big enough lead to withstand Gonzaga's late rally.

San Diego S	State	FG	3FG	FT	R	F	TP	Α	TO	S	В	MP
Parrish	*	1-6	0-3	0-0	1	2	2	1	0	0	1	16
LeDee	*	5-12	1-1	9-12	7	3	20	3	3	0	0	33
Saunders	*	2-5	0-3	0-0	5	3	4	_1_	1	1	0	15
Butler	*	2-4	0-1	0-0	2	4	4	1_	3	_1_	0	11
Waters	*	8-11	3-5	3-4	5	0	22	2	0	2	0	35
<u>Pal</u>		2-4	0-1	0-0	4	2	4	0	0	0	_1_	26
Trammell		7-13	3-7	0-0	1	1	17	1	1	0	1	33
Byrd		4-8	1-4	0-0	4	_1_	9	0	1	1	0	23
Heide		1-1	0-0	0-0	2	_1_	2	0	1_	0	0	7
TEAM					2				_1_			
Totals		32-64	8-25	12-16	33	17	84	9	11	5	3	200
		or o .	0 23		33	.,	7	,	• • •	•	•	200
										-	-	
Gonzaga	*	FG	3FG	FT	R	F	TP	A	TO	s	В	MP
Gonzaga Ike		FG 8-13	3FG 0-0	FT 4-6	R	F	TP 20	A	TO 3	S 2	B	MP 31
Gonzaga Ike Watson	*	FG 8-13 6-10	3FG 0-0 1-1	FT 4-6 3-5	10 4	F 2 4	TP 20 16	A 0 3	TO 3	\$ 2 3	B 0	MP 31 40
Gonzaga Ike Watson Nembhard	*	FG 8-13 6-10 5-14	3FG 0-0 1-1 0-5	FT 4-6 3-5 5-7	10 4 5	F	TP 20 16 15	A 0 3 9	TO 3 1 5	\$ 2 3	B 0 0 0	MP 31 40 40
Gonzaga Ike Watson Nembhard Stromer	*	FG 8-13 6-10 5-14 1-3	3FG 0-0 1-1 0-5 1-2	4-6 3-5 5-7 2-2	R 10 4 5 4	F 2 4 2	TP 20 16 15 5	0 3 9	3 1 5	\$ 2 3 1	B 0 0 0 0 0	MP 31 40 40 21
Gonzaga Ike Watson Nembhard Stromer Hickman	* * *	FG 8-13 6-10 5-14 1-3 2-9	3FG 0-0 1-1 0-5 1-2 2-4	4-6 3-5 5-7 2-2 1-1	R 10 4 5 4	F 2 4 2 1 1	TP 20 16 15 5 7	9 1	3 1 5 1 2	\$ 2 3 1 0 1	B 0 0 0 0 0	MP 31 40 40 21 39
Gonzaga Ike Watson Nembhard Stromer Hickman Gregg	* * *	FG 8-13 6-10 5-14 1-3 2-9 2-6	3FG 0-0 1-1 0-5 1-2 2-4 1-5	4-6 3-5 5-7 2-2 1-1 4-4	R 10 4 5 4 4 2	F 2 4 2 1 1 3	TP 20 16 15 5 7 9	A 0 3 9 1 1 0	10 3 1 5 1 2	\$ 2 3 1 0 1 0 0	B 0 0 0 0	MP 31 40 40 21 39 20
Gonzaga Ike Watson Nembhard Stromer Hickman Gregg Huff	* * *	FG 8-13 6-10 5-14 1-3 2-9 2-6 1-4	3FG 0-0 1-1 0-5 1-2 2-4 1-5 0-2	4-6 3-5 5-7 2-2 1-1 4-4 0-0	R 10 4 5 4 4 2	F 2 4 2 1 1 3 0	TP 20 16 15 5 7 9 2	A 0 3 9 1 1 0	3 1 5 1 2 1	\$ 2 3 1 0 1 0 0 0	B 0 0 0 0 0	MP 31 40 40 21 39 20 8
Gonzaga Ike Watson Nembhard Stromer Hickman Gregg Huff Yeo	* * *	FG 8-13 6-10 5-14 1-3 2-9 2-6	3FG 0-0 1-1 0-5 1-2 2-4 1-5	4-6 3-5 5-7 2-2 1-1 4-4	R 10 4 5 4 4 2 1	F 2 4 2 1 1 3	TP 20 16 15 5 7 9	A 0 3 9 1 1 0	10 3 1 5 1 2 1 0	\$ 2 3 1 0 1 0 0	B 0 0 0 0	MP 31 40 40 21 39 20
Gonzaga Ike Watson Nembhard Stromer Hickman Gregg Huff	* * *	FG 8-13 6-10 5-14 1-3 2-9 2-6 1-4	3FG 0-0 1-1 0-5 1-2 2-4 1-5 0-2	4-6 3-5 5-7 2-2 1-1 4-4 0-0	R 10 4 5 4 4 2	F 2 4 2 1 1 3 0	TP 20 16 15 5 7 9 2	A 0 3 9 1 1 0	3 1 5 1 2 1	\$ 2 3 1 0 1 0 0 0	B 0 0 0 0 0	MP 31 40 40 21 39 20 8

Halftime: San Diego State 38, Gonzaga 37. FG%: San Diego State 50.0, Gonzaga 42.4. 3FG%: San Diego State 32.0, Gonzagá 26.3. FT%: Gonzaga 76.0, San Diego State 75.0. Officials: Mike Reed, Michael Irving, Doug Shows. Technicals: Stromer, Gonzaga (2nd, 15:09), Pal, San Diego



GAME 14

San Diego State 74 Fresno State 47

Jan. 3. 2024 | San Diego, Calif. Viejas Arena | Att.: 12,414

SAN DIEGO - San Diego State opened Mountain West play with a commanding 74-47 win over Fresno State on Wednesday night. The 27-point victory is the second-largest margin of victory for the Aztecs in series history.

The Aztecs (12-2, 1-0 Mountain West) had three scorers in double-figures led by Jaedon LeDee's 21, his eighth 20-point game this season. Micah Parrish and Lamont Butler each added 11 points in the victory. Parrish also pulled down a game high seven rebounds while Butler dished out a game high four assists.

As a team, SDSU shot 53% from the field while holding Fresno State to 35% shooting. The Aztecs also dominated the glass, 39-28 with 31 coming on the defensive end.

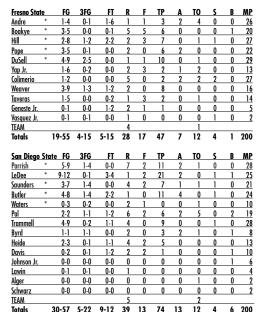
Fresno State (7-7, 0-1 MW) put points on the board first, but the Scarlet and Black responded with a 9-0 run to put them in front by eight. From there, SDSU never looked back taking a 13-point lead into halftime.

Similar to how the night started, the Bulldogs scored first coming out of the break, but the Aztecs responded with another huge scoring run to give themselves a 20-point advantage by the first media timeout of the second half.

The lead never dropped below 20 the rest of the night as the Aztecs cruised to a 74-47 win for their ninth consecutive victory over Fresno State.

It also marks the largest margin of victory over the Bulldogs since Jan 6, 1940, the second-ever meeting between the two proarams.

Up next for San Diego State is UNLV on Saturday. Tip-off from Steve Fisher Court at Vieigs Arena will be at 1 p.m. on CBS.



Halftime: San Diego State 39, Fresno State 26. FG%: San Diego State 52.6, Fresno State 34.5 3FG%: Fresno State 26.7, San Diego State 22.7. FT%: San Diego State 75.0, Fresno State 33.3 Officials: Gregory Nixon, DG Nelson, Mike Littlewood. Technicals: None.

Totals



GAME 15 San Diego State 72

UNLV 61

Jan. 6. 2024 | San Diego, Calif. Viejas Arena | Att.: 12,414

SAN DIEGO — San Diego State took control from the opening tip and never looked back in a 72-61 victory over UNLV on Saturday afternoon.

Jaedon LeDee led the game with 20 points and 11 rebounds for his seventh double-double of the season. The senior forward nearly had the double-double in the first half alone with 11 points and eight boards at the half.

Micah Parrish and Darrion Trammell each reached double-figures as well with 14 and 10, respectively.

The Aztecs (13-2, 2-0 Mountain West) jumped out to a commanding 15-point lead through the first seven minutes of the contest. In that stretch, they shot 6-of-9 (66.7%) from the field while the defense held the Rebels (7-6, 0-1 MW) to a measly 1-of-11 (9.1%). At the break, the SDSU defense was holding UNLV to just 14% shooting from the field leading to a 10-point advantage for the Scarlet and Black.

UNLV came out of halftime with a 13-6 scoring run to shrink the Aztec lead to six points, but that is the closest they would get as San Diego State took their advantage back into double-digits and cruised the rest of the way for the 71-61 victory.

Up next for San Diego State is their first road competition of Mountain West play as they head to San Jose State for a matchup with the Spartans. Tip will be at 8 p.m. on CBS Sports Network.

UNLV		FG	3FG	FT	R	F	TP	Α	TO	S	В	MP
<u>Hill</u>	*	3-5	0-1	0-0	2	_1_	6	_1_	_1_	1	0	14
Ka. Boone	*	3-5	0-0	2-2	_1_	3	8	2	4	_1_	_1_	27
Webster	*	3-10	3-8	0-0	2	3	9	2	_1_	0	0	31
Thomas Jr.	*	6-15	1-6	0-4	3	2	13	5	_1_	2	0	38
Rodriguez	*	5-13	3-8	0-0	5	5	13	0	1	1	1	32
Cottrell		0-0	0-0	0-0	0	_1_	0	0	0	0	0	3
Ke. Boone		1-4	1-4	3-4	6	5	6	0	2	0	0	21
Johnson III		0-3	0-3	0-0	0	0	0	0	0	0	0	13
Whaley Jr.		2-3	0-0	2-2	5	4	6	0	2	2	1	18
Nowell		0-0	0-0	0-0	2	0	0	0	0	0	0	2
TEAM					2				2			
Totals		23-58	8-30	7-12	28	24	61	10	14	7	3	200
San Diego	Sta	ite FG	3FG	FT	R	F	TP	A	TO	s	В	MP
<u>San Diego</u> Parrish	Sta *	ite FG 5-8	3FG 2-5	FT 2-2	R 2	F 2	TP	A	TO	S	B	MP 25
Parrish	*	5-8	2-5	2-2	2	2	14	0	1	3	0	25
Parrish LeDee	*	5-8 8-14	2-5 0-1	2-2 4-9	2	2	14 20	0	1	3	0	25 33
Parrish LeDee Saunders	*	5-8 8-14 1-2	2-5 0-1 1-2	2-2 4-9 2-2	2 11 2	2 3 1	14 20 5	0 0 2	1	3 3 0	0 0	25 33 20
Parrish LeDee Saunders Butler	* * *	5-8 8-14 1-2 1-3	2-5 0-1 1-2 0-1	2-2 4-9 2-2 3-4	2 11 2 0 2	2 3 1 3 2 2	14 20 5 5 10	0 0 2 3 1	1	3 3 0 0	0 0 1 0	25 33 20 28
Parrish LeDee Saunders Butler Trammell Waters Byrd	* * *	5-8 8-14 1-2 1-3 3-10	2-5 0-1 1-2 0-1 1-3	2-2 4-9 2-2 3-4 3-3	2 11 2 0 2	2 3 1 3 2 2 0	14 20 5 5 10 10	0 0 2 3	1 4 2 1 1 1	3 3 0 0	0 0 1 0	25 33 20 28 29
Parrish LeDee Saunders Butler Trammell Waters	* * *	5-8 8-14 1-2 1-3 3-10 2-6	2-5 0-1 1-2 0-1 1-3 0-1	2-2 4-9 2-2 3-4 3-3 3-3	2 11 2 0 2	2 3 1 3 2 2	14 20 5 5 10	0 0 2 3 1	1	3 3 0 0 2 2	0 0 1 0	25 33 20 28 29 22
Parrish LeDee Saunders Butler Trammell Waters Byrd	* * *	5-8 8-14 1-2 1-3 3-10 2-6 2-3	2-5 0-1 1-2 0-1 1-3 0-1 1-2	2-2 4-9 2-2 3-4 3-3 3-3 2-2	2 11 2 0 2 2 2	2 3 1 3 2 2 0	14 20 5 5 10 10	0 0 2 3 1 1	1 4 2 1 1 1	3 3 0 0 2 2 2	0 0 1 0 0 0	25 33 20 28 29 22 16 20 5
Parrish LeDee Saunders Butler Trammell Waters Byrd Pal	* * *	5-8 8-14 1-2 1-3 3-10 2-6 2-3 0-2	2-5 0-1 1-2 0-1 1-3 0-1 1-2	2-2 4-9 2-2 3-4 3-3 3-3 2-2 7-8	2 11 2 0 2 2 2 4 6	2 3 1 3 2 2 2 0 3	14 20 5 5 10 10 7	0 0 2 3 1 1 0	1 4 2 1 1 1 1 3	3 3 0 0 2 2 2 0	0 0 1 0 0 0	25 33 20 28 29 22 16 20
Parrish LeDee Saunders Butler Trammell Waters Byrd Pal Heide	* * *	5-8 8-14 1-2 1-3 3-10 2-6 2-3 0-2 0-0	2-5 0-1 1-2 0-1 1-3 0-1 1-2 0-1 0-0	2-2 4-9 2-2 3-4 3-3 3-3 2-2 7-8 0-0	2 11 2 0 2 2 2 4 6	2 3 1 3 2 2 0 3 2	14 20 5 5 10 10 7 7	0 0 2 3 1 1 0 0	1 4 2 1 1 1 1 3 0	3 3 0 0 2 2 2 0 0	0 0 1 0 0 0 0	25 33 20 28 29 22 16 20 5

Halftime: San Diego State 35, UNLV 25. FG%: San Diego State 45.8, UNLV 39.7. 3FG%: San Diego State 31.3, UNLV 26.7. FT%: San Diego State 76.7, UNLV 58.3. Officials: Michael Reed, Eric Curry, Kristyne Esparza. **Technicals:** None.



GAME 16 No. 19 San Diego State 81 San Jose State 78

Jan. 9, 2024 | San Jose, Calif. The Event Center | Att.: 4,299

SAN JOSE, Calif. - Jaedon LeDee had 31 points and 10 rebounds, and No. 19 San Diego State held off San Jose State 81-78 on Tuesday night for its seventh straight win.

LeDee, the Mountain West's leading scorer at 21.4 points per game, has scored at least 20 in four straight games.

"Just credit to the work and my God-given ability," LeDee said. "Coaches put me in great positions to be successful, and credit to them as well."

Lamont Butler added 16 points and Micah Parrish had 13 for the Aztecs (14-2, 3-0 Mountain West).

Jay Pal scored 10 points and blocked a potential tying layup by Trey Anderson with three seconds remaining to secure the victory for San Diego State.

"He went from goat, and I'm not saying greatest of all-time, to hero," Aztecs coach Brian Dutcher joked. "He basically messed the (defensive) switch up. ... To his credit, he kept playing and made a timely block."

Alvaro Cardenas led the Spartans (7-9, 0-3) with 21 points and six assists, but San Jose State lost its third in a row.

Myron Amey Jr. added 20 points and Tibet Gorener had 15.

San Jose State forced a shot clock violation with 13.6 seconds remaining to get the ball trailing 80-78. Cardenas found Anderson inside, but Pal swatted away his layup attempt and Butler recovered the loose ball for the Aztecs.

Butler was fouled and made one of two free throws. Diogo Seixas attempted a full-court heave for the tie but missed wide left.

"As crazy as it may sound, this is exactly how I thought the game would go," Dutcher said. "They're dynamic offensively. ... Tim Miles has got a good team this year. They just have not won the close game. And that's the difference between having the year we're having and the year they're having."

San Diego State won the rebound battle 37-28 and outscored San Jose State 38-24 in the paint.

The game featured 15 lead changes and 14 ties.

The Aztecs have won 12 in a row against the Spartans and 18 of 19 since San Jose State joined the Mountain West in 2013.

The Aztecs survived a scare to keep a couple of streaks alive. They've won 19 straight games when leading at halftime and 19 in a row when leading with five minutes remaining. San Diego State led 42-41 at the half and 70-67 with five minutes left.

San Diego	State	FG	3FG	FT	R	F	TP	Α	TO	S	В	MP
Parrish	*	5-9	1-4	2-4	1	4	13	3	0	1	1	27
LeDee	*	8-14	1-2	14-19	10	3	31	2	3	0	0	36
Saunders	*	1-5	0-3	0-0	5	1	2	1	2	2	0	13
Butler	*	6-10	2-4	2-3	2	0	16	1	1	1	0	30
Waters	*	3-8	1-3	0-0	1	1	7	1	0	0	1	34
Pal		3-6	1-1	3-3	9	4	10	0	0	0	2	22
Trammell		0-3	0-1	0-0	0	3	0	2	0	0	0	20
Byrd		0-1	0-0	0-0	3	2	0	0	0	0	0	13
Heide		1-1	0-0	0-0	1	- 1	2	0	1	0	0	4
TEAM					5				1			
Totals	:	27-57	6-18	21-29	37	19	81	10	8	4	4	200
San Jose S	State	FG	3FG	FT	R	F	TP	Α	TO	s	В	MP
Gorener	*	4-9	4-8	3-5	2	3	15	0	1	0	0	35
T. Anderson	*	3-11	0-3	5-5	6	3	11	3	0	1	0	36
Diongue	*	1-1	0-0	0-0	4	5	2	0	1	0	0	13
Amey Jr.	*	5-12	2-7	8-8	3	2	20	2	3	2	0	36
Cardenas	*	6-13	3-7	6-6	4	2	21	6	2	0	0	39
Humer		0-0	0-0	0-0	1	4	0	0	1	0	0	12
G. Anderson	1	2-2	0-0	0-0	0	0	4	0	0	0	0	9
Seixas		2-6	0-2	1-1	2	3	5	- 1	0	0	0	16
Davis		0-0	0-0	0-0	1	1	0	1	0	0	0	5
TEAM					5				2			
Totals			9-27	23-25	28	23	78	13	10	3	0	200

Halftime: San Diego State 42, San Jose State 41. FG%: San Diego State 47.4, San Jose State 42.6. 3FG%: San Diego State 33.3, San Jose State 33.3. FT%: San Jose State 92.0, San Diego State 52.4 Officials: Verne Harris, Courtney Holmes, Frank Harvey. Technicals: Trammell, San Diego State (1st, 11:32).

SAN DIEGO STATE SCHEDULE/RESULTS

Record: 14-2 (Home: 8-0, Away: 3-2, Neutral: 3-0) **Mountain West: 3-0** (Home: 2-0, Away: 1-0)

	SDSU							San Diego State High							
Date	NR	Opponent		Result	W-L	Record	MW	Scorer	Rebounder	Assists	Attendance				
Nov. 6	17/15	CAL STATE FULLERTON	W	83-57	W1	1-0		LeDee - 27	LeDee - 10	Butler - 7	12,414				
Nov. 10	17/15	at Brigham Young	L	65-74	L1	1-1		LeDee - 21	LeDee - 7	Butler - 3	15,689				
Nov. 14	rv/rv	LONG BEACH STATE	W 88-76 W		W1	2-1		LeDee - 27	LeDee - 11	Trammell - 6	12,414				
Nov. 17	rv/rv	#vs. Saint Mary's	W	79-54	W2	3-1		LeDee - 25	LeDee - 8	Byrd, Parish, Trammell - 4	2,307				
Nov. 19	rv/rv		ot-W	100-97	W3	4-1		LeDee - 34	LeDee - 17	Butler, Trammell - 4	2,064				
Nov. 25	rv/rv		ot-W	76-67	W4	5-1		Waters - 27	LeDee, Waters - 7	LeDee, Saunders - 2	2,293				
Nov. 27	rv/rv	POINT LOMA NAZARENE	W	71-51	W5	6-1		LeDee - 15	LeDee - 13	Trammell - 5	12,240				
Dec. 1	rv/rv	at UC San Diego	W	63-62	W6	7-1		Parrish - 15	LeDee, Parrish - 10	Butler, Trammell - 5	4,000				
Dec. 5	25/rv	at Grand Canyon	L	73-79	L1	7-2		LeDee - 24	LeDee - 10	Butler - 6	7,282				
Dec. 9	25/rv	UC IRVINE	W	63-62	W1	8-2		Pal - 15	Waters- 12	Parrish - 3	12,414				
Dec. 19	rv/rv	SAINT KATHERINE	W	91-57	W2	9-2		LeDee - 17	Heide - 9	Butler, Saunders - 3	11,932				
Dec. 21	rv/rv	STANFORD	W	74-60	W3	10-2		Butler - 18	Heide- 7	Butler - 4	12,414				
Dec. 29	rv/rv	at Gonzaga	W	84-74	W4	11-2		Waters - 24	LeDee - 7	LeDee - 3	6,000				
Jan. 3	rv/rv	*FRESNO STATE	W	74-47	W5	12-2	1-0	LeDee - 21	Parrish - 7	Butler - 4	12,414				
Jan. 6	rv/rv	*UNLV	W	72-61	W6	13-2	2-0	LeDee - 20	LeDee - 11	Butler - 3	12,414				
Jan. 9	19/19	*at San Jose State	W	81-78	W7	14-2	3-0	LeDee - 31	LeDee - 10	Parrish - 3	4,299				
Jan. 13		*at New Mexico													
Jan. 17		*NEVADA													
Jan. 20		*at Boise State													
Jan. 23		*WYOMING													
Jan. 30		*at Colorado State													
Feb. 3		*UTAH STATE													
Feb. 6		*at Air Force													
Feb. 9		*at Nevada													
Feb. 13		*COLORADO STATE													
Feb. 16		*NEW MEXICO													
Feb. 20		*at Utah State													
Feb. 24		*at Fresno State													
Feb. 27		*SAN JOSE STATE													
March 5		*at UNLV													
March 9		*BOISE STATE													
March 14		+MW Quarterfinal													
March 15		+MW Semifinal													
March 16		+MW Championship													

Caps denotes home game. # - Continental Tires Main Event (Las Vegas, Maui). ^ - SoCal Showcase (San Juan Capistrano, Calif.). * — Mountain West Game. + - Mountain West Men's Basketball Championship (Thomas & Mack Center; Las Vegas, Nevada). SDSU NR - San Diego State national ranking (Associated Press and USA Today coaches polls at game time). Time to the right of opponent name indicates time remaining on a game-winning shot. D - Indicates game played during the afternoon.

Record/Attendance Summary

	G	W-L	Total	Average	High
Home	8	8-0	98,656	12,332	12,414 - 6 times; last: vs. UNLV (Jan. 6)
Mountain West	2	2-0	24,828	12,414	12,414 vs. Fresno State (Jan. 3), vs. UNLV (Jan. 6)
Away	5	3-2	37,270	7,454	15,689 at Brigham Young (Nov. 10)
Mountain West	1	1-0	4,299	4,299	4,299 at San Jose State (Jan. 9)
<u>Neutral</u>	3	3-0	6,664	2,221	2,307 vs. Saint Mary's (Nov. 17)
Total	16	14-2	142,581	8,911	15,689 at Brigham Young (Nov. 10)
Mountain West	3	3-0	29 127	9 709	12 414 vs. Fresno State (lan. 3) vs. IINIV (lan. 6)

Win/Loss Margin	Win	/Loss	Mar	gin
-----------------	-----	-------	-----	-----

	1	2	3	4	5	6	7	8	9	10	11	12	13	14	15	16	17	18	19	20	21	22	25	26	27	34	=<3	=<5	=<10
Win	2		2						1	1	1	1		1						1			1	1	1	1	4	4	6
Loss						1			1																				2

SEASON STATISTICS

OPPONENTS

Record: 14-2 (Home: 8-0, Away: 3-2, Neutral: 3-0)

							TOTAL			3-PTS						REBO	UNDS									
No.	Player	GP	GS	Min	Avg	FG	FGA	Pct	3FG	FGA	Pct	FT	FTA	Pct	Off	Def	Tot	Avg	PF	FO	Α	TO	Blk	Stl	Pts	Avg
13	LEDEE, Jaedon	15	15	475	31.7	113	197	.574	10	25	.400	94	128	.734	54	78	132	8.8	33	0	22	30	9	17	330	22.0
14	WATERS, Reese	16	14	459	28.7	65	147	.442	24	57	.421	43	44	.977	2	57	59	3.7	20	0	24	16	5	13	197	12.3
03	PARRISH, Micah	16	16	461	28.8	60	132	.455	24	65	.369	26	42	.619	12	55	67	4.2	45	1	33	16	5	26	170	10.6
05	BUTLER, Lamont	16	16	421	26.3	52	127	.409	14	46	.304	17	37	.459	5	24	29	1.8	36	1	53	20	4	19	135	8.4
12	TRAMMELL, Darrion	15	2	366	24.4	35	102	.343	14	50	.280	28	35	.800	6	22	28	1.9	16	0	33	15	1	14	112	7.5
25	SAUNDERS, Elijah	16	16	356	22.3	38	90	.422	13	45	.289	17	18	.944	19	53	72	4.5	35	0	19	17	6	12	106	6.6
04	PAL, Jay	16	0	231	14.4	26	49	.531	6	12	.500	24	30	.800	18	34	52	3.3	31	0	12	18	11	1	82	5.1
21	BYRD, Miles	13	0	166	12.8	16	43	.372	7	29	.241	10	12	.833	3	32	35	2.7	19	0	10	11_	4	10	49	3.8
40	HEIDE, Miles	16	1	156	9.8	17	29	.586	0	3	.000	2	5	.400	25	20	45	2.8	20	0	3	9	8	5	36	2.3
08	LAWIN, Cam	5	0	15	3.0	2	6	.333	1	4	.250	1	2	.500	0	1	1	0.2	0	0	1_	0	0	0	6	1.2
10	DAVIS, BJ	7	0	53	7.6	1	12	.083	1	10	.100	5	6	.833	0	4	4	0.6	9	0	1_	3	1	2	8	1.1
11	JOHNSON, Demarshay	8	0	57	7.1	2	4	.500	0	0	.000	0	3	.000	5	8	13	1.6	9	0	1_	3	3	3	4	0.5
02	ALGER, Cade	4	0	14	3.5	0	5	.000	0	2	.000	2	2	1.000	1	1	2	0.5	1	0	1_	2	0	0	2	0.5
24	SCHWARZ, Ryan	3	0	13	4.3	0	3	.000	0	2	.000	0	0	.000	0	1	1	0.3	0	0	0	3	0	0	0	0.0
32	LOPEZ, Desai	2	0	7	3.5	0	1	.000	0	0	.000	0	0	.000	0	1	1	0.5	0	0	0	1_	0	0	0	0.0
	TEAM														28	40	68	4.3	0			14			0	
SAN	DIEGO STATE	16				427	947	.451	114	350	.326	269	364	.739	178	431	609	38.1	274	2	213	178	57	122	1237	77.3
OPP	ONENTS	16				369	933	.395	117	400	.293	201	274	.734	157	380	537	33.6	312	10	186	211	37	89	1056	66.0
CCO	DE DV DEDIANC.		1		01		0 T	T., 1																		
	RE BY PERIODS:		1st		2nd		<u>OT</u>	Total																		
SAN I	DIEGO STATE		600		609		28	-1,237																		

Mountain West: **3-0** (Home: 2-0, Away: 1-0)

							TOTAL			3-PTS						REBO	UNDS									
No.	Player	GP	GS	Min	Avg	FG	FGA	Pct	3FG	FGA	Pct	FT	FTA	Pct	Off	Def	Tot	Avg	PF	FO	Α	TO	Blk	Stl	Pts	Avg
13	LEDEE, Jaedon	3	3	94	31.3	25	40	.625	1	4	.250	21	32	.656	- 11	11	22	7.3	8	0	4	7	1	4	72	24.0
03	PARRISH, Micah	3	3	82	27.3	15	26	.577	4	13	.308	4	6	.667	2	8	10	3.3	8	0	5	2	1	4	38	12.7
05	BUTLER, Lamont	3	3	81	27.0	11	21	.524	3	9	.333	7	9	.778	0	3	3	1.0	3	0	8	2	0	2	32	10.7
04	PAL, Jay	3	0	61	20.3	5	10	.500	2	3	.667	- 11	13	.846	7	14	21	7.0	9	0	2	8	4	0	23	7.7
12	TRAMMELL, Darrion	3	1	78	26.0	7	22	.318	1	6	.167	4	4	1.000	3	3	6	2.0	5	0	3	1	0	3	19	6.3
25	SAUNDERS, Elijah	3	3	54	18.0	5	14	.357	2	9	.222	2	2	1.000	2	9	11	3.7	4	0	4	5	1	3	14	4.7
14	WATERS, Reese	3	2	66	22.0	5	17	.294	1	6	.167	0	0	.000	0	6	6	2.0	3	0	3	4	1	0	11	3.7
21	BYRD, Miles	3	0	36	12.0	3	5	.600	2	3	.667	2	2	1.000	0	9	9	3.0	2	0	2	2	2	0	10	3.3
40	HEIDE, Miles	3	0	21	7.0	3	4	.750	0	1_	.000	1	1	1.000	4	3	7	2.3	5	0	0	1	1	1	7	2.3
10	DAVIS, BJ	1	0	10	10.0	0	2	.000	0	1_	.000	1	2	.500	0	2	2	2.0	2	0	0	0	1	0	1	1.0
24	SCHWARZ, Ryan	1	0	2	2.0	0	0	.000	0	0	.000	0	0	.000	0	0	0	0.0	0	0	0	0	0	0	0	0.0
11	JOHNSON, Demarshay	2	0	9	4.5	0	0	.000	0	0	.000	0	0	.000	0	0	0	0.0	0	0	0	0	1	0	0	0.0
08	LAWIN, Cam	1	0	4	4.0	0	1	.000	0	1_	.000	0	0	.000	0	1	1	1.0	0	0	0	0	0	0	0	0.0
02	ALGER, Cade	1	0	2	2.0	0	0	.000	0	0	.000	0	0	.000	0	0	0	0.0	0	0	0	1	0	0	0	0.0
	TEAM														3	13	16	5.3	0			4			0	
SAN	DIEGO STATE	3				79	162	.488	16	56	.286	53	71	.746	32	82	114	38.0	49	0	31	37	13	17	227	75.7
OPP	ONENTS	3				65	167	.389	21	72	.292	35	52	.673	28	56	84	28.0	64	4	30	36	4	14	186	62.0

 SCORE BY PERIODS:
 1st
 2nd
 Total

 SAN DIEGO STATE
 116
 111
 -227

 OPPONENTS
 92
 94
 -186

513

527

16

-1,056

HOME/AWAY STATISTICS

Home: 8-0

							TOTAL			3-PTS						REBO	UNDS									
No.	Player	GP	GS	Min	Avg	FG	FGA	Pct	3FG	FGA	Pct	FT	FTA	Pct	Off	Def	Tot	Avg	PF	FO	Α	TO	Blk	Stl	Pts	Avg
13	LEDEE, Jaedon	7	7	191	27.3	50	77	.649	4	10	.400	39	53	.736	19	37	56	8.0	14	0	7	15	4	11	143	20.4
03	PARRISH, Micah	8	8	221	27.6	34	68	.500	13	35	.371	10	17	.588	6	31	37	4.6	21	0	18	7	2	13	91	11.4
14	WATERS, Reese	8	7	194	24.3	29	70	.414	12	28	.429	12	12	1.000	1	29	30	3.8	9	0	14	- 11	0	5	82	10.3
05	BUTLER, Lamont	8	8	215	26.9	28	65	.431	7	27	.259	- 11	18	.611	1	- 11	12	1.5	15	0	29	10	3	10	74	9.3
12	TRAMMELL, Darrion	7	1	168	24.0	17	46	.370	6	21	.286	17	21	.810	6	8	14	2.0	8	0	15	9	0	10	57	8.1
04	PAL, Jay	8	0	127	15.9	16	25	.640	5	9	.556	18	22	.818	6	21	27	3.4	17	0	9	15	6	0	55	6.9
25	SAUNDERS, Elijah	8	8	160	20.0	17	43	.395	5	23	.217	10	10	1.000	9	24	33	4.1	14	0	11	8	1	4	49	6.1
21	BYRD, Miles	7	0	87	12.4	8	20	.400	5	15	.333	6	7	.857	1	17	18	2.6	9	0	5	8	3	5	27	3.9
40	HEIDE, Miles	8	1	89	11.1	8	17	.471	0	2	.000	2	4	.500	18	15	33	4.1	13	0	2	6	7	4	18	2.3
10	DAVIS, BJ	5	0	48	9.6	1	12	.083	1	10	.100	5	6	.833	0	4	4	0.8	9	0	1	3	1	2	8	1.6
08	LAWIN, Cam	4	0	14	3.5	2	6	.333	1	4	.250	1	2	.500	0	1	- 1	0.3	0	0	1	0	0	0	6	1.5
02	ALGER, Cade	3	0	12	4.0	0	5	.000	0	2	.000	2	2	1.000	1	1	2	0.7	1	0	1	1	0	0	2	0.7
11	JOHNSON, Demarshay	7	0	54	7.7	2	3	.667	0	0	.000	0	3	.000	4	7	- 11	1.6	9	0	1	3	3	3	4	0.6
24	SCHWARZ, Ryan	3	0	13	4.3	0	3	.000	0	2	.000	0	0	.000	0	1	- 1	0.3	0	0	0	3	0	0	0	0.0
32	LOPEZ, Desai	2	0	7	3.5	0	1	.000	0	0	.000	0	0	.000	0	1	1	0.5	0	0	0	1	0	0	0	0.0
	TEAM														14	18	32	4.0	0			8			0	
SAN	DIEGO STATE	8				212	461	.460	59	188	.314	133	177	.751	86	226	312	39.0	139	0	114	108	30	67	616	77.0
OPP	ONENTS	8				168	450	.373	53	188	.282	82	117	.701	66	178	244	30.5	157	5	77	120	18	49	471	58.9

 SCORE BY PERIODS:
 1st
 2nd
 Total

 SAN DIEGO STATE
 318
 298
 -616

 OPPONENTS
 229
 242
 -471

Away/Neutral: 6-2 (Away: 3-2, Neutral: 3-0)

							TOTAL			3-PTS						REBO	UNDS	,								
No.	Player	GP	GS	Min	Avg	FG	FGA	Pct	3FG	FGA	Pct	FT	FTA	Pct	Off	Def	Tot	Avg	PF	FO	Α	TO	Blk	Stl	Pts	Avg
13	LEDEE, Jaedon	8	8	284	35.5	63	120	.525	6	15	.400	55	75	.733	35	41	76	9.5	19	0	15	15	5	6	187	23.4
14	WATERS, Reese	8	7	265	33.1	36	77	.468	12	29	.414	31	32	.969	1	28	29	3.6	- 11	0	10	5	5	8	115	14.4
03	PARRISH, Micah	8	8	240	30.0	26	64	.406	11	30	.367	16	25	.640	6	24	30	3.8	24	1	15	9	3	13	79	9.9
05	BUTLER, Lamont	8	8	206	25.8	24	62	.387	7	19	.368	6	19	.316	4	13	17	2.1	21	1	24	10	1	9	61	7.6
25	SAUNDERS, Elijah	8	8	196	24.5	21	47	.447	8	22	.364	7	8	.875	10	29	39	4.9	21	0	8	9	5	8	57	7.1
12	TRAMMELL, Darrion	8	1	198	24.8	18	56	.321	8	29	.276	11	14	.786	0	14	14	1.8	8	0	18	6	1	4	55	6.9
21	BYRD, Miles	6	0	79	13.2	8	23	.348	2	14	.143	4	5	.800	2	15	17	2.8	10	0	5	3	1	5	22	3.7
04	PAL, Jay	8	0	104	13.0	10	24	.417	1	3	.333	6	8	.750	12	13	25	3.1	14	0	3	3	5	11	27	3.4
40	HEIDE, Miles	8	0	67	8.4	9	12	.750	0	1	.000	0	1	.000	7	5	12	1.5	7	0	1	3	1	1	18	2.3
08	LAWIN, Cam	1	0	1	1.0	0	0	.000	0	0	.000	0	0	.000	0	0	0	0.0	0	0	0	0	0	0	0	0.0
02	ALGER, Cade	1	0	2	2.0	0	0	.000	0	0	.000	0	0	.000	0	0	0	0.0	0	0	0	1	0	0	0	0.0
10	DAVIS, BJ	2	0	5	2.5	0	0	.000	0	0	.000	0	0	.000	0	0	0	0.0	0	0	0	0	0	0	0	0.0
11	JOHNSON, Demarshay	1	0	3	3.0	0	1	.000	0	0	.000	0	0	.000	1	1	2	2.0	0	0	0	0	0	0	0	0.0
	TEAM														14	22	36	4.5	0			6			0	
SAN	DIEGO STATE	8				215	486	.442	55	162	.340	136	187	.727	92	205	297	37.1	135	2	99	70	27	55	621	77.6
OPP	ONENTS	8				201	483	.416	64	212	.302	119	157	.758	91	202	293	36.6	155	5	109	91	19	40	585	73.1
560	DE DV DEDIANC.		1.4		0J		ОТ	Takul																		

 SCORE BY PERIODS:
 1st
 2nd
 OT
 Total

 SAN DIEGO STATE
 282
 311
 28
 -621

 OPPONENTS
 284
 285
 16
 -585

WIN/LOSS STATISTICS

OPPONENTS

Wins: 14

							TOTAL			3-PTS						REBO	UNDS									
No.	Player	GP	GS	Min	Avg	FG	FGA	Pct	3FG	FGA	Pct	FT	FTA	Pct	Off	Def	Tot	Avg	PF	FO	Α	TO	Blk	Stl	Pts	Avg
13	LEDEE, Jaedon	13	13	408	31.4	95	165	.576	8	19	.421	87	117	.744	45	70	115	8.8	30	0	21	25	8	15	285	21.9
14	WATERS, Reese	14	12	390	27.9	58	127	.457	22	50	.440	33	34	.971	2	49	51	3.6	15	0	21	14	3	10	171	12.2
03	PARRISH, Micah	14	14	403	28.8	55	118	.466	20	55	.364	25	37	.676	11	47	58	4.1	36	0	31	12	5	21	155	11.1
05	BUTLER, Lamont	14	14	360	25.7	46	110	.418	12	40	.300	16	31	.516	5	23	28	2.0	30	0	44	18	4	18	120	8.6
12	TRAMMELL, Darrion	13	2	324	24.9	29	89	.326	12	44	.273	24	31	.774	6	20	26	2.0	15	0	32	12	1	12	94	7.2
25	SAUNDERS, Elijah	14	14	309	22.1	33	76	.434	12	40	.300	17	18	.944	17	49	66	4.7	28	0	17	16	6	8	95	6.8
04	PAL, Jay	14	0	206	14.7	24	45	.533	6	11	.545	24	29	.828	17	31	48	3.4	26	0	10	18	10	0	78	5.6
21	BYRD, Miles	12	0	157	13.1	15	39	.385	7	27	.259	10	12	.833	2	30	32	2.7	17	0	10	10	4	8	47	3.9
40	HEIDE, Miles	14	1	141	10.1	16	28	.571	0	3	.000	2	5	.400	24	19	43	3.1	18	0	3	8	8	4	34	2.4
10	DAVIS, BJ	6	0	49	8.2	1	12	.083	1	10	.100	5	6	.833	0	4	4	0.7	9	0	1	3	1	2	8	1.3
08	LAWIN, Cam	5	0	15	3.0	2	6	.333	1	4	.250	1	2	.500	0	1	1	0.2	0	0	1	0	0	0	6	1.2
11	JOHNSON, Demarshay	7	0	54	7.7	2	3	.667	0	0	.000	0	3	.000	4	7	- 11	1.6	9	0	1	3	3	3	4	0.6
02	ALGER, Cade	4	0	14	3.5	0	5	.000	0	2	.000	2	2	1.000	1	1	2	0.5	1	0	1	2	0	0	2	0.5
24	SCHWARZ, Ryan	3	0	13	4.3	0	3	.000	0	2	.000	0	0	.000	0	1	1	0.3	0	0	0	3	0	0	0	0.0
32	LOPEZ, Desai	2	0	7	3.5	0	1	.000	0	0	.000	0	0	.000	0	1	1	0.5	0	0	0	1	0	0	0	0.0
	TEAM														24	34	58	4.1	0			14			0	
SAN	DIEGO STATE	14				376	827	.455	101	307	.329	246	327	.752	158	387	545	38.9	234	0	193	159	53	101	1099	78.5
OPP	ONENTS	14				319	822	.388	99	348	.284	166	227	.731	135	320	455	32.5	272	9	160	184	30	77	903	64.5
	DE DV DEDIGDS																									
	RE BY PERIODS:		<u>l st</u>		2nd		<u>OT</u>	Total																		
SAN	DIEGO STATE		544		527		28	-1,099																		

Losses: 2

-903

16

							TOTAL			3-PTS						REBO	UNDS									
No.	Player	GP	GS	Min	Avg	FG	FGA	Pct	3FG	FGA	Pct	FT	FTA	Pct	Off	Def	Tot	Avg	PF	FO	Α	TO	Blk	Stl	Pts	Avg
13	LEDEE, Jaedon	2	2	67	33.5	18	32	.563	2	6	.333	7	11	.636	9	8	17	8.5	3	0	1	5	1	2	45	22.5
14	WATERS, Reese	2	2	69	34.5	7	20	.350	2	7	.286	10	10	1.000	0	8	8	4.0	5	0	3	2	2	3	26	13.0
12	TRAMMELL, Darrion	2	0	42	21.0	6	13	.462	2	6	.333	4	4	1.000	0	2	2	1.0	1	0	1	3	0	2	18	9.0
05	BUTLER, Lamont	2	2	61	30.5	6	17	.353	2	6	.333	1	6	.167	0	1	1	0.5	6	1	9	2	0	1	15	7.5
03	PARRISH, Micah	2	2	58	29.0	5	14	.357	4	10	.400	1	5	.200	1	8	9	4.5	9	1	2	4	0	5	15	7.5
25	SAUNDERS, Elijah	2	2	47	23.5	5	14	.357	1	5	.200	0	0	.000	2	4	6	3.0	7	0	2	1	0	4	11	5.5
21	BYRD, Miles	1	0	9	9.0	1	4	.250	0	2	.000	0	0	.000	1	2	3	3.0	2	0	0	1	0	2	2	2.0
04	PAL, Jay	2	0	25	12.5	2	4	.500	0	1	.000	0	1	.000	1	3	4	2.0	5	0	2	0	1	1	4	2.0
40	HEIDE, Miles	2	0	15	7.5	1	1	1.000	0	0	.000	0	0	.000	1	1	2	1.0	2	0	0	1	0	1	2	1.0
11	JOHNSON, Demarshay	1	0	3	3.0	0	1	.000	0	0	.000	0	0	.000	1	1	2	2.0	0	0	0	0	0	0	0	0.0
10	DAVIS, BJ	1	0	4	4.0	0	0	.000	0	0	.000	0	0	.000	0	0	0	0.0	0	0	0	0	0	0	0	0.0
	TEAM														4	6	10	5.0	0			0			0	
SAN	DIEGO STATE	2				51	120	.425	13	43	.302	23	37	.622	20	44	64	32.0	40	2	20	19	4	21	138	69.0
OPP	ONENTS	2				50	111	.450	18	52	.346	35	47	.745	22	60	82	41.0	40	1	26	27	7	12	153	76.5

SCORE BY PERIODS:	<u>1 s t</u>	2nd	<u>Total</u>
SAN DIEGO STATE	56	82	-138
OPPONENTS	68	85	-153

445

442

2023 CONTINENTAL TIRE MAIN EVENT

Record: 2-0 (Neutral: 2-0)

							TOTAL			3-PTS						REBO	UNDS									
No.	Player	GP	GS	Min	Avg	FG	FGA	Pct	3FG	FGA	Pct	FT	FTA	Pct	Off	Def	Tot	Avg	PF	FO	Α	TO	Blk	Stl	Pts	Avg
13	LEDEE, Jaedon	2	2	77	38.5	20	37	.541	1	3	.333	18	23	.783	12	13	25	12.5	5	0	5	3	1	3	59	29.5
14	WATERS, Reese	2	2	70	35.0	10	20	.500	4	9	.444	8	8	1.000	0	4	4	2.0	4	0	4	1	1	1	32	16.0
03	PARRISH, Micah	2	2	68	34.0	6	14	.429	3	7	.429	- 11	12	.917	0	6	6	3.0	4	0	7	3	1	3	26	13.0
25	SAUNDERS, Elijah	2	2	59	29.5	6	- 11	.545	3	4	.750	5	6	.833	5	8	13	6.5	5	0	1	3	5	1	20	10.0
05	BUTLER, Lamont	2	2	54	27.0	6	15	.400	1	3	.333	2	8	.250	3	3	6	3.0	5	0	7	2	1	5	15	7.5
04	PAL, Jay	2	0	12	6.0	3	8	.375	0	0	.000	1	2	.500	2	1	3	1.5	1	0	1	0	0	0	7	3.5
21	BYRD, Miles	2	0	21	10.5	3	6	.500	1	4	.250	0	1	.000	1	3	4	2.0	4	0	5	0	1	2	7	3.5
12	TRAMMELL, Darrion	2	0	39	19.5	2	9	.222	2	6	.333	1	3	.333	0	5	5	2.5	2	0	8	1	0	0	7	3.5
40	HEIDE, Miles	2	0	21	10.5	3	5	.600	0	0	.000	0	1	.000	4	2	6	3.0	3	0	0	0	1	0	6	3.0
10	DAVIS, BJ	1	0	1	1.0	0	0	.000	0	0	.000	0	0	.000	0	0	0	0.0	0	0	0	0	0	0	0	0.0
08	LAWIN, Cam	1	0	1	1.0	0	0	.000	0	0	.000	0	0	.000	0	0	0	0.0	0	0	0	0	0	0	0	0.0
02	ALGER, Cade	1	0	2	2.0	0	0	.000	0	0	.000	0	0	.000	0	0	0	0.0	0	0	0	1	0	0	0	0.0
	TEAM														3	7	10	5.0	0			3			0	
SAN	DIEGO STATE	2				59	125	.472	15	36	.417	46	64	.719	30	52	82	41.0	33	0	38	17	11	15	179	89.5
OPP	ONENTS	2				57	129	.442	13	47	.277	24	35	.686	24	44	68	34.0	44	2	37	23	5	10	151	75.5

 SCORE BY PERIODS:
 1st
 2nd
 OT
 Total

 SAN DIEGO STATE
 77
 87
 15
 -179

 OPPONENTS
 73
 66
 12
 -151

2023 SOCAL SHOWCASE

Record: 1-0 (Neutral: 1-0)

						TOTAL			3-PTS						REBO	UNDS									
No.	Player	GP GS	Min	Avg	FG	FGA	Pct	3FG	FGA	Pct	FT	FTA	Pct	Off	Def	Tot	Avg	PF	FO	Α	TO	Blk	Stl	Pts	Avg
14	WATERS, Reese	1 1	40	40.0	6	- 11	.545	2	3	.667	10	10	1.000	0	7	7	7.0	0	0	0	1	0	2	24	24.0
13	L <u>E</u> DEE, Jaedon	1 1	42	42.0	6	13	.462	0	2	.000	7	10	.700	2	5	7	7.0	3	0	2	0	1	1	19	19.0
12	TRAMMELL, Darrion	1 0	30	30.0	2	7	.286	1	5	.200	4	4	1.000	0	3	3	3.0	0	0	1	1	0	2	9	9.0
03	PARRISH, Micah	1 1	34	34.0	3	9	.333	1	1	1.000	1	3	.333	0	3	3	3.0	3	0	1	0	0	2	8	8.0
25	SAUNDERS, Elijah	1 1	30	30.0	2	6	.333	1	3	.333	2	2	1.000	1	4	5	5.0	4	0	2	0	0	0	7	7.0
21	BYRD, Miles	1 0	13	13.0	0	4	.000	0	4	.000	4	4	1.000	0	3	3	3.0	1	0	0	1	0	0	4	4.0
04	PAL, Jay	1 0	- 11	11.0	0	1	.000	0	0	.000	2	2	1.000	3	0	3	3.0	1	0	0	2	0	0	2	2.0
40	HEIDE, Miles	1 0	7	7.0	1	1	1.000	0	0	.000	0	0	.000	0	0	0	0.0	0	0	0	0	0	0	2	2.0
05	BUTLER, Lamont	1 1	18	18.0	0	5	.000	0	1_	.000	1	2	.500	1	3	4	4.0	3	0	1	0	0	1	1	1.0
	TEAM													0	3	3	3.0	0			0			0	
SAN	DIEGO STATE	1			20	57	.351	5	19	.263	31	37	.838	7	31	38	38.0	15	0	7	5	1	8	76	76.0
<u>OPP</u>	ONENTS	1			23	72	.319	9	38	.237	12	18	.667	21	31	52	52.0	25	_1_	7	14	_1_	3	67	<u>67.0</u>

 SCORE BY PERIODS:
 1st
 2nd
 OT
 Total

 SAN DIEGO STATE
 39
 24
 13
 -76

 OPPONENTS
 34
 29
 4
 -67

QUADRANT 1 & 2 GAMES

Record: 4-2 (Home: 1-0, Away: 1-2, Neutral: 2-0)

							TOTAL			3-PTS						REBO	UNDS									
No.	Player	GP	GS	Min	Avg	FG	FGA	Pct	3FG	FGA	Pct	FT	FTA	Pct	Off	Def	Tot	Avg	PF	FO	Α	TO	Blk	Stl	Pts	Avg
13	LEDEE, Jaedon	5	5	177	35.4	43	81	.531	4	10	.400	34	46	.739	23	26	49	9.8	- 11	0	9	11	2	5	124	24.8
14	WATERS, Reese	6	6	209	34.8	28	58	.483	10	22	.455	25	26	.962	1	28	29	4.8	9	0	10	4	3	7	91	15.2
03	PARRISH, Micah	6	6	178	29.7	16	43	.372	9	25	.360	16	22	.727	2	19	21	3.5	18	1	13	8	2	9	57	9.5
12	TRAMMELL, Darrion	6	0	137	22.8	17	43	.395	9	25	.360	9	- 11	.818	1	9	10	1.7	4	0	11	8	1	3	52	8.7
25	SAUNDERS, Elijah	6	6	142	23.7	16	36	.444	5	15	.333	5	6	.833	8	20	28	4.7	18	0	6	7	5	6	42	7.0
05	BUTLER, Lamont	6	6	151	25.2	15	43	.349	3	11	.273	3	14	.214	3	7	10	1.7	18	1	18	7	1	8	36	6.0
04	PAL, Jay	6	0	87	14.5	11_	22	.500	2	5	.400	6	10	.600	6	9	15	2.5	9	0	5	1	2	11	30	5.0
21	BYRD, Miles	5	0	61	12.2	8	19	.421	2	- 11	.182	2	3	.667	2	9	- 11	2.2	9	0	5	3	1	7	20	4.0
40	HEIDE, Miles	6	1	56	9.3	5	8	.625	0	0	.000	0	1	.000	7	6	13	2.2	10	0	0	4	4	1	10	1.7
11	JOHNSON, Demarshay	2	0	19	9.5	1	3	.333	0	0	.000	0	0	.000	1	1	2	1.0	4	0	1	2	0	0	2	1.0
08	LAWIN, Cam	1	0	1	1.0	0	0	.000	0	0	.000	0	0	.000	0	0	0	0.0	0	0	0	0	0	0	0	0.0
02	ALGER, Cade	1	0	2	2.0	0	0	.000	0	0	.000	0	0	.000	0	0	0	0.0	0	0	0	1	0	0	0	0.0
10	DAVIS, BJ	2	0	5	2.5	0	0	.000	0	0	.000	0	0	.000	0	0	0	0.0	0	0	0	0	0	0	0	0.0
	TEAM														9	13	22	3.7	0			4			0	
SAN	DIEGO STATE	6				160	356	.449	44	124	.355	100	139	.719	63	147	210	35.0	110	2	78	60	21	47	464	77.3
OPP	ONENTS	6				155	356	.435	43	139	.309	87	122	.713	67	152	219	36.5	116	3	86	75	15	35	440	73.3

SCORE BY PERIODS:	l st	2nd	01	lotal
SAN DIEGO STATE	204	245	15	-464
OPPONENTS	202	226	12	-440

TEAM GAME-BY-GAME

Opponent	Site/Date	FG-FGA	Pct	3P-3PA	Pct	FT-FTA	Pct	Off-Def	Tot	PF	AT	TO	ST	BS	1st-2nd	Pts
at (17/15) SDSU	H	28-62	.452	9-31	.290	18-28	.643	11-31	42	21	19	14	12	5	37-46	83
Cal State Fullerton	11/6	20-61	.328	5-24	.208	12-18	.667	13-29	42	22	9	18	7	2	35-22	57
(17/15) SDSU	A	28-56	.448	5-18	.278	8-13	.615	7-25	32	18	10	13	11	3	28-37	65
at Brigham Young	11/10	26-61	.426	10-27	.370	12-16	.750	12-30	42	19	13	14	6	2	33-41	74
at (rv/rv) SDSU	H	28-58	.483	9-24	.375	23-30	.767	12-22	34	19	20	18	11	3	47-41	88
Long Beach State	11/14	27-54	.500	7-17	.412	15-20	.750	3-21	24	25	10	18	12	4	39-37	76
(rv/rv) SDSU	N	29-56	.518	6-14	.429	15-23	.652	13-27	40	14	19	9	5	7	34-45	79
vs. (rv/rv) Saint Mary's	11/17	21-61	.344	6-24	.250	6-14	.429	16-17	33	17	10	10	3	3	33-21	54
(rv/rv) SDSU	N	30-69	.435	9-22	.409	31-41	.756	17-25	42	19	19	8	10	4	43-42-15	100
vs. Washington	11/19	36-68	.529	7-23	.304	18-21	.857	8-27	35	27	27	13	7	2	40-45-12	97
(rv/rv) SDSU	N	20-57	.351	5-19	.263	31-37	.838	7-31	38	15	7	5	8	1	39-24-13	76
vs. California	11/25	23-72	.319	9-38	.237	12-18	.667	21-31	52	26	7	14	3	1	34-29-4	67
at (rv/rv) SDSU	H	26-57	.456	8-25	.320	11-16	.688	12-33	45	15	17	14	8	3	41-30	71
Point Loma Nazarene	11/27	17-58	.293	9-33	.273	8-9	.889	9-22	31	17	11	12	6		26-25	51
(rv/rv) SDSU	A	26-63	.413	8-21	.381	3-4	.750	14-29	43	11	15	10	2	4	30-33	63
at UC San Diego	12/1	23-58	.397	10-29	.345	6-7	.857	5-23	28	10	12	4	5	4	31-31	62
(25/rv) SDSU	A	25-62	.403	8-25	.320	15-24	.625	13-19	32	22	10	6	10	1	28-45	73
at Grand Canyon	12/5	24-50	.480	8-25	.320	23-31	.742	10-30	40	21	13	13	6	5	35-44	79
at (25/rv) SDSU	H	18-47	.383	8-20	.400	19-22	.864	5-26	31	20	11	13	6	3	33-30	63
UC Irvine	12/9	23-57	.404	7-21	.333	9-15	.600	10-24	34	19	9	12	6	1	24-38	62
at (rv/rv) SDSU	H	33-72	.458	7-23	.304	18-20	.900	19-31	50	14	12	13	8	4 2	52-39	91
Saint Katherine	12/19	19-58	.328	10-28	.357	9-9	1.000	5-20	25	16	10	18	4		22-35	57
at (rv/rv) SDSU	H	27-60	.450	8-27	.296	12-19	.632	8-25	33	20	14	7	9	3	34-40	74
Stanford	12/21	20-49	.408	3-20	.150	17-19	.895	6-26	32	17	11	16	3	2	32-24	60
(rv/rv) SDSU	A	32-64	.500	8-25	.320	12-16	.750	8-25	33	17	9	11	5	3	38-46	84
at (13/16) Gonzaga	12/29	25-59	.424	5-19	.263	19-25	.760	11-24	35	13	14	13	7	2	37-37	74
at (rv/rv) SDSU	H	30-57	.526	5-22	.227	9-12	.750	8-31	39	13	13	12	4	6	39-35	74
Fresno State	1/3	19-55	.345	4-15	.267	5-15	.333	9-19	28	17	7	12	4	1	26-21	47
at (rv/rv) SDSU	H	22-48	.458	5-16	.313	23-30	.767	11-27	38	17	8	17	9	3	35-37	72
UNLV	1/6	23-58	.397	8-30	.267	7-12	.583	11-17	28	24	10	14	7		25-36	61
(19/19) SDSU	A	27-57	.474	6-18	.333	21-29	.724	13-24	37	19	10	8	4	4	42-39	81
at San Jose State	1/9	23-54	.426	9-27	.333	23-25	.920	8-20	28	23	13	10	3	0	41-37	78

INDIVIDUAL GAME-BY-GAME (POINTS/REBOUNDS/ASSISTS)

	0	2	3	4	5	8	10	11	12	13	14	21	24	25	32	40	42
Opponent	Magoon Gwath	Cade Alger	Micah Parrish	Jay Pal	Lamont Butler	Cam Lawin	BJ Davis	Demarshay Johnson Jr.	Darrion Trammell	Jaedon LeDee	Reese Waters	Miles Byrd	Ryan Schwarz	Elijah Saunders	Desai Lopez	Miles Heide	Ryan Radd
CAL STATE FULLERTON	INJ	INJ	17/6/3	3/1/1	8/4/7	0/0/1	0/0/0	0/2/0	INJ	27/10/1	15/3/3	1/3/2	0/0/0	9/5/1	DNP	3/5/0	DNP
at Brigham Young	DNT	DNT	5/6/1	2/2/1	9/0/3	DNP	0/0/0	INJ	7/1/0	21/7/1	15/4/2	INJ	DNP	6/4/2	DNT	0/1/0	DNT
LONG BEACH STATE	INJ	INJ	13/5/2	2/2/3	14/2/4	DNP	0/0/0	INJ	4/2/6	27/11/2	15/2/1	INJ	INJ	11/6/0	DNP	2/2/2	DNP
#vs. Saint Mary's	DNT	0/0/0	11/5/4	2/2/0	8/3/3	0/0/0	0/0/0	INJ	4/2/4	25/8/2	19/4/2	2/2/4	DNT	4/5/0	DNT	4/4/0	DNT
#vs. Washington	DNT	DNP	15/1/3	5/1/1	7/3/4	DNP	DNP	INJ	3/3/4	34/17/3	13/0/2	5/2/1	DNT	16/8/1	DNT	2/2/0	DNT
^vs. California	INJ	DNP	8/3/1	2/3/0	1/4/1	DNP	DNP	DNP	9/3/1	19/7/2	24/7/0	4/3/0	INJ	7/5/2	DNT	2/0/0	DNT
POINT LOMA NAZARENE	INJ	0/0/0	5/5/4	6/3/1	10/3/3	0/0/0	2/0/0	0/1/0	8/3/5	15/13/0	14/4/2	3/1/0	INJ	4/4/2	0/0/0	4/1/0	DNP
at UC San Diego	INJ	DNP	15/10/1	0/2/0	10/2/5	DNP	DNP	DNP	4/3/5	13/10/2	4/4/0	INJ	DNP	13/5/1	DNP	4/1/1	DNP
at Grand Canyon	INJ	DNT	10/3/1	2/2/1	6/1/6	DNP	DNP	0/2/0	11/1/1	24/10/0	11/4/1	2/3/0	DNP	5/2/0	DNT	2/1/0	DNT
UC IRVINE	INJ	INJ	14/5/3	15/4/2	2/1/2	DNP	DNP	2/0/1	10/2/1	INJ	11/12/1	2/0/0	DNP	7/4/2	DNP	0/3/0	DNP
SAINT KATHERINE	INJ	2/2/1	7/2/1	10/3/0	6/1/3	6/0/0	5/2/1	2/8/0	10/0/0	17/6/0	15/1/2	3/6/1	0/1/0	4/3/3	0/1/0	4/9/0	DNP
STANFORD	INJ	DNP	10/5/3	6/2/0	18/0/4	DNP	DNP	0/0/0	6/1/2	16/4/2	8/3/3	8/2/0	DNP	2/5/0	DNP	0/7/0	DNP
at Gonzaga	INJ	DNP	2/1/1	4/4/0	4/2/1	DNP	DNP	DNP	17/1/1	20/7/3	22/5/2	9/4/0	DNP	4/5/1	DNT	2/2/0	DNT
*FRESNO STATE	INJ	0/0/0	11/7/2	6/6/2	11/1/4	0/1/0	1/2/0	0/0/0	9/4/0	21/1/2	0/2/0	3/2/2	0/0/0	7/4/1	DNP	5/4/0	DNP
*UNLV	DND	DNP	14/2/0	7/6/0	5/0/3	DND	DNP	0/0/0	10/2/1	20/11/0	4/3/2	7/4/0	DNP	5/2/2	DNP	0/2/0	DNP
*at San Jose State	DND	DNP	13/1/3	10/9/0	16/2/1	DNT	DNP	DNP	0/0/2	31/10/2	7/1/1	0/3/0	DNP	2/5/1	DND	2/1/0	DNT

*at New Mexico

*NEVADA

*at Boise State

*WYOMING

*at Colorado State

*UTAH STATE

*at Air Force

*at Nevada

*COLORADO STATE *NEW MEXICO

*at Utah State

*at Fresno State

*SAN JOSE STATE

*at UNLV

*BOISE STATE

+vs. (MWC-QF)

+vs. MWC-SF)

+vs. (MWC-CH)

Red indicates players started. CD — Did Not Play-Coach's Decision. DND - Did Not Dress. DNT - Did Not Travel. INJ — Did Not Play-Injured. SUSP - Suspension. Caps denotes home game. # - Continental Tires Main Event (T-Mobile Arena; Las Vegas, Nev.). ^ - SoCal Showcase (The Pavillion; San Juan Capistrano, Calif.). * - Mountain West Game. + - Mountain West Men's Basketball Championship (Thomas & Mack Center; Las Vegas, Nevada).

STARTING LINEUPS

F	F	G	G	G	W-L	Record As SDSU Starter	Season	Career*
LeDee	Saunders	Waters	Parrish	Butler	11-2	Lamont Butler	14-2	65-16
LeDee	Saunders	Trammell	Parrish	Butler	2-0	Miles Heide	1-0	1-0
Pal	Saunders	Waters	Parrish	Butler	1-0	Jaedon LeDee	13-2	14-2
						Micah Parrish	14-2	15-2
						Elijah Saunders	14-2	14-2
						Darrion Trammell	2-0	32-8
						Ranca Waters	12.2	12-2

^{* -} Aztec career

INDIVIDUAL SUPERLATIVES

Category	San Diego State	Opponent
Points Scored	34, Jaedon LeDee vs. Washington (11-19-23)	23 - 3x; last: Maur Tablada, Saint Katherine (12-19-23)
Field Goals	10 - 2x; last: Jaedon LeDee vs. Washington (11-19-23)	9 - 2x; last: Jaylon Tyson, California (11-25-23)
Field Goals Attempted	20, Jaedon LeDee vs. Washington (11-19-23)	21, Jaylon Tyson, California (11-25-23)
Highest FG Percentage (min. 5 made)	.833 (5-of-6), Elijah Saunders at UC San Diego (12-1-23)	.667 (6-of-9), Maxime Raynaud, Stanford (12-21-23)
Highest FG Percentage (min. 10 made)	.588 (10-17), Jaedon LeDee vs. Saint Mary's (11-17-23)	
3-Point Field Goals Made	5, Micah Parrish vs. Cal State Fullerton (11-6-23)	5 -2x; last Maur Tablada, Saint Katherince (12-19-23)
3-Point Field Goals Attempted	7 - 2x; last: Darrion Trammell at Gonzaga (12-29-23)	11, Moses Wood, Washington (11-19-23)
3-Point Field Goal Percentage (min. 4 made)	.833 (5-of-6), Micah Parrish vs. Cal State Fullerton (11-6-23)	.714 (5-of-7), Luke Smith, Point Loma Nazarene (11-27-23)
3-Point Field Goal Percentage (min. 5 made)	.833 (5-of-6), Micah Parrish vs. Cal State Fullerton (11-6-23)	.714 (5-of-7), Luke Smith, Point Loma Nazarene (11-27-23)
Free Throws	14 - 2x; last: Jaedon LeDee at San Jose State (1-9-24)	9, Ray Harrison, Grand Canyon (12-5-23)
Free Throws Attempted	19, Jaedon LeDee at San Jose State (1-9-24)	10, Ray Harrison, Grand Canyon (12-5-23)
Free Throw Percentage (min. 7 made)	1.000 (10-of-10) - 2x; last: Reese Waters vs. California (11-25-23)	1.000 (8-of-8) Myron Amey Jr., San Jose State (1-9-24)
Free Throw Percentage (min. 10 made)	1.000 (10-of-10) - 2x; last: Reese Waters vs. California (11-25-23)	
Offensive Rebounds	9, Jaedon LeDee vs. Washington (11-19-23)	8, Fardaws Aimaq, California (11-25-23)
Defensive Rebounds	12, Reese Waters vs. UC Irvine (12-9-23)	10, Fardaws Aimaq, California (11-25-23)
Total Rebounds	17, Jaedon LeDee vs. Washington (11-19-23)	18, Fardaws Aimaq, California (11-25-23)
Assists	7, Lamont Butler vs. Cal State Fullerton (11-6-23)	13, Paul Mulcahy, Washington (11-19-23)
Blocked Shots	4, Elijah Saunders vs. Saint Mary's (11-17-23)	2 - 6x; last: Tyon Grant-Foster, Grand Canyon (12-5-23)
Steals	5, Lamont Butler vs. Washington (11-19-23)	4 - 3x; last: Derin Saran, UC Irvine (12-9-23)
Minutes Played	42:22, Jaedon LeDee vs. California (11-25-23)	42:28, Sahvir Wheeler, Washington (11-19-23)

TEAM SUPERLATIVES

CDC11 111 1	45411	4 .		
SDSU High	SDSU Low	Category	Opponent High	Opponent Low
100, vs. Washington (11-19-23)	63 - 2x; last: vs. UC Irvine (12-9-23)	Points Scored	97, Washington (11-19-23)	47, Fresno State (1-3-24)
33, vs. Saint Katherine (12-19-23)	18, vs. UC Irvine (12-9-23)	Field Goals	36, Washington (11-19-23)	17, Point Loma Nazarene (11-27-23)
72, vs. Saint Katherine (12-19-23)	47, vs. UC Irvine (12-9-23)	Field Goals Attempted	72, California (11-25-23)	49, Stanford (12-21-23)
.526, vs. Fresno State (1-3-24)	.351, vs. California (11-25-23)	FG Percentage	.529, Washington (11-19-23)	.293, Point Loma Nazarene (11-27-23)
9 - 3x; last: vs. Washington (11-19-23)	5 - 4x; last: vs. UNLV (1-6-24)	3-Point Field Goals Made	10 - 3x; last: Saint Katherine (12-19-23)	3, Stanford (12-21-23)
31, vs. Cal State Fullerton (11-6-23)	14, vs. Saint Mary's (11-17-23)	3-Point Field Goals Attempted	38, California (11-25-23)	15, Fresno State (1-3-24)
.429, vs. Saint Mary's (11-17-23)	.227, vs. Fresno State (1-3-24)	3-Point Field Goal Percentage	.412, Long Beach State (11-14-23)	.150, Stanford (12-21-23)
31 - 2x; last: vs. California (11-25-23)	3, at UC San Diego (12-1-23)	Free Throws Made	23- 2x; last: San Jose State (1-9-24)	5, Fresno State (1-3-24)
41, vs. Washington (11-19-23)	4, at UC San Diego (12-1-23)	Free Throws Attempted	31, Grand Canyon (12-5-23)	7, UC San Diego (12-1-23)
.900, vs. Saint Katherine (12-19-23)	.615, at Brigham Young (11-10-23)	Free Throw Percentage	1.000, Saint Katherine (12-19-23)	.333, Fresno State (1-3-24)
19, vs. Saint Katherine (12-19-23)	5, vs. UC Irvine (12-9-23)	Offensive Rebounds	21, California (11-25-23)	3, Long Beach State (11-14-23)
33, vs. Point Loma Nazarene (11-27-23)	22, vs. Long Beach State (11-14-23)	Defensive Rebounds	31, California (11-25-23)	17 - 2x; last: UNLV (1-6-24)
50, vs. Saint Katherine (12-19-23)	31, vs. UC Irvine (12-9-23)	Total Rebounds	52, California (11-25-23)	24, Long Beach State (11-14-23)
22, at Grand Canyon (12-5-23)	11, at UC San Diego (12-1-23)	Fouls	27, Washington (11-19-23)	10, UC San Diego (12-1-23)
1 - 2x; last: at Grand Canyon (12-5-23)	0 - 13x; last: at San Jose State (1-9-24)	Fouled Out	2 - 3x; last: UNLV (1-6-24)	0 - 8x; last: Gonzaga (12-29-23)
20, vs. Long Beach State (11-14-23)	7, vs. California (11-25-23)	Assists	27, Washington (11-19-23)	7 - 2x; last: Fresno State (1-3-24)
18, vs. Long Beach State (11-14-23)	5, vs. California (11-25-23)	Turnovers	18 - 3x; last: Saint Katherine (12-19-23)	4, UC San Diego (12-1-23)
7, vs. Saint Mary's (11-17-23)	1 - 2x; last: at Grand Canyon (12-5-23)	Blocked Shots	5, Grand Canyon (12-5-23)	O, San Jose State (1-9-24)
12, vs. Cal State Fullerton (11-6-23)	2, at UC San Diego (12-1-23)	Steals	12, Long Beach State (11-14-23)	3 - 4x; last: San Jose State (1-9-24)
,	, , , , , , , , , , , , , , , , , , , ,		, ,	,
52 (1st), vs. Saint Katherine (12-19-23)	24 (1st), vs. California (11-25-23)	Points/Half	45 (2nd), Washington (11-19-23)	21 - 2x: last: (2nd), Fresno State (1-3-24)
.594, vs. Saint Mary's (11-17-23)	.222 (2nd), vs. California (11-25-23)	FG Percentage/Half	.600 (2nd), Grand Canyon (12-5-23)	.241 (1st), Point Loma Nazarene (11-27-23)
5, vs. Long Beach State (11-14-23)	2 - 2x; last: vs. California (11-25-23)	Double-Figure Scorers	5 - 2x; last: Washington (11-19-23)	1, Fresno State (1-3-24)
+25, vs. Saint Katherine (12-19-23)	-14, vs. California (11-25-23)	Rebound Margin	+14, California (11-25-23)	-25, Saint Katherine (12-19-23)
+30, vs. Saint Katherine (12-19-23)	-7, at Grand Canyon (12-5-23)	Halftime Scoring Margin	7, Grand Canyon (12-5-23)	-30, Saint Katherine (12-19-23)

BIGGEST LEADS/TIME IN LEAD/SPECIALTY STATISTICS

				SDSU Big	Opp Big			SDSU in	Opp in		Pa	int	Off	TOs	2nd	Ch.	Ber	nch
Date	Opponent	S	DSU Result	Lead	Lead	Ties	LC	Lead	Lead	Tied	SD	Орр	SD	Орр	SD	Орр	SD	Орр
Nov. 6	CAL STATE FULLERTON	W	83-57	27	0	1	0	! 39:18	0:00	0:42	36	30	22	16	7	12	7	17
Nov. 10	at Brigham Young	L	65-74	7	11	6	9	16:49	20:07	3:04	22	26	10	11	8	6	9	42
Nov. 14	LONG BEACH STATE	W	88-76	16	0	1	0	! 38:19	0:00	1:41	38	34	19	20	13	5	8	27
Nov. 17	#vs. Saint Mary's	W	79-54	28	6	6	8	22:38	14:01	3:21	44	30	11	11	12	11	12	11
Nov. 19	#vs. Washington	W	ot-100-97	12	7	11	13	22:45	15:46	6:29	28	46	22	13	17	12	15	17
Nov. 25	^vs. California	W	ot-76-67	12	5	7	5	35:34	2:58	6:28	14	26	15	8	7	8	17	11
Nov. 27	POINT LOMA NAZARENE	W	71-51	26	4	0	1	! 35:30	3:06	1:24	36	14	14	4	4	5	23	8
Dec. 1	at UC San Diego	W	63-62	2	14	6	3	0:28	35:38	3:54	32	18	10	13	13	0	8	10
Dec. 5	at Grand Canyon	L	73-79	3	13	7	10	4:17	32:58	2:45	20	26	11	5	9	16	17	3
Dec. 9	UC IRVINE	W	63-62	16	6	4	5	24:05	13:10	2:45	18	30	10	13	9	20	29	26
Dec. 19	SAINT KATHERINE	W	91-57	37	7	1	1	34:15	4:34	1:11	46	12	33	2	19	2	42	4
Dec. 21	STANFORD	W	74-60	15	5	9	10	22:52	11:16	5:52	32	28	15	6	10	4	20	10
Dec. 29	at Gonzaga	W	84-74	15	8	8	6	24:11	12:49	3:00	40	36	21	19	10	11	32	11
Jan. 3	*FRESNO STATE	W	74-47	31	2	0	3	! 38:33	0:39	0:48	38	30	18	12	9	9	24	15
Jan. 6	*UNLV	W	72-61	16	0	0	0	! 39:11	0:00	0:49	28	28	13	19	10	11	18	12
Jan. 9	*at San Jose State	W	81-78	8	3	14	15	23:08	8:42	8:10	38	24	14	6	18	9	12	9

Caps denotes home game. ! - Game in which San Diego State never trailed in the second half. D - Game what was played during the day (tip prior to 5 p.m. local time). # - Continental Tire Main Event (T-Mobile Arena; Las Vegas, Nev.). ^ - SoCal Showcase (The Pavillion; San Juan Capistrano, Calif.). * — Mountain West Game. + - Mountain West Men's Basketball Championship (Thomas & Mack Center; Las Vegas, Nevada).

LARGEST LEADS/DEFICITS

LEADS AND DEFICITS	SEASON	MOUNTAIN WEST GAME
SDSU Biggest Halftime Lead	30, vs. Saint Katherine (12-19-23)	13, vs. Fresno State (1-3-24)
SDSU Biggest Halftime Lead Lost	9, vs. UC Irvine (12-9-23)	
SDSU Biggest Halftime Lead Lost in a Loss		
SDSU Biggest Halftime Deficit	7, at Grand Canyon (12-5-23)	
SDSU Biggest Halftime Deficit Overcome	7, at Grand Canyon (12-5-23)	
SDSU Biggest Halftime Deficit Overcome for Victory	1, at UC San Diego (12-1-23)	
SDSU Biggest Lead	37, vs. Saint Katherine (12-19-23)	31, vs. Fresno State (1-3-24)
SDSU Biggest Lead Lost	16, vs. UC Irvine (12-9-23)	8, at San Jose State (1-9-24)
SDSU Biggest Lead Lost in a Loss	7, at Brigham young (11-10-23)	
SDSU Biggest Deficit	14, at UC San Diego (12-1-23)	3, at San Jose State (1-9-24)
SDSU Biggest Deficit Overcome	14, at UC San Diego (12-1-23)	3, at San Jose State (1-9-24)
SDSU Biggest Deficit Overcome in a Victory	14, at UC San Diego (12-1-23)	3, at San Jose State (1-9-24)

LARGEST SAN DIEGO STATE RUNS (runs of at least 10-0)

					SDSU First	Opponent	SDSU	SDSU	SDSU	Opp.	Opp.	Opp.	San Diego State
Date	Opponent	Run	H Tir	<u>ne Elapsed</u>	Scored	Scored	FGM-A	3FG-A	FTM-A	FGM-A	3FG-A	FTM-A	Points By:
Nov. 6	CAL STATE FULLERTON	14-0	1st	4:42	19:18	14:36	5-8	2-4	2-3	0-9	0-5	0-0	LeDee 6, Saunders, 5, Waters 3
Nov 14	LONG BEACH STATE	10-0	1 st	1:56	12:14	10:18	4-4	2-2	0-1	0-2	0-0	0-0	Butler 5, Parrish 3, Pal 2
Nov. 17	#vs. Saint Mary's	11-0	2nd	3:28	16:38	13:10	4-5	1-1	2-2	0-4	0-3	0-1	LeDee 8, Waters 3
		14-0	2nd	3:47	6:49	3:02	5-5	1-1	0-0	0-7	0-4	0-0	LeDee 5, Trammell 3, Butler 2,
													Saunders 2, Waters 2
Nov. 27	POINT LOMA NAZARENE	14-0	1st	3:59	17:35	13:36	6-7	4-4	0-0	0-6	0-5	0-0	Waters 8, LeDee 5, Butler 3
		10-0	2nd	6:22	11:29	5:07	4-11	4-7	0-0	0-10	0-5	0-0	Trammell 5, Waters 3, Butler 2
Dec. 1	at UC San Diego	13-0	2nd	5:13	6:57	1:46	5-7	2-3	1-1	0-8	0-4	0-0	Butler 8, Parrish 3, LeDee 2
Dec. 9	UC IRVINE	11-0	1st/2nd	4:26	1:27/1st	17:01/2nd	3-6	1-2	2-2	0-8	0-5	0-0	Saunders 7, Johnson Jr. 2, Trammell 2
Dec. 19	SAINT KATHERINE	20-0	1st	6:54	11:22	4:28	9-18	2-6	0-0	0-9	0-6	0-0	Waters 8, Heide 4, Pal 4, LeDee 2,
													Saunders 2
		12-0	1st/2nd	5:01	3:10/1st	18:09/2nd	3-6	0-1	6-7	0-5	0-1	0-0	Waters 4, Butler 2, Pal 2, Saunders 2,
													Trammell 2
Dec. 21	STANFORD	11-0	2nd	4:16	18:37	14:21	5-8	0-2	1-2	0-5	0-3	0-0	LeDee 5, Waters 4, Butler 2
Dec. 29	at Gonzaga	10-0	1st	2:17	13:22	11:05	3-4	2-2	2-2	0-2	0-1	0-0	Trammell 6, LeDee 2, Parrish 2
		11-0	1st/2nd	2:55	1:25/1st	18:30/2nd	5-7	1-3	0-0	0-4	0-2	0-0	Butler 4, Trammell 3, Saunders 2,
													Waters 2
Jan. 3	*FRESNO STATE	12-0	2nd	3:50	18:08	14:18	5-5	1-1	1-1	0-6	0-2	0-0	Butler 7, LeDee 5
Jan. 6	*UNLV	10-0	1st	4:01	16:36	12:35	3-5	1-2	3-3	0-7	0-4	0-0	LeDee 4, Butler 3, Byrd 3

Caps denotes home game. D - Game what was played during the day. # - Continental Tires Main Event (T-Mobile Arena; Las Vegas, Nev.). ^ - SoCal Showcase (The Pavillion; San Juan Capistrano, Calif.). * — Mountain West Game. + - Mountain West Men's Basketball Championship (Thomas & Mack Center; Las Vegas, Nevada).

MISCELLANEOUS STATISTICS

	SDSU Team	Leader		Games With					Double-Doubles-	
SEASON	Points	Rebounds	Assists	10+ Pts	20+Pts	30+Pts	10+Rebs	10+Ast	Point/Reb.	Point/Ast.
ALGER, Cade										
BUTLER, Lamont	1		9	6						
BYRD, Miles			1							
DAVIS, BJ										
GWATH, Magoon										
HEIDE, Miles		2								
JOHNSON JR., Demarshay										
LAWIN, Cam										
LEDEE, Jaedon	11	12	2	15	10	2	8		8	
PAL, Jay	1			3						
PARRISH, Micah	1	2	3	11			1		1	
RAAD, Ryan										
SAUNDERS, Elijah			2	3						
SCHWARZ, Ryan										
TRAMMELL, Darrion			5	5						
WATERS, Reese	2	2		11	2		1		1	

44 0 110	SDSU/Tean	n Leader		Games With -					Double-Doubles-	
CAREER	Points	Rebounds	Assists	10+ Pts	20+Pts	30+Pts	10+Rebs	10+Ast	Point/Reb.	Point/Ast.
ALGER, Cade										
BUTLER, Lamont	7		31	32	1					
BYRD, Miles			1							
DAVIS, BJ										
GWATH, Magoon										
HEIDE, Miles		2								
JOHNSON JR., Demarshay										
LAWIN, Cam										
LEDEE, Jaedon	16	25	3	34	13	2	12		10	
PAL, Jay	10	22	3	30	3		8		7	
PARRISH, Micah	3	4	4	53	3		6		5	
RAAD, Ryan										
SAUNDERS, Elijah		1	2	3						
SCHWARZ, Ryan										
TRAMMELL, Darrion	6		23	72	26	5		1		
WATERS, Reese	6	2	1	27	3		1		1	

Elijah Saunders vs. Washington (11-19-23)

SEASON BESTS

DUNKS	Season	Gm. High
Jaedon LeDee	10	2
Elijah Saunders	6	2
Lamont Butler	5	2
Miles Heide		2
Jay Pal	3	1
Micah Parrish	2	2
Reese Waters	2	1
Miles Byrd	1	1
Demarshay Johnson Jr.	1	1
TOTAL	34	2
TOP SCORING PERFORMANCES		
Jaedon LeDee vs. Washington (11-19-23)		34
Jaedon LeDee at San Jose State (1-9-24)		31
Jaedon LeDee vs. Long Beach State (11-14-23)		27
Jaedon LeDee vs. Cal State Fullerton (11-6-23)		27
Jaedon LeDee vs. Saint Mary's (11-17-23)		25
Jaedon LeDee at Grand Canyon (12-5-23)		24
Reeese Waters vs. California (11-25-23)		24
Reese Waters at Gonzaga (12-29-23)		22
Jaedon LeDee vs. *Fresno State (1-3-24)		21
Jaedon LeDee at Brigham Young (11-10-23)		21
Jaedon LeDee vs. *UNLV (1-6-24)		20
Jaedon LeDee at Gonzaga (12-29-23)		20
Jaedon LeDee vs. California (11-25-23)		19
Reese Waters vs. Saint Mary's (11-17-23)		19
Lamont Butler vs. Stanford (12-21-23)		18
Darrion Trammell at Gonzaga (12-29-23)		17
Jaedon LeDee vs. Saint Katherine (12-19-23)		17
Micah Parrish vs. Cal State Fullerton (11-6-23)		17
Lamont Butler at San Jose State (1-9-24)		
Jaedon LeDee vs. Stanford (12-21-23)		16

TOP REBOUNDING PERFORMANCES	
TOP REBOUNDING PERFORMANCES Jaedon LeDee vs. Washington (11-19-23)	17
Jaedon LeDee vs. Point Loma Nazarene (11-27-23)	13
Reese Wateres vs. UC Irvine (12-9-23)	
Jaedon LeDee vs. *UNLV (1-6-24)	
Jaedon LeDee vs. Long Beach State (11-14-23)	
Jaedon LeDee at San Jose State (1-9-24)	1
Jaedon LeDee at Grand Canvon (12-5-23)	10
Jaedon LeDee at UC San Diego (12-1-23)	10
Micah Parrish at UC San Diego (12-1-23)	10
Jaedon LeDee vs. Cal State Fullerton (11-6-23)	10
Jay Pal at San Jose State (1-9-24)	
Jay Pal at San Jose State (1-9-24)	
Demarshay Johnson Jr. vs. Saint Katherine (12-19-23)	
Elijah Saunders vs. Washington (11-19-23)	
Jaedon LeDee vs. Saint Mary's (11-17-23)	{
TOP ASSISTS PERFORMANCES	
Lamont Butler vs. Cal State Fullerton (11-6-23)	
Lamont Butler at Grand Canyon (12-5-23)	
Darrion Trammell vs. Long Beach State (11-14-23)	
Lamont Butler at UC San Diego (12-1-23)	
Darrion Trammell at UC San Diego (12-1-23)	
Darrion Trammell vs. Point Loma Nazarene (11-27-23)	
TOD A DOUGT TO DEDECOM ANGEC	
TOP 3-POINT FG PERFORMANCES Micah Parrish vs. Cal State Fullerton (11-6-23)	
Mican Parrish vs. Cal State Fullerton (11-6-23)	
Reese Waters at Gonzaga (12-29-23)	
Darrion Trammell at Gonzaga (12-29-23)	
Lamont Butler vs. Stanford (12-21-23)	
Reese Waters vs. Saint Katherine (12-19-23)	

	Elijah Saunders at UC San Diego (12-1-23)
١	Elijah Saunders vs. Washington (11-19-23)
l	Reese Waters vs. Point Loma Nazarene (11-27-23)
l	Reese Waters vs. Saint Mary's (11-17-23)
ĺ	Reese Waters vs. Long Beach State (11-14-23)

GAMES MISSED	
Magoon Gwath	15
Ryan Schwarz	.6
Demarshay Johnson Jr.	.4
Cade Alger	. 5
Miles Byrd	
Darrion Trammell	.1

 $^{^*}$ - conference game. $^{\wedge}$ - conference tournament game. red - career high

SEASON/CAREER HIGHS

#2 • CADE ALGER

	Season	Career
Points	2 vs. Saint Katherine, 12-19-23	6 vs. Wyoming*, 1-30-21
Rebounds	2 vs. Saint Katherine, 12-19-23	2 - 3x; last: vs. Saint Katherine, 12-19-23
Assists	1 vs. Saint Katherine, 12-19-23	1 vs. Saint Katherine, 12-19-23
Steals		1 - 2x; last: vs. Long Beach State, 11-30-21
Blocked Shots		1 vs. UNLV*, 1-24-22
Minutes	7:50 vs. Saint Katherine, 12-19-23	7:50 vs. Saint Katherine, 12-19-23
10+ Scoring Games	·	

#3 • MICAH PARRISH (+ - at Oakland)

	Season	Career
Points	17 vs. Cal State Fullerton, 11-6-23	20 - 3x; last Wright State+, 3-3-22
Rebounds	10 at UC San Diego, 12-1-23	12 - 3x; last: at West Virginia+, 11-9-21
Assists	4 - 2x; last: vs. PLNU, 11-27-23	4 - 7x; last: vs. PLNU, 11-27-23
Steals	4 - 3x; last: at Grand Canyon, 12-5-23	4 - 10x; last: at Grand Canyon, 12-5-23
Blocked Shots	2 vs. Long Beach State, 11-14-23	2 - 8x; last: vs. Long Beach State, 11-14-23
Minutes	37:11, vs. Washington, 11-19-23	48:09 at Milwaukee+, 2-20-21
20+ Scoring Games	<u> </u>	3 times (1-2)
10+ Scoring Games	11 times (10-1)	53 times (34-19)
10+ Rebounding Games	1 time (1-0)	6 times (1-5)
Double Doubles	1 time (1-0)	5 times (1-4)

#4 • JAY PAL (+- at Campbell. ^ - at Jacksonville State)

	Season	Career
Points	15 vs. UC Irvine, 12-9-23	26 vs. UNC Ashville+, 3-5-23
Rebounds	9 at San Jose State*, 1-9-24	12 at Radford+, 2-25-23
Assists	3 vs. Long Beach State, 11-14-23	5 vs. Tennessee State^, 1-14-21
Steals	1 at Brigham Young, 11-10-23	4 vs. Jacksonville+, 11-23-22
Blocked Shots	2 - 4x; last: at San Jose State*, 1-9-24	4 - 2x: last: vs. Jacksonville+, 11-23-22
Minutes	26:07 at Gonzaga, 12-29-23	41 vs. Charleston Southern+, 1-21-23
20+ Scoring Games	•	3 times (2-1)
10+ Scoring Games	2 times (2-0)	29 times (16-13)
10+ Rebounding Games		8 times (4-4)
Double Doubles		7 times (3-4)

#5 • LAMONT BUTLER

	Season	Career
Points	18 vs. Stanford, 12-21-23	23 at Wyoming*, 1-7-23
Rebounds	4 - 2x; last: vs. California, 11-25-23	7 vs. UNLV*, 2-11-23
Assists	7 vs. Cal State Fullerton, 11-6-23	7 - 2x; last: vs. Cal State Fullerton, 11-6-23
Steals	5 vs. Washington, 11-19-23	6 vs. Brigham Young, 11-11-22
Blocked Shots	1 - 3x; last: vs. Washington, 11-19-23	1 - 11x; last: vs. Long Beach State, 11-14-23
Minutes	33:54 vs. Long Beach State, 11-14-23	36:12 at Utah State*, 2-8-23
20+ Scoring Games	•	1 time (1-0)
10+ Scoring Games	5 times (5-0)	31 times (26-5)

#8 • CAM LAWIN

Season	Career
6 vs. Saint Katherine, 12-19-23	6 vs. Saint Katherine, 12-19-23
1 vs. Fresno State*, 1-3-24	1 vs. Fresno State*, 1-3-24
1 vs. Cal State Fullerton, 11-6-23	1 vs. Cal State Fullerton, 11-6-23
6:29 vs. Saint Katherine, 12-19-23	6:29 vs. Saint Katherine, 12-19-23
	6 vs. Saint Katherine, 12-19-23 1 vs. Fresno State*, 1-3-24 1 vs. Cal State Fullerton, 11-6-23

#10 • BJ DAVIS

	Season	Career
Points	5 vs. Saint Katherine, 12-19-23	5 vs. Saint Katherine, 12-19-23
Rebounds	2 - 2x; last: vs. Fresno State*, 1-3-24	2 - 2x; last: vs. Fresno State*, 1-3-24
Assists	1 vs. Saint Katherine, 12-19-23	1 vs. Saint Katherine, 12-19-23
Steals	2 vs. Point Loma Nazarene, 11-27-23	2 vs. Point Loma Nazarene, 11-27-23
Blocked Shots	1 vs. Fresno State*, 1-3-24	1 vs. Fresno State*, 1-3-24
Minutes	13:38 vs. Cal State Fullerton, 11-6-23	13:38 vs. Cal State Fullerton, 11-6-23
10+ Scoring Games		•

#11 • DEMARSHAY JOHNSON JR.

	Season	Career
Points	2 - 2x; last: vs. Saint Katherine, 12-19-23	8 vs. Occidental, 12-2-22
Rebounds	8 vs. Saint Katherine, 12-19-23	8 vs. Saint Katherine, 12-19-23
Assists	1 vs. UC Irvine, 12-9-23	1 - 2x; last: vs. UC Irvine, 12-9-23
Steals	2 vs. Saint Katherine, 12-19-23	2 vs. Saint Katherine, 12-19-23
Blocked Shots	2 vs. Saint Katherine, 12-19-23	2 vs. Saint Katherine, 12-19-23
Minutes	16:39 vs. UC Irvine, 12-9-23	16:39 vs. UC Irvine, 12-9-23
10+ Scoring Games	•	·

#12 • DARRION TRAMMELL (+ - at Seattle U)

	Season	Career
Points	17 at Gonzaga, 12-29-23	39 vs. Abilene Christian+, 3-11-22
Rebounds	4 vs. Fresno State*, 1-3-24	8 vs. Utah Valley+, 1-12-22
Assists	6 vs. Long Beach State, 11-14-23	13 vs. Portland+, 12-30-20
Steals	3 vs. Point Loma Nazarene, 11-27-23	6 - 3x; last: at Stanford, 11-15-22
Blocked Shots	1 at Gonzaga, 12-29-23	2 - 2x; last: vs. UNLV*, 2-11-23
Minutes	33:54 vs. Long Beach State, 11-14-23	41 at Cal Baptist+, 1-17-22
30+ Scoring Games		5 times (2-3)
20+ Scoring Games		26 times (15-11)
10+ Scoring Games	5 times (4-1)	72 times (50-22)
10+ Assist Games		1 time (1-0)
Double Doubles		1 time (1-0)

#13 • JAEDON LeDEE (+- at Ohio State)

	Season	Career
Points	34 vs. Washington, 11-19-23	34 vs. Washington, 11-19-23
Rebounds	17 vs. Washington, 11-19-23	17 vs. Washington, 11-19-23
Assists	3 - 2x; last: at Gonzaga, 12-29-23	3 - 5x; last: at Gonzaga, 12-29-23
Steals	3 - 2x; last: vs. UNLV*, 1-6-24	3 - 4x; last: vs. UNLV*, 1-6-24
Blocked Shots	2 at UC San Diego, 12-1-23	4 vs. Purdue Fort Wayne+, 11-11-18
Minutes	42:22 vs. California, 11-25-23	40:56 vs. Washington, 11-19-23
30+ Scoring Games	2 times (2-0)	2 times (2-0)
20+ Scoring Games	10 times (8-2)	13 times (10-3)
10+ Scoring Games	15 times (13-2)	34 times (28-6)
10+ Rebounding Games	8 times (7-1)	12 times (11-1)
Double Doubles	8 times (7-1)	10 times (9-1)

#14 • REESE WATERS (+- at Southern California)

	Season	Career
Points	24 vs. California, 11-25-23	24 vs. California, 11-25-23
Rebounds	12 vs. UC Irvine, 12-9-23	12 vs. UC Irvine, 12-9-23
Assists	3 - 2x; last: vs. Stanford, 12-21-23	4 - 2x; last: vs. Utah+, 1-14-23
Steals	2 - 4x; last: at Gonzaga, 12-29-23	3 - 2x; last: at Washington State+, 12-4-21
Blocked Shots	2 at Brigham Young, 11-10-23	2 - 5x; last: at Brigham Young, 11-10-23
Minutes	39:55 vs. California, 11-25-23	40 vs. Tennessee+, 11-24-22
20+ Scoring Games	2 time (2-0)	3 times (3-0)
10+ Scoring Games	11 times (9-2)	27 times (20-7)
10+ Rebounding Games	1 time (1-0)	1 time (1-0)
Double Doubles	1 time (1-0)	1 time (1-0)

#21 • MILES BYRD

	Season	Career
Points	9 at Gonzaga, 12-29-23	9 at Gonzaga, 12-29-23
Rebounds	6 vs. Saint Katherine, 12-19-23	6 vs. Saint Katherine, 12-19-23
Assists	4 vs. Saint Mary's, 11-17-23	6 vs. Occidental, 12-2-22
Steals	2 - 3x; last: vs. Stanford, 12-21-23	2 - 3x; last: vs. Stanford, 12-21-23
Blocked Shots	1 - 3x; last: vs. UNLV*, 1-6-24	1 - 3x; last: vs. UNLV* 1-6-24
Minutes	22:57 at Gonzaga, 12-29-23	22:57 at Gonzaga, 12-29-23
10+ Scoring Games	•	•

#24 • RYAN SCHWARZ

	Season	Career					
Points							
Rebounds	1 vs. Saint Katherine, 12-19-23	1 vs. Saint Katherine, 12-19-23					
Assists							
Steals							
Blocked Shots							
Minutes	8:59 vs. Saint Katherine, 12-19-23	8:59 vs. Saint Katherine, 12-19-23					
10+ Scoring Games		·					

 $^{^*}$ - Mountain West game; $^\wedge$ - Mountain West Tournament game.

SEASON/CAREER HIGHS

#25 • ELIJAH SAUNDERS

	Season	Career 16 vs. Washington, 11-19-23	
Points	16 vs. Washington, 11-19-23		
Rebounds	8 vs. Washington, 11-19-23	8 - 2x; last: vs. Washington, 11-19-23	
Assists	3 vs. Saint Katherine, 12-19-23	3 - 3x; last: vs. Saint Katherine, 12-19-23	
Steals	4 at Brigham Young, 11-10-23	4 at Brigham Young, 11-10-23	
Blocked Shots	4 vs. Saint Mary's, 11-17-23	4 vs. Saint Mary's, 11-17-23	
Minutes	35:23 vs. Washington, 11-19-23	35:23 vs. Washington, 11-19-23	
10+ Scoring Games	3 times (3-0)	3 times (3-0)	

#40 • MILES HEIDE

	Season	Career 5 vs. Fresno State*, 1-3-24	
Points	5 vs. Fresno State*, 1-3-24		
Rebounds	9 vs. Saint Katherine, 12-19-23	9 vs. Saint Katherine, 12-19-23	
Assists	2 vs. Long Beach State, 11-14-23	2 vs. Long Beach State, 11-14-23	
Steals	3 vs. Long Beach State, 11-14-23	3 vs. Long Beach State, 11-14-23	
Blocked Shots	3 vs. UC Irvine, 12-9-23	3 vs. UC Irvine, 12-9-23	
Minutes	16:32 vs. Stanford, 12-21-23	16:32 vs. Stanford, 12-21-23	
10+ Scoring Games	·		

^{* -} Mountain West game; ^ - Mountain West Tournament game.

MISCELLANEOUS STATISTICS

San Diego State's Record When...

	2023-24	Dutcher	SDSU	
Category Home	Season 8-0	Era 91-10	Streak Won 14	Note SDSU is 45-2 in its last 47, 63-5 in its last 68 and 72-6 in its last 78 home games; 16-game homecourt win streak snapped vs. New Mexico (1-14-23)
Away	3-2	42-25	Won 2	SDSU is 34-11 in its last 4,5 road games and 97-54 in its last 15 road games; Aztes are 94-44 in last 138 road games vs. non-AP top 25 teams.
Neutral	3-0	32-14	Won 3	Aztecs have won 65 of the last 96 games at neutral sites (65-31); 8-game win streak snapped by Connecticut (4-3-23); Won six of last 12 meetings with AP Top 25 teams
6 1 5 .		110.01		control and state of the state
Scoring First Opponent Scores First	6-1 8-1	110-21 55-26	Won 5 Won 4	SDSU is 228-57 in its last 285 games in which it has scored first. Last loss: at Brigham Young (11-10-23) SDSU is 44-14 in its last 58 and 126-52 in its last 178 games in which the opponent has scored first
Leading at Half	13-0	148-16	Won 19	SDSU is 44-14 in its last 36 and 126-32 in its last 125 and 211-24 in its last 235 games when ahead at half; 156-8 in last 164 at home when leading at half
Trailing at Half	1-2	22-30	Lost 1	SDSU is 27-42 the last 69 times trailing at the half and 53-71 since the start of '10-11
Tied at Half		1-3	Lost 1	SDSU is 8-6 in last 14 games that have been tied at half
	10.0	140.10		W 40 (1-45 V4 1 - 1 - 5 V4
Leading with 5:00 Left Trailing with 5:00 Left	12-0 2-2	148-10 13-35	Won 19 Lost 1	Won 401 of last 415; 164-game win streak snapped vs. Boise (2-27-16); Last loss before 164-game win streak: at WYO (1-9-10); 37-game streak snapped vs. Creighton (3-17-22) SDSU is 20-78 in its last 98; 2022-23 wins: vs. FAU (4-1-23), vs. Creighton (3-26-23), vs. CSU (1-19-23), at Wyoming (1-7-23), vs. UC Irvine (11-29-22), vs. BYU (11-11-22)
Tied with 5:00 Left	<i>L-L</i>	4-4	Won 1	SDSU is 20-70 in its last 70, 2022-23 withs. vs. FAU (4-1-23), vs. Cleighioth (3-20-23), vs. C30 (1-17-23), un wyonning (1-7-23), vs. Octivine (11-27-22), vs. B10 (11-11-22) SDSU is 7-7 in last 14 outlings
In Overtime	2-0	5-2	Won 3	SDSU is 26-3 in its last 29 in OT; Last loss: vs. Arkansas (11-23-22); Won last nine OT home games
SDSU Outrebounds Opp. SDSU is Outrebounded	10-0 2-2	120-12 37-37	Won 21 Won 2	SDSU is 72-3 in its last 75; 89-4 in its last 93; 151-19 in its last 170 and 261-38 in its last 299 games SDSU is 27-22 in its last 49 and 77-67 in its last 144 games when outrebounded; Last win: at Gonzaga (12-29-23)
SDSU Commits Fewer TOs	8-2	113-28	Won 5	SDSU is 27-22 in its last 101 and 158-29 in its last 187 when committing fewer turnovers. Last loss: at Grand Canyon (12-5-23)
Opp. Commits Fewer TOs	3-0	38-24	Won 10	SDSU is 101-58 in its last 159 games when committing more turnovers; Last win: vs. UNLV (1-6-24)
SDSU More FT Attempts	9-0	111-8	Won 31	SDSU is 82-3 in its last 85 and 249-33 in its last 282 games in the category. Last loss: vs. Arizona (11-22-22)
Opp. More FT Attempts	3-2	50-35	Won 2	SDSU is 93-66 in its last 159 games in this category. Last win: vs. Fresno State (1-3-24)
CDCII Choote Dottor than Onn	11-1	134-9	Won 10	SDSU is 53-3 in last 56; 107-5 in last 112; 137-9 in last 146; 297-19 in last 316 with higher FG pct. Last loss: at Brigham Young (11-10-23)
SDSU Shoots Better than Opp. Opp. Shoots Better than SDSU	3-1	31-40	Won 10	SDSU is 63-88 since the start of '10-11 when the opponent has a higher F6 pct.; Last win: vs. UC Irvine (12-9-23)
SDSU Shoots 50% or Better	3-0	56-1	Won 44	70-game win streak snapped at California (12-8-18). Have won 97 straight at home when FG pct. >= 50.0 pct. (last loss: UNLV, 1-26-02)
SDSU Shoots Between 40-50%	9-2	77-25	Won 4	Since March 3, 2010, SDSU is 173-43 overall and 93-11 at home
SDSU Shoots 40% or Less	1-0	31-23	Won 1	SDSU is 165-32 when shooting 38.9 pct. or better (since Jan. 31, 2015); SDSU is 124-9 since Feb. 22, 2012, at home, when shooting at least 38.9 pct.
Opp. Shoots 50% or Better	2-0	5-13	Won 2	Last win: vs. Washington (11-19-23)
Opp. Shoots Between 40-50%	3-2	54-27	Won 3	Last loss: at Grand Canyon (12-5-23); Last win: at San Jose State (1-9-24)
Opp. Shoots 40% or Less	8-0	106-9	Won 25	SDSU is 82-6 in last 88; 315-39 in last 354 times the opponent has shot 40 pct. or less; Last loss: vs. Arkansas (11-23-22)
Opp. Shoots 35% or Less	6-0	53-2	Won 17	Had won 35 straight until vs. Boise State (1-22-22); Prior last loss in the category was at CSU (2-25-17); SDSU 43-1 in last 44 gms. at Viejas dating back to 12-18-15 (GCU)
eneu n. I.a.				
SDSU Bench Outscores Opp. Opp. Bench Outscores SDSU	9-1 4-1	110-23 51-25	Won 6 Won 3	SDSU is 88-16 in its last 104 and 236-48 in this category since the beginning of the 2010-11 season; Aztecs are 204-44 in last 248 games SDSU is 107-58 in this category since the beginning of the 2010-11 season
opp. Delicii Ouiscoles 3D30	4-1	31-23	WUII J	ווו ווו ווו ווו ווו עכי אדו זו ווו טייי אדו זו ווו טייי אדו ווו ווו טייי אדו זו ווו טייי אדו זו ווו טייי אדו זו
SDSU Scores Less Than 60		4-17	Lost 1	SDSU is 27-45 in its last 72 games when scoring less than 60 pts; Last wins: vs. Creighton (3-26-23), at Fresno St. (2/15/23), vs. Fresno St. (3-10-22) - snapped 9-gm losing streak
SDSU Scores At Least 60 & Less Than 70		44-21	Won 2	SDSU is 100-44 in its last 144 games. Last loss: at Brigham Young (11-10-23); 18-4 since March 15, 2019 at home
SDSU Scores Between 70-79	6-1	62-8	Won 3	SDSU is 64-8 in last 72, 151-16 in its last 167 when scoring 70-79; 31-game win streak snapped vs. Arizona (11-22-22); 109-8 at home in last 117
SDSU Scores Between 80-89 SDSU Scores Between 90-99	4-0 1-0	38-3 15-0	Won 31 Won 28	SDSU is 59-5 in its last 64 games when scoring between 80-89 points The Aztecs have won 30 straight games and are 35-2 since 1999-2000 when scoring 90+ points
SDSU Scores 100+	1-0	2-0	Won 28	The Aztecs have won 28 straight games when reaching triple digits. SDSU is 5-0 in games where it has scored 100+ points since the 1999-2000 season
Opp. Scores Less Than 50	2-0	18-1	Won 7	SDSU is 22-1 in last 23; 86-5 in last 91 in this category (losses: at UW, 12-7-14; vs. Wyo., 3-14-15; Little Rock, 11-21-15; vs. Boise 1-22-22)
Opp. Scores Less Than 60	4-0	87-7	Won 21	SDSU is 94-8 in its last 102 games in the category; Last loss: vs. Boise State (3-12-22) SDSU is 175-7 the last 182 & has won 18 straight home games when holding the opponent to 60 points or less (last loss: vs. Boise State, 1-22-22)
Opp. Scores Between 50-59	4-0	67-5	Won 17	SDSU is 82-8 in its last 90 games and 163-18 in last 181 games in this category
Opp. Scores Between 60-69	4-0	49-10	Won 7	SDSU is 32-4 in last 36 games; 104-32 in the category since the start of 2010-11 & 172-68 in the Dutcher/Fisher era.
Opp. Scores Between 70-79	3-2	27-17	Won 2	SDSU is 44-39 in its last 83 games when allowing between 70-79 points
Opp. Scores Between 80-89		1-12	Lost 5	SDSU is 3-16 since the beginning of the 2010-11 season in this category.
Opp. Scores Between 90-99 Opp. Scores 100+	1-0	1-3	Won 1 Lost 9	SDSU snapped a 24-game losing streak in the category by winning at TCU (3-3-12); Last win: vs. Washington (11-19-23) The Aztecs are 0-3 in this category since the 1999-00 season.
opp. stores 100+			LUSI 7	THE AZIELS LIE 0-5 III HIIS CHEGOLY SHILE HE 1777-00 SEUSON.
Wearing Black	3-2	51-31	Won 2	SDSU is 37-14 in last 51 and 94-62 in its last 156 in the black uniforms; Last worn at home: vs. Air Force (2-12-22)
Wearing Alternate Black (Red Writin	ng)	19-6	Lost 1	Worn for first time of season at Colorado St. (1-18-23; Last loss vs. Connecticut (4-3-23)
Wearing Red Wearing White	10-0	2-0 105-16	Won 3 Won 23	Aztecs are 17-5 in their last 22 when wearing red since the start of 2010-11; Last worn: vs. Nevada (1-18-20) Aztecs are 75-7 in last 82; Last worn on the road at Stanford (11-15-22); Last neutral: vs. California (11-25-23); 15-game win streak ended vs. Utah State (3-7-20)
Wearing White	10-0	3-1	Won 2	Wore vs. USD and vs. No. 2/3 Kansas in 2015-16; vs. Alabama State, Wyomina, Air Force in 2016-17; vs. Georgia and California, USU, CSU in 2017-18
Wearing Retro White Shorts		7-0	Won 7	Debuted vs. Colorado State (1-4-21)
Wearing Camouflage			Lost 1	SDSU lost to No. 9/9 Syracuse (11-11-12)
Wearing Pewter Gray			Won 2	Uniforms made its debut vs. USD (12-15-12); Also worn against UNLV (1-16-13), FS (2-9-13), BSU (3-13-13)
Wearing Turquoise	1-0	7-1	Won 1	Made its debut vs. Bakersfield (11-20-14); Also vs. SD Christian (11-18-15), vs. Savannah St. (11-28-16), vs. McNeese (11-17-17), vs. Jackson St. (11-27-18),
				vs. Tennessee State (11-25-19), vs. UC Irvine (11-27-20), vs. UT Arlington (11-20-21), vs. UC Irvine (11-29-22), vs. Saint Mary's (12-10-22), vs. Long Beach State (11-14-23)
On Monday	2-0	12-2	Won 2	Aztecs are 24-4 on Monday since the beginning of 2010-11. Last loss: vs. Connecticut (4-3-23) which snapped a 10-game win streak on the day
On Tuesday	3-1	27-10	Won 2	SDSU is 59-17 in its last 76 games played on Tuesday. Last loss: at Grand Canyon (12-5-23)
On Wednesday	1-0	27-7	Won 6	SDSU is 42-11 in last 53 and 72-19 in its last 91 games played on Wednesday
On Thursday	1-0	20-3	Won 3	Aztecs played just 45 Thursday games since the start of the 2010-11 season and only once this regular season (12-21-23 vs. Stanford)
On Friday On Saturday	3-1 3-0	22-6 47-20	Won 3 Won 11	SDSU is 44-11 in its last 55 games played on the day SDSU is 101-44 in its last 145 games played on Saturday
On Sunday	1-0	9-1	Won 9	The Aztecs have played only 32 Sunday games since the beginning of the 2010-11 campaign (22-8)
In November	6-1	36-9	Won 5	SDSU is 70-18 in November since the beginning of the 2010-11 campaign
In December	5-1	29-9	Won 4	The Aztecs are 73-18 in their last 91 games played in December. Last loss: at Grand Canyon (12-5-23)
In January In February	3-0	37-14 37-8	Won 3 Lost 1	SDSU is 65-21 in last 86 and 81-25 in last 106 January games SDSU is 64-21 in its last 85 games played during the month
In March		25-8	Won 8	The Azters are 71-25 in their last 96 March games
In April		1-1	Lost 1	SDSU beat Florida Atlantic (4-1-23) in first-ever April game, but lost to Connecticut (4-3-23) in the national championship game