N DIEGO STATE BASKETBA

15 NCAA Tournament Appearances (10 times in last 14 years) • Record 16-Time Mountain West Conference Champion Contact: Richard Stern, Assistant Athletic Director - Media Relations (e-mail: rstern@sdsu.edu)

LIVE COVERAGE

Jason Lewis (producer)

TV/Stream: CBS Sports Network Chris Lewis (play-by-play) Bob Wenzel (analyst)



No. 20/19 SAN DIEGO STATE AZTECS (21-7, 10-5 MW) VS SAN JOSE STATE SPARTANS (9-19, 2-13 MW)

Tuesday, February 27 • 8 p.m. PT/8:05 p.m. PT (tip) • Steve Fisher Court at Viejas Arena • San Diego, Calif.



(pregame starts at 7 p.m. PT) Ted Leitner (play-by-play) Jon Schaeffer (pre, half, post)



Live Stats: GoAztecs.com

SiriusXM: Channel 389 SiriusXM App: Channel 979

SCHEDULE / RESULTS

Record: 21-7 | Home: 13-0, Away: 5-7, Neutral: 3-0 MW Record: 10-5 | Home: 7-0, Away: 3-5

Date	SDSU	Opp.	Opponent (TV/Stream)	Time/Results
N.6			CAL STATE FULLERTON (FS1)	
N.10	17/15			
<u>N.14</u>			LONG BEACH STATE (YurView)	
<u>N.17</u>		rv/rv	^vs. Saint Mary's (ESPN+)	
<u>N.19</u>	rv/rv		^vs. Washington (ESPN2)	<u>ot-W, 100-97</u>
<u>N.25</u>	rv/rv		#vs. California (MWN)	
<u>N.27</u>	rv/rv		POINT LOMA NAZARENE (YurView)	W, 71-51
<u>D.1</u>	rv/rv		at UC San Diego (ESPN+)	W, 63-62
<u>D.5</u>	25/rv		at Grand Canyon (ESPNU)	
<u>D.9</u>	25/rv		UC IRVINE (FS1)	W, 63-62
<u>D.19</u>	rv/rv		SAINT KATHERINE (YurView)	W, 91-57
<u>D.21</u>	rv/rv		STANFORD (CBSSN)	W, 74-60
<u>D.29</u>	rv/rv	13/16	at Gonzaga (ESPN2)	W, 84-74
<u>J.3</u>			*FRESNO STATE (FS1)	W, 74-47
<u>J.6</u>	rv/rv		*UNLV (CBS)	W, 72-61
<u>J.9</u>	19/19		*at San Jose State (CBSSN)	W, 81-78
<u>J.13</u>	19/19	/rv	*at New Mexico (CBS)	L, 70-88
			*NEVADA (CBSSN)	
<u>J.20</u>		rv/		
<u>J.23</u>	rv/rv		*WYOMING (CBSSN)	
<u>J.30</u>	rv/rv	rv/rv	*at Colorado State (CBSSN)	
<u>F.3</u>			*UTAH STATE (Fox)	
<u>F.6</u>				
<u>F.9</u>	24/24			
<u>F.13</u>	rv/rv	rv/25	*COLORADO STATE (CBSSN)	W, 71-55
<u>F.16</u>	rv/rv	rv/rv	*NEW MEXICO (FS1)	W, 81-70
<u>F.20</u>		rv/rv	*at Utah State (CBSSN)	L, 63-68
<u>F.24</u>	19/19		*at Fresno State (CBSSN)	W, 73-41
F.27	20/19		*SAN JOSE STATE (CBSSN)	8 p.m. PT
<u>M.5</u>			*at UNLV (CBSSN)	8 p.m. PT
<u>M.8</u>			*BOISE STATE (FS1)	
M.14			+MWT Quarterfinal (CBSSN)	•
M.15			+MWT Semifinal (CBSSN)	
<u>M.16</u>	. 15		+MWT Championship (CBS)	TBA

^ - Continental Tires Main Event (Las Vegas, Nev.)

- SoCal Showcase (San Juan Capistrano, Calif.)

+ - MW Tournament (Thomas & Mack Center, Las Veaas Nev.) - Mountain West Game.

GAME 29

OFF THE BOUNCE (through the games of February 25) The San Diego State men's basketball team returns to Steve Fisher Court at Viejas Arena for its penultimate home game of the 2023-24 season, to face San Jose State on Tuesday at 8 p.m. PT. The game will be broadcast on CBS Sports Network. The Aztecs and Spartans are meeting for the 84th time, with SDSU holding a 48-35

SAN DIEGO STATE

Head Coach: Brian Dutcher

Career Record: 172-54 (7th Season)

Record at San Diego State: Same

Record vs. San Jose State: 12-0

- advantage in the all-time series. In the Mountain West era, SDSU has a 18-1 lead in the series, is 32-8 in San Diego overall, and a robust 12-0 at Steve Fisher Court. (complete results between San Diego State and San Jose State are listed in the column on page 4 and 5)
- Following its 73-41 win at Fresno State (Feb. 24) San Diego State, in its last 31 games immediately following a loss, are 28-3. In situations where a loss is followed immediately by a home contest, San Diego State has won 34 consecutive games.
- Since the start of the 2019-20 season, SDSU has a 40-4 record in Mountain West home games and is in the midst of a 13-game win streak against conference opponents at Steve Fisher Court.
- San Diego State's nine blocked shots at Fresno State (Feb. 20) are the most in all games since it swatted 10 shots against No. 25 Utah on Nov. 18, 2014 and the most in a road game since it totaled 10 at UNLV on Feb. 16, 2013.
- The Aztecs are among the elite programs in the country and that includes winning on their opponent's floor. Since the beginning of the 2009-10 campaign, SDSU has the SEVENTH best road record in the nation, 106-66 (61.6 percent). Since the start

of the 2019-20 campaign, SDSU has lost 16 times in 51 road games (35-16, 68.6 percent), which are the FIFTH fewest road losses in the nation trailing only Gonzaga (6 losses), Saint Mary's (12 losses) and Baylor & Houston (15 losses) and its 68.6 winning percentage in road games in that time frame is the fifTH best in the nation.

- San Diego State's seven losses have all come on the road against Quad 1 opponents, and six of its seven defeats have come by nine points or less. SDSU has lost by 1, 4, 5, 6, 8, 9 & 18 points.
- San Diego State is one of seven programs nationally whose only losses this season have come against Quad 1 opponents (also: Houston, • Purdue, Connecticut, Baylor, Auburn and Florida).
- With its 73-41 win at Fresno State (Feb. 24), Brian Dutcher has at least 21 victories in all seven seasons as head coach. Dutcher extended his school record for most consecutive 21-win seasons to start his coaching career.
- San Diego State owns a 129-30 record (81.1 percent) since the start of the 2019-20 campaign. That is the THIRD best record in the nation trailing only Gonzaga (143-19, 88.3 percent) and Houston (140-25, 84.8 percent).
- Once again San Diego State is one of the elite teams when it comes to challenging itself. According to Kenpom, through the games of Feb. 24, the Aztecs have the No. 18 strength of schedule rating, including the No. 10 rated non-conference schedule. SDSU has faced the No. 13 rated schedule in opponents adjusted offensive efficiency and the No. 32 rated schedule in opponents adjusted defensive efficiency.

A UNICORN

Below is a list of men's basketball players who, in the history of the NCAA Tournament, with his team trailing, have scored a game-winning basket in the Final Four.

Rk.	Player	Yr.	Time Left
1.	Lamont Butler	2023	0.0 secs

ADJUSTED DEFENSE

Below is a look at the best adjusted defensive ratings according to KenPom through the games of Feb. 24.

Rk.	Team	Rating
1.	Houston	86.9
2.	Tennessee	91.6
3.	lowa State	91.8
4.	Rutgers	92.2
5.	Maryland	92.4
6.	Auburn	92.5
7.	San Diego State	93.4
8.	North Carolina	93.5
9.	Virginia	93.9
10.	Kansas	93.9

BEST FB & MBB RECORDS

Below is a look at the best combined football and basketball records in the nation since fall 2009-10. (through the games of Feb. 21)

Rk.	Team	W	L	Pct.
1.	San Diego State	476	176	.730
2.	Ohio State	476	180	.726
3.	Oregon	475	191	.713
4.	Duke	467	194	.707
5.	Alabama	460	202	.695
6.	Wisconsin	458	203	.693
7.	Arizona	446	200	.690
8.	Michigan State	452	205	.6879
9.	Kentucky	456	207	.6877
10.	Cincinnati	437	202	.684



Career Record: 437-390 (27th season)

Record at SJSU: 38-56 (3rd season)

MOUNTAIN WEST STANDINUS							
Here is a look at the Mountain West Conference							
standings entering Tuesday's games.							
Rk.	Team	W	L	Pct.	Remaining		
1.	USU	10	4	.714	@FS, AF, @SJ, NM		
2.	BSU	10	4	.714	@AF, NM, NV, @SD		
3	CUCII	10	5	677			

5 UNIV

6. UNM

ICIC	Tere is a look of the Moonfulli west conference						
tandings entering Tuesday's games.							
Rk.	Team	W	L	Pct.	Remaining		
1.	USU	10	4	.714	@FS, AF, @SJ, NM		
2.	BSU	10	4	.714	@AF, NM, NV, <mark>@SD</mark>		
3.	SDSU	10	5	.677	SJ, @LV, BSU		
4.	NEV	9	5	.643	@CS, FS, @BSU, LV		

9 5 .643 @WY, SJ, SD, @NV

9 6 .600 @BSU, FS, @US

SAN JOSE STATE

Head Coach: Tim Miles

Record vs. SDSU: 1-16

San Diego State Aztecs:

2023-24 Record: 21-7 (H: 13-0; A: 5-7; N: 3-0) 10-5 MW 16-Time MW Champions, 15 Postseason Berths in Last 17 Years

SDSU has won at least 19 games in 18 straight seasons. SDSU has advanced to the postseason in 15 of the last 17 seasons in which a champion was crowned (2006 NCAA, 2007-09 NIT, 2010-15 NCAA, 2016 NIT, 2018, 2021-23 NCAA). SDSU has won 77 of last 82 gms. when leading at the half. SDSU has won its last 113-of-121 when having a higher FG

٠

pct.

- SDSU is 5th nationally in winning percentage (.742) since the beginning of the 2005-06 season. Since its founding in 1999, no men's basketball program has won more Mountain West championships (regular-season and tournament) than San Diego State's 16.
- Since 2006, SDSU's 14 appearances in its conference championship game are tied for second most in Division I.

2	Cade Alger Forward, 6-9, 196, SrSQ (AL-jer) Oakdale, Calif. (Ripon Christian HS/Seattle U)	PPG RPG APG FG 3FG FT 2023-24 0.3 0.4 0.1 0/5 0/2 2/2 MW 0.0 0.3 0.0 - - - Career Highs: PIs: 6, Wyoming (1-30-21) Rebs: 2, 3x, last: Saint Katherine (12-19-23)	Awarded a scholarship prior to the season after three years as a non-scholarship play- er After breaking his nose, made season debut vs. PLNU Played in a career-high 9 games in 2022-23 all off the bench Sank his first two career 3-point FGs vs. CSF (11- 7-22) & Occidental (12-2-22) A career 37.5 percent FG shooter (9-of-24) Averages 15.9 points, 5.7 rebounds and 1.3 steals per 40 minutes played.
3	Micah Parrish Forward, 6-6, 195, Sr1L Detroit, Mich. (River Rouge HS/Oakland Univ.)	PPG RPG APG FG 3FG FT 2023-24 9.6 4.2 1.9 .402 .316 .731 MW 9.2 4.0 1.7 .382 .262 .871 Career Highs: Pts: 20, 3x, last: Wright St. (3-3-22) Rebs: 12, 3x, last: Wright St. (3-3-22) Rebs: 12, 3x, last:	1st double double as an Aztec (15 pts, 10 rebs) at UCSD (12-1-23) - 5th of career Multiple steals in 46 games (120 total - 2.6/g) 5+ rebs 65 times in 126 career games, ind. 7 games in double digits 22-4 at SDSU w/ 2+ 3FGM One t/o or less in 50 SDSU games (40-10) Shot .400+ in 70-of-126 games Equaled CH w/ 5-3-ptrs vs. CS Fullerton (11-6-23) 2021-22 Horizon League All-Def. Team
4	Jay Pal Forward, 6-9, 185, SrTR Omaha, Neb. (Omaha Central HS/Campbell)	PPG RPG APG FG 3FG FT 2023-24 5.3 3.9 0.8 .500 .333 .719 MW 6.0 5.2 0.7 .473 5/18 .702 Career Highs: Pis: 26, UNC-Asheville (3-5-23) <u>Rebs:</u> 12, Radford (2-25-23) <u>Asts:</u> 5, Tennessee State (1-14-21)	SH 16 pts vs. Utah State (2/3) on 5-of-5 FG, 2-of-2 3FGs & SH 7 rebs 5 of 32 career 10+pt games have come this year Has 2 or more blocks in a game 28 times (18-10) in his career, incl. 9 times at SDSU (8-1) SDSU is 6-0 when he knocks down at least one 3-pointer & 9-1 when he grabs at least 5 rebounds No. 3 in blocks & rebounding in Big South last year Averaged 12.3 pts (58.0% FG) & 6.9 rebs in 2022-23.
5	Lamont Butler Guard, 6-2, 205, Sr3L Moreno Valley, Calif. (Riverside Poly HS)	PPG RPG APG FG 3FG FT 2023-24 8.9 2.5 2.9 .426 .289 .544 MW 9.7 3.0 2.4 .462 .282 .675 Career Highs: PIs: 23, 2x, last: Wyo. (1-23-24) Rebs: 10, Colo. State (2-13-24) Asts: 7, 2x, last CS Fullerton (11-6-23)	2023 NCAA All-Tournament Team 2023 NCAA South Regional All-Tounament Team 2023-24 Preseason All-MW 2x MW All-Def. Team Only player in Final Four history w/a game-winning bucket w/team trailing (vs. FAU, 4-1-23) SDSU is 32-6 when he has 10+ pts SDSU is 52-8 when he has 3+ assists & 30-6 when he has 4+ <u>1st career</u> double double (11 pts., 10 rebs) came against Colorado State (2-13-24).
10	BJ Davis Guard, 6-2, 160, FrHS Modesto, Calif. (Modesto Christian HS)	PPG RPG APG FG 3FG FT 2023-24 0.8 0.5 0.1 1/13 1/11 5/7 MW 0.3 0.8 0.0 0/3 0/2 1/3 Career Highs: Pts: 5, St. Katherine (12-19-23) Rebs: 2, 2x, Fresno State (1-3-24), Asts: 1, St. Katherine (12-19-23)	CH 5 pts vs. St. Katherine (12/19) A 4-star recruit ranked No. 17 PG in the nation by 247Sports.com Completed HS career with more than 1,400 pts, 500 rebs & 400 assits As a senior averaged 18.4 pts, 5.8 rebs, 4.4 assists & 1.9 steals Sac-Joaquin Section Division I champs, named a California All-State third-team honoree, Sac-Joa- quin Section co-MVP, and <i>Sacramento Bee</i> Player of the Year as a senior.
11	Demarshay Johnson Jr. Forward, 6-9, 205, SoSQ Richmond, Calif. (Salesian College Prep)	PPG RPG APG FG 3FG FT 2023-24 0.5 1.1 0.1 3/7 - 0/3 MW 0.3 0.1 0.0 1/3 - - Career Highs: Pts: 8, Occidental (12-2-22) Rebs: 8, Saint Katherine (12-19-23) Asts: 1, 2x; last: UC Irvine (12-9-23)	Set CHs in pts (8) vs Occidental (12-2-22), rebs (8) vs. St. Katherine (12/19) 3-star recruit ranked the No. 27 center in the nation by <i>247Sports.com</i> Was 101-12 in his HS career, including a 37-0 record in Tri-County Athletic League contests Was back-to-back (Fr. & So. yr) CIF North Coast Section Division III champion In first three HS yrs, Salesian HS finished ranked No. 16, No. 14 & No. 31 nationally, respectively.
12	Darrion Trammell Guard, 5-10, 175, Sr11 (DAIRY-on TRAH-mel) Marin City, Calif. (Saint Ignatius HS/CCSF/Seattle U)	PPG RPG APG FG 3FG FT 2023-24 8.0 2.2 2.8 .397 .306 .800 MW 8.2 2.5 3.0 .434 .317 16/19 Career Highs: Pts: 39, Abilene Christian (3-11-22) Rebs: 8, Utoh Valley (1-12-22) Asts: 13, Portland (12-30-20)	NCAA Tourney South Region Most Outsanding Player 11.2 pts (38.9 FG%), 3.8 rebs in 2023 NCAA Tourney <u>Hit GW FT vs. Creighton to send SDSU to Final Four</u> Has scored 10+ pts in 10 of last 19 gms (ind. SH 17 at Gonzaga) after not getting there in first 7 games this year <u>In 118 career gms: 10+ point gms: 77; 20+ point gms: 26</u> 3+ assists in 79 of 118 gms (56-23 record) SDSU is 38-10 when he hits a 3-pointer.
13	Jaedon LeDee Forward, 6-9, 240, Sr11 (JAY-din) Houston, Texas (The Kinkaid School/Ohio State/TCU)	PPG RPG APG FG 3FG FT 2023-24 20.6 8.3 1.4 .569 .412 .738 MW 19.8 7.5 1.4 .577 5/13 .720 Career Highs: Pts: 34, Washington (11-19-23) Rebs: 17, Washington (11-19-23) Asts: 4, New Mexico (1-13-24)	No. 19 scorer in the nation (20.6 ppg) 38 10+pts gms at SDSU (66 gms) vs. 8 in 79 games at OSU & TCU Last 4 gms - 23.8 ppg 68.8 FG%(33-48), 66.7 3FG% (2-3), 73.0 FT% (27-37) Shot .500+ in 75 career games/43 as an Aztec One turnover or less in 119-of-146 gms 37-9 at SDSU when he has 5+ rebs 12 career double double, all w/SDSU & 10 in 27 games of the year <u>No. 1 scorer & No. 3 rebounder in MW</u> .
14	Reese Waters Guard, 6-6, 212, JrTR Long Beach, Calif. (St. Bernard HS/Southern Calif.)	PPG RPG APG FG 3FG FT 2023-24 11.2 3.7 1.3 .440 .406 .934 MW 8.5 3.4 1.0 .416 .364 14/17 Career Highs: Pts: 24, California (11-25-23) Rebs: 12, UC Irvine (12-9-23) Asts: 4, 2x, last: Utah (1-14-23)	Posted first career double double (11 pts, 12 rebs) vs. UCI (12/9) 2nd Aztec w/ 12 rebs in a game w/o an off board since 1999-00 33 career 10+ pt gms (23-10 overall & 12-5 at SDSU) Double figure scoring in 17-of-28 gms w/ SDSU 23 starts at SDSU are a career high 17-6 record when he hits multiple 3-ptrs (10-2 at SDSU) <u>2022-23</u> <u>Pac-12 Sixth Player of the Year</u> .
21	Miles Byrd Guard, 6-7, 185, SoSQ Stockton, Calif. (Lincoln HS)	PPG RPG APG FG 3FG FT 2023-24 4.4 2.4 0.9 .387 .293 20/24 MW 4.7 2.3 0.9 .418 .375 12/14 Career Highs: Pts: 13, New Mexico (1-13-24) Rebs: 6, Saint Katherine (12-19-23) <u>Asts:</u> 6, 2x, last: New Mexico (2-16-24)	CHs 13 pts at NM (1/13), 6 assts vs. Occidental (12/2/22) equal 2nd most for Frosh in the Dutcher/Fisher era (Chase Tapley 9 assists on 12/31/09) 10 pts at Utah State (2/20)CH 6 boards vs. St. Katherine (12/19) CH 4 blocks vs. New Mexico (2/16) Played 4 games last season & 25 this year <u>4-star prospect rated No. 89 nationally</u> , <u>No. 20 shooting guard & No. 10 overall in Calif.</u>
25	Elijah Saunders Forward, 6-8, 225, 5050 Phoenix, Ariz. (Sunnyslope HS)	PPG RPG APG FG 3FG FT 2023-24 6.2 3.9 1.0 .419 .310 23/24 MW 5.4 3.2 0.8 .403 .313 8/8 Career Highs: Pts 16, Washington (11-19-23) Rebs: 8, 2x, last: Washington (11-19-23) Asts: 3, 3x, last: Saint Katherine (12-19-23)	CH 21 starts this year 4 blocks vs. SMC are a team-high & most since Nathan Mensah swatted five vs. Ala. in the Sweet 16 1st 10+ scoring gms (4 in total) have come this season SDSU is 10-1 when he grabs 5+ rebs <u>4-star prospect</u> , <u>1,000-pt scorer &</u> <u>McDonald's All-American nominee</u> As a HS Jr. & Sr., earned back-to-back Conference 6A Player of the Year, 6A Southwest Section Player of the Year.
40	Miles Heide Forward, 6-10, 224, FrHS North Bend, Wash. (Mount Si HS)	PPG RPG APG FG 3FG FT 2023-24 2.1 2.4 0.1 .628 0/3 5/15 MW 2.0 1.9 0.0 13/18 0/1 4/11 Career Highs: Pts: 6, at Air Force (2-6-24) Rebs: 9, St. Katherine (12-19-23) Asts: 2, Long Beach State (11-14-23)	1st career start vs. UCI (12/9) <u>No. 42 nationally in off reb/40 mins (5.4/g)</u> No. 32 power forward in the nation by <i>247Sports.com</i> <u>2022-23 4A KingCo Player of the Year</u> As a sr. averaged 17.4 pts (.687 FG), 13.4 rebs, 2.0 blks In 3 varsity seasons (not including 2020-21 due to COVID-19 pandemic) was 76-9, incl. 44-1 in league play & won 3 4A KingCo titles State champs in 2020, runner up in 2022 & 4th in 2023.
HC	Brian Dutcher 7th year Head Coach 25th season at SDSU / 35th season		 His teams are 141-11 when owning a higher FG. Pct. asons as HC. His teams are 109-11 when the opponent shoots 40 pct. or less from the floor.

COUL			
	DULE/RESULTS		
Date	Opponent (Television/Strea		Note
<u>Oct. 30</u>	CSU SAN MARCOS (exhibition)	W, 81-50	» The Aztecs and Cougars met for the first time despite being only 31 miles apart, and SDSU won its 30th consecutive exhibition game.
<u>Nov. 6</u>	CAL STATE FULLERTON (FS1)	W, 83-57	» San Diego State is 24-10 all-time against CSF; on its home floor SDSU is 15-4 against the Titans, incl. an 80-57 victory last season.
<u>Nov. 10</u>	at Brigham Young (ESPN+)	L, 65-74	» San Diego State is 4-31 in games at the Marriott Center; overall Coach Dutcher is 3-3 vs. the Cougars.
<u>Nov. 14</u>	LONG BEACH STATE (YurView)	<u>W, 88-76</u>	» SDSU is 22-10 at home against the Beach, including wins in 10-of-the last 11 at home since 1978 & are 8-0 in the Dutcher/Fisher Era vs. LBSU.
<u>Nov. 17</u>	^vs. Saint Mary's (ESPN+)	<u>W, 79-54</u>	» Aztecs are one of two teams since the start of 2010-11 to hand Saint Mary's multiple 23 point or worse losses (also: Gonzaga)
<u>Nov. 19</u>	^vs. Washington (ESPN2)	ot-W, 100-97	» SDSU & Washington are tied 3-3 in the all-time series, and the Aztecs move to 2-0 in the program's last two meetings.
Nov. 25	#vs. California (MWN)	ot-W, 76-67	» The Aztecs are 8-6 vs. California all-time incl. three neutral site wins.
<u>Nov. 27</u>	POINT LOMA NAZARENE (YurView)	W, 71-51	» San Diego State is 10-5 all-time vs. PNLU, but 9-1 at home against the Sea Lions. Since moving to DI, SDSU is 3-0 w/ a 19-pt win margin vs. PNLU.
Dec. 1	at UC San Diego (ESPN+)	W, 63-62	» SDSU leads 14-0 in the all-time series and is 3-0 w/ UCSD as a Division I opponents, including 1-0 at UC San Diego.
Dec. 5	at Grand Canyon (ESPNU)	L, 73-79	» Return game from 2019; Aztecs trail 1-4 in the series incl. losses of 74-79 (12-7-16) & 73-79 (12-5-23) in appearances at GCU.
<u>Dec. 9</u>	UC IRVINE (FS1)	W, 63-62	» SDSU is 13-7 all-time & 9-3 in home games vs. the Anteaters, but have met only three since 1997, all Aztec victories.
Dec. 19	SAINT KATHERINE (YurView)	W, 91-57	» SDSU is 3-0 vs. the Firebirds and and has won those games by an average of 53.0 points.
Dec. 21	STANFORD (CBSSN)	W, 74-60	» SDSU is 2-4 vs. the Cardinal with the Aztecs winning both matchups against Stanford in the two games played since 1997.
Dec. 29	at Gonzaga (ESPN2)	W, 84-74	» SDSU leads the series 3-2 w/ the Aztecs going 2-1 in games in Spokane. SDSU is 2-0 in its last two meetings, both w/ Gonzaga nationlly ranked.
<u>Jan. 3</u>	*FRESNO STATE (FS1)	W, 74-47	» SDSU leads 71-56 in the all-time series; 27-point win is the 2nd-highest in the series for SDSU which has won nine straight vs. FS
<u>Jan. 6</u>	*UNLV (CBS)	W, 72-61	» Aztecs are 9-1 in the last 10 vs. UNLV in VA; Had gone 342 days w/o a loss & had a 26-game win streak snapped by UNLV in Viejas (2-22-20).
<u>Jan. 9</u>	*at San Jose State (CBSSN)	W, 81-78	» SDSU has won 12 straight (regardless of location), and is 6-4 at The Event Center, but just 14-26 in San Jose against the Spartans.
<u>Jan. 13</u>	*at New Mexico (CBS)	L, 70-88	» Aztecs' last 3 games at NM; a 28-point win (85-57 on 1-29-20), SDSU's largest in The Pit in 43 games & Butler's buzzer-beater last year & this season.
<u>Jan. 17</u>	*NEVADA (CBSSN)	W, 71-59	» SDSU is 12-0 vs. Nevada in Viejas Arena in the MW era and is 14-1 all-time at home vs. the Wolf Pack.
Jan. 20	*at Boise State (CBS)	L, 66-67	» SDSU is 4-8 all-time in Boise w/ seven of the 12 meetings have been decided by 6 points or less.
<u>Jan. 23</u>	*WYOMING (CBSSN)	W, 81-65	» Aztecs are 32-11 vs. the Cowboys in San Diego incl. 19-5 in VA. SDSU has won 16 straight in VA and has not lost at home since 2007 vs. Wyoming.
<u>Jan. 30</u>	*at Colorado State (CBSSN)	L, 71-79	» SDSU is 12-6 in its last 18 at CSU incl. a 4-2 record in Moby Arena in the last six & 3 of those 4 Aztec wins have been by double digits.
Feb. 3	*UTAH STATE (Fox)	W, 81-67	» SDSU is 10-0 vs. Utah State at home since the Aggies joined the MW in '13-14 & eight of those 10 wins are by double digits.
Feb. 6	*at Air Force (FS1)	W, 77-64	» The Aztecs are 25-17 all-time at USAFA; Aztecs are 9-2 in the last nine visits to Clune Arena, including wins in its last five, all by double digits.
Feb. 9	*at Nevada (CBSSN)	ot-L, 60-77	» Overall SDSU is 7-7 in games in Reno & 6-6 in Lawlor Events Center, which included losses in its last two appearances in the facility.
Feb. 13	*COLORADO STATE (CBSSN)	W, 71-55	» SDSU is 12-3 in the last 15 regardless of location; 21-4 vs. CSU in Viejas Arena & CSU's 11 point second half are its fewest in the MW era.
Feb. 16	*NEW MEXICO (FS1)	W, 81-70	» The Azters 17.8 average margin of victory since 2019-20 is largest by any opponent in at least 25 years; 8-2 in last 10 vs. UNM at home.
Feb. 20	*at Utah State (CBSSN)	L, 63-68	» SDSU is 5-5 at USU in the MW era & the Aggies snapped San Diego State's 5-game win streak in the series with its victory.
Feb. 24	*at Fresno State (CBSSN)	W, 73-41	» SDSU is 11-4 in Save Mart Center and has won the last six including a limiting the Bulldogs to 84 points combined in its last two games in Fresno.
Feb. 27	*SAN JOSE STATE (CBSSN)	8 p.m. PT	» The Aztecs are 32-8 all-time vs. SJSU at home incl. 12-0 at VA and are 18-1 in their last 19 regardless of location, including 11 in a row.
March 5	*at UNLV (CBSSN)	8 p.m. PT	» Aztecs 21-2 in last 23 vs. UNLV (any location); SDSU 13-1 in its last 14 games vs. UNLV at Thomas & Mack Center
March 8	*BOISE STATE (FS1)	7 p.m. PT	» San Diego State is 8-3 all-time at home against the Broncos & its 20-pt loss at VA last year, is its second worst MW road loss since 2013-14.
	n West Championship (Thoma		
	First Round (MWN)	TBA	» The Aztecs will be in search of their eighth Mountain West tournament championship.
	Quarterfinal (CBSSN)	TBA	» San Diego State has won tourney titles in 2002, 2006, 2010, 2011, 2018, 2021 & 2023.
	Semifinal (CBSSN)	TBA	» SDSU is 40-16 (.714) all-time at the MW Championship, representing the best overall record in league history.
-	Championship (CBS)	TBA	» San Diego State has won a Mountain West-high 16 conference crowns (regular season, tournament).
march 10	championship (cos)	אעו	an any any state has not a meeting in the control of a down (regolar board), formation /.

^ - Continental Tires Main Event (Las Vegas, Nev.). # - SoCal Showdown (San Juan Capistrano, Calif.). * - Mountain West game. MW bye dates are Saturday, January 27 and March 2. SDSU will play single MW games vs. Wyoming and at Air Force. All times local to the site. Games and times are subject to change.

- Since the start of the 2013-14 season, when the current slate of MW members was finalized, SDSU has an 87-11 (.888) record in Mountain West HOME games, the best mark in the conference.
- The Aztecs metrics rank among the best in the nation. Through the games of February 25, the Aztecs were ranked No. 18 in the NET, No. 16 in Kenpom, No. 21 in T-Rank, No. 12 in KPI and No. 29 in BPI. San Diego State's NET strength of schedule is No. 17.
- Entering its game against San Jose State, the Aztecs will put its 19-home game win streak, the second-longest streak in program history, on the line. <u>The 19-game home win streak is currently the SECOND longest active streak in the country through the games of Feb. 25 (Houston and Drake have won 20 straight at home).</u>
- Senior forward Jaedon LeDee recorded his fifth straight and 16th overall 20-point game of the season (SDSU is 12-4), totaling a team-high 22 points and grabbing 11 rebounds at Fresno State on Saturday. It was his 10th double double of the year. He is the first Aztec to record double figure double doubles in a season since Jalen McDaniels totaled 11 in 2018-19.
- At Fresno State, senior forward Jay Pal compiled his fifth game of double digit points (14 points) in 2023-24 & 32nd of his career.
- With 12 points at Fresno State, junior wing Reese Waters recorded his 17th double digit scoring game of the season (SDSU is 12-5) and 33rd of his college career. Waters has scored 10-plus points in each of the last two games, both coming off the bench.
- Senior wing Micah Parrish finished the Fresno State game with 10 points, his 14th game this year & 56th of his career in double figure scoring.
- Senior guard Darrion Trammell finished the Fresno State game with six assists and zero turnovers becoming the first Aztec since Lamont Butler (No. 15, 2022 vs. Stanford) to compile those stats and the 17th in the Dutcher/Fisher era.
- Brian Dutcher is in his seventh season as San Diego State's head coach and his 25th season on the Aztec sidelines. In his six-plus seasons as head coach, he has led the Aztecs to five conference titles, six Mountain West championship game appearances, a 172-54 (.761) overall record, the 2023 NCAA national championship game, has been named the national coach of the year, and twice the Mountain West Conference Coach of the Year.

MEDIA RELATIONS

MEDIA RELATIONS OFFICE

Fowler Athletics Center 5302 55th Street, Suite 3014 San Diego, CA 92182 Office: 619.594.5547 Fax: 619.582.6541

RICHARD STERN

Assistant Athletic Director - Media Relations Coaching Staff & Player Interviews E-Mail: rstern@sdsu.edu Office: 619.594.4348

STAY CONNECTED

- Athletics Website: goaztecs.com
- Twitter:@GoAztecs / @Aztec_MBB
- Facebook: facebook.com/goaztecs / AztecMBB
- Instagram: @goaztecs / aztec_mbb
- YouTube: youtube.com/goaztecscom

SERIES VS. SAN JOSE STATE

Series: S	an Diego State leads, 48-35/12-ga	me win st	reak
	Viejas Arena)		
	(Event Center)		
	I (Thomas & Mack Center)		
SDSU as	Top 25 Team 4-0 (H:	1-0, A: 2-	0, N: 1-0)
vs. Top 2	25 SJSU Team		0-0
	a San Dieg		
Dutchar	vs. San Jose State12-0 (H:	7 0 1.1	0 N-1 01
		7-0, A: 4-	
Date 9	SD SJ Location San Jose	L	Score
D.22.30 D.23.36		Ŵ	32-34
-	San Jose	W	<u>37-35</u> 38-33
M.3.39 M.4.39	San Diego San Diego	W	57-28
M.1.40	*San Jose	L	27-46
M.1.40 M.2.40	*San Jose	L	18-31
J.20.41	*San Diego	Ĺ	27-44
J.20.41	*San Diego	Ŵ	50-39
E24.41	*San Jose	Ľ	48-53
F.25.41	*San Jose	Ĺ	37-41
M.2.42	*San Diego	Ŵ	35-33
M.3.42	*San Diego	Ŵ	40-34
M.4.42	*San Diego	ï	45-46
M.5.42	*San Diego	Ŵ	66-47
J.11.46	San Jose	Ŵ	40-32
J.12.46	San Jose	ï	40-52
F.22.46	San Diego	Ŵ	54-42
F.23.46	San Diego	Ŵ	47-35
J.13.47	*San Jose	ï	25-48
E17.47	*San Diego	Ŵ	42-39
F.9.48	*San Diego	Ĺ	39-55
M.1.48	*San Jose	ī	49-61
J.7.49	*San Diego	2ot-L	52-55
F.5.49	*San Jose	L	55-65
J.13.50	*San Diego	Ĺ	52-60
F.17.50	*San Jose	Ē	48-59
F.23.51	San Jose	L	37-68
F.24.51	San Jose	L	46-50
F.29.52	San Diego	L	53-64
M.1.52	San Diego	W	61-60
F.27.53	San Jose	L	54-66
F.28.53	San Jose	L	61-77
J.28.55	*San Jose	L	46-59
D.19.55	San Diego	W	57-50
F.1.58	San Jose	L	60-63
D.12.58	San Diego (PO)	W	63-50
J.31.59	San Jose	L	39-48
J.30.60	San Jose	L	52-57
J.31.70	*San Diego (PG)	W	85-74
F.14.70	*San Jose	W	85-74
J.29.71	*San Jose	W	102-83
E.12.71	*San Diego (PG)	W	115-102
J.29.72	*San Jose	ot-L	63-65
<u>F.19.72</u>	*San Diego (PG)	W	80-73
J.6.73	*San Jose	L	50-52
<u>F.17.73</u>	*San Diego (PG)	W	76-73
J.10.74	*San Jose	L	69-81
<u>M.2.74</u>	*San Diego (PG)	W	73-71
F.8.75	*San Jose	L	73-77
F.13.75	*San Diego (PG)	W	95-77
F.5.76	*San Jose	W	73-71
F.14.76	*San Diego (PG)	L	74-82
<u>M.6.76</u>	N-Stockton (SF) (PC)	W	67-64
J.22.77	*San Diego (PG)	W	88-80
F.24.77	*San Jose	W	73-64
M.5.77	N-Anaheim (SF) (PC)	L	74-75
J.14.78	*San Jose	W	68-66
F.23.78	*San Diego (SA)	W	81-77
F.1.97	*San Jose	L	72-76
<u>F.27.97</u>	*San Diego (SA)	L	63-65
J.29.98	*San Diego (CA)	W	88-75
F.28.98	*San Jose	L	66-74
J.30.99	*San Jose (d)	L	57-82
F.27.99	*San Diego (CA)	W	75-72
J.22.14	7 *San Jose	W	75-50
F.25.14	13 *San Diego (VA)	W	90-64
F.21.15	*San Jose	W	74-56

BIG NOTES

- San Diego State is 59-36 (.621) in Mountain West road games & 87-11 (.888) in league home games since the start of the 2013-14 season (when the current configuration of the league started), which are the best records in the league in both categories in that time frame.
- San Diego State stands at 100-100 in Mountain West road games since the start of the conference (1999-00). The only program with at least a .500-win percentage in road games.
- With its win against Fresno State, San Diego State improved to 28-3 in its last 31 games immediately following a loss.
- San Diego State committed just two turnovers against Wyoming (Jan. 23). The two turnovers are the fewest in program history, the fewest in Viejas Arena history, equaled the second fewest in Mountain West history (all games including league games) and is tied for the second fewest in a Division I game this season.
- Jaedon LeDee has three career games with at least 20 points, 10 rebounds and 3 steals, which is tied with Jamaal Franklin for the most by an Aztec since the 2005-06 season. The complete list of Aztecs with at least 20 points, 10 rebounds and 3 steals in a game since 2005-06: Jaedon LeDee - 3, Jamaal Franklin - 3, Kawhi Leonard - 1, Jalen McDaniels - 1, Chase Tapley - 1, Billy White - 1.
- Jaedon LeDee is the fifth player in the country this year with at least 20 points, 10 rebounds and 3 steals, while attempting nine or less
 field goals (vs. Nevada).
- Head Coach Brian Dutcher has recorded 21 victories in a season for the seventh consecutive season.
- Forward Jaedon LeDee recorded his second game of at least 30 points and at least 10 rebounds of the season (also: vs. Washington 11/19/23) at San Jose State and is one of four players in the country who have accomplished the feat twice this season (also: Kansas' Hunter Dickinson, Purdue's Zach Edey & New Hampshire's Clarence Daniels).
- At San Jose State (Jan. 9), Jaedon LeDee had SDSU's eighth game of at least 30 pts and at least 10 rebs since the start of the 1996-97 campaign. LeDee and Jamaal Franklin have done it twice (Franklin did it on 2/25/12 vs. Colorado State and on 3/3/12 vs. TCU).
- San Diego State's 32-point win against Fresno State (Feb. 24) was its largest margin of victory of the season against a Division I opponent
 and largest since a 34-point triumph over Kennesaw State on Dec. 12, 2022 (W, 88-54).
- The Aztecs snapped Gonzaga's 59-game home winning streak against non-conference opponents (last loss was a 71-66 setback against UCLA on Dec. 12, 2015). At the time, SDSU handed Gonzaga its second home loss in its last 92 games (90-2) (since Jan. 27, 2018).
- The Aztecs handed Gonzaga their largest home loss since an 11-point setback on Dec. 8, 2012 vs. No. 13 Illinois.
- Gonzaga had gone 173 straight home games without losing by 10 or more points prior to the Aztecs 84-74 win, which was the second-longest active streak in the country since at least the 1996-97 season.
- San Diego State is 13-9 (.591) under Brian Dutcher against AP Top-25 teams. The Aztecs were 29-98 (.228) against AP Top-25 teams prior to Dutcher taking over as head coach in 2017-18.
- San Diego State has won 69 of its 74 home games (69-5) since the start of the 2019-20 season, and its five home losses are tied for the
 third fewest in the nation in that time frame.
- Micah Parrish (15 points, 10 rebounds) and Jaedon LeDee (13 points, 10 rebounds) finished the UC San Diego game with double doubles. It marked the 54 time since 1979 that two Aztecs had a double double in the same game and first since Winston Shepard (20 points, 10 rebounds) and Malik Pope (10 points, 12 rebounds) did it against Washington on March 21, 2016, in the second round of the 2016 NIT.
- Against Washington, Jaedon LeDee became the first Aztec since at least 1996-97 to have at least 34 points and 17 rebounds in a game
 and is the only player in Mountain West history to do it and shoot at least 50.0 percent.
- Following the Washington game, Jaedon LeDee was the second Division I player over the last 10 seasons to score 20+ points on at least 55.0 percent shooting in the first five games of a season, joining Obi Toppin in 2019-20 enroute to the Wooden Award.

HOME COURT ADVANTAGE

San Diego State has advanced to the NCAA tournament 10 of the last 12 seasons in which a national championship has been crowned, and has an NIT national semifinalist appearance during that span as well. One reason for the success is that Viejas Arena is a very tough place for opponents. Since the start of the 2009-10 campaign, San Diego State has the sixth-highest winning percentage in the country, amassing a 212-25 home record, winning 89.5 percent of its home games during that span.

In the midst of the 2023-24 season, here are a few of the categories to keep an eye on.

- In its last 248 home games, San Diego State has compiled a 222-26 mark (89.5 percent), including a 114-12 record (90.5 percent) in its last 126 home games against non-conference competition.
- Since the start of the 2002-03 season, San Diego State has a 152-30 (83.5 percent) home record against conference opponents.
- Since the start of the 2012-13 campaign, the Aztecs are 167-21 (88.8 percent) at home, including a 73-9 (89.0 percent) record in non-conference home contests during that stretch and 71-7 (91.0 percent) against non-top 25 non-conference foes.
- The Aztecs are 84-11 (88.4 percent) in their last 95 conference home games and 79-9 (89.8 percent) in their last 88 non-conference home games.

MORE HOME COOKING

- In the last 72 home games, San Diego State is 67-5 (.931), with an average scoring margin of +16.9 points in those victories. In 53 of
 those 67 home wins, the game was decided in the Aztecs' favor by at least nine points.
- The Aztecs are 54-5 (91.5 percent) in their 59 Mountain West Conference home games since January 24, 2018.
- San Diego State is 78-6 (92.9 percent) in its last 84 home games dating back to January 1, 2019.
- The Aztecs current 19-game non-conference home court win streak, started on November 9, 2021, against UC Riverside, and is the second-longest in school history, trailing a 27-game win streak from Nov. 22, 2008 to Nov. 30, 2011.

San Diego State is currently 13-0 in Viejas Arena this year but has never had an undefeated home season slate as a Division I program. The last time the Aztecs made it through the home portion of the schedule unscathed was 1966-67. That season, San Diego State went 16-0 at home enroute to a 24-5 record. In the Division I era, SDSU has ended the home portion of its schedule with a single loss on nine occasions (1977-78, 2009-10, 2010-11, 2012-13, 2013-14, 2014-15, 2019-20, 2021-22 and 2022-23).

LEDEE NAMED MOUNTAIN WEST PLAYER OF THE WEEK & SECOND OSCAR ROBERTSON NATIONAL TEAM OF THE WEEK

In two victories last week, senior forward Jaedon LeDee averaged 25.0 points, 4.5 rebounds, 2.5 steals, 1.0 assists and 0.5 blocks in an average of 30.5 minutes of action. He shot 70.8 percent from the field (17-of-24), 50.0 percent from beyond the arc (1-of-2) and 68.2 percent from the line (15-of-22) and was named the Mountain West Men's Basketball Player of the Week on Monday morning and earned inclusion on the USBWA's Oscar Robertson National Team of the Week.

 The Houston native scored in double figures in each game, extending his season-long run of double-digit scoring games to 26 straight and notched his 13th and 14th 20-plus point games of the campaign as well.

- On Tuesday against Colorado State, he led all scorers with 27 points on 10-of-14 shooting (71.4 percent) from the floor and 7-of-11 from the line (63.6 percent), and added six rebounds, a steal and a block. LeDee, who had five points and one rebound at the half, erupted in the second 20 minutes. He shot 8-of-11 (72.7 percent) overall and 6-of-9 from the line (66.7 percent) in the second half, personally outscoring the entire Colorado State team, 22-11 in the final 20 minutes.
- Against New Mexico on Friday, he shot 70.0 percent from the field (7-of-10), 50.0 percent from the bonus distance (1-of-2) and 72.7 percent from the line (8-of-11) in scoring a game-high 23 points to go along with a career-high 4 steals, a pair of assists and three rebounds.
- After a tight first six minutes in which New Mexico led by as many as three points, LeDee over a 33-second period, hit a jumper to close
 the gap to a single point and then nailed a 3-pointer to give SDSU a 14-12 advantage with 13:09 to go in the half, it was a lead the Aztecs
 would never relinquish.
- This is LeDee's second Mountain West Player of the Week award of the year and his career and the third for an Aztec this season.

AZTECS NO. 4 SEED/NO. 14 OVERALL IN BRACKET PREVIEW

Vaulting three spots, from No. 18 to No. 15, in the NET following its 81-70 victory over New Mexico on Friday (Feb. 16) in Viejas Arena, the 12 members of the NCAA Division I Men's Basketball Selection Committee, in their Feb. 17 bracket preview, projected San Diego State as the No. 14 overall seed and the No. 4 seed in the Midwest Region in next month's NCAA Tournament.

- If seedings remain as they were revealed, San Diego State's Midwest Regional No. 4 seed would match the second highest the program has
 ever achieved, having been the West Region No. 4 seed, which reached the Sweet 16 in the 2014 NCAA Tournament. This team would trail
 only the No. 2 seed in the West Regional in the 2011 NCAA Tournament, which also reached the Sweet 16, for the highest ever ranking.
- In the scenario revealed on Saturday, Feb. 17, San Diego State would play at Spokane Veterans Memorial Arena in Spokane, Wash., in its
 first and second round games on March 22 and 24. If the Aztecs were to advance, they would compete at Little Caesars Arena in Detroit on
 March 29 and 31. From there, if they continue to advance, SDSU would compete in the Final Four at State Farm Stadium in Glendale, Ariz.
 beainning April 6 with the NCAA Division I Men's Basketball Championship game being contested on April 8.
- If SDSU remains on the No. 4-seed line, it would mark the eighth time since the 2011 NCAA Tournament the program has been a single-digit seed in nine appearances in the Big Dance.

LEDEE CLIMBING THE AZTECS' SINGLE-SEASON LIST

Jaedon LeDee is authoring one of the most impressive single seasons in San Diego State history. Here is where he lands on some of the program's single season lists entering the San Jose State game and where he could finish after the final four games that are guaranteed to the Aztecs (three regular season and one Mountain West Tournament game)

- No. 6 in free throw attempts (221)/No. 1 (254)
- No. 10 in free throws (163)/No. 3 (187)
- No. 12 in points (555)/No. 2 (639)
- No. 16 in points/rebounds/assists (817)/No. 4 (938)
- No. 19 in field goals (189)/No. 7 (217)
- No. 29+ in rebounds (223)/No. 24 (257)
- No. 4 in points/rebounds/assists average (30.26)
- No. 4 in scoring average (20.6)
- No. 17 in field goal percentage (.569)

THE ELITE OF THE ELITE DEFENSE

Known for one of the staunchest defenses since former head coach Steve Fisher arrived on The Mesa prior to the 1999-00 season, current Aztecs' head coach Brian Dutcher has kept the stifling defense as the calling card of his program as well.

- San Diego State has ranked in the top 25 of KenPom's Adjusted Defensive Efficiency in each of the last five seasons: No. 10 in 2019-20, No. 21 in 2020-21, No. 2 in 2021-22, No. 4 last year and No. 7 this year.
- San Diego State is one of three programs in the nation who have been in the top 25 in Kenpom's Adjusted Defensive Efficiency ranking in
 each of the last five campaigns. The other two are Houston and Kansas.

MORE ON THE DEFENSE

San Diego State's second half defense against Colorado State, which limited the Rams to 11 points on 12.0 percent shooting was good, but just shy of some records.

- The fewest points scored in a half by a current member of the conference are 9 by San Jose State in the second half of its game against Wyoming on Feb. 15, 2014 and by San Diego State in the first half of a game at Wyoming on Jan. 19, 2013.
- The worst field goal percentage in a half is 8.3 percent (1-of-26) by Wyoming in the first half of its game against East Tennessee State on Dec. 21, 2018.
- In addition, Air Force totaled 10 points in the first half at Brigham Young on Feb. 23, 2003 and on four other occasions; Boise State vs. Charlotte (11-17-22), New Mexico vs. Villanova (3-18-05), Wyoming at UNLV (3-8-12) & vs. East Tennessee State (12-21-18) matched Colorado State with 11 points in a half.
- Also note, the Aztecs held Utah State (Feb. 20) to 68 points, 16.4 points below the average output in its 12 home games this year. At Fresno State, on Feb. 24, SDSU limited Fresno State to 41 points, 28.8 points below its average in home games this year.
- In its last two games, both on the road, San Diego State held its opponents to a combined 46.2 points below their average on their home floor this year.

ROAD (AND NEUTRAL) WARRIORS

San Diego State will play three neutral site and 13 true road games during the 2023-24 regular season and here are some road and neutral site facts about SDSU:

- Since the start of the 2009-10 season, San Diego State's 106-66 (.616) record in road games is the seventh best in the nation.
- Since the start of the 2009-10 season, San Diego State's 67-32 (.677) record in neutral site games (min. 95 games) is the sixth best in the nation.
- Since the start of the 2009-10 season, in a minimum of 250 games, San Diego State's 173-98 (.638) record in road/neutral games is the sixth best in the nation.
- Since the start of the 2009-10 season, San Diego State's 76-50 (.603) record in road games against the Mountain West, leads the conference.

SERIE	S VS.	. SAN JOSE STATE (continue	d)	
J.6.16		*San Diego (VA)	W	77-62
F.21.16		*San Jose (d)	W	78-56
J.10.17		*San Diego (VA)	W	76-61
F.7.17		*San Jose	L	71-76
J.9.18		*San Diego (VA)	W	85-49
F.24.18		*San Jose	W	71-59
F.2.19		*San Jose	W	67-56
M.2.19		*San Diego (VA)	W	84-56
D.8.19		*San Diego (d) (VA) (:00.9)	W	59-57
F.8.20		*San Diego (VA)	W	85-54
F.10.20		*San Diego (VA)	W	77-55
F.9.22		*San Jose	W	72-62
F.25.22		*San Diego (VA)	W	77-52
J.28.23		*San Diego (VA)	W	72-51
<u>M.10.23</u>	20	^N-Las Vegas (SF)	W	64-49
J.9.24	19	*San Jose	W	81-78

d - day; PG - Peterson Gym; SA - Sports Arena; CA - Cox Arena; VA - Viejas Arena; PC - PCAA Tournament; SF - Semifinal; CH - Championship; N - Neutral site; * conference game; ^ - conference tournament; 0:00 - The time denotes when a game-winning shot, within the final 10 seconds was made. The number below team name in the top column refers to Associated Press ranking at game time.

AZTECS IN THE NCAA TOP-100 (through Feb. 25)

TEAM RANKINGS

297
403
750
66.0
+9.2
16.0
+4.6/g
21.7
26.54
7.5
37.43
+1.6/g
737
12.96

PLAYER RANKINGS

Jaedon LeDee (Forward)

Free Throw Attempts (No. 11)	
Free Throws (No. 12)	
Points per Game (No. 19)	20.6
Points (No. 24)	555
Field Goals (No. 26)	
Double Doubles (No. 36)	
Field Goal Percentage (No. 38)	
Offensive Rebounds per Game (No. 42)	3.04
Rebounds per Game (No. 77)	8.3
Rebounds (No. 81)	

ELITE LEADERS

Through his first six-plus seasons, head coach Brian Dutcher has led the Aztecs to 172 wins, the most by any SDSU coach in the 102+ seasons of basketball on The Mesa and the fifth most by any head coach since the start of the 2017-18 campaign.

Since the start of the 2017-18 season only two first time head coaches who were hired that year, have amassed at least 150 victories:

1. Brian Dutcher, San Diego State (172) 2. Bob Richey, Furman (155)

2023-24 MW STANDINGS (through Feb. 24)

	Co	nferen	ce		Overall				
	W	L	Pct.	W	Ι Ι	Pct			
Utah State (22/23)	10	4	.714	22	2 5	.815			
Boise State (rv/rv)	10	4	.714	19) 8	.704			
San Diego State (20/19)	10	5	.667	21	7	.750			
Nevada (rv/rv)	9	5	.643	22	2 6	.786			
UNLV	9	5	.643	16	5 10	.615			
New Mexico (rv/)	9	6	.600	21	7	.750			
Colorado State (rv/)	8	7	.533	20) 8	.714			
Wyoming	6	8	.429	13	3 14	.481			
Fresno State	4	10	.286	11	16	.407			
Air Force	2	12	.143	ç) 17	.346			
San Jose State	2	13	.133	ç) 19	.321			

AZTECS VS. MOUNTAIN WEST

vs. CURRENT MEMBERSHIP

Record: 439-317 (H: 254-91, A: 145-205, N: 39-21) Streak: W1 (last: F.24.24 at Fresno State)

	Overall W-L	Home W-L	Away W-L	Neu. W-L	Strk
Air Force	65-24	35-6	25-17	5-1	W9
Boise State	18-12	10-3	4-8	4-1	L2
Colorado State	52-44	31-14	15-28	6-2	W1
Fresno State	72-56	41-20	27-33	3-3	W10
Nevada	26-8	14-1	7-7	5-0	LI
New Mexico	45-50	29-14	13-31	3-5	W1
San Jose State	48-35	32-8	14-26	2-1	W12
UNLV	43-37	20-13	22-22	1-2	W6
Utah State	19-10	10-1	5-6	4-3	11
Wyoming	51-41	32-11	13-27	6-3	W11
TOTAL	439-317	254-91	145-205	39-21	

MOUNTAIN WEST PLAYER OF THE WEEK

MOONIAIN NES	
Nov. 13	Kenan Blackshear, Gr., G, Nevada
	(Freshman) Cam Manyawu, F, Wyoming
Nov. 20	Jaedon LeDee, Sr., F, San Diego State
	(Freshman) JT Toppin, F, New Mexico
Nov. 27	Isaiah Stevens, Gr., G, Colorado State
	(Freshman) JT Toppin, F, New Mexico
Dec. 4	Isaiah Stevens, Gr., G, Colorado State
	(Freshman) Tru Washington, G, New Mexico
Dec. 11	Donovan Dent, So., G, New Mexico
	(Freshman) JT Toppin, F, New Mexico
Dec. 18	Ian Martinez, Sr., G, Utah State
	(Freshman) Dedan Thomas Jr., G, UNLV
Dec. 26	Jarod Lucas, Sr., G, Nevada
	(Freshman) JT Toppin, F, New Mexico
Jan. 2	Reese Waters, Jr., G, San Diego State
	Grest Osobor, Jr., F, Utah State
	(Freshman) Mason Falslev, G, Utah State
Jan. 15	Grest Osobor, Jr., F, Utah State
	(Freshman) JT Toppin, F, New Mexico
Jan. 22	Sam Griffin, Sr., G, Wyoming
	(Freshman) JT Toppin, F, New Mexico
Jan. 29	Jaden House, Sr., G, New Mexico
	(Freshman) JT Toppin, F, New Mexico
Feb. 5	Max Rice, Sr., G, Boise State
	(Freshman) Dedan Thomas Jr., G, UNLV
Feb. 12	Nick Davidson, So., F, Nevada
	(Freshman) Dedan Thomas Jr., G, UNLV
Feb. 19	Jaedon LeDee, Sr., F, San Diego State
	(Freshman) JT Toppin, F, New Mexico

HOME FLOOR DOMINANCE IN THE MOUNTAIN WEST

- The 10 teams in the Mountain West had a combined home court record of 111-43 (.721) following the games of Feb. 24.
- In conference home games, two teams have yet to suffer a loss: San Diego State (7-0) and Colorado State (7-0).
 - In all games, eight of the 10 programs have a .500 or better mark on its home floor, with Air Force (4-10) & San Jose State (6-8) the only team with losing records at home.
 - Colorado State (14 wins), San Diego State (13) & Nevada (13) have won the most games on their home floor this season.
 - San Diego State (13-0) is the only Mountain West program that hasn't lost on its home floor in 2023-24 and SDSU has never gone through
 a Division I season without at least one loss on its home floor.

TOP GUNS AT AIR FORCE

At Air Force, San Diego State had its sharp shooters out in the first half, and they were on target.

- The Aztecs were an eye popping 14-of-20 (70.0 percent) from the field in the first 20 minutes. It was the second time in the Mountain West
 era that SDSU shot it at an at least 70.0 percent clip in a first half (also: 70.4 percent on Jan. 22, 2021 at Air Force)
- Overall, since the start of the 1999-00 campaign, San Diego State has shot at least 70 percent from the field in a half on four occasions, the previously mentioned two times and twice in the second half of a game; 70.8 percent vs. UNLV on Jan. 26, 2019 and 77.8 percent at Fresno State on Feb. 20, 2021.
- SDSU was even better from the bonus distance, knocking down 8-of-11 triples (72.7 percent) in the first half. Was the third time versus a
 Division I opponent the Aztecs have hit at least 72.7 percent from beyond the arc since the start of the 1999-00 season. (also: 75.0 percent
 at Nevada on March 9, 2019 and 72.7 percent vs. Wyoming on Jan. 28, 2021)

HOW WE WIN

- For San Diego State, defense is the calling card. Following the games of Feb. 25, SDSU is rated No. 7 in KenPom's Adjusted Defensive Efficiency.
- San Diego State has won 111 of its last 120 games (111-9; 92.5 percent) when holding its opponent to less than 60 points.
 - San Diego State is 94-7 (93.0 percent) the last 101 times it has outrebounded its opponent.
- San Diego State has won 203 of its last 233 games (203-30; 87.1 percent) when it limits its opponent to 30.0 percent or less from 3-point
 range.
- In its last 427 games in which it has forced at least 10 turnovers, San Diego State has won 339 times (339-89; 79.4 percent).
- San Diego State is 73-12 (85.9 percent) in its last 85 games in which it had blocked at least three shots.
- San Diego State has won 33 of its last 38 games (33-5; 86.8 percent) when it limits its opponent to five or fewer offensive rebounds.
- San Diego State is 73-20 (78.5 percent) in its last 93 games in which it has at least five steals.
- San Diego State is 38-6 (86.4 percent) when Lamont Butler has multiple steals in a game.
- San Diego State is 23-5 (82.1 percent) when Jaedon LeDee has at least five defensive rebounds.

CLOSING OUT GAMES

San Diego State is one of the elite teams when it comes to closing out opponents and chalking up the wins.

- SDSU is 19-0 this year, 155-10 under Brian Dutcher and 408-14 in its last 422 games in which it has a lead with five minutes to play.
- The Aztecs are 13-2 in their last 15 games that have been decided by one possession or which have gone into overtime.
- Since Brian Dutcher took control of the program (since the start of the 2017-18 season), San Diego State has won 23-of-37 games (23-14) which have been decided by one possession or which have gone into overtime.

KEYS TO VICTORY

- San Diego State is 19-0 this season when leading at the half. (SDSU is 210-24 (.897) in the last 234)
- San Diego State is 19-0 this season when leading with five minutes to play. (SDSU is 408-14 (.967) in the last 422)
- San Diego State 10-2 this season when scoring first. (SDSU is 232-58 (.800) in the last 290)
- San Diego State is 15-3 this season when it outrebounds its opponent. (SDSU is 266-41 (.866) in the last 307)
- San Diego State is 15-0 this season when it attempts more free throws than its opponent. (SDSU is 250-33 (.883) in the last 283)
- San Diego State is 17-2 this season when it shoots a higher field goal percentage. (SDSU is 303-20 (.938) in the last 323)
- San Diego State is 11-1 this season when its opponent shoots 40% or lower. (SDSU is 317-40 (.888) in the last 357)
- San Diego State is 8-0 this season when it holds its opponent to under 60 points. (SDSU is 99-7 (.934) in the last 106)
- San Diego State is 14-3 this season when it commits fewer turnovers than its opponent. (SDSU is 162-30 (.844) in the last 192)

LEDEE PICKS UP LATE SEASON WATCH LIST ACKNOWLEDGEMENTS

- Senior forward Jaedon LeDee has earned inclusion on Naismith Basketball Hall of Fame's 2024 Karl Malone Award Top-10 and the John R. Wooden Award Late Season Top 20.
- LeDee is one of the top 10 candidates for the Karl Malone Award, an annual honor, in its 10th year, which recognizes the top power forward in Division I men's college basketball.
- The John R. Wooden Award, presented by Principal and announced by the Los Angeles Athletic Club, is chosen by a poll of national college
 basketball experts based on their performances during the 2023-24 season thus far, the list comprises of 20 student-athletes who are
 front-runners for the sport's most prestigious honor.
- A list of all the honors Aztecs have garnered are listed in the column on page 8.

10-PLUS POINT HALFTIME LEAD UNDER BRIAN DUTCHER...LOCK IT IN

- Under Brian Dutcher's leadership, since the start of the 2017-18 season, the Aztecs have played 226 games and in 77 of them, SDSU has
 taken a 10-plus point lead into halftime.
- The Aztecs have a 96.1 percent winning percentage (74-3) when they lead by double digits at the intermission.
- SDSU has taken a 10-point or greater lead into the break in Mountain West games 47 times and has closed out its opponent 44 times (44-3; 93.6 percent)
- In games at Steve Fisher Court at Viejas Arena when San Diego State takes at least a 10-point advantage into the break in the Dutcher era, the team is 50-0.

STREAKS ON THE LINE FOR THE AZTECS ON TUESDAY

When the Aztecs play San Jose State on Tuesday here are the streaks that are on the line for SDSU:

- 46-game win streak when shooting 50 percent or better.
- 39-game win streak when attempting more free throws than its opponent.
- 34-game win streak when scoring between 80 and 89 points.
- 26-game win streak when leading with five minutes to play.
- 25-game win streak when leading at the half.
- 24-game win streak when holding its opponent to under 60 points.
- 18-game win streak when limiting its opponent to shooting 35 percent or less from the floor.
- 12-game win streak against San Jose State, regardless of location.
- 12-game win streak against San Jose State at Steve Fisher Court at Viejas Arena.

RESUME BUILDING

If there is anything that represents a good loss, then the Aztecs have got seven of them.

- San Diego State has lost seven times this year and each of the losses have come on the road and have been Quad 1 games.
- The Aztecs losses are at Brigham Young (65-74, Nov. 10), Grand Canyon (73-79 on Dec. 5), at New Mexico (70-88 on Jan. 13), at Boise State (66-67 on Jan. 20), at Colorado State (71-79 on Jan. 30), at Nevada (66-70 in overtime on Feb. 9) & at Utah State (63-68 on Feb. 20).
- Among teams in the top 20 of the NET, through the games of Feb. 21, that have played at least 12 Quad 1 games, San Diego State's seven losses are the second fewest behind Houston, Purdue & Connecticut which all have three Quad 1 losses.
- Among the teams in the top 20 of the NET after Feb. 21, San Diego State is one of five teams which has not lost a Quad 2, 3, 4 or non-DI
 game (also: Houston, Purdue, Auburn & Connecticut).
- Through the games of Feb. 21, San Diego State has the No. 9 NET strength of schedule and was ranked No. 18 in the NET.

NON-CONFERENCE RECAP

Here is a brief look at the Aztecs non-conference slate:

- San Diego State finished the non-conference schedule with a 6-0 home record and owns a 98-10 mark in non-conference home games since the start of the 2002-10 season.
- Since the start of the 2019-20 campaign, San Diego State is 27-1 in non-conference home games and, including this season, has not lost a
 non-conference home contest in four of the last five seasons. It's lone non-conference home loss since the start of the 2019-20 was a 62-72
 defeat at the hands of Brigham Young on Dec. 18, 2020.
- San Diego State finished the non-conference slate 4-2 in Quad 1 & Quad 2 games, with both its losses coming in Quad 1 road games (at Brigham Young and Grand Canyon) and a Quad 1 win at Gonzaga.
- The Aztecs went 3-0 in neutral site games and won the 2023 Continental Tire Main Event in Las Vegas after defeating Saint Mary's 79-54
 and Washington 100-97. They then played California in the SoCal Showcase in San Juan Capistrano, Calif., and beat the Golden Bears
 76-67 to win that event.
- Three of San Diego State's four true road games were Quad 1 games and SDSU went 2-2 on the road in those games including 1-2 in Quad 1 contests.
- Senior forward Jaedon LeDee, following the Continental Tire Main Event, was named Mountain West Player of the Week, NCAA March Madness National Player of the Week, Lute Olson Award National Player of the Week, *ESPN* National Player of the Week, Oscar Robertson Award National Player of the Week, and Continental Tire Main Event Most Valuable Player.
- Junior wing Reese Waters was named the SoCal Showcase Most Valuable Player.

TRAMMELL PLAYS BEAT THE CLOCK...AND WINS

If the Aztecs need a bucket in the last seconds of the first half Darrion Trammell is the man they call on. The senior guard has made five shots in the last three seconds of the first half, the first three of which came in three successive games.

- Three of Trammell's last second shots broke a tie and sent the Aztecs into the intermission with a lead while the other two increased an Aztec lead.
- Versus Washington (Nov. 19) Trammell splashed a 3-pointer with two seconds on the clock to send the Aztec to a 43-40 lead at the break
 and SDSU went on to win the game and the Continental Tire Main Event with a 100-97 victory in overtime
- Versus California (Nov. 25) Trammell sank a jumper in the paint with <u>three seconds on the clock</u> to push the Aztecs advantage to 39-34 en route to a 76-67 overtime win in the SoCal Showcase.
- Against Point Loma Nazarene (Nov. 27) Trammell nailed a driving layup, was fouled and completed the old school 3-point play with no time left on the clock to give the Aztecs a 41-26 lead on the way to a 71-51 decision.
- Against Stanford (Dec. 21) Trammell drove into the paint and hit a jumper, with no time on the clock, to send San Diego State to the locker room with a 34-32 advantage. SDSU would go on to win the game 74-60.
- Against Wyoming (Jan. 23), Trammell hit a fall-away in the lane with three seconds to play in the half to give the Aztecs a 34-32 lead at the break, en route to an 81-65 victory.

SERIES HISTORY VS. SAN JOSE STATE

- This is the 84th meeting between San Jose State and San Diego State with the Aztecs owning a 48-35 advantage in the series.
- Since 2014, when SJSU joined the Mountain West, San Diego State has won 18 of the 19 meetings (18-1) with San Jose State, regardless
 of location.
- Since the 1976-77 campaign, San Diego State has won 24 of the last 30 meetings (24-6).
- Since at least the start of the 1996-97 season, San Diego State is 20-5 against San Jose State, regardless of location and in 17 of those 20 victories, the Aztecs had won by double figures. In San Jose State's wins, only one has been by double digits.
- In 16 of the last 25 meetings with the Spartans, San Diego State has shot 40.0 percent or better and has only lost one of those 16 games.
 Brian Dutcher has been on the Aztec sideline for all of SDSU's 18 games against the Spartans since SJSU joined the league (2013-14),
- and as head coach is 12-0 (H: 7-0. A: 4-0. N: 1-0) against San Jose State.
- The Aztecs have held San Jose State to 38.8 percent shooting or less in 14 of the last 19 meetings between the teams. During that stretch San Jose State is 372-of-1,013 from the field (36.7 percent) including 118-of-400 (29.5 percent) from 3-point range.
- Nine of the last 11 meetings between SDSU and SJSU at Viejas Arena have been decided by 10 points or more in the Aztecs favor.
- In games in San Jose, since the start of the 1996-97 season, SDSU is 6-4. In its wins SDSU is shooting 37.8 percent from the floor and

AZTEC COACHING STAFF

HEAD COACH

BRIAN DUTCHER

- Seventh season as head coach (172-54 record)
- 25th year at San Diego State
- 1989 NCAA Champion
- 4 NCAA title game appearances
- 20 NCAA tournament appearances
- 16-time Mountain West champion
- 2020 USA Today National Coach of the Year
- 2020 & 2021 MW Coach of the Year (coaches & media)
- 2020 & 2021 NABC District 17 Coach of the Year
- 2020 USBWA District IX Coach of the Year

ASSISTANT COACH

DAVE VELASQUEZ

- 22nd season at San Diego State / 11th as AC
- Started as a student manager in 2002-03, then head manager, walk-on, scholarship athlete, director of player development and now AC

ASSISTANT COACH

CHRIS ACKER

- 5th season with San Diego State
- 9th year as a Division I AC
- Was 92-9 in six years as HC at Citrus College in Los Angeles
- Won a state title w/Citrus College in 2008
- Played professionally both internationally and domestically

ASSISTANT COACH

JAYDEE LUSTER

- 3rd season with San Diego State
- 8th as a Division I AC

MOUNTAIN WEST HOME RECORDS

Below are the home records in MW games since the start of the 2013-14 campaign when the current slate of member schools was finalized. (through the games of Feb. 24)

Team	W	L	Pct.
San Diego State	87	11	.888
Boise State	78	20	.796
Nevada	71	26	.732
Utah State	70	27	.722
Colorado State	64	33	.660
New Mexico	58	30	.659
Fresno State	58	39	.598
UNLV	56	41	.577
Wyoming	51	44	.537
Air Force	37	61	.378
San Jose State	22	69	.242
	San Diego State Boise State Nevada Utah State Colorado State New Mexico Fresno State UNLV Wyoming Air Force	San Diego State 87 Boise State 78 Nevada 71 Utah State 70 Colorado State 64 New Mexico 58 Fresno State 58 UNLV 56 Wyoming 51 Air Force 37	San Diego State 87 11 Boise State 78 20 Nevada 71 26 Utah State 70 27 Colorado State 64 33 New Mexico 58 30 Fresno State 58 39 UNLV 56 41 Wyoming 51 44 Air Force 37 61

MOUNTAIN WEST ROAD RECORDS

Below are the road records in MW games since the start of the 2013-14 campaign when the current slate of member schools was finalized. (through the games of Feb. 24)

<u>Rk.</u>	Team	W	L	Pct.
1.	San Diego State	59	36	.621
2.	Boise State	49	47	.510
3.	Nevada	45	49	.479
4.	Fresno State	43	55	.439
5.	Utah State	41	55	.427
6.	Colorado State	39	57	.406
7.	UNLV	39	58	.402
8.	New Mexico	33	64	.340
9.	Wyoming	28	67	.295
10.	Air Force	17	78	.179
<u> </u>	San Jose State	8	86	.085

AZTECS IN THE MOUNTAIN WEST (through games of Feb. 24)

TEAM RANKINGS

Continue Official (No. 2)	75 00 /
Scoring Offense (No. 3)	
Scoring Defense (No. 1)	66.04/g
Scoring Margin (No. 4)	+9.25/g
Field Goal Percentage (No. 10)	
Field Goal Percentage Defense (No. 1)	
Three-Point Field Goals Made (No. 6)	7.00/g
Three-Point Field Goal Percentage (No. 11)	
Three-Point Field Goal Percentage Defense (No. 2)	
Free Throw Percentage (No. 3)	
Rebounding Offense (No. 2)	37.43/g
Rebounding Defense (No. 4)	32.82/g
Rebounding Margin (No. 2)	+4.61/g
Offensive Rebounds per Game (No. 3)	10.89/g
Defensive Rebounds per Game (No. 3)	26.54/g
Assists (No. 9)	12.82/g
Assist-to-Turnover Ratio (No. 8)	1.13:1
Turnover Margin (No. 5)	+1.57/g
Steals (No. 2)	7.50/g
Blocked Shots (No. 5)	

PLAYER RANKINGS

Lamont Butler (Guard)

Steals (No. 6)	1.5	54/	/g
Assists (No. 13)	2.8	89/	/g

<u>Jaedon LeDee (Forward)</u>

Scoring (No. 1)	.56/g
Offensive Rebounds (No. 2)	
Field Goal Percentage (No. 3)	.569
Rebounding (No. 3)	
Defensive Rebounds (No. 6)5.	
Free Throw Percentage (No. 10)	.738
<u>Jay Pal (Forward)</u>	
Blocks (No. 11)0.	.86/g
Darrion Trammell (Guard)	
Assists (No. 15)	.77/g

2023-24 PLAYER HONORS

Jaedon LeDee

Oscar Robertson Award National Player of the Week (Feb. 19) Mountain West Player of the Week (Feb. 19) Karl Malone Award Top-10 (Feb. 1) John R. Wooden Award Late Season Watch List (Jan. 31) Mountain West Player of the Week (Nov. 20) Lute Olson Award Mid-Season Watch List (Jan. 10) John R. Wooden Award Mid-Season Watch List (Jan. 10) NCAA March Madness National Player of the Week (Nov. 20) Lute Olson Award National Player of the Week (Nov. 20) ESPN National Player of the Week (Nov. 20) Oscar Robertson Award National Player of the Week (Nov. 21) Continental Tire Main Event Most Valuable Player Continental Tire Main Event All-Tournament Team

Micah Parrish

Continental Tire Main Event All-Tournament Team

Lamont Butler Preseason All-Mountain West

Reese Waters

Mountain West Player of the Week (Jan. 2) Oscar Robertson Award National Player of the Week (Jan. 3) SoCal Showcase Most Valuable Player Preseason Mountain West Newcomer of the Year

Purple - denotes in-season Mountain West honors Black - denoted in-season honors Red - denotes preseason honors averages 72.8 points with an average winning margin of 16.3 points.

- San Diego State has won 12 straight and 14 of the last 15 (14-1) at home vs. San Jose State.
- San Diego State and San Jose State have met three times on a neutral court, two in the semifinal round of the Pacific Coast Athletic Association (PCAA) Tournament. On March 5, 1976 the Aztecs defeated the Spartans 67-64 in Stockton, Calif., and SJSU returned the favor on March 5, 1977 in a 75-74 win for San Jose State. In the semifinal of the 2023 Mountain West Tournament the Aztecs defeated San Jose State 64-49.
- No current Aztec has ever lost a game to San Jose State and are a combined 28-0 against the Spartans.
- All-time series meetings against San Jose State can be found in the columns on page four and five.
- Career stats of current San Diego State student-athletes against the Spartans are located below:

<u>Player R</u>	ecord	GP	GS	MinAvg.	FG-A	Pct.	3FG-A	Pct.	FT-A	Pct.	OR	DR	TR	RPG	Ast.	TO	Blk.	Stl.	Pts.	PPG
LEDEE, Jaedon	3-0	3	1	69-23.0	13-24	.542	1-2	.500	15-22	.682	11	3	14	4.7	3	3	0	1	42	14.0
PAL, Jay	1-0	1	0	22-22.0	3-6	.500	1-1	1.000	3-3	1.000	3	6	9	9.0	0	0	2	0	10	10.0
PARRISH, Micah	3-0	3	1	67-22.3	9-23	.391	2-8	.250	4-6	.667	4	8	12	4.0	4	1	1	2	24	8.0
BUTLER, Lamont	7-0	7	5	175-25.0	19-53	.358	5-22	.227	10-15	.667	0	20	20	2.7	19	8	0	13	53	7.6
TRAMMELL, Darrior	ı 3-0	3	2	70-23.3	6-17	.353	4-9	.444	6-7	.857	1	4	5	1.7	5	0	0	2	22	7.3
WATERS, Reese	1-0	1	1	34-34.0	3-8	.375	1-3	.333	0-0	.000	0	1	1	1.0	1	0	1	0	7	7.0
HEIDE, Miles	1-0	1	0	4-4.0	1-1	1.000	0-0	.000	0-0	.000	1	0	1	1.0	0	1	0	0	2	2.0
SAUNDERS, Elijah	3-0	3	1	17-5.7	1-6	.167	0-4	.000	0-1	.000	0	5	5	1.7	1	2	0	2	2	0.7
ALGER, Cade	4-0	4	0	6-1.5	1-2	.500	0-0	.000	0-0	.000	0	1	1	0.3	0	0	0	0	2	0.5
BYRD, Miles	1-0	1	0	13-13.0	0-1	.000	0-0	.000	0-0	.000	0	3	3	3.0	0	0	0	0	0	0.0
JOHNSON JR., D.	1-0	1	0	1-1.0	0-0	.000	0-0	.000	0-0	.000	0	0	0	0.0	0	0	0	0	0	0.0

LAST TIME VS. SAN JOSE STATE

San Diego State 81, San Jose State 78

January 9, 2024 | Provident Credit Union Event Center | San Jose, Calif. | Attn: 4,299

SAN JOSE, Calif. - Jaedon LeDee had 31 points and 10 rebounds, and No. 19 San Diego State held off San Jose State 81-78 on Tuesday night for its seventh straight win.

LeDee, the Mountain West's leading scorer at 21.4 points per game, has scored at least 20 in four straight games.

"Just credit to the work and my God-given ability," LeDee said. "Coaches put me in great positions to be successful, and credit to them as well."

Lamont Butler added 16 points and Micah Parrish had 13 for the Aztecs (14-2, 3-0 Mountain West).

Jay Pal scored 10 points and blocked a potential tying layup by Trey Anderson with three seconds remaining to secure the victory for San Diego State.

"He went from goat, and I'm not saying greatest of all-time, to hero," Aztecs coach Brian Dutcher joked. "He basically messed the (defensive) switch up. ... To his credit, he kept playing and made a timely block."

Alvaro Cardenas led the Spartans (7-9, 0-3) with 21 points and six assists, but San Jose State lost its third in a row. Myron Amey Jr. added 20 points and Tibet Gorener had 15.

"I told our guys I was very proud of them," Spartans coach Tim Miles said. "I thought they followed the game plan, they adjusted when we needed to adjust, we played different lineups and they did it with eagerness and they did it with aggression."

San Jose State forced a shot clock violation with 13.6 seconds remaining to get the ball trailing 80-78. Cardenas found Anderson inside, but Pal swatted away his layup attempt and Butler recovered the loose ball for the Aztecs.

Butler was fouled and made one of two free throws. Diogo Seixas attempted a full-court heave for the tie but missed wide left.

"As crazy as it may sound, this is exactly how I thought the game would go," Dutcher said. "They're dynamic offensively. ... Tim Miles has got a good team this year. They just have not won the close game. And that's the difference between having the year we're having and the year they're having."

San Diego State won the rebound battle 37-28 and outscored San Jose State 38-24 in the paint.

The game featured 15 lead changes and 14 ties.

"I've been saying we can play with anybody in the country," Amey said. "We proved it to people tonight. ... It's going to come together. We work too hard as a team and it's going to come together."

The Aztecs have won 12 in a row against the Spartans and 18 of 19 since San Jose State joined the Mountain West in 2013. BIG PICTURE

<u>San Diego State</u>: The Aztecs survived a scare to keep a couple of streaks alive. They've won 19 straight games when leading at halftime and 19 in a row when leading with five minutes remaining. San Diego State led 42-41 at the half and 70-67 with five minutes left.

San Jose State: The Spartans came out with a spirited effort and pushed the Aztecs to the brink. But after a 5-2 start, San Jose State has now lost seven of its last nine games and finds itself at the bottom of the Mountain West standings.

SAN DIEGO STATE VS. THE MOUNTAIN WEST CONFERENCE

- San Diego State is 439-317 (.581) overall against current members of the Mountain West Conference. (H: 255-91, A: 145-205, N: 39-21)
- The Aztecs are 159-44 (.783) all-time at home against all members of the Mountain West (since the start of the 1999-00 season). Of those 159 victories, 98 have come by 10 or more points (61.6 percent).
- SDSU has won 35 of its last 36 (35-1; 97.2 percent) league games at Steve Fisher Court and has outscored its opponents by 16.3 points per game in those wins.
- San Diego State is 100-100 all-time in road contests against all members of the Mountain West (since the start of the 1999-00 season). Of
 those 100 victories, 50 have come by 10 or more points.
- Historically, in league contests, against all members of the Mountain West, San Diego State has a 259-144 (.643) record.

SEEING DOUBLES

Through its first 28 games, four Aztecs have combined to record 13 double doubles.

- San Diego State's 13 double doubles in 2023-24 are the most in a season since the 2018-19 squad totaled 13.
- If SDSU maintains its current pace of a double double every 0.5 games, it will finish the regular season with 14, tied for seventh most since the start of the 1975-76 season.
- The Aztecs' record for double doubles in a season since the start of 1975-76 is 36 in 2010-11, followed by 30 in 1983-84 and 1975-76.
- The most players in a single season to achieve a double double since the start of the 1975-76 campaign is seven in the 1976-77 season.

- Senior forward Jaedon LeDee leads the team with 10 double doubles in 27 appearances, Lamont Butler, Reese Waters and Micah Parrish have one each.
- Prior to LeDee this season, the last Aztec to record 10 or more double doubles in a season was Jalen McDaniels in the 2018-19 campaign
 when he accomplished it 11 times.
- The record for consecutive games with a double double in a single season, since the start of 1975-76, is eight by Michael Cage in 1983-84... and he did it twice that year.
- The most consecutive double doubles for the program are Michael Cage's nine, which covered the final game of 1982-83 and the first eight of 1983-84.

DUTCHER KEEPS THE PARTY GOING

Brian Dutcher has been on The Mesa for now 25 seasons, 18 of them as the top man on San Diego State Hall of Fame Head Coach Steve Fisher's bench. In that time, he's experienced 558 victories, 16 Mountain West titles and helped the Aztecs to 17 postseason tournaments, including 12 NCAA appearances, a three of Sweet 16 berths (2011, 2014, 20223) and last season past the Sweet 16, to the Elite 8, Final Four and 2023 national championship game.

- Since his ascension to the top job, prior to the 2017-18 season, he has captured six Mountain West crowns and guided his team to the championship game in the league tournament each of his six years.
- In his inaugural campaign, in 2017-18, he was the only first-year Division I head coach to guide his team to the NCAA Tournament.
- He is the only head coach in program history to win at least 21 games in each of his first seven seasons.
- His 151 wins in his first six seasons are a program record for victories in a coach's first six campaigns.
- His 172 wins to date are the most of any first-year head coach who started at his current institution at the start of the 2017-18 season.
- His .761-career winning percentage (172-54) is the fifth best in the nation since the start of the 2017-18 season.
- His .906-career winning percentage (96-10) at Steve Fisher Court is tied for the fifth best in the nation since the start of the 2017-18 season.
- At the start of the 2023-24 season, in a minimum of 100 games coached, Brian Dutcher ranked No. 4 among winningest head coaches
 nationally with a .763 winning percentage.
- Dutcher is the No. 24-ranked head coach in the nation according to CBSSport.com top-25 and 1 coaches' rating.

TO 1,000-CAREER POINTS AND BEYOND

At New Mexico (Jan. 13), senior guard **Darrion Trammell**, who finished the game 12 points, eclipsed the 1,500-career point milestone and enters the San Jose State game with <u>1,591-career points</u>.

- Trammell is one of two active players, who stand 5-11 or less, that has scored at least 1,590 points since the start of the 2020-21 season (also: California's Jalen Cone).
- When the Aztecs played at Grand Canyon on Dec. 5, senior wing Micah Parrish started the game with 996-career points, scored 10 in the
 game to pass the 1,000-point milestone and enters the San Jose State matchup with 1,177-career points.
- Senior forward Jaedon LeDee entered the Colorado State (Jan. 30) game with 998-career points, got to 1,000 on his first shot, finished the game with 13 points and enters the San Jose State game with 1,156 career points.
- Parrish and LeDee are the fifth and sixth players, respectively, to reach 1,000-career points while wearing an Aztec kit, since the start of
 the 2019-20 season. (also: Malachi Flynn & Matt Mitchell in 2019-20, Jordan Schakel in 2020-21 and Matt Bradley in 2022-23). Note:
 Flynn scored 564 of his 1,355-career points while at SDSU, Bradley, who scored 2,322-career points, had 1,033 at San Diego State and
 1,289 at California, Parrish has scored 560 in Scarlet and Black & 617 at Oakland, and LeDee totaled 292 points in 79 games at Ohio State
 and TCU and 864 in the 63 games he has competed in for SDSU.
- Senior guard Lamont Butler comes into the game against the Bulldogs with 912-career points and would need to average 22.0 points
 per game in the remaining four games guaranteed to the Aztecs (31 regular season games & its first game in the 2024 Mountain West
 Tournament) to reach 1,000-career points.

LAST TIME OUT

No. 19 San Diego State 73, Fresno State 41

Feb. 24, 2024 | Save Mart Center | Fresno, Calif. | Attn: 6,452

FRESNO, Calif. - No. 19-ranked San Diego State scored the first 12 points of the game and did not look back from there as it dismantled Fresno State 73-41 at Save Mart Center in Fresno, Calif., on Saturday night.

San Diego State (21-7, 10-5 Mountain West Conference) has won three of its last four.

Jaedon LeDee finished with 22 points on 8-of 11 shooting including 15 points in the first half and grabbed 11 rebounds for his 10th double-double of the season. He is the first Aztecs player to accomplish the feat since Jalen McDaniels in 2018-19. LeDee also had a season-high three blocks.

After the game, LeDee was asked about SDSU's road record this season and said: "I feel like every road game we had, maybe outside of one, was a winnable game and we wish we had those back right now. All we can do now is be in the present and we took care of business today." Jay Pal added 14 points for the Aztecs highlighted by a pair of dunks, Reese Waters had 12 and Micah Parrish 10.

It was the second straight double-digit loss for Fresno State (11-16, 4-10), which had a 27-point loss to the Aztecs on Jan. 3. Isaiah Hill led the Bulldogs with 12 points. Xavier DuSell added 10.

San Diego State opened on a 29-5 run and led 42-16 at the break. LeDee was 5 of 7 from the floor, made all four of his free throws and grabbed eight rebounds in the first half. Fresno State shot 24% (6 of 25) and missed 11 of 13 3-point attempts before the break. The Bulldogs' 16 points in the first half was the second lowest total in a half allowed by SDSU on the season. The Aztecs also grabbed 25 rebounds and had eight assists to go with five blocks in the opening period.

The Aztecs outscored Fresno State 28-12 in the paint, 14-8 on second chance points, 17-0 on the fast break and 18-2 off the bench. SDSU also finished ahead of the Bulldogs in rebounds (52-34), assists (13-3) and blocks (9-4). San Diego State shot better in all three facets of the game: from the floor (41.8%-24.6%), from deep (29.6%-18.5%) and from the line (81.8%-66.7%).

"We shared the ball at a really high level in the first half, it really moved easily," said SDSU Head Coach Brian Dutcher following tonight's win. "It was good to see that we were so connected offensively, moving the ball and the fast break was good. We had 11 assists. Our defense was solid. We executed a game plan and I know they're injured but there's nothing easy in college basketball. We wanted to make sure that we got off to a start where we could maintain it, which we did. We built it in the second half, which we did. I'm so proud of our effort."

San Diego State hosts San Jose State on Tuesday night on Steve Fisher Court at Viejas Arena. The Aztecs' Black History Month Celebration game will be broadcast on CBS Sports Network and San Diego Sports 760.

BEST OF THE BEST...OF THE BEST

Below is a look at the best records since the start of the 2009-10 campaign. (through Feb. 25)

Team	W	L	Pct.
Gonzaga	447	75	.856
Kansas	436	98	.816
Duke	417	109	.793
Kentucky	406	121	.770
Saint Mary's	378	119	.761
San Diego State	385	123	.758
Arizona	384	126	.753
Belmont	359	129	.736
Villanova	374	135	.735
Virginia	361	133	.731
	Gonzaga Kansas Duke Kentucky Saint Mary's San Diego State Arizona Belmont Villanova	Gonzaga 447 Kansas 436 Duke 417 Kentucky 406 Saint Mary's 378 San Diego State 385 Arizona 384 Belmont 359 Villanova 374	Gonzaga 447 75 Kansas 436 98 Duke 417 109 Kentucky 406 121 Saint Mary's 378 119 San Diego State 385 123 Arizona 384 126 Belmont 359 129 Villanova 374 135

BEST HOME RECORDS

Below is a look at the best home records in the nation since the start of the 2009-10 campaign. (through Feb. 25)

Rk.	Team	W	L	Pct.
1.	Kansas	236	13	.948
2.	Gonzaga	220	16	.932
3.	Duke	222	23	.906
4.	Belmont	183	19	.906
5.	Kentucky	232	25	.903
6.	San Diego State	212	25	.895
7.	South Dakota State	181	22	.892
8.	Arizona	221	30	.880
9.	Saint Mary's	227	34	.870
10.	Akron	200	31	.866

BEST ROAD RECORDS

Below is a look at the best road records in the nation since the start of the 2009-10 campaign. (through Feb. 25)

Pct.
.814
.705
.665
.647
.633
.625
.616
.609
.608
.606
-

BEST NEUTRAL SITE RECORDS

Below is a look at the best neutral site records (min. 95 games) in the nation since the start of the 2009-10 campaign. (through Feb. 25)

Rk.	Team	W	L	Pct.
1.	Duke	108	25	.812
2.	Gonzaga	109	32	.773
3.	Kansas	99	30	.767
4.	Villanova	81	30	.730
5.	Kentucky	84	35	.706
6.	San Diego State	67	32	.677
7.	Connecticut	66	32	.673
8.	Michigan	73	37	.664
9.	Arizona	67	34	.663
10.	Baylor	66	34	.660

SDSILAS A NATIONALLY-RANKED TEAM

Date*	AP	Pts.	0	Rcrd.	N	/ks.
2010-11 season - 1	19 weeks	Highest Ran	k: 4 Fin	al Rank: 6		
Oct. 28, 2010	25	158		0-0	PS	1
Nov. 15, 2010	25	162		1-0		2
Nov. 22, 2010	18	567	22	4-0		3
Nov. 29, 2010	17	594	19	6-0		4
Dec. 6, 2010	14	759	15	8-0		5
Dec. 13, 2010	11	914	10	10-0		6
Dec. 20, 2010	7	1,134	7	12-0		7
Dec. 27, 2010	7	1,157	7	14-0		8
Jan. 3, 2011	6	1,198	6	15-0		9
Jan. 10, 2011	6	1,249	6	17-0		10
Jan. 17, 2011	6	1,294	6	19-0		11
Jan. 24, 2011	4	1,386	4	20-0		12
Jan. 31, 2011	7	1,218	7	21-1		13
Feb. 7, 2011	6	1,259	6	23-1		14
Feb. 14, 2011	6	1,256	6	25-1		15
Feb. 21, 2011	6	1,327	4	27-1		16
Feb. 28, 2011	9	1,151	9	27-2		17
Mar. 7, 2011	7	1,197	6	29-2		18
Mar. 14, 2011	6	1,322	5	32-2	F	19

2011-12 season	- 12 weeks	Hiahest Ran	k: 13 Fin	al Rank: :	22
Dec. 26, 2011	25	119		11-2	
Jan. 2, 2012	24	196	25	12-2	
Jan. 9, 2012	22	313	22	13-2	
Jan. 16, 2012	16	621	16	15-2	
Jan. 23, 2012	13	832	12	17-2	
Jan. 30, 2012	17	566	17	18-3	
Feb. 6, 2012	13	728	14	20-3	
Feb. 13, 2012	13	688	15	20-4	
Feb. 20, 2012	24	176	25	20-6	
Feb. 27, 2012	21	304	23	22-6	
Mar. 5, 2012	18	441	21	24-6	
Mar. 12, 2012	22	223	23	26-7	F
2012-13 season	- 12 weeks	Highest Ran	k: 15		
Oct. 26, 2012	20	463	20	0-0	PS
Nov. 12, 2012	25	128	23	0-1	
Nov. 19, 2012	25	98	25	2-1	
Nov. 26, 2012	23	182	21	4-1	
Dec. 3, 2012	17	410	15	5-1	
Dec. 10, 2012	18	491	15	7-1	
Dec. 17, 2012	18	493	15	8-1	
Dec. 24, 2012	17	557	16	11-1	
Dec. 31, 2012	19	437	17	11-2	
Jan. 7, 2013	16	591	15	12-2	
Jan. 14, 2013	15	704	14	14-2	
Jan. 28, 2013	22	302	20	16-4	

2013-14 season - 16 weeks | Highest Rank: 5 | Final Rank: 13

Dec. 2, 2013	24	150		5-1	
Dec. 9, 2013	25	159	24	7-1	
Dec. 16, 2013	24	176	23	7-1	
Dec. 23, 2013	20	378	20	9-1	
Dec. 30, 2013	21	371	19	10-1	
Jan. 6, 2014	13	823	15	12-1	
Jan. 13, 2014	10	1,020	11	14-1	
Jan, 20, 2014	7	1,211	7	16-1	
Jan. 27, 2014	5	1,337	5	18-1	
Feb. 3, 2014	5	1,370	5	19-1	
Feb. 10, 2014	5	1,373	5	21-1	
Feb. 17, 2014	6	1,232	7	22-2	
Feb. 24, 2014	13	886	13	23-3	
Mar. 3, 2014	10	995	10	25-3	
Mar. 10, 2014	8	1,143	7	27-3	
Mar. 17, 2014	13	890	11	29-4	F

* - indicates date of poll. PS - preseason ranking. F - final ranking. Continued in the column on the next page.

LEDEE GARNERS INCLUSION ON MID-SEASON NATIONAL PLAYER OF THE YEAR WATCH LISTS

Senior forward Jaedon LeDee received national recognition when both the Lute Olson and John R. Wooden Awards released their mid-season watch lists and LeDee earned inclusion on both.

A senior out of Houston, when he received the honor, LeDee was the nation's fifth leading scorer, averaging 22.0 points per game, and ranked in the top-20 nationally in six additional statistical categories, including No. 9 in free throw attempts (128). No. 12 in points (330). free throws (94) and double doubles (8). In addition, he is No. 17 in field goals (113), and No. 19 in offensive rebounds per game (3.60).

LeDee has scored in double figures in each of his 23 appearances this season, reached 20 points in 12 of those contests, and totaled 30-plus points twice. He is one of four players in the nation who have multiple 30-plus point, 10-plus rebound games (also: Kansas' Hunter Dickinson, Purdue's Zach Edey & New Hampshire's Clarence Daniels). He has led the Aztecs in scoring in 16 games, in rebounding 18 times and in assists twice.

Sponsored by the Los Angeles Athletic Club and chosen by a poll of national college basketball experts based on their performances during the 2023-24 season thus far, the list comprises 25 student-athletes who are front-runners for the sport's most prestigious honor, the John R. Wooden Award. The winner of the Award will be announced following the NCAA Tournament in April.

The Lute Olson Award is named in honor of Hall of Fame coach Lute Olson, who won 776 games in 34 seasons, and was enshrined in the Naismith Memorial Basketball Hall of Fame in 2002. The recipient of the award is determined by a 10-member voting committee, which consists of current and former head coaches, as well as two senior staff members of colleaeinsider.com. The Lute Olson Award winner will be announced at the 2024 Final Four in Phoenix. Ariz.

BECAUSE YOU CAN NEVER HAVE ENOUGH LEDEE INFO

- Nationally Jaedon LeDee: No. 19 in scoring (20.6/g) & in the top-30 of four other statistical categories.
- One of four players in the nation w/ two games of at least 30 points and at least 10 rebounds this season, who shot 50.0 percent or better in each game (also: Kansas' Hunter Dickinson, Purdue's Zach Edey & New Hampshire's Clarence Daniels).
- Through Feb. 25 Is one of two players in the nation to average at least 20.6 pts and 8.3 rebs while shooting at least 56.5 percent from the floor (also: Purdue's Zach Edey).
- Only player in the nation who is averaging at least 20.6 points and 8.3 rebounds while also have hit 14 3-pointers.
- The first Aztec since at least 1996-97 to have at least 34 points and 17 rebounds in a game (vs. Washington) and is the only player in Mountain West history to do it and shoot at least 50.0 percent.
- The first Aztecs to score 34 points in a game since Aerick Sanders vs. Portland on Dec. 31, 2003.
- The second Division I player over the last 10 seasons to score 20+ points on at least 55.0 percent shooting in the first five games of a season, joining Obi Toppin in 2019-20 who did it en route to the Wooden Award.

THE WATERS LINE

1

2

3

4

5 6

7 8

9

10

11

12

13

14

15

16

17

18

19

20

21

22

23

1

1

2

3

4

5

6

7 8

9

10

11

12

13

14

15

16

Junior wing Reese Waters began the season a perfect 40-of-40 from the free throw line through the 12th game of the year.

- At Gonzaga, Waters pushed the streak to 43-of-43, but with 23 seconds to play saw his final attempt rim out.
- Nationally, through the games of Feb. 25, he has made 57-of-61 attempts (93.4 percent) from the charity stripe which, if he met the minimum of 2.5 made per game, would be the fifth best percentage in the nation.
- The Aztecs single-season free throw percentage leader at San Diego State is Kim Goetz who was 74-of-82 (90.2 percent) from the charity stripe in the 1978-79 campaian.

CONTINENTAL TIRE MAIN EVENT

With its 100-97 win in overtime against Washington on Nov. 19, San Diego State won the Continental Tire Main Event at T-Mobile Arena in Las Veaas.

- With the win, SDSU has emerged the champion in three of its four MTEs (Multi-Team Event) played in Las Vegas 2010 Las Vegas Holiday Hoops Classic, 2019 Continental Tire Las Vegas Invitational & 2023 Continental Tire Main Event & was the runner-up at the 2015 Continental Tire Las Vegas Invitational.
- Jaedon LeDee, in two games, averaged 29.5 points, 12.5 rebounds and 2.5 assists while adding three steals and a block. LeDee shot 54.1 percent from the floor (20-of-37), 33.3 percent from the bonus distance (1-of-3) and 78.3 percent from the line (18-of-23). Among his 25 boards, 12 were on the offensive glass and he drew 19 fouls.
- LeDee was named the Most Valuable Player for the event and earned inclusion on the all-tournament team.
- Micah Parrish was named to the all-tournament team after averaging 13.0 points, 3.5 assists, 3.0 rebounds and added seven assists, three steals and a block. Parrish shot 42.9 percent from both the floor and 3-point range, knocking down 6-of-14 shots from the field and 3-of-7 from distance, and 91.7 percent from the line (11-of-12).

PLAYER TIDBITS

Senior Forward Jaedon LeDee

2023-24: 20.6 points, 8.3 rebounds, 1.4 assists, 56.9 FG%, 41.2 3FG%, 73.8 FT%

MW: 19.8 points, 7.5 rebounds, 1.4 assists, 57.7 FG%, 38.5 3FG%, 72.0 FT%

Career: 8.0 points, 4.5 rebounds, 0.6 assists, 52.6 FG%, 28.0 3FG%, 72.9 FT%

2023-24 -2x Mountain West Player of the Week (Feb. 19 & Nov. 20), Karl Malone Power Forward of the Year Mid-Season Top-10 (Feb. 1), John R. Wooden Award Late Season Top-20 (Jan. 30), John R. Wooden Award Mid-Season Watch List (Jan. 10), Lute Olson Award Mid-Season Watch List (Jan. 10), Continental Tire Main Event MVP & All-Tournament Team, NCAA March Madness National Player of the Week (Nov. 20), 2x Oscar Robertson Award National Player of the Week (Nov. 20 & Feb. 19), Lute Olson National Player of the Week (Nov. 20), ESPN National Player of the Week (Nov. 20)

- 2022-23 Mountain West All-Tournament Team
- Nationally: No. 19 in scoring (20.6/g) & in the top-30 of four other statistical categories.
- As of Feb. 25 Is one of two players in the nation to average at least 20.6 pts and 8.3 rebs while shooting at least 56.0 percent from the floor (also: Purdue's Zach Edey).
- Only player in the nation who is averaging at least 20.6 points and 8.3 rebounds while also having hit 14 3-pointers.
- Has three of SDSU's four games with at least 20 points, 10 rebounds and 3 steals in the last 10-plus seasons (since 2013-14) (Jan. 17 vs. Nevada, Jan. 6 vs. UNLV and Nov. 14 vs. Long Beach State), joining Jalen McDaniels (Jan. 26, 2019 vs. UNLV).
- The first Aztec since at least 1996-97 to have at least 34 points and 17 rebounds in a game (vs. Washington) and is the only player in

Mountain West history to do it and shoot at least 50.0 percent.

- The second Division I player over the last 10 seasons to score 20+ points on at least 55.0 percent shooting in the first five games of a season, joining Obi Toppin in 2019-20 who did it en route to the Wooden Award.
- The first Mountain West player ever to average 25.0+ points and 10.0+ rebounds over his first five games of a season.
- Became the seventh Aztec since 1996-97 with at least 27 points and 10 rebounds & repeated it two games later (10th & 11th occasions
 overall for the Aztecs) and the first since Jalen McDaniels had 30 and 13 vs. UNLV on Jan. 26, 2019.
- One of two players nationally in 2022-23 to compete in at least 30 games with no more than one start, who shot at least 48.0 percent from the field, grabbed at least 200 rebounds and averaged at least 7.9 points per game.
- In six NCAA Tournament games, averaged 7.8 points, shooting 43.5 percent (20-of-46) from the field, and 6.0 rebounds per game.
- Has 10 double doubles in 27 games this year and all 12 of his career double doubles have come in the 66 games of his Aztec career.
- First player in the Dutcher/Fisher era to score at least 20 points in each of the opening five games of a season.
- Averaged 5.1 pts & 3.6 rebs in his first three seasons, in his last 27 games he is averaging 20.6 points and 8.3 rebounds.
- Is the second Aztec to grab at least 12 boards and score two or fewer points in a game since the start of the 1996-97 season (also: Josh Davis vs. Fresno State - January 15, 2014, 13 rebounds, 0 points).
- One of 11 Aztecs, since the start of the Dutcher/Fisher era (1999-00), to have a game with at least 11 free throw attempts in which he shot at least .900 from the line.
- At Stanford (11/15/22), shot 75.0 percent (6-of-8 FG) and scored 14 points. It was the first time in his career he shot at least 75 percent on a minimum of 8 FGAs.
- In 64 career games in which he grabs at least 5 rebounds, his team has a 48-16 record, and he is 37-9 as an Aztec when he does it.
- In 38 of his 46-career double digit scoring games have come in 66 games as an Aztec, incl. a career-high 34 vs. Washington (11/19).
- Totaled five double figure scoring contests in 53 games at TCU & three in 26 games at Ohio State. Has 38 in his 66 SDSU contests.

Junior Guard Reese Waters

2023-24: 11.2 points, 3.7 rebounds, 1.3 assists, 44.0 FG%, 40.6 3FG%, 93.4 FT%

MW: 8.5 points, 3.4 rebounds, 1.1 assists, 41.6 FG%, 36.4 3FG%, 82.4 FT%

Career: 7.6 points, 2.6 rebounds, 0.9 assists, 43.7 FG%, 37.4 3FG%, 85.2 FT%

- 2023-24 SoCal Showcase Most Valuable Player, Oscar Robertson Award National Player of the Week (Jan. 3), Mountain West Player of the Week (Jan. 2), Preseason Mountain West Newcomer of the Year 2022-23 - Pac-12 Sixth Player of the Year
- Has scored in double figures in 19 of the last 30 games, including 17-of-28 to start his Aztec career.
- Recorded his first collegiate double double with 11 points & 12 rebounds vs. UC Irvine (12/9).
- Each of Waters' 12 boards vs. UC Irvine (Dec. 9) came on the defensive glass and he joined Trey Kell (March 1, 2017 vs. Air Force) as the
 only Aztecs in the Dutcher/Fisher era to have a game of at least 12 rebounds without at least one coming on the offensive glass.
- If he met the minimum of 2.5 free throws per game, would rank No. 5 in free throw percentage (.934; 57-of-61) in the nation and attempted more free throws (43) without a miss to start the season than any player in the country.
- A starter in 23-of-28 games as an Aztec, a career best & his run of 10 starts in a row, which ended vs. New Mexico (Feb. 16) is his career-high.
- One of four players in the nation in the previous two seasons to have shot at least .439 from the field, .359 from the distance, and .809 from the line while playing in at least 62 games and starting no more than eight times.
- With 24 points, including 10-of-10 from the line, vs. California, becomes the eighth Aztec to score at least 20 points in a game and be perfect from the line with a minimum of 10 free throw attempts in the Dutcher/Fisher era.
- In his last 35 games (seven as a Trojan), has averaged 11.3 points on 44.4 percent shooting from the floor, including 41.4 percent from the bonus distance, 3.9 rebounds and 1.2 assists.
- Shot 40.0 percent or better in 15-of-29 appearances in 2022-23 and 15-of-28 games as an Aztec.
- Has knocked down multiple 3-pointers in 26 college games and his team is 20-6 when he does, including 10-3 as an Aztec.
- In the 25 career games (20-5) in which he records at least two assists, he is averaging 11.1 points, 2.9 rebounds and 2.3 assists.
 In his first 45 career games, averaged 4.0 points, 1.6 rebounds & 0.4 assists vs. the last 55 games in which those numbers have gone up to
- 10.5 points, 3.5 rebounds & 1.3 assists, which includes 11.2 points, 3.7 rebounds and 1.3 assists in 28 games as an Aztec.
- Among 24 players in the Pac-12 last year who played in at least 29 games w/no more than 8 starts, his 9.8 pts ranked No. 1 in the league.

Senior Guard Micah Parrish

2023-24: 9.6 points, 4.2 rebounds, 1.9 assists, 40.2 FG%, 31.6 3FG%, 73.1 FT% MW: 9.2 points, 4.0 rebounds, 1.7 assists, 38.2 FG%, 26.2 3FG%, 87.1 FT% <u>Career:</u> 9.3 points, 4.8 rebounds, 1.2 assists, 43.4 FG%, 34.3 3FG%, 75.6 FT%

2023-24 - Continental Tire Main Event All-tournament Team

2021-22 - Horizon League All-Defensive Team

- In the GCU game passed the 1,000-career point milestone (1,177 career points entering the San Jose State game).
- Is one of six active players, who began their career in 2020-21, with at least 1,175 points, 600 rebounds and 160 steals in their careers.
- At UCSD (12/1) recorded first double double as an Aztec (15 pts, 10 rebs) & the fifth of his career, but it was the first in a winning effort.
- Averaged 6.3 points and 5.0 rebounds per game in the NCAA Tournament with shooting splits of 29.3 pct. FG (12-of-41), 29.3 pct. 3PFG (7-of-26) and 70.0 pct. FT (7-of-10).
- In 13 HOME games this year, averages 10.3 pts, 4.1 rebs and 2.2 assists.
- Five 3-pointers vs. Cal State Fullerton (11/6) matches a single game career-high.
- Hit the game-winner against UC Irvine (11/29/22) when he drained a 3-pointer from the corner with 2.4 seconds left, putting the Aztecs up 71-69 to seal a 72-69 victory & a game-winning layup vs. the Anteaters (12/9/23) with 11 seconds to play in a 63-62 victory.
- In 26 games as an Aztec in which he's hit multiple 3-pointers, the team is 22-4 and he is shooting 48.1 percent from the floor (104-of-216) and .484 (62-of-128) from beyond the arc.
- In the 35 games in which he has grabbed at least four rebounds, the Aztecs are 29-6.

Senior Guard Lamont Butler

2023-24: 8.9 points, 2.5 rebounds, 2.9 assists, 42.6 FG%, 28.9 FG%, 54.4 FT% MW: 9.7 points, 3.0 rebounds, 2.4 assists, 46.2 FG%, 28.2 3FG%, 67.5 FT% Career: 7.5 points, 2.3 rebounds, 2.5 assists, 41.3 FG%, 32.0 3FG%, 67.0 FT% 2023-24 - Preseason All-Mountain West

SDSU AS A	NATION	IALLY R <i>i</i>	ANKED	TEAM	(continu	ued)
Date*	AP	Pts.	0	Rcrd.	W	/ks.
2014-15 season -	7 weeks H	lighest Rank	: 13			
Oct. 31, 2014	16	560	17	0-0	PS	17
Nov. 17, 2014	16	564	16	1-0		18
Nov. 24, 2014	15	736	15	3-0		19
Dec. 1, 2014	13	784	14	5-1		20
Dec. 8, 2014	18	390	16	6-2		21
Dec. 15, 2014	19	424	17	7-2		22
Feb. 23, 2015	24	117	22	22-6		1
2010 20	10	11:	L. A.I. C			
2019-20 season -		-				1
Dec. 9, 2019	25 20	197	24 20	10-0		1 2
Dec. 16, 2019 Dec. 23, 2019	15	431 763	14	10-0 12-0		2
	13	780	14	12-0		3 4
Dec. 30, 2019	7	1,130	7	15-0		5
Jan. 6, 2020 Jan. 13, 2020	7	1,130	6	17-0		6
	4	1,200	4	17-0		7
Jan. 20, 2020 Jan. 27, 2020	4	1,422	4	21-0		8
Feb. 3, 2020	4	1,400	4	23-0		9
	4	1,447	4	23-0 24-0		10
Feb. 10, 2020 Feb. 17, 2020	4	1,422	4	24-0		11
Feb. 24, 2020	5	1,404	5	26-1		12
March 2, 2020	5	1,207	5	28-1		13
March 9, 2020	6	1,261	6	30-2		14
March 18, 2020	6	1,201	6	30-2	F	15
Multi 10, 2020	U	1,277	U	J0-2	'	IJ
2020-21 season -	7 weeks H	lighest Rank	: 16			
Dec. 7, 2020	24	123		4-0		1
Dec. 14, 2020	18	455	20	5-0		2
Dec. 28, 2020			23	6-1		1
Feb. 1 <i>5,</i> 2021	25	75		15-4		1
Feb. 22, 2021	22	222	25	17-4		2
March 1, 2021	19	406	21	19-4		3
March 8, 2021	19	462	19	20-4		4
March 15, 2021	16	521	18	23-4	F	5
2022-23 season -	13 weeks l	Highest Ran	k [.] 17			
Oct. 17, 2022	19	394	20	0-0	PS	1
Nov. 14, 2022	17	524	19	2-0	15	2
Nov. 21, 2022	17	601	19	4-0		3
Nov. 28, 2022	24	189	24	4-2		4
Dec. 5, 2022	22	265	22	6-2		5
Jan. 9, 2023	23	222	25	12-3		1
Jan. 30, 2023	22	170		17-4		i
Feb. 6, 2023	25	96	23	18-5		2
Feb. 13, 2023	21	271	20	20-5		3
Feb. 20, 2023	22	336	20	21-5		4
Feb. 27, 2023	18	552	19	23-5		5
March 6, 2023	20	370	20	24-6		6
March 13, 2023	18	550	18	27-6	F	7
April 4, 2023			2	32-7	F	
0000.01		n La const	17			
2023-24 season -		-			DC.	,
Oct. 16, 2023	17	529	15	0-0	PS	1
Dec. 4, 2023	25	168		7-1		1
Jan. 8, 2024	19	386	19	13-2		1
Jan. 15, 2024			24	14-3		2
Feb. 5, 2024	24	141 274	24	17-5		1
Feb. 19, 2024 Feb. 26, 2024	19 20	374 305	19 19	20-6 21-7		1 2
				/		2
AP APPEAR	ANCES (since 2010-	11)			
California school	s ranked by	total numb	er of appe	earances.		

SUCILAS A NATIONALLY PANKED TEAM

Calitornia schools ranked by total number of appearances.

<u>Rk.</u>	Team	No.
1.	San Diego State	107
2.	UCLA	86
3.	Saint Mary's	56
4.	USC	38
5.	California	11

TO 1,000-POINTS & BEYOND

Below is the list of current Aztecs who have scored 700 or more points in their college careers.

Rk.	Player	Points (at SDSU)
1.	Darrion Trammell	1,591 (581)
2.	Micah Parrish	1,177 (560)
3.	Jaedon LeDee	1,056 (864)
4.	Lamont Butler	912 (912)
5.	Reese Waters	761 (314)
6.	Jay Pal	762 (149)

AZTEC SINGLE-SEASON DOUBLE DOUBLES

Below is the list of the most Aztec single-season double doubles since the start of the 1975-76 season.

Rk.	Player	Year	No.
1.	Kawhi Leonard (So.)	2010-11	23
	Michael Cage (Sr.)	1983-84	23
11.	Jalen McDaniels (So.)	2018-19	11
	Gerald Murray (Sr.)	1986-87	11
13.	Jaedon LeDee (Sr.)	2023-24	10
	Marcus Slaughter	2004-05	10
	Roy Kruiswyk (Sr.)	1997-98	10
	Keith Smith (Jr.)	1981-82	10
	Michael Cage (So.)	1981-82	10
	Michael Cage (Fr.)	1980-81	10
	Eddy Gordon (So.)	1979-80	10

SDSU SINGLE SEASON RECORD BOOK

POINTS

Rk	Name	Year	PTS
1.	Michael Cage (Sr.)	85	686
10.	Jamaal Franklin (So.)	12	557
	Kawhi Leonard (So.)	11	557
12.	Jaedon LeDee (Sr.)	24	555

FREE THROW ATTEMPTS

Rk	Name	Year	FTA
1.	Marcus Slaughter (Jr.)	06	252
	-		
4.	Shawn Jamison (Jr.)	90	232
5.	Jamaal Franklin (Jr.)	13	229
6.	Jaedon LeDee (Sr.)	24	221

FREE THROWS

Rk	Name	Year	GP	FT
1.	Bob Brady (Jr.)	53		213
7.	Tony pinkins (So.)	55		170
8.	Michael Cage (Jr.)	83		165
	Tony Pinkins (Sr.)	57		165
10.	Jaedon LeDee (Sr.)	24		163

FIELD GOALS

Rk	Name	Year	FG
_1.	Michael Cage (Sr.)	84	250
	-		
14.	Chase Tapley (Jr.)	12	200
	Aerick Sanders (Sr.)	04	200
16.	Will Connelly (So.)	75	196
17.	Steve Malovic (Sr.)	79	192
18.	Michael Cage (Jr.)	83	191
19.	Jaedon LeDee (Sr.)	24	189

2023 - NCAA All-Tournament Team, NCAA South Regional All-Tournament Team, Mountain West All-Defensive Team, Third-team All-Mountain West

2021-22 - Mountain West All-Defensive Team, Paycom Wooden Legacy All-Tournament Team

- Knocked down two game-winning buzzer-beaters in 2022-23: at New Mexico & vs. Florida Atlantic to send the Aztecs to the national championship game.
- The only player in Final Four history to hit a game-winning buzzer beater, when his team was trailing.
- In eight career NCAA tournament games, has 67 points (8.4 ppg), 28 rebounds (3.5 rpg) and 24 assists (3.0 apg) in 24.5 minutes.
- In his first two seasons, 55 total games, had 12 double figure scoring games, versus 27 in his last 67 games.
- Recorded his first career double double (11 points, career-high 10 rebounds) vs. Colorado State (Feb. 13, 2024).
- Posted career-high in assists (7) vs. UNLV (Feb. 11, 2023).
- The team is 95-27 in games in which he has played and is 69-21 in his starts.
- In MW games this year, he averages 9.7 pts. on 54-of-117 (46.2 percent) from the field, 11-of-39 (28.2 percent) from beyond the arc, and 27-of-40 (67.5 percent) from the line, with 3.0 rebounds and 2.4 assists per game and in league ROAD contest he shoots 29-of-57 (50.9 percent) from the field, 8-of-18 (22.2 percent) from beyond the arc and 18-of-26 (69.2 percent) from the line with 3.4 rebounds and 2.9 assists per game.
- With 23 points without a turnover vs. Wyoming (1/7/22 & 1/23/24), is the sixth Aztec, since the inception of the Mountain West, to
 score at least 23 points without turning the ball over and is the third Aztec to do it multiple times (also: Xavier Thames & Aerick Sanders).
- Since the start of the Dutcher/Fisher era (1999-00) he is just the second Aztec to have four steals and a 6:1 assist-to-turnover ratio in a game (also Deandre Moore vs. Wyoming on March 1, 2001). He did it in the season opener vs. Cal State Fullerton (11/7).
- Dished out six assists without a turnover at Stanford (11/15/22) & at Grand Canyon (12/5/23).
- When he totals at least four assists and one or fewer turnovers, the team is 15-1 and all those wins have come when he starts.
- In games in which he has one or fewer turnovers San Diego State has a 53-10 record & in games in which he has started and recorded one or fewer turnovers, SDSU is 35-8.
- Has 19 games of three or more steals and in those contests San Diego State has an 18-1 record.
- SDSU has won 25 of its last 27 games in which Butler has shot at least 50.0 percent and for his career the Aztecs are 41-6 when he makes at least half of his field goal attempts.
- Was the only Aztec true freshman (2020-21) to start back-to-back games since Nathan Mensah on March 15 & 16, 2019 and is just the
 third freshman in the last five seasons to start a game for SDSU (Matt Mitchell & Nathan Mensah).
- Scored a then-best 16 points (6-of-6 FG & 3-of-3 3FG) vs. Georgetown in the semifinal of the Paycom Wooden Legacy (the first SDSU player in 26 seasons to post a perfect night shooting from the field with at least six field goal attempts and at least three 3-point field goal attempts).

Senior Guard Darrion Trammell

2023-24: 8.0 points, 2.2 rebs, 2.8 assists, 39.7 FG%, 30.6 3FG%, 80.0 FT%

MW: 8.2 points, 2.5 rebounds, 3.0 assists, 43.4 FG%, 31.7 3FG%, 84.2 FT%

Career: 13.5 points, 3.0 rebounds, 3.9 assists, 39.3 FG%, 33.0 3FG%, 81.6 FT%

- 2023 South Region Most Outstanding Player, NCAA South Regional All-Tournament Team, MW Player of the Week (Nov. 14)
- 2021-22 1st-team NABC All District 6, 1st-team All-WAC, WAC All-Defensive Team, WAC All-Tournament Team
- Is the only active player to have scored at least 1,590 points, dished out at least 460 assists, had 200 steals, and committed no more than 263 turnovers since the start of the 2020-21 season.
- When he totals at least four assists in a game, his team is 53-16, and as an Aztec he is 24-4 when he does it.
- In four games in the South Regional, averaged 12.8 points, 4.0 rebounds w/ a .413 shooting percentage, including .381 from the bonus distance & hit the game winning FT to send SDSU to the Final Four.
- Can play both point and shooting guard, score from all three levels & in 118 career games, has 77 in which he has scored at least 10 points and his team is 53-24 in those 77 contests.
- In six NCAA Tournament games last year, averaged 11.5 points, 3.7 rebounds and 0.8 assist per game.
- Scored 19 points (6.3 avg.) with 8 rebounds (2.7 avg.) in the 2023 Mountain West Tournament (3 games).
- Versus Cal State Fullerton (11/7/22) became the first Aztec to shoot at least .857 (6-of-7 FG), with a minimum six made field goals, in an SDSU debut since the start of the 1996-97 season.
- The only player in the MW with at least 110 assists, at least 46 steals, and no more than 59 turnovers in 2022-23.
 - One of eight active players in Division I, since the start of the 2020-21 campaign, who has shot at least 81.5 percent from the line with a
 minimum of 495 attempts.
- Only active player in the nation to score at least 1,580 points, while shooting at least 39.0 percent, getting 195 steals and dishing out at least 455 assists since the start of 2020-21.
- Only active player under 5' 11" in the nation, who since the start of 2020-21 has at least 455 assists, 195 steals and 17 blocked shots.
- One of four players in Division I who totaled at least 539 points, dished out at least 157 assists and had a 1.73:1 assist-to-turnover ratio and if you add his 5-10 height to the mix, he is the only player to accomplish those statistics in 2021-22.

Senior Forward Jay Pal

2023-24: 5.3 points, 3.9 rebounds, 0.8 assists, 50.0 FG%, 33.3 3FG%, 71.9 FT%

MW: 6.0 points, 5.2 rebounds, 0.7 assists, 47.3 FG%, 27.8 3FG%, 70.2 FT%

Career: 6.6 points, 4.5 rebounds, 1.1 assists, 51.9 FG%, 29.1 3FG%, 69.2 FT%

- In 2022-23 was the only player in Division 1 who, on a minimum of 250 field goal attempts, shot at least 58.0 percent from the field and at least 32.5 percent from the bonus distance in a minimum of 75 3-point shot attempts.
- 17 of his 24 blocks on the season have come in Mountain West games.
- Has reached double figure scoring five times this season, including a season-high 16 on 5-of-5 FG, 2-of-2 3FG & 4-of-6 FT vs. No. 17 Utah State (Feb. 3, 2024) in his first start of the campaign.
- In games in which he attempted at least one field goal, he shot 50.0 percent in 20 of the final 22 games of the 2022-23 season.
- Shot at least 40.0 percent 30-of-31 games in which he attempted at least one field goal last season.
- Scored in double figures in 23 games in 2022-23 and among them recorded seven double doubles.
- In the 28 career games in which he has at least two blocked shots, he is averaging 10.2 points (53.1 FG%) and grabs 6.9 boards and his team is 18-10 in those games. When he does it as an Aztec, the team is 8-1.
- In 72 career games in which he has committed one or fewer turnovers, his teams are 49-25, but as an Aztec when he does it he is 13-5.

2023-24 SAN DIEGO STATE ALPHABETICAL ROSTER

Most Recent Division I Season E<u>xp</u>. No. Name Pos. Wt. PPG RPG APG Hometown (High School/Previous School) Ht. Yr. 2 Cade Alger 6-9 196 *Sr. SQ 7.4 3.6 0.6 Oakdale, Calif. (Ripon Christian High/Seattle U) F 5 Lamont Butler G 6-2 205 Sr. 3L 8.7 2.7 3.2 Moreno Valley, Calif. (Riverside Poly High) 21 Miles Byrd G 6-7 185 SQ 4.3 0.5 1.5 Stockton, Calif. (Lincoln High) So. 10 **B.J.** Davis G 6-2 165 Fr. HS Modesto, Calif. (Modesto Christian High) ---------Euless, Texas (Veritas Prep (Ca.)) 0 Magoon Gwath F 7-0 190 Fr. HS ---------**Miles Heide** F 6-10 224 North Bend, Wash. (Mount Si High) 40 Fr. HS ---------0.9 0.1 Oakland, Calif. (Salesian College Prep) 11 Demarshay Johnson Jr. F 6-10 205 So. SQ 0.6 RS Chicago, Ill. (Orr Academy) 8 **Cameron Lawin** G 6-3 180 R-Fr. ---------Jaedon LeDee 6-9 240 *Sr. 7.9 5.3 0.9 Houston, Texas (The Kincaid School/Ohio State/TCU) 13 F 1L Fremont, Calif. (Saint Francis High/College of San Mateo) 32 Desai Lopez 6-3 195 Jr. TR G ---------^12.3 6.9 Omaha, Neb. (Omaha Central High/Jacksonville State/Campbell) F *Sr. 1.4 4 Jav Pal 6-9 185 TR 3 Micah Parrish G/F 195 Sr. 1L 7.4 3.6 0.6 Detroit, Mich. (River Rouge High/Oakland University) 6-6 42 **Rvan Raad** G 6-5 190 Fr. HS La Crescenta, Calif. (Crescenta Valley High) --------25 **Elijah Saunders** F 6-8 225 So. SQ 0.9 1.1 0.5 Phoenix, Ariz. (Sunnyslope High) G 24 Ryan Schwarz 6-1 175 Jr. HS Orinda, Calif. (Miramonte High) ---------9.8 2.4 2.9 Marin City, Calif. (St. Ignatius High/CCSF/Seattle U) 12 Darrion Trammell G 5-10 175 *Sr. 11 **Reese Waters** 212 TR **^9.8** 3.2 Long Beach, Calif. (St. Bernard High/Southern California) 14 G 6-6 Sr. 1.1

^ - Stats from the final full season at his previous Division I institution. * - utilizing the extra year of eligibility offered by the NCAA due to COVID-19. + - Will sit out the 2021-22 season due to NCAA transfer rules

2023-24 SAN DIEGO STATE NUMERICAL ROSTER

Most Recent Division | Season

MOSTR	ecent Division I Se	eason								
No.	Name	Pos.	Ht.	Wt.	Yr.	Exp.	PPG	RPG	APG	Hometown (High School/Previous School)
0	Magoon Gwath	F	7-0	190	Fr.	ĤS				Euless, Texas (Veritas Prep (Ca.))
2	Cade Alger	F	6-9	196	*Sr.	SQ	0.7	0.2	0.0	Oakdale, Calif. (Ripon Christian High/Seattle U)
3	Micah Parrish	G/F	6-6	195	Sr.	11	7.4	3.6	0.6	Detroit, Mich. (River Rouge High/Oakland University)
4	Jay Pal	F	6-9	185	*Sr.	TR	^12.3	6.9	1.4	Omaha, Neb. (Omaha Central High/Jacksonville State/Campbell)
5	Lamont Butler	G	6-2	205	Sr.	3L	8.7	2.7	3.2	Moreno Valley, Calif. (Riverside Poly High)
8	Cameron Lawin	G	6-3	180	R-Fr.	RS				Chicago, Ill. (Orr Academy)
10	B.J. Davis	G	6-2	165	Fr.	HS				Modesto, Calif. (Modesto Christian High)
11	Demarshay Johnsor	ı Jr. F	6-10	205	So.	SQ	0.9	0.6	0.1	Oakland, Calif. (Salesian College Prep)
12	Darrion Trammel	G	5-10	175	*Sr.	11	9.8	2.4	2.9	Marin City, Calif. (St. Ignatius High/City College of San Francisco/Seattle U)
13	Jaedon LeDee	F	6-9	240	*Sr.	11	7.9	5.3	0.9	Houston, Texas (The Kincaid School/Ohio State/TCU)
14	Reese Waters	G	6-6	212	Sr.	TR	^9.8	3.2	1.1	Long Beach, Calif. (St. Bernard High/Southern California)
21	Miles Byrd	G	6-7	185	So.	SQ	4.3	0.5	1.5	Stockton, Calif. (Lincoln High)
24	Ryan Schwarz	G	6-1	175	Jr.	HS				Orinda, Calif. (Miramonte High)
25	Elijah Saunders	F	6-8	225	So.	SQ	0.9	1.1	0.5	Phoenix, Ariz. (Sunnyslope High)
32	Desai Lopez	G	6-3	195	Jr.	TR				Fremont, Calif. (Saint Francis High/College of San Mateo)
40	Miles Heide	F	6-10	224	Fr.	HS				North Bend, Wash. (Mount Si High)
42	Ryan Raad	G	6-5	190	Fr.	HS				La Crescenta, Calif. (Crescenta Valley High)

^ - Stats from the final full season of competition at previous Division I institution * - Utilizing extra year of eligibility offered by the NCAA due to COVID-19

Head Coach: Assistant Coaches:

Assistant to the Head Coach: Assistant A.D. - Director of Operations: **Director of Player Development: Graduate Assistant: Assistant Director of Athletic Medicine:** Assistant Director of Strenath & Conditionina:

Brian Dutcher (Minnesota, 1982), Seventh Season (25th Season Overall at SDSU) David Velasquez (San Diego State, 2007), 11th Season (22nd Season Overall at SDSU) Chris Acker (Chaminade, 2004), Fifth Season (Fifth Season Overall at SDSU) JayDee Luster (Wyoming, 2011) Third Season (Third Season Overall at SDSU) Mark Fisher (Michigan, 2001), 11th Season (22nd Season Overall at SDSU) Matt Soria (San Diego State, 2002), 17th Season (24th Season Overall at SDSU) Aguek Arop (San Diego State, 2022), First Season (First Season Overall at SDSU) Ali Tavakol (San Diego State, 2022) Second Season (Second Season Overall at SDSU) Sergio Ibarra (Alfred University, 2006), Eighth Season (Eighth Season Overall at SDSU)

PRONUNCIATIONS

Cade Alger AL-jer (like Alger Hiss)

Magoon Gwath MAH-goon GA-wath

Cam Lawin lah-WEEN

Miles Heide

HIGH-dee

Jaedon LeDee JAY-den LUH-dee

Desai Lopez

DEH-sigh

Micah Parrish MIKE-uh

rad

Ryan Raad

Daniel Marshall (Arizona, 2008), First Season (First Season Overall at SDSU)

Elijah Saunders

ee-LIE-zhah SAWN-ders

Darrion Trammell DAIRY-on truh-MFI

Rvan Schwarz SH-war-zz

SDSU BROADCAST ROSTER San Diego State vs. San Jose State | Steve Fisher Court at Viejas Arena | San Diego, Calif. | Feb. 27, 2024

Forward

#5

Guard

Ripon, Calif.

Ripon Christian High/Seattle U

Lamont Butler

6-2, 205, Senior - 3L

Moreno Valley, Calif.

Riverside Poly High

PPG: 8.9 RPG: 2.5 APG: 2.9

FG%: **42.6** 3FG%: **28.9** FT%: **54.4**



0 Maaoon Gwath Forward

7-0, 190, Freshman - HS Euless, Texas Veritas Prep (Calif.) - RPG: PPG: - APG: FG%: - 3FG: - FT%:



#4 Jay Pal Forward 6-9, 185, Senior - TR Omaha, Neb. Omaha Central High/Campbell PPG: 5.3 RPG: 3.9 APG: 0.8



#11 Demarshay Johnson Jr. Forward

FG%: 50.0 3FG%: 33.3 FT%: 71.9

6-10, 205, Sophomore - SQ Oakland, Calif. Salesian College Prep PPG: 0.5 RPG: 1.1 APG: 0.1 FG%: 42.9 3FG%: - FT%: 0.0



#14 Reese Waters

Guard 6-6, 212, Junior - TR Long Beach, Calif. St. Bernard High/Southern California PPG: 11.2 RPG: 3.7 APG: 1.3 FG%: 44.0 3FG%: 40.6 FT%: 93.4




40 Miles Heide

Forward 6-10. 224. Freshman - HS North Bend, Wash. Mount Si High PPG: 2.1 RPG: 2.4 BPG: 0.1 FG%: 62.8 3FG%: 0.0 FT%: 33.3



Assistant Coach Dave Velasquez 11th season (277-92, 146-47 MW) **Defensive emphasis** 22nd season overall at SDSU In 2002-03 was a student manager, then head manager, walk-on, scholarship athlete, director of player development and

now AC







21 Miles Byrd Guard 6-7, 185, Sophomore - SQ Stockton, Calif. Lincoln Hiah PPG: 4.4 RPG: 2.4 APG: 0.9 FG%: 38.7 3FG%: 29.3 FT%: 83.3

Head Coach Brian Dutcher 7th season (172-54, 90-30 MW)

<u>Honors</u> USA Today National Coach of the Year 2x NABC Division I District 17 Coach of the Year USBWA District IX Coach of the Year 2x MW Coach of the Year Naismith Coach of the Year Finalist

Assistant Coach Chris Acker 5th season (129-30, 69-16 MW) Offensive emphasis 9th season as a Division 1 AC In 6 seasons as HC at Citrus College (92-9), and led Citrus to a California state title in 2008









Elijah Saunders Forward 6-8, 225, Sophomore - SQ Phoenix, Ariz. Sunnyslope High PPG: 6.2 RPG: 3.9 APG: 1.0 FG%: 41.9 3FG%: 31.0 FT%: 95.8

Highlights Won at least 21 aames in all 7 season as HC 172 wins - most for 1st time HC hired in '17-18 Only 1st-yr HC to take team to 2018 NCAA Tourney



#3

Micah Parrish Guard

6-6, 195, Senior - 1L Detroit, Mich. River Rogue High/Oakland PPG: 9.6 RPG: 4.2 APG: 1.9 FG%: 40.2 3FG%: 31.6 FT%: 73.1

10 **BJ Davis**

Guard 6-2, 165, Freshman - HS Modesto, Calif. Modesto Christian High PPG: 0.8 RPG: 0.5 APG: 0.1 FG%: 7.7 3FG%: 9.1 FT%: 71.4

#13

Jaedon LeDee Forward 6-9, 240, Senior - 1L Houston, Texas The Kinkaid School/Ohio State/TCU PPG: 20.6 RPG: 8.3 APG: 1.4 FG%: 56.9 3FG%: 41.2 FT%: 73.8

25


Assistant Coach

JayDee Luster 3rd season (76-23, 38-12 MW) **Recruiting emphasis** 8th season as a Division I AC





BRIAN DUTCHER



Head Coach Seventh Season • 25th Season Overall at SDSU • Minnesota, 1982

Brian Dutcher enters his seventh season as head coach after leading the Aztecs to six Mountain West title games, their conference-high 11th, 12th, 13th, 14th, 15th and 16th Mountain West titles and four trips to the NCAA tournament, including a run to the 2023 national championship game.

Dutcher, who ascended to head coach following Steve Fisher's retirement announcement on April 11, 2017, was on The Mesa for all of Fisher's 18 seasons. He held the title of associate head coach/head coach in waiting for six years and is the program's 15th head coach.

Over the course of his 24 years at San Diego State, Dutcher has helped the Aztecs reach the postseason 17 times, including 12 trips to the NCAA tournament, win a conference-best 16 Mountain West titles and record 18 seasons of at least 20 victories. He is the only coach in the 102-year history of San Diego State men's basketball to win at least 20 games in each of his first six seasons and his 151 victories are the most of any first-time Division I head coach who began at their current institution since the start of the 2017-18 season.

His .763-win percentage (151-47) entering the 2023-24 season is the best in program history, as is his .550-win percentage (11-9) against top-25 opposition.

In 2017-18, Dutcher's first roster as head coach featured a pair of seniors, Trey Kell and Malik Pope, that had won multiple league titles and had NCAA tournament experience. The Aztecs won six consecutive games to end the regular season and captured the program's 11th crown, the Mountain West tournament title, and returned to the NCAA tournament. Dutcher was the only first-year head coach to guide his team to the 2018 NCAA tourney and one of six to have won at least 20 games. SDSU finished the campaign with a 22-11 record, with the 22 wins representing the most by a first-year Aztec men's basketball head coach and the second-most among first-year coaches that season.

The 2018-19 season saw the Aztecs return to the Mountain West championship game after twice defeating nationally ranked Nevada, including a 65-56 victory over the Wolf Pack in the semifinal of the MW tournament. The team was 21-13, the 13th consecutive season with at least 19 victories.

In 2019-20, his squad ripped off a program-record 26 straight wins to open the season and peaked, for eight weeks, at No. 4 in both the AP and Coaches top-25 polls, before finishing the regular season at No. 6. The Aztecs went 30-2 on the year, including 17-1 in Mountain West play and Dutcher earned USA Today National Coach of the Year, Mountain West Coach of the Year (in both the coaches and media polls), NABC Division I District 17 Coach of the Year and USBWA District IX Coach of the Year. In addition, he was a finalists for the 2020 Werner Ladder Naismith Men's College Coach of the Year Award.

In program history, the team's 30 wins are the fifth most and its two defeats are the fewest. SDSU's 17 wins in MW play are the most in program history. Its one loss in league action is the fewest in the Aztecs' Division I era and equals the fewest since 1926-27, when it moved from junior college to the National Association of Intercollegiate Athletics (NAIA). San Diego State opened the 2019-20 league slate with a 15-game winning streak also which set a Mountain West record.

Led by junior guard and consensus All-American Malachi Flynn, who would be a first-round selection of the NBA Toronto Raptors, the team won the Continental Tires Las Vegas Invitational with a blowout victory over Creighton and a 16-point comeback win against Iowa in the championship game. In addition, the Aztecs handed Utah a 28-point loss in the Basketball Hall of Fame Classic, three days after the Utes beat No. 6 Kentucky.

In the COVID-affected season of 2020-21, the Aztecs were once again the cream of the Mountain West crop posting a 23-5 record, including a 14-3 mark in league play. San Diego State earned the league's regular season and tournament crowns an in the NCAA tournament were a 6-seed. For the second consecutive campaign, Dutcher was named Coach of the Year of both the Mountain West and NABC Division I District 17.

The Aztecs opened 2020-21 with a win over No. 22 UCLA and later won at No. 23 Arizona State. The team reached the MW title game for the fourth straight season earning a measure of revenge in the championship game, defeating Utah State, 68-57, which had had knocked them off in the previous two league title games.

The team was led by seniors Matt Mitchell and Jordan Schakel, who became the 34th and 35th players in program history, respectively, to score 1,000 points in their careers. Mitchell was named an honorable-mention AP All-American honors, Mountain West Player of the Year, first-team All-Mountain West, Mountain West All-Defensive Team, NABC first-team All-District 17, USBWA first-team All-District IX, Basketball Times West Coast All-District Team, Mountain West Tournament Most Valuable Player, Mountain West All-Tournament Team and was the sixth player, and first Aztec, in Mountain West history to earn Player of the Year & Tournament MVP in the same year. Schakel was second-team All-District 17 and a Mountain West All-Tournament Team honoree.

The 2021-22 campaign demonstrated that despite losing its top three scorers from the previous

season, the Aztecs reload while other programs rebuild. For the fifth consecutive year, Dutcher guided the Aztecs to 20-plus wins (23-9), and a bid to the NCAA tournament, the third since taking the helm of the program. If not for the cancellation of the 2020 NCAA tournament, SDSU, which was projected to be a No. 1 or No. 2 seed with a 30-2 record, the 2021-22 season would have marked the program's third straight, and fourth overall, NCAA appearance under Dutcher.

San Diego State authored a 79-49 dismantling of No. 20 Colorado State at Viejas Arena, the worst beating SDSU has ever handed to a ranked opponent, and a 63-58 win over the No. 23 Rams in the semifinal of the Mountain West Championship. Entering 2022-23, Dutcher was 5-0 against top-25 opponents in Viejas Arena and 9-6 overall against ranked teams.

Matt Bradley, a transfer from California, slipped seamlessly into the Aztecs offense, led the team in scoring, 16.9 points per game, and was named the Mountain West Newcomer of the Year, first-team All-Mountain West, second team NABC All-District 17 and earned both ESPN and NCAA March Madness National Player of the Week honors. In addition, sophomore guard Lamont Butler was a Mountain West All-Defensive Team designee and Chad Baker was the league's sixth man of the year.

The years leading to 2022-23 set the stage for men's basketball history. Following its 15th and 16th Mountain West Crowns, San Diego State earned a No. 5-seed in the NCAA Tournament and began the most epic run in program history. In its 10th appearance in the last 13 NCAA Tournaments, the Aztecs ended five multi-game win streaks in snapping the College of Charleston's 10-game win streak in the NCAA First Round and Furman's seven-game win streak in the second round. It then ended No. 1/2 Alabama's five-game win streak in the Sweet 16, Creighton's three-game win streak in the Elite 8 and Florida Atlantic's 11-game win streak in the Final Four.

Brian Dutcher Year-By-Year (Division I Only)

		Ove	rall	Confe	rence					
Year	School (Position)	W-L	Pct.	W-L	Pct.	Postseason/Championships				
10 Seasons	s at Michigan (AC)	233-98	.704	111-67	.624	8 NCAAs, 10 Postseason Appearances,				
						NCAA Champion (1989), NCAA Runne				
						Up (1992, 93)				
		Ove	rall	Confe	rence					
Year	School (Position)	W-L	Pct.	W-L	Pct.	Postseason/Championships				
1999-00	SDSU (Asst. HC)	5-23	.179	0-14	.000					
2000-01	SDSU (Asst. HC)	14-14	.500	4-10	.286					
2001-02	SDSU (Asst. HC)	21-12	.636	7-7	.500	NCAA 1st round; MW Tournament				
2002-03	SDSU (Asst. HC)	16-14	.533	6-8	.429	NIT second round				
2003-04	SDSU (Asst. HC)	14-16	.467	5-9	.357					
2004-05	SDSU (Asst. HC)	11-18	.379	4-10	.286					
2005-06	SDSU (Asst. HC)	24-9	.727	13-3	.813	NCAA 1st Round; MW RS, Tournament				
2006-07	SDSU (Asst. HC)	22-11	.667	10-6	.625	NIT 2nd Round				
2007-08	SDSU (Asst. HC)	20-13	.606	9-7	.563	NIT 1st Round				
2008-09	SDSU (Asst. HC)	26-10	.722	11-5	.688	NIT Semifinals				
2009-10	SDSU (Asst. HC)	25-9	.735	11-5	.688	NCAA 1st Round; MW Tournament				
2010-11	SDSU (Asst. HC)	34-3	.919	14-2	.875	NCAA Sweet 16; MW RS, Tournament				
2011-12	SDSU (HCIW)	26-8	.765	10-4	.714	NCAA 2nd Round; MW RS				
2012-13	SDSU (HCIW)	23-11	.676	9-7	.563	NCAA 3rd Round				
2013-14	SDSU (HCIW)	31-5	.861	16-2	.889	NCAA Sweet 16; MW RS				
2014-15	SDSU (HCIW)	27-9	.750	14-4	.778	NCAA 3rd Round; MW Co-RS				
2015-16	SDSU (HCIW)	28-10	.737	16-2	.889	NIT Semifinals; MW RS				
2016-17	SDSU (HCIW)	19-14	.576	9-9	.500					
18 Seasons	as Asst. Coach	386-209	.648	168-114	.596	8 NCAAs, 13 Postseason Appearances				
2017-18	SDSU (HC)	22-11	.667	11-7	.611	NCAA 1st Round; MW Tournament				
2018-19	SDSU (HC)	21-13	.617	11-7	.611					
2019-20	SDSU (HC)	30-2	.966	17-1	.944	MW Regular Season (postseason canceled				
2020-21	SDSU (HC)	23-5	.821	14-3	.824	NCAA 1st Round, MW RS & Tourname				
2021-22	SDSU (HC)	23-9	.719	13-4	.765	NCAA 1st Round				
2022-23	SDSU (HC)	32-7	.821	15-3	.833	NCAA title game, MW RS & Tournamen				
<u>2023-24</u>	SDSU (HC)	21-7	.750	10-5	.667					
6+ Seasons	s as SDSU HC	172-54	.761	91-30	.752	4 NCAA, 6 MW Titles				
24 Seasons	at SDSU	558-263	.680	259-144	.643	12 NCAAs, 17 Postseason Appearance				
		Ove	rall		rence					
		W-L	Pct.	W-L	Pct.	Postseason				
34-Season	Career Totals	791-363	.685	370-211	.637	21 NCAAs, 27 Postseason Appearance				

Points Season

Rebounds

Season

Assists Season

Field Goals Season

Field Goals Attempted Season

Three-Point Field Goals Season

Three-Point FG Attempted Season

Free Throws Season

Free Throws Attempted Season

Steals Season

Blocked Shots Season

Minutes Played Season



MAGOON GWATH (G-wa-th)

FORWARD • 7-0 • 190 • FRESHMAN - HS EULESS, TEXAS (VERITAS PREP (CALIF.))

SDSU Record: 0-0 MW Record: 0-0

 $\left(\right)$

Quick Hits

The first player who stands 7-0 to sign a National Letter of Intent at San Diego State, since at least • the 1996-97 season.

High School

٠

- A 2023 graduate of Veritas Prep in Garden Grove, Calif. •
 - Spent his first three years of high school at Trinity High School in Euless, Texas.
 - Has a 7-4 wingspan.
- Can handle the basketball, score from all three levels and is also a distributor.
- Chose San Diego State over interest from Villanova, Southern California and Saint Mary's College.

2023-24 GAME-BY-GAME STATISTICS

-			<i>7</i> um		07.01							
Opponent	GS	MP	FG	3FG	FT	O-D-R	PF	TP	Α	TO	S	B
CAL STATE FULLERTON		INJ										
<u>at Brigham Young</u>		INJ										
LONG BEACH STATE		INJ										
<u>vs. Saint Mary's</u>		INJ										
vs. Washington		INJ										
vs. California		INJ										
POINT LOMA NAZARENE		INJ										
<u>at UC San Diego</u>		INJ										
at Grand Canyon		INJ										
UC IRVINE		INJ										
SAINT KATHERINE		INJ										
<u>STANFORD</u>		INJ										
<u>at Gonzaga</u>		INJ										
FRESNO STATE		INJ										
UNLV		DND										
at San Jose State		DND										
at New Mexico		DND										
NEVADA		DND										
at Boise State		DND										
WYOMING		DND										
at Colorado State		DND										
<u>UTAH STATE</u>		DND										
<u>at Air Force</u>		DND										
at Nevada		DNT										
COLORADO STATE		DND										
NEW MEXICO												
at Utah State DND												
at Fresno State	DNT											
SAN JOSE STATE												
at UNLV												
BOISE STATE												_

MISCELLANEOUS STATS/SAN DIEGO STATE RECORD

2023-	24 Season			
Category	Games	SDSU W/L	Games	SDSU W/L
Double-Figure Scoring	0	0-0	0	0-0
15-Point Games	0	0-0	0	0-0
Led SDSU in Scoring	0	0-0	0	0-0
Led SDSU in Rebounding	0	0-0	0	0-0
Led SDSU in Assists	0	0-0	0	0-0
Multiple Three-Pointers	0	0-0	0	0-0
One Turnover or Less	9	8-1	24	22-2

Consecutive Games	Current	Long
Consecutive Games Played	-	5
Without Fouling Out	24	24*
Scoring A Point	-	3
At Least One Three-Pointer	-	2
One Turnover or Less	24	24*
* - Denotes an active streak		

GWATH CAREER STATISTICS

Year	G-GS	MinAvg.	FG-FGA	Pct.	3P-3PA	Pct.	FT-FTA	Pct.	OR	DR	Reb	Avg.	PF-D	AT	TO	BS	ST	Pts	Avg.
23-24																			

POINTS	
Season	2 vs. Saint Katherine (12/19/23
Career	6 vs. Wyoming (1/30/21)

٢Ì

Rebounds

Season	2 vs. Saint Katherine (12/19/23)
Career	2 vs. Saint Katherine (12/19/23)
	2 vs. Occidental (12/2/22)
	2 at Air Force (1/24/21)

Assists

Season	1 vs. Saint Katherine (12/19/23)	
Career	1 vs. Saint Katherine (12/19/23)	

Field Goals

Season Career 2 vs. Wyoming (1/30/21) 2 at Air Force (1/24/21)

Field Goals Attempted

5 vs. Saint Katherine (12/19/23) Season 5 vs. Saint Katherine (12/19/23) Career

Three-Point Field Goals

Season Career 1 vs. Occidental (12/2/22) 1 vs. Cal State Fullerton (11/7/22)

Three-Point FG Attempted

2 vs. Saint Katherine (12/19/23) Season Career 2 vs. Saint Katherine (12/19/23) 2 vs. Occidental (12/2/22) 2 vs. Long Beach State (11/30/21)

Free Throws

2 vs. Saint Katherine (12/19/23) Season 2 vs. Saint Katherine (12/19/23) Career 2 vs. Wyoming (1/30/21)

Free Throws Attempted

2 vs. Saint Katherine (12/19/23) Season 2 vs. Saint Katherine (12/19/23) Career 2 vs. Wyoming (1/30/21) 2 at Air Force (1/24/21)

Steals Season

Career 1 vs. Long Beach State (11/30/21) 1 vs. Georgetown (11/25/21)

Blocked Shots

Season 1 vs. UNLV (1/24/22) Career

Minutes Played

7:50 vs. Saint Katherine (12/19/23) Season 7:50 vs. Saint Katherine (12/19/23) Career

HONORS

2020-21

Academic All-Mountain West

AIGED CADEED CTATICTICS

ALUE	<u>к сак</u>	EEK JIAII	21172																
Year	G-GS	MinAvg.	FG-FGA	Pct.	3P-3PA	Pct.	FT-FTA	Pct.	OR	DR	Reb	Avg.	PF-D	AT	TO	BS	ST	Pts	Avg.
20-21	8-0	17-2.1	5-6	.833	0-0	.000	3-5	.600	2	0	2	0.3	1-0	0	1	0	0	13	1.6
21-22	7-0	15-2.1	2-8	.250	0-3	.000	0-0	.000	0	2	2	0.3	1-0	0	1	1	2	4	0.6
22-23	9-0	18-2.0	2-5	.400	2-5	.400	0-0	.000	0	2	2	0.2	2-0	0	0	0	0	6	0.7
<u>23-24</u>	7-0	17-2.4	0-5	.000	0-2	.000	2-2	1.000	1	2	3	0.4	1-0	1	2	0	0	2	0.3
TOTAL	31-0	63-2.0	9-24	.375	2-10	.200	5-7	.714	3	6	9	0.3	5-0	1	4	1	2	25	0.8



2 • CADE ALGER (AL-ier)

FORWARD \bullet 6-9 \bullet 196 \bullet SENIOR - SQ OAKDALE, CALIF. (RIPON CHRISTIAN HIGH/SEATTLE U)

SDSU Record: 29-2 (.935) MW Record: 16-0 (1.000)

Quick Hits

٠	Earned a scholarship prior to 2023-24 after three years (24 appearances in the last three seasons)
	as a non-scholarship player.
	Utilizing the NCAA's offer of an additional year of eligibility due to the COVID-19 nandemic

His .833 field goal percentage (5-of-6), without minimums applied, was the highest on the squad in 2020-21.

As a Senior (2023-24 Season)

- Made his season debut vs. Saint Mary's (11/17). Logged a season-high two minutes against Point Loma Nazarene (11/27).
- Scored his first points of the season and recorded his first career assist vs. Saint Katherine (12/19).
- . Played for two minutes against Fresno State (1/3).
- Appeared for one minute at Air Force (2/6).
- Grabbed a rebound against Colorado State (2/13). .
- Saw two minutes of action at Fresno State (2/24).

As a Junior (2022-23 Season)

- Appeared in a career-high nine contests. •
- . Knocked down his first career 3-pointer vs. Cal State Fullerton (11/7).
- Scored his second career 3-pointer vs. Occidental, and hauled in 2 rebounds vs. Occidental (12/2). .
- Was on the floor for a career-high 5:08 vs. Occidental.
- Attempted one shot vs. UConn (4/3) in the NCAA national championship game.

As a Sophomore (2021-22 Season)

- Appeared in seven games and played a total of 15 minutes, all of the bench.
- Sank 2-of-8 field goal attempts.
- Set single-season bests with a block vs. UNLV (1/24) and two steals, one each vs. Georgetown (11/25) and Long Beach State (11/30).
- Attempted the first three 3-pointers of his career, including a single-game high two vs. Long Beach State

As a Redshirt Freshman (2020-21 Season)

- Made his collegiate debut vs. UC Irvine (11/27).
- Saw a season-high 3:44 of action vs. St. Katherine (12/2).
- Recorded his first collegiate points at Air Force (1/22).
- Scored four points and grabbed the first two rebounds of his career at Air Force (1/24).
- Went 2-of-2 from the floor & the line against Wyoming (1/30) to set a career-high w/ 6 pts.
- Scored in back-to-back games (at Air Force 1/22 & 1/24) for the first time in his college career.
- Five consecutive appearances (Jan. 22 at Air Force-to-Feb. 8 vs. San Jose State) are a career-high. One Turnover or Less .

As a Freshman at Seattle U (2019-20 Season)

• Utilized his redshirt season.

High School

•

•

- A graduate of Ripon (Calif.) Christian High School.
- As a senior averaged 18.0 points, 13.2 rebounds and 3.0 assists (according to MaxPreps.com) and finished his career with more than 1,000 points.
 - Led his team to a 20-11 record, 10-2 in Trans Valley League (TVL) play, and a berth in the CIF state tournament in 2018-19 and a two-time first-team All-TVL selection.
 - In his senior year (2018-19) was named a first-team Front Row Preps All-Region and CalHiSports.com All-State performer as well as D5 Scholar Athlete of the Year.
 - As a junior, led team to the CIF Sac-Joaquin Division 6 Section championship, was named Modesto Bee All-District Team and earned the CIF Sac-Joaquin Sportsmanship Award. .
 - Named team MVP as a sophomore and senior.

LONG DEACH STATE											
vs. Saint Mary's	1	0-0	0-0	0-0	0-0-0	0	0	0	1	0	0
vs. Washington	DNP										
vs. California	DNP										
POINT LOMA NAZARENE	2	0-0	0-0	0-0	0-0-0	1	0	0	0	0	0
<u>at UC San Diego</u>	DNP										
at Grand Canyon	DNP										
UC IRVINE	INJ										
SAINT KATHERINE	8	0-5	0-2	2-2	1-1-2	0	2	1	0	0	0
STANFORD	DNP										
<u>at Gonzaga</u>	DNP										
FRESNO STATE	2	0-0	0-0	0-0	0-0-0	0	0	0	0	0	0
UNLV	DNP										
<u>at San Jose State</u>	DNP										
at New Mexico	DNP										
NEVADA	DNP										
at Boise State	DNP										
WYOMING	DNP										
at Colorado State	DNT										
<u>UTAH STATE</u>	DNP										
at Air Force	1	0-0	0-0	0-0	0-0-0	0	0	0	0	0	0

0-0 0-0 0-0 0-1-1 0 0 0 0 0

0-0 0-0 0-0 0-0-0 0 0 0 0 0

2023-24 GAME-BY-GAME STATISTICS

FG 3FG FT O-D-R PF

TP A TO S

MP

INJ

INJ

DNP

DNP

DNP

DNP

2

GS

Opponent

at Nevada

COLORADO STATE

NEW MEXICO

at Utah State

at Fresno State

SAN JOSE STATE

at UNLV

BOISE STATE

CAL STATE FULLERTON

at Briaham Young

LONG BEACH STATE

	24 Season			
Category	Games	SDSU W/L	Games	SDSU W/L
Double-Figure Scoring	0	0-0	0	0-0
15-Point Games	0	0-0	0	0-0
Led SDSU in Scoring	0	0-0	0	0-0
Led SDSU in Rebounding	0	0-0	0	0-0
Led SDSU in Assists	0	0-0	0	0-0
Multiple Three-Pointers	0	0-0	0	0-0
One Turnover or Less	7	7-0	31	29-2

Consecutive Games	Current	Long
Consecutive Games Played	1	5
Without Fouling Out	31	31*
Scoring A Point	-	3
At Least One Three-Pointer	-	2
One Turnover or Less	31	31*
* - Denotes an active streak		

Points	
Season	17 vs. Cal State Fullerton (11/6/23
Career	20 at Wright State (3/3/22)*
	20 vs. Cleveland State (2/26/22)*
	20 at Northern Kentucky (2/4/22)*
Rebour	ıds
Season	10 at Nevada (2/9/24)
	10 at UC San Diego (12/1/23)
Caroor	12 at West Virginia (11/0/21)*

Season	10 at Nevada (2/9/24)
	10 at UC San Diego (12/1/23)
Career	12 at West Virginia (11/9/21)*
	12 at Milwaukee (2/20/21)*
	12 vs. Cleveland State (2/5/21

M221212	
Season	4 vs. New Mexico (2/16/24)
	4 at Nevada (2/9/24)
	4 vs. Point Loma Nazarene (11/27/23)
	4 vs. Saint Mary's (11/17/23)
Career	4 - 9x; last vs. New Mexico (2/16/24)

Field Goals

Season	6 at UC San Diego (12/1/23)
	6 vs. Cal State Fullerton (11/6/23)
Career	8 vs. Kennesaw State (12/12/22)

Field Goals Attempted

Season	12 at UC San Diego (12/1/23)
Career	14 vs. Purdue Fort Wayne (2/24/22)*
	14 at Northern Kentucky (2/4/22)*

Three-Point Field Goals

23)
23)

Three-Point FG Attempted

8 at Colorado State (1/30/24) Season Career 10 vs. IUPUI (3/1/22)*

Free Throws

6 vs. Saint Mary's (11/17/23) Season 11 at Robert Morris (2/13/21)* Career

Free Throws Attempted

Season Career	7 vs. Saint Mary's (11/17/23) 15 at Robert Morris (2/13/21)*						
Steals							
Season	4 at Grand Canyon (12/5/23)						
	4 vs. Cal State Fullerton (11/6/23)						
Career	4 - 9x; last: at GCU (12/5/23)						
Blocked Shots							
Season	2 vs. Utah State (2/3/24)						
	2 via Whiteming (1/02/04)						

2 vs. Wyoming (1/23/24 2 vs. Long Beach State (11/14/23) 2 - 10x; last vs. Utah State (2/3/24) Career

Minutes Played

37:52 at Nevada (2/9/24) Season 48:09 at Milwaukee (2/20/21)* Career - at Oakland

HONORS

2023-24

Continental Tire Main Event All-Tournament Team

2021-22

Horizon League All-Defensive Team

2020-21

Horizon League All-Freshman Team Three-Time Horizon League Freshman of the Week

MICAH PARRISH (MIKE-uh)

$GUARD/FORWARD \bullet 6-6 \bullet 195 \bullet SENIOR - 1L$ ROCHESTER, MICH. (RIVER ROUGE HIGH/OAKLAND UNIVERSITY)

SDSU Record: 53-14 (.791) MW Record: 25-8 (.758)

Quick Hits

- First name pronounced MIKE-uh.
- A wing who can score from three levels, plays Aztec-level def. and is an accomplished rebounder.
- Has two years of eligibility available.

- As a Senior (2023-24 Season)

 Scored in double figures & matched a career high w/ 2 blocks against Long Beach State (11/14)
- Matched a career-high with four assists vs. Saint Mary's (11/17), vs. Point Loma Nazarene (11/27), at Nevada (2/9) and vs. New Mexico (2/16).
- Versus Washington (11/19) reached double figure scoring for the fourth time in five . aames
- Put together his first double-double as an Aztec at UC San Diego (12/1). Made the game winning shot with 11 seconds left to beat UC Irvine (12/9). •
- •
- Reached double figures for the seventh time in nine games at San Jose State (1/9). Matched a career-high with two blocks against Wyoming (1/23) and Utah State (2/3). Scored 14 points in consecutive games against Utah State (2/3) and at Air Force (2/6). . •

As a Junior (2022-23 Season)

- Hit the game-winner against UC Irvine (11/29) when he drained a 3-pointer from the corner with 2 seconds left, putting the Aztecs up 71-69 to seal the win.
- Set season-best in points (19), field goals (8) and matched a season-high with 13 field goal attempts (13) vs. Kennesaw State (12/12). Is the second Aztec (also: Winston Shepard) since at least 1999-00 to go scoreless from
- the floor, but be successful on at least 7 free throws without a miss (at Air Force, 1/21).
- Scored 16 points (6-for-11 FG, 2-for-5 3PFG) with 6 rebounds off the bench vs. Furman in the NCAA Second Round, including 14 in the first half.

As a Sophomore at Oakland (2021-22 Season)

Horizon League Rankings: No. 6 in steals per game, No. 7 in free-throw percentage, No. 8 in steals, No. 8 in minutes per game, No. 9 in free throws, No. 15 in minutes

NCAA Rankings: No. 105 in steals per game, No. 115 in steals, No. 122 in minutes per

- Reached double figure scoring in 19 games, *No. 285 in free throws, No. 314 in minutes* Reached double figure scoring in 19 games, including three times reaching a career high 20 points at Northern Kentucky (2/4), Cleveland State (2/26) and at Wright State (3/3).
- Recorded two double doubles 10 points and 12 rebounds at West Virginia (11/9) and 15 • points and 11 rebounds at Bowling Green (12/7)
 - Shot at least 40.0 percent in 17 contests and 50.0 percent or better in 12 games.
- His 179 rebounds were the second most on the squad. •
- Grabbed at least five boards in 20 games and the Golden Grizzlies were 14-6 in those • contests. .
- Among 13 games with multiple assists, Oakland was 11-2 in those contests.
- Would have been the fourth player in the MW in 2021-22 to have scored 363 points, dished out 43 assists, and totaled 51 steals. Add in his 179 rebounds and he is one of two and the only one who will compete in the Mountain West in 2022-23.

As a Freshman at Oakland (2020-21 Season)

Horizon League Rankings: No. 1 in steals, No. 3 in steals per game, No. 9 in minutes, No. 10 in offensive rebounds, No. 11 in rebounds, No. 14 in double doubles <u>NCAA Rankings</u>: No. 34 in steals, No. 9 in Steals per game, No. 137 in offensive rebounds, No. 186 in rebounds, No. 212 in minutes, No. 333 in double doubles
 Made his college debut at Xavier (11/25) grabbing eight rebounds, dishing out an assist and having three steals with two points.
 Shot over 40.0 percent in 21 games, over 50.0 percent in 19, over 60.0 percent in 15 and 70.0 percent or higher in nine.

- In home games this season, he is averaging 10.3 points, 4.1 rebounds and 2.2 assists per game.
- In Mountain West games this season, he is averaging 9.2 points, 4.0 rebounds and 1.7 assists per game.
- In 26 games as an Aztec in which he's hit multiple 3-pointers, the team is 22-4 and he is shooting 48.1% from the floor (104-of-216) and 48.4% (62-of-128) from beyond the arc.
 - In the 35 games in which he has grabbed at least four rebounds, the Aztecs are 29-6.
 - At UCSD (12/1) recorded first double double as an Aztec (15 pts, 10 rebs) & the fifth of his career, but it was the first in a winning effort. Is the only active player with at least 1,000 points, 500 rebounds, 130 made 3-pointers and 150 steals in their career in less than 3,500 minutes. In road games this season, he is averaging 8.5 points, 4.6 rebounds and 1.4 assists per game.

DADDICH CADEED CTATICTICS

<u>Paki</u>	<u>KISH (</u>	<u>AKEEK SIA</u>	AIISTICS														* - a	t Oakland	
Year	G-GS	MinAvg.	FG-FGA	Pct.	3P-3PA	Pct.	FT-FTA	Pct.	OR	DR	Reb	Avg.	PF-D	AT	TO	BS	ST	Pts	Avg.
20-21*	29-27	842-29.0	93-169	.550	15-43	.349	53-75	.707	69	98	167	5.8	79-3	33	32	15	50	254	8.8
21-22*	30-30	1030-34.3	114-259	.440	47-133	.353	88-110	.800	50	129	179	6.0	74-3	43	56	7	51	363	12.1
22-23	39-1	838-21.5	93-246	.378	49-139	.353	55-72	.764	33	108	141	3.6	81-1	25	40	12	27	290	7.4
<u>23-24</u>	28-27	768-27.4	92-229	.402	37-117	.316	49-67	.731	26	91	117	4.2	83-3	54	26	13	33	270	9.6
TOTAL	126-85	3,471-27.5	392-903	.434	148-432	.343	245-324	.756	178	426	604	4.8	317-10	155	154	47	161	1,177	9.3

2023-24 GAME-BY-GAME STATISTICS

4	025	27 (JAIM	- ו ע	UAN		1131	ICJ				
Opponent	GS	MP	FG	3FG	FT	O-D-R	PF	TP	Α	TO	s	В
CAL STATE FULLERTON	*	21	6-8	5-6	0-2	0-6-6	4	17	3	1	4	0
at Brigham Young	*	27	2-4	1-3	0-1	0-6-6	5	5	1	4	1	0
LONG BEACH STATE	*	36	5-10	1-4	2-4	0-5-5	1	13	2	0	2	2
vs. Saint Mary's	*	31	2-7	1-3	6-7	0-5-5	1	11	4	1	1	1
vs. Washington	*	37	4-7	2-4	5-5	0-1-1	3	15	3	2	2	0
vs. California	*	34	3-9	1-1	1-3	0-3-3	3	8	1	0	2	0
POINT LOMA NAZARENE	*	25	2-6	1-3	0-0	1-4-5	3	5	4	1	0	0
at UC San Diego	*	36	6-12	2-5	1-1	5-5-10	2	15	1	2	2	0
at Grand Canyon	*	31	3-10	3-7	1-4	1-2-3	4	10	1	0	4	0
UC IRVINE	*	34	4-9	2-5	4-5	1-4-5	3	14	3	1	1	0
SAINT KATHERINE	*	18	3-9	0-4	1-1	0-2-2	2	7	1	2	1	0
STANFORD	*	30	4-9	1-4	1-3	2-3-5	4	10	3	0	2	0
at Gonzaga	*	16	1-6	0-3	0-0	0-1-1	2	2	1	0	0	1
FRESNO STATE	*	28	5-9	1-4	0-0	1-6-7	2	11	2	1	0	0
UNLV	*	25	5-8	2-5	2-2	1-1-2	2	14	0	1	3	0
at San Jose State	*	27	5-9	1-4	2-4	0-1-1	4	13	3	0	1	1
at New Mexico	*	17	2-7	0-3	2-2	2-3-5	5	6	1	2	0	0
NEVADA	*	26	2-8	1-5	3-4	2-1-3	3	8	2	1	2	0
<u>at Boise State</u>	*	30	3-7	1-4	0-0	2-3-5	5	7	0	1	0	1
WYOMING	*	30	3-8	1-5	2-2	0-3-3	2	9	2	0	1	2
at Colorado State	*	20	2-8	2-8	3-3	0-3-3	3	9	0	0	0	0
UTAH STATE		21	5-11	2-5	2-2	1-1-2	4	14	0	0	1	2
at Air Force	*	27	4-6	2-3	4-4	0-1-1	3	14	2	3	1	0
<u>at Nevada</u>	*	38	2-11	1-7	4-4	1-9-10	3	9	4	1	0	0
COLORADO STATE	*	25	2-8	0-2	1-2	3-2-5	3	5	3	1	1	1
NEW MEXICO	*	29	3-6	1-3	0-0	0-3-3	3	7	4	0	0	0
<u>at Utah State</u>	*	25	1-7	0-2	0-0	1-2-3	2	2	2	0	0	1
at Fresno State	*	24	3-10	2-5	2-2	2-5-7	2	10	1	1	1	1
SAN JOSE STATE												
at UNLV												
BOISE STATE												

MISCELLANEOUS STATS/SAN DIEGO STATE-OAKLAND RECORD

20	23-24 Season		Career	
Category	Games	SDSU W/L	Games	SDSU/OAK W/L
Double-Figure Scoring	14	13-1	56	37-19
15-Point Games	3	3-0	23	14-9
10-Rebound Games	2	1-1	7	1-6
Double Doubles	1	1-0	5	1-4
Led TEAM in Scoring	1	1-0	7	6-1
Led TEAM in Rebounding	3	2-1	17	6-11
Led TEAM in Assists	4	3-1	8	6-2
Multiple Three-Pointers	10	8-2	44	31-13
One Turnover or Less	22	17-5	83	55-28
One Turnover or Less	22	17-5	83	

onsecutive Games	Current	Long
nsecutive Games Played	86	86*
oring A Point	28	58
ne Turnover or Less	5	19
Denotes an active streak		

Trending

• • •

•

Season	16 vs. Utah State (2/3/24)
Career	26 vs. UNC Asheville (3/5/23)*

Rebounds

10 vs. Nevada (1/17/24) Season 12 at Radford (2/25/23)* Career

Assists

3 vs. Long Beach State (11/14/23) Season 5 vs. Tennessee State (1/14/21)+ Career

Field Goals

6 at Fresno State (2/24/24) Season 11 vs. UNC Asheville (3/5/23)* Career

Field Goals Attempted

9 at Fresno State (2/24/24) Season 18 vs. UNC Asheville (3/5/23)* Career

Three-Point Field Goals

Season	2 vs. Utah State (2/3/24)
	2 vs. Stanford (12/21/23)
	2 vs. UC Irvine (12/9/23)
Career	3 vs. Charleston Southern (2/15/23)
	3 at Longwood (2/4/23)*

Three-Point FG Attempted

Season	3 vs. Wyoming (1/23/24)
	3 vs. UC Irvine (12/9/23)
Career	7 vs. UNC Asheville (3/5/23)*
	7 at Longwood (2/4/23)*
	7 vs. UNC Asheville (1/28/23)*

riee mit	1 VV 5
Season	7 vs. UNLV (1/6/24)
Career	8 vs. Presbyterian (3/1/23)*

Free Throws Attempted

Season	8 vs. UNLV (1/6/24)
Career	10 vs. Presbyterian (3/1/23)*

Steals

Season	3 vs. New Mexico (2/16/24)
Career	4 vs. Jacksonville (11/23/22)*

Blocked Shots

3 vs. Colorado State (2/13/24) Season 3 at Air Force (2/6/24) 4 vs. Jacksonville (11/23/22)* Career 4 vs. St. Augustine's College (11/7/22)*

Minutes Played

Season	26:07 at Gonzaga (12/29/23)
Career	41 at Charleston Southern (1/21/23)

* - at Camnhell at Jacksonville State

4 JAY PA

FORWARD • 6-9 • 185 • SENIOR - TR OMAHA, NEBRASKA (OMAHA CENTRAL HIGH/JACKSONVILLE STATE/CAMPBELL)

SDSU Record: 21-7 (.750) MW Record: 10-5 (.667)

Quick Hits

•

The prototypical Aztec wing with strength, speed and the ability to play above and finish at the rim. In 2022-23 was the only player in Division I who on a minimum of 250 field goal attempts shot at least 58.0 percent from the field and at least 32.5 percent from the bonus distance in a minimum of 75 3-point shot attempts.

Utilizing the NCAA's offer of an additional year of eligibility due to the COVID-19 pandemic.

- As a Senior (2023-24 Season) Recorded a game-high two blocks in his first game as an Aztec vs. Cal State Fullerton (11/6). Set a season high with three assists while matching a season high with two rebounds against Long
- Beach State (11/14). Set a season-high and led the team with 15 points against UC Irvine (12/9).
- Blocked multiple shots and scored in double figures each for the second time as an Aztec vs. Saint
- Katherine (12/19). Made his most free throws as an Aztec (7) while grabbing six rebounds for the second straight game against UNLV (1/6).
- Grabbed his most rebounds as an Aztec (10) vs. Nevada (1/17).
- Scored a season-high 16 points on 100% shooting (5-of-5, 2-of-2 from deep) while grabbing seven rebounds against Utah State (2/3).
- Made a season-high three blocks at Air Force (2/6) and vs. Colorado State (2/13).
- Logged multiple steals for the first time as an Aztec with three against New Mexico (2/16).

As a Senior at Campbell (2022-23 Season)

Big South Rankings: No. 3 in blocks, No. 3 in defensive rebounding, No. 5 in rebounding, No. 8 in offensive rebounding, No. 16 in scoring

NCAA <u>Rankings</u>: No. 59 in blocks per game, No. 63 in blocks, No. 107 in double doubles, No. 175 in rebounds per game, No. 178 in detensive rebounds per game, No. 186 in rebounds, No. 279 in offensive rebounds per game

- A starter in all 32 games in which he appeared.
- Averaged 12.3 points and 6.9 rebounds in 31.1 minutes per game. Shot 58.0 percent (149-of-257) from the floor, including 32.9 percent (26-of-79) from the bonus . distance, and 73.4 percent (69-of-94) from the line. More than doubled his steals (13-to-30) and quadrupled his blocks (12-to-48) from 2021-22 to
- 2022-23.
- Shot at least 40.0 percent 30-of-31 games in which he attempted at least one field goal. Scored in double figures in 23 games and among them recorded seven double doubles.

As a Junior at Jacksonville State (2021-22 Season)

- Appeared in 28 games including one start for the ASUN regular-season champs.
- Averaged 2.9 points and 2.5 rebounds in 11.4 minutes per game.
- Shot 29-of-57 (50.9 percent) from the field, including 8-of-13 (61.5 percent) in the final nine games of the campaian.
- The team finished 21-11 overall, 13-3 in the ASUN and played 2-seed Auburn in the NCAA Tournament

As a Sophomore at Jacksonville State (2020-21 Season)

- NCAA Rankings: No. 318 in blocks

- Arr Automize, no. 316 in blocks Appeared in 27 games, earning starting assignments in 21. Averaged 5.2 points, 4.4 rebounds and 1.7 assists in 24.3 minutes per game. Shot 52-of-126 (41.3 percent) from the floor, including 16-of-62 (25.8 percent) from three-point range, and 20-of-31 (64.5 percent) from the line.
- Played at least 20 minutes in 23-of-27 appearances, including a season-high 36 at Morehead State . (1/9).

- As a Freshman at Clarendon (Texas) College (2019-20 Season)

 Appeared in 16 games, including nine starts, averaging 10.3 points and 5.6 rebounds.
 Shot 59.0 percent from the field, including 55.3 percent from distance.
- Helped lead the program to a 29-3 record and a top-10 National Junior College Athletic Association (NJCAA) ranking. .

Trending

- In home games this season, he is averaging 6.8 points on 57.4% shooting (27-of-47), 4.5 rebounds and 1.1 assist per game.
- In Mountain West games this season, he is averaging 6.0 points of 9.476 showing (27 6747), 4.5 reasons and 4.7 assist per game. In the last 46 games in which he has attempted at least one field goal, he's shot 50.0 percent from the floor in 31 contests. •
 - In the 27 career games in which he has at least two blocked shots, he is averaging 10.6 points (51.8 FG%) and grabs 6.9 boards.
- In 74 career games in which he has committed one or fewer turnovers, his teams are 49-25, but as an Aztec when he does it he is 13-5. In road games this season, he is averaging 4.3 points, 3.7 rebounds and 0.5 assists per game.

CADEED CTATICTICS

PAL (LAKEEM	<u>(SIAIISII</u>	S												+ - at Jac	ksonville St	ate *- at	Campbell		
Year	G-GS	MinAvg.	FG-FGA	Pct.	3P-3PA	Pct.	FT-FTA	Pct.	OR	DR	Reb	Avg.	PF-D	AT	TO	BS	ST	Pts	Avg.	
20-21+	27-21	655-24.3	52-126	.413	16-62	.258	20-31	.645	34	86	120	4.4	56-2	46	39	18	17	140	5.2	
21-22+	28-1	320-11.4	29-57	.509	4-21	.190	18-32	.563	20	51	71	2.5	15-0	18	13	12	13	80	2.9	
22-23*	32-32	994-31.1	149-257	.580	26-79	.329	69-94	.734	65	156	221	6.9	88-7	45	57	48	30	393	12.3	
<u>23-24</u>	28-4	458-16.4	47-94	.500	9-27	.333	46-64	.719	34	75	109	3.9	54-0	21	35	24	9	149	5.3	
TOTAL	115-58	2.427-21.1	277-534	.519	55-189	.291	153-221	.692	153	368	521	4.5	213-9	130	144	102	69	762	6.6	



2023-24 GAME-BY-GAME STATISTICS

	LULU		//		<u> </u>							
Opponent	GS	MP	FG	3FG	FT	O-D-R	PF	TP	Α	TO	S	B
CAL STATE FULLERTON		12	1-3	0-2	1-1	0-1-1	1	3	1	0	0	2
at Brigham Young		15	1-3	0-1	0-1	0-2-2	2	2	1	0	1	0
LONG BEACH STATE		10	1-1	0-0	0-0	0-2-2	3	2	3	1	0	0
<u>vs. Saint Mary's</u>		4	1-3	0-0	0-0	1-1-2	0	2	0	0	0	0
vs. Washington		8	2-5	0-0	1-2	1-0-1	1	5	1	0	0	0
vs. California		11	0-1	0-0	2-2	3-0-3	1	2	0	2	0	0
POINT LOMA NAZAREN	E	14	3-4	0-0	0-0	0-3-3	1	6	1	1	0	0
at UC San Diego		8	0-1	0-0	0-0	1-1-2	1	0	0	1	0	1
at Grand Canyon		11	1-1	0-0	0-0	1-1-2	3	2	1	0	0	1
UC IRVINE		24	4-6	2-3	5-7	1-3-4	1	15	2	1	0	0
SAINT KATHERINE		18	3-5	0-0	4-4	1-2-3	3	10	0	1	0	2
STANFORD		12	2-2	2-2	0-0	0-2-2	3	6	0	3	0	0
<u>at Gonzaga</u>		26	2-4	0-1	0-0	2-2-4	2	4	0	0	0	1
FRESNO STATE		19	2-2	1-1	1-2	2-4-6	2	6	2	5	0	2
UNLV		20	0-2	0-1	7-8	2-4-6	3	7	0	3	0	0
at San Jose State		22	3-6	1-1	3-3	3-6-9	4	10	0	0	0	2
at New Mexico		17	1-4	0-2	2-3	0-4-4	1	4	0	2	0	1
NEVADA		21	3-5	1-2	1-2	3-7-10	2	8	0	3	0	0
at Boise State		15	1-3	0-1	4-4	1-2-3	3	6	0	2	1	1
WYOMING		10	0-5	0-3	0-0	0-1-1	1	0	1	2	1	2
at Colorado State		9	0-0	0-0	2-2	0-0-0	0	2	1	0	0	0
UTAH STATE	*	26	5-5	2-2	4-6	2-5-7	1	16	0	1	1	1
at Air Force		20	0-2	0-1	1-3	1-4-5	1	1	2	0	1	3
at Nevada		24	1-2	0-0	1-1	0-2-2	4	3	0	1	1	2
COLORADO STATE		21	1-1	0-0	1-2	4-3-7	2	3	2	2	0	3
NEW MEXICO	*	21	2-6	0-1	2-6	4-3-7	4	6	2	4	3	0
at Utah State	*	17	1-3	0-2	2-2	0-6-6	3	4	1	0	0	0
at Fresno State	*	23	6-9	0-1	2-3	1-4-5	1	14	0	0	0	0
SAN JOSE STATE												
at UNLV												
BOISE STATE												

MISCELLANEOUS STATS/SDSU-CAMPBELL-JACKSONVILLE ST.

2023-2	4 Season		Career	
Category	Games	SDSU W/L	Games	SDSU/CU/JSU W/L
Double-Figure Scoring	5	5-0	32	19-13
15-Point Games	2	2-0	15	9-6
Double-Figure Rebounding	1	1-0	9	5-4
Double Doubles	0	0-0	7	3-4
Led Team in Scoring	2	2-0	11	7-4
Led Team in Rebounding	2	1-1	24	11-13
Led Team in Assists	0	0-0	3	1-2
Multiple Blocks	8	7-1	27	17-10
One Turnover or Less	18	13-5	74	49-25

Consecutive Games	Current	Long
Consecutive Games Played	43	43
Scoring A Point	8	39
Scoring in Double Digits	1	8
One Turnover or Less	2	17
* - Denotes an active streak		

Points	
Season	23 vs. Wyoming (1/23/24)
Career	23 vs. Wyoming (1/23/24)
	23 at Wyoming (1/7/23)
Rebound	ls
Season	10 vs. Colorado State (2/13/24)
Career	10 vs. Colorado State (2/13/24)
Assists	
Concon	7 vs. Cal State Fullerton (11/6/2

7 vs. Cal State Fullerton (11/6/23) Career 7 vs. UNLV (2/11/23)

Field Goals

5 10 vs. Wyoming (1/23/24) 10 vs. Wyoming (1/23/24) Season Career

Field Goals Attempted

Season	15 at Colorado State (1/30/24)
Career	15 at Colorado State (1/30/24)
	15 at Wyoming (1/7/23)

Three-Point Field Goals Season 3 at Colorado State (1/30/24) 3 vs. Stanford (12/21/23) 5 at Wyoming (1/7/23) Caree

 Season
 6 vs. Wyoming (1/23/24) 6 vs. Stanford (12/21/23)
 6 vs. Long Beach State (11/14/23) 11 at Wyoming (1/7/23) Career

TICC TINU	VV 3
Season	5 vs. Colorado State (2/13/24)
Career	5 vs. Colorado State (2/13/24)
	5 vs. Colorado State (2/21/23)
	5 vs. Saint Mary's (12/10/22)
	5 vs. UC Riverside (11/9/21)
	5 vs. Nevada (3/12/21)

Eres Th c Att

Season	6 vs. Colorado State (2/13/24)
	6 vs. Nevada (1/17/24)
	6 at New Mexico (1/13/24)
Career	8 vs. Saint Mary's (12/10/22)
Steals	
Concon	5 vs. Washington (11/19/23)

6 vs. Brigham Young (11/11/22) Career

Blocked Shots

1 at Fresno State (2/24/24) 1 vs. Stanford (12/21/23) Season 1 vs. Stanford (12/21/23)
 1 vs. Washington (11/19/23)
 1 vs. Long Beach State (11/14/23)
 1 vs. Cal State Fullerton (11/6/23)
 1 - 14x: last at Fresno St. (2/24/24) Caree

 Minutes
 Played

 Season
 34:48 vs. Nevada (1/17/24)

 Career
 36:12 at Utah State (2/8/23)
 Season Career

HONORS

2023-24

Preseason All-Mountain West

2022-23

NCAA All-Tournament Team NCAA All-South Regional Team Mountain West All-Defensive Team Third Team All-Mountain West

2021-22

Mountain West All-Defensive Team Paycom Wooden Legacy All-Tournament Team Academic All-Mountain West

2020-21

Mountain West Scholar-Athlete Academic All-Mountain West

DUITIED CADEED CTATICTICS

BUIL	<u>ek (a</u>	KEEK SIAI	<u>ISHCS</u>																
Year	G-GS	MinAvg.	FG-FGA	Pct.	3P-3PA	Pct.	FT-FTA	Pct.	OR	DR	Reb	Avg.	PF-D	AT	TO	BS	ST	Pts	Avg.
20-21	28-2	349-12.4	40-101	.396	9-31	.290	32-48	.667	5	43	48	1.7	49-1	43	35	1	24	121	4.3
21-22	27-25	685-25.4	70-179	.391	23-70	.329	34-44	.773	11	46	57	2.1	67-1	57	53	4	46	197	7.3
22-23	39-38	1010-25.9	128-304	.421	40-117	.342	49-67	.731	17	88	105	2.7	106-1	126	79	4	57	345	8.8
<u>23-24</u>	28-28	750-26.8	95-223	.426	22-76	.289	37-68	.544	14	57	71	2.5	64-2	81	41	5	43	249	8.9
TOTAL	122-93	2,793-22.9	333-807	.413	94-294	.320	152-227	.670	47	234	281	2.3	286-5	307	208	14	170	912	7.5



5 • LAMONT BUTLER GUARD • 6-2 • 205 • SENIOR - 3L

MORENO VALLEY, CALIF. (RIVERSIDE POLY HIGH)

SDSU Record: 95-27 (.779) MW Record: 51-15 (.773)

Quick Hits

- A physical guard who can score from all three levels and is an elite defender.
- Had two game-winning shots at the buzzer (no time left) in 2022-23, including in the Final Four vs Florida Atlantic on April 1 and at New Mexico on Feb. 25.
- Completed his high school career as the leading scorer in Riverside Poly history, passing NBA Hallof-Fame inductee Reggie Miller.
- Was the only Aztec true freshman (2020-21) to start back-to-back games since Nathan Mensah
- on March 15 & 16, 2019 and is just the third freshman in the last five seasons to start a game for SDSU (Matt Mitchell & Nathan Mensch). Since the start of the Dutcher/Fisher era (1999-00) is just the second Aztec to have four steals & a 6:1 assist-to-turnover ratio in a game (also Deandre Moore vs. Wyoming on March 1, 2001). He did it in the 2022-23 season opener vs. Cal State Fullerton (11/7).

As a Senior (2023-24 Season)

- Matched his single-game high with 7 assists vs. Cal State Fullerton (11/6). Recorded five steals against Washington (11/19), a season-high and one shy of a career-high.
- Scored in double figures in consecutive games against Point Loma Nazarene (11/27) and at UC San Diego (12/1).
- Reached double figures for the fifth time in his last ten games at San Jose State (1/9)
- Matched a career-high with 23 points on a career-best ten field goals vs. Wyoming (1/24).
- Led the Aztecs with four assists and finished second with 16 points at Colorado State (1/30). Logged his first career double-double with 11 points and a career-high ten reboudns vs. Colorado
- State (2/13). Became the first Aztec under 6 feet, 3 inches with a points/rebounds double-double and multiple steals in a game since Chad Nelson on Dec. 10, 1996.

As a Junior (2022-23 Season)

<u>MW Rankings:</u> No. 7 in steals, No. 10 in assists-to-turnover ratio, No. 12 in assists NCAA Rankings: No. 82 in steals, No. 141 in assists, No. 199 in steals per game, No. 209 in assist-to-turnover ratio, No. 179 in assists per game.

- Scored game-winning jumper as time expired in Aztec win over Florida Atlantic (4/1) in Final Four, making the first buzzer beater in an NCAA Final Four game when trailing. Set a career-high with 23 points at Wyoming (1/7) with a career-best five 3-pointers and overall
- eight made field goals.
- Hit the game-winning three at New Mexico (2/25) to secure at least a share of the MW RS title. Became the second Aztec to record at least 12 points, 6 rebounds and 6 assists in an NCAA Tour-nament game against Furman (3/18), joining Richie Williams vs. Indiana on March 16, 2006.

As a Sophomore (2021-22 Season)

MW Rankings: No. 2 in steals

- In the first seven games, averaged 9.7 points on 45.8 percent shooting (22-of-48), 47.1 percent from distance (8-of-17) and 72.7 percent from the line (16-of-22), 2.1 rebounds and 2.0 assists, before a wrist injury sidelined him for 40 days.
 - Scored a then CH 16 points (6-of-6 FG & 3-of-3 3FG) vs. Georgetown in the SF of the Paycom Wooden Legacy (the first SDSU player in 26 seasons to post a perfect night shooting from the field with at least six field goal attempts and at least three 3-point field goal attempts).

As A Freshman (2020-21 Season)

- Is the only player, regardless of class, to compile at least 13 points & five steals off the bench (at Utah State on 1/16/21) for SDSU in the last 26 years.
- Combine his 13 pts & 5 steals at Utah State & he is just the third San Diego State true freshman to have at least that many points and steals in a game since the start of the 1996-97 season (Kyle Spain & Richie Williams in 2005-06).
- His 13 pts at Utah State (1/16) are the most by a San Diego State true freshman since Matt Mitchell scored 17 points at Air Force on Feb. 21, 2018.

Tre<u>nding</u>

- In home games this season, he is averaging 10.6 points on 46.8% shooting (52-of-111), 2.7 rebounds and 3.2 assists.
- In Mountain West games this season, he is averaging 9.7 points, 3.0 rebounds and 2.4 assists per game.
- As an Aztec is 95-27 in games in which he has played, and is 72-21 in his starts.
- In 38 career games with at least 10 points, SDSU has a 32-6 record.
- In games in which he has one or fewer turnovers San Diego State has a 53-10 record & in games in which he has started and recorded one or fewer turnovers, SDSU is 35-8. •
 - Has 20 career games of three or more steals and in those contests San Diego State has an 18-2 record.
- One of seven players in the nation who will compete in 2023-24, that last season shot at least 42.0 percent from the field, 34.0 percent from distance (min. 115 attempts), had 126 assists and !
- In six 2023 NCAA Tourney games, averaged 10.5 pts, 3.3 rebs, and 3.3 assists. while shooting 50.0 percent (25-of-50) from the floor, incl. 38.9 percent (7-of-18) from distance. . In road games this season, he is averaging 7.9 points, 2.2 rebounds, and 2.6 assists per game.

2023-24 GAME-BY-GAME STATISTICS

	2020	2										
Opponent	GS	MP	FG	3FG	FT	O-D-R	PF	TP	A	TO	S	B
CAL STATE FULLERTON	*	28	3-9	0-3	2-2	0-4-4	4	8	7	2	1	1
at Brigham Young	*	32	3-11	2-4	1-2	0-0-0	1	9	3	1	0	0
LONG BEACH STATE	*	34	5-10	2-6	2-3	0-2-2	2	14	4	3	1	_1
<u>vs. Saint Mary's</u>	*	23	3-8	0-0	2-5	2-1-3	2	8	3	1	0	0
vs. Washington	*	32	3-7	1-3	0-3	1-2-3	3	7	4	1	5	1
vs. California	*	18	0-5	0-1	1-2	1-3-4	3	1	1	0	1	0
POINT LOMA NAZARENI	*	28	4-9	1-4	1-3	1-2-3	1	10	3	2	1	0
at UC San Diego	*	33	4-11	2-4	0-0	0-2-2	3	10	5	2	0	0
at Grand Canyon	*	27	3-6	0-2	0-4	0-1-1	5	6	6	1	1	0
UC IRVINE	*	25	1-7	0-1	0-0	0-1-1	3	2	1	0	1	0
SAINT KATHERINE	*	15	3-6	0-2	0-0	0-1-1	1	6	3	1	1	0
STANFORD	*	32	7-13	3-6	1-4	0-0-0	1	18	4	1	4	1
at Gonzaga	*	11	2-4	0-1	0-0	0-2-2	4	4	1	3	1	0
FRESNO STATE	*	24	4-8	1-4	2-2	0-1-1	0	11	4	0	1	0
UNLV	*	28	1-3	0-1	3-4	0-0-0	3	5	3	1	0	0
at San Jose State	*	30	6-10	2-4	2-3	0-2-2	0	16	1	1	1	0
at New Mexico	*	27	2-5	0-1	3-6	0-0-0	4	7	5	2	1	0
NEVADA	*	35	4-9	0-2	2-6	1-3-4	3	10	3	0	2	0
at Boise State	*	29	3-6	1-4	2-2	2-2-4	3	9	2	2	1	0
WYOMING	*	30	10-14	2-6	1-2	0-5-5	2	23	4	0	3	0
at Colorado State	*	30	6-15	3-5	1-1	2-3-5	1	16	4	4	4	0
UTAH STATE	*	30	2-7	0-1	3-4	1-1-2	0	7	4	1	2	0
at Air Force	*	24	5-8	0-0	1-2	0-3-3	2	11	1	3	1	0
at Nevada	*	20	2-5	1-2	0-0	0-0-0	5	5	0	1	1	0
COLORADO STATE	*	34	3-7	0-1	5-6	0-10-10	0	11	1	1	3	0
NEW MEXICO	*	28	5-9	1-3	2-2	0-2-2	3	13	1	3	3	0
at Utah State	*	23	0-5	0-3	0-0	0-2-2	3	0	0	3	2	0
at Fresno State	*	19	1-6	0-2	0-0	3-2-5	2	2	3	1	1	_1
SAN JOSE STATE												
at UNLV												
BOISE STATE												

2023-	24 Season		Career	
Category	Games	SDSU W/L	Games	SDSU W/L
Double-Figure Scoring	12	11-1	38	32-6
15-Point Games	4	3-1	12	10-2
Led SDSU in Scoring	2	2-0	8	7-1
Led SDSU in Rebounding	1	1-0	1	1-0
Led SDSU in Assists	15	11-4	40	33-7
Multiple Three-Pointers	7	5-2	24	18-6
Multiple Steals	9	7-2	44	38-6
One Turnover or Less	17	14-3	63	53-10

Consecutive Games	Current	Long
Consecutive Games Played	87	87*
Scoring A Point	1	35
One Turnover or Less	1	5
* - Denotes an active streak		

SEASON HIGHS

Points Season 6 vs. Saint Katherine (12/19/23) Rebounds

1 vs. Fresno State (1/3/24) Season

Assists 1 vs. Cal State Fullerton (11/6/23) Season

Field Goals 2 vs. Saint Katherine (12/19/23) Season

Field Goals Attempted Season 4 vs. Saint Katherine (12/19/23)

Three-Point Field Goals 1 vs. Saint Katherine (12/19/23) Season

Three-Point FG Attempted 2 vs. Saint Katherine (12/19/23) Season

Free Throws 1 vs. Saint Katherine (12/19/23) Season

Free Throws Attempted 2 vs. Saint Katherine (12/19/23) Season

Steals Season

Blocked Shots Season

Minutes Played 6:29 vs. Saint Katherine (12/19/23) Season



CHICAGO, ILL. (ORR ACADEMY) SDSU Record: 7-0 (1.000) MW Record: 3-0 (1.000)

Quick Hits

A non-scholarship player who is in his second season as an Aztec and has appeared in five contests.

As a Sophomore (2023-24 Season)

- Made his college debut vs. Cal State Fullerton (11/6), where he had an assist. •
- Played a career-high 2:03 against Point Loma Nazarene (11/27). •
- Scored the first points of his collegiate careeer vs. Saint Katherine (12/19). •
- Grabbed his first career rebound against Fresno State (1/3). Played for one minute against Colorado State (2/13).
- • Saw two minutes of action at Fresno State (2/24).

As a Freshman (2022-23 Season)

Utilized his redshirt season.

<u>High School</u>

- A 2022 graduate of Orr High School in Chicago, Ill.
- As a senior was a fourth-team Chicago Sun-Times All-City Team performer.
- Chose to attend San Diego State after offers from De Paul and Detroit Mercy.

	2023	24 (GAMI	E-BY-	GAN	AE STA	TIST	ICS				
Opponent	GS	MP	FG	3FG	FT	O-D-R	PF	TP	A	TO	s	B
CAL STATE FULLERTON		2	0-1	0-1	0-0	0-0-0	0	0	1	0	0	0
at Brigham Young		DNP										
LONG BEACH STATE		DNP										
<u>vs. Saint Mary's</u>		1	0-0	0-0	0-0	0-0-0	0	0	0	0	0	0
<u>vs. Washington</u>		DNP										
<u>vs. California</u>		DNP										
POINT LOMA NAZAREN	Ε	2	0-0	0-0	0-0	0-0-0	0	0	0	0	0	0
<u>at UC San Diego</u>		DNP										
at Grand Canyon		DNP										
UC IRVINE		DNP										
SAINT KATHERINE		6	2-4	1-2	1-2	0-0-0	0	6	0	0	0	0
STANFORD		DNP										
<u>at Gonzaga</u>		DNP										
FRESNO STATE		4	0-1	0-1	0-0	0-1-1	0	0	0	0	0	0
UNLV		DND										_
<u>at San Jose State</u>		DNT										
at New Mexico		DNT										
NEVADA		DNP										
at Boise State		DNT										
WYOMING		DNP										_
at Colorado State		DNP										
UTAH STATE		DNP										
at Air Force		DNT										
at Nevada		DNT										
COLORADO STATE		1	0-0	0-0	0-0	0-0-0	0	0	0	0	0	0
NEW MEXICO		DNP										
<u>at Utah State</u>		DNP										
at Fresno State		2	0-0	0-0	0-0	0-0-0	0	0	0	0	0	0
SAN JOSE STATE												
at UNLV												
BOISE STATE												

2023-	24 Season		Career	
Category	Games	SDSU W/L	Games	SDSU W/L
Double-Figure Scoring	0	0-0	0	0-0
15-Point Games	0	0-0	0	0-0
Led SDSU in Scoring Led SDSU in Rebounding	0	<u>0-0</u> 0-0	0	<u>0-0</u> 0-0
Led SDSU in Assists	0	0-0	0	0-0
Multiple Three-Pointers	0	0-0	0	0-0
One Turnover or Less	7	7-0	7	7-0

Consecutive Games	Current	Long
Consecutive Games Played	1	1*
Without Fouling Out	7	7*
Scoring A Point	-	1
At Least One Three-Pointer	-	1
One Turnover or Less	7	7*
* - Denotes an active streak		

		EER STATI																	
Year	G-GS	MinAvg.	FG-FGA	Pct.	3P-3PA	Pct.	FT-FTA	Pct.	OR	DR	Reb	Avg.	PF-D	AT	TO	BS	ST	Pts	Avg.
23-24	7-0	18-2.6	2-6	.333	1-4	.250	1-2	.500	0	1	1	0.1	0-0	1	0	0	0	6	0.9

SEASON HIGHS

 Points

 Season
 5 vs. Saint Katherine (12/19/23)

 Rebounds

 Season
 2 vs. Fresno State (1/3/24)

 2 vs. Saint Katherine (12/19/23)

Assists Season 1 vs. Saint Katherine (12/19/23)

Field Goals Season 1 vs. Saint Katherine (12/19/23)

Field Goals Attempted Season 4 vs. Cal State Fullerton (11/6/23)

Season 4 vs. Cal State Fullerton (11/6/23)

Three-Point Field Goals Season 1 vs. Saint Katherine (12/19/23)

Three-Point FG Attempted Season 4 vs. Cal State Fullerton (11/6/23)

Free Throws

Season 2 vs. Saint Katherine (12/19/23) 2 vs. Point Loma Nazarene (11/27/23)

Free Throws Attempted

Season 2 vs. Fresno State (1/3/24) 2 vs. Saint Katherine (12/19/23) 2 vs. Point Loma Nazarene (11/27/23)

Steals

Season 2 vs. Point Loma Nazarene (11/27/23)

Blocked Shots

Season 1 vs. Fresno State (1/3/24)

Minutes Played

Season 13:38 vs. Cal State Fullerton (11/6/23)



10 • BJ DAVIS

GUARD • 6-2 • 165 • FRESHMAN - HS Modesto, Calif. (Modesto Christian High)

SDSU Record: 9-1 (.900) MW Record: 5-0 (1.000)

Quick Hits

.

.

 A four-star prospect according to 247Sports.com who was rated, at the time of his signing, the No. 122 recruit nationally, the No. 17 point guard and No. 18 overall in California.

As a Freshman (2023-24 Season)

- Made his college debut in 14 minutes of action vs. Cal State Fullerton (11/6).
 Recorded the first two points and first two steps of his college areas against Pr
 - Recorded the first two points and first two steals of his college career against Point Loma Nazarene (11/27).
- Made his first career field goal and had his first rebounds and assists vs. Saint Katherine (12/19).
- Blocked a shot for the first time in his career against Fresno State (1/3).
- Saw three minutes of action at Air Force (2/6).
- Grabbed a rebound against Colorado State (2/13).
- Played for five minutes at Fresno State (2/24).

<u>High School</u>

- A 2023 graduate of Modesto (Calif.) High School.
- In his senior campaign he averaged 18.4 points, 5.8 rebounds, 4.4 assists, and 1.9 steals, while shooting 44.8 percent from the field, 43.9 percent from distance and 82.4 percent from the line according to MaxPreps.
- In leading the Crusaders to a Sac-Joaquin Section Division I championship and the NorCal Regional Open Division final, was named a California All-State third-team honoree, the Sac-Joaquin Section co-MVP, and the Sacramento Bee's Player of the Year in his senior campaign.
- In two varsity seasons, according to MaxPreps, his teams went 57-13, including 23-1 in Tri-City Athletic League (TCAL) action.
 - Completed his high school career with over 1,400 points, 500 rebounds and 400 assists.
- Chose San Diego State over the likes of Washington, Ole Miss, Washington State as well as Boise State, Fresno State, Wyoming and San Francisco among others.

2023-24 GAME-BY-GAME STATISTICS

	020											
Opponent	GS	MP	FG	3FG	FT	O-D-R	PF	TP	A	TO	S	B
CAL STATE FULLERTON		14	0-4	0-4	0-0	0-0-0	3	0	0	1	0	0
at Brigham Young		4	0-0	0-0	0-0	0-0-0	0	0	0	0	0	0
LONG BEACH STATE		4	0-1	0-0	0-0	0-0-0	0	0	0	1	0	0
<u>vs. Saint Mary's</u>		1	0-0	0-0	0-0	0-0-0	0	0	0	0	0	0
vs. Washington		DNP										
vs. California		DNP										
POINT LOMA NAZARENE		7	0-2	0-2	2-2	0-0-0	2	2	0	1	2	0
at UC San Diego		DNP										_
at Grand Canyon		DNP										
UC IRVINE		DNP										
SAINT KATHERINE		13	1-3	1-3	2-2	0-2-2	2	5	1	0	0	0
STANFORD		DNP										
at Gonzaga		DNP										_
FRESNO STATE		10	0-2	0-1	1-2	0-2-2	2	1	0	0	0	1
UNLV		DNP										
at San Jose State		DNP										
at New Mexico		DNP										
NEVADA		DNP										_
at Boise State		DNP										
WYOMING		DNP										
at Colorado State		DNP										
UTAH STATE		DNP										
at Air Force		3	0-0	0-0	0-1	0-0-0	1	0	0	0	0	0
at Nevada		DNP										
COLORADO STATE		1	0-0	0-0	0-0	0-1-1	0	0	0	0	0	0
NEW MEXICO		DNP										
at Utah State		DNP										
at Fresno State		5	0-1	0-1	0-0	0-0-0	2	0	0	0	0	0
SAN JOSE STATE												
at UNLV												
BOISE STATE					_		_					_

2023-	24 Season		Career			
Category	Games	SDSU W/L	Games	SDSU W/L		
Double-Figure Scoring	0	0-0	0	0-0		
15-Point Games	0	0-0	0	0-0		
Led SDSU in Scoring	0	0-0	0	0-0		
Led SDSU in Rebounding	0	0-0	0	0-0		
Led SDSU in Assists	0	0-0	0	0-0		
Multiple Three-Pointers	0	0-0	0	0-0		
One Turnover or Less	9	8-1	9	8-1		

Consecutive Games	Current	Long
Consecutive Games Played	1	4
Without Fouling Out	9	9*
Scoring A Point	-	2
At Least One Three-Pointer	-	1
One Turnover or Less	9	9*
* - Denotes an active streak		

DAVI	IS CAR	EER STATIS	STICS																
DAV Year	S CAR G-GS	EER STATIS MinAvg.	STICS FG-FGA	Pct.	3P-3PA	Pct.	FT-FTA	Pct.	OR	DR	Reb	Avg.	PF-D	AT	то	BS	ST	Pts	Avg.

Points	
Season	2 vs. Wyoming (1/23/24)
	2 vs. Saint Katherine (12/19/23)
	2 vs. UC Irvine (12/9/23)
Career	8 vs. Occidental (12/2/22)

Rebounds

Season	8 vs. Saint Katherine (12/19/23)
Career	8 vs. Saint Katherine (12/19/23)

<u>Assists</u>

Season	1 vs. UC Irvine (12/9/23)
Career	1 vs. UC Irvine (12/9/23)
	1 vs. Occidental (12/2/22)

Field Goals

Season	1 vs. Wyoming (1/23/24)
	1 vs. Saint Katherine (12/19/23)
	1 vs. UC Irvine (12/9/23)
Career	3 vs. Occidental (12/2/22)

Field Goals Attempted

 Season
 2 vs. UC Irvine (12/9/23)

 Career
 5 vs. Occidental (12/2/22)

Three-Point Field Goals

Season Career

Three-Point FG Attempted

Season Career

Free Throws

Season Career 2 vs. Occidental (12/2/22)

Free Throws Attempted

 Season
 2 vs. Point Loma Nazarene (11/27/23)

 Career
 2 vs. Point Loma Nazarene (11/27/23)

 2 vs. Occidental (12/2/22)

<u>Steals</u>

Season 2 vs. Saint Katherine (12/19/23) Career 2 vs. Saint Katherine (12/19/23)

Blocked Shots

 Season
 2 vs. Saint Katherine (12/19/23)

 Career
 2 vs. Saint Katherine (12/19/23)

Minutes Played

Season 16:39 vs. UC Irvine (12/9/23) Career 16:39 vs. UC Irvine (12/9/23)



FORWARD • 6-10 • 205 • SOPHOMORE - SQ OAKLAND, CALIF. (SALESIAN COLLEGE PREP)

SDSU Record: 19-3 (.864) MW Record: 9-1 (.900)

<u>Quick Hits</u>

 In four high school seasons, led his team to a 101-12 record, including a 37-0 mark in Tri-County Athletic League (TCAL) play.

As a Sophomore (2023-24 Season)

- Played seven minutes, grabbing two rebounds and one steal vs. Cal State Fullerton (11/6).
- Played five minutes and grabbed a rebound against Point Loma Nazarene (11/27).
- Matched a season-high with two rebounds at Grand Canyon (12/5).
- Recorded his first two points and first rebound of the season vs. UC Irvine (12/9).
 Blocked multiple shots for the first time in his career and reached a career-high with eight
 - rebounds against Saint Katherine (12/19).
- Appeared in a career-high fourth straight game vs. Stanford (12/21).
- Had a dunk on an alley-oop from Miles Byrd against Wyoming (1/23).
- Saw three minutes of action at Air Force (2/6) and against Colorado State (2/13).
 Logaed a rebound and a block at Fresno State (2/24).

- As A Redshirt Freshman (2022-23 Season)
 Appeared in his first game as an Aztec playing 4 minutes vs. Cal State Fullerton (11/7).
- Appeared in its itsi guine as an Aziec proying 4 initiales vs. Car state romenon (11/7).
 Scored a season-high eight points in the win over Occidental (12/2), also added three rebounds, a block and an assist in a career-high 13:54 of court time.
- In total, saw time in nine games.

<u>As A Freshman (2021-22 Season)</u>

Utilized his redshirt season.

<u>High School</u>

- A 2021 graduate of Salesian College Prep in Richmond, California.
- A three-star recruit according to Rivals and 247Sports, who also had him rated as the No. 27 center in the nation.
- The program won three TCAL championships and back-to-back (2017-18 & 2018-19) CIF North Coast Section Division III titles.
- As a sophomore earned honorable mention All-TCAL distinction as Salesian went 31-1, including 10-0 in league play.
- As a junior (2019-20) Salesian posted a 25-7 record, were TCAL champions with a 10-0 mark, and reached the semifinals of the CIF North Coast Section Open Division playoffs.
- In each of his first three years, Salesian finished the season nationally ranked No. 16 (2017-18), No. 14 (2018-19) and No. 31 (2019-20) according to maxpreps.com.
- Selected San Diego State among offers from UNLY, Pepperdine, and Cal Poly among others.

DEMARSHAY	JOHNSON JR.

2023-24 GAME-BY-GAME STATISTICS

Opponent CAL STATE FULLERTON	GS MP 7	FG 0-0	3FG 0-0	FT 0-1	0-D-R 1-1-2	2 PF	<u>TP</u>	A 0	TO 0	<u>s</u>	<u>B</u>
at Brigham Young	/	0-0	0-0	0-1	1-1-2	1	U	U	U		0
LONG BEACH STATE	LNI INJ										
											_
vs. Saint Mary's	<u>inj</u> Inj										_
vs. Washington											
vs. California	DNP 5	0.0		0.0		•	•	•	•	•	_
POINT LOMA NAZARENE	5	0-0	0-0	0-2	0-1-1	0	0	0	0	0	0
at UC San Diego	DNP										_
at Grand Canyon	3	0-1	0-0	0-0	1-1-2	0	0	0	0	0	0
UC IRVINE	17	1-2	0-0	0-0	0-0-0	4	2	1	2	0	0
SAINT KATHERINE	15	1-1	0-0	0-0	3-5-8	3	2	0	1	2	2
STANFORD	2	0-0	0-0	0-0	0-0-0	0	0	0	0	0	0
at Gonzaga	DNP										_
FRESNO STATE	6	0-0	0-0	0-0	0-0-0	0	0	0	0	0	1
UNLV	3	0-0	0-0	0-0	0-0-0	0	0	0	0	0	0
at San Jose State	DNP										
at New Mexico	DNP										
NEVADA	DNP										
<u>at Boise State</u>	1	0-0	0-0	0-0	0-0-0	0	0	0	0	0	0
WYOMING	3]-]	0-0	0-0	0-0-0	1	2	0	0	0	0
at Colorado State	DNP										
UTAH STATE	DNP										
at Air Force	3	0-1	0-0	0-0	0-0-0	0	0	0	0	0	0
at Nevada	DNP										
COLORADO STATE	3	0-0	0-0	0-0	0-0-0	2	0	0	0	0	0
NEW MEXICO	DNP										_
at Utah State	DNP										
at Fresno State	4	0-1	0-0	0-0	0-1-1	0	0	0	0	0	1
SAN JOSE STATE											_
at UNLV											
BOISE STATE											

MISCELLANEOUS STATS/SAN DIEGO STATE RECORD

2023-2	24 Season		Career	
Category	Games	SDSU W/L	Games	SDSU W/L
Double-Figure Scoring	0	0-0	0	0-0
15-Point Games	0	0-0	0	0-0
Double Figure Rebounds	0	0-0	0	0-0
Led SDSU in Scoring	0	0-0	0	0-0
Led SDSU in Rebounding	0	0-0	0	0-0
Led SDSU in Assists	0	0-0	0	0-0
Multiple Blocked Shots	1	1-0	1	1-0
One Turnover or Less	12	10-2	20	17-3

Consecutive Games	Current	Long
Consecutive Games Played	1	4
Without Fouling Out	22	22*
Scoring A Point	-	2
One Turnover or Less	9	9*
* Demotes an active streads		

JOHNSON JR. CAREER STATISTICS

			N SIAIIS																
Year	G-GS	MinAvg.	FG-FGA	Pct.	3P-3PA	Pct.	FT-FTA	Pct.	OR	DR	Reb	Avg.	PF-D	AT	TO	BS	ST	Pts	Avg.
22-23	9-0	28-3.1	3-5	.600	0-0	.000	2-2	1.000	1	4	5	0.6	1-0	1	4	1	0	8	0.9
<u>23-24</u>	13-0	72-5.5	3-7	.429	0-0	.000	0-3	.000	5	9	14	1.1	12-0	1	3	4	3	6	0.5
TOTAL	22-0	100-4.5	6-12	.500	0-0	.000	2-5	.400	6	13	19	0.9	13-0	2	7	5	3	14	0.6

-				2
Ρ	6	۲	п	۲
	U	L	ш	L

romis	
Season	17 at Gonzaga (12/29/23)
Career	39 vs. Abilene Christian (3/11/22)
Reboun	ds
Season	6 at Boise State (1/20/24)

8 vs. Utah Valley (1/12/22)* Career

Assists Season 6 at Fresno State (2/24/24) 6 vs. Long Beach State (11/14/23) 13 vs. Portland (12/30/20)* Career

Field Goals

7 at Gonzaga (12/29/23) Season Career 12 vs. UC San Diego (12/12/21)*

Field Goals Attempted

13 at Gonzaga (12/29/23) Season 24 at Long Beach State (12/6/20)* Career

Three-Point Field Goals

3 vs. Colorado State (2/13/24) Season 3 at Gonzaga (12/29/23) 5 at California Baptist (3/5/21)* Career 5 at Dixie State (2/6/21)* 5 at Long Beach State (12/6/20)*

Three-Point FG Attempted

7 at Gonzaga (12/29/23) 12 at California Baptist (3/5/21) * Season Career

Free Throws

5 vs. Utah State (2/3/24) Season Career 17 vs. Abilene Christian (3/11/22)*

Free Throws Attempted

6 vs. Utah State (2/3/24) Season Career 20 vs. Abilene Christian (3/11/22)*

Steals

3 vs. Point Loma Nazarene (11/27/23) Season Career 6 vs. UC San Diego (12/12/21)* 6 vs. McNeese (12/1/21)*

Blocked Shots

Season	1 at Air Force (2/6/24)
	1 vs. Utah State (2/3/24)
	1 at Gonzaga (12/29/23)
Career	2 vs. UNLV (2/11/23)
	2 vs. CSUN (11/30/20)*

Minutes Played

40:50 at Nevada (2/9/24) Season Career 41 at California Baptist (1/17/22) * - at Seattle U

HONORS

2022-23

NCAA South Regional Most Outstanding Player **All-South Regional Team** Mountain West Player of the Week (Nov. 14)

2021-22

NABC First Team All-District 6 First Team All-Western Athletic Conference (WAC) WAC All-Defensive Team WAC All-Tournament Team

2020-21

NABC First Team All-District 6 First-Team All-WAC WAC All-Newcomer Team WAC All-Tournament Team Two-Time WAC Player of the Week

12 • DARRION TRAMMELL (DAIRY-on trah-MEL)

GUARD ● 5-10 ● 175 ● SENIOR - 1L MARIN CITY, CALIF. (ST. IGNATIUS HIGH/CITY COLLEGE OF SAN FRANCISCO/SEATTLE U)

SDSU Record: 50-14 (.781) MW Record: 24-8 (.750)

Quick Hits

- Can play both point and shooting guard & scores from all three levels.
- Utilizing the NGArs offer of an additional year of eligibility due to the COVID-19 pandemic. One of four players in Division I who totaled at least 539 points, dished out at least 157 assists and . had a 1.73:1 assist-to-turnover ratio and if you add his 5-10 height to the mix, he is the only player to accomplish those statistics in 2021-22.

As a Senior (2023-24 Season)

- Led SDSU with a season-best six assists against Long Beach St. (11/14) at and Fresno St. (2/24).
- . Has led the team in assists in games from Long Beach State to Washington.
- Scored in double figures for the first time this season at Grand Canyon (12/5) with 11 points. •
- Scored at least ten points for the third straight game against Saint Katherine (12/19). •
- Scored a season-high 17 points including 15 on 6-of-9 shooting in the first half at Gonzaga (12/29). Reached double figures for the sixth time in his last nine games at New Mexico (1/13).
- •
- .
- Grabbed a season-high six rebounds at Boise State (1/20). Reached double figures on efficient 83.3% (5-of-6) shooting against Wyoming (1/23). Made a season-high five free throws to reach 12 points vs. Utah State (2/3). •
- Recorded blocks in consecutive games against Utah State (2/3) and at Air Force (2/6).

As a Senior (2022-23 Season)

MW rankings: No. 1 in field goal percentage, No. 1 in 3-point field goal percentage, No. 1 in 3-point field goals made, No. 5 in points scored, No. 6 in steals NCAA Rankings: No. 38 in field goal percentage

- Made his Aztec debut vs. Cal State Fullerton (11/7) & totaled a team-high 18 pts on 6-of-7 shooting, incl. 4-of-5 from behind the arc.
- Is the first Aztec to shoot at least .857 (6-of-7 FG) with a minimum 6 made field goals in an SDSL debut since the start of the 1996-97 season.

As a Junior at Seattle U (2021-22 Season)

WAC Rankings: No. 1 in assists, No. 1 in assists per game, No. 1 in steals, No. 1 in steals per game, No. 2 in free throws, No. 3 in free throw attempts, No. 5 in points, No. 5 in free-throw percentage, No. 5 in points per game, No. 6 in field goal attempts, No. 6 in minutes per game, No. 7 in field goals, No. 7 in field-goal percentage, No. 8 in assist-to-turnover ratio, No. 8 in minutes, No. 9 in 3-point field goal attempts

<u>NCAA Rankings:</u> No. 5 in steals, No. 5 in steals per game, No. 19 in free throws, No. 33 in free throw Attempts, No. 39 in assists per game, No. 45 in assists, No. 96 in points per game, No. 110 in points, No. 116 in free-throw percentage, No. 143 in field gaal attempts, No. 177 in assist-to-turnover ratio • Ranked as the 5th most productive pick and roll scorer in the nation (6.9 ppg) according to Synergy

- In the 21 games in which he made a minimum of four field goals, the team was 15-6, and in the 16 games in which he shot at least 40.0 percent from the floor, the Redhawks were 11-5.
- Reached double figure scoring in 28-of-31 games averaging 17.3 ppg (No. 5 in the WAC).
- Led the WAC in steals (78), assists (155) and assists per game. •
- . In 20 games recorded at least five assists and the Redhawks has a 16-4 record in those contests.

As a Sophomore at Seattle U (2020-21 Season)

WAC Rankings: No. 1 in points, No. 1 in points ergame, No. 1 in field goal attempts, No. 1 in field goal goals, No. 1 in steals, No. 1 in steals per game, No. 1 in 3-point field goals, No. 1 in 3-point field goal attempts, No. 1 in free throw attempts, No. 1 in free throws, No. 1 in free-throw percentage, No. 1 sc in minutes, No. 2 in assists, No. 2 in assists per game, No. 2 in 3-point field goals per game, No. 2 in 2m minutes per game, No. 3 in assist-to-turnover ratio, No. 6 in field goal percentage

NCAA Rankings: No. 17 in free throws, No. 19 in points per game, No. 33 in assists per game, No. 34 in free throw attempts, No. 36 in free-throw percentage, No. 38 in steals per game, No. 43 in points, No. 47 in assists, No. 47 in minutes per game, No. 51 in steals, No. 56 in field goal attempts, No. 115 in field goals

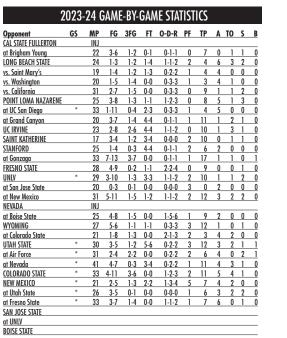
- Led the WAC (No. 19 antionally) in scoring at 20.5 ppg, reacting double figure scoring 21 times, including 11 games of 20 or more and three games of 30 or more points. Made at least three buckets in every contest, led by a single-game best 11 field goals at Dixie State (2/6) and also knocked down 10 baskets at Long Beach State (12/6) and at Dixie State (2/5). The two Dixie State games marked the sixth time since the start of the 2008-09 season that a Redhawk made 10 or more buckets in back-to-back games
- •

Trending

- In home games this season, he is averaging 9.0 points, 2.4 rebounds and 2.5 assists per game. •
- •
- In Mountain West games this season, he is averaging 8.2 points, 2.5 rebounds and 3.0 assists per game. Has 77 career games scoring at least 10 points and his team is 53-24 in those contests, but when he does it as an Aztec he is 21-7.
- Knocked down at least one FG in the first 56 games of his collegiate career, a streak broken at Stanford (11/15/22). When he totals at least four assists in a game, his team is 53-16, but as an Aztec he is 24-4 when he does it. Has made at least one 3-pointer in 48 of his 63 games as an Aztec and the team is 38-10, when he knocks down a minimum of one trey in a game. •
 - Is the only active player to have scored at least 1,550 points, dished out at least 410 assists, recoreded at least 150 steals and committed no more than 265 turnovers in fewer than 130 games.
 - In road games this season, he is averaging 7.8 points, 1.9 rebounds and 2.9 assists per game.

TRAMATIL CAREER CTATICTICS

TRAI	<u>MMELL</u>	CAREER S	<u>STATISTIC</u>	<u>s</u>													*	- at Seattle	U
Year	G-GS	MinAvg.	FG-FGA	Pct.	3P-3PA	Pct.	FT-FTA	Pct.	OR	DR	Reb	Avg.	PF-D	AT	TO	BS	ST	Pts	Avg.
20-21*	23-18	820-35.7	148-359	.412	46-132	.348	129-149	.866	14	73	87	3.8	57-2	123	79	6	45	471	20.5
21-22*	31-31	1036-33.5	162-403	.402	54-158	.342	161-196	.821	15	102	117	3.8	70-1	157	91	4	80	539	17.4
22-23	38-37	1033-27.2	123-340	.362	50-159	.314	77-104	.740	11	80	91	2.4	60-0	112	61	4	50	373	9.8
<u>23-24</u>	26-9	685-26.3	71-179	.397	26-85	.306	40-50	.800	13	44	57	2.2	39-1	72	32	3	25	208	8.0
TOTAL	118-95	3,572-30.3	504-1,281	.393	176-534	.330	407-499	.816	53	299	352	3.0	226-4	464	263	17	200	1,591	13.5



MISCELLANEOUS STATS/SAN DIEGO STATE-SEATTLE U RECOR

202	3-24 Season		Career	
Category	Games	SDSU W/L	Games	SDSU/SU W/L
Double-Figure Scoring	10	7-3	77	53-24
15-Point Games	1	1-0	46	31-15
Double-Figure Assists	0	0-0	1	1-0
Double Doubles	0	0-0	1	1-0
Led TEAM in Scoring	0	0-0	32	20-12
Led TEAM in Rebounding	0	0-0	6	3-3
Led TEAM in Assists	11	7-4	78	52-26
Multiple Steals	5	4-1	52	33-19
One Turnover or Less	17	14-3	44	38-6

onsecutive Games	Current	Lond
insecutive Games Played	10	3
oring A Point	34	77
ne Turnover or Less	1	(
Denotes an artive streak		

Points	
Season	34 vs. Washington (11/19/23)
Career	34 vs. Washington (11/19/23)
Reboun	
Season	17 vs. Washington (11/19/23)
Career	17 vs. Washington (11/19/23

<u>Assists</u> Season

4 at New Mexico (1/13/24) 4 at New Mexico (1/13/24) Career

Field Goals

Season	10 vs. Colorado State (2/13/24)
	10 vs. Washington (11/19/23)
	10 vs. Saint Mary's (11/17/23)
Career	10 vs. Colorado State (2/13/24)
	10 vs. Washington (11/19/23)
	10 vs. Saint Mary's (11/17/23)

Field Goals Attempted

Season	20 vs. Wash	ington (11/19/23)
Career	20 vs. Was	hington (11/17/23)

Three-Point Field Goals

2 at Grand Canyon (12/5/23) 2 at Grand Canyon (12/5/23) Career

Three-Point FG Attempted

Season	3 at Grand Canyon (12/5/23)
	3 at Brigham Young (11/10/23)
	3 vs. Cal State Fullerton (11/6/23)
Career	3 at Grand Canyon (12/5/23)
	3 at Brigham Young (11/10/23)
	3 vs. Cal State Fullerton (11/6/23)

Free Throws

14 at San Jose State (1/9/24)
14 vs. Washington (11/19/23)
14 at San Jose State (1/9/24)
14 vs. Washington (11/19/23)

Free Throws Attempted

19 at San Jose State (1/9/24) Season 19 at San Jose State (1/9/24) Career

Steals

4 vs. New Mexico (2/16/24) Season Career 4 vs. New Mexico (2/16/24)

Blocked Shots

3 at Fresno State (2/24/24) Season 4 vs. Purdue Ft. Wayne (11/11/18)+ Career

Minutes Played

42:22 vs. California (11/25/23) Season 42:22 vs. California (11/25/23) Career + - at Ohio State * - at TCU

HONORS

2023-24

MW Player of the Week (11/20) NCAA March Madness National POW (11/20) Oscar Robertson Award National POW (11/20) ESPN National POW (11/20) Lute Olson National POW (11/20)

2022-23

Arthur Ashe Jr. Sports Scholar

2021-22

Mountain West Scholar-Athlete



SDSU Record: 52-14 (.788) MW Record: 25-8 (.758)

Quick Hits Name is pronounced JAY-den luh-DEE.

- Is the second Division I player over the last 10 seasons to score 20+ points on at least 55.0 percent shooting in the first five games of a season, joining Obi Toppin in 2019-20 en route to the Wooden \ward
- Utilizing the NCAA's offer of an additional year of eligibility due to the COVID-19 pandemic.
 - Nationally: No. 19 in scoring (20.6/g) & in the top-40 of six other statistical categories.

As a Senior (2023-24 Season)

- vs. California POINT LOMA NAZARENE a Senior (2023-24 Season) Became the seventh Aztec since 1996-97 with at least 27 points and 10 rebounds (against Cal State Fullerton (11/6)) and the first since Jalen McDaniels had 30 and 13 vs. UNLV on Jan. 26, 2019 & repeated it two games later (10th & 11th occasions overall). Set career highs against Washington (11/19) in points (34), free throws (14), free throw attempts (18), rebs (17), off. rebs (9), assists (3), field goals (10) and minutes (40:56). His 34 pts vs. Washington marked the first time since Aerick Sanders vs. Portland on Dec. 31, 2003 that an Acted Sizehot a caree with that spirit takets. at UC San Diego at Grand Canyon UC IRVINE SAINT KATHERINE
- that an Aztec finished a game with that point total.
- Finished with his fifth double-double of the season on the game winner at UC San Diego (12/1).
- Logged a double-double including his first career game with multiple 3-pointers at GCU (12/5). Led the team with 21 points on season-high 75.0& shooting (9-of-12) vs. Fresno State (1/3). Posted the eighth 30 point, ten rebound performance by an Aztec since 1996-97 at SJSU (1/9).
- Outscored the opponent 22-11 in the second half against Colorado State (2/13).
- Had a career-high four steals to go with a team-leading 23 points vs. New Mexico (2/16). <u>Became the first Aztec with at least ten double-doubles in a season since Jalen McDaniels in 2018-</u> • 19 with 22 points and 11 rebounds at Fresno State (2/24).

As a Senior (2022-23 Season)

.

•

•

- MW Rankings: No. 6 in assists-to-turnover ratio, No. 11 in assists
- One of two players nationally in 2022-23 to compete in at least 30 games with no more than one start, who shot at least 48.0 percent from the field, grab at least 200 rebounds and average at least 7.9 points per game.
- In three years before competing for SDSU (79 games) scored in double figures 8 times (4-4 record), vs. in 2022-23 (39 games) he did it 11 times and SDSU was 11-0 in the
- Led SDSU in rebounds 13 times and in those games the Aztecs went 11-2.
- In games in which he grabs at least 5 rebounds, the Aztecs went 20-2. •
- Committed one or fewer turnovers in 28 games (SDSU was 25-3 in those contests). First two career-double doubles came vs. Utah State & at the time all four 10+ rebounding games
- <u>Category</u> have come at SDSU. Double-Figure Scoring 15-Point Games

As a Senior (2021-22 Season) Utilized his redshirt season

As a Junior at TCU (2020-21 Season)

Played in 23 games, including his first start for the Horned Frogs vs. Providence (12/9). Ranked No. 5 on the team in points per game (5.8) despite playing fewer minutes than any of the top-9 regular players.

As a Sophomore at TCU (2019-20 Season)

- Made his TCU debut vs. Air Force (11/18) after transferring from Ohio State. His .523 field goal percentage (23-of-44) ranked No. 2 on the squad.
- •
- 2.9 rebounds per game was 5th best on the team and tops among non-starters.

As a Freshman at Ohio State (2018-19 Season)
 Made his collegiate debut vs. Purdue Fort Wayne (11/11) and played in 26 games w/ two starts.
 Reached double-figure scoring three times, including season-highs of 16 points vs. Purdue Fort

Wayne (11/11) and at Purdue (3/2).

Trending

- In home games this season, he is averaging 20.7 points on 63.2% shooting (86-of-136), 7.8 rebounds and 1.0 assist per game. In Mountain West games this season, he is averaging 19.8 points on 57.7% shooting (101-of-175), 7.5 rebounds and 1.4 assists per game. Is one of only two players in the nation to average at least 20.0 points and 8.0 rebounds while shooting at least 56.0% (Purdue's Zach Edey) and when you factor in his 14 <u>3-pointers, he is the only one.</u> Is the first Aztec to average 25.0 ppg over six games to open a season since at least the start of the 1996-97 campaign. Is the first Aztec since at least 1996-97 to have at least 34 pts and 17 rebs in a game and is the only player in Mountain West history to do it and shoot at least 50.0 percent. First player in Mountain West history to average 25.0+ points and 10.0+ rebounds over his first five games of a season. In games in which he grabs at least 5 rebounds in his career, his team is 48-16 & when he has done it as an Aztec, SDSU is 37-9. Averaged 5 1 pag score 4.3 or rebounds in his first three seasons in his ta 28 angmes he is gueroning 20 1 points (56.8 EG%) and 9.1 rebounds

- Averaged 5.1 ppg scorer & 3.6 rebounder in his first three seasons, in his last 28 games he is averaging 20.1 points (56.8 FG%) and 8.1 rebounds. Started his career 0-of-18 from the bonus distance, but snapped the streak w/ his first collegiate triple vs. Cal State Fullerton (11/6/23). In road games this season, he is averaging 19.1 points, 8.2 rebounds and 1.7 assists per game while shooting 50.0% from bonus distance (6-of-12).

LEDE	<u>e care</u>	<u>ER STATIS</u>	TICS												+ - at Ohi	o State *-	at TCU		
Year	G-GS	MinAvg.	FG-FGA	Pct.	3P-3PA	Pct.	FT-FTA	Pct.	OR	DR	Reb	Avg.	PF-D	AT	TO	BS	ST	Pts	Avg.
18-19+	26-2	171-6.6	18-47	.383	0-3	.000	41-55	.745	18	27	45	1.7	27-0	6	12	6	3	77	3.0
19-20*	30-0	348-11.6	23-44	.523	0-0	.000	36-51	.706	45	41	86	2.9	75-2	3	14	12	13	82	2.7
20-21*	23-1	350-15.2	49-91	.538	0-4	.000	35-50	.700	40	50	90	3.9	48-0	6	12	3	7	133	5.8
22-23	39-1	706-18.1	109-223	.489	0-9	.000	91-125	.728	80	125	205	5.3	75-1	37	39	14	19	309	7.9
<u>23-24</u>	27-27	868-32.1	189-332	.569	14-34	.412	163-221	.738	82	141	223	8.3	59-0	39	62	16	33	555	20.6
TOTAL	145-31	2,439-16.8	388-737	.526	14-50	.280	366-502	.729	265	384	649	4.5	284-3	91	139	51	75	1,156	8.0

13 • JAEDON LEDEE (JAY-den luh-DEE)

Opponent CAL STATE FULLERTON

at Brigham Young LONG BEACH STATE

vs. Saint Mary's

vs. Washington

STANFORD

at Gonzaad

UNLV

FRESNO STATE

at San Jose State

at New Mexico

at Boise State

at Colorado State

COLORADO STATE

NEW MEXICO

<u>at Utah State</u>

at Fresno State

SAN JOSE STATE at UNLV **BOISE STATE**

Double Figure Rebounding

Double Doubles

Led TEAM in Scoring

Led TEAM in Assists

Multiple Blocked Shots

One Turnover or Less

Consecutive Games

Without Fouling Out

One Turnover or Less

Scoring A Point

Consecutive Games Played

Multiple Steals

Led TEAM in Rebounding

NEVADA

WYOMING

UTAH STATE

at Air Force

at Nevada

2023-24 GAME-BY-GAME STATISTICS

34 8-12 1-1 10-10 4-7-11

41 10-20 0-1 14-18 9-8-17

35 9-16 2-3 4-6 6-4-10

5-8 1-2 4-5

32 9-16 0-3 3-5

36 10-17 1-2 4-5

42 6-13 0-2 7-10

6-12 1-1

5-8 0-1

15 7-11 1-1

25 9-12 0-1

33 8-14 0-1

4-9

35 6-13 1-2

4-9 0-0

8-13 0-0 7-9 4-2-6

MISCELLANEOUS STATS/SDSU-OHIO STATE-TCU RECORD

1-3 10-15 4-6-10

0-0 3-7-10 2 13 2 0

2-2

6-8

3-4

4-9 4-7-11

3-3 1-5-6

4-7 1-6-7

3-4

6-8

1-2 14-19

7-9 0-0 8-12

0-1 5-7 2-6-8 3 13 1 4 0

4-8 0-0 12-14

26 8-11 1-1 5-6 3-8-11

SDSU W/I

20-7

18-5

9-1

9-1

14-6

15-5

2-0

2-0

7-1

10-1

Long

71

60

49*

23

33 6-11 0-0 1-1

26 10-14 0-0 7-11

35 7-10 1-2 8-11

FG 3FG FT O-D-R PF TP A TO S

3-4-7

3-5-8

2-5-7

4-9-13

0-1-1

7-3-10

5-7-12

4-3-7

1-8-9

4-5-9

2-5-7

0-6-6

1-2-3 2 23 2

27

3 27 2

3 34 3 2

3 19 2

2 15 0

2 24 0

3 20 3

2 21 2

3 20 0

3 31 2

1 15 4

2 22 0

1 17 1

1 13 2

3 16 2 5

3 14 2 0

4 20 1

2 27 0

3 23 0

Career

Games

46

28

14

12

2

39

15

108

1 22 2 0 0 3

2 2

4 3 0

0 1

4 1 1

2 1 0

1 1 0

0 1 1

3 0 0

0 1 1

4 3 0

3 0 0

4 0 0

5 3 1

0 2 1

3 2 0

7 1 0

111

2 4 0

100

SDSU/TCU/OSU

W/L

35-11

21-7

13-1

11-1

18-8

28-11

3-0

9-0

12-3

69-39

20

1 0

1 21 1 3 1

2 25

3-3-6 0 17 0

0-4-4 3 16 2

GS MP

34 8-12

29

30

INI

22

33 5-12 1-1 9-12 2-5-7

36 8-14

36 6-15 0-0

37

38

36 6-13 1-3

25

33

33

2023-24 Season

Games

27

10

10

20

20

11

18

38

49

Current

FORWARD \bullet 6-9 \bullet 240 \bullet SENIOR - 1L HOUSTON, TEXAS (THE KINKAID SCHOOL/OHIO STATE/TCU)

n		٠			2
ч	n	п	П	1	1
	U	L	L	H	L

Points	
Season	24 vs. California (11/25/23)
Career	24 vs. California (11/25/23)
Reboun	ds

Season	12 vs. UC Irvine (12/9/23)
Career	12 vs. UC Irvine (12/9/23)

Assists

3 at Utah State (2/20/24)
3 vs. Washington (11/19/23)
3 vs. Cal State Fullerton (11/6/23)
4 vs. Long Beach State (12/14/22)*
4 vs. Utah (1/14/23)*

Field Goals

Season 8 at Gonzaga (12/29/23) Career 8 at Gonzaga (12/29/23) 8 vs. Long Beach State (12/14/22)*

Field Goals Attempted

Season	13 vs. Cal State Fullerton (11/6/23)	1
Career	15 vs. Arizona (3/2/23)*	

Three-Point Field Goals

5 at Air Force (2/6/24) Season Career 5 at Air Force (2/6/24)

Three-Point FG Attempted

8 at Air Force (2/6/24) Season Career 8 at Air Force (2/6/24)

Eroo Thro

Season	10 vs. Callifornia (11/25/23)
Career	10 vs. California (11/25/23)

Free Throws Attempted

Season	10 vs. California (11/25/23)	
Career	10 vs. California (11/25/23)	

Steals

Season	2 at Nevada (2/9/24)
	2 at Gonzaga (1/30/23)
	2 vs. California (11/25/23)
	2 at Brigham Young (11/10/23)
	2 vs. Cal State Fullerton (11/6/23)
Career	3 at Washington State (12/4/21)*
	3 vs. Saint Joseph's (11/25/21)*

Blocked Shots

Season	2 at Brigham Young (11/10/23)
Career	2 at Brigham Young (11/10/23)
	2 vs. Utah (1/14/23)*
	2 vs. Colorado (1/12/23)*
	2 vs. Long Beach State (12/14/22)
	2 vs. Tennessee (11/24/22)*

Minutes Played

39:55 vs. California (11/25/23) noznaZ Career 40 vs. Tennessee (11/24/22)* at Southern California

HONORS

2023-24

Oscar Robertson Award National POW (12/31) SoCal Showcase Most Valuable Player Mountain West Newcomer of the Year Blue Ribbon Yearbook - Newcomer of the Year

<u>2022-23</u> Pac-12 Sixth Player of the Year

WAT	ERS' C/	AREER STA	TISTICS											*- (nt Southern	<u>California</u>			
Year	G-GS	MinAvg.	FG-FGA	Pct.	3P-3PA	Pct.	FT-FTA	Pct.	OR	DR	Reb	Avg.	PF-D	AT	TO	BS	ST	Pts	Avg.
20-21*	10-0	33-3.3	2-8	.250	1-6	.167	0-0	.000	2	4	6	0.6	6-0	0	2	1	0	5	0.5
21-22*	33-0	454-13.8	49-111	.441	23-50	.496	38-44	.864	21	38	59	1.8	45-2	18	21	6	13	159	4.8
22-23*	29-8	734-25.3	102-233	.438	24-81	.296	55-71	.775	22	71	93	3.2	62-0	33	55	12	21	283	9.8
<u>23-24</u>	28-23	777-27.8	107-243	.440	43-106	.406	57-61	.934	10	94	104	3.7	39-0	36	29	6	19	314	11.2
TOTAL	100-31	1,998-20.0	260-595	.437	91-243	.374	150-176	.852	55	207	262	2.6	152-2	87	107	25	53	761	7.6



4 • REESE WATERS

GUARD • 6-6 • 212 • JUNIOR - TR LONG BEACH, CALIF. (ST. BERNARD HIGH/SOUTHERN CALIFORNIA)

SDSU Record: 21-7 (.750) MW Record: 10-5 (.667)

Quick Hits

- A transfer who is immediately available and has two years of eligibility remaining.
- Reigning Pac-12 Sixth Player of the Year. ٠
- 2023 SoCal Showcase Most Valuable Player

As a Junior (2023-24 Season)

Vs. Long Beach State (11/14), recorded 15 points for the third consecutive game.

- Set career-highs in points (24) and rebounds (7) vs. California (11/25).
- . Grabbed a career-high 12 rebounds and had his first double-double with 11 points vs. UCI (12/9).
- Finished with 22 points while matching a career-high with eight field goals at Gonzaga (12/19). •
- Led the Aztecs with 17 points on 7-of-9 shooting (3-of-3 from three) at Colorado State (1/30). •
- Set a career-high with five three-pointers at Air Force (2/6). .

As a Sophomore (2022-23 Season)

- Earned his first career start in the season opener, vs. Florida Gulf Coast (11/7), and then started the next six contests, as well as the team's regular-season finale vs. Arizona State (3/4).
- Averaged 9.8 points and 3.2 rebounds in 25.3 minutes per game.
- Added 33 assists, 21 steals and 12 blocks in 734 minutes
- . Shot 102-of-233 (43.8 percent), 24-of-81 from distance (29.6 percent), & 55-of-71 from the line (77.5 percent).
- Scored in double figures in 13 times, including a career-high 20 vs. Long Beach State (12/14). .
- Shot 40.0 percent or better in 15 contests, including a 7-of-7 effort at No. 10 UCLA (1/5). •
 - Established a career-high when he made three 3-pointers vs. Alabama State (11/10).
- In four games pulled down a career-best six rebounds at California (11/30), vs. Utah (1/14), at Utah (2/25) and vs No. 8 Arizona (3/2).
- Dished out a season-best four assists vs. Long Beach State and Utah among 10 multi-assist games, including a season-high two assists vs. Mount Saint Mary's (11/18), Cal State Fullerton (12/7), Long Beach State, No. 19 Auburn (12/18), Washington State (12/2) and Stanford.
- Set and then equaled a career-best two blocks vs. No. 22 Tennessee (11/24), Long Beach State, Colorado (1/12) and Utah.
- Saw a career-high 40 minutes of action vs. Tennessee.

As a Freshman (2021-22 Season)

- Appeared in 33 of the team's 34 games, all off the bench.
- Averaged 4.8 points and 1.8 rebounds in 13.8 minutes per game. .
- Led the Trojans in both three-point (46.0 percent) and free throw shooting (86.4 percent on 38-. of-44)
- In games in which he attempted multiple field goals, the team went 20-5 and he shot 46.2 percent (49-of-106).
- When he grabbed at least three rebounds, the team posted an 11-2 mark.

As a Freshman (2020-21 Season)

Joined the team in midseason and made his collegiate debut against Santa Clara (12/29) hitting his first shot attempt, a 3-pointer, and grabbing a rebound while scoring five points in five minutes. Played a season-best 10 minutes vs. Stanford (3/3), where he arabbed a season-high two rebounds.

Trending

- In home games this season, he is averaging 9.3 points, 3.5 rebounds and 1.5 assists per game while shooting 92.3% from the line (24-of-26).
- In Mountain West games this season, he is averaging 8.5 points, 3.4 rebounds and 1.0 assist per game.
- In his last 35 games (seven as a Trojan), has averaged 11.3 points on 135-of-304 shooting from the floor (44.4 percent), including 53-of-128 from the bonus distance (41.4 percent), 3.9 rebounds and 1.2 assists.
- Has knocked down multiple 3-pointers in 26 college games and his team is 20-6 when he does and in those games he is hitting treys at a 57.4 percent clip (62-of108).
 - In the 25 career games (20-5) in which he records at least two assists, he is averaging 11.1 points, 2.9 rebounds and 2.3 assists.
- In his first 45 career games, averaged 4.0 points, 1.6 rebounds & 0.4 assists vs. the last 54 games in which those numbers have gone up to 10.5 points, 3.5 rebounds & 1.3 assists, • which includes 11.2 points, 3.7 rebounds and 1.3 assists in 28 games as an Aztec.
- Has scored in double figures in 19 of the last 30 games, including 17-of-28 to start his Aztec career.
- Attempted more free throws (43) without a miss to start the season than any player in the country.
- In road games this season, he is averaging 11.4 points, 3.9 rebounds and 1.1 assists per game.

2023-24 GAME-RY-GAME STATISTICS

	023	-24 (JAINI	-D I-	UAN	NE JIA	1121	ics.				
Opponent	GS	MP	FG	3FG	FT	O-D-R	PF	TP	Α	TO	s	В
CAL STATE FULLERTON	*	34	5-13	2-5	3-3	0-3-3	0	15	3	1	2	0
at Brigham Young	*	36	5-11	1-3	4-4	0-4-4	3	15	2	2	2	2
LONG BEACH STATE	*	22	5-10	3-6	2-2	1-1-2	4	15	1	1	0	0
vs. Saint Mary's	*	32	7-9	3-4	2-2	0-4-4	1	19	2	1	1	0
vs. Washington	*	37	3-11	1-5	6-6	0-0-0	3	13	2	0	0	1
vs. California	*	40	6-11	2-31	0-10	0-7-7	0	24	0	1	2	0
POINT LOMA NAZARENE	*	23	4-9	3-6	3-3	0-4-4	2	14	2	3	1	0
at UC San Diego		17	2-7	0-2	0-0	0-4-4	1	4	0	1	0	1
at Grand Canyon	*	34	2-9	1-4	6-6	0-4-4	2	11	1	0	1	0
UC IRVINE	*	35	3-7	1-1	4-4	0-12-12	0	11	1	1	1	0
SAINT KATHERINE	*	15	6-10	3-3	0-0	0-1-1	0	15	2	0	1	0
STANFORD	*	33	4-12	0-4	0-0	0-3-3	1	8	3	1	0	0
at Gonzaga	*	35	8-11	3-5	3-4	1-4-5	0	22	2	0	2	0
FRESNO STATE	*	10	0-3	0-2	0-0	0-2-2	1	0	0	1	0	0
UNLV		22	2-6	0-1	0-0	0-3-3	1	4	2	3	0	0
at San Jose State	*	34	3-8	1-3	0-0	0-1-1	1	7	1	0	0	1
at New Mexico	*	26	2-8	2-5	0-1	0-9-9	3	6	0	0	1	0
NEVADA	*	33	3-10	2-6	6-8	3-4-7	3	14	1	0	0	0
at Boise State	*	26	4-8	2-3	0-0	0-3-3	0	10	1	2	0	0
WYOMING	*	27	3-7	0-3	0-0	0-0-0	1	6	0	0	0	0
at Colorado State	*	30	7-9	3-3	0-0	1-3-4	2	17	0	1	0	0
UTAH STATE	*	25	2-8	1-4	2-2	1-1-2	0	7	1	0	1	0
at Air Force	*	27	5-8	5-8	0-0	0-4-4	2	15	2	2	1	0
at Nevada	*	29	3-9	1-4	0-0	0-3-3	3	7	1	0	2	1
COLORADO STATE	*	22	1-6	0-3	2-2	3-3-6	1	4	2	3	1	0
NEW MEXICO		25	3-4	0-0	2-2	0-1-1	1	8	1	3	0	0
at Utah State		26	4-8	1-4	2-2	0-3-3	2	11	3	1	0	0
at Fresno State		24	5-11	2-6	0-0	0-3-3	1	12	0	1	0	0
SAN JOSE STATE												
at UNLV												
BOISE STATE												

MISCELLANEOUS STATS/SDSU-SOUTHERN CALIFORNIA RECORD

2023-	24 Season		Career	SDSU/USC
Category	Games	SDSU W/L	Games	W/L
Double-Figure Scoring	17	12-5	33	23-10
15-Point Games	9	7-2	16	10-6
Led TEAM in Scoring	4	3-1	8	5-3
Led TEAM in Rebounding	3	2-1	3	2-1
Led TEAM in Assists	1	0-1	2	1-1
Multiple Steals	5	3-2	14	12-2
One Turnover or Less	21	16-5	71	55-16

onsecutive Games	Current	Long
onsecutive Games Played	35	35*
/ithout Fouling Out	61	61*
coring A Point	14	48
ne Turnover or Less	2	19
- Denotes an active streak		

SEASON HIGHS

u	I	I	I	r

1 01113	
Season	13 at New Mexico (1/13/24)
Career	13 at New Mexico (1/13/24)

Rebounds

6 vs. Saint Katherine (12/19/23) Season Career 6 vs. Saint Katherine (12/19/23)

Assists

Season	6 vs. New Mexico (2/16/24)
Career	6 vs. New Mexico (2/16/24)
	6 vs. Occidental (12/2/22)

Field Goals

Season	5 at New Mexico (1/13/24)
Career	5 at New Mexico (1/13/24)

Field Goals Attempted

Season	9 at New Mexico (1/13/24)
Career	9 at New Mexico (1/13/24)
	9 vs. Occidental (12/2/22)

Three-Point Field Goals

Season	3 at New Mexico (1/13/24)
Career	3 at New Mexico (1/13/24)

Three-Point FG Attempted

5 at Air Force (2/6/24) Season 7 vs. Occidental (12/2/22) Career

Free Throw

Season	4 at Boise State (1/20/24)				
	4 vs. California (11/25/23)				
Career	4 at Boise State (1/20/24)				
	4 vs. California (11/25/23)				

Free Throws Attempted

Season	4 at Boise State (1/20/24) 4 vs. California (11/25/23)
Career	4 at Boise State (1/20/24)
	4 vs. California (11/25/23)
Charle	
<u>Steals</u>	
Season	2 at Utah State (2/20/24)
	2 at New Mexico (1/13/24)
	2 vs. Stanford (12/21/23)
	2 vs. UC Irvine (12/9/23)
	2 at Grand Canyon (12/5/23)
Career	2 at Utah State (2/20/24)
	2 at New Mexico (1/13/24)
	2 vs. Stanford (12/21/23)
	2 vs. UC Irvine (12/9/23)

Blocked Shots

Season	4 vs. New Mexico (2/16/24)
Career	4 vs. New Mexico (2/16/24)
Cureer	4 vs. New Mexico (2/10/24)

2 at Grand Canyon (12/5/23)

Minutes Played

22:57 at Gonzaga (12/29/23) Season Career 22:57 at Gonzaga (12/29/23)



GUARD • 6-7 • 185 • SOPHOMORE - SQ STOCKTON, CALIF. (LINCOLN HIGH)

MILES BYRD

SDSU Record: 23-6 (.793) MW Record: 10-5 (.667)

Quick Hits

A four-star prospect according to 247Sports.com who was rated, at the time of his signing, the No. 89 recruit nationally, the No. 20 shooting guard and No. 10 overall in California.

As a Sophomore (2023-24 Season)

- Pulled down a career-best three rebounds vs. Cal State Fullerton (11/6).
- Tied for the team lead with four assists vs. Saint Mary's (11/17), a career best.
- Scored a season-best five points against Washington (11/19), incl. his first trey of the campaign. Set a career high for free throws (4) while matching a career high for rebounds (3) vs. California
- (11/25). Recorded multiple steals for the first time in his career while matching a career-high with three rebounds at Grand Canyon (12/5).
- Logged multiple steals for the second consecutive game against UC Irvine (12/9).
- Grabbed a career-high six rebounds vs. Saint Katherine (12/19).
- Set a career-high with nine points at Gonzaga (12/29). •
- Made a 3-pointer for a career-high third straight game against Fresno State (1/3). Extended career-long streaks in games played, games without fouling out, games scoring a point,
- games making a 3-pointer and games without multiple turnovers vs. UNLV (1/6).
- Scored a career-high 13 points at New Mexico (1/13).
- Logged multiple blocks for the first time in his career against Nevada (1/17). .
- Matched a career-high by going 4-of-4 from the free throw line at Boise State (1/20).
- Scored nine points on efficient 4-of-6 shooting at Colorado State (1/30).
- Blocked a career-high four shots and matched a career-high with a team-leading six assists vs. New Mexico, becoming the first Aztec to do both since at least 1996-97.
- Reached double figures for the second time in his career with 10 points at Utah State (2/20).

As a Freshman (2022-23)

- Collegiate debut came vs Cal State Fullerton (11/7) where he knocked down his first FG attempt.
- Scored a season-high eight points, incl. a season-best two 3-pointers, and dished out a season-high six assists vs. Occidental (12/2).
- Was 3-of-3 vs. Kennesaw State (12/12), the second game, out of three appearances, where he is perfect from the floor (also: vs. Cal State Fullerton).
- Appeared in back-to-back games (vs. Kennesaw State & UC San Diego) for the first time in his college career.

High School

- A 2022 graduate of Lincoln High School in Stockton, California.
- A four-star prospect according to 247Sports.com who was rated, at the time of his signing, the No. 89 recruit nationally, the No. 20 shooting guard and No. 10 overall in California.
- In his senior campaign he averaged 17.2 points, 5.2 rebounds, 3.3 assists, 2.8 steals and 1.2 blocks according to MaxPreps.
- As a senior was a McDonald's All-American nominee, named first team All-Northern California by MaxPreps, first-team all-state by CalHiSports and the SacHiSports Winter Player of the Year, TCAL co-Most Valuable Player of the Year.
- In three varsity seasons, according to MaxPreps, his teams went 58-11, including 26-4 in Tri-City Athletic League (TCAL) action and, as a senior, won the TCAL title for the first time since 2018 and its first playoff game since 2013.
- He led the program to the state playoffs for the first time since 1982.
- In the classroom, earned inclusion on the West team of the All-Academic All-America Game as a senior and was an honor roll designee in six of his eight high school semesters
- In a shortened junior campaign, due to COVID, he averaged 16.8 points, 6.8 rebounds 3.5 assists, 3.5 steals and 2.2 blocks
- Chose San Diego State over the likes of Villanova, Washington, Minnesota, Saint Mary's, and Colorado State among others.

Trending

- In home games this season, he is averaging 3.8 points, 2.4 rebounds and 1.1 assists per game.
- In Mountain West games this season, he is averaging 4.7 points, 2.3 rebounds and 0.9 assists per game.
- When he hits multiple field goals, the team is 7-3 and he is knocking down shots at a 52.5 percent rate (32-of-61).
- When he dishes out at least two assists in a game, the team is 6-2.
- In road games this season, he is averaging 5.3 points and 2.5 rebounds per game.

RYRD CARFFR STATISTICS

		LIN JIAIIJ	1103																
Year	G-GS	MinAvg.	FG-FGA	Pct.	3P-3PA	Pct.	FT-FTA	Pct.	OR	DR	Reb	Avg.	PF-D	AT	TO	BS	ST	Pts	Avg.
22-23	4-0	40-10.0	7-13	.538	2-7	.286	1-2	.500	0	2	2	0.5	3-0	6	4	0	2	17	4.3
<u>23-24</u>	25-0	351-14.0	36-93	.387	17-58	.293	20-24	.833	7	54	61	2.4	35-0	22	23	13	22	109	4.4
TOTAL	29-0	391-13.5	43-106	.406	19-65	.292	21-26	.808.	7	56	63	2.2	38-0	28	27	13	24	126	4.3



0 1

1 0

ui oc suli blego	IIVJ										_
at Grand Canyon	9	1-4	0-2	0-0	1-2-3	2	2	0	1	2	0
UC IRVINE	9	0-1	0-1	2-2	0-0-0	2	2	0	1	2	0
SAINT KATHERINE	21	1-3	0-1	1-1	1-5-6	1	3	1	1	0	0
STANFORD	9	3-6	2-4	0-0	0-2-2	3	8	0	1	2	0
at Gonzaga	23	4-8	1-4	0-0	0-4-4	1	9	0	1	1	0
FRESNO STATE	8	1-1	1-1	0-0	0-2-2	0	3	2	1	0	1
UNLV	16	2-3	1-2	2-2	0-4-4	0	7	0	1	0	1
at San Jose State	13	0-1	0-0	0-0	0-3-3	2	0	0	0	0	0
at New Mexico	19	5-9	3-4	0-1	0-3-3	4	13	0	0	2	0
NEVADA	20	2-7	1-4	2-2	1-2-3	1	7	0	3	1	2
at Boise State	11	0-4	0-3	4-4	0-1-1	2	4	0	2	1	0
WYOMING	11	1-2	0-1	1-1	0-1-1	0	3	2	0	1	0
at Colorado State	23	4-6	1-2	0-0	0-2-2	2	9	2	0	1	1
UTAH STATE	14	0-1	0-0	0-0	1-3-4	1	0	0	1	0	1
at Air Force	14	1-5	1-5	0-0	1-0-1	1	3	0	0	1	0
at Nevada	15	0-2	0-2	0-0	0-2-2	2	0	0	0	1	0
COLORADO STATE	10	1-2	1-2	2-2	0-1-1	0	5	0	1	1	0
NEW MEXICO	17	1-2	1-1	0-0	0-2-2	1	3	6	3	1	4
at Utah State	20	4-7	1-3	1-2	1-2-3	2	10	2	1	2	0
at Fresno State	12	1-3	1-2	0-0	0-3-3	0	3	0	1	0	1
SAN JOSE STATE											
at UNLV											
BOISE STATE											

2023-	24 Season		Career	
Category	Games	SDSU W/L	Games	SDSU W/L
Double-Figure Scoring	2	0-2	2	0-2
15-Point Games	0	0-0	0	0-0
Led SDSU in Scoring	0	0-0	0	0-0
Led SDSU in Rebounding	0	0-0	0	0-0
Led SDSU in Assists	2	2-0	2	2-0
Multiple Three-Pointers	2	1-1	3	2-1
One Turnover or Less	21	16-5	24	19-5

Consecutive Games	Current	Long
Consecutive Games Played	20	20*
Without Fouling Out	29	29*
Scoring A Point	4	12
At Least One Three-Pointer	4	4*
One Turnover or Less	2	13
* - Denotes an active streak		

Points Season

Rebounds

1 at Fresno State (2/24/24) Season 1 at Air Force (2/6/24) 1 vs. Saint Katherine (12/19/23)

<u>Assists</u> Season

Field Goals Season

Field Goals Attempted Season 2 vs. Saint Katherine (12/19/23)

Three-Point Field Goals Season

Three-Point FG Attempted Season 3 vs. Saint Katherine (12/19/23)

Free Throws Season

Free Throws Attempted Season

Steals

Season

Blocked Shots Season

Minutes Played Season 8:59 vs. Saint Katherine (12/19/23)



24 • RYAN SCHWARZ

GUARD • 6-1 • 175 • JUNIOR - HS ORINDA, CALIF. (MIRAMONTE HIGH)

SDSU Record: 5-0 (1.000) MW Record: 3-0 (1.000)

Quick Hits

A non-scholarship player who has been a member of the program since the start of the 2021-22 season as a student manager.

As a Junior (2023-24 Season)

- Made his college debut in two minutes of action vs. Cal State Fullerton (11/6). ٠ •
 - Grabbed his first career rebound in nine minutes against Saint Katherine (12/19).
 - Played for two minutes vs. Fresno State (1/3).
 - Grabbed a rebound in a minute of action at Air Force (2/6).
 - Recorded a rebound in two minutes at Fresno State (2/24)

High School

.

•

•

- A 2021 graduate of Miramonte High School in Orinda, Calif.
- A three-year letterwinner who, as a senior, earned first-team All-Diablo Athletic League (DAL) • honors and was named the team's most inspirational player.
- In his junior season, he garnered the squads most improved player award and second-team All-DAL • designation.
- In each of his four years at Miramonte High, he participated in Boys Team Charity, a volunteer service organization dedicated to developing an altruistic spirit in young men through active participation in philanthropic projects in their communities.
- Chose San Diego State over UC Santa Cruz and Cal Lutheran among others.

2023-24 GAME-BY-GAME STATISTICS

Opponent	GS	MP	FG	3FG	FT	O-D-R	PF	TP	A	TO	s	В
CAL STATE FULLERTON		2	0-0	0-0	0-0	0-0-0	0	0	0	0	0	0
at Brigham Young		DNP										_
LONG BEACH STATE		INJ										
vs. Saint Mary's		INJ										
vs. Washington		INJ										
vs. California		INJ										_
POINT LOMA NAZARENE		INJ										
at UC San Diego		INJ										_
at Grand Canyon		DNP										
UC IRVINE		DNP										
SAINT KATHERINE		9	0-3	0-2	0-0	0-1-1	0	0	0	3	0	0
STANFORD		DNP										
<u>at Gonzaga</u>		DNP										
FRESNO STATE		2	0-0	0-0	0-0	0-0-0	0	0	0	0	0	0
UNLV		DNP										
at San Jose State		DNP										
at New Mexico		DNP										
NEVADA		DNP										
at Boise State		DNP										
WYOMING		DNP										
at Colorado State		DNP										
UTAH STATE		DNP										
at Air Force		1	0-1	0-1	0-0	0-1-1	0	0	0	0	0	0
<u>at Nevada</u>		DNT										
COLORADO STATE		DNP										
NEW MEXICO		DNP										
<u>at Utah State</u>		DNP										
at Fresno State		2	0-1	0-1	0-0	0-1-1	0	0	0	0	0	0
SAN JOSE STATE												
<u>at UNLV</u>												
BOISE STATE												

2023-	24 Season		Career	
Category	Games	SDSU W/L	Games	SDSU W/L
Double-Figure Scoring	0	0-0	0	0-0
15-Point Games	0	0-0	0	0-0
Led SDSU in Scoring	0	0-0	0	0-0
Led SDSU in Rebounding	0	0-0	0	0-0
Led SDSU in Assists	0	0-0	0	0-0
Multiple Three-Pointers	0	0-0	0	0-0
One Turnover or Less	4	4-0	4	4-0

Consecutive Games	Current	Long
Consecutive Games Played	1	1*
Without Fouling Out	5	5*
Scoring A Point	-	
At Least One Three-Pointer	-	
One Turnover or Less	3	3*
* - Denotes an artive streak		

SCH\	VARZ	CAREER S	TATISTICS	5															
Year	G-GS	MinAvg.	FG-FGA	Pct.	3P-3PA	Pct.	FT-FTA	Pct.	OR	DR	Reb	Avg.	PF-D	AT	TO	BS	ST	Pts	Avg.
23-24	5-0	16-3.2	0-5	.000	0-4	.000	0-0	.000	0	3	3	0.6	0-0	0	3	0	0	0	0.0

SEASON HIGHS

-						
D	-	н		2	r.	s
		ı	п	ı	Г	L

FOINTS	
Season	16 vs. Washington (11/19/23)
Career	16 vs. Washington (11/19/23)

Rebounds

Season	8 vs. Washington (11/19/23)
Career	8 vs. Washington (11/9/23)
	8 vs. Occidental (12/2/22)

<u>Assist</u>

Season	3 vs. Saint Katherine (12/19/23)
Career	3 vs. Saint Katherine (12/19/23)
	3 vs. Kennesaw State (12/12/22)
	3 vs. Occidental (12/2/22)

Field Goals

 Season
 5 at UC San Diego (12/1/23)

 Career
 5 at UC San Diego (12/1/23)

Field Goals Attempted

Season	9 vs. Wyoming (1/23/24)	
Career	9 vs. Wyoming (1/23/24)	

Three-Point Field Goals

 Season
 3 vs. Wyoming (1/23/24)

 3 at UC San Diego (12/1/23)
 3 vs. Washington (11/19/23)

 Career
 3 vs. Wyoming (1/23/24)

 3 at UC San Diego (12/1/23)
 3 vs. Wyoming (1/23/24)

Three-Point FG Attempted

Season	8 vs. Wyoming (1/23/24)
Career	8 vs. Wyoming (1/23/24)

Free Throws

Season	6 vs. Long Beach State (11/14/23)
Career	6 vs. Long Beach State (11/14/23)

Free Throws Attempted

Season	6 vs. Washington (11/19/23)
	6 vs. Long Beach State (11/14/23)
Career	6 vs. Washington (11/19/23)
	6 vs. Long Beach State (11/14/23)

<u>Steals</u>

Season 4 at Brigham Young (11/10/23) Career 4 at Brigham Young (11/10/23)

Blocked Shots

 Season
 4 vs. Saint Mary's (11/17/23)

 Career
 4 vs. Saint Mary's (11/17/23)

Minutes Played

 Season
 35:23 vs. Washington (11/19/23)

 Career
 35:23 vs. Washington (11/19/23)



25 • ELIJAH SAUNDERS

FORWARD • 6-8 • 225 • SOPHOMORE - SQ Phoenix, Ariz. (Sunnyslope High)

SDSU Record: 34-10 (.773) MW Record: 16-6 (.727)

Quick Hits • A four-star prospect by 247Sports.com who was ranked No. 115 at his position nationally and No. 23 at power forward and No. 8 in Arizona at the time of his signing.

As a Sophomore (2023-24 Season)

- First career start vs. Cal State Fullerton (11/6) & established a then career-high w/ 9 points.
- Played a CH 25 minutes at Brigham Young (11/10) while dishing out a season-best two dimes.
 Versus Long Beach State (11/14) reached double figures for the first time w/ 11 points while
 - setting a career high going 6-of-6 from the line.
- Recorded a career high four blocks vs. Saint Mary's (11/17).
- Dropped a career high 16 points against Washington (11/19). Set career-highs in made baskets (5) and made 3-pointers (3) at UC San Diego (12/1).
- Set career-highs in made baskets (5) and made 3-pointers (3
 Matched a season-high with two assists vs. UC Irvine (12/9).
- Tied a career-high with three assists against Saint Katherine (12/19).
- Finished second on the team with five rebounds vs. Stanford (12/21).
- Grabbed five rebounds for the second straight game at Gonzaga (12/29).
- Scored seven points for the first time in his last four games against Fresno State (1/3).
- Led the team with two steals at San Jose State (1/9).
- Matched a career-high with three 3-pointers vs. Wyoming (1/23).
- Went on an individual 8-2 run to help pull away against New Mexico (2/16).

As a Freshman (2022-23)

- Made his collegiate debut vs. Cal State Fullerton (11/7) playing nine minutes.
- Scored his first collegiate points vs. Occidental (12/2), also hauled in a game-best eight rebounds and recorded three assists.
- In hitting his first two 3-ptrs of the year, set a season-best w/ 6 points vs. Kennesaw State (12/12).

<u>High School</u>

- A 2022 graduate of Sunnyslope High School in Phoenix, Arizona.
- As a senior, averaged 22.3 points, 8.4 rebounds, and 2.4 assists per game according to MaxPreps and had 11 double doubles.
- Physically is ready to play immediately and can score from all three levels.
- In three seasons at Sunnyslope, according to MaxPreps, his teams went 69-10, including 23-3 in league play & never finished worse than second place and won the 2021 6A state championship and 2021-22 6A Southwest title finishing ranked No. 6 in the state.
- The Arizona Republic honored him with inclusion on its All-Arizona team following both his junior and senior campaigns.
- Chose San Diego State over the likes of Miami, Notre Dame, South Carolina, St. John's and Virginia, and multiple teams in the Mountain West.

Trending

- In home games this season, he is averaging 6.5 points, 3.5 rebounds and 1.1 assists per game while shooting 100% from the free throw line (10-of-10).
- In Mountain West games this season, he is averaging 5.4 points, 3.2 rebounds and 0.8 assists per game.
- Collected five of his eight career blocks in two games (vs. Saint Mary's & Washington), including a career-high 4 vs. Saint Mary's (11/17).
- In 21 starts this season, is averaging 6.0 points, 4.3 rebounds while shooting 40.4 percent (46-of-114) vs. 0.9 points, 1.1 rebounds while shooting 27.8 percent (5-of-18) in 16 games last season.
- 29 consecutive appearances, from vs. Connecticut-to-at Fresno State, is the longest such streak of his career.
- In a small sample size, when he grabs at least four rebounds, the team is 14-4.
- In road games this season, he is averaging 5.1 points, 3.8 rebounds and 0.8 assists per game.

SAUNDERS CAREER STATISTICS

JAUI																			
Year	G-GS	MinAvg.	FG-FGA	Pct.	3P-3PA	Pct.	FT-FTA	Pct.	OR	DR	Reb	Avg.	PF-D	AT	TO	BS	ST	Pts	Avg.
22-23	16-0	92-6.1	5-18	.278	2-11	.182	2-6	.333	5	12	17	1.1	3-0	8	8	1	1	14	0.9
<u>23-24</u>	28-21	559-20.0	62-148	.419	26-84	.310	23-24	.958	33	76	109	3.9	57-0	27	25	7	15	173	6.2
TOTAL	44-21	648-14.7	67-166	.404	28-95	.295	25-30	.833	38	88	126	2.9	60-0	35	33	8	16	187	4.3

2023-24 GAME-BY-GAME STATISTICS

			// unit		-							
Opponent	GS	MP	FG	3FG	FT	O-D-R	PF	TP	A	TO	S	B
CAL STATE FULLERTON	*	18	4-8	1-4	0-0	1-4-5	3	9	1	2	2	0
at Brigham Young	*	25	3-7	0-2	0-0	1-3-4	4	6	2	1	4	0
LONG BEACH STATE	*	25	2-7	1-4	6-6	2-4-6	3	11	0	1	0	0
<u>vs. Saint Mary's</u>	*	24	2-3	0-1	0-0	2-3-5	3	4	0	2	0	4
vs. Washington	*	35	4-8	3-3	5-6	3-5-8	2	16	1	1	1	1
vs. California	*	30	2-6	1-3	2-2	1-4-5	4	7	2	0	0	0
POINT LOMA NAZARENE	*	22	2-6	0-2	0-0	2-2-4	0	4	2	0	0	0
at UC San Diego	*	31	5-6	3-4	0-0	2-3-5	1	13	1	2	0	0
at Grand Canyon	*	23	2-7	1-3	0-0	1-1-2	3	5	0	0	0	0
UC IRVINE	*	20	3-6	1-3	0-0	1-3-4	3	7	2	2	0	0
SAINT KATHERINE	*	13	1-3	0-1	2-2	1-2-3	0	4	3	0	1	0
STANFORD	*	20	1-4	0-3	0-0	0-5-5	2	2	0	0	0	0
at Gonzaga	*	15	2-5	0-3	0-0	0-5-5	3	4	1	1	1	0
FRESNO STATE	*	21	3-7	1-4	0-0	1-3-4	2	7	1	1	1	0
UNLV	*	20	1-2	1-2	2-2	1-1-2	1	5	2	2	0	1
at San Jose State	*	13	1-5	0-3	0-0	0-5-5	1	2	1	2	2	0
at New Mexico	*	23	2-4	1-2	0-0	1-3-4	1	5	2	0	0	0
NEVADA	*	22	1-5	0-2	0-0	2-0-2	2	2	0	0	0	0
at Boise State	*	18	1-3	1-3	0-0	0-4-4	1	3	0	0	1	0
WYOMING	*	22	3-9	3-8	0-0	3-2-5	0	9	2	0	1	0
at Colorado State	*	18	1-3	0-2	0-0	3-0-3	2	2	1	4	1	0
UTAH STATE		14	3-5	2-4	0-0	0-1-1	1	8	0	0	0	0
at Air Force		12	1-2	1-2	4-4	2-0-2	3	7	1	1	0	1
at Nevada		13	2-3	0-1	2-2	1-2-3	2	6	0	0	0	0
COLORADO STATE		12	2-5	1-3	0-0	1-1-2	3	5	1	0	0	0
NEW MEXICO		19	5-8	2-4	0-0	0-3-3	3	12	0	3	0	0
at Utah State		19	2-6	1-4	0-0	1-4-5	2	5	0	0	0	0
at Fresno State		13	1-5	1-4	0-0	0-3-3	2	3	1	0	0	0
SAN JOSE STATE												
at UNLV												
BOISE STATE												

2023-	24 Season		Career	
Category	Games	SDSU W/L	Games	SDSU W/L
Double-Figure Scoring	4	4-0	4	4-0
15-Point Games	1	1-0	1	1-0
Led SDSU in Scoring	0	0-0	0	0-0
Led SDSU in Rebounding	0	0-0	1	1-0
Led SDSU in Assists	2	2-0	2	2-0
Multiple Three-Pointers	5	5-0	6	6-0
One Turnover or Less	20	14-6	35	26-9

Consecutive Games	Current	Long
Consecutive Games Played	29	29*
Without Fouling Out	45	45*
Scoring A Point	28	28*
At Least One Three-Pointer	4	4*
One Turnover or Less	2	13
* 0 / / /		

SEASON HIGHS

Points Season

Rebounds 1 vs. Saint Katherine (12/19/23) Season

Assists Season

Field Goals Season

Field Goals Attempted 1 vs. Saint Katherine (12/19/23) Season

Three-Point Field Goals Season

Three-Point FG Attempted Season

Free Throws Season

Free Throws Attempted Season

Steals Season

Blocked Shots

Season

Minutes Played Season 4:52 vs. Saint Katherine (12/19/23)



32 • DESAI LOPEZ (DEH-sigh)

GUARD • 6-3 • 195 • JUNIOR - TR FREMONT, CALIF. (SAINT FRANCIS HIGH/COLLEGE OF SAN MATEO)

SDSU Record: 3-0 (1.000) MW Record: 0-0

Quick Hits

• A non-scholarship player who is in his first year as an Aztec.

As a Junior (2023-24 Season)

- Made his college debut in two minutes of action vs. Point Loma Nazarene (11/27).
- Grabbed his first collegiate rebound in five minutes against Saint Katherine (12/19).
- Saw one minute of action against Colorado State (2/13).

College of San Mateo (2021-22 season) • A starter in 19 of 26 appearances.

- Averaged 6.5 points, 4.4 rebounds, 2.0 assists and 0.8 steals per game for a team that posted a 20-9 record.

High School

- A 2019 graduate of Saint Francis High School in Mountain View, Calif.
- A two-year letterwinner.

2023-24 GAME-BY-GAME STATISTICS

Opponent	GS	MP	FG	3FG	FT	O-D-R	PF	TP	A	T0	S	B
CAL STATE FULLERTON		DNP										
at Brigham Young		DNT										
LONG BEACH STATE		DNP										
<u>vs. Saint Mary's</u>		DNT										
<u>vs. Washington</u>		DNT										
<u>vs. California</u>		DNT										
POINT LOMA NAZARENE		2	0-0	0-0	0-0	0-0-0	0	0	0	0	0	0
at UC San Diego		DND										
at Grand Canyon		DNT										
UC IRVINE		DNP										
SAINT KATHERINE		5	0-1	0-0	0-0	0-1-1	0	0	0	1	0	0
STANFORD		DNP										
at Gonzaga		DNT										
FRESNO STATE		DND										
UNLV		DND										
at San Jose State		DNT										
at New Mexico		DNT										
NEVADA		DNP										
at Boise State		DNP										
WYOMING		DNP										
at Colorado State		DNT										
UTAH STATE		DNP										
at Air Force		DNT										
at Nevada		DNT										
COLORADO STATE		1	0-0	0-0	0-0	0-0-0	0	0	0	0	0	0
NEW MEXICO		DNP										
at Utah State		DNT										
at Fresno State		DNT										
SAN JOSE STATE												
at UNLV												
BOISE STATE			_					_				

MISCELLANEOUS STATS/SAN DIEGO STATE RECORD

2023-	24 Season		Career	
Category	Games	SDSU W/L	Games	SDSU W/L
Double-Figure Scoring	0	0-0	0	0-0
15-Point Games	0	0-0	0	0-0
Led SDSU in Scoring	0	0-0	0	0-0
Led SDSU in Rebounding	0	0-0	0	0-0
Led SDSU in Assists	0	0-0	0	0-0
Multiple Three-Pointers	0	0-0	0	0-0
One Turnover or Less	3	3-0	3	3-0

Consecutive Games	Current	Long
Consecutive Games Played	-	ī
Without Fouling Out	3	3*
Scoring A Point	-	
At Least One Three-Pointer	-	
One Turnover or Less	3	3*
* - Denotes an active streak		

PF-D

0-0

AT

0

TO

1

BS

0

ST

0

Pts

0

Avg.

0.0

LOPEZ CAREER STATISTICS Year G-GS Min.-Avg. FG-FGA Pct. 3P-3PA Pct. FT-FTA Pct. OR DR Reb Avg. 0.3 23-24 3-0 8-2.7 0-1 .000 0-0 .000 0-0 .000 0 1 1

Point:

6 at Air Force (2/6/24) Season

Rebounds 9 vs. Saint Katherine (12/19/23) Season

Assists

2 vs. Long Beach State (11/14/23) Season

Field Goals 3 at Air Force (2/6/24) Season

Field Goals Attempted 4 vs. Saint Katherine (12/19/23) Season

4 vs. Long Beach State (11/14/23)

Three-Point Field Goals Season

Three-Point FG Attempted

1 vs. Fresno State (1/3/24) Season 1 at UC San Diego (12/1/23) 1 vs. Long Beach State (11/14/23)

Free Throws

1 at Nevada (2/9/24) Season 1 vs. Utah State (2/3/24) 1 at Boise State (1/20/24) 1 vs. Fresno State (1/3/24) 1 vs. Cal State Fullerton (11/6/23)

Free Throws Attempted A vc Iltah State (2/2/24)

oouson	
<u>Steals</u>	

Season 3 vs. Long Beach State	(11/14/23)
-------------------------------	------------

Blocked Shots

Season 3 vs. UC Irvine (12/9/23)

Minutes Played 16:44 vs. Colorado State (1/30/24) Season



0 • MILES HEIDE (HIGH-dee)

FORWARD • 6-10 • 224 • FRESHMAN - HS NORTH BEND, WASH. (MOUNT SI HIGH)

SDSU Record: 21-7 (.750) MW Record: 10-5 (.667)

Quick Hits Last name pronounced HIGH-dee

 A three-star prospect by 247Sports.com who was ranked No. 218 nationally and No. 32 at power forward and No. 3 in Washington.

As a Freshman (2023-24 Season)

- Made his college debut vs. Cal State Fullerton (11/6) w/ three points and five boards.
- Notched his first career assists (2) and set season-high with 3 steals vs. Long Beach State (11/14). .
- Set a season-high four points while getting his first college block vs. Saint Mary's (11/17). •
- Made his only attempt in a win over California (11/25).
- Put together his first career multi-block game against Point Loma Nazarene (11/27). •
 - Made multiple shots for the third time in his career at UC San Diego (12/1).
- Made his first career start and set a career-high with three blocks vs. UC Irvine (12/9). .
- Grabbed a career-high nine rebounds against Saint Katherine (12/19). •
- Led San Diego State with seven rebounds vs. Stanford (12/21).
- Set a career-high with five points against Fresno State (1/3). .
- Matched a career-high with five points at Boise State (1/20). •
- Blocked a shot in consecutive games for the first time in his career at Boise State (1/20), vs. Wyoming (1/23), and at Colorado State (1/30).
- Scored a career-high six points on 3-of-3 shooting at Air Force (2/6).
- Blocked two shots to go with five rebounds at Fresno State (2/24).

High School

•

•

- A 2023 graduate of Mount Si High School in Snoqualmie, Washington.
 - As a senior, averaged 17.4 points (shooting 68.7 percent), 13.4 rebounds, 2.7 assists and 2.0 blocks per game according to MaxPreps and had 26 double doubles in 29 games.
- Named the 2022-23 4A KingCo Player of the Year.
- In three seasons at Mount Si (not including 2020-21 due to the COVID-19 pandemic), according to MaxPreps, his teams went 76-9, including 44-1 in league play & won three 4A KingCo championships and won the 2020 4A state championship and was the state runner-up in 2022 and finished fourth in 2023.
- Chose San Diego State over offers from Brigham Young, Iowa, Washington State, and multiple . teams in the Mountain West among others.

Trending

- In home games this season, he is averaging 1.6 points and 3.2 rebounds.
- In Mountain West games this season, he is averaging 2.0 points on 72.2% shooting (13-of-18) and 1.9 rebounds per game.
- Has scored in 19 of his first 28 games as an Aztec.
- In his last 25 games is shooting 65.8 percent (25-of-38) from the field, scoring 2.2 points & grabbing 2.4 boards.
- Has shot 100% from the field in 11 of the 19 games that he has scored in.
- In road games this season, he is averaging 2.5 points on 73.7% shooting (14-of-19) and 1.6 • rebounds per game.

2023-24 GAME-BY-GAME STATISTICS

GS	MP	FG	3FG	FT	O-D-R	PF	TP	A	TO	S	B
	9	1-1	0-0	1-2	3-2-5	1	3	0	2	0	0
	8	0-0	0-0	0-0	0-1-1	2	0	0	1	1	0
	11	1-4	0-1	0-1	2-0-2	1	2	2	1	3	0
	16	2-2	0-0	0-1	2-2-4	2	4	0	0	0	1
	6	1-3	0-0	0-0	2-0-2	1		0	0	0	0
		1-1	0-0	0-0	0-0-0	0		0		0	0
	9	2-2	0-0	0-0	0-1-1	2	4	0	1	0	2
		2-3	0-1	0-0	0-1-1	0		1	0	0	0
		1-1	0-0	0-0	1-0-1	0	2	0	0	0	0
*		0-1	0-0	0-0	1-2-3	4	0	0	2	0	3
	12	2-4	0-0	0-0	5-4-9	0	4	0	0	0	0
	17	0-2	0-0	0-0	4-3-7	1	0	0	0	0	1
	7	1-1	0-0	0-0	1-1-2	1	2	0	1	0	0
	13	2-3	0-1	1-1	2-2-4	2	5	0	0	0	0
	5	0-0	0-0	0-0	1-1-2	2	0	0	0	1	1
	4	1-1	0-0	0-0	1-0-1	1	2	0	1	0	0
	4	1-1	0-0	0-2	1-1-2	1	2	0	0	0	0
	6	0-0	0-0	0-0	0-0-0	1	0	0	0	0	0
	7	2-3	0-0	1-2	0-0-0	1	5	0	0	0	1
	5	0-0	0-0	0-0	0-1-1	4	0	0	0	0	1
	17	0-0	0-0	0-0	0-1-1	3	0	0	1	0	1
	5	0-0	0-0	1-4	2-2-4	0	1	0	0	0	0
	12	3-3	0-0	0-0	0-0-0	1	6	0	0	0	0
	12	2-2	0-0	1-2	2-0-2	3	5	0	2	0	0
	10	0-0	0-0	0-0	1-0-1	2	0	0	1	0	0
	5	1-1	0-0	0-0	1-2-3	0	2	0	0	1	2
	11	1-2	0-0	0-0	1-2-3	1	2	0	1	0	0
	12	0-2	0-0	0-0	2-3-5	1	0	0	0	0	2
	*	9 8 111 6 6 9 9 13 13 12 17 7 7 7 7 13 13 5 4 4 4 6 6 7 7 7 7 7 7 7 7 13 13 12 12 12 17 7 7 7 7 13 5 5 17 11 12 12 11 11 16 6 9 9 9 13 13 11 12 12 12 12 17 7 7 7 8 13 12 12 12 12 17 7 7 8 13 13 12 12 17 7 7 7 8 13 13 12 12 17 7 7 7 8 13 13 12 12 17 7 7 8 13 13 12 12 17 7 7 7 8 13 13 12 12 17 7 7 7 7 8 13 13 12 12 17 7 7 7 7 7 7 7 7 7 7 7 7 7 7 7	9 1-1 8 0-0 11 1.4 16 2.2 6 1.3 6 1.1 9 2.2 13 2.3 7 1-1 12 2.4 17 0.2 7 1.1 13 2.3 5 0-0 4 1.1 6 0.0 7 5 0-0 7 17 0.0 5 0-0 17 0.0 5 0-0 17 0.0 5 0-0 17 0.0 5 0.0 12 2.3 12 2.2 10 0.0 5 1.1 11 1.2	9 1-1 0-0 8 0-0 0-0 11 14 0-1 16 2.2 0-0 6 1-3 0-0 6 1-3 0-0 9 2.2 0-0 13 2.3 0-1 7 1-1 0-0 12 2.4 0-0 17 0-2 0-0 7 1-3 0-1 13 2.3 0-1 7 0-2 0-0 7 1-1 0-0 13 2.3 0-1 5 0-0 0-0 4 1-1 0-0 6 0-0 0-7 7 0-3 0-0 5 0-0 0-0 7 0-3 0-0 17 0-0 0-0 5 0-0 0-0 17 0-0 0-0 5	GS MP FG 3FG FT 9 1-1 0.0 1.2 8 0.0 0.0 0.1 11 1.4 0.1 0.1 16 1.2 2.0 0.1 16 1.3 0.0 0.0 6 1.3 0.0 0.0 6 1.1 0.0 0.0 7 2.2 0.0 0.0 13 2.3 0.1 0.0 7 1.1 0.0 0.0 12 2.4 0.0 0.0 7 1.1 0.0 0.0 13 2.3 0.1 1.1 5 0.0 0.0 0.0 17 0.2 0.0 0.0 13 2.3 0.0 1.2 5 0.0 0.0 0.0 17 0.0 0.0 0.0 17 0.0 0.0 0.0 <	GS MP FG 3FG FT 0-D-R 9 1-1 0-0 1-2 3-2.5 8 0-0 0-0 0-0 0-1 1-2 16 1-4 0-1 0-1 2.0-2 16 1-2 0-0 0-1 2.2-2 16 1-3 0-0 0-0 2.0-2 6 1-1 0-0 0-0 0-1 2.24 6 1-3 0-0 0-0 0-1-1 1 3 2.3 0-1 0-0 0-0 1-1 13 2-3 0-1 0-0 0-0 1-1 1-1 0-0 0-0 1-1 7 1-1 0-0 0-0 1-1 2.24 0-0 0-0 1-1 17 0-2 0-0 0-0 1-1 2.4 1-1 0-0 0-1-1 1-1 2.24 17 0-1 0-0 0-0 1-1 2.4 1-1	$ \begin{array}{c c c c c c c c c c c c c c c c c c c $	$ \begin{array}{c c c c c c c c c c c c c c c c c c c $	$\begin{array}{c ccccccccccccccccccccccccccccccccccc$	$ \begin{array}{c c c c c c c c c c c c c c c c c c c $	

MISCELLANEOUS STATS/SAN DIEGO STATE RECORD

2023-	24 Season		Career	
Category	Games	SDSU W/L	Games	SDSU W/L
Double-Figure Scoring	0	0-0	0	0-0
15-Point Games	0	0-0	0	0-0
Led SDSU in Scoring	0	0-0	0	0-0
Led SDSU in Rebounding	2	2-0	2	2-0
Led SDSU in Assists	0	0-0	0	0-0
Multiple Three-Pointers	0	0-0	0	0-0
One Turnover or Less	24	19-5	24	19-5

Consecutive Games	Current	Long
Consecutive Games Played	27	27*
Without Fouling Out	27	27*
Scoring A Point	-	7
At Least One Three-Pointer	-	
One Turnover or Less	4	12
* Donatas an astiva straak		

HEIDE CAREER STATISTICS

Year	G-GS	MinAvg.	FG-FGA	Pct.	3P-3PA	Pct.	FT-FTA	Pct.
		261-9.3						



OR

35

DR

32

ST 6

BS

15

TO

14

AT

3

Pts	Avg.

59

Points Season

Rebounds Season

Assists Season

Field Goals Season

Field Goals Attempted Season

Three-Point Field Goals Season

Three-Point FG Attempted Season

Free Throws Season

Free Throws Attempted Season

<u>Steals</u> Season

Blocked Shots Season

Minutes Played Season



42 • RYAN RAAD (rad)

GUARD • 6-5 • 190 • FRESHMAN - HS LOS ANGELES, CALIF. (CRESCENTA VALLEY HIGH)

SDSU Record: 0-0 MW Record: 0-0

Quick Hits • A non-scholarship player who is in his first year as an Aztec.

<u>High School</u>

- A 2023 graduate of Crescenta Valley High School in La Crescenta, Calif.
- A four-year letterwinner and during his career, the Falcons posted a 71-17 overall record and went 35-6 in Pacific League play.

		-			-							
Opponent	GS	MP	FG	3FG	FT	O-D-R	PF	TP	Α	TO	S	B
CAL STATE FULLERTON		DNP										
at Brigham Young		DNT										
LONG BEACH STATE		DNP										
vs. Saint Mary's		DNT										
vs. Washington		DNT										
<u>vs. California</u>		DNT										
POINT LOMA NAZARENE		DNP										
<u>at UC San Diego</u>		DND										
at Grand Canyon		DNT										
UC IRVINE		DNP										
SAINT KATHERINE		DNP										
STANFORD		DNP										
<u>at Gonzaga</u>		DNT										
FRESNO STATE		DNP										
UNLV		DNP										
at San Jose State		DNT										
at New Mexico		DNT										
NEVADA		DND										
at Boise State		DNT										
WYOMING		DNP										
at Colorado State		DNT										
UTAH STATE		DND										
at Air Force		DNT										
at Nevada		DNT										
COLORADO STATE		DND										
NEW MEXICO		DND										
<u>at Utah State</u>		DNT										
at Fresno State		DNT										
SAN JOSE STATE												
at UNLV												
BOISE STATE												

2023-24 GAME-BY-GAME STATISTICS

MISCELLANEOUS STATS/SAN DIEGO STATE RECORD

2023-2	24 Season		Career	
Category	Games	SDSU W/L	Games	SDSU W/L
Double-Figure Scoring	0	0-0	0	0-0
15-Point Games	0	0-0	0	0-0
Led SDSU in Scoring	0	0-0	0	0-0
Led SDSU in Rebounding	0	0-0	0	0-0
Led SDSU in Assists	0	0-0	0	0-0
Multiple Three-Pointers	0	0-0	0	0-0
One Turnover or Less	0	0-0	0	0-0

Consecutive Games Current Long

Consecutive Games Played Without Fouling Out Scoring A Point At Least One Three-Pointer One Turnover or Less

* - Denotes an active streak

RAAD CAREER STATISTICS

Year	G-GS	MinAvg.	FG-FGA	Pct.	3P-3PA	Pct.	FT-FTA	Pct.	OR	DR	Reb	Avg.	PF-D	AT	TO	BS	ST	Pts	Avg.
23-24																			

23-24





GAME 1 No. 17 San Diego State 83 Cal State Fullerton 57

Nov. 6, 2023 | San Diego, Calif. Viejas Arena | Att: 12,414

SAN DIEGO – Jaedon LeDee scored six of his career-high 27 points in the first three minutes of the second half and No. 17 San Diego State broke open a close game to beat Cal State Fullerton 83-57 in their season opener Monday night.

LeDee also pulled down 10 rebounds for SDSU, runner-up for last season's national title. Before the game, the school unveiled banners for being an NCAA finalist and for winning the Mountain West regular-season and tournament crowns. The Aztecs reached their first Final Four, beat Florida Atlantic 72-71 on Lamont Butler's buzzer-beater and then lost to UConn 76-59 in the championship game.

"It's great. I'm going to look at it every day and then go to work," coach Brian Dutcher said. "Step onto Steve Fisher Court and look at a Final Four banner. A lot of good stuff's happened here. And the crowd tonight, come on. The energy in the building was incredible. We feed off that. It's a fun place to play and a fun place to come watch a game. It was exciting."

Micah Parrish had five 3-pointers and scored 17 for SDSU, while newcomer Reese Waters added 15.

The Aztecs went on a 15-4 run after the Titans closed to 39-38 on Grayson Carper's 3 early in the second half. The spurt started when LeDee scored six straight points, including a coast-to-coast dunk and a 3-point play. Elijah Saunders had a steal and dunk, Parrish hit a 3 and Butler sank a jumper to make it 54-42.

The Aztecs say it's time to move on from last year's thrilling run through March Madness.

Dominic Brewton scored 13 for the Titans. Max Jones had 11 points and Donovan Oday added 10.

San Diego State lost five key players from last season's team, including leading scorer Matt Bradley and leading rebounder Nathan Mensah. Aztecs guard Darrion Trammell, the leading returning scorer, has been sidelined with a shoulder injury since early October.

SDSU is at former league rival BYU on Friday night, where the Aztecs are 4-30 overall but have split the last two games there.

Cal State F	ulle	rton FG	3FG	FT	R	F	TP	A	TO	S	В	MP
Lee	*	4-4	0-0	1-1	4	2	9	0	1	0	0	12
Square	*	0-0	0-0	2-2	3	4	2	0	0	0	0	11
Jones	*	4-18	3-9	0-0	8	3	11	1	6	1	0	30
Brewton	*	4-15	1-5	4-6	2	1	13	6	2	4	0	34
Carper	*	2-5	1-4	0-0	9	2	5	0	1	0	1	23
Kabamba		1-3	0-0	1-3	4	3	3	1	2	0	0	24
Oday		3-9	0-2	4-6	2	2	10	0	3	2	0	21
De Luna		1-1	0-0	0-0	2	1	2	0	1	0	1	14
Cooper		1-3	0-1	0-0	4	4	2	0	1	0	0	15
Robinson		0-3	0-3	0-0	0	0	0	1	1	0	0	13
Shipp		0-0	0-0	0-0	1	0	0	0	0	0	0	2
Williams		0-0	0-0	0-0	0	0	0	0	0	0	0	2
TEAM					3				0			
Totals		20-61	5-24	12-18	42	22	57	9	18	7	2	200
San Dieaa	Sto	ite FG	3FG	FT	R	F	TP	A	TO	s	В	MP
<u>San Diega</u> Parrish	Stc	<u>ite FG</u> 6-8	3FG 5-6	FT 0-2	R 6	F	TP 17	A 3	TO	S 4	B 0	
												21
Parrish	*	6-8	5-6	0-2	6	4	17	3	1	4	0	21 34
Parrish LeDee	*	6-8 8-12	5-6 1-3	0-2 10-15	6 10	4	17 27	3	1 2	4	0	21 34 18
Parrish LeDee Saunders	* * *	6-8 8-12 4-8	5-6 1-3 1-4	0-2 10-15 0-0	6 10 5	4	17 27 9	3	1 2 2	4 1 2	0 1 0	21 34 18 28
Parrish LeDee Saunders Butler Waters	* * *	6-8 8-12 4-8 3-9	5-6 1-3 1-4 0-3	0-2 10-15 0-0 2-2	6 10 5 4	4 1 3 4	17 27 9 8	3 1 1 7	1 2 2 2	4 1 2 1	0 1 0 1	21 34 18 28 34
Parrish LeDee Saunders Butler	* * *	6-8 8-12 4-8 3-9 5-13	5-6 1-3 1-4 0-3 2-5	0-2 10-15 0-0 2-2 3-3	6 10 5 4 3	4 1 3 4 0	17 27 9 8 15	3 1 1 7 3	1 2 2 2 1	4 1 2 1 2	0 1 0 1 0	21 34 18 28 34 19
Parrish LeDee Saunders Butler Waters Byrd	* * *	6-8 8-12 4-8 3-9 5-13 0-3	5-6 1-3 1-4 0-3 2-5 0-3	0-2 10-15 0-0 2-2 3-3 1-2	6 10 5 4 3 3	4 1 3 4 0 2	17 27 9 8 15 1	3 1 1 7 3 2	1 2 2 2 1 3	4 1 2 1 2 1	0 1 0 1 0 1	21 34 18 28 34 19 14
Parrish LeDee Saunders Butler Waters Byrd Davis	* * *	6-8 8-12 4-8 3-9 5-13 0-3 0-3	5-6 1-3 1-4 0-3 2-5 0-3 0-4	0-2 10-15 0-0 2-2 3-3 1-2 0-0	6 10 5 4 3 3 0	4 1 3 4 0 2 3	17 27 9 8 15 1 0	3 1 1 7 3 2 0	1 2 2 1 3 1	4 1 2 1 2 1 0	0 1 0 1 0 1 0	21 34 18 28 34 19 14 12
Parrish LeDee Saunders Butler Waters Byrd Davis Pal	* * *	6-8 8-12 4-8 3-9 5-13 0-3 0-3 0-4 1-3	5-6 1-3 1-4 0-3 2-5 0-3 0-4 0-2	0-2 10-15 0-0 2-2 3-3 1-2 0-0 1-1	6 10 5 4 3 3 0 1	4 1 3 4 0 2 3 1	17 27 9 8 15 1 0 3	3 1 1 7 3 2 0 1	1 2 2 1 3 1 0	4 1 2 1 2 1 0 0	0 1 0 1 0 1 0 1 0 2	21 34 18 28 34 19 14 12 9 7
Parrish LeDee Saunders Butler Waters Byrd Davis Pal Heide	* * *	6-8 8-12 4-8 3-9 5-13 0-3 0-3 0-4 1-3 1-1	5-6 1-3 1-4 0-3 2-5 0-3 0-4 0-2 0-0	0-2 10-15 0-0 2-2 3-3 1-2 0-0 1-1 1-2	6 10 5 4 3 3 0 1 5	4 1 3 4 0 2 3 1 1	17 27 9 8 15 1 0 3 3	3 1 7 3 2 0 1 0	1 2 2 1 3 1 0 2	4 1 2 1 2 1 0 0 0	0 1 0 1 0 1 0 2 0	21 34 18 28 34 19 14 12 9 7
Parrish LeDee Saunders Butler Waters Byrd Davis Pal Heide Johnson Jr.	* * *	6-8 8-12 4-8 3-9 5-13 0-3 0-3 0-4 1-3 1-1 0-0	5-6 1-3 1-4 0-3 2-5 0-3 0-4 0-2 0-0 0-0 0-0	0-2 10-15 0-0 2-2 3-3 1-2 0-0 1-1 1-2 0-0	6 10 5 4 3 3 0 1 5 2	4 1 3 4 0 2 3 1 1 1 2	17 27 9 8 15 1 0 3 3 0	3 1 7 3 2 0 1 0 0	1 2 2 1 3 1 0 2 0	4 1 2 1 2 1 0 0 0 0 1	0 1 0 1 0 1 0 2 0 0	21 34 18 28 34 19 14 12 9 7 7 2
Parrish LeDee Saunders Butler Waters Byrd Davis Pal Heide Johnson Jr. Schwarz	* * *	6-8 8-12 4-8 3-9 5-13 0-3 0-4 1-3 1-1 0-0 0-0	5-6 1-3 1-4 0-3 2-5 0-3 0-4 0-2 0-0 0-0 0-0 0-0 0-0	0-2 10-15 0-0 2-2 3-3 1-2 0-0 1-1 1-2 0-0 1-1 1-2 0-1 0-0	6 10 5 4 3 3 0 1 5 2 0	4 1 3 4 0 2 3 1 1 1 2 0	17 27 9 8 15 1 0 3 3 3 0 0	3 1 7 3 2 0 1 0 0 0 0 0	1 2 2 1 3 1 0 2 0 0 0	4 1 2 1 2 1 0 0 0 0 1 0	0 1 0 1 0 1 0 2 0 0 0 0	MP 21 34 18 28 34 19 14 12 9 7 7 2 2 2

Halftime: San Diego State 37, Cal State Fullerton 35. FG%: San Diego State 45.1, Cal State Fullerton 32.8. 3FG%: San Diego State 29.0, Cal State Fullerton 20.8. FT%: Cal State Fullerton 66.7, San Diego State 64.2. Officials: Bil Vinovich, Frank Harvey III, Janetta Graham. Technicals: Cooper, Cal State Fullerton.



<u>GAME 2</u> Brigham Young 74 No. 17 San Diego State 65

Nov. 10, 2023 | Provo, Utah Marriott Center | Att.: 15,689

PROVO, Utah – Dallin Hall scored 16 of his 18 points in the second half to lead BYU to a 74-65 victory over No. 17 San Diego State on Friday night.

Jaxson Robinson, Richie Saunders and Fousseyni Traore each finished with 12 points for the Cougars and Traore grabbed a teamhigh eight rebounds as BYU earned just its fifth victory over an AP Top 25 opponent in coach Mark Pope's tenure.

Hall and Trevin Knell combined for three 3-pointers to fuel a 9-0 run that gave BYU a 57-50 lead with 5:30 left.

Micah Parrish cut the deficit to two on back-to-back baskets, but the Aztecs were unable to draw closer. Hall made a pair of free throws and followed with a pair of baskets to help boost BYU's lead to 66-57 with 2:34 remaining.

Hall, who is working his way back from a knee injury, played for 25 minutes.

Jaedon LeDee led San Diego State with 21 points and seven rebounds and Reese Waters chipped in 15 points.

Keeping BYU off the glass proved to be a chore for the Aztecs. The Cougars outrebounded San Diego State 42-32.

The Cougars missed 13 of their first 17 shots as they struggled to create a consistent rhythm against a stifling Aztec defense.

Once Robinson got going, however, San Diego State struggled to cool off the Cougars.

BYU took its first lead midway through the half, going up 17-15 on Robinson's 3-pointer that capped a 7-0 run. Robinson then made back-to-back baskets to fuel a 10-0 run that put the Cougars up 29-20.

The Aztecs went 5 1/2 minutes without making a basket late in the first half. They missed seven straight shots and committed four turnovers in that stretch.

BYU outscored San Diego 42-9 in bench points. Hall, Robinson, and Saunders — three of the Cougars' top four scorers — did not start. Hall and Robinson combined for six of BYU's 10 3-pointers.

The Aztecs were thin on bench depth because of injuries to rotation players Miles Byrd and Demarshay Johnson, Jr.

San Diego State: Prolonged scoring droughts and a lack of depth put the Aztecs in a tough position. San Diego State has some work to do to reach a similar level it enjoyed a season ago when it reached the national championship game.

San Diego State: Hosts Long Beach State on Tuesday.

San Diego	State	FG	3FG	FT	R	F	TP	A	TO	S	В	MP
Parrish	*	2-4	1-3	0-1	6	5	5	1	4	1	0	27
LeDee	*	9-16	0-3	3-5	7	1	21	1	3	1	1	32
Saunders	*	3-7	0-2	0-0	4	4	6	2	1	4	0	25
Butler	*	3-11	2-4	1-2	0	1	9	3	1	0	0	32
Waters	*	5-11	1-3	4-4	4	3	15	2	2	2	2	36
Heide		0-0	0-0	0-0	1	2	0	0	1	1	0	8
Pal		1-3	0-1	0-1	2	2	2	1	0	1	0	15
Trammell		3-6	1-2	0-0	1	0	7	0	1	1	0	22
Davis		0-0	0-0	0-0	0	0	0	0	0	0	0	4
TEAM					7				0			
Totals	2	6-58	5-18	8-13	32	18	65	10	13	11	3	200
Brigham Y	ounq	FG	3FG	FT	R	F	TP	A	TO	S	В	MP
<u>Brigham Y</u> Waterman	'oung *	FG 0-3	3FG 0-1	FT 0-0	R 5	F 5	TP 0	A	TO	S 0	B 0	MP 18
Waterman	*	0-3	0-1	0-0	5	5	0	1	1	0	0	18
<u>Waterman</u> Traore	*	0-3 5-9	0-1 0-0	0-0 2-2	5 8	5	0 12	1 4	1 2	0	0	18 30
Waterman Traore Stewart	* * *	0-3 5-9 1-4	0-1 0-0 1-3	0-0 2-2 0-0	5 8 2	5 1 2	0 12 3	1 4 0	1 2 3	0 0 0	0 1 0	18 30 15
<u>Waterman</u> Traore Stewart Johnson	* * * *	0-3 5-9 1-4 4-11	0-1 0-0 1-3 2-5	0-0 2-2 0-0 0-2	5 8 2 7	5 1 2 2	0 12 3 10	1 4 0 2	1 2 3 2	0 0 0 0 0	0 1 0 0	18 30 15 33
Waterman Traore Stewart Johnson Knell Hall Khalifa	* * * *	0-3 5-9 1-4 4-11 2-7	0-1 0-0 1-3 2-5 1-4	0-0 2-2 0-0 0-2 2-3	5 8 2 7 4	5 1 2 2 2	0 12 3 10 7	1 4 0 2 1	1 2 3 2 0	0 0 0 0 0 2	0 1 0 0 0	18 30 15 33 30
Waterman Traore Stewart Johnson Knell Hall	* * * *	0-3 5-9 1-4 4-11 2-7 6-13	0-1 0-0 1-3 2-5 1-4 4-8	0-0 2-2 0-0 0-2 2-3 2-3	5 8 2 7 4 2	5 1 2 2 2 2 2	0 12 3 10 7 18	1 4 0 2 1 3	1 2 3 2 0 4	0 0 0 0 2 1	0 1 0 0 0 0	18 30 15 33 30 25
Waterman Traore Stewart Johnson Knell Hall Khalifa	* * * *	0-3 5-9 1-4 4-11 2-7 6-13 0-0	0-1 0-0 1-3 2-5 1-4 4-8 0-0	0-0 2-2 0-0 0-2 2-3 2-3 0-0	5 8 2 7 4 2 0	5 1 2 2 2 2 2 2 2 2	0 12 3 10 7 18 0	1 4 0 2 1 3 0	1 2 3 2 0 4 0	0 0 0 0 2 1 0	0 1 0 0 0 0 0	18 30 15 33 30 25 5
Waterman Traore Stewart Johnson Knell Hall Khalifa Robinson	* * * *	0-3 5-9 1-4 4-11 2-7 6-13 0-0 5-10	0-1 0-0 1-3 2-5 1-4 4-8 0-0 2-5	0-0 2-2 0-0 2-3 2-3 2-3 0-0 0-0	5 8 2 7 4 2 0 4 3 0	5 1 2 2 2 2 2 2 2 1	0 12 3 10 7 18 0 12	1 0 2 1 3 0 1	1 2 3 2 0 4 0 1	0 0 0 2 1 0 1	0 1 0 0 0 0 0 0 1	18 30 15 33 30 25 5 21
Waterman Traore Stewart Johnson Knell Hall Khalifa Robinson Saunders	* * * *	0-3 5-9 1-4 4-11 2-7 6-13 0-0 5-10 3-4	0-1 0-0 1-3 2-5 1-4 4-8 0-0 2-5 0-1	0-0 2-2 0-0 2-3 2-3 2-3 0-0 0-0 0-0 6-6	5 8 2 7 4 2 0 4 3	5 1 2 2 2 2 2 2 2 1	0 12 3 10 7 18 0 12 12	1 4 0 2 1 3 0 1 1	1 2 3 2 0 4 0 1 0	0 0 0 2 1 0 1 1	0 1 0 0 0 0 0 0 1 0	18 30 15 33 30 25 5 5 21 21 22

Halftime: Brigham Young 33, San Diego State 28. FG%: San Diego State 44.8, Brigham Young 42.6. 3FG%: Brigham Young 37.0, San Diego State 27.8. FT%: Brigham Young 75.0, San Diego State 61.5. Officials: Kipp Kissinger, Keith Kimble, Brooks Wells. Technicals: None.



GAME 3 San Diego State 88 Long Beach State 76

Nov. 14, 2023 | San Diego, Calif. Viejas Arena | Att.: 12,414

SAN DIEGO – Senior forward Jaedon LeDee matched his career-high with 27 points to lead the San Diego State Aztecs in an 88-76 win over Long Beach State on Tuesday evening at Steve Fisher Court at Viejas Arena.

LeDee also contributed 11 rebounds and three steals for the Aztecs who improve to 2-1 on the year. Reese Waters scored 15 points for the third time in as many games while shooting 5-of-10, including 3-of-6 from beyond the arc. Lamont Butler had 14 points and shot 5-for-10 (2-of- 6 from 3-point range) and 2-of 3-from the free throw line. Micah Parrish added 13 points also on 5-of-10 from the floor and Elijah Saunders set a career-best with 11 points and pulled down six rebounds. Each of the aforementioned five players started the game and the contest marked the first time all five SDSU starters reached double digits in the scoring column since Feb. 16, 2020, when the Aztecs won 72-55 at Boise State.

SDSU won its 36th straight game against a current Big West school. In addition, SDSU defeated Long Beach State for the 16th time in the last 17 meeting between these programs, regardless of location, and for the eighth straight time.

San Diego State got the first bucket of the contest, a LeDee layup just 16 second in, and never trailed in the game for the second time in three games this season. SDSU used a 10-0 run over 2:08 of the first half to turn a 15-12 lead into a 25-12 advantage with 10:36 to play before intermission and took a 47-39 lead into the break.

The Beach (1-2) which were led in scoring by Marcus Tsohonis, who finished with 17 points, cut the lead to three twice early in the second half. But the Aztecs put together a 12-2 run midway through the half to go up 78-63 and never looked back in the 12 point victory.

San Diego State returns to action on Friday, when it plays Saint Mary's College in it's opening game at the Continental Tire Main Event in Las Vegas.

Long Bead	ı Sta	ite FG	3FG	FT	R	F	TP	A	TO	S	B	MP
L. Traore	*	3-6	0-0	0-0	4	5	6	0	1	0	0	21
A. Traore	*	4-4	0-0	6-9	6	4	14	8	3	1	2	30
Tsohonis	*	7-17	3-7	0-0	5	4	17	0	3	1	0	33
Silva	*	0-1	0-0	2-3	1	1	2	2	1	2	0	20
Jones	*	3-6	2-5	2-3	1	5	10	0	2	2	2	16
Stroud		1-1	1-1	0-0	2	3	2	0	3	1	0	21
Thompson		3-7	0-3	0-0	0	1	6	0	3	3	0	24
George		5-10	0-0	5-5	3	1	15	0	1	1	0	29
Lewis		1-1	1-1	0-0	0	1	3	0	1	1	0	7
TEAM					2				0			
Totals		27-54	7-17	15-20	24	25	76	10	18	12	4	200
San Dieao	Sto	ite FG	3FG	FT	R	F	TP	A	TO	s	B	MP
<u>San Diego</u> Parrish	Sto *	te FG 5-10	3FG 1-4	FT 2-4	R 5	F	TP 13	A 2	TO	<u>s</u> 2	B 2	<u>MP</u> 36
						-						36
Parrish LeDee	*	5-10 8-12	1-4	2-4	5	1	13	2	0	2	2	36 34
Parrish	*	5-10	1-4 1-1	2-4 10-10	5	1	13 27	2	0 4	2 3	2	36 34 25
Parrish LeDee Saunders	* * *	5-10 8-12 2-7	1-4 1-1 1-4	2-4 10-10 6-6	5 11 6	1 3 3	13 27 11	2 2 0	0 4 1	2 3 0	2 0 0	36 34
Parrish LeDee Saunders Butler Waters	* * * *	5-10 8-12 2-7 5-10	1-4 1-1 1-4 2-6	2-4 10-10 6-6 2-3	5 11 6 2	1 3 3 2	13 27 11 14	2 2 0 4	0 4 1 3	2 3 0 1	2 0 0 1	36 34 25 34
Parrish LeDee Saunders Butler	* * * *	5-10 8-12 2-7 5-10 5-10	1-4 1-1 1-4 2-6 3-6	2-4 10-10 6-6 2-3 2-2	5 11 6 2 2	1 3 3 2 4	13 27 11 14 15	2 2 0 4 1	0 4 1 3 1	2 3 0 1 0	2 0 0 1 0	36 34 25 34 22
Parrish LeDee Saunders Butler Waters Trammell	* * * *	5-10 8-12 2-7 5-10 5-10 1-3	1-4 1-1 1-4 2-6 3-6 1-2	2-4 10-10 6-6 2-3 2-2 1-4	5 11 6 2 2 2 2	1 3 3 2 4 2	13 27 11 14 15 4	2 2 0 4 1 6	0 4 1 3 1 3	2 3 0 1 0 2	2 0 0 1 0 0	36 34 25 34 22 22 24
Parrish LeDee Saunders Butler Waters Trammell Pal	* * * *	5-10 8-12 2-7 5-10 5-10 1-3 1-1	1-4 1-1 2-6 3-6 1-2 0-0	2-4 10-10 6-6 2-3 2-2 1-4 0-0	5 11 6 2 2 2 2 2 2	1 3 3 2 4 2 3	13 27 11 14 15 4 2	2 2 0 4 1 6 3	0 4 1 3 1 3 1	2 3 0 1 0 2 0	2 0 1 0 0 0 0	36 34 25 34 22 24 10
Parrish LeDee Saunders Butler Waters Trammell Pal Heide	* * * *	5-10 8-12 2-7 5-10 5-10 1-3 1-1 1-4	1-4 1-1 2-6 3-6 1-2 0-0 0-1	2-4 10-10 6-6 2-3 2-2 1-4 0-0 0-1	5 11 6 2 2 2 2 2 2 2 2 2	1 3 3 2 4 2 3 1	13 27 11 14 15 4 2 2	2 2 0 4 1 6 3 2	0 4 1 3 1 3 1 1	2 3 0 1 0 2 0 3	2 0 1 0 0 0 0 0	36 34 25 34 22 24 10 11

Halftime: San Diego State 47, Long Beach State 35. FG%: Long Beach State 50.0, San Diego State 48.3. 3FG%: Long Beach State 41.2, San Diego State 37.5. FT%: San Diego State 76.7, Long Beach State 75.0. Officials: Eric Curry, Robert Lehigh, De Selle Dean. Technicals: None.



GAME 4 San Diego State 79 Saint Mary's 54

Nov. 17, 2023 | Las Vegas, Nev. T-Mobile Arena | Att.: 2,307

LAS VEGAS - Jaedon LeDee scored 25 points as San Diego State beat Saint Mary's 79-54 in the Main Event at T-Mobile Arena on Friday night.

LeDee added eight rebounds for the Aztecs (3-1). Reese Waters shot 7 for 9, including 3 for 4 from beyond the arc to add 19 points. Micah Parrish shot 2 for 7 (1 for 3 from 3-point range) and 6 of 7 from the free throw line to finish with 11 points.

Mitchell Saxen led the Gaels (2-2) in scoring, finishing with 16 points, eight rebounds and two blocks. Joshua Jefferson added 12 points and four assists. Aidan Mahaney also had eight points.



GAME 5 San Diego State 100 Washington 97 (OT)

Nov. 19, 2023 | Las Vegas, Nev. T-Mobile Arena | Att.: 2,064

LAS VEGAS - Jaedon LeDee scored a career-high 34 points - 10 after regulation - and grabbed 17 rebounds to help San Diego State beat Washington 100-97 in overtime Sunday night and win the Continental Tire Main Event championship.

2023-24 RECAPS AND BOX SCORES

Elijah Saunders made 3 of 3 from 3-point range and scored 16 points for San Diego State (4-1). Micah Parrish added 15 points and Reese Waters 13.

Keion Brooks Jr. scored eight of his 22 points in overtime, Sahvir Wheeler finished with 19 points and six assists, and Moses Wood added 18 points for Washington (3-2). Paul Mulcahy had 11 points and tied his career-high with 13 of the Huskies' 27 assists - their most since recording 30 against California on February 10, 2011.

LeDee made two free throws with 1:17 to play and hit layup with 36 seconds left gave the Aztecs the lead for good at 98-97. Waters made two free throws to cap the scoring with 9 seconds left and Moses Wood missed a potential tying 3-point shot as time expired.

Wheeler made a layup with 50 seconds left in regulation, Mulcahy also made a layup and Wheeler followed with a third that trimmed Washington's deficit to 85-84 with 7 seconds left. After a tie-up on the inbounds, Washington gained possession, threw the ball in to Mulcahy, who drove into the lane and drew a foul on a fadeaway with 1.0 seconds left. The grad transfer from Rutgers missed the first of two free throws but made the second to force overtime.

San Diego State plays California at the SoCal Showcase on Saturday and Washington is off until the Huskies play host to UC San Diego on Nov. 28.



GAME 6 San Diego State 76 California 67 (OT)

Nov. 25. 2023 | San Juan Capistano, Calif. The Pavilion | Att.: 2.293

SAN JUAN CAPISTRANO, Calif. - Jaedon Ledee knocked down a pair of jumpers and Reese Waters was 4-for-4 from the line in overtime and San Diego State hit 9-of-10 free-throw attempts in overtime as the Aztecs beat California 76-67 in the SoCal Showcase Saturday in San Juan Capistrano.

San Diego State is now 8-6 all-time against the Golden Bears and 3-0 in games played on a neutral court this season. The Aztecs (5-1) entered the game after winning the 2023 Continental Main Event tournament while Cal (2-5) lost both of its games at the SoCal Classic tournament.

Ledee hit two free throws with 6:15 left to take a 63-54 lead but did not score again in regulation. Rodney Brown Jr. hit back-to-back 3-pointers and Fardaws Aimag hit 3 of 4 from the line to tie the game with 1:42 left and force overtime.

Waters hit 6 of 11 from the field, including 2 of 3 from long range, and was 10-for-10 from the line to lead the Aztecs with 24 points. Ledee added 19 points, going 7 of 10 from the line. The Aztecs collectively were 31 of 37 from the line (83.8%).

Jaylon Tyson hit 9 of 21 from the field, including 2 of 10 from distance, to lead the Golden Bears with 23 points before fouling out of the game. Aimag had a double-double, scoring 14 points and grabbing 18 rebounds.

San Diego State plays host to Point Loma Nazarene Monday. Cal will look to snap a four-game losing streak when it plays host to Santa Clara December 2.

Saint Mary's		3FG	FT	R	F	TP	A	TO	S	B	MP
Jerrerson	* 5-11	0-4	2-2	5	3	12	4	3	1	1	23
Saxen	* 7-13	0-0	2-5	8	3	16	0	0	1	2	30
MULCIONUNIS	* 0-5	0-3	0-0	2	1	0	0	1	0	0	17
mananey	* 3-12	2-5	0-1	1	3	8	1	0	0	0	37
Ducas	* 2-7	2-5	1-2	4	2	1	1	0	0	0	26
Wessels	0-1	0-0	0-0	0	2	0	0	1	0	0	8
Forbes	0-1	0-0	0-2	3	1	0	0	1	0	0	10
Barrett	2-4	1-2	0-0	4	1	5	0	0	0	0	21
Howell	0-4	0-3	1-2	0	1	1	2	1	0	0	14
Ross	1-1	0-0	0-0	2	0	2	1	1	1	0	9
Bennett	0-1	0-1	0-0	0	0	0	1	0	0	0	3
Hawke	1-1	1-1	0-0	0	0	3	0	0	0	0	1
TEAM				4				2			
Totals	21-61	6-24	6-14	33	17	54	10	10	3	3	200
<u>San Diego S</u>		3FG	FT	R	F	TP	A	TO	S	B	MP
Parrish	* 2-7	1-3	6-7	5	1	11	4	1	1	1	31
Parrish LeDee	* <u>2-7</u> * 10-17	1-3 1-2	6-7 4-5	5 8	1	11 25	4 2	1	1 2	1	31 36
Parrish LeDee Saunders	* <u>2-7</u> * 10-17 * <u>2-3</u>	1-3 1-2 0-1	6-7 4-5 0-0	5 8 5	1 2 3	11 25 4	4 2 0	1 1 2	1 2 0	1 0 4	31 36 24
Parrish LeDee Saunders Butler	* <u>2-7</u> * <u>10-17</u> * <u>2-3</u> * <u>3-8</u>	1-3 1-2 0-1 0-0	6-7 4-5 0-0 2-5	5 8 5 3	1 2 3 2	11 25 4 8	4 2 0 3	1 1 2 1	1 2 0 0	1 0 4 0	31 36 24 23
Parrish LeDee Saunders Butler Waters	* <u>2-7</u> * <u>10-17</u> * <u>2-3</u> * <u>3-8</u> * 7-9	1-3 1-2 0-1 0-0 3-4	6-7 4-5 0-0 2-5 2-2	5 8 5 3 4	1 2 3 2 1	11 25 4 8 4	4 2 0 3 4	1 1 2 1 0	1 2 0 0 0	1 0 4 0 0	31 36 24 23 32
Parrish LeDee Saunders Butler Waters Trammell	* 2-7 * 10-17 * 2-3 * 3-8 * 7-9 1-4	1-3 1-2 0-1 0-0 3-4 1-2	6-7 4-5 0-0 2-5 2-2 1-3	5 8 5 3 4 2	1 2 3 2 1 1	11 25 4 8 4 4 4	4 2 0 3 4 4	1 1 2 1 0 0	1 2 0 0 0 0	1 0 4 0 0 0	31 36 24 23 32 19
Parrish LeDee Saunders Butler Waters Trammell Heide	* 2-7 * 10-17 * 2-3 * 3-8 * 7-9 1-4 2-2	1-3 1-2 0-1 0-0 3-4 1-2 0-0	6-7 4-5 0-0 2-5 2-2 1-3 0-1	5 8 5 3 4 2 4	1 2 3 2 1 1 2	11 25 4 8 4 4 4 4 4	4 2 0 3 4 4 4 0	1 1 2 1 0 0 0	1 2 0 0 0 0 0 0	1 0 4 0 0 0 1	31 36 24 23 32 19 16
Parrish LeDee Saunders Butler Waters Trammell Heide Pal	* 2-7 * 10-17 * 2-3 * 3-8 * 3-8 * 7-9 1-4 2-2 1-3	1-3 1-2 0-1 0-0 3-4 1-2 0-0 0-0	6-7 4-5 0-0 2-5 2-2 1-3 0-1 0-0	5 8 5 3 4 2 4 2	1 2 3 2 1 1 2 0	11 25 4 8 4 4 4 4 4 2	4 2 0 3 4 4 4 0 0	1 2 1 0 0 0 0	1 2 0 0 0 0 0 0 0	1 0 4 0 0 0 1 0	31 36 24 23 32 19 16 4
Parrish LeDee Saunders Butler Waters Trammell Heide Pal Byrd	* 2-7 * 10-17 * 2-3 * 3-8 * 3-8 * 7-9 1-4 2-2 1-3 1-3	1-3 1-2 0-1 0-0 3-4 1-2 0-0 0-0 0-0 0-2	6-7 4-5 0-0 2-5 2-2 1-3 0-1 0-0 0-0	5 8 5 3 4 2 4 2 4 2 2 2	1 2 3 2 1 1 2 0 2	11 25 4 8 4 4 4 4 2 2 2	4 2 0 3 4 4 4 0 0 0 4	1 1 2 1 0 0 0 0 0 0	1 2 0 0 0 0 0 0 0 0 1	1 0 4 0 0 0 1 1 0	31 36 24 23 32 19 16 4 11
Parrish LeDee Saunders Butler Waters Trammell Heide Pal Byrd Alger	* 2-7 * 10-17 * 2-3 * 3-8 * 3-8 * 7-9 1-4 2-2 1-3 1-3 0-0	1-3 1-2 0-1 0-0 3-4 1-2 0-0 0-0 0-0 0-2 0-0	6-7 4-5 0-0 2-5 2-2 1-3 0-1 0-0 0-0 0-0 0-0	5 8 5 3 4 2 4 2 2 2 0	1 2 3 2 1 1 2 0 2 0 2 0	11 25 4 8 4 4 4 4 2 2 0	4 0 3 4 4 0 0 0 4 0	1 1 2 1 0 0 0 0 0 0 1	1 2 0 0 0 0 0 0 0 1 0	1 0 4 0 0 0 1 0 1 0	31 36 24 23 32 19 16 4 11
Parrish LeDee Saunders Butler Waters Trammell Heide Pal Byrd Alger Lawin	* 2-7 * 10-17 * 2-3 * 3-8 * 7-9 1-4 2-2 1-3 1-3 0-0 0-0	1-3 1-2 0-1 0-0 3-4 1-2 0-0 0-0 0-0 0-2 0-0 0-0 0-0	6-7 4-5 0-0 2-5 2-2 1-3 0-1 0-0 0-0 0-0 0-0 0-0	5 8 5 3 4 2 4 2 2 2 0 0	1 2 3 2 1 1 2 0 2 0 0 0	11 25 4 8 4 4 4 4 2 2 0 0 0	4 2 3 4 4 0 0 0 4 0 0 0	1 1 0 0 0 0 0 0 1 0	1 2 0 0 0 0 0 0 1 0 0 0	1 0 4 0 0 0 1 1 0 1 0 0	31 36 24 23 32 19 16 4 11 1 1 1
Parrish LeDee Saunders Butler Waters Trammell Heide Pal Byrd Alger Lawin Davis	* 2-7 * 10-17 * 2-3 * 3-8 * 3-8 * 7-9 1-4 2-2 1-3 1-3 0-0	1-3 1-2 0-1 0-0 3-4 1-2 0-0 0-0 0-0 0-2 0-0	6-7 4-5 0-0 2-5 2-2 1-3 0-1 0-0 0-0 0-0 0-0	5 8 5 3 4 2 4 2 2 2 0 0 0 0	1 2 3 2 1 1 2 0 2 0 2 0	11 25 4 8 4 4 4 4 2 2 0	4 0 3 4 4 0 0 0 4 0	1 1 2 1 0 0 0 0 0 0 1 0 0 0 0 0 0 0 0 0 0 0 0 0	1 2 0 0 0 0 0 0 0 1 0	1 0 4 0 0 0 1 0 1 0	31 36 24 23 32 19 16 4 11
Parrish LeDee Saunders Butler Waters Trammell Heide Pal Byrd Alger Lawin Davis TEAM	* 2-7 * 10-17 * 2-3 * 3-8 * 7-9 1-4 2-2 1-3 1-3 0-0 0-0 0-0	1-3 1-2 0-1 0-0 3-4 1-2 0-0 0-0 0-2 0-0 0-0 0-0 0-0 0	6-7 4-5 0-0 2-5 2-2 1-3 0-1 0-0 0-0 0-0 0-0 0-0 0-0	5 8 5 3 4 2 4 2 2 2 0 0 0 0 5	1 2 3 2 1 1 2 0 2 0 0 0 0 0	11 25 4 8 4 4 4 2 2 0 0 0 0	4 2 3 4 4 0 0 4 0 0 0 0 0	1 1 2 0 0 0 0 0 0 1 0 0 1 0 0 2	1 2 0 0 0 0 0 0 1 0 0 0 0 0	1 0 4 0 0 0 1 1 0 1 0 0 0	31 36 24 23 32 19 16 4 11 1 1 1
Parrish LeDee Saunders Butler Waters Trammell Heide Pal Byrd Alger Lawin Davis	* 2-7 * 10-17 * 2-3 * 3-8 * 7-9 1-4 2-2 1-3 1-3 0-0 0-0	1-3 1-2 0-1 0-0 3-4 1-2 0-0 0-0 0-2 0-0 0-0 0-0 0-0 0	6-7 4-5 0-0 2-5 2-2 1-3 0-1 0-0 0-0 0-0 0-0 0-0	5 8 5 3 4 2 4 2 2 2 0 0 0 0	1 2 3 2 1 1 2 0 2 0 0 0	11 25 4 8 4 4 4 4 2 2 0 0 0	4 2 3 4 4 0 0 0 4 0 0 0	1 1 2 1 0 0 0 0 0 0 1 0 0 0 0 0 0 0 0 0 0 0 0 0	1 2 0 0 0 0 0 0 1 0 0 0	1 0 4 0 0 0 1 1 0 1 0 0	31 36 24 23 32 19 16 4 11 1 1 1

Officials: Tony Padilla, Ray Natili, Michael Irving. Technicals: Heide, San Diego State; Waters,

San Diego State

Washi FG 3FG Brooks Jr 9-15 1-4 3-3 Wood 7-15 4-11 0-0 Kepnar 4-6 0-0 2.2 Wheele 8-13 2-5 1-1 19 42 0-0 5-8 39 Mulcahy 3-9 Johnsor 0-3 3-3 3-8 0-0 4-4 Meah 2-2 14 Holland 0-0 0-0 0-0 **Breidenbach** 0-0 0-0 0-0 TEAM 36-68 7-23 18-21 35 27 97 27 13 7 2 225 Totals San Diego State FG 3FG F Parrish 4.7 2-4 5-5 0-1 14-18 LeDee 10-20 17 41 34 Saunder 4-8 3-3 5-6 16 35 Butler 1-3 0-3 32 Waters 3-11 1-5 6-6 37 1-2 Pal 2-5 0-0

8 Tramme 0-0 20 1-4 1-5 2-3 1-2 0-1 Heide 0-0 0-0 1-3 TEAM Totals 30-69 9-22 31-41 42 19 100 19 8 10 4 225

<u>Byrd</u>

Halftime: San Diego State 43, Washington 40. FG%: Washington 52.9, San Diego State 43.5. 3FG%: San Diego State 40.9, Washington 30.4. FT%: Washington 85.7, San Diego State 75.6. Officials: Tony Padilla, Ray Natili, Michael Irving. Technicals: None.

<u>California</u>		FG	3FG	FT	R	F	TP	A	TO	S	B	MP
Bowser	*	0-2	0-2	0-0	6	1	0	0	0	0	0	17
Newell	*	4-12	2-7	1-2	8	3	11	0	4	1	0	34
Aimaq	*	4-11	1-1	5-9	18	3	14	1	1	0	1	39
Cone	*	2-14	1-9	3-3	6	2	8	5	2	1	0	42
Tyson	*	9-21	2-10	3-4	5	5	23	1	4	0	0	41
Brown Jr.		3-4	3-3	0-0	3	2	9	0	1	1	0	25
Larson		1-4	0-2	0-0	3	4	2	0	0	0	0	11
Pavlovic		0-0	0-0	0-0	0	1	0	0	0	0	0	1
<u>Okafor</u>		0-0	0-0	0-0	0	2	0	0	0	0	0	6
Robinson		0-4	0-4	0-0	2	2	0	0	0	0	0	9
TEAM					1				2			
Totals		23-72	9-38	12-18	52	26	67	7	14	3	1	225
					_						-	
<u>San Diego</u>			3FG	FT	R	F	TP	A	TO	s	B	MP
Parrish	*	3-9	1-1	1-3	3	3	8	1	0	2	0	34
Parrish LeDee	*	3-9 6-13	1-1 0-2	1-3 7-10	3	3	8 19	1	0	2	0	34 42
Parrish LeDee Saunders	* *	3-9 6-13 2-6	1-1 0-2 1-3	1-3 7-10 2-2	3 7 5	3 3 4	8 19 7	1 2 2	0 0 0	2 1 0	0 1 0	34 42 30
Parrish LeDee Saunders Butler	* * *	3-9 6-13 2-6 0-5	1-1 0-2 1-3 0-1	1-3 7-10 2-2 1-2	3 7 5 4	3 3 4 3	8 19 7 1	1 2 2 1	0 0 0 0	2 1 0 1	0 1 0 0 0 0	34 42 30 18
Parrish LeDee Saunders Butler Waters	* *	3-9 6-13 2-6 0-5 6-11	1-1 0-2 1-3 0-1 2-3	1-3 7-10 2-2 1-2 10-10	3 7 5 4 7	3 3 4 3 0	8 19 7 1 24	1 2 2 1 0	0 0 0 0	2 1 0 1 2	0 1 0 0 0	34 42 30 18 40
Parrish LeDee Saunders Butler	* * *	3-9 6-13 2-6 0-5	1-1 0-2 1-3 0-1	1-3 7-10 2-2 1-2	3 7 5 4 7 3	3 3 4 3	8 19 7 1	1 2 2 1	0 0 0 0	2 1 0 1	0 1 0 0 0 0	34 42 30 18
Parrish LeDee Saunders Butler Waters	* * *	3-9 6-13 2-6 0-5 6-11	1-1 0-2 1-3 0-1 2-3	1-3 7-10 2-2 1-2 10-10	3 7 5 4 7	3 3 4 3 0	8 19 7 1 24	1 2 2 1 0	0 0 0 0	2 1 0 1 2	0 1 0 0 0	34 42 30 18 40
Parrish LeDee Saunders Butler Waters Trammell	* * *	3-9 6-13 2-6 0-5 6-11 2-7	1-1 0-2 1-3 0-1 2-3 1-5	1-3 7-10 2-2 1-2 10-10 4-4	3 7 5 4 7 3	3 3 4 3 0 0	8 19 7 1 24 9	1 2 2 1 0	0 0 0 1 1	2 1 0 1 2 2	0 1 0 0 0 0	34 42 30 18 40 31
Parrish LeDee Saunders Butler Waters Trammell Byrd	* * *	3-9 6-13 2-6 0-5 6-11 2-7 0-4	1-1 0-2 1-3 0-1 2-3 1-5 0-4	1-3 7-10 2-2 1-2 10-10 4-4 4-4	3 7 5 4 7 3 3	3 3 4 3 0 0 1	8 19 7 1 24 9 4	1 2 2 1 0 1 0	0 0 0 1 1 1	2 1 0 1 2 2 0	0 1 0 0 0 0 0	34 42 30 18 40 31 13
Parrish LeDee Saunders Butler Waters Trammell Byrd Pal	* * *	3-9 6-13 2-6 0-5 6-11 2-7 0-4 0-1	1-1 0-2 1-3 0-1 2-3 1-5 0-4 0-0	1-3 7-10 2-2 1-2 10-10 4-4 4-4 4-4 2-2	3 7 5 4 7 3 3 3 3	3 3 4 3 0 0 1 1	8 19 7 1 24 9 4 2	1 2 2 1 0 1 0 0 0	0 0 0 1 1 1 2	2 1 0 1 2 2 0 0	0 1 0 0 0 0 0 0 0	34 42 30 18 40 31 13 11

Halftime: San Diego State 39, California 34. FG%: San Diego State 35.1, California 31.9. 3FG%: San Diego State 26.3, California 23.7. FT%: San Diego State 83.8, California 66.7. Officials: Michael Littlewood, Deron White, Larry Spaulding. Technicals: California Coach 2nd 9:24.



GAME 7 San Diego State 71 Point Loma Nazarene 51

Nov. 27, 2023 | San Diego, Calif. Vieias Arena | Att.: 12.240

SAN DIEGO - Three Aztecs scored in double figures led by senior forward Jaedon LeDee's 15 points, 13 rebound double double, his fourth in seven games this season, as San Diego State beat Point Loma Nazarene 71-51 on Monday evening at Steve Fisher Court at Viejas Arena.

"That was a good game for us" Aztec head men's basketball coach Brian Dutcher said. "Point Loma is a ranked Division II program. They played us without their best player tonight. They stretch the floor, they shoot threes, and they provide a whole different challenge than we have faced this year. We've played teams where we're not even guarding certain players because they can't shoot, and we're trying to over-help, and this is a game where you really can't help off anybody because they shoot the ball so well. They do a good job spreading the floor, they run a good offense, and they have a good team. We played a pretty good first half, even though we got down, we had 15 baskets, and 13 of them assisted. We shot 51% from the field, made a lot of threes, and we played good offensive basketball."

Junior wing Reese Waters shot 4-of-9 from the floor, including 3-of-6 from 3-point range, and was 3-of-3 from the free throw line for 14 points and added four rebounds, two assists and a steal. Lamont Butler, a senior guard, had 10 points shooting 4-of-9 from the field with three rebounds, three assists and a steal. Senior guard Darrion Trammell finished with game-highs of five assists and three steals while totaling eight points.

Point Loma Nazarene hit two early 3-pointers to forge a 6-2 lead, but the Aztecs (6-1) responded with a 14-0 run over the next 3:38 of game time to turn that four-point deficit into a 16-6 advantage and never looked back. SDSU led by 15 at the half on its way to a 20-point victory.

San Diego State shot 45.6 percent for the game (26-of-57) while limiting the Sea Lions (4-3) to just 29.3 percent (17-of-58). It is SDSU's 15th straight win when holding its opponent to under 35 percent and the team improved to 50-2 in Brian Dutcher era when holding its opponent to less than 35 percent.

Luke Smith led the way for the Sea Lions with 19 points. Zack Paulsen added 13 points, six rebounds and two steals.

Pt Loma No	aza	rene FG	3FG	FT	R	F	TP	A	TO	S	B	MP
Smith	*	6-11	5-7	2-2	4	2	19	0	1	0	0	34
Brown	*	2-6	0-1	0-1	4	4	4	3	2	1	1	24
T. Paulsen	*	2-8	1-5	0-0	1	2	5	1	1	0	2	30
Barnes	*	0-12	0-8	2-2	1	1	2	4	3	0	0	29
Z. Paulsen	*	5-11	3-8	0-0	6	4	13	1	2	2	0	36
Davis		0-0	0-0	0-0	2	0	0	0	0	0	0	7
Matingou		0-7	0-3	2-2	2	3	2	2	3	1	0	19
Dhal		2-2	0-0	2-2	4	0	6	0	0	2	0	15
Carlson		0-1	0-1	0-0	0	0	0	0	0	0	0	3
Watkins		0-0	0-0	0-0	0	0	0	0	0	0	0	3
TEAM					7				0			
Totals		17-58	9-33	8-9	31	17	51	11	12	6	3	200
San Diego	Sto	nte FG	3FG	FT	R	F	TP	A	TO	s	В	MP
Parrish	*	2-6	1-3	0-0	5	3	5	4	1	0	0	25
LeDee	*	5-8	1-2	4-5	13	2	15	0	4	1	1	29
Saunders	*	2-6	0-2	0-0	4	0	4	2	0	0	0	22
Butler	*	4-9	1-4	1-3	3	1	10	3	2	1	0	28
Waters	*	4-9	3-6	3-3	4	2	14	2	3	1	0	23
Pal		3-4	0-0	0-0	3	1	6	1	1	0	0	14
Trammell		3-8	1-3	1-1	3	0	8	5	1	3	0	25
Byrd		1-3	1-3	0-0	1	1	3	0	0	0	0	7
Heide		2-2	0-0	0-0	1	2	4	0	1	0	2	9
Davis		0-2	0-2	2-2	0	2	2	0	1	2	0	7
Johnson Jr.		0-0	0-0	0-2	1	0	0	0	0	0	0	5
Alger		0-0	0-0	0-0	0	0	0	0	0	0	0	2
Lawin		0-0	0-0	0-0	0	0	0	0	0	0	0	2
Lopez		0-0	0-0	0-0	0	0	0	0	0	0	0	2
TEAM					7				0			
Totals		26-57	8-25	11-16	45	15	71	17	14	8	3	200

Halftime: San Diego State 41, Point Loma Nazarene 26, FG%: San Diego State 45.6, Point Loma Nazarene 29.3. 3FG%: San Diego State 32.0, Point Loma Nazarene 27.3. FT%: Point Loma Nazarene 88.9, San Diego State 68.8. Officials: Bill Vinovich, Tommy Nunez, Frank Harvey III. Technicals: None



GAME 8 San Diego State 63 UC San Diego 62

Dec. 1, 2023 | La Jolla, Calif. LionTree Arena | Att.: 4.000

LA JOLLA, Calif. - Four Aztecs reached double figures highlighted by double-doubles from Micah Parrish and Jaedon LeDee as San Diego State beat UC San Diego at the buzzer 63-62 on Friday night in LionTree Arena in La Jolla, California.

LeDee had a layup with 38 seconds left to play to pull the Aztecs (7-1) within 62-61. Bryce Pope missed a 3-pointer with 10 seconds to go and LeDee grabbed the rebound. Lamont Butler misfired from beyond the arc at the other end with two seconds remaining, but LeDee was there to grab the miss and score the winning basket.

Parrish topped San Diego State with 15 points and 10 rebounds. LeDee and Elijah Saunders scored 13 apiece with LeDee adding 10 boards. Butler scored 10 with five assists.

Francis Nwaokorie, Hayden Gray and Pope all finished with 15 points for the Tritons (4-4). Gray added five assists.

Prior to LeDee's game winner, San Diego State only led for 28 seconds at the beginning of the second half. With 7:36 remaining in the game, the Aztecs trailed 57-43 following a 10-0 Triton run. The Aztecs did not lose faith, going on a 13-0 run to bring the score to 57-56 with just over two minutes to go.

"We've got to weather the storm." Parrish said on the team's attitude when they trailed by 14. "We knew they were going to come in here and play hard. They had a great environment tonight. They have a great team. We knew we had to come in and step it up. We knew that we had to get stops and rely on defense getting stops and getting stops. We got three stops in a row at the end of the game. We knew we were going to go down and score. We just needed to get stops."

The Scarlet and Black outshot UC San Diego 41.3 percent (26of-63) to 39.7 percent (23-of-58) from the field and 38.1 percent (8-of-21) to 34.5 percent (10-of-29) from beyond the arc. The biggest Aztec advantage came in rebounds, where SDSU led by a 43-28 margin overall and 14-5 on the offensive glass.

San Diego State faces a tough road test in its next matchup, when it travels to Phoenix to face the Grand Canyon Antelopes at 7 p.m. MT on Tuesday night. The game will be broadcast by ESPNU on television and San Diego Sports 760 on radio.

San Diego S	tat	FG	3FG	FT	R	F	TP	A	TO	S	B	MP
Parrish	*	6-12	2-5	1-1	10	2	15	1	2	2	0	36
LeDee	*	6-12	1.1	0-0	10	2	13	2	1	0	2	30
Saunders	*	5-6	3-4	0-0	5	1	13	1	2	0	0	31
Butler	*	4-11	2-4	0-0	2	3	10	5	2	0	0	33
Trammell	*	1-11	0-4	2-3	3	1	4	5	0	0	0	33
Waters		2-7	0-2	0-0	4	1	4	0	1	0	1	17
Heide		2-3	0-1	0-0	1	0	4	1	0	0	0	13
Pal		0-1	0-0	0-0	2	1	0	0	1	0	1	8
TEAM					6				1			
			0.01	3-4	43	11	63	15	10	2	4	200
Totals		26-63	8-21	3-4	73		03	13	10	4	-	200
Totals		26-63	8-21	3-4	73		03	13	10	2	-	200
Totals <u>UC San Die</u>		26-63 FG	8-21 3FG	3-4 FT	R	F	TP	13 A	то	s	B	MP
											-	
UC San Die		FG	3FG	FT	R	F	TP	A	TO	s	B	MP
UC San Die Tait-Jones	go *	FG 3-10	3FG 0-1	FT	R 6	F	TP 7	A	TO	S 2	B	<u>MP</u> 28
<u>UC San Die</u> Tait-Jones Brooks	go *	FG 3-10 0-0	3FG 0-1 0-0	FT 1-1 0-0	R 6 2	F 1 2	TP 7	A 4	TO 0	S 2 0	B 0 0	<u>MP</u> 28
<mark>UC San Die</mark> Tait-Jones Brooks Nwaokorie	go * *	FG 3-10 0-0 4-14	3FG 0-1 0-0 4-10	FT 1-1 0-0 3-4	R 6 2 4	F 1 2 2	TP 7 0 15	A 4 1 0	TO 0 0 2	S 2 0 0	B 0 0	<u>MP</u> 28 11 38
UC San Die Tait-Jones Brooks Nwaokorie Pope	go * * *	FG 3-10 0-0 4-14 7-15	3FG 0-1 0-0 4-10 1-6	FT 1-1 0-0 3-4 0-0	R 6 2 4 3	F 1 2 2 2	TP 7 0 15 15	A 4 1 0 0	TO 0 0 2 0	S 2 0 0	B 0 0 0	MP 28 11 38 40
UC San Die Tait-Jones Brooks Nwaokorie Pope Gray	go * * *	FG 3-10 0-0 4-14 7-15 6-11	3FG 0-1 0-0 4-10 1-6 3-6	FT 1-1 0-0 3-4 0-0 0-0	R 6 2 4 3 5	F 1 2 2 2 1	TP 7 0 15 15 15	A 4 1 0 5	TO 0 2 0 0	S 2 0 0 1 2	B 0 0 0 0	<u>MP</u> 28 11 38 40 38
UC San Die Tait-Jones Brooks Nwaokorie Pope Gray DeGraaf	go * * *	FG 3-10 0-0 4-14 7-15 6-11 1-3	3FG 0-1 0-0 4-10 1-6 3-6 1-3	FT 1-1 0-0 3-4 0-0 0-0 0-0 0-0	R 6 2 4 3 5 0	F 1 2 2 2 1 1	TP 7 0 15 15 15 3	A 4 1 0 0 5 2	TO 0 0 2 0 0 0 2	S 2 0 0 1 2 0	B 0 0 0 0 1	MP 28 11 38 40 38 20
UC San Die Tait-Jones Brooks Nwaokorie Pope Gray DeGraaf McCormick	go * * *	FG 3-10 0-0 4-14 7-15 6-11 1-3 1-3	3FG 0-1 0-0 4-10 1-6 3-6 1-3 1-2	FT 1-1 0-0 3-4 0-0 0-0 0-0 0-0 0-0	R 6 2 4 3 5 0 0	F 1 2 2 2 1 1 1	TP 7 0 15 15 15 3 3 3	A 4 1 0 0 5 2 0	TO 0 2 0 0 2 0 2 0 0 2 0	S 2 0 1 2 0 0 0	B 0 0 0 1 1 0	MP 28 11 38 40 38 20 9
UC San Die Tait-Jones Brooks Nwaokorie Pope Gray DeGraaf McCormick Tshimanga	go * * *	FG 3-10 0-0 4-14 7-15 6-11 1-3 1-3 1-3 1-1	3FG 0-1 0-0 4-10 1-6 3-6 1-3 1-2 0-0	FT 1-1 0-0 3-4 0-0 0-0 0-0 0-0 0-0 0-0 2-2	R 6 2 4 3 5 0 0 0 4	F 1 2 2 1 1 1 0	TP 7 0 15 15 15 3 3 3 4	A 4 1 0 5 2 0 0	TO 0 2 0 0 2 0 2 0 0 0 0 0 0 0	S 2 0 1 2 0 0 0 0 0	B 0 0 0 1 1 0 2	MP 28 11 38 40 38 20 9 10

Halftime: UC San Diego 31, San Diego State 30. FG%: San Diego State 41.3, UC San Diego 39.7. 3FG%: San Diego State 38.1, UC San Diego 34.5. FT%: UC San Diego 85.7, San Diego State 75.0. Officials: Randy McCall. Mike Reed. Michael Kashirsky. Technicals: None

GAME 9 Grand Canyon 79 GCU No. 25 San Diego State 73

Dec. 5. 2023 | Phoenix, Ariz. GCU Arena | Att.: 7,282

PHOENIX – Jadeon LeDee recorded his sixth double double in nine games, 24 points and 10 rebounds and Micah Parrish passed the 1,000-point milestone for his career, but No. 25 San Diego State fell to Grand Canvon at GCU Arena 79-73 on Tuesdav night.

"We didn't make enough plays to win a game like this," Aztecs coach Brian Dutcher said. "We played well in the second half. We shot 48% and scored one more basket than them. They beat us at the foul line. We both made eight threes. Rebounding was a little difference, but we had 13 offensive and they had 10. The difference was that they scored on theirs and we didn't score on ours."

Joining LeDee in double figure scoring were Reese Waters and Darrion Trammell, each with 11 points, and the aforementioned Parrish who finished the game the 10 points.

The game started as a defensive struggle and turned into an offensive outburst to start the second half.

The Antelopes (7-1) got hot and didn't stop until late, using a 17-4 run to take a 13-point lead with 4 1/2 minutes left. Grand Canyon kept the Aztecs at bay from there despite not hitting a field goal over the final 4:27 to win its first game in 10 tries against ranked opponents.

Tyon Grant-Foster added 18 points for the Antelopes, off to their best start since joining Division I in 2013-14.

The Aztecs made shots early in the second half but faded during a key stretch, going more than four minutes without a field goal while the Antelopes revved up the crowd even more.

San Diego State has been one of the nation's best defensive teams, a hard-nosed identity that took the Aztecs to last season's national championship.

Grand Canvon collapsed in the lane to force difficult shots and the Aztecs missed several open 3s. San Diego State missed 13 of its first 16 shots and went scoreless over the final 2:54 of the first half.

McGlothian scored the final four points of a closina 9-0 run that put Grand Canyon up 35-28.

The teams switched gears to start the second half, trading baskets and leads until GCU went on an 17-4 run to go up 69-56.

San Diego Sta	ıte	FG	3FG	FT	R	F	TP	A	TO	s	B	MP
Parrish *		3-10	3-7	1-4	3	4	10	1	0	4	0	31
LeDee *		9-16	2-3	4-6	10	2	24	0	2	1	0	35
Saunders *		2-7	1-3	0-0	2	3	5	0	0	0	0	23
Butler *		3-6	0-2	0-4	1	5	6	6	1	1	0	27
Waters *		2-9	1-4	6-6	4	2	11	1	0	1	0	34
Johnson Jr.		0-1	0-0	0-0	2	0	0	0	0	0	0	3
Trammell		3-7	1-4	4-4	1	1	11	1	2	1	0	20
Pal		1-1	0-0	0-0	2	3	2	1	0	0	1	11
Byrd		1-4	0-2	0-0	3	2	2	0	1	2	0	9
Heide		1-1	0-0	0-0	1	0	2	0	0	0	0	7
TEAM					3				0			
Totals	25	5-62	8-25	15-24	32	22	73	10	6	10	1	200
Grand Canyo	n	FG	3FG	FT	R	F	TP	A	то	s	B	MP
<u>Grand Canya</u> Brennan *		FG 2-2	3FG 0-0	FT 1-2	R 3	F 3	TP 5	A 2	TO 0	S 0	B 1	<u>MP</u> 27
										-	-	
Brennan *		2-2	0-0	1-2	3	3	5	2	0	0	1	27
Brennan * McGlothan *		2-2 4-7	0-0 1-3	1-2 6-6	3	3	5 15	2	0 3	0	1	27 37
<u>Brennan</u> * <u>McGlothan</u> * Harrison *	:	2-2 4-7 6-11	0-0 1-3 2-6	1-2 6-6 9-10	3 13 8	3 3 3 1 4	5 15 23	2 2 1	0 3 3	0	1 1 0	27 37 34
Brennan * McGlothan * Harrison * Grant-Foster *	:	2-2 4-7 6-11 5-15	0-0 1-3 2-6 2-8	1-2 6-6 9-10 6-9	3 13 8 5	3 3 3 1	5 15 23 18	2 2 1 5	0 3 3 3	0 1 1 2	1 1 0 2	27 37 34 36
Brennan * McGlothan * Harrison * Grant-Foster * Moore *	:	2-2 4-7 6-11 5-15 6-12	0-0 1-3 2-6 2-8 3-7	1-2 6-6 9-10 6-9 0-0	3 13 8 5 5	3 3 3 1 4	5 15 23 18 15	2 2 1 5 3	0 3 3 3 1	0 1 1 2 1	1 1 0 2 1	27 37 34 36 30
Brennan * McGlothan * Harrison * Grant-Foster * Moore * Curry	:	2-2 4-7 6-11 5-15 6-12 1-2	0-0 1-3 2-6 2-8 3-7 0-0	1-2 6-6 9-10 6-9 0-0 0-2	3 13 8 5 5 3	3 3 3 1 4 2	5 15 23 18 15 2	2 2 1 5 3 0	0 3 3 1 1	0 1 1 2 1 1	1 1 0 2 1 0	27 37 34 36 30 13
Brennan * McGlothan * Harrison * Grant-Foster * Moore * Curry Baker	:	2-2 4-7 6-11 5-15 6-12 1-2 0-0	0-0 1-3 2-6 2-8 3-7 0-0 0-0	1-2 6-6 9-10 6-9 0-0 0-2 0-0	3 13 8 5 5 3 1	3 3 3 1 4 2 1	5 15 23 18 15 2 0	2 2 1 5 3 0 0	0 3 3 1 1 1	0 1 1 2 1 1 0	1 1 2 1 0 0	27 37 34 36 30 13 9
Brennan * McGlothan * Harrison * Grant-Foster * Moore * Curry Baker Shaw	:	2-2 4-7 6-11 5-15 6-12 1-2 0-0 0-1	0-0 1-3 2-6 2-8 3-7 0-0 0-0 0-0	1-2 6-6 9-10 6-9 0-0 0-2 0-0 1-2	3 13 8 5 5 3 1 1	3 3 3 1 4 2 1 3	5 15 23 18 15 2 0 1	2 2 1 5 3 0 0 0	0 3 3 1 1 1 0	0 1 1 2 1 1 0 0	1 1 2 1 0 0 0 0	27 37 34 36 30 13 9 12
Brennan * McGlothan * Harrison * Grant-Foster * Moore * Curry Baker Shaw Wur		2-2 4-7 6-11 5-15 6-12 1-2 0-0 0-1	0-0 1-3 2-6 2-8 3-7 0-0 0-0 0-0	1-2 6-6 9-10 6-9 0-0 0-2 0-0 1-2 0-0	3 13 8 5 5 3 1 1 0	3 3 3 1 4 2 1 3	5 15 23 18 15 2 0 1	2 2 1 5 3 0 0 0	0 3 3 1 1 1 0 0	0 1 1 2 1 1 0 0	1 1 2 1 0 0 0 0	27 37 34 36 30 13 9 12

Halftime: Grand Canyon 35, San Diego State 28. FG%: Grand Canyon 48.0, San Diego State 40.3. 3FG%: San Diego State 32.0, Grand Canyon 32.0. FT%: Grand Canyon 74.2, San Diego State 62.5. Officials: Michael Irving, Brooks Wells, Mike Littlewood. Technicals: None.

									San Diego Sta	rte FG
									Parrish *	3-10
FT	R	F	TP	A	TO	S	В	MP	LeDee *	9-1
1-1	10	2	15	1	2	2	0	36	Saunders *	2-1
0-0	10	2	13	2	1	0	2	30	<u>Butler</u> *	3-
0-0	5	1	13	1	2	0	0	31	Waters *	2-
0-0	2	3	10	5	2	0	0	33	Johnson Jr.	0-
2-3	3	1	4	5	0	0	0	33	Trammell	3-3
0-0	4	1	4	0	1	0	1	17	Pal	1-1
0-0	1	0	4	1	0	0	0	13	Byrd]-4
0-0	2	1	0	0	1	0	1	8	Heide]-
	6				1				TEAM	
3-4	43	11	63	15	10	2	4	200	Totals	25-62
FT	R	F	TP	A	TO	s	В	MP	Grand Canyo	
1-1	6	1	7	4	0	2	0	28	<u>Brennan</u> *	
0-0	2	2	0	1	0	0	0	11	<u>McGlothan</u> *	4-
3-4	4	2	15	0	2	0	0	38	<u>Harrison</u> *	6-1
0-0	3	2	15	0	0	1	0	40	<u>Grant-Foster</u> *	5-1
0-0	5	1	15	5	0	2	1	38	Moore *	6-1
0-0	0	1	3	2	2	0	1	20	Curry	1.5



GAME 10 San Diego State 63 UC Irvine 62

Dec. 9, 2023 | San Diego, Calif. Viejas Arena | Att.: 12,414

SAN DIEGO – Micah Parrish made a layup with 10.4 seconds left for No. 25 San Diego State to beat UC Irvine 63-62 at Viejas Arena on Saturday night.

Darrion Trammell missed a 3-pointer, Jay Pal rebounded and fed Parrish, who made the bucket and drew a foul. He missed the free throw, UC Irvine rebounded and Justin Hohn missed a 3-pointer with about four seconds left.

The Aztecs (8-2) were playing without leading scorer Jaedon LeDee. Reese Waters recorded his first career double-double with 11 points and 12 rebounds. Pal scored 15 points, his most while playing with San Diego State. Trammell chipped in 10 points of his own.

Hohn banked in a 3-pointer with 58.4 seconds left for a 62-57 lead but missed two free throws with 41.5 seconds to go. Pal made a free throw and Trammell hit a 3-pointer with 30.5 seconds to pull the Aztecs within one before Parrish's winning shot.

Hohn had 16 and Derin Saran 14 for UC Irvine (6-4), which lost its third straight game. Prior to that, the Anteaters had won six straight, including a 10-point upset win at then-No. 16 Southern California on Nov. 14.

SDSU beat the Anteaters on a Parrish shot for the second straight season.

The Aztecs led 42-26 with 16:40 left before the Anteaters came racing back behind Saran to tie it at 50-50. The Anteaters then took the lead on a 3-pointer by Hohn.

LeDee, the nation's sixth-leading scorer with an average of 22.8 points, sprained his right elbow in a 79-73 loss at Grand Canyon on Tuesday night.

SDSU hosts Saint Katherine on Dec. 19.



GAME 11 San Diego State 91 Saint Katherine 57

Dec. 19, 2023 | San Diego, Calif. Viejas Arena | Att.: 11,932

SAN DIEGO – Four Aztecs scored in double figures highlighted by Jaedon LeDee's 17 points as San Diego State cruised by Saint Katherine 91-57 on Tuesday evening at Viejas Arena.

2023-24 RECAPS AND BOX SCORES

Reese Waters dropped 15 points and Jay Pal and Darrion Trammell each scored 10 to join him in double figures.

Saint Katherine was led by Maur Tablada's 23 points and Xavier Cooper's 13 points.

True to their name, the Firebirds (9-3) started out hot, making their first four attempts, including a trio of 3-pointers, to take an 11-7 lead. Their shots went cold as they finished the first half 4-of-21. The Aztecs (9-2) led by 30 at halftime, the 13th time that they have accomplished the feat since 1996-97, and coasted the rest of the way.

Miles Heide and Demarshay Johnson Jr. each set a career-high with nine and eight rebounds, respectively.

San Diego State's younger players earned more experience with Cade Alger scoring his first points of the season and BJ Davis and Cam Lawin both making their first collegiate baskets.

The Aztecs outshot Saint Katherine from the field: 45.8 percent (33-72) to 32.8 percent (19-58). The Firebirds shot better from deep: 35.7 percent (10-28) to 30.4 percent (7-23) and from the line: 100 percent (9-9) to 90 percent (18-20). SDSU led in most other fascets of the game: 42-4 in bench points, 46-12 in the paint, 33-2 off turnovers and 19-2 on second chance points. San Diego State had twice as many rebounds as Saint Katherine 50 (19 offensive, 31 defensive) to 25 (five offensive, 20 defensive).

San Diego State does not have a lot of time to prepare for its next game with a home matchup against the Stanford Cardinal set for 6 p.m. on Thursday night at Viejas Arena. The game will be broadcast on CBS Sports Network and San Diego Sports 760.

E E

GAME 12 San Diego State 74 Stanford 60

Dec. 21, 2023 | San Diego, Calif. Viejas Arena | Att.: 12,414

SAN DIEGO – San Diego State opened the second half on a 15-3 scoring run to pull away from Stanford, defeating the Cardinal 74-60 on Thursday night.

The Aztecs (10-2) started the game on just 2-of-9 shooting but rallied to end the half with four makes on their final five attempts. Darrion Trammell sent SDSU into the break with a two-point lead, hitting a floater at the buzzer to make it 34-32 at half.

SDSU carried that momentum into the second half, increasing their lead to double digits within the first three and a half minutes. From that point on, Stanford (5-5) never brought it back to a single-digit game the rest of the night.

Lamont Butler led all scorers with 18 points on 7-of-13 shooting. He also led the game with four assists on the night. Jaedon LeDee put up 16 points despite playing just 1:34 in the first half after being called for two quick fouls out of the gate. Micah Parrish also finished in double-figures with 10 points to go along with five rebounds and three assists.

The Aztecs outshot Stanford 45% to 41% on the back of a 53.8% shooting effort in the second half. They were 8-of-27 (30%) from beyond the arc compared to the Cardinal's 3-of-20 (15%). The Scarlet and Black also held the advantage in bench points (20-10), points off forced turnovers (15-6), and second chance points (10-4).

San Diego State will end the calendar year and their non-conference slate on the road at No. 15 Gonzaga on Friday, December 29.

UC Irvine		FG	3FG	FT	R	F	TP	A	TO	S	B	MP
H. Welling	*	0-2	0-0	1-2	5	0	1	0	0	0	0	14
C. Welling	*	1-4	0-1	1-1	1	2	3	0	1	0	1	18
Hohn	*	6-13	4-10	0-2	2	4	16	2	2	0	0	20
Crockrell II	*	5-11	0-0	0-0	2	2	10	3	3	0	0	27
Henry	*	2-6	2-3	0-1	1	1	6	2	0	0	0	32
Redfield		0-3	0-3	0-0	1	1	0	0	1	1	0	14
Saran		6-10	1-3	1-1	6	1	14	0	2	4	0	22
<u>Ujadughele</u>		1-3	0-0	2-2	5	2	4	1	0	1	0	24
Keeler		1-3	0-0	0-2	4	4	2	1	1	0	0	22
Thoerner		1-2	0-1	4-4	1	2	6	0	1	0	0	7
									1			
TEAM					0							
<u>Tetals</u>		23-57	7-21	9-15	34	19	62	9	12	6	1	200
Totals	Str				34			-	12	-	-	
Totals <u>San Diego</u>	Sta *	ite FG	3FG	FT	34 R	F	TP	A	12 TO	s	В	MP
Totals <u>San Diego</u> Parrish		ite FG 4-9	3FG 2-5	FT 4-5	34 R 5	F 3	TP 14	A 3	12 10	S	B	<u>MP</u> 34
Totals <u>San Diego</u> Parrish Saunders	*	ite FG	3FG	FT 4-5 0-0	34 R 5 4	F	TP	A 3 2	12 TO 1 2	s	B 0	MP 34 20
Totals <u>San Diego</u> Parrish Saunders Heide	*	te FG 4-9 3-6	3FG 2-5 1-3	FT 4-5	34 R 5	F 3	TP 14 7	A 3	12 10	S 1	B	<u>MP</u> 34 20 13
Totals <u>San Diego</u> Parrish Saunders	* * *	te FG 4-9 3-6 0-1	3FG 2-5 1-3 0-0	FT 4-5 0-0 0-0	34 R 5 4 3	F 3 3 4	TP 14 7 0	A 3 2 0	12 TO 1 2 2	S 1 0	B 0 0 3	MP 34 20 13 25
Totals San Diego Parrish Saunders Heide Butler	* * *	te FG 4-9 3-6 0-1 1-7	3FG 2-5 1-3 0-0 0-1 1-1	FT 4-5 0-0 0-0 0-0	34 R 5 4 3 1	F 3 3 4 3	TP 14 7 0 2	A 3 2 0	12 TO 1 2 2 0	S 1 0 0	B 0 0 3 0	MP 34 20 13 25 35
Totals San Diego Parrish Saunders Heide Butler Waters	* * *	te FG 4-9 3-6 0-1 1-7 3-7	3FG 2-5 1-3 0-0 0-1	FT 4-5 0-0 0-0 0-0 4-4	R 5 4 3 1 12	F 3 3 4 3 0	TP 14 7 0 2 11	A 3 2 0 1	12 <u>TO</u> 1 2 0 1	S 1 0 1 1	B 0 0 3 0 0	<u>MP</u> 34 20 13 25 35 24
Totals San Diego Parrish Saunders Heide Butler Waters Pal	* * *	te FG 4-9 3-6 0-1 1-7 3-7 4-6	3FG 2-5 1-3 0-0 0-1 1-1 2-3	FT 4-5 0-0 0-0 0-0 4-4 5-7	R 5 4 3 1 12 4	F 3 3 4 3 0	TP 14 7 0 2 11 15	A 3 2 0 1 1 2	12 TO 1 2 2 0 1 1	S 1 0 1 1 1 0	B 0 3 0 0 0	MP 34 20 13 25 35
Totals San Diego Parrish Saunders Heide Butler Waters Pal Trammell Johnson Jr.	* * *	te FG 4-9 3-6 0-1 1-7 3-7 4-6 2-8	3FG 2-5 1-3 0-0 0-1 1-1 2-3 2-6	FT 4-5 0-0 0-0 0-0 4-4 5-7 4-4	R 5 4 3 1 12 4 2	F 3 3 4 3 0 1 0	TP 14 7 0 2 11 15 10	A 3 2 0 1 1 2 1 2	12 10 1 2 2 0 1 1 3	S 1 0 1 1 0 1	B 0 3 0 0 0 0 0	MP 34 20 13 25 35 24 23
Totals San Diego Parrish Saunders Heide Butler Waters Pal Trammell	* * *	te FG 4-9 3-6 0-1 1-7 3-7 4-6 2-8 1-2	3FG 2-5 1-3 0-0 0-1 1-1 2-3 2-6 0-0	FT 4-5 0-0 0-0 0-0 4-4 5-7 4-4 0-0	R 5 4 3 1 12 4 2 0	F 3 3 4 3 0 1 0 4	TP 14 7 0 2 11 15 10 2	A 3 2 0 1 1 2 1 1	12 TO 1 2 2 0 1 1 3 2	S 1 0 1 1 0 1 0	B 0 0 3 0 0 0 0 0 0 0	MP 34 20 13 25 35 25 24 23 17

Halftime: San Diego State 33, UC Irvine 24. FG%: UC Irvine 40.4, San Diego State 38.3. 3FG%: San Diego State 40.0, UC Irvine 33.3. FF%: San Diego State 86.4, UC Irvine 60.0. Officials: Bill Vinovich, Justin Shamion, Mike O'Neill. Technicals: Hohn, UC Irvine (2nd, 17:09); Parrish, San Diego State (2nd, 17:09); Johnson Jr., San Diego State (2nd, 13:41).

						_						
Saint Kath	erino *		3FG	FT	R	F	TP	A	TO	S	B	MP
Scott IV	*	2-4	2-3	0-0	4	1	6	3	1	1	0	23
<u>Tablada</u>		8-17	5-10	2-2	3	1	23	1	4	1	0	29
<u>Gallegos</u>	*	2-5	0-0	4-4	2	3	8	3	2	1	0	26
<u>Harris</u>		1-7	1-2	0-0	3	1	3	1	0	0	1	29
Cooper	*	5-13	2-9	1-1	3	3	13	2	3	0	0	26
Turner		0-2	0-0	0-0		0	0	0	1	0	0	8
<u>Odinigwe</u>		0-2	0-0	0-0	1	0	0	0	0	0	1	12
<u>Phillips</u>		0-1	0-1	2-2	1	2	2	0	0	1	0	18
Harper		0-2	0-2	0-0	1	2	0	0	6	0	0	7
Parker		1-2	0-1	0-0	2	2	2	0	0	0	0	11
<u>Amador</u>		0-1	0-0	0-0	0	0	0	0	0	0	0	6
<u>McManus</u>		0-0	0-0	0-0	0	0	0	0	0	0	0	2
Amiot		0-0	0-0	0-0	0	0	0	0	0	0	0	1
Swanson		0-0	0-0	0-0	0	1	0	0	0	0	0	1
TEAM					3				1			
Totals	i	19-58	10-28	9-9	25	16	57	10	18	4	2	200
<u>San Diego</u>	Stat	e FG	3FG	FT	R	F	TP	A	то	s	B	MP
<u>San Diego</u> Parrish	*	e FG 3-9	3FG 0-4	FT	R 2	F	TP 7	A	TO 2	S	B 0	<u>MP</u> 18
	*											
Parrish	* * *	3-9	0-4]-]	2	2	7	1 0 3	2	1	0	18 15 13
Parrish LeDee	*	3-9 7-11	0-4 1-1	1-1 2-2	2	2 0	7 17	1 0	2	1	0 0	18 15
Parrish LeDee Saunders	* * *	3-9 7-11 1-3	0-4 1-1 0-1	1-1 2-2 2-2	2 6 3	2 0 0	7 17 4	1 0 3	2 1 0	1 1 1	0 0 0	18 15 13
Parrish LeDee Saunders Butler	* * *	3-9 7-11 1-3 3-6	0-4 1-1 0-1 0-2	1-1 2-2 2-2 0-0	2 6 3 1	2 0 0 1	7 17 4 6	1 0 3 3	2 1 0 1	1 1 1	0 0 0 0	18 15 13 15
Parrish LeDee Saunders Butler Waters	* * *	3-9 7-11 1-3 3-6 6-10	0-4 1-1 0-1 0-2 3-3	1-1 2-2 2-2 0-0 0-0	2 6 3 1 1	2 0 0 1 0	7 17 4 6 14	1 0 3 3 2	2 1 0 1 0	1 1 1 1	0 0 0 0 0	18 15 13 15 15
Parrish LeDee Saunders Butler Waters Pal	* * *	3-9 7-11 1-3 3-6 6-10 3-5	0-4 1-1 0-1 0-2 3-3 0-0	1-1 2-2 2-2 0-0 0-0 4-4	2 6 3 1 1 3	2 0 1 0 3	7 17 4 6 14 10	1 0 3 3 2 0	2 1 0 1 0 1	1 1 1 1 0	0 0 0 0 0 2	18 15 13 15 15 15 18
Parrish LeDee Saunders Butler Waters Pal Trammell	* * *	3-9 7-11 1-3 3-6 6-10 3-5 3-4	0-4 1-1 0-1 0-2 3-3 0-0 1-2	1-1 2-2 2-2 0-0 0-0 4-4 3-4	2 6 3 1 1 3 0	2 0 1 0 3 2	7 17 4 6 14 10 10	1 0 3 3 2 0 0	2 1 0 1 0 1 1	1 1 1 1 0	0 0 0 0 0 2 0	18 15 13 15 15 15 18 17
Parrish LeDee Saunders Butler Waters Pal Trammell Byrd	* * *	3-9 7-11 1-3 3-6 6-10 3-5 3-4 1-3	0-4 1-1 0-1 0-2 3-3 0-0 1-2 0-1	1-1 2-2 2-2 0-0 0-0 4-4 3-4 1-1	2 6 3 1 1 3 0 6	2 0 1 0 3 2 1	7 17 4 6 14 10 10 3	1 0 3 3 2 0 0 0	2 1 0 1 0 1 1 1	1 1 1 1 0 1 0	0 0 0 0 2 0 0	18 15 13 15 15 15 18 17 21
Parrish LeDee Saunders Butler Waters Pal Trammell Byrd Heide	* * *	3-9 7-11 1-3 3-6 6-10 3-5 3-4 1-3 2-4	0-4 1-1 0-1 0-2 3-3 0-0 1-2 0-1 0-0	1-1 2-2 0-0 0-0 4-4 3-4 1-1 0-0	2 6 3 1 1 3 0 6 9	2 0 1 3 2 1 0	7 17 4 6 14 10 10 3 4	1 3 3 2 0 0 1 0	2 1 0 1 1 1 1 1 0	1 1 1 0 1 0 0	0 0 0 0 2 0 0 0 0	18 15 13 15 15 15 18 17 21 12
Parrish LeDee Saunders Butler Waters Pal Trammell Byrd Heide Davis	* * *	3-9 7-11 1-3 3-6 6-10 3-5 3-4 1-3 2-4 1-3	0-4 1-1 0-2 3-3 0-0 1-2 0-1 0-0 1-3	1-1 2-2 2-2 0-0 0-0 4-4 3-4 1-1 0-0 2-2	2 6 3 1 1 3 0 6 9 2	2 0 1 3 2 1 0 2	7 17 4 6 14 10 10 3 4 5	1 3 3 2 0 0 1 0 1	2 1 0 1 1 1 1 1 0 0 0	1 1 1 0 1 0 0 0 0	0 0 0 0 2 0 0 0 0 0	18 15 13 15 15 15 18 17 21 12 12
Parrish LeDee Saunders Butler Waters Pal Trammell Byrd Heide Davis Johnson Jr.	* * *	3-9 7-11 1-3 3-6 6-10 3-5 3-4 1-3 2-4 1-3 1-1	0-4 1-1 0-2 3-3 0-0 1-2 0-1 0-0 1-3 0-0	1-1 2-2 2-2 0-0 4-4 3-4 1-1 0-0 2-2 0-0	2 6 3 1 1 3 0 6 9 9 2 8	2 0 1 3 2 1 0 2 3	7 17 4 6 14 10 10 3 3 4 5 2	1 3 3 2 0 0 1 0 1 0	2 1 0 1 1 1 1 0 0 0 1	1 1 1 0 1 0 0 0 0 2	0 0 0 2 0 0 0 0 0 0 2	18 15 13 15 15 15 18 17 21 21 12 13 15
Parrish LeDee Saunders Butler Waters Pal Trammell Byrd Heide Davis Johnson Jr. Schwarz	* * *	3-9 7-11 1-3 3-6 6-10 3-5 3-4 1-3 2-4 1-3 1-1 0-3	0-4 1-1 0-2 3-3 0-0 1-2 0-1 0-0 1-3 0-0 0-2	1-1 2-2 2-2 0-0 4-4 3-4 1-1 1-1 0-0 2-2 0-0 0-0	2 6 3 1 1 3 0 6 9 9 2 8 8 1	2 0 1 3 2 1 0 2 3 0	7 17 4 6 14 10 10 3 4 5 5 2 0	1 0 3 2 0 0 1 0 1 0 1 0 0	2 1 0 1 1 1 1 0 0 0 1 3	1 1 1 0 1 0 0 0 0 2 0	0 0 0 2 0 0 0 0 0 0 0 2 0 0 0 0 0 0 0	18 15 13 15 15 15 18 17 21 17 21 12 13 15 9
Parrish LeDee Saunders Butler Waters Pal Trammell Byrd Heide Davis Johnson Jr. Schwarz Alger	* * *	3-9 7-11 1-3 3-6 6-10 3-5 3-4 1-3 2-4 1-3 2-4 1-3 1-1 0-3 0-5	0-4 1-1 0-2 3-3 0-0 1-2 0-1 0-0 1-3 0-0 0-2 0-2 0-2	1-1 2-2 2-2 0-0 4-4 3-4 1-1 0-0 2-2 0-0 0-0 0-0 2-2	2 6 3 1 1 3 0 6 9 9 2 8 8 1 2	2 0 1 3 2 1 0 2 3 0 0 0	7 17 4 6 14 10 10 3 4 5 5 2 0 0 2	1 0 3 2 0 0 1 0 1 0 0 1 0 0 1	2 1 0 1 1 1 1 0 0 0 1 3 0	1 1 1 0 1 0 0 0 0 2 0 0 0 0	0 0 0 2 0 0 0 0 0 0 2 0 0 0 0 0 0 0 0	18 15 13 15 15 15 18 17 21 21 12 13 15 9 8
Parrish LeDee Saunders Butler Waters Pal Trammell Byrd Heide Davis Johnson Jr. Schwarz Alger Lawin	* * *	3-9 7-11 1-3 3-6 6-10 3-5 3-4 1-3 2-4 1-3 1-1 0-3 0-5 2-4	0-4 1-1 0-2 3-3 0-0 1-2 0-1 0-0 1-3 0-0 0-2 0-2 0-2 1-2	1-1 2-2 2-2 0-0 0-0 4-4 3-4 1-1 0-0 2-2 0-0 0-0 2-2 0-0 0-0 2-2 1-2	2 6 3 1 1 3 0 6 9 9 2 8 1 2 8 1 2 0	2 0 1 0 3 2 1 0 2 3 0 0 0 0 0	7 17 4 6 14 10 10 3 4 5 2 0 0 2 6	1 0 3 2 0 0 1 0 1 0 0 1 0 0 1 0 0	2 1 0 1 1 1 0 0 1 3 0 0 0	1 1 1 0 1 0 0 0 0 2 0 0 0 0 0 0	0 0 0 2 0 0 0 0 0 0 2 0 0 0 0 0 0 0 0 0	18 15 13 15 15 15 18 17 21 21 21 21 21 3 3 15 9 9 8 8 6

Halftime: San Diego State 52, Saint Katherine 22. FG%: San Diego State 45.8, Saint Katherine 32.8. 3FG%: Saint Katherine 35.7, San Diego State 30.4. FT%: Saint Katherine 100.0, San Diego State 90.0. Officials: Verne Harris, Michaael Majica, Randy Richardson. Technicals: Saint Katherine teum (2nd, 1:29).

Stanford		FG	3FG	FT	R	F	TP	A	TO	s	B	MP
Angel	*	3-5	1-2	3-3	6	3	10	2	1	0	0	33
Raynaud	*	6-9	0-1	3-3	7	3	15	1	2	1	0	32
Bynum	*	1-6	1-3	2-2	2	3	5	3	3	0	0	26
Stojakovic	*	2-9	0-3	2-2	3	0	6	1	3	0	0	21
M. Jones	*	4-6	0-2	6-7	2	0	14	3	1	1	0	34
Carlyle		1-7	0-5	0-0	3	1	2	0	2	0	1	17
Gealer		3-7	1-4	0-0	4	4	7	1	1	1	0	22
Murrell		0-0	0-0	0-0	2	2	0	0	0	0	1	11
Keefe		0-0	0-0	1-2	1	0	1	0	0	0	0	4
Thompson		0-0	0-0	0-0	0	1	0	0	0	0	0	1
TEAM					2				3			
Totals	2	20-49	3-20	17-19	32	17	60	11	16	3	2	200
San Dieao	Stat	e FG	3FG	FT	R	F	TP	A	то	s	В	MP
<u>San Diego</u> Parrish	Stat *	e FG 4-9	3FG 1-4	FT 1-3	R 5	F 4	TP 10	A 3	TO	S 2	B 0	<u>MP</u> 30
						-					-	
Parrish	*	4-9	1-4	1-3	5	4	10	3	0	2	0	30
Parrish LeDee	*	4-9 5-8	1-4 0-1	1-3 6-8	5	4	10 16	3 2	0	2 1	0	30 22
Parrish LeDee Saunders	* * *	4-9 5-8 1-4	1-4 0-1 0-3	1-3 6-8 0-0	5 4 5	4 3 2	10 16 2	3 2 0	0 0 0	2 1 0	0 1 0	30 22 20
Parrish LeDee Saunders Butler	* * *	4-9 5-8 1-4 7-13	1-4 0-1 0-3 3-6	1-3 6-8 0-0 1-4	5 4 5 0	4 3 2 1	10 16 2 18	3 2 0 4	0 0 0 1	2 1 0 4	0 1 0 1 1 1	30 22 20 32
Parrish LeDee Saunders Butler Waters	* * *	4-9 5-8 1-4 7-13 4-12	1-4 0-1 0-3 3-6 0-4	1-3 6-8 0-0 1-4 0-0	5 4 5 0 3	4 3 2 1 1	10 16 2 18 8	3 2 0 4 3	0 0 0 1	2 1 0 4 0	0 1 0 1 0 1 0 0	30 22 20 32 33
Parrish LeDee Saunders Butler Waters Heide	* * *	4-9 5-8 1-4 7-13 4-12 0-2	1-4 0-1 0-3 3-6 0-4 0-0	1-3 6-8 0-0 1-4 0-0 0-0	5 4 5 0 3 7	4 3 2 1 1 1	10 16 2 18 8 0	3 2 0 4 3 0	0 0 1 1 0	2 1 0 4 0 0	0 1 0 1 0 1 0	30 22 20 32 33 17
Parrish LeDee Saunders Butler Waters Heide Pal	* * *	4-9 5-8 1-4 7-13 4-12 0-2 2-2	1-4 0-1 0-3 3-6 0-4 0-0 2-2	1-3 6-8 0-0 1-4 0-0 0-0 0-0	5 4 5 0 3 7 2	4 3 2 1 1 1 3	10 16 2 18 8 0 6	3 2 0 4 3 0 0	0 0 1 1 0 3	2 1 0 4 0 0 0	0 1 0 1 0 1 0	30 22 20 32 33 17 12 25 9
Parrish LeDee Saunders Butler Waters Heide Pal Trammell	* * *	4-9 5-8 1-4 7-13 4-12 0-2 2-2 1-4	1-4 0-1 0-3 3-6 0-4 0-0 2-2 0-3	1-3 6-8 0-0 1-4 0-0 0-0 0-0 0-0 0-0 4-4	5 4 5 0 3 7 2 1 2 0	4 3 2 1 1 1 3 2	10 16 2 18 8 0 6 6	3 2 0 4 3 0 0 2	0 0 1 1 0 3 0	2 1 0 4 0 0 0 0 0	0 1 0 1 0 1 0 0 0	30 22 20 32 33 17 12 25
Parrish LeDee Saunders Butler Waters Heide Pal Trammell Byrd	* * *	4-9 5-8 1-4 7-13 4-12 0-2 2-2 1-4 3-6	1-4 0-1 0-3 3-6 0-4 0-0 2-2 0-3 2-4	1-3 6-8 0-0 1-4 0-0 0-0 0-0 4-4 0-0	5 4 5 0 3 7 2 1 2	4 3 2 1 1 1 3 2 3	10 16 2 18 8 0 6 6 8	3 2 0 4 3 0 0 0 2 0	0 0 1 1 0 3 0 1	2 1 0 4 0 0 0 0 0 2	0 1 0 1 0 1 0 0 0 0	30 22 20 32 33 17 12 25 9

Halftime: San Diego State 34, Stanford 32. FG%: San Diego State 45.0, Stanford 40.8. 3FG%: San Diego State 29.6, Stanford 15.0. FT%: Stanford 89.5, San Diego State 63.2. Officials: Paul Szelc, Deron White, Glen Mayberry. Technicals: None.



GAME 13 San Diego State 84 No. 13 Gonzaga 74

Dec. 29, 2023 | Spokane, Wash. McCarthey Athletic Center | Att.: 6,000

SPOKANE, Wash. – Reese Waters scored 15 of his 22 points in the second half, Jaedon LeDee added 20 points, and San Diego State used a big second half to beat No. 13 Gonzaga 84-74 on Friday night.

The Aztecs (11-2) won their fourth straight and dominated long stretches late in the first half and early in the second half to take the nonconference matchup between two of the better programs on the West Coast.

"We're definitely happy. We came into a hostile environment, a team that's really good, ranked high and we came out and did what we were supposed to do," Waters said. "I think we're a really good team. We had two losses unfortunately but I don't think that defines who we are as a team."

San Diego State handed Gonzaga (9-4) its first nonconference loss on its home floor since falling to UCLA on Dec. 12, 2015. It was just the third home loss overall for the Zags since the start of the 2017 season and their first double-digit home loss since falling to Illinois 85-74 in December 2012.

"I thought we fought and hung in there and battled and played with great spirit, but we didn't play smart enough during this whole game," Gonzaga coach Mark Few said. "They deserve a lot of credit to come on the road and they played great."

After reaching the national title game last season, the Aztecs played a difficult nonconference schedule and lost road games at No. 14 BYU and at Grand Canyon. Winning at Gonzaga will likely be significant for San Diego State's NCAA tournament resume come March.

"We challenged ourselves. Most teams play a lot of these games at neutral sites and we decided we were going to go to Grand Canyon, we were going to go to BYU, we were going to go to Gonzaga and challenge ourselves," San Diego State head coach Brian Dutcher said.

Darrion Trammell added a season-high 17 points, including 15 in the first half and kept the Aztecs hanging around through some early struggles. But it was the end of the first half and start of the second half where the Aztecs took control and built a big enough lead to withstand Gonzaga's late rally.

San Diego	Stat	e FG	3FG	FT	R	F	TP	A	TO	S	B	MP
<u>Parrish</u>	*	1-6	0-3	0-0	1	2	2	1	0	0	1	16
LeDee	*	5-12	1-1	9-12	7	3	20	3	3	0	0	33
Saunders	*	2-5	0-3	0-0	5	3	4	1	1	1	0	15
Butler	*	2-4	0-1	0-0	2	4	4	1	3	1	0	11
Waters	*	8-11	3-5	3-4	5	0	22	2	0	2	0	35
Pal		2-4	0-1	0-0	4	2	4	0	0	0	1	26
Trammell		7-13	3-7	0-0	1	1	17	1	1	0	1	33
Byrd		4-8	1-4	0-0	4	1	9	0	1	1	0	23
Heide		1-1	0-0	0-0	2	1	2	0	1	0	0	7
TEAM					2				1			
Totals		32-64	8-25	12-16	33	17	84	9	11	5	3	200
Gonzaga		FG	3FG	FT	R	F	TP	A	TO	s	В	MP
Ike	*	8-13	0-0	4-6	10	2	20	0	3	2	0	31
Watson	*	6-10	1-1	3-5	4	4	16	3	1	3	0	40
Nembhard	*	5-14	0-5	5-7	5	2	15	9	5	1	0	40
Stromer	*	1-3	1-2	2-2	4	1	5	1	1	0	0	21
	*	2-9	2-4	1-1	4	1	7	1	2	1	0	39
Hickman	~	L-1				•	9	0	1	0	1	20
Hickman	-	2-6	1-5	4-4	2	3	7					
	-		1-5 0-2	4-4 0-0	2	3	2	Ö	0	Ő	i	8
Hickman Gregg	-	2-6						-	0	-	1	
Hickman Gregg Huff		2-6 1-4	0-2	0-0	1	0	2	0		0	<u> </u>	8

Halftime: San Diego State 38, Gonzaga 37. FG%: San Diego State 50.0, Gonzaga 42.4. 3FG%: San Diego State 32.0, Gonzaga 26.3. FT%: Gonzaga 76.0, San Diego State 75.0. Officials: Mike Reed, Michael Irving, Doug Shows. Technicals: Stromer, Gonzaga (2nd, 15:09), Pal, San Diego State (2nd, 0:05).



GAME 14 San Diego State 74 Fresno State 47

Jan. 3, 2024 | San Diego, Calif. Viejas Arena | Att.: 12,414

SAN DIEGO – San Diego State opened Mountain West play with a commanding 74-47 win over Fresno State on Wednesday night. The 27-point victory is the second-largest margin of victory for the Aztecs in series history.

The Aztecs (12-2, 1-0 Mountain West) had three scorers in double-figures led by Jaedon LeDee's 21, his eighth 20-point game this season. Micah Parrish and Lamont Butler each added 11 points in the victory. Parrish also pulled down a game high seven rebounds while Butler dished out a game high four assists.

As a team, SDSU shot 53% from the field while holding Fresno State to 35% shooting. The Aztecs also dominated the glass, 39-28 with 31 coming on the defensive end.

Fresno State (7-7, 0-1 MW) put points on the board first, but the Scarlet and Black responded with a 9-0 run to put them in front by eight. From there, SDSU never looked back taking a 13-point lead into halftime.

Similar to how the night started, the Bulldogs scored first coming out of the break, but the Aztecs responded with another huge scoring run to give themselves a 20-point advantage by the first media timeout of the second half.

The lead never dropped below 20 the rest of the night as the Aztecs cruised to a 74-47 win for their ninth consecutive victory over Fresno State.

It also marks the largest margin of victory over the Bulldogs since Jan 6, 1940, the second-ever meeting between the two programs.

Up next for San Diego State is UNLV on Saturday. Tip-off from Steve Fisher Court at Viejas Arena will be at 1 p.m. on CBS.

Fresno Sta	_	FG	3FG	FT	R	F	TP	A	TO	S	B	MP
Andre	*	1-4	0-1	1-6	1	1	3	2	4	0	0	26
Boakye	*	3-5	0-0	0-1	5	5	6	0	0	0	1	20
Hill	*	2-8	1-2	2-2	2	3	7	0	1	1	0	27
Pope	*	3-5	0-1	0-0	2	0	6	2	0	0	0	22
DuSell	*	4-9	2-5	0-0	1	1	10	0	1	0	0	29
Yap Jr.		1-6	0-2	0-0	2	3	2	1	2	0	0	13
Colimerio		1-2	0-0	0-0	5	0	2	2	2	2	0	27
Weaver		3-9	1-3	1-2	2	0	8	0	0	0	0	16
Taveras		1-5	0-0	0-2	1	3	2	0	1	0	0	14
Geneste Jr.		0-1	0-0	1-2	2	1	1	0	0	0	0	5
Vasquez Jr.		0-1	0-1	0-0	1	0	0	0	0	1	0	2
TEAM					4				1			
Totals		19-55	4-15	5-15	28	17	47	7	12	4	1	200
<u>San Diego</u>			3FG	FT	R	F	TP	A	TO	s	B	MP
Parrish	*	5-9	1-4	0-0	7	2	11	2	1	0	0	28
LeDee	*	9-12	0-1	3-4	1	2	21	2	0	1	1	25
Saunders	*	3-7	1-4	0-0	4	2	7	1	1	1	0	21
Butler	*	4-8	1-4	2-2	1	0	11	4	0	1	0	24
Waters	*	0-3	0-2	0-0	2	1	0	0	1	0	0	10
Pal		2-2	1-1	1-2	6	2	6	2	5	0	2	19
Trammell		4-9	0-2	1-1	4	0	9	0	0	1	0	28
Byrd		1-1	1-1	0-0	2	0	3	2	1	0	1	8
		2-3	0-1	1-1	4	2	5	0	0	0	0	13
Heide		0-2	0-1	1-2	2	2	1	0	0	0	1	10
Davis						0	0	0	0	0	1	6
Davis Johnson Jr.		0-0	0-0	0-0	0	-						
Davis Johnson Jr. Lawin		0-0	0-0 0-1	0-0	1	0	0	0	0	0	0	4
Davis Johnson Jr. Lawin Alger		0-0 0-1 0-0	0-0 0-1 0-0	0-0 0-0	1	0	Ō	0	1	Ō	0	2
Davis Johnson Jr. Lawin Alger Schwarz		0-0	0-0 0-1	0-0	1 0 0	0			1			
Davis Johnson Jr. Lawin Alger		0-0 0-1 0-0	0-0 0-1 0-0	0-0 0-0	1	0	Ō	0	1	Ō	0	2

Halftime: San Diego State 39, Fresno State 26. FG%: San Diego State 52.6, Fresno State 34.5. 3FG%: Fresno State 26.7, San Diego State 22.7. FT%: San Diego State 75.0, Fresno State 33.3. Officials: Gregory Nixon, DG Nelson, Mike Littlewood. Technicals: None.

UNIV		FG	3FG	FT	R	F	TP	A	TO	s	В	MP
Hill	*	3-5	0-1	0-0	2	1	6	1	1	1	0	14
Ka. Boone	*	3-5	0-0	2-2	1	3	8	2	4	1	1	27
Webster	*	3-10	3-8	0-0	2	3	9	2	1	0	0	31
Thomas Jr.	*	6-15	1-6	0-4	3	2	13	5	1	2	0	38
Rodriguez	*	5-13	3-8	0-0	5	5	13	0	1	1	1	32
Cottrell		0-0	0-0	0-0	0	1	0	0	0	0	0	3
Ke. Boone		1-4	1-4	3-4	6	5	6	0	2	0	0	21
Johnson III		0-3	0-3	0-0	0	0	0	0	0	0	0	13
Whaley Jr.		2-3	0-0	2-2	5	4	6	0	2	2	1	18
Nowell		0-0	0-0	0-0	2	0	0	0	0	0	0	2
TEAM					2				2			
Totals		23-58	8-30	7-12	28	24	61	10	14	7	3	200
					_	_		-			_	
<u>San Diego</u>			3FG	FT	R	F	TP	A	TO	s	B	MP
Parrish	*	5-8	2-5	2-2	2	2	14	0	1	3	0	25
Parrish LeDee	*	5-8 8-14	2-5 0-1	2-2 4-9	2 11	2	14 20	0 0	1 4	3 3	0	25 33
Parrish	* *	5-8	2-5	2-2	2	2 3 1	14 20 5	0 0 2	1	3 3 0	0	25 33 20
Parrish LeDee Saunders Butler	*	5-8 8-14	2-5 0-1 1-2 0-1	2-2 4-9	2 11 2 0	2 3 1 3	14 20 5 5	0 0	1 4	3 3 0 0	0	25 33 20 28
Parrish LeDee Saunders	* *	5-8 8-14 1-2	2-5 0-1 1-2	2-2 4-9 2-2	2 11 2 0 2	2 3 1 3 2	14 20 5	0 0 2	1 4 2 1 1	3 3 0 0 2	0 0 1	25 33 20 28 29
Parrish LeDee Saunders Butler	* * *	5-8 8-14 1-2 1-3	2-5 0-1 1-2 0-1	2-2 4-9 2-2 3-4	2 11 2 0	2 3 1 3	14 20 5 5	0 0 2 3	1 4 2 1	3 3 0 0	0 0 1 0	25 33 20 28
Parrish LeDee Saunders Butler Trammell	* * *	5-8 8-14 1-2 1-3 3-10	2-5 0-1 1-2 0-1 1-3	2-2 4-9 2-2 3-4 3-3	2 11 2 0 2	2 3 1 3 2	14 20 5 5 10	0 0 2 3 1	1 4 2 1 1	3 3 0 0 2	0 0 1 0 0	25 33 20 28 29
Parrish LeDee Saunders Butler Trammell Waters	* * *	5-8 8-14 1-2 1-3 3-10 2-6	2-5 0-1 1-2 0-1 1-3 0-1	2-2 4-9 2-2 3-4 3-3 3-3	2 11 2 0 2 2	2 3 1 3 2 2 2	14 20 5 5 10 10	0 0 2 3 1 1	1 4 2 1 1 1	3 3 0 0 2 2 2	0 0 1 0 0 0	25 33 20 28 29 22
Parrish LeDee Saunders Butler Trammell Waters Byrd	* * *	5-8 8-14 1-2 1-3 3-10 2-6 2-3	2-5 0-1 1-2 0-1 1-3 0-1 1-2	2-2 4-9 2-2 3-4 3-3 3-3 3-3 2-2	2 11 2 0 2 2 4	2 3 1 3 2 2 2 0	14 20 5 5 10 10 7	0 0 2 3 1 1 0	1 4 2 1 1 1 1	3 0 0 2 2 0	0 0 1 0 0 0 0	25 33 20 28 29 29 22 16
Parrish LeDee Saunders Butler Trammell Waters Byrd Pal	* * *	5-8 8-14 1-2 1-3 3-10 2-6 2-3 0-2	2-5 0-1 1-2 0-1 1-3 0-1 1-2 0-1	2-2 4-9 2-2 3-4 3-3 3-3 2-2 7-8	2 11 2 0 2 2 4 6	2 3 1 3 2 2 2 0 3	14 20 5 5 10 10 7 7	0 2 3 1 1 0 0	1 2 1 1 1 1 3	3 0 0 2 2 0 0	0 0 1 0 0 0 1 0	25 33 20 28 29 22 16 20
Parrish LeDee Saunders Butler Trammell Waters Byrd Pal Heide	* * *	5-8 8-14 1-2 1-3 3-10 2-6 2-3 0-2 0-2 0-0	2-5 0-1 1-2 0-1 1-3 0-1 1-3 0-1 1-2 0-1 0-0	2-2 4-9 2-2 3-4 3-3 3-3 2-2 7-8 0-0	2 11 2 0 2 2 4 6 2	2 3 1 3 2 2 0 3 2	14 20 5 5 10 10 7 7 0	0 0 2 3 1 1 0 0 0	1 2 1 1 1 1 3 0	3 0 0 2 2 0 0 0	0 0 1 0 0 0 1 0 1 0	25 33 20 28 29 22 16 20 5

Halftime: San Diego State 35, UNLV 25. FG%: San Diego State 45.8, UNLV 39.7. 3FG%: San Diego State 31.3, UNLV 26.7. FT%: San Diego State 76.7, UNLV 58.3. Officials: Michael Reed, Eric Curry, Kristyne Esparza. Technicals: None.

<u>GAME 15</u> San Diego State 72 UNLV 61

Jan. 6, 2024 | San Diego, Calif. Viejas Arena | Att.: 12,414

SAN DIEGO – San Diego State took control from the opening tip and never looked back in a 72-61 victory over UNLV on Saturday afternoon.

Jaedon LeDee led the game with 20 points and 11 rebounds for his seventh double-double of the season. The senior forward nearly had the double-double in the first half alone with 11 points and eight boards at the half.

Micah Parrish and Darrion Trammell each reached double-figures as well with 14 and 10, respectively.

The Aztecs (13-2, 2-0 Mountain West) jumped out to a commanding 15-point lead through the first seven minutes of the contest. In that stretch, they shot 6-of-9 (66.7%) from the field while the defense held the Rebels (7-6, 0-1 MW) to a measly 1-of-11 (9.1%). At the break, the SDSU defense was holding UNLV to just 14% shooting from the field leading to a 10-point advantage for the Scarlet and Black.

UNLV came out of halftime with a 13-6 scoring run to shrink the Aztec lead to six points, but that is the closest they would get as San Diego State took their advantage back into double-digits and cruised the rest of the way for the 71-61 victory.

Up next for San Diego State is their first road competition of Mountain West play as they head to San Jose State for a matchup with the Spartans. Tip will be at 8 p.m. on CBS Sports Network.



GAME 16 No. 19 San Diego State 81 San Jose State 78

Jan. 9, 2024 | San Jose, Calif. The Event Center | Att.: 4,299

SAN JOSE, Calif. – Jaedon LeDee had 31 points and 10 rebounds, and No. 19 San Diego State held off San Jose State 81-78 on Tuesday night for its seventh straight win.

LeDee, the Mountain West's leading scorer at 21.4 points per game, has scored at least 20 in four straight games.

"Just credit to the work and my God-given ability," LeDee said. "Coaches put me in great positions to be successful, and credit to them as well."

Lamont Butler added 16 points and Micah Parrish had 13 for the Aztecs (14-2, 3-0 Mountain West).

Jay Pal scored 10 points and blocked a potential tying layup by Trey Anderson with three seconds remaining to secure the victory for San Diego State.

"He went from goat, and I'm not saying greatest of all-time, to hero," Aztecs coach Brian Dutcher joked. "He basically messed the (defensive) switch up. ... To his credit, he kept playing and made a timely block."

Alvaro Cardenas led the Spartans (7-9, 0-3) with 21 points and six assists, but San Jose State lost its third in a row.

Myron Amey Jr. added 20 points and Tibet Gorener had 15.

San Jose State forced a shot clock violation with 13.6 seconds remaining to get the ball trailing 80-78. Cardenas found Anderson inside, but Pal swatted away his layup attempt and Butler recovered the loose ball for the Aztecs.

Butler was fouled and made one of two free throws. Diogo Seixas attempted a full-court heave for the tie but missed wide left.

"As crazy as it may sound, this is exactly how I thought the game would go," Dutcher said. "They're dynamic offensively. ... Tim Miles has got a good team this year. They just have not won the close game. And that's the difference between having the year we're having and the year they're having."

San Diego State won the rebound battle 37-28 and outscored San Jose State 38-24 in the paint.

The game featured 15 lead changes and 14 ties.

The Aztecs have won 12 in a row against the Spartans and 18 of 19 since San Jose State joined the Mountain West in 2013.

The Aztecs survived a scare to keep a couple of streaks alive. They've won 19 straight games when leading at halftime and 19 in a row when leading with five minutes remaining. San Diego State led 42-41 at the half and 70-67 with five minutes left.

San Diego Sta	nte F	G 3FG	FT	R	F	TP	Α	TO	s	В	MP
Parrish *	5-	9 1-4	2-4	1	4	13	3	0	1	1	27
LeDee *	8-1	4 1-2	14-19	10	3	31	2	3	0	0	36
Saunders *	1-	5 0-3	0-0	5	1	2	1	2	2	0	13
Butler *	6-1	0 2-4	2-3	2	0	16	1	1	1	0	30
Waters *	3-	8 1-3	0-0	1	1	7	1	0	0	1	34
Pal	3-	<u>6 1-1</u>	3-3	9	4	10	0	0	0	2	22
Trammell	0-	3 0-1	0-0	0	3	0	2	0	0	0	20
Byrd	0-	1 0-0	0-0	3	2	0	0	0	0	0	13
Heide	1-	1 0-0	0-0	1	1	2	0	1	0	0	4
TEAM				5				1			
Totals	27-5	7 6-18	21-29	37	19	81	10	8	4	4	200
<u>San Jose Sta</u>	ite F	G 3FG	FT	R	F	TP	A	то	s	B	MP
San Jose Sta Gorener *			FT 3-5	R 2	F 3	TP 15	A 0	TO	S 0	B 0	<u>MP</u> 35
	4-	9 4-8							-		
Gorener * T. Anderson * Diongue *	4- 3-1 1-	9 <u>4-8</u> 10-3	3-5	2 6 4	3 3 5	15 11 2	0 3 0	1 0 1	0 1 0	0	35 36 13
Gorener * T. Anderson *	4- 3-1 1-	9 4-8 1 0-3 1 0-0	3-5 5-5	2	3 3 5 2	15 11	0	1 0 1 3	0	0	35 36 13 36
Gorener * T. Anderson * Diongue *	4- 3-1 1- 5-1	9 4-8 1 0-3 1 0-0 2 2-7	3-5 5-5 0-0	2 6 4	3 3 5 2 2	15 11 2	0 3 0 2 6	1 0 1	0 1 0 2 0	0 0 0 0 0	35 36 13 36 39
Gorener * T. Anderson * Diongue * Amey Jr. *	4- 3-1 1- 5-1	9 4-8 1 0-3 1 0-0 2 2-7 3 3-7	3-5 5-5 0-0 8-8	2 6 4 3	3 3 5 2	15 11 2 20	0 3 0 2	1 0 1 3	0 1 0 2	0 0 0 0	35 36 13 36
Gorener * T. Anderson * Diongue * Amey Jr. * Cardenas *	4- 3-1 1- 5-1 6-1	9 4-8 1 0-3 1 0-0 2 2-7 3 3-7 0 0-0	3-5 5-5 0-0 8-8 6-6	2 6 4 3 4	3 3 5 2 2	15 11 2 20 21	0 3 0 2 6	1 0 1 3 2	0 1 0 2 0	0 0 0 0 0	35 36 13 36 39
Gorener * T. Anderson * Diongue * Amey Jr. * Cardenas * Humer	4- 3-1 1- 5-1 6-1 0-	9 4-8 1 0-3 1 0-0 2 2-7 3 3-7 0 0-0 2 0-0	3-5 5-5 0-0 8-8 6-6 0-0	2 6 4 3 4 1	3 3 5 2 2 2 4	15 11 2 20 21 0	0 3 0 2 6 0	1 0 1 3 2 1	0 1 0 2 0 0	0 0 0 0 0 0	35 36 13 36 39 12
Gorener * T. Anderson * Diongue * Amey Jr. * Cardenas * Humer G. Anderson	4- 3-1 5-1 6-1 0- 2-	9 4-8 1 0-3 1 0-0 2 2-7 3 3-7 0 0-0 2 0-0 2 0-0 6 0-2	3-5 5-5 0-0 8-8 6-6 0-0 0-0	2 6 4 3 4 1 0 2 1	3 3 5 2 2 2 4 0	15 11 20 20 21 0 4	0 3 0 2 6 0 0	1 0 1 3 2 1 0 0 0	0 1 0 2 0 0 0	0 0 0 0 0 0 0	35 36 13 36 39 39 12 9
Gorener * T. Anderson * Diongue * Amey Jr. * Cardenas * Humer G. Anderson Seixas	4- 3-1 5-1 6-1 0- 2- 2-	9 4-8 1 0-3 1 0-0 2 2-7 3 3-7 0 0-0 2 0-0 2 0-0 6 0-2	3-5 5-5 0-0 8-8 6-6 0-0 0-0 1-1 0-0	2 6 4 3 4 1 0 2	3 3 5 2 2 2 4 0 3	15 11 2 20 21 0 4 5	0 3 0 2 6 0 0 0	1 0 1 3 2 1 0 0	0 1 0 2 0 0 0 0 0 0	0 0 0 0 0 0 0 0 0	35 36 13 36 39 12 9 16

Halftime: San Diego State 42, San Jose State 41. FG%: San Diego State 47.4, San Jose State 42.6. 3FG%: San Diego State 33.3, San Jose State 33.3. FT%: San Jose State 92.0, San Diego State 72.4. Officials: Verme Harris, Courtney Holmes, Frank Harvey. Technicals: Trammell, San Diego State (1st, 11:32).



<u>GAME 17</u> New Mexico 88 No. 19 San Diego State 70

Jan. 13, 2024 | Albuquerque, N.M. The Pit | Att.: 15,437

ALBUQUERQUE, N.M. – Jaelen House scored 26 points as New Mexico beat No. 19 San Diego State 88-70 Saturday, ending the Aztecs' seven-game winning streak.

"Hats off to the Lobos. They've done what they're supposed to do. They held home court in the Mountain West," said Head Coach Brian Dutcher following the game. "We're going to have an NBA mentality. We're going to learn from up, we're going to put it behind us. We'll get ready for Nevada and our next game."

Jamal Mashburn Jr. added 19 for New Mexico (14-3, 2-2) and JT Toppin had 17 points and 16 rebounds.

Jaedon LeDee led the Aztecs (14-3, 3-1) with 15 points while Miles Byrd scored a career-high 13 points and Darrion Trammell chipped in 12.

The difference in the game was at the foul line, where the Lobos made 21 of 31 attempts. San Diego State was 11 of 20.

The Aztecs struggled with foul issues throughout the game, with starters Lamont Butler, Reese Waters and Micah Parrish spending significant time on the bench.

"I mean, obviously, we saw a couple guys I haven't seen, but it's a hard job. Officiating is a hard job," added Dutcher. "They do the best they can and sometimes the environment affects them too. Sometimes it doesn't, but I thought they did as good a job as they could. Obviously, we're wishing we got to the foul line more in the first half. Especially Jaedon [LeDee], he draws a lot of contact and just because you're big and strong doesn't mean you're not getting fouled. They just don't want to call as much when you're big and strong. Hopefully he'll get some more calls in our next game."

The game turned with five minutes remaining in the first half when New Mexico went on a 17-0 run, reversing a 35-23 San Diego State lead that was built on two 8-2 runs.

Trailing 40-37 at the half, the Aztecs never got any closer after the break. The Lobos took control with an 11-1 run seven minutes into the half and their advantage never fell below double digits.

San Diego State hosts Nevada at 8 p.m. PT on Wednesday night at Viejas Arena. There will be a halftime ceremony to hang the jerseys of Michael Cage, Milky Phelps and Judy Porter in the rafters of Viejas Arena next to Kawhi Leonard's #15 jersey. The game will be broadcast on CBS Sports Network and San Diego Sports 760.

San Diego Sta	te FG	3FG	FT	R	F	TP	A	TO	S	B	MP
Parrish *	2-7	0-3	2-2	5	5	6	1	2	0	0	17
LeDee *	6-15	0-0	3-3	6	1	15	4	4	0	0	36
Saunders *	2-4	1-2	0-0	4	1	5	2	0	0	0	23
<u>Butler</u> *	2-5	0-1	3-6	0	4	7	5	2	1	0	27
Waters *	2-8	2-5	0-1	9	3	6	0	0	1	0	26
Trammell	5-11	1-5	1-2	2	2	12	3	2	2	0	31
Pal	1-4	0-2	2-3	4	1	4	0	2	0	1	17
Byrd	5-9	3-4	0-1	3	4	13	0	0	2	0	19
Heide	1-1	0-0	0-2	2	1	2	0	0	0	0	4
TEAM				2				1			
Totals	26-64	7-22	11-20	37	22	70	15	13	6	1	200
New Mexico	FG	3FG	FT	R	F	TP	A	TO	S	B	MP
<u>Toppin *</u>	8-15	0-1	1-10	16	3	17	1	1	2	5	31
<u>Jr. Joseph *</u>	1-3	0-0	0-0	8	4	2	0	0	1	5	26
<u>Dent</u> *	1-8	0-3	4-4	4	1	6	4	2	0	1	34
<u>Mashburn Jr. *</u>	7-17	1-6	4-4	4	2	19	2	3	0	0	30
House *	7-16	4-9	8-8	6	3	26	5	1	3	1	33
<u>Washington</u>	2-4	0-2	0-0	3	2	4	0	1	2	1	17
Amzil	3-4	2-3	4-5	4	3	12	0	2	0	1	19
<u>Baker Jr.</u>	0-0	0-0	0-0	0	0	0	0	0	0	0	4
<u>Mushila</u>	0-0	0-0	0-0	0	0	0	0	0	0	0	1
Forsling	1-1	0-0	0-0	0	0	2	0	0	0	0	4
Webb	0-0	0-0	0-0	0	0	0	0	0	0	0	1
TEAM				2				0			
Totals	30-68	7-24	21-31	47	18	88	12	10	8	14	200

Halftime: New Mexico 40, San Diego State 37. FG%: New Mexico 44.1, San Diego State 40.6. 3FG%: San Diego State 31.8, New Mexico 29.2. FT%: New Mexico 67.7, San Diego State 55.0 Officials: Mike Littlewood, Chance Moore, Tommy Johnson. Technicals: Anzil, New Mexico (2nd, 11:52); House, New Mexico (2nd, 2:00); Parrish, San Diego State (2nd, 2:00).



GAME 18 San Diego State 71 Nevada 59

Jan. 17, 2024 | San Diego, Calif. Viejas Arena | Att.: 12,414

SAN DIEGO — San Diego State topped Nevada 71-59 on Wednesday night to move to a perfect 12-0 against the Wolf Pack in Viejas Arena during the Mountain West era.

The Aztecs (15-3, 4-1 Mountain West) dominated the glass, outrebounding the Wolf Pack (15-3, 2-2 MW) 44-25 including a 20-7 advantage on the offensive end. San Diego State also owned a 15-2 advantage in fast break points and made 22 free throws compared to Nevada's seven from the stripe.

The game started with a Nevada score on the first possession of the night, but the Aztecs responded with 10 unanswered points to take control early. They would have a hot hand for the entirety of the first half, shooting 52.0% (13-of-25) from the field while holding the Wolf Pack to 37.5% (9-of-24) including 0-of-10 from beyond the arc. It led to a 14-point SDSU advantage heading into halftime.

However, Nevada came out of the break red hot, hitting 10 of their first 13 shots in the second half to tie the game with 11 minutes remaining.

In need of a momentum change, Lamont Butler managed a strip steal and fastbreak the other direction for a layup to end the SDSU scoring drought immediately followed by a Reese Waters three-pointer from to force a Nevada timeout.

The Wolf Pack came out of their personal timeout and scored five straight points of their own to even the score once again. After the under-eight media timeout, Jaedon LeDee took over with a 6-0 scoring run by himself to put the Aztecs back in front for good.

San Diego State wrapped up the night on a 18-6 scoring run to polish off their 71-59 triumph for their fourth win in Mountain West play.

LeDee recorded his ninth double-double of the year, leading the game with 22 points and 12 rebounds. It is his sixth game this season with at least 20 points and 10 rebounds.

Waters and Jay Pal nearly recorded double-doubles of their own in the win. Waters finished the night with 14 points and seven rebounds while Pal had eight points and 10 rebounds.

The Aztecs are back on the road for their next game heading into Idaho for a matchup against Boise State. Tipoff will be at 10 a.m. PT on CBS.

Nevada		FG	3FG	FT	R	F	TP	A	TO	S	В	MP
Coleman	*	6-10	4-7	0-2	4	1	16	0	1	1	1	32
Davidson	*	1-4	0-2	0-0	2	3	2	1	1	0	0	25
Hymes	*	3-3	0-0	2-6	3	5	8	0	1	0	0	15
Lucas	*	3-10	1-6	2-2	4	4	9	0	1	2	0	33
Blackshear	*	6-12	0-1	2-5	5	4	14	7	3	3	0	32
Foster		1-3	1-3	0-0	3	4	3	2	1	1	1	23
McIntosh		0-2	0-1	1-2	1	2	1	1	2	0	0	20
Gardner		2-3	0-1	0-0	2	0	4	0	1	0	1	11
Pope		0-0	0-0	0-0	0	2	0	0	0	0	0	2
Rolison		1-4	0-2	0-0	0	0	2	0	1	1	0	6
TEAM					1				2			
Totals		23-51	6-23	7-17	25	25	59	11	14	8	3	200
San Diego	Sta	te FG	3FG	FT	R	F	TP	A	TO	s	В	MP
Parrish	*	2-8	1-5	3-4	3	3	8	2	1	2	0	26
LeDee	*	7-9	0-0	8-12	12	2	22	0	5	3	1	37
Saunders	*	1-5	0-2	0-0	2	2	2	0	0	0	0	22
Butler	*	4-9	0-2	2-6	4	3	10	3	0	2	0	35
Waters	*	3-10	2-6	6-8	7	3	14	1	0	0	0	33
Pal		3-5	1-2	1-2	10	2	8	0	3	0	0	21
Heide		0-0	0-0	0-0	0	1	0	0	0	0	0	6
Byrd		2-7	1-4	2-2	3	1	7	0	3	1	2	20
TÉAM					3				0			

Halftime: San Diego State 38, Nevada 24. FG%: Nevada 45.1, San Diego State 41.5. 3FG%: Nevada 26.1, San Diego State 23.8. FT%: San Diego State 64.7, Nevada 41.2. Officials: Gregory Nixon, Paul Szelc, Deron White. Technicals: None.



GAME 19 Boise State 67 San Diego State 66

Jan. 20, 2024 | Boise, Idaho ExtraMile Arena | Att.: 11,705

BOISE, Idaho – O'Mar Stanley's 17 points helped Boise State defeat San Diego State 67-66 at ExtraMile Arena on Saturday.

Boise State survived a late game comeback by SDSU. The Aztecs went on a 12-4 run over the final two minutes but ran out of time, falling by one. San Diego State's defense held the Broncos to just one made field goal over the final 5:30 of the game.

"Basketball is a game of runs," said Head Men's Basketball Coach Brian Dutcher following the game. "Like I said, we didn't get the stops we needed down the stretch, and they did. We have to get stops. It's a hard thing to do. It's easy to say it's a hard thing to do. We need to get timely stops in close games. I don't want to put down our defense like it wasn't good. It was good. It wasn't good with the game on the line. It wasn't what it needed to be to win on the road."

Stanley added seven rebounds for the Broncos (13-5, 4-1 Mountain West Conference). Roddie Anderson III scored 14 points while going 5 of 15 from the floor, including 1 for 4 from 3-point range, and 3 for 4 from the line. Chibuzo Agbo was 2 of 6 shooting, including 1 for 5 from 3-point range, and went 6 for 8 from the line to finish with 11 points.

The Aztecs (15-4, 4-2) were led by Jaedon LeDee, who recorded 13 points and eight rebounds. Reese Waters added 10 points for San Diego State. In addition, Darrion Trammell had nine points and six rebounds.

Boise State went into the half leading San Diego State 34-31 due to ten points from Stanley in the first half. The game featured ten lead changes but San Diego State only led for three minutes. The Aztecs outscored the Broncos 16-3 on fast breaks and 24-10 off the bench but it was not enough.

SDSU outshot Boise State from the field (43.1 percent-39.3 percent) and the free throw line (84.2 percent-70.0 percent) but the Broncos were better from deep (37.5 percent-25.0 percent). San Diego State had two more rebounds (34-32).

Next up for the Aztecs is a home game against Wyoming at Viejas Arena on Tuesday, January 23 at 6 p.m. The game will be broadcast on CBS Sports Network and San Diego Sports 760.

San Diego Sta	rte FG	3FG	FT	R	F	TP	A	TO	S	B	MP
Parrish *	3-7	1-4	0-0	5	5	7	0	1	0	1	30
LeDee *	4-9	0-1	5-7	8	3	13	1	4	0	1	38
Saunders *	1-3	1-3	0-0	4	1	3	0	0	1	0	18
Butler *	3-6	1-4	2-2	4	3	9	2	2	1	0	29
Waters *	4-8	2-3	0-0	3	0	10	1	2	0	0	26
Trammell	4-8	1-5	0-0	6	1	9	2	0	0	0	25
Pal	1-3	0-1	4-4	3	3	6	0	2	1	1	15
Byrd	0-4	0-3	4-4	1	2	4	0	2	1	0	11
Heide	2-3	0-0	1-2	0	1	5	0	0	0	1	7
Johnson Jr	0-0	0-0	0-0	0	0	0	0	0	0	0	1
TEAM				0				0			
Totals	22-51	6-24	16-19	34	19	66	6	13	4	4	200
Boise State	FG	3FG	FT	R	F	TP	A	TO	s	В	MP
Stanley *	6-10	3-3	2-2	7	3	17	1	4	1	1	33
Degenhart *	5-9	0-1	1-2	4	1	11	0	0	1	0	33
Anderson III *	5-15	1-4	3-4	0	3	14	2	3	1	0	32
Aqbo *	2-6	1-5	6-8	6	3	11	1	2	1	0	33
Rice *	1-8	1-6	1-2	7	4	4	3	1	1	0	33
Martin	1-2	1-1	1-2	3	1	4	2	0	1	0	14
Whiting	1-4	1-2	0-0	0	2	3	2	1	0	0	16
Meadow	1-2	1-2	0-0	0	0	3	0	0	0	0	6
TEAM				5				1			

Halftime: Boise State 34, San Diego State 31. FG%: San Diego State 43.1, Boise State 39.3. 3FG%: Boise State 37.5, San Diego State 25.0. FT%: San Diego State 84.2, Boise State 70.0 Officials: Randy McCall, Eric Curry, Gerry Pollard. Technicals: LeDee, San Diego State (1st, 9:11).



GAME 20 San Diego State 81

Wyoming 65 Jan. 23, 2024 | San Diego, Calif. Viejas Arena | Att.: 12,414

SAN DIEGO — San Diego State put together a dominant second half en route to an 81-65 victory over Wyoming at Steve Fisher Court at Viejas Arena on Tuesday night.

2023-24 RECAPS AND BOX SCORES

After shooting 36.8 percent from the field through the first 20 minutes of play, the Aztecs (16-4, 5-2 Mountain West) shot a blistering 18-of-27 (66.7 percent) in the second half. San Diego State also forced Wyoming (10-9, 3-3 MW) to make 15 turnovers on the night leading to a 19-0 points off turnover advantage.

The night started as a back-and-forth battle as the first half saw 12 lead changes and seven ties. Ultimately, the Aztecs went into the break with a two-point lead, scoring six unanswered to close the half capped off by another Darrion Trammell halftime buzzer beater.

"These guys are veterans. You don't have to say a whole lot at halftime," said Head Coach Brian Dutcher following the win. "We just give them a few adjustments. There's no rah-rah pep talk, they're ready to go. They play hard. They know they play the right way. The ball started going, and Darrion Trammell came in and was dynamic offensively. Lamont tied a career-high tonight with 23 points. These guys are hard to guard. They're very good players, so it's not for me to motivate them, it's for me to put them in positions to be successful."

Reese Waters made the first shot of the second half but Wyoming responded with a 9-0 run on three consecutive three-pointers. However, the Aztecs immediately answered with a 9-0 scoring run of their own to reclaim the lead and never looked back. Outscoring the Cowboys by 21 across the final 17:53 of the game, SDSU cruised to their 81-65 victory.

Lamont Butler recorded his second career game with 20-plus points, leading all scorers and matching his career-high with 23. It is the second time this season he has led the Aztecs in scoring with SDSU winning both contests. He filled out the stat sheet with five rebounds, four assists, and three steals.

Jaedon LeDee scored 17 points in the win, his 17th game this season with 15-plus points this season and had a team-high seven rebounds. Trammell also reached double-figures with 12 points on 5-of-6 shooting from the field.

The Aztecs will have the rest of the week and weekend off from game action as they get ready for a trip to Colorado State next Tuesday, Jan. 30. Tip from Fort Collins will be at 7 p.m. MT (6 p.m. PT).

Wyoming		FG	3FG	FT	R	F	TP	A	TO	S	В	MP
Walters	*	7-15	0-2	4-4	5	4	18	2	3	0	0	31
Powell	*	1-3	0-0	0-0	4	4	2	1	1	0	0	19
Wenzel	*	0-8	0-6	5-6	8	3	5	0	3	0	0	38
Griffin	*	8-16	5-8	1-1	5	0	22	3	3	0	0	40
Kot	*	6-14	4-9	0-0	4	2	16	0	1	0	1	40
Kojenets		0-0	0-0	0-0	1	0	0	1	1	0	0	11
Manyawu		1-1	0-0	0-0	5	1	2	1	2	1	0	20
Combs		0-0	0-0	0-0	1	0	0	0	0	0	0	2
TEAM					6				1			
Totals		23-57	9-25	10-11	39	14	65	8	15	1	1	200
<u>San Diego</u>	Ste	ate FG	3FG	FT	R	F	TP	A	TO	S	B	MP
Parrish	*	3-8	1-5	2-2	3	2	9	2	0	1	2	30
LeDee	*	6-13	1-3	4-7	7	1	17	1	0	2	1	36
<u>Saunders</u>	*	3-9	3-8	0-0	5	0	9	2	0	1	0	22
Butler	*	10-14	2-6	1-2	5	2	23	4	0	3	0	30
Waters	*	3-7	0-3	0-0	0	1	6	0	0	0	0	27
Pal		0-5	0-3	0-0	1	1	0	1	2	1	2	10
Trammell		5-6	1-1	1-1	3	3	12	1	0	1	0	27
Byrd		1-2	0-1	1-1	1	0	3	2	0	1	0	
Heide		0-0	0-0	0-0	1	4	0	0	0	0	1	5
Johnson Jr.		1-1	0-0	0-0	0	1	2	0	0	0	0	3
TEAM					3				0			
Totals		32-65	8-30	9-13	29	15	81	13	2	10	6	200

Halftime: San Diego State 34, Wyoming 32. FG%: San Diego State 49.2, Wyoming 40.4. 3FG%: Wyoming 36.0, San Diego State 26.7. FT%: Wyoming 90.9, San Diego State 69.2. Officials: Tony Padilla, Verne Harris, Doug Shows. Technicals: None.



<u>GAME 21</u> San Diego State 71 Colorado State 79

Jan. 30, 2024 | Fort Collins, Colo. Moby Arena | Att.: 8,093

FORT COLLINS, Colo. – Isaiah Stevens and Nique Clifford each scored 20 points as Colorado State knocked off San Diego State 79-71 at Moby Arena on Tuesday evening.

After trailing by as many as 14 points, San Diego State came all the way back to take the lead at 61-60 with seven minutes and change remaining in the game. However, Colorado State came back with a 19-10 run to close out an eight point win.

"We have to execute. They executed," said SDSU Head Coach Brian Dutcher following the defeat. "They did enough to win and 15 turnovers is too many after two last game. They had 10. They shot 54 percent. They're a good team. I mean, this was a ranked team a week ago, on their home court."

Clifford added ten rebounds for the Rams (16-5, 4-4 Mountain West Conference). Stevens tacked on six rebounds to lead CSU. Joel Scott (15 points) and Isaiah Strong (10 points) also finished in double figures for Colorado State.

The Aztecs (16-5, 5-3) were led by Reese Waters, who scored 17 points on 7-of-9 shooting while making all three of his three point attempts. Lamont Butler added 16 points, five rebounds and four assists just a game after matching a career-high with 23 points. Jaedon LeDee posted 13 points and seven rebounds to continue his streak of ten or more points in every game this season. LeDee's first basket of the night made him a member of the 1,000 point club, with 708 of those points coming over his past two seasons in the Scarlet and Black.

SDSU outshot Colorado State from beyond the arc (43.5 percent-33.3 percent) and the free throw line (100.0 percent-72.7 percent) but the Rams were better from the field (53.8 percent-45.0 percent). San Diego State had three more rebounds (31-28).

San Diego State returns to Viejas Arena to play No. 17-ranked Utah State on Saturday, February 3 at 12:30 p.m. The game will be broadcast on FOX and San Diego Sports 760.

San Diego St	ate	FG	3FG	FT	R	F	TP	A	TO	S	B	MP
Parrish	*	2-8	2-8	3-3	3	3	9	0	0	0	0	20
LeDee	*	6-11	0-0	1-1	7	1	13	2	3	2	0	33
Saunders	*	1-3	0-2	0-0	3	2	2	1	4	1	0	18
Butler	*	6-15	3-5	1-1	5	1	16	4	4	4	0	30
Waters	*	7-9	3-3	0-0	4	2	17	0	1	0	0	30
Pal		0-0	0-0	2-2	0	0	2	1	0	0	0	9
Trammell		1-8	1-3	0-0	3	2	3	4	2	0	0	21
Byrd		4-6	1-2	0-0	2	2	9	2	0	1	1	23
Heide		0-0	0-0	0-0	1	3	0	0	1	0	1	17
TEAM					3				0			
Totals	2	7-60	10-23	7-7	31	16	71	14	15	8	2	200
<u>Colorado St</u>	ate	FG	3FG	FT	R	F	TP	A	TO	S	B	MP
Scott	*	FG 4-7	3FG 2-3	FT 5-10	3	2	TP 15	2	TO 2	S 1	B 0	30
<u>Scott</u> Cartier	*				3	2		2		-		30 29
<u>Scott</u> Cartier	*	4-7	2-3	5-10	3	2	15	2	2	1	0	30
<u>Scott</u> Cartier Strong	*	4-7 2-5	2-3 0-2	5-10 2-2	3	2	15 6	2	2 0	1	0	30 29
Scott Cartier Strong Stevens Clifford	* * *	4-7 2-5 3-6	2-3 0-2 0-3	5-10 2-2 4-4	3 2 3	2 0 0	15 6 10	2 2 2 2	2 0 0 3 2	1	0 1 1	30 29 32
Scott Cartier Strong Stevens Clifford Lake	* * *	4-7 2-5 3-6 8-14	2-3 0-2 0-3 3-6	5-10 2-2 4-4 1-1	3 2 3 3 10 1	2 0 0 2	15 6 10 20 20 4	2 2 2 6 5	2 0 0 3	1 1 1 3	0 1 1 0	30 29 32 37 30 15
Scott Cartier Strong Stevens Clifford Lake Palmer	* * *	4-7 2-5 3-6 8-14 8-11	2-3 0-2 0-3 3-6 2-4	5-10 2-2 4-4 1-1 2-3	3 2 3 3 10	2 0 0 2 4 1 0	15 6 10 20 20 4 2	2 2 2 6 5 1 0	2 0 0 3 2	1 1 3 4 0 1	0 1 1 0	30 29 32 37 30 15 10
Scott Cartier Strong Stevens Clifford Lake	* * *	4-7 2-5 3-6 8-14 8-11 2-3	2-3 0-2 0-3 3-6 2-4 0-1	5-10 2-2 4-4 1-1 2-3 0-0	3 2 3 3 10 1	2 0 0 2 4 1	15 6 10 20 20 4	2 2 2 6 5	2 0 3 2 2	1 1 1 3 4 0	0 1 1 0 1 0	30 29 32 37 30 15
Scott Cartier Strong Stevens Clifford Lake Palmer	* * *	4-7 2-5 3-6 8-14 8-11 2-3 1-5	2-3 0-2 0-3 3-6 2-4 0-1 0-1	5-10 2-2 4-4 1-1 2-3 0-0 0-0	3 2 3 3 10 1 2	2 0 0 2 4 1 0	15 6 10 20 20 4 2	2 2 2 6 5 1 0	2 0 3 2 2 0	1 1 3 4 0 1	0 1 1 0 1 0 0 0	30 29 32 37 30 15 10 11
<u>Scott</u> Cartier Strong Stevens Clifford Lake Palmer Mbemba	* * *	4-7 2-5 3-6 8-14 8-11 2-3 1-5 0-0	2-3 0-2 0-3 3-6 2-4 0-1 0-1 0-1	5-10 2-2 4-4 1-1 2-3 0-0 0-0 0-0	3 2 3 3 10 1 2 1 2 1 0 0	2 0 2 4 1 0 2	15 6 10 20 20 4 20 4 20 0	2 2 2 6 5 1 0 0	2 0 3 2 2 0 1	1 1 3 4 0 1 0	0 1 1 0 1 0 0 0 0	30 29 32 37 30 15 10 11
Scott Cartier Strong Stevens Clifford Lake Palmer Mbemba Evans	* * *	4-7 2-5 3-6 8-14 8-11 2-3 1-5 0-0 0-0	2-3 0-2 0-3 3-6 2-4 0-1 0-1 0-0 0-0	5-10 2-2 4-4 1-1 2-3 0-0 0-0 0-0 0-0 2-2	3 2 3 3 10 1 2 1 2 1 0	2 0 2 4 1 0 2 0	15 6 10 20 20 4 2 0 2 0 2 0	2 2 2 6 5 1 0 0	2 0 3 2 2 0 1 0	1 1 3 4 0 1 0 0	0 1 1 0 1 0 0 0 0 0	30 29 32 37 30 15 10 11

Halftime: Colorado State 37, San Diego State 29. FG%: Colorado State 53.8, San Diego State 45.0. 3FG%: San Diego State 43.5, Colorado State 33.3. FT%: San Diego State 100.0, Colorado State 72.7 Officials: Randy Richardson, Michael Reed, Michael Irving. Technicals: None.



<u>GAME 22</u> San Diego State 81 No. 17 Utah State 67

Feb. 3, 2024 | San Diego, Calif. Viejas Arena | Att.: 12,414

SAN DIEGO – Jaedon LeDee had 16 points and nine rebounds to lead San Diego State to an 81-67 win against Great Osobor and No. 17 Utah State on Saturday to pull the defending Mountain West champion Aztecs within one game of the first-place Aggies.

LeDee scored nine points in the second half of the showdown between the conference's top two scorers and rebounders. Osobor had 17 points and seven rebounds for the surprise conference leaders, who were picked ninth in the preseason media poll.

The Aztecs (17-5, 6-3 Mountain West) beat the Aggies (19-3, 7-2) for the fifth straight time. That streak includes a win in the conference tournament championship game, and the Aztecs went on to reach their first Final Four, where they lost to UConn in the national championship game.

Jay Pal scored a season-high 16 points to go with seven rebounds for the Aztecs while Micah Parrish added 14 and Darrion Trammell had 12.

SDSU has won 33 straight games when a loss is followed by a home game.

Mason Falslev scored 16 and Darius Brown II had 13 for Utah State.

SDSU took a 42-36 halftime lead on Reese Waters' corner 3-pointer with four seconds left.

LeDee took over by scoring nine points in the first 4 1/2 minutes of the second half, including a 3-pointer, to help the Aztecs take a 54-44 lead.

The Aggies pulled within seven points with seven minutes to go before Elijah Saunders made consecutive shots for the Aztecs, including a 3-pointer that pushed the lead to 70-58.

While the big matchup was LeDee vs. Osobor, Dutcher shook up his lineup by starting Pal and Trammell over Parrish and Saunders.

The Aztecs improved to 10-0 at home against Utah State since it joined the Mountain West in 2013-14. Eight have been by double digits.

San Diego State held a 39-30 rebounding margin in the game. The Aztecs outshot the Aggies from the field (47.3%-41.0%) and from deep (45.0%-26.1%) while USU was better from the free throw line (84.6%-71.4%).

Next up for San Diego State is a road game at Air Force on Tuesday night, February 6, at 8:30 p.m. MT/7:30 p.m. PT. The game will be broadcast on FS1 and San Diego Sports 760.

Utah State)	FG	3FG	FT	R	F	TP	A	TO	S	B	MP
Osobor	*	8-14	0-2	1-1	7	4	17	1	0	3	0	37
Johnson	*	3-8	1-4	0-0	1	3	7	1	1	0	1	26
Martinez	*	1-7	1-4	5-7	3	1	8	5	4	0	0	36
Brown II	*	4-14	2-7	3-3	8	1	13	5	3	3	1	40
Falslev	*	7-11	2-3	0-0	5	5	16	1	1	1	0	26
Uduje		1-4	0-1	0-0	1	3	2	0	1	1	0	16
Templin		1-1	0-0	2-2	0	2	4	0	0	0	2	9
Jackson		0-2	0-2	0-0	0	0	0	1	2	0	0	4
Sakho		0-0	0-0	0-0	1	2	0	1	0	0	0	5
TEAM					4				0			
			/ 00	11-13	30	21	67	15	12	8	4	200
Totals		25-61	0-23	11-13	30	41	07		14	•	•	200
			6-23 3FG	FT	R	F	TP	A	TO	s	в	MP
Totals <u>San Diega</u> Pal										-	-	
San Diego	o Sta	te FG	3FG	FT	R	F	TP	A	TO	s	B	MP
San Diega Pal	sta *	te FG 5-5	3FG 2-2	FT 4-6	R	F	TP	A	TO	S	B	<u>MP</u> 26
<mark>San Diega</mark> Pal LeDee Butler	sta *	te FG 5-5 6-13	3FG 2-2 1-2	FT 4-6 3-4	R 7 9	F	TP 16 16	A 0 2	TO 1 5	S 1 2	B 1	MP 26 35 30
<mark>San Diega</mark> Pal LeDee	o Sta * *	te FG 5-5 6-13 2-7	3FG 2-2 1-2 0-1	FT 4-6 3-4 3-4	R 7 9 2	F 1 3 0	TP 16 16 7	A 0 2 4	TO 1 5	S 1 2	B 1 0	MP 26 35 30 30
<mark>San Diega</mark> Pal LeDee Butler Trammell	• Sta * * *	te FG 5-5 6-13 2-7 3-5	3FG 2-2 1-2 0-1 1-2	FT 4-6 3-4 3-4 5-6	R 7 9 2 2	F 1 3 0 3	TP 16 16 7 12	A 0 2 4 3	1 5 1 2	S 1 2	B 1 0 0	MP 26 35 30
<mark>San Diega</mark> Pal LeDee Butler Trammell Waters	• Sta * * *	te FG 5-5 6-13 2-7 3-5 2-8	3FG 2-2 1-2 0-1 1-2 1-4	FT 4-6 3-4 3-4 5-6 2-2	R 7 9 2 2 2	F 1 3 0 3 0	TP 16 16 7 12 7	A 0 2 4 3 1	TO 1 5 1 2 0	s 1 2 2 1 1	B 1 0 0 1 0	MP 26 35 30 30 25
San Diega Pal LeDee Butler Trammell Waters Parrish	• Sta * * *	te FG 5-5 6-13 2-7 3-5 2-8 5-11	3FG 2-2 1-2 0-1 1-2 1-4 2-5	FT 4-6 3-4 3-4 5-6 2-2 2-2	R 7 9 2 2 2 2 2	F 1 3 0 3 0 4	TP 16 16 7 12 7 14	A 0 2 4 3 1 0	1 5 1 2 0 0	S 1 2 2 1 1 1	B 1 0 0 1 0 2	MP 26 35 30 30 25 21
San Diega Pal LeDee Butler Trammell Waters Parrish Byrd	• Sta * * *	te FG 5-5 6-13 2-7 3-5 2-8 5-11 0-1	3FG 2-2 1-2 0-1 1-2 1-2 1-4 2-5 0-0	FT 4-6 3-4 5-6 2-2 2-2 0-0	R 7 9 2 2 2 2 2	F 1 3 0 3 0 4 1	TP 16 16 7 12 7 14 0	A 0 2 4 3 1 0 0	10 1 5 1 2 0 0 1	S 1 2 2 1 1 1 0	B 1 0 1 1 0 2 1	MP 26 35 30 30 25 21 14
San Diega Pal LeDee Butler Trammell Waters Parrish Byrd Saunders	• Sta * * *	te FG 5-5 6-13 2-7 3-5 2-8 5-11 0-1 3-5	3FG 2-2 1-2 0-1 1-2 1-4 2-5 0-0 2-4	FT 4-6 3-4 5-6 2-2 2-2 2-2 0-0 0-0	R 7 9 2 2 2 2 2 4 1	F 1 3 0 3 0 4 1 1	TP 16 16 7 12 7 14 0 8	A 0 2 4 3 1 0 0 0	TO 1 5 1 2 0 0 1 1 0	S 1 2 1 1 1 0 0	B 1 0 1 0 2 1 0	MP 26 35 30 30 25 21 14 14

Halftime: San Diego State 42, Utah State 36. FG%: San Diego State 47.3, Utah State 41.0. 3FG%: San Diego State 45.0, Utah State 26.1. FT%: Utah State 84.6, San Diego State 71.4. Officials: Deron White, Eric Curry, Jason Garretson. Technicals: None.



GAME 23 No. 24 San Diego State 77 Air Force 64

Feb. 6, 2024 | USAFA, Colo. Clune Arena | Att.: 1,556

AIR FORCE ACADEMY, Colo. – Reese Waters scored 15 points, making five of San Diego State's season-high 11 3-pointers, and the 24th-ranked Aztecs cruised to a 77-64 win over Air Force on Tuesday night.

The Aztecs (18-5, 7-3 Mountain West) took 5 1/2 minutes to settle in and grab their first lead, but once they did they never looked back. They broke open the game with a 13-0 first-half run and eventually led by 25 in winning their ninth straight over the Falcons (8-14, 1-9).

San Diego State moved into a four-way tie for first place in the conference standings, joining No. 25 New Mexico, No. 22 Utah State and Boise State.

The physical presence of Jaedon LeDee down low proved too much for Air Force to handle as he finished with 14 points and nine rebounds. San Diego State played hounding defense, too, and forced 14 turnovers - including three shot-clock infractions.

Beau Becker and Jeffrey Mills both had 15 points to lead Air Force. Two of the Falcons' top scorers, Rytis Petraitis and Ethan Taylor, were held to a combined 10 points. Petraitis got into foul trouble trying to help contain LeDee.

Micah Parrish added 14 points and Lamont Butler tacked on 11 for the Aztecs. Waters' five 3-pointers were a career-high and the most by an Aztec since the first game of the season on November 6.

San Diego State was dominant in the first half, leading 45-20 at the break. It was the second time since 1996-97 that the Aztecs led a Division One team on the road by that much at halftime. To build that lead, SDSU shot 70.0% from the field, 72.7% from beyond the arc and 75.0% from the free throw line while Air Force turned the ball over 11 times.

The Aztecs outshot the Falcons from the field (51.0%-45.7%) and from the free throw line (72.7%-57.1%) while both teams made half of their three point attempts. San Diego State had more rebounds (29-25) and fewer turnovers (9-14).

San Diego State heads to Reno, Nevada, to face the Wolf Pack on Friday, February 9, at 5 p.m. PT. The game will be broadcast on CBS Sports Network and San Diego Sports 760.

San Diego S	Stat	e FG	3FG	FT	R	F	TP	A	TO	S	В	MP
Parrish	*	4-6	2-3	4-4	1	3	14	2	3	1	0	27
LeDee	*	4-9	0-0	6-8	9	3	14	2	0	1	0	25
Butler	*	5-8	0-0	1-2	3	2	11	1	3	1	0	24
Trammell	*	2-4	2-2	0-0	2	2	6	4	0	2	1	31
Waters	*	5-8	5-8	0-0	4	2	15	2	2	1	0	27
Pal		0-2	0-1	1-3	5	1	1	2	0	1	3	20
Heide		3-3	0-0	0-0	0	1	6	0	0	0	0	12
Byrd		1-5	1-5	0-0	1	1	3	0	0	1	0	14
Saunders		1-2	1-2	4-4	2	3	7	1	1	0	1	12
Davis		0-0	0-0	0-1	0	1	0	0	0	0	0	3
Johnson Jr.		0-1	0-0	0-0	0	0	0	0	0	0	0	3
Alger		0-0	0-0	0-0	0	0	0	0	0	0	0	1
Schwarz		0-1	0-1	0-0	1	0	0	0	0	0	0	1
TEAM					1				0			
Totals		25-49	11-22	16-22	29	19	77	14	9	8	5	200
Air Force		FG	3FG	FT	R	F	TP	A	TO	s	В	MP
n 1							11		10	2	D	
Becker	*	5-6	4-4	1-2	4	1	15	2	10	<u> </u>	0	
	*	<u>5-6</u> 0-6	4-4 0-0	1-2 4-8		-					_	29 30
Petraitis					4	1	15	2	1	1	0	29 30
<u>Becker</u> Petraitis Taylor Brown	*	0-6	0-0	4-8	4	1	15 4	2 3	1	1 2	0	29
Petraitis Taylor	*	0-6 3-12	0-0	4-8 0-0	4 8 4	1 5 2	15 4 6	2 3 2	1 3 0	1 2 1	0 0 0	29 30 34 36
Petraitis Taylor Brown Mills	* * *	0-6 3-12 3-5	0-0 0-5 0-0	4-8 0-0 3-3	4 8 4 3	1 5 2 3	15 4 6 9	2 3 2 0	1 3 0 2	1 2 1 0	0 0 0 2	29 30 34 36 36
<u>Petraitis</u> Taylor Brown	* * *	0-6 3-12 3-5 5-9	0-0 0-5 0-0 3-7	4-8 0-0 3-3 2-2	4 8 4 3 0	1 5 2 3 2	15 4 6 9 15	2 3 2 0 3	1 3 0 2 2	1 2 1 0 1	0 0 0 2 0	29 30 34 36
Petraitis Taylor Brown Mills Boylan Beasley	* * *	0-6 3-12 3-5 5-9 1-3	0-0 0-5 0-0 3-7 0-1	4-8 0-0 3-3 2-2 0-0	4 8 4 3 0 0	1 5 2 3 2 2 2	15 4 6 9 15 2	2 3 2 0 3 0	1 3 0 2 2 0	1 2 1 0 1 0	0 0 0 2 0 0	29 30 34 36 36 7 9
Petraitis Taylor Brown Mills Boylan Beasley Kerney	* * *	0-6 3-12 3-5 5-9 1-3 0-0	0-0 0-5 0-0 3-7 0-1 0-0	4-8 0-0 3-3 2-2 0-0 0-0	4 8 4 3 0 0 0	1 5 2 3 2 2 2 2	15 4 6 9 15 2 0	2 3 2 0 3 0 0	1 3 0 2 2 2 0 1	1 2 1 0 1 0 1	0 0 2 0 0 0	29 30 34 36 36 7 9 10
Petraitis Taylor Brown Mills Boylan Beasley Kerney Giles	* * *	0-6 3-12 3-5 5-9 1-3 0-0 2-2	0-0 0-5 0-0 3-7 0-1 0-0 2-2	4-8 0-0 3-3 2-2 0-0 0-0 1-2	4 8 4 3 0 0 0 0	1 5 2 3 2 2 2 2 2 1	15 4 6 9 15 2 0 7	2 3 2 0 3 0 0 0 0	1 3 0 2 2 2 0 1 1	1 2 1 0 1 0 1 1	0 0 2 0 0 0 0 0	29 30 34 36 36 7 9
Petraitis Taylor Brown Mills Boylan Beasley Kerney Giles Ruggles	* * *	0-6 3-12 3-5 5-9 1-3 0-0 2-2 2-3	0-0 0-5 0-0 3-7 0-1 0-0 2-2 1-1	4-8 0-0 3-3 2-2 0-0 0-0 1-2 1-2 1-2 0-0	4 8 4 3 0 0 0 0 1 3	1 5 2 3 2 2 2 2 1 1	15 4 6 9 15 2 0 7 6	2 3 2 0 3 0 0 0 0 0 0	1 3 0 2 2 0 1 1 1	1 2 1 0 1 0 1 1 0	0 0 2 0 0 0 0 0 0 0	29 30 34 36 36 7 9 9 10 8
Petraitis Taylor Brown Mills Boylan	* * *	0-6 3-12 3-5 5-9 1-3 0-0 2-2 2-3 0-0	0-0 0-5 0-0 3-7 0-1 0-0 2-2 1-1 0-0	4-8 0-0 3-3 2-2 0-0 0-0 1-2 1-2	4 8 4 3 0 0 0 0 1 3 0	1 5 2 3 2 2 2 2 1 1 0	15 4 6 9 15 2 0 7 6 0	2 3 0 3 0 0 0 0 0 0 0	1 3 0 2 2 0 1 1 1 1 0	1 2 1 0 1 1 1 0 0 0	0 0 2 0 0 0 0 0 0 0 0	29 30 34 36 36 7 9 9 10 8 1

otals 21-46 10-20 12-21 25 19 64 10 14 7 2 200

Halftime: San Diego State 45, Air Force 20. FG%: San Diego State 51.0, Air Force 45.7. 3FG%: San Diego State 50.0, Air Force 50.0. FT%: San Diego State 72.7, Air Force 57.1 Officials: Randy McCall, Shawn Lehigh, Chuck Jones. Technicals: None. **RENO, Nev.** – After trailing for the majority of the game, No. 24-ranked San Diego State came back to take a late lead but ran out of steam in overtime, falling 70-66 at Nevada on Friday evening.

GAME 24

Nevada 70

No. 24 San Diego State 66

Feb. 9, 2024 | Reno, Nev. Lawlor Events Center | Att.: 11,394

San Diego State (18-6, 7-4 Mountain West) was led by Jaedon LeDee, who scored 20 points and grabbed seven rebounds. Darrion Trammell totaled nine points for the Aztecs while Micah Parrish neared a double-double with nine points and ten rebounds. Parrish and Trammell also combined for eight of SDSU's ten assists.

For the Wolf Pack (19-5, 6-4), Kenan Blackshear scored 22 points including eight of the team's ten points in overtime. Jarod Lucas scored 15 and Nick Davidson tacked on 14.

Nevada led from the first possession of the game until there was 6:46 remaining in regulation, when SDSU evened the score at 46. The Aztecs claimed their first lead on a three-point play by Jay Pal with 3:47. The game remained close, with Nick Davidson making a layup with five seconds remaining to force overtime. San Diego State had a chance to win in regulation but Trammell was unable to get a shot off.

In the overtime period, SDSU started out by scoring the first four points before the Wolf Pack responded with six unanswered to take a two point lead. San Diego State tied things up with a pair of free throws before Tre Coleman scored a go-ahead layup with 12 seconds remaining. Trammell missed a three at the end for SDSU before a Nevada rebound and pair of free throws ended the game.

In a very physical game, San Diego State finished with 27 fouls and Nevada had 25 while both team had a starter foul out (Lamont Butler, SDSU; K.J. Hymes, Nevada). A defensive battle, each team turned the ball over 16 times and struggled from deep, hitting just three 3-pointers each (all in the first half) despite the first three baskets of the game coming from beyond the arc.

As Dutcher alluded to, Nevada outscored SDSU 15-6 on second chance points. The Aztecs outshot the Wolf Pack from the bonus stripe (85.2%-46.2%) but Nevada was better from the field (46.2%-40.8%) and long range (23.1%-15.8%).

San Diego State returns home to Viejas Arena for a pair of big Mountain West matchups next week. SDSU hosts Colorado State at 6 p.m. PT on Tuesday evening and No. 25-ranked New Mexico at 7 p.m. PT on Friday night. Tuesday's game will be televised on CBS Sports Network with a radio broadcast on San Diego Sports 760.

San Diego	State	FG	3FG	FT	R	F	TP	A	TO	S	B	MP
Parrish	*	2-11	1-7	4-4	10	3	9	4	1	0	0	38
LeDee	*	4-8	0-0	12-14	7	4	20	1	7	1	0	33
Butler	*	2-5	1-2	0-0	0	5	5	0	1	1	0	20
Trammell	*	4-7	0-3	3-4	2	1	11	4	3	1	0	41
Waters	*	3-9	1-4	0-0	3	3	7	1	0	2	1	29
Pal		1-2	0-0	1-1	2	4	3	0	1	1	2	24
Byrd		0-2	0-2	0-0	2	2	0	0	0	1	0	15
Saunders		2-3	0-1	2-2	3	2	6	0	0	0	0	13
Heide		2-2	0-0	1-2	2	3	5	0	2	0	0	12
TEAM					1				1			
Totals		20-49	3-19	23-27	32	27	66	10	16	7	3	220
Nevada		FG	3FG	FT	R	F	TP	A	TO	s	В	MP
<u>Nevada</u> Coleman	*	FG 2-10	3FG 1-6	FT 2-2	R 3	F 3	TP 7	A 4	TO 3	S 2	B 0	<u>MP</u> 40
	*										-	
Coleman	_	2-10	1-6	2-2	3	3	7	4	3	2	0	40
Coleman Davidson	*	2-10 6-10	1-6 0-2	2-2 2-4	3 5	3	7 14	4 1	3 3	2	0	40 35 15
<u>Coleman</u> Davidson Hymes	*	2-10 6-10 0-1	1-6 0-2 0-0	2-2 2-4 2-4	3 5 1	3 4 5	7 14 2	4 1 0	3 3 0	2	0 0 1	40 35
Coleman Davidson Hymes Lucas	* * *	2-10 6-10 0-1 4-9	1-6 0-2 0-0 2-4	2-2 2-4 2-4 5-6	3 5 1 5	3 4 5 4	7 14 2 15	4 1 0 2	3 3 0 1	2 1 0 1	0 0 1 0	40 35 15 39
Coleman Davidson Hymes Lucas Blackshear	* * *	2-10 6-10 0-1 4-9 8-15	1-6 0-2 0-0 2-4 0-0	2-2 2-4 2-4 5-6 6-12	3 5 1 5 4	3 4 5 4 4 4	7 14 2 15 22	4 1 0 2 1	3 3 0 1 6	2 1 0 1 2	0 0 1 0 0 0 0 0 0 0 0	40 35 15 39 33
Coleman Davidson Hymes Lucas Blackshear Foster	* * *	2-10 6-10 0-1 4-9 8-15 0-1	1-6 0-2 0-0 2-4 0-0 0-0	2-2 2-4 2-4 5-6 6-12 2-2	3 5 1 5 4 6	3 4 5 4 4 4 2	7 14 2 15 22 2	4 1 0 2 1 4	3 3 0 1 6 1	2 1 0 1 2 0	0 0 1 0 0 0	40 35 15 39 33 32
<u>Coleman</u> Davidson Hymes Lucas Blackshear Foster Rolison	*	2-10 6-10 0-1 4-9 8-15 0-1 2-3	1-6 0-2 0-0 2-4 0-0 0-0 0-0	2-2 2-4 2-4 5-6 6-12 2-2 0-0	3 5 1 5 4 6 2	3 4 5 4 4 2 2	7 14 2 15 22 2 4	4 1 2 1 4 2	3 3 0 1 6 1 1	2 1 0 1 2 0 2	0 0 1 0 0 0 0	40 35 15 39 33 32 18
Coleman Davidson Hymes Lucas Blackshear Foster Rolison McIntosh	*	2-10 6-10 0-1 4-9 8-15 0-1 2-3 1-2	1-6 0-2 0-0 2-4 0-0 0-0 0-0 0-0	2-2 2-4 5-6 6-12 2-2 0-0 0-0	3 5 1 5 4 6 2 1	3 4 5 4 4 2 2 1	7 14 2 15 22 2 2 4 2	4 1 2 1 4 2 0	3 0 1 6 1 1 1	2 1 0 1 2 0 2 0	0 0 1 0 0 0 0 0	40 35 39 33 32 18 9

Halfhime: Nevada 30, San Diego State 27. FG%: Nevada 46.2, San Diego State 40.8. 3FG%: Nevada 23.1, San Diego State 15.8. FT%: San Diego State 85.2, Nevada 59.4. Officials: Gregory Nixon, Marques Pettigrew, Deldre Carr. Technicals: None.



GAME 25 San Diego State 71 Colorado State 55

Feb. 13, 2024 | San Diego, Calif. Viejas Arena | Att.:12,414

SAN DIEGO – San Diego State overcame a 14-point halftime deficit with a dominant second half to beat Colorado State, 71-55, on Tuesday night. It matches the Aztecs' largest deficit overcome in a victory this season.

The night's scoring started with a Jaedon LeDee dunk on the first possession of the game, but Colorado State responded with a 14-0 scoring run to take a double-digit lead within the first three and a half minutes. The Rams ultimately carried a 14-point lead into the break, giving SDSU their largest halftime deficit in a game this season.

In a tale of two halves, the Scarlet and Black outscored Colorado State 40-11 in the second half on their way to the 16-point victory. It is the second time this season the Aztecs have overcome a 14-point deficit in a victory, while the 11 second half points allowed is the fewest in a half this year.

With 9:47 left in regulation, a pair of Jay Pal free throws gave San Diego State their first lead since the first possession of the game. From that point on, the defense surrendered just three points to the Rams ending the game on an 18-3 scoring run.

LeDee was the second half spark after missing majority of the first 20 minutes due to early foul trouble. The senior forward put up 21 points in the second half, including 14 of the team's first 16. His 27 total points led all scorers.

Lamont Butler recorded the first double-double of his career with 11 points and a career-high 10 rebounds. He also had three of SDSU's eight steals. Darrion Trammell was the third and final Aztec in double-figures, scoring 11 points and adding a game-high five assists.

San Diego State remains at home to close out the week as they welcome New Mexico to Viejas Arena on Friday night. Tip-off will be at 7 p.m. on FS1.



GAME 26 San Diego State 81 New Mexico 70

Feb. 16, 2024 | San Diego, Calif. Viejas Arena | Att.: 12,414

SAN DIEGO – Jaedon LeDee's 23 points and career-high four steals led San Diego State past New Mexico 81-70 at Steve Fisher Court at Viejas Arena on Friday evening to extend SDSU's home winning streak to 19 games, the longest active streak in the nation.

2023-24 RECAPS AND BOX SCORES

Lamont Butler chipped in 13 points and three steals and Elijah Saunders added 12 for the Aztecs (20-6, 9-4 Mountain West). Eight of Saunders' 12 points came on an individual 8-2 run for him to help SDSU pull away late in the second half. Jay Pal grabbed seven rebounds to lead San Diego State while taking three steals of his own, a season-high. Sophomore Miles Byrd had a career-high four blocks and matched a career-high with six assists, becoming the first Aztec to accomplish the feat since at least 1996-97.

When asked about Saunders' stretch, Head Coach Brian Dutcher said: "Elijah Saunders hit critical threes for us in that stretch, and unafraid, he stepped up. He was open, he let it go. Those were important baskets he made."

Jaelen House had 22 points to lead the way for New Mexico (20-6, 8-5). JT Toppin (18 points, ten rebounds) and Mustapha Amzil (10 points, 11 rebounds) logged double-doubles and Donovan Dent scored 11 for the Lobos.

San Diego State shot 61.5% in the first half to take a 39-28 lead into the break. The Aztecs' defense held New Mexico to just 35.5% from the field and 22.7% from deep in the game while SDSU shot 56.9% and 41.2% from beyond the arc. New Mexico was better from the free throw line (91.3%-69.6).

SDSU's bench played a big role in the victory, outscoring New Mexico's reserves 25-15 while San Diego State's defense blocked six shots to the Lobos' 0. Each team was sloppy with the ball as the Aztecs turned it over 20 times and New Mexico did so 19 times. SDSU spread the ball around, with every player who saw the court making at least one basket and the team totaling 20 assists on 29 made baskets.

San Diego State hits the road next week, playing at Utah State at 7 p.m. MT (6 p.m. PT) on Tuesday. The game will be televised on CBS Sports Network and can be heard on San Diego Sports 760.

GAME 27 Utah State 68 No. 19 San Diego State 63

Feb. 20, 2024 | Logan Utah Dee Glenn Smith Spectrum | Att.: 9,233

LOGAN, Utah – Darius Brown II scored a season-high 25 points as Utah State survived a late run by No. 19 San Diego State to win 68-63 on Tuesday night.

Jaedon LeDee led the Aztecs (20-7, 9-5) with 23 points and tied for the team lead with six rebounds. Reese Waters added 11 points and three assists while Miles Byrd scored 10 points including a pair of dunks.

Great Osobor matched his career high with seven assists while adding 17 points and seven rebounds for the Aggies (22-5, 10-4). Mason Falslev chipped in 10 points to reach doubles figures for Utah State.

San Diego State trailed 31-26 at halftime and Utah State pushed its lead to 58-49 with 7:52 remaining. The Aztecs responded with a 9-1 run including seven points from LeDee to make it a one-point game with 4:47 left.

The Aggies pulled away from there with SDSU not making another field goal until it cut the lead to five with three seconds remaining.

"We haven't made enough timely plays down the stretch. That's usually what the difference is," said Head Coach Brian Dutcher after the game. "You've got to make a timely play or two and I've watched them blow teams out in here. We fought. We held them to a pretty decent point total, 68 points when they're averaging close to 80 in here."

Utah State outshot the Aztecs from the field (49.0%-42.9%) and from the beyond the arc (31.8%-15.8%) while San Diego State was better from the free throw line (80.0%-73.3%).

San Diego State outscored Utah State off turnovers (20-7) and in bench points (28-6) but the Aggies scored more in the paint (36-26).

San Diego State will play at Fresno State on Saturday in SDSU's final weekend game of the regular season. With a 7 p.m. PT tip time, the game will be broadcast on CBS Sports Network and San Diego Sports 760.

		FG	3FG	FT	R	F	TP	A	TO	S	B	MP
Scott	*	1-3	0-0	2-2	6	5	4	1	1	1	0	17
Cartier	*	4-5	0-0	4-5	1	2	12	2	1	1	0	22
Strong	*	5-12	3-7	1-2	3	2	14	2	0	0	0	29
Stevens	*	4-13	3-6	0-0	4	1	11	5	2	1	1	35
Clifford	*	4-11	1-5	1-2	4	3	10	0	5	1	2	34
Mbemba		0-0	0-0	1-2	0	5	1	0	1	0	0	11
Palmer		0-2	0-2	0-0	2	3	0	1	0	2	0	23
Lake		1-5	1-4	0-0	2	0	3	0	3	2	0	22
Evans		0-0	0-0	0-0	0	1	0	1	0	1	0	5
Jackson		0-0	0-0	0-0	0	0	0	0	0	0	0	1
Payne		0-1	0-0	0-0	0	0	0	0	0	0	0	1
Johnson		0-1	0-1	0-0	0	0	0	0	0	0	0	1
TEAM					2				0			
Totals		19-53	8-25	9-13	24	23	55	12	13	9	3	200
<u>San Diego</u> Parrish	Stc *		3FG 0.2	FT	<u>R</u>	<u>F</u>	<u>TP</u>	A 3	<u>10</u>	<u>s</u>	<u>B</u>	<u>MP</u> 25
Parrish	_	2-8	0-2	1-2	5	3	5	3	1	1	1	25
LeDee	*	10-14	0-0	7-11	6	2	27	0	1	1	1	26
Butler			0-1	5-6	10	0	11	1	1	3	0	34
		3-7								-	-	
Trammell	*	4-11	3-6	0-0	3	2	11	5	4	1	0	33
Trammell Waters	*	4-11 1-6	3-6 0-3	0-0 2-2	6	1	11	2	4	1	0	33 22
Trammell Waters Pal		4-11 1-6 1-1	3-6 0-3 0-0	0-0 2-2 1-2	6	1	11 4 3	2	4 3 2	1 1 0	0 0 3	33 22 21
Trammell Waters Pal Byrd		4-11 1-6 1-1 1-2	3-6 0-3 0-0 1-2	0-0 2-2 1-2 2-2	6 7 1	1 2 0	11 4 3 5	2 2 0	4 3 2 1	1 1 0 1	0 0 3 0	33 22 21 10
Trammell Waters Pal Byrd Saunders		4-11 1-6 1-1 1-2 2-5	3-6 0-3 0-0 1-2 1-3	0-0 2-2 1-2 2-2 0-0	6 7 1 2	1 2 0 3	11 4 3 5 5	2 2 0 1	4 3 2 1 0	1 1 0 1 0	0 0 3 0 0	33 22 21 10 12
Trammell Waters Pal Byrd Saunders Heide		4-11 1-6 1-1 1-2 2-5 0-0	3-6 0-3 0-0 1-2 1-3 0-0	0-0 2-2 1-2 2-2 0-0 0-0	6 7 1 2 1	1 2 0 3 2	11 4 3 5 5 0	2 2 0 1 0	4 3 2 1 0 1	1 1 0 1 0 0	0 0 3 0 0 0 0	33 22 21 10 12 10
Trammell Waters Pal Byrd Saunders Heide Johnson Jr.		4-11 1-6 1-1 1-2 2-5 0-0 0-0	3-6 0-3 0-0 1-2 1-3 0-0 0-0	0-0 2-2 1-2 2-2 0-0 0-0 0-0 0-0	6 7 1 2 1 0	1 2 0 3 2 2 2	11 4 3 5 5 0 0	2 2 0 1 0 0	4 3 2 1 0 1 0	1 1 0 1 0 0 0	0 0 3 0 0 0 0 0	33 22 21 10 12 10 3
Trammell Waters Pal Byrd Saunders Heide Johnson Jr. Alger		4-11 1-6 1-1 1-2 2-5 0-0 0-0 0-0	3-6 0-3 0-0 1-2 1-3 0-0 0-0 0-0	0-0 2-2 1-2 2-2 0-0 0-0 0-0 0-0 0-0	6 7 1 2 1 0	1 2 0 3 2 2 2 0	11 4 3 5 5 0 0 0	2 2 0 1 0 0 0	4 3 2 1 0 1 0 0	1 0 1 0 0 0 0	0 0 3 0 0 0 0 0 0	33 22 21 10 12 10 3 3
Trammell Waters Pal Byrd Saunders Heide Johnson Jr. Alger Lawin		4-11 1-6 1-1 1-2 2-5 0-0 0-0 0-0 0-0 0-0	3-6 0-3 0-0 1-2 1-3 0-0 0-0 0-0 0-0 0-0	0-0 2-2 1-2 2-2 0-0 0-0 0-0 0-0 0-0 0-0 0-0	6 7 1 2 1 0 1 0	1 2 0 3 2 2 2 0 0	11 4 3 5 5 0 0 0 0 0	2 2 0 1 0 0 0 0	4 3 2 1 0 1 0 0 0 0	1 0 1 0 0 0 0 0	0 0 3 0 0 0 0 0 0 0 0	33 22 21 10 12 10 3 1 1
Trammell Waters Pal Byrd Saunders Heide Johnson Jr. Alger Lawin Davis		4-11 1-6 1-1 1-2 2-5 0-0 0-0 0-0 0-0 0-0 0-0 0-0	3-6 0-3 0-0 1-2 1-3 0-0 0-0 0-0 0-0 0-0 0-0 0-0	0-0 2-2 1-2 2-2 0-0 0-0 0-0 0-0 0-0 0-0 0-0 0-0	6 7 1 2 1 0 1 0 1 0	1 2 0 3 2 2 2 0 0 0 0	11 4 3 5 5 0 0 0 0 0 0 0 0	2 2 0 1 0 0 0 0 0 0	4 3 2 1 0 1 0 0 0 0 1	1 0 1 0 0 0 0 0 0 0	0 0 3 0 0 0 0 0 0 0 0 0 0	33 22 21 10 12 10 3 1 1 1 1
Trammell Waters Pal Saunders Saunders Heide Johnson Jr. Alger Lawin Davis Lopez		4-11 1-6 1-1 1-2 2-5 0-0 0-0 0-0 0-0 0-0	3-6 0-3 0-0 1-2 1-3 0-0 0-0 0-0 0-0 0-0	0-0 2-2 1-2 2-2 0-0 0-0 0-0 0-0 0-0 0-0 0-0	6 7 1 2 1 0 1 0 1 0	1 2 0 3 2 2 2 0 0	11 4 3 5 5 0 0 0 0 0	2 2 0 1 0 0 0 0	4 3 2 1 0 1 0 0 0 0 1 0	1 0 1 0 0 0 0 0	0 0 3 0 0 0 0 0 0 0 0	33 22 21 10 12 10 3 1 1
Trammell Waters Pal Byrd Saunders Heide Johnson Jr. Alger Lawin Davis		4-11 1-6 1-1 1-2 2-5 0-0 0-0 0-0 0-0 0-0 0-0 0-0	3-6 0-3 0-0 1-2 1-3 0-0 0-0 0-0 0-0 0-0 0-0 0-0	0-0 2-2 1-2 2-2 0-0 0-0 0-0 0-0 0-0 0-0 0-0 0-0	6 7 1 2 1 0 1 0 1 0	1 2 0 3 2 2 2 0 0 0 0	11 4 3 5 5 0 0 0 0 0 0 0 0	2 2 0 1 0 0 0 0 0 0	4 3 2 1 0 1 0 0 0 0 1	1 0 1 0 0 0 0 0 0 0	0 0 3 0 0 0 0 0 0 0 0 0 0	33 22 21 10 12 10 3 1 1 1 1

Halftime: Colorado State 44, San Diego State 30. FG%: San Diego State 44.4, Colorado State 35.8. 3FG%: Colorado State 32.0, San Diego State 29.4. FT%: San Diego State 72.0, Colorado State 69.2. Officials: DJ Carstensen, Randy Richardson, Bill Vinovich. Technicals: Colorado State Cach (2nd, 5:42).

New Mexico	FG	3FG	FT	R	F	TP	A	TO	s	В	MP
Toppin	* 7-10	0-0	4-4	10	4	18	0	1	1	0	30
	* 1-4	0-0	0-0	2	4	2	0	1	0	0	14
Dent	* 3-10	0-0	5-5	2	3	11	2	6	3	0	32
Mashburn, Jr.	* 1-10	0-6	0-0	2	0	2	1	2	0	0	24
House	* 6-13	3-7	7-9	3	0	22	2	5	4	0	34
Amzil	2-5	1-2	5-5	11	3	10	0	2	1	0	30
Baker Jr.	1-6	1-5	0-0	0	1	3	0	1	0	0	18
Washington	1-4	0-2	0-0	0	2	2	0	0	0	0	13
Forsling	0-0	0-0	0-0	0	0	0	0	0	0	0	2
Mushila	0-0	0-0	0-0	1	0	0	1	0	2	0	4
TEAM				2				1			
Totals	22-62	5-22	21-23	22	10	70		10		•	
IUIUIS	22-02	3-77	21-23	33	18	70	6	19	11	0	200
San Diego S		3FG	21-23 FT	33 R	18 F	70 TP	6 A	19 TO	s	U B	200 MP
<u>San Diego S</u>							-			-	
<u>San Diego S</u> Parrish	tate FG	3FG	FT	R	F	TP	A	то	s	B	MP
<u>San Diego S</u> Parrish Pal	tate FG * 3-6	3FG 1-3	FT 0-0	R 3	F	TP 7	A 4	TO 0	S	B	<u>MP</u> 29
<mark>San Diego S</mark> Parrish Pal LeDee	tate FG * 3-6 * 2-6	3FG 1-3 0-1	FT 0-0 2-6	R 3 7	F 3	TP 7	A 4 2	TO 0 4	S 0 3	B 0	<u>MP</u> 29 21
San Diego S Parrish Pal LeDee Butler	tate FG * 3-6 * 2-6 * 7-10	3FG 1-3 0-1 1-2	FT 0-0 2-6 8-11	R 3 7 3	F 3 4 2	TP 7 6 23	A 4 2 2	TO 0 4 2	S 0 3 4	B 0 0 0	<u>MP</u> 29 21 35
San Diego S Parrish Pal LeDee Butler	tate FG * 3-6 * 2-6 * 7-10 * 5-9	3FG 1-3 0-1 1-2 1-3	FT 0-0 2-6 8-11 2-2	R 3 7 3 2	F 3 4 2 3	TP 7 6 23 13	A 4 2 2 1	TO 0 4 2 3	S 0 3 4 3	B 0 0 0 0	<u>MP</u> 29 21 35 28
San Diego S Parrish Pal LeDee Butler Trammell	tate FG * 3-6 * 2-6 * 7-10 * 5-9 * 2-5	3FG 1-3 0-1 1-2 1-3 1-3	FT 0-0 2-6 8-11 2-2 2-2	R 3 7 3 2 4	F 3 4 2 3 5	TP 7 6 23 13 7	A 4 2 2 1 4	TO 0 4 2 3 2	S 0 3 4 3 0	B 0 0 0 0 0	MP 29 21 35 28 21
San Diego S Parrish Pal LeDee Butler Trammell Waters	itate FG * 3-6 * 2-6 * 7-10 * 5-9 * 2-5 3-4	3FG 1-3 0-1 1-2 1-3 1-3 0-0	FT 0-0 2-6 8-11 2-2 2-2 2-2 2-2	R 3 7 3 2 4 1	F 3 4 2 3 5 1	TP 7 6 23 13 7 8	A 4 2 2 1 4 1	TO 0 4 2 3 2 3	S 0 3 4 3 0 0	B 0 0 0 0 0 0 0	MP 29 21 35 28 21 25
San Diego S Parrish Pal LeDee Butler Trammell Waters Byrd	itate FG * 3-6 * 2-6 * 7-10 * 5-9 * 2-5 3-4 1-2	3FG 1-3 0-1 1-2 1-3 1-3 1-3 0-0 1-1	FT 0-0 2-6 8-11 2-2 2-2 2-2 2-2 0-0	R 3 7 3 2 4 1 2	F 3 4 2 3 5 1 1	TP 7 6 23 13 7 8 3	A 4 2 2 1 4 1 6	TO 0 4 2 3 2 3 3 3	S 0 3 4 3 0 0 0	B 0 0 0 0 0 0 0 0 4	MP 29 21 35 28 21 25 17
San Diego S Parrish Pal LeDee Butler Trammell Waters Byrd Saunders	itate FG * 3-6 * 2-6 * 7-10 * 5-9 * 2-5 3-4 1-2 5-8 5-8	3FG 1-3 0-1 1-2 1-3 1-3 0-0 1-1 2-4	FT 0-0 2-6 8-11 2-2 2-2 2-2 2-2 0-0 0-0	R 3 7 3 2 4 1 2 3	F 3 4 2 3 5 1 1 3	TP 7 6 23 13 7 8 3 12	A 4 2 2 1 4 1 6 0	TO 0 4 2 3 3 2 3 3 3 3	S 0 3 4 3 0 0 1 0	B 0 0 0 0 0 0 0 4 0	MP 29 21 35 28 21 25 17 19

Halftime: San Diego State 39, New Mexico 28. FG%: San Diego State 56.9, New Mexico 35.5. 3FG%: San Diego State 1.2, New Mexico 22.7. FT%: New Mexico 91.3, San Diego State 69.6. Officials: Michael Irving, Michael Reed, Eric Curry. Technicals: Parrish, San Diego State (14:21, 2nd), Washington, New Mexico (14:21, 2nd), New Mexico Coath (2nd, 11:17).

San Diego	Stat	e FG	3FG	FT	R	F	TP	Α	TO	S	B	MP
Parrish	*	1-7	0-2	0-0	3	2	2	2	0	0	1	25
Pal	*	1-3	0-2	2-2	6	3	4	1	0	0	0	17
LeDee	*	8-13	0-0	7-9	6	3	23	0	1	0	0	33
Butler	*	0-5	0-3	0-0	2	3	0	0	3	2	0	23
Trammell	*	3-5	0-1	0-0	0	1	6	3	2	2	0	26
Waters		4-8	1-4	2-2	3	2	11	3	1	0	0	26
Saunders		2-6	1-4	0-0	5	2	5	0	0	0	0	19
Heide		1-2	0-0	0-0	3	1	2	0	1	0	0	11
Byrd		4-7	1-3	1-2	3	2	10	2	1	2	0	20
TÉAM					3				0			
Totals		24-56	3-19	12-15	34	19	63	11	9	6	1	200
Utah Stat	te	FG	3FG	FT	R	F	TP	A	TO	s	B	MP
Osobor	*	7-10	0-1	3-5	7	2	17	7	2	2	2	38
Johnson	*	3-4	0-1	0-0	4	2	6	1	0	0	0	25
Martinez	*	2-11	0-4	0-0	6	3	4	3	2	1	0	34
Brown II	*	8-13	5-9	4-4	4	0	25	2	2	0	0	39
Falslev	*	3-9	1-5	3-4	3	2	10	2	4	0	0	31
Sakho		1-1	0-0	0-0	2	4	2	0	0	0	1	16
Uduje		1-3	1-2	1-2	3	1	4	1	0	0	0	16
TEAM					2				0			
Totals		25-51	7-22	11-15	31	14	68	16	10	3	3	200

Halftime: Utah State 31, San Diego State 26. FG%: Utah State 49.0, San Diego State 42.9. 3FG%: Utah State 31.8, San Diego State 15.8. FT%: San Diego State 80.0, Utah State 73.3 Officials: Greg Nixon, Verne Harris, Chance Moore. Technicals: Sakho, Utah State (14:28, 2nd), Waters, San Diego State (10:16, 2nd).



GAME 28 No. 19 San Diego State 73 Fresno State 41

> Feb. 24, 2023 | Fresno, Calif. Save Mart Center | Att.: 6,452

FRESNO, Calif. – No. 19-ranked San Diego State scored the first 12 points of the game and did not look back from there as it dismantled Fresno State 73-41 at Save Mart Center in Fresno, Calif., on Saturday night.

San Diego State (21-7, 10-5 Mountain West Conference) has won three of its last four.

Jaedon LeDee finished with 22 points on 8-of 11 shooting including 15 points in the first half and grabbed 11 rebounds for his 10th double-double of the season. He is the first Aztecs player to accomplish the feat since Jalen McDaniels in 2018-19. LeDee also had a season-high three blocks.

Jay Pal added 14 points for the Aztecs highlighted by a pair of dunks, Reese Waters had 12 and Micah Parrish 10.

It was the second straight double-digit loss for Fresno State (11-16, 4-10), which had a 27-point loss to the Aztecs on Jan. 3.

Isaiah Hill led the Bulldogs with 12 points. Xavier DuSell added 10.

San Diego State opened on a 29-5 run and led 42-16 at the break. LeDee was 5 of 7 from the floor, made all four of his free throws and grabbed eight rebounds in the first half. Fresno State shot 24% (6 of 25) and missed 11 of 13 3-point attempts before the break. The Bulldogs' 16 points in the first half was the second lowest total in a half allowed by SDSU on the season. The Aztecs also grabbed 25 rebounds and had eight assists to go with five blocks in the opening period.

The Aztecs outscored Fresno State 28-12 in the paint, 14-8 on second chance points, 17-0 on the fast break and 18-2 off the bench. SDSU also finished ahead of the Bulldogs in rebounds (52-34), assists (13-3) and blocks (9-4). San Diego State shot better in all three facets of the game: from the floor (41.8%-24.6%), from deep (29.6%-18.5%) and from the line (81.8%-66.7%).

San Diego State hosts San Jose State on Tuesday night on Steve Fisher Court at Viejas Arena. The Aztecs' Black History Month Celebration game will be broadcast on CBS Sports Network and San Diego Sports 760.

San Diego S	tate	FG	3FG	FT	R	F	TP	A	TO	s	В	MP
Parrish	*	3-10	2-5	2-2	7	2	10	1	1	1	1	24
Pal	*	6-9	0-1	2-3	5	1	14	0	0	0	0	23
LeDee	*	8-11	1-1	5-6	11	1	22	2	0	0	3	26
Butler	*	1-6	0-2	0-0	5	2	2	3	1	1	1	19
Trammell	*	3-7	1-4	0-0	2	1	7	6	0	1	0	33
Waters		5-11	2-6	0-0	3	1	12	0	1	0	0	24
Saunders		1-5	1-4	0-0	3	2	3	1	0	0	0	13
Byrd		1-3	1-2	0-0	3	0	3	0	1	0	1	12
Heide		0-2	0-0	0-0	5	1	0	0	0	0	2	12
Davis		0-1	0-1	0-0	0	2	0	0	0	0	0	5
Johnson Jr.		0-1	0-0	0-0	1	0	0	0	0	0	1	4
Alger		0-0	0-0	0-0	0	0	0	0	0	0	0	2
Lawin		0-0	0-0	0-0	0	0	0	0	0	0	0	2
<u>Schwarz</u>		0-1	0-1	0-0	1	0	0	0	0	0	0	2
TEAM					6				1			
Totals		28-67	8-27	9-11	52	13	73	13	5	3	9	200
Fresno Sta	te	FG	3FG	FT	R	F	TP	A	TO	s	в	MP
Hill	*	5-14	1-6	1-2	3	1	12	1	0	2	0	35
Weaver	*	1-6	0-2	1-2	3	0	3	2	0	0	2	28
Pope	*	2-11	2-6	3-4	5	3	9	0	1	2	0	31
Colimerio	*	2-4	0-1	1-2	8	3	5	0	1	0	0	31
DuSell	*	4-13	2-10	0-0	3	1	10	0	2	0	1	38
Taveras		0-4	0-0	0-0	2	0	0	0	2	0	1	10
Geneste Jr.		0-1	0-0	2-2	1	1	2	0	0	0	0	8
Vasquez Jr.		0-2	0-2	0-0	2	0	0	0	0	0	0	7
Courtney		0-2	0-0	0-0	3	2	0	0	1	0	0	12
TEAM					4		-	-	0		-	
Totals		14-57	5-27	8-12	34	11	41	3	7	4	4	200

Halftime: San Diego State 42, Fresno State 16. FG%: San Diego State 41.8, Fresno State 24.6. 3FG%: San Diego State 29.6, Fresno State 18.5. FT%: San Diego State 81.8, Fresno State 66.7 Officials: Bill Vinovich, Kristyne Esparza, Michael Mojica. Technicals: None.

SAN DIEGO STATE SCHEDULE/RESULTS

Record: 21-7 (Home: 13-0, Away: 5-7, Neutral: 3-0) Mountain West: 10-5 (Home: 7-0, Away: 3-5)

	SDSU								San Diego State High		
Date	NR	Opponent		Result	W-L	Record	MW	Scorer	Rebounder	Assists	Attendance
Nov. 6	17/15	CAL STATE FULLERTON	W	83-57	W1	1-0		LeDee - 27	LeDee - 10	Butler - 7	12,414
Nov. 10	17/15	at Brigham Young	L	65-74	L1	1-1		LeDee - 21	LeDee - 7	Butler - 3	15,689
Nov. 14	rv/rv	LONG BEACH STATE	W	88-76	W1	2-1		LeDee - 27	LeDee - 11	Trammell - 6	12,414
Nov. 17	rv/rv	#vs. Saint Mary's	W	79-54	W2	3-1		LeDee - 25	LeDee - 8	Byrd, Parish, Trammell - 4	2,307
Nov. 19	rv/rv	#vs. Washington	ot-W	100-97	W3	4-1		LeDee - 34	LeDee - 17	Butler, Trammell - 4	2,064
Nov. 25	rv/rv	^vs. California	ot-W	76-67	W4	5-1		Waters - 27	LeDee, Waters - 7	LeDee, Saunders - 2	2,293
Nov. 27	rv/rv	POINT LOMA NAZARENE	W	71-51	W5	6-1		LeDee - 15	LeDee - 13	Trammell - 5	12,240
Dec. 1	rv/rv	at UC San Diego	W	63-62	W6	7-1		Parrish - 15	LeDee, Parrish - 10	Butler, Trammell - 5	4,000
Dec. 5	25/rv	at Grand Canyon	L	73-79	L1	7-2		LeDee - 24	LeDee - 10	Butler - 6	7,282
Dec. 9	25/rv	UC IRVINE	W	63-62	W1	8-2		Pal - 15	Waters- 12	Parrish - 3	12,414
Dec. 19	rv/rv	SAINT KATHERINE	W	91-57	W2	9-2		LeDee - 17	Heide - 9	Butler, Saunders - 3	11,932
Dec. 21	rv/rv	STANFORD	W	74-60	W3	10-2		Butler - 18	Heide- 7	Butler - 4	12,414
Dec. 29	rv/rv	at Gonzaga	W	84-74	W4	11-2		Waters - 24	LeDee - 7	LeDee - 3	6,000
Jan. 3	rv/rv	*FRESNO STATE	W	74-47	W5	12-2	1-0	LeDee - 21	Parrish - 7	Butler - 4	12,414
Jan. 6	rv/rv	*UNLV	W	72-61	W6	13-2	2-0	LeDee - 20	LeDee - 11	Butler - 3	12,414
Jan. 9	19/19	*at San Jose State	W	81-78	W7	14-2	3-0	LeDee - 31	LeDee - 10	Parrish - 3	4,299
Jan. 13	19/19	*at New Mexico	L	88-70	L1	14-3	3-1	LeDee - 15	Waters - 9	Butler - 5	15,437
Jan. 17	rv/24	*NEVADA	W	71-59	W1	15-3	4-1	LeDee - 22	LeDee - 12	Butler - 3	12,414
Jan. 20	rv/24	*at Boise State	L	66-67	L1	15-4	4-2	LeDee - 13	LeDee - 8	Butler, Trammell - 2	11,705
Jan. 23	rv/rv	*WYOMING	W	81-65	W1	16-4	5-2	Butler - 23	LeDee - 7	Butler - 4	12,414
Jan. 30	rv/rv	*at Colorado State	L	71-79	L1	16-5	5-3	Waters - 17	LeDee - 7	Butler, Trammell - 4	8,093
Feb. 3	rv/rv	*UTAH STATE	W	81-67	W1	17-5	6-3	LeDee, Pal - 16	LeDee - 9	Butler - 4	12,414
Feb. 6	24/24	*at Air Force	W	77-64	W2	18-5	7-3	Waters - 15	LeDee - 9	Trammell - 4	1,556
Feb. 9	24/24	*at Nevada	ot-L	66-70	L1	18-6	7-4	LeDee - 20	Parrish - 10	Parrish, Trammell - 4	11,394
Feb. 13	rv/rv	*COLORADO STATE	W	71-55	W1	19-6	8-4	LeDee - 27	Butler - 10	Trammell - 5	12,414
Feb. 16	rv/rv	*NEW MEXICO	W	81-70	W2	20-6	9-4	LeDee - 23	Pal - 7	Byrd - 6	12,414
Feb. 20	19/19	*at Utah State	L	63-68	L1	20-7	9-5	LeDee - 23	LeDee, Pal - 6	Trammell, Waters - 3	9,233
Feb. 24	19/19	*at Fresno State	W	73-41	W1	21-7	10-5	LeDee - 22	LeDee - 11	Trammell - 6	6,452
Feb. 27		*SAN JOSE STATE									
March 5		*at UNLV									
March 9		*BOISE STATE									
March 14		+MW Quarterfinal									
March 15		+MW Semifinal									
March 16		+MW Championship									

Caps denotes home game. # - Continental Tires Main Event (Las Vegas, Maui). ^ - SoCal Showcase (San Juan Capistrano, Calif.). * – Mountain West Game. + - Mountain West Men's Basketball Championship (Thomas & Mack Center; Las Vegas, Nevada). SDSU NR - San Diego State national ranking (Associated Press and USA Today coaches polls at game time). Time to the right of opponent name indicates time remaining on a game-winning shot. D - Indicates game played during the afternoon.

Record/Attendance Summary

	G	W-L	Total	Average	High
Home	13	13-0	160,726	12,364	12,414 - 11 times; last: vs. New Mexico (Feb. 16)
Mountain West	7	7-0	86,898	12,414	12,414 - 7 times, last vs. New Mexico (Feb. 20)
Away	12	5-7	101,140	8,428	15,689 at Brigham Young (Nov. 10)
Mountain West	8	3-5	68,169	8,521	15,437 at New Mexico (Jan. 13)
Neutral	3	3-0	6,664	2,221	2,307 vs. Saint Mary's (Nov. 17)
Total	28	21-7	267,975	9,571	15,689 at Brigham Young (Nov. 10)
Mountain West	15	10-5	154,722	10,315	15,437 at New Mexico (Jan. 13)

Win/Loss Margin

•••••																													
	1	2	3	4	5	6	7	8	9	10	11	12	13	14	15	16	17	18	19	20	21	25	26	27	32	34	=<3	=<5	=<10
Win	2		2						1	1	2	2	1	2		2				1		1	1	1	1	1	4	4	6
Loss	1			1	1	1		1	1									1									1	3	6

SEASON STATISTICS

Record: 21-7 (Home: 13-0, Away: 5-7, Neutral: 3-0)

														REBO	UNDS											
No.	Player	GP	GS	Min	Avg	FG	FGA	Pct	3FG	FGA	Pct	FT	FTA	Pct	Off	Def	Tot	Avg	PF	FO	A	TO	Blk	Stl	Pts	Avg
13	LEDEE, Jaedon	27	27	869	32.2	189	332	.569	14	34	.412	163	221	.738	82	141	223	8.3	59	0	39	62	16	33	555	20.6
14	WATERS, Reese	28	23	778	27.8	107	243	.440	43	106	.406	57	61	.934	10	94	104	3.7	39	0	36	29	6	19	314	11.2
03	PARRISH, Micah	28	27	772	27.6	92	229	.402	37	117	.316	49	67	.731	26	91	117	4.2	83	3	54	26	13	33	270	9.6
05	BUTLER, Lamont	28	28	753	26.9	95	223	.426	22	76	.289	37	68	.544	14	57	71	2.5	64	2	81	41	5	43	249	8.9
12	TRAMMELL, Darrion	26	9	683	26.3	71	179	.397	26	85	.306	40	50	.800	13	44	57	2.2	39	1	72	32	2	25	208	8.0
25	SAUNDERS, Elijah	28	21	561	20.0	62	148	.419	26	84	.310	23	24	.958	33	76	109	3.9	57	0	27	25	7	15	173	6.2
04	PAL, Jay	28	4	455	16.3	47	94	.500	9	27	.333	46	64	.719	34	75	109	3.9	54	0	21	35	25	9	149	5.3
21	BYRD, Miles	25	0	349	14.0	36	93	.387	17	58	.293	20	24	.833	7	54	61	2.4	35	0	22	23	13	22	109	4.4
40	HEIDE, Miles	28	1	263	9.4	27	43	.628	0	3	.000	5	15	.333	35	32	67	2.4	38	0	3	14	15	6	59	2.1
08	LAWIN, Cam	7	0	18	2.6	2	6	.333	1	4	.250	1	2	.500	0	1	1	0.1	0	0	1	0	0	0	6	0.9
10	DAVIS, BJ	10	0	62	6.2	1	13	.077	1	11	.091	5	7	.714	0	5	5	0.5	12	0	1	4	1	2	8	0.8
11	JOHNSON, Demarshay	13	0	71	5.5	3	7	.429	0	0	.000	0	3	.000	5	9	14	1.1	12	0	1	3	4	3	6	0.5
02	ALGER, Cade	7	0	17	2.4	0	5	.000	0	2	.000	2	2	1.000	1	2	3	0.4	1	0	1	2	0	0	2	0.3
24	SCHWARZ, Ryan	5	0	16	3.2	0	5	.000	0	4	.000	0	0	.000	0	3	3	0.6	0	0	0	3	0	0	0	0.0
32	LOPEZ, Desai	3	0	8	2.7	0	1	.000	0	0	.000	0	0	.000	0	1	1	0.3	0	0	0	1	0	0	0	0.0
	TEAM														45	58	103	3.7	0			19			0	
SAN	DIEGO STATE	28				732	1621	.452	196	611	.321	448	608	.737	305	743	1048	37.4	493	6	359	319	107	210	2108	75.3
OPF	ONENTS	28				645	1599	.403	199	669	.297	360	504	.714	268	651	919	32.8	526	16	322	363	76	173	1849	66.0
\$60	RE BY PERIODS:		1 st		2nd		OT	Tota																		
	DIEGO STATE		<u>151</u> 1,020	1	<u>2110</u> ,054		34	-2,108																		
	DIEGO STATE		885	I	,034 938		34 26	,																		
UFF	JIVEINIS		000		730		20	-1,849	,																	

Mountain West: 10-5 (Home: 7-0, Away: 3-5)

							TOTAL			3-PTS						REBO	UNDS									
No.	Player	GP	GS	Min	Avg	FG	FGA	Pct	3FG	FGA	Pct	FT	FTA	Pct	Off	Def	Tot	Avg	PF	FO	A	TO	Blk	Stl	Pts	Avg
13	LEDEE, Jaedon	15	15	488	32.5	101	175	.577	5	13	.385	90	125	.720	39	74	113	7.5	34	0	21	39	8	20	297	19.8
05	BUTLER, Lamont	15	15	413	27.5	54	117	.462	11	39	.282	27	40	.675	9	36	45	3.0	31	1	36	23	1	26	146	9.7
03	PARRISH, Micah	15	14	393	26.2	47	123	.382	17	65	.262	27	31	.871	16	44	60	4.0	46	2	26	12	9	11	138	9.2
14	WATERS, Reese	15	11	385	25.7	47	113	.416	20	55	.364	14	17	.824	8	43	51	3.4	22	0	15	17	2	6	128	8.5
12	TRAMMELL, Darrion	14	8	395	28.2	43	99	.434	13	41	.317	16	19	.842	10	25	35	2.5	28	1	42	18	1	14	115	8.2
04	PAL, Jay	15	4	285	19.0	26	55	.473	5	18	.278	33	47	.702	23	55	78	5.2	32	0	11	25	18	8	90	6.0
25	SAUNDERS, Elijah	15	8	259	17.3	29	72	.403	15	48	.313	8	8	1.000	16	32	48	3.2	26	0	12	13	2	6	81	5.4
21	BYRD, Miles	15	0	219	14.6	23	55	.418	12	32	.375	12	14	.857	4	31	35	2.3	18	0	14	14	11	12	70	4.7
40	HEIDE, Miles	15	0	128	8.5	13	18	.722	0	1	.000	4	11	.364	14	15	29	1.9	23	0	0	6	8	2	30	2.0
11	JOHNSON, Demarshay	7	0	23	3.3	1	3	.333	0	0	.000	0	0	.000	0	1	1	0.1	3	0	0	0	2	0	2	0.3
10	DAVIS, BJ	4	0	19	4.8	0	3	.000	0	2	.000	1	3	.333	0	3	3	0.8	5	0	0	1	1	0	1	0.3
32	LOPEZ, Desai	1	0	1	1.0	0	0	.000	0	0	.000	0	0	.000	0	0	0	0.0	0	0	0	0	0	0	0	0.0
24	SCHWARZ, Ryan	3	0	5	1.7	0	2	.000	0	2	.000	0	0	.000	0	2	2	0.7	0	0	0	0	0	0	0	0.0
08	LAWIN, Cam	3	0	7	2.3	0	1	.000	0	1	.000	0	0	.000	0	1	1	0.3	0	0	0	0	0	0	0	0.0
02	ALGER, Cade	4	0	5	1.3	0	0	.000	0	0	.000	0	0	.000	0	1	1	0.3	0	0	0	1	0	0	0	0.0
	TEAM														20	31	51	3.4	0			9			0	
SAN	DIEGO STATE	15				384	836	.459	98	317	.309	232	315	.737	159	394	553	36.9	268	4	177	178	63	105	1098	73.2
OPP	ONENTS	15				341	833	.409	103	341	.302	194	282	.688	139	327	466	31.1	278	10	166	188	43	98	979	65.3
-	RE BY PERIODS:		<u>1 st</u>		2nd		<u>0T</u>	<u>Total</u>																		
	DIEGO STATE		536		556		6	-1,098																		
OPPO	INENTS		464		505		10	-979																		

Home: 13-0

HOME/AWAY STATISTICS

OPPONENTS

-1,062

							TOTAL			3-PTS						REBO	UNDS									
No.	Player	GP	GS	Min	Avg	FG	FGA	Pct	3FG	FGA	Pct	FT	FTA	Pct	Off	Def	Tot	Avg	PF	FO	Α	TO	Blk	Stİ	Pts	Avg
13	LEDEE, Jaedon	12	12	360	30.0	86	136	.632	7	17	.412	69	98	.704	27	66	93	7.8	24	0	12	28	7	23	248	20.7
05	BUTLER, Lamont	13	13	372	28.6	52	111	.468	10	40	.250	24	38	.632	3	32	35	2.7	23	0	42	15	3	23	138	10.6
03	PARRISH, Micah	13	12	353	27.2	49	109	.450	18	55	.327	18	27	.667	12	41	53	4.1	36	0	29	9	7	18	134	10.3
14	WATERS, Reese	13	11	327	25.2	41	105	.390	15	44	.341	24	26	.923	8	38	46	3.5	15	0	19	17	0	7	121	9.3
12	TRAMMELL, Darrion	11	4	278	25.3	31	73	.425	12	33	.364	25	30	.833	8	18	26	2.4	21	1	28	17	0	13	99	9.0
04	PAL, Jay	13	2	226	17.4	27	47	.574	8	17	.471	26	38	.684	19	40	59	4.5	27	0	14	27	13	5	88	6.8
25	SAUNDERS, Elijah	13	10	248	19.1	31	75	.413	13	44	.295	10	10	1.000	15	31	46	3.5	23	0	14	11	1	5	85	6.5
21	BYRD, Miles	12	0	157	13.1	13	34	.382	8	23	.348	11	12	.917	3	26	29	2.4	12	0	13	16	10	9	45	3.8
40	HEIDE, Miles	13	1	121	9.3	9	18	.500	0	2	.000	3	8	.375	22	20	42	3.2	20	0	2	7	10	5	21	1.6
10	DAVIS, BJ	6	0	49	8.2	1	12	.083	1	10	.100	5	6	.833	0	5	5	0.8	9	0	1	4	1	2	8	1.3
08	LAWIN, Cam	5	0	15	3.0	2	6	.333	1	4	.250	1	2	.500	0	1	1	0.2	0	0	1	0	0	0	6	1.2
<u>11</u>	JOHNSON, Demarshay	9	0	60	6.7	3	4	.750	0	0	.000	0	3	.000	4	7	11	1.2	12	0	1	3	3	3	6	0.7
02	ALGER, Cade	4	0	13	3.3	0	5	.000	0	2	.000	2	2	1.000	1	2	3	0.8	1	0	1	1	0	0	2	0.5
24	SCHWARZ, Ryan	3	0	13	4.3	0	3	.000	0	2	.000	0	0	.000	0	1	1	0.3	0	0	0	3	0	0	0	0.0
32	LOPEZ, Desai	3	0	8	2.7	0	1	.000	0	0	.000	0	0	.000	0	1	1	0.3	0	0	0	1	0	0	0	0.0
	TEAM														23	28	51	3.9	0			10			0	
<u>SAN</u>	DIEGO STATE	13				345	739	.467	93	293	.317	218	300	.727	145	357	502	38.6	223	1	177	169	55	113	1001	77.0
OPP	ONENTS	13				280	734	.381	87	306	.284	140	194	.722	112	283	395	30.4	256	9	129	193	29	86	787	60.5
			• •			-																				
-	RE BY PERIODS:		<u>1 st</u>		2nd		tal																			
	DIEGO STATE		501		500	-1,(
OPPO	INENTS		393		394	-1	787																			

Away/Neutral: 8-7 (Away: 5-7, Neutral: 3-0)

							TOTAL				REBO	UNDS														
No.	Player	GP	GS	Min	Avg	FG	FGA	Pct	3FG	FGA	Pct	FT	FTA	Pct	Off	Def	Tot	Avg	PF	FO	A	TO	Blk	Stl	Pts	Avg
13	LEDEE, Jaedon	15	15	509	33.9	103	196	.526	7	17	.412	94	123	.764	55	75	130	8.7	35	0	27	34	9	10	307	20.5
14	WATERS, Reese	15	12	451	30.1	66	138	.478	28	62	.452	33	35	.943	2	56	58	3.9	24	0	17	12	6	12	193	12.9
03	PARRISH, Micah	15	15	419	27.9	43	120	.358	19	62	.306	31	40	.775	14	50	64	4.3	47	3	25	17	6	15	136	9.1
05	BUTLER, Lamont	15	15	381	25.4	43	112	.384	12	36	.333	13	30	.433	11	25	36	2.4	41	2	39	26	2	20	111	7.4
12	TRAMMELL, Darrion	15	5	405	27.0	40	106	.377	14	52	.269	15	20	.750	5	26	31	2.1	18	0	44	15	2	12	109	7.3
25	SAUNDERS, Elijah	15	11	313	20.9	31	73	.425	13	40	.325	13	14	.929	18	45	63	4.2	34	0	13	14	6	10	88	5.9
21	BYRD, Miles	13	0	192	14.8	23	59	.390	9	35	.257	9	12	.750	4	28	32	2.5	23	0	9	7	3	13	64	4.9
04	PAL, Jay	15	2	229	15.3	20	47	.426	1	10	.100	20	26	.769	15	35	50	3.3	27	0	7	8	12	4	61	4.1
40	HEIDE, Miles	15	0	142	9.5	18	25	.720	0	1	.000	2	7	.286	13	12	25	1.7	18	0	1	7	5	1	38	2.5
08	LAWIN, Cam	2	0	3	1.5	0	0	.000	0	0	.000	0	0	.000	0	0	0	0.0	0	0	0	0	0	0	0	0.0
11	JOHNSON, Demarshay	4	0	11	2.8	0	3	.000	0	0	.000	0	0	.000	1	2	3	0.8	0	0	0	0	1	0	0	0.0
02	ALGER, Cade	3	0	4	1.3	0	0	.000	0	0	.000	0	0	.000	0	0	0	0.0	0	0	0	1	0	0	0	0.0
24	SCHWARZ, Ryan	2	0	3	1.5	0	2	.000	0	2	.000	0	0	.000	0	2	2	1.0	0	0	0	0	0	0	0	0.0
10	DAVIS, BJ	4	0	13	3.3	0	1	.000	0	1	.000	0	1	.000	0	0	0	0.0	3	0	0	0	0	0	0	0.0
	TEAM														22	30	52	3.5	0			9			0	
SAN	DIEGO STATE	15				387	882	.439	103	318	.324	230	308	.747	160	386	546	36.4	270	5	182	150	52	97	1107	73.8
OPP	ONENTS	15				365	865	.422	112	363	.309	220	310	.710	156	368	524	34.9	270	7	193	170	47	87	1062	70.8
			• .				~-	_																		
	RE BY PERIODS:		<u>1 st</u>		<u>2nd</u>		<u>0T</u>	<u>Tota</u>	-																	
SAN	DIEGO STATE		519		554		34	-1,107																		

WIN/LOSS STATISTICS

Wins: 21

							TOTAL			3-PTS						REBO	UNDS									
No.	Player	GP	GS	Min	Avg	FG	FGA	Pct	3FG	FGA	Pct	FT	FTA	Pct	Off	Def	Tot	Avg	PF	FO	A	TO	Blk	Stl	Pts	Avg
13	LEDEE, Jaedon	20	20	628	31.4	143	244	.586	12	27	.444	128	176	.727	60	112	172	8.6	44	0	30	38	14	28	426	21.3
14	WATERS, Reese	21	17	574	27.3	80	181	.442	32	80	.400	45	48	.938	9	65	74	3.5	24	0	28	23	3	13	237	11.3
03	PARRISH, Micah	21	20	585	27.9	77	175	.440	29	83	.349	39	53	.736	19	63	82	3.9	56	0	45	18	11	28	222	10.6
05	BUTLER, Lamont	21	21	560	26.7	76	170	.447	15	55	.273	30	53	.566	10	49	59	2.8	42	0	61	27	5	33	197	9.4
12	TRAMMELL, Darrion	19	7	498	26.2	48	127	.378	21	62	.339	32	40	.800	9	33	42	2.2	31	1	55	20	2	18	149	7.8
25	SAUNDERS, Elijah	21	16	423	20.1	49	115	.426	22	67	.328	21	22	.955	25	59	84	4.0	42	0	22	20	7	9	141	6.7
04	PAL, Jay	21	3	348	16.6	41	78	.526	9	21	.429	35	51	.686	32	58	90	4.3	38	0	17	30	20	6	126	6.0
21	BYRD, Miles	19	0	252	13.3	22	61	.361	12	42	.286	15	17	.882	5	42	47	2.5	21	0	18	19	12	13	71	3.7
40	HEIDE, Miles	21	1	198	9.4	20	34	.588	0	3	.000	3	9	.333	30	27	57	2.7	27	0	3	9	13	5	43	2.0
10	DAVIS, BJ	9	0	58	6.4	1	13	.077	1	11	.091	5	7	.714	0	5	5	0.6	12	0	1	4	1	2	8	0.9
08	LAWIN, Cam	7	0	18	2.6	2	6	.333	1	4	.250	1	2	.500	0	1	1	0.1	0	0	1	0	0	0	6	0.9
11	JOHNSON, Demarshay	11	0	67	6.1	3	6	.500	0	0	.000	0	3	.000	4	8	12	1.1	12	0	1	3	4	3	6	0.5
02	ALGER, Cade	7	0	17	2.4	0	5	.000	0	2	.000	2	2	1.000	1	2	3	0.4	1	0	1	2	0	0	2	0.3
24	SCHWARZ, Ryan	5	0	16	3.2	0	5	.000	0	4	.000	0	0	.000	0	3	3	0.6	0	0	0	3	0	0	0	0.0
32	LOPEZ, Desai	3	0	8	2.7	0	1	.000	0	0	.000	0	0	.000	0	1	1	0.3	0	0	0	1	0	0	0	0.0
	TEAM														39	45	84	4.0	0			17			0	
SAN	DIEGO STATE	21				562	1221	.460	154	461	.334	356	483	.737	243	573	816	38.9	350	1	283	234	92	158	1634	77.8
OPP	ONENTS	21				466	1209	.385	148	513	.289	244	337	.724	200	465	665	31.7	401	14	225	278	47	125	1324	63.0
<u>SCO</u>	RE BY PERIODS:		<u>1 st</u>		<u>2nd</u>		<u>0T</u>	<u>Total</u>																		
SAN	DIEGO STATE		814		792		28	-1,634																		
OPPC	DNENTS		645		663		16	-1,324																		

Losses: 7

							TOTAL			3-PTS						REBO	UNDS									
No.	Player	GP	GS	Min	Avg	FG	FGA	Pct	3FG	FGA	Pct	FT	FTA	Pct	Off	Def	Tot	Avg	PF	FO	A	TO	Blk	Stl	Pts	Avg
13	LEDEE, Jaedon	7	7	241	34.4	46	88	.523	2	7	.286	35	45	.778	22	29	51	7.3	15	0	9	24	2	5	129	18.4
14	WATERS, Reese	7	6	204	29.1	27	62	.435	11	26	.423	12	13	.923	1	29	30	4.3	15	0	8	6	3	6	77	11.0
12	TRAMMELL, Darrion	7	2	185	26.4	23	52	.442	5	23	.217	8	10	.800	4	11	15	2.1	8	0	17	12	0	7	59	8.4
05	BUTLER, Lamont	7	7	193	27.6	19	53	.358	7	21	.333	7	15	.467	4	8	12	1.7	22	2	20	14	0	10	52	7.4
03	PARRISH, Micah	7	7	187	26.7	15	54	.278	8	34	.235	10	14	.714	7	28	35	5.0	27	3	9	8	2	5	48	6.9
21	BYRD, Miles	6	0	97	16.2	14	32	.438	5	16	.313	5	7	.714	2	12	14	2.3	14	0	4	4	1	9	38	6.3
25	SAUNDERS, Elijah	7	5	138	19.7	13	33	.394	4	17	.235	2	2	1.000	8	17	25	3.6	15	0	5	5	0	6	32	4.6
04	PAL, Jay	7	1	107	15.3	6	16	.375	0	6	.000	11	13	.846	2	17	19	2.7	16	0	4	5	5	3	23	3.3
40	HEIDE, Miles	7	0	65	9.3	7	9	.778	0	0	.000	2	6	.333	5	5	10	1.4	11	0	0	5	2	1	16	2.3
11	JOHNSON, Demarshay	2	0	4	2.0	0	1	.000	0	0	.000	0	0	.000	1	1	2	1.0	0	0	0	0	0	0	0	0.0
10	DAVIS, BJ	1	0	4	4.0	0	0	.000	0	0	.000	0	0	.000	0	0	0	0.0	0	0	0	0	0	0	0	0.0
	TEAM														6	13	19	2.7	0			2			0	
SAN	DIEGO STATE	7				170	400	.425	42	150	.280	92	125	.736	62	170	232	33.1	143	5	76	85	15	52	474	67.7
OPP	ONENTS	7				179	390	.459	51	156	.327	116	167	.695	68	186	254	36.3	125	2	97	85	29	48	525	75.0
sco	RE BY PERIODS:		<u>1 st</u>		2nd		OT	Total																		
	DIEGO STATE		206		262		6	-474																		
	INENTS		200		275		10	-525																		

2023 CONTINENTAL TIRE MAIN EVENT

							TOTAL			3-PTS						REBO	UNDS									
No.	Player	GP	GS	Min	Avg	FG	FGA	Pct	3FG	FGA	Pct	FT	FTA	Pct	Off	Def	Tot	Avg	PF	FO	A	TO	Blk	Stl	Pts	Avg
13	LEDEE, Jaedon	2	2	77	38.5	20	37	.541	1	3	.333	18	23	.783	12	13	25	12.5	5	0	5	3	1	3	59	29.5
14	WATERS, Reese	2	2	70	35.0	10	20	.500	4	9	.444	8	8	1.000	0	4	4	2.0	4	0	4	1	1	1	32	16.0
03	PARRISH, Micah	2	2	68	34.0	6	14	.429	3	7	.429	11	12	.917	0	6	6	3.0	4	0	7	3	1	3	26	13.0
25	SAUNDERS, Elijah	2	2	59	29.5	6	11	.545	3	4	.750	5	6	.833	5	8	13	6.5	5	0	1	3	5	1	20	10.0
05	BUTLER, Lamont	2	2	54	27.0	6	15	.400	1	3	.333	2	8	.250	3	3	6	3.0	5	0	7	2	1	5	15	7.5
04	PAL, Jay	2	0	12	6.0	3	8	.375	0	0	.000	1	2	.500	2	1	3	1.5	1	0	1	0	0	0	7	3.5
21	BYRD, Miles	2	0	21	10.5	3	6	.500	1	4	.250	0	1	.000	1	3	4	2.0	4	0	5	0	1	2	7	3.5
12	TRAMMELL, Darrion	2	0	39	19.5	2	9	.222	2	6	.333	1	3	.333	0	5	5	2.5	2	0	8	1	0	0	7	3.5
40	HEIDE, Miles	2	0	21	10.5	3	5	.600	0	0	.000	0	1	.000	4	2	6	3.0	3	0	0	0	1	0	6	3.0
10	DAVIS, BJ	1	0	1	1.0	0	0	.000	0	0	.000	0	0	.000	0	0	0	0.0	0	0	0	0	0	0	0	0.0
08	LAWIN, Cam	1	0	1	1.0	0	0	.000	0	0	.000	0	0	.000	0	0	0	0.0	0	0	0	0	0	0	0	0.0
02	ALGER, Cade	1	0	2	2.0	0	0	.000	0	0	.000	0	0	.000	0	0	0	0.0	0	0	0	1	0	0	0	0.0
	TEAM														3	7	10	5.0	0			3			0	
SAN	DIEGO STATE	2				59	125	.472	15	36	.417	46	64	.719	30	52	82	41.0	33	0	38	17	11	15	179	89.5
OPP	ONENTS	2				57	129	.442	13	47	.277	24	35	.686	24	44	68	34.0	44	2	37	23	5	10	151	75.5
			_																							
-	RE BY PERIODS:		<u>1 st</u>		<u>2nd</u>		<u>0T</u>	<u>Total</u>																		
SAN I	DIEGO STATE		77		87		15	-179																		
OPPO	NENTS		73		66		12	-151																		

Record: 2-0 (Neutral: 2-0)

2023 SOCAL SHOWCASE

Record: 1-0 (Neutral: 1-0)

							TOTAL			3-PTS						REBO	UNDS									
No.	Player	GP	GS	Min	Avg	FG	FGA	Pct	3FG	FGA	Pct	FT	FTA	Pct	Off	Def	Tot	Avg	PF	FO	A	TO	Blk	Stl	Pts	Avg
<u>14</u>	WATERS, Reese	1	1	40	40.0	6	11	.545	2	3	.667	10	10	1.000	0	7	7	7.0	0	0	0	1	0	2	24	24.0
13	L <u>E</u> DEE, Jaedon	1	1	42	42.0	6	13	.462	0	2	.000	7	10	.700	2	5	7	7.0	3	0	2	0	1	1	19	19.0
12	TRAMMELL, Darrion	1	0	30	30.0	2	7	.286	1	5	.200	4	4	1.000	0	3	3	3.0	0	0	1	1	0	2	9	9.0
<u>03</u>	PARRISH, Micah	1	1	34	34.0	3	9	.333	1	1	1.000	1	3	.333	0	3	3	3.0	3	0	1	0	0	2	8	8.0
25	SAUNDERS, Elijah	1	1	30	30.0	2	6	.333	1	3	.333	2	2	1.000	1	4	5	5.0	4	0	2	0	0	0	7	7.0
<u>21</u>	BYRD, Miles	1	0	13	13.0	0	4	.000	0	4	.000	4	4	1.000	0	3	3	3.0	1	0	0	1	0	0	4	4.0
04	PAL, Jay	1	0	11	11.0	0	1	.000	0	0	.000	2	2	1.000	3	0	3	3.0	1	0	0	2	0	0	2	2.0
40	HEIDE, Miles	1	0	7	7.0	1	1	1.000	0	0	.000	0	0	.000	0	0	0	0.0	0	0	0	0	0	0	2	2.0
05	BUTLER, Lamont	1	1	18	18.0	0	5	.000	0	1	.000	1	2	.500	1	3	4	4.0	3	0	1	0	0	1	1	1.0
	TEAM														0	3	3	3.0	0			0			0	
SAN	DIEGO STATE	1				20	57	.351	5	19	.263	31	37	.838	7	31	38	38.0	15	0	7	5	1	8	76	76.0
<u>OPP</u>	ONENTS	1				23	72	.319	9	38	.237	12	18	.667	21	31	52	52.0	25	1	7	14	1	3	67	<u>67.0</u>
SCO	RE BY PERIODS:		l st		2nd		OT	Tota	ıl																	
SAN	DIEGO STATE		39		24		13	-7	6																	
OPPC	DNENTS		34		29		4	-6	7																	

QUADRANT 1 & 2 GAMES

Record: 8-7 (Home: 4-0, Away: 2-7, Neutral: 2-0)

							TOTAL			3-PTS						REBO	UNDS									
No.	Player	GP	GS	Min	Avg	FG	FGA	Pct	3FG	FGA	Pct	FT	FTA	Pct	Off	Def	Tot	Avg	PF	FO	Α	TO	Blk	Stl	Pts	Avg
13	LEDEE, Jaedon	15	15	513	34.2	107	195	.549	7	16	.438	88	118	.746	46	77	123	8.2	34	0	23	44	7	18	309	20.6
14	WATERS, Reese	15	12	432	28.8	56	128	.438	21	55	.382	35	39	.897	9	50	59	3.9	25	0	19	14	5	11	168	11.2
12	TRAMMELL, Darrion	14	6	374	26.7	42	106	.396	15	51	.294	18	24	.750	6	27	33	2.4	22	1	43	22	1	9	117	8.4
03	PARRISH, Micah	15	14	409	27.3	40	119	.336	17	64	.266	28	35	.800	18	47	65	4.3	48	3	27	15	7	14	125	8.3
05	BUTLER, Lamont	15	15	417	27.8	45	115	.391	11	36	.306	21	41	.512	9	31	40	2.7	40	2	42	26	1	26	122	8.1
25	SAUNDERS, Elijah	15	10	310	20.7	37	78	.474	15	41	.366	7	8	.875	18	38	56	3.7	33	0	9	14	5	8	96	6.4
21	BYRD, Miles	13	0	201	15.5	25	58	.431	10	31	.323	9	12	.750	5	27	32	2.5	22	0	15	13	9	15	69	5.3
04	PAL, Jay	15	3	242	16.1	22	46	.478	3	12	.250	20	31	.645	20	39	59	3.9	29	0	9	16	12	7	67	4.5
40	HEIDE, Miles	15	0	133	8.9	14	19	.737	0	1	.000	3	11	.273	14	13	27	1.8	18	0	1	7	5	2	31	2.1
08	LAWIN, Cam	2	0	2	1.0	0	0	.000	0	0	.000	0	0	.000	0	0	0	0.0	0	0	0	0	0	0	0	0.0
11	JOHNSON, Demarshay	3	0	7	2.3	0	1	.000	0	0	.000	0	0	.000	1	1	2	0.7	2	0	0	0	0	0	0	0.0
02	ALGER, Cade	2	0	3	1.5	0	0	.000	0	0	.000	0	0	.000	0	1	1	0.5	0	0	0	1	0	0	0	0.0
32	LOPEZ, Desai	1	0	1	1.0	0	0	.000	0	0	.000	0	0	.000	0	0	0	0.0	0	0	0	0	0	0	0	0.0
10	DAVIS, BJ	3	0	6	2.0	0	0	.000	0	0	.000	0	0	.000	0	1	1	0.3	0	0	0	1	0	0	0	0.0
	TEAM														21	32	53	3.5	0			9			0	
SAN	DIEGO STATE	15				388	865	.449	99	307	.322	229	319	.718	167	384	551	36.7	273	6	188	182	52	110	1104	73.6
OPP	ONENTS	15				373	863	.432	104	344	.302	213	300	.710	144	353	497	33.1	277	8	204	183	50	106	1063	70.9
			• •		0 1		A T	.																		
	RE BY PERIODS:		1 st		2nd		0T	Tot																		
	DIEGO STATE		500		583		21	-1,1																		
UPPO	NENTS		513		528		22	-1,0	63																	

TEAM GAME-BY-GAME

Opponent	Site/Date	FG-FGA	Pct	3P-3PA	Pct	FT-FTA	Pct	Off-Def	Tot	PF	AT	TO	ST	BS	1st-2nd	Pts
at (17/15) SDSU	H	28-62	.452	9-31	.290	18-28	.643	11-31	42	21	19	14	12	5	37-46	83
Cal State Fullerton	11/6	20-61	.328	5-24	.208	12-18	.667	13-29	42	22	9	18	7	2	35-22	57
(17/15) SDSU	A	28-56	.448	5-18	.278	8-13	.615	7-25	32	18	10	13	11	3	28-37	65
at Brigham Young	11/10	26-61	.426	10-27	.370	12-16	.750	12-30	42	19	13	14	6	2	33-41	74
at (rv/rv) SDSU	H	28-58	.483	9-24	.375	23-30	.767	12-22	34	19	20	18	11	3	47-41	88
Long Beach State	11/14	27-54	.500	7-17	.412	15-20	.750	3-21	24	25	10	18	12	4	39-37	76
(rv/rv) SDSU	N	29-56	.518	6-14	.429	15-23	.652	13-27	40	14	19	9	5	7	34-45	79
vs. (rv/rv) Saint Mary's	11/17	21-61	.344	6-24	.250	6-14	.429	16-17	33	17	10	10	3	3	33-21	54
(rv/rv) SDSU	N	30-69	.435	9-22	.409	31-41	.756	17-25	42	19	19	8	10	4	43-42-15	100
vs. Washington	11/19	36-68	.529	7-23	.304	18-21	.857	8-27	35	27	27	13	7	2	40-45-12	97
(rv/rv) SDSU	N	20-57	.351	5-19	.263	31-37	.838	7-31	38	15	7	5	8	1	39-24-13	76
vs. California	11/25	23-72	.319	9-38	.237	12-18	.667	21-31	52	26	7	14	3	1	34-29-4	67
at (rv/rv) SDSU	H	26-57	.456	8-25	.320	11-16	.688	12-33	45	15	17	14	8	3	41-30	71
Point Loma Nazarene	11/27	17-58	.293	9-33	.273	8-9	.889	9-22	31	17	11	12	6	3	26-25	51
(rv/rv) SDSU	A	26-63	.413	8-21	.381	3-4	.750	14-29	43	11	15	10	2	4	30-33	63
at UC San Diego	12/1	23-58	.397	10-29	.345	6-7	.857	5-23	28	10	12	4	5	4	31-31	62
(25/rv) SDSU	A	25-62	.403	8-25	.320	15-24	.625	13-19	32	22	10	6	10	1	28-45	73
at Grand Canyon	12/5	24-50	.480	8-25	.320	23-31	.742	10-30	40	21	13	13	6	5	35-44	79
at (25/rv) SDSU	H	18-47	.383	8-20	.400	19-22	.864	5-26	31	20	11	13	6	3	33-30	63
UC Irvine	12/9	23-57	.404	7-21	.333	9-15	.600	10-24	34	19	9	12	6	1	24-38	62
at (rv/rv) SDSU	H	33-72	.458	7-23	.304	18-20	.900	19-31	50	14	12	13	8	4	52-39	91
Saint Katherine	12/19	19-58	.328	10-28	.357	9-9	1.000	5-20	25	16	10	18	4	2	22-35	57
at (rv/rv) SDSU	H	27-60	.450	8-27	.296	12-19	.632	8-25	33	20	14	7	9	3	34-40	74
Stanford	12/21	20-49	.408	3-20	.150	17-19	.895	6-26	32	17	11	16	3	2	32-24	60
(rv/rv) SDSU	A	32-64	.500	8-25	.320	12-16	.750	8-25	33	17	9	11	5	3	38-46	84
at (13/16) Gonzaga	12/29	25-59	.424	5-19	.263	19-25	.760	11-24	35	13	14	13	7	2	37-37	74
at (rv/rv) SDSU	H	30-57	.526	5-22	.227	9-12	.750	8-31	39	13	13	12	4	6	39-35	74
Fresno State	1/3	19-55	.345	4-15	.267	5-15	.333	9-19	28	17	7	12	4	1	26-21	47
at (rv/rv) SDSU	H	22-48	.458	5-16	.313	23-30	.767	11-27	38	17	8	17	9	3	35-37	72
UNLV	1/6	23-58	.397	8-30	.267	7-12	.583	11-17	28	24	10	14	7	3	25-36	61
(19/19) SDSU	A	27-57	.474	6-18	.333	21-29	.724	13-24	37	19	10	8	4	4	42-39	81
at San Jose State	1/9	23-54	.426	9-27	.333	23-25	.920	8-20	28	23	13	10	3	0	41-37	78
(19/19) SDSU	A	26-64	.406	7-22	.318	11-20	.550	8-29	37	22	15	13	6	1	37-33	70
at (rv/rv) New Mexico	1/13	30-68	.441	7-24	.292	21-31	.677	14-33	47	18	12	10	8	14	40-48	88
at (rv/24) SDSU	H	22-53	.415	5-21	.238	22-34	.647	20-24	44	17	6	12	8	3	38-33	71
(rv/rv) Nevada	1/17	23-51	.451	6-23	.261	7-17	.412	7-18	25	25	11	14	8	3	24-35	59
(rv/24) SDSU	A	22-51	.431	6-24	.250	16-19	.842	8-26	34	19	6	13	4	4	31-35	66
at (rv/) Boise State	1/20	22-56	.393	9-24	.375	14-20	.700	10-22	32	17	11	12	6	1	34-33	67
at (rv/rv) SDSU	H	32-65	.492	8-30	.267	9-13	.692	6-23	29	15	13	2	10	6	34-47	81
Wyoming	1/23	23-57	.404	9-25	.360	10-11	.909	10-29	39	14	8	15	1	1	32-33	65
(rv/rv) SDSU	A	27-60	.450	10-23	.435	7-7	1.000	12-19	31	16	14	15	8	2	29-42	71
at (rv/rv) Colorado State	1/30	28-52	.538	7-21	.333	16-22	.727	7-21	28	11	18	10	11	3	37-42	79

TEAM GAME-BY-GAME

Opponent	Site/Date	FG-FGA	Pct	3P-3PA	Pct	FT-FTA	Pct	Off-Def	Tot	PF	AT	TO	ST	BS	1 st-2nd	Pts
at (rv/rv) SDSU	H	26-55	.473	9-20	.450	20-28	.714	12-27	39	13	10	11	8	5	42-39	81
(17/17) Utah State	2/3	25-61	.410	6-23	.261	11-13	.846	10-20	30	21	15	12	8	4	36-31	67
(24/24) SDSU	A	25-49	.510	11-22	.500	16-22	.727	9-20	29	19	14	9	8	5	45-32	77
at Air Force	2/6	21-46	.457	10-20	.500	12-21	.571	8-17	25	19	10	14	7	2	20-44	64
(24/24) SDSU	A	20-49	.408	3-19	.158	23-27	.852	6-26	32	27	10	16	7	3	27-33-6	66
at Nevada	2/9	24-52	.462	3-13	.231	19-32	.594	11-23	34	25	14	16	8	1	30-30-10	70
at (rv/rv) SDSU	H	24-54	.444	5-17	.294	18-25	.720	14-32	46	17	14	16	8	5	30-41	71
(rv/25) Colorado State	2/13	19-53	.358	8-25	.320	9-13	.692	4-20	24	23	12	13	9	3	44-11	55
at (rv/rv) SDSU	H	29-51	.569	7-17	.412	16-23	.696	7-25	32	22	20	20	12	6	39-42	81
(rv/rv) New Mexico	2/16	22-62	.355	5-29	.227	21-23	.913	15-18	33	18	6	19	11	0	28-42	70
(19/19) SDSU	A	24-56	.429	3-19	.158	12-15	.800	8-26	34	19	11	9	6	1	26-37	63
at (rv/rv) Utah State	2/20	25-51	.490	7-22	.318	11-15	.733	4-27	31	14	16	10	3	3	31-37	68
(19/19) SDSU	A	28-67	.418	8-27	.296	9-11	.818	17-35	52	13	13	5	3	9	42-31	73
at Fresno State	2/24	14-57	.246	5-27	.185	8-12	.667	11-23	34	11	3	7	4	4	16-25	41

INDIVIDUAL GAME-BY-GAME (POINTS/REBOUNDS/ASSISTS)

	0	2	3	4	5	8	10	11	12	13	14	21	24	25	32	40	42
Opponent	Magoon Gwath	Cade Alger	Micah Parrish	Jay Pal	Lamont Butler	Cam Lawin	BJ Davis	Demarshay Johnson Jr.	Darrion Trammell	Jaedon LeDee	Reese Waters	Miles Byrd	Ryan Schwarz	Elijah Saunders	Desai Lopez	Miles Heide	Ryan Radd
CAL STATE FULLERTON	INJ	INJ	17/6/3	3/1/1	8/4/7	0/0/1	0/0/0	0/2/0	INJ	27/10/1	15/3/3	1/3/2	0/0/0	9/5/1	DNP	3/5/0	DNP
at Brigham Young	DNT	DNT	5/6/1	2/2/1	9/0/3	DNP	0/0/0	0, <u>1</u> , 0 INJ	7/1/0	21/7/1	15/4/2	INJ	DNP	6/4/2	DNT	0/1/0	DNT
LONG BEACH STATE	INJ	INJ	13/5/2	2/2/3	14/2/4	DNP	0/0/0	INJ	4/2/6	27/11/2	15/2/1	INJ	INJ	11/6/0	DNP	2/2/2	DNP
#vs. Saint Mary's	DNT	0/0/0	11/5/4	2/2/0	8/3/3	0/0/0	0/0/0	INJ	4/2/4	25/8/2	19/4/2	2/2/4	DNT	4/5/0	DNT	4/4/0	DNT
#vs. Washington	DNT	DNP	15/1/3	5/1/1	7/3/4	DNP	DNP	INJ	3/3/4	34/17/3	13/0/2	5/2/1	DNT	16/8/1	DNT	2/2/0	DNT
^vs. California	INJ	DNP	8/3/1	2/3/0	1/4/1	DNP	DNP	DNP	9/3/1	19/7/2	24/7/0	4/3/0	INJ	7/5/2	DNT	2/0/0	DNT
POINT LOMA NAZARENE	INJ	0/0/0	5/5/4	6/3/1	10/3/3	0/0/0	2/0/0	0/1/0	8/3/5	15/13/0	14/4/2	3/1/0	INJ	4/4/2	0/0/0	4/1/0	DNP
at UC San Diego	INJ	DNP	15/10/1	0/2/0	10/2/5	DNP	DNP	DNP	4/3/5	13/10/2	4/4/0	INJ	DNP	13/5/1	DNP	4/1/1	DNP
at Grand Canyon	INJ	DNT	10/3/1	2/2/1	6/1/6	DNP	DNP	0/2/0	11/1/1	24/10/0	11/4/1	2/3/0	DNP	5/2/0	DNT	2/1/0	DNT
UC IRVINE	INJ	INJ	14/5/3	15/4/2	2/1/2	DNP	DNP	2/0/1	10/2/1	INJ	11/12/1	2/0/0	DNP	7/4/2	DNP	0/3/0	DNP
SAINT KATHERINE	INJ	2/2/1	7/2/1	10/3/0	6/1/3	6/0/0	5/2/1	2/8/0	10/0/0	17/6/0	15/1/2	3/6/1	0/1/0	4/3/3	0/1/0	4/9/0	DNP
STANFORD	INJ	DNP	10/5/3	6/2/0	18/0/4	DNP	DNP	0/0/0	6/1/2	16/4/2	8/3/3	8/2/0	DNP	2/5/0	DNP	0/7/0	DNP
at Gonzaga	INJ	DNP	2/1/1	4/4/0	4/2/1	DNP	DNP	DNP	17/1/1	20/7/3	22/5/2	9/4/0	DNP	4/5/1	DNT	2/2/0	DNT
*FRESNO STATE	INJ	0/0/0	11/7/2	6/6/2	11/1/4	0/1/0	1/2/0	0/0/0	9/4/0	21/1/2	0/2/0	3/2/2	0/0/0	7/4/1	DNP	5/4/0	DNP
*UNLV	DND	DNP	14/2/0	7/6/0	5/0/3	DND	DNP	0/0/0	10/2/1	20/11/0	4/3/2	7/4/0	DNP	5/2/2	DNP	0/2/0	DNP
*at San Jose State	DND	DNP	13/1/3	10/9/0	16/2/1	DNT	DNP	DNP	0/0/2	31/10/2	7/1/1	0/3/0	DNP	2/5/1	DND	2/1/0	DNT
*at New Mexico	DND	DNP	6/5/1	4/4/0	7/0/5	DNT	DNP	DNP	12/2/3	15/6/4	6/9/0	13/3/0	DNT	5/4/2	DNT	2/2/0	DNT
*NEVADA	DND	DNP	8/3/2	8/10/0	10/4/3	DNP	DNP	DNP	DND	22/12/0	14/7/1	7/3/0	DNP	2/2/0	DNP	0/0/0	DNP
*at Boise State	DND	DNP	7/5/0	6/3/0	9/4/2	DNT	DNP	0/0/0	9/6/2	13/8/1	10/3/1	4/1/0	DNP	3/4/0	DNT	5/0/0	DNT
*WYOMING	DND	DNP	9/3/2	0/1/1	23/5/4	DNP	DNP	2/0/0	12/3/1	17/7/1	6/0/0	3/1/2	DNP	9/5/2	DNP	0/1/0	DND
*at Colorado State	DND	DNT	9/3/0	2/0/1	16/5/4	DNP	DNP	DNP	3/3/4	13/7/2	17/4/0	9/2/2	DNP	2/3/1	DNT	0/1/0	DNT
*UTAH STATE	DND	DNP	14/2/0	16/7/0	7/2/4	DNP	DNP	DNP	12/2/3	16/9/2	7/2/1	0/4/0	DNP	8/1/0	DNP	1/4/0	DND
*at Air Force	DND	DNP	14/1/2	1/5/2	11/3/1	DNT	0/0/0	0/0/0	6/2/4	17/9/2	15/4/2	3/1/0	0/1/0	7/2/1	DNT	6/0/0	DNT
*at Nevada	DNT	DNP	9/10/4	3/2/0	5/0/0	DNT	DNP	DNP	11/2/4	20/7/1	7/3/1	0/2/0	DNT	6/3/0	DNT	5/2/0	DNT
*COLORADO STATE	DND	0/1/0	5/5/3	3/7/2	11/10/1	0/0/0	0/1/0	0/0/0	11/3/5	27/6/0	4/6/2	5/1/0	DNP	5/2/1	0/0/0	0/1/0	DND
*NEW MEXICO	DND	DNP	7/3/4	6/7/2	13/2/1	DNP	DNP	DNP	7/4/4	23/3/2	8/1/1	3/2/6	DNP	12/3/0	DNP	2/3/0	DND
*at Utah State	DND	DNP	2/3/2	4/6/1	0/2/0	DNP	DNP	DNP	6/0/3	23/6/0	11/3/3	10/3/2	DNP	5/5/0	DNT	2/3/0	DNT
*at Fresno State	DNT	0/0/0	10/7/1	14/5/0	2/5/3	0/0/0	0/0/0	0/1/0	7/2/6	22/11/2	12/3/0	3/3/0	0/1/0	3/3/1	DNT	0/5/0	DNT

*SAN JOSE STATE

*at UNLV

*BOISE STATE

+vs. (MWC-QF)

+vs. MWC-SF)

+vs. (MWC-CH)

Red indicates players started. CD – Did Not Play-Coach's Decision. DND - Did Not Dress. DNT - Did Not Travel. INJ – Did Not Play-Injured. SUSP - Suspension. Caps denotes home game. # - Continental Tires Main Event (T-Mobile Arena; Las Vegas, Nev.). ^ - SoCal Showcase (The Pavillion; San Juan Capistrano, Calif.). * - Mountain West Game. + - Mountain West Men's Basketball Championship (Thomas & Mack Center; Las Vegas, Nevada).

STARTING LINEUPS

F	F	G	G	G	W-L	Record As SDSU Starter	Season	Career*
LeDee	Saunders	Waters	Parrish	Butler	13-5	Lamont Butler	21-7	72-21
LeDee	Parrish	Waters	Trammell	Butler	2-1	Miles Heide	1-0	1-0
LeDee	Pal	Trammell	Parrish	Butler	2-1	Jaedon LeDee	20-7	21-7
LeDee	Saunders	Trammell	Parrish	Butler	2-0	Jay Pal	3-1	3-1
Heide	Saunders	Waters	Parrish	Butler	1-0	,		
LeDee	Pal	Waters	Trammell	Butler	1-0	Micah Parrish	20-7	21-7
						Elijah Saunders	16-5	16-5

* - Aztec career

Reese Waters

Darrion Trammell

5-2

17-6

37-10

17-6

INDIVIDUAL SUPERLATIVES

Category	San Diego State	Opponent
Points Scored	34, Jaedon LeDee vs. Washington (11-19-23)	26, Jalen House, *New Mexico (1-13-24)
Field Goals	10 - 4x; last: Jaedon LeDee vs. Colorado State* (2-13-24)	9 - 2x; last: Jaylon Tyson, California (11-25-23)
Field Goals Attempted	20, Jaedon LeDee vs. Washington (11-19-23)	21, Jaylon Tyson, California (11-25-23)
Highest FG Percentage (min. 5 made)	1.000 (5-of-5), Jay Pal vs. *Utah State (2-3-24)	.833 (5-of-6), Beau Becker, *Air Force (2-6-24)
Highest FG Percentage (min. 10 made)	.714 (10-14) - 2x; last: Jaedon LeDee vs. *Colorado State (2-13-24)	
3-Point Field Goals Made	5 - 2x; last: Reese Waters at *Air Force (2-6-24)	5 -4x; last: Darius Brown II, *Utah State (2-20-24)
3-Point Field Goals Attempted	8 - 3x; last: Reese Waters at *Air Force (2-6-24)	11, Moses Wood, Washington (11-19-23)
3-Point Field Goal Percentage (min. 4 made)	.833 (5-of-6), Micah Parrish vs. Cal State Fullerton (11-6-23)	1.000 (4-of-4), Beau Becker, *Air Force (2-6-24)
3-Point Field Goal Percentage (min. 5 made)	.833 (5-of-6), Micah Parrish vs. Cal State Fullerton (11-6-23)	.714 (5-of-7), Luke Smith, Point Loma Nazarene (11-27-23)
Free Throws	14 - 2x; last: Jaedon LeDee at *San Jose State (1-9-24)	9, Ray Harrison, Grand Canyon (12-5-23)
Free Throws Attempted	19, Jaedon LeDee at San Jose State (1-9-24)	12, Kenan Blackshear, *Nevada (2-9-24)
Free Throw Percentage (min. 7 made)	1.000 (10-of-10) - 2x; last: Reese Waters vs. California (11-25-23)	1.000 (8-of-8) - 2x; last: Jalen House, *New Mexico (1-13-24)
Free Throw Percentage (min. 10 made)	1.000 (10-of-10) - 2x; last: Reese Waters vs. California (11-25-23)	
Offensive Rebounds	9, Jaedon LeDee vs. Washington (11-19-23)	9, JT Toppin, *New Mexico (1-13-24)
Defensive Rebounds	12, Reese Waters vs. UC Irvine (12-9-23)	10, Fardaws Aimaq, California (11-25-23)
Total Rebounds	17, Jaedon LeDee vs. Washington (11-19-23)	18, Fardaws Aimaq, California (11-25-23)
Assists	7, Lamont Butler vs. Cal State Fullerton (11-6-23)	13, Paul Mulcahy, Washington (11-19-23)
Blocked Shots	4 - 2x; last: Miles Byrd vs. *New Mexico (2-16-24)	5 - 2x; last: JT Toppin, Nelly Joseph, *New Mexico (1-13-24)
Steals	5, Lamont Butler vs. Washington (11-19-23)	4 - 5x; last: Jalen house, *New Mexico (2-16-24)
Minutes Played	42:22, Jaedon LeDee vs. California (11-25-23)	42:28, Sahvir Wheeler, Washington (11-19-23)

TEAM SUPERLATIVES

SDSU High	SDSU Low	Category	Opponent High	Opponent Low
100, vs. Washington (11-19-23)	63 - 3x; last: at *Utah State (2-20-24)	Points Scored	97, Washington (11-19-23)	41, *Fresno State (1-24-24)
33, vs. Saint Katherine (12-19-23)	18, vs. UC Irvine (12-9-23)	Field Goals	36, Washington (11-19-23)	14, *Fresno State (1-24-24)
72, vs. Saint Katherine (12-19-23)	47, vs. UC Irvine (12-9-23)	Field Goals Attempted	72, California (11-25-23)	46, *Air Force (2-6-24)
.569, vs. *New Mexico (2-16-24)	.351, vs. California (11-25-23)	FG Percentage	.538, *Colorado State (1-30-24)	.246, *Fresno State (1-24-24)
11, at *Air Force (2-6-24)	3 - 2x; last: at *Utah State (2-20-24)	3-Point Field Goals Made	10 - 4x; last: *Air Force (2-6-24)	3 - 2x; last: *Nevada (2-9-24)
31, vs. Cal State Fullerton (11-6-23)	14, vs. Saint Mary's (11-17-23)	3-Point Field Goals Attempted	38, California (11-25-23)	13, *Nevada (2-9-24)
.500, at *Air Force (2-6-24)	.158 - 2x; last: at *Utah State (2-20-24)	3-Point Field Goal Percentage	.500, *Air Force (2-6-24)	.150, Stanford (12-21-23)
31 - 2x; last: vs. California (11-25-23)	3, at UC San Diego (12-1-23)	Free Throws Made	23- 2x; last: *San Jose State (1-9-24)	5, *Fresno State (1-3-24)
41, vs. Washington (11-19-23)	4, at UC San Diego (12-1-23)	Free Throws Attempted	32, *Nevada (2-9-24)	7, UC San Diego (12-1-23)
1.000, at *Colorado State (1-30-24)	.550, at *New Mexico (1-13-24)	Free Throw Percentage	1.000, Saint Katherine (12-19-23)	.333, *Fresno State (1-3-24)
20, vs. *Nevada (1-17-24)	5, vs. UC Irvine (12-9-23)	Offensive Rebounds	21, California (11-25-23)	3, Long Beach State (11-14-23)
35, at *Fresno State (2-24-24)	20, at *Air Force (2-6-24)	Defensive Rebounds	33, *New Mexico (1-13-24)	17 - 3x; last: *Air Force (2-6-24)
52, at *Fresno State (2-24-24)	29 - 2x; last: at *Air Force (2-6-24)	Total Rebounds	52, California (11-25-23)	24 - 2x,; last: *Colorado State (2-13-24)
27, at *Nevada (2-9-24)	11, at UC San Diego (12-1-23)	Fouls	27, Washington (11-19-23)	10, UC San Diego (12-1-23)
<u>1 - 6x; last: vs. *New Mexico (2-16-24)</u>	0 - 22x; last: at *Fresno State (2-24-24)	Fouled Out	2 - 4x; last: vs. *Colorado State (2-13-24)	0 - 15x; last: *Fresno State (1-24-24)
20 - 2x; last: vs. *New Mexico (2-16-24)	6 - 2x; last: at *Boise State (1-20-24)	Assists	27, Washington (11-19-23)	3, *Fresno State (1-24-24)
20, vs. *New Mexico (2-16-24)	2, vs. *Wyoming (1-23-24)	Turnovers	19, *New Mexico (2-16-24)	4, UC San Diego (12-1-23)
9, at *Fresno State (2-24-24)	1 - 4x; last: at *Utah State (2-20-24)	Blocked Shots	14, *New Mexico (1-13-24)	0 - 2x; last: *New Mexico (2-16-24)
12 - 2x; last: *New Mexico (2-16-24)	2, at UC San Diego (12-1-23)	Steals	12, Long Beach State (11-14-23)	3 - 5x; last: *Utah State (2-20-24)
	-		-	
52 (1st), vs. Saint Katherine (12-19-23)	24 (1st), vs. California (11-25-23)	Points/Half	48 (2nd), *New Mexico (1-13-24)	11, *Colorado State (2-13-24)
.700 (1st), at Air Force* (2-6-24)	.222 (2nd), vs. California (11-25-23)	FG Percentage/Half	.600 (2nd), Grand Canyon (12-5-23)	.120 (2nd), *Colorado State (2-13-24)
5, vs. Long Beach State (11-14-23)	2 - 4x; last: at *Nevada (2-9-24)	Double-Figure Scorers	5 - 2x; last: Washington (11-19-23)	1, *Fresno State (1-3-24)
+25, vs. Saint Katherine (12-19-23)	-14, vs. California (11-25-23)	Rebound Margin	+14, California (11-25-23)	-25, Saint Katherine (12-19-23)
+30, vs. Saint Katherine (12-19-23)	-14, vs. *Colorado State (2-13-24)	Halftime Scoring Margin	+14, *Colorado State (2-13-24)	-30, Saint Katherine (12-19-23)

BIGGEST LEADS/TIME IN LEAD/SPECIALTY STATISTICS

				SDSU Big	Opp Big			SDSU in	Opp in		Pa	int	Off	TOs	2nd	Ch.	Be	nch
Date	Opponent	SDS	SU Result	Lead	Lead	Ties	LC	Lead	Lead	Tied	SD	Орр	SD	Орр	SD	Орр	SD	Орр
Nov. 6	CAL STATE FULLERTON	W	83-57	27	0	1	0	<mark>!</mark> 39:18	0:00	0:42	36	30	22	16	7	12	7	17
Nov. 10	at Brigham Young	L	65-74	7	11	6	9	16:49	20:07	3:04	22	26	10	11	8	6	9	42
Nov. 14	LONG BEACH STATE	W	88-76	16	0	1	0	<mark>!</mark> 38:19	0:00	1:41	38	34	19	20	13	5	8	27
Nov. 17	#vs. Saint Mary's	W	79-54	28	6	6	8	22:38	14:01	3:21	44	30	11	11	12	11	12	11
Nov. 19	#vs. Washington	ot-W	100-97	12	7	11	13	22:45	15:46	6:29	28	46	22	13	17	12	15	17
Nov. 25	^vs. California	ot-W	76-67	12	5	7	5	35:34	2:58	6:28	14	26	15	8	7	8	17	11
Nov. 27	POINT LOMA NAZARENE	W	71-51	26	4	0	1	<mark>!</mark> 35:30	3:06	1:24	36	14	14	4	4	5	23	8
Dec. 1	at UC San Diego	W	63-62	2	14	6	3	0:28	35:38	3:54	32	18	10	13	13	0	8	10
Dec. 5	at Grand Canyon	L	73-79	3	13	7	10	4:17	32:58	2:45	20	26	11	5	9	16	17	3
Dec. 9	UC IRVINE	W	63-62	16	6	4	5	24:05	13:10	2:45	18	30	10	13	9	20	29	26
Dec. 19	SAINT KATHERINE	W	91-57	37	7	1	1	34:15	4:34	1:11	46	12	33	2	19	2	42	4
Dec. 21	STANFORD	W	74-60	15	5	9	10	22:52	11:16	5:52	32	28	15	6	10	4	20	10
Dec. 29	at Gonzaga	W	84-74	15	8	8	6	<mark>!</mark> 24:11	12:49	3:00	40	36	21	19	10	11	32	11
Jan. 3	*FRESNO STATE	W	74-47	31	2	0	3	<mark>!</mark> 38:33	0:39	0:48	38	30	18	12	9	9	24	15
Jan. 6	*UNLV	W	72-61	16	0	0	0	<mark>!</mark> 39:11	0:00	0:49	28	28	13	19	10	11	18	12
Jan. 9	*at San Jose State	W	81-78	8	3	14	15	23:08	8:42	8:10	38	24	14	6	18	9	12	9
Jan.13	*at New Mexico	L	70-88	12	22	1	3	13:16	25:00	11:44	32	38	11	16	12	15	31	18
Jan. 17	*NEVADA	W	71-58	16	2	2	1	<mark>!</mark> 36:22	1:57	1:41	30	28	19	12	18	15	15	10
Jan. 20	*at Boise State	L	66-67	3	10	4	10	3:01	34:47	2:12	24	22	12	11	8	8	24	10
Jan. 23	*WYOMING	W	81-65	18	5	7	14	25:47	8:31	5:42	34	22	19	0	3	9	17	2
Jan. 30	*at Colorado State	L	71-79	1	14	0	2	0:16	39:00	0:44	22	30	13	14	13	10	14	8
Feb. 3	*UTAH STATE	W	81-67	15	7	4	4	<mark>!</mark> 26:10	11:02	2:38	22	32	15	11	13	8	23	6
Feb. 6	*at Air Force	W	77-64	25	3	3	1	<mark>!</mark> 34:33	2:48	2:39	26	22	18	6	8	8	17	15
Feb. 9	*at Nevada	ot-L	66-70	4	7	8	2	4:50	35:14	4:56	22	30	11	12	6	15	14	10
Feb. 13	*COLORADO STATE	W	71-55	16	14	2	4	9:43	29:39	0:38	34	20	14	6	11	6	13	4
Feb. 16	*NEW MEXICO	W	81-70	13	3	1	1	<mark>!</mark> 33:09	5:28	1:23	34	32	25	26	12	10	25	15
Feb. 20	*at Utah State	L	63-68	3	10	5	6	2:34	32:34	4:52	26	36	20	7	10	9	28	6
Feb. 24	*at Fresno State	w	73-41	32	0	0	0	38:43	0:00	1:17	28	12	8	3	14	8	18	2

Caps denotes home game. ! - Game in which San Diego State never trailed in the second half. D - Game what was played during the day (tip prior to 5 p.m. local time). # - Continental Tire Main Event (T-Mobile Arena; Las Vegas, Nev.). ^ - SoCal Showcase (The Pavillion; San Juan Capistrano, Calif.). * – Mountain West Game. + - Mountain West Men's Basketball Championship (Thomas & Mack Center; Las Vegas, Nevada).

LARGEST LEADS/DEFICITS

LEADS AND DEFICITS	SEASON	MOUNTAIN WEST GAME
SDSU Biggest Halftime Lead	30, vs. Saint Katherine (12-19-23)	26, at Fresno State (1-24-24)
SDSU Biggest Halftime Lead Lost	9, vs. UC Irvine (12-9-23)	14, vs. Nevada (1-17-24)
SDSU Biggest Halftime Lead Lost in a Loss		
SDSU Biggest Halftime Deficit	14, vs. Colorado State (2-13-24)	14, vs. Colorado State (2-13-24)
SDSU Biggest Halftime Deficit Overcome	14, vs. Colorado State (2-13-24)	14, vs. Colorado State (2-13-24)
SDSU Biggest Halftime Deficit Overcome for Victory	14, vs. Colorado State (2-13-24)	14, vs. Colorado State (2-13-24)
SDSU Biggest Lead	37, vs. Saint Katherine (12-19-23)	32, at Fresno State (1-24-24)
SDSU Biggest Lead Lost	16, vs. UC Irvine (12-9-23)	14, vs. Nevada (1-17-24)
SDSU Biggest Lead Lost in a Loss	12, at New Mexico (1-13-24)	12, at New Mexico (1-13-24)
SDSU Biggest Deficit	14, vs. Colorado State (2-13-24), at UC San Diego (12-1-23)	22, at New Mexico (1-13-24)
SDSU Biggest Deficit Overcome	14, vs. Colorado State (2-13-24), at UC San Diego (12-1-23)	14, vs. Colorado State (2-13-24), at Colorado State (1-30-24)
SDSU Biggest Deficit Overcome in a Victory	14, vs. Colorado State (2-13-24), at UC San Diego (12-1-23)	14, vs. Colorado State (2-13-24)

LARGEST SAN DIEGO STATE RUNS (runs of at least 10-0)

					SDSU First	Opponent	SDSU	SDSU	SDSU	Opp.	Opp.	Opp.	San Diego State
Date	Opponent	Run	H Tir	ne Elapsed	Scored	Scored	FGM-A	3FG-A	FTM-A	FGM-A	3FG-A	FTM-A	Points By:
Nov. 6	CAL STATE FULLERTON	14-0	1 st	4:42	19:18	14:36	5-8	2-4	2-3	0-9	0-5	0-0	LeDee 6, Saunders, 5, Waters 3
Nov 14	LONG BEACH STATE	10-0	1 st	1:56	12:14	10:18	4-4	2-2	0-1	0-2	0-0	0-0	Butler 5, Parrish 3, Pal 2
Nov. 17	#vs. Saint Mary's	11-0	2nd	3:28	16:38	13:10	4-5	1-1	2-2	0-4	0-3	0-1	LeDee 8, Waters 3
		14-0	2nd	3:47	6:49	3:02	5-5	1-1	0-0	0-7	0-4	0-0	LeDee 5, Trammell 3, Butler 2,
													Saunders 2, Waters 2
Nov. 27	POINT LOMA NAZARENE	14-0	1 st	3:59	17:35	13:36	6-7	4-4	0-0	0-6	0-5	0-0	Waters 8, LeDee 5, Butler 3
		10-0	2nd	6:22	11:29	5:07	4-11	4-7	0-0	0-10	0-5	0-0	Trammell 5, Waters 3, Butler 2
Dec. 1	at UC San Diego	13-0	2nd	5:13	6:57	1:46	5-7	2-3	1-1	0-8	0-4	0-0	Butler 8, Parrish 3, LeDee 2
Dec. 9	UC IRVINE	11-0	1st/2nd	4:26	1:27/1st	17:01/2nd	3-6	1-2	2-2	0-8	0-5	0-0	Saunders 7, Johnson Jr. 2, Trammell 2
Dec. 19	SAINT KATHERINE	20-0	1 st	6:54	11:22	4:28	9-18	2-6	0-0	0-9	0-6	0-0	Waters 8, Heide 4, Pal 4, LeDee 2,
													Saunders 2
		12-0	1st/2nd	5:01	3:10/1st	18:09/2nd	3-6	0-1	6-7	0-5	0-1	0-0	Waters 4, Butler 2, Pal 2, Saunders 2,
													Trammell 2
Dec. 21	STANFORD	11-0	2nd	4:16	18:37	14:21	5-8	0-2	1-2	0-5	0-3	0-0	LeDee 5, Waters 4, Butler 2
Dec. 29	at Gonzaga	10-0	1 st	2:17	13:22	11:05	3-4	2-2	2-2	0-2	0-1	0-0	Trammell 6, LeDee 2, Parrish 2
		11-0	1st/2nd	2:55	1:25/1st	18:30/2nd	5-7	1-3	0-0	0-4	0-2	0-0	Butler 4, Trammell 3, Saunders 2,
													Waters 2
Jan. 3	*FRESNO STATE	12-0	2nd	3:50	18:08	14:18	5-5	1-1	1-1	0-6	0-2	0-0	Butler 7, LeDee 5
Jan. 6	*UNLV	10-0	1 st	4:01	16:36	12:35	3-5	1-2	3-3	0-7	0-4	0-0	LeDee 4, Butler 3, Byrd 3
Jan. 17	*NEVADA	10-0	1 st	5:17	19:06	13:49	4-7	1-1	1-2	0-6	0-6	0-0	Parrish 6, Butler 2, LeDee 2
Jan. 30	*at Colorado State	10-0	1 st	1:31	9:29	7:58	4-4	2-2	0-0	0-2	0-1	0-0	Waters 5, Trammell 3, Byrd 2
Feb. 6	*at Air Force	10-0	1 st	2:22	14:54	12:32	3-4	1-1	3-3	0-1	0-0	0-0	Parrish 3, Trammell 3, Heide 2,
													Saunders 2
		13-0	1 st	4:58	10:07	5:09	5-6	1-2	2-3	0-6	0-1	0-0	LeDee 6, Butler 4, Waters 3
Feb. 13	*COLORADO STATE	14-0	2nd	5:30	9:03	4:33	4-6	1-3	5-6	0-4	0-2	0-0	Parrish 5, LeDee 4, Trammell 3, Butler 2
Feb. 24	at *Fresno State	12-0	1 st	3:31	18:43	15:12	5-8	2-2	0-0	0-5	0-5	0-0	LeDee 5, Parrish 5, Pal 2
		12-0	1 st	5:05	14:24	9:19	4-5	2-3	2-2	0-6	0-3	0-1	LeDee 6, Byrd 3, Saunders 3
													, ,

Caps denotes home game. D - Game what was played during the day. # - Continental Tires Main Event (T-Mobile Arena; Las Vegas, Nev.). ^ - SoCal Showcase (The Pavillion; San Juan Capistrano, Calif.). * – Mountain West Game. + - Mountain West Men's Basketball Championship (Thomas & Mack Center; Las Vegas, Nevada).

MISCELLANEOUS STATISTICS

	SDSU Team	Leader		Games With					Double-Doubles-	
SEASON	Points	Rebounds	Assists	10+ Pts	20+Pts	30+Pts	10+Rebs	10+Ast	Point/Reb.	Point/Ast.
ALGER, Cade										
BUTLER, Lamont	2	1	15	12	1		1		1	
BYRD, Miles			2	2						
DAVIS, BJ										
GWATH, Magoon										
HEIDE, Miles		2								
JOHNSON JR., Demarshay										
LAWIN, Cam										
LEDEE, Jaedon	20	20	2	27	16	2	10		10	
PAL, Jay	2	2		5			1			
PARRISH, Micah	1	3	4	14			2		1	
RAAD, Ryan										
SAUNDERS, Elijah			2	4						
SCHWARZ, Ryan										
TRAMMELL, Darrion			11	10						
WATERS, Reese	4	3	1	17	2		1		1	
	SDSU/Team	Leader		Games With					Double-Doubles-	
CAREER	Points	Rebounds	Assists	10+ Pts	20+Pts	30+Pts	10+Rebs	10+Ast	Point/Reb.	Point/Ast.
ALGER, Cade										-

ALGER, Cade										
BUTLER, Lamont	8	1	40	38	2		1		1	
BYRD, Miles			2	2						
DAVIS, BJ										
GWATH, Magoon										
HEIDE, Miles		2								
JOHNSON JR., Demarshay										
LAWIN, Cam										
LEDEE, Jaedon	26	39	3	46	19	2	14		12	
PAL, Jay	11	24	3	32	3		9		7	
PARRISH, Micah	7	17	8	56	3		7		5	
RAAD, Ryan										
SAUNDERS, Elijah		1	2	4						
SCHWARZ, Ryan										
TRAMMELL, Darrion	32	6	78	77	26	5		1		1
WATERS, Reese	8	3	2	33	3		1		1	

SEASON BESTS

DUNKS Jay Pal	Season	Gm. High
Jgedon LeDee		2
Elijah Saunders		2
Lamont Butler		2
Miles Heide	5	2
Miles Byrd	4	2
Micah Parrish	3	2
Reese Waters	2	1
Demarshay Johnson Jr.		1
TOTAL	54	3
TOP SCORING PERFORMANCES		
Jaedon LeDee vs. Washington (11-19-23)		34
Jaedon LeDee at *San Jose State (1-9-24)		
Jaedon LeDee vs. *Colorado State (2-13-24)		27

IOF SCORING PERFORMANCES	
Jaedon LeDee vs. Washington (11-19-23)	34
Jaedon LeDee at *San Jose State (1-9-24)	31
Jaedon LeDee vs. *Colorado State (2-13-24)	
Jaedon LeDee vs. Long Beach State (11-14-23)	
Jaedon LeDee vs. Cal State Fullerton (11-6-23)	
Jaedon LeDee vs. Saint Mary's (11-17-23)	25
Jaedon LeDee at Grand Canyon (12-5-23)	24
Reeese Waters vs. California (11-25-23)	24
Jaedon LeDee at *Utah State (2-20-240	
Jaedon LeDee vs. *New Mexico (2-16-24)	23
Lamont Burtler vs. *Wyoming (1-23-24)	23
Jaedon LeDee at *Fresno State (2-24-24)	
Jaedon LeDee vs. *Nevada (1-17-23)	
Reese Waters at Gonzaga (12-29-23)	
Jaedon LeDee vs. *Fresno State (1-3-24)	
Jaedon LeDee at Brigham Young (11-10-23)	
Jaedon LeDee at *Nevada (2-9-24)	
Jaedon LeDee vs. *UNLV (1-6-24)	
Jaedon LeDee at Gonzaga (12-29-23)	

TOP REBOUNDING PERFORMANCES
Jaedon LeDee vs. Washington (11-19-23)17
Jaedon LeDee vs. Point Loma Nazarene (11-27-23)
Jaedon LeDee vs. *Nevada (1-17-24)
Reese Wateres vs. UC Irvine (12-9-23)12
Jaedon LeDee vs. *UNLV (1-6-24)
Jaedon LeDee vs. Long Beach State (11-14-23)11
LaeDon LeDee at *Fresno State (2-24-24)11
Lamont Butler vs. *Colorado State (2-13-24)10
Micah Parrish at *Nevada (2-9-24)
Jay Pal vs. *Nevada (1-17-24)10
Jaedon LeDee at *San Jose State (1-9-24)10
Jaedon LeDee at Grand Canyon (12-5-23)10
Jaedon LeDee at UC San Diego (12-1-23)10
Micah Parrish at UC San Diego (12-1-23)10
Jaedon LeDee vs. Cal State Fullerton (11-6-23)10
TOP ASSISTS PERFORMANCES
Lamont Butler vs. Cal State Fullerton (11-6-23)
Lamont Butler vs. Cal State Fullerton (11-6-23)
Lamont Butler vs. Cal State Fullerton (11-6-23) 7 Darrion Trammell at *Fresno State (2-24-24) 6 Miles Byrd vs. *New Mexico (2-16-24) 6
Lamont Butler vs. Cal State Fulleron (11-6-23) 7 Darrion Trammell at *Fresno State (2-24-24) 6 Miles Byrd vs. *New Mexico (2-16-24) 6 Lamont Rutler at Grand Corvon (12-5-23) 6
Lamont Butler vs. Cal State Fullerton (11-6-23)
Lamont Butler vs. Cal State Fullerton (11-6-23)
Lamont Butler vs. Cal State Fullerton (11-6-23) 7 Darrion Trammell at *Fresno State (2-24-24) 6 Miles Byrd vs. *New Mexico (2-16-24) 6 Lamont Butler at Grand Canyon (12-5-23) 6 Darrion Trammell vs. Long Beach State (11-14-23) 6 Darrion Trammell vs. Colorado State (2-13-24) 6 Lamont Butler at *New Mexico (1-13-24) 5
Lamont Butler vs. Cal State Fullerton (11-6-23) 7 Darrion Trammell at *Fresno State (2-24-24) 6 Miles Byrd vs. *New Mexico (2-16-24) 6 Lamont Butler at Grand Canyon (12-5-23) 6 Darrion Trammell vs. Long Beach State (11-14-23) 6 Darrion Trammell vs. Long Beach State (11-14-23) 6 Darrion Trammell vs. Vcolorado State (2-13-24) 5 Lamont Butler at *New Mexico (1-13-24) 5 Lamont Butler at UC San Diego (12-1-23) 5
Lamont Butler vs. Cal State Fullerton (11-6-23) 7 Darrion Trammell at *Fresno State (2-24-24) 6 Miles Byrd vs. *New Mexico (2-16-24) 6 Lamont Butler at Grand Canyon (12-5-23) 6 Darrion Trammell vs. Long Beach State (11-14-23) 6 Darrion Trammell vs. Colorado State (2-13-24) 5 Lamont Butler at *New Mexico (1-13-24) 5 Lamont Butler at UC San Diego (12-1-23) 5 Darrion Trammell us UC San Diego (12-1-23) 5
Lamont Butler vs. Cal State Fullerton (11-6-23) 7 Darrion Trammell at *Fresno State (2-24-24) 6 Miles Byrd vs. *New Mexico (2-16-24) 6 Lamont Butler at Grand Canyon (12-5-23) 6 Darrion Trammell vs. Long Beach State (11-14-23) 6 Darrion Trammell vs. Long Beach State (11-14-23) 6 Darrion Trammell vs. Vcolorado State (2-13-24) 5 Lamont Butler at *New Mexico (1-13-24) 5 Lamont Butler at UC San Diego (12-1-23) 5
Lamont Butler vs. Cal State Fulleron (11-6-23) 7 Darrion Trammell at *Fresno State (2-24-24) 6 Miles Byrd vs. *New Mexico (2-16-24) 6 Lamont Butler at Grand Canyon (12-5-23) 6 Darrion Trammell vs. Long Beach State (11-14-23) 6 Darrion Trammell vs. *Colorado State (2-13-24) 5 Lamont Butler at *New Mexico (1-13-24) 5 Lamont Butler at UC San Diego (12-1-23) 5 Darrion Trammell at UC San Diego (12-1-23) 5 Darrion Trammell vs. Point Loma Nazarene (11-27-23) 5
Lamont Butler vs. Cal State Fulleron (11-6-23) 7 Darrion Trammell at *Fresno State (2-24-24) 6 Miles Byrd vs. *New Mexico (2-16-24) 6 Lamont Butler at Grand Canyon (12-5-23) 6 Darrion Trammell vs. Long Beach State (11-14-23) 6 Darrion Trammell vs. *Colorado State (2-13-24) 5 Lamont Butler at *New Mexico (1-13-24) 5 Lamont Butler at UC San Diego (12-1-23) 5 Darrion Trammell at UC San Diego (12-1-23) 5 Darrion Trammell vs. Point Loma Nazarene (11-27-23) 5
Lamont Butler vs. Cal State Fullerton (11-6-23) 7 Darrion Trammell at *Fresno State (2-24-24) 6 Miles Byrd vs. *New Mexico (2-16-24) 6 Lamont Butler at Grand Canyon (12-5-23) 6 Darrion Trammell vs. Long Beach State (11-14-23) 6 Darrion Trammell vs. Colorado State (2-13-24) 5 Lamont Butler at *New Mexico (1-13-24) 5 Lamont Butler at UC San Diego (12-1-23) 5 Darrion Trammell us UC San Diego (12-1-23) 5

Darrion Trammell vs. *Colorado State (2-13-24).

1	Lamont Butler at *Colorado State (1-30-24)	2
	Reese Waters at *Colorado State (1-30-24)	
	Elijah Saunders vs. *Wyoming (1-23-24)	
	Miles Byrd at *New Mexico (1-13-24)	3
	Reese Waters at Gonzaga (12-29-23)	3
	Darrion Trammell at Gonzaga (12-29-23)	3
	Lamont Butler vs. Stanford (12-21-23)	
	Reese Waters vs. Saint Katherine (12-19-23)	
	Elijah Saunders at UC San Diego (12-1-23)	
	Elijah Saunders vs. Washington (11-19-23)	
	Reese Waters vs. Point Loma Nazarene (11-27-23)	
	Reese Waters vs. Saint Mary's (11-17-23)	
	Reese Waters vs. Long Beach State (11-14-23)	3

TOP STEALS PERFORMANCES

Lamont Butler vs. Washington (11-19-23)	5
Jaedon LeDee vs. *New Mexico (2-16-24)	
Lamont Butler at *Colorado State (1-30-24)	4
Lamont Butler vs. Stanford (12-21-23)	4
Micah Parrish at Grand Canyon (12-5-23)	4
Micah Parrish vs. Cal State Fullerton (11-6-23)	4
Elijah Saunders at Brigham Young (11-10-23)	

GAMES MISSED

3

Crunico Innovino	
Ryan Schwarz	8
Cade Alger	6
Demarshay Johnson Jr.	4
Miles Byrd	
Darrion Trammell	

* - conference game. ^ - conference tournament game. red - career high

SEASON/CAREER HIGHS

#2 • CADE ALGER

	Season	Career
Points	2 vs. Saint Katherine, 12-19-23	6 vs. Wyoming*, 1-30-21
Rebounds	2 vs. Saint Katherine, 12-19-23	2 - 3x; last: vs. Saint Katherine, 12-19-23
Assists	1 vs. Saint Katherine, 12-19-23	1 vs. Saint Katherine, 12-19-23
Steals		1 - 2x; last: vs. Long Beach State, 11-30-21
Blocked Shots		1 vs. UNLV*, 1-24-22
Minutes	7:50 vs. Saint Katherine, 12-19-23	7:50 vs. Saint Katherine, 12-19-23
10+ Scoring Games		

#3 • MICAH PARRISH (+ - at Oakland)

	Season	Career
Points	17 vs. Cal State Fullerton, 11-6-23	20 - 3x; last +Wright State, 3-3-22
Rebounds	10 - 2x; last: at *Nevada, 2-9-24	12 - 3x; last: at +West Virginia, 11-9-21
Assists	4 - 4x; last: vs. *New Mexico, 2-16-24	4 - 9x; last: vs. *New Mexico, 2-16-24
Steals	4 - 2x; last: at Grand Canyon, 12-5-23	4 - 9x; last: at Grand Canyon, 12-5-23
Blocked Shots	2 - 3x; last: vs. *Utah State, 2-3-24	2 - 10x; last: vs. *Utah State, 2-3-24
Minutes	37:52 at *Nevada, 2-9-24	48:09 at +Milwaukee, 2-20-21
20+ Scoring Games		3 times (1-2)
10+ Scoring Games	14 times (13-1)	56 times (37-19)
10+ Rebounding Games	2 times (1-1)	7 times (1-6)
Double Doubles	1 time (1-0)	5 times (1-4)

#4 • JAY PAL (+- at Campbell. ^ - at Jacksonville State)

	Season	Career
Points	16 vs. *Utah State, 2-3-24	26 vs. +UNC Ashville, 3-5-23
Rebounds	10 vs. *Nevada, 1-17-24	12 at +Radford, 2-25-23
Assists	3 vs. Long Beach State, 11-14-23	5 vs. ^Tennessee State, 1-14-21
Steals	3 vs. *New Mexico, 2-16-24	4 vs. +Jacksonville, 11-23-22
Blocked Shots	3 - 2x; last vs.*Colorado State (2-13-24)	4 - 2x: last: vs. +Jacksonville, 11-23-22
Minutes	26:07 at Gonzaga, 12-29-23	41 vs. +Charleston Southern, 1-21-23
20+ Scoring Games	-	3 times (2-1)
10+ Scoring Games	5 times (5-0)	32 times (19-13)
10+ Rebounding Games	1 time (1-0)	9 times (5-4)
Double Doubles		7 times (3-4)

#5 • LAMONT BUTLER

	Season	Career
Points	23 vs. *Wyoming, 1-23-24	23 - 2x; last: vs. *Wyoming, 1-23-24
Rebounds	10 vs. *Colorado State, 2-13-24	10 vs. *Colorado State, 2-13-24
Assists	7 vs. Cal State Fullerton, 11-6-23	7 - 2x; last: vs. Cal State Fullerton, 11-6-23
Steals	5 vs. Washington, 11-19-23	6 vs. Brigham Young, 11-11-22
Blocked Shots	1 - 5x; last: at *Fresno State, 2-24-24	1 - 14x; last: at *Fresno State, 2-24-24
Minutes	34:48 vs. *Nevada, 1-17-24	36:12 at *Utah State, 2-8-23
20+ Scoring Games		1 time (1-0)
10+ Scoring Games	12 times (11-1)	38 times (32-6)
20+ Scoring Games	1 time (1-0)	2 times (2-0)
10+ Rebounding Games	1 time (1-0)	1 time (1-0)
Double Doubles	1 time (1-0)	1 time (1-0)

#8 • CAM LAWIN

	Season	Career
Points	6 vs. Saint Katherine, 12-19-23	6 vs. Saint Katherine, 12-19-23
Rebounds	1 vs. *Fresno State, 1-3-24	1 vs. *Fresno State, 1-3-24
Assists	1 vs. Cal State Fullerton, 11-6-23	1 vs. Cal State Fullerton, 11-6-23
Steals		
Blocked Shots		
Minutes	6:29 vs. Saint Katherine, 12-19-23	6:29 vs. Saint Katherine, 12-19-23
10+ Scoring Games		

#10 • BJ DAVIS

	Season	Career
Points	5 vs. Saint Katherine, 12-19-23	5 vs. Saint Katherine, 12-19-23
Rebounds	2 - 2x; last: vs. *Fresno State, 1-3-24	2 - 2x; last: vs. *Fresno State, 1-3-24
Assists	1 vs. Saint Katherine, 12-19-23	1 vs. Saint Katherine, 12-19-23
Steals	2 vs. Point Loma Nazarene, 11-27-23	2 vs. Point Loma Nazarene, 11-27-23
Blocked Shots	1 vs. *Fresno State, 1-3-24	1 vs. *Fresno State, 1-3-24
Minutes	13:38 vs. Cal State Fullerton, 11-6-23	13:38 vs. Cal State Fullerton, 11-6-23
10+ Scoring Games		

#11 • DEMARSHAY JOHNSON JR.

	Season	Career
Points	2 - 3x; last: vs. *Wyoming, 1-23-24	8 vs. Occidental, 12-2-22
Rebounds	8 vs. Saint Katherine, 12-19-23	8 vs. Saint Katherine, 12-19-23
Assists	1 vs. UC Irvine, 12-9-23	1 - 2x; last: vs. UC Irvine, 12-9-23
Steals	2 vs. Saint Katherine, 12-19-23	2 vs. Saint Katherine, 12-19-23
Blocked Shots	2 vs. Saint Katherine, 12-19-23	2 vs. Saint Katherine, 12-19-23
Minutes	16:39 vs. UC Irvine, 12-9-23	16:39 vs. UC Irvine, 12-9-23
10+ Scoring Games		

#12 • DARRION TRAMMELL (+ - at Seattle U)

	Season	Career
Points	17 at Gonzaga, 12-29-23	39 vs. +Abilene Christian, 3-11-22
Rebounds	6 at *Boise State, 1-20-24	8 vs. +Utah Valley, 1-12-22
Assists	6 - 2x; last: at *Fresno State, 2-24-24	13 vs. +Portland, 12-30-20
Steals	3 vs. Point Loma Nazarene, 11-27-23	6 - 2x; last: vs. +UC San Diego, 12-12-21
Blocked Shots	1 - 2x; last: at *Air Force, 2-6-24	2 - 2x; last: vs. *UNLV, 2-11-23
Minutes	40:50 at *Nevada, 2-9-24	41 at +Cal Baptist, 1-17-22
30+ Scoring Games		5 times (2-3)
20+ Scoring Games		26 times (15-11)
10+ Scoring Games	10 times (7-3)	77 times (53-24)
10+ Assist Games		1 time (1-0)
Double Doubles		1 time (1-0)

#13 • JAEDON LeDEE (+- at Ohio State)

	Season	Career
Points	34 vs. Washington, 11-19-23	34 vs. Washington, 11-19-23
Rebounds	17 vs. Washington, 11-19-23	17 vs. Washington, 11-19-23
Assists	4 at *New Mexico, 1-13-24	4, at *New Mexico, 1-13-24
Steals	4 vs. *New Mexico, 2-16-24	4 vs. *New Mexico, 2-16-24
Blocked Shots	3 at *Fresno State, 2-24-24	4 vs. +Purdue Fort Wayne, 11-11-18
Minutes	42:22 vs. California, 11-25-23	40:56 vs. Washington, 11-19-23
30+ Scoring Games	2 times (2-0)	2 times (2-0)
20+ Scoring Games	16 times (12-4)	19 times (14-5)
10+ Scoring Games	27 times (20-7)	46 times (33-11)
10+ Rebounding Games	10 times (9-1)	14 times (13-1)
Double Doubles	10 times (9-1)	12 times (11-1)

#14 • REESE WATERS (+- at Southern California)

	Season	Career
Points	24 vs. California, 11-25-23	24 vs. California, 11-25-23
Rebounds	12 vs. UC Irvine, 12-9-23	12 vs. UC Irvine, 12-9-23
Assists	3 - 3x; last: at *Utah State, 2-20-24	4 - 2x; last: vs. +Utah, 1-14-23
Steals	2 - 5x; last: at *Nevada, 2-9-24	3 - 2x; last: at +Washington State, 12-4-21
Blocked Shots	2 at Brigham Young, 11-10-23	2 - 5x; last: at Brigham Young, 11-10-23
Minutes	39:55 vs. California, 11-25-23	40 vs. +Tennessee, 11-24-22
20+ Scoring Games	2 time (2-0)	3 times (3-0)
10+ Scoring Games	17 times (12-5)	33 times (23-10)
10+ Rebounding Games	1 time (1-0)	1 time (1-0)
Double Doubles	1 time (1-0)	1 time (1-0)

#21 • MILES BYRD

	Season	Career
Points	13 at *New Mexico, 1-13-24	13 at *New Mexico, 1-13-24
Rebounds	6 vs. Saint Katherine, 12-19-23	6 vs. Saint Katherine, 12-19-23
Assists	6 vs. *New Mexico, 2-16-24	6 - 2x; las: vs. *New Mexico, 2-16-24
Steals	2 - 5x; last: at *Utah State, 2-20-24	2 - 5x; last: at *Utah State, 2-20-24
Blocked Shots	4 vs. *New Mexico, 2-16-24	4 vs. *New Mexico, 2-16-24
Minutes	22:57 at Gonzaga, 12-29-23	22:57 at Gonzaga, 12-29-23
10+ Scoring Games	2 times (0-2)	2 times (0-2)

#24 • RYAN SCHWARZ

	Season	Career
Points		
Rebounds	1 - 3x; last: at *Fresno State, 2-24-24	1 - 3x; last: at *Fresno State, 2-24-24
Assists		
Steals		
Blocked Shots		
Minutes	8:59 vs. Saint Katherine, 12-19-23	8:59 vs. Saint Katherine, 12-19-23
10+ Scoring Games	· · · · · ·	

* - Mountain West game; ^ - Mountain West Tournament game.

SEASON/CAREER HIGHS

#25 • ELIJAH SAUNDERS

	Season	Career
Points	16 vs. Washington, 11-19-23	16 vs. Washington, 11-19-23
Rebounds	8 vs. Washington, 11-19-23	8 - 2x; last: vs. Washington, 11-19-23
Assists	3 vs. Saint Katherine, 12-19-23	3 - 3x; last: vs. Saint Katherine, 12-19-23
Steals	4 at Brigham Young, 11-10-23	4 at Brigham Young, 11-10-23
Blocked Shots	4 vs. Saint Mary's, 11-17-23	4 vs. Saint Mary's, 11-17-23
Minutes	35:23 vs. Washington, 11-19-23	35:23 vs. Washington, 11-19-23
10+ Scoring Games	4 times (4-0)	4 times (4-0)

#40 • MILES HEIDE

	Season	Career
Points	6 at *Air Force, 2-6-24	6 at *Air Force, 2-6-24
Rebounds	9 vs. Saint Katherine, 12-19-23	9 vs. Saint Katherine, 12-19-23
Assists	2 vs. Long Beach State, 11-14-23	2 vs. Long Beach State, 11-14-23
Steals	3 vs. Long Beach State, 11-14-23	3 vs. Long Beach State, 11-14-23
Blocked Shots	3 vs. UC Irvine, 12-9-23	3 vs. UC Irvine, 12-9-23
Minutes	16:44 at *Colorado State, 1-30-24	16:44 at *Colorado State, 1-30-24
10+ Scoring Games		

* - Mountain West game; ^ - Mountain West Tournament game.

MISCELLANEOUS STATISTICS

San Diego State's Record When...

	2023-24 Season	Dutcher Era	SDSU Streak	Note
Category Home	13-0	96-10	Won 19	SDSU is 50-2 in its last 52, 68-5 in its last 73 and 77-6 in its last 83 home games; current 19-game homecourt win streak is the third longest in program history.
Away	5-7	44-30	Won 1	SDSU is 36-11 for initial 52, or and generating of the start of the st
Neutral	3-0	32-14	Won 3	Aztecs have won 65 of the last 96 games at neutral sites (65-31); agame win streak snapped by Connecticut (4-3-23); Won six of last 12 meetings with AP Top 25 teams
Scoring First	10-2	114-22	Won 4	SDSU is 232-58 in its last 290 games in which it has scored first. Last loss: at New Mexico, 1-13-24
Opponent Scores First	11-5	58-30	Lost 1	SDSU is 47-18 in its last 65 and 129-56 in its last 185 games in which the opponent has scored first
Leading at Half	19-0	154-16	Won 25	SDSU is 85-5 in its last 90; 123-8 in its last 131 and 217-24 in its last 241 games when ahead at half; 160-8 in last 168 at home when leading at half
Trailing at Half	2-7	23-35	Lost 1	SDSU is 28-47 the last 75 times trailing at the half and 54-76 since the start of '10-11
Tied at Half		1-3	Lost 1	SDSU is 8-6 in last 14 games that have been tied at half
Leading with 5:00 Left	19-0	155-10	Won 26	Won 408 of last 422; 164-game win streak snapped vs. Boise (2-27-16); Last loss before 164-game win streak: at WYO (1-9-10); 37-game streak snapped vs. Creighton (3-17-22)
Trailing with 5:00 Left	2-7	13-40	Lost 6	SDSU is 20-83 in its last 103; 2023-24 wins: at UC San Diego (12-1-23), vs. UC Irvine (12-9-23)
Tied with 5:00 Left		4-4	Won 1	SDSU is 7-7 in last 14 outings
In Overtime	2-1	5-3	Lost 1	SDSU is 26-4 in its last 30 in OT; Last loss: at Nevada (2-9-24); Won last nine OT home games
SDSU Outrebounds Opp.	15-3	125-15	Won 1	SDSU is 77-6 in its last 83; 94-7 in its last 101; 156-22 in its last 178 and 266-41 in its last 307 games
SDSU is Outrebounded	4-4	39-39	Won 1	SDSU is 29-24 in its last 53 and 79-69 in its last 148 games when outrebounded; Last win: vs. New Mexico (2-16-24)
SDSU Commits Fewer TOs	13-3	119-29	Won 1	SDSU is 90-17 in its last 107 and 163-30 in its last 193 when committing fewer turnovers. Last loss: at Utah State (2-20-24)
Opp. Commits Fewer TOs	4-3	40-27	Won 2	SDSU is 103-61 in its last 164 games when committing more turnovers; Last win: vs. New Mexico (2-16-24)
SDSU More FT Attempts	14-0	116-8	Won 36	SDSU is 87-3 in its last 90 and 254-33 in its last 287 games in the category. Last loss: vs. Arizona (11-22-22)
Opp. More FT Attempts	4-6	51-39	Won 1	SDSU is 94-70 in its last 164 games in this category. Last win: at Fresno State (2-24-24)
SDSU Shoots Better than Opp.	17-2	140-10	Won 6	SDSU is 59-4 in last 63; 113-6 in last 119; 143-10 in last 153; 303-20 in last 323 with higher FG pct. Last loss: at Boise State (1-20-24)
Opp. Shoots Better than SDSU	4-5	32-44	Lost 3	SDSU is 64-92 since the start of '10-11 when the opponent has a higher FG pct.; Last win: vs. Nevada (1-17-24)
SDSU Shoots 50% or Better	5-0	58-1	Won 46	70-game win streak snapped at California (12-8-18). Have won 98 straight at home when FG pct. >= 50.0 pct. (last loss: UNLY, 1-26-02)
SDSU Shoots Between 40-50%	14-7	82-30	Won 1	Since March 3, 2010, SDSU is 178-48 overall and 97-11 at home
SDSU Shoots 40% or Less	1-0	31-23	Won 1	SDSU is 165-32 when shooting 38.9 pct. or better (since Jan. 31, 2015); SDSU is 124-9 since Feb. 22, 2012, at home, when shooting at least 38.9 pct.
Opp. Shoots 50% or Better	2-1	5-14	Lost 1	Last win: vs. Washington (11-19-23)
Opp. Shoots Between 40-50%	7-5	58-30	Lost 2	Last loss: at Utah State (2-20-24); Last win: at Air Force (2-6-24)
Opp. Shoots 40% or Less	11-1	109-10	Won 3	SDSU is 85-7 in last 92; 318-40 in last 358 times the opponent has shot 40 pct. or less; Last loss: at Boise State (1-20-24)
Opp. Shoots 35% or Less	7-0	54-2	Won 18	Had won 35 straight until vs. Boise State (1-22-22); Prior last loss in the category was at CSU (2-25-17); SDSU 43-1 in last 44 gms. at Viejas dating back to 12-18-15 (GCU)
SDSU Bench Outscores Opp.	16-6	117-28	Won 1	SDSU is 95-21 in its last 116 and 243-53 in this category since the beginning of the 2010-11 season; Aztecs are 211-49 in last 260 games
Opp. Bench Outscores SDSU	4-1	51-25	Won 3	SDSU is 107-58 in this category since the beginning of the 2010-11 season
SDSU Scores Less Than 60		4-17	Lost 1	SDSU is 27-45 in its last 72 games when scoring less than 60 pts; Last wins: vs. Creighton (3-26-23), at Fresno St. (2/15/23), vs. Fresno St. (3-10-22) - snapped 9-gm losing streak
SDSU Scores At Least 60 & Less Than 70		44-24	Lost 3	SDSU is 100-47 in its last 147 games. Last loss: at Utah State (2-20-24); 18-4 since March 15, 2019 at home
SDSU Scores Between 70-79	10-3	66-10	Won 3	SDSU is 68-10 in last 78, 155-18 in its last 173 when scoring 70-79; 31-game win streak snapped vs. Arizona (11-22-22); 111-8 at home in last 119
SDSU Scores Between 80-89	7-0	41-3	Won 34	SDSU is 62-5 in its last 67 games when scoring between 80-89 points
SDSU Scores Between 90-99	1-0	15-0	Won 28	The Aztecs have won 30 straight games and are 35-2 since 1999-2000 when scoring 90+ points
SDSU Scores 100+	1-0	2-0	Won 28	The Aztecs have won 28 straight games when reaching triple digits. SDSU is 5-0 in games where it has scored 100+ points since the 1999-2000 season
		10.1		
Opp. Scores Less Than 50	3-0	19-1	Won 8	SDSU is 23-1 in last 24; 87-5 in last 92 in this category (losses: at UW, 12-7-14; vs. Wyo., 3-14-15; Little Rock, 11-21-15; vs. Boise 1-22-22)
Opp. Scores Less Than 60	7-0	90-7	Won 24	SDSU is 97-8 in its last 105 games in the category; Last loss: vs. Boise State (3-12-22)
		(7.5		SDSU is 177-7 the last 184 & has won 20 straight home games when holding the opponent to 60 points or less (last loss: vs. Boise State, 1-22-22)
Opp. Scores Between 50-59	6-0	67-5	Won 19	SDSU is 84-8 in its last 92 games and 165-18 in last 183 games in this category
Opp. Scores Between 60-69	7-2	52-12	Lost 1	SDSU is 35-6 in last 41 games; 107-34 in the category since the start of 2010-11 & 175-70 in the Dutcher/Fisher era.
Opp. Scores Between 70-79	4-4	28-19	Won 1	SDSU is 45-41 in its last 89 games when allowing between 70-79 points
Opp. Scores Between 80-89	0-1	1-13	Lost 6	SDSU is 3-17 since the beginning of the 2010-11 season in this category.
Opp. Scores Between 90-99	1-0	1-3	Won 1	SDSU snapped a 24-game losing streak in the category by winning at TCU (3-3-12); Last win: vs. Washington (11-19-23)
Opp. Scores 100+			Lost 9	The Aztecs are 0-3 in this category since the 1999-00 season.
w				
Wearing Black	4-7	52-36	Lost 2	SDSU is 38-19 in last 57 and 95-67 in its last 162 in the black uniforms; Last worn at home: vs. Air Force (2-12-22)
Wearing Alternate Black (Red Writin	ng)	19-6	Lost 1	Worn for first time of season at Colorado St. (1-18-23; Last loss vs. Connecticut (4-3-23)
Wearing Red	1/ 0	2-0	Won 3	Aztecs are 17-5 in their last 22 when wearing red since the start of 2010-11; Last worn: vs. Nevada (1-18-20)
Wearing White	16-0	111-16	Won 29	Aztecs are 81-7 in last 88; Last worn on the road at Fresno State (2-24-24); Last neutral: vs. California (11-25-23)
Wearing Retro White		3-1	Won 2	Wore vs. USD and vs. No. 2/3 Kansas in 2015-16; vs. Alabama State, Wyoming, Air Force in 2016-17; vs. Georgia and California, USU, CSU in 2017-18
Wearing Retro White Shorts		7-0	Won 7	Debuted vs. Colorado State (1-4-21)
Wearing Camouflage			Lost 1	SDSU last to No. 9/9 Syracuse (11-11-12)
Wearing Pewter Gray			Won 2	Uniforms made its debut vs. USD (12-15-12); Also worn against UNLV (1-16-13), FS (2-9-13), BSU (3-13-13)
Wearing Turquoise	1-0	7-1	Won 1	Made its debut vs. Bakersfield (11-20-14); Also vs. SD Christian (11-18-15), vs. Savannah St. (11-28-16), vs. McNeese (11-17-17), vs. Jackson St. (11-27-18),
				vs. Tennessee State (11-25-19), vs. UC Irvine (11-27-20), vs. UT Arlington (11-20-21), vs. UC Irvine (11-29-22), vs. Saint Mary's (12-10-22), vs. Long Beach State (11-14-23)
o u 1		10.0		
On Monday	2-0	12-2	Won 2	Aztecs are 24-4 on Monday since the beginning of 2010-11. Last loss: vs. Connecticut (4-3-23) which snapped a 10-game win streak on the day
On Tuesday	6-3	30-12	Lost 1	SDSU is 62-19 in its last 81 games played on Tuesday. Last loss: at Utah State (2-20-24)
On Wednesday	2-0	28-7	Won 7	SDSU is 43-11 in last 54 and 73-19 in its last 92 games played on Wednesday
On Thursday	1-0	20-3	Won 3	Aztecs played just 45 Thursday games since the start of the 2010-11 season and only once this regular season (12-21-23 vs. Stanford)
On Friday	4-2	23-7	Won 1	SDSU is 45-12 in its last 57 games played on the day
On Saturday	5-2	49-22	Won 2	SDSU is 103-46 in its last 149 games played on Saturday
On Sunday	1-0	9-1	Won 9	The Aztecs have played only 32 Sunday games since the beginning of the 2010-11 campaign (22-8)
In Navambar		0/ 0	W	CDCU :: 70.10 in Noundan since the bestmine of the 2010 11 committee
In November	6-1	36-9	Won 5	SDSU is 70-18 in November since the beginning of the 2010-11 campaign
In December	5-1	29-9	Won 4	The Aztecs are 73-18 in their last 91 games played in December. Last loss: at Grand Canyon (12-5-23)
In January	5-3	39-17	Lost 1	SDSU is 67-24 in last 91 and 83-28 in last 111 January games
In February	5-2	42-10	Won 1	SDSU is 69-23 in its last 92 games played during the month
In March In April		25-8 1-1	Won 8 Lost 1	The Aztecs are 71-25 in their last 96 March games SDSU beat Florida Atlantic (4-1-23) in first-ever April game, but lost to Connecticut (4-3-23) in the national championship game