Campus Sites

KENNESAW STATE MEN'S BASKETBALL

2022-23 GAME NOTES

GAME 10 Monday, December 12 • 7 pm (PST)

Kennesaw State (6-3, 0-0 ASUN)

Head coach: Amir Abdur-Rahim (4th Year) Leading scorer: Jr./G Chris Youngblood (15.2 ppg)



San Diego State (7-3, 0-0 Mountain West)

Head coach: Brian Dutcher (6th Year)

Leading scorer: Sr./G Darrion Trammell (12.6 ppg)



Viejas Arena (12,414) San Diego, Calif. TV: MW Network Live Stats: Statbroadcast



OWLS SET FOR FIRST-EVER MEETING WITH SAN DIEGO STATE...

- ◆ Kennesaw State will finish off a seven-game road stretch away from its home court on Monday night with a contest at San Diego State in the first-ever meeting between the two schools.
- ♦ If the Aztecs are still ranked on Monday night, this would be the first top-25 opponent for the Owls in three years. KSU is making its first trip to the state of California since a contest at the Cal Bears on Nov. 16, 2014, as part of the 2K Classic. This will also be the Owls' third-ever game against a team from the Mountain West, as KSU is 0-1 against both UNLV and Wyoming.
- ◆ The Owls' road stretch has been a very successful one, as KSU is 4-2 over the first six games. That includes a road victory at Appalachian State. That victory not only gave KSU its best-ever start in Division I play (4-1), but gave the Owls national attention, as for the first time in program history they received votes in the CollegeInsider.com Mid-Major Poll.
- ♦ Also during the road stretch were road victories at Mercer and Charleston Southern. That set a new school record in Division I play for most road victories in non-conference play with three.
- ♦ KSU has been very efficient from long range this season, currently ranking 12th in the nation in three-point percentage at 40.4%. The Owls also have excelled at forcing turnovers, as they are 38th in turnover margin, 41st in turnovers forced and 36th in steals per contest.
- ◆ The Owls have high hopes entering the season, as they return all five starters from last year's squad that set new program highs for both NET and KenPom rankings while coming just one win short of matching the school's Division I win record.


PROBABLE STARTERS











ROBINSON

TERRELL BURDEN

#1 • G • SR.

CHRIS YOUNGBLOOD

BRANDON **STROUD**

RODGERS

PTS 9.	PTS 11.7	PTS 15.2	PTS 8.6	PTS 5.4
REBS 5.	1 REBS 2.8	REBS 4.1	REBS 7.0	REBS 3.4
FG% 49.	FG% 50.0	FG% 49.5	FG% 50.0	FG% 27.0
FT%50.	FT%66.7	FT%85.0	FT%48.1	FT%54.5







@KSUOwIsMBB



KSUOWLS.com

'HLETIC COMMUNICATIO



ROSTER BREAKDOWN

BY STATE/COUNTRY

GEORGIA (8)

Matt Brown	Stockbridge
Terrell Burden	Smyrna
Simeon Cottle	College Park
Eric Holland	Rome
Kasen Jennings	Atlanta
Spencer Rodgers	Buford
Charles Stone	Columbus
Brandon Stroud	Atlanta

ALABAMA (3)

Demond Robinson	Montgomery
Chris Youngblood	Tuscaloosa
Cole LaRue	Mobile

FLORIDA (1)

Ahmad Johnson...... Punta Gorda

ILLINOIS (1)

Quincy Ademokoya Bloomington

NEW YORK (1)

Armani Harris Brooklyn

VIRGINIA (1)

Alex Peterson Tappahannock

ENGLAND (1)

Yves Nkomba Leeds

BY ELIGIBILITY

SUPER SENIOR (2)

Alex Peterson Spencer Rodgers

SENIORS (3)

Terrell Burdin Armani Harris Demond Robinson

JUNIORS (7)

Quincy Ademokoya Kasen Jennings Ahmad Johnson Cole LaRue Yves Nkomba Brandon Stroud Chris Youngblood

SOPHOMORE (1)

Matt Brown

FRESHMAN (3)

Simeon Cottle Eric Holland Charles Stone

			ALCER ALL BASEES
リハレレアレス・	K K ENINIESYNWS	TATE MEN'S RA	ASKETRALI ROSTEE

	Demond Robinson	Sr.				
1 '	m 11 D 1	D1.	F	6-8	264	Montgomery, Ala./Murray State
1	Terrell Burden	Sr.	G	5-10	170	Smyrna, Ga./Campbell HS
2	Simeon Cottle	Fr.	G	6-1	165	College Park, Ga./Tri-Cities HS
3	Chris Youngblood	Jr.	G	6-4	218	Tuscaloosa, Ala./East Coweta HS
4	Cole LaRue	Jr.	F	6-9	236	Mobile, Ala./McGill-Toolen HS
5	Brandon Stroud	Jr.	G	6-6	200	Atlanta, Ga./East Coweta HS
10	Alex Peterson	Sr.*	F	6-7	218	Tappahannock, Va./MSU West Plains
13	Kasen Jennings	Jr.	G	6-3	202	Atlanta, Ga./Langston Hughes HS
15	Yves Nkomba	Jr.	C	6-11	220	Leeds, England/Three Rivers College
21	Armani Harris	Sr.	F	6-6	204	Brooklyn, N.Y./Newton HS
22	Spencer Rodgers	Sr.*	G	6-4	188	Buford, Ga./Southwest Mississippi CC
23	Ahmad Johnson	Jr.	G	6-4	195	Punta Gorda, Fla./Colby CC
24	Quincy Ademokoya	Jr.	G	6-6	185	Bloomington, Ill./Temple
30	Matt Brown	So.	G	6-5	185	Stockbridge, Ga. / The Walker School
31	Charles Stone	Fr.	G	6-2	170	Columbus, Ga./Columbus HS
33	Eric Holland	Fr.	G	5-8	145	Rome, Ga./Rome HS

COACHING STAFF

Head Coach: Amir Abdur-Rahim (Southeast Louisiana '04/4th Year)

Associate Head Coach: Ben Fletcher (Troy '03/4th Year) Assistant Coach: Pershin Williams (North Florida '05/4th Year) **Assistant Coach:** William Small (Belhaven College '93/2nd Year)

Director of Operations: Griffin McHone Graduate Assistant: Hayden Krews

PRONUNCIATIONS

0	Demond Robinson	duh-MOND
1	Terrell Burden	tur-RELL
2	Simeon Cottle	see-me-ON
4	Cole LaRue	La-ROO
15	Yves Nkomba	EVES kom-BAH
21	Armani Harris	Ar-MAH-nee
23	Ahmad Johnson	ah-MOD
24	Quincy Ademokoya	adam-moe-KO-yah
HC	Amir Abdur-Rahim	Uh-MEAR ab-DUUR RA

AH-heem

Pershin Williams per-SHIN



HEAD COACH AMIR ABDUR-RAHIM

Season	4th
KSU Record	25-68
Career Record .	Same
Hometown	Marietta, Ga.
Alma Mater	Southeastern Louisiana '04
Family	Arianne (Wife)
Laila, Lana (Daughters) and Avdin (Son)

HEAD COACH CAREER

2019-20	Kennesaw State	1-28
2020-21	Kennesaw State	5-19
2021-22	Kennesaw State	13-18
2022-23	Kennesaw State	6-3
Total		25-68

* - NCAA Tournament Appearance

ASSISTANT COACH CAREER

2008-09	Murray State	19-12
2009-10	Murray State	31-5
2010-11	Murray State	23-9
2012-13	College of Charleston	24-11
2013-14	College of Charleston	14-18
2014-15	Texas A&M	21-12
2015-16	Texas A&M	28-9
2016-17	Texas A&M	16-15
2017-18	Texas A&M	22-13
2018-19	Georgia	11-21

THE ABDUR-RAHIM FILE

COACHING HIGHLIGHTS

- Led KSU to its highest-ever NET and KenPom final season rankings in 2021-22.
- His first recruiting class at KSU was ranked 61st in the nation, highest in school history.
- Named the Owls' seventh head coach in the history of the program in April of 2019.
- Mentored Two NBA Draft Picks -Robert Williams III at Texas A&M (2018

First Round draft pick by Boston) and Isaiah Canaan at Murray State (2013 Second Round pick by Houston).

As an assistant coach, was part of three NCAA tournament appearances and two NIT appearances, as well as three conference regular season titles and one conference tournament title.

PLAYER HIGHLIGHTS

Three-time All-Southland Conference guard for Southeastern Louisiana. Finished his career ranked seventh in the record books for points scored and second for three-pointers made and steals.

One of Cobb County's own, Amir Abdur-Rahim begins his fourth season as head coach at Kennesaw State, and the Marietta native signed a contract extension following the 2021-22 season that will keep him on the Owl bench through the 2026-27 campaign.

Abdur-Rahim received the extension after leading the Owls to a 13-18 overall record this past season, which more than doubled the total numbers of wins from the previous two seasons combined, while the team's 7-9 conference mark was also more than double the Owls' ASUN win total in that two-year period as well.

In addition to having the Owls finish one game behind the all-time season win record at the Division I level, KSU's impressive showing against one of the toughest schedules in the nation led to the school's highest-ever finish in both the KemPom (223) and NET (224) rankings.

Abdur-Rahim grew up just a stone's throw away from KSU, playing his prep career at Wheeler High School. A standout guard at Wheeler, he came to the Black and Gold with a proven track record of winning as a player and a coach with 13 years of experience developing and recruiting talented athletes out of the south.

One of his first moves at KSU was to bring in standout freshmen Terrell Burden and Armani Harris who made an immediate impact during the 2019-20 campaign. Abdur-Rahim followed that with one of the top recruiting classes in KSU history. Three of Georgia's top-25 recruits in threestar athletes Chris Youngblood, Brandon Stroud and Kasen Jennings all signed with KSU in the fall of 2019, giving the Owls the top class in the ASUN and the 61st in the nation.

Abdur-Rahim came to Kennesaw State after a year-long stint as an assistant at Georgia under head coach Tom Crean. Prior to UGA, he spent four years as an assistant at Texas A&M (2014-18), helping lead the Aggies to three NCAA Tournament bids, including two Sweet 16 appearances in 2016 and 2018. He helped orchestrate three 20-win seasons

while at TAMU, helping the Aggies to a school record 28 wins in 2016. Texas A&M won a share of the SEC Regular Season Title during that record season, the first for the program in 30 years.

Before moving to College Station, Abdur-Rahim served at the College of Charleston as an assistant from 2012-13 before being promoted to associate head coach for the 2013-14 campaign.

The Cougars recorded an overall record of 38-29 during his two seasons, earning a 2013 CBI bid. Abdur-Rahim also spent a year as Georgia Tech's Director of Player Development after five seasons at Murray State.

While earning his masters in organizational communication, he spent two years as a graduate assistant on the Racers' staff before being promoted to an assistant coach from 2008-11. During Abdur-Rahim's tenure at Murray State, the Racers compiled a 73-26 overall record, earning two OVC Regular Season Championships and a 2010 OVC Tournament title. The Racers reached the second round of the 2010 NCAA Tournament, upsetting No. 4 seed Vanderbilt in the opening round before falling to eventual runner-up Butler.

A graduate of Southeastern Louisiana, Abdur-Rahim was a three-time All-Southland Conference guard for the Lions, finishing his career ranked seventh in the career record books for points scored and second for three-pointers made and steals. As a freshman at Garden City (Kansas) Community College, he ranked No. 24 nationally in scoring, averaging 19.1 ppg.

Married to Arianne Buchanan, he and his wife have two daughters, Laila and Lana, and a son Aydin. He is one of 13 children born to Deborah Hester and William Abdur-Rahim and one of six brothers to play college basketball, including his older brother Shareef who was a 13-year NBA veteran and is now the President of the NBA's G-League.



QUICK FACTS

QUICK FACTS
UNIVERSITY QUICK FACTS
Location
Enrollment
Founded 1963
Nickname Owls
ColorsBlack and Gold
Affiliation
Conference ASUN Conference
Arena/Capacity Convocation Center/4,600
Year Opened
Ticket Office Phone (470) 578-6957
PresidentKathy Schwaig
Director of AthleticsMilton Overton
Athletic WebsiteKSUOwls.com
HISTORY
First Season
First year Division 1 Competition2005-06
All-Time Record489-618(.442)/37 yrs
All-Time D1 Record343-465 (.425)/28 yrs
NCAA Appearances 3 (D2) (2005)
NCAA Tournament Record (D2)7-2
NCAA Championships (D2)2004
All-Time Home Record296-251 (.541)/37 yrs
Convocation Center Record99-130 (.432)/17 yrs
All-Time ASUN Record83-204 (.289) / 17 yrs
COACHING STAFF
Head Coach Amir Adur-Rahim
Alma MaterSoutheast Louisiana (2004)
Kennesaw State Record 25-68 (.269)/4th Year
Overall Record Same
Assistant Head Coach
Troy '03/4th Year
Assistant Coach
Bellhaven College '93/2nd Year Assistant CoachPershin Williams
Assistant Coach Persnin Williams North Florida '05/4th Year
Director of OperationsGriffin McHone
Director of OperationsGriffin McHone
MEN'S PASVETRALL CHICK EACTS
MEN'S BASKETBALL QUICK FACTS 2021-22 Overall Record
2021-22 Overall Record
ASUN TournamentQuarterfinals
Starters Returning/Lost 5/0
Letterwinners Returning/Lost 9/4
Newcomers
1 tew comers
MEN'S BASKETBALL SOCIAL MEDIA
KSU Twitter@KSUOwlNation
Men's Basketball Twitter@KSUOwlsMBB
Instagram@KSUOwlsMBB
Official Hashtags#BONE #OneKS
COMMUNICATIONS STAFF
Assistant AD/CommunicationsNolan Alexander
Associate Director (MBB)
Office Phone(470) 578-2562
Cell Phone(702) 528-0289
Email
Twitter

A LOOK AT KENNESAW STATE VS. SAN DIEGO STATE..

KSU (6-3)	2022-23 Stats	San Diego State (7-3)
149	NET Ranking	52
205	KenPom	31
75.4	Points per game	75.6
65.8	Points Allowed per game	68.5
46.4	FG Percentage	45.7
43.2	Opponent FG Percentage	43.5
40.4	3-pt FG Percentage	32.5
	Opponent 3-pt FG Percentage	
62.4	Free Throw Percentage	72.9
34.8	Rebounding Average	34.4
	Rebound Margin	
14.6	Assists per game	13.9
12.9	Turnovers per game	12.4
+4.0	Turnover Margin	+3.5
9.2	Steals per game	8.6
3.2	Blocks per game	2.5

OWLS ALL-TIME AGAINST THE AZTECS...

This is the first meeting between the two schools.



ASUN STANDINGS

ASUN	Overall
0-0	8-2
0-0	8-3
0-0	6-3
0-0	6-3
0-0	6-3
0-0	5-3
0-0	5-3
0-0	6-4
0-0	5-5
0-0	5-5
0-0	5-5
0-0	5-6
0-0	4-5
0-0	3-6
	0-0 0-0 0-0 0-0 0-0 0-0 0-0 0-0

COMING UP IN THE ASUN

Sunday, December 11

Lipscomb at Tennessee State, 3:30 pm

Monday, December 12

Liberty at Oral Roberts, 8 pm Lindsey Wilson at Austin Peay, 8 pm Kennesaw State at San Diego State, 10 pm

Wednesday, December 13

E. Kentucky at Northern Kentucky, 7 pm Queens at ETCU, 7 pm Stetson at Charleston, 7 pm Reinhardt at Jacksonville State, 7:30 pm Tennessee Tech at Lipscomb, 8 pm

Thursday, December 15

North Alabama at Colorado, 8:30 pm

Friday, December 16

FGCU at St. Bonaventure, 7 pm Austin Peay at Murray State, 8 pm

Saturday, December 17

Bryant at Liberty, 12:30 pm North Florida at Pittsburgh, 1 pm Georgia College at Kennesaw State, 2 pm Stetson at Ohio, 2 pm Radford at E. Kentucky, 2 pm Little Rock at Jacksonville State, 2 pm Central Arkansas at Oklahoma, 3 pm Lipscomb at Michigan, 4 pm Miami (OH) at Bellarmine, 4 pm

OWLS IN ASUN STATS

Newcomer of the Week

TEAM RANK

	<u>OVERALL</u>		ASUN GAMES	NCAA NCAA
Scoring	7th	75.4 ppg		126th
Scoring Defense	3rd	65.8 ppg		107th
Scoring Margin	4th	9.7 ppg		91st
FG %	6th	46.4%		106th
FG % Defense	7th	43.2%		199th
FT %	12th	62.4%		330th
3pt FG%	2nd	40.4%		12th
3pt FG% Defense	5th	32.2%		153rd
3pt FGs Per Game	7th	9.1 pg		53rd
Rebounding	10th	34.78 rpg		225th
Rebound Margin	9th	+1.0		203rd
Blocks	7th	3.2 bpg		179th
Assists	6th	14.6 apg		124th
Steals	2nd	9.2 spg		36th
Turnover Margin	2nd	+4.0		38th
Assist/Turnover	7th	1.13		119th
Offensive Rebounds	5th	10.78 rpg		161st
Defensive Rebounds	10th	24.00 rpg		274th

INDIVIDUAL

	<u>OVERALL</u>		ASUN GAMES	NCAA
Scoring				
Chris Youngblood	6th	15.2 ppg		221st
Field Goal Percentage				
Chris Youngblood	2nd	49.5%		142nd
Rebounding				
Brandon Stroud	3rd	7.0 rpg		172nd
Assists				
Terrell Burden	3rd	4.1 apg		110th
Steals				
Terrell Burden	4th	1.78 spg		132nd
Blocks				
Demond Robinson	7th	1.00 spg		239th
3-PT Field Goals Per G	ame			
Chris Youngblood	10th	2.44 pg		126th
Assist/Turnover Ratio				
Terrell Burden	13th	1.32		
Offensive Rebounds				
Brandon Stroud	9th	2.11 rpg		
Demond Robinson	9th	2.11 rpg		
Defensive Rebounds				
Brandon Stroud	6th	4.89 rpg		212th
Double-Doubles				
Brandon Stroud	1st	3		45th

ASUN PLAYERS OF THE WEEK

February 25

Player of the Week

	r layer of the vveek	Newcomer of the week
November 14	Chase Johnston/FGCU	Luke Brown/Stetson
November 21	Brandon Stroud/KSU	Shon Robinson/Austin Peay
November 28	Darius McGhee/Liberty	Peyton Daniels/Jacksonville State
December 5	Chase Johnston/FGCU	Luke Brown/Stetson
December 12		
December 19		
December 26		
January 2		
January 9		
January 16		
January 23		
January 30		
February 6		
February 13		
February 20		
•		

MID MAJOR 25 POLL

(Dec. 5)

Rank	Team	Record	Pts	LW
1	Gonzaga (31)	5-3	775	1
2	Charleston	8-1	722	3
3	Drake	7-1	695	2
4	Kent State	6-2	674	5
5	Saint Mary's	6-3	645	4
6	Towson	8-1	613	7
7	Louisiana	7-1	544	8
8	Sam Houston St	7-1	544	8
9	Furman	6-2	481	10
10	Grand Canyon	7-2	430	14
11	Indiana State	8-1	424	24
12	Yale	8-1	403	23
13	Toledo	5-3	384	9
14	Iona	4-2	321	15
15	UCSB	5-2	319	13
16	UC Irvine	6-3	264	11
17	Bryant	6-3	235	12
18	Southern Miss	8-1	208	18
19	Hofstra	6-3	181	17
20	Liberty	5-3	179	16
21	San Francisco	7-2	150	19
22	Santa Clara	7-2	93	NR
23	NW State	7-2	90	NR
24	Marshall	7-1	83	NR
25	S. Illinois	5-3	81	22

Also Receiving Votes (KSU Opponents): FGCU 27, Jacksonville 9, Queens 3.

OWLS GETTING ATTENTION...

For the first time in the history of the program, Kennesaw State received votes in a national poll as the Owls had two votes in the Nov. 21 CollegeInsider.com Men's Major Top-25 Poll.







The Owls' three non-conference road wins are the most in KSU's Division I history.

KSU ranks 12th in the nation in three-point percentage at

KSU set a school record for fewest points allowed (36) in the win over Brewton-Parker.

PLAYERS TO WATCH...

The Owls returned all five starters from a season ago, highlighted by preseason All-ASUN selection Chris Youngblood. The junior guard ranks sixth in the conference in scoring at 15.2 points per game, and is one of the top three-point shooters as well, knocking down 44% from downtown while averaging 2.4 per contest. He's also second in the ASUN in field goal percentage at 49.5%.

Next is senior point guard Terrell Burden, a preseason second-team All-ASUN selection by The Almanac. After posting 146 assists a season ago, the third-highest total is KSU history, Burden is currently third in the league with 4.1 apg and is also fourth with 1.8 spg while averaging 11.7 ppg.

Senior forward **Demond Robinson** is having a strong start to the season, averaging nine points and 5.1 rebounds per game. He has a team-high nine blocks and is hitting 49.3% from the floor. Junior forward Brandon Stroud meanwhile is excelling on all areas on the floor, with new career-highs of 8.6 poinst and 7.0 rebounds per contest. His three double-doubles on the season leads both the team and the league, while he ranks third currently in the ASUN in rebounding.

Junior guard **Quincy Ademokova**, a transfer from Temple, has been a strong scoring option for the Owls off the bench, and is currently averaging 6.4 points per game while shooting 37.9% from three-point land.

SCOUTING SAN DIEGO STATE...

Monday's game had the potential to be the first ranked opponent for the Owls in three years, but the Aztecs are expected to drop out of the rankings after suffering their third loss of the season, 68-61 to Saint Mary's on Saturday night in Phoenix. That moved SDSU to 7-3 on the season. The Aztecs are 5-0 at home this year, with its most recent win a 60-55 victory over Troy.

Darrion Trammell is pacing the squad with 12.6 points per game, while Matt Bradley is next with 12.2 ppg. Nathan Mensah meanwhile is contributing a team-high 5.9 rpg. The Aztecs have posted a +3.5 turnover margin for the season and are adding 8.6 steals per contest.

BEST-EVER DIVISION I START...

The Owls' 4-1 record in their first five games, with wins over LaGrange, Brewton-Parker, SE Louisiana and Appalachian State, marked the best-ever start in KSU's Division I history (since 2005-06). KSU currently stands at 6-3, which is still the best nine-game mark in the record books.

KENNESAW STATE = #1 IN NATION

Minutes Continuity

One huge advantage for the Owls this season is that not only did they bring back all five starters from a year ago, and seven of their top eight players, but all are continuing to play the key roles for KSU. As such, they are currently No. 1 in the nation by a large margin in minutes continuity, accorded to KenPom. Minutes continuity is defined by KenPom as the percentage of minutes played by the same player from last season to this season. The national average is typically 50%.

School	Percentage		
Kennesaw State	82.7%		
Tulane	77.8%		
Purdue-Fort Wayne	75.9%		
Stanford	73.6%		
Liberty	73.5%		
	Kennesaw State Tulane Purdue-Fort Wayne Stanford		



PRESEASON POLLS/HONORS

402

365

335

331 270

70

ASUN MEDIA POLL... 1. Liberty (20) 2. Jacksonville (8) 3. Jacksonville State 4. FGCU 5. Bellarmine

6. Kennesaw State	244
7. North Florida	207
8. Lipscomb (1)	202
9. Austin Peay (1)	189
10. Eastern Kentucky	186

-	
11. Central Arkansas	159
12. North Alabama	101
13. Stetson	89

ASUN COACHES POLL...

14. Queens

1. Liberty (10)	192
2. Jacksonville (3)	171
3. Jacksonville State	148
4. FGCU	136
5. North Florida (1)	127
6. Lipscomb	116
Bellarmine	116
8. Kennesaw State	108
8. Kennesaw State9. Austin Peay	108 88
9. Austin Peay	88
9. Austin Peay 10. Eastern Kentucky	88 87
9. Austin Peay10. Eastern Kentucky11. Central Arkansas	88 87 52
9. Austin Peay10. Eastern Kentucky11. Central Arkansas12. Stetson	88 87 52 50

PRESEASON ALL-ASUN...

Darius McGhee	Sr.	G	Liberty
Kevion Nolan	Sr.	G	Jacksonville
Ahsan Asadullah	Sr.	C	Lipscomb
Camren Hunter	So.	G	C. Arkansas
Michael Moreno	Jr.	F	E. Kentucky
Chase Johnston	Jr.	G	FGCU
Chase Johnston Chris Youngblood	01.	_	FGCU Kennesaw St.
	01.	_	
Chris Youngblood	Jr.	G	Kennesaw St.
Chris Youngblood Kyle Rode	Jr. Sr.	G F	Kennesaw St. Liberty

OWLS TO CUSA IN 2024 !!!



Kennesaw State formally accepted an invitation for membership within Conference USA on Oct. 14, 2022. KSU will start the transition from the Football Championship Subdivision (FCS) to the Football Bowl Subdivision (FBS) following the 2022 football season and officially join Conference USA (C-USA) for all sports July 1, 2024.

Kennesaw State boasts the largest enrollment within the FCS of more than 43,000 students and has grown at an unparalleled rate in college athletics since its beginnings as an NAIA (National Association of Intercollegiate Athletics) program in 1982.

The Owls are fresh off one of their most successful athletic years in university history. In 2021-22, KSU won conference titles in baseball, football, men's tennis, and women's track and field. Since joining the Division 1 ranks in 2005, KSU has won 43 conference championships and 11 regular season titles across a range of women and men's sports.

STROUND = ASUN PLAYER OF THE WEEK...

Brandon Stroud became the first Owl in five years to claim ASUN Player of the Week honors, as he received the honor on Nov. 21 after leading KSU to a 3-1 record, including a 2-1 record in the Appalachian State MTE. Stroud posted back-toback double-doubles in the MTE, came up with the winning rebound and free throws in a four-point win over SE Louisiana, and keyed the Owls late game-changing 12-0 run in a four-point win over the host Mountaineers.

PLAYING THE BEST OF THE

For the second-straight season, the Owls looked to have a very challenging non-conference slate. Highlighted among the Owls' non-league foes are a pair of games against preseason Top-25 squads in Indiana at No. 13 and San Diego State at No. 19.



Two more non-conference opponents, Florida (Nov. 11) and VCU (Nov. 26) are both expected to contend for NCAA tournament appearances as well this season.

A year ago, the Owls' non-conference slate was ranked the 26th-toughest in the nation.

OWLS - TRENDING UP!...

There's no doubt that Kennesaw State is on the right path under fourth-year Coach Abdur-Rahim. The Owls' final NCAA NET and Kenpom rankings were the highest in school history at 224 and 223, respectively. With the continued leaps made the past two seasons, Abdur-Rahim was awarded a contract extension through the end of the 2026-27 season.

KSU BRINGS BACK SIGNIFICANT PRODUCTION FROM '21-22...

For the second straight year, the Owls bring back the vast majority of their production from the previous seasons, as 82.7% of the team's scoring and 87.2% of their rebound production is back for 2022-23.

Georgia College

USC UpState at Indiana

C. Arkansas E. Kentucky at North Florida at Queens Jacksonville North Florida at Stetson at FGCU **Austin Peay** Lispcomb at Bellarmine at E. Kentucky at Jacksonville St Jacksonville St Liberty Queens at N. Alabama at C. Arkansas

2022-23 KSU **DOUBLE DOUBLES**

Brandon Stroud	3
11/18 vs SE Louisiana14 pts, 10 reb	S
11/19 at Appalachian State 12 pts, 10 reb	S
11/26 at VCU10 pts, 10 reb	S
Demond Robinson	1
11/26 at VCU 15 pts 10 reb	

ASUN DOUBLE DOUBLES

Gavin Rains (Queens)4
Zach Anderson (FGCU)
Brandon Stroud (Kennesaw State) 3
Masai Olowokere (UCA)2
Jay'Den Turner (Queens)2
Eddy Kayouloud (UCA) 1
Will Soucie (N. Alabama)1
Demond Robinson (Kennesaw State) 1
Will Pruitt (Lipscomb)1
Juwan Perdue (Jacksonville State) 1
Omar Payne (Jacksonville) 1
Mike Marsh (Jacksonville) 1
Carmen Hunter (UCA)1
Ahsan Asadullah (Lipscomb)1
Carter Hendricksen (North Florida) 1
Cyncier Harrison (Stetson) 1
Aubin Gateretse (Stetson)1
Damian Forrest (North Alabama) 1
Kenny Dye (Queens)1
Sean Durogordon (Austin Peay)1
Jordan Davis (Jacksonville)1
Tayshawn Comer (Eastern Kentucky) 1
Devontae Blanton (Eastern Kentucky) 1

KSU STARTING LINEUPS (points scored)

ı	LaGrange	Burden (19)	Youngblood (20)	Rodgers (7)	Stroud (5)	Peterson (8)
	at Florida	Burden (14)	Youngblood (20)	Rodgers (2)	Stroud (8)	Robinson (9)
	Brewton-Parker	Burden (0)	Youngblood (15)	Rodgers (4)	Stroud (12)	Peterson (4)
	vs SELU	Burden (6)	Youngblood (15)	Rodgers (6)	Stroud (14)	Robinson (13)
	at App State	Burden (19)	Youngblood (9)	Rodgers (8)	Stroud (12)	Robinson (10)
	vs Campbell	Burden (15)	Youngblood (17)	Rodgers (7)	Stroud (4)	Robinson (6)
	at VCU	Burden (9)	Youngblood (9)	Rodgers (0)	Stroud (10)	Robinson (15)
	at Mercer	Burden (14)	Youngblood (16)	Rodgers (8)	Ademokoya (10)	Robinson (6)
	at Charleston S.	Burden (9)	Youngblood (16)	Rodgers (7)	Stroud (8)	Robinson (10)
ı	at San Diego St.					

WIN/LOSS MARGINS

	1		3_	4_	<u> </u>	6_	7	8	9	<u> 10</u>	11-14	<u> 15-19</u>	<u> 20-29</u>	<u> 30+</u>
Wins (6)	-	-	1	2	-	-	-	-	-	-	1	-	-	2
Losses (3)	-	-	1	-	-	-	-	-	-	1	-	-	1	-

LARGEST LEADS / DEFICITS

Largest Margin of Victory	Largest Lead in a Loss
59Brewton-Parker (11/14)	12vs Campbell (11/20)
Largest Margin of Defeat	Largest Deficit in a Win
24vs Campbell (11/20)	8vs SE Louisiana (11/18)
Largest Overall Lead	Largest Halftime Lead in a Loss
61Brewton-Parker (11/14)	6at VCU (11/26)
Largest Overall Deficit	Largest Halftime Deficit in a Win
24vs Campbell (11/20)	49Brewton-Parker (11/14)
Largest Halftime Lead	Largest Kennesaw State Run
35Brewton-Parker (11/14)	21at Mercer (12/2)
Largest Halftime Deficit	Largest Opponent Run
10at Florida (11/11)	17at Florida (11/11)




KSU'S RECORD WHEN
At home
On the road
Neutral court1-1
Afternoon
Night 5-1
Overtime 0-0
On TV 0-0
vs Non-D1
vs the A-10
vs the Big South
vs the SEC
vs the SoCon
vs the Southland 1-0
vs the Southland 1-0 vs the Sun Belt 1-0
on Mondays
on Tuesdays
on Wednesdays
on Thursdays 0-0
on Fridays2-1
on Saturdays1-1
on Sundays 0-1
in November4-3
in December2-0
in January 0-0
in February 0-0
in March0-0
Leading at halftime 5-2
Trailing at halftime0-1
Tied at halftime 1-0
Better FG percentage 3-1
Worse FG percentage 3-2
KSU shoots 50 percent or better 1-0
KSU shoots less than 50 percent
More free throws made
Same or less free throws made
More FTs made then opp attempts 1-0
More 3-pt FGs made
Same or less 3-pt FGs made0-1
More rebounds
Same or fewer rebounds 2-2
More turnovers
Same or fewer turnovers
When scoring in the 40s or under 0-0
When scoring in the 50s
When scoring in the 60s
When scoring in the 70s
When scoring in the 80s0-0
When scoring in the 90s2-0
When scoring in the 100s0-0
Opponent scores in the 40s or under 1-0
Opponent scores in the 50s 1-0
Opponent scores in the 60s 4-1
Opponent scores in the 70s 0-0
Opponent scores in the 80s 0-2
Opponent scores in the 90s 0-0
Opponent scores in the 100s 0-0
Game decided by 1-3 points 1-1
Game decided by 4-9 points2-0
Game decided by 10-14 points 1-1
Game decided by 15 or more points 2-1
Wearing white
Wearing gold 1-1
Wearing black 2-2
7, Out 1115 Oldon

THE LAST TIME

	KENNESAW STATE
Held opponent under 50 pts	
Won by 30+ pts	
Won by 40+ pts	
Won by 50+ pts	
Made 50%+ FG	54.8% (36-61) LaGrange (11-7-22)
Made 65%+ 3-pt. FGs	
	7.7% (1-of-13) at Kansas State (1-9-18)
	Gs4-of-13, at Mercer (12-2-22)
	55 vs. Mercer (1-5-13)
	+26 (51-25) vs Voorhees College (12-11-21)
	+38 (67-29) vs. Savannah State (12-3-16)
	26 vs Brewton-Parker (11-14-22)
	23 vs Piedmont (11-14-21)
	26, vs Brewton-Parker (11-14-22)
	4, vs Jacksonville (1-24-22)
	14, LaGrange (11-7-22)
	17, vs Brewton-Parker (11-14-22)
	L, 100-93, at Liberty (2-26-22)
	L, 99-92, at Jacksonville (1-10-13)
	L, 82-81 (3 OTs), at Eastern Kentucky (2-3-22)
beat a ranked opponent	
	AN OWL
Scored 25+ points	
	Spencer Rodgers (31), at Liberty (1-8-21)
	Chris Youngblood (17), Spencer Rodgers (15), Demond Robinson (11),
	Jamir Moultrie (11), Terrell Burden (11), at Liberty (2-26-22)
	Jamir Moultrie (23), Chris Youngblood (22), vs Toccoa Falls (12-30-21)
Three players w-20+ pts	
Had 15+ rebounds	Brandon Stroud (17), vs North Florida (2-12-22)
Had 20+ rebounds	Aubrey Williams (20) vs. Brewton Parker (11-14-16)
Had 10+ assists	
	14, Golden Ingle vs. Jacksonville (01-16-06)
	5, Demond Robinson at Charleston Southern (12-5-22)
	4, Demond Robinson at North Florida (1-17-22))
	6, Isaac Mbuyamba at Gardner-Webb (12-13-18)
	Brandon Stroud (12 pts, 17 reb), vs North Florida (2-12-22)
	Brandon Stroud (10 pts, 10 reb), Demond Robinson (15 pts, 10 reb)
	at VCU (11-26-22)

2022-23 SUPERLATIVES

Indicide at Highs	Wannasan State	Ommorrout
Individual Highs Points	Kennesaw State 20, Chris Youngblood (twice)	Opponent 33, Colin Castleton, at Florida (11/11)
Field Goals	8, three times	12, Colin Castleton, at Florida (11/11)
Field Goals Attempted	16, Chris Youngblood, at Appalachian State (11/19)	18, Collin Castleton, at Florida (11/11)
FG % (mim. 10 made)	85.7% (6-7), Terrell Burden, at Appalachian State (11/19)	70.0% (7-of-10), twice
3-pt FGs	4, Chris Youngblood, twice	4, Juan Reyna, vs Campbell (11/20)
3-pt FGs 3-pt FGs Attempted	11, Chris Youngblood, vs Campbell (11/20)	7, Juan Reyna, vs Campbell (11/20)
3-pt FGs % (mim. 5 attpts)	80% (4-5), Chris Youngblood vs LaGrange (11/7)	.200 (1-5), Cooper Dolhancyk, LaGrange (11/7)
Free Throws	7, Terrell Burden, vs Campbell (11/20)	13, Colin Castleton, at Florida (11/11)
Free Throws Attempted	12, Terrell Burden, vs Campbell (11/20)	13, Colin Castleton, at Florida (11/11)
Free Throw % (mim. 8 attpts)	58.3% (7-12), Terrell Burden, vs Campbell (11/20)	100.0% (9-9), Juan Reyna, vs Campbell (11/20)
Rebounds	10, five times	12, Luis Hurtado, at Mercer (12/2)
Assists	7, Terrell Burden, LaGrange (11/7)	6, Donovan Gregory, at Appalachian State (11/19)
Blocks	2, five times	4, Justin Abson, at Appalachian State (11/19)
Steals	5, Demond Robinson, at Charleston Southern (12/5)	4, Ricky Clemsons, vs Campbell (11/20)
Minutes Played	36, Brandon Stroud, at VCU (11/26)	36, Jayden Nunn, at VCU (11/26)
Kennesaw State Superlatives	Highs	Lows
Points	99, LaGrange (11/7)	61, twice
First Half Points	54, Brewton-Parker (11/14)	28, at Appalachian State (11/19)
Second Half Points	57, LaGrange (11/7)	26, vs Southwest Louisiana (11/18)
Field Goals	36, twice	19, vs Campbell (11/20)
Field Goals Attempted	74, Brewton-Parker (11/14)	40, vs Campbell (11/20)
Field Goal Percentage	59.0% (36-61), LaGrange (11/7)	41.8% (23-55), at VCU (11/26)
3-pt FGs	15, Brewton-Parker (11/14)	6, three times
3-pt FGs Attempted	37, Brewton-Parker (11/14)	15, at Mercer (12/2)
3-pt FG Percentage	47.8% (11-23), at Charleston Southern (12/5)	33.3% (6-18), at VCU (11/26)
Free Throws	17, LaGrange (11/7), at Charleston Southern (12/5)	8, Brewton-Parker (11/14)
Free Throws Attempted	29, at Charleston Southern (12/5)	15, at Mercer (12/2)
Free Throw Percentage	80% (12-15), at Mercer (12/2)	47.1% (8-17), Brewton-Parker (11/14)
Rebounds	50, Brewton-Parker (11/14)	25, vs Campbell (11/20)
Assists	26, Brewton-Parker (11/14)	10, at Mercer (12/2)
Blocks	7, Brewton-Parker (11/14)	1, at Appalachian State (11/19), at Mercer (12/2)
Steals	17, Brewton-Parker (11/14)	4, vs Campbell (11/20)
Turnovers	19, vs Campbell (11/20)	7, at Florida (11/11)
Personal Fouls	25, vs Campbell (11/20)	11, Brewton-Parker (11/14)
Points in the Paint	46, LaGrange (11/7)	20, vs Campbell (11/20)
Points off Turnovers	35, Brewton-Parker (11/14)	10, at Appalachian State (11/19)
2nd Chance Points	18, Brewton-Parker (11/14)	6, at Charleston Southern (12/5)
Bench Points	60, Brewton-Parker (11/14)	12, vs Campbell (11/20), at Mercer (12/2)
Fast Break Points	31, LaGrange (11/7)	5, at VCU (11/26)
		3, at veo (11/20)
Opponent Superlatives Points	Highs 88, at Florida (11/11)	Lows 36, Brewton-Parker (11/14)
First Half Points	44, at Florida (11/11)	19, Brewton-Parker (11/14)
Second Half Points	54, vs Campbell (11/20)	17, Brewton-Parker (11/14)
Field Goals	30 at Florida (11/11)	13, Brewton-Parker (11/14)
Field Goals Attempted	62, LaGrange (11/7)	47, vs Campbell (11/20)
Field Goal %	57.4% (27-47), vs Campbell (11/20)	21.7% (13-60), Brewton-Parker (11/14)
	11, at Appalachian State (11/19)	3, Brewton-Parker (11/14),
3-pt FGs 3-pt FGs Attempts	26, at Appalachian State (11/19)	11, at Florida (11/11)
3-pt FG %	61.5% (8-13), vs Campbell (11/20)	13.0% (3-23), Brewton-Parker (11/14)
Free Throws	24, twice	7, Brewton-Parker (11/14)
Free Throws Attempted	33, twice	10, twice
Free Throw %	82.1% (23-28), vs Campbell (11/20)	45.5% (10-22), LaGrange (11/7)
Rebounds Assists	44, Brewton-Parker (11/14)	27, twice 6, twice
Blocks	13, twice 10, at Florida (11/11)	0, vs Campbell (11/20)
Steals		
	11, vs Campbell (11/20)	4, at Florida (11/11), at Mercer (12/2)
Turnovers Personal Fouls	26, Brewton-Parker (11/14)	11, at Florida (11/11)
Personal Fouls	24, at Charleston Southern (12/5)	17, at Florida (11/11)
Points in the Paint	48, at Florida (11/11)	14, Brewton-Parker (11/14)
Points off Turnovers	28, vs Campbell (11/20)	4, at Mercer (12/2)
2nd Chance Points	12, LaGrange (11/7)	5, twice
Bench Points	56, vs Campbell (11/20)	7, at Mercer (12/2)
Fast Break Points	15, vs Campbell (11/20)	4, Brewton-Parker (11/14), at Mercer (12/2)



SEASON & CAREER HIGHS

POINTS
Season15, at VCU (11/26)
Career 18, Eastern Kentucky (3/1/22)
FIELD GOALS
Season6, at VCU (11/26)
Career7, twice
FREE THROWS
Season3, three times
Career 5, at FGCU (2/16/22)
THREE-POINTERS
Season
Career
REBOUNDS
Season10, at VCU (11/26)
Career 11, at Eastern Kentucky (2/3/22)
ASSISTS
Season
Career
STEALS
Season 5, at Charleston Southern (12/5)
Career5, at Charleston Southern (12/5/22)
BLOCKS
Season 3, at Charleston Southern (12/5)
Career
MINUTES
Season27, at VCU (11/26)
Career 35, at Eastern Illinois (1/07/21)

MISC STATS (SEASON/CAREER)

10+ Points	4/32
20+ Points	0/0
KSU Leading Scorer	1/5
10+ Rebounds	1/2
KSU Leading Rebounder	2/11
2+ Blocks	3/15
3+ Assists	0/2
3+ Steals	1/3
3+ Three-Pointers	0/0
Double-Doubles	1/1

#O - DEMOND ROBINSON

6-8 • 264 • Sr. • Forward • Montgomery, Ala.


CAREER STATISTICS

KORINZ	on, bei	nona																		
				Field G	oals	3-Poi	3-Point		F-Throws		Rebounds									
SEASON	TEAM	GP-GS	MIN/AVG	FG-FGA	FG%	3FG-3FGA	3FG%	FT-FTA	FT%	OFF	DEF	TOT	AVG	PF-FO	Α	TO	BLK	STL	PTS	AVG
2019-20	MUR	29-24	421/14.5	73-137	.533	0-2	.000	33-55	.600	42	62	104	3.6	51-0	11	35	44	13	179	6.2
2020-21	MUR	23-22	560/24.4	71-112	.634	0-0	.000	17-23	.739	35	71	106	4.6	54-0	28	42	24	12	159	6.9
2021-22	KennSt	30-30	628/20.9	110-196	.561	3-8	.375	51-81	.630	59	89	148	4.9	51-0	17	49	18	21	274	9.1
2022-23	KennSt	9-7	185/20.6	34-69	.493	0-8	.000	13-26	.500	19	27	46	5.1	20-1	5	6	9	9	81	9.0
TOTAL FO	R KennSt	39-37	814/20.9	144-265	.543	3-16	.188	64-107	.598	78	116	194	5.0	71-1	22	55	27	30	355	9.1
TOTAL		91-83	1795/19.7	288-514	.560	3-18	.167	114-185	.616	155	249	404	4.4	176-1	61	132	95	55	693	7.6

Total 3-Pointers Free throws Reb

	Total		3-Pointers		Free throws		Rebounds													
Opponent	Date	GS	MIN	FG-FGA	PCT	3FG-3FGA	PCT	FT-FTA	PCT	OFF	DEF	тот	AVG	PF	Α	то	BLK	STL	PTS	AVG
LaGrange	11/07/2022		11:58	3-5	.600	0-1	.000	0-2	.000	1	2	3	3.0	1	0	0	0	0	6	6.0
at Florida	11/11/2022	*	23:53	3-8	.375	0-3	.000	3-4	.750	2	6	8	5.5	2	1	0	0	0	9	7.5
Brewton-Parker	11/14/2022		13:56	3-6	.500	0-1	.000	0-1	.000	4	2	6	5.7	0	1	1	1	0	6	7.0
vs Southeastern La.	11/18/2022	*	25:32	5-11	.455	0-1	.000	3-4	.750	3	2	5	5.5	5	1	1	2	2	13	8.5
at App State	11/19/2022	*	25:44	4-9	.444	0-0	.000	2-4	.500	1	3	4	5.2	2	1	2	0	0	10	8.8
vs Campbell	11/20/2022	*	14:03	2-3	.667	0-0	.000	2-3	.667	1	1	2	4.7	3	0	1	1	0	6	8.3
at VCU	11/26/2022	*	27:08	6-14	.429	0-1	.000	3-4	.750	5	5	10	5.4	2	1	0	2	0	15	9.3
at Mercer	12/02/2022	*	18:17	3-5	.600	0-0	.000	0-0	.000	1	1	2	5.0	3	0	0	0	2	6	8.9
at Charleston So.	12/05/2022	*	24:40	5-8	.625	0-1	.000	0-4	.000	1	5	6	5.1	2	0	1	3	5	10	9.0
Totals		7	185:11	34-69	.493	0-8	.000	13-26	.500	19	27	46	5.1	20	5	6	9	9	81	9.0

- ♦ Poured in 10 points along with six rebounds, a career-high five steals and a KSU-best three blocks at Charleston Southern (12/5).
- ♦ Posted his first collegiate double-double with 15 points and 10 rebounds at VCU (11/25).
- ♦ Set a new career-high with 18 points on 7-of-8 shooting against Eastern Kentucky (3/1) in the ASUN First Round.



SEASON & CAREER HIGHS

DOINTS
POINTS
Season
Career
FIELD GOALS
Season 8, at Appalachian State (11/19)
Career12, Liberty (03/04/21)
FREE THROWS
Season
Career
THREE-POINTERS
Season
Career
REBOUNDS
Season
Career
ASSISTS
Season
Career 12, at Eastern Kentucky (2/3/22)
STEALS
Season
Career
BLOCKS
Season
Career 3, North Alabama (1/29/22)
MINUTES
Season
Career 42, at Eastern Kentucky (2/3)

MISC STATS (SEASON/CAREER)

	•
10+ Points	4/34
20+ Points	0/4
KSU Leading Scorer	1/9
10+ Rebounds	0/0
KSU Leading Rebounder	0/1
2+ Blocks	0/8
3+ Assists	9/29
3+ Steals	4/8
3+ Three-Pointers	0/0
Double-Doubles	0/0

#1 • TERRELL BURDEN

5-10 • 170 • Sr. • Guard • Smyrna, Ga.

CAREER STATISTICS

BURDE	BURDEN, Terrell																			
				Field G	oals	3-Poir	nt	F-Thro	ws		Rebo	unds							Sco	ring
SEASON	TEAM	GP-GS	MIN/AVG	FG-FGA	FG%	3FG-3FGA	3FG%	FT-FTA	FT%	OFF	DEF	TOT	AVG	PF-FO	Α	то	BLK	STL	PTS	AVG
2019-20	KennSt	14-9	395/28.2	42-121	.347	3-19	.158	46-71	.648	10	27	37	2.6	33-2	30	47	1	7	133	9.5
2020-21	KennSt	24-14	532/22.2	68-152	.447	3-21	.143	44-71	.620	15	43	58	2.4	35-1	55	49	4	24	183	7.6
2021-22	KennSt	30-30	876/29.2	110-264	.417	13-45	.289	114-161	.708	12	70	82	2.7	58-2	146	69	16	36	347	11.6
2022-23	KennSt	9-9	255/28.4	36-72	.500	7-12	.583	26-39	.667	3	22	25	2.8	18-0	37	28	3	16	105	11.7
тот	AL	77-62	77-62 2058/26.7 256-609 .420		26-97	.268	230-342	.673	40	162	202	2.6	144-5	268	193	24	83	768	10.0	

GAME BY GAME STATISTICS

				Tota	al	3-Point	ers	Free t	ee throws Rebounds											
Opponent	Date	GS	MIN	FG-FGA	PCT	3FG-3FGA	PCT	FT-FTA	PCT	OFF	DEF	тот	AVG	PF	Α	то	BLK	STL	PTS	AVG
LaGrange	11/07/2022	*	22:59	6-7	.857	2-2	1.000	5-5	1.000	0	7	7	7.0	2	7	3	0	3	19	19.0
at Florida	11/11/2022	*	27:30	6-11	.545	0-0	.000	2-4	.500	1	4	5	6.0	4	3	2	1	0	14	16.5
Brewton-Parker	11/14/2022	*	13:03	0-3	.000	0-2	.000	0-0	.000	0	0	0	4.0	1	3	0	0	3	0	11.0
vs Southeastern La.	11/18/2022	*	32:42	2-7	.286	1-2	.500	1-2	.500	0	3	3	3.8	3	5	6	1	0	6	9.8
at App State	11/19/2022	*	31:28	8-12	.667	1-1	1.000	2-3	.667	1	2	3	3.6	2	6	2	0	3	19	11.6
vs Campbell	11/20/2022	*	33:46	3-4	.750	2-2	1.000	7-12	.583	0	2	2	3.3	1	3	5	1	1	15	12.2
at VCU	11/26/2022	*	34:05	4-10	.400	0-1	.000	1-3	.333	0	1	1	3.0	1	4	1	0	1	9	11.7
at Mercer	12/02/2022	*	33:23	5-14	.357	0-1	.000	4-4	1.000	1	3	4	3.1	1	3	4	0	2	14	12.0
at Charleston So.	12/05/2022	*	26:26	2-4	.500	1-1	1.000	4-6	.667	0	0	0	2.8	3	3	5	0	3	9	11.7
Totals		9	255:22	36-72	.500	7-12	.583	26-39	.667	3	22	25	2.8	18	37	28	3	16	105	11.7

- ◆ Scored 14 points and hit two free throws with six seconds left to seal KSU's 66-63 win at Mercer (12/2).
- ♦ Was unstoppable against Appalachian State (11/19), hitting 8-of-12 from the floor and added six assists and three steals in a 71-67 win.
- ♦ Posted 19 points and added seven rebounds and seven assists against LaGrange (11/7).
- ♦ Named Preseason All-ASUN Second Team by The Almanac



11/11/2022

11/14/2022

12:30 3-7

24:03

5-8

.625

at Florida

Brewton-Parker



SEASON & CAREER HIGHS

POINTS
Season 15, Brewton-Parker (11/14)
Career 15, Brewton-Parker (11/14/22)
FIELD GOALS
Season
Career
FREE THROWS
Season 3, at Charleston Southern (12/5)
Career3, at Charleston Southern (12/5/22)
THREE-POINTERS
Season
Career
REBOUNDS
Season
Career 3, Brewton-Parker (11/14/22)
ASSISTS
Season 6, Brewton-Parker (11/14)
Career 6, Brewton-Parker (11/14/22)
STEALS
Season
Career
BLOCKS
Season
Career
MINUTES
Season 24, Brewton-Parker (11/14)
Career 24, Brewton-Parker (11/14/22)

MISC STATS (SEASON/CAREER)

10+ Points	
20+ Points	
KSU Leading Scorer	
10+ Rebounds 0/0	
KSU Leading Rebounder0/0	
2+ Blocks	
3+ Assists	
3+ Steals	
3+ Three-Pointers	
Double-Doubles	

SIMEON COTTLE

6-1 • 165 • Fr. • Guard • College Park, Ga.

.750 2-4

2-2 1.000

.500 0 3

0 0 0.0 0 2 0 0 2 8 9.5

0 3 15 11.3

3 1.0 3 6 4

#2 COTTLE, Simeon Total 3-Pointers Free throws Rebounds Date GS MIN FG-FGA PCT 3FG-3FGA PCT FT-FTA PCT OFF DEF TOT AVG PF A TO BLK STL PTS AVG Opponent 11/07/2022 .000 0 0.0 3 2 1 0 0 11 11.0 14:34 5-7 .714 1-3 .333 0-0 0 0 LaGrange

3-4

GAME BY **GAME STATISTICS** Total 3-Pointers Free throws Rebounds FG-FGA PCT 3FG-3FGA PCT FT-FTA PCT OFF DEF TOT AVG PF A TO BLK STL PTS AVG Opponent Date GS MIN LaGrange 11/07/2022 0 0 11 11.0 14:34 5-7 .714 1-3 .333 0-0 .000 0 0 0 0.0 3 2 1 at Florida 11/11/2022 12:30 0 0.0 0 2 0 0 2 8 9.5 3-7 .429 0-1 .000 2-2 1.000 0 Brewton-Parker 11/14/2022 24:03 5-8 .625 3-4 .750 2-4 .500 0 3 3 1.0 3 6 4 0 3 15 11.3 vs Southeastern La. 11/18/2022 07:18 1-2 .500 1-2 .500 0-0 .000 0 0 0 0.8 0 2 0 0 1 3 9.3 11/19/2022 at App State 08:31 1.000 1.000 0-0 .000 0 0.6 0 0 0 1-1 1-1 0 0 0 0 8.0 0 0.5 1 1 1 0 0 0 6.7 vs Campbell 11/20/2022 09:43 0-1 .000 0-1 .000 0-0 .000 0 0 at VCU 11/26/2022 05:55 1-1 1.000 1.000 0-0 .000 0 0.4 0 6.1 at Mercer 12/02/2022 06:37 0-0 .000 .000 0 0 0 0.4 0 0 1 0 1 0 5.4 at Charleston So. 12/05/2022 13:34 1.000 .750 2 0.6 1 Totals 0 102:45 17-29 .586 .571 7-10 .700 0 5 5 0.6 9 14 7 0 7 49 5.4 8-14

- ◆ Scored 10+ points in two of his first three career collegiate games, after pouring in 15 while knocking down three treys against Brewton-Parker (11/14).
- ♦ In his first career game, was one of three players in double-doubles against LaGrange (11/7) with 11 on 5-of-7 shooting.



SEASON & CAREER HIGHS

POINTS
Season
Career24, Dalton State (12/12/20)
FIELD GOALS
Season
Career
FREE THROWS
Season 5, at Charleston Southern (12/5)
Career
THREE-POINTERS
Season4, twice
Career 6, at Eastern Kentucky (2/3/22)
REBOUNDS
Season
Career12, at Nebraska (12/22)
ASSISTS
Season
Career4, Bellarmine (1/30/21)
STEALS
Season
Career 5, Toccoa Falls (12/30/21)
BLOCKS
Season
Career3, twice
MINUTES
Season
Career 50, at Eastern Kentucky (2/3/22)

MISC STATS (SEASON/CAREER)

10+ Points	7/49
20+ Points	2/7
KSU Leading Scorer	6/23
10+ Rebounds	0/1
KSU Leading Rebounder	2/14
2+ Blocks	0/4
3+ Assists	0/11
3+ Steals	1/4
3+ Three-Pointers	4/28
Double-Doubles	0/1

#3 • CHRIS YOUNGBLOOD

6-4 • 218 • Jr. • Guard • Tuscaloosa, Alabama

CAREER STATISTICS


YOUNGBLOOD, Chris

				Field G	oals	3-Poir	nt	F-Thre	ows		Rebo	unds			Scoring					
SEASON	TEAM	GP-GS	MIN/AVG	FG-FGA	FG%	3FG-3FGA	3FG%	FT-FTA	FT%	OFF	DEF	TOT	AVG	PF-FO	Α	то	BLK	STL	PTS	AVG
2020-21	KennSt	24-21	778/32.4	105-265	.396	50-151	.331	37-44	.841	9	69	78	3.3	52-0	42	40	13	19	297	12.4
2021-22	KennSt	30-30	924/30.8	151-317	.476	70-173	.405	45-57	.789	51	106	157	5.2	66-1	31	42	14	27	417	13.9
2022-23	KennSt	9-9	256/28.4	49-99	.495	22-50	.440	17-20	.850	12	25	37	4.1	23-2	12	10	4	11	137	15.2
TOT	ΓAL	63-60	1958/31.1	305-681	.448	142-374	.380	99-121	.818	72	200	272	4.3	141-3	85	92	31	57	851	13.5

GAME BY GAME STATISTICS

				,		,														
				Tota	al	3-Point	ers	Free throws Rebounds					5							
Opponent	Date	GS	MIN	FG-FGA	PCT	3FG-3FGA	PCT	FT-FTA	PCT	OFF	DEF	тот	AVG	PF	Α	то	BLK	STL	PTS	AVG
LaGrange	11/07/2022	*	21:56	8-10	.800	4-5	.800	0-0	.000	2	6	8	8.0	3	1	1	1	3	20	20.0
at Florida	11/11/2022	*	33:55	8-13	.615	2-3	.667	2-3	.667	2	0	2	5.0	4	0	1	0	1	20	20.0
Brewton-Parker	11/14/2022	*	19:00	5-11	.455	2-6	.333	3-4	.750	2	4	6	5.3	0	2	0	0	1	15	18.3
vs Southeastern La.	11/18/2022	*	33:29	5-12	.417	4-9	.444	1-2	.500	0	4	4	5.0	1	2	1	0	0	15	17.5
at App State	11/19/2022	*	22:11	2-6	.333	1-1	1.000	4-4	1.000	1	0	1	4.2	5	1	0	0	1	9	15.8
vs Campbell	11/20/2022	*	37:57	6-16	.375	3-11	.273	2-2	1.000	0	4	4	4.2	3	0	1	1	1	17	16.0
at VCU	11/26/2022	*	33:05	4-10	.400	1-5	.200	0-0	.000	2	4	6	4.4	5	2	2	1	2	9	15.0
at Mercer	12/02/2022	*	34:39	7-12	.583	2-5	.400	0-0	.000	3	1	4	4.4	0	2	1	0	2	16	15.1
at Charleston So.	12/05/2022	*	19:26	4-9	.444	3-5	.600	5-5	1.000	0	2	2	4.1	2	2	3	1	0	16	15.2
Totals		9	255:38	49-99	.495	22-50	.440	17-20	.850	12	25	37	4.1	23	12	10	4	11	137	15.2

- ♦ Posted back-to-back 20+ point games for the first time in his career with 20 points at Florida (11/11).
- ♦ Led the Owls in scoring with his fifth career 20+ point game with 20 points on 8-of-10 shooting against LaGrange (11/7).
- ♦ Preseason All-ASUN Conference



SEASON & CAREER HIGHS

POINTS
Season
Career 10, North Alabama (1/16/21)
FIELD GOALS
Season
Career4, twice
FREE THROWS
Season2, LaGrange (11/7/22)
Career
THREE-POINTERS
Season
Career
REBOUNDS
Season
Career6, vs SE Louisiana (11/18/22)
ASSISTS
Season
Career
STEALS
Season
Career
BLOCKS
Season
Career 3, at UAB (12/2/20)
MINUTES
Season 11, at Mercer (12/2)
Career 24, at UAB (12/2/20)

MISC STATS (SEASON/CAREER)

* /	•
10+ Points	0/1
20+ Points	0/0
KSU Leading Scorer	0/0
10+ Rebounds	0/0
KSU Leading Rebounder	0/0
2+ Blocks	0/0
3+ Assists	0/0
3+ Steals	0/0
3+ Three-Pointers	0/0
Double-Doubles	0/0

#4 • COLE LARUE

6-9 • 236 • Jr. • Forward • Mobile, Alabama

CAREER STATISTICS

LARUE,	Cole																					
				Field G	ioals	3-Poi	nt	F-Thr	ows		Rebo	und	5							Scoring		
SEASON	TEAM	GP-GS	MIN/AVG	FG-FGA	FG%	3FG-3FGA	3FG%	FT-FTA	FT%	OFF	DEF	тот	AVG	PF-FO	Α	то	BLK	STL	PTS	AVG		
2020-21	KennSt	21-3	203/9.7	19-48	.396	1-14	.071	14-20	.700	15	21	36	1.7	35-1	5	17	11	3	53	2.5		
2021-22	KennSt	20-0	92/4.6	14-24	.583	0-2	.000	2-7	.286	2	9	11	0.6	15-0	2	8	3	3	30	1.5		
2022-23	KennSt	8-0	43/5.4	8-13	.615	4-4	1.000	3-6	.500	6	6	12	1.5	10-0	1	4	0	0	23	2.9		
тот	AL	49-3	338/6.9	41-85	.482	5-20	.250	19-33	.576	23	36	59	1.2	60-1	8	29	14	6	106	2.2		

GAME BY GAME STATISTICS

				Tot	al	3-Point	ers	Free throws Rebounds														
Opponent	Date	GS	MIN	FG-FGA	PCT	3FG-3FGA	PCT	FT-FTA	PCT	OFF	DEF	TOT /	٩VG	PF	Α	то	BLK	STL	PTS	AVG		
LaGrange	11/07/2022		04:31	0-0	.000	0-0	.000	2-2	1.000	0	0	0	0.0	0	0	0	0	0	2	2.0		
Brewton-Parker	11/14/2022		06:55	3-4	.750	1-1	1.000	0-1	.000	2	0	2	1.0	1	0	0	0	0	7	4.5		
vs Southeastern La.	11/18/2022		04:46	0-1	.000	0-0	.000	1-2	.500	4	2	6	2.7	4	0	1	0	0	1	3.3		
at App State	11/19/2022		02:56	0-0	.000	0-0	.000	0-1	.000	0	1	1	2.3	0	0	0	0	0	0	2.5		
vs Campbell	11/20/2022		10:14	1-1	1.000	1-1	1.000	0-0	.000	0	3	3	2.4	2	0	1	0	0	3	2.6		
at VCU	11/26/2022		00:02	0-0	.000	0-0	.000	0-0	.000	0	0	0	2.0	0	0	0	0	0	0	2.2		
at Mercer	12/02/2022		10:32	3-6	.500	2-2	1.000	0-0	.000	0	0	0	1.7	1	1	0	0	0	8	3.0		
at Charleston So.	12/05/2022		03:32	1-1	1.000	0-0	.000	0-0	.000	0	0	0	1.5	2	0	2	0	0	2	2.9		
Totals		0	43:27	8-13	.615	4-4	1.000	3-6	.500	6	6	12	1.5	10	1	4	0	0	23	2.9		

- ♦ Had a huge impact off the bench with eight first-half points, including a career-high two three-pointers, in KSU's 66-63 road win at Mercer (12/2).
- ◆ Grabbed a career-high six rebounds in the 71-67 win over SE Louisiana (11/18).
- ♦ Notched seven points in a strong first half against Brewton-Parker (11/14).





SEASON & CAREER HIGHS

POINTS
Season14, vs SE Louisiana (11/18)
Career 19, at Eastern Kentucky (2/3/22)
FIELD GOALS
Season
Career 8, at Eastern Kentucky (2/3/22)
FREE THROWS
Season
Career4, twice
THREE-POINTERS
Season
Career3, twice
REBOUNDS
Season
Career17, North Florida (2/12/22)
ASSISTS
Season 5, at Charleston Southern (12/5)
Career
STEALS
Season4, vs SE Louisiana (11/18)
Career4, vs SE Louisiana (11/18/22)
BLOCKS
Season
Career
MINUTES
Season36, at VCU (11/26)
Career36, at VCU (11/26/22)

MISC STATS (SEASON/CAREER)

10+ Points	4/11
20+ Points	0/0
KSU Leading Scorer	0/1
10+ Rebounds	4/8
KSU Leading Rebounder	5/13
2+ Blocks	0/6
3+ Assists	2/8
3+ Steals	2/5
3+ Three-Pointers	0/0
Double-Doubles	3/6

#5 • BRANDON STROUD

6-6 • 200 • Jr. • Guard • Atlanta, Ga.

CAREER STATISTICS


STROU	D, Bra	ndon																		
				Field G	oals	3-Poir	nt	F-Thre	ows		Rebo	unds							Sco	ring
SEASON	TEAM	GP-GS	MIN/AVG	FG-FGA	FG%	3FG-3FGA	3FG%	FT-FTA	FT%	OFF	DEF	TOT	AVG	PF-FO	Α	то	BLK	STL	PTS	AVG
2020-21	KennSt	24-18	532/22.1	47-129	.364	12-50	.240	27-40	.675	33	107	140	5.8	70-5	31	40	2	21	133	5.5
2021-22	KennSt	30-27	724/24.1	69-179	.385	22-78	.282	29-51	.569	52	120	172	5.7	82-3	40	43	8	29	189	6.3
2022-23	KennSt	9-8	212/23.5	27-54	.500	10-20	.500	13-27	.481	19	44	63	7.0	24-1	12	14	1	12	77	8.6
тот	AL	63-53	1467/23.3	143-362	.395	44-148	.297	69-118	.585	104	271	375	6.0	176-9	83	97	11	62	399	6.3

GAME BY GAME STATISTICS

				Tota	al	3-Point	ers	Free ti	nrows	ı	Rebo	und	5							
Opponent	Date	GS	MIN	FG-FGA	PCT	3FG-3FGA	PCT	FT-FTA	PCT	OFF	DEF	тот	AVG	PF	Α	то	BLK	STL	PTS	AVG
LaGrange	11/07/2022	*	15:46	2-5	.400	1-4	.250	0-0	.000	2	2	4	4.0	1	1	1	0	1	5	5.0
at Florida	11/11/2022	*	22:19	3-7	.429	2-3	.667	0-1	.000	3	7	10	7.0	3	1	1	0	3	8	6.5
Brewton-Parker	11/14/2022	*	17:31	5-6	.833	2-3	.667	0-1	.000	3	6	9	7.7	1	3	1	0	1	12	8.3
vs Southeastern La.	11/18/2022	*	31:38	5-7	.714	1-2	.500	3-6	.500	2	8	10	8.3	3	0	1	0	4	14	9.8
at App State	11/19/2022	*	30:03	4-12	.333	1-3	.333	3-4	.750	5	5	10	8.6	1	0	0	1	1	12	10.2
vs Campbell	11/20/2022	*	13:09	2-4	.500	0-0	.000	0-0	.000	1	0	1	7.3	5	0	2	0	0	4	9.2
at VCU	11/26/2022	*	36:18	3-5	.600	2-3	.667	2-6	.333	2	8	10	7.7	4	1	5	0	1	10	9.3
at Mercer	12/02/2022		19:09	1-4	.250	0-1	.000	2-2	1.000	0	3	3	7.1	3	1	2	0	1	4	8.6
at Charleston So.	12/05/2022	*	25:38	2-4	.500	1-1	1.000	3-7	.429	1	5	6	7.0	3	5	1	0	0	8	8.6
Totals		8	211:31	27-54	.500	10-20	.500	13-27	.481	19	44	63	7.0	24	12	14	1	12	77	8.6

- ♦ Leads the ASUN and is 45th in the nation in double-doubles with three.
- ♦ Named ASUN Player of the Week (Nov. 21) after leading the Owls to a 2-1 record in the Appalachian State MTE.
- ♦ Strong all-around game with 12 points, nine rebounds and three assists against Brewton-Parker (11/14).
- ◆ Grabbed a team-high 10 rebounds at Florida (11/11) and tied his career-high with three steals.





SEASON & CAREER HIGHS

POINTS	
Season	8, LaGrange (11/7/22)
	5, Jacksonville (1/2/21)
FIELD GOALS	
Season	4, LaGrange (11/7/22)
	7, Jacksonville (1/2/21)
FREE THROWS	
Season	1, three times
Career	Iorth Alabama (1/16/21)
THREE-POINTE	RS
Season	
Career	
REBOUNDS	
Season	4, at Florida (11/11)
	12, Liberty (3/4/21)
<u>ASSISTS</u>	
Season	1, six times
Career	2, three times
STEALS	
Season2, at Ap	opalachian State (11/19)
Career	5, Liberty (3/4/21)
BLOCKS	
$Season \dots \dots 2,$	Brewton-Parker (11/14)
Career	2, four times
MINUTES	
	17, LaGrange (11/7/22)
Career	38, Stetson (2/13/21)

MISC STATS (SEASON/CAREER)

10+ Points	0/6
20+ Points	0/0
KSU Leading Scorer	0/2
10+ Rebounds	0/2
KSU Leading Rebounder	0/12
2+ Blocks	0/3
3+ Assists	0/0
3+ Steals	0/0
3+ Three-Pointers	0/0
Double-Doubles	0/2

#10 • ALEX PETERSON

6-7 • 218 • Sr. • Forward • Tappahannock, Va.

CAREER STATISTICS


PETERSON, Alex

				Field G	oals	3-Poi	nt	F-Thro	ows		Rebo	unds							Sco	ring
SEASON	TEAM	GP-GS	MIN/AVG	FG-FGA	FG%	3FG-3FGA	3FG%	FT-FTA	FT%	OFF	DEF	TOT	AVG	PF-FO	Α	то	BLK	STL	PTS	AVG
2020-21	KennSt	24-23	622/25.9	73-134	.545	0-3	.000	29-61	.475	47	92	139	5.8	38-0	12	41	10	16	175	7.3
2021-22	KennSt	31-1	490/15.8	55-84	.655	0-1	.000	15-33	.455	49	72	121	3.9	43-0	13	19	10	13	125	4.0
2022-23	KennSt	9-2	116/12.9	14-31	.452	0-0	.000	3-8	.375	5	11	16	1.8	11-0	6	10	6	5	31	3.4
тот	ΓAL	64-26	1229/19.2	142-249	.570	0-4	.000	47-102	.461	101	175	276	4.3	92-0	31	70	26	34	331	5.2

				Tota	al	3-Point	ers	Free th	rows	-	Rebo	und	5							
Opponent	Date	GS	MIN	FG-FGA	PCT	3FG-3FGA	PCT	FT-FTA	PCT	OFF	DEF	тот	AVG	PF	Α	то	BLK	STL	PTS	AVG
LaGrange	11/07/2022	*	16:54	4-7	.571	0-0	.000	0-0	.000	0	0	0	0.0	0	0	3	1	1	8	8.0
at Florida	11/11/2022		14:55	2-5	.400	0-0	.000	1-2	.500	1	3	4	2.0	2	1	1	1	1	5	6.5
Brewton-Parker	11/14/2022	*	10:38	2-4	.500	0-0	.000	0-0	.000	1	2	3	2.3	0	1	0	2	1	4	5.7
vs Southeastern La.	11/18/2022		09:20	1-2	.500	0-0	.000	0-0	.000	0	1	1	2.0	1	1	1	0	0	2	4.8
at App State	11/19/2022		13:16	1-2	.500	0-0	.000	0-2	.000	0	0	0	1.6	0	1	3	0	2	2	4.2
vs Campbell	11/20/2022		15:43	1-2	.500	0-0	.000	1-2	.500	1	2	3	1.8	2	0	1	0	0	3	4.0
at VCU	11/26/2022		12:52	1-3	.333	0-0	.000	1-2	.500	1	0	1	1.7	4	0	0	0	0	3	3.9
at Mercer	12/02/2022		11:02	0-1	.000	0-0	.000	0-0	.000	0	1	1	1.6	1	1	1	1	0	0	3.4
at Charleston So.	12/05/2022		11:48	2-5	.400	0-0	.000	0-0	.000	1	2	3	1.8	1	1	0	1	0	4	3.4
Totals		2	116:28	14-31	.452	0-0	.000	3-8	.375	5	11	16	1.8	11	6	10	6	5	31	3.4

PLAYER NOTES

◆ Scored eight points as he started the Owls' first game of the season against LaGrange (11/7).



SEASON & CAREER HIGHS

POINTS
Season
Career 19, at Wake Forest (11/23/21)
FIELD GOALS
Season
Career
FREE THROWS
Season
Career4, twice
THREE-POINTERS
Season
Career4, twice
REBOUNDS
Season3, at Appalachian State (11/19)
Career
ASSISTS
Season4, at Appalachian State (11/19)
Career6, Toccoa Falls (11/28/20)
STEALS
Season
Career
BLOCKS
Season 1, at Carleston Southern (12/5)
Career
MINUTES
Season 25, at Appalachian State (11/19)
Career34, Stetson (2/13/21)

MISC STATS (SEASON/CAREER)

10+ Points	1/11
20+ Points	
KSU Leading Scorer	0/2
10+ Rebounds	0/0
KSU Leading Rebounder	0/1
2+ Blocks	0/0
3+ Assists	3/13
3+ Steals	0/3
3+ Three-Pointers	0/4
Double-Doubles	0/0

#13 · KASEN JENNINGS


6-3 • 202 • Jr. • Guard • Atlanta, Ga.

CAREER STATISTICS

JENNIN	GS, Ka	asen																		
				Field G	oals	3-Poir	nt	F-Thr	ows		Rebo	unds	5						Sco	ring
SEASON	TEAM	GP-GS	MIN/AVG	FG-FGA	FG%	3FG-3FGA	3FG%	FT-FTA	FT%	OFF	DEF	тот	AVG	PF-FO	Α	то	BLK	STL	PTS	AVG
2020-21	KennSt	21-10	412/19.6	40-103	.388	13-48	.271	12-21	.571	10	40	50	2.4	32-1	31	24	1	18	105	5.0
2021-22	KennSt	31-1	565/18.2	67-152	.441	33-87	.379	29-39	.744	7	30	37	1.2	59-1	57	33	1	25	196	6.3
2022-23	KennSt	9-0	183/20.3	14-36	.389	9-24	.375	10-13	.769	2	7	9	1.0	16-0	15	4	1	7	47	5.2
тот	AL	61-11	1160/19.0	121-291	-291 .416 55-		.346	51-73	.699	19	77	96	1.6	107-2	103	61	3	50	348	5.7

			G	AM	E B	Y GA	ΜĒ	STA	TIS	Ш	cs									
-				Tota	al	3-Point	ers	Free t	hrows		Rebo	unds	5							
Opponent	Date	GS	MIN	FG-FGA	PCT	3FG-3FGA	PCT	FT-FTA	PCT	OFF	DEF	тот	AVG	PF	Α	то	BLK	STL	PTS	AVG
LaGrange	11/07/2022		17:08	1-5	.200	0-3	.000	3-4	.750	1	0	1	1.0	1	1	0	0	2	5	5.0
at Florida	11/11/2022		19:57	2-4	.500	1-1	1.000	2-2	1.000	0	1	1	1.0	2	3	1	0	1	7	6.0
Brewton-Parker	11/14/2022		18:02	1-3	.333	1-3	.333	0-0	.000	0	0	0	0.7	1	1	0	0	1	3	5.0
vs Southeastern La.	11/18/2022		13:53	2-4	.500	2-3	.667	0-0	.000	0	0	0	0.5	1	0	0	0	0	6	5.3
at App State	11/19/2022		20:46	1-4	.250	1-4	.250	0-0	.000	1	0	1	0.6	2	0	1	0	0	3	4.8
vs Campbell	11/20/2022		25:16	1-2	.500	1-2	.500	3-5	.600	0	3	3	1.0	3	4	1	0	0	6	5.0
at VCU	11/26/2022		22:58	4-9	.444	2-5	.400	2-2	1.000	0	1	1	1.0	3	2	1	0	1	12	6.0
at Mercer	12/02/2022		14:18	0-2	.000	0-1	.000	0-0	.000	0	0	0	0.9	2	1	0	0	0	0	5.3
at Charleston So.	12/05/2022		30:17	2-3	.667	1-2	.500	0-0	.000	0	2	2	1.0	1	3	0	1	2	5	5.2
Totals		0	182:35	14-36	.389	9-24	.375	10-13	.769	2	7	9	1.0	16	15	4	1	7	47	5.2

- ♦ Reached double-figures for the first time this season with 12 off the bench at VCU (11/26).
- ♦ Posted season-high seven points at Florida (11/11).



#15 • YVES NKOMBA

6-11 • 220 • Jr. • Center • Leeds, England

CAREER STATISTICS

NKOMBA, Yves Field Goals 3-Point F-Throws Rebounds Scoring SEASON TEAM GP-GS MIN/AVG FG-FGA FG% 3FG-3FGA 3FG% FT-FTA FT% OFF DEF TOT AVG PF-FO A TO BLK STL PTS AVG 2022-23 KennSt 3-0 15/5.0 2-4 .500 .000 2-3 .667 1 4 5 1.7 1-0 0 2 3 TOTAL 15/5.0 .500 .000 2-3 .667 4 5 1.7 1-0 0 2 3

				GAN	:	BY GA	M	ST/	MS	Щ	CS								
				Tota	al	3-Pointe	ers	Free th	rows	F	Rebo	unds	6						
Opponent	Date	GS	MIN	FG-FGA	PCT	3FG-3FGA	PCT	FT-FTA	PCT	OFF	DEF	тот	AVG	PF .	ΑТ	O BLI	STL	PTS	AVG
LaGrange	11/07/2022		06:37	0-0	.000	0-0	.000	2-2	1.000	0	3	3	3.0	1	0	1 1	. 0	2	2.0
Brewton-Parker	11/14/2022		08:31	2-4	.500	0-0	.000	0-1	.000	1	1	2	2.5	0	0	1 2	1	4	3.0
at App State	11/19/2022		00:01	0-0	.000	0-0	.000	0-0	.000	0	0	0	1.7	0	0	0 0	0	0	2.0
Totals		0	15:09	2-4	.500	0-0	.000	2-3	.667	1	4	5	1.7	1	0	2 3	1	6	2.0

SEASON & CAREER HIGHS


POINTS
Season 4, Brewton-Parker (11/14)
Career 4, Brewton-Parker (11/14/22)
FIELD GOALS
Season 2, Brewton-Parker (11/14)
Career
FREE THROWS
Season
Career2, LaGrange (11/7/22)
THREE-POINTERS
Season
Career
REBOUNDS
Season3, LaGrange (11/7/22)
Career
ASSISTS
Season
Career
STEALS
Season
Career
BLOCKS
Season
Career
MINUTES
Season
Career

MISC STATS (SEASON/CAREER)

mine him (henden) culter	`/
10+ Points	. 0/0
20+ Points	. 0/0
KSU Leading Scorer	. 0/0
10+ Rebounds	. 0/0
KSU Leading Rebounder	. 0/0
2+ Blocks	
3+ Assists	. 0/0
3+ Steals	. 0/0
3+ Three-Pointers	. 0/0
Double-Doubles	. 0/0

- ♦ Scored first career points as an Owl with four and added a pair of blocks in the home win over Brewton-Parker (11/11).
- ♦ Transfer from Three Rivers College.





#21 • ARMANI HARRIS

6-6 • 204 • Sr. • Forward • Brooklyn, N.Y.

CAREER STATISTICS

HARRIS	, Arm	ani																		
				Field C	oals	3-Poi	nt	F-Thr	ows		Rebo	ounds	6						Scor	ring
SEASON	TEAM	GP-GS	MIN/AVG	FG-FGA	FG%	3FG-3FGA	3FG%	FT-FTA	FT%	OFF	DEF	TOT	AVG	PF-FO	Α	то	BLK	STL	PTS	AVG
2019-20	KennSt	8-3	192/24.1	19-42	.452	0-1	.000	19-35	.543	30	30	60	7.5	21-1	12	11	3	6	57	7.1
2020-21	KennSt	23-2	297/12.9	25-47	.532	2-6	.333	16-27	.593	25	36	61	2.7	44-1	6	17	7	3	68	3.0
2021-22	KennSt	12-1	72/6.0	8-13	.615	0-1	.000	0-1	.000	12	7	19	1.6	8-0	4	1	1	2	16	1.3
2022-23	KennSt	1-0	6/5.6	1-1	1.000	1-1	1.000	0-1	.000	0	0	0	0.0	0-0	0	0	0	1	3	3.0
тот	AL	44-6	567/12.9	53-103	.515	3-9	.333	35-64	.547	67	73	140	3.2	73-2	22	29	11	12	144	3.3


				GAI	AE I	BY GA	ME	STA	TIS	TICS							
				Tot	al	3-Point	ers	Free th	rows	Reb	ounds						
Opponent	Date	GS	MIN	FG-FGA	PCT	3FG-3FGA	PCT	FT-FTA	PCT	OFF DEF	TOT AVG	PF	A TO	BLK	STL	PTS	٩VG
Brewton-Parker	11/14/2022		05:35	1-1	1.000	1-1	1.000	0-1	.000	0 0	0.0	0	0 0	0	1	3	3.0
Totals		0	05:35	1-1	1.000	1-1	1.000	0-1	.000	0 0	0 0.0	0	0 0	0	1	3	3.0

SEASON & CAREER HIGHS

POINTS
Season
Career 10, twice
FIELD GOALS
Season 1, Brewton-Parker (11/14)
Career
Career
Season
Career
THREE-POINTERS
Season
Career
REBOUNDS
Season
Career10, Carver (11/15/21)
ASSISTS
Season
Career
STEALS
Season
Career
BLOCKS
Season
Career
MINUTES
Season 6, Brewton-Parker (11/14)
Career25, at North Florida (1/22/21)
MISC STATS (SEASON/CAREER)
10+ Points
20+ Points
10+ Rebounds 0/1
KSU Leading Rebounder0/1
2+ Blocks
3+ Assists
J . 1 1001010 0/ 0

 3+ Three-Pointers
 0/0

 Double-Doubles
 0/1



SEASON & CAREER HIGHS

<u>POINTS</u>
Season
Career31, at Liberty (1/08/21)
FIELD GOALS
Season
Career11, at Liberty (1/08/21)
FREE THROWS
Season4, at Appalachian State (11/19)
Career
THREE-POINTERS
Season2, vs SE Louisiana (11/18)
Career
REBOUNDS
Season 6, at Mercer (12/2)
Career
ASSISTS
Season
Career
STEALS
Season4, LaGrange (11/7)
Career 4, twice
BLOCKS
Season
Career
MINUTES
Season 35, at Appalachian State (11/19)
Career

MISC STATS (SEASON/CAREER)

10+ Points	0/36
20+ Points	0/11
KSU Leading Scorer	0/20
10+ Rebounds	0/3
KSU Leading Rebounder	1/8
2+ Blocks	0/0
3+ Assists	2/15
3+ Steals	0/2
3+ Three-Pointers	0/17
Double-Doubles	0/3

#22 • SPENCER RODGERS


6-4 • 188 • Sr. • Guard • Buford Ga.

CAREER STATISTICS

.5, 5pei	ncer																			
			Field G	oals	3-Poi	nt	F-Thre	ows		Rebo	unds							Sco	ring	
TEAM	GP-GS	MIN/AVG	FG-FGA	FG%	3FG-3FGA	3FG%	FT-FTA	FT%	OFF	DEF	TOT	AVG	PF-FO	Α	то	BLK	STL	PTS	AVG	
TROY	22-3	255/11.6	24-68	.353	19-55	.345	1-3	.333	0	13	13	0.6	23-0	11	15	0	8	68	3.1	
KennSt	24-24	778/32.4	137-317	.432	62-159	.390	55-72	.764	3	84	87	3.6	59-0	48	56	4	26	391	16.3	
KennSt	31-29	907/29.3	114-302	.377	59-170	.347	37-51	.725	7	120	127	4.1	53-1	75	56	7	35	324	10.5	
KennSt	9-9	255/28.4	17-63	.270	9-37	.243	6-11	.545	1	30	31	3.4	16-0	18	13	0	9	49	5.4	
R KennSt	64-62	1941/30.3	268-682	.393	130-366	.355	98-134	.731	11	234	245	3.8	128-1	141	125	11	70	764	11.9	
AL	86-65	2196/25.5	292-750	.389	149-421	.354	99-137	.723	11	247	258	3.0	151-1	152	140	11	78	832	9.7	
	TEAM TROY KennSt KennSt KennSt	TEAM GP-GS TROY 22-3 KennSt 24-24 KennSt 31-29 KennSt 9-9 R KennSt 64-62	TEAM GP-GS MIN/AVG TROY 22-3 255/11.6 KennSt 24-24 778/32.4 KennSt 31-29 907/29.3 KennSt 9-9 255/28.4 R KennSt 64-62 1941/30.3	TEAM GP-GS MIN/AVG FG-FGA TROY 22-3 255/11.6 24-68 KennSt 24-24 778/32.4 137-317 KennSt 31-29 907/29.3 114-302 KennSt 9-9 255/28.4 17-63 R KennSt 64-62 1941/30.3 268-682	TEAM GP-GS MIN/AVG FG-FGA FG% TROY 22-3 255/11.6 24-68 .353 KennSt 24-24 778/32.4 137-317 .432 KennSt 31-29 907/29.3 114-302 .377 KennSt 9-9 255/28.4 17-63 .270 R KennSt 64-62 1941/30.3 268-682 .393	Field Go⇒ls 3-Poin TEAM GP-GS MIN/AVG FG-FGA FG% 3FG-3FGA TROY 22-3 255/11.6 24-68 3.53 19-55 KennSt 24-24 778/32.4 137-317 .432 62-159 KennSt 31-29 907/29.3 114-302 .377 59-170 KennSt 9-9 255/28.4 17-63 .270 9-37 R KennSt 64-62 1941/30.3 268-682 .393 130-366	Field Goals 3-Point TEAM GP-GS MIN/AVG FG-FGA FG% 3FG-3FGA 3FG% TROY 22-3 255/11.6 24-68 .353 19-55 .345 KennSt 24-24 778/32.4 137-317 .432 62-159 .390 KennSt 31-29 907/29.3 114-302 .377 59-170 .347 KennSt 9-9 255/28.4 17-63 .270 9-37 .243 R KennSt 64-62 1941/30.3 268-682 .393 130-366 .355	TEAM GP-GS MIN/AVG FG-FGA FG% 3F-G-3FGA 3F-M TROY 22-3 255/11.6 24-68 .353 19-55 .345 1-3 KennSt 24-24 778/32.4 137-317 .432 62-159 .390 55-72 KennSt 31-29 907/29.3 114-302 .377 59-170 .347 37-51 KennSt 9-9 255/28.4 17-63 .270 9-37 .243 6-11 R KennSt 64-62 1941/30.3 268-682 .393 130-366 .355 98-134	Field Goals 3-Point F-Throws TEAM GP-GS MIN/AVG FG-FGA FGG 3FG-3FGA 3FG FT-TA FT% TROY 22-3 255/11.6 24-68 .353 19-55 .345 1-3 .338 KennSt 24-24 778/32.4 137-317 .432 62-159 .390 55-72 .764 KennSt 31-29 907/29.3 114-302 .377 59-170 .347 37-51 .725 KennSt 9-9 255/28.4 17-63 .270 9-37 .243 6-11 .545 R KennSt 64-62 1941/30.3 268-682 .393 130-366 .355 98-134 .731	Field Goals 3-Point F-Throws TEAM GP-GS MIN/AVG FG-FGA FG% 3FG-3FGA 3FG% FT-FTA FT% OFF TROY 22-3 255/11.6 24-68 353 19-55 .345 1-3 .333 09 55-72 .764 3 KennSt 24-24 778/32.4 137-317 .432 62-159 .390 55-72 .764 3 KennSt 31-29 907/29.3 114-302 .377 59-170 .347 37-51 .725 7 KennSt 9-9 255/28.4 17-63 .270 9-37 .243 6-11 .545 1 R KennSt 64-62 1941/30.3 268-682 .393 130-366 .355 98-134 .731 11	Field Goals 3-Point F-Throws Rebo TEAM GP-GS MIN/AVG FG-FGA FG% 3FG-3FGA 3FG% FT-FTA FT% OFF DEF TROY 22-3 255/11.6 24-68 .353 19-55 .345 1-3 .333 0 13 KennSt 24-24 778/32.4 137-317 .432 62-159 .390 55-72 .764 3 84 KennSt 31-29 907/29.3 114-302 .377 59-170 .347 37-51 .725 7 120 KennSt 9-9 255/28.4 17-63 .270 9-37 .243 6-11 .545 1 30 R KennSt 64-62 1941/30.3 268-682 .393 130-366 .355 98-134 .731 11 234	Field Go-1s 3-Point FF.TD TROY GP-6s MIN/AVG FG-FGA FG-3FGA FG-1s-TD FT-TD FT-TD FT-TD FT-FT FT F	Field Goals 3-Point F-Throws Rebounds TEAM GP-GS MIN/AVG FG-FGA FGG 3FG-3FGA 3FG FT-TR FTY OFF DEF TOT AVG TROY 22-3 255/11.6 24-68 .353 19-55 .345 1-3 .333 0 13 13 0.6 KennSt 24-24 778/32.4 137-317 .432 62-159 .390 55-72 .764 3 84 8 3.6 3.6 KennSt 31-29 907/29.3 114-302 .377 59-170 .347 37-51 .725 7 12 4.1 KennSt 9-9 255/28.4 17-63 .270 9-37 .243 6-11 .545 1 30 31 3.4 R KennSt 64-62 1941/30.3 268-682 .393 130-366 .355 98-134 .731 11 234 245 3.8	Field John 3-Point F-Trum Rebull F-Trum Rebull TROY 22-3 255/11.6 24-6 255/11.6 24-68 .353 19-55 .345 1-3 .333 0 13 13 0.6 23-0 KennSt 24-24 778/32.4 137-317 .432 62-159 .390 55-72 .764 3 84 87 3.6 59-0 KennSt 31-29 907/29.3 114-302 .377 59-170 .347 37-51 .725 7 120 127 4.1 53-1 KennSt 9-9 255/28.4 17-63 .270 9-37 .243 6-11 .545 1 30 31 3.4 16-0 R KennSt 64-62 1941/30.3 268-682 .393 130-366 .355 98-134 .731 11 234 245 3.8 128-1	Field Gols S-Point F-Throws Rebounds TF-Throws TF-Thro	TEAM GP-GS MIN/AVG FG-FGA FG% 3FG-3FGA FF-FTA FT% OFF DEF TOT AVG PF-FO A TO TROY 22-3 255/11.6 24-68 .353 19-55 .345 1-3 .333 0 13 13 0.6 23-0 11 15 KennSt 24-24 778/32.4 137-317 .432 62-159 .390 55-72 .764 3 84 87 3.6 59-0 48 56 KennSt 31-29 907/29.3 114-302 .377 59-170 .347 37-51 .725 7 120 127 4.1 53-1 75 56 KennSt 9-9 255/28.4 17-63 .270 9-37 .243 6-11 .545 1 30 31 3.4 16-0 18 13 R KennSt 64-62 1941/30.3 268-682 .393 130-366 .355 98-134 .73	Field Go⊸s 3-Point F.Throws Rebounds Sebunds Sebunds	Field Go-Is 3-Point Firm Jordan Februars Februars <th col<="" td=""><td> Field Goals S-Point F-Throws Rebounds Red Red </td></th>	<td> Field Goals S-Point F-Throws Rebounds Red Red </td>	Field Goals S-Point F-Throws Rebounds Red Red

			G	AM	E B	Y GAL	MΞ	STA	<u> 1118</u>	Ш	CS									
				Tota	al	3-Pointe	ers	Free tl	nrows		Rebo	unds	5							
Opponent	Date	GS	MIN	FG-FGA	PCT	3FG-3FGA	PCT	FT-FTA	PCT	OFF	DEF	TOT	AVG	PF	Α	то	BLK	STL	PTS	AVG
LaGrange	11/07/2022	*	29:05	3-8	.375	1-6	.167	0-1	.000	1	3	4	4.0	0	1	0	0	4	7	7.0
at Florida	11/11/2022	*	27:41	1-11	.091	0-4	.000	0-0	.000	0	1	1	2.5	3	0	0	0	0	2	4.5
Brewton-Parker	11/14/2022	*	20:51	1-5	.200	1-4	.250	1-2	.500	0	5	5	3.3	1	2	2	0	1	4	4.3
vs Southeastern La.	11/18/2022	*	33:00	2-5	.400	2-5	.400	0-0	.000	0	3	3	3.3	1	5	3	0	0	6	4.8
at App State	11/19/2022	*	35:07	2-8	.250	2-5	.400	2-2	1.000	0	4	4	3.4	2	5	1	0	1	8	5.4
vs Campbell	11/20/2022	*	24:24	3-5	.600	1-3	.333	0-0	.000	0	3	3	3.3	2	2	2	0	1	7	5.7
at VCU	11/26/2022	*	21:38	0-2	.000	0-1	.000	0-0	.000	0	4	4	3.4	3	1	4	0	0	0	4.9
at Mercer	12/02/2022	*	31:03	3-9	.333	1-2	.500	1-3	.333	0	6	6	3.8	2	0	0	0	1	8	5.3
at Charleston So.	12/05/2022	*	32:36	2-10	.200	1-7	.143	2-3	.667	0	1	1	3.4	2	2	1	0	1	7	5.4
Totals		9	255:25	17-63	.270	9-37	.243	6-11	.545	1	30	31	3.4	16	18	13	0	9	49	5.4

- ♦ Scored a season-high eight points, including several big baskets down the stretch in KSU's win at Mercer (12/2).
- ♦ Played his first year at Troy and his sophomore season at Southwest Mississippi CC.



#23 • AHMAD JOHNSON

6-4 • 195 • Jr. • Guard • Punta Gorda, Fla.

CAREER STATISTICS

JOHNSC	N, Ah	mad																		
				Field G	ioals	3-Poir	nt	F-Thr	ows	1	Rebo	und	5						Sco	ring
SEASON	TEAM	GP-GS	MIN/AVG	FG-FGA	FG%	3FG-3FGA	3FG%	FT-FTA	FT%	OFF	DEF	тот	AVG	PF-FO	Α	то	BLK	STL	PTS	AVG
2022-23	KennSt	2-0	23/11.6	2-5	.400	1-2	.500	6-7	.857	1	3	4	2.0	3-0	1	1	0	1	11	5.5
тот	AL	2-0	23/11.6	2-5	.400	1-2	.500	6-7	.857	1	3	4	2.0	3-0	1	1	0	1	11	5.5

				GAN	\E	BY GA	ME	STA	TIS	TIC	S								
				Tot	al	3-Point	ers	Free ti	nrows	F	Rebo	unds	5						
Opponent	Date	GS	MIN	FG-FGA	PCT	3FG-3FGA	PCT	FT-FTA	PCT	OFF	DEF	тот	AVG	PF	A TO	BLK	STL	PTS	AVG
LaGrange	11/07/2022		09:24	1-1	1.000	0-0	.000	4-5	.800	1	1	2	2.0	2	0 1	. 0	0	6	6.0
Brewton-Parker	11/14/2022		13:42	1-4	.250	1-2	.500	2-2	1.000	0	2	2	2.0	1	1 (0	1	5	5.5
Totals		0	23:06	2-5	.400	1-2	.500	6-7	.857	1	3	4	2.0	3	1 1	. 0	1	11	5.5

SEASON & CAREER HIGHS

POINTS
Season
Career6, LaGrange (11/7/22)
FIELD GOALS
Season
Career
FREE THROWS
Season4, LaGrange (11/7)
Career4, LaGrange (11/7/22)
THREE-POINTERS
Season
Career
REBOUNDS
Season
Season
Career
Career
Career
Career 2, twice ASSISTS Season 1, Brewton-Parker (11/14) Career 1, Brewton-Parker (11/14/22)
Career
Career 2, twice ASSISTS Season 1, Brewton-Parker (11/14) Career 1, Brewton-Parker (11/14/22) STEALS Season 1, Brewton-Parker (11/14)
Career 2, twice ASSISTS Season 1, Brewton-Parker (11/14) Career 1, Brewton-Parker (11/14/22) STEALS Season 1, Brewton-Parker (11/14) Career 1, Brewton-Parker (11/14/22)
Career 2, twice ASSISTS Season 1, Brewton-Parker (11/14) Career 1, Brewton-Parker (11/14/22) STEALS Season 1, Brewton-Parker (11/14) Career 1, Brewton-Parker (11/14/22) BLOCKS
Career 2, twice ASSISTS Season 1, Brewton-Parker (11/14) Career 1, Brewton-Parker (11/14/22) STEALS Season 1, Brewton-Parker (11/14) Career 1, Brewton-Parker (11/14/22) BLOCKS Season
Career 2, twice ASSISTS Season 1, Brewton-Parker (11/14) Career 1, Brewton-Parker (11/14/22) STEALS Season 1, Brewton-Parker (11/14) Career 1, Brewton-Parker (11/14/22) BLOCKS Season Career

MISC STATS (SEASON/CAREER)


10+ Points
20+ Points
KSU Leading Scorer 0/0
10+ Rebounds 0/0
KSU Leading Rebounder0/0
2+ Blocks
3+ Assists
3+ Steals
3+ Three-Pointers
Double-Doubles

- ♦ Scored six points off the bench in his first action as an Owl against LaGrange (11/7).
- ♦ Transfer from Colby CC.

36-7 380/10.6 37-108 .343

GAME NOTES - KSU AT SAN DIEGO STATE • DECEMBER 12 • SAN DIEGO, CALIF.

TOTAL



#24 • QUINCY ADEMOKOYA

6-6 • 185 • Jr. • Guard • Bloomington, Ill.

ADEMOKOYA, Quincy Field Goals Rebounds 3-Point F-Throws Scoring SEASON TEAM GP-GS MIN/AVG FG-FGA FG% 3FG-3FGA 3FG% FT-FTA FT% OFF DEF TOT AVG PF-FO A TO BLK STL PTS AVG 2020-21 Temple 14-0 101/7.2 8-25 .320 6-22 273 1-1 1.000 9 0.6 4-0 4 5 0 2021-22 Temple 13-6 147/11.3 9-42 .214 7-36 .194 1 14 15 1.2 16-1 2 8 0 3 27 2.1 379 58 64 2022-23 KennSt 9-1 133/14 7 20-41 488 11-29 7-10 700 3 12 15 17 12-0 9 12 3 12 15 1.7 TOTAL FOR KennSt 9-1 133/14.7 20-41 .488 11-29 .379 7-10 .700 12-0 9 12 2 4 58 6.4

.276 10-16

.625

7 32 39 1.1 32-1 15 25

2

9 108 3.0

24-87

		_		Tota	al	3-Point	ers	Free th	irows	F	Rebo	unds								
Opponent	Date	GS	MIN	FG-FGA	PCT	3FG-3FGA	PCT	FT-FTA	PCT	OFF	DEF	тот	AVG	PF	Α	то	BLK	STL	PTS	AVG
LaGrange	11/07/2022		21:47	3-5	.600	1-2	.500	1-2	.500	0	1	1	1.0	3	1	3	0	0	8	8.0
at Florida	11/11/2022		17:20	2-4	.500	1-2	.500	0-0	.000	0	0	0	0.5	0	0	1	0	0	5	6.5
Brewton-Parker	11/14/2022		20:31	6-12	.500	3-8	.375	0-0	.000	0	1	1	0.7	2	5	2	2	3	15	9.3
vs Southeastern La.	11/18/2022		08:22	2-5	.400	1-4	.250	1-1	1.000	0	2	2	1.0	1	0	0	0	0	6	8.5
at App State	11/19/2022		09:57	2-3	.667	1-2	.500	0-0	.000	0	3	3	1.4	1	1	1	0	0	5	7.8
vs Campbell	11/20/2022		15:45	0-2	.000	0-2	.000	0-0	.000	1	0	1	1.3	3	1	3	0	1	0	6.5
at VCU	11/26/2022		05:59	0-1	.000	0-1	.000	0-1	.000	0	0	0	1.1	0	0	0	0	0	0	5.6
at Mercer	12/02/2022	*	20:60	2-4	.500	1-3	.333	5-6	.833	1	4	5	1.6	1	1	0	0	0	10	6.1
at Charleston So.	12/05/2022		12:03	3-5	.600	3-5	.600	0-0	.000	1	1	2	1.7	1	0	2	0	0	9	6.4
Totals		1	132:44	20-41	.488	11-29	.379	7-10	.700	3	12	15	1.7	12	9	12	2	4	58	6.4

SEASON & CAREER HIGHS


POINTS
Season 15, Brewton-Parker (11/14)
Career
FIELD GOALS
Season 6, Brewton-Parker (11/14)
Career 6, Brewton-Parker (11/14/22)
FREE THROWS
Season 5, at Mercer (12/2)
Career 5, at Mercer (12/2/22)
THREE-POINTERS
Season
Career4, at Tulane (2/12/22)
REBOUNDS
Season 5, at Mercer (12/2)
Career 5, at Mercer (12/2/22)
ASSISTS
Season 5, Brewton-Parker (11/14)
Career 5, Brewton-Parker (11/14/22)
STEALS
Season 3, Brewton-Parker (11/14)
Career 3, Brewton-Parker (11/14/22)
BLOCKS
Season
Career
MINUTES
Season22, LaGrange (11/7)
Career35, at Tulane (2/12/22)

MISC STATS (SEASON/CAREER)

10+ Points
20+ Points
KSU Leading Scorer 0/0
10+ Rebounds
KSU Leading Rebounder0/0
2+ Blocks
3+ Assists
3+ Steals
3+ Three-Pointers
Double-Doubles

- ◆ Came off the bench with three straight treys to help the Owls open up a double-digit lead in the first half in the win at Charleston Southern (12/5).
- ♦ In his first career start for Kennesaw State, scored 10 points and set new career highs with five made free throws and five rebounds in the 66-63 win at Mercer (12/2).
- ♦ Tied his career-high with 15 points against Brewton-Parker (11/11).
- ♦ Scored eight points off the bench in his first action as an Owl against LaGrange (11/7).
- ♦ Transfer from Temple.
- ♦ Played for Norcross High School in Georgia.





#30 • MATT BROWN

6-5 • 185 • So. • Guard • Stockbridge, Ga.

CAREER STATISTICS

BROWN, Matt Field Goals 3-Point F-Throws Rebounds Scoring SEASON TEAM GP-GS MIN/AVG FG-FGA FG% 3FG-3FGA 3FG% FT-FTA FT% OFF DEF TOT AVG PF-FO A TO BLK STL PTS AVG 2022-23 KennSt 2-0 5/2.5 0-1 .000 0-1 .000 0-0 .000 0 4 4 2.0 0-0 0 1 0 0 0 0 0 0 1 0 0 0 0 0 0 4 4 2.0 0-0 0 1 0 0 0 0 0 4 4 2.0 0-0 0 1 0 0 0 0 0 4 4 2.0 0-0 0

GAME BY GAME STATISTICS																				
Total 3-Pointers Free throws Rebounds																				
Opponent	Date	GS	MIN	FG-FGA	PCT	3FG-3FGA	PCT	FT-FTA	PCT	OFF	DEF	тот	AVG	PF	Α.	го в	3LK	STL	PTS	AVG
LaGrange	11/07/2022		02:27	0-0	.000	0-0	.000	0-0	.000	0	1	1	1.0	0	0	1	0	0	0	0.0
Brewton-Parker	11/14/2022		02:34	0-1	.000	0-1	.000	0-0	.000	0	3	3	2.0	0	0	0	0	0	0	0.0
Totals		0	05:01	0-1	.000	0-1	.000	0-0	.000	0	4	4	2.0	0	0	1	0	0	0	0.0

SEASON & CAREER HIGHS

POINTS
Season
Career
FIELD GOALS
Season
Career
FREE THROWS
Season
Career
THREE-POINTERS
Season
Career
REBOUNDS
Season 3, Brewton-Parker (11/14)
C 2 D 4 D 1 (11/14/22)
Career
1 00.000
ASSISTS
ASSISTS Season Career
ASSISTS Season
ASSISTS Season Career STEALS
ASSISTS Season Career STEALS Season Career
ASSISTS Season Career STEALS Season
ASSISTS Season Career STEALS Season Career BLOCKS
ASSISTS Season Career STEALS Season Career BLOCKS Season
ASSISTS Season Career STEALS Season Career BLOCKS Season Career

MISC STATS (SEASON/CAREER)

10+ Points
20+ Points
KSU Leading Scorer 0/0
10+ Rebounds 0/0
KSU Leading Rebounder0/0
2+ Blocks 0/0
3+ Assists
3+ Steals
3+ Three-Pointers0/0
Double-Doubles

PLAYER NOTES

◆ Collected three rebounds off the bench against Brewton-Parker (11/11).

2-0

5/2.5

1-2 .500

TOTAL



#31 • CHARLES STONE

6-2 • 170 • Fr. • Guard • Columbus, Ga.

STONE, Charle Field Goals SEASON TEAM GP-GS MIN/AVG FG-FGA FG% 3FG-3FGA 3FG% FT-FTA FT% OFF DEF TOT AVG PF-FO A TO BLK STL PTS AVG 2022-23 KennSt 2-0 5/2.5 1-2 .500 0-1 .000 0-0 .000 0 1 1 0.5 1-0 0 0 0 0 2 1.0

.000

0-0 -000

0 1 1 0.5 1-0 0 0 0 0 2 1.0

GAME BY GAME STATISTICS 3-Pointers Free throws Rebounds Total Opponent Date GS MIN FG-FGA PCT 3FG-3FGA PCT FT-FTA PCT OFF DEF TOT AVG PF A TO BLK STL PTS AVG 11/07/2022 02:27 0-0 .000 0-0 .000 0-0 .000 0 0 0 0.0 1 0 0 0 .000 0-0 .000 0 1 1 0.5 0 0 0 0 0 2 1.0 Brewton-Parker 02:34 1-2 .000 0-0 .000 0 1 1 0.5 1 0 0 0 0 2 1.0 **Totals** 0 05:01 1-2 .500 0-1

SEASON & CAREER HIGHS

POINTS
Season
Career
FIELD GOALS
Season
Career
FREE THROWS
Season
Career
THREE-POINTERS
Season
Career
REBOUNDS
Season
Career 1, Brewton-Parker (11/14/22)
ASSISTS
Season
Career
STEALS
Season
Career
BLOCKS
Season
Career
MINUTES
Season
Career

MISC STATS (SEASON/CAREER)

10+ Points 0/0
20+ Points
KSU Leading Scorer 0/0
10+ Rebounds
KSU Leading Rebounder
2+ Blocks 0/0
3+ Assists
3+ Steals
3+ Three-Pointers
Double-Doubles

PLAYER NOTES

◆ Scored his first career points with three against Brewton-Parker (11/11) off a field goal and a free throw.





#33 • ERIC HOLLAND

5-8 • 145 • Fr. • Guard • Rome, Ga.

CAREER STATISTICS

GAME BY GAME STATISTICS Total 3-Pointers Free throws Rebounds Opponent Date GS MIN FG-FGA PCT 3FG-3FGA PCT FT-FTA PCT OFF DEF TOT AVG PF A TO BLK STL PTS AVG 11/07/2022 02:27 0-1 .000 .000 0-0 .000 0 1 1 1.0 1 0 0 0 0 LaGrange .000 0-0 .000 0 0 0 0.5 0 1 0 0 0 0.0 Brewton-Parker 11/14/2022 02:34 0-0 .000 0-0 .000 0-0 .000 0 1 1 0.5 1 1 0 0 0 0 0.0 0 05:01 0-1 .000 0-0 Totals

SEASON & CAREER HIGHS

POINTS
Season
Career
FIELD GOALS
Season
Career
FREE THROWS
Season
Career
THREE-POINTERS
Season
Career
REBOUNDS
Season
Career
ASSISTS
Season
Career
STEALS
Season
Career
BLOCKS
Season
Career
MINUTES
Season 3, Brewton-Parker (11/14)
Career

MISC STATS (SEASON/CAREER)

10+ Points
20+ Points
KSU Leading Scorer 0/0
10+ Rebounds 0/0
KSU Leading Rebounder0/0
2+ Blocks
3+ Assists
3+ Steals
3+ Three-Pointers
Double-Doubles





2022-23 Kennesaw St. Men's Basketball **Combined Team Statistics** All games

Page 1/1 as of Dec 08, 2022

Game Records

Record	Overall	Home	Away	Neutral
ALL GAMES	6-3	2-0	3-2	1-1
CONFERENCE	0-0	0-0	0-0	0-0
NON-CONFERENCE	6-3	2-0	3-2	1-1

Score by Periods

Team	1st	2nd	ОТ	тот
Kennesaw St.	351	328	0	679
Opponents	277	315	0	592

Team Box Score

		Total			ıl	3-Poir	nt	F-Thre	ow		Reb	ounds	5									
No.	Player	GP-GS	MIN	AVG	FG-FGA	FG%	3FG-3FGA	3FG%	FT-FTA	FT%	OFF				PF	DQ	Α	то	BLK	STL	PTS	AVG
3	YOUNGBLOOD, Chris	9-9	255:38	28.4	49-99	.495	22-50	.440	17-20	.850	12	25	37	4.1	23	2	12	10	4	11	137	15.2
1	BURDEN, Terrell	9-9	255:22	28.4	36-72	.500	7-12	.583	26-39	.667	3	22	25	2.8	18	0	37	28	3	16	105	11.7
0	ROBINSON, Demond	9-7	185:11	20.6	34-69	.493	0-8	.000	13-26	.500	19	27	46	5.1	20	1	5	6	9	9	81	9.0
5	STROUD, Brandon	9-8	211:31	23.5	27-54	.500	10-20	.500	13-27	.481	19	44	63	7.0	24	1	12	14	1	12	77	8.6
24	ADEMOKOYA, Quincy	9-1	132:44	14.7	20-41	.488	11-29	.379	7-10	.700	3	12	15	1.7	12	0	9	12	2	4	58	6.4
23	JOHNSON, Ahmad	2-0	23:06	11.6	2-5	.400	1-2	.500	6-7	.857	1	3	4	2.0	3	0	1	1	0	1	11	5.5
22	RODGERS, Spencer	9-9	255:25	28.4	17-63	.270	9-37	.243	6-11	.545	1	30	31	3.4	16	0	18	13	0	9	49	5.4
2	COTTLE, Simeon	9-0	102:45	11.4	17-29	.586	8-14	.571	7-10	.700	0	5	5	0.6	9	0	14	7	0	7	49	5.4
13	JENNINGS, Kasen	9-0	182:35	20.3	14-36	.389	9-24	.375	10-13	.769	2	7	9	1.0	16	0	15	4	1	7	47	5.2
10	PETERSON, Alex	9-2	116:28	12.9	14-31	.452	0-0	.000	3-8	.375	5	11	16	1.8	11	0	6	10	6	5	31	3.4
21	HARRIS, Armani	1-0	05:35	5.6	1-1	1.000	1-1	1.000	0-1	.000	0	0	0	0.0	0	0	0	0	0	1	3	3.0
4	LARUE, Cole	8-0	43:27	5.4	8-13	.615	4-4	1.000	3-6	.500	6	6	12	1.5	10	0	1	4	0	0	23	2.9
15	NKOMBA, Yves	3-0	15:09	5.0	2-4	.500	0-0	.000	2-3	.667	1	4	5	1.7	1	0	0	2	3	1	6	2.0
31	STONE, Charle	2-0	05:01	2.5	1-2	.500	0-1	.000	0-0	.000	0	1	1	0.5	1	0	0	0	0	0	2	1.0
30	BROWN, Matt	2-0	05:01	2.5	0-1	.000	0-1	.000	0-0	.000	0	4	4	2.0	0	0	0	1	0	0	0	0.0
33	HOLLAND, Eric	2-0	05:01	2.5	0-1	.000	0-0	.000	0-0	.000	0	1	1	0.5	1	0	1	0	0	0	0	0.0
Tea	im										25	14	39					4				
Tot	al	9	1800		242-521	.464	82-203	.404	113-181	.624	97	216	313	34.8	165	4	131	116	29	83	679	75.4
Op	ponents	9	1800		205-475	.432	49-152	.322	133-191	.696	83	221	304	33.8	176	4	89	152	38	60	592	65.8

Team Statistics

	KENNST	OPF
Scoring	679	592
Points per game	75.4	65.8
Scoring margin	+9.7	-
Field goals-att	242-521	205-475
Field goal pct	.464	.432
3 point fg-att	82-203	49-152
3-point FG pct	.404	.322
3-pt FG made per game	9.1	5.4
Free throws-att	113-181	133-191
Free throw pct	.624	.696
F-Throws made per game	12.6	14.8
Rebounds	313	304
Rebounds per game	34.8	33.8
Rebounding margin	+1.0	-
Assists	131	89
Assists per game	14.6	9.9
Turnovers	116	152
Turnovers per game	12.9	16.9
Turnover margin	+4.0	-
Assist/turnover ratio	1.1	0.6
Steals	83	60
Steals per game	9.2	6.7
Blocks	29	38
Blocks per game	3.2	4.2
Winning streak	2	-
Home win streak	2	-
Attendance	2209	20067
Home games-Avg/Game	2-1105	5-4013
Neutral site-Avg/Game	-	2-134

Team Results

Date	Opponent		Score	Att.
11/07/2022	LaGrange	W	99-56	1285
11/11/2022	at Florida	L	78-88	9072
11/14/2022	Brewton-Parker	W	95-36	924
11/18/2022	vs Southeastern La.	W	72-68	109
11/19/2022	at App State	W	71-67	2603
11/20/2022	vs Campbell	L	61-85	158
11/26/2022	at VCU	L	61-64	6807
12/02/2022	at Mercer	W	66-63	958
12/05/2022	at Charleston So.	W	76-65	627





2022-23 Kennesaw St. Men's Basketball **Season Schedule/Results & Leaders** All games

Page 1/1 as of Dec 08, 2022

Game Records

Record	Overall	Home	Away	Neutral
ALL GAMES	6-3	2-0	3-2	1-1
CONFERENCE	0-0	0-0	0-0	0-0
NON-CONFERENCE	6-3	2-0	3-2	1-1

Team Results

Date	Opponent		Score	Att.	High Points	High Rebounds
11/07/2022	LaGrange	W	99-56	1285	(20) YOUNGBLOOD, Chris	(8) YOUNGBLOOD, Chris
11/11/2022	at Florida	L	78-88	9072	(20) YOUNGBLOOD, Chris	(10) STROUD, Brandon
11/14/2022	Brewton-Parker	W	95-36	924	(15) YOUNGBLOOD, Chris	(9) STROUD, Brandon
					(15) ADEMOKOYA, Quincy	
					(15) COTTLE, Simeon	
11/18/2022	vs Southeastern La.	W	72-68	109	(15) YOUNGBLOOD, Chris	(10) STROUD, Brandon
11/19/2022	at App State	W	71-67	2603	(19) BURDEN, Terrell	(10) STROUD, Brandon
11/20/2022	vs Campbell	L	61-85	158	(17) YOUNGBLOOD, Chris	(4) YOUNGBLOOD, Chris
11/26/2022	at VCU	L	61-64	6807	(15) ROBINSON, Demond	(10) ROBINSON, Demond
						(10) STROUD, Brandon
12/02/2022	at Mercer	W	66-63	958	(16) YOUNGBLOOD, Chris	(6) RODGERS, Spencer
12/05/2022 at Charleston So. W		76-65	627	(16) YOUNGBLOOD, Chris	(6) ROBINSON, Demond	
						(6) STROUD, Brandon

Attendance Summary

	Games	Attend	Avg/Game
Home	2	2209	1105
Away	5	20067	4013
Neutral	2	267	134
Total	9	22543	2505



2022-23 Kennesaw St. Men's Basketball Points-rebounds-assists All games

Page 1/1 as of Dec 08, 2022

Opponent	Date	Score		0	1	2	3	4	5	10	13	15	21	22
Орроненс	Date	Jeore		ROBINSON,D	BURDEN,TER	COTTLE,SIM	YOUNGBLOOD	LARUE,COLE	STROUD,BRA	PETERSON,A	JENNINGS,K	NKOMBA,YVE	HARRIS,ARM	RODGERS,SP
LaGrange	11/07/2022	99-56	W	6-3-0	19-7-7	11-0-2	20-8-1	2-0-0	5-4-1	8-0-0	5-1-1	2-3-0	DNP	7-4-1
at Florida	11/11/2022	78-88	L	9-8-1	14-5-3	8-0-2	20-2-0	DNP	8-10-1	5-4-1	7-1-3	DNP	DNP	2-1-0
Brewton-Parker	11/14/2022	95-36	W	6-6-1	0-0-3	15-3-6	15-6-2	7-2-0	12-9-3	4-3-1	3-0-1	4-2-0	3-0-0	4-5-2
vs Southeastern La.	11/18/2022	72-68	W	13-5-1	6-3-5	3-0-2	15-4-2	1-6-0	14-10-0	2-1-1	6-0-0	DNP	DNP	6-3-5
at App State	11/19/2022	71-67	W	10-4-1	19-3-6	3-0-0	9-1-1	0-1-0	12-10-0	2-0-1	3-1-0	0-0-0	DNP	8-4-5
vs Campbell	11/20/2022	61-85	L	6-2-0	15-2-3	0-0-1	17-4-0	3-3-0	4-1-0	3-3-0	6-3-4	DNP	DNP	7-3-2
at VCU	11/26/2022	61-64	L	15-10-1	9-1-4	3-0-0	9-6-2	0-0-0	10-10-1	3-1-0	12-1-2	DNP	DNP	0-4-1
at Mercer	12/02/2022	66-63	W	6-2-0	14-4-3	0-0-0	16-4-2	8-0-1	4-3-1	0-1-1	0-0-1	DNP	DNP	8-6-0
at Charleston So.	12/05/2022	76-65	W	10-6-0	9-0-3	6-2-1	16-2-2	2-0-0	8-6-5	4-3-1	5-2-3	DNP	DNP	7-1-2

Opponent	Date	Score		23	24	30	31	33
Opponent	Date	Score		JOHNSON,AH	ADEMOKOYA,	BROWN, MATT	STONE,CHAR	HOLLAND,ER
LaGrange	11/07/2022	99-56	W	6-2-0	8-1-1	0-1-0	0-0-0	0-1-0
at Florida	11/11/2022	78-88	L	DNP	5-0-0	DNP	DNP	DNP
Brewton-Parker	11/14/2022	95-36	W	5-2-1	15-1-5	0-3-0	2-1-0	0-0-1
vs Southeastern La.	11/18/2022	72-68	W	DNP	6-2-0	DNP	DNP	DNP
at App State	11/19/2022	71-67	W	DNP	5-3-1	DNP	DNP	DNP
vs Campbell	11/20/2022	61-85	L	DNP	0-1-1	DNP	DNP	DNP
at VCU	11/26/2022	61-64	L	DNP	0-0-0	DNP	DNP	DNP
at Mercer	12/02/2022	66-63	W	DNP	10-5-1	DNP	DNP	DNP
at Charleston So.	12/05/2022	76-65	W	DNP	9-2-0	DNP	DNP	DNP





2022-23 Kennesaw St. Men's Basketball **Team Game-by-Game** All games

Page 1/1 as of Dec 08, 2022

			Total 3-Pointers		ers	Free throws			Rebo	ounds	5									
Opponent	Date	Score		FG-FGA	PCT	3FG-3FGA	PCT	FT-FTA	PCT	OFF	DEF	TOT	AVG	PF	Α	то	BLK	STL	PTS	AVG
LaGrange	11/07/2022	99-56	W	36-61	.590	10-26	.385	17-23	.739	11	27	38	38.0	19	14	15	3	14	99	99.0
at Florida	11/11/2022	78-88	L	30-70	.429	6-17	.353	12-18	.667	11	24	35	36.5	20	11	7	2	8	78	88.5
Brewton-Parker	11/14/2022	95-36	W	36-74	.486	15-37	.405	8-17	.471	18	32	50	41.0	11	26	11	7	17	95	90.7
vs Southeastern La.	11/18/2022	72-68	W	25-56	.446	12-28	.429	10-17	.588	11	27	38	40.3	20	16	14	3	7	72	86.0
at App State	11/19/2022	71-67	W	25-57	.439	8-17	.471	13-20	.650	12	22	34	39.0	15	15	10	1	8	71	83.0
vs Campbell	11/20/2022	61-85	L	19-40	.475	8-22	.364	15-24	.625	6	19	25	36.7	25	11	19	3	4	61	79.3
at VCU	11/26/2022	61-64	L	23-55	.418	6-18	.333	9-18	.500	14	23	37	36.7	23	11	16	3	5	61	76.7
at Mercer	12/02/2022	66-63	W	24-57	.421	6-15	.400	12-15	.800	8	20	28	35.6	14	10	9	1	9	66	75.4
at Charleston So.	12/05/2022	76-65	W	24-51	.471	11-23	.478	17-29	.586	6	22	28	34.8	18	17	15	6	11	76	75.4
Total		679		242-521	.464	82-203	.404	113-181	.624	97	216	313	34.8	165	131	116	29	83	679	75.4
Opponents		592		205-475	.432	49-152	.322	133-191	.696	83	221	304	33.8	176	89	152	38	60	592	65.8

Kennesaw St. Averages

Games Played	Points/ game	FG Pct	3FG Pct	FT Pct	Rebounds/ game	Assists/ game	Turnovers/ game	Assist/Turnover ratio	Steals/ game	Blocks/ game
9	75.4	46.4	40.4	62.4	34.8	14.6	12.9	1.1	9.2	3.2





2022-23 Kennesaw St. Men's Basketball **Category Leaders** All games

Page 1/3 as of Dec 08, 2022

Points

##	Player	G	Pts	Pts/G
3	Youngblood, Chris	9	137	15.2
1	Burden, Terrell	9	105	11.7
0	Robinson, Demond	9	81	9.0
5	Stroud, Brandon	9	77	8.6
24	Ademokoya, Quincy	9	58	6.4
22	Rodgers, Spencer	9	49	5.4
2	Cottle, Simeon	9	49	5.4
13	Jennings, Kasen	9	47	5.2
10	Peterson, Alex	9	31	3.4
4	LaRue, Cole	8	23	2.9
23	Johnson, Ahmad	2	11	5.5
15	Nkomba, Yves	3	6	2.0
21	Harris, Armani	1	3	3.0
31	Stone, Charle	2	2	1.0

Field Goal Percentage

##	Player	FG	Att	Pct
21	Harris, Armani	1	1	1.000
4	LaRue, Cole	8	13	.615
2	Cottle, Simeon	17	29	.586
1	Burden, Terrell	36	72	.500
5	Stroud, Brandon	27	54	.500
15	Nkomba, Yves	2	4	.500
31	Stone, Charle	1	2	.500
3	Youngblood, Chris	49	99	.495
0	Robinson, Demond	34	69	.493
24	Ademokoya, Quincy	20	41	.488
10	Peterson, Alex	14	31	.452
23	Johnson, Ahmad	2	5	.400
13	Jennings, Kasen	14	36	.389
22	Rodgers, Spencer	17	63	.270

Scoring Average

##	Player	G	Pts	Pts/G
3	Youngblood, Chris	9	137	15.2
1	Burden, Terrell	9	105	11.7
0	Robinson, Demond	9	81	9.0
5	Stroud, Brandon	9	77	8.6
24	Ademokoya, Quincy	9	58	6.4
23	Johnson, Ahmad	2	11	5.5
22	Rodgers, Spencer	9	49	5.4
2	Cottle, Simeon	9	49	5.4
13	Jennings, Kasen	9	47	5.2
10	Peterson, Alex	9	31	3.4
21	Harris, Armani	1	3	3.0
4	LaRue, Cole	8	23	2.9
15	Nkomba, Yves	3	6	2.0
31	Stone, Charle	2	2	1.0

Field Goal Attempts

# :	# Player	G	Att	Att/G
3	Youngblood, Chris	9	99	11.0
1	Burden, Terrell	9	72	8.0
0	Robinson, Demond	9	69	7.7
22	Rodgers, Spencer	9	63	7.0
5	Stroud, Brandon	9	54	6.0

Field Goals Made

##	Player	G	Made	Made/G
3	Youngblood, Chris	9	49	5.4
1	Burden, Terrell	9	36	4.0
0	Robinson, Demond	9	34	3.8
5	Stroud, Brandon	9	27	3.0
24	Ademokoya, Quincy	9	20	2.2





2022-23 Kennesaw St. Men's Basketball **Category Leaders All games**

Page 2/3 as of Dec 08, 2022

3-Point FG Percentage

##	Player	3FG	Att	Pct
21	Harris, Armani	1	1	1.000
4	LaRue, Cole	4	4	1.000
1	Burden, Terrell	7	12	.583
2	Cottle, Simeon	8	14	.571
5	Stroud, Brandon	10	20	.500
23	Johnson, Ahmad	1	2	.500
3	Youngblood, Chris	22	50	.440
24	Ademokoya, Quincy	11	29	.379
13	Jennings, Kasen	9	24	.375
22	Rodgers, Spencer	9	37	.243

3-Point FG Attempts

##	Player	G	Att	Att/G
3	Youngblood, Chris	9	50	5.6
22	Rodgers, Spencer	9	37	4.1
24	Ademokoya, Quincy	9	29	3.2
13	Jennings, Kasen	9	24	2.7
5	Stroud, Brandon	9	20	2.2

3-Point FG Made

##	Player	G	Made	Made/G
3	Youngblood, Chris	9	22	2.4
24	Ademokoya, Quincy	9	11	1.2
5	Stroud, Brandon	9	10	1.1
22	Rodgers, Spencer	9	9	1.0
13	Jennings, Kasen	9	9	1.0

Free Throw Percentage

##	Player	Made	Att	Pct
23	Johnson, Ahmad	6	7	.857
3	Youngblood, Chris	17	20	.850
13	Jennings, Kasen	10	13	.769
24	Ademokoya, Quincy	7	10	.700
2	Cottle, Simeon	7	10	.700
1	Burden, Terrell	26	39	.667
15	Nkomba, Yves	2	3	.667
22	Rodgers, Spencer	6	11	.545
0	Robinson, Demond	13	26	.500
4	LaRue, Cole	3	6	.500
5	Stroud, Brandon	13	27	.481
10	Peterson, Alex	3	8	.375

Free Throw Attempts

##	Player	G	Att	Att/G
1	Burden, Terrell	9	39	4.3
5	Stroud, Brandon	9	27	3.0
0	Robinson, Demond	9	26	2.9
3	Youngblood, Chris	9	20	2.2
13	Jennings, Kasen	9	13	1.4

Rebounds

##	Player	G	Reb	Reb/G
5	Stroud, Brandon	9	63	7.0
0	Robinson, Demond	9	46	5.1
3	Youngblood, Chris	9	37	4.1
22	Rodgers, Spencer	9	31	3.4
1	Burden, Terrell	9	25	2.8

Free Throws Made 44 DI-

##	Player	G	Made	Made/G
1	Burden, Terrell	9	26	2.9
3	Youngblood, Chris	9	17	1.9
0	Robinson, Demond	9	13	1.4
5	Stroud, Brandon	9	13	1.4
13	Jennings, Kasen	9	10	1.1

Rehounds Average

ven	Rebouilds Average				
##	Player	G	Reb	Reb/G	
5	Stroud, Brandon	9	63	7.0	
0	Robinson, Demond	9	46	5.1	
3	Youngblood, Chris	9	37	4.1	
22	Rodgers, Spencer	9	31	3.4	
1	Burden, Terrell	9	25	2.8	

Assists

##	Player	G	Ast	Ast/G
1	Burden, Terrell	9	37	4.1
22	Rodgers, Spencer	9	18	2.0
13	Jennings, Kasen	9	15	1.7
2	Cottle, Simeon	9	14	1.6
3	Youngblood, Chris	9	12	1.3

Steals

##	Player	G	Stl	StI/G
1	Burden, Terrell	9	16	1.8
5	Stroud, Brandon	9	12	1.3
3	Youngblood, Chris	9	11	1.2
0	Robinson, Demond	9	9	1.0
22	Rodgers, Spencer	9	9	1.0





2022-23 Kennesaw St. Men's Basketball **Category Leaders** All games

Page 3/3 as of Dec 08, 2022

Offensive Rebounds

#	#	Player	G	OReb	OReb/G
0		Robinson, Demond	9	19	2.1
5		Stroud, Brandon	9	19	2.1
3		Youngblood, Chris	9	12	1.3
4		LaRue, Cole	8	6	0.8
1	0	Peterson, Alex	9	5	0.6

Blocked Shots

##	Player	G	Blk	Blk/G
0	Robinson, Demond	9	9	1.0
10	Peterson, Alex	9	6	0.7
3	Youngblood, Chris	9	4	0.4
1	Burden, Terrell	9	3	0.3
15	Nkomba, Yves	3	3	1.0

Defensive Rebounds

##	Player	G	DReb	DReb/G
5	Stroud, Brandon	9	44	4.9
22	Rodgers, Spencer	9	30	3.3
0	Robinson, Demond	9	27	3.0
3	Youngblood, Chris	9	25	2.8
1	Burden, Terrell	9	22	2.4

Minutes

##	Player	G	Min	Min/G
3	Youngblood, Chris	9	256	28:24
22	Rodgers, Spencer	9	255	28:23
1	Burden, Terrell	9	255	28:22
5	Stroud, Brandon	9	212	23:30
0	Robinson, Demond	9	185	20:35

Fouls

##	Player	G	PF	PF/G
5	Stroud, Brandon	9	24	2.7
3	Youngblood, Chris	9	23	2.6
0	Robinson, Demond	9	20	2.2
1	Burden, Terrell	9	18	2.0
22	Rodgers, Spencer	9	16	1.8

Turnovers

##	Player	G	TO	TO/G
1	Burden, Terrell	9	28	3.1
5	Stroud, Brandon	9	14	1.6
22	Rodgers, Spencer	9	13	1.4
24	Ademokoya, Quincy	9	12	1.3
3	Youngblood, Chris	9	10	1.1

Foul Outs

##	Player	G	FO
3	Youngblood, Chris	9	2
0	Robinson, Demond	9	1
5	Stroud, Brandon	9	1



Official Basketball Box Score - Final **LaGrange at Kennesaw State**

NC44

Official Basketball Box Score - Final Kennesaw St. at Florida

LaGr	ange - 56		Re	cord: 0-	0																		
				FG	3P	FT	Re	Rebounds		Rebounds I		Rebounds F		is Fouls		ΤP	۸.	то	ет	Blo	cks	+/-	łſ
NO.	Name		Min	M-A	M-A	M-A	OR	OR DR TOT PF		FD	11-	AS	10	31	BS	BA	+/-	l					
10	Zac Hill	F	26:06	4-8	1-2	2-2	2	1	3	1	3	11	0	3	2	1	1	-31	Н				
22	Cooper Dolhancyk	F	27:35	3-11	1-5	0-2	2	2	4	4	3	7	1	4	1	0	1	-33	Н				
0	Camerin Lyons	G	30:14	2-7	0-1	0-0	0	3	3	2	1	4	1	3	1	0	0	-31	1				
4	Gabe Cofield	G	24:42	1-2	1-2	5-7	1	2	3	3	3	8	0	3	0	0	0	-32	Н				
15	Bershard Edwards	G	32:11	7-16	1-3	0-0	0	2	2	0	0	15	2	2	0	0	0	-34	Н				
5	Brodie Scott		13:43	0-4	0-0	2-4	0	1	1	2	2	2	2	2	3	0	0	-5					
20	Isaiah Pettigrew		07:28	0-1	0-0	0-2	1	2	3	2	3	0	0	0	0	0	1	-8	Н				
31	Kyle Smith		12:23	2-6	0-1	0-0	3	2	5	4	1	4	0	2	0	0	0	-10	Н				
25	Jace Herrell		06:00	0-2	0-1	1-2	1	1	2	1	1	1	0	1	1	0	0	-7	-				
21	Isaiah Oden		04:00	1-1	0-0	0-0	1	0	1	0	0	2	0	1	0	0	0	-5					
3	Tayshawn Pendleton		04:48	0-1	0-1	0-1	0	0	0	0	1	0	0	0	0	0	0	-8					
23	Grant Evans		04:22	0-0	0-0	0-0	0	0	0	0	0	0	0	0	0	0	0	-7					
34	Ford Barnes		03:14	1-2	0-0	0-2	1	0	1	0	1	2	0	0	0	1	0	-2					
45	Parker Gonzalez		03:14	0-1	0-1	0-0	0	0	0	0	0	0	0	0	0	0	0	-2	l				

Shooting By Period | Shooting By Period |
1st FG%	14-29	48.3%
3PT%	4-11	36.4%
FT%	5-7	71.4%
3PT%	6-6	0.0%
FT%	5-15	33.3%
GM FG%	21-62	33.9%
3PT%	4-17	22.5%
FT%	10-22	45.5%

Kenn	esaw St 78		Re	cord: 1-	1													
				FG	3P	FT	Re	Rebounds		Fo	uls	TP	40	то	ет	Blocks		+/-
NO.	Name		Min	M-A	M-A	M-A	OR	DR	TOT	PF	FD	11-	AS	10	31	BS	BA	+/-
0	Demond Robinson	F	23:53	3-8	0-3	3-4	2	6	8	2	4	9	1	0	0	0	0	-11
1	Terrell Burden	G	27:30	6-11	0-0	2-4	1	4	5	4	5	14	3	2	0	1	3	2
3	Chris Youngblood	G	33:55	8-13	2-3	2-3	2	0	2	4	2	20	0	1	1	0	0	-10
5	Brandon Stroud	G	22:19	3-7	2-3	0-1	3	7	10	3	2	8	1	1	3	0	1	1
22	Spencer Rodgers	G	27:41	1-11	0-4	0-0	0	1	1	3	0	2	0	0	0	0	3	-7
10	Alex Peterson		14:55	2-5	0-0	1-2	1	3	4	2	1	5	1	1	1	1	0	0
24	Quincy Ademokoya		17:20	2-4	1-2	0-0	0	0	0	0	0	5	0	1	0	0	1	-7
13	Kasen Jennings		19:57	2-4	1-1	2-2	0	1	1	2	1	7	3	1	1	0	1	-6
2	Simeon Cottle		12:30	3-7	0-1	2-2	0	0	0	0	1	8	2	0	2	0	1	-12
Tear	n			•	•	•	2	2	4			0		0				
Tota	ls			30-70	6-17	12-18	11	24	35	20	16	78	11	7	8	2	10	-10
													To	echn	ical	Fou	ls::N	ONE

_			
-/-	Shoot	ing By Pe	eriod
	1st FG%	13-38	34.2%
11	3PT%	3-9	33.3%
2	FT%	5-7	71.4%
10	2 nd FG%	17-32	53.1%
1	3PT%	3-8	37.5%
-7	FT%	7-11	63.6%
0	GM FG%	30-70	42.9%
-7	3PT%	6-17	35.3%
-6	FT%	12-18	66.7%
12	Dead	Ball Rebo	unds: 4, 0
10			

Kenn	esaw State - 99		He	cord: 1-	0													
				FG	3P	FT	Re	bou	nds	Fo	uls	ΤP	AS	то	ет	Blo	cks	+/-
NO.	Name		Min	M-A	M-A	M-A	OR	DR	TOT	PF	FD	11-	AS	10	31	BS	BA	+/-
10	Alex Peterson	H	16:54	4-7	0-0	0-0	0	0	0	0	1	8	0	3	1	1	0	9
1	Terrell Burden	G	22:59	6-7	2-2	5-5	0	7	7	2	5	19	7	3	3	0	0	35
3	Chris Youngblood	G	21:56	8-10	4-5	0-0	2	6	8	3	0	20	1	1	3	1	0	32
5	Brandon Stroud	G	15:46	2-5	1-4	0-0	2	2	4	1	0	5	1	1	1	0	0	21
22	Spencer Rodgers	G	29:05	3-8	1-6	0-1	1	3	4	0	2	7	1	0	4	0	0	33
0	Demond Robinson		11:58	3-5	0-1	0-2	1	2	3	1	4	6	0	0	0	0	1	17
13	Kasen Jennings		17:08	1-5	0-3	3-4	1	0	1	1	2	5	1	0	2	0	0	2
24	Quincy Ademokoya		21:47	3-5	1-2	1-2	0	1	1	3	1	8	1	3	0	0	0	18
2	Simeon Cottle		14:34	5-7	1-3	0-0	0	0	0	3	0	11	2	1	0	0	0	4
4	Cole LaRue		04:31	0-0	0-0	2-2	0	0	0	0	1	2	0	0	0	0	0	8
23	Ahmad Johnson		09:24	1-1	0-0	4-5	1	1	2	2	2	6	0	1	0	0	0	15
15	Yves Nkomba		06:37	0-0	0-0	2-2	0	3	3	1	1	2	0	1	0	1	0	9
30	Matt Brown		02:27	0-0	0-0	0-0	0	1	1	0	0	0	0	1	0	0	0	4
31	Charle Stone		02:27	0-0	0-0	0-0	0	0	0	1	0	0	0	0	0	0	0	4
33	Eric Holland		02:27	0-1	0-0	0-0	0	1	1	1	0	0	0	0	0	0	1	4
Tear	n						3	0	3			0		0				
Tota	ls			36-61	10-26	17-23	11	27	38	19	19	99	14	15	14	3	2	43
													то	ohn	iool I	Foul	NIC	ONE

Shooti	ng By Pe	riod
1 st FG%	17-31	54.8%
3PT%	3-11	27.3%
FT%	5-10	50%
2 nd FG%	19-30	63.3%
3PT%	7-15	46.7%
FT%	12-13	92.3%
GM FG%	36-61	59.0%
3PT%	10-26	38.5%
FT%	17-23	73.9%
Dead	Ball Rebo	unds: 1, 0

oric	1a - 88	He	cora: 2-	U														
			FG	3P	FT	Re	bou	nds	Fo	uls	TP	40	то	ет	Blo	cks	+/-	
0.	Name	Min	M-A	M-A	M-A	OR	DR	TOT	PF	FD	11	AS	10	31	BS	BA	+/-	1 st
1	CJ Felder F	15:25	2-2	0-0	3-3	0	6	6	1	2	7	0	0	2	1	0	9	
2	Colin Castleton F	34:17	12-18	0-0	9-13	2	7	9	2	8	33	3	2	2	3	1	6	
5	Will Richard G	32:20	6-10	1-3	2-2	2	0	2	2	1	15	0	1	0	0	0	6	2 nd
1	Kyle Lofton G	24:19	4-8	1-1	0-0	1	0	1	5	1	9	2	1	0	1	0	8	
4	Kowacie Reeves G	22:24	3-6	2-4	3-5	0	5	5	0	2	11	2	1	0	1	0	0	
0	Myreon Jones	22:32	0-2	0-2	2-2	0	5	5	1	1	2	2	0	0	0	1	7	GN
2	Trey Bonham	03:20	0-0	0-0	0-2	0	0	0	0	2	0	0	1	0	0	0	2	
3	Alex Fudge	22:38	2-4	0-0	2-2	1	2	3	1	1	6	0	4	0	1	0	4	
4	Riley Kugel	16:03	1-4	0-1	3-4	0	2	2	2	2	5	2	0	0	1	0	5	_
3	Jason Jitoboh	06:42	0-1	0-0	0-0	0	1	1	3	0	0	0	0	0	2	0	3	
aı	n					0	3	3			0		1					
ota	ils		30-55	4-11	24-33	6	31	37	17	20	88	11	11	4	10	2	10	
										Т	echi	nical	Fou	ls:Lo	ofton	2 nd 1	12:21	

/-	Sho	oting By Pe	eriod
-	1st FG%	17-32	53.1%
9	3PT	% 1-5	20.0%
6	FT%	9-14	64.3%
6	2 nd FG%	13-23	56.5%
3	3PT	% 3-6	50.0%
)	FT%	15-19	78.9%
7	GM FG%	30-55	54.5%
1	3PT	% 4-11	36.4%
	FT%	24-33	72.7%
5	De	ad Ball Rebo	ounds: 4, 0
3			

Changes Tied with Lead	09:45	9 3 26:35		Fast B		ce	12 5
Changes	. (,	9		Secon	d Chan	ce	12
Scoring Run	7(1 st 11:45)	18(2 nd 16	6:38)	Paint			2
est lead	7 (1st 8:53)	- 1	- /	Turnov		T	1
	LGC	KSU		Points	from	П	LG
S			36-6	1 10-26	17-23	11	2
				1		3	(
Eric Holland		02:27	0-1	0-0	0-0	0	1
Charle Stone		02:27	0-0	0-0	0-0	0	-
Matt Brown		02:27	0-0	0-0	0-0	0	
Yves Nkomba		06:37	0-0	0-0	2-2	0	
Ahmad Johns	n	09:24	1-1	0-0	4-5	1	
Cole LaRue		04:31	0-0	0-0	2-2	0	(
Simeon Cottle	,	14:34	5-7	1-3	0-0	0	
Quincy Ademo		21:47	3-5		1-2	0	
							-
<	asen Jenning	asen Jennings	asen Jennings 17:08	asen Jennings 17:08 1-5	asen Jennings 17:08 1-5 0-3	asen Jennings 17:08 1-5 0-3 3-4	asen Jennings 17:08 1-5 0-3 3-4 1

					Te	chnica	l Fouls:
Points from	LGC	KSU	1	Period	by Pe	eriod S	coring
Turnovers	11	24	1		1st	2nd	TOT
Paint	24	46	1	LGC	37		56
Second Chance	12	17	1	LGC	3/	19	56
Fast Breaks	5	31		KSU	42	57	99
Bench	11	40	1	KSU	42	5/	99
			_				

36 19 19 56 6 22 8 2 3 -43 Technical Fouls: Scott 2nd0:04

						recin	ilicai	ouis.	LUITOII Z
,	KSU	UF	Points from	KSU	UF	Davis d	L D.	:	
Biggest lead	4 (1st 13:55)	17 (2 nd 2:20)	Turnovers	17	13	Period	1st	2nd	TOT
Best Scoring Run	5(1st 13:55)	10(1st 7:23)	Paint	42	48				
Lead Changes		6	Second Chance	14	11	KSU	34	44	78
Times Tied		4	Fast Breaks	11	12	UF	44	44	00
Time with Lead	03:19	34:32	Bench	25	13	UF	44	44	88



Official Basketball Box Score - Final Brewton-Parker at Kennesaw State 11/14/22 KSU Convocation Center, Kennesaw, Ga. 2022-23 Men's Basketball

NC44

Official Basketball Box Score - Final Southeastern La. at Kennesaw St.

Brew	ton-Parker - 36	Re	cord: 0-	0												. ,	
			FG	3P	FT	Re	bοι	ınds	Fo	uls	TP	46	то	СТ	Blo	cks	. ,
NO.	Name	Min	M-A	M-A	M-A	OR	DR	TOT	PF	FD	IP	AS	10	31	BS	BA	+/-
1	Lance Smith	22:29	1-9	0-3	4-4	1	2	3	1	2	6	3	6	2	2	3	-29
2	Kenny Colwell	16:20	0-5	0-4	0-0	0	2	2	1	1	0	1	0	1	0	0	-34
3	Aaron Udell	15:29	3-8	1-2	0-0	2	1	3	0	0	7	0	1	0	0	0	-21
23	Chance Hatcher	27:36	3-8	0-1	0-0	3	3	6	4	0	6	1	5	0	1	1	-48
24	Damarcus Johnson	25:41	1-2	0-0	1-2	0	1	1	4	1	3	1	2	1	1	0	-38
15	Grant Sanders	18:54	1-8	0-2	1-2	1	4	5	2	2	3	3	0	2	1	1	-17
11	Jordan Johnson	08:03	0-4	0-2	0-0	0	0	0	3	0	0	0	4	0	0	1	-15
12	Jeff Huff Jr.	13:03	1-3	0-0	0-0	2	0	2	1	0	2	0	0	0	0	1	-20
30	Dane Fisher	14:09	2-7	2-7	0-0	2	2	4	0	0	6	0	5	1	0	0	-14
0	Emmanuel Green	14:21	1-4	0-2	1-2	3	0	3	3	3	3	0	1	0	0	0	-28
13	Ferlin Joseph	06:02	0-0	0-0	0-0	0	3	3	1	1	0	0	0	0	0	0	0
14	Jake Casola	10:12	0-1	0-0	0-0	0	2	2	0	0	0	0	0	0	0	0	-20
22	Ridge Turner	07:41	0-1	0-0	0-0	0	2	2	0	1	0	0	2	0	1	0	-11
Tear	n					3	5	8			0		0				
Tota	ls		13-60	3-23	7-10	17	27	44	20	11	36	9	26	7	6	7	-59

Shootii	ng By Pe	riod
1 st FG%	6-24	25.0%
3PT%	1-10	10.0%
FT%	6-8	75%
2 nd FG%	7-36	19.4%
3PT%	2-13	15.4%
FT%	1-2	50%
GM FG%	13-60	21.7%
3PT%	3-23	13.0%
FT%	7-10	70.0%
Dead	Ball Rebo	unds: 1,

															C	Official	s: Im
South	neastern La 68	Re	cord: 2-2	2													
			FG	3P	FT	Re	bou	ınds	Fo	uls	TP		то		Blo	cks	+/-
NO.	Name	Min	M-A	M-A	M-A	OR	DR	TOT	PF	FD	IP.	AS	10	31	BS	ВА	+/-
15	Brody Rowbury F	18:58	2-2	0-0	0-0	1	4	5	0	1	4	0	3	0	1	0	1
3	Roger McFarlane G	27:09	1-4	1-3	6-6	0	7	7	1	3	9	0	0	1	0	0	1
11	Boogie Anderson G	36:32	11-17	0-0	1-4	1	3	4	5	6	23	3	2	2	0	0	-3
20	Alec Woodard G	22:31	0-2	0-1	0-1	0	1	1	3	1	0	0	1	0	0	1	-3
24	Christian Agnew G	15:53	1-6	0-2	0-0	0	0	0	1	2	2	0	3	2	0	2	-5
2	Roscoe Eastmond	21:04	3-6	1-2	2-4	0	1	1	1	3	9	2	3	0	0	0	-2
22	Nick Caldwell	15:05	0-2	0-0	0-0	0	3	3	2	0	0	0	0	0	1	0	2
0	Sami Pissis	14:10	2-4	1-3	4-6	0	1	1	1	2	9	1	0	1	0	0	0
10	Mehdi Pissis	12:11	2-4	2-3	0-0	0	0	0	1	0	6	0	0	0	0	0	-6
12	Matt Strange	10:30	1-1	1-1	3-3	0	0	0	0	1	6	0	0	0	0	0	1
23	Donte Houston Jr.	05:57	0-3	0-0	0-0	0	1	1	3	1	0	0	0	0	0	0	-6
Tear	n					3	1	4			0		0				
Tota	ıls		23-51	6-15	16-24	5	22	27	18	20	68	6	12	6	2	3	-4

1		Shooti	ng By Pe	eriod
ı	1 st	FG%	11-21	52.4%
1		зрт%	4-8	50.0%
L		FT%	8-10	80%
ı	2 nd	FG%	12-30	40.0%
ı		3PT%	2-7	28.6%
ı		FT%	8-14	57.1%
ı	GM	FG%	23-51	45.1%
ı		3PT%	6-15	40.0%
ı		FT%	16-24	66.7%
		0	Dall Dake	

ennesaw State - 95	Record: 2-1	

Kenn	esaw State - 95		Re	cord: 2-	1														
				FG	3P	FT	Re	bou	ınds	Fo	uls	ΤP	۸.	то	ет	Blo	cks	+/-	ı
NO.	Name		Min	M-A	M-A	M-A	OR	DR	TOT	PF	FD	11-	AS	10	31	BS	BA	+/-	l
10	Alex Peterson	F	10:38	2-4	0-0	0-0	1	2	3	0	2	4	1	0	1	2	1	21	l
1	Terrell Burden	G	13:03	0-3	0-2	0-0	0	0	0	1	1	0	3	0	3	0	1	19	l
3	Chris Youngblood	G	19:00	5-11	2-6	3-4	2	4	6	0	2	15	2	0	1	0	0	39	l
5	Brandon Stroud	G	17:31	5-6	2-3	0-1	3	6	9	1	1	12	3	1	1	0	0	25	l
22	Spencer Rodgers	G	20:51	1-5	1-4	1-2	0	5	5	1	1	4	2	2	1	0	0	36	l
0	Demond Robinson		13:56	3-6	0-1	0-1	4	2	6	0	2	6	1	1	0	1	1	20	l
24	Quincy Ademokoya		20:31	6-12	3-8	0-0	0	1	1	2	0	15	5	2	3	2	0	28	ı
2	Simeon Cottle		24:03	5-8	3-4	2-4	0	3	3	3	3	15	6	4	3	0	2	38	ı
13	Kasen Jennings		18:02	1-3	1-3	0-0	0	0	0	1	4	3	1	0	1	0	0	25	ı
4	Cole LaRue		06:55	3-4	1-1	0-1	2	0	2	1	1	7	0	0	0	0	0	8	ı
23	Ahmad Johnson		13:42	1-4	1-2	2-2	0	2	2	1	1	5	1	0	1	0	0	12	ı
15	Yves Nkomba		08:31	2-4	0-0	0-1	1	1	2	0	1	4	0	1	1	2	1	10	ı
21	Armani Harris		05:35	1-1	1-1	0-1	0	0	0	0	1	3	0	0	1	0	0	8	l
30	Matt Brown		02:34	0-1	0-1	0-0	0	3	3	0	0	0	0	0	0	0	0	2	ı
31	Charle Stone		02:34	1-2	0-1	0-0	0	1	1	0	0	2	0	0	0	0	0	2	l
33	Eric Holland		02:34	0-0	0-0	0-0	0	0	0	0	0	0	1	0	0	0	0	2	ı
Tear	n						5	2	7			0		0					ı
Tota	le			36.74	15-37	8.17	18	32	50	11	20	95	26	11	17	7	6	50	1

Shooti	ng By Pe	eriod
1 st FG%	20-37	54.1%
3PT%	11-22	50.0%
FT%	3-8	37.5%
2 nd FG%	16-37	43.2%
3PT%	4-15	26.7%
FT%	5-9	55.6%
GM FG%	36-74	48.6%
3PT%	15-37	40.5%
FT%	8-17	47.1%

													16	ecnn	ııcaı	rou	IS::IN	ONE
Kenn	esaw St 72		Re	cord: 3	-1													
				FG	3P	FT	Re	bοι	ınds	Fo	uls	TP	40	то	СТ	Blo	cks	+/-
NO.	Name		Min	M-A	M-A	M-A	OR	DR	TOT	PF	FD	IP	AS	10	31	BS	BA	+/-
0	Demond Robinson	F	25:32	5-11	0-1	3-4	3	2	5	5	3	13	1	1	2	2	1	17
1	Terrell Burden	G	32:42	2-7	1-2	1-2	0	3	3	3	4	6	5	6	0	1	0	1
3	Chris Youngblood	G	33:29	5-12	4-9	1-2	0	4	4	1	0	15	2	1	0	0	0	11
5	Brandon Stroud	G	31:38	5-7	1-2	3-6	2	8	10	3	6	14	0	1	4	0	0	4
22	Spencer Rodgers	G	33:00	2-5	2-5	0-0	0	3	3	1	3	6	5	3	0	0	0	-12
10	Alex Peterson		09:20	1-2	0-0	0-0	0	1	1	1	0	2	1	1	0	0	0	-8
13	Kasen Jennings		13:53	2-4	2-3	0-0	0	0	0	1	0	6	0	0	0	0	1	10
2	Simeon Cottle		07:18	1-2	1-2	0-0	0	0	0	0	0	3	2	0	1	0	0	3
24	Quincy Ademokoya		08:22	2-5	1-4	1-1	0	2	2	1	1	6	0	0	0	0	0	0
4	Cole LaRue		04:46	0-1	0-0	1-2	4	2	6	4	1	1	0	1	0	0	0	-6
Tear	n						2	2	4			0		0				

	Shootii	ng By Pe	riod
Т	1 st FG%	18-31	58.1%
1	3PT%	10-19	52.6%
ı	FT%	0-2	0%
1	2 nd FG%	7-25	28.0%
	3PT%	2-9	22.2%
ı	FT%	10-15	66.7%
	GM FG%	25-56	44.6%
	3PT%	12-28	42.9%
	FT%	10-17	58.8%
П	Dead	Ball Rebo	unds: 4, 0

	BPC	KSU
Biggest lead	0 (1 st 20:00)	61 (2 nd 1:58)
Best Scoring Run	4(1 st 13:49)	12(1st 3:20)
Lead Changes		0
Times Tied		0
Time with Lead	00:00	39:46

				Tec	chnica	l Fouls:
oints from	BPC	KSU	Period	by Pe	eriod S	coring
urnovers	7	35		1st	2nd	TOT
aint	14	42	BPC	19	17	
econd Chance	7	18	BPC	19	1/	36
ast Breaks	4	21	KSU	54	41	0.5
ench	14	60	KSU	54	41	95

25-56 12-28 10-17 11 27 38 20 18 72 16 14 7 3 2 4

							Tec	nnical	Fouls::
	SLU	KSU	Points from	2111	KSU	n			
Biggest lead	8 (1 st 12:40)	16 (2 nd 12:11)	Turnovers	14	14	Period	1st	2nd	TOT
Best Scoring Run	10(2 nd 4:35)	11(1 st 2:01)	Paint	30	24				
Lead Changes		3	Second Chance	6	15	SLU	34	34	68
Times Tied		1	Fast Breaks	6	6	KSU	46	26	72
Time with Lead	12:56	25:50	Bench	30	18	KSU	46	26	12



NO. Name Demond Robinson
 Terrell Burden
 Chris Youngblood
 Brandon Stroud 22 Spencer Rodgers 13 Kasen Jennings 10 Alex Peterson 2 Simeon Cottle 24 Quincy Ademokoya 4 Cole LaRue 15 Yves Nkomba

Team Totals

Kennesaw St. at App State 11/19/22 Holmes Convocation Center, Boone, N.C. 2022-23 Men's Basketball

: To	d Austin, Robert	Felder, Ch	nris Chumle
. 1	Shootii	ng By Pe	eriod
+/-	1 st FG%	9-27	33.3%
1	3PT%	4-10	40.0%
8	FT%	6-11	54.5%
12	2 nd FG%	16-30	53.3%
2	3PT%	4-7	57.1%
6	FT%	7-9	77.8%
-5	GM FG%	25-57	43.9%
-3	3PT%	8-17	47.1%
-4	FT%	13-20	65.0%

е	cord: 4-	1													
	FG	3P	FT	Re	bou	nds	Fo	uls	TP	AS	то	ст	Blo	cks	+/-
	M-A	M-A	M-A	OR	DR	TOT	PF	FD	11-	АЗ	10	31	BS	BA	+/-
3	4-9	0-0	2-4	1	3	4	2	2	10	1	2	0	0	1	1
3	8-12	1-1	2-3	1	2	3	2	3	19	6	2	3	0	1	8
)	2-6	1-1	4-4	1	0	1	5	3	9	1	0	1	0	2	12
3	4-12	1-3	3-4	5	5	10	1	4	12	0	0	1	1	2	2
7	2-8	2-5	2-2	0	4	4	2	1	8	5	1	1	0	1	6
,	1-4	1-4	0-0	1	0	1	2	3	3	0	1	0	0	0	-5
,	1-2	0-0	0-2	0	0	0	0	1	2	1	3	2	0	1	-3
	1-1	1-1	0-0	0	0	0	0	0	3	0	0	0	0	0	-4
7	2-3	1-2	0-0	0	3	3	1	0	5	1	1	0	0	0	2
ò	0-0	0-0	0-1	0	1	1	0	1	0	0	0	0	0	0	1
	0-0	0-0	0-0	0	0	0	0	0	0	0	0	0	0	0	0
				3	4	7			0		0				
	25-57	8-17	13-20	12	22	34	15	18	71	15	10	8	1	8	4
	•	•	•							Te	chn	leni	Foul	eN/	ONE

App S	State - 67		Re	cord: 3-	2													
				FG	3P	FT	Re	bou	nds	Fo	uls	тп	AS	то	ет	Blo	cks	+/-
NO.	Name		Min	M-A	M-A	M-A	OR	DR	TOT	PF	FD	11-	AS	10	31	BS	BA	+/-
3	Tamell Pearson	F	07:07	0-1	0-0	0-0	0	0	0	2	1	0	0	1	0	0	0	0
11	Donovan Gregory	F	26:38	5-12	1-3	2-2	0	1	1	3	2	13	6	3	2	0	0	-3
15	CJ Huntley	F	24:22	1-4	1-4	2-2	1	3	4	1	2	5	0	0	0	2	0	-1
23	Terence Harcum	G	32:06	5-10	2-5	1-1	0	2	2	1	3	13	0	2	1	0	0	-10
30	Tyree Boykin	G	12:26	3-4	1-2	0-0	0	2	2	2	0	7	1	1	0	0	0	-13
21	Justin Abson		26:25	2-2	0-0	0-1	3	5	8	2	2	4	1	1	0	4	0	0
2	Christopher Mantis		17:16	3-6	2-5	0-0	0	1	1	0	0	8	1	1	1	0	0	-3
0	Xavion Brown		18:35	1-2	0-0	1-2	0	5	5	2	1	3	1	1	1	2	0	8
35	Dibaji Walker		15:42	2-4	2-3	2-2	1	2	3	3	3	8	0	1	1	0	0	-2
10	Michael Eads Jr.		06:24	0-2	0-1	0-0	0	0	0	0	1	0	0	1	0	0	1	-5
12	Carvell Teasett		12:59	2-4	2-3	0-0	0	2	2	2	0	6	1	3	0	0	0	9
Tear	n			•	•	•	2	1	3			0		2				
Tota	ls			24-51	11-26	8-10	7	24	31	18	15	67	11	17	6	8	1	-4
				•	•	•							T	achr	ical	Foul	le··N	ONI

| FG | SP | Min | FG | SP | Min | FG | SP | Min | M-M | M-M-

3PT% FT%	6-16 2-2	37.5% 100%
2 nd FG%	14-24	58.3%
3PT%	5-10	50.0%
FT%	6-8	75%
GM FG%	24-51	47.1%
3PT%	11-26	42.3%
FT%	8-10	80.0%
Dead	Rall Rehr	unds:0.0

|--|

	KEN	APP	Points from	VEN	APP				
Biggest lead	6 (2 nd 15:48)	cond a.cov				Period	by Pe	eriod S	coring
			Turnovers	10	9		1st	2nd	TOT
Best Scoring Run	12(2 nd 0:33)	8(1st 2:54)	Paint	30	18				
Lead Changes	7		Second Chance	7	10	KEN	28	43	71
Times Tied	8		Fast Breaks	14	5	APP	28	-00	67
Time with Lead	18:01	16:08	Bench	13	29	APP	28	39	67



Official Basketball Box Score - Final Kennesaw St. at Campbell

Cenn	esaw St 61		Re	cord: 4-	2													
				FG	3P	FT	Re	bou	nds	Fo	uls	TD	۸.	то	ет	Blo	cks	+/-
NO.	Name		Min	M-A	M-A	M-A	OR	DR	тот	PF	FD	IP	AS	10	31	BS	ВА	+/-
0	Demond Robinson	F	14:03	2-3	0-0	2-3	1	1	2	3	3	6	0	1	0	1	0	-14
1	Terrell Burden	G	33:46	3-4	2-2	7-12	0	2	2	1	7	15	3	5	1	1	0	-9
3	Chris Youngblood	G	37:57	6-16	3-11	2-2	0	4	4	3	2	17	0	1	1	1	0	-22
5	Brandon Stroud	G	13:09	2-4	0-0	0-0	1	0	1	5	0	4	0	2	0	0	0	1
22	Spencer Rodgers	G	24:24	3-5	1-3	0-0	0	3	3	2	1	7	2	2	1	0	0	-9
10	Alex Peterson		15:43	1-2	0-0	1-2	1	2	3	2	2	3	0	1	0	0	0	-11
4	Cole LaRue		10:14	1-1	1-1	0-0	0	3	3	2	1	3	0	1	0	0	0	1
13	Kasen Jennings		25:16	1-2	1-2	3-5	0	3	3	3	3	6	4	1	0	0	0	-21
24	Quincy Ademokoya		15:45	0-2	0-2	0-0	1	0	1	3	0	0	1	3	1	0	0	-20
2	Simeon Cottle		09:43	0-1	0-1	0-0	0	0	0	1	1	0	1	1	0	0	0	-16
Tear	n						2	1	3			0		1				
Tota	ls			19-40	8-22	15-24	6	19	25	25	20	61	11	19	4	3	0	-24
													Te	echn	ical	Fou	ls::N	ONE

	Shooti	ng By Pe	eriod
/-	1 st FG%	11-21	52.4%
4	3PT%	5-13	38.5%
9	FT%	7-8	87.5%
2	2 nd FG%	8-19	42.1%
1	3PT%	3-9	33.3%
9	FT%	8-16	50%
1	GM FG%	19-40	47.5%
	3PT%	8-22	36.4%
21	FT%	15-24	62.5%
20	Dead	Ball Rebo	unds: 2, 0
6			

				FG	3P	FT	Do	hou	ınds	Ea	uls					Dia	cks	
												TP	AS	то	ST	-		+/-
NO.	Name		Min	M-A	M-A	M-A	OR	DR	TOT	PF	FD			_		BS	BA	
12	Jesus Carralero	F	29:52	6-8	1-1	3-4	2	5	7	1	4	16	2	5	1	0	2	15
15	Jay Pal	F	25:10	3-6	0-0	1-1	2	4	6	5	2	7	1	2	1	0	0	15
0	Gediminas Mokseckas	G	13:55	0-1	0-1	0-0	0	0	0	0	0	0	0	0	0	0	0	-8
1	Ricky Clemons	G	34:56	0-3	0-0	6-10	0	4	4	2	9	6	4	1	4	0	1	14
2	Devon Dunn	G	15:58	0-1	0-0	0-0	0	0	0	1	2	0	2	0	0	0	0	2
30	Anthony Dell'Orso		24:21	7-10	0-1	4-4	0	3	3	3	3	18	0	1	3	0	0	24
23	Joshua Lusane		16:30	2-6	1-1	0-0	0	1	1	4	0	5	2	2	0	0	0	12
20	Juan Reyna		26:10	7-10	4-7	9-9	0	3	3	3	5	27	1	1	2	0	0	27
13	Jasin Sinani		12:34	2-2	2-2	0-0	0	1	1	1	0	6	1	0	0	0	0	16
22	Laurynas Vaistaras		00:34	0-0	0-0	0-0	0	0	0	0	0	0	0	0	0	0	0	3
Tear	n					•	1	1	2			0		0				
Tota	ls			27-47	8-13	23-28	5	22	27	20	25	85	13	12	11	0	3	24

/ <u>-</u>	Н		Shooti	ng By Pe	eriod
	۱	1 st	FG%	10-24	41.7%
5	H		3PT%	2-5	40.0%
5	Н		FT%	9-11	81.8%
3	۱	2 nd	FG%	17-23	73.9%
4	H		3PT%	6-8	75.0%
2	H		FT%	14-17	82.4%
4	H	GM	FG%	27-47	57.4%
2	۱		3PT%	8-13	61.5%
7	Н		FT%	23-28	82.1%
6	١.		Dead	Ball Rebo	unds: 1, 0
3	1				

	KSU	CAM			
			Points from	KSU	CAM
iggest lead	12 (1st 12:46)	24 (2 nd 0:09)	Turnovers	14	28
est Scoring Run	8(1st 16:30)	9(1st 8:27)	Paint	20	30
ead Changes	3	3	Second Chance	8	5
mes Tied	4	1	Fast Breaks	7	15
me with Lead	22:44	14:21	Bench	12	56

				1661	iiiicai	i ouis
oints from	KSU	CAM	Period	by Pe	riod S	coring
urnovers	14	28		1st	2nd	TOT
aint	20	30	KSU			- 0.4
econd Chance	8	5	KSU	34	27	61
ast Breaks	7	15	CAM	31	54	85
ench	12	56	CAW	31	54	05

Kennesaw St. at Mercer



Official Basketball Box Score - Final Kennesaw St. at VCU 11/26/22 The Stuart C. Siegel Center, Richmon VCU vs. Kennesaw State

Kenne	esaw St 61	Re	cord: 4-3	3														
			FG	3P	FT	Re	bou	nds	Fo	uls	Ŧ	AS	τ0	СТ	Blo	cks	+/-	Sh
NO.	Name	Min	M-A	M-A	M-A	OR	DR	TOT	PF	FD	IP	AS	10	31	BS	ВА	+/-	1 st FC
0	Demond Robinson F	27:08	6-14	0-1	3-4	5	5	10	2	3	15	1	0	0	2	1	1	3P
1	Terrell Burden G	34:05	4-10	0-1	1-3	0	1	1	1	6	9	4	1	1	0	0	-2	FT
3	Chris Youngblood G	33:05	4-10	1-5	0-0	2	4	6	5	3	9	2	2	2	1	2	0	2 nd FC
5	Brandon Stroud G	36:18	3-5	2-3	2-6	2	8	10	4	3	10	1	5	1	0	1	-2	3P
22	Spencer Rodgers G	21:38	0-2	0-1	0-0	0	4	4	3	1	0	1	4	0	0	0	0	FT
10	Alex Peterson	12:52	1-3	0-0	1-2	1	0	1	4	1	3	0	0	0	0	1	-4	GM FG
13	Kasen Jennings	22:58	4-9	2-5	2-2	0	1	1	3	1	12	2	1	1	0	1	-1	3P
2	Simeon Cottle	05:55	1-1	1-1	0-0	0	0	0	1	0	3	0	0	0	0	0	-1	FT
24	Quincy Ademokoya	05:59	0-1	0-1	0-1	0	0	0	0	2	0	0	0	0	0	0	-4	
4	Cole LaRue	00:02	0-0	0-0	0-0	0	0	0	0	0	0	0	0	0	0	0	-2	
Tean	n			•	•	4	0	4			0		3					
Tota	ls		23-55	6-18	9-18	14	23	37	23	20	61	11	16	5	3	6	-3	
												Te	echn	ical	Foul	s::N	ONE	

Sho	oting By Pe	eriod
1 st FG?	6 12-27	44.4%
3РТ	% 4-11	36.4%
FT%	6-10	60%
2 nd FG9	6 11-28	39.3%
3PT	% 2-7	28.6%
FT%	3-8	37.5%
GM FG9	6 23-55	41.8%
3PT	% 6-18	33.3%
FT%	9-18	50.0%

Attendance: 6,807	NCA
Comer, Trey Styons	
	Kennesa

enn	esaw St 66	Re	cord: 5-	3													
			FG	3P	FT	Re	bou	nds	Fo	uls	Ŧ	40	то	СТ	Blo	cks	
NO.	Name	Min	M-A	M-A	M-A	OR	DR	TOT	PF	FD	IP	AS	10	31	BS	BA	+/-
0	Demond Robinson F	18:17	3-5	0-0	0-0	1	1	2	3	2	6	0	0	2	0	0	-9
1	Terrell Burden G	33:23	5-14	0-1	4-4	1	3	4	1	6	14	3	4	2	0	2	9
3	Chris Youngblood G	34:39	7-12	2-5	0-0	3	1	4	0	1	16	2	1	2	0	0	5
22	Spencer Rodgers G	31:03	3-9	1-2	1-3	0	6	6	2	3	8	0	0	1	0	0	4
24	Quincy Ademokoya G	21:00	2-4	1-3	5-6	1	4	5	1	3	10	1	0	0	0	0	13
5	Brandon Stroud	19:09	1-4	0-1	2-2	0	3	3	3	3	4	1	2	1	0	0	-9
10	Alex Peterson	11:02	0-1	0-0	0-0	0	1	1	1	0	0	1	1	0	1	0	4
13	Kasen Jennings	14:18	0-2	0-1	0-0	0	0	0	2	1	0	1	0	0	0	0	-3
2	Simeon Cottle	06:37	0-0	0-0	0-0	0	0	0	0	0	0	0	1	1	0	0	-6
4	Cole LaRue	10:32	3-6	2-2	0-0	0	0	0	1	1	8	1	0	0	0	0	7
Tear	n					2	1	3			0		0				
Tota	ıls		24-57	6-15	12-15	8	20	28	14	20	66	10	9	9	1	2	3

T	Shooti	ng By Pe	riod
1	1st FG%	13-27	48.1%
1	3PT%	3-7	42.9%
ı	FT%	8-8	100%
ı	2 nd FG%	11-30	36.7%
	3PT%	3-8	37.5%
ı	FT%	4-7	57.1%
	GM FG%	24-57	42.1%
ı	3PT%	6-15	40.0%
	FT%	12-15	80.0%
1	Dead	Rall Rebo	unds: 1.0

vcu -	- 64		Re	cord: 4-	2													
				FG	3P	FT	Re	bou	nds	Fo	uls	TP	40	то	ст	Blo	cks	+/-
NO.	Name		Min	M-A	M-A	M-A	OR	DR	TOT	PF	FD	11-	AS	10	31	BS	BA	+/-
0	Jamir Watkins	F	05:55	0-1	0-0	0-0	0	2	2	1	0	0	0	1	0	0	0	-9
4	Jalen DeLoach	F	26:39	3-6	0-0	0-2	2	5	7	3	3	6	2	2	1	3	0	7
30	Brandon Johns Jr.	F	25:31	2-5	0-2	4-4	3	4	7	3	2	8	0	0	0	2	0	8
2	Zeb Jackson	G	34:27	2-7	0-2	5-6	0	1	1	2	3	9	4	2	1	0	2	3
23	Jayden Nunn	G	36:26	7-11	2-4	8-12	0	1	1	3	10	24	1	2	1	1	1	7
24	Nick Kern		17:32	2-4	0-0	1-2	2	1	3	3	1	5	0	3	1	0	0	7
35	David Shriver		19:17	1-5	1-5	2-3	0	1	1	3	1	5	1	1	1	0	0	-2
33	Josh Banks		16:12	1-4	1-3	4-4	0	1	1	0	3	7	0	1	1	0	0	-2
11	Christian Fermin		05:04	0-0	0-0	0-0	0	2	2	0	0	0	0	1	0	0	0	-3
10	Toibu Lawal		03:29	0-0	0-0	0-0	0	1	1	0	0	0	0	0	0	0	0	-4
5	Alphonzo Billups III		09:28	0-1	0-0	0-0	0	0	0	2	0	0	0	0	0	0	0	3
Tear	am					•	1	2	3			0		1				
Tota	ls			18-44	4-16	24-33	8	21	29	20	23	64	8	14	6	6	3	3

Shoot	ting By Pe	eriod
1 st FG%	7-24	29.2%
3PT%	1-10	10.0%
FT%	13-18	72.2%
2 nd FG%	11-20	55.0%
3PT%	3-6	50.0%
FT%	11-15	73.3%
GM FG%	18-44	40.9%
3PT%	4-16	25.0%
FT%	24-33	72.7%

	recinical FoulsNONE																
lerc	er - 63	Re	cord: 4-	5													
			FG	3P	FT	Re	bou	ınds	Fo	uls	ΤP	AS	то	ст	Blo	cks	+/-
NO.	Name	Min	M-A	M-A	M-A	OR	DR	TOT	PF	FD	11	AS	10	31	BS	BA	+/-
5	Jalyn McCreary	F 16:40	5-9	0-0	0-0	1	1	2	5	1	10	0	2	1	0	0	1
1	Kamar Robertson	31:37	3-9	1-4	2-2	0	2	2	2	2	9	1	1	1	1	1	-10
2	Michael Zanoni	26:47	2-3	2-3	0-0	0	2	2	1	0	6	0	0	0	0	0	-4
11	Luis Hurtado	29:43	6-9	0-2	3-6	2	10	12	3	4	15	5	5	1	0	0	1
25	Shawn Walker Jr.	32:11	6-10	1-2	3-3	1	1	2	1	3	16	3	1	0	0	0	-1
0	Jah Quinones	23:29	0-2	0-1	0-0	0	0	0	2	0	0	1	2	1	0	0	-3
10	Jordan Jones	13:35	0-1	0-1	0-0	0	3	3	2	1	0	1	1	0	0	0	1
32	David Craig	21:40	3-7	0-0	1-2	2	8	10	2	3	7	1	4	0	1	0	2
14	TJ Grant	04:18	0-0	0-0	0-0	0	0	0	2	0	0	0	0	0	0	0	-2
Tear	n					1	0	1			0		0				
Tota	ils		25-50	4-13	9-13	7	27	34	20	14	63	12	16	4	2	1	-3
						•			•			T	echr	nical	Fou	ls::N	ONE

Shooti	ng By Pe	riod
1 st FG%	10-21	47.6%
3PT%	3-7	42.9%
FT%	4-6	66.7%
2 nd FG%	15-29	51.7%
3PT%	1-6	16.7%
FT%	5-7	71.4%
GM FG%	25-50	50.0%
3PT%	4-13	30.8%
FT%	9-13	69.2%
Dead	Ball Rebo	unds: 2, I

	KEN	MER
Biggest lead	15 (2 nd 12:54)	8 (1 st 6:16)
Best Scoring Run	21(2 nd 19:40)	7(1st 6:16)
Lead Changes	1	
Times Tied	4	
Time with Lead	22:51	14:50

Points from	KEN	MER	Period	by Pe	eriod S	coring
Turnovers	13	4		1st	2nd	TOT
Paint	26	36	KEN	37	29	66
Second Chance	10	6	KEN	3/	29	ьь
Fast Breaks	11	4	MER	27	36	63
Bench	12	7	WER	27	30	63

		10"44	4-10	24.00	٥	21	23	20	20	5	0	<u>+</u>	٥	Ü	٥	3	ı
											Te	chn	ical	Foul	s::N	ONE	
Owls	Rams	3 =					-	_							_		

	Owls	Rams							
Biggest lead	et	nd	Points from	Owls	Rams	Period b	y Pe	riod S	corin
biggest lead	9 (1 st 3:08)	3 (2 0:01)	Turnovers	12	19		1st	2nd	TOT
Best Scoring Run	6(2 nd 13:57)	9(2 nd 2:02)	Paint	28	22				
Lead Changes	1		Second Chance	8	7	Owls	34	27	61
Times Tied	3	3	Fast Breaks	5	8		28	36	64
Time with Lead	37:17	01:18	Bench	18	17	Rams	26	36	64



Official Basketball Box Score - Final Kennesaw St. at Charleston So.

Officials: A.J. Desai, Mark Schnur, Ben Stirt

			FG	3P	FT	Rebounds Foul		Fouls			то	СТ	Blo	cks			
NO.	Name	Min	M-A	M-A	M-A	OR	DR	TOT	PF	FD	IP	AS	10	31	BS	BA	+/-
0	Demond Robinson F	24:40	5-8	0-1	0-4	1	5	6	2	3	10	0	1	5	3	0	8
1	Terrell Burden G	26:26	2-4	1-1	4-6	0	0	0	3	4	9	3	5	3	0	0	12
3	Chris Youngblood G	19:26	4-9	3-5	5-5	0	2	2	2	5	16	2	3	0	1	1	10
5	Brandon Stroud G	25:38	2-4	1-1	3-7	1	5	6	3	3	8	5	1	0	0	0	9
22	Spencer Rodgers G	32:36	2-10	1-7	2-3	0	1	1	2	2	7	2	1	1	0	1	2
13	Kasen Jennings	30:17	2-3	1-2	0-0	0	2	2	1	2	5	3	0	2	1	0	8
24	Quincy Ademokoya	12:03	3-5	3-5	0-0	1	1	2	1	1	9	0	2	0	0	0	4
2	Simeon Cottle	13:34	1-2	1-1	3-4	0	2	2	1	3	6	1	0	0	0	0	-1
10	Alex Peterson	11:48	2-5	0-0	0-0	1	2	3	1	1	4	1	0	0	1	0	6
4	Cole LaRue	03:32	1-1	0-0	0-0	0	0	0	2	0	2	0	2	0	0	0	-3
Tear	n	•	•			2	2	4			0		0				
Totals 24-51 11-23 17-2						6	22	28	18	24	76	17	15	11	6	2	11
												Te	chni	cal	Foul	s::NO	ONE

Shooti	ng By Pe	riod
1 st FG%	13-28	46.4%
3PT%	6-13	46.2%
FT%	10-12	83.3%
2 nd FG%	11-23	47.8%
3PT%	5-10	50.0%
FT%	7-17	41.2%
GM FG%	24-51	47.1%
3PT%	11-23	47.8%
FT%	17-29	58.6%

Charleston So 65	Record: 2-6

			FG	3P	FT	Re	bou	ınds	Fo	uls	TP	۸c	то	ет	Blo	cks	+/-
NO.	Name	Min	M-A	M-A	M-A	OR	DR	TOT	PF	FD	11	АЗ	10	31	BS	BA	+/-
-1	Kalib Clinton F	17:24	0-2	0-0	0-2	1	2	3	3	1	0	1	4	0	0	0	4
14	Taje' Kelly F	26:32	4-6	0-0	5-6	2	0	2	4	4	13	0	2	3	0	1	-2
4	Tyeree Bryan G	26:46	9-13	3-4	2-3	2	2	4	2	2	23	1	1	0	1	0	-5
12	Claudell Harris Jr. G	33:57	4-12	1-5	3-5	0	6	6	3	5	12	1	3	1	0	3	-5
13	Tahlik Chavez G	25:41	2-9	1-6	0-0	0	8	8	4	0	5	2	2	0	0	0	-12
2	Emorie Knox	25:09	1-2	0-1	0-0	1	3	4	4	3	2	5	4	1	1	0	-6
55	Tres Berry	16:02	1-5	0-2	2-2	0	2	2	1	3	4	0	2	1	0	1	-9
34	Cheikh Faye	06:59	1-1	0-0	0-0	0	0	0	2	0	2	0	1	1	0	0	-2
21	Imajae Dodd	05:00	0-0	0-0	0-0	1	2	3	0	0	0	1	1	0	0	0	-12
0	Gaddis Heath III	08:02	0-3	0-0	0-0	1	1	2	1	0	0	0	0	0	0	1	-9
24	Reginald Duhart Jr.	08:28	2-2	0-0	0-0	1	1	2	0	0	4	0	1	1	0	0	3
Tear	n	•	•	•	•	2	1	3			0		1				
Tota	ils		24-55	5-18	12-18	11	28	39	24	18	65	11	22	8	2	6	-11
												T	achn	leni	Fou	le…NI	ONI

_										
	Shooting By Period									
1 st	FG%	12-25	48.0%							
	3PT%	3-8	37.5%							
	FT%	2-3	66.7%							
2 nd	FG%	12-30	40.0%							
	3РТ%	2-10	20.0%							
	FT%	10-15	66.7%							
GM	FG%	24-55	43.6%							
	3PT%	5-18	27.8%							
	FT%	12-18	66.7%							

Dead Ball Rebounds: 3, 0

	KSU	CSU		
Biggest lead	19 (2 nd 14:40)	1 (1 st 15:55)		
Best Scoring Run	10(1st 4:39)	6(2 nd 19:48)		
Lead Changes	2			
Times Tied	0			
Time with Lead	37:29	00:38		

Points from	KSU	CSU	P	Period by Period Scoring					
Turnovers	21	10	ır		1st	2nd	TOT		
Paint	26	22	П		42	34	76		
Second Chance	6	5		KSU					
Fast Breaks	20	12	Ι.	CSU	29	36	65		
Rench	26	12	Ш'	COU	25	30	65		



TV/RADIO CHART



#0 - DEMOND ROBINSON 6-8 • Senior • Forward Montgomery, Ala.




#1-TERRELL BURDEN 5-10 • Senior • Guard Smyrna, Ga.




#2 - SIMEON COTTLE 6-1 • Freshman • Guard College Park, Ga.




#3 - CHRIS YOUNGBLOOD 6-4 • Junior • Guard Tuscaloosa, Ala.




#4 - COLE LARUE 6-9 • Junior • Forward Mobile, Ala.



#5 - BRANDON STROUD 6-6 • Junior • Guard Atlanta, Ga.




#10 - ALEX PETERSON 6-6 • Senior • Forward Tappahannock, Va.




#13 - KASEN JENNINGS 6-3 • Junior • Guard Atlanta, Ga.




#15 - YVES NKOMBA 6-11 • Junior • Center Leeds, England



#21 - ARMANI HARRIS 6-6 • Senior • Forward Brooklyn, N.Y.



#22 - SPENCER RODGERS 6-4 • Senior • Guard Buford, Ga.



#23 - AHMAD JOHNSON 6-4 • Junior • Guard Punta Gorda, Fla.



#24 - QUINCY ADEMOKOYA 6-6 • Junior • Guard Blooming, Ill.



#30 - MATT BROWN 6-5 · Sophomore · Guard Stockbridge, Ga.



#31 - CHARLES STONE 6-2 • Freshman • Guard Columbus, Ga.



#33 - ERIC HOLLAND 5-8 • Freshman • Guard Rome, Ga.