SAN DIEGO STATE BASKETBALL

15 NCAA Tournament Appearances (10 times in last 14 years) • Record 16-Time Mountain West Conference Champion

Contact: Richard Stern, Assistant Athletic Director - Media Relations (e-mail: rstern@sdsu.edu)

LIVE COVERAGE

TV/Stream: CBS Sports Network

Rich Waltz (play-by-play) Bob Wenzel (analyst) Jason Lewis (producer)



Aztec Radio Network: San Diego Sports 760

(pregame starts at 7:30 p.m. PT) Ted Leitner (play-by-play) Jon Schaeffer (pre, half, post)



Live Stats: GoAztecs.com

SiriusXM: Channel 81 SiriusXM App: Channel 81

SCHEDULE / RESULTS

Record: 14-3 | Home: 8-0, Away: 3-3, Neutral: 3-0 MW Record: 3-1 | Home: 2-0, Away: 1-1

IATAA L	vecora	J-1	Home. 2-0, Awuy. 1-1	
<u>Date</u>	SDSU	Орр.	Opponent (TV/Stream)	Time/Results
N.6	17/15		CAL STATE FULLERTON (FS1)	W, 83-57
<u>N.10</u>	17/15		at Brigham Young (ESPN+)	L, 65-74
<u>N.14</u>			LONG BEACH STATE (YurView)	
<u>N.17</u>	rv/rv	rv/rv	^vs. Saint Mary's (ESPN+)	W, 79-54
<u>N.19</u>			^vs. Washington (ESPN2)	
<u>N.25</u>	rv/rv		#vs. California (MWN)	ot-W, 76-67
<u>N.27</u>	rv/rv		POINT LOMA NAZARENE (YurVie	w) W, 71-51
<u>D.1</u>	rv/rv		at UC San Diego (ESPN+)	W, 63-62
<u>D.5</u>	25/rv		at Grand Canyon (ESPNU)	L, 73-79
D.9	25/rv		UC IRVINE (FS1)	W, 63-62
D.19	rv/rv		SAINT KATHERINE (YurView)	W, 91-57
D.21	rv/rv		STANFORD (CBSSN)	W, 74-60
			at Gonzaga (ESPN2)	
	rv/rv			W, 74-47
J.6	rv/rv			
<u>J.9</u>	19/19		*at San Jose State (CBSSN)	
			*at New Mexico (CBS)	
<u>J.17</u>			*NEVADA (CBSSN)	
<u>J.20</u>			*at Boise State (CBS)	11 a.m. MT
J.23			*WYOMING (CBSSN)	6 p.m. PT
<u>J.30</u>			*at Colorado State (CBSSN)	7 p.m. MT
F.3			*UTAH STATE (Fox)	12:30 p.m. PT
F.6			*at Air Force (FS1)	
F.9			*at Nevada (CBSSN)	5 p.m. PT
F.13			*COLORADO STATE (CBSSN)	6 p.m. PT
F.16			*NEW MEXICO (FS1)	7 p.m. PT
F.20			*at Utah State (CBSSN)	
F.24			*at Fresno State (CBSSN)	
F.27			*SAN JOSE STATE (CBSSN)	
M.5			*at UNLV (CBSSN)	
M.8			*BOISE STATE (FS1)	
M.14			+MWT Quarterfinal (CBSSN)	
			+MWT Semifinal (CBSSN)	
M.16			+MWT Championship (CBS)	TBA
A Contin	ontal Tiroc	Main Evon	+ / Lac Voanc Nov 1	

- ^ Continental Tires Main Event (Las Vegas, Nev.)
- #- SoCal Showcase (San Juan Capistrano, Calif.)
- r Socal Showcase (Sun Soun Capishano, Cam.) * - Mountain West Game. + - MW Tournament (Thomas & Mack Center. Las Veaas Nev.)

GAME 18 - RETURN TO THE RAFTERS GAME

No. rv/24 SAN DIEGO STATE AZTECS (14-3, 3-1 MW) vs. rv/rv NEVADA WOLF PACK (15-2, 2-1 MW)

Wednesday, January 17 ● 8 p.m. PT/8:05 p.m. PT (tip) ● Steve Fisher Court at Viejas Arena ● San Diego, Calif.



SAN DIEGO STATE

Head Coach: Brian Dutcher Career Record: 165-50 (7th Season) Record at San Diego State: Same Record vs. Nevada: 12-3



NEVADA

SERIES INFORMATION

Home (Viejas Arena)..

MWC Era

Dutcher vs. UNR.

Series: San Diego State leads, 25-7

Away (Lawlor Events Center)

Neutral (Thomas & Mack Center)...

Head Coach: Steve Alford Career Record: 594-322 (29th season) Record at UNR: 85-53 (5th season) Record vs. SDSU: 8-16

SDSU as Top 25 Team..... 4-1 (H: 2-0, A: 1-1, N: 1-0)

vs. Top 25 UNR Team4-2 (H: 2-0, A: 0-2, N: 2-0)

..7-6 (6-5)

5-0 (4-0)

San Diego State leads, 20-4

.12-3 (H: 7-0, A: 2-3, N: 3-0)

OFF THE BOUNCE (through the games of January 15)

- Coming off its first conference setback of the 2023-24 season, San Diego State looks to return to its winning ways in Mountain West play when it hosts Nevada on Wednesday at 8 p.m. PT at Steve Fisher Court at Viejas Arena.
- The Aztecs and Wolf Pack are meeting for the 33rd time, with SDSU owning a 25-7
 advantage in the all-time series. In the Mountain West era, SDSU owns a 20-4 lead
 in the series, including 11-1 at Viejas Arena. (complete list of results between San
 Diego State and Nevada are listed in the column on page 4)
- The Aztecs are 23-3 in their last 26 games immediately following a loss. In situations where a loss is followed immediately by a home game, San Diego State has won 30 consecutive games.
- Having won seven of its last eight games, including a victory at Gonzaga which has lost just twice in the last 92 home games, San Diego
 State enters this week receiving votes in the Associated Press Top 25 and at No. 24 in the Coaches Poll. Since the start of the 2010-11
 season, San Diego State has been ranked in the AP Top 25 for 104 weeks, the most for any Division I program in the state of California.
- Since the start of the 2013-14 season, when the current slate of MW members was finalized, SDSU has a 82-11 (.882) record in Mountain
 West home games, the best mark in the conference. Boise State has the second best record 74-18 (.804).
- Once again San Diego State's metrics rank among the best in the nation. Through the games of January 14, the Aztecs were ranked No.
 25 in the NET, No. 24 in Kenpom, No. 36 in T-Rank, No. 23 in KPI and No. 45 in BPI. San Diego State RPI strength of schedule is No. 5
 and its strength of record is No. 13.
- The Aztecs are among the elite programs in the country and that includes winning on their opponent's floor. Since the beginning of the 2009-10 campaign, SDSU has the fifth best road record in the nation, 104-62 (62.7 percent). Since the start of the 2019-20 campaign, SDSU has lost just 12 times in 45 road games (33-12, 73.3 percent), which is the third fewest in the nation trailing only Gonzaga (5 losses) and Baylor (11 losses) in that time frame and its 73.3 winning percentage in road games is the second best in the nation trailing only Gonzaga (29-6, 82.9 percent) with one of the Zags' six losses coming at the hands of the Aztecs, 84-74 on Dec. 29, 2023.
- San Diego State enters the Nevada game with a 5-3 record in Quad 1 & 2 games this season, including a 2-3 record in Quad 1 games.
 Its three losses have been on the road at three of the toughest venues to play in for an opposing team. The Aztecs lost at Brigham Young (65-74) in front of its second largest crowd of the season, at Grand Canyon (73-79) in front of its largest crowd and at New Mexico (70-88) in front of the largest crowd it has had since the 2009 season.
- SDSU is 137-9 the last 146 times it has shot better than its opponent and the Aztecs have won 30 straight games when scoring between 80-89 points.
- San Diego State, which won both the 2022-23 Mountain West regular season and tournament titles and reached the league tournament
 championship game for the sixth time in head coach Brian Dutcher's six seasons, looks for its unprecedented 17th Mountain West men's
 basketball title. Entering the 2023-24 season, San Diego State has won nine regular season and seven Mountain West tournament titles.
- San Diego State owns a 122-26 record (82.4 percent) since the start of the 2019-20 campaign. That is the third best record in the nation trailing only Gonzaga (132-18, 88.0 percent) and Houston (130-24, 84.4 percent).

A UNICORN

Below is a list of men's basketball players who, in the history of the NCAA Tournament, have scored the game-winning basket in the Final Four, with his team trailing.

Rk.	Player	Yr.	Time Lef
1.	Lamont Butler	2023	0.0 sec

CLASS OF THE MW

The most men's basketball championships (regular season & tournament) won by current Mountain West teams.

KK.	leam	litles
1.	San Diego State	16
2.	New Mexico	8
3.	UNLV	4
4.	Boise State	3
	Nevada	3
	Utah State	3
	Wyoming	3
8.	Air Force	1
	Colorado State	1
	Fresno State	1

BEST OF THE BEST

Below is a look at the winningest head coaches since the start of the 2017-18 season.

Rk.	Team	W	L	Pct.
1.	Mark Few	197	27	.879
2.	Kelvin Sampson	190	36	.841
3.	Bill Self	182	46	.798
4.	Tony Bennett	164	47	.777
5.	Brian Dutcher	165	50	.767
6.	John Becker	154	49	.759
7.	Casey Alexander	160	51	.758
8.	Scott Drew	157	55	.741
9.	Ritchie McKay	164	58	.739
10.	Matt Painter	163	58	.738

DIEGO STATE PLAYER NOTES

San Diego State Aztecs:

2023-24 Record: 14-3 (H: 8-0; A: 3-3; N: 3-0) 3-1 MW 16-Time MW Champions, 15 Postseason Berths in Last 17 Years

- SDSU has won at least 19 games in 18 straight seasons SDSU has advanced to the postseason in 15 of the last 17 seasons in which a champion was crowned (2006 NCAA, 2007-09 NIT, 2010-15 NCAA, 2016 NIT, 2018, 2021-23 NCAA). SDSU has won 71 of last 76 gms. when leading at the half
- SDSU has won its last 107-of-114 when having a higher FG

5/6

1/2

FT

FT

- SDSU is 4th nationally in winning percentage (.744) since the beginning of the 2005-06 season.
 Since its founding in 1999, no men's basketball program has
- won more Mountain West championships (regular-season and tournament) than San Diego State's 16.
- Since 2006, SDSU's 14 appearances in its conference champi onship game are tied for second most in Division I.

2	Cade Alger Forward, 6-9, 196, SrSQ Oakdale, Calif. (Ripon Christian HS/Seattle U)	2023-24 MW Career H i Saint Katho						Ex, last:	Awarded a scholarship prior to the season after three years as a non-scholarship player After breaking his nose, made season debut vs. PLNU Played in a career-high 9 games in 2022-23 all off the bench Sank his first two career 3-point FGs vs. CSF (11-7-22) & Occidental (12-2-22) A career 47.4 percent FG shooter (9-of-19) Averages 20.0 points, 5.2 rebounds and 1.7 steals per 40 minutes played.
3	Micah Parrish Forward, 6-6, 195, Sr1L Detroit, Mich. (River Rouge HS/Oakland Univ.)	2023-24 MW Career Hi 3x, last: W.						6/8 <u>bs:</u> 12 ,	1st double double as an Aztec (15 pts, 10 rebs) at UCSD (12-1-23) - 5th of career Multiple steals in 45 games (118 total - 2.6/g) 5+ rebs 61 times in 115 career games, incl. 6 games in double digits 19-3 at SDSU w/ 2+ 3FGM One t/o or less in 40 SDSU games (34-6) Shot .400+ in 66-of-115 games Equaled CH w/ 5-3-ptrs vs. CS Fullerton (11-6-23) 2021-22 Horizon League All-Def. Team
1	Jay Pal	2023-24 MW	PPG 5.1 6.8	RPG 3.3 6.3	APG 0.7 0.5	FG .509 6/14	3FG 6/14 2/5	788	SH 15 pts vs. UC Irvine on 4-of-6 FG, incl. 2-of-3 3FGs & SH 4 rebs In last 9 gms shooting 56.3 FG%, 54.5 3FG%, 81.5 FT% - avg. 7.1 pts & 4.4 rebs in 18.8 mins No. 3 in blocks & rebounding in Big South last year Averaged 12.3 pts (58.0% FG)

Forward, 6-9, 185, Sr.-TR Career Highs: Pts: 26, UNC-Asheville (3-5-23) | Rebs: 12, Omaha, Neb. (Omaha Central HS/Campbell) Radford (2-25-23) | Asts: 5, Tennessee State (1-14-21)

5 pts vs. UC Irvine on 4-of-6 FG, incl. 2-of-3 3FGs & SH 4 rebs.... In last 9 gms ing 56.3 FG%, 54.5 3FG%, 81.5 FT% - avg. 7.1 pts & 4.4 rebs in 18.8 mins. in blocks & rebounding in Big South last year... Averaged 12.3 pts (58.0% FG) & 6.9 rebs in 2022-23... 32 starts last season a CH... Prototypical Aztec wing who can run the floor and score from all three levels... 2023 Big South All-Tournament Team.

PPG RPG ΔPG FG 3FG Lamont Butler 2023-24 8.4 1.7 3.4 .409 298 .465 3.3 .500 3/10 10/15 9.8 8.0 Guard, 6-2, 205, Sr.-3L Career Highs: Pts: 23, Wyoming (1-7-23) | Rebs: 7, UNLV Moreno Valley, Calif. (Riverside Poly HS) (2-11-23) | Asts: 7, 2x, last Cal State Fullerton (11-6-23) FT

023 NCAA All-Tournament Team... 2023 NCAA South Reg <u> 2023-24 Preseason All-MW... 2x MW All-Def. Team... Only player in Final Four history</u> <u>w/a game-winning bucket w/team trailing (vs. FAU, 4-1-23)</u>... SDSU is 27-5 when he has 10+ pts... Matched CH w/7 assts vs. CS Fullerton (11-6-23)... SDSU is 48-7 when he has 3+ assists & 28-5 when he has 4+... Is avg. a CH 3.4 assists/gm. this season.

PPG RPG APG FG 3FG **BJ Davis** 2023-24 1/12 1/10 0.1 1.1 0.6 MW 1.0 2.0 0.0 1/2 1/1 Guard, 6-2, 160, Fr.-HS Career Highs: Pts: 5, St. Katherine (12-19-23) | Rebs: 2, 2x, Modesto, Calif. (Modesto Christian HS) Fresno State (1-3-24), | Asts: 1, St. Katherine (12-19-23)

CH 5 pts vs. St. Katherine (12/19)... A 4-star recruit ranked No. 17 PG in the nation by 247Sports.com... Completed HS career with more than 1,400 pts, 500 rebs & 400 assits... As a senior averaged 18.4 pts, 5.8 rebs, 4.4 assists & 1.9 steals... Sac-Joaquin Section Division I champs, named a California All-State third-team honoree, Sac-Joaquin Section co-MVP, and *Sacramento Bee* Player of the Year as a senior.

Demarshay Johnson Jr. Forward, 6-9, 205, So.-SQ Richmond, Calif. (Salesian College Prep)

2023-24 0.5 1.6 0.1 2/4 0/30.0 0.0 0.0 Career Highs: Pts: 8, Occidental (12-2-22) | Rebs: 8, Saint Katherine (12-19-23) | Asts: 1, 2x; last: UC Irvine (12-9-23)

FG

PPG RPG APG

Set CHs in pts (8) vs Occidental (12-2-22), rebs (8) vs. St. Katherine (12/19)... 3-star recruit ranked the No. 27 center in the nation by 247Sports.com... Was 101-12 in his HS career, including a 37-0 record in Tri-County Athletic League contests... Was back-to-back (Fr. & So. yr) CIF North Coast Section Division III champion... In first three HS yrs, Salesian HS finished ranked No. 16, No. 14 & No. 31 nationally, respectively.

Darrion Trammell Guard, 5-10, 175, Sr.-1L (DAIRY-on TRAH-mel) Marin City, Calif. (Saint Ignatius HS/CCSF/Seattle U)

PPG RPG APG FG 3FG FT 2023-24 78 23 19 354 273 784 7.8 2.0 1.5 .364 2/11 5/6 Career Highs: Pts: 39, Abilene Christian (3-11-22) | Rebs: 8, Utah Valley (1-12-22) | Asts: 13, Portland (12-30-20)

A Tournament South Region Most Outsanding Player... 11.2 pts (38.9 FG%), 3. ebs in 2023 NCAA Tourney... Hit GW FT vs. Creighton to send SDSU to Final Four... Has scored in double figures in 6 of last 9 games (incl. SH 17 at Gonzaga) after not getting there in first 7 games this year... In 108 career gms: 10+ point gms: 73; 20+ point gms: 26... 3+ assists in 71 of 108 gms (51-20 record).

laedon LeDee (JAY-din) Forward, 6-9, 240, Sr.-1L Houston, Texas (The Kinkaid School/Ohio State/TCU)

PPG RPG APG FG FT 2023-24 21.6 86 16 561 400 740 .564 1/4 MW 21.8 7.0 2.0 .686 Career Highs: Pts: 34, Washington (11-19-23) | Rebs: 17, Washington (11-19-23) | Asts: 4, New Mexico (1-13-24)

No. 6 scorer in the nation (21.6 ppg)... 27 10+pts gms at SDSU (55 gms) vs. 8 in 79 games at OSU & TCU... Main Event MVP & 4 National Player of the Week honors (11/20)... Shot .500+ in 68 career games/36 as an Aztec... One turnover or less in 113-of-134 gms... 31-5 at SDSU when he has 5+ rebs... 10 career double double, all w/SDSU & 8 in 16 games of the year... No. 1 scorer & No. 2 rebounder in MW.

Reese Waters Guard, 6-6, 212, Jr.-TR Long Beach, Calif. (St. Bernard HS/Southern Calif.)

PPG RPG **APG** FG 2023-24 11.9 4.0 1.4 .432 .419 956 0/1 .280 3/11 43 3.8 8.0 Career Highs: Pts: 24, California (11-25-23) | Rebs: 12, UC Irvine (12-9-23) | Asts: 4, 2x, last: Utah (1-14-23)

> PPG RPG **APG**

PPG RPG APG

<u>lo. 4 FT percentage shooter in the nation .956 (43-of-45)</u>... Posted first career double double (11 pts, 12 rebs) vs. UCI (12/9)... 2nd Aztec w/ 12 rebs in a game w/o an off board since 1999-00... 27 career 10+ pt gms (20-7...9-2 at SDSU)... Double figure scoring in 11-of-17 gms w/ SDSU... 15 starts at SDSU are a career high... 17-4 record when he hits multiple 3-ptrs (7-1 at SDSU)...<u>2022-23 Pac-12 Sixth Player of the Year</u>.

Miles Byrd Guard, 6-7, 185, So.-SQ Stockton, Calif. (Lincoln HS)

2023-24 4.4 2.7 0.7 404 .303 10/13 MW 0.5 8/14 5/7 5.8 3.0 2/3 Career Highs: Pts: 13, New Mexico (1-13-24) | Rebs: 6, Saint Katherine (12-19-23) | Asts: 6, Occidental (12-2-22)

CHs 13 pts at NM (1/13), 6 assts vs. Occidental (12/2/22) equal 2nd most for Frosh in the Dutcher/Fisher era (Chase Tapley 9 assists on 12/31/09)... CH 6 boards vs. St. Katherine (12/19)... Played 4 games last season & 14 so far this year... 4-star prospect <u>rated No. 89 nationally, No. 20 shooting guard & No. 10 overall in Calif.</u>... 1st team All-NorCal, all-state CalHiSports, SacHiSports PoY & Tri-City AL MVP & PoY.

Forward, 6-8, 225, So.-SQ (ee-LIE-zha SAWN-ders) Phoenix, Ariz. (Sunnyslope HS)

2023-24 .298 17/18 6.5 4.5 1.2 .426 1.5 7/18 3/11 4.8 3.8 2/2 Career Highs: Pts: 16, Washington (11-19-23) | Rebs: 8, 2x, last: Washington (11-19-23) | Asts: 3, 3x, last: Saint Katherine (12-19-23)

FG 3FG

CH 17 starts this year.... 4 blocks vs. SMC are a team-high & most since Nathan Mensah swatted five vs. Ala. in the Sweet 16... 1st 10+ scoring gms (3 in total) have come this season... SDSU is 9-0 when he grabs 5+ rebs... 4-star prospect, 1,000-pt scorer 8 McDonald's All-American nominee... As a HS Jr. & Sr., earned back-to-back Conference 6A Player of the Year, 6A Southwest Section Player of the Year.

1st career start vs. UCI (12/9)... No. 12 nationally in off reb/40 mins (6.6/g)... No.

Miles Heide Forward, 6-10, 224, Fr.-HS North Bend, Wash. (Mount Si HS)

PPG RPG APG FG 3FG FT 2023-24 2.2 2.8 0.2 .600 0/3 2/7 2.3 2.3 0.0 4/5 0/1 Career Highs: Pts: 5, Fresno State (1-3-24) | Rebs: 9, St.

32 power forward in the nation by 247Sports.com... 2022-23 4A KingCo Player of the Year... As a sr. averaged 17.4 pts (.687 FG), 13.4 rebs, 2.0 blks... In 3 varsity seasons (not including 2020-21 due to COVID-19 pandemic) was 76-9, incl. 44-1 in league play & won 3 4A KingCo titles... State champs in 2020, runner up in 2022 & 4th in 2023. Katherine (12-19-23) | Asts: 2, Long Beach State (11-14-23)

7th year Head Coach / 165-50 • 25th season at SDSU / 35th seasons overall

(HIGH-dee)

The only first year coach in the country to guide his team to the NCAA tournament in 2017-18 season.

At least 21 victories in each of his first 6 seasons as HC. A member of all of SDSU's record 16 MW championships. Helped Michigan to 3 NCAA national championship game

- appearances, incl. the program's first national title in 1989 His teams are 135-10 when owning a higher FG. Pct.
- His teams are 106-9 when the opponent shoots 40 pct. or less from the floor.
- His teams are 91-10 at home & 64-5 in its last 69 hm gms.

SCHE	SCHEDULE/RESULTS						
Date	Opponent (Television/Stree	ım)	Note				
Oct. 30	CSU SAN MARCOS (exhibition)	W, 81-50	» The Aztecs and Cougars met for the first time despite being only 31 miles apart, and SDSU won its 30th consecutive exhibition game.				
Nov. 6	CAL STATE FULLERTON (FS1)	W, 83-57	» San Diego State is 24-10 all-time against CSF; on its home floor SDSU is 15-4 against the Titans, incl. an 80-57 victory last season.				
Nov. 10	at Brigham Young (ESPN+)	L, 65-74	» San Diego State is 4-31 in games at the Marriott Center; overall Coach Dutcher is 3-3 vs. the Cougars.				
Nov. 14	LONG BEACH STATE (YurView)	W, 88-76	» SDSU is 22-10 at home against the Beach, including wins in 10-of-the last 11 at home since 1978 & are 8-0 in the Dutcher/Fisher Era vs. LBSU.				
Nov. 17	^vs. Saint Mary's (ESPN+)	W, 79-54	» Aztecs are one of two teams since the start of 2010-11 to hand Saint Mary's multiple 23 point or worse losses (also: Gonzaga)				
Nov. 19	^vs. Washington (ESPN2)	ot-W, 100-97	» SDSU & Washington are tied 3-3 in the all-time series, and the Aztecs move to 2-0 in the program's last two meetings.				
Nov. 25	#vs. California (MWN)	ot-W, 76-67	» The Aztecs are 8-6 vs. California all-time incl. three neutral site wins.				
Nov. 27	POINT LOMA NAZARENE (YurView)	W, 71-51	» San Diego State is 10-5 all-time vs. PNLU, but 9-1 at home against the Sea Lions. Since moving to DI, SDSU is 3-0 w/a 19-pt win margin vs. PNLU.				
Dec. 1	at UC San Diego (ESPN+)	W, 63-62	» SDSU leads 14-0 in the all-time series and is 3-0 w/ UCSD as a Division I opponents, including 1-0 at UC San Diego.				
Dec. 5	at Grand Canyon (ESPNU)	L, 73-79	» Return game from 2019; Aztecs trail 1-4 in the series incl. losses of 74-79 (12-7-16) & 73-79 (12-5-23) in appearances at GCU.				
Dec. 9	UC IRVINE (FS1)	W, 63-62	» SDSU is 13-7 all-time & 9-3 in home games vs. the Anteaters, but have met only three since 1997, all Aztec victories.				
Dec. 19	SAINT KATHERINE (YurView)	W, 91-57	» SDSU is 3-0 vs. the Firebirds and and has won those games by an average of 53.0 points.				
Dec. 21	STANFORD (CBSSN)	W, 74-60	» SDSU is 2-4 vs. the Cardinal with the Aztecs winning both matchups against Stanford in the two games played since 1997.				
Dec. 29	at Gonzaga (ESPN2)	W, 84-74	» SDSU leads the series 3-2 w/ the Aztecs going 2-1 in games in Spokane. SDSU is 2-0 in its last two meetings, both w/ Gonzaga nationlly ranked.				
Jan. 3	*FRESNO STATE (FS1)	W, 74-47	» SDSU leads 71-56 in the all-time series; 27-point win is the 2nd-highest in the series for SDSU which has won nine straight vs. FS				
Jan. 6	*UNLV (CBS)	W, 72-61	» Aztecs are 9-1 in the last 10 vs. UNLV in VA; Had gone 342 days w/o a loss & had a 26-game win streak snapped by UNLV in Viejas (2-22-20).				
Jan. 9	*at San Jose State (CBSSN)	W, 81-78	» SDSU has won 12 straight (regardless of location), and is 6-4 at The Event Center, but just 14-26 in San Jose against the Spartans.				
Jan. 13	*at New Mexico (CBS)	L, 70-88	» Aztecs' last 3 games at NM; a 28-point win (85-57 on 1-29-20), SDSU's largest in The Pit in 43 games & Butler's buzzer-beater last year & this season				
Jan. 17	*NEVADA (CBSSN)	8 p.m. PT	» SDSU is 11-0 vs. Nevada in Viejas Arena in the MW era and is 13-1 all-time at home vs. the Wolf Pack.				
Jan. 20	*at Boise State (CBS)	11 a.m. MT	» SDSU is 4-7 all-time in Boise incl. a 60-66 loss last year in one of the team's only two true road losses.				
Jan. 23	*WYOMING (CBSSN)	6 p.m. PT	» Aztecs are 31-11 vs. the Cowboys in San Diego incl. 18-5 in VA. SDSU has won 15 straight in VA and has not lost at home since 2007 vs. Wyo.				
Jan. 30	*at Colorado State (CBSSN)	7 p.m. MT	» SDSU is 12-5 in its last 17 at CSU incl. a 4-1 record in Moby Arena in the last five & 3 of those 4 Aztec wins have been by double digits.				
Feb. 3	*UTAH STATE (Fox)	12:30 p.m. PT	» SDSU is 9-0 vs. Utah State at home since the Aggies joined the MW in '13-14 & seven of those nine wins are by double digits.				
Feb. 6	*at Air Force (FS1)	8:30 p.m. MT	» The Aztecs are 24-17 all-time at USAFA; Aztecs are 7-2 in the last nine visits to Clune Arena, including wins in its last four in a row, all by double digits.				
Feb. 9	*at Nevada (CBSSN)	5 p.m. PT	» Last year's loss in Reno snapped a 9-game win streak, regardless of location; Overall SDSU is 7-6 in games in Reno & 6-5 in Lawlor.				
Feb. 13	*COLORADO STATE (CBSSN)	6 p.m. PT	» SDSU has won 11 of the last 13 regardless of location & swept (3-0) last season's meetings; 20-4 vs. Colorado State all-time in Viejas Arena .				
Feb. 16	*NEW MEXICO (FS1)	7 p.m. PT	» The Aztecs 19.4 average margin of victory since 2019-20 is largest by any opponent in at least 25 years; 7-2 in last nine vs. UNM at home.				
Feb. 20	*at Utah State (CBSSN)	7 p.m. MT	» SDSU is 5-4 at USU in the MW era & snapped the Aggies 3-game win streak in Logan, its longest losing streak on the USU home floor.				
Feb. 24	*at Fresno State (CBSSN)	7 p.m. PT	» SDSU is 10-4 in Save Mart Center and has won the last five including a 45-43 rock fight-win last year in Fresno.				
Feb. 27	*SAN JOSE STATE (CBSSN)	8 p.m. PT	» The Aztecs are 32-8 all-time vs. SJSU at home incl. 12-0 at VA and are 18-1 in their last 19 regardless of location, including 11 in a row.				
March 5	*at UNLV (CBSSN)	8 p.m. PT	» Aztecs 21-2 in last 23 vs. UNLV (any location); SDSU 13-1 in its last 14 games vs. UNLV at Thomas & Mack Center				
March 8	*BOISE STATE (FS1)	7 p.m. PT	» San Diego State is 8-3 all-time at home against the Broncos & its 20-pt loss at VA last year, is its second worst MW road loss since 2013-14.				
	n West Championship (Thoma	•					
	First Round (MWN)	TBA	» The Aztecs will be in search of their eighth Mountain West tournament championship.				
	Quarterfinal (CBSSN)	TBA	» San Diego State has won tourney titles in 2002, 2006, 2010, 2011, 2018, 2021 & 2023.				
	Semifinal (CBSSN)	TBA	» SDSU is 40-16 (.714) all-time at the MW Championship, representing the best overall record in league history.				
	Championship (CBS)	TBA	» San Diego State has won a Mountain West-high 16 conference crowns (regular season, tournament).				
^ - Contino	untal Tires Main Event (Las Vegas Nev.)		(San Juan Capistrana Calif 1 * Majuntain Wast gama MW hya datas ara Saturday January 27 and March 2 SDSII will play signals MW games vs. Wyoming and at hir Force All				

^ - Continental Tires Main Event (Las Vegas, Nev.). # - SoCal Showdown (San Juan Capistrano, Calif.). * - Mountain West game. MW bye dates are Saturday, January 27 and March 2. SDSU will play single MW games vs. Wyoming and at Air Force. All times local to the site. Games and times are subject to change.

- At New Mexico, senior forward Jaedon LeDee led the Aztecs with 15 points, added six rebounds and a career-high four assists. It was the
 16th time in 16 games this year he has reached double figure scoring and the 35th time in his career. Twenty-seven of his 35 double digit
 scoring games have come in the 55 games he has played for San Diego State. He led the team in scoring for the 12th time this season.
- Sophomore guard Miles Byrd reached double figure scoring, 13 points, for the first time in his college career and led the squad with three
 triples and two steals.
- Senior guard Darrion Trammell scored 12 points at New Mexico, his sixth double-digit game of the year and 73rd of his college career.
 Trammell passed the 1,500-career point milestone (1,507 points) and is one of two active players who stand 5-11 or less to have reached the plateau (also: California's Jalen Cone).
- Finishing with seven points, senior guard Lamont Butler passed the 800-point milestone at New Mexico and enters the Nevada game with 805-career points. Butler led the equaled a game-high with five assists and led SDSU in the category. It was the 10th time this year and 32nd time in his career he has paced the team in assists.
- Brian Dutcher is in his seventh season as San Diego State's head coach and his 25th season on the Aztec sidelines. In his six-plus seasons
 as head coach, he has led the Aztecs to five conference titles, six Mountain West championship game appearances, a 165-50 (.767) overall
 record, the 2023 NCAA national championship game, has been named the national coach of the year, and twice the Mountain West Conference
 Coach of the Year.

BIG NOTES

- San Diego State stands at 146-141 in Mountain West road games since the start of the conference and remains the only program in league history with a winning road record in conference play.
- Senior guard Darrion Trammell passed 1,500-career points and is one of two active players who stand 5-11 or less to have reached the
 milestone (also: California's Jalen Cone).
- Forward Jaedon LeDee recorded his second game of at least 30 points and at least 10 rebounds of the season (also: vs. Washington —

MEDIA RELATIONS

MEDIA RELATIONS OFFICE

Fowler Athletics Center 5302 55th Street, Suite 3014 San Diego, CA 92182 Office: 619.594.5547 Fax: 619.582.6541

RICHARD STERN

Assistant Athletic Director - Media Relations

Coaching Staff & Player Interviews E-Mail: rstern@sdsu.edu Office: 619.594.4348

STAY CONNECTED

- Athletics Website: goaztecs.com
- Twitter:@GoAztecs / @Aztec MBB
- Facebook: facebook.com/goaztecs / AztecMBB
- Instagram: @goaztecs / aztec_mbb
- YouTube: youtube.com/goaztecscom

SERIES VS. NEVADA

Series: San Diego State leads, 25-7								
Home (Viejas Arena)13-1 (11-1)								
Away (Lawlor Events Center)7-6 (6-5)								
Neutral (Thomas & Mack Center)								
SDSU as Top 25 Team 4-1 (H: 2-0, A: 1-1,								
vs. Top 25 Nevada Team4-2 (H: 2-0, A: 0-2,								
MWC EraSan Diego State leads, 20-4								
Dutcher vs. Nevada								
Date SD NR Location	Score							
J.2.76 San Diego (SA) W	78-58							
D.14.56 Reno W	80-72							
D.15.56 Reno W	74-64							
<u>D.29.61 San Diego (KI) W</u>	83-62							
D.12.75 N-Salt Lake City (UT) W	86-65							
D.27.75 Reno L	89-90							
D.3.77 San Diego (SA) W	113-88							
N.14.98 San Diego (CA) (so) ot-L	71-76							
D.9.98 Reno L	75-94							
J.23.13 *Reno W	78-57							
F.23.13 *San Diego (VA) (d) W	88-75							
F.8.14 *San Diego (VA) W	73-58							
F.4.15 *Reno W	65-63							
M.7.15 *San Diego (VA) W	67-43							
J.26.16 *Reno W	57-54							
M.11.16 ^N-Las Vegas (SF) W	<u>67-55</u>							
J.4.17 *Reno L	69-72							
<u>F.12.17 *San Diego (VA) (d) W</u>	70-56							
<u>F.10.18 23 *Reno L</u>	58-83							
M.3.18 21 *San Diego (VA) W	79-74							
M.9.18 22 ^N-Las Vegas (SF) W	90-73							
F.20.19 6 *San Diego (VA) (d) W	65-57							
M.3.19 17 *Reno L	53-81							
M.9.19 14 ^N-Las Vegas (SF) W	65-56							
J.18.20 7 *San Diego W	68-55							
F.29.20 5 *Reno W	83-76							
J.7.21 *San Dieo (VA) W	65-60							
J.9.21 *San Diego (VA) (:00) W	69-67							
M.12.21 19 ^N-Las Vegas (SF) W	77-70							
F.6.22 *San Diego (VA) (d) W	65-63							
M.5.22 *Reno W	79-78							
J.10.23 23 *San Diego (VA) (d) W	74-65							
J.31.23 22 *Reno L	66-75							

d - day; so - season opener; SA - Sports Arena; CA - Cox Arena; VA - Viejas Arena; KI - San Diego Kiwanis Christmas Tournament; UT - Utah Classic; SF - Semifinal; N - Neutral site; * - conference game; ^ - conference tournament; 0:00 - The time denotes when a game-winning shot, within the final 10 seconds was made. The number below team name in the top column refers to Associated Press ranking at game time.

- 11/19/23) at San Jose State and is one of two players in the country who have accomplished the feat twice this season (also: Kansas' Hunter Dickinson).
- At San Jose State, Jaedon LeDee had San Diego State's eighth game of at least 30 points and at least 10 rebounds since the start of
 the 1996-97 campaign. LeDee and Jamaal Franklin have done it twice (Franklin did it on 2/25/12 vs. Colorado State and on 3/3/12
 vs. TCU).
- With their 72-61 victory over UNLV, the Aztecs won their 14th straight home game and have won 45 of their last 47 home games (45-2), 63 of their last 68 (63-5) and 72 of their last 78 (72-6).
- SDSU improved to 47-5 (.904) in their last 52 Mountain West home games and 27-2 (.931) in their last 29 MW home contests, following
 its win over UNLY.
- San Diego State's 27-point win against Fresno State was its largest margin of victory of the season against a Division I opponent and largest since a 34-point triumph over Kennesaw State on Dec. 12, 2022 (W. 88-54).
- The Aztecs improve to 46-5 (.902) in their last 51 Mountain West home games and 26-2 (.929) in their last 27 MW home contests.
- The Aztecs snap Gonzaga's 59-game home winning streak against non-conference opponents (last loss was a 71-66 setback against UCLA on Dec. 12, 2015).
- SDSU hands Gonzaga its second home loss in its last 90 games (88-2) (since Jan. 27, 2018).
- The Aztecs hand Gonzaga their largest home loss since an 11-point setback on Dec. 8, 2012 vs. No. 13 Illinois.
- Gonzaga had gone 173 straight home games without losing by 10 or more points prior to the Aztecs 84-74 win, which was the second-longest active streak in the country since at least the 1996-97 season.
- Gonzaga has now lost by 10 or more points at home just three times since the 2007-08 campaign.
- San Diego State improves to 12-9 (.571) under Brian Dutcher against AP Top-25 teams. The Aztecs were 29-98 (.228) against AP Top-25 teams prior to Dutcher taking over as head coach in 2017-18.
- San Diego State has won 63 of its 68 home games (62-5) since the start of the 2019-20 season, and its five home losses are tied for the
 third fewest in the nation in that time frame.
- The 14-point victory over Stanford is the Aztecs largest over a Pac-12 opponent since beating No. 20 UCLA by 15 points (73-58) on Nov. 5, 2020.
- San Diego State committed just seven turnovers in the game against Stanford. In its three games against Pac-12 opponents this season, SDSU has only 20 turnovers (6.7 per game) while its three Pac-12 opponents have 43 (14.3 per game).
- Against Saint Katherine, junior guard Reese Waters became the first Aztec since at least the 1996-97 season to score 15 points in a
 game with multiple assists and no turnovers in 16 or less minutes.
- Micah Parrish (15 points, 10 rebounds) and Jaedon LeDee (13 points, 10 rebounds) finished the UC San Diego game with double doubles. It marked the 54 time since 1979 that two Aztecs had a double double in the same game and first since Winston Shepard (20 points, 10 rebounds) and Malik Pope (10 points, 12 rebounds) did it against Washington on March 21, 2016, in the second round of the 2016 NIT.
- Reese Waters was named the SoCal Showcase MVP; scored a career-high 24 points and grabbed a career-best seven rebounds while also
 going 10-of-10 from the charity stripe vs. California.
- Against Washington, Jaedon LeDee became the first Aztec since at least 1996-97 to have at least 34 points and 17 rebounds in a game
 and is the only player in Mountain West history to do it and shoot at least 50.0 percent.
- Following the Washington game, Jaedon LeDee was the second Division I player over the last 10 seasons to score 20+ points on at least 55.0 percent shooting in the first five games of a season, joining Obi Toppin in 2019-20 enroute to the Wooden Award.
- San Diego State won the Continental Tire Main Event (CTME) championship and has won the tournament title in three of its four appearances in MTEs in Las Vegas. (also: 2010 Las Vegas Holiday Hoops Classic & 2019 Continental Tire Las Vegas Invitational and was the runner up at the 2015 Continental Tire Las Vegas Invitational).
- Jaedon LeDee was named the Tournament MVP and along with Micah Parrish were selected for the all-tournament team at the
 Continental Tire Main Event.
- A day after being named the CTME Most Valuable Player, LeDee was honored as the Mountain West Player of the Week and earned
 National Player of the Week distinction by NCAA March Madness National, the Lute Olson Award, Oscar Robertson Award and ESPN.

CLOSING GAMES OUT

San Diego State is one of the elite teams when it comes to closing out opponents and chalking up the wins.

- SDSU is 11-0 this year, 147-10 under Brian Dutcher and 400-14 in its last 414 games in which it has a lead with five minutes to play.
- The Aztecs have won 13 in a row in games that have been decided by one possession or which have gone into overtime.
- Since Brian Dutcher took control of the program (since the start of the 2017-18 season), San Diego State has won 23 of 35 games (23-12) which have been decided by one possession or which have gone into overtime.

GOOD LOSSES

If there is anything that represents a good loss, then the Aztecs have got three of them.

- San Diego State has lost three times this year and each of the losses have come on the road and against Quad 1 opponents.
- The Aztecs losses are at Brigham Young (65-74, Nov. 10). Grand Canvon (73-79 on Dec. 5) & at New Mexico (70-88 on Jan. 13).
- Among teams in the top 25 of the NET, through the games of Jan. 14, who have played at least five Quad 1 games, San Diego State's
 three losses are tied for the second fewest behind Houston, Purdue, Connecticut, Baylor, Kansas & Dayton's two Quad 1 losses.

LEDEE GARNERS INCLUSION ON MID-SEASON NATIONAL PLAYER OF THE YEAR WATCH LISTS

Senior forward Jaedon LeDee received national recognition when both the Lute Olson and John R. Wooden Awards released their mid-season watch lists and LeDee earned inclusion on both.

A senior out of Houston, LeDee is the nation's fifth leading scorer, averaging 22.0 points per game, and ranks in the top-20 nationally in six additional statistical categories, including No. 9 in free throw attempts (128), No. 12 in points (330), free throws (94) and double doubles (8). In addition, he is No. 17 in field goals (113), and No. 19 in offensive rebounds per game (3.60).

LeDee has scored in double figures in each of his 15 appearances this season, reached 20 points in 10 of those contests, and totaled 30-plus points twice. He is one of two players in the nation who have multiple 30-plus point, 10-plus rebound games (also: Kansas' Hunter Dickinson). He has led the Aztecs in scoring in 11 games, in rebounding 12 times and in assists twice.

Sponsored by the Los Angeles Athletic Club and chosen by a poll of national college basketball experts based on their performances during the 2023-24 season thus far, the list comprises 25 student-athletes who are front-runners for the sport's most prestigious honor, the John R. Wooden Award. The winner of the Award will be announced following the NCAA Tournament in April.

The Lute Olson Award is named in honor of Hall of Fame coach Lute Olson, who won 776 games in 34 seasons, and was enshrined in

the Naismith Memorial Basketball Hall of Fame in 2002. The recipient of the award is determined by a 10-member voting committee, which consists of current and former head coaches, as well as two senior staff members of collegeinsider.com. The Lute Olson Award winner will be announced at the 2024 Final Four in Phoenix, Ariz.

AZTECS RECEIVING VOTES IN THE AP AND NO. 24 IN COACHES POLL

Winners of seven of its last eight, including a 10-point victory at Gonzaga, which had only lost twice in its last 92 home games, the San Diego State men's basketball team is receiving votes in the Associated Press Top 25 and slots in at No. 24 USA Today Coaches Poll. SDSU totaled 153 votes in the AP poll and is the 27th team in the rankings and 102 in the Coaches poll and is one of two Mountain West programs to be ranked this week.

San Diego State has been ranked for 104 weeks since the start of the 2010-11 season, more than any other program in the state of California in that time frame.

CALIFORNIA DREAMIN' FOR SDSU...CALIFORNIA NIGHTMARE FOR IN-STATE OPPONENTS

- Since the start of the Coach Dutcher/Fisher era (1999-2000), the Aztecs are 142-35 (.802) against 24 of the other 25 current Division I schools in California (SDSU has not played Cal Baptist), and have a winning record against all but four of those 24 opponents.
- In the last 103 home games against those 24 opponents, San Diego State is 92-11 (.893).
- In program history against the 24 schools, the Aztecs are 476-325 (.594) overall.

San Diego State is 9-0 against in-state competition this year, having already defeated Cal State Fullerton, Long Beach State, Saint Mary's, California, UC San Diego, UC Irvine, Stanford, Fresno State, at San Jose State, with games at Fresno State (2/24) and vs. San Jose State (2/27) to come.

STREAKS ON THE LINE FOR THE AZTECS ON WEDNESDAY

When the Aztecs play Nevada on Wednesday here are the streaks that are on the line for SDSU:

- 44-game win streak when shooting 50 percent or better.
- 31-game win streak when scoring between 80-89 points.
- 31-game win streak when attempting more free throws than its opponent.
- 25-game win streak when holding its opponent 40.0 percent or less shooting from the floor.
- 23-game win streak when wearing its white uniforms.
- 21-game win streak when holding its opponent to under 60 points.
- 21-game win streak when outrebounding its opponent.
- 19-game win streak when leading with five minutes to play.
- 19-game win streak when leading at the half.
- 13-game win streak in games decided by one score (three or fewer points) or which have gone into overtime.
- 11-game win streak against Nevada at Steve Fisher Court at Viejas Arena.
- 6-game win streak in games played on Wednesday.

DUTCHER KEEPS THE PARTY GOING

Brian Dutcher has been on The Mesa for now 25 seasons, 18 of them as the top man on San Diego State Hall of Fame Head Coach Steve Fisher's bench. In that time, he's experienced 551 victories, 16 Mountain West titles and helped the Aztecs to 17 postseason tournaments, including 12 NCAA appearances, a three of Sweet 16 berths (2011, 2014, 20223) and last season past the Sweet 16, to the Elite 8, Final Four and 2023 national championship game.

- Since his ascension to the top job, prior to the 2017-18 season, he has captured six Mountain West crowns and guided his team to the championship game in the leggue tournament each of his six years.
- In his inaugural campaign, in 2017-18, he was the only first-year Division I head coach to guide his team to the NCAA Tournament.
- He is the only head coach in program history to win at least 21 games in each of his first six seasons.
- His 151 wins in his first six seasons are a program record for victories in a coach's first six campaigns.
- His 165 wins to date are the most of any head coach who started at his current institution at the start of the 2017-18 season.
- His .767-career winning percentage is the fifth best in the nation since the start of the 2017-18 season (see graphic on page 1).
- At the start of the 2023-24, in a minimum of 100 games coached, Brian Dutcher ranked No. 4 among winningest head coaches nationally with a .763 winning percentage.
- Dutcher is the No. 24-ranked head coach in the nation according to CBSSport.com top-25 and 1 coaches' rating.

KEYS TO VICTORY

- San Diego State is 13-0 this season when leading at the half. (SDSU is 204-24 (.895) in the last 228)
- San Diego State is 12-0 this season when leading with five minutes to play. (SDSU is 401-15 (.964) in the last 416)
- San Diego State 6-2 this season when scoring first. (SDSU is 228-58 (.797) in the last 286)
- San Diego State is 10-0 this season when it outrebounds its opponent. (SDSU is 261-38 (.873) in the last 299)
- San Diego State is 10-0 this season when it attempts more free throws than its opponent. (SDSU is 245-33 (.881) in the last 278)
- San Diego State is 11-1 this season when it shoots a higher field goal percentage. (SDSU is 297-19 (.940) in the last 316)
- San Diego State is 8-0 this season when its opponent shoots 40% or lower. (SDSU is 314-39 (.890) in the last 353)
- San Diego State is 5-0 this season when it holds its opponent to under 60 points. (SDSU is 96-7 (.932) in the last 103)
- San Diego State is 8-2 this season when it commits fewer turnovers than its opponent. (SDSU is 157-29 (.844) in the last 186)

HOW WE WIN

For San Diego State, defense is the calling card. Following the games of Jan. 14, SDSU is ranked No. 23 in KenPom's Adjusted Defensive Efficiency.

- San Diego State has won 108 of its last 117 games (108-9; 92.3 percent) when holding its opponent to less than 60 points.
- San Diego State is 89-4 (95.7 percent) the last 93 times it has outrebounded its opponent.
- San Diego State has won 199 of its last 228 games (199-29; 87.3 percent) when it limits its opponent to 30.0 percent or less from 3-point range.
- In its last 417 games in which it has forced at least 10 turnovers, San Diego State has won 333 times (333-84; 79.9 percent).
- San Diego State is 66-10 (86.8 percent) in its last 76 games in which it had blocked at least three shots.
- San Diego State has won 32 of its last 36 games (32-4; 88.9 percent) when it limits its opponent to five or fewer offensive rebounds.

AZTECS IN THE NCAA TOP-100 (through Jan. 15)

TEAM RANKINGS

W/L Percentage (No. 20)	824
Three-Point Percentage Defense (No. 34)	
Field Goal Percentage Defense (No. 38)	399
Free Throws Made per Game (No. 41)	
Free Throw Attempts per Game (No. 46)	22.6
Scoring Margin (No. 73)	+9.6
Scoring Defense (No. 84)	67.3
Defensive Rebounds per Game (No. 88)	27.06
Turnover Margin (No. 91)	+1.8/g
Turnovers per Game (No. 100)	13.0

PLAYER RANKINGS

Lamont Butler (Guard) Assist-to-Turnover Ratio (No. 50)

2 64-1

ADDIDI TO TOTTIOTOT RUITO (110. 30)	2.0 1.1						
Jaedon LeDee (Forward)							
Points per Game (No. 9)	21.6						
Free Throw Attempts (No. 12)	131						
Double Doubles (No. 14)	8						
Free Throws (No. 12)	97						
Points (No. 18)	345						
Field Goals (No. 22)	119						
Offensive Rebounds per Game (No. 21)	3.44						
Field Goal Percentage (No. 59)	561						
Rebounds per Game (No. 62)	8.6						
Rebounds (No. 71)	138						

Reese Waters (Guard)

MOUNTAIN WEST HOME RECORDS

Below are the home records in MW games since the start of the 2009-10 campaign, or since a school joined the conference. (through the games of Ian. 15)

Rk.	. Team	W	L	Pct.
_1	. San Diego State	109	15	.879
_ 2	. Boise State (11-12)	83	24	.776
_3	. Utah State (*13-14)	66	26	.717
4	. New Mexico	81	32	.717
_5	. Nevada (*12-13)	69	31	.690
_ 6	. Colorado State	81	41	.664
_7	. UNLV	78	45	.634
_ 8	. Fresno State ('12-13)	59	40	.596
9	. Wyoming	62	59	.512
10	. Air Force	50	74	.403
11	. San Jose State (13-14)	21	64	.247

MOUNTAIN WEST ROAD RECORDS

Below are the road records in MW games since the start of the 2009-10 campaign, or since a school joined the conference. (through the games of Jan. 15)

Pct.
.617
.462
.448
.429
.426
.413
.410
.390
.240
.167
.090

2023-24 MW STANDINGS (through Jan. 15)

	Cor	iferer	ice	Ove	rall	
	W	L	Pct.	W	L	Pct
Utah State (16/17)	4	0	1.000	16	1	.941
Boise State	3	0	1.000	12	4	.750
San Diego State (rv/24)	3	1	.750	14	3	.824
Nevada (rv/rv)	2	_1_	.667	15	2	.882
New Mexico (rv/rv)	2	2	.500	14	3	.824
Wyoming	2	2	.500	9	8	.529
Colorado State (rv/rv)	1	2	.333	13	3	.813
UNLV	1	2	.333	8	7	.533
San Jose State	1	3	.250	8	9	.471
Air Force	0	3	.000	7	8	.467
Fresno State	0	3	.000	7	9	.438

AZTECS VS. MOUNTAIN WEST

vs. CURRENT MEMBERSHIP

Record: 432-313 (H: 250-91, A: 143-201, N: 39-21)

Streak: L1 (last: J.13.24 at New Mexico)

	Overall	Home	Away	Nev.	Strk
	W-L	W-L	W-L	W-L	
Air Force	64-24	35-6	24-17	5-1	W8
Boise State	18-11	10-3	4-7	4-1	<u>[1</u>
Colorado State	51-43	30-14	15-27	6-2	W4
Fresno State	71-56	41-20	26-33	3-3	W9
Nevada	25-7	13-1	7-6	5-0	- 11
New Mexico	44-50	28-14	13-31	3-5	<u>L1</u>
San Jose State	48-35	32-8	14-26	2-1	W11
UNLV	43-37	20-13	22-22	1-2	W6
Utah State	18-9	9-1	5-5	4-3	W4
Wyoming	50-41	31-11	13-27	6-3	W10
TOTAL	432-313	248-91	143-201	39-21	

MOUNTAIN WEST PLAYER OF THE WEEK

Nov. 13	Kenan Blackshear, Gr., G, Nevada
	(Freshman) Cam Manyawu, F, Wyoming
Nov. 20	Jaedon LeDee, Sr., F, San Diego State
	(Freshman) JT Toppin, F, New Mexico
Nov. 27	Isaiah Stevens, Gr., G, Colorado State
	(Freshman) JT Toppin, F, New Mexico
Dec. 4	
	(Freshman) Tru Washington, G, New Mexico
Dec. 11	Donovan Dent, So., G, New Mexico
	(Freshman) JT Toppin, F, New Mexico
Dec. 18	Ian Martinez, Sr., G, Utah State
	(Freshman) Dedan Thomas Jr., G, UNLV
Dec. 26	Jarod Lucas, Sr., G, Nevada
	(Freshman) JT Toppin, F, New Mexico
Jan. 2	
	Grest Osobor, Jr., F, Utah State
	(Freshman) Mason Falsley, G, Utah State
Jan. 15	
	(Freshman) IT Tonnin F New Mexico

2023-24 MW PREDICTED ORDER OF FINISH

Place	Team	Points (1st place votes)
1.	San Diego State	333 (25)
2.	Boise State	299 (4)
3.	New Mexico	278 (1)
4.	Nevada	240 (1)
5.	Colorado State	218
6.	UNLV	199
7.	San Jose State	124
8.	Fresno State	115
9.	Utah State	105
10.	Wyoming	74
_11.	Air Force	61

- San Diego State is 67-17 (79.8 percent) in its last 84 games in which it has at least five steals.
- San Diego State is 33-4 (89.2 percent) when Lamont Butler has multiple steals in a game.
- San Diego State is 17-2 (89.5 percent) when Jaedon LeDee has at least five defensive rebounds.

NON-CONFERENCE RECAP

Here is a brief look at the Aztecs non-conference slate:

- San Diego State finished the non-conference schedule with a 6-0 home record and owns a 98-10 mark in non-conference home games since the start of the 2002-10 season.
- Since the start of the 2019-20 campaign, San Diego State is 27-1 in non-conference home games and, including this season, has not lost
 a non-conference home contest in four of the last five seasons. It's lone non-conference home loss since the start of the 2019-20 was a
 62-72 defeat at the hands of Brigham Young on Dec. 18, 2020.
- San Diego State finished the non-conference slate 4-2 in Quad 1 & Quad 2 games, with both its losses coming in Quad 1 road games (at Brigham Young and Grand Canyon) and a Quad 1 win at Gonzaga.
- The Aztecs went 3-0 in neutral site games and won the 2023 Continental Tire Main Event in Las Vegas after defeating Saint Mary's 79-54
 and Washington 100-97. They then played California in the SoCal Showcase in San Juan Capistrano, Calif., and beat the Golden Bears
 76-67 to win that event.
- Three of San Diego State's four true road games were Quad 1 games and SDSU went 2-2 on the road in those games including 1-2 in Quad 1 contests.
- Senior forward Jaedon LeDee, following the Continental Tire Main Event, was named Mountain West Player of the Week, NCAA March
 Madness National Player of the Week, Lute Olson Award National Player of the Week, ESPN National Player of the Week, Oscar Robertson
 Award National Player of the Week, and Continental Tire Main Event Most Valuable Player.
- Junior wing Reese Waters was named the SoCal Showcase Most Valuable Player.

HOME COURT ADVANTAGE

San Diego State has advanced to the NCAA tournament 10 of the last 12 seasons in which a national championship has been crowned, and has an NIT national semifinalist appearance during that span as well. One reason for the success is that Viejas Arena is a very tough place for opponents. Since the start of the 2009-10 campaign, San Diego State has the seven-highest winning percentage in the country, amassing a 207-25 home record, winning 89.2 percent of its home games during that span.

In the midst of the 2023-24 season, here are a few of the categories to keep an eye on.

- In its last 243 home games, San Diego State has compiled a 217-26 mark (89.3 percent), including a 114-12 record (90.5 percent) in its last 126 home games against non-conference competition.
- Since the start of the 2002-03 season, San Diego State has a 147-30 (83.1 percent) home record against conference opponents.
- Since the start of the 2012-13 campaign, the Aztecs are 162-21 (88.5 percent) at home, including a 73-9 (89.0 percent) record in non-conference home contests during that stretch and 71-7 (91.0 percent) against non-top 25 non-conference foes.
- The Aztecs are 79-11 (87.8 percent) in their last 90 conference home games and 79-9 (89.8 percent) in their last 88 non-conference home games.

MORE HOME COOKING

- In the last 67 home games, San Diego State is 62-5 (.925), with an average scoring margin of +16.9 points in those victories. In 48 of
 those 62 home wins, the game was decided in the Aztecs' favor by at least nine points.
- The Aztecs current 19-game non-conference home court win streak, started on November 9, 2021, against UC Riverside, is the second-longest in school history, trailing a 27-game win streak from Nov. 22, 2008 to Nov. 30, 2011.
- The Aztecs are 49-5 (90.7 percent) in their 54 Mountain West Conference home games since January 24, 2018.
- San Diego State is 73-6 (92.4 percent) in its last 79 home games dating back to January 1, 2019.
- San Diego State has never had an undefeated home season as a Division I program. The last time the Aztecs made it through the home portion of the schedule unscathed was 1966-67. That season, San Diego State went 16-0 at home enroute to a 24-5 record. In the Division I era, SDSU has ended the home portion of its schedule with a single loss on nine occasions (1977-78, 2009-10, 2010-11, 2012-13, 2013-14, 2014-15, 2019-20, 2021-22 and 2022-23).

WATERS NAMED MW PLAYER OF THE WEEK & TO OSCAR ROBERTSON NATIONAL TEAM OF THE WEEK

For leading all scorers with 22 points with five rebounds, two assists and two steals without committing a turnover or foul in the Aztecs' 84-74 victory at No. 13/16 Gonzaga on Dec. 29, junior wing Reese Waters was named the Mountain West Men's Basketball Player of the Week and was included on the USBWA's Oscar Robertson National Team of the Week.

- Waters went 8-of-11 from the floor (.727), including hitting 3-of-5 three-pointers (.600) and was 3-of-4 (.750) from the free throw line
 in a team-high 35:28 of action.
- Scored 15 of his 22 points in the second half, including nine points in an 18-3 run over 3:40 (from 17:0- to-13:26), which gave SDSU its largest lead of the game, 15-points at 62-47.
- Four of his eight buckets came with the scored tied or SDSU up or down by three points, including a 3-pointer with 6:03 to play and the Zags within three, 68-65.
- He became just the second Aztec under Brian Dutcher to record at least 20 points, two assists, two steals and zero turnovers in a game (also Malichi Flynn at UNLV on Jan. 26, 2020).
- The honors are the first for Waters this year and the second each for an Aztec this season.

PERFECT FROM THE LINE GOES BY THE WAYSIDE

Junior wing Reese Waters began the season a perfect 40-of-40 from the free throw line through the 12th game of the year.

- At Gonzaga, Waters pushed the streak to 43-of-43, but with 23 seconds to play saw his final attempt rim out.
- Nationally through the games of Jan. 14, he has made 43-of-45 attempts (95.6 percent) from the charity stripe which is the fourth best
 percentage in the nation. (qualifying players need to make a minimum of 2.5 made per game & compete in 75 percent of his team's
 games)
- The Aztecs single-season free throw percentage leader at San Diego State is Kim Goetz who was 74-of-82 (90.2 percent) from the charity stripe in the 1978-79 campaign.

SEEING DOUBLES

Through its first 17 games, three Aztecs have combined to record 10 double doubles.

- San Diego State's 10 double doubles so far in 2023-24 are the most in a season since the 2018-19 squad totaled 13.
- If SDSU maintains its current pace of a double double every 0.6 games, it will finish the regular season with 18, tied for seventh most since
 the start of the 1975-76 season.
- The Aztecs' record for double doubles in a season since the start of 1975-76 is 36 in 2010-11, followed by 30 in 1983-84 and 1975-76.
- The most players in a single season to achieve a double double since the start of the 1975-76 campaign is seven in the 1976-77 season.
- Senior forward Jaedon LeDee leads the team with eight double doubles in 16 appearances, Reese Waters and Micah Parrish have one each.
- LeDee has a double double in two of his last three games. The record for consecutive games with a double double in a single season, since
 the start of 1975-76, is eight by Michael Cage in 1983-84...and he did it twice that year.
- The most consecutive double doubles for the program are Michael Cage's nine, which covered the final game of 1982-83 and the first eight of 1983-84.

CHECK THE COLLAR

If you look closely at the back of the Aztecs uniforms, you'll notice a silver tag on the collar, and here is what is signifies:

- On the outside of the tag is the intertwined San Diego State "SD" logo and on the inside of the collar is the term "Elite."
- The collar tags are given by Nike to signify a team that has participated in the Final Four.
- The Aztecs will wear the tag on their home, away and N7 jerseys.

1,000-CAREER POINTS AND BEYOND

At New Mexico, senior guard Darrion Trammell, who finished the game 12 points, eclipsed the 1,500-career point milestone and enters the Nevada game with 1,507-career points.

- Trammell is one of two active players, who stand 5-11 of less, who have scored at least 1,500 career points (alsoL California's Jalen Cone). When the Aztecs played at Grand Canyon on Dec. 5, senior wing Micah Parrish started the game with 996-career points, scored 10 points in the game to pass the 1,000-point milestone and enters the Nevada matchup with 1,083-career points.
- Parrish is the fifth player to reach 1,000-career points while wearing an Aztec kit since the start of the 2019-20 season. (also: Malachi Flynn
 & Matt Mitchell in 2019-20, Jordan Schakel in 2020-21 and Matt Bradley in 2022-23). Note: Flynn scored 564 of his 1,355-career points
 while at SDSU, Bradley, who scored 2,322-career points, had 1,033 at San Diego State and 1,289 at California, and Parrish has scored 466
 in Scarlet and Black & 617 at Oakland.
- Entering the Nevada game, senior forward Jaedon LeDee, stands at 946-career points, and needs 54 more to reach 1,000 for his career.
- Of LeDee's 946 points, 654 have come in 55 games as an Aztec. while in 79 games at both Ohio State and TCU he totaled 298 points.
- If LeDee maintains his season average of 21.6 points per game, he could pass the milestone in the team's game vs. Wyoming (1-23).
- Senior guard Lamont Butler comes into the game against the Wolf Pack with 805-career points and would need to average 13.0 points
 per game in the remaining 14 regular season and in the team's first game in the Mountain West Tournament to reach 1,000-career points.

SERIES HISTORY VS. NEVADA

- This is the 33rd meeting between the schools with San Diego State winning 25 of the previous 32 (25-7) encounters.
- San Diego State has won 12 of its last 14 games (14-2) against Nevada, regardless of location.
- In games played in San Diego, the Aztecs are 13-1 vs. the Wolf Pack and have won 11 straight.
- In games played in Reno, the Aztecs lead the Wolf Pack 7-6, but the Aztecs have been victorious just three in its last seven in the "Biggest Little City In America."
- After Nevada joined the league in time for the 2012-13 campaign, the Aztecs won the first seven games by an average of 12.9 points.
- The Wolf Pack defeated SDSU for the first time as a member of the Mountain West on Jan. 4, 2017.
- In the history of the series, San Diego State won five of the first six meetings, dropped two of the next three get-togethers, won seven straight and then split the season series in 2016-17. SDSU has won nine of the 11 encounters between the teams over the past four seasons.
- The Aztecs are 4-0 against the Wolf Pack in the Mountain West Tournament, each time in the semifinal game. Most recently they faced
 off in 2018, 2019 & 2021 and SDSU beat Nevada by scores of 90-73, 65-56 and 77-70, respectively. The Wolf Pack were the No. 1 seed
 in both 2018 & 2019 and ranked No. 22 in 2018 and No. 14 in the country in 2019. The third meeting came in 2016 and ended in a
 67-55 victory for the Aztecs.
- All-time series meetings against Nevada can be found in the column on page four.
- Career stats of current San Diego State student-athletes against the Wolf Pack are located below

Player	Record	GP	GS	MinAvg.	FG-A	Pct.	3FG-A	Pct.	FT-A	Pct.	OR	DR	TR	RPG	Ast.	T0	Blk.	Stl.	Pts.	PPG
LEDEE, Jaedon	1-1	2	0	35-17.5	7-9	.778	0-1	.000	3-3	1.000	1	10	11	5.5	2	1	0	0	17	8.5
TRAMMELL, Dan	rion 1-1	2	2	50-25.0	6-13	.462	2-8	.250	2-2	1.000	0	2	2	1.0	8	4	0	5	16	8.0
BUTLER, Lamor	nt 6-1	7	4	130-18.6	15-33	.455	7-16	.438	12-16	.750	0	10	10	1.4	14	12	0	4	49	7.0
PARRISH, Mical	h 1-1	2	0	39-19.5	2-10	.200	1-5	.200	4-6	.667	2	5	7	3.5	1	2	1	0	9	4.5

LAST TIME VS. NEVADA

Nevada 75, San Diego State 66

Jan. 31, 2023 | Lawlor Events Center | Reno, Nev. | Attn: 9,357

RENO, Nev. - Jarod Lucas scored 26 points and Will Baker had 19 points and eight rebounds as Nevada beat No. 22 San Diego State 75-66 on Tuesday night.

Kenan Blackshear added 18 points and seven assists for the Wolf Pack (17-6, 7-3 MW), who won their second consecutive home game against a ranked opponent for the first time in program history. Nevada defeated then-No. 25 New Mexico 97-94 in double overtime last

Matt Bradley scored 16 points to lead the Aztecs (17-5, 8-2 MW).

Neither team had more than a three-point lead from the 9:27 mark of the second half until Blackshear made a layup to give Nevada a 67-62 advantage with 1:57 to play.

The Wolf Pack went 6 for 6 from the free throw line in the final 69 seconds to seal it.

AZTEC COACHING STAFF

HEAD COACH

BRIAN DUTCHER

- Seventh season as head coach (165-50 record)
- 25th year at San Diego State
- 1989 NCAA Champion
- 4 NCAA title game appearances
- 20 NCAA tournament appearances
- 16-time Mountain West champion
- 2020 USA Today National Coach of the Year
- 2020 &2021 MW Coach of the Year (coaches & media)
- 2020 & 2021 NABC District 17 Coach of the Year
- 2020 USBWA District IX Coach of the Year

ASSISTANT COACH

DAVE VELASQUEZ

- 22nd season at San Diego State / 11th as AC
- Started as a student manager in 2002-03, then head manager, walk-on, scholarship athlete, director of player development and now AC

ASSISTANT COACH

CHRIS ACKER

- 5th season with San Diego State
- 9th year as a Division I AC
- Was 92-9 in six years as HC at Citrus College in Los Angeles
- Won a state title w/Citrus College in 2008
- Played professionally both internationally and domestically

ASSISTANT COACH

JAYDEE LUSTER

- 3rd season with San Diego State
- 8th as a Division I AC

ELITE LEADERS

Through his first six-plus seasons, head coach Brian Dutcher has led the Aztecs to 165 wins, the most by any SDSU coach in the 102+ seasons of basketball on The Mesa.

Since the start of the 2017-18 season only two first time head coaches who were hired that year, have amassed at least 145 victories:

1. Brian Dutcher, San Diego State (165)

2. Bob Richey, Furman (147)

AP APPEARANCES (since 2010-11)

 California schools ranked by total number of appearances.

 Rk.
 Team
 No.

 1.
 San Diego State
 104

 2.
 UCLA
 86

 3.
 Saint Mary's
 53

 4.
 USC
 38

 5.
 California
 11

AZTECS IN THE MOUNTAIN WEST (through games of Jan. 15)

TEAM RANKINGS

<u>IEAM RANKINGS</u>
Scoring Offense (No. 6)
Scoring Defense (No. 5)
Scoring Margin (No. 6)+9.59/g
Field Goal Percentage (No. 11)
Field Goal Percentage Defense (No. 2)
Three-Point Field Goals Made (No. 6)
Three-Point Field Goal Percentage (No. 10)
Three-Point Field Goal Percentage Defense (No. 2)
Free Throw Percentage (No. 4)
Rebounding Offense (No. 2)
Rebounding Defense (No. 8)
Rebounding Margin (No. 4)+3.65/g
Offensive Rebounds per Game (No. 2)10.94/g
Defensive Rebounds per Game (No. 3)
Assists (No. 8)
Assist-to-Turnover Ratio (No. 8)
<u>Turnover Margin (No. 6)</u> +1.76/g
<u>Steals (No. 4)</u>
Blocked Shots (No. 7)
PLAYER RANKINGS Lamont Butler (Guard)
Assist-to-Turnover Ratio (No. 4)
Assists (No. 9)
Miles Heide (Forward) Offensive Rebounds (No. 14)1.53/g
Offensive Rebounds (No. 14)
Jaedon LeDee (Forward)
Scoring (No. 1)
Offensive Rebounds (No. 1)
Rebounding (No. 2)
Defensive Rebounds (No. 5)

Micah Parrish (Guard)

Reese Waters (Guard)

2023-24 PLAYER HONORS

Jaedon LeDee

Mountain West Player of the Week (Nov. 20)

Free Throw Percentage (No. 1).....

Lute Olson Award Mid-Season Watch List (Jan. 10)
John R. Wooden Award Mid-Season Watch List (Jan. 10)
NCAA March Madness National Player of the Week (Nov. 20)
Lute Olson Award National Player of the Week (Nov. 20)
ESPN National Player of the Week (Nov. 20)
Oscar Robertson Award National Player of the Week (Nov. 21)
Continental Tire Main Event Most Valuable Player
Continental Tire Main Event All-Tournament Team

Micah Parrish

Continental Tire Main Event All-Tournament Team

Lamont Butler

Preseason All-Mountain West

Reese Waters

Mountain West Player of the Week (Jan. 2)

Oscar Robertson Award National Player of the Week (Jan. 3) SoCal Showcase Most Valuable Player

Preseason Mountain West Newcomer of the Year

Purple - denotes in-season Mountain West honors

Black - denoted in-season honors Red - denotes preseason honors Nevada's victory snapped SDSU's nine-game winning streak in the series.

Baker scored five points as Nevada opened the second half with a 14-5 spurt to take a 42-35 lead. But then Lamont Butler drained a 3-pointer and Aquek Arop made a layup as SDSU quickly answered and tied it at 42 with 12:52 to play.

SDSU's Darrion Trammell was assessed a technical foul in the opening minutes when Lucas was knocked down after a whistle in front of the Nevada bench. Some jawing ensued and San Diego State coaches had to restrain some Aztecs players from leaving their bench.

Lucas and Bradley each had 11 points at the 7:23 mark of the first half, more than half their team's total in a 20-20 game.

Lucas, a senior who transferred from Oregon State following the 2021-22 season, scored seven points during a 10-1 Nevada run that erased the Aztecs' 11-4 lead. But neither team had more than a four-point edge the rest of the half and SDSU took a 30-28 advantage into the break.

SAN DIEGO STATE VS. THE MOUNTAIN WEST CONFERENCE

- San Diego State is 432-313 (.580) overall against current members of the Mountain West Conference. (H: 250-91, A: 143-201, N: 39-21)
- The Aztecs are 154-44 (.778) all-time at home against all members of the Mountain West (since the start of the 1999-00 season). Of those 154 victories, 93 have come by 10 or more points.
- SDSU has won 27 of its last 29 (27-2; 93.1 percent) league games at Steve Fisher Court and has outscored its opponents by 16.5 points
 per game in those contests.
- Historically in league contests, against all members of the Mountain West. San Diego State has a 252-140 (.643) record.

LAST TIME OUT

New Mexico 88, No. 19 San Diego State 70

Jan. 13, 2024 | The Pit | Albuquerque, N.M. | Attn: 15,437

ALBUQUERQUE, N.M. - Jaelen House scored 26 points as New Mexico beat No. 19 San Diego State 88-70 Saturday, ending the Aztecs' seven-game winning streak.

"Hats off to the Lobos. They've done what they're supposed to do. They held home court in the Mountain West," said Head Coach Brian Dutcher following the game. "We're going to have an NBA mentality. We're going to learn from up, we're going to put it behind us. We'll get ready for Nevada and our next game."

Jamal Mashburn Jr. added 19 for New Mexico (14-3, 2-2) and JT Toppin had 17 points and 16 rebounds.

Jaedon LeDee led the Aztecs (14-3, 3-1) with 15 points while Miles Byrd scored a career-high 13 points and Darrion Trammell chipped in 12.

"I think I've got a lot of time. I've been fighting injuries for a whole entire season. I'm still trying to get to 100% and I think little confidence boosters like these are definitely going to help and allow me to come up with the mentioned creative spark," stated Byrd about his performance

The difference in the game was at the foul line, where the Lobos made 21 of 31 attempts. San Diego State was 11 of 20.

The Aztecs struggled with foul issues throughout the game, with starters Lamont Butler, Reese Waters and Micah Parrish spending significant time on the hearth.

"I mean, obviously, we saw a couple guys I haven't seen, but it's a hard job. Officiating is a hard job," added Dutcher. "They do the best they can and sometimes the environment affects them too. Sometimes it doesn't, but I thought they did as good a job as they could. Obviously, we're wishing we got to the foul line more in the first half. Especially Jaedon [LeDee], he draws a lot of contact and just because you're big and strong doesn't mean you're not getting fouled. They just don't want to call as much when you're big and strong. Hopefully he'll get some more calls in our next game."

The game turned with five minutes remaining in the first half when New Mexico went on a 17-0 run, reversing a 35-23 San Diego State lead that was built on two 8-2 runs.

Trailing 40-37 at the half, the Aztecs never got any closer after the break. The Lobos took control with an 11-1 run seven minutes into the half and their advantage never fell below double digits.

ROAD (AND NEUTRAL) WARRIORS

San Diego State will play three neutral site and 13 true road games during the 2023-24 regular season and here are some road and neutral site facts about SDSU:

- Since the start of the 2009-10 season, San Diego State's 104-62 (.627) record in road games is the fifth best in the nation.
- Since the start of the 2009-10 season, San Diego State's 67-32 (.677) record in neutral site games (min. 95 games) is the sixth best in the nation.
- Since the start of the 2009-10 season, in a minimum of 250 games, San Diego State's 171-94 (.645) record in road/neutral games is
 the fifth best in the nation.
- Since the start of the 2009-10 season, San Diego State's 74-46 (.617) record in road games against the Mountain West, leads the
 conference

SOCAL SHOWCASE

On its 76-67 overtime victory over California on Saturday, Nov. 25 in San Juan Capistrano, Calif., SDSU won the inaugural SoCal Showcase.

- With the win, SDSU has won each of its three regular-season neutral site games in the 2023-24 season.
- The Aztecs complete a regular season sweep of its neutral site games, a minimum of three games played, for the fifth time in the Dutcher/ Fisher era (also: 2019-20, 3-0; 2016-17, 3-0; 2011-12, 3-0; 2010-11, 5-0)
- Junior wing Reese Waters was named the game's inaugural Most Valuable Player, finishing with career-highs with 24 points and seven rebounds.
- In combination with its 100-97 overtime win against Washington at the Continental Tire Main Event, San Diego State has played in backto-back overtime games for the first time since Feb. 12, 2005 vs. UNLV & Feb. 19, 2005 at Colorado State.
- San Diego State won back-to-back overtime games for the first time since Dec. 21, 1993 vs. CSUN & Dec. 23, 1993 at Loyola Marymount.

OVERTIME GAMES

When San Diego State went to overtime in its 76-67 win against California at the SoCal Showcase in San Juan Capistrano, Calif.

- It improved its overtime record to 42-41 since it went to the Division I level prior to the 1970-71 season.
- In the California game, the Aztecs won their straight overtime affair and since the 2005-06 season SDSU is 27-4 in overtime games.
- In neutral site games which have gone into overtime, San Diego State improved to 8-3.

• Since the start of the 1970-71 campaign, the Aztecs are 5-4 in double overtime contests and 0-2 in triple overtime games.

CONTINENTAL TIRE MAIN EVENT

With its 100-97 win in overtime against Washington on Nov. 19, San Diego State won the Continental Tire Main Event at T-Mobile Arena in Las Veaas.

- With the win, SDSU has emerged the champion in three of its four MTEs (Multi-Team Event) played in Las Vegas 2010 Las Vegas Holiday
 Hoops Classic, 2019 Continental Tire Las Vegas Invitational & 2023 Continental Tire Main Event & was the runner-up at the 2015 Continental Tire Las Vegas Invitational.
- Jaedon LeDee, in two games, averaged 29.5 points, 12.5 rebounds and 2.5 assists while adding three steals and a block. LeDee shot 54.1 percent from the floor (20-of-37), 33.3 percent from the bonus distance (1-of-3) and 78.3 percent from the line (18-of-23). Among his 25 boards. 12 were on the offensive alass and he drew 19 fouls.
- LeDee was named the Most Valuable Player for the event and earned inclusion on the all-tournament team.
- Micah Parrish was named to the all-tournament team after averaging 13.0 points, 3.5 assists, 3.0 rebounds and added seven assists, three
 steals and a block. Parrish shot 42.9 percent from both the floor and 3-point range, knocking down 6-of-14 shots from the field and 3-of-7
 from distance, and 91.7 percent from the line (11-of-12).

A JAEDON LEDEE WEEK

For Jaedon LeDee, his three games during the week of Nov. 14 are to be remembered for a number of reasons:

- LeDee matched his career-high in points on Nov. 14 vs. Long Beach State and then bettered it on Sunday against Washington with 34 and also grabbed a career-best 17 rebounds.
- LeDee is the first Aztec since at least 1996-97 to have at least 34 points and 17 rebounds in a game and is the only player in Mountain West history to do it and shoot at least 50.0 percent (10-of-20 FG).
- Is the first Aztecs with at least 34 points in a game since Aerick Sanders vs. Portland on Dec. 31, 2003.
- Had two of his four double doubles on the year: 27pts/11 rebs vs. Long Beach State & 34 pts/17 rebs vs. Washington.
- Had his fifth 20+ point effort to start the season, becoming the first Aztec to accomplish that in the first five games of a season since at least the start of the 1996-97 campaign.
- He is the first Mountain West player ever to average 25.0+ points and 10.0+ rebounds over his first five games of a season.
- LeDee is the second Division I player over the last 10 seasons to score 20+ points on at least 55.0 percent shooting in the first five games
 of a season, joining Obi Toppin in 2019-20 enroute to the Wooden Award.
- His 86 points in three games last week mark the first time an Aztec has totaled at-least 80 points in three games since Matt Bradley
 combined for 80 points in a three-game stretch at the end of the 2021-22 season. LeDee's 86 points are the most since Jamaal Franklin
 scored 84 in three games from Feb. 25-March 3, 2012.
- He finished the week averaging 28.7 points, 12.0 rebounds, 2.3 assists, 2.0 steals and added a block. In three games he shot 57.1 percent from the floor (28-of-39), including 50.0 percent from the bonus distance (2-of-4) and 84.8 percent from the line (28-of-33).

JAEDON LEDEE GARNERS FOUR NATIONAL PLAYER OF THE WEEK AWARDS

On the heels of his Continental Tire Main Event Most Valuable Player honor and the Mountain West Player of the Week Award, senior forward Jaedon LeDee received four the national awards listed below:

- NCAA March Madness National Player of the Week (Nov. 20)
- Lute Olson Award National Player of the Week (Nov. 20)
- Oscar Robertson National Player of the Week (Nov. 21)
- ESPN National Player of the Week (Nov. 20)
- LeDee is the first Aztec to receive national player of the week recognition since Matt Bradley was honored by ESPN and NCAA March Madness on March 7, 2022.

JAEDON LEDEE NAMED MW PLAYER OF THE WEEK

Senior forward Jaedon LeDee was named the Mountain West Conference Player of the Week for the week ending Sunday, November 19. The announcement was made for the conference office in Colorado Springs, Colorado on Monday, Nov. 20.

The Houston, Texas native, led the Aztecs to a 3-0 record while averaging 28.7 points, 12.0 rebounds, 2.3 assists, 2.0 steals and added a block. In three games he shot 57.1 percent from the floor (28-of-39), including 50.0 percent from the bonus distance (2-of-4) and 84.8 percent from the line (28-of-33). In addition, he dished out seven assists, had six steals and a block.

After wins over Saint Mary's on Friday night and Washington on Sunday evening at the Continental Tire Main Event in Las Vegas, LeDee earned inclusion on the all-tournament team and was honored as the tournament MVP.

In the championship game, a 100-97 overtime thriller against Washington on Sunday evening, he became the first Aztec since at least the start of the 1996-97 season to total at least 34 points and 17 rebounds in a game and is the only player in Mountain West history to do it and shoot at least 50.0 percent from the field. It was his second double double of the week. He shot 50.0 percent from the field (10-of-20), and 77.8 percent from the charity stripe (14-of-18), with three assists, a steal and a block.

His 34 points against the Huskies marked the first time that an Aztec had scored 34 points in a game since Aerick Sanders versus Portland on Dec. 31, 2003.

To start the week, LeDee equaled his career-high with 27 points against Long Beach State where he was 8-of-12 (66.7 percent) from the field, including 1-of-1 from beyond the arc, and 10-of-10 from the line with eight rebounds, three steals and two assists.

In the opener of the Continental Tire Main Event against Saint Mary's, LeDee went for 25 points on 10-of-17 shooting (58.8 percent), including 1-of-2 from distance (50.0 percent) and 4-of-5 from the line (80.0 percent). He had eight boards, two assists and two steals.

LeDee is the second Division I player over the last 10 seasons to score 20+ points on at least 55.0 percent shooting in the first five games of a season, joining Obi Toppin in 2019-20 en route to the Wooden Award.

This is LeDee's first Mountain West Player of the Week award of the year and his career and the first for an Aztec this season.

JAEDON LEDEE NAMED CONTINENTAL TIRE MAIN EVENT MVP: PARRISH HONORED

For averaging 29.5 points, 12.5 rebounds, 2.5 assists while adding five steals and a block in wins over Saint Mary's, 79-54, and Washington, 100-97 in overtime, **Jaedon LeDee** was named the Most Valuable Player of the tournament and was included on the all-tournament team. He totaled 77 minutes and committed just three turnovers while drawing 19 fouls.

Micah Parrish scored at a 13.0 points per game clip at the tournament while dishing out 3.5 assists and grabbing 3.0 rebounds to go along with three steals and a block to garner all-tournament team honors.

BEST OF THE BEST...OF THE BEST

Below is a look at the best records since the start of the 2009-10 campaign, (through Jan, 15)

Rk.	Team	W	L	Pct.
_1.	Gonzaga	436	74	.855
_2.	Kansas	429	94	.820
_ 3.	Duke	409	106	.794
_4.	Kentucky	399	116	.775
5.	San Diego State	378	119	.761
_ 6.	Saint Mary's	368	119	.756
_7.	Arizona	375	124	.752
_ 8.	Villanova	370	128	.743
9.	Belmont	353	123	.742
10.	Wichita State	359	126	.740

BEST HOME RECORDS

Below is a look at the best home records in the nation since the start of the 2009-10 campaign. (through Jan. 15)

R	k.	Team	W	L	Pct.
	1.	Kansas	231	13	.947
_	2.	Gonzaga	215	15	.935
_	4.	Belmont	179	17	.913
_	3.	Kentucky	228	22	.912
	5.	Duke	218	22	.908
	6.	South Dakota State	175	21	.893
_	7.	San Diego State	207	25	.892
_	8.	Arizona	215	29	.881
_	9.	Stephen F. Austin	191	29	.868
]	0.	Saint Mary's	221	34	.867

BEST ROAD RECORDS

Below is a look at the best road records in the nation since the start of the 2009-10 campaign. (through Jan. 15)

Rk.	Team	W	L	Pct.
_1.	Gonzaga	112	27	.806
2.	Saint Mary's	101	44	.697
3.	Wichita State	109	48	.694
_4.	Kansas	99	51	.660
5.	San Diego State	104	62	.627
_6.	Vermont	139	83	.626
_ 8.	VCU	102	61	.626
9.	Villanova	108	66	.621
_7.	Belmont	138	86	.616
10.	Stephen F. Austin	113	74	.604

BEST NEUTRAL SITE RECORDS

Below is a look at the best neutral site records (min. 95 games) in the nation since the start of the 2009-10 campaign. (through Jan. 15)

Team	W	L	Pct.
Duke	108	25	.812
Gonzaga	109	32	.773
Kansas	99	30	.767
Villanova	81	30	.730
Kentucky	84	35	.706
San Diego State	67	32	.677
Connecticut	66	32	.673
Michigan	73	37	.664
Arizona	67	34	.663
Baylor	66	34	.660
	Duke Gonzaga Kansas Villanova Kentucky San Diego State Connecticut Michigan Arizona	Duke 108 Gonzaga 109 Kansas 99 Villanova 81 Kentucky 84 San Diego State 67 Connecticut 66 Michigan 73 Arizona 67	Duke 108 25 Gonzaga 109 32 Kansas 99 30 Villanova 81 30 Kentucky 84 35 San Diego State 67 32 Connecticut 66 32 Michigan 73 37 Arizona 67 34

SDSU AS A	NATIO	NALLY-R	ANKED	TEAM		
Date*	AP	Pts.	CO	Rcrd.	٧	Vks.
2010-11 season -		•	nk: 4 Fin			
Oct. 28, 2010	25	158		0-0	PS	1
Nov. 15, 2010	25 18	162	22	1-0 4-0		2
Nov. 22, 2010 Nov. 29, 2010	17	567 594	19	4-0 6-0		ა 4
Dec. 6, 2010	14	759	15	8-0		5
Dec. 13, 2010	11	914	10	10-0		6
Dec. 20, 2010	7	1,134	7	12-0		7
Dec. 27, 2010	7	1,157	7	14-0		8
Jan. 3, 2011	6	1,198	6	15-0		9
Jan. 10, 2011	6	1,249	6	17-0		10
Jan. 17, 2011	6	1,294	6	19-0		11
Jan. 24, 2011	4	1,386	4	20-0		12
Jan. 31, 2011 Feb. 7, 2011	7 6	1,218 1,259	7 6	21-1 23-1		13 14
Feb. 14, 2011	6	1,256	6	25-1		15
Feb. 21, 2011	6	1,327	4	27-1		16
Feb. 28, 2011	9	1,151	9	27-2		17
Mar. 7, 2011	7	1,197	6	29-2		18
Mar. 14, 2011	6	1,322	5	32-2	F	19
2011-12 season -		-			22	
Dec. 26, 2011	25 24	119	 25	11-2 12-2		1 2
Jan. 2, 2012 Jan. 9, 2012	24 22	196 313	22	13-2		3
Jan. 16, 2012	16	621	16	15-2		4
Jan. 23, 2012	13	832	12	17-2		5
Jan. 30, 2012	17	566	17	18-3		6
Feb. 6, 2012	13	728	14	20-3		7
Feb. 13, 2012	13	688	15	20-4		8
Feb. 20, 2012	24	176	25	20-6		9
Feb. 27, 2012	21	304	23	22-6		10
Mar. 5, 2012	18	441	21	24-6	-	11
Mar. 12, 2012	22	223	23	26-7	F	12
2012-13 season -	12 weeks	Highest Ra	nk: 15			
Oct. 26, 2012	20	463	20	0-0	PS	13
Nov. 12, 2012	25	128	23	0-1		14
Nov. 19, 2012	25	98	25	2-1		15
Nov. 26, 2012	23	182	21	4-1		16
Dec. 3, 2012	17	410	15	5-1		17
Dec. 10, 2012	18	491	15	7-1		18
Dec. 17, 2012 Dec. 24, 2012	18 17	493 557	15 16	8-1 11-1		19 20
Dec. 24, 2012 Dec. 31, 2012	17	437	17	11-1		21
Jan. 7, 2013	16	591	15	12-2		22
Jan. 14, 2013	15	704	14	14-2		23
Jan. 28, 2013	22	302	20	16-4		1
2013-14 season -					3	
Dec. 2, 2013	24	150		5-1 7 1		1
Dec. 9, 2013 Dec. 16, 2013	25 24	159 176	24 23	7-1 7-1		2
Dec. 23, 2013	20	378	20	9-1		4
Dec. 30, 2013	21	371	19	10-1		5
Jan. 6, 2014	13	823	15	12-1		6
Jan. 13, 2014	10	1,020	11	14-1		7
Jan, 20, 2014	7	1,211	7	16-1		8
Jan. 27, 2014	5	1,337	5	18-1		9
Feb. 3, 2014	5	1,370	5	19-1		10
Feb. 10, 2014	5	1,373	5	21-1		11
Feb. 17, 2014 Feb. 24, 2014	6 13	1,232 886	7 13	22-2 23-3		12
Mar. 3, 2014	10	995	10	25-3 25-3		13 14
Mar. 10, 2014	8	1,143	7	27-3		15
Mar. 17, 2014	13	890	11	29-4	F	16
-						

^{* -} indicates date of poll. PS - preseason ranking. F - final ranking. Continued in the column on the next page.

THE CENTURY MARK

When San Diego State defeated Washington 100-97 on Sunday, Nov. 19, it was the 43rd time in its Division I history that the Aztecs reached the century mark.

- With the win, San Diego State moves to 40-3 when it scores at least 100 points in a game and has won 28 straight when reaching 100
 points.
- SDSU cracked triple digits for the first time in 169 games: a first since a 103-64 win over Texas Southern on Nov. 14, 2018.
- All three losses, when scoring at least 100 points, occurred in the 1976-77 season and within a six-game span. The first two came within nine days and three games of each other: a 113-118 loss to then No. 5-ranked UNLV on Dec. 11, 1976 in the Sports Arena and a 104-107 defeat at New Mexico on Dec. 20, 1976. The third came on Jan. 3, 1977 against North Texas in Peterson Gym with the final score of 100-108.

AZTECS PREDICTED TO FINISH FIRST IN MOUNTAIN WEST PRESEASON MEDIA POLL

- San Diego State has won an unprecedented 16 Mountain West titles in men's basketball (nine regular season & seven tournament), double
 the next highest Mountain West program (New Mexico 8), and after its run to the 2023 NCAA Tournament national championship game,
 but losing despite losing five seniors and 50.7 percent of its scoring from a year ago, has been predicted to finish in first by a poll of the
 media that regularly cover the conference.
- SDSU has been predicted to finish either first or second in the Mountain West media's preseason poll in each of the last 10 years.
- It is also the 15th time in the last 19 years that San Diego State has been picked first or second in the Mountain West's preseason poll.
- San Diego State received 25 of a possible 31 first place votes.
- The Aztecs have garnered at least one first-place vote in the preseason poll in nine of the last 10 years.
- Complete Mountain West media preseason predicted order of finish is located in the column on page 6.

BUTLER AND WATERS EARN PRESEASON MOUNTAIN WEST HONORS

- In addition to SDSU being predicted to win its Mountain West-record 17th league title in 2023-24, a pair of Aztec players, Lamont Butler
 and Reese Waters, were included on the conference's list of preseason honors. Butler was included on the All-MW Team and Waters was
 named the Newcomer of the Year by the media who regularly cover the Mountain West.
- Last season Butler, a physical guard, was a member of the league's All-Defensive Team and a third-team all-league performer who
 exploded in the postseason being named to the NCAA All-South Regional Team and a spot on the NCAA All-Tournament Team after hitting
 the biggest shot in program history, the game winner against Florida Atlantic to send the Aztecs to the national championship game.
- Butler led the Aztecs in 2022-23 in assists (126) and steals (57), ranked No. 2 in field goals (128), and No. 3 in points (345) and minutes (1,010). Among returners from last year's team, he leads the squad in made baskets, assists, steals and ranks second in points, minutes, and assists-to-turnover ratio (1.59:1), and is third in 3-pointers (40) and rebounds (105).
- Butler is the third Aztec to be named to the preseason All-Mountain West in the last four seasons, joining Matt Mitchell who was named to
 the team prior to the 2020-21 campaign and Matt Bradley, who garnered the distinction prior to the 2022-23 season. Mitchell went on to
 be named the Mountain West Player of the Year and a first-team performer following the 2021-22 season and Bradley was a first-team
 all-league honoree last season.
- Waters, a transfer from Southern California and the reigning Pac-12 Sixth Player of the Year, is one of four players in the nation in the last
 two seasons to have shot at least .439 from the field, .359 from the distance, and .809 from the line while playing in at least 62 games
 and starting no more than eight times.
- In 2022-23, Waters, the Trojans' third leading scorer, averaged 9.8 points, 3.2 rebounds and 1.1 assists in 25.3 minutes per game. A starter in eight of 29 appearances, the native of Long Beach, Calif., shot 43.8 percent (102-of-233) from the field, 29.6 percent (24-of-81) from beyond the arc, and 77.5 percent (55-of-71) from the line. In addition, he set career-bests in rebounds (93), steals (21), blocks (12) and minutes (734). He reached double figure scoring in 13 contests, including a career-best 20 points vs. Long Beach State on December 14.
- Joining Malachi Flynn (2019-20), Matt Bradley (2021-22), and Darrion Trammell (2022-23), Waters becomes the fourth Aztec in the last five seasons to be recognized by the media as the preseason Newcomer of the Year. Both Flynn and Bradley proved the prognosticators correct by earning the award when the season was complete.
- Complete Mountain West media preseason awards are located in the column on page 6.

PLAYER TIDBITS

Senior Forward Jaedon LeDee

2023-24: 21.6 points, 8.6 rebounds, 1.6 assists, 56.1 FG%, 40.0 3FG%, 74.0 FT%

MW: 21.8 points, 7.0 rebounds, 2.0 assists, 56.4 FG%, 25.0 3FG%, 68.6 FT%

Career: 7.1 points, 4.2 rebounds, 0.6 assists, 51.5 FG%, 24.4 3FG%, 72.8 FT%

2023-24 - Mountain West Player of the Week (Nov. 20), John R. Wooden Award Mid-Season Watch List (Jan. 10), Lute Olson Award Mid-Season Watch List (Jan. 10), Continental Tire Main Event MVP & All-Tournament Team, NCAA March Madness National Player of the Week (Nov. 20), Oscar Robertson Award National Player of the Week (Nov. 20), Lute Olson National Player of the Week (Nov. 20), ESPN National Player of the Week (Nov. 20) 2022-23 - Mountain West All-Tournament Team

- <u>Nationally: No. 9 in scoring (21.6/g) & in the top-25 of six other statistical categories.</u>
- One of three players in the nation w/ two games of at least 30 point and at least 10 rebounds this season (also: Kansas' Hunter Dickinson & Purdue's Zach Edey).
- As of Jan. 15 Is one of two players in the nation to average at least 21.6 pts and 8.6 rebs while shooting at least 56.0 percent from the
 floor (also: Purdue's Zach Edev).
- Only player in the nation who is averaging at least 21.6 points and 8.6 rebounds while also have hit 10 3-pointers.
- Has two of SDSU's three games with at least 20 points, 10 rebounds and 3 steals in the last 10-plus seasons (since 2013-14) (Jan. 6 vs. UNLV and Nov. 14 vs. Long Beach State), joining Jalen McDaniels (Jan. 26, 2019 vs. UNLV).
- The first Aztec since at least 1996-97 to have at least 34 points and 17 rebounds in a game (vs. Washington) and is the only player in Mountain West history to do it and shoot at least 50.0 percent.
- The first Aztecs to score 34 points in a game since Aerick Sanders vs. Portland on Dec. 31, 2003.
- The second Division 1 player over the last 10 seasons to score 20+ points on at least 55.0 percent shooting in the first five games of a season, joining Obi Toppin in 2019-20 who did it en route to the Wooden Award.
- The first Mountain West player ever to average 25.0+ points and 10.0+ rebounds over his first five games of a season.

- Became the seventh Aztec since 1996-97 with at least 27 points and 10 rebounds & repeated it two games later (10th & 11th occasions overall) and the first since Jalen McDaniels had 30 and 13 vs. UNLV on Jan. 26, 2019.
- One of two players nationally in 2022-23 to compete in at least 30 games with no more than one start, who shot at least 48.0 percent from the field, grabbed at least 200 rebounds and averaged at least 7.9 points per game.
- In six NCAA Tournament games, averaged 7.8 points, shooting 43.5 percent (20-of-46) from the field, and 6.0 rebounds per game. Set career-highs for points (34) and rebounds (17) vs. Washington (11/19).
- Has eight double doubles in 16 games and all 10 of his career double doubles have come in the 55 games of his Aztec career.
- First player in the Dutcher/Fisher era to score at least 20 points in each of the opening five games of a season.
- Averaged 5.1 pts & 3.6 rebs in his first three seasons, in his last 16 games he is averaging 21.6 points and 8.6 rebounds.
- Is the second Aztec to grab at least 12 boards and score two or fewer points in a game since the start of the 1996-97 season (also: Josh Davis vs. Fresno State - January 15, 2014, 13 rebounds, 0 points).
- In 23 home games at SDSU averages 12.5 points (58.7 FG%), 6.0 rebs, 1.2 assists and SDSU is 22-1, compared to 3.0 points (45.5 FG%), 2.5 rebs & 0.3 assists & his team was 28-17 in combined home games at both Ohio State and TCU.
- One of 11 Aztecs, since the start of the Dutcher/Fisher era (1999-00), to have a game with at least 11 free throw attempts in which he shot at least .900 from the line.
- At Stanford (11/15/22), shot 75.0 percent (6-of-8 FG) and scored 14 points. It was the first time in his career he shot at least 75 percent on a minimum of 8 FGAs.
- In 54 career games in which he grabs at least 5 rebounds, his team has a 42-12 record, and he is 31-5 as an Aztec when he does it.
- In 27 of his 35-career double digit scoring games have come in 55 games as an Aztec, incl. a career-high 34 vs. Washington (11/19).
- Totaled five double figure scoring contests in 53 games at TCU & three in 26 games at Ohio State. Has 27 in his 55 SDSU contests.

Junior Guard Reese Waters

2023-24: 11.9 points, 4.0 rebounds, 1.5 assists, 43.2 FG%, 41.9 3FG%, 95.6 FT%

MW: 4.3 points, 3.8 rebounds, 0.8 assists, 28.0 FG%, 27.3 3FG%, 0.0 FT%

Career: 7.3 points, 2.5 rebounds, 0.8 assists, 43.4 FG%, 37.2 3FG%, 85.0 FT%

2023-24 - SoCal Showcase Most Valuable Player, Oscar Robertson Award National Player of the Week (Jan. 3), Mountain West Player of the Week (Jan. 2), Preseason Mountain West Newcomer of the Year 2022-23 - Pac-12 Sixth Player of the Year

- Has scored in double figures in 13 of the last 19 games, including 11-of-17 to start his Aztec career.
- Recorded his first collegiate double double with 11 points & 12 rebounds vs. UC Irvine (12/9).
- Each of Waters' 12 boards vs. UC Irvine came on the defensive glass and he joined Trey Kell (March 1, 2017 vs. Air Force) as the only Aztecs in the Dutcher/Fisher era to have a game of at least 12 rebounds without at least one coming on the offensive glass.
- Ranks No. 4 in free throw percentage (.956; 43-of-45) in the nation and attempted more free throws (43) without a miss to start the season than any player in the country.
- A starter in 15-of-17 games as an Aztec, a career best & his seven starts to begin of the season matched his career-high.
- One of four players in the nation in the past two seasons to have shot at least .439 from the field, .359 from the distance, and .809 from the line while playing in at least 62 games and starting no more than eight times.
- With 24 points, including 10-of-10 from the line, vs. California, becomes the eighth Aztec to score at least 20 points in a game and be perfect from the line with a minimum of 10 free throw attempts in the Dutcher/Fisher era.
- In his last 24 games (seven as a Trojan), has averaged 11.9 points on 44.7 percent shooting from the floor, including 42.9 percent from the bonus distance, 4.1 rebounds and 1.3 assists.
- Shot 40.0 percent or better in 15-of-29 appearances in 2022-23 and 8-of-17 games as an Aztec.
- Has knocked down multiple 3-pointers in 21 college games and his team is 17-4 when he does and in those games he is hitting treys at a 58.5 percent clip (48-of-82).
- In the 22 career games (18-4) in which he records at least two assists, he is averaging 11.2 points, 2.7 rebounds and 2.3 assists.
- In his first 45 career games, averaged 4.0 points, 1.6 rebounds & 0.4 assists vs. the last 44 games in which those numbers have gone up to 10.6 points, 3.5 rebounds & 1.3 assists, which includes 11.9 points, 4.0 rebounds and 1.4 assists in 17 games as an Aztec.
- Among 24 players in the Pac-12 last year who played in at least 29 games w/no more than 8 starts, his 9.8 pts ranked No. 1 in the league.
- Is the fourth Aztec transfer in the last seven years to start his first career game at SDSU and score in double figures. (15 vs. Cal State Fullerton, 11/6).

Senior Guard Micah Parrish

2023-24: 10.4 points, 4.2 rebounds, 2.0 assists, 44.6 FG%, 35.3 3FG%, 63.6 FT%

MW: 11.0 points, 3.8 rebounds, 1.5 assists, 51.5 FG%, 25.0 3FG%, 75.0 FT%

Career: 9.4 points, 4.9 rebounds, 1.2 assists, 44.5 FG%, 35.2 3FG%, 74.4 FT%

2023-24 - Continental Tire Main Event All-tournament Team

2021-22 - Horizon League All-Defensive Team

- In the GCU game passed the 1,000-career point milestone (1,083 total entering the Nevada game).
- Is one of five active players, who began their career in 2020-21, with at least 1,080 points, 555 rebounds and 150 steals in their careers.
- At UCSD (12/1) recorded first double double as an Aztec (15 pts, 10 rebs) & the fifth of his career, but it was the first in a winning effort.
- Averaged 6.3 points and 5.0 rebounds per game in the NCAA Tournament with shooting splits of 29.3 pct. FG (12-of-41), 29.3 pct. 3PFG (7-of-26) and 70.0 pct. FT (7-of-10).
- In 10 true road games last year, averaged 8.2 pts on 44.8 percent shooting, including 50.0 percent from the bonus distance.
- Five 3-pointers vs. Cal State Fullerton (11/6) matches a single game career-high.
- Hit the game-winner against UC Irvine (11/29/22) when he drained a 3-pointer from the corner with 2.4 seconds left, putting the Aztecs up 71-69 to seal a 72-69 victory & a game-winning layup vs. the Anteaters (12/9/23) with 11 seconds to play in a 63-62 victory.
- In 22 games as an Aztec in which he's hit multiple 3-pointers, the team is 19-3 and he is shooting 49.7 percent from the floor (90-of-181) and .505 (54-of-107) from beyond the arc.
- Streak of 57 consecutive starts halted vs. Cal State Fullerton (11/7/22) and failed to grab at least one rebound for just the second time in his collegiate career (70 games).
- In the 31 games in which he has grabbed at least four rebounds, the Aztecs are 27-4.

Senior Guard Lamont Butler

2023-24: 8.4 points, 1.7 rebounds, 3.4 assists, 40.9 FG%, 29.8 FG%, 46.5 FT% MW: 9.8 points, 0.8 rebounds, 3.3 assists, 50.0 FG%, 30.0 3FG%, 66.7 FT%

SDSU AS A	NATIO	NALLY	RANKE	D TEAN	(contin	ued)
Date*	AP	Pts.		Rcrd.		Vks.
2014-15 season	- 7 weeks	Highest R	ank: 13			
Oct. 31, 2014	16	560		0-0	PS	17
Nov. 17, 2014	16	564		1-0		18
Nov. 24, 2014	15	736		3-0		19
Dec. 1, 2014	13	784		5-1		20
Dec. 8, 2014	18	390		6-2		21
Dec. 15, 2014	19	424		7-2		22
Feb. 23, 2015	24	117	22	22-6		1
2019-20 season	- 15 weeks	Highest	Rank: 4 Fi	nal Rank:	6	
Dec. 9, 2019	25	197	24	10-0		1
Dec. 16, 2019	20	431	20	10-0		2
Dec. 23, 2019	15	763		12-0		3
Dec. 30, 2019	13	780		13-0		4
Jan. 6, 2020	7	1,130		15-0		5
Jan. 13, 2020	7	1,266		17-0		6
Jan. 20, 2020	4	1,422		19-0		7
Jan. 27, 2020	4	1,408		21-0		8
Feb. 3, 2020	4	1,447		23-0		9
Feb. 10, 2020	4	1,422		24-0		10
Feb. 17, 2020	4	1,404		26-0		11
Feb. 24, 2020	5	1,287		26-1		12
March 2, 2020	5	1,375		28-1		13
March 9, 2020	6	1,261	6	30-2	_	14
March 18, 2020	6	1,279	6	30-2	F	15
2020-21 season	- 7 weeks	Highest R	ank: 16			
Dec. 7, 2020	24	123		4-0		1
Dec. 14, 2020	18	455	20	5-0		2
Dec. 28, 2020			23	6-1		1
Feb. 15, 2021	25	75		15-4		1
Feb. 22, 2021	22	222	25	17-4		2
March 1, 2021	19	406	21	19-4		3
March 8, 2021	19	462	19	20-4		4
March 15, 2021	16	521	18	23-4	F	5
2022-23 season	- 13 weeks	Highest	Rank: 17			
Oct. 17, 2022	19	394		0-0	PS	1
Nov. 14, 2022	17	524		2-0		2
Nov. 21, 2022	17	601	19	4-0		3
Nov. 28, 2022	24	189	24	4-2		4
Dec. 5, 2022	22	265	22	6-2		5
Jan. 9, 2023	23	222	25	12-3		1
Jan. 30, 2023	22	170		17-4		1
Feb. 6, 2023	25	96	23	18-5		2
Feb. 13, 2023	21	271	20	20-5		3
Feb. 20, 2023	22	336	20	21-5		4
Feb. 27, 2023	18	552	19	23-5		5
March 6, 2023	20	370	20	24-6		6
March 13, 2023	18	550	18	27-6	F	7
April 4, 2023			2	32-7	F	
2023-24 season	- 4 weeks I	Highest R	ank: 17			
Oct. 16, 2023	17	529		0-0	PS	1
Dec. 4, 2023	25	168		7-1		1
Jan. 8, 2024	19	386		13-2		1
Jan. 15, 2024	??	??	24	14-3		2
,						

* - indicates date of poll. PS - preseason ranking. F - final ranking.

TO 1.000-POINTS & BEYOND

Below is the list of current Aztecs who have scored 700 or more points in their college careers.

Rk.	Player	Points (at SDSU)
1.	Darrion Trammell	1,507 (497)
2.	Micah Parrish	1,083 (466)
3.	Jaedon LeDee	946 (654)
4.	Lamont Butler	805 (805)

AZTEC SINGLE-SEASON DOUBLE DOUBLES

Below is the list of the most Aztec single-season double doubles since the start of the 1975-76 season.

Rk.	Player	Year	No.
1.	Kawhi Leonard (So.)	2010-11	23 23
	Michael Cage (Sr.)	1983-84	23
11.	Jalen McDaniels (So.)	2018-19	11
	Gerald Murray (Sr.)	1986-87	11
13.	Marcus Slaughter	2004-05	10
	Roy Kruiswyk (Sr.)	1997-98	10
	Keith Smith (Jr.)	1981-82	10
	Michael Cage (So.)	1981-82	10
	Michael Cage (Fr.)	1980-81	10
	Eddy Gordon (So.)	1979-80	10
	•		
	Jaedon LeDee (Sr.)	2023-24	8

30-WIN SEASONS IN CALIFORNIA (since 2010-11)

California schools that have compiled 30 win seasons since the start of the 2010-11 campaign.

San Diego State (4)

34-3 (2010-11)

31-5 (2013-14)

30-2 (2019-20)

32-7 (2022-23)

Saint Mary's (1)

30-6 (2017-18)

UCLA (2)

31-5 (2016-17)

31-6 (2022-23)

2023-24 MW PRESEASON AWARDS

Preseason All-Conference Team

Lamont Butler, Sr., G, San Diego State Isaiah Stevens, Gr., G, Colorado State Jamal Mashburn Jr., Sr., G, New Mexico Jaelen House, Gr., G, New Mexico Tyson Degenhart, Jr., F, Boise State

Preseason Player of the Year

Isaiah Stevens, Gr., G, Colorado State

Preseason Newcomer of the Year

Reese Waters, Jr., G, San Diego State

Preseason Freshman of the Year

Dedan Thomas Jr., G, UNLV

Career: 7.3 points, 2.2 rebounds, 2.6 assists, 40.8 FG%, 32.5 3FG%, 66.8 FT%

2023-24 - Preseason All-Mountain West

2023 - NCAA All-Tournament Team, NCAA South Regional All-Tournament Team, Mountain West All-Defensive Team, Third-team All-Mountain West

2021-22 - Mountain West All-Defensive Team, Paycom Wooden Legacy All-Tournament Team

- Knocked down two game-winning buzzer-beaters in 2022-23: at New Mexico & vs. Florida Atlantic to send the Aztecs to the national championship game.
- The only player in Final Four history to hit a game-winning buzzer beater, when his team was trailing.
- In eight career NCAA tournament games, has 67 points (8.4 ppg), 28 rebounds (3.5 rpg) and 24 assists (3.0 apg) in 24.5 minutes.
- In his first two seasons, 55 total games, had 12 double figure scoring games, versus 21 in his last 56 games.
- Recorded career-highs in rebounds (7) and assists (7) vs. UNLV (Feb. 11, 2023).
- Matched career-high with 7 assists vs. Cal State Fullerton (Nov. 6, 2023).
- The team is 88-23 in games in which he has played and is 65-17 in his starts.
- In MW games last year, he averaged 8.6 pts. on 56-of-142 (39.4percent) from the field, 20-of-59 (33.9 percent) from beyond the arc and 23-of-28 (82.1 percent) from the line.
- With 23 points without a turnover at Wyoming (1/7/22), became the sixth Aztec, since the inception of the Mountain West, to score at least 23 points without turning the ball over.
- Since the start of the Dutcher/Fisher era (1999-00) he is just the second Aztec to have four steals and a 6:1 assist-to-turnover ratio in a game (also Deandre Moore vs. Wyoming on March 1, 2001). He did it in the season opener vs. Cal State Fullerton (11/7).
- Dished out six assists without a turnover at Stanford (11/15/22) & at Grand Canyon (12/5/23).
- When he totals at least four assists and one or fewer turnovers, the team is 13-1 and all those wins have come when he starts.
- In games in which he has one or fewer turnovers San Diego State has a 48-9 record & in games in which he has started and recorded one
 or fewer turnovers, SDSU is 30-7.
- Has 15 games of three or more steals and in those contests San Diego State has an 15-0 record.
- SDSU has won 22 of its last 23 games in which he has shot at least 50.0 percent and for his career the Aztecs are 38-5 when he makes at least half of his field goal attempts.
- Was the only Aztec true freshman (2020-21) to start back-to-back games since Nathan Mensah on March 15 & 16, 2019 and is just the
 third freshman in the last five seasons to start a game for SDSU (Matt Mitchell & Nathan Mensah).
- Scored a then-best 16 points (6-of-6 FG & 3-of-3 3FG) vs. Georgetown in the semifinal of the Paycom Wooden Legacy (the first SDSU
 player in 26 seasons to post a perfect night shooting from the field with at least six field goal attempts and at least three 3-point field
 goal attempts).

Senior Guard Darrion Trammell

2023-24: 7.8 points, 1.9 rebs, 2.3 assists, 35.4 FG%, 27.3 3FG%, 78.4 FT%

MW: 7.8 points, 2.0 rebounds, 1.5 assists, 36.4 FG%, 18.2 3FG%, 83.3 FT%

Career: 14.0 points, 3.0 rebounds, 4.0 assists, 38.9 FG%, 32.7 3FG%, 81.5 FT%

2023 - South Region Most Outstanding Player, NCAA South Regional All-Tournament Team, MW Player of the Week (Nov. 14)

2021-22 - 1st-team NABC All District 6, 1st-team All-WAC, WAC All-Defensive Team, WAC All-Tournament Team

- Is the only active player to have scored at least 1,505 points, dished out at least 425 assists, had 190 steals, and committed no more than 248 turnovers since the start of the 2020-21 season.
- When he totals at least four assists in a game, his team is 49-14, but as an Aztec he is 20-2 when he does it.
- In four games in the South Regional, averaged 12.8 points, 4.0 rebounds w/a .413 shooting percentage, including .381 from the bonus
 distance & hit the game winning FT to send SDSU to the Final Four.
- Can play both point and shooting guard, score from all three levels & in 108 career games, has 73 in which he has scored at least 10 points and his team is 50-23 in those contests.
- In six NCAA Tournament games last year, averaged 11.5 points, 3.7 rebounds and 0.8 assist per game.
- Scored 19 points (6.3 avg.) with 8 rebounds (2.7 avg.) in the Mountain West Tournament (3 games).
- Versus Cal State Fullerton (11/7/22) became the first Aztec to shoot at least .857 (6-of-7 FG), with a minimum six made field goals, in an SDSU debut since the start of the 1996-97 season.
- Seven (7) assists vs. Boise State (2/3/23) was a season high last year & six (6) vs. Long Beach State is his high this season.
- The only player in the MW with at least 110 assists, at least 46 steals, and no more than 59 turnovers in 2022-23.
- One of six active players in Division I, since the start of the 2020-21 campaign, who has shot at least 81.5 percent from the line with a
 minimum of 485 attempts.
- Only active player in the nation to score at least 1,505 points, while shooting at least 38.9 percent, getting 190 steals and dishing out at least 425 assists since the start of 2020-21.
- Only active player under 5' 11" in the nation, who since the start of 2020-21 has at least 425 assists, 190 steals and 15 blocked shots.
- One of four players in Division I who totaled at least 539 points, dished out at least 157 assists and had a 1.73:1 assist-to-turnover ratio
 and if you add his 5-10 height to the mix, he is the only player to accomplish those statistics in 2021-22.
- Ranked as the 5th most productive pick and roll scorer in the nation (6.9 ppg) in 2021-22, according to Synergy Sports.

Sophomore Forward Elijah Saunders

2023-24: 6.5 points, 4.5 rebounds, 1.2 assists, 42.6 FG%, 29.8 3FG%, 94.4 FT%

MW: 4.8 points, 3.8 rebounds, 1.5 assists, 38.9 FG%, 27.3 3FG%, 100.0 FT%

Career: 3.8 points, 2.8 rebounds, 0.9 assists, 40.2 FG%, 27.6 3FG%, 79.2 FT%

- Earned the first start of his college career vs. Cal State Fullerton (11/6) where he set a then career-high w/9 points.
- Set his current career-best 16 points vs. Washington (11/19).
- Four blocks vs. Saint Mary's is a career-high and the most since Nathan Mensah swatted five vs. Alabama in the Sweet 16.
- In the first game of 2023-24 scored nearly 65% of his total point output from 2022-23 (9 pts in 2023-24 vs. 14 pts in 2022-23).
- In games in which he has shot at least 50.0 percent from the field, SDSU is 7-1.
- In the first five games in 2023-24, all starts, bettered his entire stat line from his freshman season (16 games).
- Collected five of his six career blocks in two games (vs. Saint Mary's & Washington), including a career-high 4 vs. Saint Mary's (11/17).
- In 17 starts this season, is averaging 6.5 points, 4.5 rebounds while shooting 42.6 percent (40-of-94) vs. 0.9 points, 1.1 rebounds while shooting 27.8 percent (5-of-18) in 16 games last season.
- 18 consecutive appearances, from vs. Connecticut-to-at New Mexico, is the longest such streak of his career.

2023	2023-24 SAN DIEGO STATE ALPHABETICAL ROSTER												
Most R	ecent Division I Se	ason											
No.	Name	Pos.	Ht.	Wt.	Yr.	Exp.	PPG	RPG	APG	Hometown (High School/Previous School)			
2	Cade Alger	F	6-9	196	*Sr.	SQ	7.4	3.6	0.6	Oakdale, Calif. (Ripon Christian High/Seattle U)			
5	Lamont Butler	G	6-2	205	Sr.	3L	8.7	2.7	3.2	Moreno Valley, Calif. (Riverside Poly High)			
21	Miles Byrd	G	6-7	185	So.	SQ	4.3	0.5	1.5	Stockton, Calif. (Lincoln High)			
10	B.J. Davis	G	6-2	165	Fr.	HS				Modesto, Calif. (Modesto Christian High)			
0	Magoon Gwath	F	7-0	190	Fr.	HS				Euless, Texas (Veritas Prep (Ca.))			
40	Miles Heide	F	6-10	224	Fr.	HS				North Bend, Wash. (Mount Si High)			
11	Demarshay Johnson	Jr. F	6-10	205	So.	SQ	0.9	0.6	0.1	Oakland, Calif. (Salesian College Prep)			
8	Cameron Lawin	G	6-3	180	R-Fr.	RS				Chicago, Ill. (Orr Academy)			
13	Jaedon LeDee	F	6-9	240	*Sr.	1L	7.9	5.3	0.9	Houston, Texas (The Kincaid School/Ohio State/TCU)			
32	Desai Lopez	G	6-3	195	Jr.	TR				Fremont, Calif. (Saint Francis High/College of San Mateo)			
4	Jay Pal	F	6-9	185	*Sr.	TR	^12.3	6.9	1.4	Omaha, Neb. (Omaha Central High/Jacksonville State/Campbell)			
3	Micah Parrish	G/F	6-6	195	Sr.	1L	7.4	3.6	0.6	Detroit, Mich. (River Rouge High/Oakland University)			
42	Ryan Raad	G	6-5	190	Fr.	HS				La Crescenta, Calif. (Crescenta Valley High)			
25	Elijah Saunders	F	6-8	225	So.	SQ	0.9	1.1	0.5	Phoenix, Ariz. (Sunnyslope High)			
24	Ryan Schwarz	G	6-1	175	Jr.	HS				Orinda, Calif. (Miramonte High)			
12	Darrion Trammell	G	5-10	175	*Sr.	1L	9.8	2.4	2.9	Marin City, Calif. (St. Ignatius High/CCSF/Seattle U)			

^{3.2} ^ - Stats from the final full season at his previous Division I institution. * - utilizing the extra year of eligibility offered by the NCAA due to COVID-19. + - Will sit out the 2021-22 season due to NCAA transfer rules

1.1

Long Beach, Calif. (St. Bernard High/Southern California)

2023-24 SAN DIEGO STATE NUMERICAL ROSTER

G

6-6

Reese Waters

212

Sr.

Most R	Most Recent Division I Season												
No.	Name	Pos.	Ht.	Wt.	Yr.	Exp.	PPG	RPG	APG	Hometown (High School/Previous School)			
0	Magoon Gwath	F	7-0	190	Fr.	HS				Euless, Texas (Veritas Prep (Ca.))			
2	Cade Alger	F	6-9	196	*Sr.	SQ	0.7	0.2	0.0	Oakdale, Calif. (Ripon Christian High/Seattle U)			
3	Micah Parrish	G/F	6-6	195	Sr.	1L	7.4	3.6	0.6	Detroit, Mich. (River Rouge High/Oakland University)			
4	Jay Pal	F	6-9	185	*Sr.	TR	^12.3	6.9	1.4	Omaha, Neb. (Omaha Central High/Jacksonville State/Campbell)			
5	Lamont Butler	G	6-2	205	Sr.	3L	8.7	2.7	3.2	Moreno Valley, Calif. (Riverside Poly High)			
8	Cameron Lawin	G	6-3	180	R-Fr.	RS				Chicago, Ill. (Orr Academy)			
10	B.J. Davis	G	6-2	165	Fr.	HS				Modesto, Calif. (Modesto Christian High)			
11	Demarshay Johnson	Jr. F	6-10	205	So.	SQ	0.9	0.6	0.1	Oakland, Calif. (Salesian College Prep)			
12	Darrion Trammel	G	5-10	175	*Sr.	1L	9.8	2.4	2.9	Marin City, Calif. (St. Ignatius High/City College of San Francisco/Seattle U)			
13	Jaedon LeDee	F	6-9	240	*Sr.	1L	7.9	5.3	0.9	Houston, Texas (The Kincaid School/Ohio State/TCU)			
14	Reese Waters	G	6-6	212	Sr.	TR	^9.8	3.2	1.1	Long Beach, Calif. (St. Bernard High/Southern California)			
21	Miles Byrd	G	6-7	185	So.	SQ	4.3	0.5	1.5	Stockton, Calif. (Lincoln High)			
24	Ryan Schwarz	G	6-1	175	Jr.	HS				Orinda, Calif. (Miramonte High)			
25	Elijah Saunders	F	6-8	225	So.	SQ	0.9	1.1	0.5	Phoenix, Ariz. (Sunnyslope High)			
32	Desai Lopez	G	6-3	195	Jr.	TR				Fremont, Calif. (Saint Francis High/College of San Mateo)			
40	Miles Heide	F	6-10	224	Fr.	HS				North Bend, Wash. (Mount Si High)			
42	Ryan Raad	G	6-5	190	Fr.	HS				La Crescenta, Calif. (Crescenta Valley High)			

^{^ -} Stats from the final full season of competition at previous Division I institution * - Utilizing extra year of eligibility offered by the NCAA due to COVID-19

Head Coach: Brian Dutcher (Minnesota, 1982), Seventh Season (25th Season Overall at SDSU)

Assistant Coaches: David Velasquez (San Diego State, 2007), 11th Season (22nd Season Overall at SDSU)

Chris Acker (Chaminade, 2004), Fifth Season (Fifth Season Overall at SDSU) JayDee Luster (Wyoming, 2011) Third Season (Third Season Overall at SDSU) Mark Fisher (Michigan, 2001), 11th Season (22nd Season Overall at SDSU) Matt Soria (San Diego State, 2002), 17th Season (24th Season Overall at SDSU) Aguek Arop (San Diego State, 2022), First Season (First Season Overall at SDSU) Ali Tavakol (San Diego State, 2022) Second Season (Second Season Overall at SDSU)

Assistant Director of Athletic Medicine: Sergio Ibarra (Alfred University, 2006), Eighth Season (Eighth Season Overall at SDSU) **Assistant Director of Strength & Conditioning:** Daniel Marshall (Arizona, 2008), First Season (First Season Overall at SDSU)

Assistant A.D. - Director of Operations:

PRONUNCIATIONS

Graduate Assistant:

Assistant to the Head Coach:

Director of Player Development:

Cade Alger Miles Heide Jaedon LeDee Micah Parrish Elijah Saunders **Darrion Trammell** AL-jer (like Alger Hiss) HIGH-dee JAY-den LUH-dee MIKE-uh ee-LIE-zhah SAWN-ders DAIRY-on truh-MEL

Magoon Gwath Ryan Raad Cam Lawin Desai Lopez Ryan Schwarz MAH-goon GA-wath lah-WEEN DEH-sigh SH-war-zz

SDSU BROADCAST ROSTER

San Diego State vs. Nevada | Steve Fisher Court at Viejas Arena | San Diego, Calif. | Jan. 17, 2024



0 Magoon Gwath

Forward 7-0. 190. Freshman - HS Euless, Texas Veritas Prep (Calif.)

PPG: - RPG: - APG: FG%: - 3FG: - FT%:



2 Cade Alaer

Forward 6-9, 196, Senior - SQ Ripon, Calif. Ripon Christian High/Seattle U

PPG: **0.5** RPG: **0.5** APG: **0.3** FG%: 0.0 3FG%: 0.0 FT%: 100



3 Micah Parrish

Guard 6-6, 195, Senior - 1L Detroit, Mich. River Rogue High/Oakland

PPG: 10.4 RPG: 4.2 APG: 2.0 FG%: 44.6 3FG%: 35.3 FT%: 63.6



4 Jay Pal Forward

6-9, 185, Senior - TR Omaha, Neb. Omaha Central High/Campbell

PPG: 5.1 RPG: 3.3 APG: 0.7 FG%: **50.9** 3FG%: **42.9** FT%: **78.8**



5 Lamont Butler

Guard 6-2, 205, Senior - 3L Moreno Valley, Calif. Riverside Poly High


PPG: **8.4** RPG: **1.7** APG: **3.4** FG%: **40.9** 3FG%: **29.8** FT%: **46.5**



10 **BJ Davis**

Guard 6-2, 165, Freshman - HS Modesto, Calif. Modesto Christian High

PPG: 1.1 RPG: 0.6 APG: 0.1 FG%: **8.3** 3FG%: **10.0** FT%: **83.3**



#11 Demarshay Johnson Jr.

6-10, 205, Sophomore - SQ Oakland, Calif. Salesian College Prep

PPG: 0.5 RPG: 1.6 APG: 0.1 FG%: **50.0** 3FG%: - FT%: **0.0**



12 Darrion Trammell

5-10, 175, Senior - 1L Marin City, Calif. Saint Ignatius High/Seattle U

PPG: **7.8** RPG: **1.9** APG: **2.3** FG%: **35.4** 3FG%: **27.3** FT%: **78.4**



13 Jaedon LeDee

Forward 6-9, 240, Senior - 1L Houston, Texas The Kinkaid School/Ohio State/TCU

PPG: 21.6 RPG: 8.6 APG: 1.6 FG%: **56.1** 3FG%: **40.0** FT%: **74.0**



14 Reese Waters

Guard 6-6, 212, Junior - TR Long Beach, Calif. St. Bernard High/Southern California PPG: 11.9 RPG: 4.0 APG: 1.4 FG%: 43.2 3FG%: 41.9 FT%: 95.6



21 Miles Byrd

Guard 6-7, 185, Sophomore - SQ Stockton, Calif. Lincoln Hiah

PPG: 4.4 RPG: 2.7 APG: 0.7 FG%: 40.4 3FG%: 30.3 FT%: 76.9



25 Elijah Saunders

Forward 6-8, 225, Sophomore - SQ Phoenix, Ariz. Sunnyslope High


PPG: 6.8 RPG: 4.5 APG: 1.2 FG%: 42.6 3FG%: 29.8 FT%: 94.4



40 Miles Heide

Forward 6-10. 224. Freshman - HS North Bend, Wash. Mount Si High

PPG: **2.2** RPG: **2.8** BPG: **0.2** FG%: **60.0** 3FG%: **0.0** FT%: **28.6**



Head Coach

Brian Dutcher

USA Today National Coach of the Year 2x NABC Division I District 17 Coach of the Year USBWA District IX Coach of the Year 2x MW Coach of the Year Naismith Coach of the Year Finalist







Assistant Coach

Chris Acker 5th season (122-26, 62-12 MW) Offensive emphasis 9th season as a Division 1 AC In 6 seasons as HC at Citrus College (92-

9), and led Citrus to a California state title



Assistant Coach

JavDee Luster 3rd season (69-19, 31-8 MW) Recruiting emphasis 8th season as a Division I AC



BRIAN DUTCHER

Head Coach Seventh Season ● 25th Season Overall at SDSU ● Minnesota, 1982

Brian Dutcher enters his seventh season as head coach after leading the Aztecs to six Mountain West title games, their conference-high 11th, 12th, 13th, 14th, 15th and 16th Mountain West titles and four trips to the NCAA tournament, including a run to the 2023 national championship game.

Dutcher, who ascended to head coach following Steve Fisher's retirement announcement on April 11, 2017, was on The Mesa for all of Fisher's 18 seasons. He held the title of associate head coach/head coach in waiting for six years and is the program's 15th head coach.

Over the course of his 24 years at San Diego State, Dutcher has helped the Aztecs reach the postseason 17 times, including 12 trips to the NCAA tournament, win a conference-best 16 Mountain West titles and record 18 seasons of at least 20 victories. He is the only coach in the 102-year history of San Diego State men's basketball to win at least 20 games in each of his first six seasons and his 151 victories are the most of any first-time Division I head coach who began at their current institution since the start of the 2017-18 season.

His .763-win percentage (151-47) entering the 2023-24 season is the best in program history, as is his .550-win percentage (11-9) against top-25 opposition.

In 2017-18, Dutcher's first roster as head coach featured a pair of seniors, Trey Kell and Malik Pope, that had won multiple league titles and had NCAA tournament experience. The Aztecs won six consecutive games to end the regular season and captured the program's 11th crown, the Mountain West tournament title, and returned to the NCAA tournament. Dutcher was the only first-year head coach to guide his team to the 2018 NCAA tourney and one of six to have won at least 20 games. SDSU finished the campaign with a 22-11 record, with the 22 wins representing the most by a first-year Aztec men's basketball head coach and the second-most among first-year coaches that season.

The 2018-19 season saw the Aztecs return to the Mountain West championship game after twice defeating nationally ranked Nevada, including a 65-56 victory over the Wolf Pack in the semifinal of the MW tournament. The team was 21-13, the 13th consecutive season with at least 19 victories.

In 2019-20, his squad ripped off a program-record 26 straight wins to open the season and peaked, for eight weeks, at No. 4 in both the AP and Coaches top-25 polls, before finishing the regular season at No. 6. The Aztecs went 30-2 on the year, including 17-1 in Mountain West play and Dutcher earned USA Today National Coach of the Year, Mountain West Coach of the Year (in both the coaches and media polls), NABC Division I District 17 Coach of the Year and USBWA District IX Coach of the Year. In addition, he was a finalists for the 2020 Werner Ladder Naismith Men's College Coach of the Year Award.

In program history, the team's 30 wins are the fifth most and its two defeats are the fewest. SDSU's 17 wins in MW play are the most in program history. Its one loss in league action is the fewest in the Aztecs' Division I era and equals the fewest since 1926-27, when it moved from junior college to the National Association of Intercollegiate Athletics (NAIA). San Diego State opened the 2019-20 league slate with a 15-game winning streak also which set a Mountain West record.

Led by junior guard and consensus All-American Malachi Flynn, who would be a first-round selection of the NBA Toronto Raptors, the team won the Continental Tires Las Vegas Invitational with a blowout victory over Creighton and a 16-point comeback win against Iowa in the championship game. In addition, the Aztecs handed Utah a 28-point loss in the Basketball Hall of Fame Classic, three days after the Utes beat No. 6 Kentucky.

In the COVID-affected season of 2020-21, the Aztecs were once again the cream of the Mountain West crop posting a 23-5 record, including a 14-3 mark in league play. San Diego State earned the league's regular season and tournament crowns an in the NCAA tournament were a 6-seed. For the second consecutive campaign, Dutcher was named Coach of the Year of both the Mountain West and NABC Division I District 17.

The Aztecs opened 2020-21 with a win over No. 22 UCLA and later won at No. 23 Arizona State. The team reached the MW title game for the fourth straight season earning a measure of revenge in the championship game, defeating Utah State, 68-57, which had had knocked them off in the previous two league title games.

The team was led by seniors Matt Mitchell and Jordan Schakel, who became the 34th and 35th players in program history, respectively, to score 1,000 points in their careers. Mitchell was named an honorable-mention AP All-American honors, Mountain West Player of the Year, first-team All-Mountain West, Mountain West All-Defensive Team, NABC first-team All-District 17, USBWA first-team All-District IX, Basketball Times West Coast All-District Team, Mountain West Tournament Most Valuable Player, Mountain West All-Tournament Team and was the sixth player, and first Aztec, in Mountain West history to earn Player of the Year & Tournament MVP in the same year. Schakel was second-team All-Mountain West, NABC second-team All-District 17 and a Mountain West All-Tournament Team honoree.

The 2021-22 campaign demonstrated that despite losing its top three scorers from the previous

season, the Aztecs reload while other programs rebuild. For the fifth consecutive year, Dutcher guided the Aztecs to 20-plus wins (23-9), and a bid to the NCAA tournament, the third since taking the helm of the program. If not for the cancellation of the 2020 NCAA tournament, SDSU, which was projected to be a No. 1 or No. 2 seed with a 30-2 record, the 2021-22 season would have marked the program's third straight, and fourth overall, NCAA appearance under Dutcher.

San Diego State authored a 79-49 dismantling of No. 20 Colorado State at Viejas Arena, the worst beating SDSU has ever handed to a ranked opponent, and a 63-58 win over the No. 23 Rams in the semifinal of the Mountain West Championship. Entering 2022-23, Dutcher was 5-0 against top-25 opponents in Viejas Arena and 9-6 overall against ranked teams.

Matt Bradley, a transfer from California, slipped seamlessly into the Aztecs offense, led the team in scoring, 16.9 points per game, and was named the Mountain West Newcomer of the Year, first-team All-Mountain West, second team NABC All-District 17 and earned both ESPN and NCAA March Madness National Player of the Week honors. In addition, sophomore guard Lamont Butler was a Mountain West All-Defensive Team designee and Chad Baker was the league's sixth man of the year.

The years leading to 2022-23 set the stage for men's basketball history. Following its 15th and 16th Mountain West Crowns, San Diego State earned a No. 5-seed in the NCAA Tournament and began the most epic run in program history. In its 10th appearance in the last 13 NCAA Tournaments, the Aztecs ended five multi-game win streaks in snapping the College of Charleston's 10-game win streak in the NCAA First Round and Furman's seven-game win streak in the second round. It then ended No. 1/2 Alabama's five-game win streak in the Sweet 16, Creighton's three-game win streak in the Elite 8 and Florida Atlantic's 11-game win streak in the Final Four.

Brian Dutcher Year-By-Year (Division I Only)

34-Season Career Totals

		Ove	Overall Conf		erence	
Year	School (Position)	W-L	Pct.	W-L	Pct.	Postseason/Championships
10 Seasons	at Michigan (AC)	233-98	.704	111-67	.624	8 NCAAs, 10 Postseason Appearances, NCAA Champion (1989), NCAA Runner Up (1992, 93)

		Ove	rall	Confe	rence	
Year	School (Position)	W-L	Pct.	W-L	Pct.	Postseason/Championships
1999-00	SDSU (Asst. HC)	5-23	.179	0-14	.000	•
2000-01	SDSU (Asst. HC)	14-14	.500	4-10	.286	
2001-02	SDSU (Asst. HC)	21-12	.636	7-7	.500	NCAA 1st round; MW Tournament
2002-03	SDSU (Asst. HC)	16-14	.533	6-8	.429	NIT second round
2003-04	SDSU (Asst. HC)	14-16	.467	5-9	.357	
2004-05	SDSU (Asst. HC)	11-18	.379	4-10	.286	
2005-06	SDSU (Asst. HC)	24-9	.727	13-3	.813	NCAA 1st Round; MW RS, Tournament
2006-07	SDSU (Asst. HC)	22-11	.667	10-6	.625	NIT 2nd Round
2007-08	SDSU (Asst. HC)	20-13	.606	9-7	.563	NIT 1st Round
2008-09	SDSU (Asst. HC)	26-10	.722	11-5	.688	NIT Semifinals
2009-10	SDSU (Asst. HC)	25-9	.735	11-5	.688	NCAA 1st Round; MW Tournament
2010-11	SDSU (Asst. HC)	34-3	.919	14-2	.875	NCAA Sweet 16; MW RS, Tournament
2011-12	SDSU (HCIW)	26-8	.765	10-4	.714	NCAA 2nd Round; MW RS
2012-13	SDSU (HCIW)	23-11	.676	9-7	.563	NCAA 3rd Round
2013-14	SDSU (HCIW)	31-5	.861	16-2	.889	NCAA Sweet 16; MW RS
2014-15	SDSU (HCIW)	27-9	.750	14-4	.778	NCAA 3rd Round; MW Co-RS
2015-16	SDSU (HCIW)	28-10	.737	16-2	.889	NIT Semifinals; MW RS
2016-17	SDSU (HCIW)	19-14	.576	9-9	.500	
18 Seasons	as Asst. Coach	386-209	.648	168-114	.596	8 NCAAs, 13 Postseason Appearances
2017-18	SDSU (HC)	22-11	.667	11-7	.611	NCAA 1st Round; MW Tournament
2018-19	SDSU (HC)	21-13	.617	11-7	.611	
2019-20	SDSU (HC)	30-2	.966	17-1	.944	MW Regular Season (postseason canceled)
2020-21	SDSU (HC)	23-5	.821	14-3	.824	NCAA 1st Round, MW RS & Tournament
2021-22	SDSU (HC)	23-9	.719	13-4	.765	NCAA 1st Round
2022-23	SDSU (HC)	32-7	.821	15-3	.833	NCAA title game, MW RS & Tournament
2023-24	SDSU (HC)	14-3	.824	3-1	.750	
6+ Seasons	as SDSU HC	165-50	.767	84-26	.764	4 NCAA, 6 MW Titles
24 Seasons	at SDSU	551-259	.680	252-140	.643	12 NCAAs, 17 Postseason Appearances
		Ove	rall	Confe	rence	
		W-L	Pct.	W-L	Pct.	Postseason

21 NCAAs, 27 Postseason Appearances

Points

2 vs. Saint Katherine (12/19/23) Season 6 vs. Wyoming (1/30/21) Career

Rebounds 8 4 1

2 vs. Saint Katherine (12/19/23) Career 2 vs. Saint Katherine (12/19/23) 2 vs. Occidental (12/2/22) 2 at Air Force (1/24/21)

Assists

1 vs. Saint Katherine (12/19/23) Season 1 vs. Saint Katherine (12/19/23) Career

Field Goals

Career

2 vs. Wyoming (1/30/21) 2 at Air Force (1/24/21)

Field Goals Attempted

5 vs. Saint Katherine (12/19/23) 5 vs. Saint Katherine (12/19/23) Career

Three-Point Field Goals

Season

1 vs. Occidental (12/2/22) Career

1 vs. Cal State Fullerton (11/7/22)

Three-Point FG Attempted

2 vs. Saint Katherine (12/19/23) 2 vs. Saint Katherine (12/19/23)

2 vs. Occidental (12/2/22)

2 vs. Long Beach State (11/30/21)

Free Throws

2 vs. Saint Katherine (12/19/23) 2 vs. Saint Katherine (12/19/23) Career

2 vs. Wyoming (1/30/21)

Free Throws Attempted

2 vs. Saint Katherine (12/19/23) Career 2 vs. Saint Katherine (12/19/23) 2 vs. Wyoming (1/30/21) 2 at Air Force (1/24/21)

Steals

Season

Career 1 vs. Long Beach State (11/30/21) 1 vs. Georgetown (11/25/21)

Blocked Shots

Season Career

1 vs. UNLV (1/24/22)

7:50 vs. Saint Katherine (12/19/23) Season 7:50 vs. Saint Katherine (12/19/23) Career



2 • CADE ALGER (AL-ier)

FORWARD • 6-9 • 196 • SENIOR - SQ OAKDALE, CALIF. (RIPON CHRISTIAN HIGH/SEATTLE U)

SDSU Record: 26-2 (.929) MW Record: 13-0 (1.000)

Quick Hits

- Earned a scholarship prior to 2023-24 after three years (24 appearances in the last three seasons) as a non-scholarship player.
- Utilizing the NCAA's offer of an additional year of eligibility due to the COVID-19 pandemic.
- His .833 field goal percentage (5-of-6), without minimums applied, was the highest on the squad in 2020-21.

As a Senior (2023-24 Season)

- Made his season debut vs. Saint Mary's (11/17).
- Logged a season-high two minutes against Point Loma Nazarene (11/27).
- Scored his first points of the season and recorded his first career assist vs. Saint Katherine (12/19).
- Played for two minutes against Fresno State (1/3).

As a Junior (2022-23 Season)

- Appeared in a career-high nine contests.
- Knocked down his first career 3-pointer vs. Cal State Fullerton (11/7).
- Scored his second career 3-pointer vs. Occidental, and hauled in 2 rebounds vs. Occidental (12/2).
- Was on the floor for a career-high 5:08 vs. Occidental.
- Attempted one shot vs. UConn (4/3) in the NCAA national championship game.

As a Sophomore (2021-22 Season)

- Appeared in seven games and played a total of 15 minutes, all of the bench.
- Sank 2-of-8 field goal attempts.
- Set single-season bests with a block vs. UNLV (1/24) and two steals, one each vs. Georgetown (11/25) and Long Beach State (11/30).
- Attempted the first three 3-pointers of his career, including a single-game high two vs. Long Beach

As a Redshirt Freshman (2020-21 Season)

- Made his collegiate debut vs. UC Irvine (11/27).
- Saw a season-high 3:44 of action vs. St. Katherine (12/2).
- Recorded his first collegiate points at Air Force (1/22).
- Scored four points and grabbed the first two rebounds of his career at Air Force (1/24).
- Went 2-of-2 from the floor & the line against Wyoming (1/30) to set a career-high w/ 6 pts.
- Scored in back-to-back games (at Air Force 1/22 & 1/24) for the first time in his college career.
- Five consecutive appearances (Jan. 22 at Air Force-to-Feb. 8 vs. San Jose State) are a career-high.

As a Freshman at Seattle U (2019-20 Season)

Utilized his redshirt season.

High School

- A graduate of Ripon (Calif.) Christian High School.
- As a senior averaged 18.0 points, 13.2 rebounds and 3.0 assists (according to MaxPreps.com) and finished his career with more than 1,000 points.
- Led his team to a 20-11 record, 10-2 in Trans Valley League (TVL) play, and a berth in the CIF state *- Denotes an active streak tournament in 2018-19 and a two-time first-team All-TVL selection.
- In his senior year (2018-19) was named a first-team Front Row Preps All-Region and CalHiSports. com All-State performer as well as D5 Scholar Athlete of the Year.
- As a junior, led team to the CIF Sac-Joaquin Division 6 Section championship, was named Modesto Bee All-District Team and earned the CIF Sac-Joaquin Sportsmanship Award.
- Named team MVP as a sophomore and senior.

2023-24 GAME-BY-GAME STATISTICS Opponent FG 3FG FT O-D-R PF TP A TO S CAL STATE FULLERTON at Brigham Young INJ LONG BEACH STATE DNP vs. Saint Marv's 0-0 0-0 0-0 0-0-0 0 0 0 1 0 vs. Washington DNP vs. California DNP POINT LOMA NAZARENI 0-0 0-0 0-0 0-0-0 1 at UC San Diego DNP at Grand Canyon DNP UC IRVINE INJ SAINT KATHERINE 0-5 0-2 2-2 1-1-2 0 STANFORD DNP at Gonzaaa DNP FRESNO STATE 0-0 0-0 0-0 0-0-0 0 0 0 0 0 DNP at San Jose State DNP at New Mexico DNP NEVADA at Boise State WYOMING <u>at Colorado State</u> UTAH STATE at Air Force at Nevada COLORADO STATE NEW MEXICO at Utah State at Fresno State SAN JOSE STATE

15-Point Games	0	0-0	0	0-0
Led SDSU in Scoring	0	0-0	0	0-0
Led SDSU in Rebounding	0	0-0	0	0-0
Led SDSU in Assists	0	0-0	0	0-0
Multiple Three-Pointers	0	0-0	0	0-0
One Turnover or Less	3	3-0	27	25-2

SDSU W/I

0-0

Caree

SDSU W/L

MISCELLANEOUS STATS/SAN DIEGO STATE RECORD

Current	Long
-	5
28	28*
-	3
-	2
28	28*
	28

Double-Figure Scoring

HONORS

2020-21

Academic All-Mountain West

ALGER CAREER STATISTICS

ALUL	<u>n van</u>	LLIX JIAII	<u> </u>																
Year	G-GS	MinAvg.	FG-FGA	Pct.	3P-3PA	Pct.	FT-FTA	Pct.	OR	DR	Reb	Avg.	PF-D	ΑT	TO	BS	ST	Pts	Avg.
20-21	8-0	17-2.1	5-6	.833	0-0	.000	3-5	.600	2	0	2	0.3	1-0	0	1	0	0	13	1.6
21-22	7-0	15-2.1	2-8	.250	0-3	.000	0-0	.000	0	2	2	0.3	1-0	0	1	1	2	4	0.6
22-23	9-0	18-2.0	2-5	.400	2-5	.400	0-0	.000	0	2	2	0.2	2-0	0	0	0	0	6	0.7
23-24	4-0	13-3.3	0-5	.000	0-2	.000	2-2	1.000	1	1	2	0.5	1-0	1	2	0	0	2	0.5
TOTAL	28-0	59-2.1	9-24	.375	2-10	.200	5-7	.714	3	5	8	0.3	5-0	1	4	1	2	25	0.9

17 vs. Cal State Fullerton (11/6/23) Season Career 20 at Wright State (3/3/22)* 20 vs. Cleveland State (2/26/22)* 20 at Northern Kentucky (2/4/22)*

Rebounds

Season	10 at UC San Diego (12/1/23)
Career	12 at West Virginia (11/9/21)*
	12 at Milwaukee (2/20/21)*
	12 vs. Cleveland State (2/5/21)

Assists

4 vs. Point Loma Nazarene (11/27/23) 4 vs. Saint Mary's (11/17/23)

4 vs. Point Loma Nazarene (11/27/23) Career

4 vs. Saint Mary's (11/17/23) 4 at Robert Morris (2/11/22)* 4 vs. Michigan Dearborn (1/24/22)*

4 vs. Ohio Christian (1/7/22)* 4 vs. Cleveland State (3/9/21)*

4 vs. Northern Kentucky (3/8/21)*

Field Goals

6 at UC San Diego (12/1/23) 6 vs. Cal State Fullerton (11/6/23)

Career 8 vs. Kennesaw State (12/12/22)

Field Goals Attempted

12 at UC San Diego (12/1/23) Season 14 vs. Purdue Fort Wayne (2/24/22)* Career

14 at Northern Kentucky (2/4/22)*

Three-Point Field Goals

5 vs. Cal State Fullerton (11/6/23) 5 vs. Cal State Fullerton (11/6/23) Career 5 vs. Wright State (2/18/22)*

Three-Point FG Attempted

7 at Grand Canyon (12/5/23) Season 10 vs. IUPUI (3/1/22)* Career

Free Throws

6 vs. Saint Mary's (11/17/23) Season 11 at Robert Morris (2/13/21)* Career

Free Throws Attempted

7 vs. Saint Mary's (11/17/23) 15 at Robert Morris (2/13/21)*

Steals

4 at Grand Canyon (12/5/23) Season 4 vs. Cal State Fullerton (11/6/23)

Career 4 - 9x; last: at GCU (12/5/23)

Blocked Shots

2 vs. Long Beach State (11/14/23) Season Career 2 - 8x; last vs. LBSU (11/14/23)

Minutes Played

37:11 vs. Washington (11/19/23) Season 48 at Milwaukee (2/20/21)* at Oakland

HONORS

2023-24

Continental Tire Main Event All-Tournament Team

2021-22

Horizon League All-Defensive Team

Horizon League All-Freshman Team Three-Time Horizon League Freshman of the Week



MICAH PARRISH (MIKE-uh)

GUARD/FORWARD • 6-6 • 195 • SENIOR - 1L ROCHESTER, MICH. (RIVER ROUGE HIGH/OAKLAND UNIVERSITY)

SDSU Record: 46-10 (.821) MW Record: 18-4 (.818)

Quick Hits

- First name pronounced MIKE-uh.
- A wing who can score from three levels, plays Aztec-level def. and is an accomplished rebounder.
- Has two years of eligibility available.

As a Senior (2023-24 Season)

- Equaled season best w/ six rebs. at Brigham Young (11/10).
- Scored in double figures & matched a career high w/ 2 blocks against Long Beach State (11/14).
- Against Saint Marv's (11/17) recorded four assists for the first time as an Aztec.
- Versus Washington (11/19) reached double figure scoring for the fourth time in five games.
- Put together his first double-double as an Aztec at UC San Diego (12/1).
- Scored in double figures for the sixth time this season at Grand Canyon (12/5).
- Made the game winning shot with 11 seconds left to beat UC Irvine (12/9).
- Reached double figues for the 50th time in his career against Stanford (12/21). Scored in double figures while also grabbing a team leading seven rebounds vs. Fresno State (1/3).
- Reached double figures for the seventh time in nine games at San Jose State (1/9).

As a Junior (2022-23 Season)

- Scored nine points at Stanford (11/15), where he knocked down multiple threes for the first time as an Aztec, and for the 19th time in his collegiate career.
- Hit the game-winner against UC Irvine (11/29) when he drained a 3-pointer from the corner with 2 seconds left, putting the Aztecs up 71-69 to seal the win.
- Set season-best in points (19), field goals (8) and matched a season-high with 13 field goal attempts (13) vs. Kennesaw State (12/12).
- Is the second Aztec (also: Winston Shepard) since at least 1999-00 to go scoreless from the floor, but be successful on at least 7 free throws without a miss (at Air Force, 1/21).
- Scored 16 points (6-for-11 FG, 2-for-5 3PFG) with 6 rebounds off the bench vs. Furman in the NCAA Second Round, including 14 in the first half.

As a Sophomore at Oakland (2021-22 Season)

Horizon League Rankings: No. 6 in steals per game, No. 7 in free-throw percentage, No. 8 in steals, No. 8 in minutes per game, No. 9 in free throws, No. 15 in minutes

NCAA Rankings: No. 105 in steals per game, No. 115 in steals, No. 122 in minutes per game, No. 154 in free-throw percentage, No. 285 in free throws, No. 314 in minutes

- Reached double figure scoring in 19 games, including three times reaching a career high 20 points at Northern Kentucky (2/4), Cleveland State (2/26) and at Wright State (3/3).
- Recorded two double doubles 10 points and 12 rebounds at West Virginia (11/9) and 15 points and 11 rebounds at Bowling Green (12/7).
- Shot at least 40.0 percent in 17 contests and 50.0 percent or better in 12 games.
- His 179 rebounds were the second most on the squad.
- Grabbed at least five boards in 20 games and the Golden Grizzlies were 14-6 in those contests.
- Among 13 games with multiple assists, Oakland was 11-2 in those contests.
- Would have been the fourth player in the MW in 2021-22 to have scored 363 points, dished out 43 assists, and totaled 51 steals. Add in his 179 rebounds and he is one of two and the only one who will compete in the Mountain West in 2022-23.

Opponent	GS	MP	FG	3FG	FT	O-D-R	PF	TP	Α	TO	S	В
CAL STATE FULLERTON	*	21	6-8	5-6	0-2	0-6-6	4	17	3	1	4	0
at Brigham Young	*	27	2-4	1-3	0-1	0-6-6	5	5	1	4	1	0
LONG BEACH STATE	*	36	5-10	1-4	2-4	0-5-5	1	13	2	0	2	2
vs. Saint Mary's	*	31	2-7	1-3	6-7	0-5-5	1	-11	4	1	1	_1
vs. Washington	*	37	4-7	2-4	5-5	0-1-1	3	15	3	2	2	0
vs. California	*	34	3-9	1-1	1-3	0-3-3	3	8	1	0	2	0
POINT LOMA NAZARENE	*	25	2-6	1-3	0-0	1-4-5	3	5	4	1	0	0
at UC San Diego	*	36	6-12	2-5	1-1	5-5-10	2	15	1	2	2	0
at Grand Canyon	*	31	3-10	3-7	1-4	1-2-3	4	10	-1	0	4	0
UC IRVINE	*	34	4-9	2-5	4-5	1-4-5	3	14	3	1	1	0
SAINT KATHERINE	*	18	3-9	0-4	1-1	0-2-2	2	7	1	2	1	0
STANFORD	*	30	4-9	1-4	1-3	2-3-5	4	10	3	0	2	0
at Gonzaga	*	16	1-6	0-3	0-0	0-1-1	2	2	1	0	0	1
FRESNO STATE	*	28	5-9	1-4	0-0	1-6-7	2	11	2	1	0	0
UNLV	*	25	5-8	2-5	2-2	1-1-2	2	14	0	1	3	0
at San Jose State	*	27	5-9	1-4	2-4	0-1-1	4	13	3	0	1	1
at New Mexico	*	17	2-7	0-3	2-2	2-3-5	5	6	1	2	0	0
NEVADA												
at Boise State												
WYOMING												
at Colorado State												_
UTAH STATE												_
at Air Force												
at Nevada												
COLORADO STATE												
NEW MEXICO												
at Utah State												
at Fresno State												
SAN JOSE STATE												_
at UNLV												_
BOISE STATE												_
												_

2023-24 GAME-BY-GAME STATISTICS

MISCELLANEOUS STATS/SAN DIEGO STATE-OAKLAND RECORD

2023-	24 Season		Career	
Category	Games	SDSU W/L	Games	SDSU/OAK W/L
Double-Figure Scoring	11	10-1	53	34-19
15-Point Games	3	3-0	23	14-9
10-Rebound Games	1	1-0	6	1-5
Double Doubles	1	1-0	5	1-4
Led TEAM in Scoring	1	1-0	7	6-1
Led TEAM in Rebounding	2	2-0	16	6-10
Led TEAM in Assists	3	3-0	7	6-1
Multiple Three-Pointers	6	5-1	40	28-12
One Turnover or Less	12	11-1	73	49-24

	Consecutive Games	Current	Long
Ś	Consecutive Games Played	75	75*
)	Scoring A Point	17	58
	One Turnover or Less	-	19

^{* -} Denotes an active strea

As a Freshman at Oakland (2020-21 Season)

Horizon League Rankings: No. 1 in steals, No. 3 in steals per game, No. 9 in minutes, No. 10 in offensive rebounds, No. 11 in rebounds, No. 14 in double doubles NCAA Rankings: No. 34 in steals, No. 82 in steals per game, No. 137 in offensive rebounds, No. 186 in rebounds, No. 212 in minutes, No. 333 in double doubles

- Made his college debut at Xavier (11/25) grabbing eight rebounds, dishing out an assist and having three steals with two points.
- Shot over 40.0 percent in 21 games, over 50.0 percent in 19, over 60.0 percent in 15 and 70.0 percent or higher in nine.

Trending

- In home games this season, he is averaging 11.4 points on 50.0% shooting (34-of-68), 4.6 rebounds and 2.3 assists per game.
- In 20 games as an Aztec in which he's hit multiple 3-pointers, the team is 19-3 and he is shooting 49.7 percent from the floor (90-of-181) and .505 (54-of-107) from beyond the arc.
- In the 31 games in which he has grabbed at least four rebounds, the Aztecs are 27-4.
- At UCSD (12/1) recorded first double double as an Aztec (15 pts, 10 rebs) & the fifth of his career, but it was the first in a winning effort.
- Is one of five active players with at least 1,000 points, 500 rebounds and 150 steals in their careers in less than 3,200 minutes.
- In road games this season, he is averaging 8.5 points, 4.3 rebounds and 1.3 assists per game.

<u>Pari</u>	RISH C	<u>areer sta</u>	<u> </u>														* - a	t Oakland	
Year	G-GS	MinAvg.	FG-FGA	Pct.	3P-3PA	Pct.	FT-FTA	Pct.	OR	DR	Reb	Avg.	PF-D	ΑT	TO	BS	ST	Pts	Avg.
20-21*	29-27	842-29.0	93-169	.550	15-43	.349	53-75	.707	69	98	167	5.8	79-3	33	32	15	50	254	8.8
21-22*	30-30	1030-34.3	114-259	.440	47-133	.353	88-110	.800	50	129	179	6.0	74-3	43	56	7	51	363	12.1
22-23	39-1	838-21.5	93-246	.378	49-139	.353	55-72	.764	33	108	141	3.6	81-1	25	40	12	27	290	7.4
23-24	17-17	477-28.1	62-139	.446	24-68	.353	28-44	.636	14	58	72	4.2	50-2	34	18	5	26	176	10.4
TOTAL	115-75	3,177-27.6	362-813	.445	135-383	.352	224-301	.744	166	393	559	4.9	284-9	135	146	39	154	1,083	9.4

15 vs. UC Irvine (12/9/23) Season 26 vs. UNC Asheville (3/5/23)* Career

Rebounds

9 at San Jose State (1/9/24) Season 12 at Radford (2/25/23)* Career

Assists

3 vs. Long Beach State (11/14/23) Season 5 vs. Tennessee State (1/14/21)+ Career

Field Goals

4 vs. UC Irvine (12/9/23) Season 11 vs. UNC Asheville (3/5/23)* Career

Field Goals Attempted

6 at San Jose State (1/9/24) Season 6 vs. UC Irvine (12/9/23) 18 vs. UNC Asheville (3/5/23)* Career

Three-Point Field Goals

2 vs. Stanford (12/21/23) 2 vs. UC Irvine (12/9/23) 3 vs. Charleston Southern (2/15/23)* Career

3 at Longwood (2/4/23)*

Three-Point FG Attempted

3 vs. UC Irvine (12/9/23) 7 vs. UNC Asheville (3/5/23)* 7 at Longwood (2/4/23)* 7 vs. UNC Asheville (1/28/23)*

Free Throws

7 vs. UNLV (1/6/24) Season Career 8 vs. Presbyterian (3/1/23)*

Free Throws Attempted

8 vs. UNLV (1/6/24) Career 10 vs. Presbyterian (3/1/23)*

Steals

1 at Brigham Young (11/10/23) Season 4 vs. Jacksonville (11/23/22)* Career

Blocked Shots

2 at San Jose State (1/9/24) 2 vs. Fresno State (1/3/24) 2 vs. Saint Katherine (12/19/23) 2 vs. Cal State Fullerton (11/6/23)

4 vs. Jacksonville (11/23/22)* Career 4 vs. St. Augustine's College (11/7/22)*

Minutes Played

26:07 at Gonzaga (12/29/23) Season 40 at Charleston Southern (1/21/23)* Career

CADEED CTATICTICS

- * at Campbell
- + at Jacksonville State



FORWARD • 6-9 • 185 • SENIOR - TR OMAHA, NEBRASKA (OMAHA CENTRAL HIGH/JACKSONVILLE STATE/CAMPBELL)

SDSU Record: 14-3 (.824) MW Record: 3-1 (.750)

Quick Hits

- The prototypical Aztec wing with strength, speed and the ability to play above and finish at the rim. In 2022-23 was the only player in Division I who on a minimum of 250 field goal attempts shot at least 58.0 percent from the field and at least 32.5 percent from the bonus distance in a minimum
- of 75 3-point shot attempts. Utilizing the NCAA's offer of an additional year of eligibility due to the COVID-19 pandemic.

As a Senior (2023-24 Season)

- Recorded a game-high two blocks in his first game as an Aztec vs. Cal State Fullerton (11/6).
- Set a season high with three assists while matching a season high with two rebounds against Long Beach State (11/14).
- Set a season-high and led the team with 15 points against UC Irvine (12/9).
- Blocked multiple shots and scored in double figures each for the second time as an Aztec vs. Saint
- Made multiple 3-pointers for the second time as an Aztec against Stanford (12/21).
- Matched a season-high with four rebounds in a season-high 26 minutes at Gonzaga (12/29).
- Made his most free throws as an Aztec (7) while grabbing six rebounds for the second straight game against UNLV (1/6).
- $\check{\mathsf{Grabbed}}$ his most rebounds as an Aztec (9) at San Jose State (1/9).
- Recorded the team's lone blocked shot at New Mexico (1/13).

As a Senior at Campbell (2022-23 Season)

<u>Big South Rankings:</u> No. 3 in blocks, No. 3 in defensive rebounding, No. 5 in rebounding, No. 8 in offensive rebounding, No. 16 in scoring

NCAA Rankings: No. 59 in blocks per game, No. 63 in blocks, No. 107 in double doubles, No. 175 in rebounds per game, No. 178 in defensive rebounds per game, No. 186 in rebounds, No. 279 in offensive rebounds per game

- A starter in all 32 games in which he appeared.
- Averaged 12.3 points and 6.9 rebounds in 31.1 minutes per game.
- Shot 58.0 percent (149-of-257) from the floor, including 32.9 percent (26-of-79) from the bonus distance, and 73.4 percent (69-of-94) from the line.
- More than doubled his steals (13-to-30) and quadrupled his blocks (12-to-48) from 2021-22 to 2022-23.
- Shot at least 40.0 percent 30-of-31 games in which he attempted at least one field goal.
- Scored in double figures in 23 games and among them recorded seven double doubles.

- As a Junior at Jacksonville State (2021-22 Season)

 Appeared in 28 games including one start for the ASUN regular-season champs.
- Averaged 2.9 points and 2.5 rebounds in 11.4 minutes per game.
- Shot 29-of-57 (50.9 percent) from the field, including 8-of-13 (61.5 percent) in the final nine games of the campaign.
- The team finished 21-11 overall, 13-3 in the ASUN and played 2-seed Auburn in the NCAA Tour-

As a Sophomore at Jacksonville State (2020-21 Season)

- NCAA Rankings: No. 318 in blocks

 Appeared in 27 games, earning starting assignments in 21.

 Averaged 5.2 points, 4.4 rebounds and 1.7 assists in 24.3 minutes per game.
- Shot 52-of-126 (41.3 percent) from the floor, including 16-of-62 (25.8 percent) from three-point range, and 20-of-31 (64.5 percent) from the line.
- Played at least 20 minutes in 23-of-27 appearances, including a season-high 36 at Morehead State (1/9).

_												
Opponent	GS	MP	FG	3FG	FT	O-D-R	PF	TP	Α	TO	S	В
CAL STATE FULLERTON		12	1-3	0-2	1-1	0-1-1	1	3	1	0	0	2
at Brigham Young		15	1-3	0-1	0-1	0-2-2	2	2	1	0	1	0
LONG BEACH STATE		10	1-1	0-0	0-0	0-2-2	3	2	3	1	0	0
vs. Saint Mary's		4	1-3	0-0	0-0	1-1-2	0	2	0	0	0	0
vs. Washington		8	2-5	0-0	1-2	1-0-1	- 1	5	-1	0	0	0
vs. California		11	0-1	0-0	2-2	3-0-3	1	2	0	2	0	0
POINT LOMA NAZARENE		14	3-4	0-0	0-0	0-3-3	1	6	1	1	0	0
at UC San Diego		8	0-1	0-0	0-0	1-1-2	1	0	0	1	0	_1
at Grand Canyon		- 11	1-1	0-0	0-0	1-1-2	3	2	-1	0	0	1
UC IRVINE		24	4-6	2-3	5-7	1-3-4	- 1	15	2	-1	0	0
SAINT KATHERINE		18	3-5	0-0	4-4	1-2-3	3	10	0	1	0	2
STANFORD		12	2-2	2-2	0-0	0-2-2	3	6	0	3	0	0
at Gonzaga		26	2-4	0-1	0-0	2-2-4	2	4	0	0	0	_1
FRESNO STATE		19	2-2	1-1	1-2	2-4-6	2	6	2	5	0	2
UNLV		20	0-2	0-1	7-8	2-4-6	3	7	0	3	0	0
at San Jose State		22	3-6	1-1	3-3	3-6-9	4	10	0	0	0	2
at New Mexico		17	1-4	0-2	2-3	0-4-4	1	4	0	2	0	_1
NEVADA												_
at Boise State												
WYOMING												
at Colorado State												
UTAH STATE												
at Air Force												_
at Nevada												
COLORADO STATE												
NEW MEXICO												
at Utah State												
at Fresno State												_
SAN JOSE STATE												
at UNLV												
BOISE STATE												

2023-24 GAME-BY-GAME STATISTICS

MISCELLANEOUS STATS/SDSU-CAMPBELL-JACKSONVILLE ST

2023-2	4 Season		Career	
Category	Games	SDSU W/L	Games	SDSU/CU/JSU W/L
Double-Figure Scoring	3	3-0	30	17-13
15-Point Games	1	1-0	14	8-6
Double-Figure Rebounding	0	0-0	8	4-4
Double Doubles	0	0-0	7	3-4
Led Team in Scoring	1	1-0	10	6-4
Led Team in Rebounding	0	0-0	22	10-12
Led Team in Assists	0	0-0	3	1-2
Multiple Blocks	4	4-0	23	14-9
One Turnover or Less	12	10-2	68	46-22

Consecutive Games	Current	Lon
Consecutive Games Played	32	32
Scoring A Point	9	3
Scoring in Double Digits	-	
One Turnover or Less	-	1
* Danatas an activo etroak		

As a Freshman at Clarendon (Texas) College (2019-20 Season)

- Appeared in 16 games, including nine starts, averaging 10.3 points and 5.6 rebounds. Shot 59.0 percent from the field, including 55.3 percent from distance.
- Helped lead the program to a 29-3 record and a top-10 National Junior College Athletic Association (NJCAA) ranking.

- In home games this season, he is averaging 6.9 points on 64.0% shooting (16-of-25), 3.4 rebounds and 1.1 assists per game.
- In Mountain West games this season, he is averaging 6.8 points, 6.3 rebounds and 0.5 assists per game.

 In the last 35 games in which he has attempted at least one field goal, he's shot 50.0 percent from the floor in 26 contests.
- In the 23 career games in which he has at least two blocked shots, he is averaging 11.4 points (53.6 FG%) and grabs 7.4 boards.
- In 68 career games in which he has committed one or fewer turnovers, his teams are 46-22, but as an Aztec when he does it he is 10-2. In road games this season, he is averaging 3.7 points, 3.8 rebounds and 0.3 assists per game.

PAL	CAKEER	(SIAIISII	(2												+ - at Jac	ksonville St	ate *- at	Campbell	
Year	G-GS	MinAvg.	FG-FGA	Pct.	3P-3PA	Pct.	FT-FTA	Pct.	OR	DR	Reb	Avg.	PF-D	ΑT	TO	BS	ST	Pts	Avg.
20-21+	27-21	655-24.3	52-126	.413	16-62	.258	20-31	.645	34	86	120	4.4	56-2	46	39	18	17	140	5.2
21-22+	28-1	320-11.4	29-57	.509	4-21	.190	18-32	.563	20	51	71	2.5	15-0	18	13	12	13	80	2.9
22-23*	32-32	994-31.1	149-257	.580	26-79	.329	69-94	.734	65	156	221	6.9	88-7	45	57	48	30	393	12.3
23-24	17-0	248-14.6	27-53	.509	6-14	.429	26-33	.788	18	38	56	3.3	32-0	12	20	12	1	86	5.1
TOTAL	104-54	2.220-21.3	257-493	.521	52-176	.295	133-190	.700	137	331	468	4.5	191-9	121	129	90	61	699	6.7

18vs. Stanford (12/21/23) 23 at Wyoming (1/7/23)

Rebounds

4 vs. California (11/25/23) Season 4 vs. Cal State Fullerton (11/6/23) 7 vs. UNLV (2/11/23) Career

Assists

7 vs. Cal State Fullerton (11/6/23) 7 vs. Cal State Fullerton (11/6/23) 7 vs. UNLV (2/11/23) Career

Field Goals

7 vs. Stanford (12/21/23) Season 8 vs. Creighton (3/26/23) Career 8 at Wyoming (1/7/23)

Field Goals Attempted
Season 13 vs. Stanford (12/21/23) Career 15 at Wyoming (1/7/23)

Three-Point Field Goals
Season 3 vs. Stanford (12/21/23) 5 at Wyoming (1/7/23)

Three-Point FG Attempted
Season 6 vs. Stanford (12/21/23) 6 vs. Long Beach State (11/14/23) 11 at Wyoming (1/7/23) Career

Free Throws

3 at New Mexico (1/13/24)

3 vs. UNLV (1/6/24) 5 vs. Colorado State (2/21/23) Caree

5 vs. Saint Mary's (12/10/22) 5 vs. UC Riverside (11/9/21) 5 vs. Nevada (3/12/21)

Free Throws Attempted
Season 6 at New Mexico (1/13/24) 8 vs. Saint Mary's (12/10/22)

<u>Steals</u>

5 vs. Washington (11/19/23) Season 6 vs. Brigham Young (11/11/22) Career

Blocked Shots

1 vs. Stanford (12/21/23) 1 vs. Washington (11/19/23) 1 vs. Long Beach State (11/14/23) 1 vs. Cal State Fullerton (11/6/23) 1 - 13x: last vs. Stanford (12/21/23) Caree

Minutes PlayedSeason33:54 vs. Long Beach State (11/10/23)Career35:12 at Utah State (2/8/23)

HONORS

2023-24

Preseason All-Mountain West

2022-23

NCAA All-Tournament Team NCAA All-South Regional Team Mountain West All-Defensive Team Third Team All-Mountain West

2021-22

Mountain West All-Defensive Team

Paycom Wooden Legacy All-Tournament Team Academic All-Mountain West

2020-21

Mountain West Scholar-Athlete Academic All-Mountain West



5 • LAMONT BUTLER

GUARD • 6-2 • 205 • SENIOR - 3L MORENO VALLEY, CALIF. (RIVERSIDE POLY HIGH)

SDSU Record: 88-23 (.793) MW Record: 44-11 (.800)

Quick Hits

- A physical guard who can score from all three levels and is an elite defender.
- Had two game-winning shots at the buzzer (no time left) in 2022-23, including in the Final Four vs. Florida Atlantic on April 1 and at New Mexico on Feb. 25.
- Completed his high school career as the leading scorer in Riverside Poly history, passing NBA Hallof-Fame inductee Reggie Miller.
- Was the only Aztec true freshman (2020-21) to start back-to-back games since Nathan Mensah on March 15 & 16, 2019 and is just the third freshman in the last five seasons to start a game for SDSU (Matt Mitchell & Nathan Mensah).
- Since the start of the Dutcher/Fisher era (1999-00) is just the second Aztec to have four steals & a 6:1 assist-to-turnover ratio in a game (also Deandre Moore vs. Wyoming on March 1, 2001). He did it in the 2022-23 season opener vs. Cal State Fullerton (11/7).

As a Senior (2023-24 Season)

- Matched his single-game high with 7 assists vs. Cal State Fullerton (11/6).
 Recorded five steals against Washington (11/19), a season-high and one shy of a career-high.
- Matched a season high vs. California (11/25) with four rebounds.
- Scored in double figures in consecutive games against Point Loma Nazarene (11/27) and at UC San Diego (12/1).
- Led San Diego State with six assists at Grand Canyon (12/5).
- Led the team with four assists and a season-high 18 points vs. Stanford (12/21).
- Reached double figures for the fifth time in his last ten games at San Jose State (1/9).
- Led the team with five assists at New Mexico (1/13).

As a Junior (2022-23 Season)

MW Rankings: No. 7 in steals, No. 10 in assists-to-turnover ratio, No. 12 in assists

NCAA Rankings: No. 82 in steals, No. 141 in assists, No. 199 in steals per game, No. 209 in assist-to-turnover ratio, No. 179 in assists per game.

- Scored game-winning jumper as time expired in Aztec win over Florida Atlantic (4/1) in Final Four, making the first buzzer beater in an NCAA Final Four game when trailing.
- Set a career-high with 23 points at Wyoming (1/7) with a career-best five 3-pointers and overall eight made field goals.
- Hit the game-winning three at New Mexico (2/25) to secure at least a share of the MW RS title.
- Became the second Aztec to record at least 12 points, 6 rebounds and 6 assists in an NCAA Tournament game against Furman (3/18), joining Richie Williams vs. Indiana on March 16, 2006.

As a Sophomore (2021-22 Season)

MW Rankings: No. 2 in steals

NCAA Rankings: No. 104 in steals per game, No. 191 in steals

- In the first seven games, averaged 9.7 points on 45.8 percent shooting (22-of-48), 47.1 percent from distance (8-of-17) and 72.7 percent from the line (16-of-22), 2.1 rebounds and 2.0 assists, before a wrist injury sidelined him for 40 days.
- Scored a then CH 16 points (6-of-6 FG & 3-of-3 3FG) vs. Georgetown in the SF of the Paycom <u>Wooden Legacy (the first SDSU player in 26 seasons to post a perfect night shooting from the field</u> <u>with at least six field goal attempts and at least three 3-point field goal attempts).</u>

As A Freshman (2020-21 Season)

- Is the only player, regardless of class, to compile at least 13 points & five steals off the bench (at Utah State on 1/16/21) for SDSU in the last 26 years.
- Combine his 13 pts & 5 steals at Utah State & he is just the third San Diego State true freshman to have at least that many points and steals in a game since the start of the 1996-97 season (Kyle Spain & Richie Williams in 2005-06).
- His 13 pts at Utah State (1/16) are the most by a San Diego State true freshman since Matt Mitchell scored 17 points at Air Force on Feb. 21, 2018.

- In home games this season, he is averaging 9.3 points, 1.5 rebounds and 3.6 assists.
- In Mountain West games this season, he is averaging 9.8 points on 50.0% shooting (13-of-26), 0.8 rebounds and 3.3 assists per game.
- As an Aztec is 88-23 in games in which he has played, and is 65-17 in his starts.
- In 32 career games with at least 10 points, SDSU has a 27-5 record.
- In games in which he has one or fewer turnovers San Diego State has a 48-9 record & in games in which he has started and recorded one or fewer turnovers, SDSU is 30-7.
- Has 16 career games of three or more steals and in those contests San Diego State has an 15-1 record.
- One of seven players in the nation who will compete in 2023-24, that last season shot at least 42.0 percent from the field, 34.0 percent from distance (min. 115 attempts), had 126
- In six 2023 NCAA Tourney games, averaged 10.5 pts, 3.3 rebs, and 3.3 assists. while shooting 50.0 percent (25-of-50) from the floor, incl. 38.9 percent (7-of-18) from distance.
- In road games this season, he is averaging 8.7 points, 1.2 rebounds, and 3.5 assists per game.

BUTLER CAREER STATISTICS

		// / / / / / / / / / / / / / / / / / /																	
Year	G-GS	MinAvg.	FG-FGA	Pct.	3P-3PA	Pct.	FT-FTA	Pct.	OR	DR	Reb	Avg.	PF-D	AT	TO	BS	ST	Pts	Avg.
20-21	28-2	349-12.4	40-101	.396	9-31	.290	32-48	.667	5	43	48	1.7	49-1	43	35	1	24	121	4.3
21-22	27-25	685-25.4	70-179	.391	23-70	.329	34-44	.773	11	46	57	2.1	67-1	57	53	4	46	197	7.3
22-23	39-38	1010-25.9	128-304	.421	40-117	.342	49-67	.731	17	88	105	2.7	106-1	126	79	4	57	345	8.8
23-24	17-17	449-26.4	54-132	.409	14-47	.298	20-43	.465	5	24	29	1.7	40-1	58	22	4	20	142	8.4
TOTAL	111-82	2492-22.5	292-716	.408	86-265	.325	135-202	.668	38	201	239	2.2	262-4	284	189	13	147	805	7.3

	2023	-24 (GAMI	E-BY-	GAN	NE STA	TIST	ICS				
Opponent	GS	MP	FG	3FG	FT	O-D-R	PF	TP	Α	TO	S	В
CAL STATE FULLERTON	*	28	3-9	0-3	2-2	0-4-4	4	8	7	2	1	_1
at Brigham Young	*	32	3-11	2-4	1-2	0-0-0	- 1	9	3	1	0	0
LONG BEACH STATE	*	34	5-10	2-6	2-3	0-2-2	2	14	4	3	1	_1
vs. Saint Mary's	*	23	3-8	0-0	2-5	2-1-3	2	8	3	1	0	0
vs. Washington	*	32	3-7	1-3	0-3	1-2-3	3	7	4	1	5	_1
vs. California	*	18	0-5	0-1	1-2	1-3-4	3	1	1	0	1	0
POINT LOMA NAZAREN	E *	28	4-9	1-4	1-3	1-2-3	_1_	10	3	2	1	0
at UC San Diego	*	33	4-11	2-4	0-0	0-2-2	3	10	5	2	0	0
at Grand Canyon	*	27	3-6	0-2	0-4	0-1-1	5	6	6	_1_	1	0
UC IRVINE	*	25	1-7	0-1	0-0	0-1-1	3	2	1	0	1	0
SAINT KATHERINE	*	15	3-6	0-2	0-0	0-1-1	1	6	3	1	1	0
STANFORD	*	32	7-13	3-6	1-4	0-0-0	_1_	18	4	_1_	4	_1
at Gonzaga	*	11	2-4	0-1	0-0	0-2-2	4	4	1	3	1	0
FRESNO STATE	*	24	4-8	1-4	2-2	0-1-1	0	11	4	0	1	0
UNLV	*	28	1-3	0-1	3-4	0-0-0	3	5	3	1	0	0
at San Jose State	*	30	6-10	2-4	2-3	0-2-2	0	16	1	1	1	0
at New Mexico	*	27	2-5	0-1	3-6	0-0-0	4	7_	5	2	1	0
NEVADA												_
at Boise State												_
WYOMING												
at Colorado State												
UTAH STATE												_
at Air Force												_
at Nevada												_
COLORADO STATE												
NEW MEXICO												
at Utah State												_
at Fresno State												_
SAN JOSE STATE												
at UNLV												
BOISE STATE												

MISCELLANEOUS STATS/SAN DIEGO STATE RECORD

2023-	24 Season		Career	
Category	Games	SDSU W/L	Games	SDSU W/L
Double-Figure Scoring	6	6-0	32	27-5
15-Point Games	2	2-0	10	9-1
Led SDSU in Scoring	1	1-0	7	6-1
Led SDSU in Rebounding	0	0-0	0	0-0
Led SDSU in Assists	11	8-3	36	30-6
Multiple Three-Pointers	5	4-1	22	17-5
Multiple Steals	2	2-0	37	33-4
One Turnover or Less	11	9-2	57	48-9

Consecutive Games	Current	Long
Consecutive Games Played	76	76*
Scoring A Point	26	34
One Turnover or Less	-	5
* *		

6 vs. Saint Katherine (12/19/23)

Rebounds Season

1 vs. Fresno State (1/3/24)

Assists

1 vs. Cal State Fullerton (11/6/23) Season

Field Goals 2 vs. Saint Katherine (12/19/23)

Field Goals Attempted Season 4 vs. Saint Katherine (12/19/23)

Three-Point Field Goals

1 vs. Saint Katherine (12/19/23) Season

Three-Point FG Attempted

2 vs. Saint Katherine (12/19/23)

Free Throws

1 vs. Saint Katherine (12/19/23)

Free Throws Attempted

2 vs. Saint Katherine (12/19/23)

Steals

Season

Blocked Shots

Season

Minutes Played

6:29 vs. Saint Katherine (12/19/23)



8 • CAM LAWIN (lah-WEEN)

GUARD • 6-3 • 180 • REDSHIRT-FRESHMAN - HS CHICAGO, ILL. (ORR ACADEMY)

SDSU Record: 5-0 (1.000) MW Record: 1-0 (1.000)

Quick Hits

A non-scholarship player who is in his second season as an Aztec and has appeared in five contests.

As a Sophomore (2023-24 Season)

- Made his college debut vs. Cal State Fullerton (11/6), where he had an assist.
- Played a career-high 2:03 against Point Loma Nazarene (11/27).
- Scored the first points of his collegiate careeer vs. Saint Katherine (12/19).
- Grabbed his first career rebound against Fresno State (1/3).

As a Freshman (2022-23 Season)

Utilized his redshirt season.

High School

- A 2022 graduate of Orr High School in Chicago, Ill.
- As a senior was a fourth-team Chicago Sun-Times All-City Team performer.
- Chose to attend San Diego State after offers from De Paul and Detroit Mercy.

2	023	-24 (JAMI	E-BY-	GAN	NE STA	IISI	ICS				
Opponent	GS	MP	FG	3FG	FT	O-D-R	PF	TP	Α	TO	s	В
CAL STATE FULLERTON		2	0-1	0-1	0-0	0-0-0	0	0	1	0	0	0
at Brigham Young		DNP										
LONG BEACH STATE		DNP										
vs. Saint Mary's		1_	0-0	0-0	0-0	0-0-0	0	0	0	0	0	0
vs. Washington		DNP										
vs. California		DNP										
POINT LOMA NAZARENE		2	0-0	0-0	0-0	0-0-0	0	0	0	0	0	0
at UC San Diego		DNP										
at Grand Canyon		DNP										
UC IRVINE		DNP										
SAINT KATHERINE		6	2-4	1-2	1-2	0-0-0	0	6	0	0	0	0
STANFORD		DNP										
at Gonzaga		DNP										_
FRESNO STATE		4	0-1	0-1	0-0	0-1-1	0	0	0	0	0	0
UNLV		DND										_
at San Jose State		DNT										
at New Mexico		DNT										
NEVADA												
at Boise State												_
WYOMING												_
at Colorado State												_
UTAH STATE												
at Air Force												
at Nevada												_
COLORADO STATE									_		_	_
NEW MEXICO												_
at Utah State												
at Fresno State												_
SAN JOSE STATE												_
at UNLV												_
BOISE STATE												_

MISCELLANEOUS	STATS/SA	N DIEGO STAT	TE RECORD	
2023-	24 Season Games	SDSU W/L	Career Games	SDSU W/L
Double-Figure Scoring	0	0-0	0	0-0
15-Point Games	0	0-0	0	0-0
Led SDSU in Scoring Led SDSU in Rebounding Led SDSU in Assists Multiple Three-Pointers One Turnover or Less	0 0 0 0	0-0 0-0 0-0 0-0 5-0	0 0 0 0	0-0 0-0 0-0 0-0 5-0
Consecutive Games Consecutive Games Played Without Fouling Out	Current - 5	Long 1 5*		

COLLING A LOUIS
t Least One Three-Pointer
ne Turnover or Less

I AWIN CARFER STATISTICS

	EATHIN CAREER STATISTICS																		
Year	G-GS	MinAvg.	FG-FGA	Pct.	3P-3PA	Pct.	FT-FTA	Pct.	OR	DR	Reb	Avg.	PF-D	AT	TO	BS	ST	Pts	Avg.
23-24	5-0	15-3.0	2-6	.333	1-4	.250	1-2	.500	0	1	1	0.2	0-0	1	0	0	0	6	1.2

SEASON HIGHS

Points

Season 5 vs. Saint Katherine (12/19/23)

Rebounds

Season 2 vs. Fresno State (1/3/24)

2 vs. Saint Katherine (12/19/23)

<u>Assists</u>

Season 1 vs. Saint Katherine (12/19/23)

Field Goals
Season 1 v

1 vs. Saint Katherine (12/19/23)

Field Goals Attempted

Season 4 vs. Cal State Fullerton (11/6/23)

Three-Point Field Goals

Season 1 vs. Saint Katherine (12/19/23)

Three-Point FG Attempted

Season 4 vs. Cal State Fullerton (11/6/23)

Free Throws

Season 2 vs. Saint Katherine (12/19/23)

2 vs. Point Loma Nazarene (11/27/23)

Free Throws Attempted

Season 2 vs. Fresno State (1/3/24)

2 vs. Saint Katherine (12/19/23)

2 vs. Point Loma Nazarene (11/27/23)

Steals

Season 2 vs. Point Loma Nazarene (11/27/23)

Blocked Shots

Season 1 vs. Fresno State (1/3/24)

Minutes Played

Season 13:38 vs. Cal State Fullerton (11/6/23)



10 • BJ DAVIS

GUARD • 6-2 • 165 • FRESHMAN - HS MODESTO, CALIF. (MODESTO CHRISTIAN HIGH)

SDSU Record: 6-1 (.857) MW Record: 1-0 (1.000)

Quick Hits

 A four-star prospect according to 247Sports.com who was rated, at the time of his signing, the No. 122 recruit nationally, the No. 17 point guard and No. 18 overall in California.

As a Freshman (2023-24 Season)

- Made his college debut in 14 minutes of action vs. Cal State Fullerton (11/6).
- Recorded the first two points and first two steals of his college career against Point Loma Nazarene
- Made his first career field goal and had his first rebounds and assists vs. Saint Katherine (12/19).
- Blocked a shot for the first time in his career against Fresno State (1/3).

High School

- A 2023 graduate of Modesto (Calif.) High School.
- In his senior campaign he averaged 18.4 points, 5.8 rebounds, 4.4 assists, and 1.9 steals, while shooting 44.8 percent from the field, 43.9 percent from distance and 82.4 percent from the line according to MaxPreps.
- In leading the Crusaders to a Sac-Joaquin Section Division I championship and the NorCal Regional Open Division final, was named a California All-State third-team honoree, the Sac-Joaquin Section co-MVP, and the Sacramento Bee's Player of the Year in his senior campaign.
- In two versity seasons, according to MaxPreps, his teams went 57-13, including 23-1 in Tri-City Athletic League (TCAL) action.
- Completed his high school career with over 1,400 points, 500 rebounds and 400 assists.
- Chose San Diego State over the likes of Washington, Ole Miss, Washington State as well as Boise State, Fresno State, Wyoming and San Francisco among others.

2	2023	-24 (JAM	E-BY-	GAN	NE STA	TIST	ICS				
Opponent	GS	MP	FG	3FG	FT	O-D-R	PF	TP	Α	TO	s	В
CAL STATE FULLERTON		14	0-4	0-4	0-0	0-0-0	3	0	0	1	0	0
at Brigham Young		4	0-0	0-0	0-0	0-0-0	0	0	0	0	0	0
LONG BEACH STATE		4	0-1	0-0	0-0	0-0-0	0	0	0	_1_	0	0
vs. Saint Mary's		1	0-0	0-0	0-0	0-0-0	0	0	0	0	0	0
vs. Washington		DNP										_
vs. California		DNP										_
POINT LOMA NAZARENE		7	0-2	0-2	2-2	0-0-0	2	2	0	1	2	0
at UC San Diego		DNP										
at Grand Canyon		DNP										_
UC IRVINE		DNP										_
SAINT KATHERINE		13	1-3	1-3	2-2	0-2-2	2	5	1	0	0	0
STANFORD		DNP										_
at Gonzaga		DNP										_
FRESNO STATE		10	0-2	0-1	1-2	0-2-2	2	_1_	0	0	0	_1
UNLV		DNP										_
at San Jose State		DNP										
at New Mexico		DNP										
NEVADA												_
at Boise State												_
WYOMING												
at Colorado State												
UTAH STATE												_
at Air Force												
at Nevada												
COLORADO STATE												
NEW MEXICO												
at Utah State												
at Fresno State												_
SAN JOSE STATE												
at UNLV												
BOISE STATE												_

MISCELLANEOUS STATS/SAN DIEGO STATE RECORD														
2023-24 Season Career														
Category	Games	SDSU W/L	Games	SDSU W/L										
Double-Figure Scoring	0	0-0	0	0-0										
15-Point Games	0	0-0	0	0-0										
Led SDSU in Scoring	0	0-0	0	0-0										
Led SDSU in Rebounding	0	0-0	0	0-0										
Led SDSU in Assists	0	0-0	0	0-0										
Multiple Three-Pointers	0	0-0	0	0-0										
One Turnover or Less	6	5-1	6	5-1										

Consecutive Games	Current	Lon
Consecutive Games Played	-	
Without Fouling Out	6	6
Scoring A Point	2	2
At Least One Three-Pointer	1	1
One Turnover or Less	6	6

One Turnover or Less * - Denotes an active streak

DAVIS CAREER STATISTICS

	PARTIE WINCHEST VINCIONIA																		
Year	G-GS	MinAvg.	FG-FGA	Pct.	3P-3PA	Pct.	FT-FTA	Pct.	OR	DR	Reb	Avg.	PF-D	ΑT	TO	BS	ST	Pts	Avg.
23-24	7-0	52-7.4	1-12	.083	1-10	.100	5-6	.833	0	4	4	0.6	9-0	1	3	1	2	8	1.1

Points

Season 2 vs. Saint Katherine (12/19/23) 2 vs. UC Irvine (12/9/23) Career 8 vs. Occidental (12/9/22)

Rebounds

Season 8 vs. Saint Katherine (12/19/23) Career 8 vs. Saint Katherine (12/19/23)

Assists

Season 1 vs. UC Irvine (12/9/23) Career 1 vs. UC Irvine (12/9/23) 1 vs. Occidental (12/2/22)

Field Goals

Season 1 vs. Saint Katherine (12/19/23) 1 vs. UC Irvine (12/9/23)

Career 3 vs. Occidental (12/2/22)

Field Goals Attempted

Season 2 vs. UC Irvine (12/9/23) Career 5 vs. Occidental (12/2/22)

Three-Point Field Goals

Season

Three-Point FG Attempted

Season Career

Free Throws

Season

Career 2 vs. Occidental (12/2/22)

Free Throws Attempted

Season 2 vs. Point Loma Nazarene (11/27/23)
Career 2 vs. Point Loma Nazarene (11/27/23)

2 vs. Occidental (12/2/22)

<u>Steals</u>

Season 2 vs. Saint Katherine (12/19/23) Career 2 vs. Saint Katherine (12/19/23)

Blocked Shots

Season 2 vs. Saint Katherine (12/19/23) Career 2 vs. Saint Katherine (12/19/23)

Minutes Played

Season 16:39 vs. UC Irvine (12/9/23) Career 16:39 vs. UC Irvine (12/9/23)



I 1 • DEMARSHAY JOHNSON JR.

FORWARD ● 6-10 ● 205 ● SOPHOMORE - SQ OAKLAND, CALIF. (SALESIAN COLLEGE PREP)

SDSU Record: 15-2 (.882) MW Record: 5-0 (1.000)

Quick Hits

 In four high school seasons, led his team to a 101-12 record, including a 37-0 mark in Tri-County Athletic League (TCAL) play.

As a Sophomore (2023-24 Season)

- Played seven minutes, grabbing two rebounds and one steal vs. Cal State Fullerton (11/6).
- Played five minutes and grabbed a rebound against Point Loma Nazarene (11/27).
- Matched a season-high with two rebounds at Grand Canyon (12/5).
- Recorded his first two points and first rebound of the season vs. UC Irvine (12/9).
- Blocked multiple shots for the first time in his career and reached a career-high with eight rebounds against Saint Katherine (12/19).
- Appeared in a career-high fourth straight game vs. Stanford (12/21).

As A Redshirt Freshman (2022-23 Season)

- Appeared in his first game as an Aztec playing 4 minutes vs. Cal State Fullerton (11/7).
- Scored a season-high eight points in the win over Occidental (12/2), also added three rebounds, a block and an assist in a career-high 13:54 of court time.
- In total, saw time in nine games.

As A Freshman (2021-22 Season)

• Utilized his redshirt season.

High School

- A 2021 graduate of Salesian College Prep in Richmond, California.
- A three-star recruit according to Rivals and 247Sports, who also had him rated as the No. 27
 center in the nation
- The program won three TCAL championships and back-to-back (2017-18 & 2018-19) CIF North Coast Section Division III titles.
- As a sophomore earned honorable mention All-TCAL distinction as Salesian went 31-1, including 10-0 in league play.
- As a junior (2019-20) Salesian posted a 25-7 record, were TCAL champions with a 10-0 mark, and reached the semifinals of the CIF North Coast Section Open Division playoffs.
- In each of his first three years, Salesian finished the season nationally ranked No. 16 (2017-18),
 No. 14 (2018-19) and No. 31 (2019-20) according to maxpreps.com.
- Selected San Diego State among offers from UNLY, Pepperdine, and Cal Poly among others.

Opponent	GS	MP	FG	3FG	FT	O-D-R	PF	TP	Α	TO	S	В
CAL STATE FULLERTON		7	0-0	0-0	0-1	1-1-2	2	0	0	0	1	0
at Brigham Young		INJ										
LONG BEACH STATE		INJ										
vs. Saint Mary's		INJ										
vs. Washington		INJ										
vs. California		DNP										
POINT LOMA NAZARENE		5	0-0	0-0	0-2	0-1-1	0	0	0	0	0	_0
at UC San Diego		DNP										_
at Grand Canyon		3	0-1	0-0	0-0	1-1-2	0	0	0	0	0	0
UC IRVINE		17	1-2	0-0	0-0	0-0-0	4	2	1	2	0	0
SAINT KATHERINE		15	1-1	0-0	0-0	3-5-8	3	2	0	1	2	2
STANFORD		2	0-0	0-0	0-0	0-0-0	0	0	0	0	0	_0
at Gonzaga		DNP										_
FRESNO STATE		6	0-0	0-0	0-0	0-0-0	0	0	0	0	0	_1
UNLV		3	0-0	0-0	0-0	0-0-0	0	0	0	0	0	0
at San Jose State		DNP										
at New Mexico		DNP										
NEVADA												_
at Boise State												
WYOMING												
at Colorado State												
UTAH STATE												
at Air Force												
at Nevada												
COLORADO STATE												
NEW MEXICO												
at Utah State												
at Fresno State												
SAN JOSE STATE												
at UNLV												
BOISE STATE												

MISCELLANEOUS STATS/SAN DIEGO STATE RECORD

2023-	24 Season		Career	
Category	Games	SDSU W/L	Games	SDSU W/L
Double-Figure Scoring	0	0-0	0	0-0
15-Point Games	0	0-0	0	0-0
Double Figure Rebounds	0	0-0	0	0-0
I ad CDCII in Casaina	0	0-0	0	0-0
Led SDSU in Scoring	0		0	
Led SDSU in Rebounding	U	0-0	U	0-0
Led SDSU in Assists	0	0-0	0	0-0
Multiple Blocked Shots	1	1-0	1	1-0
One Turnover or Less	7	6-1	15	13-2

Consecutive Games	Current	Lon
Consecutive Games Played	-	
Without Fouling Out	17	17
Scoring A Point	-	
One Turnover or Less	4	

^{* -} Denotes an active streak

JOHNSON JR. CAREER STATISTICS

JOHNSON SK. CARLER SIAHSHOS																			
Year	G-GS	MinAvg.	FG-FGA	Pct.	3P-3PA	Pct.	FT-FTA	Pct.	OR	DR	Reb	Avg.	PF-D	AT	TO	BS	ST	Pts	Avg.
22-23	9-0	28-3.1	3-5	.600	0-0	.000	2-2	1.000	1	4	5	0.6	1-0	1	4	1	0	8	0.9
23-24	8-0	57-7.1	2-4	.500	0-0	.000	0-3	.000	5	8	13	1.6	9-0	1	3	3	3	4	0.5
TOTAL	17-0	85-5.0	5-9	.556	0-0	.000	2-5	.400	6	12	18	1.1	10-0	2	7	4	3	12	0.7

17 at Gonzaga (12/29/23) 39 vs. Abilene Christian (3/11/22)* Career

Rebounds
Season 4 vs. Fresno State (1/3/24)
Career 8 vs. Utah Valley (1/12/22)*

Assists Season

6 vs. Long Beach State (11/14/23) 13 vs. Portland (12/30/20)*

Field Goals

7 at Gonzaga (12/29/23) 12 vs. UC San Diego (12/12/21)*

Field Goals Attempted
Season 13 at Gonzaga (12/29/23)
Career 24 at Long Beach State (12/6/20)*

5 at Long Beach State (12/6/20)*

Three-Point FG Attempted
Season 7 at Gonzaga (12/29/23)
Career 12 at California Baptist (3/5/21) *

Free Throws

4 vs. Stanford (12/21/23) 4 vs. UC Irvine (12/9/23) 4 at Grand Canyon (12/5/23) 17 vs. Abilene Christian (3/11/22)* Career

Free Throws Attempted
Season 4 vs. Stanford (12/21/23)
4 vs. Saint Katherine (12/19/23)
4 vs. UC Irvine (12/9/23)
4 at Grand Canyon (12/5/23)
4 vs. California (11/25/23)

4 vs. Long Beach State (11/14/23) 20 vs. Abilene Christian (3/11/22)*

Steals

Career

3 vs. Point Loma Nazarene (11/27/23) 6 vs. UC San Diego (12/12/21)* 6 vs. McNeese (12/1/21)* Career

Blocked Shots
Season 1 at Gonzaga (12/29/23)
Career 2 vs. UNLV (2/11/23)
COUNTY (2/11/23) 2 vs. CSUN (11/30/20)*

 Minutes
 Played

 Season
 33: 13 at Gonzaga (12/29/23)

 Career
 42 at California Baptist (1/17/22) *

* - at Seattle U

HONORS

2022-23

NCAA South Regional Most Outstanding Player **All-South Regional Team**

Mountain West Player of the Week (Nov. 14)

NABC First Team All-District 6 First Team All-Western Athletic Conference (WAC) WAC All-Defensive Team **WAC All-Tournament Team**

2020-21

NABC First Team All-District 6 First-Team All-WAC WAC All-Newcomer Team



12 • DARRION TRAMMELL (DAIRY-on trah-MEL)

GUARD • 5-10 • 175 • SENIOR - 1L MARIN CITY, CALIF. (ST. IGNATIUS HIGH/CITY COLLEGE OF SAN FRANCISCO/SEATTLE U)

SDSU Record: 44-10 (.815) MW Record: 18-4 (.818)

Quick Hits
Can play both point and shooting guard & scores from all three levels.
Utilizing the NCAA's offer of an additional year of eligibility due to the COVID-19 pandemic.
One of four players in Division I who totaled at least 539 points, dished out at least 157 assists and had a 1.73:1 assist-to-turnover ratio and if you add his 5-10 height to the mix, he is the only player to accomplish those statistics in 2021-22.

As a Senior (2023-24 Season)

- Made his season debut at Brigham Young (11/10) scoring 7 points & getting a steal.

 Led the team with a season-best six assists against Long Beach State (11/14).

 has led the team in assists in games from Long Beach State to Washington.
- Set a season high with nine points vs. California (11/25).
- Led the Aztecs with five assists against Point Loma Nazarene (11/27).
- Earned his first start of the season at UC San Diego (12/1).
- Scored in double figures for the first time this season at Grand Canyon (12/5) with 11 points.
- Reached double figures again while making multiple 3-pointers for the first time this season vs.
- Scored at least ten points for the third straight game against Saint Katherine (12/19).
- Scored a season-high 17 points including 15 on 6-of-9 shooting in the first half at Gonzaga (12/29). Set a season-high with four rebounds vs. Fresno State (1/3).
- Reached double figures for the sixth time in his last nine games at New Mexico (1/13).

As a Senior (2022-23 Season)

MW rankings: No. 1 in field goal percentage, No. 1 in 3-point field goal percentage, No. 1 in 3-point field goals made, No. 5 in points scored, No. 6 in steals

NCAA Rankings: No. 38 in field goal percentage
Made his Aztec debut vs. Cal State Fullerton (11/7) & totaled a team-high 18 pts on 6-of-7 shooting, incl. 4-of-5 from behind the arc.

is the first Aztec to shoot at least, 857 (6-of-7 FG) with a minimum 6 made field goals in an SDSU debut since the start of the 1996-97 season.

As a Junior at Seattle U (2021-22 Season)

WAC Rankings: No. 1 in assists, No. 1 in assists per game, No. 1 in steals, No. 1 in steals per game, No. 2 in free throws, No. 3 in free throw attempts, No. 5 in points, No. 5 in free-throw percentage, No. 5 in points per game, No. 6 in field goal attempts, No. 6 in minutes per game, No. 7 in field goals, No. 7 in field-goal percentage, No. 8 in assist-to-turnover ratio, No. 8 in minutes, No. 9 in 3-point field

Career Games

SDSU W/L

Career Games

SDSU W/L

SDATE-SEATTLE U RECORD

Career Games

SDSU W/L

SOBLESIANE

MISCELLANEOUS STATS/SAN DIEGO STATE-SEATTLE U RECORD

Career Games

SDSU W/L

SOBLESIANE

MISCELLANEOUS STATS/SAN DIEGO STATE-SEATTLE U RECORD

Career Games

SDSU W/L

SOBLESIANE

MISCELLANEOUS STATS/SAN DIEGO STATE-SEATTLE U RECORD

Career Games

SDSU W/L

SOBLESIANE

SOBLESIANE

MISCELLANEOUS STATS/SAN DIEGO STATE-SEATTLE U RECORD

Career Games

SDSU W/L

SOBLESIANE

SOBLESIANE

MISCELLANEOUS STATS/SAN DIEGO STATE-SEATTLE U RECORD

Career Games

SDSU W/L

SOBLESIANE

SOBLESIANE

MISCELLANEOUS STATS/SAN DIEGO STATE-SEATTLE U RECORD

Career Games

SDSU W/L

SOBLESIANE

SOBLESIANE

MISCELLANEOUS STATS/SAN DIEGO STATE-SEATTLE U RECORD

Career Games

SDSU W/L

SOBLESIANE

SOBLESIANE

MISCELLANEOUS STATS/SAN DIEGO STATE-SEATTLE U RECORD

Career Games

SDSU W/L

SOBLESIANE

SOBLESIANE

SOBLESIANE

MISCELLANEOUS STATS/SAN DIEGO STATE-SEATTLE U RECORD

Career Games

SOBLESIANE

SOBLES goal attempts

MCAA Rankings: No. 5 in steals, No. 5 in steals per game, No. 19 in free throws, No. 33 in free throw attempts, No. 39 in assists per game, No. 45 in assists, No. 96 in points per game, No. 110 in points, No. 116 in free-throw percentage, No. 143 in field gaal attempts, No. 177 in assist-to-turnover ratio

Ranked as the 5th most productive pick and roll scorer in the nation (6.9 ppg) according to Synergy.

- In the 21 games in which he made a minimum of four field goals, the team was 15-6, and in the 16 games in which he shot at least 40.0 percent from the floor, the Redhawks were 11-5.
 Reached double figure scoring in 28-of-31 games averaging 17.3 ppg (No. 5 in the WAC).
 Led the WAC in steals (78), assists (155) and assists per game.
 In 20 games recorded at least five assists and the Redhawks has a 16-4 record in those contests.

As a Sophomore at Seattle U (2020-21 Season)

WAC Rankings: No. 1 in points, No. 1 in points per game, No. 1 in field goal attempts, No. 1 in field goals, No. 1 in steals, No. 1 in steals per game, No. 1 in 3-point field goals, No. 1 in 4-point field goals, No. 1 in 5-point field goals, No.

goals, No. 1 in steals, No. 1 in steals, No. 1 in free throws, No. 2 in assists, No. 2 in assists, No. 2 in assists, No. 2 in assists, No. 2 in assists per game, No. 2 in 3-point field goals per game, No. 2 in 3-point field goals per game, No. 2 in 3-point field goals per game, No. 3 in assists per game, No. 3 in assists t-to-turnover ratio, No. 6 in field goal percentage

NCAA Rankings: No. 17 in free throws, No. 19 in points per game, No. 33 in assists per game, No. 34 in free throw attempts, No. 36 in free-throw percentage, No. 38 in steals per game, No. 43 in points, No. 47 in assists, No. 47 in minutes per game, No. 51 in steals, No. 56 in field goal attempts, No. 115 in field goals

Led the WAC (No. 19 nationally) in scoring at 20.5 ppg, reaching double figure scoring 21 times, including 11 games of 20 or more and three games of 30 or more points.

Made at least three buckets in every contest, led by a single-game best 11 field goals at Dixie State (2/6) and also knocked down 10 baskets at Long Beach State (12/6) and at Dixie State (2/5). The two Dixie State games marked the sixth time since the start of the 2008-09 season that a Redhawk made 10 or more buckets in back-to-back games

In home games this season, he is averaging 8.1 points, 2.0 rebounds and 2.1 assists per game.

In Mountain West games this season, he is averaging 7.8 points, 2.0 rebounds and 1.5 assists per game.

Has 73 career games scoring at least 10 points and his team is 50-23 in those contests, but when he does it as an Aztec he is 18-6.

Knocked down at least one FG in the first 56 games of his collegiate career, a streak broken at Stanford (11/15/22).

When he totals at least four assists in a game, his team is 49-14, but as an Aztec he is 20-2 when he does it.

Has made at least one 3-pointer in 40 of his 54 games as an Aztec and the team is 32-8, when he knocks down a minimum of one trey in a game. Is the only active player to have scored at least 1,500 points, dished out at least 410 assists, recoreded at least 150 steals and committed no more than 250 turnovers since the start

	WAC Playe	r of the Week	•		020-21 season games this seas		averaging 8.5 p	oints, 1.3	ebounds an	d 2.0 assi	sts per gan	<u>1e.</u>							
TRAN	AMELL	CAREER S	STATISTICS	S													*.	at Seattle L	<u> </u>
Year	G-GS	MinAvg.	FG-FGA	Pct.	3P-3PA	Pct.	FT-FTA	Pct.	OR	DR	Reb	Avg.	PF-D	ΑT	TO	BS	ST	Pts	Avg.
20-21*	23-18	820-35.7	148-359	.412	46-132	.348	129-149	.866	14	73	87	3.8	57-2	123	79	6	45	471	20.5
21-22*	31-31	1036-33.5	162-403	.402	54-158	.342	161-196	.821	15	102	117	3.8	70-1	157	91	4	80	539	17.4
22-23	38-37	1033-27.2	123-340	.362	50-159	.314	77-104	.740	11	80	91	2.4	60-0	112	61	4	50	373	9.8
23-24	16-2	397-24.8	40-113	.354	15-55	.273	29-37	.784	7	23	30	1.9	18-0	36	17	1	16	124	7.8
TOTAL	108-88	3,285-30.4	473-1,215	.389	165-504	.327	396-486	.815	47	278	325	3.0	205-3	428	248	15	191	1,507	14.0

	2023	-24 (SAM	-BY-	GAN	NE STA	TIST	TCS				
Opponent	GS	MP	FG	3FG	FT	O-D-R	PF	TP	Α	TO	s	В
CAL STATE FULLERTON		INJ										
at Brigham Young		22	3-6	1-2	0-1	0-1-1	0	7	0	1	1	0
LONG BEACH STATE		24	1-3	1-2	1-4	1-1-2	2	4	6	3	2	0
vs. Saint Mary's		19	1-4	1-2	1-3	0-2-2	1	4	4	0	0	0
vs. Washington		20	1-5	1-4	0-0	0-3-3	1	3	4	1	0	0
vs. California		31	2-7	1-5	0-0	0-3-3	0	9	1	1	2	0
POINT LOMA NAZARENI		25	3-8	1-3	1-1	1-2-3	0	8	5	_1_	3	0
at UC San Diego	*	33	1-11	0-4	2-3	0-3-3	_1_	4	5	0	0	0
at Grand Canyon		20	3-7	1-4	4-4	0-1-1	1	-11	1	2	1	0
UC IRVINE		23	2-8	2-6	4-4	1-1-2	0	10	1	3	1	0
SAINT KATHERINE		17	3-4	1-2	3-4	0-0-0	2	10	0	1	1	0
STANFORD		25	1-4	0-3	4-4	0-1-1	2	6	2	0	0	0
at Gonzaga		33	7-13	3-7	0-0	0-1-1	_1_	17	1	_1_	0	_1
FRESNO STATE		28	4-9	0-2	1-1	2-2-4	0	9	0	0	1	0
UNLV	*	29	3-10	1-3	3-3	1-1-2	2	10	1	1	2	0
at San Jose State		20	0-3	0-1	0-0	0-0-0	3	0	2	0	0	0
at New Mexico		31	5-11	1-5	1-2	1-1-2	2	12	3	2	2	0
NEVADA												_
at Boise State												
WYOMING												
at Colorado State												_
UTAH STATE												_
at Air Force												_
at Nevada												
COLORADO STATE												
NEW MEXICO												
at Utah State												_
at Fresno State												_
SAN JOSE STATE												
at UNLV												
BOISE STATE												

2023-	24 Season		Career	
Category	Games	SDSU W/L	Games	SDSU/SU W/L
Double-Figure Scoring	6	4-2	73	50-23
15-Point Games	1	1-0	46	31-15
Double-Figure Assists	0	0-0	1	1-0
Double Doubles	0	0-0	1	1-0
Led TEAM in Scoring	0	0-0	32	20-12
Led TEAM in Rebounding	0	0-0	6	3-3
Led TEAM in Assists	4	4-0	71	49-22
Multiple Steals	4	3-1	51	32-19
One Turnover or Less	12	11-1	39	35-4

Consecutive Games	Current	Long
Consecutive Games Played	16	31
Scoring A Point	24	77
One Turnover or Less	-	6

Points

34 vs. Washington (11/19/23) Season 34 vs. Washington (11/19/23) Career

Rebounds

17 vs. Washington (11/19/23) 17 vs. Washington (11/19/23) Career

Assists

4 at New Mexico (1/13/24) Season 4 at New Mexico (1/13/24) Career

Field Goals

10 vs. Washington (11/19/23) 10 vs. Saint Mary's (11/17/23) Season 10 vs. Washington (11/19/23) Career

10 vs. Saint Mary's (11/17/23)

Field Goals Attempted 20 vs. Washington (11/19/23) Season 20 vs. Washington (11/17/23) Career

Three-Point Field Goals

2 at Grand Canvon (12/5/23) Season 2 at Grand Canyon (12/5/23) Career

Three-Point FG Attempted

3 at Grand Canyon (12/5/23) 3 at Brigham Young (11/10/23) 3 vs. Cal State Fullerton (11/6/23) Career 3 at Grand Canyon (12/5/23)

3 at Brigham Young (11/10/23) 3 vs. Cal State Fullerton (11/6/23)

Free Throws

14 at San Jose State (1/9/24) Season 14 vs. Washington (11/19/23) 14 at San Jose State (1/9/24) Career 14 vs. Washington (11/19/23)

Free Throws Attempted

19 at San Jose State (1/9/24) 19 at San Jose State (1/9/24) Career

Steals

3 vs. UNLV (1/6/24) Season 3 vs. Long Beach State (11/14/23) 3 vs. UNLV (1/6/24) Career

3 vs. Long Beach State (11/14/23) 3 vs. Arizona (11/22/22) 3 vs. UC Irvine (11/21/19)*

Blocked Shots

2 at UC San Diego (12/1/23) 4 vs. Purdue Ft. Wayne (11/11/18)+

Minutes Played

42:22 vs. California (11/25/23) Season 42:22 vs. California (11/25/23) Career * - at TCU + - at Ohio State

HONORS

2023-24

MW Player of the Week (11/20)

NCAA March Madness National POW (11/20) Oscar Robertson Award National POW (11/20) ESPN National POW (11/20) Lute Olson National POW (11/20)

I-DEE CADEED CTATICTICS

2022-23

Arthur Ashe Jr. Sports Scholar

2021-22

Mountain West Scholar-Athlete

13 • JAEDON LEDEE (JAY-den luh-DEE)

FORWARD • 6-9 • 240 • SENIOR - 1L HOUSTON, TEXAS (THE KINKAID SCHOOL/OHIO STATE/TCU)

SDSU Record: 45-10 (.818) MW Record: 18-4 (.818)

Quick Hits

Name is pronounced JAY-den luh-DEE.

- Is the second Division I player over the last 10 seasons to score 20+ points on at least 55.0 percent shooting in the first five games of a season, joining Obi Toppin in 2019-20 en route to the Wooden
- Vitilizing the NCAA's offer of an additional year of eligibility due to the COVID-19 pandemic. Nationally: No. 10 in scoring (21.6/g) & in the top-20 of ten other statistical categories.

- As a Senior (2023-24 Season)

 Became the seventh Aztec since 1996-97 with at least 27 points and 10 rebounds (against Cal State Fullerton (11/6)) and the first since Jalen McDaniels had 30 and 13 vs. UNLV on Jan. 26, 2019 & repeated it two games later (10th & 11th occasions overall).

 Recorded 27 pts and 11 rebs. & matched a career high with 3 steals vs. Long Beach State (11/14).

 Set career highs against Washington (11/19) in points (34), free throws (14), free throw attempts (18), rebs (17), off. rebs (9), assists (3), field goals (10) and minutes (40:56).

 His 34 pts vs. Washington marked the first time since Aerick Sanders vs. Portland on Dec. 31, 2003 the analyster finished a name with that point total.

- has 34 pts vs. Washington marked the first little state Aerick Sanders vs. Fortiding on Dec. 31, 2003 that an Aztec finished a game with that point total.

 With two assists vs. California (11/25), he led the team for the second time in his career.

 Scored at least 15 points in seven straight games to start the season & double figures in all eight. Finished with his fifth double-double of the season at UC San Diego (12/1).

 Lagged another double-double including his first career game with multiple 3-pointers at Grand

- Logged another acuble-acuble including his first career game with multiple 3-pointers at Grand Canyon (12/5).
 Led San Diego State with 17 points vs. Saint Katherine (12/19).
 Continued his streak of scoring double digit points in every game against Stanford (12/21).
 Scored 20 points and led the team with three assists at Gonzaga (12/29).
 Led the team with 21 points on season-high .750 shooting (9-of-12) vs. Fresno State (1/3).
 Paced San Diego State with another double-double (20 points, 11 rebounds) against UNLV (1/6).
 Posted the eighth 30 point, ten rebound performance by an Aztec since 1996-97 at San Jose State
- Dished out a career-high four assists to go with a team leading 15 points at New Mexico (1/13).

- As a Senior (2022-23 Season)

 MW Rankings: No. 6 in assists-to-turnover ratio, No. 11 in assists

 One of two players nationally in 2022-23 to compete in at least 30 games with no more than one start, who shot at least 48.0 percent from the field, grab at least 200 rebounds and average at

- least 7.9 points per game.

 In three years before competing for SDSU (79 games) scored in double figures 8 times (4-4 record), vs. in 2022-23 (39 games) he did it 11 times and SDSU was 11-0 in those contests.

 Led SDSU in rebounds 13 times and in those games the Aztecs went 11-2.

 In games in which he grabs at least 5 rebounds, the Aztecs went 20-2.

 Committed one or fewer turnovers in 28 games (SDSU was 25-3 in those contests).

 First two career-double doubles came vs. Utah State & at the time all four 10+ rebounding games have come at SDSU.

As a Senior (2021-22 Season) Utilized his redshirt season

- As a Junior at TCU (2020-21 Season)

 Played in 23 games, including his first start for the Horned Frogs vs. Providence (12/9).

 Ranked No. 5 on the team in points per game (5.8) despite playing fewer minutes than any of the top-9 regular players.

- As a Sophomore at TCU (2019-20 Season)

 Made his TCU debut vs. Air Force (11/18) after transferring from Ohio State.

 His .523 field goal percentage (23-of-44) ranked No. 2 on the squad.

 2.9 rebounds per game was 5th best on the team and tops among non-starters.

a Freshman at Ohio State (2018-19 Season)
Made his collegiate debut vs. Purdue Fort Wayne (11/11) and played in 26 games w/ two starts.
Reached double-figure scoring three times, including season-highs of 16 points vs. Purdue Fort Wayne (11/11) and at Purdue (3/2).

- In home games this season, he is averaging 20.4 points on 64.9% shooting (50-of-77), 8.0 rebounds and 1.0 assist per game.

 In Mountain West games this season, he is averaging 21.8 points on 56.4% shooting (31-of-55), 7.0 rebounds and 2.0 assists per game.

 Is one of only two players in the nation to average at least 21.6 points and 8.6 rebounds (Purdue's Zach Edey) and if you factor in his ten made 3-pointers, he is the one one.

 Is the first Aztec to average 25.0 ppg over six games to open a season since at least the start of the 1996-97 campaign.

 Is the first Aztec since at least 1996-97 to have at least 34 pts and 17 rebs in a game and is the only player in Mountain West history to do it and shoot at least 50.0 percent.

 First player in Mountain West history to average 25.0+ points and 10.0+ rebounds over his first five games of a season.

 In games in which he grabs at least 5 rebounds in his career, his team is 42-12 & when he has done it as an Aztec, SDSU is 31-5.

 Averaged 5.1 ppg scorer & 3.6 rebounder in his first three seasons, in his last 16 games he is averaging 21.6 points (56.1 FG%) and 8.6 rebounds.

 Started his career 0-of-18 from the bonus distance, but snapped the streak w/ his first collegiate triple vs. Cal State Fullerton (11/6/23).

 In road games this season, he is averaging 20.7 points, 8.3 rebounds and 2.0 assists per game while shooting 50.0% from bonus distance (5-of-10).

LEDE	LEDEE CAREER STATISTICS +- at Ohio State *- at TCU																		
Year	G-GS	MinAvg.	FG-FGA	Pct.	3P-3PA	Pct.	FT-FTA	Pct.	OR	DR	Reb	Avg.	PF-D	ΑT	TO	BS	ST	Pts	Avg.
18-19+	26-2	171-6.6	18-47	.383	0-3	.000	41-55	.745	18	27	45	1.7	27-0	6	12	6	3	77	3.0
19-20*	30-0	348-11.6	23-44	.523	0-0	.000	36-51	.706	45	41	86	2.9	75-2	3	14	12	13	82	2.7
20-21*	23-1	350-15.2	49-91	.538	0-4	.000	35-50	.700	40	50	90	3.9	48-0	6	12	3	7	133	5.8
22-23	39-1	706-18.1	109-223	.489	0-9	.000	91-125	.728	80	125	205	5.3	75-1	37	39	14	19	309	7.9
23-24	16-16	512-32.0	119-212	.561	10-25	.400	97-131	.740	55	83	138	8.6	34-0	26	34	9	17	345	21.6
TOTAL	134-20	2,083-15.5	318-617	.515	10-41	.244	300-412	.728	238	326	564	4.2	259-3	78	111	44	59	946	7.1

	2023	-24	GAMI	E-BY-	GAMI	E STATI	STIC	CS				
Opponent	GS	MP	FG	3FG	FT	O-D-R	PF	TP	Α	TO	S	В
CAL STATE FULLERTON	*	34	8-12	1-3	10-15	4-6-10	- 1	27	1	2	1	1
at Brigham Young	*	32	9-16	0-3	3-5	3-4-7	1	21	1	3	1	1
LONG BEACH STATE	*	34	8-12	1-1	10-10	4-7-11	3	27	2	4	3	0
vs. Saint Mary's	*	36	10-17	1-2	4-5	3-5-8	2	25	2	1	2	0
vs. Washington	*	41	10-20	0-1	14-18	9-8-17	3	34	3	2	1	_1
vs. California	*	42	6-13	0-2	7-10	2-5-7	3	19	2	0	1	1
POINT LOMA NAZAREN		29	5-8	1-2	4-5	4-9-13	2	15	0	4	1	1
at UC San Diego	*	30	6-12	1-1	0-0	3-7-10	2	13	2	1	0	2
at Grand Canyon	*	35	9-16	2-3	4-6	6-4-10	2	24	0	2	1	0
UC IRVINE		INJ										_
SAINT KATHERINE	*	15	7-11	1-1	2-2	3-3-6	0	17	0	1	1	0
STANFORD	*	22	5-8	0-1	6-8	0-4-4	3	16	2	0	1	1
at Gonzaga	*	33	5-12	1-1	9-12	2-5-7	3	20	3	3	0	0
FRESNO STATE	*	25	9-12	0-1	3-4	0-1-1	2	21	2	0	1	1
UNLV	*	33	8-14	0-1	4-9	4-7-11	3	20	0	4	3	0
at San Jose State	*	36	8-14	1-2	14-19	7-3-10	3	31	2	3	0	0
at New Mexico	*	36	6-15	0-0	3-3	1-5-6	1	15	4	4	0	0
NEVADA												
at Boise State												_
WYOMING												_
at Colorado State												_
UTAH STATE												
at Air Force												
at Nevada												_
COLORADO STATE												_
NEW MEXICO												_
at Utah State												
at Fresno State												
SAN JOSE STATE												_
at UNLV												_
BOISE STATE												_
												_

MISCELLANEOUS STATS/SDSU-OHIO STATE-TCU RECORD

2023-2	4 Season		Career	SDSU/TCU/OSU
Category	Games	SDSU W/L	Games	W/L
Double-Figure Scoring	16	13-3	35	28-7
15-Point Games	15	12-3	20	15-5
Double Figure Rebounding	8	7-1	12	11-1
Double Doubles	8	7-1	10	9-1
Led TEAM in Scoring	12	9-3	20	15-5
Led TEAM in Rebounding	12	10-2	31	23-8
Led TEAM in Assists	2	2-0	3	3-0
Multiple Blocked Shots	1	1-0	8	8-0
Multiple Steals	3	3-0	10	8-2
One Turneyer or Less	6	6.0	103	45.38

Consecutive Games	Current	Long
Consecutive Games Played	7	71
Without Fouling Out	27	60
Scoring A Point	38	38*
One Turnover or Less	-	23

^{* -} Denotes an active streat

Season 24 vs. California (11/25/23) Career 24 vs. California (11/25/23)

Rebounds

12 vs. UC Irvine (12/9/23) Career 12 vs. UC Irvine (12/9/23)

Assists

3 vs. Washington (11/19/23) Season

3 vs. Cal State Fullerton (11/6/23) Career 4 vs. Long Beach State (12/14/22)*

4 vs. Utah (1/14/23)*

Field Goals

8 at Gonzaga (12/29/23) Season Career 8 at Gonzaga (12/29/23) 8 vs. Long Beach State (12/14/22)*

Field Goals Attempted

13 vs. Cal State Fullerton (11/6/23) Career 15 vs. Arizona (3/2/23)*

Three-Point Field Goals

3 at Gonzaga (12/29/23) 3 vs. Saint Katherine (12/19/23)

3 vs. Point Loma Nazarene (11/27/23) 3 vs. Saint Mary's (11/17/23)

3 at Gonzaga (12/29/23) Career 3 vs. Saint Katherine (12/19/23)

3 vs. Point Loma Nazarene (11/27/23)

3 vs. Saint Mary's (11/17/23) 3 vs. Alabama State (11/10/22)*

Three-Point FG Attempted

6 vs. Point Loma Nazarene (11/27/23) 6 vs. Long Beach State (11/14/23) 6 vs. Point Loma Nazarene (11/27/23) Career 6 vs. Long Beach State (11/14/23)

Free Throws

10 vs. Callifornia (11/25/23) 10 vs. California (11/25/23) Career

Free Throws Attempted

10 vs. California (11/25/23) Season Career 10 vs. California (11/25/23)

Steals

2 vs. California (11/25/23) Season 2 at Brigham Young (11/10/23) 2 vs. Cal State Fullerton (11/6/23) Career

3 at Washington State (12/4/21)* 3 vs. Saint Joseph's (11/25/21)*

Blocked Shots

2 at Brigham Young (11/10/23) Season 2 at Brigham Young (11/10/23) Career

2 vs. Utah (1/14/23)* 2 vs. Colorado (1/12/23)* 2 vs. Long Beach State (12/14/22)*

2 vs. Tennessee (11/24/22)*

Minutes Played

39:55 vs. California (11/25/23) Season 40 vs. Tennessee (11/24/22)* Career

* - at Southern California

HONORS

2023-24

Oscar Robertson Award National POW (12/31) SoCal Showcase Most Valuable Player Mountain West Newcomer of the Year Blue Ribbon Yearbook - Newcomer of the Year

WATERCA CAREER CTATICTICS

Pac-12 Sixth Player of the



4 • REESE WATERS

GUARD ● 6-6 ● 212 ● JUNIOR - TR LONG BEACH, CALIF. (ST. BERNARD HIGH/SOUTHERN CALIFORNIA)

SDSU Record: 14-3 (.824) MW Record: 3-1 (.750)

Quick Hits

- A transfer who is immediately available and has two years of eligibility remaining.
- Reigning Pac-12 Sixth Player of the Year
- 2023 SoCal Showcase Most Valuable Player

As a Junior (2023-24 Season)

- Made his Aztec debut vs. Cal State Fullerton (11/6) w/ 15 points, 3 assists & 2 steals.
- Vs. Long Beach State (11/14), recorded 15 points for the third consecutive game.
- Scored 19 points on 7/9 shooting vs. Saint Mary's (11/17) to set a season high.
- Matched a career high with six free throws against Washington (11/19). Set career highs in points (24) and rebounds (7) vs. California (11/25).
- Tied his career high with three 3-pointers against Point Loma Nazarene (11/27).
- Grabbed exactly four rebounds for the third straight game at Grand Canyon (12/5). Set a career-high with 12 rebounds and recorded his first career double-double with 11 points vs. UC Irvine (12/9).
- Reached the 15 point threshold for the first time in five games against Saint Katherine (12/19).
- Finished with 22 points while matching career highs with eight field goals and three 3-pointers at Gonzaga (12/19).
- Lead the team with nine rebounds at New Mexico (1/13).

As a Sophomore (2022-23 Season)

- Earned his first career start in the season opener, vs. Florida Gulf Coast (11/7), and then started the next six contests, as well as the team's regular-season finale vs. Arizona State (3/4).
- Averaged 9.8 points and 3.2 rebounds in 25.3 minutes per game.
- Added 33 assists, 21 steals and 12 blocks in 734 minutes
- Shot 102-of-233 (43.8 percent), 24-of-81 from distance (29.6 percent), & 55-of-71 from the line (77.5 percent).
- Scored in double figures in 13 times, including a career-high 20 vs. Long Beach State (12/14). Shot 40.0 percent or better in 15 contests, including a 7-of-7 effort at No. 10 UCLA (1/5).
- Established a career-high when he made three 3-pointers vs. Alabama State (11/10).
- In four games pulled down a career-best six rebounds at California (11/30), vs. Utah (1/14), at Utah (2/25) and vs No. 8 Arizona (3/2).
- Dished out a season-best four assists vs. Long Beach State and Utah among 10 multi-assist games, including a season-high two assists vs. Mount Saint Mary's (11/18), Cal State Fullerton (12/7), Long Beach State, No. 19 Auburn (12/18), Washington State (12/2) and Stanford.
- Set and then equaled a career-best two blocks vs. No. 22 Tennessee (11/24), Long Beach State, Colorado (1/12) and Utah.
- Saw a career-high 40 minutes of action vs. Tennessee.

As a Freshman (2021-22 Season)

- Appeared in 33 of the team's 34 games, all off the bench.
- Averaged 4.8 points and 1.8 rebounds in 13.8 minutes per game.
- Led the Trojans in both three-point (46.0 percent) and free throw shooting (86.4 percent on 38of-44).
- In games in which he attempted multiple field goals, the team went 20-5 and he shot 46.2 percent (49-of-106).
- When he grabbed at least three rebounds, the team posted an 11-2 mark.

As a Freshman (2020-21 Season)

- Joined the team in midseason and made his collegiate debut against Santa Clara (12/29) hitting
- Played a season-best 10 minutes vs. Stanford (3/3), where he grabbed a season-high two rebounds.
- his first shot attempt, a 3-pointer, and grabbing a rebound while scoring five points in five minutes.

2023-24 GAME-BY-GAME STATISTICS FG 3FG FT O-D-R PF TP Opponent CAL STATE FULLERTON 34 5-13 2-5 3-3 0-3-3 0 36 5-11 1-3 4-4 0-4-4 at Brigham Young 3 15 LONG BEACH STATE 22 5-10 3-6 2-2 vs. Saint Mary's 7-9 3-4 2-2 0-4-4 19 vs. Washington 37 3-11 1-5 6-6 0-0-0 3 13 vs. California 40 6-11 2-310-10 0-7-7 POINT LOMA NAZARENE 23 4-9 3-6 3-3 0-4-4 at UC San Diego 17 2-7 0-2 0-0 0-4-4 4 at Grand Canvon 34 2-9 1-4 6-6 0-4-4 35 3-7 1-1 4-4 0-12-12 UC IRVINE 0 11 SAINT KATHERINE 15 6-10 3-3 0-0 0-1-1 0 15 STANFORD 33 4-12 0-4 0-0 0-3-3 35 8-11 3-5 3-4 1-4-5 0 22 at Gonzaga FRESNO STATE 10 0-3 0-2 0-0 0-2-2 UNLV 22 2-6 0-1 0-0 0-3-3 at San Jose State 34 3-8 1-3 0-0 0-1-1 at New Mexico 2-8 2-5 0-1 NEVADA at Boise State WYOMING at Colorado State UTAH STATE at Air Force at Nevada COLORADO STATE NEW MEXICO at Utah State at Fresno State SAN JOSE STATE at UNLV BOISE STATE

MISCELLANEOUS STATS/SDSU-SOUTHERN CALIFORNIA RECORD

2023-	24 Season		Career	SDSU/USC
Category	Games	SDSU W/L	Games	W/L
Double-Figure Scoring	11	9-2	27	20-7
15-Point Games	7	6-1	14	9-5
Led TEAM in Scoring	2	2-0	6	4-2
Led TEAM in Rebounding	3	2-1	3	2-1
Led TEAM in Assists	0	0-0	1	1-0
Multiple Steals	4	3-1	13	12-1
One Turnover or Less	14	12-2	64	51-13

Consecutive Games	Current	Long
Consecutive Games Played	24	24*
Without Fouling Out	50	50*
Scoring A Point	3	48
One Turnover or Less	2	19

^{* -} Denotes an active streak

- In home games this season, he is averaging 10.3 points, 3.8 rebounds and 1.8 assists per game while shooting 42.9% from deep (12-of-28) and 100% from the line (12-of-12).

 In Mountain West games this season, he is averaging 4.3 points, 3.8 rebounds and 0.8 assists per game.

 In his last 24 games (seven as a Trojan), has averaged 11.9 points on 95-of-216 shooting from the floor (44.0 percent), including 36-of-84 from the bonus distance (42.9 percent),
- Has knocked down multiple 3-pointers in 21 college games and his team is 17-4 when he does and in those games he is hitting treys at a 58.5 percent clip (48-of-82).
- In the 22 career games (18-4) in which he records at least two assists, he is averaging 11.2 points, 2.7 rebounds and 2.3 assists.

 In his first 45 career games, averaged 4.0 points, 1.6 rebounds & 0.4 assists vs. the last 43 games in which those numbers have gone up to 10.6 points, 3.5 rebounds & 1.3 assists, which includes 11.9 points, 4.0 rebounds and 1.4 assists in 17 games as an Aztec.
- Has scored in double figures in 12 of the last 18 games, including 11-of-17 to start his Aztec career.
- Ranks No. 4 in free throw percentage (.956) in the nation (min. 18 attempts).
- Attempted more free throws (43) without a miss to start the season than any player in the country.

he Year •	In roa	d games this season,	he is	averaging	10.8 points,	4.5 rebounds and 1	.0 as	ssist per game.

WATERS' CAREER STATISTICS *- at Southern California																			
Year	G-GS	MinAvg.	FG-FGA	Pct.	3P-3PA	Pct.	FT-FTA	Pct.	OR	DR	Reb	Avg.	PF-D	AT	TO	BS	ST	Pts	Avg.
20-21*	10-0	33-3.3	2-8	.250	1-6	.167	0-0	.000	2	4	6	0.6	6-0	0	2	1	0	5	0.5
21-22*	33-0	454-13.8	49-111	.441	23-50	.496	38-44	.864	21	38	59	1.8	45-2	18	21	6	13	159	4.8
22-23*	29-8	734-25.3	102-233	.438	24-81	.296	55-71	.775	22	71	93	3.2	62-0	33	55	12	21	283	9.8
23-24	17-15	485-28.5	67-155	.432	26-62	.419	43-45	.956	2	66	68	4.0	23-0	24	16	5	14	203	11.9
TOTAL	89-23	1,705-19.2	220-507	.434	74-199	.372	136-160	.850	47	179	226	2.5	136-2	75	94	24	48	650	7.3

SEASON HIGHS

13 at New Mexico (1/13/24) Season 13 at New Mexico (1/13/24) Career

Rebounds

6 vs. Saint Katherine (12/19/23) Season Career 6 vs. Saint Katherine (12/19/23)

<u>Assists</u>

Season 4 vs. Saint Mary's (11/7/23) 6 vs. Occidental (12/2/22) Career

Field Goals

5 at New Mexico (1/13/24) Season Career 5 at New Mexico (1/13/24)

Field Goals Attempted

9 at New Mexico (1/13/24) 9 at New Mexico (1/13/24) Career 9 vs. Occidental (12/2/22)

Three-Point Field Goals

3 at New Mexico (1/13/24) 3 at New Mexico (1/13/24) Career

Three-Point FG Attempted

4 at New Mexico (1/13/24) 4 at Gonzaga (12/29/23) 4 vs. Stanford (12/21/23) 4 vs. California (11/25/23) 7 vs. Occidental (12/2/22) Career

Free Throws

4 vs. California (11/25/23) Season 4 vs. California (11/25/23) Career

Free Throws Attempted

4 vs. California (11/25/23) Season Career 4 vs. California (11/25/23)

Steals Season

2 vs. Stanford (12/21/23) 2 vs. UC Irvine (12/9/23) 2 at Grand Canyon (12/5/23) Career 2 at New Mexico (1/13/24)

2 vs. Stanford (12/21/23) 2 vs. UC Irvine (12/9/23)

2 at New Mexico (1/13/24)

2 at Grand Canyon (12/5/23)

Blocked Shots

1 vs. UNLV (1/6/24) 1 vs. Fresno State (1/3/24) 1 vs. Saint Mary's (11/17/23)

1 vs. Cal State Fullerton (11/6/23)

Career 1 vs. UNLV (1/6/24)

1 vs. Fresno State (1/3/24) 1 vs. Saint Mary's (11/17/23)

1 vs. Cal State Fullerton (11/6/23)

Minutes Played

22:57 at Gonzaga (12/29/23) Season Career 22:57 at Gonzaga (12/29/23)



MILES BYRD

GUARD • 6-7 • 185 • SOPHOMORE - SQ STOCKTON, CALIF. (LINCOLN HIGH)

SDSU Record: 16-2 (.889) MW Record: 3-1 (.750)

Quick Hits

A four-star prospect according to 247Sports.com who was rated, at the time of his signing, the No. 89 recruit nationally, the No. 20 shooting guard and No. 10 overall in California.

As a Sophomore (2023-24 Season)

- Pulled down a career-best three rebounds vs. Cal State Fullerton (11/6).
- Tied for the team lead with four assists vs. Saint Mary's (11/17), a career best.
- Scored a season-best five points against Washington (11/19), incl. his first trey of the campaign.
- Set a career high for free throws (4) while matching a career high for rebounds (3) vs. California
- Recorded multiple steals for the first time in his career while matching a career-high with three rebounds at Grand Canyon (12/5).
- Logged multiple steals for the second consecutive game against UC Irvine (12/9).
- Grabbed a career-high six rebounds vs. Saint Katherine (12/19).
- Set a career-high with nine points at Gonzaga (12/29).
- Made a 3-pointer for a career-high third straight game against Fresno State (1/3).
- Extended career-long streaks in games played, games without fouling out, games scoring a point, games making a 3-pointer and games without multiple turnovers vs. UNLV (1/6).
- Scored a career-high 13 points at New Mexico (1/13).

As a Freshman (2022-23)

- Collegiate debut came vs Cal State Fullerton (11/7) where he knocked down his first FG attempt.
- Scored a season-high eight points, incl. a season-best two 3-pointers, and dished out a season-high six assists vs. Occidental (12/2).
- Was 3-of-3 vs. Kennesaw State (12/12), the second game, out of three appearances, where he is perfect from the floor (also: vs. Cal State Fullerton).
- Appeared in back-to-back games (vs. Kennesaw State & UC San Diego) for the first time in his college career.

High School

- A 2022 graduate of Lincoln High School in Stockton, California.
- A four-star prospect according to 247Sports.com who was rated, at the time of his signing, the No. 89 recruit nationally, the No. 20 shooting guard and No. 10 overall in California.
- In his senior campaign he averaged 17.2 points, 5.2 rebounds, 3.3 assists, 2.8 steals and 1.2 blocks according to MaxPreps.
- As a senior was a McDonald's All-American nominee, named first team All-Northern California by MaxPreps, first-team all-state by CalHiSports and the SacHiSports Winter Player of the Year, TCAL co-Most Valuable Player of the Year.
- In three varsity seasons, according to MaxPreps, his teams went 58-11, including 26-4 in Tri-City Athletic League (TCAL) action and, as a senior, won the TCAL title for the first time since 2018 and its first playoff game since 2013.
- He led the program to the state playoffs for the first time since 1982.
- In the classroom, earned inclusion on the West team of the All-Academic All-America Game as a senior and was an honor roll designee in six of his eight high school semesters
- In a shortened junior campaign, due to COVID, he averaged 16.8 points, 6.8 rebounds 3.5 assists, 3.5 steals and 2.2 blocks
- Chose San Diego State over the likes of Villanova, Washington, Minnesota, Saint Mary's, and Colorado State among others.

19 0-3 0-3 1-2 0-3-3 2 at Briaham Youna INJ LONG BEACH STATE vs. Saint Mary's 1-3 0-2 0-0 0-2-2 vs. Washinaton 2-3 1-2 0-1 1-1-2 0 0-4 0-4 4-4 0-3-3 vs. California POINT LOMA NAZARENE 1-3 1-3 0-0 at UC San Diego 1-4 0-2 0-0 at Grand Canyon UC IRVINE 9 0-1 0-1 2-2 0-0-0 SAINT KATHERINE 1-3 0-1 1-1 1-5-6 STANFORD 3-6 2-4 0-0 0-2-2 at Gonzaga 4-8 1-4 0-0 0-4-4 FRESNO STATE 8 1-1 1-1 0-0 0-2-2 UNLV 2-3 1-2 2-2 at San Jose State 13 0-1 0-0 0-0 0-3-3 at New Mexico 19 5-9 3-4 0-1 0-3-3 at Boise State WYOMING at Colorado State UTAH STATE at Air Force at Nevada COLORADO STATE NEW MEXICO at Utah State at Fresno State SAN JOSE STAT **BOISE STATE**

2023-24 GAME-BY-GAME STATISTICS

FG 3FG FT O-D-R PF TP A TO S

Opponent CAL STATE FULLERTON

MISCELLANEOUS STATS/SAN DIEGO STATE RECORD

2023-	24 Season		Career						
Category	Games	SDSU W/L	Games	SDSU W/L					
Double-Figure Scoring	1	0-1	1	0-1					
15-Point Games	0	0-0	0	0-0					
Led SDSU in Scoring	0	0-0	0	0-0					
Led SDSU in Rebounding	0	0-0	0	0-0					
Led SDSU in Assists	1	1-0	1	1-0					
Multiple Three-Pointers	2	1-1	3	2-1					
One Turnover or Less	13	11-2	16	14-2					

Consecutive Games	Current	Long
Consecutive Games Played	9	9*
Without Fouling Out	18	18*
Scoring A Point	1	12
At Least One Three-Pointer	1	4
One Turnover or Less	13	13*

* - Denotes an active streat

- In home games this season, he is averaging 3.9 points, 2.6 rebounds and 0.7 assists per game.
- In Mountain West games this season, he is averaging 5.8 points on 57.1% shooting (8-of-14), 3.0 rebounds and 0.5 assists per game.
- When he hits multiple field goals, the team is 6-1 and he is knocking down shots at a 53.7 percent rate (22-of-41).
- When he dishes out at least two assists in a game, the team is 4-0.
- In road games this season, he is averaging 6.0 points and 3.3 rebounds per game.

BYRD CAREER STATISTICS

	47 1111																		
Year	G-GS	MinAvg.	FG-FGA	Pct.	3P-3PA	Pct.	FT-FTA	Pct.	OR	DR	Reb	Avg.	PF-D	AT	TO	BS	ST	Pts	Avg.
22-23	4-0	40-10.0	7-13	.538	2-7	.286	1-2	.500	0	2	2	0.5	3-0	6	4	0	2	17	4.3
23-24	14-0	185-13.2	21-52	.404	10-33	.303	10-13	.769	3	35	38	2.7	23-0	10	11	4	12	62	4.4
ΤΟΤΔΙ	18-0	225-12.5	28-65	.431	12-40	.300	11-15	.733	3	37	40	2.2	26-0	16	15	4	14	79	4.4

SEASON/CAREER HIGHS Season Rebounds 1 vs. Saint Katherine (12/19/23) Season **Assists** Season Field Goals Season **Field Goals Attempted** 2 vs. Saint Katherine (12/19/23) **Three-Point Field Goals** Season **Three-Point FG Attempted** 3 vs. Saint Katherine (12/19/23) Season **Free Throws Attempted** Season Steals Season **Blocked Shots**

Minutes Played

8:59 vs. Saint Katherine (12/19/23)



24 • RYAN SCHWARZ

GUARD ● 6-1 ● 175 ● JUNIOR - HS ORINDA, CALIF. (MIRAMONTE HIGH)

SDSU Record: 3-0 (1.000) MW Record: 1-0 (1.000)

Quick Hits

 A non-scholarship player who has been a member of the program since the start of the 2021-22 season as a student manager.

As a Junior (2023-24 Season)

- Made his college debut in two minutes of action vs. Cal State Fullerton (11/6).
- Grabbed his first career rebound in nine minutes against Saint Katherine (12/19).
- Played for two minutes vs. Fresno State (1/3).

High School

- A 2021 graduate of Miramonte High School in Orinda, Calif.
- A three-year letterwinner who, as a senior, earned first-team All-Diablo Athletic League (DAL) honors and was named the team's most inspirational player.
- In his junior season, he garnered the squads most improved player award and second-team All-DAL
 designation
- In each of his four years at Miramonte High, he participated in Boys Team Charity, a volunteer service organization dedicated to developing an altruistic spirit in young men through active participation in philanthropic projects in their communities.
- Chose San Diego State over UC Santa Cruz and Cal Lutheran among others.

	2023	24 (SAMI	E-BY-	GAN	NE STA	TIST	ICS				
Opponent	GS	MP	FG	3FG	FT	O-D-R	PF	TP	Α	TO	S	В
CAL STATE FULLERTON		2	0-0	0-0	0-0	0-0-0	0	0	0	0	0	0
at Brigham Young		DNP										_
LONG BEACH STATE		INJ										_
vs. Saint Mary's		INJ										_
vs. Washington		INJ										
vs. California		INJ										_
POINT LOMA NAZARENE		INJ										_
at UC San Diego		INJ										_
at Grand Canyon		DNP										_
UC IRVINE		DNP										_
SAINT KATHERINE		9	0-3	0-2	0-0	0-1-1	0	0	0	3	0	0
STANFORD		DNP										
at Gonzaga		DNP										
FRESNO STATE		2	0-0	0-0	0-0	0-0-0	0	0	0	0	0	0
UNLV		DNP										_
at San Jose State		DNP										_
at New Mexico		DNP										_
NEVADA												_
at Boise State												_
WYOMING												
at Colorado State												_
UTAH STATE												_
at Air Force												_
at Nevada												_
COLORADO STATE												
NEW MEXICO												_
at Utah State												_
at Fresno State												_
SAN JOSE STATE												_
at UNLV												
BOISE STATE												_

MISCELLANEOUS STATS/SAN DIEGO STATE RECORD 2023-24 Senson Career SDSU W/L SDSU W/L Category Double-Figure Scoring 0-0 0-0 Led SDSU in Scoring 0-0 0-0 Led SDSU in Rebounding 0-0 0-0 Led SDSU in Assists 0-0 0-0 **Multiple Three-Pointers** 0-0 0-0 One Turnover or Less

Consecutive Games	Current	Long
Consecutive Games Played	-	ì
Without Fouling Out	3	3*
Scoring A Point	-	
At Least One Three-Pointer	-	
One Turnover or Less	1	1*

One Turnover or Less
* - Denotes an active streak

SCHWART CARFFR STATISTICS

24111	MINARE CARLLE STATISTICS																		
Year	G-GS	MinAvg.	FG-FGA	Pct.	3P-3PA	Pct.	FT-FTA	Pct.	OR	DR	Reb	Avg.	PF-D	AT	TO	BS	ST	Pts	Avg.
23-24	3-0	13-4.3	0-3	.000	0-2	.000	0-0	.000	0	1	1	0.3	0-0	0	3	0	0	0	0.0

SEASON HIGHS

Points

16 vs. Washington (11/19/23) Season 16 vs. Washington (11/19/23) Career

Rebounds

8 vs. Washington (11/19/23) Season 8 vs. Washington (11/9/23) 8 vs. Occidental (12/2/22) Career

Assists

3 vs. Saint Katherine (12/19/23) Season 3 vs. Saint Katherine (12/19/23) Career 3 vs. Kennesaw State (12/12/22)

3 vs. Occidental (12/2/22)

Field Goals

5 at UC San Diego (12/1/23) Season 5 at UC San Diego (12/1/23) Career

Field Goals Attempted

8 vs. Washington (11/19/23) 8 vs. Cal State Fullerton (11/6/23) Career 8 vs. Washington (11/19/23) 8 vs. Cal State Fullerton (11/6/23)

Three-Point Field Goals

3 at UC San Diego (12/1/23) 3 vs. Washington (11/19/23) 3 at UC San Diego (12/1/23) Career 3 vs. Washington (11/19/23)

Three-Point FG Attempted

4 vs. Fresno State (1/3/24) 4 at UC San Diego (12/1/23) 4 vs. Long Beach State (11/14/23) 4 vs. Cal State Fullerton (11/6/23) Career 4 vs. Fresno State (1/3/24) 4 at UC San Diego (12/1/23)

4 vs. Long Beach State (11/14/23) 4 vs. Cal State Fullerton (11/6/23)

4 vs. Kennesaw State (12/12/22)

Free Throws

6 vs. Long Beach State (11/14/23) Season 6 vs. Long Beach State (11/14/23) Career

Free Throws Attempted

6 vs. Washington (11/19/23) 6 vs. Long Beach State (11/14/23) Career 6 vs. Washington (11/19/23) 6 vs. Long Beach State (11/14/23)

Steals

4 at Brigham Young (11/10/23) Season Career 4 at Brigham Young (11/10/23)

Blocked Shots

4 vs. Saint Mary's (11/17/23) Season Career 4 vs. Saint Mary's (11/17/23)

Minutes Played

35:23 vs. Washington (11/19/23) Season 35:23 vs. Washington (11/19/23) Career



25 • ELIJAH SAUNDERS

FORWARD • 6-8 • 225 • SOPHOMORE - SQ PHOENIX, ARIZ. (SUNNYSLOPE HIGH)

SDSU Record: 27-6 (.818) MW Record: 9-2 (.818)

Quick Hits

A four-star prospect by 247Sports.com who was ranked No. 115 at his position nationally and No. 23 at power forward and No. 8 in Arizona at the time of his signing.

As a Sophomore (2023-24 Season)

- First career start vs. Cal State Fullerton (11/6) & established a then career-high w/9 points.
- Played a CH 25 minutes at Brigham Young (11/10) while dishing out a season-best two dimes.
- Versus Long Beach State (11/14) reached double figures for the first time w/ 11 points while setting a career high going 6-of-6 from the line.
- Recorded a career high four blocks vs. Saint Mary's (11/17).
- Dropped a career high 16 points against Washington (11/19).
- Set career-highs in made baskets (5) and made 3-pointers (3) at UC San Diego (12/1).
- Matched a season-high with two assists vs. UC Irvine (12/9).
- Tied a career-high with three assists against Saint Katherine (12/19).
- Finished second on the team with five rebounds vs. Stanford (12/21).
- Grabbed five rebounds for the second straight game at Gonzaga (12/29).
- Scored seven points for the first time in his last four games against Fresno State (1/3).
- Led the team with two steals at San Jose State (1/9).

As a Freshman (2022-23)

- Made his collegiate debut vs. Cal State Fullerton (11/7) playing nine minutes.
- Scored his first collegiate points vs. Occidental (12/2), also hauled in a game-best eight rebounds and recorded three assists.
- In hitting his first two 3-ptrs of the year, set a season-best w/ 6 points vs. Kennesaw State (12/12).

High School

- A 2022 graduate of Sunnyslope High School in Phoenix, Arizona.
- As a senior, averaged 22.3 points, 8.4 rebounds, and 2.4 assists per game according to MaxPreps and had 11 double doubles.
- Physically is ready to play immediately and can score from all three levels.
- In three seasons at Sunnyslope, according to MaxPreps, his teams went 69-10, including 23-3 in league play & never finished worse than second place and won the 2021 6A state championship and 2021-22 6A Southwest title finishing ranked No. 6 in the state.
- The Arizona Republic honored him with inclusion on its All-Arizona team following both his junior and senior campaigns.
- Chose San Diego State over the likes of Miami, Notre Dame, South Carolina, St. John's and Virginia, and multiple teams in the Mountain West.

Trending

- In home games this season, he is averaging 6.1 points, 4.1 rebounds and 1.4 assists per game while shooting 100% from the free throw line (10-of-10).
- In Mountain West games this season, he is averaging 4.8 points, 3.8 rebounds and 1.5 assists per
- Collected five of his seven career blocks in two games (vs. Saint Mary's & Washington), including a **Denotes an active streak career-high 4 vs. Saint Mary's (11/17).
- In 17 starts this season, is averaging 6.5 points, 4.5 rebounds while shooting 42.6 percent (40-of-94) vs. 0.9 points, 1.1 rebounds while shooting 27.8 percent (5-of-18) in 16 games last season.
- 18 consecutive appearances, from vs. Connecticut-to-at New Mexico, is the longest such streak of his career.
- In a small sample size, when he grabs at least four rebounds, the team is 13-2.
- In road games this season, he is averaging 5.8 points on 44.1% shooting (15-of-34), 4.2 rebounds and 1.2 assists per game.

Opponent MP FG 3FG FT O-D-R PF TP A TO S CAL STATE FULLERTON 4-8 1-4 0-0 1-4-5 at Brigham Young 3-7 0-2 0-0 1-3-4 LONG BEACH STATE 2-7 1-4 6-6 2-4-6 vs. Saint Marv's 2-3 0-1 0-0 2-3-5 vs. Washington 4-8 3-3 5-6 3-5-8 vs. California 2-6 1-3 2-2 1-4-5 POINT LOMA NAZARENE 2-6 0-2 0-0 2-2-4 at UC San Diego 5-6 3-4 0-0 2-3-5 at Grand Canyon 2-7 1-3 0-0 1-1-2 UC IRVINE 3-6 1-3 0-0 1-3-4 SAINT KATHERINE 1-3 0-1 2-2 STANFORD 1-4 0-3 0-0 0-5-5 at Gonzaaa 2-5 0-3 0-0 0-5-5 FRESNO STATE 21 3-7 1-4 0-0 1-3-4 1-2 at San Jose State 1-5 0-3 0-0 0-5-5 at New Mexico 2-4 1-2 0-0 1-3-4 NEVADA at Boise State WYOMING at Colorado State UTAH STATE at Air Force at Nevada COLORADO STATE NEW MEXICO at Utah State at Fresno State SAN JOSE STATE **ROISE STATE**

2023-24 GAME-BY-GAME STATISTICS

MISCELLANEOUS STATS/SAN DIEGO STATE RECORD

2023-	24 Season		Career	
Category	Games	SDSU W/L	Games	SDSU W/L
Double-Figure Scoring	3	3-0	3	3-0
15-Point Games	1	1-0	1	1-0
Led SDSU in Scoring	0	0-0	0	0-0
Led SDSU in Rebounding	0	0-0	1	1-0
Led SDSU in Assists	2	2-0	2	2-0
Multiple Three-Pointers	2	2-0	3	3-0
One Turnover or Less	11	8-3	26	20-6

Consecutive Games	Current	Lond
Consecutive Games Played	18	18*
Without Fouling Out	34	34*
Scoring A Point	17	17*
At Least One Three-Pointer	1	3
One Turnover or Less	1	13

CALINDERS CARFER STATISTICS

JAUI	SAUNDERS CAREER STATISTICS																		
Year	G-GS	MinAvg.	FG-FGA	Pct.	3P-3PA	Pct.	FT-FTA	Pct.	OR	DR	Reb	Avg.	PF-D	AT	TO	BS	ST	Pts	Avg.
22-23	16-0	92-6.1	5-18	.278	2-11	.182	2-6	.333	5	12	17	1.1	3-0	8	8	1	1	14	0.9
23-24	17-17	379-22.3	40-94	.426	14-47	.298	17-18	.944	20	56	76	4.5	36-0	21	17	6	12	111	6.5
TOTAL	33-17	472-14.3	45-112	.402	16-58	.276	19-24	.792	25	68	93	2.8	39-0	29	25	7	13	125	3.8

SEASON HIGHS Season Rebounds 1 vs. Saint Katherine (12/19/23) Season **Assists** Field Goals Season Field Goals Attempted 1 vs. Saint Katherine (12/19/23) **Three-Point Field Goals** Season **Three-Point FG Attempted Free Throws** Season **Free Throws Attempted** <u>Steals</u> Season **Blocked Shots** Season **Minutes Played**

4:52 vs. Saint Katherine (12/19/23)

Season



32 • DESAI LOPEZ (DEH-sigh)

GUARD ◆ 6-3 ◆ 195 ◆ JUNIOR - TR FREMONT, CALIF. (SAINT FRANCIS HIGH/COLLEGE OF SAN MATEO)

SDSU Record: 2-0 (1.000) MW Record: 0-0

Quick Hits

A non-scholarship player who is in his first year as an Aztec.

As a Junior (2023-24 Season)

- Made his college debut in two minutes of action vs. Point Loma Nazarene (11/27).
- Grabbed his first collegiate rebound in five minutes against Saint Katherine (12/19).

College of San Mateo (2021-22 season)

- A starter in 19 of 26 appearances.
- Averaged 6.5 points, 4.4 rebounds, 2.0 assists and 0.8 steals per game for a team that posted a 20-9 record.

High School

- A 2019 graduate of Saint Francis High School in Mountain View, Calif.
- · A two-year letterwinner.

	2023-24 (JAM	C-D I-	UAN	IE SIA	1131	IC				
Opponent	GS MP	FG	3FG	FT	O-D-R	PF	TP	Α	TO	S	В
CAL STATE FULLERTON	DNP										
at Brigham Young	DNT										
LONG BEACH STATE	DNP										
vs. Saint Mary's	DNT										_
vs. Washington	DNT										_
vs. California	DNT										_
POINT LOMA NAZARENE	2	0-0	0-0	0-0	0-0-0	0	0	0	0	0	0
at UC San Diego	DND										_
at Grand Canyon	DNT										_
UC IRVINE	DNP										_
SAINT KATHERINE	5	0-1	0-0	0-0	0-1-1	0	0	0	_1_	0	0
STANFORD	DNP										_
at Gonzaga	DNT										_
FRESNO STATE	DND										_
UNLV	DND										_
at San Jose State	DNT										_
at New Mexico	DNT										_
NEVADA											_
at Boise State											_
WYOMING											_
at Colorado State											_
UTAH STATE											_
at Air Force											_
at Nevada											_
COLORADO STATE											_
NEW MEXICO											_
at Utah State											_
at Fresno State								_			_
SAN JOSE STATE											_
at UNLV											_
BOISE STATE											_

2023-24 GAME-RY-GAME STATISTICS

MISCELLANEOUS STATS/SAN DIEGO STATE RECORD 2023-24 Season Caree Category Double-Figure Scoring 15-Point Games SDSU W/L SDSU W/L 0-0 0-0 0-0 Led SDSU in Scoring Led SDSU in Rebounding 0-0 0-0 0-0 0-0 Led SDSU in Assists 0-0 0-0 **Multiple Three-Pointers** 0-0 0-0 One Turnover or Less 2-0

Consecutive Games	Current	Lone
Consecutive Games Played	-	
Without Fouling Out	2	2
Scoring A Point	-	
At Least One Three-Pointer	-	
One Turnover or Less	2	2

One Turnover or Less

IAD	E7 <i>C I</i>	I DEED	CTAT	ICTI	
LOP		AREER	STAT	ווכו	C

Year	G-GS	MinAvg.	FG-FGA	Pct.	3P-3PA	Pct.	FT-FTA	Pct.	OR	DR	Reb	Avg.	PF-D	AT	TO	BS	ST	Pts	Avg.
23-24	2-0	7-3.5	0-1	.000	0-0	.000	0-0	.000	0	1	1	0.5	0-0	0	1	0	0	0	0.0

Points

Season 5 vs. Fresno State (1/3/24)

Rebounds

Season 9 vs. Saint Katherine (12/19/23)

Assists

Season 2 vs. Long Beach State (11/14/23)

Field Goals
Season 2

2 vs. Fresno State (1/3/24) 2 vs. Saint Katherine (12/19/23)

2 at UC San Diego (12/1/23) 2 vs. Point Loma Nazarene (11/27/23)

2 vs. Saint Mary's (11/17/23)

Field Goals Attempted

eason 4 vs. Saint Katherine (12/19/23) 4 vs. Long Beach State (11/14/23)

Three-Point Field Goals

Season

Three-Point FG Attempted

ason 1 vs. Fresno State (1/3/24) 1 at UC San Diego (12/1/23) 1 vs. Long Beach State (11/14/23)

Free Throws

Season 1 vs. Fresno State (1/3/24) 1 vs. Cal State Fullerton (11/6/23)

Free Throws Attempted

Season 2 at New Mexico (1/13/24) 2 vs. Cal State Fullerton (11/6/23)

<u>Steals</u>

Season 3 vs. Long Beach State (11/14/23)

Blocked Shots

Season 3 vs. UC Irvine (12/9/23)

Minutes Played

Season 15:32 vs. Saint Mary's (11/17/23)



40 • MILES HEIDE (HIGH-dee)

FORWARD • 6-10 • 224 • FRESHMAN - HS NORTH BEND, WASH. (MOUNT SI HIGH)

SDSU Record: 14-3 (.824) MW Record: 3-1 (.750)

Quick Hits

- Last name pronounced HIGH-dee
- A three-star prospect by 247Sports.com who was ranked No. 218 nationally and No. 32 at power forward and No. 3 in Washington.

As a Freshman (2023-24 Season)

- Made his college debut vs. Cal State Fullerton (11/6) w/ three points and five boards.
- Notched his first career assists (2) and set season-high with 3 steals vs. Long Beach State (11/14).
- Set a season-high four points while getting his first college block vs. Saint Mary's (11/17).
- Made his only attempt in a win over California (11/25).
- Put together his first career multi-block game against Point Loma Nazarene (11/27).
- Made multiple shots for the third time in his career at UC San Diego (12/1).
- Made his first career start and set a career-high with three blocks vs. UC Irvine (12/9).
- Grabbed a career-high nine rebounds against Saint Katherine (12/19).
- Led San Diego State with seven rebounds vs. Stanford (12/21).
- Set a career-high with five points against Fresno State (1/3/24).

High School

- A 2023 graduate of Mount Si High School in Snoqualmie, Washington.
- As a senior, averaged 17.4 points (shooting 68.7 percent), 13.4 rebounds, 2.7 assists and 2.0 blocks per game according to MaxPreps and had 26 double doubles in 29 games.
- Named the 2022-23 4A KingCo Player of the Year.
- In three seasons at Mount Si (not including 2020-21 due to the COVID-19 pandemic), according
 to MaxPreps, his teams went 76-9, including 44-1 in league play & won three 4A KingCo
 championships and won the 2020 4A state championship and was the state runner-up in 2022
 and finished fourth in 2023.
- Chose San Diego State over offers from Brigham Young, Iowa, Washington State, and multiple teams in the Mountain West among others.

Trendina

- In home games this season, he is averaging 2.3 points, 4.1 rebounds and 0.3 assists.
- In Mountain West games this season, he is averaging 2.3 points on 80.0% shooting (4-of-5) and 2.3 rebounds per game.
- Has scored in 13 of his first 17 games as an Aztec.
- In his last 14 games is shooting 64.0 percent (16-of-25) from the field, scoring 2.4 points & grabbing 2.8 boards.
- Has shot 100% from the field in eight of the 13 games that he has scored in.
- Ranks 13th in the nation in offensive rebounds/40 minutes with 6.5.
- In road games this season, he is averaging 2.0 points on 85.7% shooting (6-of-7), 1.3 rebounds and 0.2 assists.

	ULU	יביו ע	AIWI	ר-ח וי	UAN	IL JIA	וכוו	ונט				
Opponent	GS	MP	FG	3FG	FT	O-D-R	PF	TP	Α	TO	S	В
CAL STATE FULLERTON		9	1-1	0-0	1-2	3-2-5	1	3	0	2	0	(
at Brigham Young		8	0-0	0-0	0-0	0-1-1	2	0	0	_1_	1_	0
LONG BEACH STATE		- 11	1-4	0-1	0-1	2-0-2	1	2	2	1	3	0
vs. Saint Mary's		16	2-2	0-0	0-1	2-2-4	2	4	0	0	0	_1
vs. Washington		6	1-3	0-0	0-0	2-0-2	1	2	0	0	0	0
vs. California		6	1-1	0-0	0-0	0-0-0	0	2	0	0	0	0
POINT LOMA NAZARENE		9	2-2	0-0	0-0	0-1-1	2	4	0	1	0	2
at UC San Diego		13	2-3	0-1	0-0	0-1-1	0	4	1	0	0	0
at Grand Canyon		7	1-1	0-0	0-0	1-0-1	0	2	0	0	0	0
UC IRVINE	*	13	0-1	0-0	0-0	1-2-3	4	0	0	2	0	3
SAINT KATHERINE		12	2-4	0-0	0-0	5-4-9	0	4	0	0	0	0
STANFORD		17	0-2	0-0	0-0	4-3-7	_1_	0	0	0	0	_1
at Gonzaga		7	1-1	0-0	0-0	1-1-2	_1_	2	0	_1_	0	0
FRESNO STATE		13	2-3	0-1	1-1	2-2-4	2	5	0	0	0	0
UNLV		5	0-0	0-0	0-0	1-1-2	2	0	0	0	1	1
at San Jose State		4	1-1	0-0	0-0	1-0-1	1	2	0	1	0	(
at New Mexico		4	1-1	0-0	0-2	1-1-2	_1_	2	0	0	0	(
NEVADA												
at Boise State												
WYOMING												
at Colorado State												
UTAH STATE												
at Air Force												
at Nevada												
COLORADO STATE												
NEW MEXICO												
at Utah State												
at Fresno State												
SAN JOSE STATE												
at UNLV												
BOISE STATE												

2023-24 GAME-RY-GAME STATISTICS

MISCELLANEOUS STATS/SAN DIEGO STATE RECORD										
2023-	24 Season		Career							
Category	Games	SDSU W/L	Games	SDSU W/L						
Double-Figure Scoring	0	0-0	0	0-0						
15-Point Games	0	0-0	0	0-0						
Led SDSU in Scoring	0	0-0	0	0-0						
Led SDSU in Rebounding	2	2-0	2	2-0						
Led SDSU in Assists	0	0-0	0	0-0						
Multiple Three-Pointers	0	0-0	0	0-0						
One Turnover or Less	14	12-2	14	12-2						
Consecutive Games	Current	Long								

Consecutive Games	Current	Long
Consecutive Games Played	16	16*
Without Fouling Out	16	16*
Scoring A Point	1	7
At Least One Three-Pointer	-	
One Turnover or Less	6	8

* - Denotes an active streak

HEIDE CAREER STATISTICS

1/					40.404							-			=-			D-	
Year	G-G5	MinAvg.	FG-FGA	Pct.	3P-3PA	Pct.	FI-FIA	Pct.	UK	DΚ	Keb	Avg.	ア ト-レ	AI	10	R2	31	Pis	Avg.
23-24	17-1	159-9.4			0-3		2-7												



No. 17 San Diego State 83 Cal State Fullerton 57

Nov. 6, 2023 | San Diego, Calif Viejas Arena | Att: 12,414

SAN DIEGO - Jaedon LeDee scored six of his career-high 27 points in the first three minutes of the second half and No. 17 San Diego State broke open a close game to beat Cal State Fullerton 83-57 in their season opener Monday night.

LeDee also pulled down 10 rebounds for SDSU, runner-up for last season's national title. Before the game, the school unveiled banners for being an NCAA finalist and for winning the Mountain West regular-season and tournament crowns. The Aztecs reached their first Final Four, beat Florida Atlantic 72-71 on Lamont Butler's buzzer-beater and then lost to UConn 76-59 in the championship game.

"It's great. I'm going to look at it every day and then go to work," coach Brian Dutcher said. "Step onto Steve Fisher Court and look at a Final Four banner. A lot of good stuff's happened here. And the crowd tonight, come on. The energy in the building was incredible. We feed off that. It's a fun place to play and a fun place to come watch a game. It was exciting."

Micah Parrish had five 3-pointers and scored 17 for SDSU, while newcomer Reese Waters added 15.

The Aztecs went on a 15-4 run after the Titans closed to 39-38 on Grayson Carper's 3 early in the second half. The spurt started when LeDee scored six straight points, including a coast-to-coast dunk and a 3-point play. Elijah Saunders had a steal and dunk, Parrish hit a 3 and Butler sank a jumper to make it 54-42.

The Aztecs say it's time to move on from last year's thrilling run through March Madness.

Dominic Brewton scored 13 for the Titans. Max Jones had 11 points and Donovan Oday added 10.

San Diego State lost five key players from last season's team, including leading scorer Matt Bradley and leading rebounder Nathan Mensah. Aztecs guard Darrion Trammell, the leading returning scorer, has been sidelined with a shoulder injury since early October.

SDSU is at former league rival BYU on Friday night, where the Aztecs are 4-30 overall but have split the last two games there.

					_	-					_	
Cal State F	<u>ulle</u>		3FG	FT_	R 4	<u>F</u>	TP_	_ A_	TO	<u>S</u>	<u>B</u>	MP
Lee	*	4-4	0-0	1-1	3	4	9	0	1	0	0	12
Square	*	0-0	0-0	2-2				0	0		0	11
Jones	*	4-18	3-9	0-0	8	3	11		6_		0	30
Brewton	*	4-15	1-5	4-6	2	1	13	6	2	4	0	34
Carper	_	2-5	1-4	0-0	9	2	<u>5</u>	0	1	0	1	23
<u>Kabamba</u>	_	1-3	0-0	1-3	4	3_		1	2	0_	0	24
<u>Oday</u>	_	3-9	0-2	4-6	2	2	10	0	3	2	0	21
De Luna		1-1	0-0	0-0	2	<u> </u>	2	0	_1_	0	1	14
Cooper		1-3	0-1	0-0	4	4	2	0		0	0	15
Robinson		0-3	0-3	0-0	0	0	0	_1_	_1_	0	0	13
Shipp		0-0	0-0	0-0	_1_	0_	0	0	0	0	0	2
Williams	_	0-0	0-0	0-0	0	0	0	0	0	0	0	2
TEAM					3				0			
Totals		20-61	5-24	12-18	42	22	57	9	18	7	2	200
Can Diana	۲.,	EC	250	ET	D		TD		то		D	AAD
San Diego	Sto		3FG	FT_02	R	F	TP 17	A 2	TO	S	B	MP
Parrish		6-8	5-6	0-2	6	4	17	3	1	4	0	21
Parrish LeDee	*	6-8 8-12	5-6 1-3	0-2 10-15	6 10	4	17 27	3 1	1 2	4	0	21 34
Parrish LeDee Saunders	*	6-8 8-12 4-8	5-6 1-3 1-4	0-2 10-15 0-0	6 10 5	1 3	17 27 9	3 1 1	1 2 2	1 2	0 1 0	21 34 18
Parrish LeDee Saunders Butler	*	6-8 8-12 4-8 3-9	5-6 1-3 1-4 0-3	0-2 10-15 0-0 2-2	6 10 5 4	4 1 3 4	17 27 9	3 1 1 7	1 2 2 2	4 1 2	0 1 0 1	21 34 18 28
Parrish LeDee Saunders Butler Waters	* * *	6-8 8-12 4-8 3-9 5-13	5-6 1-3 1-4 0-3 2-5	0-2 10-15 0-0 2-2 3-3	6 10 5 4 3	4 1 3 4 0	17 27 9 8	3 1 1 7 3	1 2 2 2 1	4 1 2 1 2	0 1 0 1	21 34 18 28 34
Parrish LeDee Saunders Butler Waters Byrd	* * *	6-8 8-12 4-8 3-9 5-13 0-3	5-6 1-3 1-4 0-3 2-5 0-3	0-2 10-15 0-0 2-2 3-3 1-2	6 10 5 4 3	4 1 3 4 0 2	17 27 9 8 15	3 1 1 7 3 2	1 2 2 2 1 3	4 1 2 1 2 1	0 1 0 1 0	21 34 18 28 34 19
Parrish LeDee Saunders Butler Waters Byrd Davis	* * *	6-8 8-12 4-8 3-9 5-13 0-3 0-4	5-6 1-3 1-4 0-3 2-5 0-3 0-4	0-2 10-15 0-0 2-2 3-3 1-2 0-0	6 10 5 4 3 3	4 1 3 4 0 2 3	17 27 9 8 15 1	3 1 1 7 3 2 0	1 2 2 2 1 3 1	4 1 2 1 2 1 0	0 1 0 1 0	21 34 18 28 34 19
Parrish LeDee Saunders Butler Waters Byrd Davis Pal	* * *	6-8 8-12 4-8 3-9 5-13 0-3 0-4 1-3	5-6 1-3 1-4 0-3 2-5 0-3 0-4 0-2	0-2 10-15 0-0 2-2 3-3 1-2 0-0	6 10 5 4 3 3 0	4 1 3 4 0 2 3	17 27 9 8 15 1 0	3 1 7 3 2 0	1 2 2 2 1 3 1	4 1 2 1 2 1 0	0 1 0 1 0 1 0 2	21 34 18 28 34 19 14
Parrish LeDee Saunders Butler Waters Byrd Davis Pal Heide	* * *	6-8 8-12 4-8 3-9 5-13 0-3 0-4 1-3 1-1	5-6 1-3 1-4 0-3 2-5 0-3 0-4 0-2 0-0	0-2 10-15 0-0 2-2 3-3 1-2 0-0 1-1 1-2	6 10 5 4 3 3 0 1	4 1 3 4 0 2 3 1	17 27 9 8 15 1 0 3	3 1 7 3 2 0 1	1 2 2 2 1 3 1 0	4 1 2 1 2 1 0 0	0 1 0 1 0 1 0 2	21 34 18 28 34 19 14 12 9
Parrish LeDee Saunders Butler Waters Byrd Davis Pal Heide Johnson Jr.	* * *	6-8 8-12 4-8 3-9 5-13 0-3 0-4 1-3 1-1 0-0	5-6 1-3 1-4 0-3 2-5 0-3 0-4 0-2 0-0	0-2 10-15 0-0 2-2 3-3 1-2 0-0 1-1 1-2 0-1	6 10 5 4 3 3 0 1 5	4 1 3 4 0 2 3 1 1	17 27 9 8 15 1 0 3	3 1 7 3 2 0 1	1 2 2 2 1 3 1 0 2	4 1 2 1 2 1 0 0	0 1 0 1 0 1 0 2	21 34 18 28 34 19 14 12 9
Parrish LeDee Saunders Butler Waters Byrd Davis Pal Heide Johnson Jr. Schwarz	* * *	6-8 8-12 4-8 3-9 5-13 0-3 0-4 1-3 1-1 0-0	5-6 1-3 1-4 0-3 2-5 0-3 0-4 0-2 0-0 0-0	0-2 10-15 0-0 2-2 3-3 1-2 0-0 1-1 1-2 0-1	6 10 5 4 3 3 0 1 5 2	4 1 3 4 0 2 3 1 1 2	17 27 9 8 15 1 0 3 3 0	3 1 7 3 2 0 1 0	1 2 2 2 1 3 1 0 2 0 0	4 1 2 1 2 1 0 0 0	0 1 0 1 0 1 0 2 0 0	21 34 18 28 34 19 14 12 9 7
Parrish LeDee Saunders Butler Waters Byrd Davis Pal Heide Johnson Jr.	* * *	6-8 8-12 4-8 3-9 5-13 0-3 0-4 1-3 1-1 0-0	5-6 1-3 1-4 0-3 2-5 0-3 0-4 0-2 0-0	0-2 10-15 0-0 2-2 3-3 1-2 0-0 1-1 1-2 0-1	6 10 5 4 3 3 0 1 5	4 1 3 4 0 2 3 1 1	17 27 9 8 15 1 0 3	3 1 7 3 2 0 1	1 2 2 2 1 3 1 0 2	4 1 2 1 2 1 0 0	0 1 0 1 0 1 0 2	21 34 18 28 34 19 14 12 9

Halftime: San Diego State 37, Cal State Fullerton 35. FG%: San Diego State 45.1, Cal State Fullerton 32.8. 3FG%: San Diego State 29.0, Cal State Fullerton 20.8. FT%: Cal State Fullerton 66.7, San Diego State 64.2. Officials: Bill Vinovich, Frank Harvey III, Janetta Graham. Technicals: Cooper, Cal State Fullerton.



GAME 2

Brigham Young 74 No. 17 San Diego State 65

Nov. 10, 2023 | Provo, Utah Marriott Center | Att.: 15,689

PROVO, Utah - Dallin Hall scored 16 of his 18 points in the second half to lead BYU to a 74-65 victory over No. 17 San Diego State on Friday night.

Jaxson Robinson, Richie Saunders and Fousseyni Traore each finished with 12 points for the Cougars and Traore grabbed a teamhigh eight rebounds as BYU earned just its fifth victory over an AP Top 25 opponent in coach Mark Pope's tenure.

Hall and Trevin Knell combined for three 3-pointers to fuel a 9-0 run that gave BYU a 57-50 lead with 5:30 left.

Micah Parrish cut the deficit to two on back-to-back baskets, but the Aztecs were unable to draw closer. Hall made a pair of free throws and followed with a pair of baskets to help boost BYU's lead to 66-57 with 2:34 remaining.

Hall, who is working his way back from a knee injury, played for 25 minutes.

Jaedon LeDee led San Diego State with 21 points and seven rebounds and Reese Waters chipped in 15 points.

Keeping BYU off the glass proved to be a chore for the Aztecs. The Cougars outrebounded San Diego State 42-32.

The Cougars missed 13 of their first 17 shots as they struggled to create a consistent rhythm against a stifling Aztec defense.

Once Robinson got going, however, San Diego State struggled to cool off the Cougars.

BYU took its first lead midway through the half, going up 17-15 on Robinson's 3-pointer that capped a 7-0 run. Robinson then made back-to-back baskets to fuel a 10-0 run that put the Cougars up 29-20.

The Aztecs went 5 1/2 minutes without making a basket late in the first half. They missed seven straight shots and committed four turnovers in that stretch.

BYU outscored San Diego 42-9 in bench points. Hall, Robinson, and Saunders — three of the Cougars' top four scorers — did not start. Hall and Robinson combined for six of BYU's 10 3-pointers.

The Aztecs were thin on bench depth because of injuries to rotation players Miles Byrd and Demarshay Johnson, Jr.

San Diego State: Prolonged scoring droughts and a lack of depth put the Aztecs in a tough position. San Diego State has some work to do to reach a similar level it enjoyed a season ago when it reached the national championship game.

San Diego State: Hosts Long Beach State on Tuesday.

San Diego Stat	e FG	3FG	FT	R	F	TP	Α	TO	S	В	MP
Parrish *	2-4	1-3	0-1	6	5	5	1	4	1	0	27
LeDee *	9-16	0-3	3-5	7	1	21	1	3	1	1	32
Saunders *	3-7	0-2	0-0	4	4	6	2	- 1	4	0	25
Butler *	3-11	2-4	1-2	0	1	9	3	1	0	0	32
Waters *	5-11	1-3	4-4	4	3	15	2	2	2	2	36
Heide	0-0	0-0	0-0	1	2	0	0	- 1	1	0	8
Pal	1-3	0-1	0-1	2	2	2	1	0	1	0	15
Trammell	3-6	1-2	0-0	1	0	7	0	1	1	0	22
Davis	0-0	0-0	0-0	0	0	0	0	0	0	0	4
TEAM				7				0			
Totals	26-58	5-18	8-13	32	18	65	10	13	11	3	200
Brigham Youn			FT	R	F	TP	A	TO.	S	В	MP
Waterman *	0-3		0-0	5	5	0	1	1	0	0	18
Traore *	5-9	0-0	2-2	8	1	12	4	2	0	1	30
Stewart *	1-4	1-3	0-0	2	2	3	0	3	0	0	15
Johnson *	4-11	2-5	0-2	7	2	10	2	2	0	0	33
Knell *	2-7	1-4	2-3	4	2	7	- 1	0	2	0	30
Hall	6-13	4-8	2-3	2	2	18	3	4	1	0	25
Khalifa	0-0	0-0	0-0	0	2	0	0	0	0	0	5
							-		-	٠,	21
Robinson	5-10	2-5	0-0	4	_1_	12	_1_	1_	1	_1_	
Robinson Saunders	5-10 3-4	2-5 0-1	0-0 6-6	4 3	<u>l</u> 1	12 12	1 1	0	<u> </u> 	0	22
Saunders	3-4	0-1	6-6	3	i	12	1	Ö	i	0	22

Halftime: Brigham Young 33, San Diego State 28. FG%: San Diego State 44.8, Brigham Young 42.6. 3FG%: Brigham Young 37.0, San Diego State 27.8. FT%: Brigham Young 75.0, San Diego State 61.5. Officials: Kipp Kissinger, Keith Kimble, Brooks Wells. Technicals: None.



GAME 3 San Diego State 88 Long Beach State 76

Nov. 14, 2023 | San Diego, Calif. Vieigs Arena | Att.: 12.414

SAN DIEGO - Senior forward Jaedon LeDee matched his career-high with 27 points to lead the San Diego State Aztecs in an 88-76 win over Long Beach State on Tuesday evening at Steve Fisher Court at Viejas Arena.

LeDee also contributed 11 rebounds and three steals for the Aztecs who improve to 2-1 on the year. Reese Waters scored 15 points for the third time in as many games while shooting 5-of-10, including 3-of-6 from beyond the arc. Lamont Butler had 14 points and shot 5-for-10 (2-of- 6 from 3-point range) and 2-of 3-from the free throw line. Micah Parrish added 13 points also on 5-of-10 from the floor and Elijah Saunders set a career-best with 11 points and pulled down six rebounds. Each of the aforementioned five players started the game and the contest marked the first time all five SDSU starters reached double digits in the scoring column since Feb. 16, 2020, when the Aztecs won 72-55 at Boise State.

SDSU won its 36th straight game against a current Big West school. In addition, SDSU defeated Long Beach State for the 16th time in the last 17 meeting between these programs, regardless of location, and for the eighth straight time.

San Diego State got the first bucket of the contest, a LeDee layup just 16 second in, and never trailed in the game for the second time in three games this season. SDSU used a 10-0 run over 2:08 of the first half to turn a 15-12 lead into a 25-12 advantage with 10:36 to play before intermission and took a 47-39 lead into the break.

The Beach (1-2) which were led in scoring by Marcus Tsohonis, who finished with 17 points, cut the lead to three twice early in the second half. But the Aztecs put together a 12-2 run midway through the half to go up 78-63 and never looked back in the 12 point victory.

San Diego State returns to action on Friday, when it plays Saint Mary's College in it's opening game at the Continental Tire Main Event in Las Vegas.

L. Traore	*	3-6	0-0	0-0	4	5	6	0	_1_	0	0	21
A. Traore	*	4-4	0-0	6-9	6	4	14	8	3	1	2	30
Tsohonis	*	7-17	3-7	0-0	5	4	17	0	3	1	0	33
Silva	*	0-1	0-0	2-3	- 1	1	2	2	1	2	0	20
Jones	*	3-6	2-5	2-3	- 1	5	10	0	2	2	2	16
Stroud		1-1	1-1	0-0	2	3	2	0	3	_1_	0	21
Thompson		3-7	0-3	0-0	0	1	6	0	3	3	0	24
George		5-10	0-0	5-5	3	1	15	0	1	1	0	29
Lewis		1-1	1-1	0-0	0	1	3	0	1	- 1	0	7
TEAM					2				0			
Totals		27-54	7-17	15-20	24	25	76	10	18	12	4	200
San Dieao	Sto	ıte FG	3FG	FT	R	F	TP	Δ	TO	S	B	MP
San Diego Parrish	Sto *		3FG	FT 2-4	<u>R</u>	F	13	A	TO	S	B	<u>MP</u> 36
<mark>San Diego</mark> Parrish LeDee	Sto	5-10 8-12	3FG 1-4 1-1	FT 2-4 10-10	R 5	1 3	13 27	2 2	TO 0 4	2 3		MP 36 34
Parrish	*	5-10	1-4	2-4	5	1	13	2	0	2	2	36
Parrish LeDee	*	5-10 8-12	1-4 1-1	2-4 10-10	5	1	13 27	2	0	2	2	36 34
Parrish LeDee Saunders	*	5-10 8-12 2-7	1-4 1-1 1-4	2-4 10-10 6-6	5 11 6	3	13 27 11	2 2	0 4 1	3	2	36 34 25
Parrish LeDee Saunders Butler	* * *	5-10 8-12 2-7 5-10	1-4 1-1 1-4 2-6	2-4 10-10 6-6 2-3	5 11 6 2	3 3 2	13 27 11 14	2 2	0 4 1	2 3 0	2 0 0	36 34 25 34
Parrish LeDee Saunders Butler Waters	* * *	5-10 8-12 2-7 5-10 5-10	1-4 1-1 1-4 2-6 3-6	2-4 10-10 6-6 2-3 2-2	5 11 6 2	1 3 3 2 4	13 27 11 14 15	2 2 0 4	0 4 1 3	2 3 0 1	2 0 0 1	36 34 25 34 22
Parrish LeDee Saunders Butler Waters Trammell	* * *	5-10 8-12 2-7 5-10 5-10 1-3	1-4 1-1 1-4 2-6 3-6 1-2	2-4 10-10 6-6 2-3 2-2 1-4	5 11 6 2 2	1 3 3 2 4 2	13 27 11 14 15 4	2 2 0 4 1 6	0 4 1 3 1 3	2 3 0 1 0 2	2 0 0 1 0	36 34 25 34 22 22 24
Parrish LeDee Saunders Butler Waters Trammell Pal	* * *	5-10 8-12 2-7 5-10 5-10 1-3	1-4 1-1 1-4 2-6 3-6 1-2 0-0	2-4 10-10 6-6 2-3 2-2 1-4 0-0	5 11 6 2 2 2 2	1 3 3 2 4 2	13 27 11 14 15 4	2 2 0 4 1 6 3	0 4 1 3 1 3	2 3 0 1 0 2	2 0 0 1 0 0	36 34 25 34 22 24 10
Parrish LeDee Saunders Butler Waters Trammell Pal Heide	* * *	5-10 8-12 2-7 5-10 5-10 1-3 1-1	1-4 1-1 1-4 2-6 3-6 1-2 0-0	2-4 10-10 6-6 2-3 2-2 1-4 0-0 0-1	5 11 6 2 2 2 2 2	1 3 3 2 4 2 3	13 27 11 14 15 4 2	2 2 0 4 1 6 3	0 4 1 3 1 3	2 3 0 1 0 2 0 3	2 0 0 1 0 0 0	36 34 25 34 22 24 10

FT R

F TP A TO S

Long Beach State FG 3FG

Halftime: San Diego State 47, Long Beach State 35. FG%: Long Beach State 50.0, San Diego State 48.3. 3FG%: Long Beach State 41.2, San Diego State 37.5. FT%: San Diego State 76.7, Long Beach State 75.0. Officials: Eric Curry, Robert Lehigh, De Selle Dean. Technicals: None.



San Diego State 79 Saint Mary's 54

Nov. 17, 2023 | Las Vegas, Nev. T-Mobile Arena | Att.: 2.307

LAS VEGAS - Jaedon LeDee scored 25 points as San Diego State beat Saint Mary's 79-54 in the Main Event at T-Mobile Arena on Friday niaht.

LeDee added eight rebounds for the Aztecs (3-1). Reese Waters shot 7 for 9, including 3 for 4 from beyond the arc to add 19 points. Micah Parrish shot 2 for 7 (1 for 3 from 3-point range) and 6 of 7 from the free throw line to finish with 11 points.

Mitchell Saxen led the Gaels (2-2) in scoring, finishing with 16 points, eight rebounds and two blocks. Joshua Jefferson added 12 points and four assists. Aidan Mahaney also had eight points.



GAME 5

San Diego State 100 Washington 97 (OT)

Nov. 19. 2023 | Las Vegas. Nev. T-Mobile Arena | Att.: 2,064

LAS VEGAS - Jaedon LeDee scored a career-high 34 points - 10 after regulation - and grabbed 17 rebounds to help San Diego State beat Washington 100-97 in overtime Sunday night and win the Continental Tire Main Event championship.

Elijah Saunders made 3 of 3 from 3-point range and scored 16 points for San Diego State (4-1). Micah Parrish added 15 points and

Keion Brooks Jr. scored eight of his 22 points in overtime, Sahvir Wheeler finished with 19 points and six assists, and Moses Wood added 18 points for Washington (3-2). Paul Mulcahy had 11 points and tied his career-high with 13 of the Huskies' 27 assists - their most since recording 30 against California on February 10, 2011.

LeDee made two free throws with 1:17 to play and hit layup with 36 seconds left gave the Aztecs the lead for good at 98-97. Waters made two free throws to cap the scoring with 9 seconds left and Moses Wood missed a potential tying 3-point shot as time expired.

Wheeler made a layup with 50 seconds left in regulation, Mulcahy also made a layup and Wheeler followed with a third that trimmed Washington's deficit to 85-84 with 7 seconds left. After a tie-up on the inbounds, Washington gained possession, threw the ball in to Mulcahy, who drove into the lane and drew a foul on a fadeaway with 1.0 seconds left. The grad transfer from Rutgers missed the first of two free throws but made the second to force overtime.

San Diego State plays California at the SoCal Showcase on Saturday and Washington is off until the Huskies play host to UC San Diego on Nov. 28.



GAME 6 San Diego State 76 California 67 (OT)

Nov. 25. 2023 | San Juan Capistano, Calif. The Pavilion | Att.: 2.293

SAN JUAN CAPISTRANO, Calif. - Jaedon Ledee knocked down a pair of jumpers and Reese Waters was 4-for-4 from the line in overtime and San Diego State hit 9-of-10 free-throw attempts in overtime as the Aztecs beat California 76-67 in the SoCal Showcase Saturday in San Juan Capistrano.

San Diego State is now 8-6 all-time against the Golden Bears and 3-0 in games played on a neutral court this season. The Aztecs (5-1) entered the game after winning the 2023 Continental Main Event tournament while Cal (2-5) lost both of its games at the SoCal Classic tournament.

Ledee hit two free throws with 6:15 left to take a 63-54 lead but did not score again in regulation. Rodney Brown Jr. hit back-to-back 3-pointers and Fardaws Aimag hit 3 of 4 from the line to tie the game with 1:42 left and force overtime.

Waters hit 6 of 11 from the field, including 2 of 3 from long range, and was 10-for-10 from the line to lead the Aztecs with 24 points. Ledee added 19 points, going 7 of 10 from the line. The Aztecs collectively were 31 of 37 from the line (83.8%).

Jaylon Tyson hit 9 of 21 from the field, including 2 of 10 from distance, to lead the Golden Bears with 23 points before fouling out of the game. Aimag had a double-double, scoring 14 points and grabbing 18 rebounds.

San Diego State plays host to Point Loma Nazarene Monday. Cal will look to snap a four-game losing streak when it plays host to Santa Clara December 2.

Saint Marv	r's	FG	3FG	FT	R	F	TP	Α	TO	s	В	MP
Jefferson	*	5-11	0-4	2-2	5	3	12	4	3	1	1	23
Saxen	*	7-13	0-0	2-5	8	3	16	0	0	1	2	30
Marciulionis	*	0-5	0-3	0-0	2	1	0	0	1	0	0	17
Mahaney	*	3-12	2-5	0-1	- 1	3	8	1	0	0	0	37
Ducas	*	2-7	2-5	1-2	4	2	7	- 1	0	0	0	26
Wessels		0-1	0-0	0-0	0	2	0	0	1	0	0	8
Forbes		0-1	0-0	0-2	3	1	0	0	1	0	0	10
Barrett		2-4	1-2	0-0	4	1	5	0	0	0	0	21
Howell		0-4	0-3	1-2	0	1	1	2	1	0	0	14
Ross		1-1	0-0	0-0	2	0	2	1	1	1	0	9
Bennett		0-1	0-1	0-0	0	0	0	1	0	0	0	3
Hawke		1-1	1-1	0-0	0	0	3	0	0	0	0	1
TEAM					4				2			
Totals		21-61	6-24	6-14	33	17	54	10	10	3	3	200
San Diego	Sto	ıte FG	3FG	FT	R	F	TP	A	TO	s	В	MP
San Diego Parrish	Sto	ıte FG 2-7	3FG	FT 6-7	R	F	TP	A	TO	S	B	MP 31
Parrish	*	2-7	1-3	6-7	5	1	11	4	1	1	1	31
Parrish LeDee	*	2-7 10-17	1-3 1-2	6-7 4-5	5	1 2	11 25	4	1	1 2	1	31 36
Parrish LeDee Saunders	*	2-7 10-17 2-3	1-3 1-2 0-1	6-7 4-5 0-0	5 8 5	2	11 25 4	2 0	1 2	2	0 4	31 36 24
Parrish LeDee Saunders Butler	* * *	2-7 10-17 2-3 3-8	1-3 1-2 0-1 0-0	6-7 4-5 0-0 2-5	5 8 5 3	1 2 3 2 1	11 25 4 8	4 2 0 3	1 1 2	1 2 0 0	1 0 4 0	31 36 24 23
Parrish LeDee Saunders Butler Waters	* * *	2-7 10-17 2-3 3-8 7-9	1-3 1-2 0-1 0-0 3-4	6-7 4-5 0-0 2-5 2-2	5 8 5 3 4	1 2 3 2	11 25 4 8	4 2 0 3 4	1 1 2 1 0	1 2 0 0	1 0 4 0	31 36 24 23 32
Parrish LeDee Saunders Butler Waters Trammell	* * *	2-7 10-17 2-3 3-8 7-9 1-4	1-3 1-2 0-1 0-0 3-4 1-2	6-7 4-5 0-0 2-5 2-2 1-3	5 8 5 3 4 2	1 2 3 2 1	11 25 4 8 4 4	4 2 0 3 4 4	1 1 2 1 0	1 2 0 0 0	1 0 4 0 0	31 36 24 23 32 19
Parrish LeDee Saunders Butler Waters Trammell Heide	* * *	2-7 10-17 2-3 3-8 7-9 1-4 2-2	1-3 1-2 0-1 0-0 3-4 1-2 0-0	6-7 4-5 0-0 2-5 2-2 1-3 0-1	5 8 5 3 4 2 4	1 2 3 2 1 1 2	11 25 4 8 4 4 4	4 2 0 3 4 4	1 1 2 1 0 0	1 2 0 0 0 0	1 0 4 0 0	31 36 24 23 32 19
Parrish LeDee Saunders Butler Waters Trammell Heide Pal	* * *	2-7 10-17 2-3 3-8 7-9 1-4 2-2 1-3	1-3 1-2 0-1 0-0 3-4 1-2 0-0	6-7 4-5 0-0 2-5 2-2 1-3 0-1	5 8 5 3 4 2 4 2	1 2 3 2 1 1 2 0	11 25 4 8 4 4 4 2	4 2 0 3 4 4 0	1 1 2 1 0 0	1 2 0 0 0 0 0	0 4 0 0 0	31 36 24 23 32 19 16 4
Parrish LeDee Saunders Butler Waters Trammell Heide Pal Byrd	* * *	2-7 10-17 2-3 3-8 7-9 1-4 2-2 1-3 1-3	1-3 1-2 0-1 0-0 3-4 1-2 0-0 0-0	6-7 4-5 0-0 2-5 2-2 1-3 0-1 0-0	5 8 5 3 4 2 4 2 2	1 2 3 2 1 1 2 0 2	11 25 4 8 4 4 4 2	4 2 0 3 4 4 0 0	1 1 2 1 0 0 0	1 2 0 0 0 0 0	1 0 4 0 0 0 1	31 36 24 23 32 19 16 4 11
Parrish LeDee Saunders Butler Waters Trammell Heide Pal Byrd Alger	* * *	2-7 10-17 2-3 3-8 7-9 1-4 2-2 1-3 0-0	1-3 1-2 0-1 0-0 3-4 1-2 0-0 0-0 0-2	6-7 4-5 0-0 2-5 2-2 1-3 0-1 0-0 0-0	5 8 5 3 4 2 4 2 2 0 0	1 2 3 2 1 1 2 0 2	11 25 4 8 4 4 4 2 2	4 2 0 3 4 4 0 0 0	1 1 2 1 0 0 0 0 0	1 2 0 0 0 0 0 0	1 0 4 0 0 0 0	31 36 24 23 32 19 16 4
Parrish LeDee Saunders Butler Waters Trammell Heide Pal Byrd Alger Lawin	* * *	2-7 10-17 2-3 3-8 7-9 1-4 2-2 1-3 1-3 0-0	1-3 1-2 0-1 0-0 3-4 1-2 0-0 0-0 0-2 0-0	6-7 4-5 0-0 2-5 2-2 1-3 0-1 0-0 0-0 0-0	5 8 5 3 4 2 4 2 2 0	1 2 3 2 1 1 2 0 2 0	11 25 4 8 4 4 4 2 2 0	4 2 0 3 4 4 0 0 0 4	1 1 2 1 0 0 0 0	1 2 0 0 0 0 0 0	1 0 4 0 0 0 1 0	31 36 24 23 32 19 16 4 11

Halftime: San Diego State 34, Saint Mary's 33. FG%: San Diego State 51.8, Saint Mary's 34.4. 3FG%: San Diego State 42.9, Saint Mary's 25.0. FT%: San Diego State 65.2, Saint Mary's 42.9.
Officials: Tony Padilla, Ray Natili, Michael Irving. Technicals: Heide, San Diego State; Waters,

Washington	n	FG	3FG	FT	R	F	TP	A	TO	S	В	MP
Brooks Jr.	*	9-15	1-4	3-3	6	2	22	3	4	0	0	41
Wood	*	7-15	4-11	0-0	4	4	18	- 1	2	0	0	36
Kepnana	*	4-6	0-0	2-2	8	5	10	0	1	0	0	23
Wheeler	*	8-13	2-5	1-1	2	3	19	6	4	4	0	42
Mulcahy	*	3-9	0-0	5-8	4	3	- 11	13	- 1	3	1	39
Johnson		3-8	0-3	3-3	- 1	2	9	4	0	0	- 1	19
Meah		2-2	0-0	4-4	4	5	8	0	1	0	0	14
Holland		0-0	0-0	0-0	0	1	0	0	0	0	0	4
Breidenbach	1	0-0	0-0	0-0	2	2	0	0	0	0	0	7
TEAM					4				0			
Totals		36-68	7-23	18-21	35	27	97	27	13	7	2	225
C D:	۲.	FC	250		ь		TD		TO		ь	MD
San Diego	Sto		3FG	FT	R	F	TP	A	TO	S	B	<u>MP</u>
Parrish	*	4-7	2-4	5-5	1	3	15	3	2	2	0	37
Parrish LeDee	*	4-7 10-20	2-4 0-1	5-5 14-18	1 17	3	15 34	3	2	2	0	37 41
Parrish LeDee Saunders	*	4-7 10-20 4-8	2-4 0-1 3-3	5-5 14-18 5-6	1 17 8	3 3 2	15 34 16	3 3 1	2	1	0	37 41 35
Parrish LeDee Saunders Butler	* * *	4-7 10-20 4-8 3-7	2-4 0-1 3-3 1-3	5-5 14-18 5-6 0-3	1 17 8 3	3 3 2 3	15 34 16 7	3 3 1 4	2 2 1	2 1 1 5	0 1 1	37 41 35 32
Parrish LeDee Saunders Butler Waters	*	4-7 10-20 4-8 3-7 3-11	2-4 0-1 3-3 1-3 1-5	5-5 14-18 5-6 0-3 6-6	1 17 8 3 0	3 3 2 3 3	15 34 16 7 13	3 3 1 4 2	2 2 1 1 0	2 1 1 5 0	0 1 1 1	37 41 35 32 37
Parrish LeDee Saunders Butler Waters Pal	* * *	4-7 10-20 4-8 3-7 3-11 2-5	2-4 0-1 3-3 1-3 1-5 0-0	5-5 14-18 5-6 0-3 6-6 1-2	1 17 8 3 0	3 3 2 3 3	15 34 16 7 13 5	3 3 1 4 2 1	2 2 1 1 0	2 1 1 5 0	0 1 1 1 1 0	37 41 35 32 37 8
Parrish LeDee Saunders Butler Waters	* * *	4-7 10-20 4-8 3-7 3-11	2-4 0-1 3-3 1-3 1-5	5-5 14-18 5-6 0-3 6-6	1 17 8 3 0	3 3 2 3 3	15 34 16 7 13	3 3 1 4 2	2 2 1 1 0	2 1 1 5 0	0 1 1 1	37 41 35 32 37
Parrish LeDee Saunders Butler Waters Pal	* * *	4-7 10-20 4-8 3-7 3-11 2-5	2-4 0-1 3-3 1-3 1-5 0-0	5-5 14-18 5-6 0-3 6-6 1-2	1 17 8 3 0	3 3 2 3 3	15 34 16 7 13 5	3 3 1 4 2 1	2 2 1 1 0	2 1 1 5 0	0 1 1 1 1 0	37 41 35 32 37 8
Parrish LeDee Saunders Butler Waters Pal Trammell	* * *	4-7 10-20 4-8 3-7 3-11 2-5 1-5	2-4 0-1 3-3 1-3 1-5 0-0 1-4	5-5 14-18 5-6 0-3 6-6 1-2 0-0	1 17 8 3 0 1 3	3 3 2 3 3 1	15 34 16 7 13 5	3 3 1 4 2 1 4	2 2 1 1 0 0	2 1 1 5 0 0	0 1 1 1 1 0	37 41 35 32 37 8 20
Parrish LeDee Saunders Butler Waters Pal Trammell Byrd	* * *	4-7 10-20 4-8 3-7 3-11 2-5 1-5 2-3	2-4 0-1 3-3 1-3 1-5 0-0 1-4 1-2	5-5 14-18 5-6 0-3 6-6 1-2 0-0 0-1	1 17 8 3 0 1 3 2	3 3 2 3 3 1 1 2	15 34 16 7 13 5 3	3 3 1 4 2 1 4	2 2 1 1 0 0 0	2 1 1 5 0 0 0	0 1 1 1 1 0 0	37 41 35 32 37 8 20 9

Halftime: San Diego State 43, Washington 40. FG%: Washington 52.9, San Diego State 43.5. 3FG%: San Diego State 40.9, Washington 30.4. FT%: Washington 85.7, San Diego State 75.6. Officials: Tony Padilla, Ray Natili, Michael Irving. Technicals: None.

California		FG	3FG	FT	R	F	TP	Α	TO	s	В	MP
Bowser	*	0-2	0-2	0-0	6	i	0	0	0	0	0	17
Newell	*	4-12	2-7	1-2	8	3	11	0	4	1	0	34
Aimag	*	4-11	1-1	5-9	18	3	14	1	1	0	1	39
Cone	*	2-14	1-9	3-3	6	2	8	5	2	1	0	42
Tyson	*	9-21	2-10	3-4	5	5	23	1	4	0	0	41
Brown Jr.		3-4	3-3	0-0	3	2	9	0	1	1	0	25
Larson		1-4	0-2	0-0	3	4	2	0	0	0	0	11
Pavlovic		0-0	0-0	0-0	0	1	0	0	0	0	0	1
Okafor		0-0	0-0	0-0	0	2	0	0	0	0	0	6
Robinson		0-4	0-4	0-0	2	2	0	0	0	0	0	9
TEAM					1				2			
Totals		23-72	9-38	12-18	52	26	67	7	14	3	1	225
San Diego	Sta	te FG	3FG	FT	R	F	TP	A	TO	s	В	MP
Parrish	*	3-9	1-1	1-3	3	3	8	- 1	0	2	0	34
LeDee	*	6-13	0-2	7-10	7	3	19	2	0	1	1	42
Saunders	*	2-6	1-3	2-2	5	4	7	2	0	0	0	30
n. d.		ο -	1	1.0		_			_		_	10

San Diego	Stat	te FG	3FG	H	ĸ	- 1	1P	Α	10	5	В	MP
Parrish	*	3-9	1-1	1-3	3	3	8	1	0	2	0	34
LeDee	*	6-13	0-2	7-10	7	3	19	2	0	1	- 1	42
Saunders	*	2-6	1-3	2-2	5	4	7	2	0	0	0	30
Butler	*	0-5	0-1	1-2	4	3	1	1	0	1	0	18
Waters	*	6-11	2-3	10-10	7	0	24	0	1	2	0	40
Trammell		2-7	1-5	4-4	3	0	9	1	1	2	0	31
Byrd		0-4	0-4	4-4	3	- 1	4	0	1	0	0	13
Pal		0-1	0-0	2-2	3	1	2	0	2	0	0	11
<u>Heide</u>		1-1	0-0	0-0	0	0	2	0	0	0	0	6
TEAM					3				0			
Totals		20-57	5-19	31-37	38	15	76	7	5	8	- 1	225

Halftime: San Diego State 39, California 34. FG%: San Diego State 35.1, California 31.9. 3FG%: San Diego State 26.3, California 23.7. FT%: San Diego State 83.8, California 66.7. Offi cials: Michael Littlewood, Deron White, Larry Spaulding. Technicals: California Coach 2nd 9:24.



San Diego State 71 Point Loma Nazarene 51

Nov. 27, 2023 | San Diego, Calif. Viejas Arena | Att.: 12,240

SAN DIEGO - Three Aztecs scored in double figures led by senior forward Jaedon LeDee's 15 points, 13 rebound double double, his fourth in seven games this season, as San Diego State beat Point Loma Nazarene 71-51 on Monday evening at Steve Fisher Court at Viejas Arena.

"That was a good game for us" Aztec head men's basketball coach Brian Dutcher said. "Point Loma is a ranked Division II program. They played us without their best player tonight. They stretch the floor, they shoot threes, and they provide a whole different challenge than we have faced this year. We've played teams where we're not even guarding certain players because they can't shoot, and we're trying to over-help, and this is a game where you really can't help off anybody because they shoot the ball so well. They do a good job spreading the floor, they run a good offense, and they have a good team. We played a pretty good first half, even though we got down, we had 15 baskets, and 13 of them assisted. We shot 51% from the field, made a lot of threes, and we played good offensive basketball."

Junior wing Reese Waters shot 4-of-9 from the floor, including 3-of-6 from 3-point range, and was 3-of-3 from the free throw line for 14 points and added four rebounds, two assists and a steal. Lamont Butler, a senior guard, had 10 points shooting 4-of-9 from the field with three rebounds, three assists and a steal. Senior guard Darrion Trammell finished with game-highs of five assists and three steals while totaling eight points.

Point Loma Nazarene hit two early 3-pointers to forge a 6-2 lead, but the Aztecs (6-1) responded with a 14-0 run over the next 3:38 of game time to turn that four-point deficit into a 16-6 advantage and never looked back. SDSU led by 15 at the half on its way to a 20-point victory.

San Diego State shot 45.6 percent for the game (26-of-57) while limiting the Sea Lions (4-3) to just 29.3 percent (17-of-58). It is SDSU's 15th straight win when holding its opponent to under 35 percent and the team improved to 50-2 in Brian Dutcher era when holding its opponent to less than 35 percent.

Luke Smith led the way for the Sea Lions with 19 points. Zack Paulsen added 13 points, six rebounds and two steals.

Paulsen	ac	ided 13	3 poir	ıts, six	rebo	ound	s and	two	steals	i.		
Pt Loma No	ıza	rene FG	3FG	FT	R	F	TP	Α	TO	S	В	MP
Smith	*	6-11	5-7	2-2	4	2	19	0	1	0	0	34
Brown	*	2-6	0-1	0-1	4	4	4	3	2	1	_1_	24
T. Paulsen	*	2-8	1-5	0-0	_1_	2	5	_1_	_1_	0	2	30
Barnes	*	0-12	0-8	2-2	1	1	2	4	3	0	0	29
Z. Paulsen	*	5-11	3-8	0-0	6	4	13	_1_	2	2	0	36
Davis		0-0	0-0	0-0	2	0	0	0	0	0	0	7
<u>Matingou</u>		0-7	0-3	2-2	2	3	2	2	3	_1_	0	19
Dhal		2-2	0-0	2-2	4	0	6	0	0	2	0	15
Carlson		0-1	0-1	0-0	0	0	0	0	0	0	0	3 3
<u>Watkins</u>		0-0	0-0	0-0	0	0	0	0	0	0	0	3
TEAM					7				0			
Totals		17-58	9-33	8-9	31	17	51	11	12	6	3	200
C D:	٠.		250	FT		F	TP		τ0		В	
San Diego Parrish	*	ate FG 2-6	3FG 1-3	0-0	R 5	<u>r_</u>	<u> 1P</u>	A 4	<u>TO</u>	S 0	B 0	MP 25
LeDee	*	<u>Z-6</u> 5-8	1-3	4-5	13	2	15	0	4	1	1	29
Saunders	*	2-6	0-2	0-0	4	0	4	2	0	0	0	22
Saunaers Butler	*	4-9	1-4	1-3	3	U_	10	3	2	1	0	28
Waters	*	4-9	3-6	3-3	<u>3</u> 4	2	14	2	3	-	0	23
Pal		3-4	0-0	0-0	3	1	6	1		0	0	14
Trammell		3-8	1-3	1-1	3	0	8	5	i	3	0	25
Byrd		1-3	1-3	0-0	1	1	3	0	0	0	0	7
Heide		2-2	0-0	0-0			4	0	1	0	2	9
Davis		0-2	0-2	2-2	0	2	2	0	i	2	0	
Johnson Jr.		0-2	0-0	0-2	ì	0	0	0	0	0	0	
Alger		0-0	0-0	0-0	Ö	0	0	0	0	0	0	2
Lawin		0-0	0-0	0-0	0	0	0	0	0	0	0	2
Lopez		0-0	0-0	0-0	0	0	0	0	0	0	0	2
TEAM		- 00	- 0 0	- 00	7				0			
Totals		26-57	8-25	11-16	45	15	71	17	14	8	3	200

Halftime: San Diego State 41, Point Loma Nazarene 26. FG%: San Diego State 45.6, Point Loma Nazarene 29.3. 3FG%: San Diego State 32.0, Point Lomo Nazarene 27.3. FT%: Point Loma Nazarene 88.9. San Diego State 68.8. Officials: Bill Vinovich, Tommy Nunez, Frank Harvey III. Technicals: Nane



GAME 8

San Diego State 63 UC San Diego 62

Dec. 1, 2023 | La Jolla, Calif. LionTree Arena | Att.: 4,000

LA JOLLA, Calif. - Four Aztecs reached double figures highlighted by double-doubles from Micah Parrish and Jaedon LeDee as San Diego State beat UC San Diego at the buzzer 63-62 on Friday night in LionTree Arena in La Jolla, California.

LeDee had a layup with 38 seconds left to play to pull the Aztecs (7-1) within 62-61. Bryce Pope missed a 3-pointer with 10 seconds to go and LeDee grabbed the rebound. Lamont Butler misfired from beyond the arc at the other end with two seconds remaining, but LeDee was there to grab the miss and score the winning basket.

Parrish topped San Diego State with 15 points and 10 rebounds. LeDee and Elijah Saunders scored 13 apiece with LeDee adding 10 boards. Butler scored 10 with five assists.

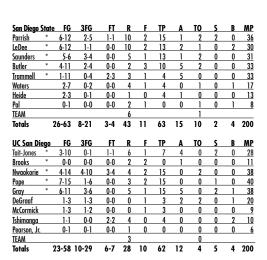
Francis Nwaokorie, Hayden Gray and Pope all finished with 15 points for the Tritons (4-4). Gray added five assists.

Prior to LeDee's game winner, San Diego State only led for 28 seconds at the beginning of the second half. With 7:36 remaining in the game, the Aztecs trailed 57-43 following a 10-0 Triton run. The Aztecs did not lose faith, going on a 13-0 run to bring the score to 57-56 with just over two minutes to go.

"We've got to weather the storm." Parrish said on the team's attitude when they trailed by 14. "We knew they were going to come in here and play hard. They had a great environment tonight. They have a great team. We knew we had to come in and step it up. We knew that we had to get stops and rely on defense getting stops and getting stops. We got three stops in a row at the end of the game. We knew we were going to go down and score. We just needed to get stops."

The Scarlet and Black outshot UC San Diego 41.3 percent (26-of-63) to 39.7 percent (23-of-58) from the field and 38.1 percent (8-of-21) to 34.5 percent (10-of-29) from beyond the arc. The biggest Aztec advantage came in rebounds, where SDSU led by a 43-28 margin overall and 14-5 on the offensive glass.

San Diego State faces a tough road test in its next matchup, when it travels to Phoenix to face the Grand Canyon Antelopes at 7 p.m. MT on Tuesday night. The game will be broadcast by ESPNU on television and San Diego Sports 760 on radio.



Halftime: UC San Diego 31, San Diego State 30. FG%: San Diego State 41.3, UC San Diego 39.7.
3FG%: San Diego State 38.1, UC San Diego 34.5. FT%: UC San Diego 85.7, San Diego State
75.0. Officials: Randy McCall. Mike Reed. Michael Kashirsky. Technicals: None.



GAME 9

Grand Canyon 79 No. 25 San Diego State 73

Dec. 5, 2023 | Phoenix, Ariz. GCU Arena | Att.: 7,282

PHOENIX - Jadeon LeDee recorded his sixth double double in nine games, 24 points and 10 rebounds and Micah Parrish passed the 1,000-point milestone for his career, but No. 25 San Diego State fell to Grand Canyon at GCU Arena 79-73 on Tuesday night.

"We didn't make enough plays to win a game like this," Aztecs coach Brian Dutcher said. "We played well in the second half. We shot 48% and scored one more basket than them. They beat us at the foul line. We both made eight threes. Rebounding was a little difference, but we had 13 offensive and they had 10. The difference was that they scored on theirs and we didn't score on ours."

Joining LeDee in double figure scoring were Reese Waters and Darrion Trammell, each with 11 points, and the aforementioned Parrish who finished the game the 10 points.

The game started as a defensive struggle and turned into an offensive outburst to start the second half.

The Antelopes (7-1) got hot and didn't stop until late, using a 17-4 run to take a 13-point lead with 4 1/2 minutes left. Grand Canyon kept the Aztecs at bay from there despite not hitting a field goal over the final 4:27 to win its first game in 10 tries against ranked opponents.

Tyon Grant-Foster added 18 points for the Antelopes, off to their best start since joining Division I in 2013-14.

The Aztecs made shots early in the second half but faded during a key stretch, going more than four minutes without a field goal while the Antelopes revved up the crowd even more.

San Diego State has been one of the nation's best defensive teams, a hard-nosed identity that took the Aztecs to last season's national championship.

Grand Canyon collapsed in the lane to force difficult shots and the Aztecs missed several open 3s. San Diego State missed 13 of its first 16 shots and went scoreless over the final 2:54 of the first half.

McGlothian scored the final four points of a closing 9-0 run that put Grand Canyon up 35-28.

The teams switched gears to start the second half, trading baskets and leads until GCU went on an 17-4 run to go up 69-56.

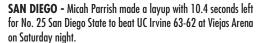
Juli Diego .	, iui	<u> </u>	<u> </u>		N							1111
Parrish	*	3-10	3-7	1-4	3	4	10	- 1	0	4	0	31
LeDee	*	9-16	2-3	4-6	10	2	24	0	2	- 1	0	35
Saunders	*	2-7	1-3	0-0	2	3	5	0	0	0	0	23
Butler	*	3-6	0-2	0-4	- 1	5	6	6	1	1	0	27
Waters	*	2-9	1-4	6-6	4	2	11	1	0	1	0	34
Johnson Jr.		0-1	0-0	0-0	2	0	0	0	0	0	0	3
Trammell		3-7	1-4	4-4	- 1	- 1	-11	- 1	2	- 1	0	20
Pal		1-1	0-0	0-0	2	3	2	- 1	0	0	- 1	- 11
Byrd		1-4	0-2	0-0	3	2	2	0	1	2	0	9
Heide		1-1	0-0	0-0	- 1	0	2	0	0	0	0	7
TEAM					3				0			
Totals		25-62	8-25	15-24	32	22	73	10	6	10	1	200
Grand Can	von	FG	3FG	FT	R	F	TP	A	TO	s	В	MP
Brennan	*	2-2	0-0	1-2	3	3	5	2	0	0	1	27
McGlothan	*	4-7	1-3	6-6	13	3	15	2	3	1	1	37
Harrison	*	6-11	2-6	9-10	8	3	23	1	3	1	0	34
Grant-Foster	. *	5-15	2-8	6-9	5	1	18	5	3	2	2	36
Moore	*	6-12	3-7	0-0	5	4	15	3	1	1	1	30
Curry		1-2	0-0	0-2	3	2	2	0	1	1	0	13
Baker		0-0	0-0	0-0	1	1	0	0	1	0	0	9
Shaw		0-1	0-1	1-2	- 1	3	- 1	0	0	0	0	12
Wur		0-0	0-0	0-0	0	1	0	0	0	0	0	3
TEAM					1				1			
Totals		24-50	8-25	23-31	40	21	79	13	13	6	5	200
		50	0 23	20 0.	70	41	• • •	13		·	•	200

Halftime: Grand Canyon 35, San Diego State 28. FG%: Grand Canyon 48.0, San Diego State 40.3. 3FG%: San Diego State 32.0, Grand Canyon 32.0. FT%: Grand Canyon 74.2, San Diego State 62.5. Officials: Michael Irving, Brooks Wells, Mike Littlewood. Technicals: None.



GAME 10 San Diego State 63 UC Irvine 62

Dec. 9, 2023 | San Diego, Calif. Viejas Arena | Att.: 12,414



Darrion Trammell missed a 3-pointer, Jay Pal rebounded and fed Parrish, who made the bucket and drew a foul. He missed the free throw, UC Irvine rebounded and Justin Hohn missed a 3-pointer with about four seconds left.

The Aztecs (8-2) were playing without leading scorer Jaedon LeDee. Reese Waters recorded his first career double-double with 11 points and 12 rebounds. Pal scored 15 points, his most while playing with San Diego State. Trammell chipped in 10 points of his own.

Hohn banked in a 3-pointer with 58.4 seconds left for a 62-57 lead but missed two free throws with 41.5 seconds to go. Pal made a free throw and Trammell hit a 3-pointer with 30.5 seconds to pull the Aztecs within one before Parrish's winning shot.

Hohn had 16 and Derin Saran 14 for UC Irvine (6-4), which lost its third straight game. Prior to that, the Anteaters had won six straight, including a 10-point upset win at then-No. 16 Southern California on Nov. 14.

SDSU beat the Anteaters on a Parrish shot for the second straight season.

The Aztecs led 42-26 with 16:40 left before the Anteaters came racing back behind Saran to tie it at 50-50. The Anteaters then took the lead on a 3-pointer by Hohn.

LeDee, the nation's sixth-leading scorer with an average of 22.8 points, sprained his right elbow in a 79-73 loss at Grand Canyon on Tuesday night.

SDSU hosts Saint Katherine on Dec. 19.



GAME 11

San Diego State 91 Saint Katherine 57

Dec. 19, 2023 | San Diego, Calif. Viejas Arena | Att.: 11,932

SAN DIEGO - Four Aztecs scored in double figures highlighted by Jaedon LeDee's 17 points as San Diego State cruised by Saint Katherine 91-57 on Tuesday evening at Viejas Arena.

Reese Waters dropped 15 points and Jay Pal and Darrion Trammell each scored 10 to join him in double figures.

Saint Katherine was led by Maur Tablada's 23 points and Xavier Cooper's 13 points.

True to their name, the Firebirds (9-3) started out hot, making their first four attempts, including a trio of 3-pointers, to take an 11-7 lead. Their shots went cold as they finished the first half 4-of-21. The Aztecs (9-2) led by 30 at halftime, the 13th time that they have accomplished the feat since 1996-97, and coasted the rest of the way.

Miles Heide and Demarshay Johnson Jr. each set a career-high with nine and eight rebounds, respectively.

San Diego State's younger players earned more experience with Cade Alger scoring his first points of the season and BJ Davis and Cam Lawin both making their first collegiate baskets.

The Aztecs outshot Saint Katherine from the field: 45.8 percent (33-72) to 32.8 percent (19-58). The Firebirds shot better from deep: 35.7 percent (10-28) to 30.4 percent (7-23) and from the line: 100 percent (9-9) to 90 percent (18-20). SDSU led in most other fascets of the game: 42-4 in bench points, 46-12 in the paint, 33-2 off turnovers and 19-2 on second chance points. San Diego State had twice as many rebounds as Saint Katherine 50 (19 offensive. 31 defensive) to 25 (five offensive. 20 defensive).

San Diego State does not have a lot of time to prepare for its next game with a home matchup against the Stanford Cardinal set for 6 p.m. on Thursday night at Viejas Arena. The game will be broadcast on CBS Sports Network and San Diego Sports 760.



GAME 12 San Diego State 74 Stanford 60

Dec. 21, 2023 | San Diego, Calif. Viejas Arena | Att.: 12,414

SAN DIEGO - San Diego State opened the second half on a 15-3 scoring run to pull away from Stanford, defeating the Cardinal 74-60 on Thursday night.

The Aztecs (10-2) started the game on just 2-of-9 shooting but rallied to end the half with four makes on their final five attempts. Darrion Trammell sent SDSU into the break with a two-point lead, hitting a floater at the buzzer to make it 34-32 at half.

SDSU carried that momentum into the second half, increasing their lead to double digits within the first three and a half minutes. From that point on, Stanford (5-5) never brought it back to a single-digit game the rest of the night.

Lamont Butler led all scorers with 18 points on 7-of-13 shooting. He also led the game with four assists on the night. Jaedon LeDee put up 16 points despite playing just 1:34 in the first half after being called for two quick fouls out of the gate. Micah Parrish also finished in double-figures with 10 points to go along with five rebounds and three assists.

The Aztecs outshot Stanford 45% to 41% on the back of a 53.8% shooting effort in the second half. They were 8-of-27 (30%) from beyond the arc compared to the Cardinal's 3-of-20 (15%). The Scarlet and Black also held the advantage in bench points (20-10), points off forced turnovers (15-6), and second chance points (10-4).

San Diego State will end the calendar year and their non-conference slate on the road at No. 15 Gonzaga on Friday, December 29.

UC Irvine		FG	3FG	FT	R	F	TP	A	TO	s	В	MP
H. Welling	*	0-2	0-0	1-2	<u>K_</u>		<u> </u>	O	0	0	0	14
C. Welling	*	1-4	0-0	1-1	1	2	3	0	1	0	1	18
Hohn	*	6-13	4-10	0-2	- 2	4	16	2		0	0	20
Crockrell II	*	5-11	0-0	0-0	2	2	10	3	3	0	0	27
Henry	*	2-6	2-3	0-1	7	ī	6	2	0	0	0	32
Redfield		0-3	0-3	0-0	1	1	0	0	1	1	0	14
Saran		6-10	1-3	1-1	6	1	14	0	2	4	0	22
Ujadughele		1-3	0-0	2-2	5	2	4	1	0	1	0	24
Keeler		1-3	0-0	0-2	4	4	2	1	1	0	0	22
Thoerner		1-2	0-1	4-4	1	2	6	0	1	0	0	7
TEAM					0				1			
Totals		23-57	7-21	9-15	34	19	62	9	12	6	1	200
ioiuis		23-37	7-21	7-13	34	17	02	7	12	0		200
								-		-	•	
San Diego	Stat	te FG	3FG	FT	R	F	TP	A	TO	s	В	MP
San Diego Parrish	Stat	te FG 4-9	3FG 2-5	FT 4-5	R	F	TP	A	TO	S	B	MP 34
San Diego Parrish Saunders	Stat	te FG 4-9 3-6	3FG 2-5 1-3	FT 4-5 0-0	R 5	F 3	TP 14	A 3 2	10 1 2	S 1 0	B 0	MP 34 20
San Diego Parrish Saunders Heide	Stat	te FG 4-9 3-6 0-1	3FG 2-5 1-3 0-0	FT 4-5 0-0 0-0	R 5 4 3	F 3 3 4	TP 14 7 0	A 3 2 0	1 2 2	\$ 1 0	0 0 3	MP 34 20 13
San Diego Parrish Saunders Heide Butler	* * * * * *	te FG 4-9 3-6	3FG 2-5 1-3 0-0 0-1	FT 4-5 0-0	R 5 4 3 1	F 3 3 4 3	TP 14 7 0	A 3 2	1 2 2 0	S 1 0 0	B 0 0 3	MP 34 20 13 25
San Diego Parrish Saunders Heide	Stat	te FG 4-9 3-6 0-1	3FG 2-5 1-3 0-0	FT 4-5 0-0 0-0	R 5 4 3	F 3 3 4	TP 14 7 0	A 3 2 0	1 2 2	\$ 1 0	0 0 3	MP 34 20 13
San Diego Parrish Saunders Heide Butler	* * * * * *	4-9 3-6 0-1 1-7	3FG 2-5 1-3 0-0 0-1	4-5 0-0 0-0 0-0	R 5 4 3 1	F 3 3 4 3	TP 14 7 0	A 3 2 0	1 2 2 0	S 1 0 0	B 0 0 3	MP 34 20 13 25
San Diego Parrish Saunders Heide Butler Waters	* * * * * *	4-9 3-6 0-1 1-7 3-7	3FG 2-5 1-3 0-0 0-1 1-1	FT 4-5 0-0 0-0 0-0 4-4	R 5 4 3 1 12	F 3 3 4 3 0	TP 14 7 0 2	A 3 2 0 1 1	1 2 2 0	\$ 1 0 0 1 1 1	B 0 0 3 0	MP 34 20 13 25 35
San Diego Parrish Saunders Heide Butler Waters Pal	* * * * * *	4-9 3-6 0-1 1-7 3-7 4-6	3FG 2-5 1-3 0-0 0-1 1-1 2-3	FT 4-5 0-0 0-0 0-0 4-4 5-7	R 5 4 3 1 12 4	F 3 3 4 3 0 1	TP 14 7 0 2 11 15	A 3 2 0 1 1 2	1 2 2 0 1	\$ 1 0 0 1 1 1 0 0	B 0 0 3 0 0	MP 34 20 13 25 35 24
San Diego Parrish Saunders Heide Butler Waters Pal Trammell Johnson Jr.	* * * * * *	4-9 3-6 0-1 1-7 3-7 4-6 2-8	3FG 2-5 1-3 0-0 0-1 1-1 2-3 2-6	FT 4-5 0-0 0-0 0-0 4-4 5-7 4-4	R 5 4 3 1 12 4 2	F 3 3 4 3 0	TP 14 7 0 2 11 15	A 3 2 0 1 1 2	1 2 2 0 1 1 3	\$ 1 0 0 1 1 0 0 1 1	B 0 0 3 0 0 0	MP 34 20 13 25 35 24 23
San Diego Parrish Saunders Heide Butler Waters Pal Trammell	* * * * * *	te FG 4-9 3-6 0-1 1-7 3-7 4-6 2-8 1-2	3FG 2-5 1-3 0-0 0-1 1-1 2-3 2-6 0-0	FT 4-5 0-0 0-0 0-0 4-4 5-7 4-4 0-0	R 5 4 3 1 12 4 2	F 3 3 4 3 0 1 0	TP 14 7 0 2 11 15 10 2	A 3 2 0 1 1 2 1 1	1 2 2 0 1 1 3	\$ 1 0 0 1 1 1 0 0	B 0 0 3 0 0 0	MP 34 20 13 25 35 24 23 17

Halftime: San Diego State 33, UC Irvine 24. FG%: UC Irvine 40.4, San Diego State 38.3. 3FG%: San Diego State 40.0, UC Irvine 33.3. FF%: San Diego State 86.4, UC Irvine 60.0. Officials: Bill Vinovich, Justin Shamion, Mike O'Neill. Technicals: Hohn, UC Irvine (2nd, 17:09); Parrish, San Diego State (2nd, 17:09); Johnson Jr., San Diego State (2nd, 13:41).

Saint Kathe	erine	FG	3FG	FT	R	F	TP	A	TO	S	В	MP
Scott IV	*	2-4	2-3	0-0	4	- 1	6	3	1	1	0	23
Tablada	*	8-17	5-10	2-2	3	1	23	_1_	4	1	0	29
Gallegos	*	2-5	0-0	4-4	2	3	8	3	2	_1_	0	26
Harris	*	1-7	1-2	0-0	3	1	3	1	0	0	1	29
Cooper	*	5-13	2-9	1-1	3	3	13	2	3	0	0	26
Turner		0-2	0-0	0-0	_1_	0	0	0	1_	0	0	8
<u>Odinigwe</u>		0-2	0-0	0-0	_1_	0	0	0	0	0	_1_	12
Phillips		0-1	0-1	2-2	_1_	2	2	0	0	_1_	0	18
Harper		0-2	0-2	0-0	1	2	0	0	6	0	0	
<u>Parker</u>		1-2	0-1	0-0	2	2	2	0	0	0	0	11
<u>Amador</u>		0-1	0-0	0-0	0	0	0	0	0	0	0	6
McManus		0-0	0-0	0-0	0	0	0	0	0	0	0	2
Amiot		0-0	0-0	0-0	0	0	0	0	0	0	0	_1
Swanson		0-0	0-0	0-0	0	1	0	0	0	0	0	1
TEAM					3				1			
Totals	1	9-58	10-28	9-9	25	16	57	10	18	4	2	200
San Diego S	State	FG	3FG	FT	R	F	TP	Α	TO	S	В	MP
San Diego S Parrish	State *	FG 3-9	3FG 0-4	FT	R 2	F 2	TP 7	A	TO 2	S	B	<u>MP</u> 18
						_						
Parrish	*	3-9	0-4	1-1	2	2	7	1	2	1	0	18
Parrish LeDee	*	3-9 7-11	0-4 1-1	1-1 2-2	2 6	2	7 17	1 0	2 1	1	0	18 15
Parrish LeDee Saunders	*	3-9 7-11 1-3	0-4 1-1 0-1	1-1 2-2 2-2	6	2 0 0	7 17 4	1 0 3	2 1 0	1 1 1	0 0	18 15 13
Parrish LeDee Saunders Butler	* * * *	3-9 7-11 1-3 3-6	0-4 1-1 0-1 0-2	1-1 2-2 2-2 0-0	2 6 3	2 0 0	7 17 4 6	1 0 3 3	2 1 0 1	1 1 1	0 0 0 0	18 15 13 15
Parrish LeDee Saunders Butler Waters	* * * *	3-9 7-11 1-3 3-6 6-10	0-4 1-1 0-1 0-2 3-3	1-1 2-2 2-2 0-0 0-0	2 6 3 1	2 0 0 1	7 17 4 6	1 0 3 3 2	2 1 0 1	1 1 1 1	0 0 0 0	18 15 13 15 15
Parrish LeDee Saunders Butler Waters Pal	* * * *	3-9 7-11 1-3 3-6 6-10 3-5	0-4 1-1 0-1 0-2 3-3 0-0	1-1 2-2 2-2 2-2 0-0 0-0 4-4	2 6 3 1 1 3	2 0 0 1 0 3	7 17 4 6 14 10	1 0 3 3 2 0	2 1 0 1 0	1 1 1 1 1 0	0 0 0 0 0	18 15 13 15 15 15
Parrish LeDee Saunders Butler Waters Pal Trammell	* * * *	3-9 7-11 1-3 3-6 6-10 3-5 3-4	0-4 1-1 0-1 0-2 3-3 0-0 1-2	1-1 2-2 2-2 0-0 0-0 4-4 3-4	2 6 3 1 1 3 0	2 0 0 1 0 3 2	7 17 4 6 14 10	1 0 3 3 2 0	2 1 0 1 0	1 1 1 1 0	0 0 0 0 0 0	18 15 13 15 15 15 18 17
Parrish LeDee Saunders Butler Waters Pal Trammell Byrd	* * * *	3-9 7-11 1-3 3-6 6-10 3-5 3-4 1-3	0-4 1-1 0-1 0-2 3-3 0-0 1-2 0-1	1-1 2-2 2-2 0-0 0-0 4-4 3-4 1-1	2 6 3 1 1 3 0 6	2 0 0 1 0 3 2	7 17 4 6 14 10 10	1 0 3 3 2 0 0	2 1 0 1 0 1	1 1 1 1 0 1 0	0 0 0 0 0 0 2	18 15 13 15 15 18 17 21
Parrish LeDee Saunders Butler Waters Pal Trammell Byrd Heide	* * * *	3-9 7-11 1-3 3-6 6-10 3-5 3-4 1-3 2-4	0-4 1-1 0-1 0-2 3-3 0-0 1-2 0-1	1-1 2-2 2-2 0-0 0-0 4-4 3-4 1-1 0-0	2 6 3 1 1 3 0 6	2 0 0 1 0 3 2 1	7 17 4 6 14 10 10 3	1 0 3 3 2 0 0	2 1 0 1 0 1 1 1	1 1 1 1 0 1 0 0	0 0 0 0 0 0 2 0	18 15 13 15 15 18 17 21
Parrish LeDee Saunders Butler Waters Pal Trammell Byrd Heide Davis	* * * *	3-9 7-11 1-3 3-6 6-10 3-5 3-4 1-3 2-4 1-3	0-4 1-1 0-1 0-2 3-3 0-0 1-2 0-1 0-0	1-1 2-2 2-2 0-0 0-0 4-4 3-4 1-1 0-0 2-2	2 6 3 1 1 3 0 6 9	2 0 0 1 0 3 2 1 0	7 17 4 6 14 10 10 3 4	1 0 3 3 2 0 0 1	2 1 0 1 0 1 1 1 0	1 1 1 1 0 1 0 0	0 0 0 0 0 2 0 0 0	18 15 13 15 15 15 18 17 21 12
Parrish LeDee Saunders Butler Waters Pal Trammell Byrd Heide Davis Johnson Jr.	* * * *	3-9 7-11 1-3 3-6 6-10 3-5 3-4 1-3 2-4 1-3 1-1	0-4 1-1 0-1 0-2 3-3 0-0 1-2 0-1 0-0 1-3 0-0	1-1 2-2 2-2 0-0 0-0 4-4 3-4 1-1 0-0 2-2	2 6 3 1 1 3 0 6 9	2 0 0 1 0 3 2 1 0 2 3	7 17 4 6 14 10 10 3 4 5	1 0 3 3 2 0 0 1 0	2 1 0 1 1 1 1 0 0	1 1 1 1 0 1 0 0 0	0 0 0 0 0 0 2 0 0 0	18 15 13 15 15 18 17 21 12 13
Parrish LeDee Saunders Butler Waters Pal Trammell Byrd Heide Davis Johnson Jr. Schwarz	* * * *	3-9 7-11 1-3 3-6 6-10 3-5 3-4 1-3 2-4 1-3 1-1 0-3	0-4 1-1 0-1 0-2 3-3 0-0 1-2 0-1 0-0 1-3 0-0	1-1 2-2 2-2 0-0 0-0 4-4 3-4 1-1 0-0 2-2 0-0	2 6 3 1 1 3 0 6 9 2 8	2 0 0 1 0 3 2 1 0 2 3 0	7 17 4 6 14 10 10 3 4 5 2	1 0 3 3 2 0 0 1 0 1	2 1 0 1 0 1 1 1 0 0 0 1 1 3	1 1 1 1 0 1 0 0 0 0	0 0 0 0 0 2 0 0 0 0	18 15 13 15 15 18 17 21 12 13 15
Parrish LeDee Saunders Butler Waters Pal Trammell Byrd Heide Davis Johnson Jr. Schwarz Alger	* * * *	3-9 7-11 1-3 3-6 6-10 3-5 3-4 1-3 2-4 1-3 1-1 0-3 0-5	0-4 1-1 0-1 0-2 3-3 0-0 1-2 0-1 0-0 1-3 0-0 0-2	1-1 2-2 2-2 0-0 0-0 4-4 3-4 1-1 0-0 2-2 0-0 0-0 2-2	2 6 3 1 1 3 0 6 9 2 8 1 2	2 0 0 1 0 3 2 1 0 2 3 0	7 17 4 6 14 10 10 3 4 5 2 0	1 0 3 3 2 0 0 1 0 1 0	2 1 0 1 0 1 1 1 1 0 0 0 1 1 1 3	1 1 1 1 0 1 0 0 0 0 2	0 0 0 0 0 2 0 0 0 0 0	18 15 13 15 15 18 17 21 12 13 15 9
Parrish LeDee Saunders Butler Waters Pal Irammell Byrd Heide Davis Johnson Jr. Schwarz Alger Lawin	* * * *	3-9 7-11 1-3 3-6 6-10 3-5 3-4 1-3 2-4 1-3 1-1 0-3 0-5 2-4	0-4 1-1 0-1 0-2 3-3 0-0 1-2 0-1 0-0 1-3 0-0 0-2 1-2	1-1 2-2 2-2 0-0 0-0 4-4 3-4 1-1 0-0 2-2 0-0 0-0 2-2	2 6 3 1 1 3 0 6 9 2 8 1 2	2 0 0 1 0 3 2 1 0 2 3 0 0	7 17 4 6 14 10 10 3 4 5 2 0	1 0 3 3 2 0 0 1 0 1 0 0	2 1 0 1 1 1 1 0 0 1 1 3 0	1 1 1 1 0 1 0 0 0 0 2 0	0 0 0 0 0 2 0 0 0 0 0 2 0 0	18 15 13 15 15 18 17 21 12 13 15 9

Halftime: San Diego State 52, Saint Katherine 22. FG%: San Diego State 45.8, Saint Katherine 32.8. 3FG%: Saint Katherine 35.7, San Diego State 30.4. FT%: Saint Katherine 100.0, San Diego State 90.0. Officials: Verne Harris, Michaael Mojica, Randy Richardson. Technicals: Saint Katherine team (2nd. 1:29).

Stanford		FG	3FG	FT	R	F	TP	Α	TO	S	В	MP
Angel	*	3-5	1-2	3-3	6	3	10	2	1	0	0	33
Raynaud	*	6-9	0-1	3-3	7	3	15	_1_	2	1	0	32
Bynum	*	1-6	1-3	2-2	2	3	5	3	3	0	0	26
Stojakovic	*	2-9	0-3	2-2	3	0	6	1	3	0	0	21
M. Jones	*	4-6	0-2	6-7	2	0	14	3	_1_	1	0	34
Carlyle		1-7	0-5	0-0	3	1	2	0	2	0	1	17
<u>Gealer</u>		3-7	1-4	0-0	4	4	7	_1_	_1_	1	0	22
Murrell		0-0	0-0	0-0	2	2	0	0	0	0	1	
Keefe		0-0	0-0	1-2	1	0	1	0	0	0	0	4
Thompson		0-0	0-0	0-0	0	_1_	0	0	0	0	0	1
TEAM					2				3			
Totals		20-49	3-20	17-19	32	17	60	11	16	3	2	200
San Diego	Sta	te FG	3FG	FT	R	F	TP	A	TO	s	В	MP
Parrish	*	4-9	1-4	1-3	5	4	10	3	0	2	0	30
LeDee	*	5-8	0-1	6-8	4	3	16	2	0	1	1	22
Saunders	*	1-4	0-3	0-0	5	2	2	0	0	0	0	20
Butler	*	7-13	3-6	1-4	0	1	18	4	1	4	1	32
Waters	*	4-12	0-4	0-0	3	_1_	8	3	1	0	0	33
<u>Heide</u>		0-2	0-0	0-0	7_	_1_	0	0	0	0	_1_	17
Pal									•	•	0	12
		2-2	2-2	0-0	2	3	6	0	3	0		14
<u>Trammell</u>		2-2 1-4	2-2 0-3	0-0 4-4		2	6	2	0	0	0	25
<u>Trammell</u> Byrd												
		1-4	0-3	4-4	1	2	6	2		0	0	25
Byrd		1-4 3-6	0-3 2-4	4-4 0-0	1 2	2	6	2	0	0	0	25 9

Halftime: San Diego State 34, Stanford 32. FG%: San Diego State 45.0, Stanford 40.8. 3FG%: San Diego State 29.6, Stanford 15.0. FT%: Stanford 89.5, San Diego State 63.2. Officials: Paul Szelc, Deron White, Glen Mayberry. Technicals: None.



San Diego State 84 No. 13 Gonzaga 74

Dec. 29, 2023 | Spokane, Wash. McCarthey Athletic Center | Att.: 6,000

SPOKANE, Wash. - Reese Waters scored 15 of his 22 points in the second half, Jaedon LeDee added 20 points, and San Diego State used a big second half to beat No. 13 Gonzaga 84-74 on Friday night.

The Aztecs (11-2) won their fourth straight and dominated long stretches late in the first half and early in the second half to take the nonconference matchup between two of the better programs on the West Coast.

"We're definitely happy. We came into a hostile environment, a team that's really good, ranked high and we came out and did what we were supposed to do," Waters said. "I think we're a really good team. We had two losses unfortunately but I don't think that defines who we are as a team."

San Diego State handed Gonzaga (9-4) its first nonconference loss on its home floor since falling to UCLA on Dec. 12, 2015. It was just the third home loss overall for the Zags since the start of the 2017 season and their first double-digit home loss since falling to Illinois 85-74 in December 2012.

"I thought we fought and hung in there and battled and played with great spirit, but we didn't play smart enough during this whole game," Gonzaga coach Mark Few said. "They deserve a lot of credit to come on the road and they played great."

After reaching the national title game last season, the Aztecs played a difficult nonconference schedule and lost road games at No. 14 BYU and at Grand Canyon. Winning at Gonzaga will likely be significant for San Diego State's NCAA tournament resume come March.

"We challenged ourselves. Most teams play a lot of these games at neutral sites and we decided we were going to go to Grand Canvon, we were going to go to BYU, we were going to go to Gonzaga and challenge ourselves," San Diego State head coach Brian Dutcher said.

Darrion Trammell added a season-high 17 points, including 15 in the first half and kept the Aztecs hanging around through some early struggles. But it was the end of the first half and start of the second half where the Aztecs took control and built a big enough lead to withstand Gonzaga's late rally.

San Diego S	State	e FG	3FG	FT	R	F	TP	A	TO	S	В	MP
Parrish	*	1-6	0-3	0-0	1	2	2	1	0	0	1	16
LeDee	*	5-12	1-1	9-12	7	3	20	3	3	0	0	33
Saunders	*	2-5	0-3	0-0	5	3	4	1	1	1	0	15
Butler	*	2-4	0-1	0-0	2	4	4	1	3	1	0	- 11
Waters	*	8-11	3-5	3-4	5	0	22	2	0	2	0	35
Pal		2-4	0-1	0-0	4	2	4	0	0	0	1	26
Trammell		7-13	3-7	0-0	1	1	17	1	1	0	1	33
Byrd		4-8	1-4	0-0	4	1	9	0	1	1	0	23
Heide		1-1	0-0	0-0	2	1	2	0	1	0	0	7
TEAM					2				- 1			
Totals		32-64	8-25	12-16	33	17	84	9	11	5	3	200
								-		-		
Gonzaga		FG	3FG	FT	R	F	TP	A	TO	s	В	MP
Gonzaga Ike	*	FG 8-13	3FG 0-0	FT 4-6	R	F 2	TP 20	0		2	B	
	*								TO			MP
Ike		8-13	0-0	4-6	10	2	20	0	TO 3	2	0	MP 31
<u>Ike</u> Watson	*	8-13 6-10	0-0 1-1	4-6 3-5	10	2	20 16	0 3	TO 3	2	0	MP 31 40
lke Watson Nembhard	*	8-13 6-10 5-14	0-0 1-1 0-5	4-6 3-5 5-7	10 4	2 4 2	20 16 15	0 3 9	TO 3 1 5	3	0	MP 31 40 40
Ike Watson Nembhard Stromer	*	8-13 6-10 5-14 1-3	0-0 1-1 0-5 1-2	4-6 3-5 5-7 2-2	10 4 5 4	2 4 2	20 16 15 5	0 3 9	3 1 5	2 3 1 0	0 0 0	MP 31 40 40 21
Ike Watson Nembhard Stromer Hickman	*	8-13 6-10 5-14 1-3 2-9	0-0 1-1 0-5 1-2 2-4	4-6 3-5 5-7 2-2 1-1	10 4 5 4	2 4 2 1	20 16 15 5 7	0 3 9 1	3 1 5 1 2	2 3 1 0	0 0 0 0	MP 31 40 40 21 39
Ike Watson Nembhard Stromer Hickman Gregg	*	8-13 6-10 5-14 1-3 2-9 2-6	0-0 1-1 0-5 1-2 2-4 1-5	4-6 3-5 5-7 2-2 1-1 4-4	10 4 5 4 4 2	2 4 2 1 1 3	20 16 15 5 7 9	0 3 9 1 1 0	10 3 1 5 1 2	2 3 1 0 1	0 0 0 0 0	MP 31 40 40 21 39 20
Ike Watson Nembhard Stromer Hickman Gregg Huff	*	8-13 6-10 5-14 1-3 2-9 2-6 1-4	0-0 1-1 0-5 1-2 2-4 1-5 0-2	4-6 3-5 5-7 2-2 1-1 4-4 0-0	10 4 5 4 4 2	2 4 2 1 1 3 0	20 16 15 5 7 9	0 3 9 1 1 0	3 1 5 1 2 1	2 3 1 0 1 0	0 0 0 0 0	MP 31 40 40 21 39 20

Halftime: San Diego State 38, Gonzaga 37. FG%: San Diego State 50.0, Gonzaga 42.4. 3FG%: San Diego State 32.0, Gonzagá 26.3. FT%: Gonzaga 76.0, San Diego State 75.0. Officials: Mike Reed, Michael Irving, Doug Shows. Technicals: Stromer, Gonzaga (2nd, 15:09), Pal, San Diego



GAME 14

San Diego State 74 Fresno State 47

Jan. 3. 2024 | San Diego, Calif. Viejas Arena | Att.: 12,414

SAN DIEGO - San Diego State opened Mountain West play with a commanding 74-47 win over Fresno State on Wednesday night. The 27-point victory is the second-largest margin of victory for the Aztecs in series history.

The Aztecs (12-2, 1-0 Mountain West) had three scorers in double-figures led by Jaedon LeDee's 21, his eighth 20-point game this season. Micah Parrish and Lamont Butler each added 11 points in the victory. Parrish also pulled down a game high seven rebounds while Butler dished out a game high four assists.

As a team, SDSU shot 53% from the field while holding Fresno State to 35% shooting. The Aztecs also dominated the glass, 39-28 with 31 coming on the defensive end.

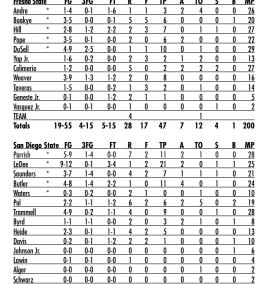
Fresno State (7-7, 0-1 MW) put points on the board first, but the Scarlet and Black responded with a 9-0 run to put them in front by eight. From there, SDSU never looked back taking a 13-point lead into halftime.

Similar to how the night started, the Bulldogs scored first coming out of the break, but the Aztecs responded with another huge scoring run to give themselves a 20-point advantage by the first media timeout of the second half.

The lead never dropped below 20 the rest of the night as the Aztecs cruised to a 74-47 win for their ninth consecutive victory over Fresno State.

It also marks the largest margin of victory over the Bulldogs since Jan 6, 1940, the second-ever meeting between the two proarams.

Up next for San Diego State is UNLV on Saturday. Tip-off from Steve Fisher Court at Vieigs Arena will be at 1 p.m. on CBS.



Halftime: San Diego State 39, Fresno State 26. FG%: San Diego State 52.6, Fresno State 34.5 3FG%: Fresno State 26.7, San Diego State 22.7. FT%: San Diego State 75.0, Fresno State 33.3 Officials: Gregory Nixon, DG Nelson, Mike Littlewood. Technicals: None.

74 13 12

Schwarz

TEAM

Totals

0-0 0-0

30-57 5-22 9-12 39 13



GAME 15 San Diego State 72

Jan. 6. 2024 | San Diego, Calif. Viejas Arena | Att.: 12,414

UNLV 61

SAN DIEGO — San Diego State took control from the opening tip and never looked back in a 72-61 victory over UNLV on Saturday afternoon.

Jaedon LeDee led the game with 20 points and 11 rebounds for his seventh double-double of the season. The senior forward nearly had the double-double in the first half alone with 11 points and eight boards at the half.

Micah Parrish and Darrion Trammell each reached double-figures as well with 14 and 10, respectively.

The Aztecs (13-2, 2-0 Mountain West) jumped out to a commanding 15-point lead through the first seven minutes of the contest. In that stretch, they shot 6-of-9 (66.7%) from the field while the defense held the Rebels (7-6, 0-1 MW) to a measly 1-of-11 (9.1%). At the break, the SDSU defense was holding UNLV to just 14% shooting from the field leading to a 10-point advantage for the Scarlet and Black.

UNLV came out of halftime with a 13-6 scoring run to shrink the Aztec lead to six points, but that is the closest they would get as San Diego State took their advantage back into double-digits and cruised the rest of the way for the 71-61 victory.

Up next for San Diego State is their first road competition of Mountain West play as they head to San Jose State for a matchup with the Spartans. Tip will be at 8 p.m. on CBS Sports Network.

UNLV		FG	3FG	FT	R	F	TP	Α	TO	S	В	MP
Hill	*	3-5	0-1	0-0	2	1	6	1	1	1	0	14
Ka. Boone	*	3-5	0-0	2-2	_1_	3	8	2	4	_1_	_1_	27
Webster	*	3-10	3-8	0-0	2	3	9	2	_1_	0	0	31
Thomas Jr.	*	6-15	1-6	0-4	3	2	13	5	1	2	0	38
Rodriguez	*	5-13	3-8	0-0	5	5	13	0	1	1	1	32
Cottrell		0-0	0-0	0-0	0	_1_	0	0	0	0	0	3
Ke. Boone		1-4	1-4	3-4	6	5	6	0	2	0	0	21
Johnson III		0-3	0-3	0-0	0	0	0	0	0	0	0	13
Whaley Jr.		2-3	0-0	2-2	5	4	6	0	2	2	1	18
Nowell		0-0	0-0	0-0	2	0	0	0	0	0	0	2
TEAM					2				2			
Totals		23-58	8-30	7-12	28	24	61	10	14	7	3	200
San Diego	Sto	ite FG	3FG	FT	R	F	TP	A	TO	s	В	MP
San Diego Parrish	Sto *	te FG 5-8	3FG 2-5	FT 2-2	R 2	F 2	TP	A	TO	S	B	MP 25
Parrish	*	5-8	2-5	2-2	2	2	14	0	1	3	0	25
Parrish LeDee	*	5-8 8-14	2-5 0-1	2-2 4-9	2	2	14 20	0	1	3	0	25 33
Parrish LeDee Saunders	*	5-8 8-14 1-2	2-5 0-1 1-2	2-2 4-9 2-2	11 2	2 3 1	14 20 5	0 0 2	1	3 3 0	0 0 1	25 33 20
Parrish LeDee Saunders Butler	* * *	5-8 8-14 1-2 1-3	2-5 0-1 1-2 0-1	2-2 4-9 2-2 3-4	2 11 2 0	2 3 1 3	14 20 5	0 0 2 3	1	3 3 0 0	0 0 1 0	25 33 20 28
Parrish LeDee Saunders Butler Trammell	* * *	5-8 8-14 1-2 1-3 3-10	2-5 0-1 1-2 0-1 1-3	2-2 4-9 2-2 3-4 3-3	2 11 2 0 2	2 3 1 3 2	14 20 5 5	0 0 2 3	1	3 3 0 0	0 0 1 0	25 33 20 28 29
Parrish LeDee Saunders Butler Trammell Waters	* * *	5-8 8-14 1-2 1-3 3-10 2-6	2-5 0-1 1-2 0-1 1-3 0-1	2-2 4-9 2-2 3-4 3-3 3-3	2 11 2 0 2	2 3 1 3 2 2	14 20 5 5 10	0 0 2 3 1	1	3 3 0 0 2 2	0 0 1 0 0	25 33 20 28 29 22
Parrish LeDee Saunders Butler Trammell Waters Byrd	* * *	5-8 8-14 1-2 1-3 3-10 2-6 2-3	2-5 0-1 1-2 0-1 1-3 0-1 1-2	2-2 4-9 2-2 3-4 3-3 3-3 2-2	2 11 2 0 2 2 2	2 3 1 3 2 2 0	14 20 5 5 10 10	0 0 2 3 1 1	1 4 2 1 1 1	3 3 0 0 2 2 2	0 0 1 0 0 0	25 33 20 28 29 22 16
Parrish LeDee Saunders Butler Trammell Waters Byrd Pal	* * *	5-8 8-14 1-2 1-3 3-10 2-6 2-3 0-2	2-5 0-1 1-2 0-1 1-3 0-1 1-2 0-1	2-2 4-9 2-2 3-4 3-3 3-3 2-2 7-8	2 11 2 0 2 2 2 4 6	2 3 1 3 2 2 2 0 3	14 20 5 5 10 10 7	0 0 2 3 1 1 0	1 4 2 1 1 1 1 3	3 3 0 0 2 2 2 0	0 0 1 0 0 0	25 33 20 28 29 22 16 20
Parrish LeDee Saunders Butler Trammell Waters Byrd Pal Heide	* * *	5-8 8-14 1-2 1-3 3-10 2-6 2-3 0-2 0-0	2-5 0-1 1-2 0-1 1-3 0-1 1-2 0-1 0-0	2-2 4-9 2-2 3-4 3-3 3-3 2-2 7-8 0-0	2 11 2 0 2 2 2 4 6	2 3 1 3 2 2 0 3 2	14 20 5 5 10 10 7 7	0 0 2 3 1 1 0 0	1 4 2 1 1 1 1 3 0	3 3 0 0 2 2 2 0 0	0 0 1 0 0 0 0	25 33 20 28 29 22 16 20 5

Halftime: San Diego State 35, UNLV 25. FG%: San Diego State 45.8, UNLV 39.7. 3FG%: San Diego State 31.3, UNLV 26.7. FT%: San Diego State 76.7, UNLV 58.3. Officials: Michael Reed, Eric Curry, Kristyne Esparza. **Technicals:** None.



GAME 16 No. 19 San Diego State 81 San Jose State 78

Jan. 9, 2024 | San Jose, Calif. The Event Center | Att.: 4,299

SAN JOSE, Calif. - Jaedon LeDee had 31 points and 10 rebounds, and No. 19 San Diego State held off San Jose State 81-78 on Tuesday night for its seventh straight win.

LeDee, the Mountain West's leading scorer at 21.4 points per game, has scored at least 20 in four straight games.

"Just credit to the work and my God-given ability," LeDee said. "Coaches put me in great positions to be successful, and credit to them as well."

Lamont Butler added 16 points and Micah Parrish had 13 for the Aztecs (14-2, 3-0 Mountain West).

Jay Pal scored 10 points and blocked a potential tying layup by Trey Anderson with three seconds remaining to secure the victory for San Diego State.

"He went from goat, and I'm not saying greatest of all-time, to hero," Aztecs coach Brian Dutcher joked. "He basically messed the (defensive) switch up. ... To his credit, he kept playing and made a timely block."

Alvaro Cardenas led the Spartans (7-9, 0-3) with 21 points and six assists, but San Jose State lost its third in a row.

Myron Amey Jr. added 20 points and Tibet Gorener had 15.

San Jose State forced a shot clock violation with 13.6 seconds remaining to get the ball trailing 80-78. Cardenas found Anderson inside, but Pal swatted away his layup attempt and Butler recovered the loose ball for the Aztecs.

Butler was fouled and made one of two free throws. Diogo Seixas attempted a full-court heave for the tie but missed wide left.

"As crazy as it may sound, this is exactly how I thought the game would go," Dutcher said. "They're dynamic offensively. ... Tim Miles has got a good team this year. They just have not won the close game. And that's the difference between having the year we're having and the year they're having."

San Diego State won the rebound battle 37-28 and outscored San Jose State 38-24 in the paint.

The game featured 15 lead changes and 14 ties.

The Aztecs have won 12 in a row against the Spartans and 18 of 19 since San Jose State joined the Mountain West in 2013.

The Aztecs survived a scare to keep a couple of streaks alive. They've won 19 straight games when leading at halftime and 19 in a row when leading with five minutes remaining. San Diego State led 42-41 at the half and 70-67 with five minutes left.

San Diego S	tate	FG	3FG	FT	R	F	TP	Α	TO.	S	В	MP
<u>Parrish</u>	*	5-9	1-4	2-4	1	4	13	3	0	1	1	27
LeDee	*	8-14	1-2	14-19	10	3	31	2	3	0	0	36
Saunders	*	1-5	0-3	0-0	5	- 1	2	- 1	2	2	0	13
Butler	*	6-10	2-4	2-3	2	0	16	_1_	1	1	0	30
Waters	*	3-8	1-3	0-0	_1_	_1_	7	_1_	0	0	_1_	34
Pal		3-6	1-1	3-3	9	4	10	0	0	0	2	22
Trammell		0-3	0-1	0-0	0	3	0	2	0	0	0	20
Byrd		0-1	0-0	0-0	3	2	0	0	0	0	0	13
Heide		1-1	0-0	0-0	1	_1_	2	0	1	0	0	4
TEAM					5				1			
Totals	2	7-57	6-18	21-29	37	19	81	10	8	4	4	200
San Jose S	tate	FG	3FG	FT	R	F	TP	Α	TO	s	В	MP
Gorener	*	4-9	4-8	3-5	2	3	15	0	1	0	0	35
T. Anderson	*	3-11	0-3	5-5	6	3	- 11	3	0	1	0	36
Diongue	*	1-1	0-0	0-0	4	5	2	0	- 1	0	0	13
Amey Jr.	*	5-12	2-7	8-8	3	2	20	2	3	2	0	36
Cardenas	*	6-13	3-7	6-6	4	2	21	6	2	0	0	39
Humer		0-0	0-0	0-0	- 1	4	0	0	- 1	0	0	12
G. Anderson												_
G. Anderson		2-2	0-0	0-0	0	0	4	0	0	0	0	9
Seixas		2-2 2-6	0-0 0-2	0-0 1-1	0	<u>0</u>	<u>4</u> 5	<u>0</u> 1	0	0	0	9 16
										_		
Seixas		2-6	0-2	1-1	2	3	5	1	0	0	0	16

Halftime: San Diego State 42, San Jose State 41. FG%: San Diego State 47.4, San Jose State 42.6. 3FG%: San Diego State 33.3, San Jose State 33.3. FT%: San Jose State 92.0, San Diego State 72.4 Officials: Verne Harris, Courtney Holmes, Frank Harvey. Technicals: Trammell, San Diego State (1st, 11:32).



GAME 17

New Mexico 88 No. 19 San Diego State 70

Jan. 13, 2024 | Albuquerque, N.M. The Pit | Att.: 15,437

ALBUQUERQUE, N.M. - Jaelen House scored 26 points as New Mexico beat No. 19 San Diego State 88-70 Saturday, ending the Aztecs' seven-game winning streak.

"Hats off to the Lobos. They've done what they're supposed to do. They held home court in the Mountain West," said Head Coach Brian Dutcher following the game. "We're going to have an NBA mentality. We're going to learn from up, we're going to put it behind us. We'll get ready for Nevada and our next game."

Jamal Mashburn Jr. added 19 for New Mexico (14-3, 2-2) and JT Toppin had 17 points and 16 rebounds.

Jaedon LeDee led the Aztecs (14-3, 3-1) with 15 points while Miles Byrd scored a career-high 13 points and Darrion Trammell chipped in 12.

The difference in the game was at the foul line, where the Lobos made 21 of 31 attempts. San Diego State was 11 of 20.

The Aztecs struggled with foul issues throughout the game, with starters Lamont Butler, Reese Waters and Micah Parrish spending significant time on the bench.

"I mean, obviously, we saw a couple guys I haven't seen, but it's a hard job. Officiating is a hard job," added Dutcher. "They do the best they can and sometimes the environment affects them too. Sometimes it doesn't, but I thought they did as good a job as they could. Obviously, we're wishing we got to the foul line more in the first half. Especially Jaedon [LeDee], he draws a lot of contact and just because you're big and strong doesn't mean you're not getting fouled. They just don't want to call as much when you're big and strong. Hopefully he'll get some more calls in our next game."

The game turned with five minutes remaining in the first half when New Mexico went on a 17-0 run, reversing a 35-23 San Diego State lead that was built on two 8-2 runs.

Trailing 40-37 at the half, the Aztecs never got any closer after the break. The Lobos took control with an 11-1 run seven minutes into the half and their advantage never fell below double digits.

San Diego State hosts Nevada at 8 p.m. PT on Wednesday night at Viejas Arena. There will be a pregame ceremony to hang the jerseys of Michael Cage, Milky Phelps and Judy Porter in the rafters of Viejas Arena next to Kawhi Leonard's #15 jersey. The game will be broadcast on CBS Sports Network and San Diego Sports 760.

San Diego Sto	nte FG	3FG	FT	R	F	TP	Α	TO	S	В	MP
Parrish *		0-3	2-2	5	5	6	1	2	0	0	17
LeDee *	6-15	0-0	3-3	6	- 1	15	4	4	0	0	36
Saunders *	2-4	1-2	0-0	4	1	5	2	0	0	0	23
Butler *	2-5	0-1	3-6	0	4	7	5	2	1	0	27
Waters *	2-8	2-5	0-1	9	3	6	0	0	1	0	26
Trammell	5-11	1-5	1-2	2	2	12	3	2	2	0	31
Pal	1-4	0-2	2-3	4	1	4	0	2	0	_1	17
Byrd	5-9	3-4	0-1	3	4	13	0	0	2	0	19
Heide	1-1	0-0	0-2	2	1	2	0	0	0	0	4
TEAM				2				1			
Totals	26-64	7-22	11-20	37	22	70	15	13	6	1	200
New Mexico) FG	3FG	FT	R	F	TP	Α	TO.	S	В	MP
Toppin *	8-15	0-1	1-10	16	3	17	1	1	2	5	31
<u>Jr. Joseph</u> *	8-15 1-3	0-1 0-0	1-10 0-0	16	3	17 2	1 0	1	2	5	31 26
Jr. Joseph * Dent *	8-15 1-3 1-8	0-1 0-0 0-3	1-10 0-0 4-4	16 8 4	3 4 1	17 2 6	0 4	1 0 2	2 1 0	5 5 1	31 26 34
Jr. Joseph * Dent * Mashburn Jr. *	8-15 1-3 1-8 7-17	0-1 0-0 0-3 1-6	1-10 0-0 4-4 4-4	16 8 4 4	3 4 1 2	17 2 6 19	1 0 4 2	1 0 2 3	2 1 0	5 5 1 0	31 26 34 30
Jr. Joseph * Dent * Mashburn Jr. * House *	8-15 1-3 1-8 7-17 7-16	0-1 0-0 0-3 1-6 4-9	1-10 0-0 4-4	16 8 4 4 6	3 4 1 2 3	17 2 6 19 26	1 0 4 2 5	1 0 2 3	2 1 0 0 3	5 5 1 0	31 26 34 30 33
Jr. Joseph * Dent * Mashburn Jr. *	8-15 1-3 1-8 7-17	0-1 0-0 0-3 1-6	1-10 0-0 4-4 4-4	16 8 4 4	3 4 1 2	17 2 6 19	1 0 4 2	1 0 2 3	2 1 0	5 5 1 0	31 26 34 30
Jr. Joseph * Dent * Mashburn Jr. * House *	8-15 1-3 1-8 7-17 7-16	0-1 0-0 0-3 1-6 4-9	1-10 0-0 4-4 4-4 8-8	16 8 4 4 6	3 4 1 2 3	17 2 6 19 26	1 0 4 2 5	1 0 2 3	2 1 0 0 3	5 5 1 0	31 26 34 30 33
Jr. Joseph * Dent * Mashburn Jr. * House *	8-15 1-3 1-8 7-17 7-16 2-4	0-1 0-0 0-3 1-6 4-9 0-2	1-10 0-0 4-4 4-4 8-8 0-0	16 8 4 4 6 3	3 4 1 2 3 2	17 2 6 19 26 4	1 0 4 2 5	1 0 2 3 1	2 1 0 0 3 2	5 5 1 0 1	31 26 34 30 33 17
Jr. Joseph * Dent * Mashburn Jr. * House * Washington Amzil	8-15 1-8 7-17 7-16 2-4 3-4	0-1 0-0 0-3 1-6 4-9 0-2 2-3	1-10 0-0 4-4 4-4 8-8 0-0 4-5	16 8 4 4 6 3	3 4 1 2 3 2 3	17 2 6 19 26 4 12	1 0 4 2 5 0	1 0 2 3 1 1	2 1 0 0 3 2	5 5 1 0 1	31 26 34 30 33 17 19
Jr. Joseph * Dent * Mashburn Jr. * House * Washington Amzil Baker Jr.	8-15 1-3 1-8 7-17 7-16 2-4 3-4 0-0	0-1 0-0 0-3 1-6 4-9 0-2 2-3 0-0	1-10 0-0 4-4 4-4 8-8 0-0 4-5 0-0	16 8 4 4 6 3 4	3 4 1 2 3 2 3 0	17 2 6 19 26 4 12	1 0 4 2 5 0 0	1 0 2 3 1 1 2	2 1 0 0 3 2 0	5 5 1 0 1 1 1	31 26 34 30 33 17 19
Jr. Joseph * Dent * Mashburn Jr. * House * Washington Amzil Baker Jr. Mushila	8-15 1-8 7-17 7-16 2-4 3-4 0-0	0-1 0-0 0-3 1-6 4-9 0-2 2-3 0-0	1-10 0-0 4-4 4-4 8-8 0-0 4-5 0-0	16 8 4 4 6 3 4 0	3 4 1 2 3 2 3 0	17 2 6 19 26 4 12 0	1 0 4 2 5 0 0	1 0 2 3 1 1 2 0	2 1 0 0 3 2 0 0	5 5 1 0 1 1 1 0	31 26 34 30 33 17 19 4
Jr. Joseph ** Dent ** Mashburn Jr. * House ** Washington Amzil Baker Jr. Mushila Forsling	8-15 1-8 7-17 7-16 2-4 3-4 0-0 0-0	0-1 0-0 0-3 1-6 4-9 0-2 2-3 0-0 0-0	1-10 0-0 4-4 4-4 8-8 0-0 4-5 0-0 0-0	16 8 4 4 6 3 4 0	3 4 1 2 3 2 3 0 0	17 2 6 19 26 4 12 0 0	1 0 4 2 5 0 0 0	1 0 2 3 1 1 2 0 0	2 1 0 0 3 2 0 0 0	5 5 1 0 1 1 1 0 0	31 26 34 30 33 17 19 4

Halftime: New Mexico 40, San Diego State 37. FG%: New Mexico 44.1, San Diego State 40.6. 3FG%: San Diego State 31.8, New Mexico 29.2. FT%: New Mexico 67.7, San Diego State 55.0 Officials: Mike Littlewood, Chance Moore, Tommy Johnson. Technicals: Amzil, New Mexico (2nd, 11:52); House, New Mexico (2nd, 200); Parrish, San Diego State (2nd, 200).

SAN DIEGO STATE SCHEDULE/RESULTS

Record: 14-3 (Home: 8-0, Away: 3-3, Neutral: 3-0) **Mountain West: 3-1** (Home: 2-0, Away: 1-1)

	SDSU								San Diego State High		
Date	NR	Opponent		l Result	W-L	Record	MW	Scorer	Rebounder	Assists	Attendance
Nov. 6	17/15	CAL STATE FULLERTON	W	83-57	W1	1-0		LeDee - 27	LeDee - 10	Butler - 7	12,414
Nov. 10	17/15	at Brigham Young	L	65-74	Ll	1-1		LeDee - 21	LeDee - 7	Butler - 3	15,689
Nov. 14	rv/rv	LONG BEACH STATE	W	88-76	W1	2-1		LeDee - 27	LeDee - 11	Trammell - 6	12,414
Nov. 17	rv/rv	#vs. Saint Mary's	W	79-54	W2	3-1		LeDee - 25	LeDee - 8	Byrd, Parish, Trammell - 4	2,307
Nov. 19	rv/rv	#vs. Washington	ot-W	100-97	W3	4-1		LeDee - 34	LeDee - 17	Butler, Trammell - 4	2,064
Nov. 25	rv/rv	^vs. California	ot-W	76-67	W4	5-1		Waters - 27	LeDee, Waters - 7	LeDee, Saunders - 2	2,293
Nov. 27	rv/rv	POINT LOMA NAZARENE	W	71-51	W5	6-1		LeDee - 15	LeDee - 13	Trammell - 5	12,240
Dec. 1	rv/rv	at UC San Diego	W	63-62	W6	7-1		Parrish - 15	LeDee, Parrish - 10	Butler, Trammell - 5	4,000
Dec. 5	25/rv	at Grand Canyon	L	73-79	L1	7-2		LeDee - 24	LeDee - 10	Butler - 6	7,282
Dec. 9	25/rv	UC IRVINE	W	63-62	W1	8-2		Pal - 15	Waters- 12	Parrish - 3	12,414
Dec. 19	rv/rv	SAINT KATHERINE	W	91-57	W2	9-2		LeDee - 17	Heide - 9	Butler, Saunders - 3	11,932
Dec. 21	rv/rv	STANFORD	W	74-60	W3	10-2		Butler - 18	Heide- 7	Butler - 4	12,414
Dec. 29	rv/rv	at Gonzaga	W	84-74	W4	11-2		Waters - 24	LeDee - 7	LeDee - 3	6,000
Jan. 3	rv/rv	*FRESNO STATE	W	74-47	W5	12-2	1-0	LeDee - 21	Parrish - 7	Butler - 4	12,414
Jan. 6	rv/rv	*UNLV	W	72-61	W6	13-2	2-0	LeDee - 20	LeDee - 11	Butler - 3	12,414
Jan. 9	19/19	*at San Jose State	W	81-78	W7	14-2	3-0	LeDee - 31	LeDee - 10	Parrish - 3	4,299
Jan. 13	19/19	*at New Mexico	L	88-70	L1	14-3	3-1	LeDee - 15	Waters - 9	Butler - 5	15,437
Jan. 17		*NEVADA									
Jan. 20		*at Boise State									
Jan. 23		*WYOMING									
Jan. 30		*at Colorado State									
Feb. 3		*UTAH STATE									
Feb. 6		*at Air Force									
Feb. 9		*at Nevada									
Feb. 13		*COLORADO STATE									
Feb. 16		*NEW MEXICO									
Feb. 20		*at Utah State									
Feb. 24		*at Fresno State									
Feb. 27		*SAN JOSE STATE									
March 5		*at UNLV									
March 9		*BOISE STATE									
March 14		+MW Quarterfinal									
March 15		+MW Semifinal									
March 16		+MW Championship									

Caps denotes home game. # - Continental Tires Main Event (Las Vegas, Maui). ^ - SoCal Showcase (San Juan Capistrano, Calif.). * — Mountain West Game. + - Mountain West Men's Basketball Championship (Thomas & Mack Center; Las Vegas, Nevada). SDSU NR - San Diego State national ranking (Associated Press and USA Today coaches polls at game time). Time to the right of opponent name indicates time remaining on a game-winning shot. D - Indicates game played during the afternoon.

Record/Attendance Summary

	G	W-L	Total	Average	High
Home	8	8-0	98,656	12,332	12,414 - 6 times; last: vs. UNLV (Jan. 6)
Mountain West	2	2-0	24,828	12,414	12,414 vs. Fresno State (Jan. 3), vs. UNLV (Jan. 6)
Away	6	3-3	52,707	8,785	15,689 at Brigham Young (Nov. 10)
Mountain West	2	1-1	19,736	9,868	15,437 at New Mexico (Jan. 13)
Neutral	3	3-0	6,664	2,221	2,307 vs. Saint Mary's (Nov. 17)
Total	17	14-3	158,018	9,295	15,689 at Brigham Young (Nov. 10)
Mountain West	4	3-1	44 564	11 141	15 437 at New Mexico (Inn. 13)

Win	/I	220	M	arain

/			- J																										
	1	2	3	4	5	6	7	8	9	10	-11	12	13	14	15	16	17	18	19	20	21	22	25	26	27	34	=<3	=<5	=<10
Win	2		2						1	1	1	1		1						1			1	1	1	1	4	4	6
Loss						1			1									1											2

SEASON STATISTICS

OPPONENTS

Record: 14-3 (Home: 8-0, Away: 3-3, Neutral: 3-0)

							TOTAL			3-PTS						REBO	UNDS									
No.	Player	GP	GS	Min	Avg	FG	FGA	Pct	3FG	FGA	Pct	FT	FTA	Pct	Off	Def	Tot	Avg	PF	FO	Α	TO	Blk	Stl	Pts	Avg
13	LEDEE, Jaedon	16	16	512	32.0	119	212	.561	10	25	.400	97	131	.740	55	83	138	8.6	34	0	26	34	9	17	345	21.6
14	WATERS, Reese	17	15	485	28.5	67	155	.432	26	62	.419	43	45	.956	2	66	68	4.0	23	0	24	16	5	14	203	11.9
03	PARRISH, Micah	17	17	477	28.1	62	139	.446	24	68	.353	28	44	.636	14	58	72	4.2	50	2	34	18	5	26	176	10.4
05	BUTLER, Lamont	17	17	449	26.4	54	132	.409	14	47	.298	20	43	.465	5	24	29	1.7	40	1	58	22	4	20	142	8.4
12	TRAMMELL, Darrion	16	2	397	24.8	40	113	.354	15	55	.273	29	37	.784	7	23	30	1.9	18	0	36	17	1	16	124	7.8
25	SAUNDERS, Elijah	17	17	379	22.3	40	94	.426	14	47	.298	17	18	.944	20	56	76	4.5	36	0	21	17	6	12	111	6.5
04	PAL, Jay	17	0	248	14.6	27	53	.509	6	14	.429	26	33	.788	18	38	56	3.3	32	0	12	20	12	1	86	5.1
21	BYRD, Miles	14	0	185	13.2	21	52	.404	10	33	.303	10	13	.769	3	35	38	2.7	23	0	10	- 11	4	12	62	4.4
40	HEIDE, Miles	17	1	159	9.4	18	30	.600	0	3	.000	2	7	.286	26	21	47	2.8	21	0	3	9	8	5	38	2.2
08	LAWIN, Cam	5	0	15	3.0	2	6	.333	1	4	.250	1	2	.500	0	1	1_	0.2	0	0	1	0	0	0	6	1.2
10	DAVIS, BJ	7	0	53	7.6	1	12	.083	1_	10	.100	5	6	.833	0	4	4	0.6	9	0	1	3	1	2	8	1.1
11	JOHNSON, Demarshay	8	0	57	7.1	2	4	.500	0	0	.000	0	3	.000	5	8	13	1.6	9	0	1	3	3	3	4	0.5
02	ALGER, Cade	4	0	14	3.5	0	5	.000	0	2	.000	2	2	1.000	1	1	2	0.5	1	0	1	2	0	0	2	0.5
24	SCHWARZ, Ryan	3	0	13	4.3	0	3	.000	0	2	.000	0	0	.000	0	1_	1_	0.3	0	0	0	3	0	0	0	0.0
32	LOPEZ, Desai	2	0	7	3.5	0	1	.000	0	0	.000	0	0	.000	0	1	1	0.5	0	0	0	1	0	0	0	0.0
	TEAM														30	40	70	4.1	0			15			0	
SAN	DIEGO STATE	17				453	1011	.448	121	372	.325	280	384	.729	186	460	646	38.0	296	3	228	191	58	128	1307	76.9
OPP	ONENTS	17				399	1001	.399	124	424	.292	222	305	.728	171	413	584	34.4	330	10	198	221	51	97	1144	67.3
			_																							
	RE BY PERIODS:		<u>1 s t</u>		<u>2nd</u>		<u>OT</u>	<u>Total</u>																		
SAN	DIEGO STATE		637		642		28	-1,307																		

Mountain West: **3-1** (Home: 2-0, Away: 1-1)

							TOTAL			3-PTS						REBO	UNDS									
No.	Player	GP	GS	Min	Avg	FG	FGA	Pct	3FG	FGA	Pct	FT	FTA	Pct	Off	Def	Tot	Avg	PF	FO	Α	TO	Blk	Stl	Pts	Avg
13	LEDEE, Jaedon	4	4	131	32.8	31	55	.564	1	4	.250	24	35	.686	12	16	28	7.0	9	0	8	-11	1	4	87	21.8
03	PARRISH, Micah	4	4	98	24.5	17	33	.515	4	16	.250	6	8	.750	4	- 11	15	3.8	13	1	6	4	1	4	44	11.0
05	BUTLER, Lamont	4	4	109	27.3	13	26	.500	3	10	.300	10	15	.667	0	3	3	0.8	7	0	13	4	0	3	39	9.8
12	TRAMMELL, Darrion	4	_1_	109	27.3	12	33	.364	2	- 11	.182	5	6	.833	4	4	8	2.0	7	0	6	3	0	5	31	7.8
04	PAL, Jay	4	0	78	19.5	6	14	.429	2	5	.400	13	16	.813	7	18	25	6.3	10	0	2	10	5	0	27	6.8
21	BYRD, Miles	4	0	55	13.8	8	14	.571	5	7	.714	2	3	.667	0	12	12	3.0	6	0	2	2	2	2	23	5.8
25	SAUNDERS, Elijah	4	4	77	19.3	7	18	.389	3	- 11	.273	2	2	1.000	3	12	15	3.8	5	0	6	5	1	3	19	4.8
14	WATERS, Reese	4	3	92	23.0	7	25	.280	3	- 11	.273	0	1	.000	0	15	15	3.8	6	0	3	4	1	1	17	4.3
40	HEIDE, Miles	4	0	24	6.0	4	5	.800	0	1	.000	1	3	.333	5	4	9	2.3	6	0	0	1	1	1	9	2.3
10	DAVIS, BJ	_1	0	10	10.0	0	2	.000	0	1	.000	1	2	.500	0	2	2	2.0	2	0	0	0	1	0	1	1.0
24	SCHWARZ, Ryan	1	0	2	2.0	0	0	.000	0	0	.000	0	0	.000	0	0	0	0.0	0	0	0	0	0	0	0	0.0
11	JOHNSON, Demarshay	2	0	9	4.5	0	0	.000	0	0	.000	0	0	.000	0	0	0	0.0	0	0	0	0	1	0	0	0.0
08	LAWIN, Cam	1	0	4	4.0	0	1	.000	0	1	.000	0	0	.000	0	1	1	1.0	0	0	0	0	0	0	0	0.0
02	ALGER, Cade	1	0	2	2.0	0	0	.000	0	0	.000	0	0	.000	0	0	0	0.0	0	0	0	1	0	0	0	0.0
	TEAM														5	13	18	4.5	0			5			0	
SAN	DIEGO STATE	4				105	226	.465	23	78	.295	64	91	.703	40	111	151	37.8	71	1	46	50	14	23	297	74.2
OPP	ONENTS	4				95	235	.404	28	96	.292	56	83	.675	42	89	131	32.8	82	4	42	46	18	22	274	68.5

 SCORE BY PERIODS:
 1st
 2nd
 Total

 SAN DIEGO STATE
 153
 144
 -297

 OPPONENTS
 132
 142
 -274

553

575

16

-1,144

HOME/AWAY STATISTICS

Home: 8-0

							TOTAL			3-PTS						REBO	UNDS									
No.	Player	GP	GS	Min	Avg	FG	FGA	Pct	3FG	FGA	Pct	FT	FTA	Pct	Off	Def	Tot	Avg	PF	FO	Α	TO	Blk	Stl	Pts	Avg
13	LEDEE, Jaedon	7	7	191	27.3	50	77	.649	4	10	.400	39	53	.736	19	37	56	8.0	14	0	7	15	4	11	143	20.4
03	PARRISH, Micah	8	8	221	27.6	34	68	.500	13	35	.371	10	17	.588	6	31	37	4.6	21	0	18	7	2	13	91	11.4
14	WATERS, Reese	8	7	194	24.3	29	70	.414	12	28	.429	12	12	1.000	1	29	30	3.8	9	0	14	11	0	5	82	10.3
05	BUTLER, Lamont	8	8	215	26.9	28	65	.431	7	27	.259	11	18	.611	1	- 11	12	1.5	15	0	29	10	3	10	74	9.3
12	TRAMMELL, Darrion	7	1	168	24.0	17	46	.370	6	21	.286	17	21	.810	6	8	14	2.0	8	0	15	9	0	10	57	8.1
04	PAL, Jay	8	0	127	15.9	16	25	.640	5	9	.556	18	22	.818	6	21	27	3.4	17	0	9	15	6	0	55	6.9
25	SAUNDERS, Elijah	8	8	160	20.0	17	43	.395	5	23	.217	10	10	1.000	9	24	33	4.1	14	0	11	8	1	4	49	6.1
21	BYRD, Miles	7	0	87	12.4	8	20	.400	5	15	.333	6	7	.857	1	17	18	2.6	9	0	5	8	3	5	27	3.9
40	HEIDE, Miles	8	1	89	11.1	8	17	.471	0	2	.000	2	4	.500	18	15	33	4.1	13	0	2	6	7	4	18	2.3
10	DAVIS, BJ	5	0	48	9.6	1	12	.083	1	10	.100	5	6	.833	0	4	4	0.8	9	0	1	3	1	2	8	1.6
08	LAWIN, Cam	4	0	14	3.5	2	6	.333	1	4	.250	1	2	.500	0	1	1	0.3	0	0	1	0	0	0	6	1.5
02	ALGER, Cade	3	0	12	4.0	0	5	.000	0	2	.000	2	2	1.000	1	1	2	0.7	1	0	1	1	0	0	2	0.7
11	JOHNSON, Demarshay	7	0	54	7.7	2	3	.667	0	0	.000	0	3	.000	4	7	- 11	1.6	9	0	1	3	3	3	4	0.6
24	SCHWARZ, Ryan	3	0	13	4.3	0	3	.000	0	2	.000	0	0	.000	0	1	- 1	0.3	0	0	0	3	0	0	0	0.0
32	LOPEZ, Desai	2	0	7	3.5	0	1	.000	0	0	.000	0	0	.000	0	1	- 1	0.5	0	0	0	1	0	0	0	0.0
	TEAM														14	18	32	4.0	0			8			0	
SAN	DIEGO STATE	8				212	461	.460	59	188	.314	133	177	.751	86	226	312	39.0	139	0	114	108	30	67	616	77.0
OPP	ONENTS	8				168	450	.373	53	188	.282	82	117	.701	66	178	244	30.5	157	5	77	120	18	49	471	58.9

 SCORE BY PERIODS:
 1st
 2nd
 Total

 SAN DIEGO STATE
 318
 298
 -616

 OPPONENTS
 229
 242
 -471

319

324

SAN DIEGO STATE

OPPONENTS

344

333

28

-691

-673

Away/Neutral: 6-3 (Away: 3-3, Neutral: 3-0)

							TOTAL			3-PTS						REBO	UNDS									
No.	Player	GP	GS	Min	Avg	FG	FGA	Pct	3FG	FGA	Pct	FT	FTA	Pct	Off	Def	Tot	Avg	PF	FO	Α	TO	Blk	Stl	Pts	Avg
13	LEDEE, Jaedon	9	9	321	35.7	69	135	.511	6	15	.400	58	78	.744	36	46	82	9.1	20	0	19	19	5	6	202	22.4
14	WATERS, Reese	9	8	291	32.3	38	85	.447	14	34	.412	31	33	.939	1	37	38	4.2	14	0	10	5	5	9	121	13.4
03	PARRISH, Micah	9	9	256	28.4	28	71	.394	11	33	.333	18	27	.667	8	27	35	3.9	29	2	16	11	3	13	85	9.4
05	BUTLER, Lamont	9	9	234	26.0	26	67	.388	7	20	.350	9	25	.360	4	13	17	1.9	25	1	29	12	1	10	68	7.6
12	TRAMMELL, Darrion	9	1	229	25.4	23	67	.343	9	34	.265	12	16	.750	1	15	16	1.8	10	0	21	8	1	6	67	7.4
25	SAUNDERS, Elijah	9	9	219	24.3	23	51	.451	9	24	.375	7	8	.875	11	32	43	4.8	22	0	10	9	5	8	62	6.9
21	BYRD, Miles	7	0	98	14.0	13	32	.406	5	18	.278	4	6	.667	2	18	20	2.9	14	0	5	3	1	7	35	5.0
04	PAL, Jay	9	0	121	13.4	11	28	.393	1	5	.200	8	11	.727	12	17	29	3.2	15	0	3	5	6	1	31	3.4
40	HEIDE, Miles	9	0	70	7.8	10	13	.769	0	1	.000	0	3	.000	8	6	14	1.6	8	0	1	3	1	1	20	2.2
08	LAWIN, Cam	1	0	1	1.0	0	0	.000	0	0	.000	0	0	.000	0	0	0	0.0	0	0	0	0	0	0	0	0.0
02	ALGER, Cade	1	0	2	2.0	0	0	.000	0	0	.000	0	0	.000	0	0	0	0.0	0	0	0	1	0	0	0	0.0
11	JOHNSON, Demarshay	1	0	3	3.0	0	1	.000	0	0	.000	0	0	.000	1	1	2	2.0	0	0	0	0	0	0	0	0.0
10	DAVIS, BJ	2	0	5	2.5	0	0	.000	0	0	.000	0	0	.000	0	0	0	0.0	0	0	0	0	0	0	0	0.0
	TEAM														16	22	38	4.2	0			7			0	
SAN	DIEGO STATE	9				241	550	.438	62	184	.337	147	207	.710	100	234	334	37.1	157	3	114	83	28	61	691	76.8
OPP	ONENTS	9				231	551	.419	71	236	.301	140	188	.745	105	235	340	37.8	173	5	121	101	33	48	673	74.8
SCO	RE BY PERIODS:		<u>1st</u>		<u>2nd</u>		<u>0T</u>	<u>Total</u>																		

WIN/LOSS STATISTICS

OPPONENTS

Wins: 14

							TOTAL			3-PTS						REBO	UNDS									
No.	Player	GP	GS	Min	Avg	FG	FGA	Pct	3FG	FGA	Pct	FT	FTA	Pct	Off	Def	Tot	Avg	PF	FO	Α	TO	Blk	Stl	Pts	Avg
13	LEDEE, Jaedon	13	13	408	31.4	95	165	.576	8	19	.421	87	117	.744	45	70	115	8.8	30	0	21	25	8	15	285	21.9
14	WATERS, Reese	14	12	390	27.9	58	127	.457	22	50	.440	33	34	.971	2	49	51	3.6	15	0	21	14	3	10	171	12.2
03	PARRISH, Micah	14	14	403	28.8	55	118	.466	20	55	.364	25	37	.676	11	47	58	4.1	36	0	31	12	5	21	155	11.1
05	BUTLER, Lamont	14	14	360	25.7	46	110	.418	12	40	.300	16	31	.516	5	23	28	2.0	30	0	44	18	4	18	120	8.6
12	TRAMMELL, Darrion	13	2	324	24.9	29	89	.326	12	44	.273	24	31	.774	6	20	26	2.0	15	0	32	12	1	12	94	7.2
25	SAUNDERS, Elijah	14	14	309	22.1	33	76	.434	12	40	.300	17	18	.944	17	49	66	4.7	28	0	17	16	6	8	95	6.8
04	PAL, Jay	14	0	206	14.7	24	45	.533	6	11	.545	24	29	.828	17	31	48	3.4	26	0	10	18	10	0	78	5.6
21	BYRD, Miles	12	0	157	13.1	15	39	.385	7	27	.259	10	12	.833	2	30	32	2.7	17	0	10	10	4	8	47	3.9
40	HEIDE, Miles	14	1	141	10.1	16	28	.571	0	3	.000	2	5	.400	24	19	43	3.1	18	0	3	8	8	4	34	2.4
10	DAVIS, BJ	6	0	49	8.2	1	12	.083	1	10	.100	5	6	.833	0	4	4	0.7	9	0	1	3	1	2	8	1.3
08	LAWIN, Cam	5	0	15	3.0	2	6	.333	1	4	.250	1	2	.500	0	1_	1_	0.2	0	0	1	0	0	0	6	1.2
11	JOHNSON, Demarshay	7	0	54	7.7	2	3	.667	0	0	.000	0	3	.000	4	7	11	1.6	9	0	1	3	3	3	4	0.6
02	ALGER, Cade	4	0	14	3.5	0	5	.000	0	2	.000	2	2	1.000	1	1	2	0.5	1	0	1	2	0	0	2	0.5
24	SCHWARZ, Ryan	3	0	13	4.3	0	3	.000	0	2	.000	0	0	.000	0	1_	1_	0.3	0	0	0	3	0	0	0	0.0
32	LOPEZ, Desai	2	0	7	3.5	0	1	.000	0	0	.000	0	0	.000	0	1	1	0.5	0	0	0	1	0	0	0	0.0
	TEAM														24	34	58	4.1	0			14			0	
SAN	DIEGO STATE	14				376	827	.455	101	307	.329	246	327	.752	158	387	545	38.9	234	0	193	159	53	101	1099	78.5
OPP	ONENTS	14				319	822	.388	99	348	.284	166	227	.731	135	320	455	32.5	272	9	160	184	30	77	903	64.5
			_																							
	RE BY PERIODS:		<u>1st</u>		<u>2nd</u>		<u>OT</u>	<u>Tota</u>																		
SAN	DIEGO STATE		544		527		28	-1,099	1																	

Losses: 3

							TOTAL			3-PTS						REBO	UNDS									
No.	Player	GP	GS	Min	Avg	FG	FGA	Pct	3FG	FGA	Pct	FT	FTA	Pct	Off	Def	Tot	Avg	PF	FO	Α	TO	Blk	Stl	Pts	Avg
13	LEDEE, Jaedon	3	3	104	34.7	24	47	.511	2	6	.333	10	14	.714	10	13	23	7.7	4	0	5	9	1	2	60	20.0
14	WATERS, Reese	3	3	95	31.7	9	28	.321	4	12	.333	10	- 11	.909	0	17	17	5.7	8	0	3	2	2	4	32	10.7
12	TRAMMELL, Darrion	3	0	73	24.3	- 11	24	.458	3	- 11	.273	5	6	.833	1	3	4	1.3	3	0	4	5	0	4	30	10.0
21	BYRD, Miles	2	0	28	14.0	6	13	.462	3	6	.500	0	1	.000	1	5	6	3.0	6	0	0	1	0	4	15	7.5
05	BUTLER, Lamont	3	3	89	29.7	8	22	.364	2	7	.286	4	12	.333	0	1	1	0.3	10	1	14	4	0	2	22	7.3
03	PARRISH, Micah	3	3	74	24.7	7	21	.333	4	13	.308	3	7	.429	3	11	14	4.7	14	2	3	6	0	5	21	7.0
25	SAUNDERS, Elijah	3	3	70	23.3	7	18	.389	2	7	.286	0	0	.000	3	7	10	3.3	8	0	4	1	0	4	16	5.3
04	PAL, Jay	3	0	42	14.0	3	8	.375	0	3	.000	2	4	.500	1	7	8	2.7	6	0	2	2	2	1	8	2.7
40	HEIDE, Miles	3	0	18	6.0	2	2	1.000	0	0	.000	0	2	.000	2	2	4	1.3	3	0	0	1	0	1	4	1.3
11	JOHNSON, Demarshay	1	0	3	3.0	0	1	.000	0	0	.000	0	0	.000	1	1	2	2.0	0	0	0	0	0	0	0	0.0
10	DAVIS, BJ	1	0	4	4.0	0	0	.000	0	0	.000	0	0	.000	0	0	0	0.0	0	0	0	0	0	0	0	0.0
	TEAM														6	6	12	4.0	0			1			0	
SAN	DIEGO STATE	3				77	184	.418	20	65	.308	34	57	.596	28	73	101	33.7	62	3	35	32	5	27	208	69.3
OPP	ONENTS	3				80	179	.447	25	76	.329	56	78	.718	36	93	129	43.0	58	1	38	37	21	20	241	80.3

 SCORE BY PERIODS:
 1st
 2nd
 Total

 SAN DIEGO STATE
 93
 115
 -208

 OPPONENTS
 108
 133
 -241

445

442

-903

16

2023 CONTINENTAL TIRE MAIN EVENT

Record: 2-0 (Neutral: 2-0)

							TOTAL			3-PTS						REBO	UNDS									
No.	Player	GP	GS	Min	Avg	FG	FGA	Pct	3FG	FGA	Pct	FT	FTA	Pct	Off	Def	Tot	Avg	PF	FO	Α	TO	Blk	Stl	Pts	Avg
13	LEDEE, Jaedon	2	2	77	38.5	20	37	.541	1	3	.333	18	23	.783	12	13	25	12.5	5	0	5	3	1	3	59	29.5
14	WATERS, Reese	2	2	70	35.0	10	20	.500	4	9	.444	8	8	1.000	0	4	4	2.0	4	0	4	1	1	1	32	16.0
03	PARRISH, Micah	2	2	68	34.0	6	14	.429	3	7	.429	- 11	12	.917	0	6	6	3.0	4	0	7	3	1	3	26	13.0
25	SAUNDERS, Elijah	2	2	59	29.5	6	- 11	.545	3	4	.750	5	6	.833	5	8	13	6.5	5	0	1	3	5	1	20	10.0
05	BUTLER, Lamont	2	2	54	27.0	6	15	.400	1	3	.333	2	8	.250	3	3	6	3.0	5	0	7	2	1	5	15	7.5
04	PAL, Jay	2	0	12	6.0	3	8	.375	0	0	.000	1	2	.500	2	1	3	1.5	1	0	1	0	0	0	7	3.5
21	BYRD, Miles	2	0	21	10.5	3	6	.500	1	4	.250	0	1	.000	1	3	4	2.0	4	0	5	0	1	2	7	3.5
12	TRAMMELL, Darrion	2	0	39	19.5	2	9	.222	2	6	.333	1	3	.333	0	5	5	2.5	2	0	8	1	0	0	7	3.5
40	HEIDE, Miles	2	0	21	10.5	3	5	.600	0	0	.000	0	1	.000	4	2	6	3.0	3	0	0	0	1	0	6	3.0
10	DAVIS, BJ	1	0	1	1.0	0	0	.000	0	0	.000	0	0	.000	0	0	0	0.0	0	0	0	0	0	0	0	0.0
08	LAWIN, Cam	1	0	1	1.0	0	0	.000	0	0	.000	0	0	.000	0	0	0	0.0	0	0	0	0	0	0	0	0.0
02	ALGER, Cade	1	0	2	2.0	0	0	.000	0	0	.000	0	0	.000	0	0	0	0.0	0	0	0	1	0	0	0	0.0
	TEAM														3	7	10	5.0	0			3			0	
SAN	DIEGO STATE	2				59	125	.472	15	36	.417	46	64	.719	30	52	82	41.0	33	0	38	17	11	15	179	89.5
OPP	ONENTS	2				57	129	.442	13	47	.277	24	35	.686	24	44	68	34.0	44	2	37	23	5	10	151	75.5

 SCORE BY PERIODS:
 1st
 2nd
 OT
 Total

 SAN DIEGO STATE
 77
 87
 15
 -179

 OPPONENTS
 73
 66
 12
 -151

2023 SOCAL SHOWCASE

Record: 1-0 (Neutral: 1-0)

						TOTAL			3-PTS						REBO	UNDS									
No.	Player	GP GS	Min	Avg	FG	FGA	Pct	3FG	FGA	Pct	FT	FTA	Pct	Off	Def	Tot	Avg	PF	FO	Α	TO	Blk	Stl	Pts	Avg
14	WATERS, Reese	1 1	40	40.0	6	- 11	.545	2	3	.667	10	10	1.000	0	7	7	7.0	0	0	0	1	0	2	24	24.0
13	L <u>E</u> DEE, Jaedon	1 1	42	42.0	6	13	.462	0	2	.000	7	10	.700	2	5	7	7.0	3	0	2	0	1	1	19	19.0
12	TRAMMELL, Darrion	1 0	30	30.0	2	7	.286	1	5	.200	4	4	1.000	0	3	3	3.0	0	0	1	1	0	2	9	9.0
03	PARRISH, Micah	1 1	34	34.0	3	9	.333	1	1	1.000	1	3	.333	0	3	3	3.0	3	0	1	0	0	2	8	8.0
25	SAUNDERS, Elijah	1 1	30	30.0	2	6	.333	1	3	.333	2	2	1.000	1	4	5	5.0	4	0	2	0	0	0	7	7.0
21	BYRD, Miles	1 0	13	13.0	0	4	.000	0	4	.000	4	4	1.000	0	3	3	3.0	1	0	0	1	0	0	4	4.0
04	PAL, Jay	1 0	- 11	11.0	0	1	.000	0	0	.000	2	2	1.000	3	0	3	3.0	1	0	0	2	0	0	2	2.0
40	HEIDE, Miles	1 0	7	7.0	1	1	1.000	0	0	.000	0	0	.000	0	0	0	0.0	0	0	0	0	0	0	2	2.0
05	BUTLER, Lamont	1 1	18	18.0	0	5	.000	0	1_	.000	1	2	.500	1	3	4	4.0	3	0	1	0	0	1	1	1.0
	TEAM													0	3	3	3.0	0			0			0	
SAN	DIEGO STATE	1			20	57	.351	5	19	.263	31	37	.838	7	31	38	38.0	15	0	7	5	1	8	76	76.0
<u>OPP</u>	ONENTS	1			23	72	.319	9	38	.237	12	18	.667	21	31	52	52.0	25	_1_	7	14	_1_	3	67	<u>67.0</u>

 SCORE BY PERIODS:
 1st
 2nd
 OT
 Total

 SAN DIEGO STATE
 39
 24
 13
 -76

 OPPONENTS
 34
 29
 4
 -67

QUADRANT 1 & 2 GAMES

Record: 5-3 (Home: 1-0, Away: 2-3, Neutral: 2-0)

							TOTAL			3-PTS						REBO	UNDS	;								
No.	Player	GP	GS	Min	Avg	FG	FGA	Pct	3FG	FGA	Pct	FT	FTA	Pct	Off	Def	Tot	Avg	PF	FO	Α	TO	Blk	Stl	Pts	Avg
13	LEDEE, Jaedon	7	7	243	34.7	55	108	.509	5	11	.455	37	49	.755	27	38	65	9.3	14	0	15	16	4	5	152	21.7
14	WATERS, Reese	8	7	252	31.5	32	73	.438	12	29	.414	25	27	.926	1	41	42	5.3	13	0	10	5	4	8	101	12.6
03	PARRISH, Micah	8	8	230	28.8	24	62	.387	- 11	33	.333	19	25	.760	9	27	36	4.5	25	2	15	12	2	11	78	9.8
12	TRAMMELL, Darrion	8	1	201	25.1	23	65	.354	10	34	.294	12	16	.750	2	13	15	1.9	7	0	19	10	1	5	68	8.5
25	SAUNDERS, Elijah	8	8	196	24.5	23	46	.500	9	21	.429	5	6	.833	- 11	26	37	4.6	20	0	9	9	5	6	60	7.5
05	BUTLER, Lamont	8	8	212	26.5	21	59	.356	5	16	.313	6	20	.300	3	9	12	1.5	25	1	28	-11	1	9	53	6.6
21	BYRD, Miles	6	0	80	13.3	13	28	.464	5	15	.333	2	4	.500	2	12	14	2.3	13	0	5	3	1	9	33	5.5
04	PAL, Jay	8	0	112	14.0	12	27	.444	2	7	.286	8	13	.615	7	14	21	2.6	11	0	5	4	4	1	34	4.3
40	HEIDE, Miles	8	1	72	9.0	8	12	.667	0	1	.000	0	3	.000	8	8	16	2.0	- 11	0	1	4	4	1	16	2.0
11	JOHNSON, Demarshay	2	0	19	9.5	1	3	.333	0	0	.000	0	0	.000	1	1	2	1.0	4	0	1	2	0	0	2	1.0
08	LAWIN, Cam	1	0	1	1.0	0	0	.000	0	0	.000	0	0	.000	0	0	0	0.0	0	0	0	0	0	0	0	0.0
02	ALGER, Cade	1	0	2	2.0	0	0	.000	0	0	.000	0	0	.000	0	0	0	0.0	0	0	0	1	0	0	0	0.0
10	DAVIS, BJ	2	0	5	2.5	0	0	.000	0	0	.000	0	0	.000	0	0	0	0.0	0	0	0	0	0	0	0	0.0
	TEAM														14	16	30	3.8	0			6			0	
SAN	DIEGO STATE	8				212	483	.439	59	167	.353	114	163	.699	85	205	290	36.2	143	3	108	83	26	55	597	74.6
OPP	ONENTS	8				208	482	.432	60	192	.313	114	160	.713	86	208	294	36.8	144	3	110	89	33	48	590	73.8

SCORE BY PERIODS:	l st	2nd	01	lotal
SAN DIEGO STATE	271	311	15	-597
OPPONENTS	273	305	12	-590

TEAM GAME-BY-GAME

Opponent	Site/Date	FG-FGA	Pct	3P-3PA	Pct	FT-FTA	Pct	Off-Def	Tot	PF	AT	TO	ST	BS	1st-2nd	Pts
at (17/15) SDSU	H	28-62	.452	9-31	.290	18-28	.643	11-31	42	21	19	14	12	5	37-46	83
Cal State Fullerton	11/6	20-61	.328	5-24	.208	12-18	.667	13-29	42	22	9	18	7	2	35-22	57
(17/15) SDSU	A	28-56	.448	5-18	.278	8-13	.615	7-25	32	18	10	13	11	3	28-37	65
at Brigham Young	11/10	26-61	.426	10-27	.370	12-16	.750	12-30	42	19	13	14	6	2	33-41	74
at (rv/rv) SDSU	H	28-58	.483	9-24	.375	23-30	.767	12-22	34	19	20	18	11	3	47-41	88
Long Beach State	11/14	27-54	.500	7-17	.412	15-20	.750	3-21	24	25	10	18	12	4	39-37	76
(rv/rv) SDSU	N	29-56	.518	6-14	.429	15-23	.652	13-27	40	14	19	9	5	7	34-45	79
vs. (rv/rv) Saint Mary's	11/17	21-61	.344	6-24	.250	6-14	.429	16-17	33	17	10	10	3	3	33-21	54
(rv/rv) SDSU	N	30-69	.435	9-22	.409	31-41	.756	17-25	42	19	19	8	10	4	43-42-15	100
vs. Washington	11/19	36-68	.529	7-23	.304	18-21	.857	8-27	35	27	27	13	7	2	40-45-12	97
(rv/rv) SDSU	N	20-57	.351	5-19	.263	31-37	.838	7-31	38	15	7	5	8	1	39-24-13	76
vs. California	11/25	23-72	.319	9-38	.237	12-18	.667	21-31	52	26	7	14		1	34-29-4	67
at (rv/rv) SDSU	H	26-57	.456	8-25	.320	11-16	.688	12-33	45	15	17	14	8	3	41-30	71
Point Loma Nazarene	11/27	17-58	.293	9-33	.273	8-9	.889	9-22	31	17	11	12		3	26-25	51
(rv/rv) SDSU	A	26-63	.413	8-21	.381	3-4	.750	14-29	43	11	15	10	2	4	30-33	63
at UC San Diego	12/1	23-58	.397	10-29	.345	6-7	.857	5-23	28	10	12	4	5		31-31	62
(25/rv) SDSU	A	25-62	.403	8-25	.320	15-24	.625	13-19	32	22	10	6	10	1	28-45	73
at Grand Canyon	12/5	24-50	.480	8-25	.320	23-31	.742	10-30	40	21	13	13	6	5	35-44	79
at (25/rv) SDSU	H	18-47	.383	8-20	.400	19-22	.864	5-26	31	20	11	13	6	3	33-30	63
UC Irvine	12/9	23-57	.404	7-21	.333	9-15	.600	10-24	34	19	9	12	6	1	24-38	62
at (rv/rv) SDSU	H	33-72	.458	7-23	.304	18-20	.900	19-31	50	14	12	13	8	4	52-39	91
Saint Katherine	12/19	19-58	.328	10-28	.357	9-9	1.000	5-20	25	16	10	18	4	2	22-35	57
at (rv/rv) SDSU	H	27-60	.450	8-27	.296	12-19	.632	8-25	33	20	14	7	9	3	34-40	74
Stanford	12/21	20-49	.408	3-20	.150	17-19	.895	6-26	32	17	11	16	3	2	32-24	60
(rv/rv) SDSU	A	32-64	.500	8-25	.320	12-16	.750	8-25	33	17	9	11	5	3	38-46	84
at (13/16) Gonzaga	12/29	25-59	.424	5-19	.263	19-25	.760	11-24	35	13	14	13	7	2	37-37	74
at (rv/rv) SDSU	H	30-57	.526	5-22	.227	9-12	.750	8-31	39	13	13	12	4	6	39-35	74
Fresno State	1/3	19-55	.345	4-15	.267	5-15	.333	9-19	28	17	7	12		1	26-21	47
at (rv/rv) SDSU	H	22-48	.458	5-16	.313	23-30	.767	11-27	38	17	8	17	9	3	35-37	72
UNLV	1/6	23-58	.397	8-30	.267	7-12	.583	11-17	28	24	10	14	7	3	25-36	61
(19/19) SDSU	A	27-57	.474	6-18	.333	21-29	.724	13-24	37	19	10	8	4	4	42-39	81
at San Jose State	1/9	23-54	.426	9-27	.333	23-25	.920	8-20	28	23	13	10	3	0	41-37	78
(19/19) SDSU	A	26-64	.406	7-22	.318	11-20	.550	8-29	37	22	15	13	6	1	37-33	70
at (rv/rv) New Mexico	1/13	30-68	.441	7-24	.292	21-31	.677	14-33	47	18	12	10	8	14	40-48	88

INDIVIDUAL GAME-BY-GAME (POINTS/REBOUNDS/ASSISTS)

	0 Magoon	2 Cade	3 Micah	4 Jay	5 Lamont	8 Cam	10 BJ	11 Demarshay	12 Darrion	13 Jaedon	14 Reese	21 Miles	24 Ryan	25 Elijah	32 Desai	40 Miles	42 Ryan
Opponent	Gwath	Alger	Parrish	Pal	Butler	Lawin	Davis	Johnson Jr.		LeDee	Waters	Byrd	Schwarz	Saunders	Lopez	Heide	Radd
CAL STATE FULLERTON	INJ	INJ	17/6/3	3/1/1	8/4/7	0/0/1	0/0/0	0/2/0	INJ	27/10/1	15/3/3	1/3/2	0/0/0	9/5/1	DNP	3/5/0	DNP
at Brigham Young	DNT	DNT	5/6/1	2/2/1	9/0/3	DNP	0/0/0	INJ	7/1/0	21/7/1	15/4/2	INJ	DNP	6/4/2	DNT	0/1/0	DNT
LONG BEACH STATE	INJ	INJ	13/5/2	2/2/3	14/2/4	DNP	0/0/0	INJ	4/2/6	27/11/2	15/2/1	INJ	INJ	11/6/0	DNP	2/2/2	DNP
#vs. Saint Mary's	DNT	0/0/0	11/5/4	2/2/0	8/3/3	0/0/0	0/0/0	INJ	4/2/4	25/8/2	19/4/2	2/2/4	DNT	4/5/0	DNT	4/4/0	DNT
#vs. Washington	DNT	DNP	15/1/3	5/1/1	7/3/4	DNP	DNP	INJ	3/3/4	34/17/3	13/0/2	5/2/1	DNT	16/8/1	DNT	2/2/0	DNT
^vs. California	INJ	DNP	8/3/1	2/3/0	1/4/1	DNP	DNP	DNP	9/3/1	19/7/2	24/7/0	4/3/0	INJ	7/5/2	DNT	2/0/0	DNT
POINT LOMA NAZARENE	INJ	0/0/0	5/5/4	6/3/1	10/3/3	0/0/0	2/0/0	0/1/0	8/3/5	15/13/0	14/4/2	3/1/0	INJ	4/4/2	0/0/0	4/1/0	DNP
at UC San Diego	INJ	DNP	15/10/1	0/2/0	10/2/5	DNP	DNP	DNP	4/3/5	13/10/2	4/4/0	INJ	DNP	13/5/1	DNP	4/1/1	DNP
at Grand Canyon	INJ	DNT	10/3/1	2/2/1	6/1/6	DNP	DNP	0/2/0	11/1/1	24/10/0	11/4/1	2/3/0	DNP	5/2/0	DNT	2/1/0	DNT
UC IRVINE	INJ	INJ	14/5/3	15/4/2	2/1/2	DNP	DNP	2/0/1	10/2/1	INJ	11/12/1	2/0/0	DNP	7/4/2	DNP	0/3/0	DNP
SAINT KATHERINE	INJ	2/2/1	7/2/1	10/3/0	6/1/3	6/0/0	5/2/1	2/8/0	10/0/0	17/6/0	15/1/2	3/6/1	0/1/0	4/3/3	0/1/0	4/9/0	DNP
STANFORD	INJ	DNP	10/5/3	6/2/0	18/0/4	DNP	DNP	0/0/0	6/1/2	16/4/2	8/3/3	8/2/0	DNP	2/5/0	DNP	0/7/0	DNP
at Gonzaga	INJ	DNP	2/1/1	4/4/0	4/2/1	DNP	DNP	DNP	17/1/1	20/7/3	22/5/2	9/4/0	DNP	4/5/1	DNT	2/2/0	DNT
*FRESNO STATE	INJ	0/0/0	11/7/2	6/6/2	11/1/4	0/1/0	1/2/0	0/0/0	9/4/0	21/1/2	0/2/0	3/2/2	0/0/0	7/4/1	DNP	5/4/0	DNP
*UNLV	DND	DNP	14/2/0	7/6/0	5/0/3	DND	DNP	0/0/0	10/2/1	20/11/0	4/3/2	7/4/0	DNP	5/2/2	DNP	0/2/0	DNP
*at San Jose State	DND	DNP	13/1/3	10/9/0	16/2/1	DNT	DNP	DNP	0/0/2	31/10/2	7/1/1	0/3/0	DNP	2/5/1	DND	2/1/0	DNT
*at New Mexico	DND	DNP	6/5/1	4/4/0	7/0/5	DNT	DNP	DNP	12/2/3	15/6/4	6/9/0	13/3/0	DNT	5/4/2	DNT	2/2/0	DNT

*NEVADA
*at Boise State

*WYOMING

*at Colorado State

*UTAH STATE

*at Air Force

*at Nevada *COLORADO STATE

*NEW MEXICO

*at Utah State

*at Fresno State

*SAN JOSE STATE

*at UNLV

*BOISE STATE

+vs. (MWC-QF)

+vs. MWC-SF)

+vs. (MWC-CH)

Red indicates players started. CD — Did Not Play-Coach's Decision. DND - Did Not Dress. DNT - Did Not Travel. INJ — Did Not Play-Injured. SUSP - Suspension. Caps denotes home game. # - Continental Tires Main Event (T-Mobile Arena; Las Vegas, Nev.). ^ - SoCal Showcase (The Pavillion; San Juan Capistrano, Calif.). * - Mountain West Game. + - Mountain West Men's Basketball Championship (Thomas & Mack Center; Las Vegas, Nevada).

STARTING LINEUPS

F	F	G	G	G	W-L	Record As SDSU Starter	Season	Career*
LeDee	Saunders	Waters	Parrish	Butler	11-3	Lamont Butler	14-3	65-17
LeDee	Saunders	Trammell	Parrish	Butler	2-0	Miles Heide	1-0	1-0
Pal	Saunders	Waters	Parrish	Butler	1-0	Jaedon LeDee	13-3	14-3
						Micah Parrish	14-3	15-3
						Elijah Saunders	14-3	14-3
						Darrion Trammell	2-0	32-8
						Reese Waters	12-3	12-3

^{* -} Aztec career

INDIVIDUAL SUPERLATIVES

Category	San Diego State	Opponent
Points Scored	34, Jaedon LeDee vs. Washington (11-19-23)	26, Jalen House, New Mexico* (1-13-24)
Field Goals	10 - 2x; last: Jaedon LeDee vs. Washington (11-19-23)	9 - 2x; last: Jaylon Tyson, California (11-25-23)
Field Goals Attempted	20, Jaedon LeDee vs. Washington (11-19-23)	21, Jaylon Tyson, California (11-25-23)
Highest FG Percentage (min. 5 made)	.833 (5-of-6), Elijah Saunders at UC San Diego (12-1-23)	.667 (6-of-9), Maxime Raynaud, Stanford (12-21-23)
Highest FG Percentage (min. 10 made)	.588 (10-17), Jaedon LeDee vs. Saint Mary's (11-17-23)	<u> </u>
3-Point Field Goals Made	5, Micah Parrish vs. Cal State Fullerton (11-6-23)	5 -2x; last Maur Tablada, Saint Katherince (12-19-23)
3-Point Field Goals Attempted	7 - 2x; last: Darrion Trammell at Gonzaga (12-29-23)	11, Moses Wood, Washington (11-19-23)
3-Point Field Goal Percentage (min. 4 made)	.833 (5-of-6), Micah Parrish vs. Cal State Fullerton (11-6-23)	.714 (5-of-7), Luke Smith, Point Loma Nazarene (11-27-23)
3-Point Field Goal Percentage (min. 5 made)	.833 (5-of-6), Micah Parrish vs. Cal State Fullerton (11-6-23)	.714 (5-of-7), Luke Smith, Point Loma Nazarene (11-27-23)
Free Throws	14 - 2x; last: Jaedon LeDee at San Jose State (1-9-24)	9, Ray Harrison, Grand Canyon (12-5-23)
Free Throws Attempted	19, Jaedon LeDee at San Jose State (1-9-24)	10 - 2x; last: JT Toppin, New Mexico* (1-13-24)
Free Throw Percentage (min. 7 made)	1.000 (10-of-10) - 2x; last: Reese Waters vs. California (11-25-23)	1.000 (8-of-8) - 2x; last: Jalen House, New Mexico* (1-13-24)
Free Throw Percentage (min. 10 made)	1.000 (10-of-10) - 2x; last: Reese Waters vs. California (11-25-23)	
Offensive Rebounds	9, Jaedon LeDee vs. Washington (11-19-23)	9, JT toppint, New Mexico* (1-13-24)
Defensive Rebounds	12, Reese Waters vs. UC Irvine (12-9-23)	10, Fardaws Aimaq, California (11-25-23)
Total Rebounds	17, Jaedon LeDee vs. Washington (11-19-23)	18, Fardaws Aimaq, California (11-25-23)
Assists	7, Lamont Butler vs. Cal State Fullerton (11-6-23)	13, Paul Mulcahy, Washington (11-19-23)
Blocked Shots	4, Elijah Saunders vs. Saint Mary's (11-17-23)	5 - 2x; last: JT Toppin, Nelly Joseph, New Mexico* (1-13-24)
Steals	5, Lamont Butler vs. Washington (11-19-23)	4 - 3x; last: Derin Saran, UC Irvine (12-9-23)
Minutes Played	42:22, Jaedon LeDee vs. California (11-25-23)	42:28, Sahvir Wheeler, Washington (11-19-23)

TEAM SUPERLATIVES

CDCII III: I	CDCILI		0	0
SDSU High	SDSU Low	Category	Opponent High	Opponent Low
100, vs. Washington (11-19-23)	63 - 2x; last: vs. UC Irvine (12-9-23)	Points Scored	97, Washington (11-19-23)	47, Fresno State* (1-3-24)
33, vs. Saint Katherine (12-19-23)	18, vs. UC Irvine (12-9-23)	Field Goals	36, Washington (11-19-23)	17, Point Loma Nazarene (11-27-23)
72, vs. Saint Katherine (12-19-23)	47, vs. UC Irvine (12-9-23)	Field Goals Attempted	72, California (11-25-23)	49, Stanford (12-21-23)
.526, vs. Fresno State* (1-3-24)	.351, vs. California (11-25-23)	FG Percentage	.529, Washington (11-19-23)	.293, Point Loma Nazarene (11-27-23)
9 - 3x; last: vs. Washington (11-19-23)	5 - 4x; last: vs. UNLV* (1-6-24)	3-Point Field Goals Made	10 - 3x; last: Saint Katherine (12-19-23)	3, Stanford (12-21-23)
31, vs. Cal State Fullerton (11-6-23)	14, vs. Saint Mary's (11-17-23)	3-Point Field Goals Attempted	38, California (11-25-23)	15, Fresno State* (1-3-24)
.429, vs. Saint Mary's (11-17-23)	.227, vs. Fresno State* (1-3-24)	3-Point Field Goal Percentage	.412, Long Beach State (11-14-23)	.150, Stanford (12-21-23)
31 - 2x; last: vs. California (11-25-23)	3, at UC San Diego (12-1-23)	Free Throws Made	23- 2x; last: San Jose State* (1-9-24)	5, Fresno State* (1-3-24)
41, vs. Washington (11-19-23)	4, at UC San Diego (12-1-23)	Free Throws Attempted	31 - 2x; last: New Mexico* (1-13-24)	7, UC San Diego (12-1-23)
.900, vs. Saint Katherine (12-19-23)	.550, at New Mexico* (1-13-24)	Free Throw Percentage	1.000, Saint Katherine (12-19-23)	.333, Fresno State* (1-3-24)
19, vs. Saint Katherine (12-19-23)	5, vs. UC Irvine (12-9-23)	Offensive Rebounds	21, California (11-25-23)	3, Long Beach State (11-14-23)
33, vs. Point Loma Nazarene (11-27-23)	22, vs. Long Beach State (11-14-23)	Defensive Rebounds	33, New Mexico* (1-13-24)	17 - 2x; last: UNLV* (1-6-24)
50, vs. Saint Katherine (12-19-23)	31, vs. UC Irvine (12-9-23)	Total Rebounds	52, California (11-25-23)	24, Long Beach State (11-14-23)
22 - 2x: last: at New Mexico* (1-13-24)	11, at UC San Diego (12-1-23)	Fouls	27, Washington (11-19-23)	10, UC San Diego (12-1-23)
1 - 2x; last: at Grand Canyon (12-5-23)	0 - 13x; last: at San Jose State* (1-9-24)	Fouled Out	2 - 3x; last: UNLV* (1-6-24)	0 - 9x; last: New Mexico* (1-13-24)
20, vs. Long Beach State (11-14-23)	7, vs. California (11-25-23)	Assists	27, Washington (11-19-23)	7 - 2x; last: Fresno State* (1-3-24)
18, vs. Long Beach State (11-14-23)	5, vs. California (11-25-23)	Turnovers	18 - 3x; last: Saint Katherine (12-19-23)	4, UC San Diego (12-1-23)
7, vs. Saint Mary's (11-17-23)	1 - 3x; last: at New Mexico* (1-13-24)	Blocked Shots	14, New Mexico* (1-13-24)	0, San Jose State* (1-9-24)
12, vs. Cal State Fullerton (11-6-23)	2, at UC San Diego (12-1-23)	Steals	12, Long Beach State (11-14-23)	3 - 4x; last: San Jose State* (1-9-24)
	<u> </u>		· •	
52 (1st), vs. Saint Katherine (12-19-23)	24 (1st), vs. California (11-25-23)	Points/Half	48 (2nd), New Mexico* (1-13-24)	21 - 2x: last: (2nd), Fresno State* (1-3-24)
.594, vs. Saint Mary's (11-17-23)	.222 (2nd), vs. California (11-25-23)	FG Percentage/Half	.600 (2nd), Grand Canyon (12-5-23)	.241 (1st), Point Loma Nazarene (11-27-23)
5, vs. Long Beach State (11-14-23)	2 - 2x; last: vs. California (11-25-23)	Double-Figure Scorers	5 - 2x; last: Washington (11-19-23)	1, Fresno State* (1-3-24)
+25, vs. Saint Katherine (12-19-23)	-14, vs. California (11-25-23)	Rebound Margin	+14, California (11-25-23)	-25, Saint Katherine (12-19-23)
+30, vs. Saint Katherine (12-19-23)	-7, at Grand Canyon (12-5-23)	Halftime Scoring Margin	7, Grand Canyon (12-5-23)	-30, Saint Katherine (12-19-23)

BIGGEST LEADS/TIME IN LEAD/SPECIALTY STATISTICS

				SDSU Big	Opp Big			SDSU in	Opp in		Po	int	Off	TOs	2nd	Ch.	Bei	nch
Date	Opponent	SI	DSU Result	Lead	Lead	Ties	LC	Lead	Lead	Tied	SD	Орр	SD	Орр	SD	Орр	SD	Орр
Nov. 6	CAL STATE FULLERTON	W	83-57	27	0	1	0	! 39:18	0:00	0:42	36	30	22	16	7	12	7	17
Nov. 10	at Brigham Young	L	65-74	7	11	6	9	16:49	20:07	3:04	22	26	10	11	8	6	9	42
Nov. 14	LONG BEACH STATE	W	88-76	16	0	1	0	! 38:19	0:00	1:41	38	34	19	20	13	5	8	27
Nov. 17	#vs. Saint Mary's	W	79-54	28	6	6	8	22:38	14:01	3:21	44	30	11	11	12	11	12	11
Nov. 19	#vs. Washington	W	ot-100-97	12	7	11	13	22:45	15:46	6:29	28	46	22	13	17	12	15	17
Nov. 25	^vs. California	W	ot-76-67	12	5	7	5	35:34	2:58	6:28	14	26	15	8	7	8	17	11
Nov. 27	POINT LOMA NAZARENE	W	71-51	26	4	0	1	! 35:30	3:06	1:24	36	14	14	4	4	5	23	8
Dec. 1	at UC San Diego	W	63-62	2	14	6	3	0:28	35:38	3:54	32	18	10	13	13	0	8	10
Dec. 5	at Grand Canyon	L	73-79	3	13	7	10	4:17	32:58	2:45	20	26	11	5	9	16	17	3
Dec. 9	UC IRVINE	W	63-62	16	6	4	5	24:05	13:10	2:45	18	30	10	13	9	20	29	26
Dec. 19	SAINT KATHERINE	W	91-57	37	7	1	1	34:15	4:34	1:11	46	12	33	2	19	2	42	4
Dec. 21	STANFORD	W	74-60	15	5	9	10	22:52	11:16	5:52	32	28	15	6	10	4	20	10
Dec. 29	at Gonzaga	W	84-74	15	8	8	6	! 24:11	12:49	3:00	40	36	21	19	10	11	32	11
Jan. 3	*FRESNO STATE	W	74-47	31	2	0	3	! 38:33	0:39	0:48	38	30	18	12	9	9	24	15
Jan. 6	*UNLV	W	72-61	16	0	0	0	! 39:11	0:00	0:49	28	28	13	19	10	11	18	12
Jan. 9	*at San Jose State	W	81-78	8	3	14	15	23:08	8:42	8:10	38	24	14	6	18	9	12	9
Jan.13	*at New Mexico	L	70-88	12	22	1	3	13:16	25:00	11:44	32	38	11	16	12	15	31	18

Caps denotes home game. ! - Game in which San Diego State never trailed in the second half. D - Game what was played during the day (tip prior to 5 p.m. local time). # - Continental Tire Main Event (T-Mobile Arena; Las Vegas, Nev.). ^ - SoCal Showcase (The Pavillion; San Juan Capistrano, Calif.). * — Mountain West Game. + - Mountain West Men's Basketball Championship (Thomas & Mack Center; Las Vegas, Nevada).

LARGEST LEADS/DEFICITS

LEADS AND DEFICITS	SEASON	MOUNTAIN WEST GAME
SDSU Biggest Halftime Lead	30, vs. Saint Katherine (12-19-23)	13, vs. Fresno State (1-3-24)
SDSU Biggest Halftime Lead Lost	9, vs. UC Irvine (12-9-23)	
SDSU Biggest Halftime Lead Lost in a Loss		
SDSU Biggest Halftime Deficit	7, at Grand Canyon (12-5-23)	3, at New Mexico (1-13-24)
SDSU Biggest Halftime Deficit Overcome	7, at Grand Canyon (12-5-23)	
SDSU Biggest Halftime Deficit Overcome for Victory	1, at UC San Diego (12-1-23)	
SDSU Biggest Lead	37, vs. Saint Katherine (12-19-23)	31, vs. Fresno State (1-3-24)
SDSU Biggest Lead Lost	16, vs. UC Irvine (12-9-23)	12, at New Mexico (1-13-24)
SDSU Biggest Lead Lost in a Loss	7, at Brigham young (11-10-23)	12, at New Mexico (1-13-24)
SDSU Biggest Deficit	14, at UC San Diego (12-1-23)	22, at New Mexico (1-13-24)
SDSU Biggest Deficit Overcome	14, at UC San Diego (12-1-23)	3, at San Jose State (1-9-24), at New Mexico (1-13-24)
SDSU Biggest Deficit Overcome in a Victory	14, at UC San Diego (12-1-23)	3, at San Jose State (1-9-24)

LARGEST SAN DIEGO STATE RUNS (runs of at least 10-0)

					SDSU First	Opponent	SDSU	SDSU	SDSU	Opp.	Opp.	Opp.	San Diego State
Date	Opponent	Run	H Tir	<u>ne Elapsed</u>	Scored	Scored	FGM-A	3FG-A	FTM-A	FGM-A	3FG-A	FTM-A	Points By:
Nov. 6	CAL STATE FULLERTON	14-0	1st	4:42	19:18	14:36	5-8	2-4	2-3	0-9	0-5	0-0	LeDee 6, Saunders, 5, Waters 3
Nov 14	LONG BEACH STATE	10-0	1st	1:56	12:14	10:18	4-4	2-2	0-1	0-2	0-0	0-0	Butler 5, Parrish 3, Pal 2
Nov. 17	#vs. Saint Mary's	11-0	2nd	3:28	16:38	13:10	4-5	1-1	2-2	0-4	0-3	0-1	LeDee 8, Waters 3
		14-0	2nd	3:47	6:49	3:02	5-5	1-1	0-0	0-7	0-4	0-0	LeDee 5, Trammell 3, Butler 2,
													Saunders 2, Waters 2
Nov. 27	POINT LOMA NAZARENE	14-0	1st	3:59	17:35	13:36	6-7	4-4	0-0	0-6	0-5	0-0	Waters 8, LeDee 5, Butler 3
		10-0	2nd	6:22	11:29	5:07	4-11	4-7	0-0	0-10	0-5	0-0	Trammell 5, Waters 3, Butler 2
Dec. 1	at UC San Diego	13-0	2nd	5:13	6:57	1:46	5-7	2-3	1-1	0-8	0-4	0-0	Butler 8, Parrish 3, LeDee 2
Dec. 9	UC IRVINE	11-0	1st/2nd	4:26	1:27/1st	17:01/2nd	3-6	1-2	2-2	0-8	0-5	0-0	Saunders 7, Johnson Jr. 2, Trammell 2
Dec. 19	SAINT KATHERINE	20-0	1st	6:54	11:22	4:28	9-18	2-6	0-0	0-9	0-6	0-0	Waters 8, Heide 4, Pal 4, LeDee 2,
													Saunders 2
		12-0	1st/2nd	5:01	3:10/1st	18:09/2nd	3-6	0-1	6-7	0-5	0-1	0-0	Waters 4, Butler 2, Pal 2, Saunders 2,
													Trammell 2
Dec. 21	STANFORD	11-0	2nd	4:16	18:37	14:21	5-8	0-2	1-2	0-5	0-3	0-0	LeDee 5, Waters 4, Butler 2
Dec. 29	at Gonzaga	10-0	1st	2:17	13:22	11:05	3-4	2-2	2-2	0-2	0-1	0-0	Trammell 6, LeDee 2, Parrish 2
		11-0	1st/2nd	2:55	1:25/1st	18:30/2nd	5-7	1-3	0-0	0-4	0-2	0-0	Butler 4, Trammell 3, Saunders 2,
													Waters 2
Jan. 3	*FRESNO STATE	12-0	2nd	3:50	18:08	14:18	5-5	1-1	1-1	0-6	0-2	0-0	Butler 7, LeDee 5
Jan. 6	*UNLV	10-0	1st	4:01	16:36	12:35	3-5	1-2	3-3	0-7	0-4	0-0	LeDee 4, Butler 3, Byrd 3

Caps denotes home game. D - Game what was played during the day. # - Continental Tires Main Event (T-Mobile Arena; Las Vegas, Nev.). ^ - SoCal Showcase (The Pavillion; San Juan Capistrano, Calif.). * — Mountain West Game. + - Mountain West Men's Basketball Championship (Thomas & Mack Center; Las Vegas, Nevada).

MISCELLANEOUS STATISTICS

	SDSU Team	Leader		Games With					Double-Doubles-	
SEASON	Points	Rebounds	Assists	10+ Pts	20+Pts	30+Pts	10+Rebs	10+Ast	Point/Reb.	Point/Ast.
ALGER, Cade										
BUTLER, Lamont	1		10	6						
BYRD, Miles			1	1						
DAVIS, BJ										
GWATH, Magoon										
HEIDE, Miles		2								
JOHNSON JR., Demarshay										
LAWIN, Cam										
LEDEE, Jaedon	12	12	2	16	10	2	8		8	
PAL, Jay	1			3						
PARRISH, Micah	1	2	3	11			1		1	
RAAD, Ryan										
SAUNDERS, Elijah			2	3						
SCHWARZ, Ryan										
TRAMMELL, Darrion			5	6						
WATERS, Reese	2	3		11	2		1		11	

440000	SDSU/Team	n Leader		Games With -					Double-Doubles-	
CAREER	Points	Rebounds	Assists	10+ Pts	20+Pts	30+Pts	10+Rebs	10+Ast	Point/Reb.	Point/Ast.
ALGER, Cade										
BUTLER, Lamont	7		32	32	1					
BYRD, Miles			1	1						
DAVIS, BJ										
GWATH, Magoon										
HEIDE, Miles		2								
JOHNSON JR., Demarshay										
LAWIN, Cam										
LEDEE, Jaedon	17	25	3	35	13	2	12		10	
PAL, Jay	10	22	3	30	3		8		7	
PARRISH, Micah	3	4	4	53	3		6		5	
RAAD, Ryan										
SAUNDERS, Elijah		1	2	3						
SCHWARZ, Ryan										
TRAMMELL, Darrion	6		23	73	26	5		1		
WATERS Reese	6	3	1	27	3		1		1	

SEASON BESTS

DUNKS	Season	Gm. High
Jaedon LeDee	10	2
Elijah Saunders	6	2
Lamont Butler	5	2
Miles Heide	4	2
Jay Pal	3	1
Micah Parrish		2
Reese Waters		1
Miles Byrd	1	1
Demarshay Johnson Jr.	1	1
TOTAL	34	2
TOP SCORING PERFORMANCES		
Jaedon LeDee vs. Washington (11-19-23)		34
Jaedon LeDee at San Jose State (1-9-24)		31
Jaedon LeDee vs. Long Beach State (11-14-23)		27
Jaedon LeDee vs. Cal State Fullerton (11-6-23)		27
Jaedon LeDee vs. Saint Mary's (11-17-23)		25
Jaedon LeDee at Grand Canyon (12-5-23)		24
Reeese Waters vs. California (11-25-23)		24
Reese Waters at Gonzaga (12-29-23)		22
Jaedon LeDee vs. *Fresno State (1-3-24)		21
Jaedon LeDee at Brigham Young (11-10-23) Jaedon LeDee vs. *UNLV (1-6-24)		21
Jaedon LeDee vs. *UNLV (1-6-24)		20
Jaedon LeDee at Gonzaga (12-29-23)		20
Jaedon LeDee vs. California (11-25-23)		19
Reese Waters vs. Saint Mary's (11-17-23)		19
Lamont Butler vs. Stanford (12-21-23)		18
Darrion Trammell at Gonzaga (12-29-23) Jaedon LeDee vs. Saint Katherine (12-19-23)		17
Jaedon LeDee vs. Saint Katherine (12-19-23)		17
Micah Parrish vs. Cal State Fullerton (11-6-23)		17
Lamont Butler at San Jose State (1-9-24)		16
Jaedon LeDee vs. Stanford (12-21-23)		16

Elijah Saunders vs. Washington (11-19-23)16
TOP REBOUNDING PERFORMANCES Jaedon LeDee vs. Washington (11-19-23)
Jaedon LeDee vs. Washington (11-19-23)
Jaedon LeDee vs. Point Loma Nazarene (11-27-23)13
Reese Wateres vs. UC Irvine (12-9-23)
Jaedon LeDee vs. *UNLV (1-6-24)11
Jaedon LeDee vs. Long Beach State (11-14-23)11
Jaedon LeDee at San Jose State (1-9-24)10
Jaedon LeDee at Grand Canyon (12-5-23)
Jaedon LeDee at UC San Diego (12-1-23)10
Micah Parrish at UC San Diego (12-1-23)10
Jaedon LeDee vs. Cal State Fullerton (11-6-23)10
Reese Waters at New Mexico (1-13-24)9
Jay Pal at San Jose State (1-9-24)9
Miles Heide vs. Saint Katherine (12-19-23)9
Demarshay Johnson Jr. vs. Saint Katherine (12-19-23)8
Elijah Saunders vs. Washington (11-19-23)8
Jaedon LeDee vs. Saint Mary's (11-17-23)8
TOP ASSISTS PERFORMANCES
Lamont Butler vs. Cal State Fullerton (11-6-23)7
Lamont Butler at Grand Canyon (12-5-23)
Darrion Trammell vs. Long Beach State (11-14-23)6
Lamont Butler at New Mexico (1-13-24)
Lamont Butler at UC San Diego (12-1-23)5
Darrion Trammell at IIC San Diego (12-1-23)
Darrion Trammell at UC San Ďiego (12-1-23)
2
TOP 3-POINT FG PERFORMANCES
Micah Parrish vs. Cal State Fullerton (11-6-23)5

Miles Byrd at New Mexico (1-13-24)... Reese Waters at Gonzaga (12-29-23)...

Darrion Trammell at Gonzaga (12-29-23) Lamont Butler vs. Stanford (12-21-23)	3
Reese Waters vs. Saint Katherine (12-19-23)	
Elijah Saunders at UC San Diego (12-1-23)	
Elijah Saunders vs. Washington (11-19-23)	
Reese Waters vs. Point Loma Nazarene (11-27-23)	
Reese Waters vs. Saint Mary's (11-17-23)	
Reese Waters vs. Long Beach State (11-14-23)	3

.13
8
4
5
3
8 4 5 3

^{* -} conference game. ^ - conference tournament game. red - career high

SEASON/CAREER HIGHS

#2 • CADE ALGER

	Season	Career
Points	2 vs. Saint Katherine, 12-19-23	6 vs. Wyoming*, 1-30-21
Rebounds	2 vs. Saint Katherine, 12-19-23	2 - 3x; last: vs. Saint Katherine, 12-19-23
Assists	1 vs. Saint Katherine, 12-19-23	1 vs. Saint Katherine, 12-19-23
Steals		1 - 2x; last: vs. Long Beach State, 11-30-21
Blocked Shots		1 vs. UNLV*, 1-24-22
Minutes	7:50 vs. Saint Katherine, 12-19-23	7:50 vs. Saint Katherine, 12-19-23
10+ Scoring Games		

#3 • MICAH PARRISH (+ - at Oakland)

	Season	Career
Points	17 vs. Cal State Fullerton, 11-6-23	20 - 3x; last Wright State+, 3-3-22
Rebounds	10 at UC San Diego, 12-1-23	12 - 3x; last: at West Virginia+, 11-9-21
Assists	4 - 2x; last: vs. PLNU, 11-27-23	4 - 7x; last: vs. PLNU, 11-27-23
Steals	4 - 3x; last: at Grand Canyon, 12-5-23	4 - 10x; last: at Grand Canyon, 12-5-23
Blocked Shots	2 vs. Long Beach State, 11-14-23	2 - 8x; last: vs. Long Beach State, 11-14-23
Minutes	37:11, vs. Washington, 11-19-23	48:09 at Milwaukee+, 2-20-21
20+ Scoring Games	<u> </u>	3 times (1-2)
10+ Scoring Games	11 times (10-1)	53 times (34-19)
10+ Rebounding Games	1 time (1-0)	6 times (1-5)
Double Doubles	1 time (1-0)	5 times (1-4)

#4 • JAY PAL (+- at Campbell. ^ - at Jacksonville State)

	Season	Career
Points	15 vs. UC Irvine, 12-9-23	26 vs. UNC Ashville+, 3-5-23
Rebounds	9 at San Jose State*, 1-9-24	12 at Radford+, 2-25-23
Assists	3 vs. Long Beach State, 11-14-23	5 vs. Tennessee State^, 1-14-21
Steals	1 at Brigham Young, 11-10-23	4 vs. Jacksonville+, 11-23-22
Blocked Shots	2 - 4x; last: at San Jose State*, 1-9-24	4 - 2x: last: vs. Jacksonville+, 11-23-22
Minutes	26:07 at Gonzaga, 12-29-23	41 vs. Charleston Southern+, 1-21-23
20+ Scoring Games	<u> </u>	3 times (2-1)
10+ Scoring Games	2 times (2-0)	29 times (16-13)
10+ Rebounding Games		8 times (4-4)
Double Doubles		7 times (3-4)

#5 • LAMONT BUTLER

	Season	Career
Points	18 vs. Stanford, 12-21-23	23 at Wyoming*, 1-7-23
Rebounds	4 - 2x; last: vs. California, 11-25-23	7 vs. UNLV*, 2-11-23
Assists	7 vs. Cal State Fullerton, 11-6-23	7 - 2x; last: vs. Cal State Fullerton, 11-6-23
Steals	5 vs. Washington, 11-19-23	6 vs. Brigham Young, 11-11-22
Blocked Shots	1 - 3x; last: vs. Washington, 11-19-23	1 - 11x; last: vs. Long Beach State, 11-14-23
Minutes	33:54 vs. Long Beach State, 11-14-23	36:12 at Utah State*, 2-8-23
20+ Scoring Games	-	1 time (1-0)
10+ Scoring Games	5 times (5-0)	31 times (26-5)

#8 • CAM LAWIN

	Season	Career
Points	6 vs. Saint Katherine, 12-19-23	6 vs. Saint Katherine, 12-19-23
Rebounds	1 vs. Fresno State*, 1-3-24	1 vs. Fresno State*, 1-3-24
Assists	1 vs. Cal State Fullerton, 11-6-23	1 vs. Cal State Fullerton, 11-6-23
Steals		
Blocked Shots		
Minutes	6:29 vs. Saint Katherine, 12-19-23	6:29 vs. Saint Katherine, 12-19-23
10+ Scoring Games	·	·

#10 • BJ DAVIS

	Season	Career
Points	5 vs. Saint Katherine, 12-19-23	5 vs. Saint Katherine, 12-19-23
Rebounds	2 - 2x; last: vs. Fresno State*, 1-3-24	2 - 2x; last: vs. Fresno State*, 1-3-24
Assists	1 vs. Saint Katherine, 12-19-23	1 vs. Saint Katherine, 12-19-23
Steals	2 vs. Point Loma Nazarene, 11-27-23	2 vs. Point Loma Nazarene, 11-27-23
Blocked Shots	1 vs. Fresno State*, 1-3-24	1 vs. Fresno State*, 1-3-24
Minutes	13:38 vs. Cal State Fullerton, 11-6-23	13:38 vs. Cal State Fullerton, 11-6-23
10+ Scoring Games		•

#11 • DEMARSHAY JOHNSON JR.

	Season	Career
Points	2 - 2x; last: vs. Saint Katherine, 12-19-23	8 vs. Occidental, 12-2-22
Rebounds	8 vs. Saint Katherine, 12-19-23	8 vs. Saint Katherine, 12-19-23
Assists	1 vs. UC Irvine, 12-9-23	1 - 2x; last: vs. UC Irvine, 12-9-23
Steals	2 vs. Saint Katherine, 12-19-23	2 vs. Saint Katherine, 12-19-23
Blocked Shots	2 vs. Saint Katherine, 12-19-23	2 vs. Saint Katherine, 12-19-23
Minutes	16:39 vs. UC Irvine, 12-9-23	16:39 vs. UC Irvine, 12-9-23
10+ Scoring Games		·

#12 • DARRION TRAMMELL (+ - at Seattle U)

	Season	Career
Points	17 at Gonzaga, 12-29-23	39 vs. Abilene Christian+, 3-11-22
Rebounds	4 vs. Fresno State*, 1-3-24	8 vs. Utah Valley+, 1-12-22
Assists	6 vs. Long Beach State, 11-14-23	13 vs. Portland+, 12-30-20
Steals	3 vs. Point Loma Nazarene, 11-27-23	6 - 3x; last: at Stanford, 11-15-22
Blocked Shots	1 at Gonzaga, 12-29-23	2 - 2x; last: vs. UNLV*, 2-11-23
Minutes	33:54 vs. Long Beach State, 11-14-23	41 at Cal Baptist+, 1-17-22
30+ Scoring Games		5 times (2-3)
20+ Scoring Games		26 times (15-11)
10+ Scoring Games	6 times (4-2)	73 times (50-23)
10+ Assist Games		1 time (1-0)
Double Doubles		1 time (1-0)

#13 • JAEDON LeDEE (+- at Ohio State)

Season	Career		
34 vs. Washington, 11-19-23	34 vs. Washington, 11-19-23		
17 vs. Washington, 11-19-23	17 vs. Washington, 11-19-23		
4, at New Mexico*, 1-13-24	4, at New Mexico*, 1-13-24		
3 - 2x; last: vs. UNLV*, 1-6-24	3 - 4x; last: vs. UNLV*, 1-6-24		
2 at UC San Diego, 12-1-23 4 vs. Purdue Fort Wayne+, 1			
42:22 vs. California, 11-25-23	40:56 vs. Washington, 11-19-23		
2 times (2-0)	2 times (2-0)		
10 times (8-2)	13 times (10-3)		
16 times (13-3)	35 times (28-7)		
10+ Rebounding Games 8 times (7-1) 12 times (1)			
8 times (7-1)	10 times (9-1)		
	34 vs. Washington, 11-19-23 17 vs. Washington, 11-19-23 4, at New Mexico*, 1-13-24 3 - 2x; last: vs. UNLV*, 1-6-24 2 at UC San Diego, 12-1-23 42:22 vs. California, 11-25-23 2 times (2-0) 10 times (8-2) 16 times (13-3) 8 times (7-1)		

#14 • REESE WATERS (+- at Southern California)

	Season	Career	
Points	24 vs. California, 11-25-23	24 vs. California, 11-25-23	
Rebounds	12 vs. UC Irvine, 12-9-23	12 vs. UC Irvine, 12-9-23	
Assists	3 - 2x; last: vs. Stanford, 12-21-23	4 - 2x; last: vs. Utah+, 1-14-23	
Steals	2 - 4x; last: at Gonzaga, 12-29-23	3 - 2x; last: at Washington State+, 12-4-21	
Blocked Shots	2 at Brigham Young, 11-10-23	2 - 5x; last: at Brigham Young, 11-10-23	
Minutes	39:55 vs. California, 11-25-23	40 vs. Tennessee+, 11-24-22	
20+ Scoring Games	2 time (2-0)	3 times (3-0)	
10+ Scoring Games	11 times (9-2)	27 times (20-7)	
10+ Rebounding Games	1 time (1-0)	1 time (1-0)	
Double Doubles	1 time (1-0)	1 time (1-0)	

#21 • MILES BYRD

	Season	Career	
Points	13 at New Mexico*, 1-13-24	13 at New Mexico*, 1-13-24	
Rebounds	6 vs. Saint Katherine, 12-19-23	6 vs. Saint Katherine, 12-19-23	
Assists	4 vs. Saint Mary's, 11-17-23	6 vs. Occidental, 12-2-22	
Steals	2 - 4x; last: at New Mexico*, 1-13-24	2 - 4x; last: at New Mexico*, 1-13-24	
Blocked Shots	1 - 3x; last: vs. UNLV*, 1-6-24	1 - 3x; last: vs. UNLV* 1-6-24	
Minutes	22:57 at Gonzaga, 12-29-23	22:57 at Gonzaga, 12-29-23	
10+ Scoring Games	1 time (0-1)	1 time (0-1)	

#24 • RYAN SCHWARZ

	Season	Career	
Points			
Rebounds	1 vs. Saint Katherine, 12-19-23	1 vs. Saint Katherine, 12-19-23	
Assists			
Steals			
Blocked Shots			
Minutes	8:59 vs. Saint Katherine, 12-19-23	8:59 vs. Saint Katherine, 12-19-23	
10+ Scoring Games		·	

 $^{^*}$ - Mountain West game; $^\wedge$ - Mountain West Tournament game.

SEASON/CAREER HIGHS

#25 • ELIJAH SAUNDERS

	Season	Career	
Points	16 vs. Washington, 11-19-23	16 vs. Washington, 11-19-23	
Rebounds	8 vs. Washington, 11-19-23	8 - 2x; last: vs. Washington, 11-19-23	
Assists	3 vs. Saint Katherine, 12-19-23	3 - 3x; last: vs. Saint Katherine, 12-19-23	
Steals	4 at Brigham Young, 11-10-23	4 at Brigham Young, 11-10-23	
Blocked Shots	4 vs. Saint Mary's, 11-17-23	4 vs. Saint Mary's, 11-17-23	
Minutes	35:23 vs. Washington, 11-19-23	35:23 vs. Washington, 11-19-23	
10+ Scoring Games	3 times (3-0)	3 times (3-0)	

#40 • MILES HEIDE

	Season	Career	
Points	5 vs. Fresno State*, 1-3-24	5 vs. Fresno State*, 1-3-24	
Rebounds	9 vs. Saint Katherine, 12-19-23	9 vs. Saint Katherine, 12-19-23	
Assists	2 vs. Long Beach State, 11-14-23	2 vs. Long Beach State, 11-14-23	
Steals	3 vs. Long Beach State, 11-14-23	3 vs. Long Beach State, 11-14-23	
Blocked Shots	3 vs. UC Irvine, 12-9-23	3 vs. UC Irvine, 12-9-23	
Minutes	16:32 vs. Stanford, 12-21-23	16:32 vs. Stanford, 12-21-23	
10+ Scoring Games			

^{* -} Mountain West game; ^ - Mountain West Tournament game.

MISCELLANEOUS STATISTICS

San Diego State's Record When...

	2023-24	Dutcher	SDSU	No.
Category Home	Season 8-0	Era 91-10	Streak Won 14	Note SDSU is 45-2 in its last 47, 63-5 in its last 68 and 72-6 in its last 78 home games; 16-game homecourt win streak snapped vs. New Mexico (1-14-23)
Away	3-3	42-26	Lost 1	SDSU is 34-12 in its last 46 road games and 97-55 in its last 152 road games; Aztecs are 94-45 in last 139 road games vs. non-AP top 25 teams.
Neutral	3-0	32-14	Won 3	Aztecs have won 65 of the last 96 games at neutral sites (65-31); 8-game win streak snapped by Connecticut (4-3-23); Won six of last 12 meetings with AP Top 25 teams
C . F		110.00		CDCII: 000 CD: 1 1007 1 1 1 1 1 1 1 1 1
Scoring First Opponent Scores First	6-2 8-1	110-22 55-26	Lost 1 Won 4	SDSU is 228-58 in its last 286 games in which it has scored first. Last loss: at New Mexico, 1-13-24 SDSU is 44-14 in its last 58 and 126-52 in its last 178 games in which the opponent has scored first
Leading at Half	13-0	148-16	Won 19	SDSU is 44-14 in its last 36 and 126-32 in its last 125 and 211-24 in its last 235 games when ahead at half; 156-8 in last 164 at home when leading at half
Trailing at Half	1-3	22-31	Lost 2	SDSU is 27-43 the last 70 times trailing at the half and 53-72 since the start of '10-11
Tied at Half		1-3	Lost 1	SDSU is 8-6 in last 14 games that have been tied at half
1 h	10.0	140.10	W 10	W 40 (1-4574)
Leading with 5:00 Left Trailing with 5:00 Left	12-0 2-3	148-10 13-36	Won 19 Lost 2	Won 401 of last 415; 164-game win streak snapped vs. Boise (2-27-16); Last loss before 164-game win streak: at WYO (1-9-10); 37-game streak snapped vs. Creighton (3-17-22) SDSU is 20-79 in its last 99; 2023-24 wins: at UC San Diego (12-1-23), vs. UC Irvine (12-9-23)
Tied with 5:00 Left	Z-3	4-4	Won 1	SDSU is 7-7 in last 14 outings
In Overtime	2-0	5-2	Won 3	SDSU is 26-3 in its last 29 in OT; Last loss: vs. Arkansas (11-23-22); Won last nine OT home games
SDSU Outrebounds Opp.	10-0	120-12	Won 21	SDSU is 72-3 in its last 75; 89-4 in its last 93; 151-19 in its last 170 and 261-38 in its last 299 games
SDSU is Outrebounded SDSU Commits Fewer TOs	2-3 8-2	37-38 113-28	Lost 1 Won 5	SDSU is 27-23 in its last 50 and 77-68 in its last 145 games when outrebounded; Last win: at Gonzaga (12-29-23) SDSU is 85-16 in its last 101 and 158-29 in its last 187 when committing fewer turnovers. Last loss: at Grand Canyon (12-5-23)
Opp. Commits Fewer TOs	3-1	38-25	Lost 1	SDSU is 101-59 in its last 160 games when committing more turnovers; Last win: vs. UNLV (1-6-24)
SDSU More FT Attempts	9-0	111-8	Won 31	SDSU is 82-3 in its last 85 and 249-33 in its last 282 games in the category. Last loss: vs. Arizona (11-22-22)
Opp. More FT Attempts	3-3	50-36	Lost 1	SDSU is 93-67 in its last 160 games in this category. Last win: vs. Fresno State (1-3-24)
CDCII Charas Dattar than One	11.1	124.0	W 10	CDCU : F2 0 :: hea F4 107 F :: hea 110 127 0 :: hea 144 027 10 :: hea 214 :: he F6 each head on a Disher Weet (11 10 22)
SDSU Shoots Better than Opp. Opp. Shoots Better than SDSU	11-1 3-2	134-9 31-41	Won 10 Lost 1	SDSU is 53-3 in last 56; 107-5 in last 112; 137-9 in last 146; 297-19 in last 316 with higher FG pct. Last loss: at Brigham Young (11-10-23) SDSU is 63-89 since the start of '10-11 when the opponent has a higher FG pct.; Last win: vs. UC Irvine (12-9-23)
SDSU Shoots 50% or Better	3-2	56-1	Won 44	70-game win streak snapped at California (12-8-18). Have won 97 straight at home when FG pct. >= 50.0 pct. (last loss: UNLV, 1-26-02)
SDSU Shoots Between 40-50%	9-3	77-26	Lost 1	Since March 3, 2010, SDSU is 173-44 overall and 93-11 at home
SDSU Shoots 40% or Less	1-0	31-23	Won 1	SDSU is 165-32 when shooting 38.9 pct. or better (since Jan. 31, 2015); SDSU is 124-9 since Feb. 22, 2012, at home, when shooting at least 38.9 pct.
o cl . 500/ p		5.10	W 0	
Opp. Shoots 50% or Better	2-0 3-3	5-13 54-28	Won 2 Lost 1	Last win: vs. Washington (11-19-23) Last loss: at New Mexico (1-13-24); Last win: at San Jose State (1-9-24)
Opp. Shoots Between 40-50% Opp. Shoots 40% or Less	8-0	106-9	Won 25	SDSU is 82-6 in last 88; 315-39 in last 354 times the opponent has shot 40 pct. or less; Last loss: vs. Arkansas (11-23-22)
Opp. Shoots 35% or Less	6-0	53-2	Won 17	Had won 35 straight until vs. Boise State (1-22-22); Prior last loss in the category was at CSU (2-25-17); SDSU 43-1 in last 44 gms. at Viejas dating back to 12-18-15 (GCU)
SDSU Bench Outscores Opp.	9-2	110-24	Lost 1	SDSU is 88-17 in its last 105 and 236-49 in this category since the beginning of the 2010-11 season; Aztecs are 204-45 in last 249 games
Opp. Bench Outscores SDSU	4-1	51-25	Won 3	SDSU is 107-58 in this category since the beginning of the 2010-11 season
SDSU Scores Less Than 60		4-17	Lost 1	SDSU is 27-45 in its last 72 games when scoring less than 60 pts; Last wins: vs. Creighton (3-26-23), at Fresno St. (2/15/23), vs. Fresno St. (3-10-22) - snapped 9-gm losing streak
SDSU Scores At Least 60 & Less Than 70	0 2-1	44-21	Won 2	SDSU is 100-44 in its last 144 games. Last loss: at Brigham Young (11-10-23); 18-4 since March 15, 2019 at home
SDSU Scores Between 70-79	6-2	62-9	Lost 1	SDSU is 64-9 in last 73, 151-17 in its last 168 when scoring 70-79; 31-game win streak snapped vs. Arizona (11-22-22); 109-8 at home in last 117
SDSU Scores Between 80-89	4-0	38-3	Won 31	SDSU is 59-5 in its last 64 games when scoring between 80-89 points
SDSU Scores Between 90-99 SDSU Scores 100+	1-0 1-0	15-0 2-0	Won 28 Won 28	The Aztecs have won 30 straight games and are 35-2 since 1999-2000 when scoring 90+ points The Aztecs have won 28 straight games when reaching triple digits. SDSU is 5-0 in games where it has scored 100+ points since the 1999-2000 season
7D30 3(0)63 100+	1-0	2-0	WOII ZU	The Aziets have won 20 shungin gunles when reducing hipse dights. 2000 is 200 in gunles where it has stored four points since the 1777-2000 season
Opp. Scores Less Than 50	2-0	18-1	Won 7	SDSU is 22-1 in last 23; 86-5 in last 91 in this category (losses: at UW, 12-7-14; vs. Wyo., 3-14-15; Little Rock, 11-21-15; vs. Boise 1-22-22)
Opp. Scores Less Than 60	4-0	87-7	Won 21	SDSU is 94-8 in its last 102 games in the category; Last loss: vs. Boise State (3-12-22)
Opp. Scores Between 50-59	4-0	67-5	Won 17	SDSU is 175-7 the last 182 & has won 18 straight home games when holding the opponent to 60 points or less (last loss: vs. Boise State, 1-22-22) SDSU is 82-8 in its last 90 games and 163-18 in last 181 games in this category
Opp. Scores Between 60-69	4-0	49-10	Won 7	SDSU is 32-4 in last 36 games; 104-32 in the category since the start of 2010-11 & 172-68 in the Dutcher/Fisher era.
Opp. Scores Between 70-79	3-2	27-17	Won 2	SDSU is 44-39 in its last 83 games when allowing between 70-79 points
Opp. Scores Between 80-89	0-1	1-13	Lost 6	SDSU is 3-17 since the beginning of the 2010-11 season in this category.
Opp. Scores Between 90-99	1-0	1-3	Won 1	SDSU snapped a 24-game losing streak in the category by winning at TCU (3-3-12); Last win: vs. Washington (11-19-23)
Opp. Scores 100+			Lost 9	The Aztecs are 0-3 in this category since the 1999-00 season.
Wearing Black	3-3	51-32	Lost 1	SDSU is 37-15 in last 52 and 94-63 in its last 157 in the black uniforms: Last worn at home: vs. Air Force (2-12-22)
Wearing Alternate Black (Red Writi	ng)	19-6	Lost 1	Worn for first time of season at Colorado St. (1-18-23; Last loss vs. Connecticut (4-3-23)
Wearing Red		2-0	Won 3	Aztecs are 17-5 in their last 22 when wearing red since the start of 2010-11; Last worn: vs. Nevada (1-18-20)
Wearing White	10-0	105-16	Won 23	Aztecs are 75-7 in last 82; Last worn on the road at Stanford (11-15-22); Last neutral: vs. California (11-25-23); 15-game win streak ended vs. Utah State (3-7-20)
Wearing Retro White Wearing Retro White Shorts		3-1 7-0	Won 2 Won 7	Wore vs. USD and vs. No. 2/3 Kansas in 2015-16; vs. Alabama State, Wyoming, Air Force in 2016-17; vs. Georgia and California, USU, CSU in 2017-18 Debuted vs. Colorado State (1-4-21)
Wearing Camouflage		7-0	Lost 1	SDSU lost to No. 9/9 Syracuse (11-11-12)
Wearing Pewter Gray			Won 2	Uniforms made its debut vs. USD (12-15-12); Also worn against UNLV (1-16-13), FS (2-9-13), BSU (3-13-13)
Wearing Turquoise	1-0	7-1	Won 1	Made its debut vs. Bakersfield (11-20-14); Also vs. SD Christian (11-18-15), vs. Savannah St. (11-28-16), vs. McNeese (11-17-17), vs. Jackson St. (11-27-18),
				vs. Tennessee State (11-25-19), vs. UC Irvine (11-27-20), vs. UT Arlington (11-20-21), vs. UC Irvine (11-29-22), vs. Saint Mary's (12-10-22), vs. Long Beach State (11-14-23)
On Monday	2-0	12-2	Won 2	Aztecs are 24-4 on Monday since the beginning of 2010-11. Last loss: vs. Connecticut (4-3-23) which snapped a 10-game win streak on the day
On Tuesday	3-1	27-10	Won 2	SDSU is 59-17 in its last 76 games played on Tuesday. Last loss: at 6rand Canyon (12-5-23)
On Wednesday	1-0	27-7	Won 6	SDSU is 42-11 in last 53 and 72-19 in its last 91 games played on Wednesday
On Thursday	1-0	20-3	Won 3	Aztecs played just 45 Thursday games since the start of the 2010-11 season and only once this regular season (12-21-23 vs. Stanford)
On Friday	3-1	22-6	Won 3	SDSU is 44-11 in its last 55 games played on the day
On Saturday On Sunday	3-1 1-0	47-21 9-1	Lost 1 Won 9	SDSU is 101-45 in its last 146 games played on Saturday The Aztecs have played only 32 Sunday games since the beginning of the 2010-11 campaign (22-8)
		,,		p
In November	6-1	36-9	Won 5	SDSU is 70-18 in November since the beginning of the 2010-11 campaign
In December	5-1	29-9	Won 4	The Azters are 73-18 in their last 91 games played in December. Last loss: at Grand Canyon (12-5-23)
In January	3-1	37-15	Lost 1	SDSU is 65-22 in last 87 and 81-26 in last 107 January games
In February In March		37-8 25-8	Lost 1 Won 8	SDSU is 64-21 in its last 85 games played during the month The Aztecs are 71-25 in their last 96 March games
In April		1-1	Lost 1	SDSU beat Florida Atlantic (4-1-23) in first-ever April game, but lost to Connecticut (4-3-23) in the national championship game