

SAN DIEGO STATE BASKETBALL

2019-20 Men's Basketball Prospectus

Mike May, Senior Associate Athletics Director/Communications & Media Relations • E-Mail: mmay@sdsu.edu • Office: 619.594.5547 • Cell: 619.957.8372 Richard Stern, Assistant Media Relations Director • E-Mail: rstern@sdsu.edu • Office: 619.594.5548 • Cell: 408-318-8111

TEAM INFORMATION

2018-19 Overall Record: 21-13 (H: 15-3, A: 4-7, N: 2-3) Mountain West Record / Finish: 11-7 (H: 8-1, A: 3-6) / 4th

2018-19 MW Tournament: Runner-up (2-1)

2018-19 Postseason: NA

2018-19 Final National Ranking: NA (AP) / NA (Coaches)

Starters Returning/Lost: 2/3

Returning: Nathan Mensah, Matt Mitchell

Lost: Jeremy Hemsley, Jalen McDaniels, Devin Watson

Letterwinners Returning/Lost: 7/3

Returning: (7) - Aguek Arop, Joel Mensah, Nathan Mensah, Matt Mitchell, Nolan Narain, Jordan Schakel, Adam Seiko

Lost: (3) - Jeremy Hemsley (graduation), Jalen McDaniels (turned pro), Devin Watson (graduation)

Newcomers: (7) - KJ Feagin (Santa Clara transfer), Malachi Flynn (Washington State transfer), Caleb Giordano (redshirt sophomore), Keshad Johnson (freshman), Mike Pope (freshman), Trey Pulliam (Navarro College (Texas) transfer), Yanni Wetzell (Vanderbilt transfer)

2018-19 RESULTS Date SDSU Opp. **Opponent (TV/Stream)** Result Arkansas-Pine Bluff W, 76-60 N.6 Texas Southern W, 103-64 <u>N.14</u> N.19 1/1 #vs. Duke (ESPN2) L, 64-90 N.20 #vs. Xavier (ESPN2) W, 79-74 N.21 #vs. Iowa State (ESPN2) L, 57-87 N.27 Jackson State (FOX Sports SD) W, 87-44 D.1 ^at Illinois State (ESPN3) W, 75-65 San Diego (STADIUM) L, 61-73 D.5 L, 83-89 at California (Pac-12 Network) D.8 W, 99-46 D.12 Cal State Dominguez Hills Brigham Young (CBS Sports Network) W, 90-81 D.22 D.29 Brown (FOX Sports SD) L, 61-82 CSUN W, 65-60 J.1 L, 64-88 J.5 *at Boise State (CBS Sports Network) J.8 *Wyoming (CBS Sports Network) W, 84-54 J.12 *at Air Force (ESPN3) L, 48-62 *New Mexico (CBS Sports Network) W, 97-77 J.15 L, 62-66 J.22 *at Fresno State (ESPNU) W, 94-77 J.26 *UNLV (CBS Sports Network) J.30 *Air Force (STADIUM) W, 66-51 F.2 *at San José State W, 67-56 F.5 *at New Mexico (ESPN2) L, 70-83 F.9 *Utah State (ESPN3) W, 68-63 F.12 *at Colorado State (ESPN2) W, 71-60 W, 71-65 F.16 *Boise State (CBS Sports Network) F.20 6/6 *Nevada (CBS Sports Network) W, 65-57 F.23 *at UNLV (ESPNU) W, 60-59 *at Utah State (CBS Sports Network) L, 54-70 E.26 *San José State (Fox Sports SD) W, 84-56 M.2 *Fresno State (CBS Sports Network) L, 74-76 M.6 *at Nevada (CBS Sports Network) L, 53-81 17/18 <u>M.9</u> +vs. [5] UNLV (CBS Sports Network) W, 63-55 <u>M.14</u> 14/17 +vs. [1] Nevada (CBS Sports Network) W, 65-56 M.15 +vs. [2] Utah State (CBS) M.16 L, 57-64

- Maui Jim Invitational (Lahaina Civic Center; Lahaina, Hawaii);

^ - Mountain West-Missouri Valley Challenge; * - Mountain West game;

+ - MW Championship (Thomas & Mack Center: Las Veaas, Nev.)

11-TIME MOUNTAIN WEST CHAMPIONS



SAN DIEGO STATE AZTECS

2018-19 Record: 21-13 (11-7 Mountain West) Head Coach: Brian Dutcher (Third Season) Career Record: 43-24, Record at SDSU: Same

PRESEASON NOTES

San Diego State preps for the 2019-20 campaign after finishing runner-up in the 2019 Mountain West Championship. The Aztecs have captured a league-high 11 conference titles and have finished champion or runner-up in 11-of-20 Mountain West Tournaments.

Entering the 2019-20 season, SDSU will look to return to the NCAA tournament after missing the postseason in 2019. The Aztecs' NCAA appearance in 2018 was their 12th postseason berth in the last 14 years (8 NCAA, 4 NIT).

Head coach Brian Dutcher is set for his third season after guiding San Diego State to a 21-13 record in 2018-19 and a career mark of 43-24. He is the only head coach in program history to record 20+ wins in each of his first two season.

In 2018, Dutcher was the only first-year head coach to lead his team to the NCAA Tournament and in the previous 96 seasons of SDSU basketball, no other coach has won more games and/or won a conference title in his initial season.

Dutcher is the only coach in program history (since 1921-22) to lead his team to 40 or more victories in his first two seasons as a major colleae program (Tim Vezie (1974-75 & 75-76) ranks second with 30 wins). Dutcher and Vezie are the only coaches to lead their programs to the NCAA Tournament in their first season coaching at San Diego State.

Dutcher welcomes back two returning starters in junior forward Matt Mitchell and sophomore forward Nathan Mensah. The pair played in all 34 games a year ago with Mitchell starting 33 times, and Mensah receiving the opening nod in each of the final 20 contests. The only other returners who have started a game for SDSU are junior guard Jordan Schakel, who got 16 starting assignments last year, and senior forward Nolan Narain, who made one start in 2017-18.

Schakel returns as one of the team's top three-point threats. The Torrance, Calif., native ranked second on the team last year in three-point makes (44) and led the team in three-point percentage (.415; min. 40 3-PT FGA), while playing in 28 games (23.3 mpg). Schakel averaged 7.4 points and 3.8 rebounds, and took areat care of the ball, committing 15 turnovers in 651 minutes. In two seasons, he has committed just 24 turnovers in 1,106 total minutes (less than one turnover (.086) per 40 minutes played).

In 2019-20, SDSU will replace its leader in scoring average (Devin Watson - 16.0), rebounding average (Jalen McDaniels - 8.3), assists (Watson - 142), steals (Jeremy Hemsley - 38), and minutes (Watson - 1,155) from last year's team.

SDSU has three Division I transfers on the 2019-20 roster. KJ Feagin (Santa Clara) & Yanni Wetzell (Vanderbilt) are grad transfers who will play immediately. Malachi Flynn (Washington State) sat out last season due to NCAA transfer rules and will have two seasons, beginning in 2019-20, to compete for the Aztecs.

San Diego State has lost three starters (Jeremy Hemsley, Jalen McDaniels & Devin Watson) from its 2018-19 squad that reached the championship game of the 2019 Mountain West Tournament. The impact of the loss of trio can not be underestimated. They provided SDSU with 56.9 percent of its scoring last season (1,389-of-2,437 points), 56.2 percent of its assists (274-of-487), 53.5 percent of its steals (105-of-196) and 39.6 percent of its rebounds (487-of-1228). In addition, McDaniels and Watson were selected to the 2019 All-Mountain West Tournament Team.

When the 2019-20 season tips off, the Aztecs will have seven players on the roster who have never played a game in a San Diego State uniform. Guards Malachi Flynn (Washington State) and Caleb Giordano, a junior and sophomore, respectively, utilized redshirt seasons in 2018-19. KJ Feagin (Santa Clara) and Yanni Wetzell (Vanderbilt) are grad transfers with one year of eligibility each. Trey Pulliam is a junior transfer from Navarro College in Corsicana, Texas and freshmen Keshad Johnson (San Leandro, Calif.) and Mike Pope (San Diego, Calif.)

Junior Matt Mitchell and sophomore Nathan Mensah, both forwards, are back for their respective seasons after receiving starting nods throughout the 2018-19 campaign. Mitchell (10.3 ppg, 4.1 rpg) played in all 34 games, starting 33 times, and enters 2019-20 with 65 starting assignments in 67 career games, which is the most on the active roster. Mensah started the final 20 games of the season and led the team in blocks (39) and field goal percentage (.541), while scoring 5.6 points and ranking second with 5.5 rebounds-per-game.

SDSU also welcomes back sophomores Adam Seiko (quard), Aquek Arop (forward), and Joel Mensah (forward) as well as senior Nolan Narain (forward). In 2018-19, Seiko averaged 2.2 points and 1.0 rebounds in his initial season on The Mesa. Arop (3.1 ppg, 2.7 rpg), Mensah (1.1 ppg, 1.0 rpg) and Narain (2.9 ppg, 2.2 rpg) are all forecast to play larger rolls and make larger contributions in 2019-20.

The Aztecs bring in two freshman, Kesahd Johnson and Mike Pope, to make up the second smallest freshman class in more than a decade. The true freshman classes of 2011-12 (Ryan Staten) & 2016-17 (Jalen McDaniels) are the only smaller classes since the 2008-09 season.

CONSECUTIVE 19-WIN SEASONS

Below is a list of the longest active streak of 19-win seasons entering 2019-20.

School	No.
Kansas	
Duke	
Gonzaga	
Louisville	
North Carolina	17
Michigan State	15
San Diego State	
Belmont	14
Brigham Young	14

CLASS OF THE MOUNTAIN WEST

Below is a list of the most men's basketball conference championships (regular season and tournament) won by current Mountain West institutions entering 2019-20.

School No.	School No.
San Diego State11	Colorado State 1
New Mexico8	Fresno State1
UNLV4	Utah State1
Nevada4	San José State O
Wyoming3	
Air Force1	
Boise State1	

BEST RECORD SINCE '10-11 Below is a list of the highest winning

percentages since the beginning of 2010-11.

School	W-L	Pct.
Gonzaga	277-49	84.9
Kansas	271-63	81.1
Kentucky	270-68	79.8
Wichita State		
Duke		80.2
Arizona	248-74	77.0
Virginia	239-73	76.6
North Carolina		
Villanova	245-76	76.3
Saint Mary's	234-73	76.2
Belmont		
Cincinnati	235-79	
Louisville	238-85	73.6
San Diego State	231-84	73.3

No.

<u>Sch</u> San Nev UNL Nev Wyo

	Most Recent Division I Season									
No.	Name	Pos.	Ht.	Wt.	Yr.	Exp.	PPG	RPG	APG	Hometown (High School/Previous School)
0	Keshad Johnson	F	6-7	200	Fr.	ĤS				San Leandro, Calif. (San Leadro HS)
2	Adam Seiko	G	6-3	195	So.	11	2.2	1.0	0.6	Boston, Mass. (Sierra Canyon High (Calif.))
3	Aguek Arop	F	6-6	220	So.	11	3.1	2.7	1.0	Omaha, Neb. (Omaha South High)
4	Trey Pulliam	G	6-3	185	Jr.	TR				Byron, Texas (Consolidated High/Navaro College)
5	Yanni Wetzell^	F	6-10	240	Sr.	TR	5.9	3.8	0.3	Auckland, New Zealand (Westlake High (NZ)/St. Mary's (Texas)/Vanderbilt)
10	KJ Feagin^	G	6-1	190	Sr.	TR	17.5	2.1	4.0	Long Beach, Calif. (Long Beach Poly/Santa Clara University)
11	Matt Mitchell	F	6-6	240	Jr.	2L	10.3	4.1	1.8	Riverside, Calif. (Roosevelt High)
12	Nolan Narain	F	6-10	225	Sr.	3L	2.9	2.2	0.6	Hamilton, Ontario, Canada (La Lumiere School (Ind.))
13	Caleb Giordana	G	6-3	190	So.	RS				La Mesa, Calif. (Great Oak High/San Diego Miramar College)
20	Jordan Schakel	G	6-6	200	Jr.	2L	7.4	3.6	1.1	Torrance, Calif. (Bishop Montgomery High)
22	Malachi Flynn^	G	6-1	180	Jr.	TR	15.8	3.4	4.3	Tacoma, Wash. (Bellarmine Prep/Washington State University)
25	Mike Pope	G	6-3	185	Fr.	HS				San Diego, Calif. (Torrey Pines High)
31	Nathan Mensah	F	6-10	220	So.	1L	5.6	5.5	0.6	Labadi, Accra, Ghana (Findlay Prep (Nev.))
35	Joel Mensah	F	6-10	210	So.	1L	1.1	1.0		Korle Gonno, Accra, Ghana (JSerra Catholic High (Calif.))

^ - Stats from the final full season of competition at previous Division I institution

Head Coach: Assistant Coaches:	Brian Dutcher (Minnesota, 1982), Third Season (21st Season Overall at SDSU) Chris Acker (University of Phoenix, 2010), First Season (First Season Overall at SDSU) David Velasquez (San Diego State, 2007), Seventh Season (18th Season Overall at SDSU)
Assistant to the Head Coach: Assistant A.D Director of Operations:	Jay Morris (Cal State Dominguez Hills, 2010), Second Season (Second Season Overall at SDSU) Mark Fisher (Michigan, 2001), Seventh Season (18th Season Overall at SDSU) Matt Soria (San Diego State, 2002), 13th Season (20th Season Overall at SDSU)

TEAM NOTES

- The Aztecs finished last year with a 21-13 record and an 11-7 mark in the Mountain West. SDSU posted its 14th straight season with at least 19 victories.
- Of San Diego State's 13 losses last season, four came in games in which SDSU was tied or led at halftime, two came by five points or fewer, and two came when SDSU led with five minutes to play in the game.
- San Diego State did a good job in close games last season, going 4-2 in games decided by five points or less. In addition, it was 10-4 in games where the margin of victory was 10 points or less.
- Six Aztecs (Jalen McDaniels, Jeremy Hemsley, Devin Watson, Matt Mitchell, Nathan Mensah and Jordan Schakel) made 169 of a possible 170 starts last season. Entering the 2019-20 season, San Diego State will have to replace 100 of those starting assignments (34 each from McDaniels and Watson, 32 from Hemsley and one from Michael Sohikish).
- The Aztecs were once again one of the top defensive team in the Mountain West last season, ranking second in both field-goal percentage defense (.410) and three-point field goal percentage defense (.324). In addition, SDSU ranked third in the league in scoring defense (67.4 points per game). In conference games only, San Diego State ranked second in both scoring defense (66.7 points per game) and field goal percentage defense (.413).
- SDSU has posted at least 20 wins 13 times in the last 14 years, 16 times in its Division I history (48 years) and 23 times overall. Head coach Brian Dutcher has been on the San Diego State bench for 14 of those seasons.

• San Diego State has appeared in the NCAA tournament nine times and played 15 games (6-9) in the last 19 seasons, all of which have occurred with Brian Dutcher on the sideline are the most in MW history.

- SDSU has claimed a Mountain West-leading 11 conference titles, including five MW Tournament crowns. The Aztecs, who in 2018-19 played in their fifth Mountain West championship game in the last seven seasons, last won the MW tourney in 2018.
- San Diego State has been one of the elite programs in the nation since the start of the 2010-11 season, posting a cumulative record of 231-84. SDSU's .733 winning percentage is the 14th-best nationally over the last nine years (complete list is on page 1).
- SDSU enters the year having won at least 20 games and advancing to the postseason in 12 of the last 14 years (8 NCAA, 4 NIT). In the last 13 seasons, the Aztecs have averaged 24.9 victories per season.
- The Aztecs have won the Mountain West regular-season crown (outright or shared) five times in the last 10 years.
- Jalen McDaniels was selected in the second round (52nd overall) of the NBA Draft by the Charlotte Hornets. He is the fifth Aztec to be drafted by an NBA team since Brian Dutcher has been on the SDSU bench and is the 19th
 player overall coached by Dutcher who has gone on to be drafted by an NBA franchise.

PLAYER PERSONNEL

• San Diego State returns two starters in junior forward Matt Mitchell and sophomore forward Nathan Mensah from the 2018-19 squad. The duo figures to be inserted into the first five from the outset of the 2019-20 season. Mitchell started in 33 games last season, and 65-of-67 in his career, while Mensah finished 2018-19 with 20 straight starts. Both saw action in all 34 games last season.

• Matt Mirchell had a strong sophomore season that saw him average 10.3 points (.405 FG, .328 3FG), 4.1 rebounds and 1.8 assists, while holding top-three team rankings in 11 statistical categories. Built like a two-sport star, standing at 6-6 and 240 pounds, Mitchell has scored in double figures 37 times in his career. He has averaged 10.4 points per game in his two seasons as an Aztec and if he continues at that scoring pace in 2019-20, would become the 34th player in program history to reach the 1,000-career point plateau.

• Nathan Mensah returns after a solid freshman campaign. Initially coming off the bench, the Labadi, Accra, Ghana native started the final 20 games and averaged 6.1 points, 5.9 rebounds and 1.1 blocks during that span. He is just the second SDSU freshman to have a 10-point, 10-rebound, three-block and two-assist game in the last 23 years (the other to accomplish the feat was Kawhi Leonard in 2009-10). Mensah led the team in field goal percentage (.541), offensive rebounds (80) and blocks (39). His 187 total rebounds and 39 blocks ranked second among Mountain West freshman. He is not related to teammate Joel Mensah.

• After a sound freshman season, Jordan Schakel returned in 2018-19 and improved in every statistical category. The sharpshooter made 41.5 percent of his three-point attempts (44-of-106) as he cemented himself as the team's top shooting guard coming back in 2019-20. He made at least one three-pointer in 21 games, and four in a game three times including a 4-of-6 effort in a home win over Brigham Young. Schakel, who committed 15 turnovers in 651 minutes last year, has 24 in two seasons and 1,106 total minutes (less than one turnover (.086) per 40 minutes played).

• With the graduation of Devin Watson and Jeremy Hemsley, who combined in their careers to average 12.3 points, 3.0 assists and 2.5 rebounds, head coach **Brian Dutcher** will replace his starting backcourt for the 2019-20 season. Look for transfers Malachi Flynn, a junior from Washington State, and senior KJ Feagin, from Santa Clara, to fill those rolls. The two have combined to average 13.6 points, 3.8 assists and 2.9 rebounds in their college careers.

• Malachi Flynn sat out the 2018-19 season after transferring from Washington State, but is ready to go in 2019-20. The high-scoring guard from Tacoma, Wash., averaged 15.8 points, 3.4 rebounds and 4.3 assists in 2017-18, his last season with the Cougars. He had 10 games with at least 20 points in 2017-18, including a 30-point effort vs. Colorado and a 24-point, five-rebound and six-assist performance vs. the Aztecs in November of 2017, at the Wooden Legacy in Fullerton. For his career, he has averaged 12.8 points, 3.2 rebounds and 3.6 assists in 62 games (61 starts).

• KJ Feagin is a graduate transfer from Santa Clara who has one year of eligibility and will compete for the Aztecs in 2019-20. Rated the #2 point guard by ESPN and STADIUM as well as #17 (ESPN) & #19 (STADIUM) overall on their lists of transfers who are immediately available to play, Feagin finished a four-year career at Santa Clara in 2018-19 ranked 26th on that program's scoring list (1,182 points) and third in both three-point field goal (.398)

and free throw (.840) percentages. He earned All-Freshman Team, as well as second and first-team West Coast Conference (WCC) honors in his first three seasons with the Broncos. A starter in 81 of the 83 games in his career, he has averaged 14.2 points and 4.0 assists, while shooting .443 from the field, including .398 from beyond the three-point line.

• Adam Seiko, who utilized his redshirt in 2017-18, appeared in 32 games last season. Known for his defense, the 6-3, 195-pound guard showed he can shoot the ball from the perimeter making 42.5 percent of his shots from the floor (17-of-40), as well as 14-of-33 from three-point range (42.4 percent). He set career-highs of 13 points and five rebounds against Cal State Dominguez Hills. The Boston. Mass., native committed just 19 turnovers in 389 minutes of action and 14-of-17 made buckets last season (82.3 percent) were three-pointers.

• Aguek Arop returns for his sophomore season after appearing in 31 games in 2018-19. The native of Omaha, Neb., averaged 3.1 points, 2.7 rebounds and 1.0 assists in 14.6 minutes of action per contest. His 18 blocks were the second most on the team and he ranked third in offensive rebounds (34) and fifth in assists (30). Among the non-starters he led the team in minutes, points, steals, blocks and rebounds, including offensive and defensive boards. Arop scored a season-high 11 points and grabbed five rebounds against Brown and contributed 10 points against New Mexico.

• Yanni Wetzell is a graduate transfer from Vanderbilt who has one year of eligibility and will compete for the Aztecs in 2019-20. The Auckland, New Zealand native averaged 5.9 points and 3.8 rebounds in his lone season of competition in the SEC and graduated with a degree in economics last Spring. Wetzell is a 6-10 forward who can score with his back to the basket, step out and hit from the three-point line, and run the floor.

• Joel Mensah, no relation to teammate Nathan Mensah, appeared in 15 games off the bench in 2018-19. He averaged 1.1 points and 1.0 rebounds and in 81 total minutes did not commit a turnover. Twice, vs. Texas Southern and at Boise State, scored a season-high four points. He is expected to take on a bigger roll in his sophomore season.

• Nolan Narain enters his senior season as the only Aztec who is a three-year letter winner. In 2018-19, the 6-10 forward played in a career-high 31 games and set career-bests in minutes (12.3/g), rebounds (2.2/g), blocks, assists and steals. Against Jackson State he scored 11 points on 3-of-4 shooting from the floor, including a three pointer, and hit each of his four free throw attempts in 12 minutes of action. For his career, he is a .577 shooter from the field and 55.6 percent of his rebound (69-of-124) have come off the offensive glass.

• Trey Pulliam begins his Aztecs career after two seasons at Navarro College in Corsicana, Texas, where he averaged 11.6 point, 4.9 assists and 3.6 rebounds in 58 games, of which 52 were starts. The 6-3 guard finished his career ranked second in assists (283), fifth in steals (101) and 11th in scoring (671) at Navarro College. After leading the team to the NJCAA Division I Region XIV championship game in 2018-19, his squad finished the year ranked 24th in the nation. He had 37 double-digit scoring games with a single-game high 30 points. He also dished out a career-high 10 assists on three occasions.

• Caleb Giordano, a 6-3 sophomore transfer, took a his redshirt season in 2018-19. The La Mesa, Calif., native spent one season at San Diego Miramar College, playing in 28 games with 14 starts. He averaged 9.1 points, 2.8 rebounds and 1.3 assists, while shooting 44.8 percent from the floor, 73.4 percent from the free-throw line and 30.6 percent from behind the arc.

• Keshad Johnson, a 6-7 forward, was rated by ESPN as a four-star prospect and one of the top-25 high school players in California last year. He led San Leandro (Calif.) High with 14.4 points, 8.0 rebounds, 3.0 assists, 2.3 blocks, 1.9 steals and had nine double doubles. Johnson was named the West Alameda County Conference-Foothill League's Most Valuable Player and a San Francisco Chronicle All-Metro Boys performer in 2018-19 for guiding his team to a 24-6 overall record, a West Alameda County Conference-Foothill League title and the CIF State Boys Basketball Division I playoffs. As a junior at Envision Academy, he averaged 24.0 points, 12.4 rebounds, 4.2 blocked shots, 3.4 assists and 2.8 steals per game, and led the team to the CIF State Boys Basketball Division V playoffs.

2019-20 SCHEDULE (as of July 19)

Date	Day	Opponent	Site	Time	TV			
Nov. 9	Sat.	at Brigham Young	Provo, Utah	TBD	TBD			
Nov. 20	Wed.	at San Diego	San Diego, Calif.	TBD	TBD			
Continental Tire	ontinental Tire Las Vegas Invitational (Orleans Arena; Las Vegas, Nev.)							
Nov. 28	Thur.	vs. Texas Tech, Creighton or Iowa	Las Vegas, Nev.	TBD	Fox Sports			
Nov. 29	Fri.	vs. Texas Tech, Creighton or Iowa	Las Vegas, Nev.	TBD	Fox Sports			
Dec. 4	Wed.	at Colorado State*	Fort Collins, Colo.	TBD	TBD			
Dec. 8	Sun.	SAN JOSÉ STATE*	Viejas Arena	TBD	TBD			
asketball Hall	of Fame Classic (S	TAPLES Center; Los Angeles, Calif.)						
)ec. 21	Sat.	vs. Utah	Los Angeles, Calif.	TBD	TBD			
)ec. 28	Sat.	CAL POLY	Viejas Arena	TBD	TBD			
an. 1	Wed.	FRESNO STATE*	Viejas Arena	TBD	TBD			
lan. 4	Sat.	at Utah State*	Logan, Utah	TBD	TBD			
an. 8	Wed.	at Wyoming*	Laramie, Wyo.	TBD	TBD			
an. 11	Sat.	BOISE STATE*	Viejas Arena	TBD	TBD			
an. 15	Wed.	at Fresno State*	Fresno, Calif.	TBD	TBD			
an. 18	Sat.	NEVADA*	Viejas Arena	TBD	TBD			
an. 22	Wed.	WYOMING*	Viejas Arena	TBD	TBD			
an. 25	Sat.	at UNLV*	Las Vegas, Nev.	TBD	TBD			
an. 29	Wed.	at New Mexico*	Albuquerque, N.M.	TBD	TBD			
eb. 1	Sat.	UTAH STATE*	Viejas Arena	TBD	TBD			
eb. 8	Sat.	at Air Force*	USAF Academy, Colo.	TBD	TBD			
eb. 12	Wed.	NEW MEXICO*	Viejas Arena	TBD	TBD			
eb. 15	Sat.	at Boise State*	Boise, Idaho	TBD	TBD			
eb. 22	Sat.	UNLV*	Viejas Arena	TBD	TBD			
eb. 26	Wed.	COLORADO STATE*	Viejas Arena	TBD	TBD			
eb. 29	Sat.	at Nevada*	Reno, Nev.	TBD	TBD			
Aountain West	Championship (The	omas & Mack Center; Las Vegas, Nev.)						
Narch 4	 Wed.	First Round	Las Vegas, Nev.	11:00 a.m./1:30/4:00 p.m. PT	TBD			
Narch 5	Thurs.	Quarterfinal	Las Vegas, Nev.	12:00/2:30/6:00/8:30 p.m. PT	CBS Sports Network			
Narch 6	Fri.	Semifinal	Las Vegas, Nev.	6:00/8:30 p.m. PT	CBS Sports Network			
Narch 7	Sat.	Championship	Las Vegas, Nev.	3:00 p.m. PT	CBS			

* - Indicates Mountain West game. CAPS indicates home games at Viejas Arena. Dates and times subject to change.

QUICK FACTS

General Information

Location	San Diego, Calif., 92182
Founded	
Enrollment	
Nickname	Áztecs
Colors	Scarlet and Black
PMS Color	
Arena	Viejas Arena at Aztec Bowl
Court	Steve Fisher Court
Opened	
Capacity	
Affiliation	
Conference	Mountain West
President	Adela de la Torre
Athletics Director	
Alma Mater (Year)	Mississippi State (1992)
Athletic Department Phone	
Ticket Office Phone	
	or 619-283-SDSU

History

<u></u>	
Seasons of Basketball	Entering 99th
First Season of Basketball	
All-Time Record	1,485-1,125-1
NCAA Tournament Appearances	
Seasons of Division Basketball	Entering 50th
First Season of Division I Basketball	
All-Time Division I Record	
NCAA Division I Tournament Appearances	
Last NCAA Appearance	2018
NIT Appearances	6
Last NIT Appearance	

Media Relations

Sr. Assoc. AD/Communications & Media Re	lationsMike May
May Cell Phone	619-957-8372
May E-mail	mmay@sdsu.edu
Assistant Media Relations Director	Richard Stern
Stern Cell Phone	
Stern E-mail	
SID Mailing Address	Aztec Media Relations
	Fowler Athletics Center
	5302 55th Street, Suite 3014
	San Diego State University
	San Diego, CA 92182
SID Main Office Number	619-594-5547
SID Fax Number	619-582-6541

Basketball Staff

Head Coach	Brian Dutcher
Alma Mater (Year)	Minnesota (1982)
Record at SDSU (Years)	
Record Overall (Years)	43-24 (2)
Basketball Office Phone	619-594-6249
Best Time to Contact Dutcher	Contact Mike May
Assistant Coach	
Alma Mater (Year)	University of Phoenix (2010)
Assistant Coach	David Velasquez
Alma Mater (Year)	San Diego State (2007)
	Jay Morris
Alma Mater (Year)	
Assistant to the Head Coach	Mark Fisher
Alma Mater (Year)	
Director of Basketball Operations	Matt Soria
Alma Mater (Year)	San Diego State (2002)
Director of Player Development	JD Pollock
Alma Mater (Year)	
Basketball Trainer	Sergio Ibarra
Alma Mater (Year)	Alfred University (2006)
Administrative Assistant	Leana DeKock

Team Information

	Total	Home	Away	Neu.
2018-19 Record	21-13	15-3	4-7	2-3
2018-19 MW Record	11-7	8-1	3-6	
Mountain West Finish				4th
MW Tournament			Runner-L	Jp (2-1)
Postseason				NA
Postseason Finish				NA
Final Top-25 Ranking		NA	(AP)/NA (C	oaches)
Starters Returning/Lost				2/3
Letterwinners Returning/				
•				

Media Information

Radio Station	101.5 KGB/XTRA 1360 AM
Play-By-Play Announcer	Ted Leitner
PBP Phone Number	
	Jason Bott
VFC Phone Number	619-594-2428
Beat Writer	Mark Zeigler
	San Diego Union-Tribune
	619-293-1341

Media Services

619-594-5547
619-582-6541
619-265-5853
GoAztecs.com
@Aztec_MBB
facebook.com/goaztecs
@aztec_mbb
youtube.com/goaztecscom

2019-20 Roster Breakdown

Starters Returnin														
Player	g (2) Ht.	Wt.	CI.	Pos.	PPG	RPG								
Nathan Mensah	пт. 6-9	220	So.	POS. F	5.6	5.5								
Matt Mitchell	0-9 6-6	220	зо. Jr.	F	5.0 10.3	5.5 4.1								
Matt Mitchell	0-0	240	Jr.	r	10.3	4.1								
Total Letterwinne	Total Letterwinners Returning (7)													
Player	Ht.	Wt.	Cl.	Pos.	PPG	RPG								
Aguek Arop	6-6	220	So.	F	3.1	2.7								
Joel Mensah	6-9	210	So.	F	1.1	1.0								
Nathan Mensah	6-9	225	So.	F	5.6	5.5								
Matt Mitchell	6-6	255	Jr.	F	10.3	4.1								
Nolan Narain	6-9	225	Sr.	F	2.9	2.2								
Jordan Schakel	6-6	195	So.	G	3.2	2.1								
Adam Seiko	6-3	195	So.	G	2.2	1.0								
N														
Newcomers (7) Player	Ht.	Wt.	CI.	Pos.										
,	6-1	190	Sr.											
KJ Feagin	• •			G										
Malachi Flynn	6-1	180	Jr.	G										
Caleb Giordana	6-3	190	So.	G										
Keshad Johnson	6-7	200	Fr.	F										
Mike Pope	6-3	185	Fr.	G										
Trey Pulliam	6-3	185	Jr.	G										
Yanni Wetzell	6-10	240	Sr.	F										
Starters Lost (3)														
Player	Ht.	Wt.	CI.	Pos.	PPG	RPG								
Jeremy Hemsley	6-3	195	Sr.	G	9.2	3.0								
Jalen McDaniel	6-10	195	So.	F	15.9	8.3								
Devin Watson	6-1	183	Sr.	G	16.0	3.1								
Total Letterwinne				_										
Player	Ht.	Wt.	Cl.	Pos.	PPG	RPG								
Jeremy Hemsley	6-3	195	Sr.	G	9.2	3.0								
Jalen McDaniel	6-10	195	So.	F	15.9	8.3								
Devin Watson	6-1	183	Sr.	G	16.0	3.1								
Others Lost (2)														
Player	Ht.	Wt.	CI.	Pos.	PPG	RPG								
Ed Chang	6-8	215	Fr.	F	1.6	0.7								
Michael Sohikish	5-9	160	Sr.	Ġ	0.8	0.2								
			51.	Ũ	0.0	0.2								

Honors Candidates

KJ Feagin	All-MW, MW Newcomer of the Year, All-Region
Malachi Flynn	All-MW, MW Newcomer of the Year, All-Region
Nathan Mensah	All-MW, MW Defensive Player of the Year,
	MW All-Defensive Team, All-Region
Matt Mitchell	All-MW, All-Region

2019-20 SAN DIEGO STATE ALPHABETICAL ROSTER

	Most Recent Division I Season											
No.	Name	Pos.	Ht.	Wt.	Yr.	Exp.	PPG	RPG	APG	Hometown (High School/Previous School)		
3	Aguek Arop	F	6-6	220	So.	ίι	3.1	2.7	1.0	Omaha, Neb. (Omaha South High)		
10	KJ Feagin	G	6-1	190	Sr.	TR	17.5	2.1	4.0	Long Beach, Calif. (Long Beach Poly/Santa Clara University)		
22	Malachi Flynn	G	6-1	180	Jr.	TR	15.8	3.4	4.3	Tacoma, Wash. (Bellarmine Prep/Washington State University)		
13	Caleb Giordano	G	6-3	190	So.	RS				La Mesa, Calif. (Great Oak High/San Diego Miramar College)		
0	Keshad Johnson	F	6-7	200	Fr.	HS				San Leandro, Calif. (San Leandro High)		
35	Joel Mensah	F	6-10	210	So.	1L	1.1	1.1	0.0	Korle Gonno, Accra, Ghana (JSerra Catholic High (Calif.))		
31	Nathan Mensah	F	6-10	220	So.	1L	5.6	5.6	0.6	Labadi, Accra, Ghana (Findlay Prep (Nev.))		
11	Matt Mitchell	F	6-6	240	Jr.	2L	10.3	4.1	1.8	Riverside, Calif. (Roosevelt High)		
12	Nolan Narain	F	6-10	225	Sr.	3L	2.9	2.2	0.6	Hamilton, Ontario, Canada (La Lumiere School (Ind.))		
25	Mike Pope	G	6-3	185	Fr.	HS				San Diego, Calif. (Torrey Pines High)		
4	Trey Pulliam	G	6-3	185	Jr.	TR				Bryan, Texas (Consolidated High/Navarro College)		
20	Jordan Schakel	G	6-6	200	Jr.	2L	7.4	3.6	1.1	Torrance, Calif. (Bishop Montgomery High)		
2	Adam Seiko	G	6-3	195	So.	1L	2.2	1.0	0.6	Boston, Mass. (Sierra Canyon High (Calif.))		
5	Yanni Wetzell	F	6-10	240	Sr.	TR	5.9	3.8	0.3	Auckland, New Zealand (Westlake High (NZ)/Saint Mary's (Texas)/Vanderbilt		

^ - Stats from the final full season of competition at previous Division I institution

2019-20 SAN DIEGO STATE NUMERICAL ROSTER

	Most Recent Division I Season											
No.	Name	Pos.	Ht.	Wt.	Yr.	Exp.	PPG	RPG	APG	Hometown (High School/Previous School)		
0	Keshad Johnson	F	6-7	200	Fr.	ĤS				San Leandro, Calif. (San Leandro HS)		
2	Adam Seiko	G	6-3	195	So.	1L	2.2	1.0	0.6	Boston, Mass. (Sierra Canyon High (Calif.))		
3	Aguek Arop	F	6-6	220	So.	1L	3.1	2.7	1.0	Omaha, Neb. (Omaha South High)		
4	Trey Pulliam	G	6-3	185	Jr.	TR				Bryan, Texas (Consolidated High/Navarro College)		
5	Yanni Wetzell^	F	6-10	240	Sr.	TR	5.9	3.8	0.3	Auckland, New Zealand (Westlake High (NZ)/St. Mary's (Texas)/Vanderbilt)		
10	KJ Feagin^	G	6-1	190	Sr.	TR	17.5	2.1	4.0	Long Beach, Calif. (Long Beach Poly/Santa Clara University)		
	Matt Mitchell	F	6-6	240	Jr.	2L	10.3	4.1	1.8	Riverside, Calif. (Roosevelt High)		
12	Nolan Narain	F	6-10	225	Sr.	3L	2.9	2.2	0.6	Hamilton, Ontario, Canada (La Lumiere School (Ind.))		
13	Caleb Giordana	G	6-3	190	So.	RS				La Mesa, Calif. (Great Oak High/San Diego Miramar College)		
20	Jordan Schakel	G	6-6	200	Jr.	2L	7.4	3.6	1.1	Torrance, Calif. (Bishop Montgomery High)		
22	Malachi Flynn^	G	6-1	180	Jr.	TR	15.8	3.4	4.3	Tacoma, Wash. (Bellarmine Prep/Washington State University)		
25	Mike Pope	G	6-3	185	Fr.	HS				San Diego, Calif. (Torrey Pines High)		
31	Nathan Mensah	F	6-10	220	So.	1L	5.6	5.5	0.6	Labadi, Accra, Ghana (Findlay Prep (Nev.))		
35	Joel Mensah	F	6-10	210	So.	1L	1.1	1.0		Korle Gonno, Accra, Ghana (JSerra Catholic High (Calif.))		

^ - Stats from the final full season of competition at previous Division I institution

Head Coach: Assistant Coaches: Brian Dutcher (Minnesota, 1982), Third Season (21st Season Overall at SDSU) Chris Acker (University of Phoenix, 2010), First Season (First Season Overall at SDSU) David Velasquez (San Diego State, 2007), Seventh Season (18th Season Overall at SDSU) Jay Morris (Cal State Dominguez Hills, 2010), Second Season (Second Season Overall at SDSU) Mark Fisher (Michigan, 2001), Seventh Season (18th Season Overall at SDSU) Mark Fisher (Michigan, 2001), Seventh Season (18th Season Overall at SDSU) Matt Soria (San Diego State, 2002), 13th Season (20th Season Overall at SDSU)

Assistant to the Head Coach: Assistant A.D. - Director of Operations:

PRONOUNCIATIONS

Aguek Arop uh-GWUK uh-rope

KJ Feagin KJ FAY-gin

Malachi Flynn MAL-uh-k-eye Flynn **Caleb Giordano** KAY-leb GEE-or-dan-oh

Keshad Johnson KEY-shawd Johnson

Joel & Nathan Mensah MEN-sa **Trey Pulliam** Trey pull-EE-um

Jordan Schakel Jordan SHACK-ull

Adam Seiko Adam SAY-ko **Yanni Wetzell** YA-knee Wetzell

Matt Soria Matt sore-EE-uh

BRIAN DUTCHER



Head Coach

Third Season • 21st Season Overall at SDSU • Minnesota, 1982

Brian Dutcher, a long-time San Diego State men's basketball assistant coach, begins his third season as head coach. Dutcher completed his first year at the helm in 2017-18, following Steve Fisher's retirement announcement on April 11, 2017. Dutcher, who was on Montezuma Mesa for all of Fisher's 18 seasons, held the title of associate head coach/head coach in waiting the previous six years and is the program's 15th head coach.

Last season, Dutcher guided San Diego State to a 21-13 record which included multiple victories over nationally ranked Nevada. He is the only head coach in program history to record 20+ wins in each of his first two seasons and for the second year in a row directed his squad to the championship game of the Mountain West Championship tournament.

In his first season, Dutcher led the Aztecs to the 2018 Mountain West tournament title and the NCAA tournament, the program's first appearance in three seasons. He was the only first-year head coach in the NCAA tournament and SDSU ultimately finished the year with a 22-11 record.

Over the course of his 20-year career at San Diego State, Dutcher has helped the Aztecs reach the postseason 14 times, including nine trips to the NCAA tournament, win a conference-best 11 Mountain West titles and record 14 seasons of at least 20 victories.

Since 2008-09, Dutcher and SDSU twice advanced to the NCAA Sweet 16 (2011, 2014) and NIT semifinal round (2009, 2016), won at least 25 games seven times and captured eight MW championships (five regular season, three tournament).

Dutcher arrived at SDSU shortly after Fisher was hired on March 26, 1999. In his first year in "America's Finest City," the Aztecs won only five games, but improved upon their win total from the season before. After that, San Diego State posted a 14-14 record in 2000-01, before winning the 2002 MW Championship, earning an NCAA tournament bid and finishing with a 21-12 record. The 2002-03 campaign saw SDSU receive an NIT invitation, which culminated in the program's first Division I postseason victory.

After helping attract the first McDonald's All-American to the 2002-03 squad, Dutcher assisted in securing the signatures of future starters and all-league performers Brandon Heath and Marcus Slaughter. The duo started their first two seasons on The Mesa, leading to the 2005-06 season that produced the school's first Mountain West regular-season and tournament title sweep.

The Aztecs advanced to the NCAA tournament and ultimately won a then-school-record 24 games. That appearance led to a string of 10 consecutive postseason berths.

From the 2006-07 campaign through 2008-09, San Diego State registered 20 or more wins and went to three straight NITs. In 2009, the Aztecs advanced to the NIT semifinals and broke the previous school record with 26 victories.

The run to the NIT semifinals was a springboard to the most successful run in SDSU basketball history. Led by future NBA first-round draft pick and NBA champion Kawhi Leonard, the 2009-10 Aztecs won the MW Championship, advanced to the NCAA tournament and fell four points shy of moving on to the second round before finishing with a 25-9 record.

The NCAA experience from the 2009-10 squad proved fruitful in 2010-11 when it returned all five starters, including Leonard, and a freshman named Jamaal Franklin, who would turn out to be a future MW Player of the Year and NBA draft selection. With Dutcher on staff, SDSU won its first 20 games of the year, shared the MW regular-season title and captured the MW tournament crown. The Aztecs moved on to the NCAA tournament as a No. 2 seed and won the program's first Division I NCAA tournament game. San Diego State, which was ranked as high as No. 4 and received first-place votes at one point in the season, advanced to the Sweet 16 and fell to the eventual national champion, finishing with a school-record 34 wins, a mark that still stands today. The Aztecs' also found themselves in the final top-25 polls, ranking sixth in the AP and 11th in the USA Today Coaches Poll.

Five months after SDSU's record-setting 2010-11 campaign, the University elevated Dutcher from associate head coach to associate head coach/head coach in waiting.

In his first season with his new title, Dutcher and the Aztecs advanced to the 2012 NCAA tournament as an at-large team and recorded 26 wins. The next year, SDSU was an at-large selection to the 2013 NCAA tourney, moved on to the round of 32 for the second time in three years and finished with 23 victories.

Another NCAA Sweet 16 run was in the cards in Dutcher's third season as the head coach in waiting. The Aztecs opened the season by winning 21 of their first 22 games, including 20 in a row at one point, and were led by seniors Xavier Thames, who would become an NBA draft pick, and Josh Davis. SDSU won the program's second outright Mountain West regular-season title and later swept through two games in Spokane, Washington, to secure its second Sweet 16 appearance in four seasons. San Diego State compiled 31 wins and finished the season ranked 13th in the AP and 12th in the Coaches after rising to as high as fifth nationally in both polls.

The 2014-15 campaign saw the Aztecs spend their fifth straight season in the top 25. In the process of winning 27 games, San Diego State grabbed its second straight MW regular-season crown and earned an at-large invitation to the NCAA tournament where they defeated St. John's in the round of 64. One season later, the Aztecs found themselves in the NIT after winning the MW by three games with a 16-2 record. Nevertheless, SDSU won three games and qualified for the NIT semifinals, eventually logging 28 victories.

In his final season as associate head coach/head coach in waiting (2016-17), San Diego State posted a 19-14 record despite experiencing a rash of injuries.

Before Dutcher arrived at San Diego State, he served as assistant coach and later associate head coach at Michigan under Fisher. He spent 10 seasons on the Wolverine staff, establishing himself as one of the nation's top assistant coaches. His first year in Ann Arbor was 1989 and resulted in a national title for Michigan as he assisted then-interim head coach Fisher on the bench.

The Bloomington, Minn., native led UM's recruiting efforts in 1990-91 when the Wolverines inked Juwan

Howard, Ray Jackson, Jimmy King, Jalen Rose and Chris Webber. The "Fab Five" is considered perhaps the best recruiting class in NCAA history. Dutcher helped lead that group to nearly 100 wins, two berths in the NCAA championship game and a regional final over a four-year period. He was also on the Michigan staff for an NIT championship (1997).

Dutcher's recruiting prowess, however, was demonstrated by more than just the "Fab Five" haul. Michigan had the nation's top-ranked recruiting class in 1993-94 and in 1994-95, with a group that included Maurice Taylor and Jerod Ward. The accomplishment marked the first time that a university had the nation's top class in consecutive years, according to recruiting analyst Bob Gibbons.

Dutcher was born Oct. 30, 1959, in Alpena, Mich. He attended Jefferson High School in Bloomington, Minn., and went on to earn a bachelor's degree in physical education from Minnesota in 1982. While an undergraduate, he worked for his father, then-Gopher head coach Jim Dutcher. He then spent one season in the prep ranks at Apple Valley (Minn.) High School before becoming a graduate assistant at Illinois, where he earned his master's degree in physical education and athletic administration.

While in Champaign, Dutcher helped Lou Henson lead the Illini to a Big Ten championship, two appearances in the Sweet 16 and one regional final.

Dutcher's first full-time coaching job came at South Dakota State, where he spent three seasons helping turn around the Division II program before departing in 1988 for Michigan.

His final season in Ann Arbor ended with the Wolverines claiming the first-ever Big Ten Tournament championship.

Brian Dutcher Year-By-Year (Division I Only)

		Ove	rall	Confe	rence	
Year	School (Position)	W-L	Pct.	W-L	Pct.	Postseason; Championships
1988-89	Michigan (AC)	30-7	.811	12-6	.667	NCAA Champions
1989-90	Michigan (AC)	23-8	.742	12-6	.667	NCAA 2nd Round
1990-91	Michigan (AC)	14-15	.483	7-11	.389	NIT 1st Round
1991-92	Michigan (AC)	25-9	.735	11-7	.611	NCAA Runner-Up
1992-93	Michigan (AC)	31-5	.861	15-3	.833	NCAA Runner-Up
1993-94	Michigan (AC)	24-8	.750	13-5	.722	NCAA Regional Finalist
1994-95	Michigan (AC)	17-14	.548	11-7	.611	NCAA 1st Round
1995-96	Michigan (AC)	20-12	.625	10-8	.556	NCAA 1st Round
1996-97	Michigan (AC)	24-11	.686	9-9	.500	NIT Champions
1997-98	Michigan (AC)	25-9	.735	11-5	.688	NCAA 2nd Round; Big 10 Tournament
10 Seasons	at UM	233-98	.704	111-67	.624	8 NCAAs, 10 Postseason Appearances
		Ove	rall	Confe	ronco	
Year	School (Position)	W-L	Pct.	W-L	Pct.	Postseason; Championships
1999-00	SDSU (Asst. HC)	5-23	.179	0-14	.000	rosiscuson, chumpionsmps
2000-01	SDSU (Asst. HC)	14-14	.500	4-10	.286	
2001-02	SDSU (Asst. HC)	21-12	.636	7-7	.500	NCAA 1st round; MW Tournament
2002-03	SDSU (Asst. HC)	16-14	.533	6-8	.429	NIT second round
2002-00	SDSU (Asst. HC)	14-16	.467	5-9	.357	
2000-01	SDSU (Asst. HC)	11-18	.379	4-10	.286	
2005-06	SDSU (Asst. HC)	24-9	.727	13-3	.813	NCAA 1st Round; MW RS, Tournament
2006-07	SDSU (Asst. HC)	22-11	.667	10-6	.625	NIT 2nd Round
2007-08	SDSU (Asst. HC)	20-13	.606	9-7	.563	NIT 1st Round
2008-09	SDSU (Asst. HC)	26-10	.722	11-5	.688	NIT Semifinals
2009-10	SDSU (Asst. HC)	25-9	.735	11-5	.688	NCAA 1st Round; MW Tournament
2010-11	SDSU (Asst. HC)	34-3	.919	14-2	.875	NCAA Sweet 16; MW RS, Tournament
2011-12	SDSU (HCIW)	26-8	.765	10-4	.714	NCAA 2nd Round; MW RS
2012-13	SDSU (HCIW)	23-11	.676	9-7	.563	NCAA 3rd Round
2013-14	SDSU (HCIW)	31-5	.861	16-2	.889	NCAA Sweet 16; MW RS
2014-15	SDSU (HCIW)	27-9	.750	14-4	.778	NCAA 3rd Round; MW Co-RS
2015-16	SDSU (HCIW)	28-10	.737	16-2	.889	NIT Semifinals; MW RS
2016-17	SDSU (HCIW)	19-14	.576	9-9	.500	
2017-18	SDSU (HC)	22-11	.667	11-7	.611	NCAA 1st Round; MW Tournament
2018-19	SDSU (HC)	21-13	.617	11-7	.611	
20 Seasons		429-233	.648	190-128	.597	9 NCAAs, 14 Postseason Appearances
		0		Confe	*****	
		Ove W-L	Pct.	W-L	Pct.	Postsonson
20 Canada Canada Tatala						Postseason
30-Season Career Totals		662-331	.667	301-195	.607	17 NCAAs, 24 Postseason Appearances



Matt Mitchell

All-MW, All-Region Junior, Forward, 6-6, 240, Riverside, Calif. (Roosevelt HS) 2018-19: 10.3 ppg, 4.1 rpg, 1.8 apg, 0.7 spg, .405 FG, .328 3FG

- Has played in all 67 games in his career with 65 starting assignments, including a 60-game consecutive-start streak over two seasons - from 11-17-17 vs. McNeese State to 3-2-19 vs. San José State.
- For his career has averaged 15.7 pts. & 6.1 rebs. per 40 minutes played.
- Scored in double figures 17 times last season and 37 times in two years.
- Returns as the team leader in scoring (10.3 ppg), assists (61) steals (23).
- Hit 115-of-284 (.405) shots on the season, including 42-of-128 (.328) from three-point range and was 77-of-102 (.755) from the free throw line.
- In three games against nationally ranked Nevada averaged 10.6 points and 7.3 rebounds.
- Match-up nightmare too big for a small forward & too quick for a power forward.



Nathan Mensah

All-MW, MW Defensive Player of the Year, MW All-Defensive Team, All-Region Sophomore, Forward, 6-10, 200, Labadi, Accra, Ghana (Findley Prep (Nev.)) 2018-19: 5.6 ppg, 5.5 rpg, 1.1 bpg, 0.6 apg, .541 FG, .708 FT

- Enters his sophomore season after leading the team with 39 blocked shots in 643 minutes of action (2.4 blocks per 40 minutes played)
- Averaged 11.7 rebounds per 40 minutes played and twice recorded 11 boards in a game.
- Among returners in the MW, ranks fourth in total blocks, seventh in offensive rebounds and 10th in total rebounds.
- Recorded two double doubles (points & rebounds), both came in MW play.
- Played a limited roll early on, but shot .541 for the season (72-of-133) to lead the team.
- Committed one or fewer turnovers in 27-of-34 games. Totaled 642 minutes and 22 turnovers (1.3 turnovers per 40 minutes played).
- KenPom Offensive Rebound percentage (14.5) is No. 19 in the nation



KJ Feagin

All-MW, MW Newcomer of the Year, All-Region Senior, Guard, 6-1, 190, Long Beach, Calif. (Long Beach Poly) #2017-18: 17.5 ppg, 4.0 apg, 2.1 rpg, 0.7 spg, .443 FG, .372 3FG, .868 FT # - Stats from final full season at Santa Clara

- Based on his last full season stats (2017-18), he would enter the 2019-20 season ranked second in scoring, assists, free throw percentage, third in assist-to-turnover ratio, fourth in three-point percentage, and field goal percentage in the MW.
- For his career has averaged 14.2 ppg and scored 1,182 points.
- A three-time All-West Coast Conference honoree.
- In two out of three years, he led the WCC in free throw percentage.
- Has scored in double figures in 57 games and led his team in assists 48 times in 83 carer games.
- Rated the #2 point guard by ESPN and STADIUM on its list of transfers who are immediately available to play
- A dynamic scorer and distributor.



Malachi Flynn

All-MW, MŴ Newcomer of the Year, All-Region

Junior, Guard, 6-1, 180, Tacoma, Wash. (Bellarmine Prep)

- #2017-18: 15.8 ppg, 4.3 apg, 3.4 rpg, 1.9 spg, .413 FG, .338 3FG, .846 FT # - Stats from final full season at Washington State
- Based on his last full season stats (2017-18), he would enter the 2019-20 season ranked first in steals, third in scoring, free throw percentage, assist-to-turnover ratio, and three pointers (77), fourth in assists,, fifth in three-point percentage & field goal percentage in the MW.
- His 111.4 KenPom offensive efficiency rating in 2017-18, would be the highest for an Aztec since Xavier Thames in the 2013-14 season (120.0) and ranks second among returning MW players in 2019-20.
- Has averaged 12.8 points, 3.2 rebounds in 62 career games.
- Begins 2019-20, 209 points from 1,000 for his career.
- Has scored in double figures in 38-of-62 career games.
- Led Washington State in assists 32 times and in scoring 15 times in 62 games.
- Projected to be San Diego State's next prolific offensive weapon.

Points

Career 13 vs. CS Dominguez Hills (12-12-18)

Rebounds

Career 5 vs. CS Dominguez Hills (12-12-18)

Assists Career

2 at Colorado State (2-12-19) 2 vs. Air Force (1-30-19) 2 vs. New Mexico (1-5-19) 2 vs. CS Dominguez Hills (12-12-18) 2 vs. Xavier (11-20-18)

Field Goals

Career 3 vs. CS Dominguez Hills (12-12-18)

Field Goals Attempted

Career 4 vs. CS Dominguez Hills (12-12-18)

Three-Point Field Goals

Career 3 vs. CS Dominguez Hills (12-12-18)

Three-Point FG Attempted

Career 4 vs. CS Dominguez Hills (12-12-18)

Free Throws

Career 4 vs. CS Dominguez Hills (12-12-18)

Free Throws Attempted

reer	4 vs. UNLV (1-26-19)
	4 vs. CS Dominguez Hills (12-12-18)
	4 vs. Jackson State (11-27-18)
	4 vs. (1/1) Duke (11-19-18)

<u>Steals</u>

Career 3 vs. Jackson State (11-27-18)

Blocked Shots

Career 1 at New Mexico (2-5-19) 1 at San José State (2-2-19)

Minutes Played

areer	23 at Boise State (1-5-19)
	23 vs. CS Dominguez Hills (12-12-18



Quick Hits

minutes.

.

•

•

.

.

•

•

•

.

.

High School

to MaxPreps.

Pronounced SAY-ko.

As a Freshman in 2018-19

As a Redshirt (2017-18)

Utilized his redshirt season

Can play both point and shooting guard.

One of the team's top on-ball defenders.

2 • ADAM SEIKO

GUARD • 6-3 • 195 • SOPHOMORE - 1L Boston, Mass. (Sierra Canyon High (Calif.))

Made his collegiate debut against Arkansas-Pine Bluff on Nov. 6, 2018 scoring two points in 11

Scored 13 points (4.3 avg.) off the bench in the three games (most points off the bench for

SDSU) at the Maui Jim Maui Invitational (MJMI), going 3-for-5 (.600) from three-point range

Recorded three steals against Jackson State, after not recording one over his first 58 minutes of

Appeared in a season-high 16 straight games from 1-1-19 vs. CSUN to 2-26-19 at Utah State.

Averaged 10.4 points (.430 3FG), 3.2 rebounds, 2.0 assists and 1.6 steals as a senior, according

Helped Sierra Canyon High School to a 27-3 record (7-0 Gold Coast League), a No. 5 state

ranking and a No. 15 national ranking in 2016-17, according to MaxPreps.

Shot 17-of-40 (.425) from the field including 14-of-33 (.424) from three-point range.

Played at least 10 minutes in 22-of-32 games in which he appeared.

Scored eight points (2-2 3PFG, 2-4 FT) against No. 1/1 Duke at the MJMI. Picked up career highs in points (13), rebounds (5) and minutes (23) against Cal State

Dominguez Hills, connecting on 3-of-4 three-point shots and 4-of-4 free throws.

the season across five games, while adding a then career-high three rebounds.

Began his career with 18-straight games of committing one or fewer turnovers.

Rated a three-star player by Rivals at the time of his signing.

2018-19 GAME-BY-GAME STATISTICS

$\begin{array}{c c c c c c c c c c c c c c c c c c c $	Opponent	GS FG		FT	O-D-R	PF	TP	A	TO	B	s	MP
ys. (1/1) Duke 2:2 2:2 2:4 0:0:0 1 8 0 0 0 0 vs. Xavier 0:1 0:1 0:0 1:0:1 0:0 1:0:1 0:0 0 0:0	Arkansas-Pine Bluff	1-2	0-1	0-0	0-0-0	0	2	0	0	0	0	11
ys. Xavier 0-1 0-1 0-0 1-0-1 0 0 2 0 0 ys. Jowa State 1-2 1-2 2-2 0-0-0 1 5 0 1 0 0 ys. Jowa State 0-0 0-0 0-4 0-3 1 3 1 1 0 3 3 1 0 3 3 1 0 3 3 1 0 3 3 1 0 3 3 1 0 3 3 1 0<	Texas Southern	0-2	0-0	0-0	1-0-1	2	0	1	1	0	0	10
$\begin{array}{c ccccccccccccccccccccccccccccccccccc$	<u>vs. (1/1) Duke</u>	2-2	2-2	2-4	0-0-0	1	8	0	0	0	0	11
$\begin{array}{c c c c c c c c c c c c c c c c c c c $	vs. Xavier	0-1	0-1	0-0	1-0-1	0	0	2	0	0	0	10
$ \begin{array}{c ccccccccccccccccccccccccccccccccccc$	vs. Iowa State	1-2	1-2	2-2	0-0-0	1	5	0	1	0	0	16
$ \begin{array}{c ccccccccccccccccccccccccccccccccccc$	Jackson State	0-0	0-0	3-4	0-3-3	1	3	1	1	0	3	15
$\begin{array}{c c c c c c c c c c c c c c c c c c c $	at Illinois State	0-0	0-0	0-0	0-0-0	2	0	0	0	0		4
$ \begin{array}{c c c c c c c c c c c c c c c c c c c $		0-2	0-1	0-0	0-0-0		0	0	0	0	1	11
Brigham Young 0-1 2-2 0-1-1 0 2 0 0 0 Brown Did Nat Play-CD 0 0 0 0 0 Brown Did Nat Play-CD 0 0 1 1 0 0 1 1 0 0 1 1 0 0 1 1 0 0 1 1 0 0 1 1 0 0 1 1 0 0 1 1 0 0 1 1 0		0-0	0-0	2-2	0-1-1	2	2	0	0	0	0	7
Brown Did Not Play-CD CSUN 2-3 1-2 0-0 0-1-1 0 5 1 0 0 1 at Boise State 0-1 0-1 0-0 0-0 0 0 1 0 0 1 at Boise State 0-1 0-1 0-2 0-0-0 0 0 1 0	Cal State Dominguez Hills	3-4	3-4	4-4	0-5-5	1	13	2	1	0	0	23
$ \begin{array}{c c c c c c c c c c c c c c c c c c c $	Brigham Young	0-1	0-1	2-2	0-1-1	0	2	0	0	0	0	8
$\begin{array}{c ccccccccccccccccccccccccccccccccccc$	Brown		Did Not	Play-CD								
Wyoning 1-2 1-2 2-2 0-0-0 3 5 0 0 0 1 at Air Force 1-1 1-1 0-2 0-2-2 0 3 0 0 0 0 1 New Mexico 0-2 0-2 0-0 0-1-1 1 0 2 1 0 1 1 1 0 0 1 1 1 0 1 1 1 0 0 1 0 1 1 1 1 0 0 1 1 1 0 0 1 0 1 1 0 0 1 1 1 0 0 1 0 0 1 0 0 1 0 1 1 1 1 0 0 1 0 1 1 0 0 1 0 1 1 1 0 0 1 0 1 1	CSUN	2-3	1-2	0-0	0-1-1	0	5	1	0	0	1	18
at Air Force 1-1 1-1 0-2 0-2.2 0 3 0 <td>at Boise State</td> <td>0-1</td> <td>0-1</td> <td>0-0</td> <td>0-0-0</td> <td>0</td> <td>0</td> <td>1</td> <td>1</td> <td>0</td> <td>0</td> <td>23</td>	at Boise State	0-1	0-1	0-0	0-0-0	0	0	1	1	0	0	23
$\begin{array}{c ccccccccccccccccccccccccccccccccccc$	Wyoming	1-2	1-2	2-2	0-0-0	3	5	0	0	0	0	17
$\begin{array}{c c c c c c c c c c c c c c c c c c c $	at Air Force]-]	1-1	0-2	0-2-2	0	3	0	0	0	0	20
$\begin{array}{c c c c c c c c c c c c c c c c c c c $	New Mexico	0-2	0-2	0-0	0-1-1	1	0	2	1	0	1	8
Air Force 1-2 1-2 0-0 0-4.4 0 3 2 2 0 2 at Son José State 0-4 0-3 0-0 0-0-0 2 0 1 0 </td <td>at Fresno State</td> <td>1-2</td> <td>1-2</td> <td>0-0</td> <td>0-3-3</td> <td>1</td> <td>3</td> <td>1</td> <td>1</td> <td>0</td> <td>0</td> <td>18</td>	at Fresno State	1-2	1-2	0-0	0-3-3	1	3	1	1	0	0	18
at San José State 0-4 0-3 0-0 0-0 2 0 1 0 0 0 2 at New Mexico 0-0 0-0 0-0 0-1-1 0 0 1 0 1 0 0 0 2 thew Mexico 1-2 1-2 0-0 0-1-1 2 3 1 0 0 0 0 to Colorado State 1-2 1-2 0-0 0-1-1 0 3 2 2 0 0 0 Boise State 0-0 0-0 0-0 0-0 0 0 0 1 0 0 1 0 0 to Uluh State 0-1 0-1 0-0 1-0 1 0 0 2 0 0 1 0 0 (6/6) Nevada 0-1 0-1 0-0 1-0-1 0 0 2 0 0 1 0 0 to Uluh State 0-0 0-0 0-0 0 0 0 1 0 0 1 0 1 at UNLV 0-0 0-0 0-0 0-0 1 0 0 2 0 0 San José State 0 0-0 1-2 0 0-1 0 0 0 0 0 0 San José State 0 0-0 0-0 0-0 0 0 0 0 0 0 0 0 ta (17/18) Nevada 0-0 0-0 0-0 0-1 1 0 0 0 0 0 0 at (17/18) Nevada 0-0 0-0 0-0 0-1 1 0 0 0 0 0 0 at (17/18) Nevada 0-0 0-0 0-0 0-1 1 0 0 0 0 0 0 at (17/18) Nevada 0-0 0-0 0-0 0-1 1 0 0 0 0 0 0 at UNLW 0-0 0-0 0-0 0-0 0 0 0 0 0 0 0 0 at UNLW 0-0 0-0 0-0 0-0 0 0 0 0 0 0 0 0 0 at UNLW 0-0 0-0 0-0 0-0 0 0 0 0 0 0 0 0 0 0 at UNLW 0-0 0-0 0-0 0-0 0 0 0 0 0 0 0 0 0 0 at UNLW 0-0 0-0 0-0 0-0 0 0 0 0 0 0 0 0 0 0 at UNLW 0-0 0-0 0-0 0-0 0 0 0 0 0 0 0 0 0 0 at UNLW 0-0 0-0 0-0 0-0 0 0 0 0 0 0 0 0 0 0 at UNLW 0-0 0-0 0-0 0-0 0 0 0 0 0 0 0 0 0 0 at UNLW 0-0 0-0 0-0 0-0 0 0 0 0 0 0 0 0 0 0 at UNLW 0-0 0-0 0-0 0-0 0 0 0 0 0 0 0 0 0 0 0 at UNLW 0-0 0-0 0 0 0 0 0 0 0 0 0 0 0 0 0 0 0 at UNLW 0-0 0-0 0 0 0 0 0 0 0 0 0 0 0 0 0 0 0	UNLV	1-1	1-1	3-4	0-2-2	1	6	1	1	0	0	13
at New Mexico 0-0 0-0 0-1-1 0 0 1 0 0 1 0 0 1 0	Air Force	1-2	1-2	0-0	0-4-4	0	3	2	2	0	2	15
Unds State 1-2 1-2 0-0 0-1-1 2 3 1 0 0 0 at Colorado State 1-2 1-2 0-0 0-1-1 0 3 2 2 0 0 Boise State 0-0 0-0 0-0 0-0 0 0 1 0 0 0 1 0 0 0 1 0 0 1 0 0 1 0 0 1 0 0 1 0 0 1 0 0 1 0 0 1 0 0 1 0 0 1 0 0 1 0 0 1 0 0 0 1 0 0 0 0 0 1 0 </td <td>at San José State</td> <td>0-4</td> <td>0-3</td> <td>0-0</td> <td>0-0-0</td> <td>2</td> <td>0</td> <td>1</td> <td>0</td> <td>0</td> <td>0</td> <td>21</td>	at San José State	0-4	0-3	0-0	0-0-0	2	0	1	0	0	0	21
at Colorado State 1-2 1-2 0-0 0-1-1 0 3 2 2 0 0 1 Boise State 0-0 0-0 0-0 0-0 0 0 0 1 0 0 1 0 0 1 (6/6) Nevada 0-1 0-1 0-0 1-0-1 1 0 0 1 0 1 0 0 1 at UNLY 0-0 0-0 0-0 0-0 0 1 0 0 2 0 0 0 San José State Did Not Play - Illness Fresno State 0-0 0-0 0-0 0-1 0 0 0 0 0 0 0 0 0 0 0 0	at New Mexico	0-0	0-0	0-0	0-1-1	0	0	1	0	1	0	15
Boise State 0-0 0-0 0-0-0 0 0 1 1 0 0 0 0 0	Utah State	1-2	1-2	0-0	0-1-1	2	3	1	0	0	0	13
(6/6) Nevada 0-1 0-1 0-0 1-0-1 1 0 0 1 0 1 1 1 0 0 1 0 1 1 1 0 0 1 0 1 1 1 0 0 1 0 1 1 1 0 0 1 0 1 1 1 0 0 0 0 1 1 1 1 0 0 0 1 1 1 1 1 0 0 0 0 0 1 <th1< th=""> 1</th1<>	at Colorado State	1-2	1-2	0-0	0-1-1	0	3	2	2	0	0	17
at UNUV 0-0 0-0 0-0 0-0 1 0 0 2 0 0 at UNLV 0-0 0-0 1-2 0-0-0 1 0 0 2 0 0 at UNLN State 0-0 0-1 -2 0-0-0 0 1 0 0 0 0 0 San José State Did Not Play- Illness Fresno State 0-0 0-0 0-0 0-1-1 0 0 0 0 0 0 0 at (17/18) Nevada 0-0 0-0 0-0 0-0 0 0 0 1 0 0 0 at UNUV # 0-0 0-0 0-0 0-1-1 1 0 0 0 0 0 0 0 at UNUV # 0-0 0-0 0-0 0-0 0 0 0 0 0 0 0 0 0 at UNUV # 0-0 0-0 0-0 0-0 0 0 0 0 0 0 0 0 0 0 at UNUV # 0-0 0-0 0-0 0-0 0 0 0 0 0 0 0 0 0 0 0	Boise State	0-0	0-0	0-0	0-0-0	0	0	0	1	0	0	13
at Utah State 0-0 0-0 1-2 0-0-0 0 1 0 0 0 0 0 5 San José State Did Nat Play - Illness Fresno State 0-0 0-0 0-0 0-1-1 0 0 0 0 0 0 0 0 0 0 0	(6/6) Nevada	0-1	0-1	0-0	1-0-1	1	0	0	1	0	1	4
San José State Did Nat Play - Illness Fresno State 0-0 0-0 0-1-1 0	at UNLV	0-0	0-0	0-0	0-0-0	1	0	0	2	0	0	5
Fresso State 0-0 0-0 0-1-1 0	at Utah State	0-0	0-0	1-2	0-0-0	0	1	0	0	0	0	13
at (17/18) Nevada 0-0 0-0 0-0 0-0 0 0 0 1 0 0 1 at UNLY # 0-0 0-0 0-0 0-1-1 1 0 0 0 0 0 0 0 vs. (14/17) Nevada # 1-1 0-0 0-0 0-0 2 2 1 2 0 0	San José State											
vs. (14/17) Nevada # 1-1 0-0 0-0 0-0 0-1-1 1 0 0 0 0 0 0 0 0	Fresno State	0-0	0-0	0-0	0-1-1	0	0	0	0	0	0	5
vs. (14/17) Nevada # 1-1 0-0 0-0 0-0-0 2 2 1 2 0 0	at (17/18) Nevada	0-0	0-0	0-0	0-0-0	0	0	0	1	0	0	10
	at UNLV #	0-0	0-0	0-0	0-1-1	1	0	0	0	0	0	3
vs. Utah State # 0-0 0-0 0-0 0-0 1 0 0 0 1	vs. (14/17) Nevada #	1-1	0-0	0-0	0-0-0	2	2	1	2	0	0	9
	vs. Utah State #	0-0	0-0	0-0	0-0-0	1	0	0	0	0	1	3

MISCELLANEOUS STATS/SAN DIEGO STATE RECORD

2018-1	9 Season		Career	
Category	Games	SDSU W/L	Games	SDSU W/L
Double-Figure Scoring	1	1-0	1	1-0
15-Point Games	0	0-0	0	0-0
Led SDSU in Scoring	0	0-0	0	0-0
Led SDSU in Rebounding	0	0-0	0	0-0
Led SDSU in Assists	0	0-0	0	0-0
Multiple Steals	2	2-0	2	2-0
One Turnover or Less	27	16-11	27	16-11

Consecutive Games	Current	Long
Consecutive Games Played	4	16
Scoring A Point	0	4
One Turnover or Less	0	18

TO

19

RS

1

ST

9

Pts

69

Avg.

2.2

SEIKO	SEIKO CAREER STATISTICS														
Year	G-GS	MinAvg.	FG-FGA	Pct.	3P-3PA	Pct.	FT-FTA	Pct.	OR	DR	Reb	Avg.	PF-D	AT	
18-19	32-0	389-12.2	17-40	.425	14-33	.424	21-28	.750	3	28	31	1.0	27-0	20	

Points

Career 11 vs. Brown (12-29-18)

Rebounds

Career 5 vs. Utah State (2-9-19) 5 vs. Brown (12-29-18)

Assists

Career 3 at UNLV (3-14-19) 3 at Utah State (2-26-19) 3 at Colorado State (2-12-19)

Field Goals

Career 4 vs. New Mexico (1-15-19) 4 vs. CS Dominguez Hills (12-12-18)

Field Goals Attempted Career 8 vs. Brown (12-29-18)

Three-Point Field Goals Career 1 vs. UNLV (1-26-

1 vs. UNLV (1-26-19) 1 vs. New Mexico (1-15-19) 1 vs. Brown (12-29-18)

Three-Point FG Attempted

Career 2 vs. CSUN (1-1-19)

Free Throws

Career 4 vs. Brown (12-29-18)

Free Throws Attempted

reer	4 at Utah State (2-26-19)
	4 at Colorado State (2-12-19)
	4 vs. Brown (12-29-18)
	4 at Illinois State (12-1-18)

Steals

Career 4 at Colorado State (2-12-19)

Blocked Shots

2 at UNLV (3-14-19) 2 at Utah State (2-26-19) 2 vs. Air Force (1-30-19) 2 vs. CSUN (1-1-19)

Minutes Played

Career 26 at Utah State (2-26-19) 26 vs. Nevada (2-20-19)



Pronounced uh-GWUK uh-ROPE.

offensive and defensive boards.

As a Freshman in 2018-19

Maui Invitational.

and minutes played (26)

Class A state title and 28-1 record.

rebounds in nine minutes.

Quick Hits

•

.

.

.

.

•

.

.

.

.

High School

3 • AGUEK AROP

FORWARD • 6-6 • 220 • SOPHOMORE - 1L OMAHA, NEB. (OMAHA SOUTH HIGH)

Among the non-starters he led the team in minutes, points, steals, blocks and rebounds, including

Made his collegiate debut in the 2018-19 opener against Arkansas Pine-Bluff grabbing two

Grabbed four rebounds with his first career block and steal vs. No. 1/1 Duke at the Maui Jim

Posted his second double-digit scoring game of the season with 10 points, all in the first half on

At Utah State he tied career highs for free throw attempts (4), assists (3), blocked shots (2)

Named the 2016 Nebraska Gatorade Player of the Year after leading Omaha South Prep to a

Spent 2017-18 at The Skill Factory, a prep school outside of Atlanta, Ga., helping this team to a

Two games in double figure scoring vs. Brown (11 pts.) and vs. New Mexico (10 pts.)

Had 83 rebounds in just 453 minutes this season (7.3 rebounds per 40 minutes).

Set a career-high with 11 points in 14 minutes against Brown while also grabbing a

Had a career-high two blocks, to go along with two assists and a steal vs. CSUN.

4-for-4 FG, four rebounds and two assists in just 13 minutes against Wyoming.

In 2016-17, led Nebraska's Class A in points (17.1) and rebounds (9.8).

44-6 record, averaging 21 points, 12 rebounds and four assists.

Had at least one offensive rebound in 10-of-11 games to finish the season.

Shot .428 (12-of-28) over the final 12 games of the year.

career-high five rebounds, and picking up his second career steal.

2018-19 GAME-BY-GAME STATISTICS

Opponent	GS	FG	3FG	FT	O-D-R	PF	TP	A	TO	B	s	MP
Arkansas-Pine Bluff		0-0	0-0	0-0	1-1-2	1	0	0	0	0	0	9
Texas Southern		1-1	0-0	0-0	1-3-4	5	2	0	3	0	0	14
<u>vs. (1/1) Duke</u>		1-3	0-1	0-0	0-4-4	1	2	0	0	1	1	8
vs. Xavier		0	id Not F	lay-CD								
vs. Iowa State		0-1	0-0	0-0	0-1-1	1	0	1	0	0	0	8
Jackson State		0-1	0-1	0-0	0-4-4	1	0	2	1	1	0	13
at Illinois State		2-4	0-0	3-4	4-0-4	1	7	0	1	0	0	12
<u>San Diego</u>		0-2	0-1	0-0	1-1-2	1	0	1	1	0	0	16
at California		0-0	0-0	0-0	0-0-0	0	0	0	0	0	0	1
Cal State Dominguez Hill	5	4-6	0-0	0-0	1-2-3	2	8	0	2	0	0	11
Brigham Young		0	id Not F	lay-Illn	ess							
Brown		3-8	1-1	4-4	3-2-5	2	11	0	1	0	1	14
CSUN		0-2	0-2	0-0	1-1-2	2	0	2	1	2	1	15
at Boise State		0-2	0-1	0-0	0-1-1	1	0	1	0	0	0	14
Wyoming		1-2	0-0	0-0	1-2-3	2	2	2	1	0	1	21
at Air Force		1-2	0-0	1-1	1-0-1	4	3	0	0	0	0	11
New Mexico		4-4	1-1	1-2	3-1-4	1	10	2	2	0	1	13
at Fresno State		0-1	0-0	0-0	0-0-0	2	0	1	2	0	0	10
UNLV		2-2	1-1	0-1	1-1-2	2	5	1	2	1	0	11
Air Force		3-4	0-0	2-3	3-1-4	0	8	0	2	2	1	17
at San José State		1-2	0-1	0-0	0-1-1	0	2	0	0	1	0	7
at New Mexico		1-3	0-1	3-3	0-1-1	2	5	0	0	0	1	9
<u>Utah State</u>		0-1	0-0	0-0	2-3-5	0	0	2	0	0	0	20
at Colorado State		1-4	0-1	2-4	1-3-4	1	4	3	1	1	4	4
Boise State		2-3	0-0	0-0	2-2-4	3	4	0	1	1	0	17
<u>(6/6) Nevada</u>		3-5	0-0	0-2	1-1-2	1	6	0	1	1	2	26
<u>at UNLV</u>		2-4	0-1	0-1	1-3-4	4	4	2	3	0	1	24
<u>at Utah State</u>		1-1	0-0	1-4	1-1-2	1	3	3	0	2	1	26
San José State		0	id Not F	lay-Illn	ess							
Fresno State		0-2	0-0	0-0	2-1-3	2	0	2	0	1	0	14
<u>at (17/18) Nevada</u>		1-3	0-0	0-0	1-3-4	2	2	1	0	0	0	21
<u>at UNLV #</u>		1-3	0-0	0-0	0-2-2	2	2	3	0	2	1	14
<u>vs. (14/17) Nevada #</u>		0-2	0-1	0-0	1-2-3	1	0	1	0	1	0	14
vs. Utah State #		2-5	0-1	2-2	1-1-2	0	6	0	1	1	1	23
						-						

MISCELLANEOUS STATS/SAN DIEGO STATE RECORD

2018-	19 Season		Career	
Category	Games	SDSU W/L	Games	SDSU W/L
Double-Figure Scoring	2	1-1	2	1-1
15-Point Games	0	0-0	0	0-0
Led SDSU in Scoring	0	0-0	0	0-0
Led SDSU in Rebounding	0	0-0	0	0-0
Led SDSU in Assists	2	1-1	2	1-1
Multiple Steals	2	2-0	2	2-0
One Turnover or Less	21	10-11	21	10-11

Current	Long
4	17
28	27
2	5
5	6
	4

AROP CAREER STATISTICS

Year	G-GS	MinAvg.	FG-FGA	Pct.	3P-3PA	Pct.	FT-FTA	Pct.	OR	DR	Reb	Avg.	PF-D	AT	TO	BS	ST	Pts	Avg.
18-19	31-0	453-14.6	37-83	.446	3-15	.200	19-31	.613	34	49	83	2.7	48-1	30	26	18	17	96	3.1

Points Career 16 vs. UNC Ashville (12-31-18)

Rebounds 11 vs. Arkansas (3-6-19) Career

Assists Career 2 vs. Tennessee (1-23-19) 2 vs. Savannah State (11-27-18)

Field Goals Career

5 vs. LSU (3-9-19) 5 at Texas A&M (3-2-19) 5 vs. UNC Ashville (12-31-18) 5 vs. Savannah State (11-27-18)

Field Goals Attempted

10 at Texas A&M (3-2-19) Career

Three-Point Field Goals

2 vs. Savannah State (11-27-18) Career

Three-Point FG Attempted

3 at Texas A&M (3-2-19) Career 3 vs. North Carolina State (12-1-18)

Free Throws

6 vs. UNC Ashville (12-31-18) Career

Free Throws Attempted

7 vs. UNC Ashville (12-31-18) Career

Steals

4 at Tennessee (2-19-19) Career

Blocked Shots

2 at Arkansas (2-5-19) Career 2 at Missouri (2-2-19) 2 vs. UNC Ashville (12-31-18) 2 vs. Arizona State (12-17-18)

Minutes Played

Career	31 a	t Oklahoma	(1-26-19)

YANNI WETZELL 5

FORWARD • 6-10 • 240 • SENIOR - TR

AUCKLAND, NEW ZEALAND (WESTLAKE HIGH (NZ)/SAINT MARY'S (TEXAS)/VANDERBILT UNIVERSITY)

Quick Hits

.

- Earned a degree in economics from Vanderbilt in 2019. • .
- Is the first New Zealand national to play for San Diego State

As A Junior (2018-19 at Vanderbilt)

- Played in 32 games with 10 starts, averaging 5.9 points and 3.8 rebounds. .
- Scored in double figures eight times, including five times in SEC play. • .
- Tallied a season-high 16 points in win over UNC Asheville.
- Totaled three double-digit rebounding games, including a career-high 11 vs. Arkansas. .
- Had two double-doubles (vs. Auburn and Texas A&M 10 pts/10 rebs in each games).
- Made first major college start against Tennessee State.
- Scored 12 points and had five rebounds in win over No. 17/18 Arizona State.

As A Redshirt (2017-18 at Vanderbilt)

Sat out the season due to NCAA Transfer rules

As A Sophomore (2016-17 at St. Mary's University)

- Second-team All-Heartland Conference
- Started all 30 games and averaged 15.5 points and 6.8 rebounds. .
- Scored in double figures in last eight games, including a season-high 29 points and 28 points. • . Scored 20 or more points six times and posted six double doubles.

As A Freshman (2015-16 at St. Mary's University)

- Heartland Conference Freshman of the Year Started all 29 games and averaged 11.7 points and 5.6 rebounds.
- . Named Heartland Conference Freshman of the Year.
- Posted four double-doubles and a season-high 24 points. .

High School

- Attended Westlake High School in Auckland, New Zealand. .
- Earned Most Improved Player honor as a senior. •
- Helped his team to a No. 2 national rank. .
- . Lettered in tennis and was captain of the team.
- Played for the U19 New Zealand National Team, finishing ranked No. 2. .

2018-19 GAME-BY-GAME STATISTICS

Opponent	GS	FG	3FG	FT	O-D-R	PF	TP	Α	TO	в	s	MP
Winthrop		0-0	0-0	0-0	0-0-0	0	0	0	2	0	0	4
at Southern California		1.1	0-0	0-2	0-1-1	2	2	0	1	1	1	6
Alcorn State		1-3	0-0	0-0	0-1-1	0	2	0	0	0	0	10
Liberty		0-1	0-0	0-0	0-0-0	0	0	0	1	0	1	4
Kent State		1-1	0-0	0-0	1-1-2	2	2	0	1	0	0	11
Savannah State		5-7	2-2	3-4	1-6-7	1	15	2	2	1	1	23
vs. North Carolina State		1-5	0-3	0-2	0-3-3	2	2	0	0	0	0	13
Middle Tennessee State		1-3	1-2	2-2	1-2-3	1	5	1	4	1	2	17
Arizona State		3-5	1-2	5-5	1-4-5	3	12	1	1	2	0	21
at Kansas State		3-6	0-2	2-2	3-6-9	3	8	0	2	0	0	29
Tennessee State	*	1-4	0-2	2-2	0-0-0	3	4	0	1	1	3	25
UNC Ashville	*	5-6	0-0	6-7	1-5-6	2	16	1	1	2	0	23
Ole Miss	*	3-6	0-1	1-3	1-2-3	3	7	0	2	1	2	28
at Georgia	*	3-7	1-2	1-1	3-2-5	1	8	0	1	0	0	22
at Kentucky		0-1	0-0	0-0	0-0-0	1	0	0	1	1	0	9
South Carolina		0-0	0-0	2-4	2-4-6	5	2	1	3	0	1	19
Mississippi State		2-5	0-2	3-4	1-3-4	2	7	0	3	0	0	13
Tennessee	*	2-5	0-1	0-0	1-2-3	5	4	2	0	0	0	25
<u>at Oklahoma</u>	*	1-8	0-2	2-2	1-3-4	3	4	0	3	0	1	31
Kentucky	*	2-5	0-1	1-2	0-0-0	5	5	0	1	0	1	15
<u>at Missouri</u>	*	2-5	1-3	0-0	0-3-3	1	5	0	1	2	0	16
at Arkansas		2-4	0-0	1-2	1-1-2	0	5	0	0	2	1	16
Alabama		2-3	0-0	0-0	0-3-3	2	4	0	1	0	1	17
at Florida		1-2	0-0	0-0	1-1-2	3	2	1	0	0	0	12
Auburn		4-5	0-1	2-2	2-8-10	4	10	0	2	1	0	21
at Tennessee		1-3	0-0	0-0	1-0-1	3	2	0	2	1	4	18
at Alabama		4-4	0-0	2-2	1-7-8	3	10	0	2	1	0	24
Florida		2-4	1-3	0-1	0-1-1	3	4	0	1	1	0	13
at Texas A&M		5-10	1-3	4-4	3-1-4	2	15	0	0	1	0	21
Arkansas		2-6	1-2	2-2	7-4-11	4	6	1	3	0	1	29
at LSU		5-8	1-1	1-1	2-3-5	3	11	1	3	1	0	28
vs. Texas A&M #		3-4	0-1	0-1	5-5-10	4	10	0	1	0	2	27

MISCELLANEOUS STATS/VANDERBILT RECORD

2018	-19 Season		Career	
Category	Games	VU W/L	Games	VU W/L
Double-Figure Scoring	7	0-0	7	0-0
Led VU in Scoring	1	0-1	1	0-1
Led VU in Rebounding	4	0-4	4	0-4
Led VU in Assists	0	0-0	0	0-0
Multiple Three-Pointers	1	0-0	1	0-0
One Turnover or Less	19	0-0	19	0-0
Consecutive Games	Current	Lona		

Consecutive Games	Current	Long
Consecutive Games Played	31	31
Scoring A Point	17	17
One Turnover or Less	1	5

<u>WET</u>	<u>ZELL C</u>	AREER S	STATIST	IICS														*-	<u>Vanderbilt</u>	
Year	G-GS	MinAvg.	FG-FGA	Pct.	3P-3PA	Pct.	FT-FTA	Pct.	OR	DR	Reb	Avg.	PF-D	AT	то	BS	ST	Pts	Avg.	
18-19*	32-10	591-18.5	68-137	.496	9-34	.265	45-59	.763	40	82	122	3.8	76-3	11	47	19	21	190	5.9	

Points 32 vs. San Diego (2-10-18) Career

Rebounds 7 vs. San Francisco (12-31-16) Career

Assists 10 vs. San Francisco (2-3-18) Career

Field Goals 14 vs. San Diego (2-10-18) Career

Field Goals Attempted 24 vs. San José State (12-21-17) Career

Three-Point Field Goals

6 vs. San José State (12-21-17) Career 6 vs. Pacific (2-23-17) 6 vs. Pepperdine (2-16-17)

Three-Point FG Attempted 17 vs. San José State (12-21-17) Career

Free Throws

13 vs. Portland (1-2-16) Career

Free Throws Attempted

Career 14 vs. Portland (1-2-16)

Steals

Career

3 at San Francisco (1-18-18) Career 3 vs. Loyola Marymount (1-21-17) 3 at Gonzaga (1-28-16)

Blocked Shots

1 vs. Loyola Marymount (2-22-18) Career

Minutes Played 49 vs. San Diego (2-18-17)



Quick Hits

.

.

.

•

.

.

.

.

Pronounced FAY-gin

available to play.

A starter in all 31 games.

the free-throw line.

three-pointers (24-of-37).

KJ FEAGIN

GUARD • 6-1 • 190 • SENIOR - TR LONG BEACH, CALIF. (LONG BEACH POLY/SANTA CLARA UNIVERSITY)

	2018	-19	GAME	-BY-	GAME S	TATIS	STIC	S				
Opponent	GS	FG	3FG	FT	O-D-R	PF	TP	A	TO	B	s	MP
Prairie View	*	2-9	0-4	0-1	1-2-3	5	4	1	7	0	1	27
UC Irvine	*	2-8	2-3	0-0	0-3-3	0	6	1	1	0	2	26

MISCELLANEOUS STATS/SANTA CLARA RECORI
--

2018-1	9 Season		Career	
Category	Games	SCU W/L	Games	SCU W/L
Double-Figure Scoring	0	0-0	57	33-38
Led SCU in Scoring	0	0-0	26	9-17
Led SCU in Rebounding	0	0-0	4	1-3
Led SCU in Assists	0	0-0	48	18-30
Multiple Three-Pointers	1	0-1	40	18-22
One Turnover or Less	1	0-1	26	13-13
Consecutive Games	Current	Long		
Consecutive Games Played	1	3		
Scoring A Point	83	83		

at Santa Clara_ Pts

352

278

542

10

1,182

Ava.

11.4

14.6

17.5

5.0

14.2

- First on the team in assists (3.8 apg), second in scoring (11.4 ppg) and second in the WCC among freshmen (20th overall). Ranked 10th (2nd among freshmen) in the WCC in assists per game and 10th (2nd among
 - freshmen) in assist-to-turnover ratio (1.7-to-1).
 - Scored in double figures in 15 of the last 23 games, including 13 of the last 18.
 - On the school's freshman list, his 117 assists rank third and his free-throw percentage (.800) is fifth, point total (352) ranks 10th as does his scoring average (11.4).
 - Scored a season-high 26 points on a season-best 11 FGs against Milwaukee scoring 19 of the team's 33 second-half points and had a season-high nine assists against Saint Mary's. .

One Turnover or Less

High School

- Attended Long Beach Polytechnic.
- McDonald's All-American nominee.
- Moore League champions all four years, winning 60 straight league games. .
- As a junior (2013-14) averaged 16 points and 4 assists, won the CIF championship, named CIF Player of the Year, first-team CIF All-State, LB Century Club Athlete of the Year, an LB Dream Team selection, a first-team All-Moore League honoree, and team MVP.
- As a senior (2014-15) averaged 14 points and 7 assists and was named first-team CIF All-State, an LB Dream Team selection, Moore League MVP, and team MVP.

<u>FEAG</u>	FEAGIN CAREER STATISTICS *-													* - 0				
Year	G-GS	MinAvg.	FG-FGA	Pct.	3P-3PA	Pct.	FT-FTA	Pct.	OR	DR	Reb	Avg.	PF-D	AT	TO	BS	ST	
15-16*	31-30	958-30.9	127-288	.441	38-107	.355	60-75	.800	6	72	78	2.5	63	117	71	3	18	
16-17*	19-18	661-34.8	99-214	.463	51-104	.490	29-33	.879	7	65	65	2.2	42	84	40	3	19	
17-18*	31-31	1085-35.0	201-454	.443	61-164	.372	79-91	.868	12	53	53	2.2	69	125	72	3	26	
18-19*	2-2	53-26.5	4-17	.235	2-7	.286	0-1	.000	1	5	6	2.5	5	2	8	0	3	
Totals	83-81	2,757-33.2	431-973	.443	152-382	.398	168-200	.840	26	195	221	2.2	179	328	191	9	66	1



A graduate transfer, he will have one year to compete for San Diego State

Averaged 17.5 ppg (fifth in the WCC) and 4.0 apg (ninth in the WCC).

Tied for fourth in the league in minutes played (35.0 mpg).

Had career-highs in points (32) and field goals (14) vs. San Diego.

Finished second on the team in both scoring (14.6 ppg) and assists (4.4 pg).

Started the first two games of the year, but did not compete after that due to injury.

Led the WCC with an .868 free-throw percentage, the sixth-best in school history.

With 18 points at Pepperdine, became the 34th player at SCU to score 1,000 career points.

Posted his first double-double with 15 points and a career-high 10 assists against San Francisco.

Shot a school-record .490 from three-point range (2nd in the WCC) and a team-best .879 from

Scored in double digits in 14-of-19 games, including four games with 20 or more points.

In his final eight games, averaged 16.1 pts on .549 shooting (45-of-82), including .648 on

Versus San Francisco, scored 22 points and grabbed a career-best seven rebounds. Dished out five or more assists in eight straight games (Jan. 5 through Jan. 28)...

Earned a degree in communications from Santa Clara. Rated #17 overall & the #2 point guard by ESPN on its list of transfers who are immediately

As A Senior At Santa Clara (2018-19 Season)

As A Junior At Santa Clara (2017-18 Season) First-team All-West Coast Conference.

Scored in double figures in 27-of-31 games.

As A Sophomore At Santa Clara (2016-17 Season) Second-team All-West Coast Conference.

Due to injuries appeared in 19 games, with 18 starts.

Had a season-high eight assists against Saint Mary's. Posted a season-high 26 points at San Francisco. Hit a career-high six three-pointers against Pepperdine .

Scored in double figures in 14 of his last 17 games.

As A Freshman At Santa Clara (2015-16 Season) West Coast Conference All-Freshman Team. Started in 30 of the 31 games in which he appeared.

Points

31 vs. Eastern Illinois (11-20-17) Career

Rebounds

9 at Nevada (3-9-19) Career 9 vs. Nevada (2-20-19) 9 vs. Washington State (11-26-17)

Assists

9 vs. New Mexico (1-15-19) Career

Field Goals

10 vs. Eastern Illinois (11-20-17) Career

Field Goals Attempted

14 vs. Texas Southern (11-14-18) Career 14 vs. Eastern Illinois (11-20-17)

Three-Point Field Goals

7 vs. Eastern Illinois (11-20-17) Career

Three-Point FG Attempted

11 vs. Eastern Illinois (11-20-17) Career

Free Throws

8 vs. San Diego (12-5-18) Career

Free Throws Attempted

Career 10 vs. San Diego (12-5-18)	
-----------------------------------	--

Steals

Career	3 vs. Nevada (3-9-18)
	3 vs. Boise State (2-27-18)
	3 vs. UNLV (2-17-18)
	3 vs. Eastern Illinois (11-20-17)

Blocked Shots

3 vs. Air Force (2-3-18) Career

DI

IMINOICS	i iuycu
Career	36 vs. Brigham Young (12-22-18 36 vs. Gonzaga (12-21-17)
	30 vs. Gonzaga (12-21-17)



MATT MITCHELL FORWARD • 6-6 • 240 • JUNIOR - 2L

RIVERSIDE, CALIF. (ROOSEVELT HIGH)

Quick Hits

Returns as the team's leader in scoring (10.3 ppg), assists (61) and steals (23).

Has started 65-of-67 career games.

As A Sophomore (2018-19 Season)

- Earned starting nods in 33 of the 34 games in which he appeared.
- Averaged 10.3 points and 4.1 rebounds in 26.4 minutes per contest. •
- Assisted on 61 baskets, had 23 steals and seven blocks in 898 total minutes.
- Reached double digit scoring 17 times.
- Hit 115-of-284 (.405) shots on the season, including 42-of-128 (.328) from three-point range and was 77-of-102 (.755) from the free throw line.
- Finished third on the team in three-pointers (42), free throws (77), free throw attempts (102), rebounds (140) and assists (61), was second in defensive boards (122) and fourth in steals (23). In three games against nationally ranked Nevada averaged 10.6 points and 7.3 rebounds.
- Enjoyed the first of four 20+ point games on the season against Texas Southern.
- Wrapped up three straight double figure scoring games to open the season with 11 points against No. 1/1 Duke in the Maui Jim Maui Invitational.
- Attempted 10 free throws and made eight, both career-bests, and scored 13 points against USD. Had his season-high with 22 points, on an efficient 9-of-12 from the floor including going 3-of-4 from beyond the arc against Brigham Young.
- Dished out a career-best nine assists and pulled down five rebounds against New Mexico.
- Equaled a career-high with nine rebounds against No. 6/6 Nevada.
- In the regular season finale at No. 17/18 Nevada (3-9-19), he equaled his career-high with nine rebounds with 14 points and two assists.
- Totaled 11 points and grabbed four rebounds versus No. 14/17 Nevada (3-15-19) in the semifinal of the Mountain West Tournament.

As A Freshman (2017-18 Season)

- Named to the Wooden Legacy all-tournament team.
- . Played in all 33 games and started 32 times.
- Averaged 10.5 points, 4.0 rebounds, 1.7 assists and 1.1 steals in 26.5 minutes per game. .
- Tied for the team lead with 49 three-pointers, shooting .358.
- Made at least one three-point field goal in 24 of his last 30 games. .
- Shot .450 from the field, third best among Aztecs with at least 100 attempts.
- Made 71-of-140 field-goal attempts (.507) over the last 18 games and .627 (47-of-75) on two-point baskets.
- Scored in double figures 20 times, leading the team six times. Led in rebounding and assists three times, apiece.
- Finished the season ranked second in three-pointers (49) and free throw percentage (.765), fifth in points (346), seventh three-point field-goal percentage (.358), eighth in minutes played (874) and efficiency points (350), tied for eighth in free throws (65), ninth in efficiency average (10.61) and points-rebounds-assists (534), and tied for 10th in steals (36) in the school's Division I freshman record book.
- Ranked first among Mountain West freshmen in assists per game and three-pointers, and second in scoring.
- Started in his SDSU debut vs. San Diego Christian, the 10th freshman to start a season-opening aame since Dutcher has been at SDSU.
- Set career-highs in points (31), steals (3), field goals (10) and three-pointers (7) vs. Eastern Illinois.
- Seven threes vs. Eastern Illinois tied for the fourth most in school history, the most ever by an SDSU freshman, tied for the second most by an Aztec in Viejas Arena history. In addition, his 31 points were the most by an Aztec freshman since 2003 (Evan Burns) and nationally, the fourth most by a freshman that season.

High School

- A three-star forward, according to Rivals and Scout and was named The Press-Enterprise's HSGametime Boys Basketball Player of the Year for the 2016-17 campaign.
- Helped Roosevelt High School (26-8; 10-0) win its first Big VIII League title, capture the CIF Southern California Regional championship and claim the CIF State Division I crown. Finished with senior-season averages of 25.4 points, 9.5 rebounds, 3.0 assists and 2.2 steals, while making 41 percent of his three-point attempts and 89 percent from the line. .
 - (according to MaxPreps) Posted 10 games with at least 30 points, had 26 games where he scored a minimum of 20, and recorded 16 double-doubles.
 - In three seasons at Roosevelt, helped the Mustangs to a 71-22 overall record and a 27-3 league record.
 - Prior to his time at Roosevelt, he guided King High School as a freshman to a CIF Southern Section Division IA championship.

MITCHELL CAREER STATISTICS

Year	G-GS	MinAvg.	FG-FGA	Pct.	3P-3PA	Pct.	FT-FTA	Pct.	OR	DR	Reb	Avg.	PF-D	AT	TO	BS	ST	Pts	Avg.
17-18	33-32	874-26.5	116-258	.450	49-137	.358	65-85	.765	24	107	131	4.0	82-3	57	66	8	36	346	10.5
18-19	34-33	898-26.4	115-248	.405	42-128	.328	77-102	.755	18	122	140	4.1	96-4	61	67	17	23	349	10.3
Totals	67-65	1,772-26.4	231-542	.426	91-265	.343	142-187	.759	42	229	271	4.0	178-7	118	133	15	59	695	10.4

2018-19 GAME-BY-GAME STATISTICS

Opponent	GS	FG	3FG	FT	O-D-R	PF	TP	A	TO	B	s	MP
Arkansas-Pine Bluff	*	3-9	2-5	2-2	1-4-5	1	10	4	4	0	1	29
Texas Southern	*	7-14	1-5	6-9	0-5-5	1	21	3	1	0	1	22
<u>vs. (1/1) Duke</u>	*	3-9	0-4	5-6	1-2-3	4	11	0	2	0	1	27
vs. Xavier	*	3-5	1-3	2-2	0-1-1	3	9	1	1	1	0	15
vs. Iowa State	*	3-7	2-4	6-6	1-5-6	2	14	0	1	0	1	28
Jackson State	*	5-10	3-6	2-2	2-4-6	0	15	3	1	1	1	25
at Illinois State	*	3-9	0-4	3-7	1-1-2	4	9	1	2	0	1	20
San Diego	*	2-4	1-1	8-10	1-3-4	5	13	3	1	0	0	35
<u>at California</u>	*	3-9	1-4	0-0	1-3-4	4	7	3	3	0	0	23
Cal State Dominguez Hills	*	8-13	3-6	1-2	1-3-4	2	20	2	0	0	0	23
Brigham Young	*	9-12	3-4	1-3	0-2-2	2	22	2	0	0	0	36
Brown	*	3-8	0-3	2-4	0-1-1	2	8	1	3	0	0	27
CSUN	*	2-7	0-2	2-2	1-4-5	4	6	2	2	0	2	17
at Boise State	*	3-5	0-1	0-0	0-2-2	5	6	1	2	0	0	13
Wyoming	*	7-11	4-4	2-2	0-6-6	5	20	3	2	0	1	26
at Air Force	*	2-7	0-2	1-1	0-2-2	1	5	1	3	0	1	32
New Mexico	*	2-6	1-4	0-0	0-5-5	3	5	9	3	0	0	30
at Fresno State	*	2-8	0-5	0-0	0-4-4	2	4	0	1	0	0	34
UNLV	*	4-8	0-2	3-4	2-3-5	4	11	3	3	1	2	33
Air Force	*	4-9	3-6	0-0	0-3-3	3	11	1	2	0	1	27
at San José State	*	1-6	1-5	2-2	0-3-3	3	5	3	2	0	2	29
at New Mexico	*	2-7	1-2	0-0	0-2-2	3	5	1	2	0	2	17
Utah State	*	4-11	1-4	1-1	1-3-4	3	10	2	3	0	2	25
at Colorado State	*	1-4	0-2	1-2	0-4-4	1	3	1	2	0	0	27
Boise State	*	3-11	1-5	6-6	2-5-7	2	13	3	1	1	1	32
(6/6) Nevada	*	3-9	1-4	1-2	1-8-9	2	8	0	4	0	1	35
at UNLV	*	3-6	2-4	7-7	1-4-5	4	15	0	0	0	0	25
at Utah State	*	4-8	3-4	1-1	0-3-3	4	12	0	4	1	0	22
San José State	*	2-9	1-6	3-3	1-2-3	2	8	3	2	1	1	28
Fresno State		2-5	1-2	1-2	0-7-7	5	6	1	0	0	0	19
at (17/18) Nevada	*	5-12	3-5	1-4	0-9-9	2	14	2	2	0	0	33
at UNLV #	*	0-5	0-2	4-6	0-2-2	1	4	2	3	1	1	24
vs. (14/17) Nevada #	*	4-9	1-3	2-2	0-4-4	3	11	0	3	0	0	29
vs. Utah State #	*	3-12	1-5	0-0	1-4-5	5	8	1	1	2	1	24

MISCELLANEOUS STATS/SAN DIEGO STATE RECORD

2018-	19 Season		Career	
Category	Games	SDSU W/L	Games	SDSU W/L
Double-Figure Scoring	17	12-5	37	24-13
15-Point Games	6	6-0	12	11-1
20-Point Games	4	4-0	6	6-0
Led SDSU in Scoring	4	3-1	10	7-3
Led SDSU in Rebounding	3	1-2	6	2-4
Led SDSU in Assists	2	1-1	5	2-3
Multiple Steals	5	4-1	15	13-2

6-3

19

12-7

Consecutive Games	Current	Long
Double-Figure Scoring	1	i
Consecutive Games Played	66	66
Without Fouling Out	3	14
With A Steal	0	9
One Turnover or Less	0	

One Turnover or Less

Points

Career 18 vs. Wyoming (2-14-18)

Rebounds

Career 7 vs. CS Dominguez Hills (12-12-18) 7 vs. Washington State (11-26-17) 7 vs. SD Christian (11-10-17)

Assists

Career 3 vs. San José State (3-2-19)

Field Goals

Career 8 vs. Wyoming (2-14-18)

Field Goals Attempted Career 10 vs. Wyoming (2-14-18)

 Three-Point Field Goals

 Career
 1 - 9x, last at Utah State (2-26-19)

Three-Point FG Attempted

Career 3 at Utah State (2-26-19) 3 at Fresno State (1-22-19)

Free Throws

Career 4 vs. Jackson State (11-27-18) 4 vs. Boise State (2-27-18)

Free Throws Attempted

Career 4 vs. Jackson State (11-27-18) 4 vs. Texas Southern (11-14-18) 4 vs. Boise State (2-27-18) 4 vs. Sacramento State (11-23-17)

<u>Steals</u>

Career 2 vs. Bradley (12-3-17)

Blocked Shots

Career 2 at Utah State (2-26-19)

Minutes Played

Career 28 at Fresno State (1-22-19)	Career	28 at Fresno State (1-22-19)
-------------------------------------	--------	------------------------------



12 • NOLAN NARAIN

Opponent

FORWARD • 6-10 • 230 • SENIOR - 3L HAMILTON, ONTARIO, CANADA (LA LUMIERE SCHOOL (IND.))

Quick Hits Pronounced NUH-rain

• The only four-year senior on the team.

Career Note

- Has the eighth-best career field goal percentage (.555, min. 150 FGA) by an Aztec in the last 23 seasons (since 1996-97).
- Over 40 percent of his rebounds have come on the offensive side (53-of-120, .442).

As A Junior (2018-19 Season)

- Appeared in 31 games, all off the bench.
- Averaged 2.9 points and 2.2 rebounds in 12.3 minutes per game.
- Had 18 assists, eight blocks and eight steals in 381 total minutes.
- Shot .500 (38-of-76) from the floor which ranked second on the team.
- Totaled a season-high 11 points, which included a career-best 4-of-4 from the free throw line, against Jackson State.
- Shared the team lead in rebounds (7), equaling his career-high, against Cal State Dominguez Hills where he also scored nine points, dished out two assists and blocked a shot.
- Played a career-high 28 minutes at Fresno State hitting one of four three-pointers on the season and finished with five points, two rebounds, an assists and a steal.
- Played 15 minutes at New Mexico scoring six points and pulling down three rebounds, all off the offensive glass.
- At Utah State scored five points and blocked a career-best two shots.
- Assisted on three baskets, a career-high, against San José State.

As A Sophomore (2017-18 Season)

- Played in 23 games with one starting assignment.
- Averaged 4.7 points on .668 shooting (44-of-64) and 2.0 rebounds in 10.8 minutes.
- Nearly half of his rebounds were on the offensive glass (21-of-46).
- Notched a then-career-high nine points vs. San Diego Christian.
- Scored eight points in a career-high 24 minutes off the bench vs. Sacramento State.
 Posted his first career double-digit scoring game with 10 points and a career-high seven rebounds vs. Washington State.
- Connected on 8-of-10 shots from the field en route to a career-best 18 points in 18 minutes vs. Wyoming.
- Made his first career start at San José State finishing with eight points, four rebounds, one blocked shot and one steal in 18 minutes.

As A Freshman (2016-17 Season)

- Played in nine games all off the bench.
- Averaged 1.4 points and 1.0 rebound in 6.1 minutes.
- Made first field-goal attempt of his career (1-1) in four minutes vs. San Diego.
- Scored five points, knocked down his first career three-pointer, grabbed three rebounds and had
 a steal in 12 minutes at Utah State.

As A Redshirt (2015-16 Season)

Utilized his redshirt season.

High School

.

- Attended and was a four-year honor student at the La Lumiere School in La Porte, Indiana.
- A four-star player by Scout (#32 overall), Rivals (#63 overall), ESPN (#26 overall), and 247Sports (#88 overall).
- Helped La Lumiere to a 20-2 record and a no. 1 ranking in the state of Indiana in 2014-15, according to MaxPreps.
- As a senior averaged 16 points, 10 rebounds and 2 blocks per game.

NARAIN CAREER STATISTICS

Year	G-GS	MinAvg.	FG-FGA	Pct.	3P-3PA	Pct.	FT-FTA	Pct.	OR	DR	Reb	Avg.	PF-D	AT	TO	BS	ST	Pts	Avg.
16-17	9-0	55-6.1	6-18	.333	1-4	.250	0-0	.000	2	7	9	1.0	9-0	0	3	0	1	13	1.4
17-18	23-1	248-10.8	44-64	.688	4-11	.364	15-23	.652	21	25	46	2.0	37-0	7	18	3	5	107	4.7
<u>18-19</u>	30-0	371-12.4	36-73	.493	4-14	.286	9-21	.429	30	35	65	2.2	63-0	18	22	8	8	85	2.8
Totals	62-1	674-10.9	86-155	.555	9-29	.310	24-44	.545	53	67	120	1.9	109-0	25	43	11	14	205	3.3

2018-19 GAME-BY-GAME STATISTICS GS FG 3FG FT 0-D-R PF TP A TO B S MP 2-3 0-0 0-0 1-2-3 4 4 1 2 0 0 1

Arkansas-Pine Bluff	2-3	0-0	0-0	1-2-3	4	4	1	2	0	0	11
Texas Southern	3-3	0-0	2-4	3-2-5	1	8	1	0	1	0	13
<u>vs. (1/1) Duke</u>	0-1	0-0	0-2	0-2-2	3	0	0	1	0	1	18
<u>vs. Xavier</u>	2-3	0-1	0-0	2-3-5	3	4	1	1	1	1	19
<u>vs. Iowa State</u>	0-1	0-0	0-0	0-3-3	2	0	1	3	1	0	16
Jackson State	3-4	1-1	4-4	3-1-4	2	11	0	1	0	1	12
at Illinois State	D	id Not T	ravel-II	Iness							
San Diego	0-0	0-0	0-0	0-0-0	1	0	0	0	0	0	4
at California	1-1	0-0	0-1	1-1-2	1	2	0	1	0	0	11
Cal State Dominguez Hills	4-5	0-0	1-2	3-4-7	1	9	2	2	1	0	13
Brigham Young	2-2	1-1	0-1	2-0-2	1	5	1	1	0	0	8
Brown	0-0	0-0	1-2	0-0-0	1	1	0	0	1	0	7
CSUN	0-2	0-0	0-0	0-0-0	1	0	0	0	0	0	5
at Boise State	0-0	0-0	0-0	0-1-1	1	0	0	0	0	0	10
Wyoming	D	id Not F	lay-Inj	ury							
at Air Force	D	id Not P	lay-Inj	ury							
New Mexico	2-3	0-1	0-0	0-0-0	2	4	1	2	0	1	14
at Fresno State	2-5	1-3	0-0	0-2-2	4	5	1	0	0	1	28
UNLV	3-6	0-0	0-0	2-2-4	3	6	1	1	0	1	16
Air Force	0-0	0-0	0-0	0-1-1	2	0	2	2	0	0	8
at San José State	0-1	0-0	0-0	1-3-4	1	0	0	0	0	0	11
at New Mexico	3-6	0-1	0-1	3-0-3	4	6	0	1	0	0	15
Utah State	0-3	0-1	0-0	1-0-1	2	0	1	0	0	0	7
<u>at Colorado State</u>	3-4	0-0	0-0	2-2-4	4	6	1	1	0	0	17
Boise State	0-2	0-1	0-0	1-0-1	2	0	0	2	1	1	15
(6/6) Nevada	0-1	0-0	1-2	1-0-1	1	1	0	0	0	0	10
at UNLV	1-5	0-0	0-0	2-3-5	3	2	0	0	0	0	15
at Utah State	2-6	1-3	0-0	0-0-0	2	5	1	0	2	0	18
San José State	1-5	0-0	0-0	0-2-2	2	2	0	0	0	1	10
Fresno State	2-3	0-0	0-2	2-1-3	2	4	0	0	0	0	12
<u>at (17/18) Nevada</u>	0-0	0-0	0-0	0-0-0	4	0	0	0	0	0	2
at UNLV #	0-1	0-0	0-0	0-0-0	0	0	0	0	0	1	10
vs. (14/17) Nevada #	1-1	0-0	0-0	0-1-1	2	2	0	0	0	0	10
<u>vs. Utah State #</u>	2-3	0-0	0-1	2-2-4	3	4	0	0	0	0	10

MISCELLANEOUS STATS/SAN DIEGO STATE RECORD

2018-	19 Season		Career	
Category	Games	SDSU W/L	Games	SDSU W/L
Double-Figure Scoring	1	1-0	3	2-1
15-Point Games	0	0-0	1	1-0
Led SDSU in Scoring	0	0-0	1	1-0
Led SDSU in Rebounding	1	1-0	1	1-0
Led SDSU in Assists	0	0-0	0	0-0
Multiple Steals	0	0-0	1	1-0
One Turnover or Less	22	12-10	50	32-18

Consecutive Games	Current	Long
Consecutive Games Played	17	17
Without Fouling Out	62	62
Scoring A Point	1	1
One Turnover or Less	8	13

Points Career

<u>Rebounds</u>

Career Assists

Career

Field Goals Career

Field Goals Attempted
Career

Three-Point Field Goals
Career

Three-Point FG Attempted
Career

Free Throws Career

Free Throws Attempted Career

Steals Career

Blocked Shots Career

Minutes Played Career



Pronounced GEE-or-dan-o

As A Redshirt (2018-19 Season)

Utilized his redshirt season.

three-point range

As A Freshman At Miramar College (2017-18) Made 14 starts in 28 appearances.

Averaged 9.1 points, 2.8 rebounds and 1.3 assists.

Attended Great Oak High School in Temecula, California.

Secured a spot on the school's Honor Roll all four years.

A two-year letter winner and team captain his final season

One of two players from last year's roster who took the season as a redshirt.

Reached double figures in scoring 11 times with a season-high 24 points.

Averaged 12.7 points and 4.2 rebounds as a senior, according to MaxPreps.

Shot 44.8 percent from the floor, 73.4 percent from the free-throw line and 30.6 percent from

Earned first-team all-Southwestern League honors as a senior and was the Riverside County

Quick Hits

.

.

.

•

High School

All-Star MVP.

13 • CALEB GIORDANO

GUARD • 6-3 • 190 • SOPHOMORE - RS LA MESA, CALIF. (GREAT OAK HIGH/SAN DIEGO MIRAMAR COLLEGE)

2018-19 GAME-BY-GAME STATISTICS

Opponent GS	FG 3FG FT O-D-I	R PF	TP	A TO) B	S MP
Arkansas-Pine Bluff	Did Not Play-Redshirt					
Texas Southern	Did Not Play-Redshirt					
<u>vs. (1/1) Duke</u>	Did Not Play-Redshirt					
vs. Xavier	Did Not Play-Redshirt					
vs. Iowa State	Did Not Play-Redshirt					
Jackson State	Did Not Play-Redshirt					
at Illinois State	Did Not Play-Redshirt					
San Diego	Did Not Play-Redshirt					
at California	Did Not Play-Redshirt					
Cal State Dominguez Hills	Did Not Play-Redshirt					
Brigham Young	Did Not Play-Redshirt					
Brown	Did Not Play-Redshirt					
CSUN	Did Not Play-Redshirt					
at Boise State	Did Not Play-Redshirt					
Wyoming	Did Not Play-Redshirt					
at Air Force	Did Not Play-Redshirt					
New Mexico	Did Not Play-Redshirt					
at Fresno State	Did Not Play-Redshirt					
UNLV	Did Not Play-Redshirt					
Air Force	Did Not Play-Redshirt					
at San José State	Did Not Play-Redshirt					
at New Mexico	Did Not Play-Redshirt					
Utah State	Did Not Play-Redshirt					
at Colorado State	Did Not Play-Redshirt					
Boise State	Did Not Play-Redshirt					
(6/6) Nevada	Did Not Play-Redshirt					
at UNLV	Did Not Play-Redshirt					
at Utah State	Did Not Play-Redshirt					
San José State	Did Not Play-Redshirt					
Fresno State	Did Not Play-Redshirt					
at (17/18) Nevada	Did Not Play-Redshirt					
at UNLV #	Did Not Play-Redshirt					
vs. (14/17) Nevada #						
vs. Utah State #	Did Not Play-Redshirt					

MISCELLANEOUS STATS/SAN DIEGO STATE RECORD

2018-	19 Season		Career	
Category	Games	SDSU W/L	Games	SDSU W/L
Double-Figure Scoring	0	0-0	0	0-0
15-Point Games	0	0-0	0	0-0
Led SDSU in Scoring	0	0-0	0	0-0
Led SDSU in Rebounding	0	0-0	0	0-0
Led SDSU in Assists	0	0-0	0	0-0
Multiple Three-Pointers	0	0-0	0	0-0
One Turnover or Less	0	0-0	0	0-0

Consecutive Games	Current	Long
Consecutive Games Played	0	Ő
Without Fouling Out	0	0
Scoring A Point	0	0
At Least One Three-Pointer	0	0
One Turnover or Less	0	0

GIORDANO CAREER STATISTICS

Points

Career 16 vs. Texas Southern (11-14-18)
Rebounds

Career 8 vs. Brigham Young (12-22-18)

<u>Assists</u>

Career 3 vs. Fresno State (3-6-19) 3 vs. CSUN (1-1-19)

Field Goals

5 at Utah State (2-26-19) 5 vs. Jackson State (11-27-18) 5 vs. Xavier (11-20-18) 5 vs. Wyoming (2-14-18)

Field Goals Attempted

Career 8 vs. San José State (3-2-19)

Three-Point Field Goals

4 vs. San José State (3-2-19) 4 vs. Brigham Young (12-22-18) 4 at California (12-8-18) 4 vs. Wyoming (2-14-18)

Three-Point FG Attempted

Career 8 vs. San José State (3-2-19)

- Free Throws
- Career 7 vs. Texas Southern (11-14-18)

Free Throws Attempted

Career 7 vs. Texas Southern (11-14-18)

Steals

Blocked Shots

Career 1 - 7x, last vs. San José State (3-2-19)

4 vs. Jackson State (11-27-18)

Minutes Played

Pronounced SHACK-ul

As A Sophomore (2018-19)

least 100 attempts.

over that span.

100 attempts.

Texas Southern

Utah State

minutes.

As A Freshman (2017-18 Season)

Played in 28 games with 16 starting assignments.

His .841 free throw percentage (37-of-44) led the team. Twice led the team in scoring and three times in rebounding.

Ranked fifth on the team with 102 rebounds.

Made a career-high five field goals versus Xavier.

Made 27 three-pointers, the fourth-most on the team. Scored in double figures once during the year.

Scored seven points in SJSU debut vs. San Diego Christian.

four three-pointers in 17 minutes vs. Wyoming.

Finished with a career-high seven rebounds vs. Washington State.

Led the team with seven rebounds against Cal State Dominguez Hills.

In games in which he scored in double figures, the Aztecs were 8-1.

Had 12 points and led the team with a career-high eight boards against BYU.

Played in all 33 games, averaging 3.2 points and 2.1 rebounds in 13.8 minutes.

Had 19 assists & 12 steals, while committing just nine turnovers in 455 minutes.

Quick Hits

•

.

.

.

.

•

.

•

.

.

20 • JORDAN SCHAKEL

GUARD • 6-6 • 200 • JUNIOR - 2L TORRANCE, CALIF. (BISHOP MONTGOMERY HIGH)

In 1,084 career minutes, has committed just 24 turnovers (less than one turnover per 40

Shot .415 (44-of-106) from three-point range, highest on the team among those who had at

Hit a three pointer in nine consecutive games (12-8-18 to 1-15-19) shooting 18-of-44 (.410)

His .447 (63-of-141) field goal percentage ranked third on the team, among those with at least

Nearly 70 percent of his field goals (44-of-63 (.698)) were from beyond the three-point line.

perfect 7-of-7 from the free throw line, and grabbed a then career-best seven rebounds against

Scored a career-high 16 points on 3-of-4 shooting, including 3-of-3 from long range, and a

Equaled a career-best with five field goals (5-of-6), including 3-of-4 from beyond the arc at

Finished the No. 10 in the school's Division I record book shooting .346 from three-point range.

Finished the year on a 26-game streak of committing one turnover or less, which covered 329

Totaled 11 points in the first half on his way to a career-high 14 points, including a career-high

minutes played) and has a better than 2-to-1 career assist-to-turnover ratio.

Dished out 30 assists, had 22 steals, blocked four shots and committed just 15

turnovers in 651 minutes (an average of one turnover every 43.4 minutes).

Averaged 7.4 points and 3.6 rebounds in 23.3 minutes per game.

2018-19 GAME-BY-GAME STATISTICS

Opponent	GS	FG	3FG	FT	O-D-R	PF	TP	A	TO	B	s	MP
Arkansas-Pine Bluff	*	1-6	1-4	4-4	1-4-5	1	7	2	1	0	1	28
Texas Southern	*	3-4	3-3	7-7	2-5-7	3	16	0	0	1	1	25
vs. (1/1) Duke	*	1-5	1-4	2-2	2-2-4	4	5	1	1	0	0	26
vs. Xavier	*	5-7	3-5	0-0	0-5-5	5	13	1	1	0	0	31
<u>vs. Iowa State</u>	*	3-6	2-5	0-0	0-1-1	4	8	2	1	0	0	22
Jackson State	*	5-6	2-3	3-4	1-1-2	3	15	1	1	0	4	26
at Illinois State	*	1-3	1-2	0-0	0-7-7	5	3	0	0	0	0	25
San Diego	*	0-3	0-2	2-2	1-3-4	5	2	1	0	0	0	14
at California	*	4-6	4-5	2-2	0-2-2	4	14	1	1	0	0	37
Cal State Dominguez Hills	*	3-7	1-4	0-0	1-6-7	4	7	2	1	0	0	21
Brigham Young	*	4-7	4-6	0-0	3-5-8	2	12	2	2	0	1	35
Brown	*	2-5	2-4	3-4	0-3-3	1	9	2	1	1	2	28
CSUN	*	1-6	1-6	0-0	2-2-4	2	3	3	0	0	1	25
at Boise State	*	2-6	1-5	3-4	1-1-2	5	8	2	0	0	1	20
Wyoming	*	4-7	2-5	4-6	0-7-7	4	14	2	1	0	1	32
at Air Force	*	1-7	1-5	1-2	1-2-3	2	4	0	0	0	3	32
New Mexico		4-7	2-4	0-0	0-0-0	2	10	1	0	0	1	15
at Fresno State		0-2	0-2	0-0	0-0-0	2	0	0	0	0	0	6
UNLV		D	id Not F	Play-Inju	ury							
Air Force		D	id Not F	Play-Inju	ury							
at San José State		D	id Not F	lay-Inju	ury							
at New Mexico		1-1	0-0	0-0	0-0-0	3	2	0	0	1	1	18
Utah State		D	id Not F	Play-Inju	ury							
at Colorado State		D	id Not F	Play-Inju	ury							
Boise State		D	id Not F	lay-Inju	ury							
(6/6) Nevada		2-3	2-2	0-0	1-2-3	3	6	0	0	0	2	13
at UNLV		3-6	3-6	0-0	0-6-6	3	9	0	0	0	1	28
at Utah State		5-6	3-4	2-2	1-2-3	2	15	1	1	0	0	23
San José State		4-8	4-8	0-0	0-6-6	2	12	1	0	1	1	27
Fresno State		2-5	1-3	0-0	1-5-6	2	5	3	2	0	1	20
at (17/18) Nevada		0-2	0-1	0-1	0-1-1	5	0	1	0	0	0	19
at UNLV #		1-5	0-4	0-0	1-3-4	2	2	0	0	0	0	20
vs. (14/17) Nevada #		1-1	0-0	2-2	0-0-0	2	4	0	0	0	0	13
vs. Utah State #		0-4	0-4	2-2	2-0-2	3	2	1	1	0	0	22

MISCELLANEOUS STATS/SAN DIEGO STATE RECORD

2018-	19 Season		Career	
Category	Games	SDSU W/L	Games	SDSU W/L
Double-Figure Scoring	9	7-2	10	8-2
15-Point Games	3	2-1	3	2-1
Led SDSU in Scoring	2	1-1	2	1-1
Led SDSU in Rebounding	3	3-0	3	3-0
Led SDSU in Assists	2	0-2	2	0-2
Multiple Three-Pointers	13	9-4	21	14-7
One Turnover or Less	23	13-10	55	35-20

Consecutive Games	Current	Long
Consecutive Games Played	8	51
Without Fouling Out	2	18
Scoring A Point	2	20
At Least One Three-Pointer	0	9
One Turnover or Less	3	36

<u>High School</u> Attended Bishop Montgomery High School.

- A four-star player by both ESPN and Scout, and 137th nationally on the Rivals 150.
- Won a school-record 118 games & scored 1,607 points to rank 10th in school history.
- Four-time Del Ray League Champion.
- Three-time CIF State Championship participant; winner as a senior and freshman.
- Won a CIF Southern Section Open Division (SSOD) title as a senior.
- Three-time All Del Ray League honoree.
- Twice name a Daily Breeze all-area first-team performer.
- Two-time All-CIF and All-SSOD honoree and was named all-state as a sophomore.

SCHAKEL CAREER STATISTICS

Year	G-GS	MinAvg.	FG-FGA	Pct.	3P-3PA	Pct.	FT-FTA	Pct.	OR	DR	Reb	Avg.	PF-D	AT	то	BS	ST	Pts	Avg.
17-18	33-0	455-13.8	33-100	.330	27-78	.346	13-19	.684	18	50	68	2.1	66-1	19	9	3	12	106	3.2
18-19	27-16	629-23.3	63-137	.460	44-102	.431	35-42	.833	19	81	100	3.7	82-5	29	15	4	22	205	7.6
Totals	60-16	1,084-18.1	96-237	.405	71-180	.394	48-61	.787	37	131	168	2.8	148-6	48	24	7	34	311	5.2

Points

Career 30 vs. Colorado (2-15-18)

Rebounds

Career 9 vs. Montana State (11-11-16)

Assists Career 11 vs. Arizona (1-31-18)

Field Goals

Career 11 vs. Colorado (2-15-18) 11 vs. Utah Valley (11-30-16)

Field Goals Attempted

Career 21 vs. Stanford (1-11-18) 21 vs. Texas Southern (11-12-17)

Three-Point Field Goals

Career 7 vs. Stanford (1-11-18)

Three-Point FG Attempted

Career 15 vs. Stanford (1-11-18)

Free Throws

Career 7 vs. Oregon (3-1-18) 7 vs. Texas Southern (11-12-17)

Free Throws Attempted

Career 10 vs. Texas Southern (11-12-17)

Steals Career

Career 4 vs. Oregon (3-1-18)

Blocked Shots

Career 1 vs. IUPUI (12-16-17) 1 at Idaho (12-6-17) 1 vs. San José State (11-27-16)

Minutes Played

Career 42 vs. 0	regon (3-7-18)
-----------------	----------------



Pronounced MAL-uh-k-eye

As A Redshirt (2018-19 Season)

Sat out the season due to NCAA transfer rules.

As A Sophomore At Washington State (2017-18 Season)

Earned 30 starting assignments in 31 total appearances.

12-of-24 from three-point range in three games.

seventh in scoring average (15.8) and field goals (162).

As A Freshman At Washington State (2016-17 Season)

Pac-12 Rankings: 15th in three-point field goals made

NCAA Rankings: 232nd in minutes per game

Voted to the Pac-12 All-Freshmen Honorable Mention team.

percentage (.810) and 12th in three-pointers field goals made (135).

Cougar since Klay Thompson set the school record with 98 in 2011.

Begins the 2019-20 season 209 points from 1,000 for his college career.

Pac-12 Rankings: 5th in steals, 5th in three-point field goals made, 6th in assist-to-turnover

ratio, 7th in free throw percentage, 8th in assists, 11th in scoring, 13th in minutes played.

game, 140th in assists per game, 143rd in total steals, 154th in total three-point field goals

Named to the Pac-12 All-Academic Second Team with a 3.27 cumulative grade point average.

Averaged a career-high 15.8 points, the second highest on the team & a team-high 4.3 assists.

Made a team-leading 77 three-pointers (seventh in WSU single-season history), the most by a

Played a team-high 33.2 minutes per game & led the squad in steals with 49 (1.9 per game).

Named Most Valuable Player of the Wooden Legacy, averaging 18.6 points and shooting

During that span, recorded only career double-double with 11 points and a career-high 11 assists

Enjoyed one of the finest seasons by a Cougars sophomore in school history, ranking first in three-pointers (77), three-point attempts (228), and assists (132), second in assist average (4.3), minutes played (1,035), fourth in steals (49), sixth in points (489), and

In the WSU career record book, finished eighth in assists average (3.6), ninth in free throw

Started in all 31 games becoming the third WSU true freshman to start each game they played. Averaged 9.7 points, 2.9 assists, 2.9 rebounds and 0.8 steals in 33.1 minutes per game.

<u>NCAA Rankings:</u> 76th in free throw percentage, 85th in three-point field goal attempts, 122nd in steals per game, 125th in assist-to-turnover ratio, 133rd in three-point field goals per

made, 158th in total assists, 243rd in points per game, 249th in minutes per game.

Posted the 11th-best free throw percentage in WSU single-season history (.846). Led the Cougars in scoring 12 times, reaching double figures in 22 games and the 20-point

Ended the season scoring in double figures in nine of the final 11 games.

Had career-highs of 30 points and 11 made field goals in a win over Colorado.

Quick Hits

.

.

plateau 10 times.

against Arizona.

22 • MALACHI FLYNN

GUARD • 6-2 • 180 • JUNIOR - TR TACOMA, WASH. (BELLARMINE PREP/WASHINGTON STATE UNIVERSITY)

2018-19 GAME-BY-GAME STATISTICS

Opponent G		FT O-D-R	PF	TP	A	TO	B	S	MP
Arkansas-Pine Bluff		ay-Redshirt							
Texas Southern	Did Not Pl	ay-Redshirt							
vs. (1/1) Duke	Did Not Pl	ay-Redshirt							
vs. Xavier	Did Not Pl	ay-Redshirt							
vs. Iowa State	Did Not Pl	ay-Redshirt							
Jackson State		ay-Redshirt							
at Illinois State		ay-Redshirt							
San Diego	Did Not Pla	ay-Redshirt							
at California	Did Not Pl	ay-Redshirt							
Cal State Dominguez Hills		ay-Redshirt							
Brigham Young		ay-Redshirt							
Brown		ay-Redshirt							
CSUN	Did Not Pla	ay-Redshirt							
at Boise State	Did Not Pl	ay-Redshirt							
Wyoming		ay-Redshirt							
at Air Force		ay-Redshirt							
New Mexico		ay-Redshirt							
at Fresno State	Did Not Pl	ay-Redshirt							
UNLV	Did Not Pl	ay-Redshirt							
Air Force	Did Not Pl	ay-Redshirt							
at San José State		ay-Redshirt							
at New Mexico		ay-Redshirt							
Utah State		ay-Redshirt							
at Colorado State	Did Not Pl	ay-Redshirt							
Boise State	Did Not Pl	ay-Redshirt							
(6/6) Nevada		ay-Redshirt							
at UNLV		ay-Redshirt							
at Utah State	Did Not Plo	ay-Redshirt							
San José State	Did Not Pl	ay-Redshirt							
Fresno State	Did Not Pl	ay-Redshirt							
at (17/18) Nevada		ay-Redshirt							
at UNLV #		ay-Redshirt							
vs. (14/17) Nevada #	Did Not Pl	ay-Redshirt							
vs. Utah State #	Did Not Pl	ay-Redshirt							

MISCELLANEOUS STATS/WASHINGTON STATE RECORD

2017-	-18 Season		Career	
Category	Games	WSU W/L	Games	WSU W/L
Double-Figure Scoring	22	11-11	38	20-18
Double-Figure Assists	1	0-1	1	0-1
Double-Doubles	1	0-1	1	0-1
Led WSU in Scoring	12	5-7	15	7-8
Led WSU in Rebounding	2	2-0	3	2-1
Led WSU in Assists	17	7-10	32	15-17
15+ Point Games	17	7-10	22	10-12
5+ Assist Games	12	6.6	18	0.0

* - Washington State

Consecutive Games	Current	Long
Double Figure Scoring	1	6
With At Least One Assist	6	26
Played 30 or More Minutes	1	6
Consecutive Starts	10	51

• The 11 field goals made were a WSU freshman single-game record.

Logged 14 double-digit scoring efforts and led the team in scoring twice. Versus Utah Valley, finished with a then career-high 27 points on 11-for-14 shooting.

- Recorded a career-high nine rebounds in the season opener against Montana State.
- Had a then career-high seven assists against Arizona State.
- WSU freshman single-season ranks: second in minutes played (1,027), fourth in three-point field goals (58), sixth in assists (91) and assist average (2.9), seventh in three-point field goal percentage (.347) and ninth in points (302).

High School

- Earned three varsity letters at Bellarmine Prep in Tacoma, Washington, finished career ranked second in school history in points (1,625) and steals.
- As a senior, he averaged 29.7 points per game, while shooting 48.0 percent from the field and 88.0 percent from the free throw line.
- His 743 points in his final year set a Bellarmine Prep single-season scoring record, breaking the mark set by current NBA player, Avery Bradley, in 2008.
 - In his senior season, he helped lead the Lions to a 20-6 overall mark (12-0 league), as the team fell in the 4A Regionals.
 - In four 4A West Central District tournament games, he scored 149 points, averaging 37.0 points per game, breaking the tournament scoring record.
 - As a senior was named the state player of the year for all classifications by the AP, as well as the AP's State 4A Player of the Year and to the AP's first team all-State.
 - Also named the Tacoma News Tribune All-Area Player of the Year, Class 4A Narrows League MVP and Wash. Interscholastic Basketball Coaches' Association 4A Player of the Year.

FLYNN CAREER STATISTICS

				-															- eraie
Year	G-GS	MinAvq.	FG-FGA	Pct.	3P-3PA	Pct.	FT-FTA	Pct.	OR	DR	Reb	Ava.	PF-D	AT	то	BS	ST	Pts	Ava.
		1,027-33.1									91						21	302	9.7
<u>17-18*</u>	31-30	1,035-33.4	162-392	.413	77-228	.338	88-104	.846	22	84	106	3.4	56-0	132	66	2	49	489	15.8
Totals	62-61	2,062-33.3	266-655	.406	135-378	.357	124-153	.810	30	167	197	3.2	115-0	223	131	3	70	791	12.8

Points Career 16 vs. New Mexico (1-15-19) Rebounds

Career 11 vs. San José State (3-2-19) 11 vs. Jackson State (11-27-18)

Assists Career 4 vs. San José State (3-2-19)

Field Goals Career 7 vs. New Mexico (1-15-19)

Field Goals Attempted Career 9 vs. Nevada (3-15-19)

Three-Point Field Goals Career

Three-Point FG Attempted

Free Throws

Career 5 vs. Texas Southern (11-14-18)

Free Throws Attempted

Career	6 vs. Texas Southern (11-14-18)
--------	---------------------------------

Steals


1 vs. Nevada (3-15-19)
1 vs. Fresno State (3-6-19)
1 vs. San José State (3-2-19)
1 at Utah State (2-26-19)
1 vs. Boise State (2-16-19)
1 at Boise State (1-5-19)
1 vs. CS Dominguez Hills (12-12-18)
1 at Illinois State (12-1-18)
1 vs. Texas Southern (11-14-18)

Blocked Shots

Career	3 vs. San José State (3-2-19)
	3 vs. Utah State (2-9-19)

Minutes Played

Career 32 vs. Utah State (2-9-19)



Pronounced MEN-sa

As A Freshman (2018-19)

freshman history.

scoring two points.

minimum of 100 shot attempts.

Projected to play a major role in 2019-20

MW Rankings: 5th in blocks, 10th in offensive rebounds, 16th in rebounds.

187 total rebounds and 39 blocks rank eighth and fourth, respectively, in SDSU's Division I

Shot a team-high .541 (72-of-133) from the floor; the only player to shoot over .500 with a

Made collegiate debut against Arkansas-Pine Bluff (11-6-18) grabbing three rebounds and

At Illinois State, had 10 boards including a then season-high four on the offensive end. Scored a career-high 16 points on 7-of-7 shooting against New Mexico, equaling a MW & Viejas

Recorded his first career double double with 10 points and 10 rebounds against Utah State,

Best game of the season came against San José State with 13-points and a team-leading

Averaged 8.3 points, 7.0 rebounds and 1.5 blocked shots in 2017-18 at for a 32-5 Findlay Prep

Prior to his time at Findlay, Mensah played at Prolific Prep in Napa, Calif., where he led the 2016-17 squad to a 29-2 record, a No. 13 national ranking and a No. 4 rating in the state of

Scored his first college bucket and against Texas Southern where he finished with 11 points and

Ranked second in total rebounds (187) and led the team with 80 offensive boards. Led the team in rebounding eight time and recorded two double doubles. Had four double-digit rebounding games and six double-figure scoring games.

In 14 minutes against Jackson State, grabbed a team-leading 11 rebounds.

and set a season-high with three blocks to go along with two assists.

Considered the 14th-best center nationally and a four-star prospect by ESPN. Recruiting services Rivals and 247Sports listed him as a three-star player.

Appeared in all 34 games, earning starts in the final 20.

a then season-high five rebounds and two blocks.

Arena single-game FG percentage record.

Attended Findlay Prep in Henderson, Nevada.

Helped the team to a No. 26 national ranking.

11-rebound double double.

team, according to MaxPreps.

California, according to MaxPreps.

Led the team with 39 blocks, had 20 assists and nine steals.

Averaged 5.6 points and 5.5 rebounds in 18.9 minutes per game.

No relation to teammate Joel Mensah

•

•

.

.

.

.

.

•

High School

1 • NATHAN MENSAH

FORWARD • 6-10 • 225 • SOPHOMRE - 1L LABADI, ACCRA, GHANA (FINDLEY PREP (NEV.))

2018-19 GAME-BY-GAME STATISTICS

Opponent	GS	FG	3FG	FT	O-D-R	PF	TP	A	TO	B	s	MP
Arkansas-Pine Bluff		0-2	0-0	2-4	1-2-3	1	2	0	0	1	0	13
Texas Southern		3-4	0-0	5-6	2-3-5	2	11	2	1	2	1	20
<u>vs. (1/1) Duke</u>		0-3	0-0	0-0	1-1-2	2	0	1	0	0	0	10
<u>vs. Xavier</u>		1-2	0-0	0-0	3-2-5	3	2	0	1	1	0	15
vs. Iowa State		0-0	0-0	1-2	3-2-5	1	1	1	1	1	0	14
Jackson State		2-5	0-0	1-3	1-10-11	2	5	0	1	1	0	14
at Illinois State		1-3	0-0	2-2	4-6-10	4	4	0	1	1	1	23
San Diego		2-2	0-0	2-5	2-1-3	3	6	0	0	2	0	16
at California		2-2	0-0	2-2	0-1-1	0	6	1	0	0	0	12
Cal State Dominguez Hills		3-5	0-0	2-3	2-4-6	1	8	0	2	1	1	18
Brigham Young		3-3	0-0	0-0	0-2-2	3	6	0	1	1	0	18
Brown		3-4	0-0	3-4	4-3-7	3	9	1	1	2	0	15
CSUN		2-3	0-0	0-0	2-4-6	1	4	0	0	2	0	24
at Boise State		2-5	0-0	0-0	1-2-3	2	4	0	0	0	1	16
Wyoming	*	2-4	0-0	0-0	1-5-6	5	4	2	2	1	0	25
at Air Force	*	2-3	0-0	0-0	2-3-5	4	4	0	0	0	0	13
New Mexico	*	7-7	0-0	2-2	4-3-7	4	16	0	0	1	0	26
at Fresno State	*	2-3	0-0	0-0	0-0-0	2	4	0	0	2	0	12
UNLV	*	2-4	0-0	4-4	4-2-6	3	8	0	0	2	0	24
Air Force	*	1-2	0-0	2-2	2-3-5	2	4	0	1	2	0	27
at San José State	*	0-2	0-0	0-0	3-4-7	4	0	1	1	0	0	29
at New Mexico	*	2-5	0-0	2-2	2-4-6	4	6	0	1	1	0	23
Utah State	*	3-6	0-0	4-4	4-6-10	3	10	2	1	3	0	32
at Colorado State	*	2-3	0-0	0-1	3-2-5	2	4	1	0	2	0	21
Boise State	*	4-6	0-0	2-4	4-4-8	5	10	0	0	2	1	22
(6/6) Nevada	*	2-3	0-0	0-0	3-3-6	5	4	2	1	1	0	10
at UNLV	*	0-0	0-0	1-2	0-4-4	4	1	0	1	0	0	13
at Utah State	*	2-6	0-0	2-2	2-6-8	2	6	0	0	2	1	20
San José State	*	6-7	0-0	1-2	6-5-11	2	13	4	0	3	1	24
Fresno State	*	4-7	0-0	4-4	4-3-7	5	12	0	1	1	1	21
at (17/18) Nevada	*	0-0	0-0	0-0	0-0-0	4	0	0	2	0	0	9
at UNLV #	*	3-7	0-0	2-5	3-4-7	3	8	0	1	1	0	23
vs. (14/17) Nevada #	*	2-9	0-0	0-0	2-1-3	2	4	0	0	0	1	25
vs. Utah State #	*	2-6	0-0	0-0	5-2-7	1	4	2	1	0	0	16

MISCELLANEOUS STATS/SAN DIEGO STATE RECORD

2018-	19 Season		Career	
Category	Games	SDSU W/L	Games	SDSU W/L
Double-Figure Scoring	6	5-1	6	5-1
15-Point Games	1	1-0	1	1-0
Double-Doubles	2	2-0	2	2-0
10-Rebounding Games	4	4-0	4	4-0
Led SDSU in Scoring	0	0-0	0	0-0
Led SDSU in Rebounding	7	4-3	7	4-3
Led SDSU in Assists	0	0-0	0	0-0
One Turnover or Less	27	17-10	27	17-10

Consecutive Games	Current	Long
Double-Figure Scoring	0	2
Double-Figure Rebounding	0	2
Consecutive Games Played	34	34
Without Fouling Out	3	14
Scoring A Point	2	17
One Turnover or Less	17	16

N. MENSAH CAREER STATISTICS

Year	G-GS	MinAvg.	FG-FGA	Pct.	3P-3PA	Pct.	FT-FTA	Pct.	OR	DR	Reb	Avg.	PF-D	AT	то	BS	ST	Pts	Avg.
18-19	34-20	642-18.9	72-133	.541	0-0	.000	46-65	.708	80	107	187	5.5	94-4	20	22	39	9	190	5.6

Points 4 at Boise State (1-5-19) Career 4 vs. Texas Southern (11-14-18)

Rebounds 3 vs. Jackson State (11-28-18) Career

Assists Career

Field Goals

2 vs. Texas Southern (11-14-18) Career

Field Goals Attempted 5 vs. San José State (3-2-19) Career

Three-Point Field Goals Career

Three-Point FG Attempted Career

Free Throws

2 at Boise State (1-5-19) Career 2 vs. Arkansas-Pine Bluff (11-6-18)

Free Throws Attempted

3 vs. CS Dominguez Hills (12-12-18) Career

Steals

1 vs. San José State (3-2-19) Career

Blocked Shots

1 at Colorado State (2-12-19) Career 1 at Boise State (1-5-19)

Minutes Played

10 vs. San José State (3-2-19) Career 10 vs. CS Dominguez Hills (12-12-18)



35 • JOEL MENSAH

FORWARD • 6-10 • 215 • SOPHOMORE - 1L KORLE GONNO, ACCRA, GHANA (JSIERRA CATHOLIC HIGH (CALIF.))

Quick Hits Pronounced MEN-sa.

.

•

•

.

Not related to teammate Nathan Mensah.

As A Freshman (2018-19)

- Appeared in 15 games all off the bench. . •
 - Twice scored a season-high four points (vs. Texas Southern & at Boise State).
 - Grabbed a season-best three rebounds against Jackson State.
- Twice logged a season-high 10 minutes (vs. Cal State Dominguez Hills & San José State).

High School

- Attended JSerra Catholic High in San Juan Capistrano, Calif. ٠
- Rated a four-star player and No. 29 among all centers by ESPN at the time of his signing.
 - Rated a three-star power forward by Rivals and 247Sports.
- Averaged 15.9 points, 8.8 rebounds, 1.2 steals, and 1.4 blocks as a senior, according to • MaxPreps. .
 - Named to the Orange County Register all-county fifth team as a senior
- . Averaged 14.9 points on 54 percent shooting, 9.0 rebounds and 1.6 blocks, according to MaxPreps.

2018-19 GAME-BY-GAME STATISTICS

			<i>57</i> um					-					
Opponent	GS		3FG	FT	O-D-R	PF	TP	A	TO	B	S	MP	
Arkansas-Pine Bluff		0-2	0-0	2-2	0-0-0	1	2	0	0	0	0	4	
Texas Southern		2-3	0-0	0-0	1-1-2	0	4	0	0	0	0	6	
vs. (1/1) Duke		0-2	0-0	0-0	0-0-0	0	0	0	0	0	0	4	
<u>vs. Xavier</u>		D	id Not I	Play-CD									
vs. Iowa State		0-1	0-0	1-2	0-0-0	0	1	0	0	0	0	3	
Jackson State		1-2	0-0	0-0	0-3-3	0	2	0	0	0	0	6	
at Illinois State		Did Not Play-CD											
San Diego		Did Not Play-CD											
<u>at California</u>	Did Not Play-CD												
Cal State Dominguez Hills	5	0-3	0-0	1-3	2-0-2	0	1	0	0	0	0	10	
Brigham Young		D	id Not I	Play-CD									
Brown		0-4	0-0	0-0	0-0-0	1	0	0	0	0	0	6	
CSUN		D	id Not I	Play-CD									
at Boise State		1-1	0-0	2-2	0-1-1	1	4	0	0	1	0	8	
Wyoming		0-2	0-0	0-0	0-0-0	4	0	0	0	0	0	6	
at Air Force		D	id Not 1	Travel-II	lness								
New Mexico		D	id Not I	Play-CD									
at Fresno State		D	id Not I	Play-CD									
UNLV		D	id Not I	Play-CD									
Air Force		0-0	0-0	0-0	0-1-1	1	0	0	0	0	0	6	
at San José State		D	id Not I	Play-CD									
at New Mexico		0-0	0-0	0-0	0-1-1	0	0	0	0	0	0	1	
Utah State		0-1	0-0	0-0	1-0-1	0	0	0	0	0	0	2	
at Colorado State		0-0	0-0	0-0	0-1-1	0	0	0	0	1	0	1	
Boise State		D	id Not I	Play-CD									
(6/6) Nevada		D	id Not I	Play-CD									
at UNLV		D	id Not I	Play-CD									
at Utah State		D	id Not I	Play-CD									
San José State	1-5 0-0 0-0 0-2-2 2 2 0 0 0 1									10			
Fresno State		Did Not Play-CD											
<u>at (17/18) Nevada</u>											8		
at UNLV #		Did Not Play-CD											
vs. (14/17) Nevada #		Did Not Play-CD											
vs. Utah State #		D	id Not I	Play-CD									
			-		_						_		


MISCELLANEOUS STATS/SAN DIEGO STATE RECORD

2018-	19 Season		Career	
Category	Games	SDSU W/L	Games	SDSU W/L
Double-Figure Scoring	0	0-0	0	0-0
Led SDSU in Scoring	0	0-0	0	0-0
Led SDSU in Rebounding	0	0-0	0	0-0
Led SDSU in Assists	0	0-0	0	0-0
Multiple Three-Pointers	0	0-0	0	0-0
One Turnover or Less	15	9-6	15	9-6

Consecutive Games	Current	Long
Consecutive Games Played	1	3
Scoring A Point	2	4
One Turnover or Less	15	15

J. MENSAH CAREER STATISTICS

Year	G-GS	MinAvg.	FG-FGA	Pct.	3P-3PA	Pct.	FT-FTA	Pct.	OR	DR	Reb	Avg.	PF-D	AT	TO	BS	ST	Pts	Avg.
18-19	15-0	81-5.4	5-28	.179	0-0	.000	7-11	.636	4	11	15	1.0	12-0	0	0	2	1	17	1.1



0 • KESHAD JOHNSON

FORWARD • 6-7 • 200 • FRESHMAN - HS SAN LEANDRO, CALIF. (SAN LEANDRO HIGH)

<u>High School</u>

- Attended San Leandro (Calif.) High School.
- A three-star recruit according to multiple the major recruiting services.
- ESPN rated him as a four-star prospect and one of the top-25 high school players in the state his senior year.
- As a senior led his team with 14.4 points, 8.0 rebounds, 3.0 assists, 2.3 blocks, 1.9 steals and had nine double doubles (according to MaxPreps).
- Named the West Alameda County Conference-Foothill League's Most Valuable Player and a San Francisco Chronicle third-team All-Metro Boys performer in 2018-19.
- The team went 24-6 overall, won the West Alameda County Conference-Foothill League title with a 9-1 record and advanced to the CIF State Boys Basketball Division I playoffs.
- As a junior at Envision Academy in Oakland, Calif., he averaged 24.0 points, 12.4 rebounds, 4.2 blocked shots, 3.4 assists and 2.8 steals, and led the team to the CIF State Boys Basketball Division V playoffs.




25 • MIKE POPE

GUARD • 6-3 • 185 • FRESHMAN - HS SAN DIEGO, CALIF. (TORREY PINES HIGH)

High School

Attended Torrey Pines High School.

- As a senior led his team with 17.2 points, 3.4 rebounds, 2.0 assists and 1.3 steals (according to MaxPreps).
- In three varsity seasons (87 total games) he averaged 12.2 points (49.5 percent shooting), 3.0 rebounds and 1.6 assists.
- His team posted an 81-16 record, including 29-1 in league play with three Avacado-West League championships (according to MaxPreps).
- Reached the CIF San Diego Section Boys Basketball Open Division championship game three times; won the title in 2018-19.
- His twin brother, Bryce, is a member of the UC San Diego men's basketball program.



4 • TREY PULLIAM

GUARD • 6-3 • 185 • JUNIOR - TR BRYAN, TEXAS (CONSOLIDATED HIGH/NAVARRO COLLEGE)

Junior College

- Competed for two seasons at Navarro College in Corsicana, Texas, playing in 58 games with 52 starts and averaged 11.6 points, 4.9 assists and 3.6 rebounds.
- Finished his career ranked second in assists (283), fifth in steals (101) and 11th in scoring (671) in program history.
- On the school's single-season lists, he ranks fourth and seventh in assists with 158 in 2018-19 and 125 in 2017-18, respectively, is fifth in steals (54 in 2018-19), 10th in field goals (143 in 2018-19), and 17th in field goal attempts (279 in 2018-19).
- In his two seasons the team went 43-19 overall and finished 2018-19 ranked No. 24 in the National Junior College Athletics Association (NJCAA).
- The Bulldogs reached the NJCAA Division I Region XIV championship game in 2018-19.
- Earned all-East Zone honorable mention and all-tournament team honors.
- Had 37 double-digit scoring efforts with a single-game high 30 points.
- Dished out a career-best 10 assists on three occasions, among 19 games in which he led the team in assist.

High School

- Attended A&M Consolidated High School in College Station, Texas.
- Played three seasons on the varsity team
- As a junior earned All-Brazos Valley honors while averaging 12.9 points, 5.8 rebounds and 3.0 assists (according to MaxPreps).
- As a sophomore was a second team all-District 14-5A selection.

'18-19 SDSU BASKETBALL SAN DIEGO STATE Combined Team Statistics (as of Jul 18, 2019) All games

RECORD:	OVERALL	HOME	AWAY	NEUTRAL
ALL GAMES	21-13	14-3	5-7	2-3
CONFERENCE	11-7	8-1	3-6	0-0
NON-CONFERENCE	10-6	6-2	2-1	2-3

				Tota	l	3-Poir	nt	F-Thro	w	F	Rebou	unds									
## Player	gp-gs	min	avg	fg-fga	fg%	3fg-fga 3	Bfg%	ft-fta	ft%	off	def	tot	avg	pf	dq	а	to	blk	stl	pts	avg
00 WATSON, Devin	34-34	1153	34.0 ⁻	168-421	.39	89-233	.381	18-158	.74	13	93	106	3.1	44	0	142	89	0	29	543	16.0
05 MCDANIELS, Jale	34-34	105 3	31.02	212-455	.46	24-75	.32	93-127	.73	67	214	281	8.3	100	5	72	82	16	38	541	15.9
11 MITCHELL, Matt	34-33	8982	26.4	115-284	.40	42-128	.32	77-102	.75	18	122	140	4.1	96	4	61	67	7	23	349	10.3
42 HEMSLEY, Jerem	33-32	1003	30.4	109-253	.43	34-96	.35	53-83	.63	17	83	100	3.0	60	1	85	70	16	38	305	9.2
20 SCHAKEL, Jordan	28-16	6512	23.3	63-141	.44	44-106	.41	37-44	.84	21	81	102	3.6	85	5	30	15	4	22	207	7.4
31 MENSAH, Nathan	34-20	6431	8.9	72-133	.54	0-0	.00	46-65	.70	80	107	187	5.5	94	4	20	22	39	9	190	5.6
03 AROP, Aguek	31-0	4531	4.6	37-83	.44	3-15	.20	19-31	.61	34	49	83	2.7	48	1	30	26	18	17	96	3.1
24 NARAIN, Nolan	31-0	381 1	2.3	38-76	.50	4-14	.28	9-22	.40	32	37	69	2.2	66	0	18	22	8	8	89	2.9
02 SEIKO, Adam	32-0	3891	2.2	17-40	.42	14-33	.42	21-28	.75	3	28	31	1.0	27	0	20	19	1	9	69	2.2
23 CHANG, Ed	13-0	53	4.1	6-17	.35	6-16	.37	3-4	.75	2	7	9	0.7	2	0	4	5	2	1	21	1.6
35 MENSAH, Joel	15-0	81	5.4	5-28	.17	0-0	.00	7-11	.63	4	11	15	1.0	12	0	0	0	2	1	17	1.1
04 SOHIKISH, Micha	12-1	38	3.2	3-9	.33	1-5	.20	3-4	.75	0	2	2	0.2	4	0	5	1	0	2	10	0.8
Team										55	48	103		1			6				
Total	34	6800		845-194	.43	261-721	.364	186-679	.71	346	882	122	36.1	639	20	487	424	1131	97	243	71.7

792-193 .41263-812 .32444-639 .69 340 831 117 34.4 650 16 429 444 91 199 229 67.4 Opponents..... 34 6800

TEAM STATISTICS	SDSU	OPP	Dat	te	Opponent		Score	Att.
SCORING	2437	2291	11-	-06-18	ARKANSAS-PINE BLUFF	W	76-60	11077
Points per game	71.7	67.4	11-	-14-18	TEXAS SOUTHERN	W	103-64	10507
Scoring margin	+4.3	-	\$ 11-	-19-18	vs No. 1/1 DUKE	L	64-90	2400
FIELD GOALS-ATT	845-1940	792-1934	\$ 11-	-20-18	vs XAVIER	W	79-74	2400
Field goal pct	.436	.410	\$ 11-	21-18	vs IOWA STATE	L	57-87	2400
3 POINT FG-ATT	261-721	263-812	11-	27-18	JACKSON STATE	W	87-44	10453
3-point FG pct	.362	.324	^ 12-	-01-18	at ILLINOIS STATE	W	75-65	6245
3-pt FG made per gam	7.7	7.7	12-	-05-18	SAN DIEGO	L	61-73	11082
FREE THROWS-ATT	486-679	444-639	12-	-08-18	at CALIFORNIA	L	83-89	5268
Free throw pct	.716	.695	12-	-12-18	CSU DOMINGUEZ HILLS	W	99-46	10283
F-Throws made per ga	14.3	13.1	12-	-22-18	BRIGHAM YOUNG	W	90-81	11321
REBOUNDS	1228	1171	12-	-29-18	BROWN	L	61-82	10821
Rebounds per game	36.1	34.4	01-	-01-19	CSUN	W	65-60	9971
Rebounding margin	+1.7	-	* 01-	-05-19	at BOISE STATE	L	64-88	5425
ASSISTS	487	429	* 01-	-08-19	WYOMING	W	84-54	10130
Assists per game	14.3	12.6	* 01-	12-19	at AIR FORCE	L	48-62	2346
TURNOVERS	424	444	* 01-	-15-19	NEW MEXICO	W	97-77	10277
Turnovers per game	12.5	13.1	* 01-	-22-19	at FRESNO STATE	L	62-66	5792
Turnover margin	+0.6	-	* 01-	-26-19	UNLV	W	94-77	11254
Assist/turnover ratio	1.1	1.0	* 01-	-30-19	AIR FORCE	W	66-51	10107
STEALS	197	199	* 02-	-02-19	at SAN JOSE STATE	W	67-56	2430
Steals per game	5.8	5.9	* 02-	-05-19	at NEW MEXICO	L	70-83	10279
BLOCKS	113	91	* 02-	-09-19	UTAH STATE	W	68-63	10631
Blocks per game	3.3	2.7	* 02-	-12-19	at COLORADO STATE	W	71-60	2596
ATTENDANCE	185040	102453	* 02-	-16-19	BOISE STATE	W	71-65	11040
Home games-Avg/Gam	17-10885	12-6460	* 02-	-20-19	NO. 6/6 NEVADA	W	65-57	12414
Neutral site-Avg/Game	-	5-4987	* 02-	-23-19	at UNLV	W	60-59	10427
			* 02-	-26-19	at UTAH STATE	L	54-70	8160
	2nd Totals		* 03-	-02-19	SAN JOSE STATE	W	84-56	11258
SAN DIEGO STAT 11741			* 03-	-06-19	FRESNO STATE	L	74-76	12414
Opponents 107912	212 2291		* 03-	-09-19	at NO. 17/18 NEVADA	L	53-81	11243
					at UNLV	W	63-55	7309
					vs No. 14/17 NEVADA	W	65-56	8764
			# 03-	-16-19	vs UTAH STATE	L	57-64	8969

* - Conference game

4 Maui Jim Maui Invitational (Lahaina Civic Center; Lahaina, Hawaii)
- Mountain West/Missouri Valley Challenge
- Air Force Reserve Mountain West Championships (Thomas & Mack Center; L

'18-19 SDSU BASKETBALL SAN DIEGO STATE Combined Team Statistics (as of Jul 18, 2019) Conference games only

RECORD:	OVERALL	HOME	AWAY	NEUTRAL
ALL GAMES	11-7	8-1	3-6	0-0
CONFERENCE	11-7	8-1	3-6	0-0
NON-CONFERENCE	0-0	0-0	0-0	0-0

			Tota	I	3-Poir	nt	F-Thro	w	F	Rebou	unds									
## Player	gp-gs	min avg	fg-fga	fg%	3fg-fga 3	8fg%	ft-fta	ft%	off	def	tot	avg	pf	dq	а	to	blk	stl	pts	avg
05 MCDANIELS, Jale	18-18	580 32.2	123-261	.47	11-38	.28	47-61	.77	38	117	155	8.6	50	2	33	45	6	19	304	16.9
00 WATSON, Devin	18-18	600 33.3	92-235	.39	43-116	.37	60-81	.74	4	54	58	3.2	26	0	60	54	0	17	287	15.9
11 MITCHELL, Matt	18-17	487 27.1	54-142	.38	23-67	.34	30-37	.81	8	75	83	4.6	54	3	34	38	4	14	161	8.9
42 HEMSLEY, Jerem	17-16	504 29.6	56-125	.44	17-52	.32	25-42	.59	7	42	49	2.9	27	0	48	36	11	20	154	9.1
31 MENSAH, Nathan	18-17	367 20.4	43-73	.58	0-0	.00	24-29	.82	45	59	104	5.8	62	4	12	11	23	5	110	6.1
20 SCHAKEL, Jordan	12-3	253 21.1	28-60	.46	19-45	.42	10-15	.66	5	32	37	3.1	35	2	11	4	2	12	85	7.1
03 AROP, Aguek	17-0	281 16.5	23-45	.51	2-7	.28	10-21	.47	20	25	45	2.6	28	0	20	15	10	12	58	3.4
24 NARAIN, Nolan	16-0	214 13.4	18-46	.39	2-11	.18	1-5	.20	15	16	31	1.9	40	0	11	10	3	4	39	2.4
02 SEIKO, Adam	17-0	23013.5	7-20	.35	7-19	.36	6-10	.60	1	16	17	1.0	12	0	12	13	1	3	27	1.6
23 CHANG, Ed	7-0	25 3.6	3-9	.33	3-9	.33	3-4	.75	2	2	4	0.6	2	0	2	2	0	1	12	1.7
04 SOHIKISH, Micha	6-1	16 2.7	3-7	.42	1-4	.25	1-2	.50	0	1	1	0.2	0	0	2	0	0	0	8	1.3
35 MENSAH, Joel	8-0	42 5.3	2-11	.18	0-0	.00	3-4	.75	1	7	8	1.0	10	0	0	0	2	1	7	0.9
Team									30	24	54					3				
Total	18	3599	452-103	.43	128-368	.342	220-311	.70	176	470	646	35.9	346	11	245	231	621	801	125	69.6

414-100 .41144-422 .34229-337 .68 167 443 610 33.9 315 7 230 235 48109 120 66.7 Opponents..... 18 3599

TEAM STATISTICS	SDSU	OPP		Date	Opponent		Score	Att.	
SCORING	1252	1201	*	01-05-19	at BOISE STATE	L	64-88	5425	
Points per game	69.6	66.7	*	01-08-19	WYOMING	W	84-54	10130	
Scoring margin	+2.8	-	*	01-12-19	at AIR FORCE	L	48-62	2346	
FIELD GOALS-ATT	452-1034	414-1002	*	01-15-19	NEW MEXICO	W	97-77	10277	
Field goal pct	.437	.413	*	01-22-19	at FRESNO STATE	L	62-66	5792	
3 POINT FG-ATT	128-368	144-422	*	01-26-19	UNLV	W	94-77	11254	
3-point FG pct	.348	.341	*	01-30-19	AIR FORCE	W	66-51	10107	
3-pt FG made per gam	7.1	8.0	*	02-02-19	at SAN JOSE STATE	W	67-56	2430	
FREE THROWS-ATT	220-311	229-337	*	02-05-19	at NEW MEXICO	L	70-83	10279	
Free throw pct	.707	.680	*	02-09-19	UTAH STATE	W	68-63	10631	
F-Throws made per ga	12.2	12.7	*	02-12-19	at COLORADO STATE	W	71-60	2596	
REBOUNDS	646	610	*	02-16-19	BOISE STATE	W	71-65	11040	
Rebounds per game	35.9	33.9	*	02-20-19	NO. 6/6 NEVADA	W	65-57	12414	
Rebounding margin	+2.0	-	*	02-23-19	at UNLV	W	60-59	10427	
ASSISTS	245	230	*	02-26-19	at UTAH STATE	L	54-70	8160	
Assists per game	13.6	12.8	*	03-02-19	SAN JOSE STATE	W	84-56	11258	
TURNOVERS	231	235	*	03-06-19	FRESNO STATE	L	74-76	12414	
Turnovers per game	12.8	13.1	*	03-09-19	at NO. 17/18 NEVADA	L	53-81	11243	
Turnover margin	+0.2	-							
Assist/turnover ratio	1.1	1.0	*	- Conference	ce game				
STEALS	108	109			Maui Invitational (Lahaina C	Civic Cente	r; Lahaina	a, Hawaii)	
Steals per game	6.0	6.1	^	- Mountain	West/Missouri Valley Challe	enge			
BLOCKS	62	48			Reserve Mountain West Ch		ips (Thorr	as & Mack Cent	er; L
Blocks per game	3.4	2.7				·	•		
ATTENDANCE	99525	58698							
Home games-Avg/Gam	9-11058	9-6522							
Neutral site-Avg/Game	-	0-0							

Score by Periods	1st	2nd	Totals
SAN DIEGO STAT	592	660	1252
Opponents	544	657	1201