# DIEGO STATE BASKETB

14 NCAA Tournament Appearances (9 times in last 13 years) • Record 14-Time Mountain West Conference Champion Contacts: Richard Stern, Assistant Athletic Director - Media Relations (e-mail: rstern@sdsu.edu) • Michael Abbott, Assistant Media Relations Director (e-mail: mjabbott@sdsu.edu)

## LIVE COVERAGE

**TV/Stream: CBS Sports Network** 

Rich Waltz (play-by-play) Dan Dickau (commentary) Lance Barrow (producer)



#### Aztec Radio Network: San Diego Sports 760

(pregame starts at 7 p.m. PT) Ted Leitner (play-by-play) Jon Schaeffer (pre-half-post)



Live Stats: GoAztecs.com

SiriusXM: Channel 83 SiriusXM App: Channel 83

## SCHEDULE / RESULTS

Record: 15-4 | Home: 9-1, Away: 5-0, Neutral: 1-3 MW Record: 6-1 | Home: 2-1, Away: 4-0

Date         SDSU         Opp.         Opponent (TV/Stream)         Time/           N.7         19/20         CAL STATE FULLERTON (YurView)         W,	80-57
	82-75
N.15 17/19 at Stanford (Pac-12 Network) W	74-62
	88-77
N.22 17/19 14/12 ^vs. Arizona (ESPN)	70-87
N.23 17/19 9/9 vs. Arkansas (ESPN2) ot-L	74-78
	72-69
D.2 24/24 OCCIDENTAL (YurView) W,	95-57
D.5 22/22 TROY (YurView) W,	60-55
D.10 22/22 #vs. Saint Mary's (ESPN+) L,	61-68
D.12 rv/rv KENNESAW STATE (YurView) W,	88-54
D.20 rv/rv UC SAN DIEGO (FS1) W,	62-46
D.28 rv/rv *AIR FORCE (FS1) W,	71-55
D.31 rv/rv *at UNLV (CBS) W,	76-67
J.7 rv/rv *at Wyoming (CBS) W,	80-75
	74-65
J.14 23/25 rv/rv *NEW MEXICO (CBSSN) L,	67-76
J.18 rv/rv *at Colorado State (FS1) ot-W,	82-76
J.21 rv/rv *at Air Force (CBSSN) W,	70-60
J.25 rv/rv *UTAH STATE (CBSSN) 8	<u>o.m. PT</u>
J.28 *SAN JOSE STATE (FS1) 6	<u>o.m. PT</u>
J.31 *at Nevada (CBSSN) 8 j	<u>o.m. PT</u>
F.3 *BOISE STATE (FS1) 6	<u>o.m. PT</u>
F.8 *at Utah State (CBSSN) 8 p	.m. MT
E.11 *UNLV (FOX) 1	<u>o.m. PT</u>
F.1.5 *at Fresno State (CBSSN) 8	<u>o.m. PT</u>
E.21 *COLORADO STATE (CBSSN) 8	<u>o.m. PT</u>
F.25 *at New Mexico (CBSSN) 8 p	.m. MT
F.28 *at Boise State (CBSSN) 7 p	.m. MT
M.4 *WYOMING (CBSSN) 7	<u>o.m. PT</u>
M.9 +MWT Quarterfinal (CBSSN)	TBA
M.10 +MWT Semifinal (CBSSN)	TBA
M.11 +MWT Championship (CBS) ^ - Maui Jim Maui Invitational (Lahaina, Maui)	TBA

# - Jerry Colangelo Classic (Phoenix, Ariz.)

+ - MW Tournament (Thomas & Mack Center, Las Vegas Nev.) \* - Mountain West Game.

## GAME 20

## No. rv/rv SAN DIEGO STATE AZTECS (15-4, 6-1 MW) VS. UTAH STATE FALCONS (16-4, 5-2 MW)

Wednesday., January 25 • 8 p.m. PT/8:05 p.m. PT (tip) • Steve Fisher Court at Viejas Arena • San Diego, Calif..



#### Head Coach: Brian Dutcher Career Record: 134-44 (6th Season) Record at San Diego State: Same

## **UTAH STATE**

Head Coach: Ryan Odom Career Record: 160-101 (9th season) Record at Utah State: 34-20 (2nd season) Record vs. San Diego State: 1-1

#### **OFF THE BOUNCE** (through games of Monday, January 23)

- After sweeping it's two game road trip to the state of Colorado with wins over Colorado State and Air Force, the San Diego State basketball team returns to Viejas Arena for game one of what may be its most difficult stretch of play this season; four games in 10 days, starting with Wednesday's matchup against Utah State.
- San Diego State has won 27 of its 31 conference home contests (27-4) since the start of the 2019-20 campaign, and overall has emerged the victor in 10 of its last 11 Mountain West games, regardless of location.

SERIES INFORMATION
Series: San Diego State leads, 15-9 / SDSU won 1 strt.
Home (Viejas Arena)8-1 (8-1) Away (Dee Glen Smith Spectrum)4-5 (4-4)
Neutral (Thomas & Mack)3-3 (3-2) SDSU as Top 25 Team6-1 (H: 2-0, A: 2-0, N: 2-1)
vs. Top 25 USU Team
MWC EraSan Diego State leads,15-6 Dutcher vs. USU6-6 (H: 4-0, A: 1-4, N: 1-2)

The Aztecs are battle tested having played the seventh toughest schedule in the nation based on its average opponent's NET rank. Only two schools in the AP Top 25 have played a tougher schedule than the Aztecs; No. 2 Kansas with the toughest schedule and No. 4 Alabama with the second most difficult schedule. Tonight's opponent, Utah State, has played the 25th most difficult schedule.

- Since the beginning of the 2009-10 campaign, San Diego State's 193-25 record in home games is the seventh best in the nation and overall the Aztecs' 347-113 record is also the seventh best in the nation (see boxes on page 8).
- The last time out, San Diego State completed a sweep of its Colorado foes with a 70-60 win at AirForce. SDSU beat Colorado State, in Fort Collins 82-76 in overtime, three days before the Air Force game.
- SDSU is 19-2 in its last 21 Mountain West home games since January 1, 2021.
- SDSU is 50-1 in its last 51 games, and has won 38 straight games, in which it has shot at least 50.0 percent from the field which it last did against Nevada on January 10 in a 74-65 win.
- With its 82-76 win at Colorado State (January 18), the Aztecs improved to 18-3 in their last 21 games immediately following a loss. In situations where a loss is followed immediately by a home game, San Diego State has won 24 consecutive games.
- On Wednesday evening, San Diego State and Utah State will meet for the 25th time overall and the first time during the 2022-23 • campaign. The Aztecs own a 15-9 series advantage. In Viejas Arena, SDSU is 8-1, including wins in each of the last eight meetings there.
- The last time San Diego State played Utah State was on February 15, 2022, which resulted in a 75-56 win for the Aztecs. The 19-point • loss was tied for the worst beating the Aggies took last season and it's the worst before a 23-point loss at Boise State earlier this season.
- San Diego State's calling card is defense, and it is playing it at an elite level, according to Kenpom, which has the Aztecs ranked No. 27 nationally in adjusted defense. In addition, the SDSU offense, which ended the 2021-22 campaign ranked No. 167 in adjusted offense, slots in at No. 50 through 19 games this year and SDSU is No. 27 in adjusted efficiency margin.
- San Diego State has appeared in the Associated Press' Top 25 Poll for 94 weeks since the start of 2010-11 season. SDSU's 94 weeks in the top 25 are the 18th most nationally and are the most for any California school in that time frame (see graphic on page 9).
- SDSU enters tonight's game battle tested, including having played the fewest Quad 4 games among the 363 Division I schools who compete in men's basketball. The next fewest are No. 3 Alabama, No. 8 Kansas and No. 20 Creighton which have all played three games against Quad 4 competition.
- San Diego State, which in 2021-22 reached the Mountain West championship game for the fifth time in head coach Brian Dutcher's five

## **CAREER BLOCKS**

Nathan Mensah, 2021-22 MW Defensive Player of the Year, is one of 10 Aztecs with 100 career blocked shots.

Rk.	Player, Seasons	GP	Blks.
1.	Skylar Spencer, 13-14-15-16	144	303
2.	Leonard Allen, 82-83-84-85	116	214
3.	Nathan Mensah, 19-20-21-22-23	126	203
4.	Malcolm Thomas, 10-11	71	127
5.	Michael Cage, 81-82-83-84	112	118
6.	Joe McNaull, 91-92-93	86	114
7.	Malik Pope, 15-16-17-18	125	113
8.	Aerick Sanders, 01-02-03-04	109	105
9.	Billy White, 08-09-10-11	134	102
10.	Marcelo Correa, 97-98-99-00-01	112	100

## **DEFENDING VIEJAS**

Below is a look at the best home records since the start of the 2009-10 campaign.

Rk.	Team	W	L	Pct.
1.	Kansas	217	13	.943
2.	Gonzaga	201	14	.935
3.	Kentucky	217	18	.923
4.	Belmont	168	16	.913
5.	Duke	203	21	.906
6.	South Dakota State	166	18	.902
7.	San Diego State	193	25	.885
8.	Stephen F. Austin	182	25	.879
9.	Arizona	203	28	.879
10.	Murray State	178	25	.877

Below are the best records in Mountain West games among current members of the

conf	erence, since the s	start of 1	999-0	0.
Rk.	Team	W	L	Pct.
1.	San Diego State	240	137	.637
2.	Boise State	123	78	.612
3.	Nevada	106	79	.573
4.	UNLV	212	167	.559
5.	Utah State	95	75	.559
6.	Fresno State	99	87	.532
7.	New Mexico	200	178	.529
8.	Colorado State	171	209	.450
9.	Wyoming	160	217	.424

132 248 .347

24 143 .144

## **BEST OF THE MW**

10. Air Force 11. San Jose State



0	Keshad Johnson Forward, 6-7, 225, Sr3L Oakland, Calif. (San Leandro HS)	SDSU is 7th nationally in winning percentage     PPG RPG APG FG 3FG FT 2022-23 7.5 4.5 0.7 .541 6/24 .625     MW 7.9 5.0 0.6 .513 3/9 12/19     Career Highs: Pts: 15, Wyoming (1-30-21)   Rebs: 13, San     Jose State (2-8-21)   Asts: 4, UC San Diego (12-22-21)	Scored in double figures in 14 of his last 40 games (did it 4 times in his first 52) gms: 9.8 ppg, 6.8 ppg, 14-of-23 FGs (60.9 pct) Shot .500+ FG pct. in 52 career & SDSU is 45-7 in those games SDSU is 16-3 when he scores 10+ Has ma of-37 3FGA to date after opening 2021-22 1-for-20 (.050) Has played in 68 s games (2nd most among active players who started their career at SDSU).
2	Adam Seiko Guard, 6-3, 210 Sr4L Boston, Mass. (Sierra Canyon HS (Calif.))	PPG         RPG         APG         FG         3FG         FT           2022-23         6.3         1.8         0.6         .500         .491         15/20           MW         6.7         1.7         0.8         12/23         11/19         5/8           Career Highs:         Pis:         20, Occidental (12-2-22)   Rebs:         7, at         UNLV (1-1-22)   Asts:         5, 2x, last: San Jose State (2-8-21)	Last 4 gms.: 6.8 ppg, 7-of-12 3FGs (58.3 pct.), 8-of-14 FG (57.1 pct.) 32 carea w/multiple treys (27-5) CH 6 3s vs. Occidental (12/2) <u>Made 10 straight 3</u> <u>CSF (12-8-21) to UCSD (12-22-21)</u> 84 TOs in 2,299 career mins. (1 TO ever mins.) 77.2 pct. of career FGs are threes (125-of-162) Career 1.32:1 A/TO Competed for the Ugandan NT in AfroBasket 2021 Know for "3 & D" 6th yr
3	Micah Parrish Forward, 6-6, 200, JrTR Detroit, Mich. (River Rouge HS/Oakland Univ.)	PPG         RPG         APG         FG         3FG         FT           2022-23         7.8         3.0         0.6         .420         .364         .769           MW         7.0         3.6         0.7         .400         5/18         16/19           Career Highs:         Pi: 20, 3x, last at Wright St. (3-3:22)         Rebs:         12, 3x, last: at W. Virginia (11-9:21)         Asts: 4, 5x, last: vs. N. Kentucky (3-8:21)	2021-22 Horizon League All-Def. Team Hit game-winning 3 w/ 2.4 secs. to p UC Irivne Last 3 gms.: 10.3 ppg (47.1 FG%), 3.7 rpg, 1.0 spg Has multiple in 36 games (95 total - 2.6/g) Has grabbed 5+ rebounds 43 times, incl. 5 w/double digit boards One t/o or less in 42-of-78 career games Shot .400- field in 47-of-78 games Went 5-of-5 FG (3-of-3 3PFG) at CSU, 7-of-7 FT at Al
5	Lamont Butler Guard, 6-2, 195, Jr2L Moreno Valley, Calif. (Riverside Poly HS)	PPG         RPG         APG         FG         3FG         FT           2022-23         10.1         2.0         2.7         .452         .349         .718           MW         13.1         1.7         2.0         .478         .375         14/16           Career Highs:         Pts:         23, at Wyoming (1-7-23) <u>Rebs:</u> 6, 3x, last:         vs. Creighton (3-17-22) <u>Asts:</u> 6, 3x, last:         at Stanford (11-15-22)         No	2021-22 MW All-Def. Team23 pts (CH), 8-15 FG, 5-11 3FG at Wyoming (1-7 Last 5 gms.: 15.4 ppg. 26-58 FG (44.8%), 2.0 rebs, 2.4 assists 32 assists in 13 games & 57 in his last 22 games 1st Aztec in last 26 yrs w/ a perfect sh night (6-of-6 FG & 3-of-3 3FG vs. Georgetown, 11-25-21) w/ those minimums Aztec w/ 6:1 a-to-t/o ratio & 4 stls in a game vs. CS Fullerton (11-7-22) since 19
11	<b>Demarshay Johnson Jr.</b> Forward, 6-9, 225, R-FrHS Richmond, Calif. (Salesian College Prep)	PPG         RPG         APG         FG         3FG         FT           2022-23         2.7         1.3         0.3         3/5         -         2/2           MW         -         -         -         -         -         -         -           Career Highs:         Pts:         8, Occidental (12-2-22) <u>Rebs:</u> 3, Occidental (12-2-22)           Id         12-2-22) <u>Asts:</u> 1, Occidental (12-2-22)         -         -	Set CHs in points (8), rebounds (3) assists & blocks (1) vs Occidental 3-star out of HS & ranked the No. 27 center in the nation by 247Sports.com Was 1 in his HS career, including a 37-0 record in Tri-County Athletic League contests back-to-back (Fr. & So. yr) (IF North Coast Section Division III champion In firs HS yrs, Salesian HS finished ranked No. 16, No. 14 & No. 31 nationally, respect
12	Darrion Trammell Guard, 5-10, 175, SrTR (DAIRY-on TRAH-mel) Marin City, Calif. (Saint Ignatius HS/CCSF/Seattle U)	PPG         RPG         APG         FG         3FG         FT           2022-23         11.6         2.4         3.6         .372         .333         .771           MW         9.1         1.9         3.6         .352         .310         .654           Career Highs:         Pis:         39, Abilene Christian (3-11-22)         Rebs: 8,         Utah Valley (1-12-22)         Asis: 13, Portland (12-30-20)	2022-23 MW Preseason Newcomer of the Year MW Player of the Week (11, 2021-22 1st team NABC District 6, 1st team All-WAC, WAC All-Def. Team R 5th most productive pick & roll scorer in the nation (6.9 ppg) according to 5 Sports in 20221-22 Last 8 gms.: 10.3 ppg, 2.3 rpg, 3.6 apg, 1.4 spg In 72 games: 10+ point gms: 59; 20+ point gms: 25 3+ assists in 59 of 72 college g
13	Jaedon LeDee Forward, 6-9, 240, SrTR (JAY-din) Houston, Texas (The Kinkaid School/Ohio State/TCU)	PPG         RPG         APG         FG         3FG         FT           2022-23         6.8         5.3         1.2         .457         0/5         .754           MW         4.7         5.9         0.9         12/23         0/1         9/13           Career Highs:         Pis:         23, vs. BYU         Ns. BYU         11-11-21)         Rebs:         12, vs. UC           San Diego         (12-20-22)         Asts:         3, ast, ust:         UC San Diego         12-20-22)	Four 10+pts games at SDSU (19 total gms)/8 in 79 games at OSU & TCU Hit FG in 41 career games 23 pts (career high), 8-16 FG, 7-11 FT, 6 rebs v (11/11) One turnover or less in 82 of 98 career games In his first start Aztec, vs. UC San Diego, grabbed a career-high 12 rebounds <u>Career per 40</u> played avg. 13.9 pts, 10.6 rebs, 1.2 assists, 1.2 steals, 0.8 blocks, 48.2 FG%.
20	Matt Bradley Guard, 6-4, 220, Sr1L San Bernardino, Calif. (Wasatch Academy/Cal)	PPG         RPG         APG         FG         3FG         FT           2022-23         13.5         4.5         2.3         .407         .365         .806           MW         18.0         4.9         2.9         .436         .475         .735           Career Highs:         Pis:         30, at Wyoming (2-28-22)           <u>Rebs:</u> 10, 5x, last: Nevada (1-10-23) <u>Asts:</u> 8, Occidental (12-2-22)	Preseason All-MW Jerry West Award Watch List In 23 MW gms.: 19.2 ppg. 5 2.8 apg. 154-of-334 FG (46.1 pct.), 61-of-127 3FG (48.0 pct.) Has a trey in last 41 gms (80 total) Multiple treys in 17 of last 35 gms (56 total) 133 r last 27 gms. (4.9 rpg) Multiple assists in 76 career gms (243 total) 136 career 10+ points: 109 times; 20+ points: 38 times No. 8 active scorer w/2,088-care
21	Miles Byrd Guard, 6-7, 175, FrHS Stockton, Calif. (Lincoln HS)	PPG         RPG         APG         FG         3FG         FT           2022-23         4.3         0.5         1.5         7/13         2/7         1/2           MW         -         -         -         -         -         -         -           Career Highs:         Pts:         8, Occidental (12-2-22)         Rebs:         1, 2x, last         UC San Diego (12-20-22) <u>Asts:</u> 6, Occidental (12-2-22)	Set CHs in pts (8) & assts (6) vs Occidental 6 assts equals 2nd most for Fr the Dutcher/Fisher era (Chase Tapley 9 on 12/31/09) 53.8 FG% this year prospect rated No. 89 nationally, No. 20 shooting guard & No. 10 overall in Cali yr. avg 17.2 pts, 5.2 rebs, 3.3 assists, 2.8 steals and 1.2 blocks 1st tm All-N first-team all-state CalHiSports, SacHiSports PoY & Tri-City AL MVP & PoY.
25	Elijah Saunders Forward, 6-8, 240, FrHS (ee-LIE-zha SAWN-ders) Phoenix, Ariz. (Sunnyslope HS)	PPG         RPG         APG         FG         3FG         FT           2022-23         1.3         1.7         0.9         4/15         2/9         2/5           MW         0.0         1.0         0.0         -         -         -           Career Highs:         Pts:         6,         Kennesaw St. (12-12-22)                   Rebs: 8,           Occidental (12-2-22)                   Asts: 3, 2x, last: Kennesaw St. (12-12-22)          2/2         2/2	Set career highs in rebs (8) assts (3) vs Occidental & pts (6) vs. Kennesaw St prospect, 1,000-pt scorer & McDonald's All-American nominee As a Jr. & Sr., back-to-back Conference 6A Player of the Year, 6A Southwest Section Player Year, and Arizona Republic All-Arizona Team honors In his final 2 seasons, wa and 14-0 in Conference 6A play & won a state championship.
31	Nathan Mensah Forward, 6-10, 230, Sr4L Labadi, Accra, Ghana (Findlay Prep (Nev.))	PPG         RPG         APG         FG         3FG         FT           2022-23         6.4         6.0         0.5         .522         1/1         .714           MW         5.4         6.1         0.7         .429         -         8/10           Career Highs:         Pts:         19, UC San Diego (12-22-21)   Rebs:         15, at Arizona State (12-10-20)   Asts: 4, San Jose State (3-12-19)	2021-22 MW Def. PoY/2nd team All-MW No. 3 on SDSU career blocks list ( Had a 4-block, 5-steal gm. vs. UNM (1-31-22), the 1st Aztec to do that in the Du Fisher era Shot 50.0 percent or better from the field in 21 of his last 33 (87-163 FG, 53.4 pct.) When he shoots at least 40.0 pct., SDSU is 69-22 <u>/</u> in 54 of last 60 games & multiple blocks in 33 (91 total - 2.8/g) of those 54 ge
33	Aguek Arop Forward, 6-7, 225, Sr4L (ah-GWUK ah-ROPE) Omaha, Neb. (Omaha South HS)	PPG         RPG         APG         FG         3FG         FT           2022-23         4.4         2.6         0.8         .714         0/3         4/9           MW         3.8         3.0         0.3         11/16         0/1         1/1           Career Highs:         Pis:         14, at Air Force (11-22-21)         Rebs:         8, 4x, lost: at Air Force (1-21-23)	Avg. 11.1 pts. and 6.8 rebs. per 40 minutes played this year 6-of-7 FGs at & season-best 12 pts 114-of-2223 rebs since 2019-20 are on off. glass N offensive rebounds in 20 of the last 53 games he has played Avg. 4.2 off. rel per 40 mins. last season When he grabs at least 2 off. boards, SDSU is 31-9 7-foot wingspan Good mid-range game.

Date	Opponent (Television/Stree	um)	Note
N.1	SAN DIEGO CHRISTIAN (exhibition)	W, 102-52	» The Aztecs are 10-0 vs. San Diego Christian; SDSU has outscored SDCC 864-to-500 in the series, an average of 86.4-to-50.0 points per game.
N.7	CAL STATE FULLERTON (YurView)	W, 80-57	» San Diego State is 23-10 all-time against the Titans including wins in each of the last four; On its home floor SDSU is 14-4 against the Titans.
<u>N.11</u>	BRIGHAM YOUNG (YurView)	W, 82-75	» The Aztecs improve to 8-9 against the Cougars in Viejas Arena & have wins in five of the last seven games against Brigham Young.
N.15	at Stanford (Pac-12 Network)	W, 74-62	» In its first game agaisnt Stanford since the 1997-98 season, SDSU (1-4) wins its first game in the series.
N.21	^vs. Ohio State (ESPN2)	W, 88-77	» San Diego State is 3-1 vs. the Buckeyes, including back-to-back wins in the quarterfinal round of the Maui Jim Maui Invitational.
N.22	^vs. Arizona (ESPN)	L, 70-87	» Arizona has won 25-of-32 all-time, including the last two matchups, both in the Maui Invitational.
N.23	^vs. Arkansas (ESPN)	ot-L, 74-78	» The Aztecs are 0-3 vs. Arkansas and the last matchup prior to this year's Maui Invitational coming on 12/3/85.
N.29	UC IRVINE (YurView)	W, 72-69	» SDSU has won 12 of the 19 games in the series, including the last four straight, the longest win streak in the series.
D.2	OCCIDENTAL (YurView)	W, 95-57	» Overall SDSU is 26-8 in a series which began in 1927, incl. wins in the last 11 straight.
D.5	TROY (YurView)	W, 60-55	» SDSU ties series w/victory (1-1); 6 FGs allowed in the 2nd half are the 3rd fewest in a half since the start of 1999-00 (5 FG - 11 times, 3 FG - 2 times)
D.10	#vs. Saint Mary's (ESPN+)	L, 61-68	» The Aztecs & Gaels are 7-7 all-time & SDSU is 2-3 on a neutral court
D.12	KENNESAW STATE (YurView)	W, 88-54	» SDSU is 1-0 in the all-times series and its 34-point margin of victory is the worst the Owls have suffered since a 35-point loss to No. 9 Creighton (12/4/20
D.20	UC SAN DIEGO (FSI)	W, 62-46	» Aztecs are 13-0 vs. UC San Diego. SDSU has handed the Tritons to its two lowest scoring games (40 & 46 pts) since 11/21/04.
D.28	*AIR FORCE (FS1)	W, 71-55	» SDSU is 35-6 vs. Air Force in games played in San Diego; Aztecs are 16-0 in Viejas against the Falcons since the 2005 season.
D.31	*at UNLV (CBS)	W, 76-67	» Aztecs 20-2 in last 22 vs. UNLV (any location); SDSU 13-1 in its last 14 games vs. UNLV at Thomas & Mack Center.
<u>J.7</u>	*at Wyoming (CBS)	W, 80-75	» SDSU is 11-1 in last 12 games vs. Cowboys regardless of location; The Aztecs were the only visitor to win in the Arena-Auditorium last year.
<u>J.10</u>	*NEVADA (CBSSN)	W, 75-64	» SDSU is 11-0 vs. Nevada at home in the MW era and is 13-1 all-time at home vs. the Wolf Pack.
<u>J.14</u>	*NEW MEXICO (CBSSN)	L, 67-76	» The Aztecs 16-game home win streak snapped on Jan. 1, SDSU is 7-2 in last nine vs. UNM at home.
<u>J.18</u>	*at Colorado State (FS1)	ot-W, 82-76	» SDSU is 12-5 in its last 17 at CSU. Two of the last four times CSU lost by double digits in Moby Arena, it has been at the hands of the Aztecs.
J.21	*at Air Force (CBSSN)	W, 70-60	» The Aztecs are 24-17 all-time in games played at USAFA; Aztecs are 7-2 in last nine visits to the Academy, including wins in its last four in a row.
<u>J.25</u>	*UTAH STATE (CBSSN)	8 p.m. PT	» SDSU is 8-0 vs. Utah State at home since Aggies joined the league in '13-14 & seven of those eight wins are by double digits.
<u>J.28</u>	*SAN JOSE STATE (FS1)	6 p.m. PT	» The Aztecs are 31-8 all-time vs. SJSU at home and 13-1 in their last 14, including 10 in a row.
J.31	*at Nevada (cbssn)	8 p.m. PT	» SDSU snapped Nevada's 20-game home MW winning streak on 2/29/20, its last game in Reno before a 79-78 win to cap last year's regular season.
<u>F.3</u>	*BOISE STATE (FS1)	6 p.m. PT	» San Diego State is 7-3 all-time at home against the Broncos & had a five-game win streak snapped last year in a 37-42 loss.
F.8	*at Utah State (CBSSN)	8 p.m. MT	» SDSU is 4-4 at USU in the MW era & has dropped the last three in Logan, equaling its longest losing streak on the Aggies home floor.
<u>F.11</u>	*UNLV (fox)	1 p.m. PT	» SDSU had gone 342 days without a loss & had a 26-game win streak snapped the last time UNLV was in Viejas (2-22-20). SDSU is 7-1 in the last 8 in VA.
<u>F.15</u>	*at Fresno State (CBSSN)	8 p.m. PT	» Dating back to 1941, SDSU is 25-33 in Fresno, but in the 13 games since the Save Mart Center opened the Aztecs are 9-4.
F.21	*COLORADO STATE (CBSSN)	8 p.m. PT	» SDSU has won eight of the last 10 meetings regardless of location; 19-4 vs. Colorado State all-time in Viejas Arena.
F.25	*at New Mexico (CBSSN)	8 p.m. MT	» The 28-point win (85-57 on 1-29-20) in its last game at New Mexico is SDSU's largest in The Pit in 42 all-time games.
F.28	*at Boise State (CBSSN)	7 p.m. MT	» SDSU is 4-6 all-time in Boise; the Aztecs were swept in the season series last year for just the second time since the series started in 1976-77.
<u>M.4</u>	*WYOMING (CBSSN)	7 p.m. PT	» San Diego State closes the regular season against Wyoming for the first time in the MW era & is 30-11 vs. the Cowboys in SD.
Mounta	ain West Championship (Thoma	ıs & Mack Cente	r; Las Vegas, Nev.)
<u>M.8</u>	First Round (MWN)	TBA	» The Aztecs will be in search of their seventh Mountain West tournament championship.
<u>M.9</u>	Quarterfinal (CBSSN)	TBA	» San Diego State has won tourney titles in 2002, 2006, 2010, 2011, 2018, and 2021.
<u>M.10</u>	Semifinal (CBSSN)	TBA	» SDSU is 37-16 all-time at the MW Championship, representing the best overall record in the event in league history.
	d : I:	TD 4	

M.11 Championship (CBS) TBA » San Diego State has won a Mountain West-high 14 conference crowns (regular season, tournament).

^ - Maui Jim Maui Invitational, Lahaina Givic Center, Lahaina, Maui; # - Jerry Colangelo Classic, Footprint Center, Phoenix, Ariz.; \* - Mountain West game. All times local to the site. Games and times are subject to change.

seasons, looks for its unprecedented 15th Mountain West men's basketball title. Entering the 2022-23 season, San Diego State, the most successful program in conference history, has won eight regular season and six Mountain West tournament titles.

- San Diego State owns a 91-20 record (82.0 percent) since the start of the 2019-20 campaign. That's the fourth best record in the nation, trailing only Gonzaga's 107-11 (90.7 percent), Baylor's 96-18 (84.2 percent), and Houston's 101-20 (83.5 percent).
- Senior Keshad Johnson led the Aztecs' attack at Air Force with 13 points and 10 rebounds. It is his first double double of the season and
  his third as an Aztec. He led the team in scoring for the second in his Aztec career and for the first time this season. He reached double figure
  scoring in three of the last four games. His seven free throw attempts are a career-best and his six makes matches his single-game high, and
  he shot 50.0 percent or better for the fourth straight game.
- Junior Micah Parrish totaled seven points at Air Force, going 7-of-7 from the line, but missed on all four of his field goal attempts, including
  his only shot from beyond the arc. He is the second Aztecs since at least the start of the 1999-2000 season to finish a game at least 7-of-7
  from the line without scoring a field goal. (also: Winston Shepard, vs. Long Beach State on December 1, 2015). In addition, he led the team
  in assists for the first time in the Scarlet and Black.
- Senior Matt Bradley finished the Air Force game with 13 points, the 12th time this season and 109th time in his career (136 games) he has
  reached double figure scoring. He knocked down a trey for the eighth straight game and in 31 games as an Aztec, when he makes at least
  five field goals (5-of-11 against AFA), his teams are 24-7).
- Darrion Trammell, a senior guard, finished the game at Air Force with 12 points, reaching double figure points for the 59th time in his
  college career and the 10th as an Aztec. He also led the team in assists for the 15th time in 18 games played and the 63rd time in his career.
- Brian Dutcher is now in his sixth season as San Diego State's head coach and his 24th season on the Aztec sidelines. In his five-plus seasons
  as head coach, he has led the Aztecs to four conference titles, five Mountain West championship game appearances, a 134-44 (.753) overall
  record, and has been named the national coach of the year and twice the Mountain West Conference Coach of the Year.

## **MEDIA RELATIONS**

#### MEDIA RELATIONS OFFICE

Fowler Athletics Center 5302 55th Street, Suite 3014 San Diego, CA 92182 Office: 619.594.5547 Fax: 619.582.6541

#### **RICHARD STERN**

Assistant Athletic Director - Media Relations Coaching Staff & Student-Athlete Interviews E-Mail: rstern@sdsu.edu Office: 619.594.5548 Cell: 408.318.8111

#### **MICHAEL ABBOTT**

Assistant Media Relations Director E-Mail: mjabbott@sdsu.edu Office: 619.594.5242 Cell: 949.241.9243

## SERIES VS. UTAH STATE

JEVIE	SERIES VS. UTATI STATE				
	Series: San Diego State leads, 15-9 Home (Viejas Arena)				
			nith Spectrum)		
			Mack)		
			am6-1 (H: 2-(		
vs. Top	25 U	SU Teo	лт		0-0
MWC Er	a		San Diego	State lea	ıds, 15-6
<b>Dutcher</b>	vs. U	ISU	6-6 (H: 4-0	D, A: 1-4	, N: 1-2)
Date	SD		Location	•	Score
D.17.62			Logan	L	57-101
<u>D.6.97</u>			N-Salt Lake City (DC)	L	<u>61-64</u>
<u>N.24.98</u>			San Diego (CA)	L	60-63
J.25.14	7		*Logan	ot-W	74-69
F.18.14	6		*San Diego (VA)	W	60-45
<u>M.13.14</u>	8		^N-Las Vegas (QF) (d)	W	73-39
<u>J.31.15</u>			*San Diego (VA)	W	<u>62-42</u>
J.2.16			*Logan	W	70-67
J.23.16			*San Diego (VA) (d)	W	70-55
<u>M.10.16</u>			^N-Las Vegas (QF) (d)	W	<u>71-65</u>
J.14.17			*San Diego (VA)	W	74-55
F.15.17			*Logan	W	<u>66-62</u>
D.30.17			*San Diego (VA)	W	79-59
F.9.19			*San Diego (VA)	W	68-63
F.26.19			*Logan	L	54-70
<u>M.16.19</u>			^N-Las Vegas (CH) (d)	L	57-64
J.4.20		13	*Logan	W	77-68
F.1.20		4	*San Diego (VA)	W	80-68
<u>M.7.20</u>	5		^N-Las Vegas (CH) (d)	L	56-59
J.14.21			*Logan	L	45-57
J.16.21			*Logan (d)	L	59-64
<u>M.19.21</u>	19		^N-Las Vegas (CH) (d)	W	68-57
J.26.22			*Logan	L	57-75
F.15.22			*San Diego (VA)	W	75-56

d - day; N - neutral site; DC - Delta Center (Salt Lake City, Utah.); CA - Cox Arena; VA - Viejas Arena; QF - Quarterfinal; CH - Championship; \* - conference game; ^ - conference tournament; IR - First Round; 0:00 — Time remaining when winning shot was made in the final 10 seconds; The number under the team's initials is its AP ranking at game time.

## **BEST FB & MBB RECORDS**

Below is a look at the best combined football and basketball records in the nation since fall 2009-10. (through the games of January 23)

Rk.	Team	W	L	Pct.
1.	Ohio State	445	156	74.0
2.	San Diego State	435	158	73.4
3.	Oregon	436	175	71.4
4.	Wisconsin	425	179	70.4
5.	Duke	425	181	70.1
6.	Michigan State	423	181	70.0
7.	Cincinnati	409	177	69.8
8.	Kentucky	422	187	69.3
9.	Michigan	415	187	68.9
10.	Alabama	415	189	68.7

### ALL SCHEDULES AND RECORDS ARE NOT THE SAME

Through the games of January 23, San Diego State, 15-4 on the season, has played the No. 7 most difficult schedule in the nation, based on its opponent's NET rank.

- Of the 363 schools that are competing at the Division I level, the Aztecs have played just two games (2-0) against Quad 4 opponents. Those
  two games are the fewest of any team in the nation.
- Nevada, which after its win on Monday evening over No. 25 New Mexico, is in second place in the Mountain West and has played four Quad 4 teams (4-0). Utah State has played five Quad 4 games and has a 3-2 record in those games, and Boise State has also played five Quad 4 games and has gone 4-1 in them.
- More revealing is that No. 25 New Mexico, which is 18-3, has earned 33.3 percent of its victories against Quad 4 teams (6-0).
- Of the 25 teams ahead of the Aztecs in the NET, as of January 23, the three closest to the Aztecs two Quad 4 games are No. 3 Alabama, No. 8 Kansas and No. 20 Creighton have all played three games and are all undefeated (3-0).
- Houston, which is No. 1 in the NET, has feasted on Quad teams with a gaudy 9-0 record. Those nine wins equal half of the team's win
  total this season.
- No. 18 Florida Atlantic, also having tested themselves nine times against Quad 4 teams, is 9-0 and those nine wins account 52.9 percent
  of its 17 wins. In the latest AP poll, published on January 23, Houston was ranked No. 3 and Florida Atlantic No. 21.
   So all schedules and records are not the same.

#### THE ROAD FEEL LIKE HOME

San Diego State has won all five of its road games this season, including a 4-0 mark in Mountain West road games, and dating back to last season is currently in a seven game win streak in true road contests.

- Through the games of January 23, San Diego State's 7-0 record in true road games is the second longest active streak in the nation.
- SDSU trails only College of Charleston and Florida Atlantic, who are currently in the midst of an 8-game win streak in road games.
- In its 8-game streak, College Charleston has defeated only two teams ranked above 150 in the NET; UNC Wilmington (No. 129) and Towson (No. 148). It's next best road win is against No. 262 Coastal Carolina and goes as low as No. 359 Monmouth.
- In Florida Atlantic's 8-game win streak, it has impressive wins over No. 44 Florida and No. 61 North Texas, but after that four of its remaining six wins have come against teams that are no better than No. 248, with the remaining two teams ranked No. 168 (UTEP) and No. 181 (Western Kentucky).
- However, of San Diego State's five road wins this season, four are against teams whose NET rank all start with one; a high of 119 (Colorado State) and low of 198 (Wyoming). In addition, its game at UNLV to open its Mountain West road slate was against the No. 82 ranked team in the NET.

#### SOMETIMES SIX ASSISTS ARE ENOUGH

When San Diego State defeated Air Force 70-60 on January 21, it marked the third time since the start of the 2017-18 season the SDSU recorded six or fewer assists in a Mountain West game. SDSU is 2-1 in those three games.

- Since the start of the 2009-10 campaign, the Aztecs are 10-6 in league games when they tally no more than six assists in a game.
- Since the start of the Mountain West era (1999-00), the Aztecs have totaled six or fewer assists in the league game 24 times and earned 11 victories in those games.
- The fewest assists San Diego State has recorded and earned a win in a league game was four against Fresno State (58-47) on January 27, 2015.
- Overall since at least the start of the 1996-97 season, the fewest assists San Diego State has recorded in a win are four. The Aztecs have
  done it three times; the aforementioned Fresno State game, vs. No. 25 Utah (53-49) on November 18, 2014 and vs. Wyoming (69-64
  in overtime) on March 11, 2006.

#### SEIKO WITH MORE MOUNTAIN WEST WINS THAN ANY PLAYER IN LEAGUE HISTORY

Playing in the Aztecs 82-76 win at Colorado State on January 18, senior guard Adam Seiko racked up his 56th career win in a Mountain West game. Those 56 wins are the most for any player in Mountain West & Aztec history (The league's initial year of existence was 1999-2000).

- With 11 Mountain West games remaining on the schedule for the Aztecs and if SDSU goes 6-5 in those contests (below the program's conference winning percentage since 2009-10 74.6 percent) and the Boston native stays healthy, Seiko could complete his career with 62 conference wins.
- Seiko entered the CSU game in a tie with former Aztecs Winston Shepard and Skylar Spencer for the lead with 55 wins.
- Tied for fourth place on the list are two more SDSU graduates, Dakari Allen and Matt Mitchell, who each played in 51 Mountain West victories.
- The only non-Aztecs among the top-10 of the most Mountain West wins are Justin Bean (Utah State) and Chandler Hutchinson (Boise State) who are tied for sixth place with 50 victories.
- Current SDSU players Nathan Mensah (46 wins), Aguek Arop (45 wins) and Keshad Johnson (39 wins) are also high on the all-time list.

#### **MENSAH SWATS HIS WAY TO HISTORY**

Senior forward Nathan Mensah, the reigning Mountain West Defensive Player of the Year, cemented his place in Aztec history in SDSU's 82-76 overtime victory on Jan. 18, 2023 at Colorado State.

- With his second blocked shot of the game, with 16 seconds remaining in the extra period, the Accra, Ghana native reached 200 blocked shots for his career achieving the final milestone of a three part record. He became the second Aztec in the 102 years of the program to score at least 800 points, grab at least 700 rebounds and block at least 200 shots. He joins Leonard Allen, who accomplished the triumvirate during his career from 1982-1985, as the only two SDSU players to reach all three milestones.
- Mensah enters the Utah State game with 854 career points, 781 rebounds (No. 3 on the program's career list) and 203 blocked shots (No. 3 on the program's career list).
- With 11 more blocks he will equal Allen's 214 career rejections as the No. 2 shot blocker in the annals of SDSU basketball.

#### **SWEET HOME CALIFORNIA**

In the first 19 games of the campaign, from Cal State Fullerton (11/7) to at Air Force (1/21), the Aztecs have played and won 10-of-11 contests in the state of California. Here is how important that is:

- Since the start of the 2010-11 season, San Diego State is 210-36 (.854) in games played in the state of California.
- Since the start of the 2010-11 season, San Diego State is 179-24 (.882) in games played in Viejas Arena.

#### HOME COURT ADVANTAGE

San Diego State has advanced to the NCAA tournament 10 of the last 12 seasons in which a national championship has been crowned, and has an NIT national semifinalist appearance during that span as well. One reason for the success is that Viejas Arena is a very tough place for opponents. Since the start of the 2009-10 campaign, and after nine home games this season, San Diego State has the seventh-highest winning percentage in the country, amassing a 193-24 home record, winning 88.9 percent of its home games during that span.

In the midst of the 2022-23 season, here are a few of the categories to keep an eye on.

- In its last 228 home games, San Diego State has compiled a 202-26 mark (88.6 percent), including a 108-12 record (90.0 percent) against non-conference competition at Viejas Arena.
- Since the start of the 2002-03 season, San Diego State has a 139-30 (82.2 percent) home record against conference opponents.
- Since the start of the 2012-13 campaign, the Aztecs are 148-21 (87.6 percent) at home, including a 67-9 (88.2 percent) record in non-conference home contests during that stretch (64-7, 90.1 percent) against non-top 25 non-conference foes).
- The Aztecs are 72-11 (86.7 percent) in their last 83 conference home games and 71-9 (88.8 percent) in their last 80 non-conference home games.

#### **MORE HOME COOKING**

- In the last 53 home games, San Diego State is 48-5, with an average scoring margin of +14.2 points in those victories. Thirty five of those 48 home wins were decided in the Aztecs' favor by at least nine points.
- The Aztecs current 13-game non-conference home court win streak, started on November 11, 2021, against UC Riverside, equals the sixth-longest in school history; a win streak that began on December 16, 2000 and ran to November 23, 2002.
- San Diego State is 59-6 in its last 65 home games dating back to January 1, 2019.
- The Aztecs are 41-5 in their 46 Mountain West Conference home games since Jan. 24, 2018.
- San Diego State has never had an undefeated home season as a Division I program. The last time the Aztecs made it through the home portion of the schedule unscathed was 1966-67. That season, San Diego State went 16-0 at home en route to a 24-5 record. In the Division I era, SDSU has ended the home portion of its schedule with a single loss on seven occasions (1977-78, 2009-10, 2010-11, 2012-13, 2013-14, 2014-15 and 2019-20).

#### **ROAD (AND NEUTRAL) WARRIORS**

With San Diego State having played 9-of-14 regular season road/neutral contests, here are some road and neutral site facts about SDSU:

- Since the start of the 2009-10 season, San Diego State's 98-57 (.632) record in road games is the sixth best in the nation.
- Since the start of the 2009-10 season, San Diego State's 154-88 (.636) record in road/neutral games is the ninth best in the nation.
- Since the start of the 2009-10 season, among teams that have played at least 80 neutral site games, San Diego State's 56-31 (.644) record is the 12th best in the nation.
- Since the start of the 2009-10 season, San Diego State's 98-57 (.613) record in road games against the Mountain West leads the conference.

#### WELCOME BACK MATT

Senior Matt Bradley is one of the nation's elite scoring guards. In 2021-22 he was one of six players in the nation to average 16.9 points and 5.4 rebounds, while shooting 43.8 percent from the floor, 40.1 percent from the bonus distance, 77.9 percent from the line. In addition, he was one of two players, who in a minimum of 15 home games, averaged 18.2 points while shooting at least 48.2 percent from the floor (with a minimum of 195 shot attempts) and 46.4 percent (on a minimum of 69 3-point attempts)...and is the only Division I player who has returned in 2022-23 with those stats.

- In the team's first eight games he averaged 8.8 points on 15-of-52 FG (28.8 percent), with 3.4 rebounds and 1.0 assist.
- Since then, in the last 11 games, he is averaging 15.2 points on 56-of-128 FG (43.8 percent), including 21-of-53 3PFG (39.6 percent), with 4.6 rebounds and 2.5 assists and tallied his first double of the season (17 points and 10 rebounds vs. Nevada - 1/10/23) and second as an Aztec.
- For his career, Bradley is a 15.4 points per game scorer on 43.2 percent shooting with 4.6 rebounds and 2.0 assists per game.

#### **MORE ON BRADLEY**

Senior Matt Bradley finished the team's game against Air Force with a season-high 27 points on 9-of-12 shooting, including 6-of-7 from bevond the arc. 3-of-5 from the charity stripe and added three rebounds, an assist, a steal and did not turn the ball over in 31 minutes of action. He is the eighth Aztec, since at least the start of the 1996-97 season, to enjoy a game of at least 25 points without a turnover and is the first to do is since Jeremey Hemsley (2016-19) scored 30 points in 33 minutes at Nevada without a turnover on January 4, 2017. The other Aztecs to accomplish those minimums are:

- Xavier Thames (January 25, 2014 at Utah State) 31 points, zero turnovers in 39 minutes. •
- Xavier Thames (January 15, 2014 vs. Fresno State) 28 points, zero turnovers in 34 minutes.
- Chase Tapley (December 22, 2012 vs. San Francisco) 33 points, zero turnovers in 35 minutes.
- Brandon Heath (January 24, 2004 vs. Colorado State) 26 points, zero turnovers in 43 minutes. •
- Aerick Sanders (December 31, 2003 vs. Portland) 34 points, zero turnovers in 40 minutes.
- Evan Burns (February 24, 2003 vs. New Mexico) 31 points, zero turnovers in 34 minutes.
- Jason Richey (December 2, 1997 vs. Oregon) 25 points, zero turnovers in 38 minutes. •

## 2,000 POINTS AND COUNTING

Matt Bradley emerged from the UNLV game (12/31) the eighth active player in Division I to score 2,000 career points. He has since been joined by four more players. Below are the active player who have totaled 2,000 career points (through January 23):

- Anotine Davis (Detroit) 3,274 points
- Taevion Kinsev (Marshall) 2.380 points
- Darius McGhee (Liberty) 2,308 points •
- Max Abmas (Oral Roberts) 2,260 points ٠
- Souley Boum (Xavier) 2,183 points
- Jayden Gardner (Virginia) 2,180 points
- Sam Sessoms (Coppin State) 2.160 points Matt Bradley (San Diego State) - 2,088 points
- Marcus Carr (Texas) 2,078 points ٠

## SDSU CAREER RECORD BOOK

BLOCKED SHOTS (since 1978-79 season)
--------------------------------------

Rk	Name	Years	GP	Blk.
1.	Skylar Spencer	13-14-15-16	144	303
2.	Leonard Allen	82-83-84-85	116	214
3.	Nathan Mensah	19-20-21-22-23	126	203

#### REBOUNDS

Rk	Name	Years	GP	REB
1.	Michael Cage	81-82-83-84	112	1,317
2.	Al Skalecky	66-67-68	82	1,090
3.	Nathan Mensah	19-20-21-22-23	126	781

#### VICTORIES (since 1975-76 season)

Rk	Name	Years	GP	VIC.
1.	Skylar Spencer	13-14-15-16	144	109
2.	D.J. Gay	08-09-10-11	140	105
3.	Winston Shepard	13-14-15-16	139	104
4.	Adam Seiko	19-20-21-22-23	134	103
	Chase Tapley	10-11-12-13	134	103

#### **CONFERENCE VICTORIES**

Rk	Name	Years	GP	VIC.
1.	Adam Seiko	19-20-21-22-23	72	**56
2.	Winston Shepard	13-14-15-16	70	55
	Skylar Spencer	13-14-15-16	70	55
9.	Jordan Schakel	18-19-20-21	63	47
10.	Nathan Mensah	19-20-21-22-23	61	46
11.	Aguek Arop	19-20-21-22-23	59	45

11. Aguek Arop also the Mountain West record

#### **GAMES PLAYED**

Rk	Name	Years	GP
1.	Skylar Spencer	13-14-15-16	144
2.	D.J. Gay	08-09-10-11	140
3.	Winston Shepard	13-14-15-16	139
4.	Adam Seiko	19-20-21-22-23	131

#### THREE-POINT PERCENTAGE (min. 100 career 3-point field goal)

Rk	Name	Years	3FG/A	3FG%
1.	Tony Ross	87-88-89	270/589	45.84
4.	John Sharper	03-04-05-06	166/412	40.29
7.	Adam Seiko	19-20-21-22-23	125/316	39.56

#### FREE THROW PERCENTAGE (min. 100 career free throws)

Rk.	Player	Years	FT/A	FT%
1.	Jordan Schakel	18-19-20-21	147/169	86.98
11.	Chad Nelson	94-95-96-97	415/519	79.96
12.	Matt Bradley	22-23	163/207	78.74

#### FIELD GOAL PERCENTAGE (min. 500 career attempts)

Rk	Name	Years	FG/A	FG%
1.	Billy White	08-09-10-11	529/881	60.04
9.	Malcolm Thomas	10-11	298/553	53.88

<u> </u>	marconn monias	10 11	270/330	50.00
10.	Nathan Mensah	19-20-21-22-23	337/628	53.66

#### GAMES STARTED (since 1978-79)

Rk	Name	Years	GP	GS
1.	Billy White	08-09-10-11	134	124
5.	Trey Kell	15-16-17-18	134	112
	Michael Cage	81-82-83-84	112	112
7.	Nathan Mensah	19-20-21-22-23	126	110

## 2022-23 MW STANDINGS (through the games of Jan. 23)

	Con	feren	ce	(	Overall					
	W	L	Pct.	W	L	Pct				
San Diego St. (rv/rv)	6	1	.857	15	4	.789				
Nevada	6	2	.750	16	5	.762				
Utah State	5	2	.714	16	4	.800				
Boise State (rv/)	5	2	.714	15	5	.750				
New Mexico (25/rv)	5	3	.625	18	3	.857				
Air Force	3	4	.429	12	8	.600				
San Jose State	3	4	.429	12	8	.600				
Fresno State	3	4	.429	7	11	.389				
Colorado State	2	6	.250	10	11	.476				
UNLV	1	6	.143	12	7	.632				
Wyoming	1	6	.143	6	13	.316				

## 2022-23 MW PLAYERS OF THE WEEK

Date	Player
Nov. 14	Darrion Trammell, Sr., G, San Diego State
	(Freshman) Darrion Williams, F, Nevada
Nov. 21	Ed Harkless, Sr., G, UNLV
	(Freshman) Darrion Williams, F, Nevada
Nov. 28	Maurice Udeze, Sr., F, New Mexico
	(Freshman) Corbin Green, F, Air Force
Dec. 5	Max Rice, Sr., G, Boise State
	(Freshman) Donavan Dent, G, New Mexico
Dec. 12	Noah Reynolds, So., G, Wyoming
	(Freshman) Rytis Petraitis, F, Air Force
Dec. 19	Isiah Stevens, Sr., G, Colorado State
	(Freshman) Rytis Petraitis, F, Air Force
Dec. 26	Will Baker, Jr., C, Nevada
	(Freshman) Rytis Petraitis, F, Air Force
Jan. 2	Matt Bradley, Sr., G, San Diego State
	(Freshman) Rytis Petraitis, F, Air Force
Jan. 9	Ed Harkless, Sr., G, UNLV
	(Freshman) Nick Davidson, F, Nevada
Jan. 16	Jaelen House, Sr., G, New Mexico
	(Freshman) Marcell McCreary, F, Air Force
Jan. 23	Jamal Mashburn Jr., Jr., G, New Mexico
	(Freshman) Rytis Petraitis, F, Air Force

## 2022-23 MW PREDICTED ORDER OF FINISH

Place	Team	Points (1st place votes)
1.	San Diego State	216 (16)
2.	Wyoming	204 (4)
3.	Boise State	166
4.	Colorado State	156
5.	New Mexico	136
6.	UNLV	110
7.	Fresno State	101
8.	Utah State	96
9.	Nevada	73
10.	San Jose State	35
11.	Air Force	27

- Desmond Cambridge Jr. (Arizona State) 2,075 points
- Jr. Clay (Tennessee State) 2,018 points
- KJ Williams (LSU) 2,005 points

#### **KEYS TO VICTORY**

- San Diego State is 12-1 this season when leading at the half. (SDSU is 143-9 (.941) in the last 152 at Viejas Arena)
- San Diego State is 11-1 this season when leading with five minutes to play. (SDSU is 374-14 (.964) in the last 388)
- San Diego State 10-2 this season when scoring first. (SDSU is 210-56 (.789) in the last 266)
- San Diego State is 13-1 this season when it outrebounds its opponent. (SDSU is 239-37 (.866) in the last 276)
- San Diego State is 12-1 this season when it attempts more free throws than its opponent. (SDSU is 225-33 (.872) in the last 258)
- San Diego State is 11-1 this season when it shoots a higher field goal percentage. (SDSU is 274-18 (.938) in the last 292)
- San Diego State is 6-1 this season when its opponent shoots 40% or lower. (SDSU is 295-39 (.883) in the last 334)
- San Diego State is 6-0 this season when it holds its opponent to under 60 points. (SDSU is 136-4 (.971) in the last 140 at home)
- San Diego State is 11-2 this season when it commits fewer turnovers than its opponent. (SDSU is 138-25 (.847) in the last 163)

### AZTECS PASS HEAT CHECK FROM THE BONUS DISTANCE

San Diego State has hit 10 or more 3-pointers in six contests this season, including half of the team's last eight games, and has won each of the six contests when it knocks down double digit treys. How effective has the 3-point shooting been in the last eight games?

- In the last eight contests, the Aztecs have totaled 69 treys and have shot 40.0 percent from the bonus distance (69-of-173).
- In its four previous games against Division I opponents, before this surge, SDSU made 13 threes and shot 25.6 percent (21-of-82).

#### **OFF THE BENCH**

San Diego State's bench scored 53 of the team's 95 points (55.8 percent) vs. Occidental (12/2), and this group of reserves may be the program's best since the start of the Dutcher/Fisher era (1999-00 season).

- The Aztecs bench is averaging 26.0 points per game, 3.1 more than the 22.9 of the 2020-21 team's bench, the highest since the start of the 1999-00 season.
- The Aztecs bench scoring ranks No. 2 in the Mountain West and No. 39 in the nation.
- SDSU's 13.1 rebounds from the bench are 1.5 more than the average of the 2015-16 reserves, the best in the Dutcher/Fisher era.
- In addition, the 2022-23 bench's, 9.2 defensive rebounds, 9.0 field goals, 3.9 offensive rebounds, and 5.2 free throws are all currently single-season bests for the program, since the inception of the Mountain West (1999-00).
- The 2.7 steals, 2.8 three-pointers, and 72.6 free throw percentage rank second for the bench since the start of the Dutcher/Fisher era.
- The Aztec bench has outscored its opponents bench 494-to-351 (26.0-to-18.5 points per game).
- San Diego State's bench has outscored its opponents bench in 15 of the team's 19 games and in those 15 games, SDSU has come away with 12 wins (12-3).

## STREAKS ON THE LINE FOR THE AZTECS ON WEDNESDAY

When the Aztecs play Utah State on Wednesday here are some of the streaks that are on the line for SDSU:

- 38-game win streak when shooting 50 percent or better.
- 25-game win streak in games in which it scores between 80-89 points.
  - 14-game win streak in games in Viejas Arena when the makes at least eight 3-pointers.
- 9-game win streak when leading at the half.
- 8 game win streak against Utah State in Viejas Arena.
- 8-game win streak when leading with five minutes to play.
- 8-game win streak when outrebounding its opponent.
- 6-game win streak when holding its opponent less than 60 points.
- 2-game win streak in games played on Wednesday.

## **DUTCHER KEEPS THE BALL ROLLING...AND ROLLING**

Brian Dutcher is on The Mesa in now his 24th season, 18 of them as the top man on San Diego State Hall of Fame Head Coach Steve Fisher's bench. In that time, he's experienced 520 victories, 14 Mountain West titles and helped the Aztecs to 15 postseason tournaments, including 10 NCAA appearances and a pair of Sweet 16 berths (2011, 2014).

- Since his ascension to the top job, prior to the 2017-18 season, he has captured four Mountain West crowns and guided his team to the championship game in the league tournament each of his five years.
- In his inaugural campaign, in 2017-18, he was the only first-year Division I head coach to guide his team to the NCAA Tournament.
- He is the only head coach in program history to win at least 21 games in each of his first five seasons.
- His 119 wins in his first five seasons are a program record for victories in a coach's first five campaigns.
- His 134 wins to date are the most of any head coach who started at his current institution at the start of the 2017-18 season.

## SERIES HISTORY VS. UTAH STATE

- This is the 25th meeting between the schools, with San Diego State winning 15 of the last 21 and overall holding a 15-9 advantage in the all-time series.
- San Diego State owns a comfortable 8-1 lead in games played in Viejas Arena and have won the last seven in a row while in Logan, SDSU
  is 4-5, having lost four of the last five meetings on the Aggies home floor. On a neutral floor, SDSU and Utah State are tied 3-3, with
  the Aztecs, having broken through in the 2021 Mountain West Championship game after losing the previous two to the Aggies (2019 &
  2020 MW title game).
- SDSU has won the regular-season series (home-and-home) four times, it has been tied twice, and the Aggies have won once, in the seven seasons in which both teams have been members of the MW.
- In 2020-21, San Diego State suffered its only season series loss to the Aggies.
- The series began in 1962 with Utah State winning the first meeting 101-57, and went on to win the next two matchups. Beginning with
  the fourth game of the series, in 2014, the Aztecs won 11 straight. During that 11-game span, San Diego State had an average winning
  margin of 13.2 points. The streak included a 73-39 victory in the quarterfinal game of the 2014 Mountain West Tournament. The
  34-point win is SDSU's largest margin of victory in 52 MW tourney games. The Aggies had won three straight meetings prior to SDSU's

2021 Mountain West Tournament championship game and last season each team held serve on its home floor.

- All-time series meetings against Utah State can be found in the column on page four.
- Career stats of current San Diego State student-athletes against the Aggies are located below.

Player	Record	GP	GS	MinAvg.	FG-A	Pct.	3FG-A	Pct.	FT-A	Pct.	OR	DR	TR	RPG	Ast.	T0	Bik.	Stl.	Pts.	PPG
Matt Bradley	1-1	2	2	66-33.0	16-28	.571	4-7	.571	5-6	.833	0	9	9	4.5	11	2	1	3	41	20.5
Nathan Mensa	h 3-5	8	8	192-24.0	24-49	.490	0-0	.000	10-19	.526	22	37	59	7.4	6	12	12	8	58	7.3
Keshad Johnso	n 2-3	5	2	76-15.2	9-15	.6000	0-2	.000	9-12	.750	4	10	14	2.8	1	1	2	0	27	5.4
Lamont Butler	2-3	5	2	96-19.2	10-26	.385	0-5	.000	1-3	.333	2	4	6	1.2	11	12	1	10	21	4.2
Aguek Arop	3-6	9	1	147-16.3	12-21	.571	0-3	.000	5-10	.500	11	12	23	2.6	7	5	5	4	29	3.2
Adam Seiko	5-6	11	2	180-16.4	11-28	.393	9-25	.360	3-4	.750	2	9	11	1.0	6	3	5	0	34	3.1

#### LAST TIME VS. UTAH STATE

San Diego State 75, Utah State 56

February 15, 2022 | Steve Fisher Court at Viejas Arena | San Diego, Calif. | Attn: 10,516

SAN DIEGO – Powered by Matt Bradley's game-high 22 points, along with another series of timely runs, opportunistic San Diego State won its fourth game in a row Tuesday after pulling away for a 75-56 victory over Utah State at Viejas Arena.

With the win, the Aztecs (16-6, 8-3 MW) nearly flipped the score from a road loss to the Aggies last month, avenging a 75-57 defeat on Jan. 26, to pull within 1 ½ games of first place in the Mountain West standings. In addition, SDSU extended its winning streak against Utah State (15-12, 6-8 MW) in San Diego to eight games.

Bradley recorded his ninth 20-point scoring output of the season and 19th of his career after connecting on 8-of-16 field-goal attempts, including a 4-for-6 clip from beyond the arc.

Not to be outdone, the Aztecs received another consistent performance from Keshad Johnson, who tied his season high with 14 points on 5-of-6 shooting, while Adam Seiko also finished in double figures with 11 points of his own, highlighted by a 3-for-4 effort from three-point territory.

Elsewhere, Nathan Mensah totaled eight points and tied for game-high honors with eight rebounds, while Aguek Arop led the SDSU bench with eight points as well to go with five boards.

Collectively, the Scarlet and Black continued its hot shooting, draining 51.7 percent of its attempts from the field, including a 7-for-14 display from three-point territory. In addition, SDSU maintained the upper hand in bench scoring (27-9), points in the paint (36-26) and points off turnovers (23-11) to help key the victory.

On the flip side, the Aggies, who drained 10 triples in their victory over the Aztecs earlier in Logan, made just 5-of-18 shots from beyond the arc on Tuesday, including a 1-for-8 clip in the second half. After shooting 47.8 percent from the floor (11-23) in the first half, the SDSU defense limited Utah State to a 34.5 percent showing in the second period (10-29), as the visitors finished with a 40.4 percent pace for the game (21-52).

Still, the teams witnessed a nip-and-tuck battle for much of the first half as the two sides combined for six ties and five lead changes.

The Aztecs, who committed two turnovers and missed four of six shots in the first five minutes of action, overcame an early 10-4 deficit with a quick 10-2 run over a span of just 1:40, vaulting in front, 14-12, following a Mensah layup at the 13:30 mark.

Later in the period, SDSU found itself on the wrong side of 26-23 score after a three-pointer by the Aggies' Justin Bean with 8:18 left. Unfazed, the Aztecs responded with a 17-3 outburst to grab a 40-29 lead. Bradley sparked the run with 13 points, punctuated by a triple with 1:35 remaining.

Utah State trimmed the margin to 42-34 by intermission and remained in contention during the early stages of the second half. The Aggies twice narrowed the gap to six, including a 48-42 spread on Bean's layup at the 14:39 mark.

However, SDSU withstood the challenge, uncorking another timely 9-0 blitz over the ensuing 3:44 to seize control, 57-42. Once again, Bradley delivered, ignited the run with a step-back three-pointer, followed by Chad Baker-Mazara's off-balance jumper along the right baseline, while Arop got free underneath for a layup.

Conversely, the Aggies self-destructed with three turnovers and three missed field goals during that span and never recovered.

The Aztecs quashed any comeback hopes with a stifling defense, eventually increasing their advantage to 73-51 on Mensah dunk with 1:48 to play.

Utah State's 22 points over the final 20 minutes marked its lowest scoring second half of the season and tied its second-fewest point total in either period this year.

The Aggies were led by Bean's 18 points and eight rebounds, while Brandon Horvath finished with 10 points in the loss.

#### LAST TIME OUT

San Diego State 70, Air Force 60

January 21, 2023 | Clune Arena | USAF Academy, Colo. | Attn: 1,489

FORT COLLINS, Colo. — Keshad Johnson and Matt Bradley scored 13 points each and four Aztecs scored in double figures, as San Diego State beat Air Force 70-60 on Saturday night. The Aztecs used a 24-7 run late in the first half to take control of the game and earn the win.

The Aztecs (15-4, 6-1 MW) and the Falcons (12-8, 3-4 MW) traded buckets for the majority of the first half before San Diego State came to life with just over five minutes remaining in the half.

With the Falcons leading 17-15 and 7:16 left in the half, SDSU responded in a big way and went on a 24-7 run to end the half. Over the course of those seven minutes the Aztecs sank two from bonus distance and Jaedon LeDee had two and-one opportunities which he converted into 3-point plays, to help SDSU take a 39-24 lead at the half.

San Diego State shot 12-12 from the free throw line in the first half, while Butler lead the Aztecs with nine points on 3-7 shooting from the field in the opening period.

Air Force put together a run to begin the second period. The Falcons used a 10-0 run to make it a single digit lead for the Aztecs, 48-40 with 11:00 to go. Butler then sank two free throws to stem the tide and re-establish the double-digit lead for the Aztecs, 50-40. The teams would trade blows for the next few minutes as the Falcons continued to push SDSU. Johnson sank a triple to make it 53-43 with 9:26 left in the game.

The teams would trade baskets the rest of the way, and the Aztecs made 9-10 free throws in the second half as SDSU ran out 70-60 winners on Saturday evening. The Aztecs shot 22-23 (95.7%) from the free throw line in the win.

## **AZTECS VS. MOUNTAIN WEST**

#### vs. CURRENT MEMBERSHIP

Record: 417-310 (H: 242-91, A: 139-198, N: 36-21) Streak: W2 (last: J.21.23 at Air Force)

	Overall W-L	Home W-L	Away W-L	Neu. W-L	Strk
Air Force	64-24	35-6	24-17	5-1	W8
Boise State	17-10	9-3	4-6	4-1	L3
Colorado State	49-43	29-14	15-27	5-2	W2
Fresno State	69-56	41-20	25-33	3-3	W7
Nevada	25-6	13-1	7-5	5-0	W9
New Mexico	43-49	28-14	12-30	3-5	11
San Jose State	45-35	31-8	13-26	1-1	W9
UNLV	41-37	18-13	22-22	1-2	W4
Utah State	15-9	8-1	4-5	3-3	W1
Wyoming	49-41	30-11	13-27	6-3	W9
TOTAL	417-310	242-91	139-198	36-21	

#### 30-WIN SEASONS IN CALIFORNIA (since 2010-11)

California schools that have compiled 30 win seasons since the start of the 2010-11 campaign.

San Diego State (3) 34-3 (2010-11) 31-5 (2013-14) 30-2 (2019-20) Saint Mary's (1) 30-6 (2017-18) UCLA (1) 31-5 (2016-17)

#### AZTEC HISTORY ACHIEVED

Senior Nathan Mensah entered the 2022-23 season on the precipice of Aztec history and at Colorado State he achieved it.

With two blocked shots he beame the second player in program history to amass at least 800 points, 700 rebounds and 200 blocked shots in the course of a career.

At the start of this season, Mensah had 732 points, has added 122 more in the first 19 games, and surpassed the 800 point plateau, currently at 854 caareer points.

The Accra, Ghana native, has grabbed 114 rebounds since the start of the season to eclipse the 700-rebound milestone. He surpassed 700 boards vs. No. 14 Arizona in the Maui Invitational, and currently sits at 781 (No. 3 in program history).

At Colorado State, he swatted three shots to move past 200 blocks as an Aztec and curently sits at 203 for his career (No. 3 in program history).

Mensah joined Leonard Allen (1982-85) as the only Aztec to compile those combined numbers in their careers. Allen ranks No. 32 in points (1,019), and No. 8 in rebounds (716) and No. 2 in blocks (214).

## BEST OF THE BEST...OF THE BEST

Below is a look at the best records since the start of the 2009-10 campaign. (through the games of Jan. 23)

ы	-			<b>D</b> .
<u>Rk.</u>	Team	W	L	Pct.
1.	Gonzaga	411	67	.860
2.	Kansas	403	86	.821
3.	Duke	383	100	.793
4.	Kentucky	378	107	.779
5.	Saint Mary's	346	109	.760
6.	Wichita State	344	112	.754
7.	San Diego State	347	113	.754
8.	Villanova	352	116	.752
	Arizona	352	116	.752
10.	Belmont	336	112	.750

## **BEST HOME RECORDS**

Below is a look at the best home records in the nation since the start of the 2009-10 campaign. (through the games of Jan. 23)

Rk.	Team	W	L	Pct.
1.	Kansas	217	12	.943
2.	Gonzaga	201	14	.935
3.	Kentucky	217	18	.923
4.	Belmont	168	16	.913
5.	Duke	203	21	.906
6.	South Dakota State	166	18	.902
7.	San Diego State	193	25	.885
8.	Stephen F. Austin	182	25	.879
9.	Arizona	203	28	.879
10.	Murray State	178	25	.877

## **BEST ROAD RECORDS**

Below is a look at the best road records in the nation since the start of the 2009-10 campaign. (through the games of Jan. 23)

Rk.	Team	W	L	Pct.
1.	Gonzaga	109	24	.820
2.	Wichita State	104	45	.698
3.	Saint Mary's	94	42	.691
4.	Kansas	94	48	.662
5.	Villanova	104	60	.634
6.	San Diego State	98	57	.632
7.	Belmont	133	78	.630
8.	Vermont	131	80	.621
9.	Stephen F. Austin	107	68	.611
10.	vcu	95	61	.609

## **BEST ROAD & NEUTRAL RECORDS**

Below is a look at the best road and neutral records in the nation since the start of the 2009-10 campaign. (through the games of Jan. 23)

Rk.	Team	W	L	Pct.
1.	Gonzaga	210	53	.798
2.	Kansas	186	75	.713
3.	Duke	180	79	.695
4.	Villanova	181	88	.673
5.	Wichita State	153	81	.654
6.	Kentucky	161	89	.644
8.	Saint Mary's	137	78	.637
7.	Virginia	144	82	.637
9.	Belmont	168	96	.636
	San Diego State	154	88	.636

### WHAT HAPPENS IN LAS VEGAS... IS USUALLY GOOD FOR SAN DIEGO STATE

- Overall, San Diego State has a 42-37 lead in the all-time series with UNLV. At one time, the Aztecs trailed 26-6 in the series, but is 36-11 in the last 47 meetings between the teams.
- Since the start of the 2008-09 campaign, San Diego State has 42 victories at Thomas & Mack Center. That is the most victories by any school in the nation in any venue in which they have not played a home game during that span. In second place is Villanova in Madison Square Garden with 34 victories.
- San Diego State is 13-1 in its last 14 games at UNLV (games played at Thomas & Mack Center).
  - San Diego State is 20-2 in the last 22 games played between the Aztecs and Rebels.
- Brian Dutcher has been on the sidelines for 37 of San Diego State's 41 victories in the series. While Dutcher has been on the Aztec sidelines
  for the 36 series wins, the victories have come against nine different UNLV head coaches (Bill Bayno, Max Good, Charlie Spoonhour, Jay
  Spoonhour, Lon Kruger, Dave Rice, Todd Simon, Marvin Menzies, T.J. Otzelberger and Kevin Kruger).

### PLAYER TIDBITS

#### Senior Guard Matt Bradley

2022-23: 13.5 points, 4.5 rebounds, 2.3 assists, 40.7 FG%, 36.5 3FG%, 80.6 FT%

- Career: 15.4 points, 4.6 rebounds, 2.0 assists, 43.2 FG%, 39.7 3FG%, 81.6 FT% 2022-23 - Preseason All-Mountain West, Mountain West Player of the Week (Jan. 2)
  - 2021-22 2nd-team NABC All District 17, MW Newcomer of the Year, 1st-team All-Mountain West
- At UNLV (12/31), became the eighth active player in Division I to surpass 2,000-career points.
- No. 8 active scorer in Division I (2,088 career points)
- In 24 career MW games averages 19.2 points on 46.1 percent shooting (154-of-334), including 48.0 percent from distance (61-of-127), w/ 5.5 rebs, & 2.8 assists.
- Is one of two active players, who began their careeer in 2018-19, with 2,000 career points, 600 rebounds and 250 assists (also: Taevion Kinsey of Marshall).
- Is utilizing the extra year of eligibility offered by the NCAA due to the COVID-19 pandemic.
- The only active player in Division I, whose first collegiate season was in 2018-19, who has at least 2,000 points, 600 rebounds and has shot at least .430 from both the field and at least .395 from 3-point range.
- As an Aztec, when he shoots at least .400 from the floor, overall SDSU is 25-3 and when he does it at home, SDSU is 17-0.
- Is shooting 46.5 percent (72-of-155) overall and 45.9 percent from long range (28-of-61) in the last 11 games vs. 36.4 percent (32-of-88), including 31.3 percent from distance (10-of-32) in the season's first eight contests.
- With 27 points & zero turnovers against Air Force, he is the eighth Aztec since at least the start of the 1996-97 season to total at least 25 points without suffering a turnover in a game.
- In 2021-22, was one of nine players in the nation and the second Aztec since the start of the 1996-97 season, to shoot at least 43.8 percent
  from the field (minimum 425 shots attempts), 40.1 percent from the bonus distance (minimum 142 shot attempts).
- One of three Aztecs to start all 32 games and played at least 30 minutes in 23 contests last year.
- One of six players in the nation to average 16.9 points and 5.4 rebounds, while shooting 43.8 percent from the floor, 40.1 percent from the bonus distance, 77.9 percent from the line in 2021-22.
- Became the 37th Aztec to score at least 30 points in a game when he totaled 30 at Wyoming (2/28/22).
- Last season was one of two players in the nation, who in a minimum of 15 home games, averaged 18.2 points while shooting at least 48.2
  percent from the floor (with a minimum of 195 shot attempts) and 46.4 percent (on a minimum of 69 3-point attempts)... and is the only
  Division I player returning in 2022-23 with those stats.
- Won 23 games in 2021-22, matching the win total from his last two years at Cal combined (2019-20 & 2020-21).
- In 2020-21 at Cal, was one of just five players in Division I to average 18.0 points per game, while shooting at least .455 from the field, .364 from the bonus distance, a minimum of .821 from the line, and grabbing 4.6 rebounds per game.

#### Senior Guard Darrion Trammell

2022-23: 11.6 points, 2.4 rebs, 3.6 assists, 1.7 steals, 37.2 FG%, 33.3 3FG%, 77.1 FT%

Career: 16.9 points, 3.4 rebounds, 4.8 assists, 2.2 steals, 40.0 FG%, 34.2 3FG%, 82.9 FT%

- 2022-23 Preseason Mountain West Newcomer of the Year, <u>MW Player of the Week (Nov. 14)</u>
- 2021-22 1st-team NABC All District 6, 1st-team All-WAC, WAC All-Defensive Team, WAC All-Tournament Team
- Can play both point and shooting guard, score from all three levels & among 72 career games, has 59 in which he has scored at least 10
  points and his team is 40-19 in those contests.
- Versus Cal State Fullerton (11/7) became the first Aztec to shoot at least .857 (6-of-7 FG), with a minimum six made field goals, in an SDSU debut since the start of the 1996-97 season.
- As an Aztec in Viejas Arena, is averaging 12.0 pts on 35-of-84 shooting (41.7 percent), incl. 18-of-45 from distance (40.0 percent) with 3.4 assists, 2.3 rebs., & 1.4 steals.
- Is the only player in the MW with at least 65 assists, no more than 32 turnovers and at least 30 steals this year.
- One of three active players in Division I, since the start of the 2020-21 campaign, who has shot at least 82.9 percent from the line with a
  minimum of 415 attempts. (also: Kendric Davis of Memphis & Souley Boum of Xavier).
- Is the fourth active player in the nation to score at least 1,100 points, while shooting at least 40.0 percent from the floor, and dish out 330
  assists since the start of the 2020-21 season.
- In four MW road games is averaging 12.0 points, including 14-of-35 from the field (40.0 percent), 4.0 assists, 2.8 rebounds & 1.8 steals.
- Tallied 44 points (14.7 ppg.) over three games at the Maui Jim Maui Invitational.
- In two games in week one, averaged 19.5 pts, 2.5 rebs, 2.5 assists, 2.0 steals vs. Cal State Fullerton & Brigham Young & earned <u>MW</u> <u>Player of the Week</u>.
- One of four players in Division I who totaled at least 539 points, dished out at least 157 assists and had a 1.73:1 assist-to-turnover ratio and if you add his 5-10 height to the mix, he is the only player to accomplish those statistics in 2021-22.
- Left Seattle U ranked No. 2 in free throw percentage (.840), No. 2 in steals average (2.3/g), No. 3 in assists average (5.1), No. 9 in steals (123) and No. 10 in scoring average (18.7 ppg) on its career lists.
- Ranked as the 5th most productive pick and roll scorer in the nation (6.9 ppg) according to Synergy Sports.
- In the 21 games in 2021-22 in which he made a minimum of four field goals, his team was 15-6, and in the 16 games in which he shot at least 40.0 percent from the floor, the Redhawks were 11-5.
- Reached double figure scoring in 28-of-31 games averaging 17.3 ppg (No. 5 in the WAC) in his final season at Seattle U.
- Led the WAC in steals (78), assists (155) and assists per game.

#### Senior Forward Nathan Mensah

2022-23: 6.4 points, 6.0 rebounds, 1.7 blocks, 52.2 F6%, 100.0 3F6%, 71.4 FT% Career: 6.8 points, 6.2 rebounds, 1.6 blocks, 53.7 FG%, 25.0 3FG%, 62.5 FT%

- 2021-22 Mountain West Defensive Player of the Year, Mountain West All-Defensive Team, Third-Team All-MW

  Is utilizing the extra year of eligibility offered by the NCAA due to the COVID-19 pandemic.
- Is the second player in program history to achieve 800 points, 700 rebounds and 200 blocked shots (also: Leonard Allen 1982-85).
- No. 11 active shot blocker in Division I (203 career blocks)
- Only Aztec, since the start of the 1996-97 season, to shoot 100 percent with a minimum 3 FGA and grab 7 rebounds in a game. Has
  done it three times, including vs. Arizona (11/21).
- One of four active Division 1 players who are 6-10 or taller who have amassed at least 850 points, 775 rebounds, 200 blocks and hit two 3-pointers & the only one playing for the school where he started his college career.
- Ranks No. 3 on the program's list for career blocked shots (203) and has averaged 1.6 blocks per game in his 126 career games. At that
  pace, he can pass Leonard Allen (1982-85), who is No. 2 with 214 blocks, in seven games. The program leader in career blocked shots is
  Skylar Spencer who swatted 303 shots in his Aztec career (2013-16).
- Last season, he was one of five players nationally who are 6-10 or taller to block at least 71 shots and make at least one 3-pointer.
- In his last 29 games has totaled 56 blocked shots (1.9 per game).
- Has shot at least 50.0 percent in 13-of-19 games this season & for his career, when he shoots at least 40.0 percent, SDSU is 69-22.
- Has at least one block in 55 of his last 61 games, including two or more in 34 of those 55 outings.
- In the 59 career games in which he has at least two blocks, SDSU is 46-13 and when he rejects three or more, the Aztecs are 22-4.
- Among seven double-digit scoring games in 2021-22, he established a career-high vs. UC San Diego (12/22) with 19 points.
- Six of his 16 career double-digit rebounding games came in 2021-22 led by a pair of 13 rebound efforts: vs. Saint Mary's (12/17) and vs. San Jose State (2/25).
- Equaled a career-high with seven offensive boards vs. Boise State (3/12/22) in the championship game of the Mountain West tournament.
- In games in which he had a minimum of three blocks, the Aztecs are 11-3 since the start of the 2021-22 season (34 games).
- He became the first Aztec player in at least 25 seasons to produce a game with at least 18 points, 13 rebounds and six blocked shots (vs. Saint Mary's on 12/22/20). He was one of just two players to do it in Division I basketball that season (also: Charles Bassey, Western Kentucky).

#### Junior Guard Lamont Butler

2022-23: 10.1 points, 2.0 rebounds, 2.7 assists, 45.2 FG%, 34.9 3FG%, 71.8 FT%

Career: 6.9 points, 1.9 rebounds, 2.1 assists, 1.4 steals, 41.4 FG%, 32.9 3FG%, 71.8 FT%

- 2021-22 Mountain West All-Defensive Team, Paycom Wooden Legacy All-Tournament Team
- A physical guard who can score from all three levels and is an elite defender.
- In the last five games averaging 15.4 pts on 26-of-58 (44.8 percent) shooting from the floor, with 2.4 asissts, and 2.0 rebounds.
- The team is 57-17 in games in which he has played, and is 35-11 in his starts where he is averaging 8.5 points, 2.2 rebounds & 2.5 assists.
- His 10 assists in the first two games of 2022-23, and again in games two & three equals the best two game total in his collegiate career.
- In MW games this year, is averaging 13.1 pts. on 33-of-69 (47.8 percent) from the field, 12-of-32 (37.5 percent) from deep and 14-of-16 (87.5 percent) from the line.
- Since the start of the Dutcher/Fisher era (1999-00) he is just the second Aztec to have four steals and a 6:1 assist-to-turnover ratio in a game (also Deandre Moore vs. Wyoming on March 1, 2001). He did it in the season opener vs. Cal State Fullerton (11/7).
- Dished out six assists without a turnover at Stanford (11/15).
- With 23 points without a turnover at Wyoming (1/7), became the sixth Aztec, since the inception of the Mountain West, to score at least 23 points without turning the ball over.
- In games in which he has one or fewer turnovers San Diego State has a 33-7 record & in games in which he has started and recorded one
  or fewer turnovers, SDSU is 15-5.
- In MW road games in 2022-23, is averaging 15.5 points and is shooting 48.9 percent (22-of-45), including 45.0 from long range (9-of-20).
- In MW home games in 2022-23, is averaging 1.0 points and is shooting 45.8 percent (11-of-24), but just 25.0 from long range (3-of-12).
- Has totaled 12 games of three or more steals and in those contests San Diego State has an 11-1 record.
- SDSU is undefeated in the 11 games this season (11-0) in which he has shot at least 50.0 percent and for his career the Aztecs are 27-4 when he makes at least half of his field goal attempts.
- In Viejas in 2022-23, he is averaging 8.0 points and is shooting 45.1 percent (32-of-71) with 3.6 assists and 2.4 rebounds.
- A starter in his last 43 appearances.
- Was the only Aztec true freshman (2020-21) to start back-to-back games since Nathan Mensah on March 15 & 16, 2019 and is just the third freshman in the last five seasons to start a game for SDSU (Matt Mitchell & Nathan Mensah).
- Led the team and was second in the Mountain West in steals (46) in his sophomore campaign.
- Recorded multiple steals in 15 contests last season with the Aztecs, going 13-2 in those games, and when he had a minimum of three steals San Diego State was 6-0.
- Scored a career-best 16 points (6-of-6 FG & 3-of-3 3FG) vs. Georgetown in the semifinal of the Paycom Wooden Legacy (the first SDSU player in 26 seasons to post a perfect night shooting from the field with at least six field goal attempts and at least three 3-point field goal attempts).
- In 2021-22, shot 50.0 percent or better in nine games (6-3) and 40.0 percent or better in 13 games (9-4).

#### Junior Guard Micah Parrish

2022-23: 7.8 points, 3.0 rebounds, 0.6 assists, 1.0 steals, 42.0 FG%, 36.4 3FG%, 76.9 FT% Career: 9.8 points, 5.2 rebounds, 1.5 steals, 1.1 assists, 47.0 FG%, 35.5 3FG%, 76.3 FT%

- 2021-22 Horizon League All-Defensive Team
- A wing who can score from all three levels, plays Aztec-level defense and is an accomplished rebounder.
- Hit the game-winner against UC Irvine (11/29) when he drained a 3-pointer from the corner with 2.4 seconds left, putting the Aztecs up 71-69 to seal a 72-69 victory.
- In his last three games, is averaging 10.3 pts on .471 shooting (8-of-17), 3.7 rebounds and 1.0 steals.
- Is the second Aztec (also: Winston Shepard) since at least 1999-00 to go scorless from the floor, but be successful on at least 7 free

## **AZTEC COACHING STAFF**

## HEAD COACH

## **BRIAN DUTCHER**

- Sixth season as head coach (134-44 record, 72-23 MW)
- 24th year at San Diego State
- 1989 NCAA Champion
- 3 NCAA title game appearances
- 19 NCAA tournament appearances
- 14-time Mountain West champion
- 2020 USA Today National Coach of the Year
- 2020 & 2021 MW Coach of the Year (coaches & media)
- 2020 & 2021 NABC District 17 Coach of the Year
- 2020 USBWA District IX Coach of the Year

## **ASSISTANT COACH**

## **DAVE VELASQUEZ**

- 10th season as assistant coach (239-82 record, 127-40 MW)
- 21st season at San Diego State / 10th as AC
- Started as a student manager in 2002-03, then head manager, walk-on, scholarship athlete, director of player development and now AC

## **ASSISTANT COACH**

## **CHRIS ACKER**

- 4th season with San Diego State (91-20 record, 50-9 MW)
- 8th year as a Division I AC
- Was 92-9 in six years as HC at Citrus College in Los Angeles
- Won a state title w/Citrus College in 2008
- Played professionally both internationally and domestically

## **ASSISTANT COACH**

#### **JAYDEE LUSTER**

- 2nd season with San Diego State (38-13 record, 19-5 MW)
- 7th as a Division I AC

## ELITE LEADERS

Through his first five seasons, head coach Brian Dutcher has led the Aztecs to 134 wins, the most by any SDSU coach in the 101 seasons of basketball on The Mesa.

Since the start of the 2017-18, the wo first time head coaches who were hired that year that have the most victories are:

#### 1. Brian Dutcher, San Diego State (134)

2. Bob Richey, Furman (126)

## AP APPEARANCES (since 2010-11)

California schools ranked by total number of appearances.

<u>Rk.</u>	Team	No.
<u>l.</u>	San Diego State	94
2.	UCLA	78
3.	Saint Mary's	44
4.	USC	35
5.	California	11

## STAY CONNECTED

- Athletics Website: goaztecs.com
- Twitter:@GoAztecs / @Aztec MBB
- Facebook: facebook.com/goaztecs / AztecMBB
- Instagram: @goaztecs / aztec\_mbb
- YouTube: youtube.com/goaztecscom

## AZTECS IN THE TOP-100 NATIONALLY (through January 23)

### TEAM RANKINGS

Winning Percentage (No. 28)	
Bench Points per Game (No. 39)	
Steals per Game (No. 53)	
Turnovers Forced per Game (No. 68)	
Three-Point Percentage Defense (No. 73)	
Turnover Margin (No. 66)	+2.2/g
Free Throws Made per Game (No. 49)	
Scoring Margin (No. 62)	+8.8/g
Free Throw Attempts per Game (No. 58)	
Three-Point Percentage (No. 85)	
Rebound Margin (No. 58)	+4.7/g
Fastbreak Points (No. 94)	11.21/g
Scoring Defense (No. 86)	66.3/g

#### PLAYER RANKINGS

	Lamont	Butler	(Guard)
Storle por Game (No.	00)		

Sicus per ounie (no.	,,,	••••••	••••••	•••••	
	Nathar	n Mens	ah (Forw	/ard)	
Blocks per Game (No.	. 58)				1.68
Blocks (No. 61)					
		_			

#### Darrion Trammell (Guard) Assist-to-Turnover Ratio (No. 98)......2.03:1

AZTECS IN THE MOUNTAIN WEST (through January 23)

#### TEAM RANKINGS

Scoring Ottense (No. 4)	75.05/g
Scoring Defense (No. 4)	
Scoring Margin (No. 4)	+8.79/g
Field Goal Percentage (No. 5)	
Field Goal Percentage Defense (No. 8)	
Three-Point Field Goals Made (No. 8)	7.58/g
Three-Point Field Goal Percentage (No. 5)	
Three-Point Field Goal Percentage Defense (No. 4)	
Free Throw Percentage (No. 4)	
Rebounding Offense (No. 4)	
Rebounding Defense (No. 2)	31.00/g
Rebounding Margin (No. 4)	
Offensive Rebounds per Game (No. 3)	10.26/g
Defensive Rebounds per Game (No. 6)	25.47/g
Assists (No. 6)	
Assist-to-Turnover Ratio (No. 7)	1.08:1
Turnover Margin (No. 3)	+2.16/g
Steals (No. 2)	8.16/g
Blocked Shots (No. 9)	

## PLAYER RANKINGS

<u>Matt Bradley (Guard)</u>	
Free Throw Percentage (No. 8)	
3-Point Field Goals (No. 14)1.6	₁3/g
Scoring (No. 14)	
Lamont Butler (Guard)	
Steals (No. 5) 1.7	9/g
Keshad Johnson (Forward)	•
Offensive Rebounds (No. 15)	8/g
Jaedon LeDee (Forward)	
Offensive Rebounds (No. 10)1.9	5/g
Rebounding (No. 16)	2/g
Nathan Mensah (Forward)	
Blocked Shots (No. 3)	8/g
Offensive Rebounds (No. 7) 2.0	
Rebounding (No. 9)	
Defensive Rebounds (No. 14)	
Darvion Trammoll (Guard)	

#### Darrion Trammell (Guard)

Assist-to-Turnover Ratio (No. 5)	
Steals (No. 7)	1.67/a
Assists (No. 8)	
Free Throw Percentage (No. 11)	

throws with out a miss (at Air Force, 1/21).

- In 10 home games this season, is averaging 7.7 points, 2.8 rebounds and 0.5 assists & 50.0 percent of his buckets (12-of-24) are from the bonus distance.
- Streak of 57 consecutive starts halted vs. Cal State Fullerton (11/7) and failed to grab at least one rebound for just the second time in his collegiate career (70 games).
- Versus Troy (12/5) failed to score a point for just the third time in his college career (70 games) and the first time as an Aztec.
- In nine games this season in which he has grabbed at least four rebounds, the Aztecs are 7-2.
- In five True road games this year, is averaging 8.0 pts on 48.0 percent shooting (12-of-25), including 42.9 percent from the bonus distance (6-of-14).
- In seven games as an Aztec, in which he's hit multiple 3-pointers, the team is 6-1 and he is averaging 13.0 points & 3.6 rebounds.
- A starter in his last 57 appearances at Oakland, including all 30 last season.
- In 2021-22, reached double figure scoring in 19 games, including three times reaching a career high 20 points at Northern Kentucky (2/4), Cleveland State (2/26) and at Wright State (3/3).
- Recorded two doubles 10 points and 12 rebounds at West Virginia (11/9) and 15 points and 11 rebounds at Bowling Green (12/7) last season.
- Shot at least 40.0 percent in 17 contests and 50.0 percent or better in 12 games as a sophomore.
- Would have been the fourth player in the MW in 2021-22 to have scored 363 points, dished out 43 assists, and totaled 51 steals. Add in
  his 179 rebounds and he is one of two and the only one who will compete in the Mountain West in 2022-23.

#### Senior Forward Jaedon LeDee

1 7 9

2022-23: 6.8 points, 5.3 rebounds, 1.2 assists, 0.6 steals, 45.7 FG%, 75.4 FT%

- <u>Career:</u> 4.3 points, 3.3 rebounds, 0.4 steals, 0.4 assists, 48.2 FG%, 72.8 FT%
- Sat out the 2021-22 season due to NCAA transfer rules.
- In the last five games is shooting 58.8 percent from the floor (10-of-17) and is grabbing 6.2 rebounds and disheing out 1.2 asissts.
   Pagebad double figure coving in three consecutive games (Cal State Fullerton to Stanford) for the first time in his career.
- Reached double figure scoring in three consecutive games (Cal State Fullerton to Stanford) for the first time in his career.
- A career 3.2 rebound per game player, in his last eight contests, is averaging 6.7 boards and set a career-high with 12 vs. UC San Diego (12/20).
- Set a career-best with 12 rebounds vs. UC San Diego (12/20) and is the second Aztec two grab at least 12 boards and score two or fewer
  points in a game since the start of the 1996-97 season (also: Josh Davis vs. Fresno State January 15, 2014, 13 rebounds, 0 points).
- In 10 home games this year is averaging 7.6 points (46.2 FG%), 5.4 rebs, 1.6 assists and SDSU is 9-1, compared to 3.0 points (45.5 FG%), 2.5 rebs & 0.3 assists & his team was 28-17 in home games at both Ohio State and TCU.
- One of 11 Aztecs, since the start of the Dutcher/Fisher era (1999-00), to have a game with at least 11 free throw attempts in which he shot at least .900 from the line.
- At Stanford, shot 75.0 percent (6-of-8 FG) and scored 14 points. It was the first time in his career he shot at least 75 percent on a minimum of 8 FGAs.
- In 29 career games in which he grabs at least 5 rebounds, his team has a 21-8 record and he is 10-1 as an Aztec when he does it.
- For the season, averages 15.1 points (45.7 FG percentage), 11.8 rebounds, 1.4 steals, 2.6 assists and 0.5 blocks per 40 minutes played.
- Four of his 12 career double digit scoring games have come in his first 11 games as an Aztec, incl. a career-high 23 vs. Brigham Young.
- Set career-highs in points, points per game, assists, rebounds, minutes, field goals, field goal attempts and field goal percentage in 2020-21, his last season at TCU.
- Totaled five double figure scoring contests in 53 games at TCU & three in 26 games at Ohio State. Has four in his 19 SDSU contests.
- As a junior, ranked No. 5 on the Horned Frogs in points per game (5.8) despite playing fewer minutes than any of the top-9 regular players.
- Twice, at Iowa (2/9/21) & at Vest Virginia (3/4/21) equaled a career-best with 8 rebounds, among 10 games of 5+ rebounds.
- His 3.9 rebounds per game ranked No. 3 on the team & his 40 offensive boards were the second most among the Horned Frogs in 2020-21.

#### Senior Forward Keshad Johnson

2022-23: 7.5 points, 4.5 rebounds, 0.7 assists, 54.1 FG%, 25.0 FG%, 62.5 FT%

- Career: 5.4 points, 3.7 rebounds, 0.7 assists, 51.1 FG%, 24.0 3FG%, 59.3 FT%
  - 2021-22 Mountain West Player of the Week (Jan. 3)
- The prototypical Aztec wing with strength, speed and the ability to play above and finish at the rim.
- His 68 consecutive games played for SDSU rank No. 2 on the team among active players (No. 1 Nathan Mensah, 79 games).
- In his career, when he grabs at least 4 rebounds in a game the Aztecs are 35-9.
- Shot 50.0 percent or better from the floor in 13 of the final 14 regular season games of the 2021-22 season and in 29 of his last 38 overall and SDSU is 28-10 in those games.
- In the last four games is averaging 9.8 pts., on 60.9 percent shooting (14-of-23), is grabbing 6.8 rebounds and 1.3 steals.
- Has one or fewer turnovers in 76 career games and in those games San Diego State has a 61-15 record.
- In the 31 career games in which he has grabbed multiple offensive boards, SDSU is 24-7.
- As starter in the last 51 games (38-13) after coming off the bench in his first 42 games (37-5) as an Aztec.
  - Averaged 7.2 points, 4.5 rebounds & 1.0 assists in 23.8 minutes per game last year.
- Shot a career-best 88-of-159 (55.3 percent) from the field, including 6-of-33 (18.2 percent) from beyond the arc, but was 5-of-11 (54.6 percent) in the final 10 games of the 2021-22 season.
- In his junior campaign, established career-best in nearly every statistical category, including field goal percentage.
- Reached double figure scoring 10 times last season after achieving the mark twice in his first two seasons.
- Recorded his first double double (10 points & 11 rebounds) vs. UNLV (1/1/22) and collected his first MW Player of the Week honor.
- Second double double (14 points, 10 rebounds) came against New Mexico (1/31/22).

#### Senior Guard Adam Seiko

2022-23: 6.3 points, 1.8 rebounds, 0.6 assists, 50.0 FG%, 49.1 3FG%, 75.0 FT%

Career: 3.9 points, 1.5 rebounds, 0.8 assists, 0.4 steals, 41.5 FG%, 39.6 3FG%, 74.5 FT%

- Utilizing the extra year of eligibility offered by the NCAA due to the COVID-19 pandemic.
- <u>56 career conference wins are the most in Mountain West history.</u>
- One of six players in program history to earn 100-career victories (103) and can set the program record if SDSU wins seven more games by the end of the season.
- His calling card is "3 and D"... 3-pointers and defense.

- 125-of-162 career buckets (77.2 percent) have been from distance and 316-of-390 shots (81.0) percent) have come from beyond the three-point line & is one of 12 active players in Division 1 to have made at least 77.0 percent of his buckets from the bonus distance (minimum 125 3-pointers).
- Competed for the Ugandan National Team in AfroBasket 2021 & in 5 games, averaged 13.0 points (.488 FG%, .469 3FG% & 1.000 FT%), 3.4 rebounds. 2.5 assists & 1.2 steals.
- Made 10 consecutive 3-pointers over the course of three games (from Cal State Fullerton (12/22/21) to UC San Diego (12/28/21). In available information, was the only player to reach double-digit consecutive made 3-pointers in 2021-22 and the first to do it since Kyle Guy (Virginia) made 11 in a row in the 2018-19 season.
- Has 32 career games with multiple 3-pointers & the Aztecs are 27-5 in those games and have won 20 of the last 22.
- His 4-of-4 shooting from beyond the arc vs. Saint Mary's (12/17/22) marked the ninth time in the Dutcher/Fisher era that an SDSU player has been perfect from three-point range, minimum four attempts, in a game.
- San Diego State is 59-14 (.808) in games in which Seiko has at least one 3-pointer and is 55-12 (.821) when he shoots at least 40.0 percent from the field.
- One of four Aztecs, since 1999-00, to record multiple seasons of shooting at least 41.0 percent from both the field and beyond the 3-point line with a minimum of 25 3-point attempts (also: Al Faux, John Sharper & Jordan Schakel).
- Has at least one 3-pointer in 13-of-17 appearances this season and multiple threes in seven of those 12 games.

#### Senior Forward Aguek Arop

2022-23: 4.4 points, 2.6 rebounds, 0.8 assists, 0.6 steals, 71.4 FG%, 44.4 FT%

- Career: 3.6 points, 2.7 rebounds, 0.7 assists, 0.7 steals, 50.4 FG%, 17.4 3FG%, 51.9 FT%
- Is utilizing the extra year of eligibility offered by the NCAA due to the COVID-19 pandemic.
- Generally does not practice, to limit wear and tear on his body.
- When he grabs at least one offensive rebound, the Aztecs are 58-22, and when he has two or more offensive boards, SDSU has a 31-9 record.
- Has shot .500 or better in 14-of-17 appearances this season and in 58 career games is 47-11 when he shoots at least .500 from the field.
- For his career, per 40 minutes played, averages 10.3 points, 7.7 rebounds, 2.0 assists, 1.9 steals and 0.9 blocks.
- In 66-of-115 career games, his defensive boards are fewer than or equal to his offensive rebounds.
- When he totals more offensive than defensive boards in a game (36 times), SDSU is 29-7 and in games where his offensive rebounds are greater than or equal his defensive numbers (65 times) SDSU is 52-13.
- Grabbed 95 offensive rebounds in 869 minutes in the last three seasons, an average of 4.4 offensive boards per 40 minutes played. .
- Since the start of the 2019-20 season has pulled down more offensive boards (112) than defensive (103).
- Does all the little things that don't end up in the box score but are needed to win games. •
- Pound-for-pound the strongest player on the team who can play from the three to the five and can guard any position.
- 6-7 tall with a 7-1 wingspan.

#### **BRADLEY NAMED MW PLAYER OF THE WEEK**

Senior Matt Bradley was named the Mountain West men's basketball Player of the Week, for the week ending on Sunday January 1.

- A native of San Bernardino, Calif., Bradley shot 57.7 percent from the field (15-of-26), 64.7 percent from beyond the arc (11-of-17) and sank 69.2 percent of his free throws (9-of-13) in a home win over Air Force and a road victory at UNLV last week. In addition, he averaged 3.4 rebounds, 2.0 steals and 1.0 assists in 33 minutes of action per game.
- Last Wednesday, the 6-4 guard opened the 2022-23 MW slate with a season-high 27 points against Air Force. He was 9-of-12 (75.0 percent) from the floor, including 6-of-7 (85.7 percent) from distance, and 3-of-5 from the line without turning the ball over once. In doing so, he became the eighth Aztec since at least the 1996-97, the ninth time overall, to score at least 25 points without committing a turnover. Out of those eight players and nine occasions, he accomplished it in the fewest minutes, 31.
- With 23 points in a 76-67 victory at UNLV last Saturday, Bradley became the eighth active player in Division I to surpass 2,000 career • points.
- He finished the game shooting a comparatively pedestrian 6-of-14 from the floor (42.9 percent), including 5-of-10 from long range (50.0 percent) and was successful on 6-of-8 free throws (75.0 percent). He added four rebounds, three steals and an assist in the 76-67 win at Thomas & Mack Center.

#### MOUNTAIN WEST OPENERS

With its 71-55 victory over Air Force in its 2022-23 Mountain West Conference opener on Wednesday, here is some San Diego State Mountain West opener info:

- In its 24 openers to Mountain West play, the Aztecs have a 16-8 record.
- San Diego State is 8-5 when its league opener is at home.
- San Diego State head coach Brian Dutcher is 3-3 in league openers, with only two of those games played at Steve Fisher Court at Viejas • Arena
- San Diego State and Air Force have played in a Mountain West opener four times, in 2002-03 & 2008-09 in Clune Arena, SDSU defeated the Falcons 63-48 and 61-44, respectively, and in Viejas Arena in 2014-15, 53-49, and on Wednesday, 71-55.

#### **RECORDS SET VS. OCCIDENTAL**

San Diego State set or equaled team and individual and team records in its 95-57 win over Occidental on December 2.

- The Aztecs knocked down 19 three-pointers, setting the program record, and matching the Viejas Arena record which was established by Troy on Nov. 30, 2003, the team it faced on December 5.
- SDSU committed just four personal fouls which are the fewest for the team since at least the start of the 1996-97, bettering the previous low of seven fouls vs. Boise State on Feb. 16, 2020, vs. St. Katherine on Dec. 27, 2013, and vs. Southern California on Nov. 17, 2011. Only six teams have had fewer fouls in a Division I game since at least the 1996-97 season.
- Senior Adam Seiko hit a career-record six 3-pointers and scored a career-high 20 points off the bench.
- Senior Matt Bradley had a career-best eight assists.
- Freshman Miles Byrd set career-highs in points (8), assists (6), rebounds (1) and steals (1). His six assists are the most by an Aztec true freshman since Chase Tapley recorded nine vs. Pomona-Pitzer on Dec. 31, 2009 and equals Jeremey Hemsley vs. East Carolina (11/23/15) and Lamont Butler vs. Wyoming on Jan. 28, 2021 among those who have competed in the Dutcher/Fisher era.
- Freshman Demarshay Johnson Jr. set career-highs in points (8), rebounds (2), assists (1) and blocks (1).

SDSU AS A	A NATION	ALLY-R	ANKED	TEAM		
Date*	AP	Pts.	0	Rcrd.	W	/ks.
2010-11 season -						
Oct. 28, 2010	25 '	158		0-0	PS	1
Nov. 15, 2010	25	162		1-0		2
Nov. 22, 2010	18	567	22	4-0		3
Nov. 29, 2010	17	594	19	6-0		4
Dec. 6, 2010	14	759	15	8-0		5
Dec. 13, 2010	11	914	10	10-0		6
Dec. 20, 2010	7	1,134	7	12-0		7
Dec. 27, 2010	7	1,157	7	14-0		8
Jan. 3, 2011	6	1,198	6	15-0		9
Jan. 10, 2011	6	1,249	6	17-0		10
Jan. 17, 2011	6	1,294	6	19-0		11
Jan. 24, 2011	4	1,386	4	20-0		12
Jan. 31, 2011	7	1,218	7	21-1		13
Feb. 7, 2011	6	1,259	6	23-1		14
Feb. 14, 2011	6	1,256	6	25-1		15
Feb. 21, 2011	6	1,327	4	27-1		16
Feb. 28, 2011	9	1,151	9	27-2		17
Mar. 7, 2011	7	1,197	6	29-2		18
Mar. 14, 2011	6	1,322	5	32-2	F	19
2011 12	10 marka l	Uinhaat Duu		ما المعادر	იი	
2011-12 season - Dec. 26, 2011	25	nignesi kan 119	ік: тэ   гіп 	11-2	22	1
Jan. 2, 2012	23	196	25	12-2		2
Jan. 9, 2012	24	313	22	13-2		3
Jan. 16, 2012	16	621	16	15-2		4
Jan. 23, 2012	13	832	12	17-2		5
Jan. 30, 2012	17	566	17	18-3		6
Feb. 6, 2012	13	728	14	20-3		7
Feb. 13, 2012	13	688	15	20-4		8
Feb. 20, 2012	24	176	25	20-6		9
Feb. 27, 2012	21	304	23	22-6		10
Mar. 5, 2012	18	441	21	24-6		11
Mar. 12, 2012	22	223	23	26-7	F	12
2012-13 season -	19 wooks	Highert Par	k. 15			
Oct. 26, 2012	20	463	1K: 15 20	0-0	PS	13
Nov. 12, 2012	20	128	20	0-0	13	14
Nov. 12, 2012 Nov. 19, 2012	25	98	25	2-1		14
Nov. 19, 2012 Nov. 26, 2012	23	182	23	4-1		16
Dec. 3, 2012	17	410	15	5-1		10
Dec. 10, 2012	18	491	15	7-1		18
Dec. 17, 2012 Dec. 17, 2012	18	493	15	8-1		19
Dec. 17, 2012 Dec. 24, 2012	17	557	16	11-1		20
Dec. 31, 2012	19	437	17	11-2		20
Jan. 7, 2012	16	591	15	12-2		22
1 14 0010	10	704	1.4	14.0		~~

Jan. 14, 2013

Jan. 28, 2013

2013-14 season - 16 weeks | Highest Rank: 5 | Final Rank: 13

704

302

14

20

14-2

16-4

23

1

15

22

Dec. 2, 2013	24	150		5-1	1
Dec. 9, 2013	25	159	24	7-1	2
Dec. 16, 2013	24	176	23	7-1	3
Dec. 23, 2013	20	378	20	9-1	4
Dec. 30, 2013	21	371	19	10-1	5
Jan. 6, 2014	13	823	15	12-1	6
Jan. 13, 2014	10	1,020	11	14-1	7
Jan, 20, 2014	7	1,211	7	16-1	8
Jan. 27, 2014	5	1,337	5	18-1	9
Feb. 3, 2014	5	1,370	5	19-1	10
Feb. 10, 2014	5	1,373	5	21-1	11
Feb. 17, 2014	6	1,232	7	22-2	12
Feb. 24, 2014	13	886	13	23-3	13
Mar. 3, 2014	10	995	10	25-3	14
Mar. 10, 2014	8	1,143	7	27-3	15
Mar. 17, 2014	13	890	11	29-4	F 16

\* - indicates date of poll. PS - preseason ranking. F - final ranking. Continued in the column on the next page.

SDSU AS A	NATIO	VALLY R	ANKED	TEAM	(continu	ued)
Date*	AP	Pts.	0	Rcrd.	V	/ks.
2014-15 season -	7 weeks   I	lighest Rank	c <b>13</b>			
Oct. 31, 2014	16	560	17	0-0	PS	17
Nov. 17, 2014	16	564	16	1-0		18
Nov. 24, 2014	15	736	15	3-0		19
Dec. 1, 2014	13	784	14	5-1		20
Dec. 8, 2014	18	390	16	6-2		21
Dec. 15, 2014	19	424	17	7-2		22
Feb. 23, 2015	24	117	22	22-6		1
2019-20 season -	15 weeks	Highest Rar	nk: 4   Fin	al Rank: 6		
Dec. 9, 2019	25	197	24	10-0		1
Dec. 16, 2019	20	431	20	10-0		2
Dec. 23, 2019	15	763	14	12-0		3
Dec. 30, 2019	13	780	12	13-0		4
Jan. 6, 2020	7	1,130	7	15-0		5
Jan. 13, 2020	7	1,266	6	17-0		6
Jan. 20, 2020	4	1,422	4	19-0		7
Jan. 27, 2020	4	1,408	4	21-0		8
Feb. 3, 2020	4	1,447	4	23-0		9
Feb. 10, 2020	4	1,422	4	24-0		10
Feb. 17, 2020	4	1,404	4	26-0		11
Feb. 24, 2020	5	1,287	5	26-1		12
March 2, 2020	5	1,375	5	28-1		13
March 9, 2020	6	1,261	6	30-2		14
March 18, 2020	6	1,279	6	30-2	F	15
2020-21 season -		•	c: 16			
Dec. 7, 2020	24	123		4-0		1
Dec. 14, 2020	18	455	20	5-0		2
Dec. 28, 2020			23	6-1		1
Feb. 1 <i>5,</i> 2021	25	75		15-4		1
Feb. 22, 2021	22	222	25	17-4		2
March 1, 2021	19	406	21	19-4		3
March 8, 2021	19	462	19	20-4	_	4
March 15, 2021	16	521	18	23-4	F	5
2022-23 season -						_
Oct. 17, 2022	19	394	20	0-0	PS	1
Nov. 14, 2022	17	524	19	2-0		2
Nov. 21, 2022	17	601	19	4-0		3
Nov. 28, 2022	24	189	24	4-2		4
Dec. 5, 2022	22	265	22	6-2		5
Jan. 9, 2023	23	222	25	12-3		1

\* - indicates date of poll\_PS - preseason ranking\_F - final ranking

Freshman Elijah Saunders set career-highs in points (4), rebounds (8), assists (1) and blocks (1).

#### SAN DIEGO STATE FINISHES IN FOURTH PLACE IN THE MAUI INVITATIONAL

In 2022 San Diego State participated in the Maui Invitational for the fourth time.

- With its 78-74 defeat versus Arkansas on Wednesday, the Aztecs went 1-2 in the 2022 edition of the Maui Invitational, have a 6-6 overall record, and in its four trips to Maui have second, third, fourth and sixth place finishes.
- In 2003, the team went 2-1, defeated Ohio State 83-61 in the guarterfinal, then lost to Dayton 76-71 before winning the tournament's third-place agme 75-67 over host Chaminade.
- The 2014 edition also saw No. 15 SDSU post a 2-1 record. The team opened with a double-overtime victory against Brigham Young, 92-87, and followed that up with a 74-57 win against Pittsburgh. In the championship game, the No. 3 Arizona Wildcats got the better of the Scarlet and Black 61-59.
- The last time the Aztecs competed in the Maui Invitational prior to 2022 was in 2018, opening against No. 1 Duke, which resulted in a 90-64 loss. The team bounced back against Xavier with a 79-74 victory, but Iowa State handed SDSU another lopsided loss, 87-57.
- Three current Aztecs Aquek Arop, Nathan Mensah and Adam Seiko, were on the squad which competed in 2018 and are the largest number of players who are on the same team to have competed twice in the Maui Invitational.

#### **TOP-25 FACTS**

- San Diego State opened the 2022-23 season ranked No. 19 in the Associated Press Top 25 Poll. It is the fourth time that SDSU has been included in the AP's preseason poll: all comina during the Dutcher/Fisher erg, and is the second highest ranking for the program in the initial poll of a year.
- The previous three occasions when San Diego State was ranked in the preseason poll by the AP voters was prior to the 2010-11 season when the Aztecs were initially No. 25; prior to the 2012-13 campaian, when SDSU was No. 20; and the most recent appearance before this year, was 2014-15 when the Scarlet and Black was No. 16, the program's highest ranking in the preseason poll.
- How important is the preseason ranking or what does it portend? The three previous Aztec teams which were ranked in the preseason AP poll, finished a combined 84-23, including a 44-3 mark in Viejas Arena. Each squad made at least the round of 32 in the NCAA tournament with the 2010-11 team reaching the Sweet 16 and finishing the season with a 34-3 record.
- San Diego State's longest consecutive streak of weeks ranked in the AP Top-25 is 22 straight (Dec. 2, 2013 to Dec. 15, 2014).
- Entering this season, the Aztecs had appeared in the AP Poll for 88 weeks, and all have come since the start of the 2010-11 campaign. As of the Monday, Dec. 19 poll, San Diego State's 93 appearances since the start of the 2010-11 campaign, are the most of any school in California. (See box in the left column of page 5)
- Prior to this season's ranking, the last time the Aztecs appeared in the AP poll was March 15, 2021, the final poll of the 2020-21 season, and the Aztecs were ranked No. 16.
- Since the start of the 2019-20 season San Diego State has appeared in the USA Today Coaches Poll 21 times, including this year's preseason ranking of No. 20 and each successive week this year.

#### TRAMMELL EARNS MOUNTAIN WEST PLAYER OF THE WEEK

Darrion Trammell, a senior quard, is the Mountain West men's basketball Player of the Week, for the week ending Sunday, Nov. 13. The announcement was made Monday morning at the league office in Colorado Springs, Colo.

- The Marin City, Calif., native, shot 60.0 percent from the floor (12-of-20), 70.0 percent from distance (7-of-10), and sank 80.0 percent of his free throws (8-of-10) in wins over Cal State Fullerton and Briaham Youna, a pair of 2022 NCAA tournament teams.
- Trammell opened the 2022-23 season, his first as an Aztec, with 18 points against Cal State Fullerton. Trammell was 6-of-7 from the field, including 4-of-5 five from beyond the arc, and knocked down both his free throw attempts. He added three steals, two rebounds, and an assist in 24 minutes of action.
- Trammell hit his first two shots against CSF, a 3-pointer, 13 seconds in to stake the Aztecs to a 3-0 lead, and just before the first media timeout, a jumper to extend the advantage to five points, 9-4. His next shot was off the mark, but for the rest of the contest he did not miss in SDSU's 80-57 win over the Titans.
- Against Brigham Young, Trammell totaled 21 points, hitting 6-of-13 shot attempts from the floor (46.2 percent), 3-of-5 from the bonus distance (60.0 percent), and 6-of-8 from the line (75.0 percent), with four assists, three rebounds and a steal in a team-high 35 minutes on the floor.
- Trailing 60-58 with 8:23 to play, Trammell hit a jumper in the paint and was fouled. He sank the free throw to give SDSU its first lead, 61-60, since a 20-18 advantage with 11:55 to play in the first half.
- The Cougars jumped back in front 67-61, but Trammell hit a three and followed that with a free throw to bring SDSU back to within a bucket. He dished out assists on the team's next two possessions and with 3:48 left, helped put the Aztecs up 71-68.
- With 2:03 to go in the contest and the score 73-70 in San Diego State's favor, Trammell nailed a baseline three as the shot clock expired to extend the Aztecs' cushion to six points. Down the stretch he sank each of his four free throw attempts to secure the 82-75 victory over the program's longtime rival.
- This is the first Mountain West men's basketball Player of the Week award in Trammell's career and the first for an Aztec this season.

## 2022-23 SAN DIEGO STATE ALPHABETICAL ROSTER

Most R	ecent Division   Se	ason								
No.	Name	Pos.	Ht.	Wt.	Yr.	Exp.	PPG	RPG	APG	Hometown (High School/Previous School)
14	Cade Alger	F	6-9	195	Jr.	SQ	0.6	0.3	0.0	Oakdale, Calif. (Ripon Christian High/Seattle U)
33	Aguek Arop	F	6-7	225	*Sr.	4L	3.5	3.3	0.5	Omaha, Neb. (Omaha South High)
4	Jared Barnett	G	6-1	155	Sr.	1L	0.5	0.3	0.1	Los Angeles, Calif. (Westchester High)
20	Matt Bradley	G	6-4	220	*Sr.	1L	16.9	5.4	2.6	San Bernardino, Calif. (Wasatch Academy (Utah)/California)
42	Triston Broughton	G	6-4	190	Jr.	SQ	0.0	0.3	0.3	Ladera Ranch, Calif. (Tesoro High)
24	Tyler Broughton	G	6-4	190	Jr.	SQ	0.0	0.8	0.2	Ladera Ranch, Calif. (Tesoro High)
5	Lamont Butler	G	6-2	195	Jr.	2L	7.3	2.1	2.1	Moreno Valley, Calif. (Riverside Poly High)
21	Miles Byrd	G	6-7	175	Fr.	HS				Stockton, Calif. (Lincoln High)
11	Demarshay Johnson	Jr. F	6-10	235	R-Fr.	HS				Oakland, Calif. (Salesian College Prep)
0	Keshad Johnson	F	6-7	225	Sr.	3L	7.2	4.5	1.0	Oakland, Calif. (San Leandro High)
10	Cam Lawin	G	6-3	175	Fr.	HS				Chicago, Ill. (Orr Academy)
13	Jaedon LeDee^	F	6-9	240	Sr.	TR	5.8	3.9	0.3	Houston, Texas (The Kincaid School/Ohio State/TCU)
31	Nathan Mensah	F	6-10	230	*Sr.	4L	7.0	6.9	0.6	Labadi, Accra, Ghana (Findlay Prep (Nev.))
3	Micah Parrish^	G/F	6-6	200	Jr.	TR	12.1	6.0	1.4	Detroit, Mich. (River Rouge High/Oakland University)
25	Elijah Saunders	F	6-8	240	Fr.	HS				Phoenix, Ariz. (Sunnyslope High)
2	Adam Seiko	G	6-3	210	*Sr.	4L	5.3	2.0	0.9	Boston, Mass. (Sierra Canyon High (Calif.))
12	Darrion Trammell	^ G	5-10	175	Sr.	TR	17.4	3.8	5.1	Marin City, Calif. (St. Ignatius High/City College of San Francisco/Seattle U)

^ - Stats from the final full season at his previous Division I institution. \* - utilizing the extra year of eligibility offered by the NCAA due to COVID-19. + - Will sit out the 2021-22 season due to NCAA transfer rules

## 2021-22 SAN DIEGO STATE NUMERICAL ROSTER

Most R	ecent Division   Se	ason								
No.	Name	Pos.	Ht.	Wt.	Yr.	Exp.	PPG	RPG	APG	Hometown (High School/Previous School)
0	Keshad Johnson	F	6-7	225	Sr.	3L	7.2	4.5	1.0	Oakland, Calif. (San Leandro High)
2	Adam Seiko	G	6-3	210	*Sr.	4L	5.3	2.0	0.9	Boston, Mass. (Sierra Canyon High (Calif.))
3	Micah Parrish	G/F	6-6	200	Jr.	TR	12.1	6.0	1.4	Detroit, Mich. (River Rouge High/Oakland University)
4	Jared Barnett	G	6-1	155	Sr.	1L	0.5	0.3	0.1	Los Angeles, Calif. (Westchester High)
5	Lamont Butler	G	6-2	195	Jr.	2L	7.3	2.1	2.1	Moreno Valley, Calif. (Riverside Poly High)
10	Cam Lawin	G	6-3	175	Fr.	HS				Chicago, Ill. (Orr Academy)
11	Demarshay Johnson	Jr. F	6-10	235	R-Fr.	HS				Oakland, Calif. (Salesian College Prep)
12	Darrion Trammell	G	5-10	175	Sr.	TR	17.4	3.8	5.1	Marin City, Calif. (St. Ignatius High/City College of San Francisco/Seattle U)
13	Jaedon LeDee	F	6-9	240	Sr.	TR	5.8	3.9	0.3	Houston, Texas (The Kincaid School/Ohio State/TCU)
14	Cade Alger	F	6-9	195	Jr.	SQ	0.6	0.3	0.0	Oakdale, Calif. (Ripon Christian High/Seattle U)
20	Matt Bradley	G	6-4	220	Sr.	1L	16.9	5.4	2.6	San Bernardino, Calif. (Wasatch Academy (Utah)/California)
21	Miles Byrd	G	6-7	175	Fr.	HS				Stockton, Calif. (Lincoln High)
24	Tyler Broughton	G	6-4	190	Jr.	SQ	0.0	0.8	0.2	Ladera Ranch, Calif. (Tesoro High)
25	Elijah Saunders	F	6-8	240	Fr.	HS				Phoenix, Ariz. (Sunnyslope High)
31	Nathan Mensah	F	6-10	230	*Sr.	4L	7.0	6.9	0.6	Labadi, Accra, Ghana (Findlay Prep (Nev.))
33	Aguek Arop	F	6-7	225	*Sr.	4L	3.5	3.3	0.5	Omaha, Neb. (Omaha South High)
42	Triston Broughton	G	6-4	190	Jr.	SQ	0.0	0.3	0.3	Ladera Ranch, Calif. (Tesoro High)

^ - Stats from the final full season of competition at previous Division I institution

\* - Utilizing extra year of eligibility offered by the NCAA due to COVID-19

Head Coach: Assistant Coaches:

Assistant to the Head Coach: Assistant A.D. - Director of Operations: Director of Player Development: Graduate Assistant: Brian Dutcher (Minnesota, 1982), Sixth Season (24th Season Overall at SDSU) David Velasquez (San Diego State, 2007), 10th Season (21st Season Overall at SDSU) Chris Acker (Chaminade, 2004), Fourth Season (Fourth Season Overall at SDSU) JayDee Luster (Wyoming, 2011) Second Season (Second Season Overall at SDSU) Mark Fisher (Michigan, 2001), 10th Season (21st Season Overall at SDSU) Matt Soria (San Diego State, 2002), 16th Season (23rd Season Overall at SDSU) JD Pollock (Kennesaw State, 2009), Sixth Season (Sixth Season Overall at SDSU) Ali Tavakol (San Diego State, 2022) First Season (First Season Overall at SDSU)

## PRONUNCIATIONS

Cade **Alger** AL-jer (like Alger Hiss)

Aguek Arop uh-GWUK uh-ROPE Triston & Tyler **Broughton** BROUGHT-in **Keshad** Johnson

KEY-shawd

**Jaedon** LeDee JAY-den

Nathan Mensah

MEN-suh

**Jaedon** LeDee JAY-den

Nathan Mensah

MEN-suh

**Micah** Parrish MIKE-uh

Elijah Saunders ee-LIE-zhah SAWN-ders Adam **Seiko** SAY-ko

Darrion Trammell DAIRY-on truh-MEL

## **SDSU BROADCAST ROSTER** San Diego State vs. Utah State | Steve Fisher Court at Vieias Arena | San Diego, Calif. | January 25, 2023



# 0 Keshad Johnson Forward 6-7, 225, Senior - 3L Oakland, Calif. San Leandro High PPG: 7.5 RPG: 4.5 APG: 0.7 FG%: 54.1 3FG: 25.0 FT%: 62.5



#4 Jared Barnett Guard 6-1, 155, Senior - SQ Los Angeles, Calif. Westchester High PPG: 1.0 RPG: 1.0 APG: 1.0 FG%: 20.0 3FG%: 50.0 FT%:



#12 Darrion Trammell Guard 5-10, 175, Senior - TR Marin City, Calif. Saint Ignatius High/Seattle U

PPG: 11.6 RPG: 2.4 APG: 3.6 FG%: 37.2 3FG%: 33.3 FT%: 77.1



### # 20 Matt Bradley Guard

6-4, 220, Senior - 1L San Bernardino, Calif. Wasatch Academy/California PPG: 13.5 RPG: 4.5 APG: 2.3 FG%: 40.7 3FG%: 36.5 FT%: 80.6



# 31 Nathan Mensah Forward

Assistant Coach

6-10, 230, Senior - 4L Labadi, Accra, Ghana Findley Prep (Nev.) PPG: 6.4 RPG: 6.0 BPG: 1.7 FG%: 52.2 3FG%:100.0 FT%: 71.4



Dave Velasquez 10th season (239-82, 127-40 MW) **Defensive emphasis** 21st season overall at SDSU In 2002-03 was a student manager, then head manager, walk-on, scholarship athlete, director of player development and now AC







## Adam Seiko Guard 6-3, 210, Senior - 4L

# 2

Boston, Mass. Sierra Canyon High (Calif.) PPG: **6.3** RPG: **1.8** APG: **0.6** FG%: **50.0** 3FG%: **49.1** FT%: **75.0** 

## #5 Lamont Butler

Guard 6-2, 195, Junior - 2L Moreno Valley, Calif. **Riverside Poly High** PPG: 10.1 RPG: 2.0 APG: 2.7

## #13 Jaedon LeDee

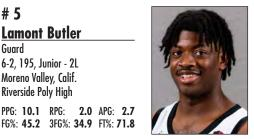
Forward 6-9, 240, Senior - TR Houston, Texas The Kinkaid School/Ohio State/TCU PPG: 6.8 RPG: 5.3 APG: 1.2 FG%: 45.7 3FG%: 0.0 FT%: 75.4

# 21 Miles Byrd Guard 6-7,175, Freshman - HS Stockton, Calif. Lincoln Hiah PPG: 4.3 RPG: 0.5 APG: 1.5 FG%: 53.8 3FG%: 28.6 FT%: 50.0

# 33 Aquek Arop Forward 6-6, 220, Senior - 4L Omaha, Neb. Omaha South High PPG: 4.4 RPG: 2.6 APG: 0.8 FG%: 71.4 3FG%: 0.0 FT%: 44.4

Assistant Coach Chris Acker 4th season (91-20, 50-9 MW) Offensive emphasis 8th season as a Division 1 AC In 6 seasons as HC at Citrus College (92-9), and led Citrus to a California state title in 2008













## #3

Micah Parrish Guard

6-6, 200, Junior - TR Detroit, Mich. River Rogue High/Oakland PPG: 7.8 RPG: 3.0 APG: 0.6 FG%: 42.0 3FG%: 36.4 FT%: 76.9

## #11

Demarshay Johnson Jr. Forward 6-10, 235, Redshirt Freshman - HS Oakland, Calif. Salesian College Prep PPG: 2.7 RPG: 1.3 APG: 0.3 FG%: 60.0 3FG%: - FT%:100.0

## #14

Cade Alaer Forward 6-9, 195, Junior - SQ Ripon, Calif. Ripon Christian High/Seattle U PPG: 2.0 RPG: 0.7 APG: 0.0 FG%: **50.0** 3FG%: **50.0** FT%:

# 25 Elijah Saunders Forward 6-8, 240, Freshman - HS Phoenix, Ariz. Sunnyslope High PPG: 1.3 RPG: 1.7 APG: 0.9 FG%: 26.7 3FG%: 22.2 FT%: 40.0

## Head Coach

Brian Dutcher 6th season (134-44, 72-23 MW) Honors USA Today National Coach of the Year 2x NABC Division I District 17 Coach of the Year IISBWA District IX Couch of the Year 2x MW Coach of the Year Naismith Coach of the Year Finalist

Assistant Coach

JayDee Luster 2nd season (38-13, 19-5 MW) **Recruiting emphasis** 7th season as a Division I AC





# **BRIAN DUTCHER**



Brian Dutcher enters his sixth season as San Diego State head men's basketball coach, building on the previous five years in which he led the Aztecs to five title games in Mountain West tournament, its conference-record 11th, 12th, 13th & 14th Mountain West crowns, and to a bid to the NCAA tournament three times. He is the only coach in the 101-year history of San Diego State men's basketball to win at least 20 games in each of his first five seasons. His 119 victories in five seasons (119-40) are the most for any Division I head coach whose first year guiding his current program was 2017-18 and the accompanying win percentage, 74.8 percent, is the highest for any head basketball coach in San Diego State history.

Dutcher has been recognized twice, following the 2019-20 and 2020-21 seasons, with Mountain West Coach of the Year honors and was the National Association of Basketball Coaches (NABC) Division I District 17 Coach of the Year in both those years as well. In addition, Dutcher earned USA Today National Coach of the Year and United States Basketball Writers Association (USBWA) District IX Coach of the Year distinction following the 2019-20 campaign and was one of five finalists for the 2020 Werner Ladder Naismith Men's College Coach of the Year Award.

His teams have faced top-25 ranked opponents on 15 occasions and posted a 9-6 record (60.0 percent) and includes wins over Gonzaga, UCLA and Arizona State as well as Nevada (four times) and Colorado State (twice). Since the start of the 2018-19 season, his Aztecs are 4-2 against Pac-12 opponents and 8-4 in multi-team events in season. Since the start of the 2017-18 season, SDSU has the 14th best home win percentage in the nation (88.3 percent), and in the last three years, San Diego State has posted a 91.1-win percentage (41-4) in Viejas Arena, the ninth best in the nation.

The team's success on the court is reflected in the honors his players have earned under his tutelage. In 2020 Malachi Flynn was a consensus All-American, the third Aztecs to earn that honor and the following season Matt Mitchell was recognized by the Associated Press with the All-American moniker.

San Diego State put a player on the USBWA's All-District IX first team in 2020 (Flynn) and 2021 (Mitchell). The NABC has bestowed its All-District 17 honors seven times to an Aztec in the last five years. In 2019, Jalen McDaniels earned first team designation. Flynn, Yanni Wetzell were first team and Mitchell was second team in 2020. In 2021, Mitchell and Jordan Schakel earned first team and second team honors, respectively and in 2022 Matt Bradley was a second team performer.

Within the Mountain West, Flynn was named the 2020 Mountain West Male Athlete of the Year, Player of the Year, Defensive Player of the Year, Newcomer of the Year and a member of the All-Defensive Team. In the same season, KJ Feagin was named to the all-defensive team and one year prior, Jeremy Hemsley was included on the league's all-defensive team. In 2021, Mitchell earned Mountain West Player of the Year, first team All-Mountain West and inclusion on the all-defensive team along with Nathan Mensah. In 2022, Mensah was the Mountain West Defensive Player of the Year and a member of the all-defensive team. Chad Baker-Mazara was named the Sixth Man of the Year and Lamont Butler garnered all-defensive team honors.

His players have earned 14 all-Mountain West designations and 15 player of the week honors. Two Aztecs, Trey Kell in 2018 and Mitchell in 2021, were named Mountain West tournament MVP among 10 SDSU players who have been included on the league's all-tournament team. In his five seasons, his charges have garnered 14 league all-academic team distinctions with Flynn being named to the 2020 NABC Honors Court.

The 2021-22 campaign featured a 23-9 record and SDSU's second straight appearance in the NCAA tournament and its second consecutive single-digit seed, No. 8. Six of its nine losses were by 6 points or less and after Dec. 8, 2021, five of the team's six defeats were by six points or less. Twice during that stretch, the Aztecs defeated nationally ranked Colorado State.

The team's No. 2 ranking in KenPom's adjusted defensive efficiency was the best for a Dutcher coached team and matched the program's best rating since the start of the 2006-07 season (the team was No. 2 following the 2010-11 campaign). Among its national rankings, SDSU was No. 2 in scoring defense, No. 4 in field goal percentage defense, No. 25 in 3-point field goal percentage defense and No. 32 in blocks per game.

The defensive success was in part due to Mountain West Defensive Player of the Year Nathan Mensah. The Acrra, Ghana native averaged 2.2 blocks per game to lead the Mountain West, totaled a career-high 71 blocks for the season, and was No. 5 in offensive rebounds, No. 7 in total rebounds and No. 13 in defensive boards.

Offensively, the team was led by first year player Matt Bradley, who transfered into the program in the summer of 2021. The Mountain West Newcomer of the Year and first-team all-league designee, led the team in virtually every offensive statistical category, including points (542), field goals (186), 3-pointers (57) and free throws (113).

In 2020-21, he guided San Diego State to the Mountain West regular-season and tournament crowns and earned a No. 6-seed in the NCAA tournament. The Aztecs went 23-5 and finished the regular season ranked No. 7 in field goal percentage defense (.387), No. 8 in scoring defense (60.6), No. 12 in scoring margin (+13.5), No. 14 in total steals (233), and No. 16 in turnover margin (+3.9) nationally. Among the Mountain West teams, San Diego State led the league in turnovers forced (15.15), steals per game (8.19), assist-to-turnover ratio (1.25:1), three-point field goal percentage (.381), field goal percentage defense, scoring defense, scoring margin, turnover margin and total steals. The team posted a 14-game win streak, which is the fourth longest in school history and is the third of at least nine games under Dutcher.

The 2019-20 squad ripped off a program-record 26-straight wins to open the season and peaked, for eight weeks, at a No. 4 ranking in both national polls, before finishing the regular season at No. 6. The Aztecs went 30-2, including 17-1 in Mountain West play.

In program history, his team's 30 wins in 2019-20 are the third most in a season and its two defeats are the fewest. SDSU's 17 wins in conference play are the most in program history, and its one loss is the fewest in the Aztecs' Division I era and equals the fewest since 1926-27, when it moved from junior college competition to the National Association of Intercollegiate Athletics (NAIA). San Diego State opened the 2019-20 league slate with a 15-game

winning streak, which set a new Mountain West record.

Led by junior guard and consensus second-team All-American Malachi Flynn, the team won the Continental Tires Las Vegas Invitational with a blowout victory over Creighton and a 16-point comeback win against Iowa in the championship game. A month later, three days after Utah defeated then No. 6 Kentucky, the Aztecs handed the Utes a 28-point drubbing in the Basketball Hall of Fame Classic.

With the expected return for the postseason of forward Nathan Mensah, who had been sidelined for the final 19 games of the year, San Diego State was poised for a deep run in the NCAA Tournament. The Aztecs were projected to be either a No. 1 or No. 2 seed and some felt were a Final Four team, but the corona virus pandemic put an end to the postseason and fans were left to wonder what could have been.

In 2017-18, his first season as head coach, he was the only Division I coach to guide his team to the NCAA Tournament after going 22-10 in the regular season, including winning the 2018 Mountain West Tournament championship.

Over the course of his 23 years at San Diego State, Dutcher has helped the Aztecs reach the postseason 16 times, including 11 trips to the NCAA tournament, win a conference-best 14 Mountain West titles and record 17 seasons of at least 20 victories.


Since 2008-09, SDSU has twice advanced to the NCAA Sweet 16 (2011, 2014) and NIT semifinal (2009, 2016), won at least 25 games eight times and captured 11 MW championships (seven regular season, four tournament).

In his first year on The Mesa (1999-00) the Aztecs won only five games, but improved upon their win total from the season before. After that, San Diego State posted a 14-14 record in 2000-01, before winning the 2002 MW Championship, earning an NCAA tournament bid, and finishing with a 21-12 record. The 2002-03 campaign saw SDSU receive an NIT invitation, which culminated in the program's first Division I postseason victory.

After helping attract the program's first McDonald's All-American to the 2002-03 squad, Dutcher assisted in securing the signatures of future starters and all-league performers Brandon Heath and Marcus Slaughter. The duo started their first two seasons on The Mesa, leading to the 2005-06 campaign that produced the school's first MW regular-season and tournament title sweep. The Aztecs advanced to the NCAA tournament and ultimately won a then-school-record 24 games. That appearance led to a string of 10 consecutive postseason berths.

## Brian Dutcher Year-By-Year (Division I Only)

			•			1.		
		Ove	rall	Confe	rence			
Year	School (Position)	W-L	Pct.	W-L	Pct.	Postseason/Championships		
10 Seasons	at Michigan (AC)	233-98	.704	111-67	.624	8 NCAAs, 10 Postseason Appearances,		
						NCAA Champion (1989), NCAA Runne		
						Up (1992, 93)		
		Ove	rall	Confe	rence			
Year	School (Position)	W-L	Pct.	W-L	Pct.	Postseason/Championships		
1999-00	SDSU (Asst. HC)	5-23	.179	0-14	.000	· · ·		
2000-01	SDSU (Asst. HC)	14-14	.500	4-10	.286			
2001-02	SDSU (Asst. HC)	21-12	.636	7-7	.500	NCAA 1st round; MW Tournament		
2002-03	SDSU (Asst. HC)	16-14	.533	6-8	.429	NIT second round		
2003-04	SDSU (Asst. HC)	14-16	.467	5-9	.357			
2004-05	SDSU (Asst. HC)	11-18	.379	4-10	.286			
2005-06	SDSU (Asst. HC)	24-9	.727	13-3	.813	NCAA 1st Round; MW RS, Tournament		
2006-07	SDSU (Asst. HC)	22-11	.667	10-6	.625	NIT 2nd Round		
2007-08	SDSU (Asst. HC)	20-13	.606	9-7	.563	NIT 1st Round		
2008-09	SDSU (Asst. HC)	26-10	.722	11-5	.688	NIT Semifinals		
2009-10	SDSU (Asst. HC)	25-9	.735	11-5	.688	NCAA 1st Round; MW Tournament		
2010-11	SDSU (Asst. HC)	34-3	.919	14-2	.875	NCAA Sweet 16; MW RS, Tournament		
2011-12	SDSU (HCIW)	26-8	.765	10-4	.714	NCAA 2nd Round; MW RS		
2012-13	SDSU (HCIW)	23-11	.676	9-7	.563	NCAA 3rd Round		
2013-14	SDSU (HCIW)	31-5	.861	16-2	.889	NCAA Sweet 16; MW RS		
2014-15	SDSU (HCIW)	27-9	.750	14-4	.778	NCAA 3rd Round; MW Co-RS		
2015-16	SDSU (HCIW)	28-10	.737	16-2	.889	NIT Semifinals; MW RS		
2016-17	SDSU (HCIW)	19-14	.576	9-9	.500			
18 Seasons	as Asst. Coach	386-209	.648	168-114	.596	8 NCAAs, 13 Postseason Appearances		
2017-18	SDSU (HC)	22-11	.667	11-7	.611	NCAA 1st Round; MW Tournament		
2018-19	SDSU (HC)	21-13	.617	11-7	.611			
2019-20	SDSU (HC)	30-2	.966	17-1	.944	MW Regular Season (postseason canceled		
2020-21	SDSU (HC)	23-5	.821	14-3	.824	NCAA 1st Round, MW RS & Tourname		
2021-22	SDSU (HC)	23-9	.719	13-4	.765	NCAA 1st Round		
2022-23	SDSU (HC)	15-4	.789	6-1	.857			
5+ Season	as SDSU HC	134-44	.753	72-23	.758	3 NCAA, 4 MW Titles		
23+ Seasoi	ns at SDSU	520-253	.673	240-137	.637	11 NCAAs, 16 Postseason Appearance		
		Ove	rall	Confe	rence			
		W-L	Pct.	W-L	Pct.	Postseason		
33 . Concor	n Career Totals	753-351	.682	352-204	.633	19 NCAAs, 26 Postseason Appearance		



Season	13 at Air Force (1/21/23)
Career	15 vs. Wyoming (1/30/21)

## Rebounds

Season	10 at Air Force (1/21/23)
Career	13 vs. San Jose State (2/8/21)

#### Assists Seaso

1	2 vs. Nevada (1/10/23)
	2 vs. Kennesaw State (12/12/22)
	2 vs. UC Irvine (11/29/22)
	2 vs. Ohio State (11/21/22)
	2 vs. Cal State Fullerton (11/7/22)
r	4 vs. UC San Diego (12/22/21)

#### Field Goal

Caree

Season	5 vs. New Mexico (1/14/23)
	5 vs. Saint Mary's (12/10/22)
	5 at Stanford (11/15/22)
Career	6 at Fresno State (2/19/22)
	6 vs. New Mexico (1/31/22)
	6 vs. UC San Diego (12/22/21)
	6 vs. Wyoming (1/30/21)

#### **Field Goals Attempted**

9 vs. UC San Diego (12/20/22) Season 12 vs. Texas Southern (11/5/19) Career

#### Thre Point Field Goal

100	
ason	1 at Air Force (1/21/23)
	1 vs. Nevada (1/10/23)
	1 at Wyoming (1/7/23)
	1 vs. Saint Mary's (12/10/22)
	1 vs. UC Irvine (11/29/22)
	1 at Stanford (11/15/22)
reer	3 vs. UC Irvine (11/27/20)

#### Three-Point FG Attempted

Season	3 vs. Nevada (1/10/23)
	3 vs. UC Irvine (11/29/22)
	3 at Stanford (11/15/22)
Career	7 vs. Texas Southern (11/5/19)

#### **Free Throws**

Ca

Season	6 at Air Force (1/21/23)
Career	at Air Force (1/21/23)
	6 vs. San Jose State (2/25/22)

#### Free Throws Attempted

Season	7 at Air Force (1/21/23)
Career	7 at Air Force (1/21/23)

#### **Steals**

Season	3 vs. Nevada (1/10/23)
Career	3 vs. Nevada (1/10/23)
	3 at Colorado State (2/4/22)
	3 vs. Texas Southern (11/5/19)

#### **Blocked Shots**

Season	1, 8x; last: at Air Force (1/21/23)
Career	3 at Nevada (3/5/22)
	3 vs. UC San Diego (12/22/21)

#### Minutes Played

Season 35:16 vs. Arkansas (11/23/22)	MINUTCS I	luycu	
	Season 3	35:16 vs. Arkansas (11/23/22)	
Career 42:06 vs. Fresno State (3/3/22)	Career 4	42:06 vs. Fresno State (3/3/22)	



# • **KESHAD JOHNSON** (KEY-shawd)

## FORWARD • 6-7 • 225 • SENIOR - 3L OAKLAND, CALIF. (SAN LEANDRO HIGH)

SDSU Record: 78-15 MW Record: 39-8

- **Quick Hits** • The prototypical Aztec wing with strength, speed and the ability to play above and finish at the rim.
- In the 31 career games in which he has grabbed multiple offensive boards, SDSU is 24-7.

## As a Senior (2022-23 Season)

#### <u>MW Rankings:</u> No. 15 in offensive rebounds

- Recorded his first double-digit scoring game of the season and 13th of his career, 11 points, at Stanford (11/15).
- Totaled 10 points vs. Arkansas in a season-high 35 minutes and has shot .500+ FG% in the last five games.
- Tallied 10 points vs. UC Irvine, his second consecutive game with 10 points.
- Season-high 12 points vs. SMC (12/10), where he knocked down a season-best 5 FGs. Scored in double figures in back-to-back games (vs. Nevada and New Mexico) for the seventh time in his career.
- First double double of the season (4th of his career) came at Air Force (1/21) with 13 pts. & 10 rebs.

## As a Junior (2021-22 Season)

- A starter in all 32 games after coming off the bench in the first 42 of his career.
- Averaged 7.2 points, 4.5 rebounds & 1.0 assists in 23.8 minutes per game. •
- Reached double figure scoring 10 times after achieving the mark twice in his first two seasons. Recorded his first double double (10 points & 11 rebounds) vs. UNLV (1/1) and in doing so collected his first MW Player of the Week honor.
- Second double double (14 points, 10 rebounds) came against New Mexico (1/31).

## As a Sophomore (2020-21 Season)

- Appeared in 24 games, all off the bench, averaging 4.0 points and 3.6 rebounds.
- Shot 33-of-73 (45.2 percent) from the floor, including 7-of-21 (33.3 percent) from three-point MISCELLANEOUS STATS/SAN DIEGO STATE RECORD range, and 22-of-40 (55.0 percent) from the line.
- Played double digit minutes in 18-of-24 contests, with a career-high 22 vs. Wyoming (1/30).
- Appeared in the last 17 games of the season, the longest streak of consecutive games played in his career to that point.
- In his first 22 career games, went 22-0, at the time the third longest streak in the nation, snapped in a loss to BYU (12/18).

## As a Freshman (2019-20 Season)

- Appeared in 18 games, all off the bench, averaging 1.9 points and 1.7 rebounds.
- Made his collegiate debut against Texas Southern on Nov. 5, 2019, recording season-highs of seven points and 10 rebounds.
- Played at least 12 minutes in a contest three times, with a season-high 21 vs. San Diego Christian (12/18)
- Appeared in the first five games of the season, the longest streak of the year for him.
- Launched a season-high 12 shots, including seven three pointers against Texas Southern.
- Committed more than one turnover in only 1-of-18 games in which he played.
- Twice, against Texas Southern and at New Mexico, hit a season-best three field goals. •

## Trending

- In his career, when he grabs at least 4 rebounds in a game the Aztecs are 35-9.
- Shot 50.0 percent or better from the floor in 13 of the final 14 regular season games of the 2021-22 season and in 29 of his last 38 overall and SDSU is 28-10 in those games.
- In the last four games is averaging 9.8 pts., on 60.9 percent shooting (14-of-23), is grabbing 6.8 rebounds and 1.3 steals.
- Has one or fewer turnovers in 76 career games and in those games San Diego State has a 61-15 record.
- His 68 consecutive games played for SDSU rank No. 2 on the team among active players (No. 1 Nathan Mensah, 79 games). .
- As starter in the last 51 games (38-13) after coming off the bench in his first 42 games (37-5) as an Aztec. .
- In Mountain West road contests in the last two seasons is avergaing 8.4 points on 55.6 percent shooting (75-of-135) from the floor, is grabing 5.1 boards and SDSU is 19-5. In the last two games against Utah State, is shooting 72.7 percent (8-of-111) from the floor and pulling down 3.0 rebounds while scoring 10.5 points per game.

## INUNCON CADEED STATISTICS

	<u> </u>	<u>LAKEEK DI</u>	<u>AIISIICS</u>																
Year	G-GS	MinAvg.	FG-FGA	Pct.	3P-3PA	Pct.	FT-FTA	Pct.	OR	DR	Reb	Avg.	PF-D	AT	TO	BS	ST	Pts	Avg.
19-20	18-0	107-5.9	12-34	.353	4-18	.222	6-16	.375	12	18	30	1.7	12-0	4	8	1	5	34	1.9
20-21	24-0	321-13.4	33-73	.452	7-21	.333	22-40	.550	25	61	86	3.6	26-1	16	12	13	6	95	4.0
21-22	32-32	762-23.8	88-159	.553	6-33	.182	47-73	.644	43	101	144	4.5	39-0	32	37	20	21	229	7.2
22-23	19-19	391-20.6	53-98	.541	6-24	.250	30-48	.625	30	55	85	4.5	30-1	13	15	7	10	142	7.5
TOTAL	93-51	1,581-17.0	186-364	.511	23-96	.240	105-177	.593	110	235	345	3.7	107-2	65	72	41	42	500	5.4

## 2021-22 Mountain West Player of the Week (Jan. 3)

			0/11/1		er ur		1011					
Opponent	GS	MP	FG	3FG	FT	O-D-R	PF	TP	A	TO	S	B
CAL STATE FULLERTON	*	17	1-4	0-1	2-4	0-3-3	1	4	2	1	0	0
BRIGHAM YOUNG	*	7	2-3	0-0	0-0	1-1-2	2	4	0	0	0	0
at Stanford	*	24	5-8	1-3	0-1	0-2-2	0	11	0	1	1	0
<u>vs. Ohio State</u>	*	22	2-4	0-1	2-3	1-4-5	1	6	2	0	0	0
<u>vs. Arizona</u>	*	16	3-6	0-0	2-3	4-1-5	2	8	0	1	0	0
<u>vs. Arkansas</u>	*	35	4-6	0-1	2-3	1-6-7	5	10	1	1	0	1
UC IRVINE	*	26	3-5	1-3	3-6	1-3-4	3	10	1	2	1	1
OCCIDENTAL	*	15	3-3	0-0	0-0	4-1-5	1	6	1	1	0	1
TROY	*	14	0-3	0-2	0-0	0-2-2	0	0	0	2	0	0
<u>vs. Saint Mary's</u>	*	20	5-6	1-2	1-1	1-3-4	0	12	0	0	1	0
KENNESAW STATE	*	20	2-2	0-0	3-4	3-3-6	1	7	2	0	0	0
UC SAN DIEGO	*	20	3-9	0-2	3-4	3-2-5	2	9	0	1	1	1
AIR FORCE	*	24	3-6	0-1	3-5	2-3-5	2	9	1	1	1	1
at UNLV	*	12	0-2	0-1	0-0	0-1-1	3	0	0	4	0	0
at Wyoming	*	17	3-8	1-2	0-0	0-2-2	2	7	0	0	0	0
NEVADA	*	26	4-8	1-3	2-2	0-3-3	1	11	2	0	3	1
NEW MEXICO	*	28	5-6	0-0	0-4	1-6-7	2	10	1	0	2	0
at Colorado State	*	16	2-4	0-0	1-1	4-3-7	0	5	0	0	0	1
at Air Force	*	28	3-5	1-2	6-7	4-6-10	2	13	0	0	0	1
UTAH STATE												
SAN JOSE STATE												
<u>at Nevada</u>												
BOISE STATE												
<u>at Utah State</u>												
UNLV												
at Fresno State												
COLORADO STATE												
at New Mexico												
at Boise State												
WYOMING												

2022-2	3 Season		Career	
Category	Games	SDSU W/L	Games	SDSU W/L
Double-Figure Scoring	7	4-3	19	16-3
15-Point Games	0	0-0	1	1-0
Double-Figure Rebounding	1	1-0	5	5-0
Dobuble Doubles	1	1-0	3	3-0
Led SDSU in Scoring	1	1-0	2	2-0
Led SDSU in Rebounding	5	3-2	15	11-4
Led SDSU in Assists	0	0-0	2	2-0
Multiple Steals	2	1-1	10	8-2
One Turnover or Less	16	12-4	76	61-15

Consecutive Games	Current	Long
Consecutive Games Played	68	68
Scoring A Point	5	21
Scoring in Double Digits	1	3
One Turnover or Less	5	27

Points	
Season	20 vs. Occidental (12/2/22)
Career	20 vs. Occidental (12/2/22)

#### Rebounds

5 vs. Ohio State (11/21/22) Season Career 7 at UNLV (1/1/22)

#### Assists

3 at Wyoming (1/7/23) Season Career 5 vs. San Jose State (2/8/21) 5 at Air Force (1/22/21)

#### **Field Goals**

7 vs. Occidental (12/2/22) Season 7 vs. Occidental (12/2/22) Career

#### **Field Goals Attempted**

11 vs. Occidental (12/2/22) Season 11 vs. Occidental (12/2/22) Career

#### **Three-Point Field Goals**

6 vs. Occidental (12/2/22) Season Career 6 vs. Occidental (12/2/22)

#### Three-Point FG Attempted

9 vs. Occidental (12/2/22) Season Career 9 vs. Occidental (12/2/22)

#### **Free Throws**

3 vs. Cal State Fullerton (11/7/22) Season Career 6 vs. Pepperdine (12/6/20)

#### Free Throws Attempted

Season	4 at UNLV (12/31/22)
Career	8 - 2x; last: vs. Colorado St. (3/11/22)
Cureer	0 - 2X, IUSI. VS. COIDTUUD SI. (3/ 11/ 22)

#### **Steals**

2 vs. Troy (12/5/22) Season 3 vs. Jackson State (11/27/18) Career

#### **Blocked Shots**

1 at New Mexico (2/5/19) Career

#### **Minutes Played**

Season	28:52 at Wyoming (1/7/23)
Career	38:06 at UNLV (1/1/22)

## IN THE SDSU RECORD BOOK

#### CAREER **Conference Victories**

- No. 1 56 Victories No. 4 - 103 **3-Point Field Goal Percentage** No. 5 - .3955 Games No. 4 - 134
- **3-Point Field Goals** No. 15 - 125 **3-Point Field Goal Attempts**
- No. 18 316

## **SINGLE SEASON**

**3-Point Field Goal Percentage** No. 19 - .4042 (2021-22)

## CEIVA CAREER CTATICTICS

<u>SEIK</u>	<u>u cari</u>	<u>EER SIAIIS</u>																	
Year	G-GS	MinAvg.	FG-FGA	Pct.	3P-3PA	Pct.	FT-FTA	Pct.	OR	DR	Reb	Avg.	PF-D	AT	TO	BS	ST	Pts	Avg.
18-19	32-0	389-12.2	17-40	.425	14-33	.424	21-28	.750	3	28	31	1.0	27-0	20	19	1	9	69	2.2
19-20	29-0	359-12.4	28-65	.431	20-54	.370	7-9	.778	4	26	30	1.0	27-0	16	10	0	10	83	2.9
20-21	27-7	542-20.1	34-98	.347	27-82	.329	18-23	.783	6	48	54	2.0	39-0	37	19	0	15	113	4.2
21-22	29-7	681-23.5	50-121	.413	38-94	.404	15-22	.682	7	50	57	2.0	29-0	27	24	0	15	153	5.3
<u>22-23</u>	17-0	338-19.9	33-66	.500	26-53	.491	15-20	.750	6	24	30	1.8	18-0	11	12	0	8	107	6.3
TOTAL	134-14	2,309-17.2	162-390	.415	125-316	.396	76-102	.745	26	176	202	1.5	140-0	111	84	1	57	525	3.9



# 2 • ADAM SEIKO (SAY-ko)

## GUARD • 6-3 • 210 • SENIOR - 4L BOSTON, MASS. (SIERRA CANYON HIGH (CALIF.))

SDSU Record: 103-31 MW Record: 56-16

- **Quick Hits** Utilizing the extra year of eligibility offered by the NCAA due to the COVID-19 pandemic.
- . His calling card is "3 and D"... 3-pointers and defense.

#### Made 10 consecutive 3-pointers over the course of three games (from Cal State Fullerton (12/22/21) to UC San Diego (12/28/21). Was the only player to reach double-digit consecutive made 3-pointers in 2021-22 and the first to do it since Kyle Guy (Virginia) made 11 in a row in the 2018-19 season.

- 125-of-162 career buckets (77.2 percent) have been from distance and 316-of-390 shots (81.0) percent) have come from beyond the three-point line & is one of 12 active players in Division I to have made at least 77.0 percent of his buckets from the bonus distance (minimum 125 3-pointers).
- Competed for the Ugandan National Team in AfroBasket 2021 & in 5 games, averaged 13.0 points (.488 FG%, .469 3FG% & 1.000 FT%), 3.4 rebounds, 2.5 assists & 1.2 steals.
- His 4-of-4 shooting from beyond the arc vs. Saint Mary's (12/17/21) marks the ninth time in the Dutcher/Fisher era that an SDSU player has been perfect from three-point range, minimum four attemnts in a name
- Has been part of more wins (56) in MW games than any player in conference history.

#### As a Senior in 2022-23

- Totaled a then season-best 8 points, including his first game of the year with multiple triples, at Stanford (11/15).
- Equaled a then career-high with 14 points vs. Ohio State (11/21).
- Shot 66.7 percent (6-of-9) from the floor, 40.0 percent (2-of-5) from distance, w/ 8 rebs at 2022 Maui Invitational
- Scored a career-high 20 points and shot 66.7 percent (6-of-9) from bonus distance in just 18 minutes of action vs. Occidental (12/2).
- Reached double figures for the thrid time in the season w/ 13 vs. New Mexico (1/14).

#### As a Senior in 2021-22

- Made seven starts in 29 total appearances, playing a career-high 23.5 minutes per game.
- Reached double-digit scoring six times and the Aztecs were 6-0 in those games, tripling his career total of double digit games (from 3 to 9).
- One of two players in the Mountain West to have at least 76 percent of his total field goals coming from beyond the arc (minimum: 50 field goals).

#### As a Junior in 2020-21

- Appeared in 27 games and earned the first start of his career vs. Colorado State (1/2).
- Set career-highs with 14 pts and five assists at Air Force (1/22).

#### As a Sophomore in 2019-20

- Appeared in 29 games off the bench, including a career-high 23 straight from Nov. 22-to-Feb. 22.
- A team high 71.4 percent of his field goals were from the bonus distance (20-of-28).

#### As a Redshirt Freshman in 2018-19

- Made his collegiate debut vs. Arkansas-Pine Bluff on Nov. 6, 2018, scoring two points in 11 minutes. Scored 13 points off the bench in the 3 games (most points off the bench for SDSU) at the Maui Jim .
- Maui Invitational (MJMI), including going 3-for-5 (.600) from three-point range.

#### Tre<u>nding</u>

- ٠ Has 32 career games with multiple 3-pointers & the Aztecs are 27-5 in those games and have won 20 of the last 22.
  - For his career, he averages 0.6 turnovers per game & has a 1.32:1 assist-to-turnover ratio.
- San Diego State is 59-14 (.808) in games in which Seiko has at least one 3-pointer and is 55-12 (.821) when he shoots at least 40.0 percent from the field.
- One of four Aztecs, since 1999-00, to record multiple seasons of shooting at least 41.0 percent from both the field and beyond the 3-point line with a minimum of 25 3-point attempts (also: Al Faux, John Sharper & Jordan Schakel).
- One of six players in program history to earn 100-career victories (103) and can set the program record if SDSU wins seven more games by the end of the season. . On pace for the finest shooting season of his career.
- Has at least one 3-pointer in 13-of-17 appearances this season and multiple threes in seven of those 12 games. .

UIAH SIAIE	
SAN JOSE STATE	
at Nevada	
BOISE STATE	
at Utah State	
UNLV	
at Fresno State	
COLORADO STATE	
at New Mexico	
at Boise State	
WYOMING	

## MISCELLANEOUS STATS/SAN DIEGO STATE RECORD

2022-	-23 Season Games	SDSU W/L	Career Games	SDSU W/L
Double-Figure Scoring	3	2-1	12	10-2
15-Point Games	1	1-0	1	1-0
Led SDSU in Scoring Led SDSU in Rebounding Led SDSU in Assists	1	<u>1-0</u> <u>1-0</u> 1-0	2 2 4	<u>2-0</u> 2-0 3-1
Multiple Steals	1	1-0	10	9-1
One Turnover or Less	14	11-3	114	89-25

Consecutive Games	Current	Long
Consecutive Games Played	36	36*
Scoring A Point	7	26
One Turnover or Less	2	22
At Least One Three-Pointer	7	7*
* - Denotes an active streak		

2022-23 GAME-BY-GAME STATISTICS

16 1-1

16 0-1 0-1 0-0

22

22 5-6 2-3 2-2

21

17

19

IN.

29

23

DNT

FG 3FG

2-3 2-3 2-2

1-2 0-1 0-0

2-4 1-3 1-2

1-6 1-5 0-0

16 0-2 0-2 0-1 0-1-1

17 2-6 2-5 0-0 0-2-2

25 3-7 3-5 0-0 1-3-4

2-3 2-3 0-0

20 1-1 1-1 2-2 0-1-1

1-4 1-3 0-0

16 0-1 0-1 2-2

18 7-11 6-9 0-0

20 1-2 1-2 1-4

21 4-6 3-5 2-2

1-1 3-3 0-1-1

FT O-D-R PF

1-1-2

1-2-3

0-5-5

0-2-2

0-0-0

1-0-1

1-1-2

0-0-0

0-2-2

1-2-3

0-0-0

0-1-1

0 0

0

0 0 0

Λ Λ

0 1 0

0 0 0

0 1 1 0

1 2 0

0 0 0

9

5

13 1 11

14 0

20

Opponent CAL STATE FULLERTON

**BRIGHAM YOUNG** 

<u>at Stanford</u>

vs. Ohio State

vs. Arizona

vs. Arkansas

UC IRVINE

TROY

OCCIDENTAL

vs. Saint Mary's

KENNESAW STATE

UC SAN DIEGO

AIR FORCE

at Wyoming

NEW MEXICO

at Air Force

UTAH STATE

at Colorado State

at UNLV

NEVADA

-				
μ	0	۲	•	۲
	U	L	ш	l

Season	19 vs. Kennesaw State (12/12/22)
Career	20 at Wright State (3/3/22)*
	20 vs. Cleveland State (2/26/22)*
	20 at Northern Kentucky (2/4/22)

#### Rebounds

Season 6 vs. UC San Diego (12/20/22) Career 12 at West Virginia (11/9/21)\* 12 at Milwaukee (2/20/21)\* 12 vs. Cleveland State (2/5/21)\*

#### Assists

2 at Air Force (1/21/23) Season 2 vs. Brigham Young (11/11/22) 2 vs. Cal State Fullerton (11/7/22) 4 at Robert Morris (2/11/22)\* Career 4 vs. Michigan Dearborn (1/24/22)\* 4 vs. Ohio Christian (1/7/22)\* 4 vs. Cleveland State (3/9/21)\* 4 vs. Northern Kentucky (3/8/21)\*

#### **Field Goals**

Season	8 vs. Kennesaw State (12/12/22)
Career	8 vs. Kennesaw State (12/12/22)

#### Field Goals Attempted

13 vs. Kennesaw State (12/12/22) Concon 14 vs. Purdue Fort Wayne (2/24/22)\* Career 14 at Northern Kentucky (2/4/22)\*

#### **Three-Point Field Goals**

4 vs. Occidental (12/2/22) Season 5 vs. Wright State (2/18/22)\* Career

#### **Three-Point FG Attempted**

Season	9 vs. Occidental (12/2/22)
Career	10 vs. IUPUI (3/1/22)*

#### **Free Throws**

Season	7 at Air Force (1/21/23)
	7 vs. Brigham Young (11/11/22)
Career	11 at Robert Morris (2/13/21)*

#### Free Throws Attempted

Season	8 vs. Brigham Young (11/11/22)
Career	15 at Robert Morris (2/13/21)*

#### **Steals**

3 at Colorado State (1/18/23) Season 3 vs. Brigham Young (11/11/22) 4 vs. IUPUI (3/1/22)\* Career 4 vs. Purdue Fort Wayne (2/24/22)\* 4 vs. Northern Kentucky (2/20/22)\* 4 vs. Michigan Dearborn (1/24/22)\* 4 vs. Youngstown State (3/2/21)\* 4 at Robert Morris (2/13/21)\* 4 vs. Detroit (2/23/21)\*

#### **Blocked Shots**

Season	2 vs. UC San Diego (12/20/22)
Career	2 vs. UC San Diego (12/20/22)
	2 vs. Cleveland State (3/9/21)*
	2 at Milwaukee (2/20/21)*
	2 vs. Youngstown State (1/16/21)*
	2 vs. Wright State (1/2/21)*

#### **Minutes Played**

Season	29:45 at Colorado State (1/18/23)
Career	48 at Milwaukee (2/20/21)*

\* - at Oakland

PARF	PARRISH CAREER STATISTICS										* - at	Oakland							
Year	G-GS	MinAvg.	FG-FGA	Pct.	3P-3PA	Pct.	FT-FTA	Pct.	OR	DR	Reb	Avg.	PF-D	AT	TO	BS	ST	Pts	Avg.
20-21*	29-27	842-29.0	93-169	.550	15-43	.349	53-75	.707	69	98	167	5.8	79-3	33	32	15	50	254	8.8
21-22*	30-30	1030-34.3	114-259	.440	47-133	.353	88-110	.800	50	129	179	6.0	74-3	43	56	7	51	363	12.1
22-23	19-1	405-21.3	47-112	.420	24-66	.364	30-39	.769	12	45	57	3.0	33-0	11	25	5	18	148	7.8
TOTAL	78-58	2,271-29.1	254-540	.470	86-242	.355	171-224	.763	131	272	403	5.2	186-6	87	113	27	119	765	9.8



# MICAH PARRISH (MIKE-uh)

GUARD/FORWARD • 6-6 • 200 • JUNIOR - TR ROCHESTER, MICH. (RIVER ROUGE HIGH/OAKLAND UNIVERSITY)

SDSU Record: 15-4 MW Record: 6-1

#### **Quick Hits** First name pronounced MIKE-uh.

- A wing who can score from all three levels, plays Aztec-level defense and is an accomplished rebounder.
- A starter in his last 57 appearances at Oakland.

#### As a Junior (2022-23 Season)

- Debuted as an Aztec vs. Cal State Fullerton (11/7) and finished with 5 points, two assists and a steal in just shy of 21 minutes.
- Scored 9 points at Stanford (11/15), where he knocked down multiple threes for the first time as an Aztec, and for the 19th time in his collegiate career.
- Has a sthen eason-best 15 pts. vs. Ohio State (11/21) on 6-of-8 FG (75.0 percent), the eighth time he has shot at least 75 percent with a minimum of four FGA & the first as an Aztec.
- Hit the game-winner against UC Irvine (11/29) when he drained a 3-pointer from the corner with 2 seconds left, putting the Aztecs up 71-69 to seal the win.
- In his first start as an Aztec, reached double figure scoring, 14 pts vs. Occidental (12/2), for the third time in the last five games.
- Set season-best in points (19), field goals (8) and matched a season-high with 13 field goal attempts (13) vs. Kennesaw State (12/12).
- Is the second Aztec (also: Winston Shepard) since at least 1999-00 to go scorless from the floor, but be successful on at least 7 free throws with out a miss (at Air Force, 1/21).

#### As a Sophomore at Oakland (2021-22 Season)

Horizon League Rankings: No. 6 in steals per game, No. 7 in free-throw percentage, No. 8 in steals, No. 8 in minutes per game, No. 9 in free throws, No. 15 in minutes

NCAA Rankings: No. 105 in steals per game, No. 115 in steals, No. 122 in minutes per game, No. 154 in free-throw percentage, No. 285 in free throws, No. 314 in minutes

- A starter in each of his 30 appearances.
- Reached double figure scoring in 19 games, including three times reaching a career high 20 points at Northern Kentucky (2/4), Cleveland State (2/26) and at Wright State (3/3).
- Recorded two double doubles 10 points and 12 rebounds at West Virginia (11/9) and 15 points and 11 rebounds at Bowling Green (12/7).
- Shot at least 40.0 percent in 17 contests and 50.0 percent or better in 12 games.
- His 179 rebounds were the second most on the squad.
- Totaled double digit rebounds in three contests: matching his career-high with 12 at West Virginia (11/9) and 11 each at Bowling Green (12/7) and at Wright State (2/5).
- Grabbed at least five boards in 20 games and the Golden Grizzlies were 14-6 in those contests.
- No. 3 among Golden Grizzlies in steals (51) and assists (43).
- Among 13 games with multiple assists, Oakland was 11-2 in those contests.
- His 1.15:1 steal to turnover ratio, would have ranked No. 2 on the 2021-22 Aztecs.
- Would have been the fourth player in the MW in 2021-22 to have scored 363 points, dished out 43 assists, and totaled 51 steals. Add in his 179 rebounds and he is one of two and the only one who will compete in the Mountain West in 2022-23.

 In games in which he had multiple steals. Oakland was 12-5, and he averaged 2.6 thefts per outing.

#### As a Freshman at Oakland (2020-21 Season)

Horizon League Rankings: No. 1 in steals, No. 3 in steals per game, No. 9 in minutes, No. 10 in offensive rebounds, No. 11 in rebounds, No. 14 in double doubles NCAA Rankings: No. 34 in steals, No. 82 in steals per game, No. 137 in offensive rebounds, No. 186 in rebounds, No. 212 in minutes, No. 333 in double doubles

- Made his college debut at Xavier (11/25) grabbing eight rebounds, dishing out an assist and having three steals with two points.
  - Among 29 appearances, earned a starting assignment in each of the last 27 games.
- Shot over 40.0 percent in 21 games, over 50.0 percent in 19, over 60.0 percent in 15 and 70.0 percent or higher in nine.
- Reached double figure scoring in 14 games, including a season-high 18 points on two occasions: at Detroit (12/26) and at Robert Morris (2/13).

#### Trending

•

٠

- In his last three games, is averaging 10.3 pts on .471 shooting (8-of-17), 3.7 rebounds and 1.0 steals.
  - In seven games as an Aztec, in which he's hit multiple 3-pointers, the team is 6-1 and he is averaging 13.0 points & 3.6 rebounds.
  - In five true road games this year, is averaging 8.0 pts on 48.0 percent shooting (12-of-25), including 42.9 percent from the bonus distance (6-of-14).
  - In eight games this season in which he as grabbed at least four rebounds, the Aztecs are 7-2.
  - In 10 home games this season, is averaging 7.7 points, 2.8 rebounds and 0.5 assists & 50.0 percent of his buckets (12-of-24) are from the bonus distance.

#### 2021-22 Horizon League All-Defensive Team 2020-21

Horizon League All-Freshman Team, Three-Time Horizon League Freshman of the Week

	2022	2-23	GAM	E-BY-	GAN	ie stat	ISTI	CS				
Opponent	GS	MP	FG	3FG	FT	O-D-R	PF	TP	A	TO	s	B
CAL STATE FULLERTON		21	1-3	1-1	2-2	0-0-0	0	5	2	1	1	0
BRIGHAM YOUNG		19	0-3	0-2	7-8	0-2-2	0	7	2	1	3	0
at Stanford		18	3-7	2-5	1-1	0-2-2	4	9	0	0	0	0
<u>vs. Ohio State</u>		23	6-8	3-5	0-1	0-5-5	1	15	1	0	0	0
vs. Arizona		25	4-7	2-5	0-0	0-4-4	2	10	0	2	1	0
<u>vs. Arkansas</u>		28	0-4	0-4	2-2	0-1-1	2	2	1	2	1	0
UC IRVINE		21	3-7	2-3	1-2	2-3-5	1	9	0	2	1	0
OCCIDENTAL	*	25	5-11	4-9	0-1	0-2-2	0	14	0	2	1	0
TROY		14	0-4	0-2	0-0	0-2-2	1	0	0	2	1	0
<u>vs. Saint Mary's</u>		18	1-4	1-2	1-2	0-1-1	1	4	0	1	0	0
KENNESAW STATE		26	8-13	3-7	0-1	0-2-2	4	19	0	0	2	0
UC SAN DIEGO		21	2-6	1-3	0-0	2-4-6	2	5	0	1	1	2
AIR FORCE		12	1-3	1-3	3-3	0-1-1	2	6	0	2	0	0
<u>at UNLV</u>		18	2-5	0-2	0-0	2-3-5	1	4	1	2	2	1
at Wyoming		24	2-4	1-3	0-0	0-4-4	4	5	1	2	1	1
NEVADA		15	1-6	0-2	1-2	1-3-4	2	3	1	2	0	1
NEW MEXICO		20	3-8	0-4	3-4	2-2-4	1	9	0	1	0	0
at Colorado State		30	5-5	3-3	2-3	3-2-5	2	15	0	2	3	0
<u>at Air Force</u>		24	0-4	0-1	7-7	0-2-2	3	7	2	0	0	0
UTAH STATE												
SAN JOSE STATE												
<u>at Nevada</u>												
BOISE STATE												
<u>at Utah State</u>												
UNLV												
at Fresno State												
COLORADO STATE												
at New Mexico												
at Boise State												
WYOMING												

### MISCELLANEOUS STATS/SAN DIEGO STATE & OAKLAND RECORD

2022-	23 Season		Career	
Category	Games	W/L	Games	SDSU/OAK W/L
Double-Figure Scoring	5	4-1	38	21-17
15-Point Games	3	3-0	19	10-9
10-Rebound Games	0	0-0	5	0-5
Double Doubles	0	0-0	4	0-4
Led TEAM in Scoring	1	1-0	5	4-1
Led TEAM in Rebounding	1	1-0	13	3-10
Led TEAM in Assists	1	1-0	4	3-1
Multiple Three-Pointers	7	6-1	25	15-10
One Turnover or Less	8	6-2	41	21-20

Consecutive Games	Current	Long
Consecutive Games Played	38	38*
Scoring A Point	10	58
One Turnover or Less	3	5
* - Denotes an active streak		

Po	intc
10	

Season 3 vs. Occidental (12/2/22) Career 3 vs. Occidental (12/2/22)

#### Rebounds

 Season
 2 vs. Occidental (12/2/22)

 Career
 2 vs. Occidental (12/2/22)

#### <u>Assists</u>

Season 2 vs. Kennesaw State (12/12/22) Career 2 vs. Kennesaw State (12/12/22)

#### Field Goals

Season 1 vs. Occidental (12/2/22) Career 1 vs. Occidental (12/2/22) 1 vs. New Mexico (1/31/22) 1 vs. UNLV (1/24/22) 1 vs. San Jose State (2/8/21) 1 vs. Wyoming (1/28/21) 1 vs. Texas Southern (11/5/19)

#### Field Goals Attempted

 Season
 4 vs. Occidental (12/2/22)

 Career
 4 vs. Occidental (12/2/22)

#### Three-Point Field Goals

 Season
 1 vs. Occidental (12/2/22)

 Career
 1 vs. Occidental (12/2/22)

#### Three-Point FG Attempted

 Season
 2 vs. Occidental (12/2/22)

 Career
 2 vs. Occidental (12/2/22)

#### Free Throws

Season	
Career	1 vs. Cal Poly (12/28/19)

#### Free Throws Attempted

Season	
Career	2 vs. Cal Poly (12/28/19)

#### Steals

JICUIJ	
Season	1 vs. Occidental (12/2/22)
Career	1 vs. Occidental (12/2/22)
	1 vs. UNLV (1/24/22)
	1 vs. San Jose State (2/8/21)
	1 vs. Wyoming (1/30/21)
	1 at Air Force (1/22/21)
	1 vs. Texas Southern (11/5/19)

#### **Blocked Shots**

Season Career

#### **Minutes** Played

Season	11:13 vs. Occidental (12/2/22)	11:1	
Career	11:13 vs. Occidental (12/2/22)	11:1	



## • JARED BARNETT

## GUARD • 6-1 • 155 • SENIOR - SQ PLAYA VISTA, CALIF. (WESTCHESTER HIGH)

SDSU Record: 28-1 MW Record: 14-0

#### Quick Hits • A non-scholarship player who has appeared in 29 games in his three seasons as an Aztec.

4

#### As A Senior (2022-23 Season)

- Had a rebound and an assist, both matching a career-high, vs. Cal State Fullerton (11/7).
- Sank a 3-pointer and grabbed two rebounds in a career-high 11 minutes vs. Occidental (12/2).
- Dished out a career-high two assists vs. Kennesaw State (12/12).

#### As A Junior (2021-22 Season)

- Made eight appearances all off the bench, with his season debut coming vs. Georgetown (11/25).
- Saw a career-high 18 minutes of action, including a season-high 3:13 vs. New Mexico (1/31).
- Scored buckets against UNLV (1/24) and New Mexico (1/31) matching a career high.
- Snatched his first offensive board vs. UNLV (1/24) and had a defensive rebound vs. Colorado State (1/8).
- Lone assists came vs. New Mexico (1/31) and had a steal vs. UNLV (1/34).

#### As A Sophomore (2020-21 Season)

- Made his season debut vs. UC Irvine (11/27) and grabbed his first collegiate rebound.
- In a season-high 3:44 of action vs. St. Katherine (12/2) picked up his first assist and attempted his first shot of the season.
- Grabbed his first steal of the year at Air Force (1/22).
- Sank his first bucket of the season vs. Wyoming (1/28).
- Had an assist & a steal vs. Wyoming (1/30).
- Scored his second bucket of the year vs. San Jose State (2/8) and added a steal and rebound in a the game.
- Totaled one assist vs. Syracuse in the NCAA Tournament (3/19).

#### As A Freshman (2019-20 Season)

- Made his collegiate debut vs. Texas Southern (11/5).
- Averaged 0.3 points, 0.2 assists, 0.1 steals in 1.6 minutes per game.
- Went 1-of-6 from the floor (16.7 percent) and 1-of-2 from the free throw line (50.0 percent).
   Burket rame vs. Texas Southern where he also nicked up his steal
  - Bucket came vs. Texas Southern where he also picked up his steal.
- Free throw was hit against Cal Poly (12/28), where he also recorded his first collegiate assist.
- Second assist came versus New Mexico (2/11).
- Saw a season-high four minutes of floor time against San Diego Christian (12/18).
- Appeared in a season-high three consecutive games, from 12/18 (vs. San Diego Christian) to 12/28 (vs. Cal Poly).

#### <u>High School</u>

- A 2019 graduate of Westchester High School in Los Angeles, Calif.
- Earned second-team All-Western League honors as a senior after averaging 13.0 points, 6.0 assists and 3.0 rebounds per game.
- Helped guide the Comets to a 24-5 record and a berth in the Los Angeles City Section finals in 2018-19.
- Was named to the academic honor roll in each of his four years.
- Also competed in track and field.

#### 2020-21 Mountain West Scholar-Athlete, Academic All-Mountain West

	2022-23	GAM	E-BY-	GAN	ne stat	ISTI	CS				
Opponent	GS MP	FG	3FG	FT	O-D-R	PF	TP	A	TO	S	B
CAL STATE FULLERTON	4	0-0	0-0	0-0	0-1-1	0	0	1	2	0	0
BRIGHAM YOUNG	DNP										
at Stanford	DNP										
<u>vs. Ohio State</u>	DNP										
<u>vs. Arizona</u>	DNP										
<u>vs. Arkansas</u>	DNP										
UC IRVINE	DNP										
OCCIDENTAL	11	1-4	1-2	0-0	1-1-2	1	3	0	1	1	0
TROY	DNP										
<u>vs. Saint Mary's</u>	DNP										
KENNESAW STATE	5	0-1	0-0	0-0	0-0-0	1	0	2	1	0	0
UC SAN DIEGO	DNP										
AIR FORCE	DNP										
at UNLV	INJ										
<u>at Wyoming</u>	INJ										
NEVADA	INJ										
NEW MEXICO	INJ										
at Colorado State	DNP										
at Air Force	DNP										
UTAH STATE											
SAN JOSE STATE											
at Nevada											
BOISE STATE											
<u>at Utah State</u>											
UNLV											
at Fresno State											
COLORADO STATE											
at New Mexico											
at Boise State											
WYOMING											

#### MISCELLANEOUS STATS/SAN DIEGO STATE RECORD

2022-	23 Season		Career	
Category	Games	SDSU W/L	Games	SDSU W/L
Double-Figure Scoring	0	0-0	0	0-0
15-Point Games	0	0-0	0	0-0
Led SDSU in Scoring	0	0-0	0	0-0
Led SDSU in Rebounding	0	0-0	0	0-0
Led SDSU in Assists	0	0-0	0	0-0
Multiple Three-Pointers	0	0-0	0	0-0
One Turnover or Less	2	2-0	28	27-1

Consecutive Games	Current	Long
Consecutive Games Played	-	5
Without Fouling Out	29	29*
Scoring A Point	-	2
At Least One Three-Pointer	-	1
One Turnover or Less	2	26
* - Denotes an active streak		

## **BARNETT CAREER STATISTICS**

PANT		ANELN JIA																	
Year	G-GS	MinAvg.	FG-FGA	Pct.	3P-3PA	Pct.	FT-FTA	Pct.	OR	DR	Reb	Avg.	PF-D	AT	TO	BS	ST	Pts	Avg.
19-20	10-0	16-1.6	1-6	.167	0-1	.000	1-2	.500	0	0	0	0.0	5-0	2	2	0	1	3	0.3
20-21	8-0	17-2.1	2-3	.667	0-0	.000	0-0	.000	0	2	2	0.3	1-0	4	3	0	3	4	0.5
21-22	8-0	18-2.3	2-4	.500	0-0	.000	0-0	.000	1	1	2	0.3	0-0	1	1	0	1	4	0.5
22-23	3-0	20-6.7	1-5	.200	1-2	.500	0-0	.000	1	2	3	1.0	2-0	3	4	0	1	3	1.0
TOTAL	29-0	71-2.4	6-18	.333	1-3	.333	1-2	.500	2	5	7	0.2	8-0	10	10	0	6	14	0.5

Points	
Season	23 at Wyoming (1/7/23)
Career	23 at Wyoming (1/7/23)
Reboun	ds
Season	4 vs. Occidental (12/2/22)
	4 vs. UC Irvine (11/29/22)
Career	6 vs. Creighton (3/17/22)
	6 vs. New Mexico (1/31/22)
	6 vs. Colorado State (1/8/22)

#### Assists

6 at Stanford (11/15/22) Season 6 vs. Cal State Fullerton (11/7/22) Career 6 at Stanford (11/15/22) 6 vs. Cal State Fullerton (11/7/22) 6 vs. Wyoming (1/28/21)

#### Field Goals

8 at Wyoming (1/7/23) Season 8 at Wyoming (1/7/23) Career

#### Field Goals Attempted

15 at Wyoming (1/7/23) Season 15 at Wyoming (1/7/23) Career

#### Three-Point Field Goals

5 at Wyoming (1/7/23) Season 5 at Wyoming (1/7/23) Career

#### Three-Point FG Attempted

11 at Wyoming (1/7/23) Season Career 11 at Wyoming (1/7/23)

#### **Free Throws**

5 vs. Saint Mary's (12/10/22) Season Career 5 vs. Saint Mary's (12/10/22) 5 vs. UC Riverside (11/9/21) 5 vs. Nevada (3/12/21)

#### **Free Throws Attempted**

8 vs. Saint Mary's (12/10/22) Season 8 vs. Saint Mary's (12/10/22) Career <u>Steals</u> Season

#### 6 vs. Brigham Young (11/11/22) Career 6 vs. Brigham Young (11/11/22)

#### **Blocked Shots**

1 vs. UC Irvine (11/29/22) Season 1 at Stanford (11/15/22) Career 1 vs. UC Irvine (11/29/22) 1 at Stanford (11/15/22) 1 at Utah State (1/26/22) 1 vs. Boise State (1/22/22) 1 vs. Colorado State (1/8/22) 1 vs. Long Beach State (11/30/21) 1 vs. Pepperdine (12/6/20)

Minutes	s Played
Season	33:51 at Colorado State (1/18/23)
Career	35:16 at San Jose State (2/9/22)

## RIITIED CAREER STATISTICS

DUIL	<u>en va</u>	<u>NEEN JIAI</u>																	
Year	G-GS	MinAvg.	FG-FGA	Pct.	3P-3PA	Pct.	FT-FTA	Pct.	OR	DR	Reb	Avg.	PF-D	AT	TO	BS	ST	Pts	Avg.
20-21	28-2	349-12.4	40-101	.396	9-31	.290	32-48	.667	5	43	48	1.7	49-1	43	35	1	24	121	4.3
21-22	27-25	685-25.4	70-179	.391	23-70	.329	34-44	.773	11	46	57	2.1	67-1	57	53	4	46	197	7.3
<u>22-23</u>	19-19	484-25.5	71-157	.452	22-63	.349	28-39	.718	3	35	38	2.0	52-0	52	37	2	34	192	10.1
TOTAL	74-46	1,517-20.5	181-437	.414	54-164	.329	94-131	.718	19	124	143	1.9	168-2	152	125	7	104	510	6.9



# LAMONT BUTLER

## GUARD • 6-2 • 195 • JUNIOR - 2L MORENO VALLEY, CALIF. (RIVERSIDE POLY HIGH)

SDSU Record: 57-17 MW Record: 32

### **Quick Hits**

- A physical guard who can score from all three levels and is an elite defender.
- Was the only Aztec true freshman (2020-21) to start back-to-back games since Nathan Mensah on March 15 & 16, 2019 and is just the third freshman in the last five seasons to start a game for SDSU (Matt Mitchell & Nathan Mensah).
- Is the 25th Aztec since the start of the 1999-00 season to finish a game with a 6:1 assists-to-turnover ratio (vs. Cal State Fullerton - 11/7/22) and if you include his 4 steals, he is one of two SDSU players, and the first since Deandre Moore vs. Wyoming on 3/1/01.
- Since the start of the Dutcher/Fisher era (1999-00) is just the second Aztec to have four steals & a 6:1 assist-to-turnover ratio in a game (also Deandre Moore vs. Wyoming on March 1, 2001). He did it in the season opener vs. Cal State Fullerton (11/7).

#### As a Junior (2022-23 Season)

MW Rankings: No. 5 in steals NCAA Rankings: No. 99 in steals per game

- Scored 11 pts vs. Cal State Fullerton (11/7) with three boards and a aame-high 6 assists & 1 turnover and four steals. Since the start of the Dutcher/Fisher era (1999-00) he is just the second Aztec to have four steals and a 6:1 assist-to-turnover ratio in a game (also Deandre Moore vs. Wyoming on March 1, 2001).
- Back-to-back double diait scoring games for the first time this season, at Stanford (11/15) & vs. Ohio State (11/21), incl. a season-best 15 pts. vs. Ohio State, where he matched a career-high six FG.
- Set a career-high with 23 points at Wyoming (1/7) with a career-best five 3-pointers and overall eight made field goals.

#### As a Sophomore (2021-22 Season)

MW Rankings: No. 2 in steals NCAA Rankings: No. 104 in steals per game, No. 191 in steals

- In the first seven games, averaged 9.7 points on 45.8 percent shooting (22-of-48), 47.1 percent from distance (8-of-17) and 72.7 percent from the line (16-of-22), 2.1 rebounds and 2.0 assists, before a wrist injury sidelined him for 40 days.
- Led the team and was second in the Mountain West in steals (46).
- Scored a career-best 16 points (6-of-6 FG & 3-of-3 3FG) vs. Georgetown in the semifinal of the Paycom Wooden Legacy (the first SDSU player in 26 seasons to post a perfect night shooting from the field with at least six field goal attempts and at least three 3-point field goal attempts).

#### As A Freshman (2020-21 Season)

- Is the only player, regardless of class, to compile at least 13 points & five steals off the bench (at Utah State on 1/16/21) for SDSU in the last 26 years.
- Combine his 13 pts & 5 steals at Utah State & he is just the third San Diego State true freshman • to have at least that many points and steals in a game since the start of the 1996-97 season (Kyle Spain & Richie Williams in 2005-06).
- His 13 pts at Utah State (1/16) are the most by a San Diego State true freshman since Matt Mitchell scored 17 points at Air Force on Feb. 21, 2018.

#### Trending

- In the last five games averaging 15.4 pts on 26-of-58 (44.8 percent) shooting from the floor, with 2.4 asissts, and 2.0 rebounds.
- The team is 57-17 in games in which he has played, and is 35-11 in his starts where he is averaging 8.5 points, 2.2 rebounds & 2.5 assists. •
  - His 10 assists in the first two games of 2022-23 equals the best two game total in his collegiate career and he then equaled it in the second and third games of the campaign.
- In MW games this year, is averaging 13.1 pts. on 33-of-69 (47.8 percent) from the field, 12-of-32 (37.5 percent) from deep and 14-of-16 (87.5 percent) from the line. •
  - In games in which he has one or fewer turnovers San Diego State has a 33-7 record & in games in which he has started and recorded one or fewer turnovers, SDSU is 15-5.
- Has totaled 12 games of three or more steals and in those contests San Diego State has an 11-1 record.
- In his first two seasons, scored in double figures in 21.8 percent of his games (12-of-55), this season he has done it in 42.1 percent of his games (8-of-19). .
- SDSU is undefeated in the 11 games this season (11-0) in which he has shot at least 50.0 percent and for his career the Aztecs are 27-4 when he makes at least half of his field goal attempts.
- In MW road games in 2022-23, is averaging 15.5 points and is shooting 48.9 percent (22-of-45), including 45.0 from long range (9-of-20). •
  - In MW home games in 2022-23, is averaging 1.0 points and is shooting 45.8 percent (11-of-24), but just 25.0 from long range (3-of-12).

2021-22 Mountain West All-Defensive Team Paycom Wooden Legacy All-Tournament Team 2020-21 Mountain West Scholar-Athlete, Academic All-Mountain West

## 2022-23 GAME-BY-GAME STATISTICS

Opponent	GS	MP	FG	3FG	FT	O-D-R	PF	TP	A	T0	S	B
CAL STATE FULLERTON	*	23	5-10	1-4	0-0	0-3-3	3	11	6	1	4	0
BRIGHAM YOUNG	*	23	2-4	1-2	0-0	0-2-2	4	5	4	4	6	0
at Stanford	*	28	3-5	2-3	3-4	0-0-0	1	11	6	0	1	1
<u>vs. Ohio State</u>	*	31	6-12	1-3	2-2	0-2-2	2	15	3	0	1	0
<u>vs. Arizona</u>	*	25	2-8	0-2	0-0	0-0-0	4	4	1	5	1	0
<u>vs. Arkansas</u>	*	22	3-9	0-1	3-5	0-2-2	2	9	0	3	1	0
UC IRVINE	*	30	3-7	0-3	0-0	0-4-4	4	6	4	1	3	1
OCCIDENTAL	*	17	3-5	2-3	1-2	1-3-4	0	9	3	1	0	0
TROY	*	22	0-6	1-4	0-0	0-2-2	3	5	3	2	2	0
<u>vs. Saint Mary's</u>	*	30	3-7	0-1	5-8	0-3-3	2	11	2	0	1	0
KENNESAW STATE	*	23	4-7	1-2	0-2	0-1-1	4	9	3	2	4	0
UC SAN DIEGO	*	24	2-8	1-3	0-0	0-3-3	3	5	3	2	1	0
AIR FORCE	*	21	3-6	0-2	0-0	0-2-2	2	6	2	4	2	0
at UNLV	*	15	4-5	1-1	0-0	0-0-0	4	9	0	2	0	0
at Wyoming	*	28	5-15	5-11	2-2	1-1-2	2	23	2	0	1	0
NEVADA	*	31	5-9	2-5	3-4	0-2-2	4	15	4	4	2	0
NEW MEXICO	*	26	3-9	1-5	2-2	0-1-1	3	9	4	3	2	0
at Colorado State	*	34	7-14	2-4	3-4	0-2-2	2	19	2	1	2	0
at Air Force	*	32	3-11	1-4	4-4	1-2-3	3	11	0	2	0	0
UTAH STATE												
SAN JOSE STATE												
at Nevada												
BOISE STATE												
at Utah State												
UNLV												_
at Fresno State												
COLORADO STATE												
at New Mexico												
at Boise State												
WYOMING												

#### MISCELLANEOUS STATS/SAN DIEGO STATE RECORD

2022-	23 Season		Career	
Category	Games	SDSU W/L	Games	SDSU W/L
Double-Figure Scoring	8	7-1	20	16-4
15-Point Games	4	4-0	6	5-1
Led SDSU in Scoring	2	2-0	4	3-1
Led SDSU in Rebounding	0	0-0	0	0-0
Led SDSU in Assists	3	3-0	11	10-1
Multiple Three-Pointers	5	5-0	12	9-3
Multiple Steals	8	7-1	28	24-4
One Turnover or Less	8	7-1	40	33-7

Consecutive Games	Current	Long
Consecutive Games Played	39	39*
Scoring A Point	24	32
One Turnover or Less	-	5
* 0		

#### SEASON HIGHS

Points Season

Rebounds Season

Assists

Season

Field Goals Season

Field Goals Attempted

Three-Point Field Goals
Season

Three-Point FG Attempted
Season

Free Throws Season

Free Throws Attempted
Season

<u>Steals</u> Season

Blocked Shots Season

Minutes Played Season



# 10 • CAM LAWIN (lah-WEEN)

GUARD • 6-3 • 175 • FRESHMAN - HS CHICAGO, ILL. (ORR ACADEMY)

## Quick Hits

• A non-scholarship player who is in his first seasons as an Aztec.

#### <u>High School</u>

• A 2022 graduate of Orr High School in Chicago, Ill.

- As a senior was a fourth-team *Chicago Sun-Times* All-City Team performer.
- Chose to attend San Diego State after offers from De Paul and Detroit Mercy.

Opponent	GS	MP	FG	3FG	FT	O-D-R	PF	TP	A	TO	S	B
CAL STATE FULLERTON		DNP										
BRIGHAM YOUNG		DNP										
at Stanford		DNT										
<u>vs. Ohio State</u>		DNT										
vs. Arizona		DNT										
<u>vs. Arkansas</u>		DNT										
UC IRVINE		DNP										
OCCIDENTAL		DNP										
TROY		DNP										
<u>vs. Saint Mary's</u>		DNT										
KENNESAW STATE		DNP										
UC SAN DIEGO		DNP										
AIR FORCE		DNP										
at UNLV		DNT										
at Wyoming		DNT										
NEVADA		DNP										
NEW MEXICO		DNP										
at Colorado State		DNT										
at Air Force		DNT										
UTAH STATE												
SAN JOSE STATE												
at Nevada												
BOISE STATE												
<u>at Utah State</u>												
UNLV												
<u>at Fresno State</u>												
COLORADO STATE												
at New Mexico												
at Boise State												
WYOMING												

2022-23 GAME-BY-GAME STATISTICS

## MISCELLANEOUS STATS/SAN DIEGO STATE RECORD

2022-	23 Season		Career	
Category	Games	SDSU W/L	Games	SDSU W/L
Double-Figure Scoring	0	0-0	0	0-0
15-Point Games	0	0-0	0	0-0
Led SDSU in Scoring	0	0-0	0	0-0
Led SDSU in Rebounding	0	0-0	0	0-0
Led SDSU in Assists	0	0-0	0	0-0
Multiple Three-Pointers	0	0-0	0	0-0
One Turnover or Less	0	0-0	9	9-0

Consecutive Games	Current	Long

Consecutive Games Playea	-	-
Without Fouling Out	-	
Scoring A Point	-	
At Least One Three-Pointer	-	
One Turnover or Less	-	
* - Denotes an active streak		

### LAWIN CAREER STATISTICS

Year	G-GS	MinAvg.	FG-FGA	Pct.	3P-3PA	Pct.	FT-FTA	Pct.	OR	DR	Reb	Avg.	PF-D	AT	TO	BS	ST	Pts	Avg.
22-23		· ·										•							•

**Points** 8 vs. Occidental (12/2/22) Season Rebounds 3 vs. Occidental (12/2/22) Season

Assists 1 vs. Occidental (12/2/22) Season

**Field Goals** 3 vs. Occidental (12/2/22) Season

**Field Goals Attempted** 5 vs. Occidental (12/2/22) Season

**Three-Point Field Goals** Season

**Three-Point FG Attempted** Season

Free Throws 2 vs. Occidental (12/2/22) Season

**Free Throws Attempted** 2 vs. Occidental (12/2/22) Season

**Steals** Season

**Blocked Shots** 

1 vs. Occidental (12/2/22) Season

**Minutes Played** 

Season 13:54 vs. Occidental (12/2/22)



## DEMARSHAY JOHNSON JR. 11

FORWARD • 6-10 • 235 • REDSHIRT FRESHMAN - HS OAKLAND, CALIF. (SALESIAN COLLEGE PREP)

SDSU Record: 3-0 MW Record: 0-0

#### Quick Hits

In four high school seasons, led his team to a 101-12 record, including a 37-0 mark in Tri-County Athletic League (TCAL) play.

## As A Sophomore (2022-23 Season)

• Appeared in his first game as an Aztec playing 4 minutes vs. Cal State Fullerton (11/7). • Scored a season-high eight points in the win over Occidental (12/2), also added 3 rebs, a block

#### As A Freshman (2021-22 Season)

Utilized his redshirt season.

#### **High School**

and an assist.

- A 2021 graduate of Salesian College Prep in Richmond, California.
- A three-star recruit according to Rivals and 247Sports, who also had him rated as the No. 27 center in the nation. •
- The program won three TCAL championships and back-to-back (2017-18 & 2018-19) CIF North Coast Section Division III titles.
- As a sophomore earned honorable mention All-TCAL distinction as Salesian went 31-1, including 10-0 in league play.
- As a junior (2019-20) Salesian posted a 25-7 record, were TCAL champions with a 10-0 mark, • and reached the semifinals of the CIF North Coast Section Open Division playoffs.
- In each of his first three years, Salesian finished the season nationally ranked No. 16 (2017-18), • No. 14 (2018-19) and No. 31 (2019-20) according to maxpreps.com.
- Selected San Diego State among offers from UNLV, Pepperdine, and Cal Poly among others.

#### 2022-23 GAME-BY-GAME STATISTICS

Opponent	GS	MP	FG	3FG	FT	O-D-R	PF	TP	A	TO	s	B
CAL STATE FULLERTON		4	0-0	0-0	0-0	0-0-0	1	0	0	0	0	0
BRIGHAM YOUNG		DNP										
at Stanford		DNP										_
<u>vs. Ohio State</u>		DNP										
vs. Arizona		DNP										
<u>vs. Arkansas</u>		DNP										
UC IRVINE		DNP										
OCCIDENTAL		14	3-5	0-0	2-2	1-2-3	0	8	1	1	0	1
TROY		DNP										
<u>vs. Saint Mary's</u>		DNP										
KENNESAW STATE		6	0-0	0-0	0-0	0-1-1	0	0	0	2	0	0
UC SAN DIEGO		DNP										
AIR FORCE		DNP										
<u>at UNLV</u>		DNP										
at Wyoming		DND										
NEVADA		DNP										
NEW MEXICO		DNP										
at Colorado State		DNP										
at Air Force		DNP										
UTAH STATE												
SAN JOSE STATE												
<u>at Nevada</u>												
BOISE STATE												_
<u>at Utah State</u>												_
UNLV												
at Fresno State												
COLORADO STATE												
at New Mexico												_
at Boise State												
WYOMING												

#### MISCELLANEOUS STATS/SAN DIEGO STATE RECORD

2022-	23 Season		Career	
Category	Games	SDSU W/L	Games	SDSU W/L
Double-Figure Scoring	0	0-0	0	0-0
15-Point Games	0	0-0	0	0-0
Double Figure Rebounds	0	0-0	0	0-0
Led SDSU in Scoring	0	0-0	0	0-0
Led SDSU in Rebounding	0	0-0	0	0-0
Led SDSU in Assists	0	0-0	0	0-0
Multiple Blocked Shots	0	0-0	0	0-0
One Turnover or Less	2	2-0	2	2-0

Consecutive Games	Current	Long
Consecutive Games Played	-	ī
Without Fouling Out	3	3*
Scoring A Point	-	1
At Least One Three-Pointer	-	
One Turnover or Less	-	1
* Demotes an active stands		

notes an active strea

JOHN	ISON J	IR. CAREE	R STATIS'	rics															
Year	G-GS	MinAvg.	FG-FGA	Pct.	3P-3PA	Pct.	FT-FTA		OR	DR				AT	TO	BS	ST	Pts	Avg.
22-23	3-0	24-8.0	3-5	.600	0-0	.000	2-2	1.000	1	3	4	1.3	1-0	1	3	1	0	8	2.7

Points	
Comon	

Season	21 at UNLV (12/31/22)
	21 vs. Arizona (11/22/22)
	21 vs. Brigham Young (11/11/22)
Career	39 vs. Abilene Christian (3/11/22)

#### Rebounds

Season	6 at UNLV (12/31/22)
Career	8 vs. Utah Valley (1/12/22)*

#### Accieta

Season	6 at Colorado State (1/18/23)
	6 at Stanford (11/15/22)
Career	13 vs. Portland (12/30/20)*

#### Field Goal

TICIU OU	7413
Season	6 vs. UC San Diego (12/20/22)
	6 vs. Arizona (11/22/22)
	6 vs. Brigham Young (11/11/22)
	6 vs. Cal State Fullerton (11/7/22)
Career	12 vs. UC San Diego (12/12/21)*

#### Field Goals Attempted

Season	16 vs. Arizona (11/22/22)
Career	24 at Long Beach State (12/6/20)

#### Three-Point Field Goals

Season	4 at UNLV (12/31/22)
	4 vs. UC San Diego (12/20/22)
	4 vs. Cal State Fullerton (11/7/22)
Career	5 at California Baptist (3/5/21)*
	5 at Dixie State (2/6/21)*
	5 at Long Beach State (12/6/20)*

### Three-Point FG Attempted

Season	7 vs. Kennesaw State (12/12/22)
	7 vs. Arizona (11/22/22)
Career	12 at California Baptist (3/5/21) *

#### Free Throws

Season	9 at UNLV (12/31/22)
Career	17 vs. Abilene Christian (3/11/22)*

#### **Free Throws Attempted**

Season	11 at UNLV (12/31/22)
Career	20 vs. Abilene Christian (3/11/22)*

#### **Steals**

4 at Stanford (11/15/22) Season 6 vs. UC San Diego (12/12/21)\* Career 6 vs. McNeese (12/1/21)\*

#### **Blocked Shots**

1 vs. Air Force (12/28/22) Season 2 vs. (SUN (11/30/20)\* Career

#### **Minutes Played**

Season Career	35:46 vs. Troy (12/5/22) 42 at California Baptist (1/17/22)
*	

at Seattle U



# 12 • DARRION TRAMMELL (DAIRY-on trah-MEL)

Opponent CAL STATE FULLERTON

BRIGHAM YOUNG

at Stanford

vs. Ohio State

vs. Arkansas

vs. Arizona

UC IRVINE

TROY

OCCIDENTAL

vs. Saint Mary's

UC SAN DIEGO

AIR FORCE

<u>at Wyoming</u> NEVADA

at UNLV

KENNESAW STATE

**GUARD • 5-10 • 175 • SENIOR - TR** MARIN CITY, CALIF. (ST. IGNATIUS HIGH/CITY COLLEGE OF SAN FRANCISCO/SEATTLE U)

2021-22 NABC First Team All-District 6, First Team All-WAC, All-Defensive Team & All-Tournament Team 2020-21

#### NABC First Team All-District 6, First-Team All-WAC, All-Newcomer Team & All-Tournament Team

23

31

INJ

2022-23 GAME-BY-GAME STATISTICS

MP FG 3FG FT O-D-R PF

24 6-7 4-5 2-2 0-2-2

35 6-13 3-5 6-8 1-2-3

29 0-5 0-2 6-7 0-3-3

30 6-16 1-7 8-9 0-2-2

34 5-13 1-4 2-2 0-2-2

27 3-11 1-4 0-1 0-2-2

24 5-13 2-7 2-2 2-2-4

28 6-11 4-6 2-2 0-5-5

31 2-8 1-5 1-2 0-0-0

34 4-8 4-5 9-11 2-4-6

26 1-5 1-2 1-2 0-0-0

28 2-3 2-3 0-0 0-1-1

1-8 0-3 4-6 0-2-2

3-8 1-3 0-0 0-1-1

36 4-13 1-6 5-5 0-4-4 4 14 4

A TO S

2 2

20

0 2 0

2 0

2 1

0

0

TP

18

21 4

1 6 4 1 1

4 21 2 1 3

3 7

3

٥ 18

1 6 5 2 1

0 21

2 14 4

6 4

11

0 0 0

. . . . .

0 13

## MW Record: 6-1

- **Quick Hits** Can play both point and shooting guard & score from all three levels.
- One of four players in Division I who totaled at least 539 points, dished out at least 157 assists and had a 1.73:1 assist-to-turnover ratio and if you add his 5-10 height to the mix, he is the only player to accomplish those statistics in 2021-22.
- Left Seattle U ranked on its career lists, No. 2 in free throw percentage (.840), No. 2 in steals average (2.3/g), No. 3 in assists average (5.1), No. 9 in steals (123) and No. 10 in scoring average (18.7 ppg).
- Mountain West Player of the Week (Nov. 14)

#### As a Senior (2022-23 Season)

MW Rankings: No. 5 in assist-to-turnover ratio, No. 7 in steals, No. 8 in assists, No. 11 in free throw percentage

#### NCAA Rankings: No. 98 in assist-to-turnover ratio

- Made his Aztec debut vs. Cal State Fullerton (11/7) & totaled a team-high 18 pts on 6-of-7 shooting, incl. 4-of-5 from behind the arc.
- Is the first Aztec to shoot at least .857 (6-of-7 FG) with a minimum 6 made field goals in debut since at least the start of the 1996-97 season.
- Led the team with six assists and four steals at Stanford (11/15). .
- Matched a season-best w/ 21 pts. vs. Arizona (11/22).
- . Tallied 44 points (14.7 ppg.) over three games at the Maui Jim Maui Invitational. •
- Set a season-best w/ 5 rebs. & 4 3FGs vs. UC San Diego (12/20)

#### As a Junior at Seattle U (2021-22 Season) WAC Rankings: No. 1 in assists, No. 1 in assists per game, No. 1 in steals, No. 1 in steals per

	ing, inclor-o nom bening me arc.	NEW MEXICO	*	26	1-8	0-5	2-6	0-1-1	1
•	Is the first Aztec to shoot at least .857 (6-of-7 FG) with a minimum 6 made field goals in his SDSU	at Colorado State	*		4-11	0-5	3-4	0-3-3	0
	debut since at least the start of the 1996-97 season.	at Air Force	*	30	5-11	1-4	1-1	0-2-2	1
•	Led the team with six assists and four steals at Stanford (11/15).	UTAH STATE							
	Matched a season-best w/ 21 pts. vs. Arizona (11/22).	SAN JOSE STATE							
		<u>at Nevada</u>							
	Tallied 44 points (14.7 ppg.) over three games at the Maui Jim Maui Invitational.	BOISE STATE							
•	Set a season-best w/ 5 rebs. & 4 3FGs vs. UC San Diego (12/20)	<u>at Utah State</u>							
		UNLV							
٨	a Junior at Seattle U (2021-22 Season)	at Fresno State							
		COLORADO STATE							
WA	<u>IC Rankings:</u> No. 1 in assists, No. 1 in assists per game, No. 1 in steals, No. 1 in steals per game, No.	at New Mexico							
2 i	in free throws, No. 3 in free throw attempts, No. 5 in points, No. 5 in free-throw percentage, No. 5	at Boise State							
	points per game, No. 6 in field goal attempts, No. 6 in minutes per game, No. 7 in field goals, No.	WYOMING							
	in field-aoal percentaae. No. 8 in assist-to-turnover ratio. No. 8 in minutes. No. 9 in 3-point field								

## NCAA Rankings: No. 5 in steals, No. 5 in steals per game, No. 19 in free throws, No. 33 in free throw MISCELLANEOUS STATS/SAN DIEGO STATE & SEATTLE U RECORD

2022-	-23 Season		Career	
Category	Games	SDSU W/L	Games	SDSU/SU W/L
Double-Figure Scoring	10	8-2	59	40-19
15-Point Games	5	4-1	42	27-15
Double-Figure Assists	0	0-0	1	1-0
Double Doubles	0	0-0	1	1-0
Led TEAM in Scoring	3	2-1	29	17-12
Led TEAM in Rebounding	0	0-0	6	3-3
Led TEAM in Assists	15	12-3	63	42-21
Multiple Steals	9	7-2	42	26-16
One Turnover or Less	7	5-2	15	12-3

Consecutive Games	Current	Long
Consecutive Games Played	11	26
Scoring A Point	72	72*
One Turnover or Less		4
* - Denotes an active streak		

attempts, No. 1 in free throw attempts, No. 1 in free throws, No. 1 in free-throw percentage, No. 1 in minutes, No. 2 in assists, No. 2 in assists per game, No. 2 in 3-point field goals per game, No. 2 in minutes per game, No. 3 in assist-to-turnover ratio, No. 6 in field goal percentage NCAA Rankings: No. 17 in free throws, No. 19 in points per game, No. 33 in assists per game, No. 34 in free throw attempts, No. 36 in free-throw percentage, No. 38 in steals per game, No. 43 in points,

No. 47 in assists, No. 47 in minutes per game, No. 51 in steals, No. 56 in field goal attempts, No. 115

WAC Rankings: No. 1 in points, No. 1 in points per game, No. 1 in field goal attempts, No. 1 in field

goals, No. 1 in steals, No. 1 in steals per game, No. 1 in 3-point field goals, No. 1 in 3-point field goal

attempts, No. 39 in assists per game, No. 45 in assists, No. 96 in points per game, No. 110 in points,

No. 116 in free-throw percentage, No. 143 in field goal attempts, No. 177 in assist-to-turnover ratio Ranked as the 5th most productive pick and roll scorer in the nation (6.9 ppg) according to Synergy

games in which he shot at least 40.0 percent from the floor, the Redhawks were 11-5.

Reached double figure scoring in 28-of-31 games averaging 17.3 ppg (No. 5 in the WAC).

In the 21 games in which he made a minimum of four field goals, the team was 15-6, and in the 16

in field goals • Led the WAC (No. 19 nationally) in scoring at 20.5 ppg, reaching double figure scoring 21 times, including 11 games of 20 or more and three games of 30 or more points. Made at least three buckets in every contest, led by a single-game best 11 field goals at Dixie State (2/6) and also knocked down 10 baskets at Long Beach State (12/6) and at Dixie

- State (2/5). The two Dixie State games marked the sixth time since the start of the 2008-09 season that a Redhawk made 10 or more buckets in back-to-back games
- Ranked No. 33 nationally and No. 3 in the WAC in assists (5.3/g). •

Led the WAC in steals (78), assists (155) and assists per game.

As a Sophomore at Seattle U (2020-21 Season)

Led the conference and was No. 36 nationally with a 86.6 percent shooting mark from the line.

#### **Trending**

goal attempts

Sports.

•

- In 72 career games, has 59 in which he has scored at least 10 points and his team is 40-19 in those contests.
- Is the fourth active player in the nation to score at least 1,100 points, while shooting at least 40.0 percent from the floor, and dish out 330 assists since the start of the 2020-21 season.
- One of three active players in Division I, since the start of the 2020-21 campaign, who has shot at least 82.9 percent from the line with a minimum of 415 attempts. (also: Kendric Davis of Memphis & Souley Boum of Xavier)
  - The only player in the MW with at least 65 assists, no more than 32 turnovers and at least 30 steals this year.
- For his career, he has a 1.71:1 assist-to-turnover ratio on 345 dimes in 72 career aames (4.8 per game).
- Knocked down at least one FG in the first 56 games of his collegiate career, a streak broken at Stanford (11/15).

## TDAMMELL CADEED STATISTICS

IKAN		LAKEEK 3	<u> </u>	3													^_	at Seattle L	<u> </u>
Year	G-GS	MinAvg.	FG-FGA	Pct.	3P-3PA	Pct.	FT-FTA	Pct.	OR	DR	Reb	Avg.	PF-D	AT	TO	BS	ST	Pts	Avg.
20-21*	23-18	820-35.7	148-359	.412	46-132	.348	129-149	.866	14	73	87	3.8	57-2	123	79	6	45	471	20.5
21-22*	31-31	1036-33.5	162-403	.402	54-158	.342	161-196	.821	15	102	117	3.8	70-1	157	91	4	80	539	17.4
<u>22-23</u>	18-18	527-29.3	64-172	.372	27-81	.333	54-70	.771	5	38	43	2.4	30-0	65	32	1	30	209	11.6
TOTAL	72-67	2,384-33.1	374-934	.400	127-371	.342	344-415	.829	34	213	247	3.4	157-3	345	202	11	155	1,219	16.9

		٠		-	
צו	2		ю	٠	r
	U	Ц	ш	Ц	E

romis	
Season	23 vs. Brigham Young (11/11/22)
Career	23 vs. Brigham Young (11/11/22)
D . I	1.
Reboun	as
Season	12 vs. IIC San Diego (12/20/22)

Season	12 vs. UC San Diego (12/20/22)
Career	12 vs. UC San Diego (12/20/22)

#### Accist

Season	3 vs. UC San Diego (12/20/22)
	3 vs. UC Irvine (11/29/22)
	3 vs. Cal State Fullerton (11/7/22)
Career	3 vs. UC San Diego (12/20/22)
	3 vs. UC Irvine (11/29/22)
	3 vs. Cal State Fullerton (11/7/22)

#### **Field Goals**

Season	8 vs. Brigham Young (11/11/22)
Career	8 vs. Brigham Young (11/11/22)

#### **Field Goals Attempted**

Season	16 vs. Brigham Young (11/11/22)
Career	16 vs. Brigham Young (11/11/22)

#### **Three-Point Field Goals**

Season Career

#### **Three-Point FG Attempted**

Season	2 vs. Brigham Young (11/11/22)
Career	2 vs. Brigham Young (11/11/22)
	2 vs. Northwestern State (12/2/20)*

#### Free Throws

10 vs. Kennesaw State (12/12/22) Season 12 vs. Purdue Ft. Wayne (11/11/18)+ Career

#### **Free Throws Attempted**

Season	11 vs. Kennesaw State (12/12/22)
	11 vs. Brigham Young (11/11/22)
Career	14 vs. Purdue Ft. Wayne (11/11/18)+

#### **Steals**

Season	3 vs. Arizona (11/22/22)
Career	3 vs. Arizona (11/22/22)
	3 vs. UC Irvine (11/21/19)*

#### **Blocked Shots**

Season	1 vs. New Mexico (1/14/23)
	1 vs. Air Force (12/28/22)
	1 vs. Ohio State (11/21/22)
	1 vs. Brigham Young (11/11/22)
Career	4 vs. Purdue Ft. Wayne (11/11/18)+

#### **Minutes Played**

28:35 vs. Brigham Young (11/11/22) Season 28:35 vs. Brigham Young (11/11/22) Career

\* - at TCU + - at Ohio State



## SDSU Record: 15-4

Quick Hits

#### • First name is pronounced JAY-den. Sat out the 2021-22 season due to NCAA transfer rules.

### As a Senior (2022-23 Season)

#### MW Rankings: No. 10 in offensive rebounds, No. 16 in rebounding

- Scored 11 points and dished out a career-best 3 assists vs. Cal State Fullerton (11/7), in his first career game as an Aztec.
- Totaled 23 points vs. Brigham Young, a career-high, on 8-of-16 FGs, both also career-bests.
- Was an efficient 6-of-8 (.750) from the floor in a 14-point effort at Stanford (11/15), his third straight double digit scoring effort to start his Aztec career.
- Grabbed a then career-high matching and season-best 8 rebounds vs. Saint Mary's (12/10).
- In his first start as an Aztec, pulled down a career-high 12 rebounds, equaling a career-best w/ 5 offensive boards and three assists.

#### As a Senior (2021-22 Season) Utilized his redshirt season

- As a Junior at TCU (2020-21 Season) Played in 23 of the team's 26 games, including his first start for the Horned Frogs vs. Providence (12/9).
- Set career-highs in points, points per game, assists, rebounds, minutes, field goals, field goal attempts and field goal percentage.
- Totaled three double figure scoring games including a career-high 20 points at West Virginia (3/4). Ranked No. 5 on the team in points per game (5.8) despite playing fewer minutes than any of the
- top-9 regular players.
- Twice, at Iowa (2/9) & at Vest Virginia (3/4) equaled a career-best with 8 rebounds, among nine MISCELLANEOUS STATS/OHIO STATE-TCU RECORD games of 5+ rebounds.
- 3.9 rebounds per game ranked No. 3 on the team & his 40 offensive boards were the second most amona the Horned Froas.
- In his most productive college game, went 7-of-10 from the floor, and 6-of-8 from the line with 8 rebounds in 19 minutes at West Virginia.

#### As a Sophomore at TCU (2019-20 Season)

- Played in all 30 games for the Horned Frogs.
- Made his TCU debut vs. Air Force (11/18) after transferring from Ohio State.
  - His .523 field goal percentage (23-of-44) ranked No. 2 on the squad.
  - 2.9 rebounds per game was 5th best on the team and tops among non-starters.
- Twice scored a season-high 11 points vs. Winthrop (12/11) & at Oklahoma (1/18).
- Had seven games of 5+ rebounds, including equaling his career-best 8 at Kansas (3/4).
- Attempted a season-high 10 free throws vs. Winthrop and sank a season-best 7 at Oklahoma.

#### As a Freshman at Ohio State (2018-19 Season)

- Made his collegiate debut vs. Purdue Fort Wayne (11/11) and played in 26 games, making two starts
- Reached double-figure scoring three times, including season-highs of 16 points vs. Purdue Fort Wayne (11/11) and at Purdue (3/2). •

#### Trending

٠

- Reached double figure scoring in three consecutive games (Cal State Fullerton to Stanford) for the first time in his career.
- In 29 career games in which he grabs at least 5 rebounds, his team has a 21-8 record and he is 10-1 as an Aztec when he does it.
- For the season, averages 15.1 points (45.7 FG percentage), 11.8 rebounds, 1.4 steals, 2.6 assists and 0.5 blocks per 40 minutes played.
- A career 3.2 rebound per game player, in his last nine contests, is averaging 6.7 boards and set a career-high with 12 vs. UC San Diego (12/20).
- One of 11 Aztecs, since the start of the Dutcher/Fisher era (1999-00), to have a game with at least 11 free throw attempts in which he shot at least .900 from the line (vs.
  - Kennesaw State 12/12).
- In the last five games is shooting 58.8 percent from the floor (10-of-17) and is grabbing 6.2 rebounds and disheing out 1.2 asissts.

## I-DEE CADEED CTATICTICS

LEVEE		EK SIAIIS															<u>+ - at Ol</u>	nio State	<u>*- at TCU</u>
Year	G-GS	MinAvg.	FG-FGA	Pct.	3P-3PA	Pct.	FT-FTA	Pct.	OR	DR	Reb	Avg.	PF-D	AT	TO	BS	ST	Pts	Avg.
18-19+	26-2	171-6.6	18-47	.383	0-3	.000	41-55	.745	18	27	45	1.7	27-0	6	12	6	3	77	3.0
19-20*	30-0	348-11.6	23-44	.523	0-0	.000	36-51	.706	45	41	86	2.9	75-2	3	14	12	13	82	2.7
20-21*	23-1	350-15.2	49-91	.538	0-4	.000	35-50	.700	40	50	90	3.9	48-0	6	12	3	7	133	5.8
<u>22-23</u>	19-1	342-18.0	43-94	.457	0-5	.000	43-57	.754	37	64	101	5.3	39-0	22	20	4	12	129	6.8
TOTAL	98-4	1,211-12.4	133-276	.482	0-12	.000	155-213	.728	140	182	322	3.3	189-2	37	58	25	35	421	4.3

# 13 • JAEDON LEDEE (JAY-den)

## FORWARD $\bullet$ 6-9 $\bullet$ 240 $\bullet$ SENIOR - TR HOUSTON, TEXAS (THE KINKAID SCHOOL/OHIO STATE/TCU)

MW Record: 6-1

	2022	2-23	GAM	E-BY	-GAN	ne stat	ISTI	CS				
Opponent	GS	MP	FG	3FG	FT	O-D-R	PF	TP	A	T0	S	B
CAL STATE FULLERTON		18	4-9	0-1	3-6	1-3-4	1	11	3	1	1	0
BRIGHAM YOUNG		29	8-16	0-2	7-11	3-3-6	3	23	0	3	1	1
at Stanford		22	6-8	0-0	2-2	0-4-4	2	14	0	1	0	0
vs. Ohio State		21	2-6	0-0	2-2	1-4-5	2	6	1	1	0	1
vs. Arizona		15	1-7	0-0	3-4	1-2-3	2	5	1	1	3	0
<u>vs. Arkansas</u>		15	2-4	0-0	2-2	0-1-1	3	6	0	0	0	0
UC IRVINE		13	0-2	0-1	0-0	1-2-3	0	0	3	0	0	0
OCCIDENTAL		17	2-4	0-0	3-4	3-2-5	1	7	2	0	0	0
TROY		11	1-1	0-0	2-2	1-1-2	2	4	0	2	0	0
vs. Saint Mary's		18	2-4	0-0	0-0	3-5-8	2	4	1	2	0	0
KENNESAW STATE		17	2-3	0-0	10-11	2-5-7	3	14	2	1	2	0
UC SAN DIEGO	*	23	1-7	0-0	0-0	5-7-12	3	2	3	2	1	0
AIR FORCE		22	2-3	0-0	2-3	3-3-6	2	6	0	2	1	1
at UNLV		13	0-3	0-0	0-0	2-2-4	2	0	0	0	1	0
at Wyoming		18	2-2	0-0	4-4	4-5-9	2	8	0	1	1	0
NEVADA		16	4-5	0-1	1-1	1-5-6	1	9	1	0	0	0
NEW MEXICO		23	0-2	0-0	0-0	1-2-3	3	0	2	2	0	1
at Colorado State		13	2-3	0-0	0-3	2-4-6	3	4	2	0	1	0
at Air Force		19	2-5	0-0	2-2	3-4-7	2	6	1	1	0	0
UTAH STATE												
SAN JOSE STATE												
at Nevada												
BOISE STATE												
at Utah State												
UNLV												
at Fresno State												
COLORADO STATE												
at New Mexico												
at Boise State												
WYOMING												

t	2022-2	23 Season		Career	SDSU/TCU/OSU
	Category	Games	SDSU W/L	Games	W/L
,	Double-Figure Scoring	4	4-0	12	8-4
)	15-Point Games	1	1-0	4	2-2
	Led TEAM in Scoring	2	2-0	4	2-2
	Led TEAM in Rebounding	4	3-1	10	5-5
	Led TEAM in Assists	0	0-0	0	0-0
	Multiple Blocked Shots	0	0-0	4	4-0
	Multiple Steals	2	1-1	6	5-1
	One Turnover or Less	13	11-2	82	45-37

Consecutive Games	Current	Long
Consecutive Games Played	42	42
Without Fouling Out	50	50*
Scoring A Point	2	22
One Turnover or Less	2	23

#### Point

Season	3 vs. Occidental (12/2/22)
	3 vs. Cal State Fullerton (11/7/22)
Career	6 vs. Wyoming (1/30/21)

#### **Rebounds**

2 vs. Occidental (12/2/22) Season 2 vs. Occidental (12/2/22) Career 2 at Air Force (1/24/21)

#### Assists Season

Career

#### **Field Goals**

1 vs. Occidental (12/2/22) Season 1 vs. Cal State Fullerton (11/7/22) Career 2 vs. Wyoming (1/30/21) 2 at Air Force (1/24/21)

#### Field Goals Attempted

2 vs. Occidental (12/2/22) Career 3 vs. Long Beach State (11/30/21) 3 at Air Force (1/24/21)

#### **Three-Point Field Goals**

Season	1 vs. Occidental (12/2/22)
	1 vs. Cal State Fullerton (11/7/22)
Career	1 vs. Occidental (12/2/22)
	1 vs. Cal State Fullerton (11/7/22)

#### **Three-Point FG Attempted**

2 vs. Occidental (12/2/22)
2 vs. Occidental (12/2/22)
2 vs. Long Beach State (11/30/21)

#### **Free Throws** Season

Career 2 vs. Wyoming (1/30/21)

#### Free Throws Attempted

eason	
Career 2 vs. Wyoming (1/30/2 2 at Air Force (1/24/21	

## **Steals**

Season Career 1 vs. Long Beach State (11/30/21) 1 vs. Georgetown (11/25/21)

#### **Blocked Shots**

eason 1 vs. UNLV (1/24/22) Career

#### **Minutes Played**

Season	5:08 vs.	Occidental (12/2/22)
Career	5:08 vs.	Occidental (12/2/22)

## 14 • CADE ALGER (AL-ier)

FORWARD  $\bullet$  6-9  $\bullet$  195  $\bullet$  JUNIOR - SQ OAKDALE, CALIF. (RIPON CHRISTIAN HIGH/SEATTLE U)

SDSU Record: 17-1 MW Record: 9-0

## Quick Hits

 A non-scholarship player who has appeared in 18 games in his three seasons as an Aztec. • His .833 field goal percentage (5-of-6), without minimums applied, was the highest on the squad in 2020-21.

#### As a Junior (2022-23 Season)

- Knocked down his first career 3-pointer vs. Cal State Fullerton (11/7).
- Scored his second career 3-pointer vs. Occidental, and hauled in 2 rebounds vs. Occidental (12/2).

#### As a Sophomore (2021-22 Season)

- Appeared in seven games and played a total of 15 minutes, all of the bench.
- Sank 2-of-8 field goal attempts.
- Set single-season bests with a block vs. UNLV (1/24) and two steals, one each vs. Georgetown (11/25) and Long Beach State (11/30).
- Attempted the first three 3-pointers of his career, including a single-game high two vs. Long Beach State.

#### As a Redshirt Freshman (2020-21 Season)

- Made his collegiate debut vs. UC Irvine (11/27).
- Saw a season-high 3:44 of action vs. St. Katherine (12/2).
- Recorded his first collegiate points at Air Force (1/22).
- Scored four points and grabbed the first two rebounds of his career at Air Force (1/24).
- Went 2-of-2 from the floor & the line against Wyoming (1/30) to set a career-high w/ 6 pts. •
- Scored in back-to-back games (at Air Force 1/22 & 1/24) for the first time in his college career. . .
- Five consecutive appearances (Jan. 22 at Air Force-to-Feb. 8 vs. San Jose State) are a career-high.

#### As a Freshman at Seattle U (2019-20 Season)

• Utilized his redshirt season.

#### **High School**

- A graduate of Ripon (Calif.) Christian High School.
- As a senior averaged 18.0 points, 13.2 rebounds and 3.0 assists (according to MaxPreps.com) and finished his career with more than 1,000 points.
- Led his team to a 20-11 record, 10-2 in Trans Valley League (TVL) play, and a berth in the CIF state tournament in 2018-19 and a two-time first-team All-TVL selection.
- In his senior year (2018-19) was named a first-team Front Row Preps All-Region and CalHiSports. com All-State performer as well as D5 Scholar Athlete of the Year.
- As a junior, led team to the CIF Sac-Joaquin Division 6 Section championship, was named Modesto Bee All-District Team and earned the CIF Sac-Joaquin Sportsmanship Award.
- Named team MVP as a sophomore and senior.

#### 2022-23 GAME-BY-GAME STATISTICS FG 3FG FT O-D-R PF TP A TO S B Opponent CAL STATE FULLERTON MP GS 2 1-1 1-1 0-0 0-0-0 0 3 0 0 0 BRIGHAM YOUNG DNP at Stanford DNP vs. Ohio State INI vs. Arizona INJ vs. Arkansas INJ UC IRVINE INJ OCCIDENTAL 1-2 1-2 0-0 0-2-2 1 3 0 0 0 5 TROY DNP vs. Saint Mary's DNP **KENNESAW STATE** 4 0-1 0-1 0-0 0-0-0 0 0 0 0 0 UC SAN DIEGO DNP AIR FORCE DNF at UNLV DNP at Wyoming DNT NEVADA DNP NEW MEXICO DNP at Colorado State DNP at Air Force UTAH STATE DNP SAN JOSE STATE <u>at Nevada</u> BOISE STATE at Utah State UNLV at Fresno State COLORADO STATE at New Mexico at Boise State

2020-21

Academic All-Mountain West

#### MISCELLANEOUS STATS/SAN DIEGO STATE RECORD

WYOMING

2022-5	23 Season			
Category	Games	SDSU W/L	Games	SDSU W/L
Double-Figure Scoring	0	0-0	0	0-0
15-Point Games	0	0-0	0	0-0
Led SDSU in Scoring	0	0-0	0	0-0
Led SDSU in Rebounding	0	0-0	0	0-0
Led SDSU in Assists	0	0-0	0	0-0
Multiple Three-Pointers	0	0-0	0	0-0
One Turnover or Less	3	3-0	18	17-1

Consecutive Games	Current	Long
Consecutive Games Played	-	5
Without Fouling Out	18	18*
Scoring A Point	-	3
At Least One Three-Pointer	-	2
One Turnover or Less	18	18*
* - Denotes an active streak		

ALGE	R CAR	EER STATI	STICS																
Year	G-GS	MinAvg.	FG-FGA	Pct.	3P-3PA	Pct.	FT-FTA	Pct.	OR	DR	Reb	Avg.	PF-D	AT	TO	BS	ST	Pts	Avg.
20-21	8-0	17-2.1	5-6	.833	0-0	.000	3-5	.600	2	0	2	0.3	1-0	0	1	0	0	13	1.6
21-22	7-0	15-2.1	2-8	.250	0-3	.000	0-0	.000	0	2	2	0.3	1-0	0	1	1	2	4	0.6
22-23	3-0	11-3.7	2-4	.500	2-4	.500	0-0	.000	0	2	2	0.7	1-0	0	0	0	0	6	2.0
TOTAL	18-0	43-2.4	9-18	.500	2-7	.286	3-5	.600	2	4	6	0.3	3-0	0	2	1	2	23	1.3

Points

Season	27 vs. Air Force (12/28/22)
Career	30 at Wyoming (2/28/22)

#### Rebounds

10 vs. Nevada (1/10/23) Season 10 - 5x; last: vs. Nevada (1/10/23) Career

#### Assists

8 vs. Occidental (12/2/22) Season 8 vs. Occidental (12/2/22) Career

#### **Field Goals**

9 vs. Air Force (12/28/22) Season 9 vs. Arkansas (11/23/22) Caree 10 - 4x; last: at Wyoming (2/28/22)

#### Field Goals Attempted

20 vs. Arkansas (11/23/22) Season 21 vs. Arizona State (12/3/20)\* Career

#### Three-Point Field Goals

6 vs. Air Force (12/28/22) Season Career 6 vs. Air Force (12/28/22)

## Three-Point FG Attempted

10 at UNIV (12/31/22) Season Career 10 at UNLV (12/31/22)

#### Free Throws

Season 6 at UNLV (12/31/22 2) Career 11 - 2x; last: at Nevada (3/5/22)

## Free Throws Attempted

8 at UNLV (12/31/22 Season 12 at Nevada (3/5/22) Career

#### Steals

Season	3 at UNLV (12/31/22
	3 vs. Arkansas (11/23/22)
Career	4 vs. Colorado (3/13/19)*

#### **Blocked Shots**

2 vs. UC San Diego (12/20/22) Season 2 - 3x; last: vs. UC San Diego (12/20/22) Career

#### Minutes Played

35:29 - 2x; last: at UNLV (12/31/22) Season 42 vs. Washington (2/27/20)\* Career

IN THE SDSU RECORD BOOK CAREER

#### Free Throw Percentage No. 12 - .7874

#### SINGLE SEASON

**Field Goal Attempts** No. 14 - 425 (2021-22)

Points No. 15 - 542 (2021-22)

Points, Rebounds & Assists

No. 18 - 801 (2021-22) **Field Goals** 

No. 21 - 186 (2021-22)

**3-Point Field Goals** No. 21 - 57 (2021-22)

**3-Point Field Goal Percentage** No. 21 - .401 (2021-22)

## DDADLEV CADEED CTATICTICS

BKA	DLEY (A	<u>AKEEK SI/</u>	AIISTICS													* - (	nt Califor	nia	
Year	G-GS	MinAvg.	FG-FGA	Pct.	3P-3PA	Pct.	FT-FTA	Pct.	OR	DR	Reb	Avg.	PF-D	AT	TO	BS	ST	Pts	Avg.
18-19*	31-19	879-28.0	109-264	.412	50-106	.472	69-87	.763	28	84	112	3.4	84-3	63	58	11	27	337	10.4
19-20*	32-30	1062-33.2	181-414	.437	66-172	.384	131-151	.868	22	136	158	4.9	89-3	49	75	7	15	559	17.5
20-21*	22-19	665-30.2	130-286	.455	40-110	.364	96-117	.821	23	79	102	4.6	59-2	37	61	4	8	396	18.0
21-22	32-32	1007-31.5	186-425	.438	57-142	.401	113-145	.779	28	146	174	5.4	74-0	84	85	7	33	542	16.9
<u>22-23</u>	19-19	518-27.3	88-216	.407	31-85	.365	50-62	.806	16	69	85	4.5	32-1	43	34	4	12	257	13.5
TOTAL	136-119	4,135-30.4	693-1,604	.432	244-615	.397	458-561	.816	117	514	631	4.6	338-9	277	313	33	95	2,088	15.4



from the bonus distance (minimum 142 shot attempts).

at least 25 points without a turnover since at least 1996-97.

field goal percentage, No. 12 in defensive rebounding, No. 14 in rebounding

NCAA Rankings (top-100): No. 66 in points per game, No. 78 in free throws

points, No. 124 in free throws, No. 129 in field goals, No. 132 in free throw attempts One of three Aztecs to start all 32 games and played at least 30 minutes in 23 contests.

line, and grab 4.6 rebounds per game.

line with a minimum of four attempts.

As a Senior (2022-23 Season)

As a Senior (2021-22 Season)

in 2022-23 with those stats.

in 3-point field goal percentage

<u>As a Junior at California (2020-21 Season)</u>

As a Sophomore at California (2019-20 Season)

in minutes, No. 10 in 3-point field goal percentage

As a Freshman at California (2018-19 Season)

•

•

(2/28).

Mountain West Player of the Week (Jan. 2)

**Quick Hits** 

# MATT BRADLEY

## GUARD • 6-4 • 220 • SENIOR - 1L SAN BERNARDINO, CALIF. (WASATCH ACADEMY (UTAH)/CALIFORNIA)

SDSU Record: 38-13 MW Record: 19-5

season, to shoot at least 43.8 percent from the field (minimum 425 shots attempts), 40.1 percent

In 2020-21, was one of just five players in Division I to average 18.0 points per game, while

shooting at least .455 from the field, .364 from the bonus distance, a minimum of .821 from the

Was 4-of-4 FTs vs. Cal State Fullerton (11/7), the 23rd time in his career he was perfect from the

Totaled a season-beset 27 points vs. Air Force (12/28) & became 1-of-8 Aztecs to have a game w/

MW Rankings: No. 6 in free throw percentage, No. 8 in 3-point field goals, No. 9 in scoring, No. 11 in

NCAA Rankings (top-150): No. 104 in points per game, No. 105 in field goal attempts, No. 107 in

Became the 37th Aztec to score at least 30 points in a game when he totaled 30 at Wyoming

One of two players in the nation, who in a minimum of 15 home games, averaged 18.2 points

while shooting at least 48.2 percent from the floor (with a minimum of 195 shot attempts) and 46.4 percent (on a minimum of 69 3-point attempts)... and is the only Division I player returning

Pac-12 Rankings: No. 3 in scoring, No. 8 in free throw percentage, No. 9 in 3-point field goals, No. 24

Pac-12 Rankings: No. 2 in free throw percentage, No. 5 in scoring, No. 7 in 3-point field goals, No. 8

NCAA Rankings (top-100): No. 81 in points, No. 84 in free throws, No. 98 in points per game

Pac-12 Rankings: No. 1 in 3-point field goal percentage, No. 10 in free throw percentage

Led the team in scoring 18 times (14-4), in assists 13 times (8-5) & rebounds nine times (7-2). One of six players in the nation to average 16.9 points and 5.4 rebounds, while shooting 43.8

percent from the floor. 40.1 percent from the bonus distance. 77.9 percent from the line.

At UNLV (12/31), became the eighth active player in Division I to surpass 2,000-career points.

MW Rankings: No. 8 in free throw percentage, No. 14 in 3-point field goals, No. 14 in scoring

Second-Team NABC All-District 17 Mountain West Newcomer of the Year (coaches & media), First-Team All-MW (coaches) Second-Team All-MW (media), MW All-Tournament Team, Two-Time MW Player of the Week ESPN National Player of the Week (March 7), NCAA March Madness Player of the Week (Match 7)

2021-22

		2022	2-23	GAM	E-BY-	GAN	ie stat	ISTI	CS				
	Opponent	GS	MP	FG	3FG	FT	O-D-R	PF	TP	A	TO	s	B
	CAL STATE FULLERTON	*	23	2-7	0-2	4-4	2-2-4	2	8	2	1	1	0
	BRIGHAM YOUNG	*	29	3-16	0-1	0-0	1-3-4	2	6	2	0	0	0
	at Stanford	*	22	3-10	1-5	0-0	0-5-5	4	7	0	2	0	1
	vs. Ohio State	*	18	6-11	4-6	2-2	1-0-1	5	18	1	2	0	0
	vs. Arizona	*	22	1-8	0-2	3-4	0-3-3	2	5	0	2	0	0
	vs. Arkansas	*	35	9-20	1-7	4-5	0-7-7	1	23	1	1	3	0
	UC IRVINE	*	24	5-12	1-3	3-4	2-4-6	1	14	2	4	1	0
	OCCIDENTAL	*	24	3-4	3-4	0-0	0-4-4	0	9	8	1	1	0
	TROY	*	30	7-10	1-3	4-4	1-3-4	1	19	2	2	0	0
	vs. Saint Mary's	*	30	4-13	0-4	5-5	1-4-5	2	13	0	3	0	0
	KENNESAW STATE	*	22	2-7	0-3	0-0	0-2-2	1	4	4	3	1	0
	UC SAN DIEGO	*	23	2-4	1-3	0-0	0-6-6	0	5	1	2	1	2
	AIR FORCE	*	31	9-12	6-7	3-5	1-2-3	1	27	1	0	1	0
	at UNLV	*	35	6-14	5-10	6-8	0-4-4	2	23	1	4	3	0
	at Wyoming	*	31	7-13	2-4	2-3	1-1-2	0	18	3	1	0	0
	NEVADA	*	27	5-14	2-6	5-7	2-8-10	2	17	2	1	0	1
	NEW MEXICO	*	31	5-16	2-5	2-3	1-3-4	4	14	5	3	0	0
	at Colorado State	*	30	4-14	1-4	5-6	2-2-4	2	14	7	1	0	0
'	at Air Force	*	30	5-11	1-4	2-2	1-6-7	0	13	1	1	0	0
	UTAH STATE												
	SAN JOSE STATE												
	<u>at Nevada</u>												
	BOISE STATE												_
	<u>at Utah State</u>												
	UNLV												
	at Fresno State												
	COLORADO STATE												
	at New Mexico												_
	at Boise State												
	WYOMING												

#### MISCELLANEOUS STATS/CAL & SAN DIEGO STATE RECORD

2022-5	23 Season		Career	
Category	Games	SDSU W/L	Games	SDSU/Cal W/L
Double-Figure Scoring	12	9-3	109	54-55
15-Point Games	7	6-1	69	38-31
Double-Figure Rebounds	1	1-0	5	3-2
Double Doubles	1	1-0	5	3-2
Led TEAM in Scoring	9	6-3	71	35-36
Led TEAM in Rebounding	3	2-1	23	13-10
Led TEAM in Assists	5	4-1	35	21-14
Multiple Three-Pointers	7	6-1	72	37-35
Multiple Assists	9	8-1	75	42-33
Multiple Steals	2	1-1	19	10-9
One Turnover or Less	9	8-1	47	23-24

Consecutive Games	Current	Long
Consecutive Games Played	63	70
Without Fouling Out	15	35
Scoring A Point	117	117*
At Least One Three-Pointer	1	20
* Donotos an activo stroak		

**Trending** 

- The only active player in Division I, whose first collegiate season was in 2018-19, who has at least 2,000 points, 600 rebounds and has shot at least .432 from both the field and at least .398 from 3-point range.
- As an Aztec, when he shoots at least .400 from the floor, overall SDSU is 25-3 and when he does it at home. SDSU is 17-0.
- His 81 points in three games from Feb. 4-9, 2022 are the most in a three-game stretch for an Aztec since Jamaal Franklin scored 84 from Feb. 25-to-March 3, 2012. •
  - In 25 career games with at least four FTA without a miss, his team is 16-9.
- Is one of two active Division I players to score at least 2,000 points, grab 600 rebounds and dish out 250 assists (also: Taevion Kinsey of Marshall). •
  - In 24 career MW games averages 19.2 points on 46.1 percent shooting (154-of-334), including 48.0 percent from distance (61-of-127), w/ 5.5 rebs, & 2.8 assists.
- Is shooting 46.5 percent (72-of-155) overall and 45.9 percent from long range (28-of-61) in the last 11 games vs. 36.4 percent (32-of-88), including 31.3 percent from distance (10-of-32) in the season's first eight contests.

Is utilizing the extra year of eligibility offered by the NCAA due to the COVID-19 pandemic. No. 8 active scorer in Division I (2,075 career points) In 2021-22, was one of nine in the nation and the second Aztec, since the start of the 1996-97

#### SEASON HIGHS

Season 1 vs. UC San Diego (12/20/22) 1 vs. Occidental (12/2/22)

Assists Season 6 vs. Occidental (12/2/22)

Field Goals Season 3 vs. Kennesaw State (12/12/22) 3 vs. Occidental (12/2/22)

Field Goals Attempted

Season 9 vs. Occidental (12/2/22)

Three-Point Field Goals Season 2 vs. Occidental (12/2/22)

Three-Point FG Attempted Season 7 vs. Occidental (12/2/22)

Free Throws Season 1 vs. Kennesaw State (12/12/22)

Free Throws Attempted

Jeuson	z vs. Kennesuw Stute (12/12/22)	
Steals		

Season 1 vs. Kennesaw State (12/12/22) 1 vs. Occidental (12/2/22)

Blocked Shots Season

Minutes Played Season 19:35 vs. Occidental (12/2/22)



# 21 • MILES BYRD

GUARD • 6-7 • 175 • FRESHMAN - HS STOCKTON, CALIF. (LINCOLN HIGH)

SDSU Record: 4-0 MW Record: 0-0

### Quick Hits

 A four-star prospect according to 247Sports.com who was rated, at the time of his signing, the No. 89 recruit nationally, the No. 20 shooting guard and No. 10 overall in California.

#### <u>As a Freshman (2022-23)</u>

- Collegiate debut came vs Cal State Fullerton (11/7) where he knocked down his first FG attempt.
   Scored a season-high eight points, incl. a season-best two 3-pointers, and dished out a season-high six assists vs. Occidental (12/2).
- Was 3-of-3 vs. Kennesaw State (12/12), the second game, out of three appearances, where he is
  perfect from the floor (also: vs. Cal State Fullerton).
- Appeared in back-to-back games (vs. Kennesaw State & UC San Diego) for the first time in his college career.

#### High School

- A 2022 graduate of Lincoln High School in Stockton, California.
- A four-star prospect according to 247Sports.com who was rated, at the time of his signing, the No. 89 recruit nationally, the No. 20 shooting guard and No. 10 overall in California.
- In his senior campaign he averaged 17.2 points, 5.2 rebounds, 3.3 assists, 2.8 steals and 1.2 blocks according to MaxPreps.
- As a senior was a McDonald's All-American nominee, named first team All-Northern California by MaxPreps, first-team all-state by CalHiSports and the SacHiSports Winter Player of the Year, TCAL co-Most Valuable Player of the Year.
- In three varsity seasons, according to MaxPreps, his teams went 58-11, including 26-4 in Tri-City Athletic League (TCAL) action and, as a senior, won the TCAL title for the first time since 2018 and its first playoff game since 2013.
- He led the program to the state playoffs for the first time since 1982.
- In the classroom, earned inclusion on the West team of the All-Academic All-America Game as a senior and was an honor roll designee in six of his eight high school semesters
- In a shortened junior campaign, due to COVID, he averaged 16.8 points, 6.8 rebounds 3.5 assists, 3.5 steals and 2.2 blocks
- Chose San Diego State over the likes of Villanova, Washington, Minnesota, Saint Mary's, and Colorado State among others.

#### **Trending**

In his last three appearances, is averaging 152.3 minutes, 5.0 points on 6-of-12 shooting (50.0 percent) and is dishing out 2.0 assists.

	2022-23	GAM	E-BY-	GAN	ie stat	ISTI	CS				
Opponent	GS MP	FG	3FG	FT	O-D-R	PF	TP	A	TO	s	В
CAL STATE FULLERTON	3	1-1	0-0	0-0	0-0-0	0	2	0	0	0	0
BRIGHAM YOUNG	DNP										_
at Stanford	DNP										
<u>vs. Ohio State</u>	INJ										
vs. Arizona	INJ										
<u>vs. Arkansas</u>	INJ										
UC IRVINE	INJ										
OCCIDENTAL	20	3-9	2-7	0-0	0-1-1	0	8	6	3	1	0
TROY	DNP										
<u>vs. Saint Mary's</u>	DNP										
KENNESAW STATE	11	3-3	0-0	1-2	0-0-0	2	7	0	0	1	0
UC SAN DIEGO	6	0-0	0-0	0-0	0-1-1	1	0	0	1	0	0
AIR FORCE	INJ										
at UNLV	DNP										
at Wyoming	DNP										
NEVADA	DNP										_
NEW MEXICO	DNP										_
at Colorado State	DNP										_
at Air Force	INJ										
UTAH STATE											
SAN JOSE STATE											
<u>at Nevada</u>											_
BOISE STATE											
<u>at Utah State</u>											
UNLV											
at Fresno State											
COLORADO STATE											
at New Mexico											_
at Boise State											
WYOMING											

#### MISCELLANEOUS STATS/SAN DIEGO STATE RECORD

2022-	23 Season		Career	
Category	Games	SDSU W/L	Games	SDSU W/L
Double-Figure Scoring	0	0-0	0	0-0
15-Point Games	0	0-0	0	0-0
Led SDSU in Scoring	0	0-0	0	0-0
Led SDSU in Rebounding	0	0-0	0	0-0
Led SDSU in Assists	0	0-0	0	0-0
Multiple Three-Pointers	1	1-0	1	1-0
One Turnover or Less	3	3-0	3	3-0

Consecutive Games	Current	Long
Consecutive Games Played	2	2*
Without Fouling Out	4	4*
Scoring A Point	-	3
At Least One Three-Pointer	-	1
One Turnover or Less	2	2*
* - Denotes an active streak		

BYRD	CARE	<b>ER STATIS</b>	TICS			
Yoar	6-65	Min - Ava	EG_EGA	Pet	3D-3DA	

Year	G-GS	MinAvg.	FG-FGA	Pct.	3P-3PA	Pct.	FT-FTA	Pct.	OR	DR	Reb	Avg.	PF-D	AT	TO	BS	ST	Pts	Avg.
22-23	4-0	40-10.0	7-13	.538	2-7	.286	1-2	.500	0	2	2	0.5	3-0	6	4	0	2	17	4.3

Points:
Season

## Career

#### Rebounds

 Season
 1 vs. Kennesaw State (12/12/22)

 Career
 1 vs. Kennesaw State (12/12/22)

 1 vs. San Jose State (2/25/22)
 1 vs. UNLV (1/24/22)

 1 vs. UVLV (1/24/22)
 1 vs. UC San Diego (12/22/21)

 1 vs. Long Beach State (11/30/21)
 1

#### Assists Season Career

1 vs. San Jose State (2/25/22) 1 vs. San Jose State (2/8/21)

#### Field Goals

Season Career

#### Field Goals Attempted

Season Career 1 vs. Wyoming (1/28/21)

#### Three-Point Field Goals

Season Career

#### Three-Point FG Attempted Season

Career

#### Free Throws Season Career

#### Free Throws Attempted Season Career

Steals	
Season	1 vs. Kennesaw State (12/12/22)
Career	1 vs. Kennesaw State (12/12/22)
	1 vs. San Jose State (2/25/22)

#### **Blocked Shots**

Season Career

#### Minutes Played

Season	2:37 vs. Kennesaw State (12/12/22
Career	2:37 vs. Kennesaw State (12/12/22

## 24 • TYLER BROUGHTON GUARD • 6-4 • 190 • JUNIOR - SQ LADERA RANCH, CALIF. (TESORO HIGH)

SDSU Record: 11-0 MW Record: 6-0

#### Quick Hits

- A non-scholarship player who has appeared in 11 games (11-0) in his three seasons as an Aztec.
- Twin brother Triston is a member of the San Diego State men's basketball team.
- Son of former NBA player Chris Mills.

#### As a Junior (2021-22 Season)

- Played just under two minutes off the bench vs. Cal State Fullerton (11/7).
- Saw a career-high 2:37 vs. Kennesaw State (12/12), where he grabbed his first rebound and had his first steal of the season.

#### As a Sophomore (2021-22 Season)

- Appeared in a career-high five games and played for a career-high eight minutes.
- Grabbed his first four career rebounds, three on the offensive glass vs. Long Beach State (11/30), UC San Diego (12/22) and San Jose State (2/25).
- Defensive rebounds came against UNLV (1/24).
- Had an assist and steal vs. San Jose State (2/25).

#### As a Freshman (2020-21 Season)

- Made his collegiate debut vs. St. Katherine (12/2) playing one minute.
- Made his second appearance and attempted his first shot of the season vs. Wyoming (1/28).
- Appeared in back-to-back games for the first time in his career vs. Wyoming on 1/28 & 1/30.
- Dished out the first assists of his college career vs. San Jose State (2/8).

#### 2019-20 Season

A member of the team's practice squad, which helped the Aztecs to a 30-2 record, its 12th MW
crown and a ranking as high at No. 4.

#### <u>High School</u>

- A graduate of Tesoro High School in Ladera Ranch, Calif.
- As a high school senior (2018-19) led the team to the Sea View League (SVL) title averaging 12.0 points and 5.0 assists (according to MaxPreps.com) and named the SVL's Most Valuable Player.
- Competed in CIF Southern Section playoffs in each of his two varsity seasons (2017-18 & 2018-19).
   Competed in the North-South Orange County All-Star basketball game in 2019.



#### 2022-23 GAME-BY-GAME STATISTICS Opponent CAL STATE FULLERTON GS MP FG 3FG FT O-D-R PF TP A TO S 0-0 0-0 0-0 0-0-0 0 0 2 0 1 0 **BRIGHAM YOUNG** DNP at Stanford DNT vs. Ohio State DNT vs. Arizona DNT vs. Arkansas DNT UC IRVINE INJ OCCIDENTAL INJ TROY DNP vs. Saint Mary's DNT 0-0 0-0 0-0 0-1-1 0 0 0 1 1 KENNESAW STATE 3 UC SAN DIEGO DNP AIR FORCE DNP <u>at UNLV</u> DNT at Wyoming DNT NEVADA INJ NEW MEXICO DNP

## MISCELLANEOUS STATS/SAN DIEGO STATE RECORD

DNT

DNT

2022-	23 Season		Career	
Category	Games	SDSU W/L	Games	SDSU W/L
Double-Figure Scoring	0	0-0	0	0-0
15-Point Games	0	0-0	0	0-0
Led SDSU in Scoring	0	0-0	0	0-0
Led SDSU in Rebounding	0	0-0	0	0-0
Led SDSU in Assists	0	0-0	0	0-0
Multiple Three-Pointers	0	0-0	0	0-0
One Turnover or Less	2	2-0	11	11-0

Consecutive Games	Current	Long
Consecutive Games Played	-	3
Without Fouling Out	11	11*
Scoring A Point	-	
At Least One Three-Pointer	-	
One Turnover or Less	11	11*

One Turnover or Less \* - Denotes an active streak

at Colorado State

at Air Force

UTAH STATE

<u>at Nevada</u> BOISE STATE

<u>at Utah State</u> UNLV

at Fresno State

COLORADO STATE

at New Mexico at Boise State

WYOMING

SAN JOSE STATE

## TYLER BROUGHTON CAREER STATISTICS

	· PILO																		
Year	G-GS	MinAvg.	FG-FGA	Pct.	3P-3PA	Pct.	FT-FTA	Pct.	OR	DR	Reb	Avg.	PF-D	AT	TO	BS	ST	Pts	Avg.
20-21	4-0	3-0.8	0-1	.000	0-0	.000	0-0	.000	0	0	0	0.0	0-0	1	0	0	0	0	0.0
21-22	5-0	8-1.6	0-0	.000	0-0	.000	0-0	.000	3	1	4	0.8	0-0	1	1	0	1	0	0.0
22-23	2-0	4-2.0	0-0	.000	0-0	.000	0-0	.000	0	1	1	0.5	0-0	0	2	0	1	0	0.0
TOTAL	11-0	15-1.4	0-1	.000	0-0	.000	0-0	.000	3	2	5	0.5	0-0	2	3	0	2	0	0.0



#### SEASON HIGHS

- Points
- Season 6 vs. Kennesaw State (12/12/22)
- Rebounds Season 8 vs. Occidental (12/2/22)

Assists Season 3 vs. Kennesaw State (12/12/22) 3 vs. Occidental (12/2/22)

#### Field Goals

 Season
 2 vs. Kennesaw State (12/12/22)

 2 vs. Occidental (12/2/22)

#### Field Goals Attempted

Season 5 vs. Kennesaw State (12/12/22) 5 vs. Occidental (12/2/22)

#### Three-Point Field Goals Season 2 vs. Kennesaw State (12/12/22)

Three-Point FG Attempted Season 4 vs. Kennesaw State (12/12/22)

## Free Throws

Season 2 vs. UC San Diego (12/20/22)

#### Free Throws Attempted

2 vs. UC San Diego (12/20/22) 2 vs. Occidental (12/2/22)

## Season

Season

**Blocked Shots** 

Season 1 vs. Occidental (12/2/22)

Minutes Played Season 24:58 vs. Occidental (12/2/22)



# 25 • ELIJAH SAUNDERS

## FORWARD • 6-8 • 240 • FRESHMAN - HS Phoenix, Ariz. (Sunnyslope High)



 Quick Hits

 • A four-star prospect by 247Sports.com who was ranked No. 115 at his position nationally and No. 23 at power forward and No. 8 in Arizona.

## <u>As a Freshman (2022-23)</u>

- Made his collegiate debut vs. Cal State Fullerton (11/7) playing nine minutes.
   Scored his first collegiate points vs. Occidental (12/2), also hauled in a game-best eight rebounds
- and recorded three assists. In hitting his first two 3-ptrs of the year, set a season-best w/ 6 points vs. Kennesaw State
- In hitting his first two 3-ptrs of the year, set a season-best w/ 6 points vs. Kennesaw State (12/12).

#### <u>High School</u>

- A 2022 graduate of Sunnyslope High School in Phoenix, Arizona.
- As a senior, averaged 22.3 points, 8.4 rebounds, and 2.4 assists per game according to MaxPreps and had 11 double doubles.
- Physically is ready to play immediately and can score from all three levels.
- In three seasons at Sunnyslope, according to MaxPreps, his teams went 69-10, including 23-3 in league play & never finished worse than second place and won the 2021 6A state championship and 2021-22 6A Southwest title finishing ranked No. 6 in the state.
- The Arizona Republic honored him with inclusion on its All-Arizona team following both his junior and senior campaigns.
- Chose San Diego State over the likes of Miami, Notre Dame, South Carolina, St. John's and Virginia, and multiple teams in the Mountain West.

#### <u>Trending</u>

- Has appeared four consecutive games, from Kennesaw State to at UNLY, the longest such streak of his career.
- In the games against Kennesaw State & UC San Diego, averaged 4.0 points on 33.3 percent shooting (2-of-6) from the floor, 40.0 percent (2-of-5) from the bonus distance, with 1.5 rebounds and 2.0 assists.

#### 2022-23 GAME-BY-GAME STATISTICS

Opponent	GS	MP	FG	3FG	FT	O-D-R	PF	TP	Α	TO	S	B
CAL STATE FULLERTON		9	0-2	0-2	0-0	0-0-0	1	0	0	1	0	0
BRIGHAM YOUNG		DNP										
at Stanford		DNP										_
<u>vs. Ohio State</u>		DNP										
<u>vs. Arizona</u>		4	0-2	0-1	0-0	0-0-0	1	0	0	0	0	0
<u>vs. Arkansas</u>		DNP										
UC IRVINE		DNP										
OCCIDENTAL		25	2-5	0-1	0-2	3-5-8	0	4	3	2	0	1
TROY		3	0-0	0-0	0-0	0-1-1	0	0	0	1	0	0
<u>vs. Saint Mary's</u>		DNP										
KENNESAW STATE		15	2-5	2-4	0-1	1-2-3	0	6	3	1	0	0
UC SAN DIEGO		10	0-1	0-1	2-2	0-0-0	0	2	1	1	0	0
AIR FORCE		6	0-0	0-0	0-0	0-1-1	0	0	0	0	0	0
at UNLV		3	0-0	0-0	0-0	0-0-0	0	0	0	1	0	0
at Wyoming		DNP										
NEVADA		DNP										
NEW MEXICO		4	0-0	0-0	0-0	0-2-2	0	0	1	0	0	0
at Colorado State		DNP										
at Air Force		DNP										
UTAH STATE												
SAN JOSE STATE												
<u>at Nevada</u>												
BOISE STATE												
<u>at Utah State</u>												
UNLV												
at Fresno State												
COLORADO STATE												
at New Mexico												
at Boise State												
WYOMING												

#### MISCELLANEOUS STATS/SAN DIEGO STATE RECORD

2022-	23 Season		Career	
Category	Games	SDSU W/L	Games	SDSU W/L
Double-Figure Scoring	0	0-0	0	0-0
15-Point Games	0	0-0	0	0-0
Led SDSU in Scoring	0	0-0	0	0-0
Led SDSU in Rebounding	1	1-0	1	1-0
Led SDSU in Assists	0	0-0	0	0-0
Multiple Three-Pointers	1	1-0	1	1-0
One Turnover or Less	8	6-2	8	6-2

Consecutive Games	Current	Long
Consecutive Games Played	1	4
Without Fouling Out	9	9*
Scoring A Point		2
At Least One Three-Pointer	-	1
One Turnover or Less	6	6*
* - Denotes an active streak		

SAUNDERS CAREER STATISTICS 3P-3PA G-GS Min.-Avg. FG-FGA Pct. Pct. FT-FTA OR DR PF-D TO BS Pts Avg. Year Pct. Reb Avg. AT ST 22-23 9-0 79-8.8 4-15 .267 2-9 .222 2-5 .400 4 11 15 1.7 2-0 8 7 1 0 12 1.3

Point:

18 vs. UC Irvine (11/29/22) Season 19 vs. UC San Diego (12/22/21) Career Rebounds 11 at UNLV (12/31/22 Season

15 at Arizona State (12/10/20) Career

#### Assists

2 vs. Nevada (1/10/23) Season 2 at Wyoming (1/7/23) 2 vs. Troy (12/5/22) 4 vs. San José State (3/2/19) Career

#### **Field Goals**

7 vs. UC Irvine (11/29/22) Season 9 vs. UC San Diego (12/22/21) Career

#### Field Goals Attempted

11 vs. UC Irvine (11/29/22) Season Career 14 at UNLV (1/1/22)

#### Three-Point Field Goals

1 vs. UC San Diego (12/20/22) Season Career 1 - 2x, last: vs. UC San Diego (12/20/22)

#### Three-Point FG Attempted

1 vs. UC San Diego (12/20/22) Season 2 at Arizona State (12/10/20) Career

#### Free Throws

6 vs. Briaham Young (11/11/22) Season 8 vs. Nevada (1/7/21) Career

#### Free Throws Attempted

8 vs. Brigham Young (11/11/22) Season Career 12 at Brigham Young (11/12/21) Steals

4 vs. Brigham Young (11/11/22) Season 5 vs. New Mexico (1/31/22) Career

#### **Blocked Shots**

4 vs. Ohio State (11/21/22) Season 6 vs. Saint Mary's (12/22/20) Career

#### Minutes Played

30:38 vs. Troy (12/5/22) Season Career 34:12 vs. Utah State (2/15/22)

#### IN THE SDSU RECORD BOOK

#### CAREER

**Blocked Shots** No. 3 - 203

**Field Goal Percentage** 

No. 11 - .5366 Rebounds No. 3 - 781

#### Victories No. 9 - 95

**Conference Victories** No. 10 - 46

Starts No. 7 - 110

Games

No. 11 - 126

#### SINGLE SEASON

**Blocked Shots** 

#### No. 6 - 71 (2021-22)

Field Goal Percentage No. 13 - .578 (2020-21)

## MACNICALL CADEED CTATICTICS

INEN	<u>ЗАП (А</u>	AKEEK DIA																	
Year	G-GS	MinAvg.	FG-FGA	Pct.	3P-3PA	Pct.	FT-FTA	Pct.	OR	DR	Reb	Avg.	PF-D	AT	TO	BS	ST	Pts	Avg.
18-19	34-20	642-18.9	72-133	.541	0-0	.000	46-65	.708	80	107	187	5.5	94-4	20	22	39	9	190	5.6
19-20	13-13	263-20.2	37-60	.617	0-0	.000	16-25	.640	27	62	89	6.8	30-0	4	14	22	10	90	6.9
20-21	28-27	600-21.4	88-152	.579	0-3	.000	51-85	.600	56	114	170	6.1	75-2	16	32	39	16	227	8.1
21-22	32-32	791-24.7	92-191	.482	1-4	.250	40-75	.533	76	145	221	6.9	89-4	20	40	71	27	225	7.0
<u>22-23</u>	19-18	402-21.2	48-92	.522	1-1	1.000	25-35	.714	38	76	114	6.0	40-3	10	21	32	17	122	6.4
TOTAL	126-110	2,699-21.4	337-628	.537	2-8	.250	178-285	.625	277	504	781	6.2	328-13	70	129	203	79	854	6.8



Quick Hits

rehounds

•

started his college career.

seventh of his career.

As a Senior (2021-22 Season)

Irvine (11/29).

bounds. No. 15 in steals.

As a Senior (2022-23 Season)

.

## NATHAN MENSAH (MFN-suh)

## FORWARD • 6-10 • 230 • SENIOR - 4L

LABADI, ACCRA, GHANA (FINDLEY PREP (NEV.))

Mountain West Defensive Player of the Year, Mountain West All-Defensive Team, Third-Team All-Mountain West

SDSU Record: 95-31 MW Record: 46-15

At Colorado State (1/18/23) became the second player in program history to achieve 800 points,

One of four active Division I players who are 6-10 or taller who have amassed at least 850 points,

775 rebounds, 200 blocks and hit two 3-pointers & the only one playing for the school where he

MW Rankings: No. 3 in blocks, No. 7 in offensive rebounds, No. 9 in rebounds, No. 14 in defensive

Totaled 10 points, on 5-of-6 from the floor, and grabbed 6 rebounds vs. Cal State Fullerton (11/7).

14-point, 10 rebound double double vs. Brigham Young (11/11) is his first of the campaign and

Posted a season-high 18 points off of 7-11 (63.6%) shooting from the floor in the win over UC

Utilizing the extra year of eligibility offered by the NCAA due to the COVID-19 pandemic.

700 rebounds and 200 blocked shots (also: Leonard Allen - 1982-85) in his career.

No. 11 active shot blocker in Division I 203 career blocks)

NCAA Rankings: No. 58 in blocks per game, No. 61 in blocks

2020-21 Honorable Mention All-Mountain West, Mountain West All-Defensive Team, Dr. Jim Malik Academic Achievement Award, Aztec Scholar-Athlete

2022-23 GAME-BY-GAME STATISTICS

2021-22

	2022	-23	UAIM	L-D1-	UAN		1311	CJ				
Opponent	GS	MP	FG	3FG	FT	O-D-R	PF	TP	A	TO	s	B
CAL STATE FULLERTON	*	23	5-6	0-0	0-0	1-5-6	3	10	0	0	1	1
BRIGHAM YOUNG	*	28	4-6	0-0	6-8	4-6-10	2	14	1	1	4	3
at Stanford	*	22	1-2	0-0	0-1	1-5-6	2	2	0	3	0	0
<u>vs. Ohio State</u>	*	23	1-3	0-0	0-0	2-3-5	2	2	0	1	0	4
<u>vs. Arizona</u>	*	24	3-3	0-0	3-4	3-4-7	2	9	0	0	2	1
<u>vs. Arkansas</u>	*	11	1-2	0-0	0-0	1-3-4	5	2	1	2	1	0
UC IRVINE	*	26	7-11	0-0	4-6	1-5-6	2	18	0	2	1	2
OCCIDENTAL	*	9	2-4	0-0	0-0	1-1-2	0	4	1	0	1	1
TROY	*	31	3-5	0-0	1-2	4-5-9	0	7	2	1	1	1
<u>vs. Saint Mary's</u>	*	18	2-4	0-0	0-0	2-2-4	5	4	0	2	0	1
KENNESAW STATE	*	19	2-4	0-0	2-2	1-8-9	1	6	0	0	0	3
UC SAN DIEGO		17	2-7	1-1	1-2	0-3-3	1	6	0	4	1	2
AIR FORCE	*	18	1-4	0-0	0-0	2-5-7	1	2	0	1	0	2
at UNLV	*	26	0-5	0-0	3-4	4-7-11	1	3	1	1	1	3
at Wyoming	*	18	3-6	0-0	1-1	2-1-3	2	7	2	0	1	1
NEVADA	*	29	3-4	0-0	2-2	2-3-5	0	8	2	0	1	0
NEW MEXICO	*	21	4-4	0-0	0-0	1-4-5	5	8	0	2	1	2
at Colorado State	*	25	2-6	0-0	2-3	2-4-6	3	6	0	0	1	3
at Air Force	*	14	2-6	0-0	0-0	4-2-6	3	4	0	1	0	2
UTAH STATE												
SAN JOSE STATE												
at Nevada												
BOISE STATE												
<u>at Utah State</u>												
UNLV												
at Fresno State												
COLORADO STATE												
at New Mexico												
at Boise State												
WYOMING												

## MISCELLANEOUS STATS/SAN DIEGO STATE RECORD

2022-23 Season		Career		
Category	Games	SDSU W/L	Games	SDSU W/L
Double-Figure Scoring	3	3-0	30	25-5
15-Point Games	1	1-0	8	7-1
10-Rebound Games	2	2-0	17	15-2
Double-Doubles	1	1-0	7	6-1
Led SDSU in Scoring	1	1-0	9	5-4
Led SDSU in Rebounding	10	9-1	51	40-11
Led SDSU in Assists	0	0-0	1	1-0
One Turnover or Less	13	12-1	93	69-24
Consecutive Games	Current	Long		

Consecutive Games	Current	Long
Double-Figure Scoring	-	4
Double-Figure Rebounding	-	2
Consecutive Games Played	79	79*
Without Fouling Out	2	24
Scoring A Point	19	33
With A Block	3	24
One Turnover or Less	2	15

- Shot a team-high .541 (72-of-133) from the floor; the only player to shoot over .500 with a minimum of 100 shot attempts.
- Scored a season-high 16 points on 7-of-7 shooting against New Mexico, equaling a Mountain West & Viejas Arena single-game field goal percentage record.

Trending

- Only Aztec, since 1996-97, to shoot 100 percent with a minimum 3 FGA and 7 rebounds in a game. Has done it three times including vs. Arizona (11/21).
- Has at least one block in 54 of his last 60 games, including two or more in 33 of those 54 outings. •
- Has shot at least 50.0 percent in 13-of-17 games this season & for his career, when he shoots at least 40.0 percent, SDSU is 69-22. • •
  - In seven career double doubles, averages 13.9 points on 65.5 percent shooting (38-of-58) and 11.7 boards, and the Aztecs are 6-1 in those contests.
  - After a medical issue in 2019-20 that cost him 19 games of the season, has played in 77 straight, the most among active Aztecs who have only played for SDSU in their career.
  - His 1.611 blocks per game rank fourth in program history, ahead of the likes of SDSU HoF player Michael Cage (1.053/game).

MW Rankinas: No. 1 in blocks. No. 5 in offensive rebs. No. 7 in rebounds. No. 11 in defensive re-

NCAA Rankings: No. 26 in blocks, No. 30 in blocks per game, No. 146 in offensive rebounds per game, No. 166 in rebounds, No. 168 in rebounds per game, No. 304 in defensive rebounds per game Was one of five players nationally who are 6-10 or taller to block at least 71 shots and make at

- least one 3-pointer.
- Against Long Beach State (11/30) grabbed 11 rebounds without scoring a point and became the . only Aztec to grab double digit boards without appearing in the scoring column, since the start of the 1996-97 season.
  - Recorded a block in 30-of-32 appearances & had at least two blocks in 22 contests.

Knocked down his first 3-point attempts on the year, vs. UC San Diego (12/20).

#### As a Junior (2020-21 Season)

MW Rankings: 3rd in blocks, 9th in offensive rebounds, 9th in rebounds, 14th in defensive rebounds NCAA Rankings: 64th in blocks, 97th in blocks per game, 170th in rebounds, 251st in offensive rebounds per game, 314th in rebounds per game, 333rd in double doubles

- Led the team in field goal percentage, offensive, defensive and overall rebounds, and blocks. .
  - Recorded his fifth and sixth career double doubles.
- Was one of three players in Div. I, to record at least 18 points, 13 rebounds and 6 blocks in a game and had the best shooting .889 (8-of-9 FGs) & free throw percentage 1.000 (2-of-2).
- Had nine games with multiple blocks including a career-high six vs. Saint Mary's (12/22).

#### As A Sophomore (2019-20 Season)

- Despite the limited number of games his 22 blocks would have still ranked ninth in the MW and extrapolated out to 32 games, he would have led the league with 54.
- Shot a team-leading 61.7 percent (37-of-60), regardless of the number of games played.

#### As a Freshman (2018-19 Season)

- MW Rankinas: 5th in blocks. 10th in offensive rebounds. 16th in rebounds.
- 187 rebounds and a team-leading 39 blocks rank eighth and fourth, respectively, in SDSU's Division I freshman record book.

•

Points

Season 12 at UNLV (12/31/22) 14 at Air Force (1/22/21) Career

#### Rehounds

Season	8 at Air Force (1/21/23)
Career	8 at Air Force (1/21/23)
	8 at Colorado State (2/4/22)
	8 vs. Colorado State (1/8/22)
	8 at UNLV (1/1/22)

## **Assists**

Season	4 vs. Saint Mary's (12/10/22)
Career	4 vs. Saint Mary's (12/10/22)

#### Field Goal

Season	6 at UNLV (12/31/22)
Career	6 at UNLV (12/31/22)

#### **Field Goals Attempted**

Season	7 at UNLV (12/31/22)
Career	9 vs. UCLA (11/25/20)
	9 at Brigham Young (11/9/19)

### Three-Point Field Goals

Season 1 - 8x; last: vs. Colorado St. (3/11/22) Career

#### Three-Point FG Attempted

Season	1 at Wyoming (1/7/23)
	1 vs. Arizona (11/22/22)
	1 vs. Brigham Young (11/11/22)
Career	3 vs. Pepperdine (12/6/20)

#### Free Throws

Season	2 vs. Ohio State (11/21/22)
Career	4 at Air Force (1/22/21)
	4 vs. UC Irvine (11/27/20)
	4 vs. Brown (12/29/18)

#### Free Throws Attempted

ason	2 vs. Arkansas (11/23/22)
	2 vs. Ohio State (11/21/22)
	2 vs. Brigham Young (11/11/22)
	2 vs. Cal State Fullerton (11/7/22)
reer	8 vs. UC Irvine (11/27/20)

#### Steals

Ca

3 at Stanford (11/15/22) Season 4 at UNLV (1/1/22) Career 4 at Colorado State (2/12/19)

#### **Blocked Shots**

#### **Minutes Played**

Season	28:09 vs. Arkansas (11/23/22)
Career	30:34 vs. Creighton (3/17/22)

## IN THE SDSU RECORD BOOK

CARFER	
CANLLN	

Victories	
No. 14 - 85	
<b>Conference Victories</b>	

No. 11 - 45

## ADOD CADEED CTATICTICS

AKU	г саке	ER JIAIIJ																	
Year	G-GS	MinAvg.	FG-FGA	Pct.	3P-3PA	Pct.	FT-FTA	Pct.	OR	DR	Reb	Avg.	PF-D	AT	TO	BS	ST	Pts	Avg.
18-19	31-0	453-14.6	37-83	.446	3-15	.200	19-31	.613	34	49	83	2.7	48-1	30	26	18	17	96	3.1
19-20	22-0	218-9.9	32-64	.500	0-6	.000	5-8	.625	26	24	50	2.3	23-0	8	13	5	8	69	3.1
20-21	20-7	278-13.9	33-68	.485	2-13	.154	15-31	.484	30	16	46	2.3	45-0	13	18	3	14	83	4.2
21-22	25-0	375-15.0	37-81	.457	3-9	.333	11-25	.440	39	43	82	3.3	36-0	13	21	7	25	88	3.5
<u>22-23</u>	17-0	263-15.5	35-49	.714	0-3	.000	4-9	.444	19	26	45	2.6	35-0	14	13	3	10	74	4.4
TOTAL	115-7	1587-13.8	174-345	.504	8-46	.174	54-104	.519	148	158	306	2.7	187-1	78	91	36	74	410	3.6



**Quick Hits** 

## FORWARD • 6-6 • 220 • SENIOR - 4L OMAHA, NEB. (OMAHA SOUTH HIGH)

SDSU Record: 85-30 MW Record: 45-14

- Is utilizing the extra year of eligibility offered by the NCAA due to the COVID-19 pandemic.
- Generally does not practice, to limit wear and tear on his body. In 66-of-115 career games, his defensive boards are fewer than or equal to his offensive rebounds.
- When he totals more offensive than defensive boards in a game (36 times), SDSU is 29-7 and in
- games where his offensive rebounds are greater than or equal his defensive numbers (66 times) SDSU is 53-13.
- Grabbed 95 offensive rebounds in 869 minutes in the previous three seasons, an average of 4.4 offensive boards per 40 minutes played.
- In the previous three years has pulled down more offensive (95) than defensive rebounds (83).
- Does all the little things that don't end up in the box score, but are needed to win games. .

#### As a Senior (2022-23 Season)

- In 10 minutes vs. Cal State Fullerton (11/7) scored 2 pts, grabbed a rebound & had a steal.
- Against Brigham Young, became the third Aztec on the roster to play in at least 100 career games for SDSU.
- Picked up a then season-best six points on 3-of-3 shooting from the floor vs. Stanford (11/15). Against Arkansas (11/23) scored 7 pts, the 5th time (4-1) in his career where he shot 100 percent in a aame w/ a minimum of 3 FGA.
- Dished out a career-high 4 assists vs. Saint Mary's (12/10).

## As a Senior (2021-22 Season)

- MW Rankings: No. 10 in offensive rebounds • Appeared in 24 games, the most since he played in 31 as a freshman.
- Matched single-season bests for field goals (37) and 3-pointers (3) and set a new career-high with 25 steals.
- Snatched 39 offensive boards, a single-season high, and his 82 total rebounds was one off his career-best.
- Set a career-high at UNLV (1/1) with 8 rebounds and then matched it vs. Colorado State (1/8), & at Colorado State (2/4).
- Was 6-of-7 at UNLV w/ a season-best 12 points, and matched a season best with five rebounds.

#### As a Junior (2020-21 Season)

- Limited to 20 games, including earning his first seven career starts.
- . In 9-of-20 games, totaled more offensive than defensive boards, including a season and career-high five offensive boards vs. San Jose State (2/8).
- For the second consecutive season grabbed more offensive (30) than defensive rebounds (16).
- Scored a career-high 14 points at Air Force (1/22) where he went 5-of-5 from the floor and 4-of-6 • from the line. C

#### As a Sophomore (2019-20 Season

- Due to injury was limited to 22 games, all off the bench.
- The only Aztec to record more offensive rebounds (26) than defensive boards (24).
- In 11-of-22 games he had either more offensive than defensive rebounds or the two stats were • equal.

#### As a Freshman (2018-19 Season)

- Had at least one offensive rebound in 10-of-11 aames to finish the season.
- Enjoyed two games in double figure scoring; vs. Brown (11 pts.) and vs. New Mexico (10 pts.)
- Had 83 rebounds in just 453 minutes this season (7.3 rebounds per 40 minutes).

#### Trending

.

- When he grabs at least one offensive rebound, the Aztecs are 58-22, and when he has two or more offensive boards, SDSU has a 31-9 record. ٠
- Has shot .500 or better in 14-of-17 appearances this season and in 58 career games is 47-11 when he shoots at least .500 from the field.
- Is playing a career-high 15.6 minutes per game in 2022-23.
- For his career, per 40 minutes played, averages 10.3 points, 7.7 rebounds, 2.0 assists, 1.9 steals and 0.9 blocks.
- 148 of his 306 career rebounds have come on the offensive glass.

0-0 0-0 0-0 0-1-1 11 4-1-5 23 6-7 0-0 0-0 0 1-2 0-1 0-0 1-0-1 9

2022-23 GAME-BY-GAME STATISTICS

1-3 0-1 0-2

2-3 0-0 2-2

1-2 0-0 0-0

4-5 0-0 0-0

3-5 0-0 0-0

1-2 0-0 0-0

10 2-2 0-0 0-0

1-1 0-0 0-2 0-1-1

0-0 0-0

18 3-4 0-1 0-0 1-2-3

0-0 1-2

FG 3FG

3-3

3-3 28

MP

10

16

17

12

20

21

5

DNP

GS

Opponent

at Stanford

vs. Ohio State

vs. Arizona

UC IRVINE

TROY

OCCIDENTAL

vs. Saint Mary's

**KENNESAW STATE** 

UC SAN DIEGO

AIR FORCE

at UNLV

vs. Arkansas

CAL STATE FULLERTON

BRIGHAM YOUNG

FT O-D-R

1-3-4

0-0-0

1-2-3

1-2-3

3-2-5

3-0-3

1-0-1

0-0-0

1-3-4

PF

0

Λ Ω 0

0

0

#### at Wvomin NEVADA 8 0-0 0-0 0-0 0-0-0 0 0 0 1 NEW MEXICO INJ at Colorado State 23 2-3 0-0 1-1 0-3-3 2 5 0 at Air Force 23 2-4 0-0 0-0 2-6-8 UTAH STATE SAN JOSE STATE <u>at Nevada</u> BOISE STATE at Utah State IINIV at Fresno State COLORADO STATE at New Mexico at Boise State WYOMING

#### MISCELLANEOUS STATS/SAN DIEGO STATE RECORD

	2022-2	23 Season		Career	
	Category	Games	SDSU W/L	Games	SDSU W/L
	Double-Figure Scoring	1	1-0	6	5-1
	15-Point Games	0	0-0	0	0-0
	Led SDSU in Scoring	0	0-0	0	0-0
l	Led SDSU in Rebounding	1	1-0	5	3-2
	Led SDSU in Assists	1	0-1	4	2-2
	Multiple Steals	1	1-0	14	8-6
1	One Turnover or Less	15	12-3	92	67-25

Consecutive Games	Current	Long
<b>Consecutive Games Played</b>	2	17
Without Fouling Out	112	112*
Scoring A Point	2	16
One Turnover or Less	4	12
* - Denotes an active streak		

Points Season Career

#### <u>Rebounds</u>

Season Career 1 vs. San Jose State (2/25/22)

Assists Season Career 1 vs. UNLV (1/24/22)

Field Goals

Season Career

#### Field Goals Attempted

Season Career 2 vs. UNLV (1/24/22)

Three-Point Field Goals Season

Career

#### Three-Point FG Attempted

Season Career 1 vs. San Jose State (2/25/22)

Free Throws Season Career

### Free Throws Attempted

Season Career

<u>Steals</u> Season Career

#### **Blocked Shots**

Season Career

#### Minutes Played

 Season
 1:49 vs. Cal State Fullerton (11/7/22)

 Career
 2:26 vs. UNLV (1/24/22)



# 42 • TRISTON BROUGHTON

## GUARD • 6-4 • 190 • JUNIOR - SQ LADERA RANCH, CALIF. (TESORO HIGH)

SDSU Record: 9-0 MW Record: 6-0

#### Quick Hits

- A non-scholarship player who has appeared in 9 games (9-0) in his three seasons as an Aztec.
- Twin brother Tyler is a member of the San Diego State men's basketball team.
  Son of former NBA player Chris Mills.
- As a Junior (2022-23 Season)

  Played just under two minutes vs. Cal State Fullerton (11/7).

#### As a Sophomore (2021-22 Season)

- Attempted the first four shots of his career, including a single-game high two against UNLV (1/24/22).
- His first 3-point shot attempt came against San Jose State (2/25/22), where he also grabbed his first career rebound.

• Had an assist vs. UNLV (1/24/22).

• Played a career single-season high total of seven minutes in his four appearances.

#### As a Freshman (2020-21 Season)

- Made his career debut vs. St. Katherine (12/2/20).
- Appeared in back-to-back games for the first time in his career vs. Wyoming on 1/28/21 & 1/30/21.

#### 2019-20 Season

A member of the team's practice squad, which helped the Aztecs to a 30-2 record, its 12th MW crown and a ranking as high at No. 4.

#### <u>High School</u>

- A graduate of Tesoro High School in Ladera Ranch, Calif.
- Named an All-Sea View League performer as a sophomore, junior and senior.
- Helped lead the team to the Sea View League championship as a senior (2018-19) averaging 17.0 points, 6.0 rebounds and 4.0 assists per game.
  - Competed in the CIF Southern Section playoffs in each of his three varsity seasons.
- Member of the championship team at the 2018 So Cal Elite Gary Raya Classic where he earned all-tournament honors.
- A three-year team captain.



		2022	2-23	GAM	E-BY-	GAN	ie stat	ISTI	CS				
	Opponent	GS	MP	FG	3FG	FT	O-D-R	PF	TP	A	TO	s	B
	CAL STATE FULLERTON		2	0-0	0-0	0-0	0-0-0	0	0	0	0	0	0
	BRIGHAM YOUNG		DNP										_
	at Stanford		DNT										
	vs. Ohio State		DNT										_
	vs. Arizona		DNT										
	<u>vs. Arkansas</u>		DNT										
	UC IRVINE		INJ										
	OCCIDENTAL		INJ										
	TROY		DNP										
1	<u>vs. Saint Mary's</u>		DNT										
	KENNESAW STATE		INJ										
	UC SAN DIEGO		DNP										
5	AIR FORCE		DNP										
	<u>at UNLV</u>		DNT										_
	at Wyoming		DNT										
	NEVADA		DNP										
	NEW MEXICO		DNP										_
	<u>at Colorado State</u>		DNT										
	at Air Force		DNT										
	UTAH STATE												
	SAN JOSE STATE												
	<u>at Nevada</u>												_
¢	BOISE STATE												
	<u>at Utah State</u>												
	UNLV												
	at Fresno State												
	COLORADO STATE												_
1	at New Mexico												
	at Boise State												
	WYOMING												

#### MISCELLANEOUS STATS/SAN DIEGO STATE RECORD

2022-	23 Season		Career	
Category	Games	SDSU W/L	Games	SDSU W/L
Double-Figure Scoring	0	0-0	0	0-0
15-Point Games	0	0-0	0	0-0
Led SDSU in Scoring	0	0-0	0	0-0
Led SDSU in Rebounding	0	0-0	0	0-0
Led SDSU in Assists	0	0-0	0	0-0
Multiple Three-Pointers	0	0-0	0	0-0
One Turnover or Less	1	1-0	9	9-0

Consecutive Games	Current	Long
Concognitive Camer Planed		

Consecutive Games Played	-	
Without Fouling Out	9	9
Scoring A Point	-	
At Least One Three-Pointer	-	
One Turnover or Less	9	9
* - Denotes an active streak		

TRISTON BROUGHTON CAREER STATISTICS

Year	G-GS	MinAvg.	FG-FGA	Pct.	3P-3PA	Pct.	FT-FTA	Pct.	OR	DR	Reb	Avg.	PF-D	AT	TO	BS	ST	Pts	Avg.
20-21	4-0	3-0.8	0-0	.000	0-0	.000	0-0	.000	0	0	0	0.0	0-0	0	0	0	0	0	0.0
21-22	4-0	7-1.8	0-4	.000	0-1	.000	0-0	.000	0	1	1	0.3	2-0	1	0	0	0	0	0.0
22-23	1-0	2-2.0	0-0	.000	0-0	.000	0-0	.000	0	0	0	0.0	0-0	0	0	0	0	0	0.0
TOTAL	9-0	12-1.3	0-4	.000	0-1	.000	0-0	.000	0	1	1	0.1	2-0	1	0	0	0	0	0.0





## GAME 1 No. 19 San Diego State 80 Cal State Fullerton 57

Nov. 7, 2022 | San Diego, Calif. Steve Fisher Court at Viejas Arena | Att: 11,923

SAN DIEGO - Darrion Trammell hit three 3-pointers during a 29-10 run to open the second half and finished with 18 points for No. 19 San Diego State, which beat Cal State Fullerton 80-57 Monday night to begin one of the most eagerly anticipated seasons in school history.

Fellow newcomer Jaedon LeDee and Lamont Butler scored 11 points apiece and Nathan Mensah had 10 for the Aztecs, who won their 10th straight opener and their 17th in 18 seasons.

Vincent Lee scored 11 and Jalen Harris 10 for the Titans, the defending Big West Conference champions.

SDSU was the preseason pick to win the Mountain West Conference and Trammell was selected preseason newcomer of the year.

"I just play basketball," Trammell said. "All the accolades are nice but I came here to win. I have bigger things on my mind, tournament dreams. I'm all about the team."

Trammell made a 3-pointer to open the game. The Titans stayed close throughout the first half and the Aztecs made only two shots in the last five minutes to lead 32-25 at halftime.

But SDSU came to life in the opening minutes of the second half. Trammell hit a 3 and Keshad Johnson and Matt Bradley had slam dunks for a 44-29 lead that prompted the Titans to call a timeout. SDSU continued to pour it on with two more 3-pointers from Trammell and 3s from Butler and Micah Parrish. The Aztecs pushed the lead to 61-35 with 11:25 to go.

"We can wear teams down," Trammell said. "We've got a very deep team. Everyone has their own thing that they do. That's definitely going to carry us deep all year."

San Diego State coach Brian Dutcher said the Aztecs had too many turnovers in the first half so he called more set plays in the second half to get them into a pattern.

"I don't want to do that. I want to run, I want to play free and I want them to make better decisions on the break," Dutcher said. "I think that will come as the season goes on.

Cal State Ful		3FG	FT	R	F	TP	A	TO	S	B	MP
Lee *	3-5	0-0	5-6	5	3	11	2	1	0	1	27
<u>Harris</u> *	5-11	0-2	0-1	0	3	10	1	4	1	0	26
Jones *	2-8	2-5	3-3	2	3	9	0	4	0	0	31
<u>Wrightsell Jr. *</u>	3-10	0-6	2-2	3	2	8	1	5	0	0	28
<u>San Antonio</u> *	1-2	0-0	0-0	3	5	2	1	1	0	0	27
Eaton	2-4	0-1	0-0	3	1	4	1	1	1	0	14
Wade	1-4	0-2	1-1	7	1	3	0	1	0	2	22
Bastian	1-1	0-0	1-2	1	1	3	0	0	2	0	9
Doumbia	0-0	0-0	1-2	1	1	1	0	1	1	0	4
Carper	2-6	2-6	0-0	1	0	6	0	0	1	0	<u>9</u> 3
Blackmore	0-0	0-0	0-0	0	0	0	0	0	0	0	3
TEAM				5				0			
Totals	20-51	4-22	13-17	31	20	57	6	18	6	3	200
San Diego St	ate FG	3FG	FT	R	F	TP	A	TO	s	В	MP
Johnson *	1-4	0-1	2-4	3	1	4	2	1	0	0	17
Mensah *	5-6	0-0	0-0	6	3	10	0	0	1	1	23
Butler *	5-10	1-4	0-0	3	3	11	6	1	4	0	23
Trammell *	6-7	4-5	2-2	2	1	18	1	2	3	0	24
Bradley *	2-7	0-2	4-4	4	2	8	2	1	1	0	23
LeDee	4-9	0-1	3-6	4	1	11	3	1	1	0	18
Seiko	1-1	1-1	3-3	1	1	6	1	0	0	0	16
Parrish	1-3	1-1	2-2	0	0	5	2	1	1	0	21
Arop	1-1	0-0	0-2	1	2	2	0	1	1	0	10
Saunders	0-2	0-2	0-0	0	1	0	0	1	0	0	9
Byrd	1-1	0-0	0-0	0	0	2	0	0	0	0	<u>9</u> 3
Barnett	0-0	0-0	0-0	1	0	0	1	2	0	0	4
Johnson Jr.	0-0	0-0	0-0	0	1	0	0	0	0	0	
Alger	1-1	1-1	0-0	0	0	3	0	0	0	0	2
Ty. Broughton	0-0	0-0	0-0	0	0	0	0	1	0	0	4 2 2 2 2
Tr. Broughton	0-0	0-0	0-0	0	0	0	0	0	0	0	2
TEAM				5				0			
Totals	28-52	8-18	16-23	30	16	80	18	12	12	1	200

Halftime: San Diego State 32, Cal State Fullerton 25. FG%: San Diego State 42.3, Cal State Fullerton 40.7. 3FG%: San Diego State 25.0, Cal State Fullerton 0.0. FT%: Cal State Fullerton 100, San Diego State 66.7. Officials: John Higgins, Mike Reed, Tommy Johnson. Technicals: none.



## GAME 2 No. 19 San Diego State 82 Brigham Young 75

Nov. 11, 2022 | San Diego, Calif. Steve Fisher Court at Viejas Arena | Att.: 12,414

SAN DIEGO - Jaedon LaDee scored 26 points and Darrion Trammell added 21 to help No. 19 San Diego State beat rival BYU 82-75 on Friday night.

San Diego State led by two with 2 minutes left when Trammell hit a 3-pointer with the shot clock winding down to almost zero. BYU then respond to get back within two with 83 seconds left.

LaDee sealed the game with a layup that gave the Aztecs a fivepoint lead.

Spencer Johnson scored 17 points and Rudi Williams added 15 for BYU.

After a lackluster opening half, the Aztecs turned up their offense in the back-and-forth second half, but were unable to solve BYU's aggressive defense until the final minutes.

"I don't know if it was poetry, but it was hard-fought basketball," said Aztecs coach Brian Dutcher. "We've worn teams down in the first couple of games. We continue to play hard, even though we don't play great all the time. We just made enough plays to get a win today."

For BYU, San Diego State proved to be "a different animal" than Idaho State, the Cougars' season-opening opponent last Monday, reflecting Pope's post-game warning to his team after that tight five-point win.

Last Monday, when San Diego State opened its season with a convincing 80-57 win at home over Cal State Fullerton, 14 of its roster players saw action. That wasn't the case against BYU, as Dutcher went with his core starting lineup, with only four subs coming off the bench.

The Aztecs more than lived up to their preseason billing as a Top 20 team, which gave their raucous 2,500-strong student cheering section known as "The Show" plenty to cheer and jeer about.

Despite the loss, the Cougars retain a 50-26 overall advantage against SDSU. A year from now, the two teams are scheduled to meet in a non-conference game after BYU's move to the Big 12, ending 11 seasons in the WCC.

Friday night's first half ended with BYU holding a 4-point lead, 40-36 lead.

#### **BIG PICTURE**

San Diego State: The Aztecs are widely favored to win the league title again under sixth-year coach Brian Dutcher.

Brigham Yo	unq	FG	3FG	FT	R	F	TP	Α	TO	S	В	MP
George	*	4-7	2-3	1-1	6	4	11	2	2	1	0	30
	*	5-6	0-0	4-4	4	4	14	1	2	0	1	24
Robinson	*	2-10	1-7	0-0	3	5	5	0	1	0	1	20
Williams	*	6-12	1-5	2-4	4	1	15	3	8	3	0	29
Johnson	*	7-11	3-5	0-0	7	2	17	1	2	0	0	33
Waterman		0-1	0-0	1-2	1	3	1	0	0	0	0	10
Ally Atiki		1-5	0-0	1-3	4	2	3	0	0	0	2	16
Stewart		1-6	1-5	1-2	1	3	4	1	1	1	0	12
Hall		1-2	0-0	0-0	1	2	2	2	4	0	0	15
Saunders		1-1	1-1	0-0	3	0	3	0	0	0	0	11
TEAM					3				0			
Totals	2	8-61	9-26	10-16	37	26	75	10	20	5	4	200
San Diego S	tate	FG	3FG	FT	R	F	TP	A	TO	s	В	MP
Johnson	*	2-3	0-0	0-0	2	2	4	0	0	0	0	7
Mensah	*	4-6	0-0	6-8	10	2	14	1	1	4	3	28
Butler	*	2-4	1-2	0-0	2	4	5	4	4	6	0	23
Trammell	*	6-13	3-5	6-8	3	1	21	4	1	1	0	35
	*	3-16	0-1	0-0	4	2	6	2	0	0	0	29
Seiko		0-1	0-1	0-0	2	3	0	1	0	0	0	16
LeDee		8-16	0-2	7-11	6	3	23	0	3	1	1	29
Parrish		0-3	0-2	7-8	2	0	7	2	1	3	0	19
Arop		1-3	0-1	0-2	4	2	2	1	0	1	0	16
TEAM					4	_			0		_	
Totals	2	6-65	4-14	26-37	39	19	82	15	10	16	4	200

Halftime: Brigham Young 40, San Diego State 36. FG%: Brigham Young 45.9, San Diego State 40.0. 3FG%: Brigham Young 34.6, San Diego State 28.6. FT%: San Diego State 70.3, Brigham Young 62.5. Officials: David Hall, Randy McCall, Verne Harris. Technicals: none.



## GAME 3 No. 17 San Diego State 74 Stanford 62

Nov. 15, 2022 | Stanford, Calif. Maples Pavilion | Att.: 3,945

STANFORD, Calif. — Jaedon LeDee scored 10 of his 14 points in the first half and No. 17 San Diego State beat Stanford for the first time, 74-62 on Tuesday night.

The Aztecs (3-0) never trailed to improve to 1-4 in the series. "We play pretty hard against anybody we play," San Diego State coach Brian Dutcher said. "I told them that we're on a really hard five-game stretch — BYU at home, Stanford at home and then three in Maui. Let's see how we do, if we're ready for that kind of challenge."

Lamont Butler had 11 points and six assists and Keshad Johnson added 11 points for the Aztecs.

Spencer Jones led Stanford (1-2) with 15 points, six rebounds and three blocks. Harrison Ingram had 11 points.

"We knew coming in it would be a battle and we'd have to play our A game to be able to get there," Stanford coach Jerod Haase said. "I don't think we played our A game but I also think that they certainly deserve a lot of credit for playing really well."

San Diego State had a 10-0 run early to open a 17-5 advantage and led by 17 in the first half.

Stanford closed the half on a 6-0 spurt to cut it to 41-30. The Cardinal later had a 10-2 run to get within six with 10:10 remaining, but the Aztecs answered with a 16-6 surge to put it out of reach.

"We kind of jumped on them in that first half a little bit and then they kind of fought back, as I thought," LeDee said. "We knew that they were going to fight back. They're at home. They're talented. It's just a little adversity for us. But we just kept wearing them down."

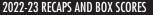
San Diego State scored 21 points off 17 Stanford turnovers. The Aztecs shot 51% from the field, making 8 of 21 3-point attempts. "I was most pleased that our point guards had 12 assists and one turnover," Dutcher said. "That kind of play from the point guard position will get you wins."

#### **BIG PICTURE**

The Aztecs were victorious in their first road game of the season, fighting off every Stanford run in the second half. San Diego State displayed its depth and balance offensively, along with its usual tenacious defense. The Aztecs showed why they were picked first in the preseason Mountain West poll.

San Diego	Sto	nte FG	3FG	FT	R	F	TP	Α	TO	S	B	MP
Johnson	*	5-8	1-3	0-1	2	1	11	0	1	1	0	24
Mensah	*	1-2	0-0	0-1	6	2	2	0	3	0	0	22
Butler	*	3-5	2-3	3-4	0	3	11	6	0	1	1	28
Trammell	*	0-5	0-2	6-7	3	6	6	6	1	4	0	29
Bradley	*	3-10	1-5	0-0	5	4	7	0	2	0	1	22
Seiko		2-3	2-3	2-2	3	1	8	1	1	0	0	22
Parrish		3-7	2-5	1-1	2	4	9	0	0	0	0	18
LeDee		6-8	0-0	2-2	4	2	14	0	1	0	0	22
Arop		3-3	0-0	0-0	0	4	6	2	1	3	0	12
TEAM					2				1			
Totals		26-51	8-21	14-18	27	21	74	15	11	9	2	200
e. e .							-			~		
<u>Stanford</u>	~	FG	3FG	FT	R	F	TP	A	<u>T0</u>	S	B	MP
Keefe	*	3-5	0-0	3-5	4	2	9	0	2	0	0	24
	*	3-5 3-5	0-0 0-2	3-5 3-4	4	2	9 9	0 1	2 3	0	0	24 28
<u>Keefe</u> Angel Ingram	*	3-5 3-5 4-9	0-0 0-2 1-3	3-5 3-4 2-2	4 4 4	2 2 5	9 9 11	0 1 2	2 3 3	0 0 0	0 0 1	24 28 32
Keefe Angel	*	3-5 3-5	0-0 0-2	3-5 3-4	4 4 4 2	2 2 5 4	9 9	0 1 2 1	2 3 3 2	0	0	24 28 32 22
<u>Keefe</u> Angel Ingram	*	3-5 3-5 4-9	0-0 0-2 1-3	3-5 3-4 2-2	4 4 4	2 2 5 4 3	9 9 11	0 1 2	2 3 3	0 0 0	0 0 1	24 28 32
<u>Keefe</u> Angel Ingram O'Connell	*	3-5 3-5 4-9 0-2	0-0 0-2 1-3 0-2	3-5 3-4 2-2 1-2	4 4 4 2	2 2 5 4	9 9 11 1	0 1 2 1	2 3 3 2	0 0 0 1	0 0 1 0	24 28 32 22
<u>Keefe</u> Angel Ingram O'Connell Jones	*	3-5 3-5 4-9 0-2 0-4	0-0 0-2 1-3 0-2 0-1	3-5 3-4 2-2 1-2 0-1	4 4 4 2 3	2 2 5 4 3	9 9 11 1 0	0 1 2 1 3	2 3 3 2 2	0 0 0 1 1	0 0 1 0 0	24 28 32 22 27
Keefe Angel Ingram O'Connell Jones Silva	*	3-5 3-5 4-9 0-2 0-4 2-5	0-0 0-2 1-3 0-2 0-1 0-1	3-5 3-4 2-2 1-2 0-1 1-1	4 4 4 2 3 0	2 2 5 4 3 3	9 9 11 1 0 5	0 1 2 1 3 2	2 3 3 2 2 2 2	0 0 1 1 0	0 0 1 0 0 0	24 28 32 22 27 16
Keefe Angel Ingram O'Connell Jones Silva Jones	*	3-5 3-5 4-9 0-2 0-4 2-5 4-15	0-0 0-2 1-3 0-2 0-1 0-1 2-7	3-5 3-4 2-2 1-2 0-1 1-1 5-7	4 4 4 2 3 0 6	2 2 5 4 3 3 1	9 9 11 1 0 5 15	0 1 2 1 3 2 1	2 3 2 2 2 2 0	0 0 1 1 0 1	0 0 1 0 0 0 3	24 28 32 22 27 16 26
Keefe Angel Ingram O'Connell Jones Silva Jones Raynaud	*	3-5 3-5 4-9 0-2 0-4 2-5 4-15 3-5	0-0 0-2 1-3 0-2 0-1 0-1 2-7 0-1	3-5 3-4 2-2 1-2 0-1 1-1 5-7 1-2	4 4 4 2 3 0 6 3	2 2 5 4 3 3 1 1	9 9 11 1 0 5 15 7	0 1 2 1 3 2 1 0	2 3 2 2 2 2 0 1	0 0 1 1 0 1 0	0 0 1 0 0 0 3 0	24 28 32 22 27 16 26 15

Halftime: San Diego State 41, Stanford 30. FG%: San Diego State 59.3, Stanford 40.7. 3FG%: San Diego State 40.0, Stanford 22.2. FT%: San Diego State 100.0, Stanford 85.7. Officials: Tony Padilla, Mike Reed, Gregory Nixon. Technicals: none.





## GAME 4 No. 17 San Diego State 88 Ohio State 77

Nov. 21, 2022 | Lahaina, Maui Lahaina Civic Center| Att.: 2,400

LAHAINA, Maui – Matt Bradley scored 18 points before fouling out in the final minutes and helped No. 17 San Diego State rally from a slow start to beat Ohio State 88-77 Monday night in the first round of the Maui Invitational.

Lamont Butler and Micah Parrish had 15 points apiece and Adam Seiko added 14 for the Aztecs (4-0).

Sean McNeil scored 20 of his 22 points in the second half for Ohio State (3-1), which was playing away from Columbus for the first time this season. Brice Sensabuagh scored 17 and Bruce Thornton 13.

Ohio State threatened to turn the momentum three times in the final minutes but the Aztecs answered each time.

Tanner Holden made a dunk and was fouled by Bradley, which was determined to be flagrant. He made both free throws to pull the Buckeyes to 80-72. Sensabaugh made one of two free throws for the Buckeyes before Parrish drained a 3 to give the Aztecs a double-digit lead.

Bradley fouled out with 2:53 left and Thornton made both free throws to pull the Buckeyes to 83-75.

Darrion Trammell of SDSU then made two free throws with 1:49 left.

In a crazy sequence with more than 13 minutes left, the Buckeyes closed within four points but then saw SDSU extend the lead back to double digits. Sensabaugh made a 3-pointer and there was a foul away from the play allowing the Buckeyes to keep the ball, and McNeil made a jumper to pull OSU to 51-47.

But the Aztecs came back to score eight points in less than a minute to jump ahead 59-47. Parrish had consecutive 3s and Butler had a steal and fed Aguek Arop for a layup. The Aztecs extended the run to 17-5 on a 3-pointer by Seiko.

Bradley made 4 of 6 3-pointers, including one to start the second half for a 40-26 lead. He scored 10 points in the first half, when the Aztecs missed their first eight shots and fell behind 5-0 before Seiko made a jumper about five minutes in to get SDSU on the board. Bradley began to heat up, including hitting two 3-pointers.

Seiko and Lamont Butler also hit big 3s to help the Aztecs to a 37-26 halftime lead.

Ohio State	e	FG	3FG	FT	R	F	TP	Α	TO	S	В	MP
Sueing	*	3-11	0-1	0-0	6	2	6	1	1	1	1	23
Key	*	3-8	0-0	1-1	3	4	7	1	0	0	1	21
Thorton	*	4-8	2-5	3-3	3	5	13	3	1	2	0	25
McNeil	*	9-14	3-7	1-1	2	3	22	1	1	0	0	31
Likekele	*	0-5	0-1	2-2	5	1	2	1	3	0	0	29
Sensabaugh	1	5-10	2-4	5-6	5	1	17	0	1	0	1	24
Holden		1-3	0-1	2-2	3	1	4	1	0	0	0	23
Gayle Jr.		1-5	0-3	0-0	0	1	1	2	1	1	0	11
Okpara		2-2	0-0	0-0	2	0	4	0	1	0	1	12
TEAM					5				0			
						~ ~		•	•		4	200
Totals		28-66	7-22	14-15	34	20	77	9	8	4	4	200
San Diego		ite FG	3FG	FT	R	F	TP	A	TO	s	B	MP
	*				<b>R</b>	<b>F</b>	<u>TP</u>	<b>A</b> 2	-	-	-	
San Diego	*	ite FG	3FG	FT	R 5 5	<b>F</b> 1	<b>TP</b> 6 2	A 2 0	TO	s	B	<u>MP</u> 21 23
<mark>San Diego</mark> Johnson Mensah Butler	* * *	te FG 2-4	<b>3FG</b> 0-1	FT 2-3	R 5 5 2	<b>F</b>	<u>TP</u>	<b>A</b> 2	<b>TO</b>	<b>S</b> 0	B	<u>MP</u> 21
<mark>San Diego</mark> Johnson Mensah Butler Trammell	* * *	te FG 2-4 1-3	3FG 0-1 0-0 1-3 0-3	FT 2-3 0-0	R 5 5	<b>F</b> 1 2 2	TP 6 2 15 6	A 2 0 3 4	<b>TO</b> 0 1 0	<b>S</b> 0	<b>B</b> 0 4	<u>MP</u> 21 23
San Diego Johnson Mensah Butler Trammell Bradley	* * *	te FG 2-4 1-3 6-12	3FG 0-1 0-0 1-3	FT 2-3 0-0 2-2	R 5 5 2	<b>F</b> 1 2 2	<b>TP</b> 6 2 15	A 2 0 3	<b>TO</b> 0 1	<b>S</b> 0 0	<b>B</b> 0 4	MP 21 23 31 23 18
<mark>San Diego</mark> Johnson Mensah Butler Trammell	* * *	te FG 2-4 1-3 6-12 1-8	3FG 0-1 0-0 1-3 0-3	FT 2-3 0-0 2-2 4-6	R 5 5 2 2	<b>F</b> 1 2 2	TP 6 2 15 6	A 2 0 3 4	<b>TO</b> 0 1 0	<b>S</b> 0 1	B 0 4 0	MP 21 23 31 23
San Diego Johnson Mensah Butler Trammell Bradley	* * *	te FG 2-4 1-3 6-12 1-8 6-11	3FG 0-1 0-0 1-3 0-3 4-6	FT 2-3 0-0 2-2 4-6 2-2	<b>R</b> 5 5 2 2 1	<b>F</b> 1 2 2 1 5	TP 6 2 15 6 18	A 2 0 3 4 1	<b>TO</b> 0 1 0 1 2	<b>S</b> 0 1 1 0	B 0 4 0 0 0	MP 21 23 31 23 18
San Diego Johnson Mensah Butler Trammell Bradley Seiko	* * *	te FG 2-4 1-3 6-12 1-8 6-11 5-6	3FG 0-1 0-0 1-3 0-3 4-6 2-3	FT 2-3 0-0 2-2 4-6 2-2 2-2 2-2	<b>R</b> 5 5 2 2 1 5	<b>F</b> 1 2 2 1 5 1	<b>TP</b> 6 2 15 6 18 14	A 2 0 3 4 1 0	<b>TO</b> 0 1 0 1 2 1	<b>S</b> 0 1 1 0 0	B 0 4 0 0 0 0	MP 21 23 31 23 18 21
San Diego Johnson Mensah Butler Trammell Bradley Seiko Parrish	* * *	te FG 2-4 1-3 6-12 1-8 6-11 5-6 6-8	<b>3FG</b> 0-1 0-0 1-3 0-3 4-6 2-3 3-5	FT 2-3 0-0 2-2 4-6 2-2 2-2 2-2 0-1	<b>R</b> 5 5 2 2 2 1 5 5	<b>F</b> 1 2 1 5 1	<b>TP</b> 6 2 15 6 18 14 15	A 2 0 3 4 1 0 1	<b>TO</b> 0 1 0 1 2 1 0	<b>S</b> 0 1 1 0 0 0	B 0 4 0 0 0 0 0 0	MP 21 23 31 23 18 21 22
San Diego Johnson Mensah Butler Trammell Bradley Seiko Parrish LeDee	* * *	te FG 2-4 1-3 6-12 1-8 6-11 5-6 6-8 2-6	<b>3FG</b> 0-1 0-0 1-3 0-3 4-6 2-3 3-5 0-0	FT 2-3 0-0 2-2 4-6 2-2 2-2 2-2 0-1 2-2	<b>R</b> 5 5 2 2 2 1 5 5 5 5	F 1 2 1 5 1 1 2	<b>TP</b> 6 15 6 18 14 15 6	A 2 0 3 4 1 0 1	<b>TO</b> 0 1 0 1 2 1 0 1	<b>S</b> 0 1 1 0 0 0 0	B 0 4 0 0 0 0 0 0	MP 21 23 31 23 18 21 22 20

Halftime: San Diego State 37, Ohio State 26. FG%: San Diego State 50.8, Ohio State 42.4. 3FG%: San Diego State 47.6, Ohio State 42.4. FT%: Ohio State 93.3, San Diego State 80.0. Officials: Jeff Clark, Lee Cassell, Tommy Morissey. Technicals: none.



## GAME 5 No. 14 Arizona 87 No. 17 San Diego State 70

Nov. 22, 2022 | Lahaina, Maui Lahaina Civic Center| Att.: 2,400

LAHAINA, Maui – Courtney Ramey and Kerr Kriisa scored 21 points apiece and No. 14 Arizona pulled away in the second half to beat 17th-ranked San Diego State 87-70 on Tuesday night in the semifinals of the Maui Invitational.

Arizona (5-0) will play No. 10 Creighton in Wednesday's championship game. San Diego State will take on No. 9 Arkansas in the consolation finals.

Azuola Tubelis had all 14 of his points in the first half and Ramey scored 12 for Arizona. A twisting layup by Tubelis on an alley-oop pass gave the Wildccats a 31-15 lead at 5:06 before intermission. Darrion Trammell hit a 3-pointer for San Diego State and turned two steals into layups to help the Aztecs close out the half on an 18-6 run to get within 37-33.

Keshad Johnson had two rebound baskets and a three-point play dunk and San Diego State used a 9-3 spurt to grab a 42-40 lead just 2:40 into the second half. It was the Aztecs first and only lead of the game.

Pelle Larsson sank a 3-pointer, Trammell missed a 3 and Oumar Ballo followed with a three-point play to put Arizona up 46-42. The Wildcats upped their lead to 10 on a Ballo free throw with 11:43 remaining and pushed it to 71-56 on a Cedric Henderson jumper with 6:58 left to play.

Ramey, a graduate transfer from the University of Texas, hit all five of his 3-point shots in his second game with Arizona. Kerr added five assists. Ballo finished with 12 points and nine rebounds before fouling out. Henderson scored 10.

Trammell topped San Diego State with 21 points. Micah Parrish scored 10.

Arizona, which came in leading the nation shooting 62.9% from the floor, shot 58.6% against the Aztecs and made 9 of 20 from beyond the arc. SDSU shot 38% overall and made only 3 of 19 from distance. GAME 6 No. 9 Arkansas 78 No. 17 San Diego State 74

> Nov. 23, 2022 | Lahaina, Maui Lahaina Civic Center| Att.: 2,400

LAHAINA, Maui - Trevon Brazile had 20 points and nine rebounds off the bench, Ricky Council scored 19 points, and No. 9 Arkansas defeated No. 17 San Diego State 78-74 in overtime on Wednesday night to take third place at the Maui Invitational.

Kamani Johnson's two-handed follow of a missed layup tied the game as time ran out in regulation. In overtime, a 3-pointer by Darrion Trammell gave the Aztecs a 70-69 lead with 3:56 left but Council countered with a jumper that gave the Razorbacks a lead they would not surrender. In the final seconds, the Aztecs' Matt Bradley missed a potential tying layup with 3 seconds left and Johnson made a pair of free throws to seal the win.

San Diego State had a couple of chances to wrap up a win in the final minute or so of regulation. Bradley's reverse layup gave the Aztecs a 65-63 lead with 1:02 remaining and Adam Seiko added two free throws for a 67-63 lead with 17 seconds left. But the Aztecs' Lamont Butler fouled Anthony Black, who made both free throws, then the Razorbacks trapped the inbounds pass and Brazile came up with a steal. A few seconds later, Johnson followed a miss by Black and the game went to overtime.

Bradley scored 23 points, making 9 of 20 shots and grabbing seven rebounds for the Aztecs (4-2). Trammell scored 13 points and Keshad Johnson added 10 points with seven rebounds.

Black finished with 15 points for Arkansas (5-1).

The teams combined to miss their first 17 3-point attempts before Brazile hit one for Arkansas with 19:41 left in the game. Arkansas finished 3 for 17 from distance and San Diego State made 2 of 18.

Despite the rough 3-point shooting, Arkansas managed to shoot 40% from the field and San Diego State finished at 43.5%.

San Diego	Stat	e FG	3FG	FT	R	F	TP	A	T0	S	B	MP
Johnson	*	3-6	0-0	2-3	5	2	8	0	1	0	0	16
Mensah	*	3-3	0-0	3-4	7	2	9	0	0	2	1	24
Butler	*	2-8	0-2	0-0	0	4	4	1	5	1	0	25
Trammell	*	6-16	1-7	8-9	2	4	21	2	1	3	0	30
Bradley	*	1-8	0-2	3-4	3	2	5	0	2	0	0	22
Seiko		1-2	0-1	0-0	1	0	2	0	0	1	0	21
Parrish		4-7	2-5	0-0	4	2	10	0	2	1	0	24
LeDee		1-7	0-0	3-4	3	2	5	1	1	3	0	14
Arop		3-4	0-1	0-0	3	1	6	0	1	0	0	18
Saunders		0-2	0-1	0-0	0	1	0	0	0	0	0	4
TEAM					3				0			
Totals	2	24-63	3-19	19-24	30	20	22	70	4	11	1	200

Arizona		FG	3FG	FT	R	F	TP	Α	TO	S	В	MP
Tuebelus	*	6-8	0-0	2-2	7	4	14	1	4	0	2	27
Ballo	*	5-6	0-0	2-5	9	5	12	2	2	2	1	29
Ramey	*	8-12	5-5	0-0	6	4	21	1	1	1	0	27
Larrson	*	3-6	1-3	0-0	5	3	7	3	3	0	0	31
Krissa	*	6-14	3-10	6-6	4	0	21	5	5	1	0	32
Henderson		5-9	0-2	0-1	2	2	10	2	1	0	0	27
Bal		0-1	0-0	0-0	3	2	0	2	2	1	1	14
Veesaar		1-2	0-0	0-0	1	1	2	0	0	1	0	10
Boswell		0-0	0-0	0-0	0	1	0	1	0	0	0	3
TEAM					4				0	_	_	
Totals		34-58	9-20	10-14	41	22	87	16	10	6	4	200

Halftime: Arizona 37, San Diego State 33. FG%: Arizona 58.6, San Diego State 38.1.

3FG%: Arizona 45.0, San Diego State 15.8. FT%: San Diego State 79.2, Arizona 71.4. Officials: Jeff Clark, Rob Riley, Jeb Hartness. Technicals: none.

- <u>37</u> -04	5	10	1	1	0	1	35
	5	0					
		7	1	2	1	0	11
-52	2	9	0	3	1	0	21
-22	0	13	2	2	2	0	33
-5 7	1	23	1	1	3	0	35
-21	3	6	0	0	0	0	15
-22	1	2	1	3	1	0	16
-21	2	2	1	2	1	0	28
-2 3	4	7	1	0	0	1	28
4				1			
23 34	23	74	8	15	9	2	225
	-2         2           -5         7           -2         1           -2         2           -2         1           -2         3           4	$\begin{array}{cccccccccccccccccccccccccccccccccccc$	$\begin{array}{cccccccccccccccccccccccccccccccccccc$	$\begin{array}{cccccccccccccccccccccccccccccccccccc$	$\begin{array}{c ccccccccccccccccccccccccccccccccccc$	$\begin{array}{c ccccccccccccccccccccccccccccccccccc$	$\begin{array}{c ccccccccccccccccccccccccccccccccccc$

Arkansas		FG	3FG	FT	R	F	TP	Α	TO	S	B	MP
Walsh	*	3-7	0-2	1-2	5	4	7	2	1	0	1	33
Mitchell	*	0-0	0-0	2-2	3	1	2	0	0	1	0	11
Black	*	3-11	0-2	9-10	5	2	15	1	4	1	0	39
Council IV	*	6-19	0-3	7-11	3	3	19	4	3	2	0	41
Davis	*	1-4	0-2	0-0	2	0	2	1	1	0	0	17
Brazile		6-14	3-8	5-8	9	3	20	0	1	2	0	40
Mitchell		3-3	0-0	0-0	3	3	6	0	1	0	2	14
Graham		0-0	0-0	0-0	0	0	0	0	0	0	0	2
Dunning Jr.		0-0	0-0	0-0	0	1	0	0	1	1	0	8
Johnson		2-2	0-0	3-5	7	3	7	0	1	2	0	19
TEAM					3				3			
Totals		24-60	3-17	27-38	40	20	78	8	16	9	3	225

Halftime: San Diego State 35, Arkansas 26. FG%: San Diego State 43.5, Arkansas 40.0. 3FG%: Arkansas 17.6, San Diego State 11.1. FT%: San Diego State 78.3, Arkansas 71.1. Officials: Terry Oglesby, Byron Jarrett, Jeb Hartness. Technicals: Matt Bradley (San Diego State)



## GAME 7 No. 24 San Diego State 72 UC Irvine 69

Nov. 29, 2022 | San Diego, Calif. Steve Fisher Court at Viejas Arena | Att.: 12,414

SAN DIEGO — Micah Parrish hit a 3-pointer from the left corner with 2.4 seconds left to give host No. 24 San Diego State a comefrom-behind 72-69 win over UC Irvine on Tuesday night.

"I knew it was good," Parrish said of his winning shot. "As soon as it left my hand, I looked away. I looked back and I saw it was in."

Nathan Mensah scored 18 points to lead the Aztecs (5-2), who came into the game looking to rebound after consecutive defeats to Arizona and Arkansas at the Maui Invitational last week.

"Players are just tired from the flight. It is a long trip," Mensah said of the journey back from Hawaii and having to face a tough Anteaters squad. "It was not just a hangover from Maui but also we played good competition in UC Irvine."

DJ Davis scored 28 points to lead the Anteaters (6-2), who had a three-game winning streak snapped.

"UC Irvine's guards are dynamic," San Diego State coach Brian Dutcher said. "You go out there to take away the three away, you can't give him (Davis) the three."

Davis was 4-for-6 on threes despite the attempt by the Aztecs defense to limit his perimeter shots.

"He shot so far away I couldn't believe it," Dutcher said of Davis. "So you are going to give him angles. You are guarding him 30 feet from the hoop and he is going to get by you."

It was a tight game throughout, especially in the second half when the lead see-sawed between the teams. San Diego State maintained a small advantage throughout the first half and lead 32-30 at the break.

"The first game after Hawaii is always tough. I have been around long enough to know that. It's super tough when you schedule a team that is 6-1 and playing really good basketball," Dutcher said. "We made a lot of mistakes in the first half. Offensively too careless with the ball."

Matt Bradley had 14 points for the Aztecs and had the crucial assist to Parrish for the game-winner.

"Matt is one of the best passers on the team. I know last year he led the team in assists and he doesn't get enough credit for that," Parrish said. "He is a brilliant passer when he doesn't have a shot." San Diego State shot 6-for-21 for three-point shooting but hit several huge threes in the final minutes, which clinched the win.

UC Irvine		FG	3FG	FT	R	F	TP	Α	TO	S	B	MP
Tillis	*	3-6	1-2	0-0	8	1	7	1	2	3	0	21
Leuchten	*	0-2	0-1	0-0	5	3	0	0	1	0	0	20
Baker	*	6-11	2-4	0-0	1	4	14	0	2	1	0	23
Crockrell II	*	2-5	0-0	0-0	1	1	4	2	1	0	0	23
Davis	*	9-17	4-6	6-7	2	2	28	2	4	2	0	31
Keeler		3-4	0-0	2-2	2	2	8	0	0	0	1	16
McBirney-Grif	fin	0-0	0-0	0-0	0	0	0	1	0	0	0	5
Butler		0-2	0-1	0-0	1	0	0	1	0	0	0	12
Hohn		0-4	0-1	4-5	5	1	4	4	3	1	0	17
Hutchison		1-1	0-0	0-0	2	2	0	0	0	0	0	7
Henry		1-3	0-1	0-0	1	1	2	2	1	0	0	14
Ujadughele		0-1	0-1	0-0	0	2	0	0	0	0	0	12
TĖAM					3				2			
Totals	2	5-56	7-17	12-14	31	19	69	13	16	7	1	200
San Dieao S	tat	e FG	3FG	FT	R	F	TP	Α	TO	s	В	MP
<u>San Diego S</u> Johnson	tat *	e <b>FG</b> 3-5	3FG 1-3	FT 3-6	<b>R</b> 4	<b>F</b> 3	<b>TP</b> 10	<b>A</b>	<u>то</u> 2	<b>s</b>	<b>B</b>	<u>MP</u> 26
Johnson										-		<u>MP</u> 26 26
Johnson Mensah	*	3-5	1-3	3-6	4	3	10 18	1	2	1	1	26 26
Johnson Mensah Butler	*	3-5 7-11	1-3 0-0	3-6 4-6	4	3	10	1 0	2 2	1	1	26 26 30
Johnson Mensah Butler Trammell	* * *	3-5 7-11 3-7	1-3 0-0 0-3	3-6 4-6 0-0	4 6 4	3 2 4	10 18 6	1 0 4	2 2 1	1 1 3	1	26 26 30 31
Johnson Mensah Butler Trammell	* * *	3-5 7-11 3-7 3-8	1-3 0-0 0-3 1-3	3-6 4-6 0-0 0-0	4 6 4 1	3 2 4 3	10 18 6 7	1 0 4 5	2 2 1 3	1 1 3 1	1 1 1 0	26 26 30
Johnson Mensah Butler Trammell Bradley	* * *	3-5 7-11 3-7 3-8 5-12	1-3 0-0 0-3 1-3 1-5	3-6 4-6 0-0 0-0 3-4	4 6 4 1 6	3 2 4 3 1	10 18 6 7 14	1 0 4 5 2	2 2 1 3 4	1 1 3 1	1 1 1 0 0	26 26 30 31 24
Johnson Mensah Butler Trammell Bradley Parrish LeDee	* * *	3-5 7-11 3-7 3-8 5-12 3-7	1-3 0-0 0-3 1-3 1-5 2-3	3-6 4-6 0-0 0-0 3-4 1-2	4 6 4 1 6 5	3 2 4 3 1	10 18 6 7 14 9	1 0 4 5 2 0	2 2 1 3 4 2	1 1 3 1 1	1 1 0 0 0	26 26 30 31 24 21 13
Johnson Mensah Butler Trammell Bradley Parrish	* * *	3-5 7-11 3-7 3-8 5-12 3-7 0-2	1-3 0-0 0-3 1-3 1-5 2-3 0-1	3-6 4-6 0-0 0-0 3-4 1-2 0-0	4 6 4 1 6 5 3	3 2 4 3 1 1 0	10 18 6 7 14 9 0	1 0 4 5 2 0 3	2 2 1 3 4 2 0	1 1 3 1 1 1 0	1 1 0 0 0 0	26 26 30 31 24 21
Johnson Mensah Butler Trammell Bradley Parrish LeDee Arop	* * *	3-5 7-11 3-7 3-8 5-12 3-7 0-2 1-2	1-3 0-0 0-3 1-3 1-5 2-3 0-1 0-0	3-6 4-6 0-0 0-0 3-4 1-2 0-0 0-0	4 6 4 1 6 5 3 3 3	3 2 4 3 1 1 0 1	10 18 6 7 14 9 0 2	1 0 4 5 2 0 3 0	2 2 1 3 4 2 0 0	1 3 1 1 1 0 0	1 1 0 0 0 0 0	26 26 30 31 24 21 13 12

Halftime: San Diego State 32, UC Irvine 30. FG%: UC Irvine 43.5, San Diego State 38.7. 3FG%: UC Irvine 50.0, San Diego State 21.4. FT%: UC Irvine 75.0, San Diego State 55.6. Officials: Gerry Pollard, Keith Kimble, Larry Spaulding. Technicals: DJ Davis, Pierre Cockrell II (UC Irvine)



## GAME 8 No. 24 San Diego State 95 Occidental 57

Dec. 2, 2022 | San Diego, Calif. Steve Fisher Court at Viejas Arena | Att.: 12,115

**SAN DIEGO -** Adam Seiko scored 20 points, including six 3s, to lead No. 24 San Diego State over Division III Occidental 95-57 on Friday night.

The Aztecs (6-2) hit 19 of 37 shots from 3-point range. They won their second in a row after consecutive defeats to Arizona and Arkansas at the Maui Invitational.

"We found our mission, we were moving the ball around. It was good to see it go in for everybody," Seiko said. "We put that (Maui Invitational losses) behind us. ...We want to just get better from here on out."

San Diego State did not use regulars Aguek Arup (knee) and Darrion Trammell (hamstring).

"We sat them intentionally, they could have both played if we needed them," coach Brian Dutcher said. "We tried to get them extra rest leading into Monday because Monday will be a difficult game (hosting Troy)."

Occidental (2-3) trailed 30-18 with 7:40 left in the first half. The Aztecs then broke loose and led 59-29 at the break.

"It was the first zone we have seen all year," Dutcher said. "So that is good because Troy plays some zone and they will zone us on Monday."

Seven players for the Aztecs hit 3s, including four for Micah Parrish. Dutcher said his team needs to hit seven 3s a game in the Mountain West Conference on average.

Against Occidental, the Aztecs were hitting 3s in bunches, including 13 for 22 in the first half.

"It's fun to see the basketball go in and to make 19 3s, I think it was an arena record ... 26 assists, everybody that played scored a basket," Dutcher said. "I thought Matt Bradley was absolutely sensational."

Bradley had nine points and dished out eight assists.

"Matt moved it freely, he got everybody sharing the ball," Dutcher said. "He is by far our best playmaker so when he is playing like that everybody gets involved."

Aiden Williams scored 14 points for the overmatched Tigers.

Occidental		FG	3FG	FT	R	F	TP	A	TO	s	В	MP
Hollerich	*	6-10	0-2	0-0	5	1	12	3	4	0	1	27
Hakl	*	2-4	0-0	0-0	2	2	4	1	3	3	0	22
Cassidy	*	1-2	0-0	0-0	1	0	2	2	1	1	1	16
Shipp	*	5-11	1-3	0-0	2	2	11	6	2	1	0	34
Waldman	*	3-9	1-3	0-0	5	1	7	1	1	0	0	28
Williams		5-11	4-8	0-0	5	2	14	1	3	1	0	26
Nolet		0-2	0-1	0-0	1	1	0	0	1	0	0	9
Koretz		0-2	0-1	0-0	0	2	0	1	1	1	0	15
Clotfelter		2-3	1-2	2-2	0	2	7	0	0	0	0	9
Ellis		0-0	0-0	0-0	1	0	0	0	0	0	0	3
Wilson		0-1	0-0	0-0	1	1	0	0	0	0	0	3
Miller		0-2	0-0	0-0	2	0	0	0	0	0	0	3
Cheung		0-0	0-0	0-0	0	0	0	0	0	0	0	3
Preston		0-0	0-0	0-0	0	0	0	0	0	0	0	1
Amsler		0-0	0-0	0-0	0	0	0	0	0	0	0	1
TEAM									1			
IEAM					1							
Totals		24-57	7-21	2-2	26	14	57	15	17	7	2	200
Totals	Sta			2-2 FT	· ·	14 F			17	-	2 B	
Totals San Diego	Sta *	te FG	3FG	FT	26 R		TP	15 A		s	-	MP
Totals San Diego Johnson		te FG 3-3			26	F		A	17 TO	-	В	<u>MP</u> 15
Totals San Diego	*	te FG	3FG 0-0	<b>FT</b>	26 R 5	<b>F</b>	<u>TP</u>	<b>A</b>	17 10	<b>S</b>	<b>B</b>	MP
Totals San Diego Johnson Parrish	*	te FG <u>3-3</u> 5-11	3FG 0-0 4-9	<b>FT</b> 0-0 0-1	26 R 5 2	<b>F</b>	<b>TP</b> 6	A 1 0	17 10 1 2	<b>S</b> 0	<b>B</b> 1	<u>MP</u> 15 25
Totals San Diego Johnson Parrish Mensah	* * *	te FG 3-3 5-11 2-4	<b>3FG</b> 0-0 4-9 0-0	FT 0-0 0-1 0-0	26 R 5 2 2	<b>F</b> 1 0	<b>TP</b> 6 14 4	A 1 0 1	17 TO 1 2 0	<b>S</b> 0 1	<b>B</b> 1 0	<u>MP</u> 15 25 9
Totals San Diego Johnson Parrish Mensah Butler	* * *	te FG 3-3 5-11 2-4 3-5	3FG 0-0 4-9 0-0 2-3	FT 0-0 0-1 0-0 1-2	26 R 5 2 2 2 4	<b>F</b> 1 0 0	<b>TP</b> 6 14 4 9	A 1 0 1 3	17 10 1 2 0 1	<b>S</b> 0 1 1 0	<b>B</b> 1 0 1 0	MP 15 25 9 17 24
Totals San Diego Johnson Parrish Mensah Butler Bradley	* * *	te FG 3-3 5-11 2-4 3-5 3-4	<b>3FG</b> 0-0 4-9 0-0 2-3 3-4	FT 0-0 0-1 0-0 1-2 0-0	26 R 5 2 2 2 4 4	F 1 0 0 0	TP 6 14 4 9 9	A 1 0 1 3 8	17 10 1 2 0 1 1	<b>S</b> 0 1 1 0	B 1 0 1 0 0	<u>MP</u> 15 25 9 17
Totals San Diego Johnson Parrish Mensah Butler Bradley Seiko	* * *	te FG 3-3 5-11 2-4 3-5 3-4 7-11	3FG 0-0 4-9 0-0 2-3 3-4 6-9	FT 0-0 0-1 0-0 1-2 0-0 0-0	26 R 5 2 2 2 4 4 1	F 1 0 0 0 0	<b>TP</b> 6 14 4 9 9 20	A 1 0 1 3 8 1	17 10 1 2 0 1 1 1 0	<b>S</b> 0 1 1 0 1 0	B 1 0 1 0 0 0	<u>MP</u> <u>15</u> <u>25</u> <u>9</u> <u>17</u> <u>24</u> <u>18</u>
Totals San Diego Johnson Parrish Mensah Butler Bradley Seiko LeDee	* * *	te FG 3-3 5-11 2-4 3-5 3-4 7-11 2-4	3FG 0-0 4-9 0-0 2-3 3-4 6-9 0-0	FT 0-0 0-1 0-0 1-2 0-0 0-0 3-4	26 R 5 2 2 2 4 4 1 5	F 1 0 0 0 0 0	TP 6 14 4 9 9 20 7	A 1 0 1 3 8 1 2	17 10 1 2 0 1 1 1 0 0	<b>S</b> 0 1 1 0 1 0 0	B 1 0 1 0 0 0 0	<u>MP</u> <u>15</u> <u>25</u> 9 <u>17</u> <u>24</u> <u>18</u> <u>17</u>
Totals San Diego Johnson Parrish Mensah Butler Bradley Seiko LeDee Saunders	* * *	te FG 3-3 5-11 2-4 3-5 3-4 7-11 2-4 2-5	<b>3FG</b> 0-0 4-9 0-0 2-3 3-4 6-9 0-0 0-1	FT 0-0 0-1 0-0 1-2 0-0 0-0 3-4 0-2	26 R 5 2 2 4 4 1 5 8	F 1 0 0 0 0 0 1 0	<b>TP</b> 6 14 4 9 9 20 7 4	A 1 0 1 3 8 1 2 3	17 10 1 2 0 1 1 1 0 0 2	<b>S</b> 0 1 1 0 1 0 0 0	B 1 0 1 0 0 0 0 0	<u>MP</u> <u>15</u> <u>25</u> <u>9</u> <u>17</u> <u>24</u> <u>18</u> <u>17</u> <u>25</u>
Totals San Diego Johnson Parrish Mensah Butler Bradley Seiko LeDee Saunders Byrd	* * *	te FG 3-3 5-11 2-4 3-5 3-4 7-11 2-4 2-5 3-9	<b>3FG</b> 0-0 4-9 0-0 2-3 3-4 6-9 0-0 0-1 2-4	FT 0-0 0-1 0-0 1-2 0-0 0-0 3-4 0-2 0-0	26 R 5 2 2 4 4 1 5 8 1	F 1 0 0 0 0 0 1 0 0	TP 6 14 4 9 9 20 7 4 8	A 1 0 1 3 8 1 2 3 6	17 10 1 2 0 1 1 1 0 0 2 3	<b>S</b> 0 1 0 1 0 0 0 0 0 0	B 1 0 1 0 0 0 0 0 1 0	MP 15 25 9 17 24 18 17 25 20
Totals San Diego Johnson Parrish Mensah Butler Bradley Seiko LeDee Saunders Byrd Johnson Jr.	* * *	te FG 3-3 5-11 2-4 3-5 3-4 7-11 2-4 2-5 3-9 3-5	<b>3FG</b> 0-0 4-9 0-0 2-3 3-4 6-9 0-0 0-1 2-4 0-0	FT 0-0 0-1 0-0 1-2 0-0 0-0 3-4 0-2 0-0 2-2	26 R 5 2 2 4 4 1 5 8 1 3	F 1 0 0 0 0 0 0 1 0 0 0 0 0 0	TP 6 14 4 9 9 9 20 7 4 8 8 8	A 1 0 1 3 8 1 2 3 6 1	17 10 1 2 0 1 1 1 0 0 2 3 1	<b>S</b> 0 1 0 1 0 0 0 0 0 1 0	B 1 0 1 0 0 0 0 0 1 0 1 0	MP 15 25 9 17 24 18 17 25 20 14
Totals San Diego Johnson Parrish Mensah Butler Bradley Seiko LeDee Saunders Byrd Johnson Jr. Barnett	* * *	te FG 3-3 5-11 2-4 3-5 3-4 7-11 2-4 2-5 3-9 3-5 1-4	3FG 0-0 4-9 0-0 2-3 3-4 6-9 0-0 0-1 2-4 0-0 1-2	FT 0-0 0-1 0-0 1-2 0-0 0-0 3-4 0-2 0-0 2-2 0-0	<b>R</b> 5 2 2 4 4 1 5 8 1 3 2	F 1 0 0 0 0 0 0 1 0 0 0 1	TP 6 14 4 9 9 20 7 4 8 8 8 3	A 1 0 1 3 8 1 2 3 6 1 0	17 10 1 2 0 1 1 0 0 2 3 1 1 1	<b>S</b> 0 1 1 0 1 0 0 0 0 1 0 1	B 1 0 0 0 0 0 0 1 0 1 0	MP 15 25 9 17 24 18 17 25 20 14 11

Halftime: San Diego State 59, Occidental 29. FG%: San Diego State 52.2, Occidental 42.1.

Figure 2. and Digg State 57. (Containing 27.) So and Digg State 57.2. (October 12.1.) 3FG%: San Digg State 57.4. (October 101 33.3. FT%- October 101 00.0.) San Digg State 54.5. Officials: John Higgins, Paul Szelc, Ryan Holmes. Technicals: none.



Dec. 5, 2022 | San Diego, Calif. Steve Fisher Court at Viejas Arena | Att.: 12,038

SAN DIEGO - Matt Bradley scored 19 points and No. 22 San Diego State beat Troy 60-55 on Monday night.

Darrion Trammell made a layup in traffic, converted two free throws and forced a key steal in the final three minutes to seal the win for the Aztecs (7-2).

"Another hard-fought game," San Diego State coach Brian Dutcher said. "The schedule has been tough on us, there is no question about that. We knew Troy was good, they had our full attention."

Aamer Muhammad scored 21 points for the Trojans (6-4). "Muhammad was dynamic," Dutcher said. "He created space and shoots it. Whether we had a guard or a big on him, you weren't doing anything about that."

Both teams had been averaging about 80 points per game. Troy relied on a pesky defense to limit the Aztecs to 4-for-22 shooting on 3-pointers.

"Troy took away all of our entries, they do a great job denying," Dutcher said. "We were 12 of 13 from the line, that is really good free throw shooting in a close game so that was part of the win."

San Diego State's defense limited the Trojans to 32.8% shooting for the game. The Aztecs shot 41.5% from the floor.

"The key to the game is Troy hit seven 3s in the first half and if they would have made seven in the second half they would have won, but they only made two," Dutcher said. "We guarded like crazy tonight.... Our defense won the game."

Troy played without guard Duke Miles and forward Nate Tshimanga, who were both in concussion protocol. Additionally, forward Lydell Geffrard left the game with an apparent right knee injury after playing only two minutes in the first half.

"We are grinding games out -- we have had a hard schedule. We have played a lot of great teams," Trammell said. "But we are a tough group of guys, so it is going to pay off."

The Aztecs won points in the paint versus Troy, 30-16, allowing them to get just enough offense to win.

"We our pulling out a lot of tough games," Bradley said. "It's been tough but I'm happy with our record and where we sit right now."

Troy		FG	3FG	FT	R	F	TP	A	TO	S	B	MP
Williams	*	3-9	0-1	2-2	6	4	8	1	3	1	1	30
Turner	*	1-4	0-0	1-3	4	2	3	1	2	2	0	31
Punter	*	1-7	1-5	0-0	7	1	3	0	1	1	0	27
McNeill	*	0-1	0-0	0-0	1	1	0	1	2	0	1	17
Phillips	*	3-9	1-6	0-0	5	2	7	2	2	0	0	26
Muhammaa		6-17	4-10	5-6	1	3	21	2	0	2	0	26
Eugene		4-8	2-4	0-0	1	2	10	3	4	1	0	29
Fields		1-3	1-2	0-0	1	1	3	0	1	0	0	12
Geffrard		0-0	0-0	0-0	0	0	0	0	1	0	0	2
TEAM					6				1			
Totals		19-58	9-28	8-11	32	16	55	10	17	1	2	200
C D'	<b>.</b>		250			-	TD		-			
San Diego	510		3FG	FT	R	F 0	TP	<u>A</u>	<u>T0</u>	S	B	MP
Johnson	*	0-3	0-2	0-0	2							
Mensah				1.0	0		0	0	2	0	0	14
Butler		3-5	0-0	1-2	9	Ő	7	2	1	1	1	31
	*	2-6	1-4	0-0	2	0	7	2	1	1	1	31 22
Trammell	*	2-6 4-13	1-4 1-6	0-0 5-5	2	0 3 4	7 5 14	2 3 4	1 2 2	1 2 2	1 0 0	31 22 36
<u>Bradley</u>		2-6 4-13 7-10	1-4 1-6 1-3	0-0 5-5 4-4	2 4 4	0 3 4 1	7 5 14 19	2 3 4 2	1 2 2 2 2	1 2 2 0	1 0 0 0	31 22 36 30
<u>Bradley</u> Arop	*	2-6 4-13 7-10 4-5	1-4 1-6 1-3 0-0	0-0 5-5 4-4 0-0	2 4 4 5	0 3 4 1 2	7 5 14 19 8	2 3 4 2 1	1 2 2 2 1	1 2 2 0 1	1 0 0 0 0	31 22 36 30 20
<u>Bradley</u> Arop Parrish	*	2-6 4-13 7-10 4-5 0-4	1-4 1-6 1-3 0-0 0-2	0-0 5-5 4-4 0-0 0-0	2 4 4 5 2	0 3 4 1 2 1	7 5 14 19 8 0	2 3 4 2 1 0	1 2 2 2 1 2	1 2 2 0 1	1 0 0 0 0 0	31 22 36 30 20 14
<u>Bradley</u> Arop	*	2-6 4-13 7-10 4-5	1-4 1-6 1-3 0-0	0-0 5-5 4-4 0-0	2 4 4 5	0 3 4 1 2	7 5 14 19 8	2 3 4 2 1	1 2 2 2 1	1 2 2 0 1	1 0 0 0 0	31 22 36 30 20
Bradley Arop Parrish Seiko LeDee	*	2-6 4-13 7-10 4-5 0-4	1-4 1-6 1-3 0-0 0-2	0-0 5-5 4-4 0-0 0-0	2 4 4 5 2 2 2 2	0 3 4 1 2 1	7 5 14 19 8 0 3 4	2 3 4 2 1 0	1 2 2 2 1 2	1 2 2 0 1	1 0 0 0 0 0	31 22 36 30 20 14 19 11
<u>Bradley</u> Arop Parrish Seiko	*	2-6 4-13 7-10 4-5 0-4 1-6	1-4 1-6 1-3 0-0 0-2 1-5	0-0 5-5 4-4 0-0 0-0 0-0	2 4 4 5 2 2 2	0 3 4 1 2 1 0	7 5 14 19 8 0 3	2 3 4 2 1 0 0	1 2 2 2 1 2 0	1 2 2 0 1 1 2	1 0 0 0 0 0 0	31 22 36 30 20 14 19
Bradley Arop Parrish Seiko LeDee	*	2-6 4-13 7-10 4-5 0-4 1-6 1-1	1-4 1-6 1-3 0-0 0-2 1-5 0-0	0-0 5-5 4-4 0-0 0-0 0-0 0-0 2-2	2 4 4 5 2 2 2 2	0 3 4 1 2 1 0 2	7 5 14 19 8 0 3 4	2 3 4 2 1 0 0 0	1 2 2 2 1 2 0	1 2 2 0 1 1 2 0	1 0 0 0 0 0 0 0 0	31 22 36 30 20 14 19 11

Halftime: Troy 33, San Diego State 29. FG%: San Diego State 41.5, Troy 32.8. 3FG%: Troy, 32.1, San Diego State 18.2. FT%: San Diego State 92.3, Troy 72.7. Officials: Verne Harris, May Bonner, Marcus Hicks. Technicals: Parrish (San Diego State), Williams (Troy).

#### 2022-23 RECAPS AND BOX SCORES



## <u>GAME 10</u> Saint Mary's 68 No. 22 San Diego State 61

Dec. 10, 2022 | Phoenix, Ariz. Footprint Center | Att.: 4,781

**PHOENIX** – Aidan Mahaney scored 20 points, Alex Ducas added 17 and Saint Mary's knocked off No. 22 San Diego State 68-61 in the Jerry Colangelo Classic on Saturday.

Two of the nation's best defensive teams got offensive early at the home of the NBA's Phoenix Suns before the Gaels (8-3) tightened up to take a nine-point second-half lead.

The Aztecs (7-3) took their turn clamping down to pull within 59-56, but Saint Mary's quickly pushed the lead back to seven. Saint Mary's hit 7 of 8 free throws down the stretch to knock off the Aztecs a week after playing a close game again top-ranked Houston.

Matt Bradley had 13 points and Keshad Johnson added 12 to lead San Diego State, which shot 3 of 15 from the 3-point arc.

Saint Mary's arrived in the desert No. 8 in defensive efficiency according to KenPom.com, and San Diego State was No. 18.

So, of course, the game turned into an offensive showdown.

Ducas scored in a variety of ways, putting up 10 points in the first 7 1/2 minutes and 14 by halftime. Johnson took his turn next, scoring eight quick points, and the Gaels shot 13 of 24 in the first half.

San Diego State made 13 of 26 shots in the first half, the last Micah Parrish's 3-point half-court heave at the buzzer to tie the game at 35-all.

Saint Mary's started clamping down defensively in the second half, holding San Diego State scoreless for more than five minutes to build a five-point lead. The Aztecs finally hit a shot, but went on another scoreless drought of nearly four minutes, falling behind 59-50 on a 3-pointer by Ducas.

San Diego State tried to fight back, but the Gaels pushed them away to pull out a key nonconference win.

Saint Mar	y's	FG	3FG	FT	R	F	TP	Α	TO	S	B	MP
Bowen	*	1-4	1-3	0-0	5	5	3	0	0	0	0	33
Saxen	*	3-6	0-0	0-0	9	4	6	3	0	2	3	31
Johnson	*	6-12	0-3	3-5	6	4	15	2	2	4	0	34
Mahaney	*	6-9	2-3	6-6	1	4	20	1	4	0	0	33
Ducas	*	6-13	2-5	3-3	4	4	17	0	1	2	0	38
Wessels		1-1	0-0	1-2	3	1	3	1	0	0	0	9
Marciulionis		1-3	1-3	0-1	0	2	3	1	0	0	0	12
Jefferson		0-1	0-1	0-0	0	0	0	0	0	0	0	5
Howell		0-0	0-0	1-2	1	0	1	0	1	1	0	6
TEAM					3				3			
Totals		24-49	6-18	14-20	32	24	68	8	11	9	3	200
								-		-	-	
<u>San Diego</u>	Sta	te FG	3FG	FT	R	F	TP	A	TO	s	В	MP
<u>San Diego</u> Johnson	*	te FG 5-6	3FG	<b>FT</b>	<b>R</b> 4	0		<b>A</b>	0	<b>S</b>	B	
						-	TP				-	MP
Johnson	*	5-6	1-2	1-1	4	0	<b>TP</b> 12	0	0	1	0	<u>MP</u> 20
Johnson Mensah	*	5-6 2-4	1-2 0-0	1-1 0-0	4	0	<b>TP</b> 12 4	0	0	1 0	0	<u>MP</u> 20 18
Johnson Mensah Butler	* *	5-6 2-4 3-7	1-2 0-0 0-1	1-1 0-0 5-8	4 4 3	0 5 2	<b>TP</b> 12 4 11	0 0 2	0 2 0	1 0 1	0 1 0	<u>MP</u> 20 18 30
Johnson Mensah Butler Trammell	* * *	5-6 2-4 3-7 3-11	1-2 0-0 0-1 1-4	1-1 0-0 5-8 0-1	4 4 3 2	0 5 2 3	<b>TP</b> 12 4 11 7	0 0 2 4	0 2 0 2 2 2	1 0 1 0	0 1 0 0	MP 20 18 30 27
Johnson Mensah Butler Trammell Bradley	* * *	5-6 2-4 3-7 3-11 4-13	1-2 0-0 0-1 1-4 0-4	1-1 0-0 5-8 0-1 5-5	4 4 3 2 5	0 5 2 3 2	<b>TP</b> 12 4 11 7 13	0 0 2 4 0	0 2 0 2 3	1 0 1 0 0	0 1 0 0 0	MP 20 18 30 27 30
Johnson Mensah Butler Trammell Bradley Seiko	* * *	5-6 2-4 3-7 3-11 4-13 0-2	1-2 0-0 0-1 1-4 0-4 0-2	1-1 0-0 5-8 0-1 5-5 0-1	4 4 3 2 5 1	0 5 2 3 2 2 2	<b>TP</b> 12 4 11 7 13 0	0 0 2 4 0 0	0 2 0 2 3 1	1 0 1 0 0 0	0 1 0 0 0 0	MP 20 18 30 27 30 16
Johnson Mensah Butler Trammell Bradley Seiko LeDee	* * *	5-6 2-4 3-7 3-11 4-13 0-2 2-4	1-2 0-0 0-1 1-4 0-4 0-2 0-0	1-1 0-0 5-8 0-1 5-5 0-1 0-0	4 4 3 2 5 1 8	0 5 2 3 2 2 2 2 2	<b>TP</b> 12 4 11 7 13 0 4	0 0 2 4 0 0 1	0 2 0 2 3 1 2	1 0 0 0 0 0	0 1 0 0 0 0 0	MP 20 18 30 27 30 16 18
Johnson Mensah Butler Trammell Bradley Seiko LeDee Parrish	* * *	5-6 2-4 3-7 3-11 4-13 0-2 2-4 1-4	1-2 0-0 0-1 1-4 0-4 0-2 0-0 1-2	1-1 0-0 5-8 0-1 5-5 0-1 0-0 1-2	4 4 3 2 5 1 8 1	0 5 2 3 2 2 2 2 2 1	TP 12 4 11 7 13 0 4 4	0 0 2 4 0 0 1 0	0 2 0 2 3 1 2 1 2 1	1 0 0 0 0 0 0	0 1 0 0 0 0 0 0 0	MP 20 18 30 27 30 16 18 18

Halftime: San Diego State 25, Saint Mary's 35. FG%: Saint Mary's 49.0, San Diego State 41.1. 3FG%: Saint Mary's 33.3, San Diego State 20.0. FT%: Saint Mary's 70.0, San Diego State 66.7. Officials: Nate Harris, Justin Sharrion, Tom Nunez. Technicals: none.



## <u>GAME 11</u>

## San Diego State 88 Kennesaw State 54

Dec. 12, 2022 | San Diego, Calif. Steve Fisher Court at Viejas Arena | Att.: 11,532

**SAN DIEGO** – San Diego State's men's basketball team, led by a game-high 19 points off the bench from Micah Parrish, defeated Kennesaw State 88-54 on Monday night at Steve Fisher Court at Viejas Arena.

"Well, it felt great to be back in Viejas, we had a great crowd," Aztec head coach Brian Dutcher said. "They brought the energy and that's what I put on the board: we have to bring energy. It feels like we're playing every other night, but we've had a pretty good schedule. It's balanced out. Sometimes it just feels like you're playing every other night and so I was concerned about this game. I knew Kennesaw had a week off before us. We played a tough game against Saint Mary's in Phoenix, [had a] one day prep, but we did a really good job on that one day."

The 34-point loss was the Owls worst since a 35-point loss to No. 9-ranked Creighton in the 2020-21 season.

Parrish's 19 points are a season-high and one off his career-high, 20 points, which he achieved three times at Oakland.

Leading 39-25 at the intermission, SDSU shot 65.2 percent in the second half (15-of-23), finished the game at 50.8 percent (31of-61) and had 21 assists on their 31 made buckets.

Joining Parrish in double-digits were Darrion Trammell and Jaedon LeDee, who each finished with 14 points. LeDee was 10-for-11 from the free throw line and pulled down seven rebounds.

Up 18-14 with 11:03 to play in the first half, SDSU went on an 11-0 run over the succeeding 3:30 to take its first double digit lead, 29-14 and had at 14-point advantage going into the half.

The Aztecs put together another double-digit scoring run in the second half, 10-0, led by eight points from LeDee. San Diego State pushed its lead to 40 points with 5:11 to play before earning the 34-point win.

SDSU used a size advantage to outscore the Owls 40-to-16 in the paint and 14-2 in second chance points

SDSU outrebounded the Owls 39-28 with Nathan Mensah pulling down a game-high nine boards and added three blocked shots.

Kennesaw State was led by Kasen Jennings' 17 points.

Kennesaw St	ate FG	3FG	FT	R	F	TP	Α	TO	S	В	MP
<u>Robinson</u> *	1-5	0-0	1-2	2	1	3	2	1	1	0	18
<u>Burden *</u>	2-8	0-2	2-2	2	2	6	3	2	1	0	24
Youngblood *	2-3	2-2	0-0	1	3	6	1	5	0	0	20
<u>Stroud</u> *	0-7	0-4	0-0	5	1	0	0	1	1	0	22
<u>Jennings</u> *	4-9	4-8	5-6	2	2	17	2	1	3	0	28
Peterson	2-2	0-0	1-2	1	4	5	1	1	0	0	7
<u>Rodgers</u>	2-4	1-2	0-0	4	1	5	1	2	2	0	25
<u>Ademokoya</u>	1-2	1-2	1-3	2	3	4	1	1	0	0	18
Cottle	3-6	0-2	2-3	1	4	8	0	4	1	1	19
LaRue	0-2	0-1	0-0	2	4	0	1	2	0	1	2
Nkomba	0-1	0-0	0-2	1	0	0	0	0	0	0	4
Harris	0-0	0-0	0-0	0	0	0	0	0	0	0	4
TEAM				5				1			
Totals	17-49	8-23	12-20	28	25	54	12	21	9	2	200
San Diego St		3FG	FT	R	F	TP	A	TO	S	B	MP
<u>Johnson</u> *	2-2	0-0	3-4	6	1	7	2	0	0	0	20
<u>Mensah</u> *	2-4	0-0	2-2	9	1	6	0	0	0	3	19
<u>Butler</u> *	4-7	1-2	0-2	1	4	9	3	2	4	0	23
<u>Trammell</u> *	5-13	2-7	2-2	4	2	14	4	0	2	0	24
<u>Bradley</u> *	2-7	0-3	0-0	2	1	4	4	3	1	0	22
Parrish	8-13	3-7	0-1	2	4	19	0	0	2	0	26
LeDee	2-3	0-0	10-11	7	3	14	2	1	2	0	17
Arop	1-2	0-0	0-0	0	2	2	1	1	0	0	5
Saunders	2-5	2-4	0-1	3	0	6	3	1	0	0	15
Byrd	3-3	0-0	1-2	0	2	7	0	0	1	0	11
Johnson Jr.	0-0	0-0	0-0	1	0	0	0	2	0	0	6
Barnett	0-1	0-0	0-0	0	1	0	2	1	0	0	5
<u>Alger</u>	0-1	0-1	0-0	0	0	0	0	0	0	0	4
Broughton, Ty.	0-0	0-0	0-0	1	0	0	0	1	1	0	3
TEAM				3				0			
Totals	31-61	8-24	18-25	39	21	88	21	12	13	3	200

Halftime: San Diego State 39, Kennesaw State 25. FG%: San Diego State 50.8, Kennesaw State 34.7. 3FG%: Kennesaw State 34.8, San Diego State 33.3. FT%: San Diego State 72.0, Kennesaw State 60.0. Officials: David Hall, Kelly Pfeifer, Chad Shepherd. Technicals: none.



## <u>GAME 12</u> San Diego State 62 UC San Diego 46

Dec. 20, 2022 | San Diego, Calif. Steve Fisher Court at Viejas Arena | Att.: 12,414

SAN DIEGO – San Diego State wrapped up non-conference play Tuesday with a 62-46 triumph over UC San Diego at Viejas Arena.

With the victory, the Aztecs remain unbeaten in 13 all-time meetings against the Tritons.

Darrion Trammell was the lone player to reach double figures for SDSU (9-3), finishing with 18 points on 6-of-11 from the floor, including a 4-of-6 from beyond the arc, while Jaedon LeDee grabbed a career-high 12 rebounds.

However, both teams witnessed their share of offensive struggles, with the Aztecs shooting 36.1 percent from the floor (22-61) compared to the Tritons' 31.6 percent pace (18-57).

SDSU connected on 10-of-24 tries from three-point range (41.7 percent), while UCSD (5-7) was just 5-for-28 (17.9 percent) on its long-range attempts.

In addition, the Scarlet and Black maintained a sizeable 47-31 advantage in rebounds and a 17-10 edge in points off turnovers to help fuel their win.

The Aztecs never trailed, opening a 11-0 lead through the first five-plus minutes, capped by a Keshad Johnson dunk.

SDSU limited the Tritons to 22.2 percent shooting (6-27) in the first half, including draining just 2-of-15 from three-point range (13.3 percent).

Conversely, Trammell shouldered much of the Aztecs' offensive burden, nailing triples on three consecutive possessions late in the half to give the hosts a commanding 35-16 lead by intermission.

SDSU missed its first nine shots of the second period; however, UCSD could draw no closer than 13 points after Justin DeGraaf's layup cut the margin to 35-22 with 15 minutes remaining.

Unfazed, the Aztecs responded with a 16-3 blitz to quash any Triton comeback hopes. Nathan Mensah scored all six of his points during the run, including his first trey of the season at the 10:05 mark to give SDSU its largest lead of the night at 51-26.

In addition to Trammell's production, which included four assists, the Aztecs received nine points from Johnson, while Matt Bradley and Micah Parrish pulled down six rebounds apiece, with the latter notching a collegiate best.

After a slow start, UCSD's Bryce Pope scored 16 of his game-high 20 points on 7-of-11 shooting in the second half, while Francis Nwaokorie totaled nine points and seven boards for the Tritons in the loss.

UC San Dieg	o FG	3FG	FT	R	E.	TP	A	TO	S	B	MP
Nwaokorie *	3-11	0-3	3-5	7	3	9	1	2	0	1	36
Tshimanga *	1-4	0-0	2-2	6	4	4	0	3	0	0	20
Anderson III *	1-6	0-3	0-0	2	3	2	0	4	1	1	20
Pope *	9-17	2-8	0-1	4	0	20	0	1	5	0	34
Roquemore *	1-5	1-2	0-0	5	0	3	0	2	5	0	34
Kosakowski	1-7	1-6	0-0	1	0	3	1	0	0	0	17
DeGraff	1-1	0-0	0-0	1	2	2	0	2	0	0	11
Patterson	0-3	0-3	0-0	0	1	0	1	0	0	0	14
Vulikic	1-3	1-3	0-0	1	1	3	1	1	1	0	14
TEAM				4				1			
Totals	18-57	5-28	5-8	31	14	46	4	16	12	2	200
San Diego St	ate FG	3FG	FT	R	F	TP	A	TO	S	B	MP
Johnson *	3-9	0-2	2.4	5	2	9	0	1	1	1	20
<u>1011112011</u>	3-9	U-Z	3-4	2	7	9	0				20
LeDee *		0-2	<u>3-4</u> 0-0	12	3	2	3	2	1	0	20
LeDee * Butler *	1-7								<u> </u>	0	
<u>LeDee *</u> Butler * Trammell *	1-7 2-8	0-0	0-0	12	3	2	3	2	i	<u> </u>	23
LeDee * Butler *	1-7 2-8 6-11	0-0 1-3	0-0 0-0	12 3	3	2	3	2	1	Ő	23 24
<u>LeDee *</u> Butler * Trammell *	1-7 2-8 6-11	0-0 1-3 4-6	0-0 0-0 2-2	12 3 5	3 3 0	2 5 18	3 3 4	2 2 1	1 1 3	0	23 24 28
LeDee * Butler * Trammell * Bradley *	1-7 2-8 6-11 2-4	0-0 1-3 4-6 1-3	0-0 0-0 2-2 0-0	12 3 5 6 2 6	3 3 0 0	2 5 18 5	3 3 4 1	2 2 1 2	1 1 3 1	0 0 2	23 24 28 23
LeDee * Butler * Trammell * Bradley * Seiko	1-7 2-8 6-11 2-4 2-6	0-0 1-3 4-6 1-3 2-5	0-0 0-0 2-2 0-0 0-0	12 3 5 6 2	3 3 0 0 1	2 5 18 5 6	3 3 4 1 0	2 2 1 2 0	1 1 3 1 0	0 0 2 0	23 24 28 23 17
LeDee * Butler * Trammell * Bradley * Seiko Parrish	1-7 2-8 6-11 2-4 2-6 2-6	0-0 1-3 4-6 1-3 2-5 1-3	0-0 0-0 2-2 0-0 0-0 0-0	12 3 5 6 2 6	3 3 0 0 1 4	2 5 18 5 6 5	3 3 4 1 0 0	2 2 1 2 0 1	1 1 3 1 0 1	0 0 2 0 2	23 24 28 23 17 21
LeDee * Butler * Trammell * Bradley * Seiko Parrish Mensah	1-7 2-8 6-11 2-4 2-6 2-6 2-6 2-7	0-0 1-3 4-6 1-3 2-5 1-3 1-1	0-0 0-0 2-2 0-0 0-0 0-0 1-2	12 3 5 6 2 6 3	3 3 0 0 1 4 1	2 5 18 5 6 5 6	3 3 4 1 0 0 0	2 2 1 2 0 1 4	1 1 3 1 0 1 1	0 0 2 0 2 2 2 2	23 24 28 23 17 21 17
LeDee * Butler * Trammell * Bradley * Seiko Parrish Mensah Arop Saunders	1-7 2-8 6-11 2-4 2-6 2-6 2-6 2-7 2-7 2-2	0-0 1-3 4-6 1-3 2-5 1-3 1-1 0-0	0-0 0-0 2-2 0-0 0-0 0-0 1-2 0-0	12 3 5 6 2 6 3 1	3 3 0 0 1 4 1 0	2 5 18 5 6 5 6 4	3 3 4 1 0 0 0 0	2 2 1 2 0 1 4 0	1 1 3 1 0 1 1 1 0	0 0 2 0 2 2 2 0	23 24 28 23 17 21 17 10
LeDee * Butler * Trammell * Bradley * Seiko Parrish Mensah Arop	1-7 2-8 6-11 2-4 2-6 2-6 2-6 2-7 2-7 2-2 0-1	0-0 1-3 4-6 1-3 2-5 1-3 1-1 0-0 0-1	0-0 0-0 2-2 0-0 0-0 0-0 1-2 0-0 2-2	12 3 5 6 2 6 3 1 0	3 3 0 0 1 4 1 0 0	2 5 18 5 6 5 6 4 2	3 3 4 1 0 0 0 0 0	2 2 1 2 0 1 4 0 1	1 3 1 0 1 1 0 0 0	0 0 2 0 2 2 2 0 0 0	23 24 28 23 17 21 17 10 10
LeDee * Butler * Trammell * Bradley * Seiko Parrish Mensah Arop Saunders Byrd	1-7 2-8 6-11 2-4 2-6 2-6 2-6 2-7 2-2 0-1 0-0	0-0 1-3 4-6 1-3 2-5 1-3 1-1 0-0 0-1	0-0 0-0 2-2 0-0 0-0 0-0 1-2 0-0 2-2	12 3 5 6 2 6 3 1 0 1	3 3 0 0 1 4 1 0 0	2 5 18 5 6 5 6 4 2	3 3 4 1 0 0 0 0 0	2 2 1 2 0 1 4 0 1 1 1	1 3 1 0 1 1 0 0 0	0 0 2 0 2 2 2 0 0 0	23 24 28 23 17 21 17 10 10

Halftime: San Diego State 35, UC San Diego 16. F6%: San Diego State 36.1, UC San Diego 31.6. 3FG%: San Diego State 41.7, UC San Diego 17.9. FT%: San Diego State 80.0, UC San Diego 62.5. Officials: Tony Padilla, Keith Kimble, Rick Batsell. Technicals: none.



### GAME 13 San Diego State 71 Air Force 55

Dec. 28, 2022 | San Diego, Calif. Viejas Arena | Att.: 12,414

**SAN DIEGO** - Senior guard Matt Bradley scored a season-high 27 points as the San Diego State Aztecs leaned on his strong shooting night to beat Air Force 71-55 on Thursday night at Steve Fisher Court at Viejas Arena.

The win was SDSU's 15th straight at Steve Fisher Court, the eighth longest streak in program history, and improved to 31-1 in its last 31 games played at home. In addition, the Aztecs have defeated Air Force for the 16th consecutive time In Viejas Arena and overall is 20-3 in the venue against the Falcons.

Bradley finished the game 9-of-12 from the field, including 6-of-7 from the bonus distance and 3-of-5 from the line. He added three rebounds and an assist and a steal without turning the ball over. He the eighth Aztec, since at least the 1996-97 season, to score at least 25 points without committing a turnover. Of those eight, he played the fewest minutes (31).

The Aztecs (10-3, 1-0 Mountain West) started the game knocking down five of its first six shots to take a 12-2 lead capped off by a Bradley first of a career-high six 3-pointers. With just over 12 minutes left in the half, Bradley continued his hot start when he drove into the lane, beat the first defender, and then acrobatically put the ball in the basket to extend the Aztecs lead to 21-9.

Air Force (9-5, 0-1 Mountain West) would respond with an 11-4 run of its own to cut its defecit to five points with six minutes to go before the half. Bradley would again respond with another triple, his third of the half, to push the Aztecs' advantage to 28-20. After a Jaedon LeDee bucket on the next possession the lead back to double digits, 30-20. Adam Seiko would hit the Aztecs fifth triple of the half, and SDSU took a 36-23 advantage into the break.

Both teams would find buckets hard to come by to begin the second half, but Bradley put the Aztecs offense into high gear again. He sank a 3-pointer on back-to-back possessions to push the lead to a game-high 19 points, 44-25, with 15:13 left in the game.

The teams would trade buckets over the next few minutes, and each time Air Force would close the gap, SDSU would respond with a triple. First it was Micah Parrish nailing a corner three, before Seiko re-established the 19-point advantage on his second trey of the night to put the Aztecs up 59-40 with 7:58 remaining.

Bradley would sink his sixth and final three with just over four minutes to play, putting SDSU out front 66-47 and from there the Aztecs finished the game with a 71-55 victory.

Air Force		FG	3FG	FT	R	F	TP	A	TO	S	B	MP
Green	*	1-5	0-0	0-0	3	2	2	1	0	0	0	22
Heidbreder	*	2-9	2-7	0-0	4	0	6	0	3	0	0	26
Taylor	*	3-6	3-5	0-0	2	3	9	1	2	1	0	24
Mills	*	4-6	2-3	0-0	0	2	10	2	2	2	0	27
Vander Zwaa	g*	1-4	0-2	0-0	0	0	2	1	0	0	0	15
Murphy	-	2-5	1-3	2-2	1	2	7	2	1	1	0	19
Petraitis		2-7	0-1	2-2	4	2	6	5	3	2	1	25
McCreary		3-4	0-1	0-0	3	1	6	3	3	1	0	22
Becker		3-3	0-0	1-1	0	4	7	0	0	0	1	18
Murphy		0-0	0-0	0-0	0	0	0	0	0	0	0	2
TEAM					3				1			
Totals		21-49	8-22	5-5	20	16	55	15	15	7	2	200
San Diego	Sta	te FG	3FG	FT	R	F	TP	A	TO	s	В	MP
<u>San Diego</u> Johnson	Sta *	te FG 3-6	<b>3FG</b> 0-1	FT 3-5	<b>R</b> 5	<b>F</b> 2	<b>TP</b> 9	<b>A</b> 1	<b>TO</b> 1	<b>S</b> 1	<b>B</b> 1	<u>MP</u> 24
	*				5 7	2		1 0	1	1 0	_	
Johnson 🗍	*	3-6	0-1	3-5	5	2	9	1	1	1	1	24
Johnson Mensah	*	3-6 1-4	0-1 0-0	3-5 0-0	5 7	2	9 2	1 0	1	1 0	1	24 18
Johnson Mensah Butler	* * *	3-6 1-4 3-6	0-1 0-0 0-2	3-5 0-0 0-0	5 7 2 0 3	2 1 2 1 1	9 2 6	1 0 2	1 1 4 2 0	1 0 2 1 1	1 2 0	24 18 21
Johnson Mensah Butler Trammell	* * *	3-6 1-4 3-6 2-8	0-1 0-0 0-2 1-5	3-5 0-0 0-0 1-2	5 7 2 0	2 1 2 1	9 2 6 6	1 0 2	1 1 4 2	1 0 2 1	1 2 0 1	24 18 21 31
Johnson Mensah Butler Trammell Bradley	* * *	3-6 1-4 3-6 2-8 9-12	0-1 0-0 0-2 1-5 6-7	3-5 0-0 0-0 1-2 3-5	5 7 2 0 3	2 1 2 1 1	9 2 6 6 27	1 0 2 5 1	1 1 4 2 0	1 0 2 1 1	1 2 0 1	24 18 21 31 31
Johnson Mensah Butler Trammell Bradley LeDee	* * *	3-6 1-4 3-6 2-8 9-12 2-3	0-1 0-0 0-2 1-5 6-7 0-0	3-5 0-0 0-0 1-2 3-5 2-3	5 7 2 0 3 6	2 1 2 1 1 2	9 2 6 6 27 6	1 0 2 5 1 0	1 1 4 2 0 2	1 0 2 1 1 1	1 2 0 1 0 1	24 18 21 31 31 22
Johnson Mensah Butler Trammell Bradley LeDee Parrish	* * *	3-6 1-4 3-6 2-8 9-12 2-3 1-3	0-1 0-0 1-5 6-7 0-0 1-3	3-5 0-0 0-0 1-2 3-5 2-3 3-3	5 7 2 0 3 6 1	2 1 2 1 1 2 2 2	9 2 6 27 6 6	1 0 2 5 1 0 0	1 4 2 0 2 2 2	1 0 2 1 1 1 0	1 2 0 1 0 1 0	24 18 21 31 31 22 12
Johnson Mensah Butler Trammell Bradley LeDee Parrish Seiko	* * *	3-6 1-4 3-6 2-8 9-12 2-3 1-3 3-7	0-1 0-0 1-5 6-7 0-0 1-3 3-5	3-5 0-0 1-2 3-5 2-3 3-3 0-0	5 7 2 0 3 6 1 4	2 1 2 1 1 2 2 2 1	9 2 6 6 27 6 6 6 9	1 0 2 5 1 0 0 0	1 4 2 0 2 2 2 1	1 0 2 1 1 1 0 1	1 2 0 1 0 1 0 0	24 18 21 31 31 22 12 25
Johnson Mensah Butler Trammell Bradley LeDee Parrish Seiko Saunders	* * *	3-6 1-4 3-6 2-8 9-12 2-3 1-3 3-7 0-0	0-1 0-0 1-5 6-7 0-0 1-3 3-5 0-0	3-5 0-0 1-2 3-5 2-3 3-3 0-0 0-0	5 7 2 0 3 6 1 4 1	2 1 2 1 2 2 2 1 0	9 2 6 27 6 6 6 9 9	1 0 2 5 1 0 0 0 0	1 4 2 0 2 2 1 0	1 2 1 1 0 1 0	1 2 0 1 0 1 0 0 0 0	24 18 21 31 31 22 12 25 6

Halftime: San Diego State 36, Air Force 23. FG%: San Diego State 49.0, Air Force 42.9. 3FG%: San Diego State 47.8, Air Force 36.4. FT%: Air Force 100.0, San Diego State 66.7. Officials: Gregory Nixon, Randy Richardson, Deron White. Technicals: none.



### GAME 14 San Diego State 76

Dec. 31, 2022 | Las Vegas, Nev. Thomas & Mack Center | Att.: 7,249

**UNLV 67** 

LAS VEGAS — Matt Bradley surpassed 2,000 career points and the Aztecs had another strong offensive performance on Saturday afternoon, en-route to a 76-67 win over UNLV at the Thomas and Mack Center.

2022-23 RECAPS AND BOX SCORES

The Aztecs (11-3, 2-0 MW) and Rebels (11-3, 0-2 MW) traded buckets early on, with Bradley and Lamont Butler scoring five early points each, before UNLV used an 8-0 run to take a 17-10 lead with just over 12 minutes to play in the first half.

Aguek Arop ended the Rebels run with a dunk off a nice feed from Darrion Trammell to make it a 17-12 game. Trammell would get on the scoresheet himself a few minutes later, connecting on a tough three pointer, making it a two point UNLV lead, 19-17, with 10 minutes to go in the half.

Arop would tie the game at 21-21 and then give the Aztecs the lead 23-21 when he scored on two straight possessions before Trammell made another three to give the Aztecs a 26-23 lead with 7:02 left in the first half. Bradley then sank his second triple of the game to give the Aztecs a 31-23 lead, which capped a 14-2 San Diego State run to retake control of the game. That three gave Bradley 2,000 career points for his career, making him the eighth active player to reach that milestone.

San Diego State would end the half on a 34-16 run over the final 12 minutes to take a 44-33 lead at the halftime break. Bradley finished the half with 14 points, while Arop was a perfect 5-5 from the field for 10 points.

Both teams would find scoring hard to come by to begin the second half, with only the Rebels able to sink a basket in the opening four minutes of the half. Arop then came through again, for his sixth bucket of the game, this one a monster slam to get the Aztecs on the board in the half, and still lead 48-36.

UNLV would then go on a 7-0 run to make it a 48-43 game with 12:30 left, before Bradley and Trammell would answer with a run of their own, sinking back-to-back threes, extending the Aztecs lead to 57-43.

The Rebels would go on another run to make it a five point game, 59-54, with 4:08 left before Bradley made two free throws to bring the SDSU lead back to seven, 61-54. Trammell would then ice the game with another three with 1:40 to go to make it a 66-57 game. UNLV would result to fouling for the remainder of the game, but the Aztecs made their free throws to secure the 76-67 win.

San Diego	Sto	nte FG	3FG	FT	R	F	TP	A	TO	S	B	MP
Johnson	*	0-2	0-1	0-0	1	3	0	0	4	0	0	12
Mensah	*	0-5	0-0	3-4	11	3	3	1	1	1	3	26
Butler	*	4-5	1-1	0-0	0	4	9	0	2	0	0	15
Trammell	*	4-8	4-5	9-11	6	0	21	5	3	1	0	34
Bradley	*	6-14	5-10	6-8	4	2	23	1	4	3	0	35
Seiko		1-2	1-2	1-4	0	0	4	0	0	0	0	20
LeDee		0-3	0-0	0-0	4	2	0	0	0	1	0	13
Arop		6-7	0-0	0-0	5	3	12	0	3	0	0	23
Parrish		2-5	0-2	0-0	5	1	4	1	2	2	1	18
Saunders		0-0	0-0	0-0	0	0	0	0	1	0	0	3
TEAM					3				2			
Totals		23-51	11-21	19-27	39	16	76	8	22	8	4	200
UNLV		FG	3FG	FT	R	F	TP	A	TO	s	В	MP
Muoka	*	3-5	0-0	0-0	5	3	6	0	1	0	1	18
Webster	*	3-9	3-9	1-1	0	2	10	0	1	1	0	36
Gilbert	*	0-4	0-3	1-3	2	3	1	3	6	2	0	28
Rodriguez	*	8-14	4-8	4-4	6	5	24	1	0	2	1	36
Harkless	*	6-19	2-10	4-4	3	4	18	8	4	2	0	37
Iwuakor		1-2	0-0	2-2	6	3	4	0	2	0	1	22
McCabe		1-6	1-6	1-1	3	5	4	3	0	1	0	20
Johnson III		0-1	0-0	0-0	0	1	0	0	1	0	0	4
TEAM					3				0			_
IEAM												

Halftime: San Diego State 44, UNLV 33. FG%: San Diego State 45.1, UNLV 36.7. 3FG%: San Diego State 52.4, UNLV 27.8. FT%: UNLV 86.7, San Diego State 70.4. Officials: Tony Padilla, Larry Scirotto, Rick O'Neil. Technicals: Bradley, Parrish (San Diego State).



### GAME 15 San Diego State 80 Wyoming 75

Jan. 7, 2023 | Laramie, Wyo. Arena-Auditorium | Att.: 4,346

LARAMIE, Wyo. – Lamont Butler scored a career-high 23 points, and the Aztecs played tough at altitude to earn an 80-75 win at Wyoming on Saturday afternoon.

The Aztecs (12-3, 3-0 MW) and Cowboys (5-10, 0-3 MW) traded buckets early on, with Butler scoring nine early points and was 3-3 from the three-point line as SDSU took a 14-11 lead early.

Wyoming would respond with a 7-2 run to take a 18-16 lead before Darrion Trammell hit another three for the Aztecs, who took a 19-18 lead with 12:36 left in the first half. San Diego State started the game 5-6 from beyond the arc.

SDSU would stretch the lead to seven, 31-24 with 9:40 remaining in the half when Adam Seiko sank another three. The teams would continue their hot shooting for the rest of the first half, and the Aztecs took a 43-42 lead into the halftime break. In total the Aztecs finished the half 17-29 (58.6%) from the field and 8-14 (57%) from behind the arc.

Wyoming would take an early second half lead, 48-47, with 17 minutes to go before Nathan Mensah made a contested basket at the rim to give SDSU a 49-48 lead. A few possessions later, Seiko picked off a pass and fed Micah Parrish who drilled the triple, giving the Aztecs a 54-50 lead with 15 minutes left in the game.

The Cowboys would respond with a 7-0 run of their own to take a 57-54 lead before Butler sank back-to-back triples, making it a 60-59 Aztecs advantage. Wyoming then took a 69-68 lead with 5:31 remaining before the Aztecs forced their 13th turnover of the game and followed that up with a Jaedon LeDee bucket down low to edge in front, 70-69. On the next possession, Matt Bradley drove to the basket and scored, giving SDSU a 72-69 lead with 3:54 remaining.

Bradley would come up clutch on the next possession to put the game out of reach for the Aztecs when he drained a three to give SDSU a 75-70 lead, and the Aztecs left Laramie with a 80-75 win.

Bradley and Butler finished with a combined 41 points in the win, and the Aztecs made 12 threes on Saturday afternoon.

San Diego	Sta	ite FG	3FG	FT	R	F	TP	Α	TO	S	B	MP
Johnson	*	3-8	1-2	0-0	2	2	7	0	0	0	0	17
Mensah	*	3-6	0-0	1-1	3	2	7	2	0	1	1	18
Butler	*	8-15	5-11	2-2	2	2	23	2	0	1	0	28
Trammell	*	1-5	1-2	1-2	0	2	4	3	2	2	0	26
Bradley	*	7-13	2-4	2-3	2	0	18	3	1	0	0	31
LeDee		2-2	0-0	4-4	9	2	8	0	1	1	0	18
Arop		1-2	0-1	0-0	1	3	2	0	1	1	0	9
Seiko		2-3	2-3	0-0	2	3	6	3	2	1	0	29
Parrish		2-4	1-3	0-0	4	4	5	1	2	1	1	24
TEAM					4				1			
Totals		29-58	12-26	10-12	29	20	80	14	10	8	2	200
							•••	•••		•	-	
Wyoming		FG	3FG	FT	R	F	TP	A	то	s	В	MP
Wyoming Agbonkpolo	*			FT 0-0						-	<b>B</b> 2	
	*	FG	3FG		R	F	TP	A	TO	s		MP
Agbonkpolo		<b>FG</b> 0-4	3FG 0-3	0-0	<b>R</b> 3	<b>F</b> 2	<b>TP</b>	<b>A</b> 2	<b>TO</b> 2	<b>S</b> 2	2	<u>MP</u> 28
<u>Agbonkpolo</u> Oden	*	FG 0-4 6-9	3FG 0-3 1-4	0-0	<b>R</b> 3 7	<b>F</b> 2 3	<b>TP</b> 0 15	<b>A</b> 2 2	<b>TO</b> 2 2	<b>S</b> 2	2	MP 28 39
Agbonkpolo Oden Wenzel	*	FG 0-4 6-9 5-5	3FG 0-3 1-4 4-4	0-0 2-2 0-0	<b>R</b> 3 7	<b>F</b> 2 3	<b>TP</b> 0 15 14	A 2 2 0	<b>TO</b> 2 2 0	<b>S</b> 2 1 0	2 0 0	MP 28 39 23
Agbonkpolo Oden Wenzel Anderson	* * *	FG 0-4 6-9 5-5 3-6	3FG 0-3 1-4 4-4 0-1	0-0 2-2 0-0 3-3	<b>R</b> 3 7 1 5	F 2 3 1 0	<b>TP</b> 0 15 14 9	A 2 2 0 3	<b>TO</b> 2 2 0 3	<b>S</b> 2 1 0 0	2 0 0 0	MP 28 39 23 36
Agbonkpolo Oden Wenzel Anderson Maldonado	* * *	FG 0-4 6-9 5-5 3-6 7-12	3FG 0-3 1-4 4-4 0-1 1-2	0-0 2-2 0-0 3-3 5-8	<b>R</b> 3 7 1 5 4	<b>F</b> 2 3 1 0 2	TP 0 15 14 9 20	A 2 2 0 3 3	<b>TO</b> 2 2 0 3 4	<b>S</b> 2 1 0 0 2	2 0 0 0 0	MP 28 39 23 36 40
Agbonkpolo Oden Wenzel Anderson Maldonado DuSell	* * *	FG 0-4 6-9 5-5 3-6 7-12 4-5	3FG 0-3 1-4 4-4 0-1 1-2 4-5	0-0 2-2 0-0 3-3 5-8 3-3	R 3 7 1 5 4 2	F 2 3 1 0 2 3	<b>TP</b> 0 15 14 9 20 15	A 2 2 0 3 3 1	<b>TO</b> 2 2 0 3 4 0	<b>S</b> 2 1 0 0 2 1	2 0 0 0 0 0 0	MP 28 39 23 36 40
Agbonkpolo Oden Wenzel Anderson Maldonado DuSell Powell	* * *	FG 0-4 6-9 5-5 3-6 7-12 4-5 0-0	<b>3FG</b> 0-3 1-4 4-4 0-1 1-2 4-5 0-0	0-0 2-2 0-0 3-3 5-8 3-3 0-0	R 3 7 1 5 4 2 0	F 2 3 1 0 2 3 0	TP 0 15 14 9 20 15 0	A 2 2 0 3 3 1 0	<b>TO</b> 2 2 0 3 4 0 0	<b>S</b> 2 1 0 0 2 1 0	2 0 0 0 0 0 0 0	MP 28 39 23 36 40 23 1

Halftime: San Diego State 43, Wyoming 42. FG%: Wyoming 57.8, San Diego State 50.0. 3FG%: San Diego State 46.2, Wyoming 45.5. FT%: San Diego State 83.3, Wyoming 81.3. Officials: Randy McCall, Mike Reed, Mike O'Neill. Technicals: none.



### GAME 16 No. 23 San Diego State 74 Nevada 65

Jan. 10, 2023 | San Diego, Calif. Steve Fisher Court at Viejas Arena | Att.: 12,183

**SAN DIEGO** — Matt Bradley had 17 points and 10 rebounds and Lamont Butler added 15 points for No. 23 San Diego State, which beat Nevada 74-65 Tuesday night to take sole possession of first place in the Mountain West Conference.

"We've got to hold onto it," Bradley said. "We have a big target on our back now."

The Aztecs (13-3, 4-0 MWC) dominated on both ends of Steve Fisher Court in a showdown between the last two undefeated teams in the conference to extend their winning streak to six games. Keshad Johnson added 11 points for SDSU, which has beaten Nevada nine straight times.

Nick Davidson had 17, Kenan Blackshear 12 and Jarod Lucas 11 or Nevada (14-4, 4-1), whose six-game winning streak was snapped.

SDSU led 65-43 with 9:10 left before Nevada began pressing in the closing minutes, forcing the Aztecs into turnovers and bad shots and allowing the close to single digits. SDSU didn't make a field goal in the final 5:09.

"That was a great performance," coach Brian Dutcher said. "I thanked them after the game for the last three minutes. I said if they'd have played 40 minutes like they did the whole game, then they wouldn't need any coaching. I thanked them because now I get to coach them a little bit again. We'll work on the press offense.

The Aztecs marked their return to The AP Top 25 by dominating from the opening minute. Keshad Johnson had a steal and scored on an alley-oop slam dunk on a pass from Lamont Butler. Johnson and Butler hit consecutive 3-pointers to give the Aztecs a 10-0 lead and force Wolf Pack coach Steve Alford to take a timeout.

Johnson had a steal and slam dunk for a 42-23 lead late in the first half. It was 44-27 at halftime.

SDSU shot 50% while holding Nevada to 39.7%. The Aztecs outrebounded Nevada 33-29 and made 8 of 21 3-pointers.

#### **BIG PICTURE**

<u>Nevada</u>: The Wolf Pack committed three early turnovers in falling behind 10-0 and never recovered. They had six turnovers total in the first half and, although they enjoyed a height advantage, were outrebounded 19-13.

<u>San Diego State:</u> The Aztecs improved to 11-0 at home against Nevada in the MWC era and to 13-1 all-time at home against the Wolf Pack.

Nevada		FG	3FG	FT	R	F	TP	A	TO	S	B	MP
Williams	*	4-8	2-5	0-0	6	3	10	1	2	4	0	32
Coleman	*	0-2	0-2	1-2	1	1	1	2	0	1	0	29
Baker	*	2-7	1-3	2-2	3	2	7	0	1	0	0	20
Lucas	*	3-10	1-4	4-6	1	2	11	0	1	0	0	33
Blackshear	*	6-18	0-6	0-0	5	2	12	5	4	1	1	36
Davidson		5-10	1-5	6-6	7	4	17	0	0	1	0	20
Foster		0-0	0-0	0-0	0	1	0	0	0	1	0	10
Powell		0-0	0-0	0-0	2	1	0	0	0	0	0	7
Pettigrew		3-3	0-0	1-2	3	2	7	1	0	1	0	13
TEAM					1				0			
Totals		23-58	5-25	14-18	29	18	65	9	8	9	1	200
San Diego			3FG	FT	R	F	TP	A	T0	S	B	MP
Johnson	*	4-8	1-3	2-2	3	1	11	2	0	3	1	26
Mensah	*	3-4	0-0	2-2	5	0	8	2	0	1	0	29
Butler	*	5-9	2-5	3-4	2	4	15	4	4	2	0	31
Trammell	*	2-3	2-3	0-0	1	3	6	4	2	0	0	28
Bradley	*	5-14	2-6	5-7	10	2	17	2	1	0	1	27
Seiko		1-1	1-1	2-2	1	0	5	1	2	0	0	20
Parrish		1-6	0-2	1-2	4	2	3	1	2	0	1	15
LeDee		4-5	0-1	1-1	6	1	9	1	0	0	0	16
Arop		0-0	0-0	0-0	0	2	0	1	0	0	0	8
Arop TEAM			0-0	0-0	0	2	0	1	<u>0</u> 1	0	0	8
			0-0 8-21	0-0 16-20	0 1 33	2	0 74	1 18		0 6	0 3	8 200

Halftime: San Diego State 47, Nevada, 27. FG%: San Diego State 50.0, Nevada 39.7. 3FG%: San Diego State 38.1, Nevada 20.0. FT%: San Diego State 80.0, Nevada 77.8. Officials: Tony Padilla, John Higgins, Eric Curry. Technicals: Trammell (San Diego State).



### GAME 17 New Mexico 76 No. 23 San Diego State 67

Jan. 14, 2023 | San Diego, Calif. Viejas Arena | Att.: 12,414

**SAN DIEGO** – Jaelen House scored 29 points, including three clutch 3-pointers down the stretch, and Jamal Mashburn Jr. had 22 for New Mexico, which used a 12-0 run to take control in beating No. 23 San Diego State 76-67 on Saturday night.

House had 10 points during the 12-0 run that gave the Lobos a 60-49 lead, and 13 points in a span of about three minutes. He scored 21 in the second half.

Morris Udeze had 10 points and 15 rebounds, and Javonte Johnson had 10 points for the Lobos (16-2, 3-2 Mountain West). The Lobos fell out of The Associated Press Top 25 after two losses last week while the Aztecs jumped back into the poll.

The Lobos "were ready to go," coach Richard Pitino said. "They were juiced up for this game."

Matt Bradley scored 14, Adam Seiko 13 and Keshad Johnson 10 for the Aztecs (13-4, 4-1), who had their six-game winning streak snapped.

Mashburn made a jumper and House made a 3-pointer and another jumper for a 60-49 lead with 6:01 to go. SDSU's Micah Parrish made one of two free throws to end New Mexico's run before House made another 3-pointer for a 63-50 lead.

Mensah fouling out changed the tone of the second half.

"I'd say that was a big part because he's a big body down there and he's affecting shots," House said. "They don't really have a backup that's doing the same things he's doing."

The Aztecs scored five straight points after House was called for a technical but it wasn't nearly enough.

"We've both got learning experiences in our locker room. Celebrate after the game," Pitino said. "House was terrific, but sometimes you've just got to like stun gun him a little bit and slow him down. But he was so good. Those refs, when you celebrate like that, they're going to get you."

The Aztecs pulled within four points before Udeze scored inside. Mashburn hit a jumper and two free throws in the final 1:20.

Mashburn and Udeze led the Lobos to a 38-28 halftime lead before the Aztecs tightened their defense and caught up seven minutes into the second half. Keshad Johnson scored six points for the Aztecs early in the second half and Parrish's putback tied it at 45.

The Lobos twice led by 11 points in the first half.

New Mexi	ico	FG	3FG	FT	R	F	TP	Α	TO	s	В	MP
Udeze	*	4.7	0-0	2-5	15	2	10	3	3	0	0	34
Allick	*	0-1	0-1	0-0	2	5	0	0	2	0	1	32
Mashburn Jr	r. *	9-18	1-3	3-5	3	3	22	1	3	1	0	37
House	*	10-21	3-8	6-6	6	2	29	0	1	4	0	34
Johnson	*	4-8	2-5	0-0	3	1	10	0	0	0	0	30
Jenkins		0-3	0-1	2-2	2	0	2	1	0	2	0	15
Seck		0-0	0-0	1-2	2	2	1	0	0	0	0	10
Dent		0-0	0-0	2-2	1	0	2	0	2	1	0	8
TEAM					2				1			
Totals		27-58	6-18	16-22	36	15	76	5	12	8	1	200
<u>San Diego</u>	Sta	te FG	3FG	FT	R	F	TP	A	TO	s	B	MP
<u>San Diego</u> Johnson	*	<u>te FG</u> 5-6	<b>3FG</b> 0-0	<b>FT</b> 0-4	<b>R</b> 7	2	<b>TP</b> 10	<b>A</b> 1	0	<b>S</b> 2	<b>B</b> 0	<u>MP</u> 28
Johnson Mensah	*					2	10 8		0 2	2	-	28 21
Johnson	*	5-6	0-0	0-4	7	2	10	1	0	2	0	28
Johnson Mensah	*	5-6 4-4	0-0 0-0	0-4 0-0	7 5	2	10 8	1 0	0 2	2	0	28 21
Johnson Mensah Butler	* * *	5-6 4-4 3-9	0-0 0-0 1-5	0-4 0-0 2-2	7 5 1	2 5 3	10 8 9	1 0 4	0 2 3	2 1 2	0 2 0	28 21 26
Johnson Mensah Butler Trammell	* * *	5-6 4-4 3-9 1-8	0-0 0-0 1-5 0-5	0-4 0-0 2-2 2-6	7 5 1	2 5 3	10 8 9 4	1 0 4 0	0 2 3 0	2 1 2 0	0 2 0 0	28 21 26 26
Johnson Mensah Butler Trammell Bradley	* * *	5-6 4-4 3-9 1-8 5-16	0-0 0-0 1-5 0-5 2-5	0-4 0-0 2-2 2-6 2-3	7 5 1 1 4	2 5 3 1 4	10 8 9 4 14	1 0 4 0 5	0 2 3 0 3	2 1 2 0 0	0 2 0 0 0	28 21 26 26 31
Johnson Mensah Butler Trammell Bradley LeDee	* * *	5-6 4-4 3-9 1-8 5-16 0-2	0-0 0-0 1-5 0-5 2-5 0-0	0-4 0-0 2-2 2-6 2-3 0-0	7 5 1 1 4 3	2 5 3 1 4 3	10 8 9 4 14 0	1 0 4 0 5 2	0 2 3 0 3 2	2 1 2 0 0 0	0 2 0 0 0 0	28 21 26 26 31 23
Johnson Mensah Butler Trammell Bradley LeDee Seiko	* * *	5-6 4-4 3-9 1-8 5-16 0-2 4-6	0-0 0-0 1-5 0-5 2-5 0-0 3-5	0-4 0-0 2-2 2-6 2-3 0-0 2-2	7 5 1 1 4 3 3	2 5 3 1 4 3 1	10 8 9 4 14 0 13	1 0 4 0 5 2 1	0 2 3 0 3 2 1	2 1 2 0 0 0 1	0 2 0 0 0 0 1 0	28 21 26 26 31 23 21
Johnson Mensah Butler Trammell Bradley LeDee Seiko Parrish	* * *	5-6 4-4 3-9 1-8 5-16 0-2 4-6 3-8	0-0 0-0 1-5 0-5 2-5 0-0 3-5 0-4	0-4 0-0 2-2 2-6 2-3 0-0 2-2 3-4	7 5 1 4 3 3 4	2 5 3 1 4 3 1 1	10 8 9 4 14 0 13 9	1 0 4 0 5 2 1 0	0 2 3 0 3 2 1 1	2 1 2 0 0 0 1 0	0 2 0 0 0 1 0 0	28 21 26 26 31 23 23 21 20

Halftime: New Mexico 38, San Diego State 28. FG%: New Mexico 46.6, San Diego State 42.4. 3FG%: New Mexico 33, San Diego State 25.0. FT%: New Mexico 72.7, San Diego State 52.4. Officials: Gerry Pollard, Tommy Nunez, Olandis Poole. Technicals: Mashburn Jr., House (New Mexico), Mensah (San Diego State).



### GAME 18 San Diego State 82 Colorado State 76

Jan. 18, 2023 | Fort Collins, Colo. Moby Arena | Att.: 6,008

FORT COLLINS, Colo. — Lamont Butler scored a team-high 19 points and Micah Parrish was perfect from the field as the Aztecs earned an 82-76 overtime win at Colorado State.

SDSU (14-4, 5-1 MW) would set the tone early in overtime when Matt Bradley sank two foul shots and then the Aztecs made backto-back threes. Parrish nailed his third of the game and Butler sank his second to give San Diego State a 75-70 lead with two minutes to play. Then with 39 seconds left Bradley iced the game with another from the bonus distance to give the Aztecs an 80-73 lead and eventually their fifth conference win of the year.

Earlier on it was Colorado State (10-10, 2-5 MW) who jumped out to a 9-2 lead, before the Aztecs settled into the game courtesy of a Butler triple. Later in the half Jaedon Ledee threw down a monster dunk courtesy of a pass from Darrion Trammell, before Parrish picked off a pass and went the other way with it for another dunk, making it 19-17 Colorado State with 11:23 left in the first.

The Aztecs would take the lead with just over four minutes to go in the half when LeDee scooped up a loose ball in the paint and dunked to give SDSU a 26-25 lead with 4:22 left. However, it was the Rams who would close strong and take a 34-28 lead into the halftime break.

Both teams opened the second half with multiple defensive stops, and then the Aztecs ratched up its defense. On back-to-back possessions the Aztecs picked off passes leading to an Adam Seiko triple and another Parish dunk to cut the deficit to three, 40-37 with 13:59 left in the game.

A few minutes later Parrish drilled a three to give the Aztecs their second lead of the game, 44-43. The teams would trade buckets for the next few minutes as the Rams took a 54-53 lead with six minutes to go.

Parrish would make his basket of the game a few minutes later, this one a triple and the foul to tie the game at 56-56. He then made the following free-throw to give the Aztecs a 57-56 advantage with 4:59 remaining. Matt Bradley scored on a tough drive to the hoop with 2:59 to go to make it a 59-56 lead for SDSU.

The squads would trade baskets down the stretch and the Rams tied the game with five seconds left to force the game to overtime with the score tied at 65-65. The Aztecs then ran out 82-76 winners in overtime.

<u>San Diego</u>	o Stat	e FG	3FG	FT	R	F	TP	A	TO	S	B	M
Johnson	*	2-4	0-0	1-1	7	0	5	0	0	0	1	10
Mensah	*	2-6	0-0	2-3	6	3	6	0	0	1	3	2.
Butler	*	7-14	2-4	3-4	2	2	19	2	1	2	0	34
Trammell	*	4-11	0-5	3-4	3	0	11	6	5	3	0	32
Bradley	*	4-14	1-4	5-6	4	2	14	7	1	0	0	3
Seiko		1-4	1-3	0-0	0	3	3	0	0	0	0	2
Parrish		5-5	3-3	2-3	5	2	15	0	2	3	0	3
Arop		2-3	0-0	1-1	3	2	5	0	1	0	0	2
LeDee		2-3	0-0	0-3	6	3	4	2	0	1	0	1
TEAM					2				0			
			7.10	17-25	38	17	82	17	10	10	4	20
Totals	2	9-64	7-19	17-25	30	17	02	17	10	10	-	200
											-	
<b>Totals</b> <u>Colorado</u> Moors			7-19 3FG 0-0	FT 1-25	30 <u>R</u> 8	F 4	02 TP	<u>A</u>	10 TO 2	<u>s</u>		M
<b>Colorado</b> Moors	State	FG	3FG	FT 1-2	R	F	TP 1	A	то	s	B	M 2
<mark>Colorado</mark> Moors Tonje	State	<b>FG</b> 0-1 4-8	3FG 0-0 3-7	FT 1-2 2-2	<b>R</b> 8	<b>F</b>	<b>TP</b> 1 13	<b>A</b> 0	<b>TO</b> 2	<b>S</b>	<b>B</b> 4	M 2 2
Colorado Moors Tonje Stevens	State	FG 0-1 4-8 6-17	3FG 0-0 3-7 1-7	FT 1-2 2-2 3-3	<b>R</b> 8	<b>F</b> 4 4 2	<b>TP</b> 1 13 16	<b>A</b> 0 0 11	<b>TO</b> 2	<b>S</b> 0	<b>B</b> 4	M 2 2 4
Colorado Moors Tonje Stevens Lake	State	<b>FG</b> 0-1 4-8	3FG 0-0 3-7	FT 1-2 2-2	<b>R</b> 8 3 5	<b>F</b> 4	<b>TP</b> 1 13	<b>A</b> 0	<b>TO</b> 2 1	<b>S</b> 0 0 2	<b>B</b> 4 2	M 2 2 4 3
Colorado Moors Tonje Stevens	State	FG 0-1 4-8 6-17 6-8	3FG 0-0 3-7 1-7 5-7	FT 1-2 2-2 3-3 0-0	<b>R</b> 8 3 5	F 4 4 2 4	TP 1 13 16 17	A 0 0 11 3	<b>TO</b> 2 1 1	<b>S</b> 0 0 2 1	<b>B</b> 4 2	M 2 2 4 3 4
Colorado Moors Tonje Stevens Lake Rivera	State	FG 0-1 4-8 6-17 6-8 5-12	3FG 0-0 3-7 1-7 5-7 1-6	FT 1-2 2-2 3-3 0-0 3-4	<b>R</b> 8 3 5 1 5	<b>F</b> 4 2 4 1	<b>TP</b> 1 13 16 17 14	A 0 11 3 2	<b>TO</b> 2 1 1 3	<b>S</b> 0 0 2 1 2	<b>B</b> 4 2 1 0	M 2 2 4 3 4 2
Colorado Moors Tonje Stevens Lake Rivera Cartier	State	FG 0-1 4-8 6-17 6-8 5-12 4-6	3FG 0-0 3-7 1-7 5-7 1-6 0-0	FT 1-2 2-2 3-3 0-0 3-4 4-4	<b>R</b> 8 3 5 1 5 1	F 4 2 4 1 2	<b>TP</b> 1 13 16 17 14 12	A 0 11 3 2 2	<b>TO</b> 2 1 1 1 3 0	<b>S</b> 0 0 2 1 2 0	B 4 2 1 0 1 0	M 2 2 4 3 4 2 1
Colorado Moors Tonje Stevens Lake Rivera Cartier Jackson	State	FG 0-1 4-8 6-17 6-8 5-12 4-6 0-2	<b>3FG</b> 0-0 3-7 1-7 5-7 1-6 0-0 0-0	FT 1-2 2-2 3-3 0-0 3-4 4-4 0-0	<b>R</b> 8 3 5 1 5 1 0	<b>F</b> 4 2 4 1 2 1	<b>TP</b> 1 13 16 17 14 12 0	A 0 11 3 2 2 1	<b>TO</b> 2 1 1 1 3 0 4	<b>S</b> 0 2 1 2 0 1	B 4 2 1 0 1 0 0	M 2 2 4 3 4 2 1 2
Colorado Moors Tonje Stevens Lake Rivera Cartier Jackson Palmer	State	FG 0-1 4-8 6-17 6-8 5-12 4-6 0-2 1-3	<b>3FG</b> 0-0 3-7 1-7 5-7 1-6 0-0 0-0 1-2	FT 1-2 2-2 3-3 0-0 3-4 4-4 0-0 0-0 0-0	<b>R</b> 8 3 5 1 5 1 0 6	<b>F</b> 4 2 4 1 2 1 2 1 4	<b>TP</b> 1 13 16 17 14 12 0 3	A 0 11 3 2 2 1 0	TO 2 1 1 1 3 0 4 1	<b>S</b> 0 2 1 2 0 1 1	B 4 2 1 0 1 0 0 0 0 0	M 2 2 4 3

Halftime: Colorado State 34, San Diego State 28. FG%: Colorado State 45.6, San Diego State 45.3. 3FG%: Colorado State 37.9, San Diego State 36.8. FT%: Colorado State 86.7, San Diego State 68.0. Officials: David McCall, Gergory Nixon, DG Nelson. Technicals: none.



### GAME 19 San Diego State 70 Air Force 60

Jan. 21, 2023 | USAF Academy, Colo. Clune Arena | Att.: 1,489

**COLORADO SPRINGS, Colo.** – Keshad Johnson and Matt Bradley scored 13 points each and four Aztecs scored in double figures, as San Diego State beat Air Force 70-60 on Saturday night. The Aztecs used a 24-7 run late in the first half to take control of the game and earn the win.

"We found a way to do it (win the game)," said head men's basketball coach Brian Dutcher said. "And these games are so different from one another. In the first game at our place, we made 11 threes. I mean, that's a huge number for us. But today we made four and so we had a win at a different way. We had to win it on the glass and win it at the foul line. We were 22-for-23 from the foul line, and we outrebounded them by 20. That's a difference in the game. You got to find ways to win games. They're not always easy and sometimes you've got to figure it out as the games going on. As a team we did a great job at the line, and we did a great job on the glass and that was a difference in the game."

The Aztecs (15-4, 6-1 MW) and the Falcons (12-8, 3-4 MW) traded buckets for the majority of the first half before San Diego State came to life with just over five minutes remaining in the half.

With the Falcons leading 17-15 and 7:16 left in the half, SDSU responded in a big way and went on a 24-7 run to end the half. Over the course of those seven minutes the Aztecs sank two from bonus distance and Jaedon LeDee had two and-one opportunities which he converted into 3-point plays, to help SDSU take a 39-24 lead at the half.

San Diego State shot 12-12 from the free throw line in the first half, while Butler lead the Aztecs with nine points on 3-7 shooting from the field in the opening period.

Air Force put together a run to begin the second period. The Falcons used a 10-0 run to make it a single digit lead for the Aztecs, 48-40 with 11:00 to go. Butler then sank two free throws to stem the tide and re-establish the double-digit lead for the Aztecs, 50-40. The teams would trade blows for the next few minutes as the Falcons continued to push SDSU. Johnson sank a triple to make it 53-43 with 9:26 left in the game.

The teams would trade baskets the rest of the way, and the Aztecs made 9-10 free throws in the second half as SDSU ran out 70-60 winners on Saturday evening. The Aztecs shot 22-23 (95.7%) from the free throw line in the win.

<u>San Diego S</u> t	ate FG	3FG	FT	R	F	TP	A	то	s	В	MP
Johnson *		1-2	6-7	10	2	13	0	0	0	1	28
Mensah *	2-6	0-0	0-0	6	3	4	0	1	0	2	14
Butler *	3-11	1-4	4-4	3	3	11	0	2	0	0	32
Trammell *	5-11	1-4	1-1	2	1	12	2	2	1	0	30
Bradley *	5-11	1-4	2-2	7	0	13	1	1	0	0	30
Parrish	0-4	0-1	7-7	2	3	7	2	0	0	0	24
LeDee	2-5	0-0	2-2	7	2	6	1	1	0	0	19
Arop	2-4	0-0	0-0	8	3	4	0	1	0	1	23
TEAM				0				0			
Totals	22-57	4-15	22-23	45	17	70	6	8	1	4	200
Air Force	FG	3FG	FT	R	F	TP	A	TO	S	B	MP
Becker *		<b>3FG</b> ]-]	<b>FT</b> ]-]	<b>R</b> 1	4	<u>тр</u> 6	<b>A</b> 2	<b>TO</b> 0	<b>S</b> 0	<b>B</b> 0	15
	2-4								-	_	
Becker *	2-4 7-15	1-1	1-1	1	4	6	2	0	0	0	15
<u>Becker</u> * Heidbreder*	2-4 7-15 5-10	1-1 3-8	1-1 0-0	1	4	6 17	2	0	0	0	15 37
<u>Becker</u> * Heidbreder* Taylor*	2-4 7-15 5-10 4-7	1-1 3-8 2-6	1-1 0-0 0-0	1 6 1	4 3 1	6 17 12	2 0 3	0 1 2	0 1 4	0 0 0	15 37 38
<u>Becker</u> * <u>Heidbreder*</u> Taylor* Petraitis*	2-4 7-15 5-10 4-7	1-1 3-8 2-6 1-4	1-1 0-0 0-0 2-6	1 6 1 5	4 3 1 4	6 17 12 11	2 0 3 5	0 1 2 0	0 1 4 0	0 0 0 1	15 37 38 40
<u>Becker *</u> Heidbreder * Taylor * Petraitis * McCreary *	2-4 7-15 5-10 4-7 0-2	1-1 3-8 2-6 1-4 0-1	1-1 0-0 0-0 2-6 0-0	1 6 1 5 1	4 3 1 4 1	6 17 12 11 0	2 0 3 5 0	0 1 2 0 1	0 1 4 0 0	0 0 0 1 0	15 37 38 40 14
Becker * Heidbreder * Taylor * Petraitis * McCreary * Vander Zwaag	2-4 7-15 5-10 4-7 0-2 1-1	1-1 3-8 2-6 1-4 0-1 1-1	1-1 0-0 0-0 2-6 0-0 0-0	1 6 1 5 1 2	4 3 1 4 1	6 17 12 11 0 3	2 0 3 5 0	0 1 2 0 1 2	0 1 4 0 0 1	0 0 0 1 0 0	15 37 38 40 14 18 25 9
Becker * Heidbreder * Taylor * Petraitis * McCreary * Vander Zwaag Green	2-4 7-15 5-10 4-7 0-2 1-1 4-7	1-1 3-8 2-6 1-4 0-1 1-1 0-1	1-1 0-0 0-0 2-6 0-0 0-0 1-3	1 6 1 5 1 2 3	4 3 1 4 1 1 3	6 17 12 11 0 3 9	2 0 3 5 0 1 2	0 1 2 0 1 2 0	0 1 4 0 0 1 0	0 0 1 0 0 3	15 37 38 40 14 18 25
Becker * Heidbreder * Taylor * Petraitis * McCreary * Vander Zwaag Green Murphy	2-4 7-15 5-10 4-7 0-2 1-1 4-7 1-4	1-1 3-8 2-6 1-4 0-1 1-1 0-1 0-2	1-1 0-0 2-6 0-0 0-0 0-0 1-3 0-0	1 6 1 5 1 2 3 1	4 3 1 4 1 1 3 1	6 17 12 11 0 3 9 2	2 0 3 5 0 1 2 0	0 1 2 0 1 2 0 0 0	0 1 4 0 0 1 0 1 0 0	0 0 1 0 0 3 0	15 37 38 40 14 18 25 9

Halftime: San Diego State 39, Air Force 24. FG%: Air Force 46.2, San Diego State 38.6. 3FG%: Air Force 30.8, San Diego State 26.7. FT%: San Diego State 95.7, Air Force 40.0. Officials: David Hall, Jim Schipper, Eric Anderson. Technicals: none.

### SAN DIEGO STATE SCHEDULE/RESULTS

Record: 15-4 (Home: 9-1, Away: 5-0, Neutral: 1-3) Mountain West: 6-1 (Home: 2-1, Away: 4-0)

Date         NR         Opponent         SDSU Result         W-L         Record         MW         Scorer         Rebounder         Astists         Att           Nov. 7         19/20         GL STATE FULLETON         W         80-57         W1         1-0         Trammel -18         Meesch - 6         Buffer - 6<		SDSU							San	Diego State High		
Nov. 11       19/20       BRIGHAM YOUNG       W       82-75       W2       2-0       Laber - 23       Meesch - 10       Burder, Trammell - 4         Nov. 15       17/19       #s Storford       W       74-42       W3       3-0       Laber - 14       Meesch - 6       Burder, Trammell - 6         Nov. 21       17/19       #s Storford       W       877       W4       4-0       Broder, Trammell - 6       Fourmell - 4         Nov. 22       17/19       #s Storford       L       70-47       L1       4-1       Trammell - 21       Meesch - 7       Trammell - 2         Nov. 23       17/19       #s Storford       W       72-49       W1       5-2       Meesch - 16       Broder, Storenord       Trammell - 2         Nov. 29       24/24       UC(NPME       W       95-57       W2       6-2       Sako - 20       Saunders - 8       Broder, Trammell - 4         Dec. 2       24/24       OCCDENTAL       W       85-54       W1       8-3       Partider - 19       Meesch - 9       Trammell - 4         Dec. 12       rv/r       KEMNESAW STATE       W       86-54       W1       8-3       Partider - 19       Meesch - 7       Trammell - 4         Dec. 20       rv/r	Date	NR	Opponent	SDSU	Result	W-L	Record	WW			Assists	Attendance
Nov. 15       17/19       at Stanford       W       74-42       W3       3-0       Labes - 14       Messah - 6       Burler, Tammall - 6         Nov. 21       17/19       #s. Oho State (D)       W       88-77       W4       4-0       Bredley - 18       four players - 5       Trammell - 4         Nov. 22       17/19       #s. Oho State (D)       W       88-77       W4       4-0       Bredley - 18       four players - 5       Trammell - 4         Nov. 23       17/19       #s. Oho State (D)       W       88-77       W4       4-0       Bredley - 18       four players - 5       Trammell - 4         Nov. 23       17/19       #s. 9/9 Arkensos       ot-1       74-78       12       4-2       Bredley - 23       Bredley, Messah - 7       Trammell - 2       Extendey       42       Salo       Salo       Salo       Salo       Bredley - 8       Bredley - 8       Bredley - 13       Labes - 8       Arco, Trammell - 4       Bredley - 13       Labes - 8       Arco, Trammell - 4       Bredley - 13       Labes - 8       Arco, Trammell - 4       Bredley - 13       Labes - 8       Arco, Trammell - 4       Bredley - 13       Labes - 8       Arco, Trammell - 4       Bredley - 13       Labes - 8       Bredley. To Bredley - 13       Labes - 8       Bredley. To	Nov. 7	<b>19</b> /20	CAL STATE FULLERTON	W	80-57	W1	1-0		Trammell - 18	Mensah - 6	Butler - 6	11,934
Nov. 21       17/19       #sc. Ohio State (D)       W       88-77       W4       4-0       Bradley - 18       four players - 5       Trammel - 4         Nov. 22       17/19       #sc. 14/12 Arizona       L       70-87       L1       4-1       Trammel - 21       Marcah - 7       Trammel - 2         Nov. 22       17/19       #sc. 14/12 Arizona       u       74-78       L2       4-2       Bradley-13       Bradley-13       Bradley. Janca       Tommel - 2         Nov. 29       24/24       UCCIDENTAL       W       95-57       W2       6-2       Saidor8       Bradley. Honcoh6       Trammel -4         Dec. 2       24/24       UCCIDENTAL       W       95-57       W2       6-2       Saidor8       Bradley. Tommel -4         Dec. 10       22/22       "vs. Saint Mary's (D)       L       61-68       L1       7.3       Bradley13       LaDe- 8       Arop. Trammel -4         Dec. 10       22/22       "vs. Saint Mary's (D)       K       64-6       W2       9.3       Trammel -18       LaDe- 12       Trammel -4         Dec. 20       rv/rv       WANKSM STATE       W       89-246       W2       9.3       Trammel -18       LaDe- 10       Bradley. Tommel -4 <t< td=""><td>Nov. 11</td><td>19/20</td><td>BRIGHAM YOUNG</td><td>W</td><td>82-75</td><td>W2</td><td>2-0</td><td></td><td>LeDee - 23</td><td>Mensah - 10</td><td>Butler, Trammell - 4</td><td>12,414</td></t<>	Nov. 11	19/20	BRIGHAM YOUNG	W	82-75	W2	2-0		LeDee - 23	Mensah - 10	Butler, Trammell - 4	12,414
Nev. 22         17/19         #vs. 14/12 Arizona         L         70-87         1.1         4-1         Tranmel - 21         Mensch - 7         Tranmel - 2           Nov. 23         17/19         #vs. 9/9 Arkonsas         ot-1         7478         L2         4-2         Bradley - 23         Bradley, Johnson - 7         Tranmel - 2           Nov. 29         24/24         UCIRWINE         W         72-99         W1         5-2         Mensch - 18         Bradley, Johnson - 7         Tranmel - 2           Dec. 2         24/24         OCCIDENTAL         W         95-57         W2         6-2         Selo - 20         Sounders - 8         Bradley, 8           Dec. 2         24/24         OCCIDENTAL         W         95-57         W2         6-2         Selo - 20         Sounders - 8         Bradley, -8           Dec. 10         22/22         ^vs. Sinit Mary's (D)         L         61-68         L1         7.3         Bradley - 13         Labee - 8         Arcop, Tranmel - 4           Dec. 20         rv/rv         VILKINKSM STATE         W         85-54         W1         8-3         Partish -19         Mensch -7         Tranmel -4           Dec. 20         rv/rv         VILKINSM STATE         W         7.647         <	Nov. 15	17/19	at Stanford	W	74-62	W3	3-0		LeDee - 14	Mensah - 6	Butler, Trammell - 6	3,954
Nov. 23         17/19         #xs. 9/9 Arkansas         of-L         7.478         L2         4.2         Bradley - 23         Bradley, Johnson - 7         Tranmell - 2           Nov. 29         24/24         UCINVINE         W         72-69         W1         5-2         Marsah - 18         Bradley, Johnson - 7         Tranmell - 5           Dec. 2         24/24         UCINVINE         W         95-57         W2         6-2         Salor - 20         Sundars - 8         Bradley - 8           Dec. 10         22/22         TROY         W         60-55         W3         7-2         Bradley - 13         Labee - 8         Arop, Tranmell - 4           Dec. 10         22/22         r/vr         KINISAW SIATE         W         88-54         W1         8-3         Paraish - 19         Mensah - 9         Bradley, Tranmell - 4           Dec. 20         r/vr         KIRNISAW SIATE         W         88-54         W1         8-3         Paraish - 13         Labee - 8         Arop, Tranmell - 4           Dec. 21         r/vr         KIRNINGICO         W         86-54         W1         8-3         Bradley - 23         Mensah - 7         Bradley - 53         Tranmell - 4         10         10         10         10         10	Nov. 21	17/19	#vs. Ohio State (D)	W	88-77	W4	4-0		Bradley - 18	four players - 5	Trammell - 4	2,400
Nov. 29       24/24       UC IRVINE       W       72-69       W1       5-2       Mensah - 18       Bradley, Mensah - 6       Trammel - 5         Dec. 2       24/24       OCCIDENTAL       W       95-57       W2       6-2       Seiko - 20       Sunders - 8       Bradley - 8         Dec. 5       22/22       TROY       W       60-55       W3       7-2       Bradley - 19       Mensah - 9       Trammel - 4         Dec. 10       22/22       Ycs, Saint Mary's (D)       L       61-68       L1       7-3       Bradley - 13       Labee - 8       Arop, Trammel - 4         Dec. 20       rv/rv       KI SAM STATE       W       88-54       W1       8-3       Parrish - 19       Mensah - 9       Bradley, Tammel - 4         Dec. 28       rv/rv       KI SAM DIEGO       W       62-67       W3       10-3       14       Bradley - 23       Mensah - 11       Trammel - 5         Jan. 7       rv/rv       'n' UNIV (D)       W       76-67       W4       11-3       2-0       Bradley - 17       Bradley - 10       Butler, Saiko, Trammel - 4         Jan. 10       23/25       'NEWADA       W       76-67       W4       11-3       2-0       Bradley - 17       Bradley, Saiko, Trammel -	Nov. 22	17/19	#vs. 14/12 Arizona	L	70-87	u	4-1		Trammell - 21	Mensah - 7	Trammell - 2	2,400
Dec. 2       24/24       OCCIDENTAL       W       95-57       W2       6-2       Saiko - 20       Sauders - 8       Bradley - 8         Dec. 5       22/22       Yex, Saint Mary's (D)       L       61-68       L1       7.3       Bradley - 19       Mensch - 9       Trammell - 4         Dec. 10       22/22       Yex, Saint Mary's (D)       L       61-68       L1       7.3       Bradley - 13       Labbee - 8       Arop, Trammell - 4         Dec. 12       rv/r       KKINKEAWSTATE       W       88-54       W1       8-3       Parish - 19       Mensch - 9       Bradley. Tammell - 4         Dec. 20       rv/r       V       USAN DIEGO       W       62-46       W2       9-3       Trammell - 18       Labbee - 12       Trammell - 4         Dec. 23       rv/rv       *at NIV(D)       W       76-67       W4       11-3       2-0       Bradley - 27       Mensch - 7       Trammell - 5         Jan. 10       23/25       *NEVAA       W       74-65       W6       13-3       4-0       Bradley - 14       Johnson - 7       Bradley - 5         Jan. 14       23/25       *NEVAA       W       74-65       W1       14-4       5-1       Burler - 19       Johnson - 7	Nov. 23	17/19	#vs. 9/9 Arkansas	ot-L	74-78	L2	4-2		Bradley - 23	Bradley, Johnson - 7	Trammell - 2	2,400
Dec. 5         22/22         TROY         W         60-55         W3         7.2         Bradley - 19         Mensah - 9         Trammell - 4           Dec. 10         22/22         'vs. Saint Mary's (D)         L         61-68         L1         7.3         Bradley - 13         Labee - 8         Arop, Trammell - 4           Dec. 12         'r/vr         KENNESAW STATE         W         88-54         W1         8-3         Partish - 19         Mensah - 9         Bradley, Trammell - 4           Dec. 20         'r/v         USAN DIEGO         W         62-46         W2         9-3         Trammell - 18         Labee - 12         Trammell - 5           Dec. 28         'r/v'         'AIR FORCE         W         71-55         W3         10-3         1-0         Bradley - 23         Mensah - 7         Trammell - 5           Jan. 7         'r/v'         'at Woning (D)         W         76-67         W4         11-3         2-0         Bradley - 13         Labee - 9         Bradley, Eax, Errammell - 5           Jan. 10         23/25         'NEWADA         W         74-67         W1         14-4         5-1         Burley - 10         Burley - 5         Jan. 14         23/25         'NEW MEXICO         L         67-76	Nov. 29	24/24	UC IRVINE	W	72-69	W1	5-2		Mensah - 18	Bradley, Mensah - 6	Trammell - 5	12,414
Dec. 10         22/22         ^vs. Soint Mary's (D)         L         61-68         L1         7.3         Bradley - 13         LaDee - 8         Arop, Trammell - 4           Dec. 12         rv/rv         KENNESAW STATE         W         89-54         W1         8-3         Parrish - 19         Monsoh - 9         Bradley, Trammell - 4           Dec. 20         rv/rv         KENNESAW STATE         W         89-54         W1         8-3         Trammell - 18         LaDee - 12         Trammell - 4           Dec. 28         rv/rv         VIC SAN DIEGO         W         62-46         W2         9.3         Trammell - 18         LaDee - 12         Trammell - 4           Dec. 28         rv/rv         VIC NORE         W         71-55         W3         10-3         1-0         Bradley - 27         Monsoh - 7         Trammell - 5           Dan. 10         V27/5         **10 Woming (D)         W         80-75         W5         12-3         3-0         Burdley - 13         LaDee - 9         Bradley, Seiko, Trammell - 4           Jan. 14         23/25         *NEW MEXICO         L         67-76         L1         13-4         4-1         Bradley - 14         Johnson - 7         Bradley - 7           Jan. 21         rv/rv	Dec. 2	24/24	OCCIDENTAL	W	95-57	W2	6-2		Seiko - 20	Saunders - 8	Bradley - 8	12,115
Dec. 12       rv/rv       KENNESAW STATE       W       88-54       W1       8-3       Partish       19       Mensah       9       Bradley, Trammell - 4         Dec. 20       rv/rv       UC SAN DIEGO       W       62-46       W2       9-3       Trammell - 18       LaDee - 12       Trammell - 4         Dec. 28       rv/rv       *AR FORCE       W       71-55       W3       10-3       1-0       Bradley - 27       Mensah - 7       Trammell - 5         Dec. 31       rv/rv       *art Wyoning (D)       W       76-67       W4       11-3       2-0       Bradley - 23       Mensah - 11       Trammell - 5       5         Jan. 7       rv/rv       *art Wyoning (D)       W       76-67       W4       11-3       2-0       Bradley - 12       LaDee - 9       Bradley, Selko, Trammell - 5         Jan. 10       23/25       *NEVADA       W       74-65       W6       13-3       4-0       Bradley - 17       Bradley - 10       Burler, Trammell - 4         Jan. 14       23/25       *NEW MEXICO       L       67-76       L1       13-4       4-1       Bradley, Johnson -7       Bradley - 7       Jan. 20       ************************************	Dec. 5	22/22	TROY	W	60-55	W3	7-2		Bradley - 19	Mensah - 9	Trammell - 4	12,038
Dec. 20         rv/rv         UC SAN DIEGO         W         62-46         W2         9-3         Trammell - 18         LaDee - 12         Trammell - 4           Dec. 28         rv/rv         *AIR FORCE         W         71-55         W3         10-3         1-0         Bradley - 27         Mensch - 7         Trammell - 5           Dec. 28         rv/rv         *art BNCE         W         71-55         W3         10-3         1-0         Bradley - 23         Mensch - 7         Trammell - 5           Jan. 7         rv/rv         *art BNUT(D)         W         76-67         W4         11-3         2-0         Bradley - 23         Mensch - 11         Trammell - 5           Jan. 10         23/25         *NEWARD         W         74-6-5         W6         13-3         4-0         Bradley - 10         Bufer, Tornmell - 4           Jan. 14         23/25         *NEWARXO         L         67-76         L1         13-4         4-1         Bradley - 14         Johnson - 7         Bradley - 5           Jan. 18         rv/rv         *at Force         W         70-60         W2         15-4         6-1         Bradley, Johnson - 10         Parrish, Trammell - 2           Jan. 25         *uToh State	Dec. 10	22/22	^vs. Saint Mary's (D)	L	61-68	ព	7-3		Bradley - 13	LeDee - 8	Arop, Trammell - 4	4,781
Dec. 28         rv/rv         *AIR FORCE         W         71-55         W3         10-3         1-0         Bradley - 27         Mensah - 7         Trammell - 5           Dec. 31         rv/rv         *att UNLV (D)         W         76-67         W4         11-3         2-0         Bradley - 23         Mensah - 11         Trammell - 5           Jan. 7         rv/rv         *att Wyoming (D)         W         80-75         W5         12-3         3-0         Burler - 23         Lablee - 9         Bradley, Seiko, Trammell - 3           Jan. 10         23/25         *NEADA         W         74-65         W6         13-3         4-0         Bradley - 10         Burler, Trammell - 4         Jan. 14         23/25         *NEW MEXICO         L         67-76         L1         13-4         4-1         Bradley - 14         Johnson - 7         Bradley - 5         Jan. 18         rv/rv         *at Air Force         W         70-60         W2         15-4         6-1         Burdley, Johnson - 10         Parrish, Trammell - 2           Jan. 21         rv/rv         *at Air Force         W         70-60         W2         15-4         6-1         Bradley, Johnson - 10         Parrish, Trammell - 2         Jan. 20         Jan. 20         Trammell - 2         <	Dec. 12	rv/rv	KENNESAW STATE	W	88-54	W1	8-3		Parrish - 19	Mensah - 9	Bradley, Trammell - 4	11,532
Dec. 31       rv/rv       *tri UNLV (D)       W       76-67       W4       11-3       2-0       Bradley - 23       Mensah - 11       Trammell - 5         Jan. 7       rv/rv       *at Wyoning (D)       W       80-75       W5       12-3       3-0       Burler - 23       LaDee - 9       Bradley, Seiko, Trammell - 3         Jan. 10       23/25       *NEVADA       W       74-45       W6       13-3       4-0       Bradley - 17       Bradley - 10       Burler, Trammell - 4         Jan. 14       23/25       *NEW MEXICO       L       67-76       L1       13-4       4-1       Bradley - 14       Johnson - 7       Bradley - 5         Jan. 18       rv/rv       *at Colorado State       ot-W       82-76       W1       14-4       5-1       Burler - 19       Johnson - 7       Bradley - 7         Jan. 21       rv/rv       *at Colorado State       ot-W       82-76       W1       14-4       5-1       Burler - 19       Johnson - 7       Bradley - 7         Jan. 25       *UTAH STATE        15-4       6-1       Bradley, Johnson - 10       Parrish, Trammell - 2         Jan. 31       *at Novada            San JoSE STATE	Dec. 20	rv/rv	UC SAN DIEGO	W	62-46	W2	9-3		Trammell - 18	LeDee - 12	Trammell - 4	12,414
Jan. 7       rv/rv       *at Wyoming (D)       W       80-75       W5       12-3       3-0       Butler - 23       LaDee - 9       Bradley, Selko, Trammell - 3         Jan. 10       23/25       *NEVADA       W       74-65       W6       13-3       4-0       Bradley - 17       Bradley - 10       Butler, Trammell - 4         Jan. 14       23/25       *NEW MEXICO       L       67-76       L1       13-4       4-1       Bradley - 14       Johnson - 7       Bradley - 5         Jan. 18       rv/rv       *at Glorado State       of W       82-76       W1       14-4       5-1       Butler - 19       Johnson - 7       Bradley - 7         Jan. 21       rv/rv       *at Air Force       W       70-60       W2       15-4       6-1       Bradley, Johnson - 10       Parrish, Trammell - 2         Jan. 28       *SAN JOSE STATE	Dec. 28	rv/rv	*AIR FORCE	W	71-55	W3	10-3	1-0	Bradley - 27	Mensah - 7	Trammell - 5	12,414
Jan. 10       23/25       *NEVADA       W       74-65       W6       13-3       4-0       Bradley - 17       Bradley - 10       Butler, Trammell - 4         Jan. 14       23/25       *NEW MEXICO       L       67-76       L1       13-4       4-1       Bradley - 14       Johnson - 7       Bradley - 5         Jan. 18       rv/rv       *at Colorado State       ot -W       82-76       W1       14-4       5-1       Butler - 19       Johnson - 7       Bradley - 7         Jan. 21       rv/rv       *at Force       W       70-60       W2       15-4       6-1       Bradley, Johnson - 13       Johnson - 10       Parrish, Trammell - 2         Jan. 25       *UTAH STATE       -       -       Bradley, Johnson - 13       Johnson - 10       Parrish, Trammell - 2         Jan. 31       *at Wavada       -       -       -       -       Bradley, Johnson - 13       Johnson - 10       Parrish, Trammell - 2         Jan. 31       *at Wavada       -	Dec. 31	rv/rv	*at UNLV (D)	W	76-67	W4	11-3	2-0	Bradley - 23	Mensah - 11	Trammell - 5	7,249
Jan. 1423/25*NEW MEXICOL67-76L113-44-1Bradley - 14Johnson - 7Bradley - 5Jan. 18rv/rv*at Colorado Stateof W82-76W114-45-1Butler - 19Johnson - 7Bradley - 7Jan. 21rv/rv*at Air ForceW70-60W215-46-1Bradley, Johnson - 13Johnson - 10Parrish, Trammell - 2Jan. 25*UTAH STATE*UTAH STATE </td <td>Jan. 7</td> <td>rv/rv</td> <td>*at Wyoming (D)</td> <td>W</td> <td>80-75</td> <td>W5</td> <td>12-3</td> <td>3-0</td> <td></td> <td>LeDee - 9</td> <td>Bradley, Seiko, Trammell - 3</td> <td>4,346</td>	Jan. 7	rv/rv	*at Wyoming (D)	W	80-75	W5	12-3	3-0		LeDee - 9	Bradley, Seiko, Trammell - 3	4,346
Jan. 18       rv/rv       *at Colorado State       ot-W       82-76       W1       14-4       5-1       Butler - 19       Johnson - 7       Bradley - 7         Jan. 21       rv/rv       *at Air Force       W       70-60       W2       15-4       6-1       Bradley, Johnson - 10       Parrish, Trammell - 2         Jan. 25       *UTAH STATE       -       -       Bradley, Johnson - 13       Johnson - 10       Parrish, Trammell - 2         Jan. 31       *at Nevada       -	Jan. 10	23/25	*NEVADA	W	74-65	W6	13-3	4-0	Bradley - 17	Bradley - 10	Butler, Trammell - 4	12,183
Jan. 21       rv/rv       *td Air Force       W       70-60       W2       15-4       6-1       Bradley, Johnson - 13       Johnson - 10       Parrish, Trammell - 2         Jan. 25       *UTAH STATE	Jan. 14	23/25	*NEW MEXICO	L	67-76	ព	13-4	4-1	Bradley - 14	Johnson - 7	Bradley - 5	12,414
Jan. 25*UTAH STATEJan. 28*SAN JOSE STATEJan. 31*at NevadaFeb. 3*BOISE STATEFeb. 8*at Utha StateFeb. 11*UNIVFeb. 15*at Fresno StateFeb. 21*COLORADO STATEFeb. 25*at New MexicoFeb. 28*at Boise StateMarch 4*WYOMINGMarch 10+MW Semifinal	Jan. 18	rv/rv	*at Colorado State	ot-W	82-76	W1	14-4	5-1	Butler - 19	Johnson - 7	Bradley - 7	6,008
Jan. 28*SAN JOSE STATEJan. 31*at NevadaFeb. 3*BOISE STATEFeb. 3*at Utah StateFeb. 11*UNLVFeb. 15*at Fresno StateFeb. 21*COLORADO STATEFeb. 25*at New MexicoFeb. 28*at Boise StateMarch 4*WYOMINGMarch 9+MW QuarterfinalMarch 10+MW Semifinal	Jan. 21	rv/rv	*at Air Force	W	70-60	W2	15-4	6-1	Bradley, Johnson - 13	Johnson - 10	Parrish, Trammell - 2	1,489
Jan. 31*at NevadaFeb. 3*BOISE STATEFeb. 4*at Utah StateFeb. 11*UNLVFeb. 15*at Fresno StateFeb. 21*COLORADO STATEFeb. 25*at New MexicoFeb. 28*at Boise StateMarch 4*WYOMINGMarch 9+MW QuarterfinalMarch 10+MW Semifinal	Jan. 25		*UTAH STATE								·	
Feb. 3*BOISE STATEFeb. 8*at Utah StateFeb. 11*UNLVFeb. 15*at Fresno StateFeb. 21*COLORADO STATEFeb. 25*at New MexicoFeb. 28*at Boise StateMarch 4*WYOMINGMarch 9+MW QuarterfinalMarch 10+MW Semifinal	Jan. 28		*SAN JOSE STATE									
Feb. 8*at Utah StateFeb. 11*UNLVFeb. 15*at Fresno StateFeb. 21*COLORADO STATEFeb. 25*at New MexicoFeb. 28*at Boise StateMarch 4*WYOMINGMarch 9+MW QuarterfinalMarch 10+MW Semifinal	Jan. 31		*at Nevada									
Feb. 11*UNLVFeb. 15*at Fresno StateFeb. 21*COLORADO STATEFeb. 25*at New MexicoFeb. 28*at Boise StateMarch 4*WYOMINGMarch 9+MW QuarterfinalMarch 10+MW Semifinal	Feb. 3		*BOISE STATE									
Feb. 15*at Fresno StateFeb. 21*COLORADO STATEFeb. 25*at New MexicoFeb. 28*at Boise StateMarch 4*WYOMINGMarch 9+MW QuarterfinalMarch 10+MW Semifinal	Feb. 8		*at Utah State									
Feb. 21*COLORADO STATEFeb. 25*at New MexicoFeb. 26*at Boise StateMarch 4*WYOMINGMarch 9+MW QuarterfinalMarch 10+MW Semifinal	Feb. 11		*UNLV									
Feb. 25     *at New Mexico       Feb. 28     *at Boise State       March 4     *WYOMING       March 9     +MW Quarterfinal       March 10     +MW Semifinal	Feb. 15		*at Fresno State									
Feb. 28     *at Boise State       March 4     *WYOMING       March 9     +MW Quarterfinal       March 10     +MW Semifinal	Feb. 21		*COLORADO STATE									
March 4     *WYOMING       March 9     +MW Quarterfinal       March 10     +MW Semifinal	Feb. 25		*at New Mexico									
March 9 +MW Quarterfinal March 10 +MW Semifinal	Feb. 28		*at Boise State									
March 10 +MW Semifinal	March 4		*WYOMING									
	March 9		+MW Quarterfinal									
March 11 + MW Championship	March 10		+MW Semifinal									
	March 11		+MW Championship									

Caps denotes home game. # - Maui Jim Maui Invitational (Lahaina, Maui). ^ - Jerry Colangelo Classic (Phoenix, Ariz.). \* — Mountain West Game. + - Mountain West Men's Basketball Championship (Thomas & Mack Center; Las Vegas, Nevada). SDSU NR - San Diego State national ranking (Associated Press and USA Today coaches polls at game time). Time to the right of opponent name indicates time remaining on a game-winning shot. D - Indicates game played during the afternoon.

### **Record/Attendance Summary**

	G	W-L	Total	Average	High
Home	10	9-1	121,872	12,187	12,414 vs. Brigham Young (Nov. 11), UC Irvine (Nov. 29), UC San Diego (Dec. 20), Air Force (Dec. 28), New Mexico (Jan. 14)
Mountain West	3	2-1	37,011	12,337	12,414 vs. Air Force (Dec. 28), New Mexico (Jan. 14)
Away	5	5-0	23,037	4,607	7,249 at UNLV (Dec. 31)
Mountain West	4	4-0	19,092	4,773	7,249 at UNLV (Dec. 31)
Neutral	4	1-3	11,981	2,995	4,781 vs. Saint Mary's (Dec. 10)
Total	19	15-4	156,890	8,257	12,414 vs. Brigham Young (Nov. 11), UC Irvine (Nov. 29), UC San Diego (Dec. 20), Air Force (Dec. 28), New Mexico (Jan. 14)
Mountain West	7	6-1	56,103	8,014	12,414 vs. Air Force (Dec. 28), New Mexico (Jan. 14)

Win/	'Loss	Ma	rgin																										
	1	2	3	4	5	6	7	8	9	10	11	12	13	14	15	16	17	18	19	20	21	22	23	25	34	38	=<3	=<5	=<10
Win			1		2	1	1		2	1	1	1				2							1		1	1	1	3	7
Loss				1			1		1								1											1	3

## **SEASON STATISTICS**

Record: 15-4 (Home: 9-1, Away: 5-0, Neutral: 1-3)

							TOTAL			3-PTS						REBO	UNDS									
No.	Player	GP	GS	Min	Avg	FG	FGA	Pct	3FG	FGA	Pct	FT	FTA	Pct	Off	Def	Tot	Avg	PF	FO	Α	TO	Blk	Stİ	Pts	Avg
20	BRADLEY, Matt	19	19	518	27.3	88	216	.407	31	85	.365	50	62	.806	16	69	85	4.5	32	1	43	34	4	12	257	13.5
12	TRAMMELL, Darrion	18	18	527	29.3	64	172	.372	27	81	.333	54	70	.771	5	38	43	2.4	30	0	65	32	1	30	209	11.6
05	BUTLER, Lamont	19	19	484	25.5	71	157	.452	22	63	.349	28	39	.718	3	35	38	2.0	52	0	52	37	2	34	192	10.1
03	PARRISH, Micah	19	1	405	21.3	47	112	.420	24	66	.364	30	39	.769	12	45	57	3.0	33	0	11	25	5	18	148	7.8
00	JOHNSON, Keshad	19	19	391	20.6	53	98	.541	6	24	.250	30	48	.625	30	55	85	4.5	30	1	13	15	7	10	142	7.5
13	LEDEE, Jaedon	19	1	342	18.0	43	94	.457	0	5	.000	43	57	.754	37	64	101	5.3	39	0	22	20	4	12	129	6.8
31	MENSAH, Nathan	19	18	402	21.2	48	92	.522	1	1	1.000	25	35	.714	38	76	114	6.0	40	3	10	21	32	17	122	6.4
02	SEIKO, Adam	17	0	338	19.9	33	66	.500	26	53	.491	15	20	.750	6	24	30	1.8	18	0	11	12	0	8	107	6.3
33	AROP, Aguek	17	0	263	15.5	35	49	.714	0	3	.000	4	9	.444	19	26	45	2.6	35	0	14	13	3	10	74	4.4
21	BYRD, Miles	4	0	40	10.0	7	13	.538	2	7	.286	1	2	.500	0	2	2	0.5	3	0	6	4	0	2	17	4.3
11	JOHNSON JR, Demarsha	3	0	24	8.0	3	5	.600	0	0	.000	2	2	1.000	1	3	4	1.3	1	0	1	3	1	0	8	2.7
14	ALGER, Cade	3	0	11	3.7	2	4	.500	2	4	.500	0	0	.000	0	2	2	0.7	1	0	0	0	0	0	6	2.0
25	SAUNDERS, Elijah	9	0	79	8.8	4	15	.267	2	9	.222	2	5	.400	4	11	15	1.7	2	0	8	7	1	0	12	1.3
04	BARNETT, Jared	3	0	20	6.7	1	5	.200	1	2	.500	0	0	.000	1	2	3	1.0	2	0	3	4	0	1	3	1.0
42	BROUGHTON, Triston	1	0	2	2.0	0	0	.000	0	0	.000	0	0	.000	0	0	0	0.0	0	0	0	0	0	0	0	0.0
24	BROUGHTON, Tyler	2	0	4	2.0	0	0	.000	0	0	.000	0	0	.000	0	1	1	0.5	0	0	0	2	0	1	0	0.0
	TEAM														23	31	54	3.0	0			10			0	
SAN	DIEGO STATE	19				499	1098	.454	144	403	.357	284	388	.732	195	484	679	35.7	318		259	239	60	155	1,426	75.1
OPP	ONENTS	19				451	1053	.428	136	438	.311	221	300	.737	148	441	589	31.0	368	8	209	280	55	135	1.259	66.3
500	RE BY PERIODS:		1.04		2nd		от	Total																		
			<u>l st</u> 705				<u>OT</u>																			
	DIEGO STATE				697		24	-1,426																		
OPPC	DNENTS		573		664		22	-1,259																		

### Mountain West: 6-1 (Home: 2-1, Away: 4-0)

							TOTAL			3-PTS						REBO	UNDS									
No.	Player	GP	GS	Min	Avg	FG	FGA	Pct	3FG	FGA	Pct	FT	FTA	Pct	Off	Def	Tot	Avg	PF	FO	A	TO	Blk	Stİ	Pts	Avg
20	BRADLEY, Matt	7	7	214	30.6	41	94	.436	19	40	.475	25	34	.735	8	26	34	4.9	11	0	20	11	1	4	126	18.0
05	BUTLER, Lamont	7	7	188	26.9	33	69	.478	12	32	.375	14	16	.875	2	10	12	1.7	20	0	14	16	0	9	92	13.1
12	TRAMMELL, Darrion	7	7	207	29.6	19	54	.352	9	29	.310	17	26	.654	2	11	13	1.9	8	0	25	16	1	8	64	9.1
00	JOHNSON, Keshad	7	7	152	21.7	20	39	.513	3	9	.333	12	19	.632	11	24	35	5.0	12	0	4	5	4	6	55	7.9
03	PARRISH, Micah	7	0	143	20.4	14	35	.400	5	18	.278	16	19	.842	8	17	25	3.6	15	0	5	11	3	6	49	7.0
02	SEIKO, Adam	6	0	138	23.0	12	23	.522	11	19	.579	5	8	.625	2	8	10	1.7	8	0	5	6	0	3	40	6.7
31	MENSAH, Nathan	7	7	150	21.4	15	35	.429	0	0	.000	8	10	.800	17	26	43	6.1	15	1	5	5	13	5	38	5.4
13	LEDEE, Jaedon	7	0	124	17.7	12	23	.522	0	1	.000	9	13	.692	16	25	41	5.9	15	0	6	6	2	4	33	4.7
33	AROP, Aguek	6	0	96	16.0	11	16	.688	0	1	.000	1	1	1.000	7	11	18	3.0	14	0	2	6	1	2	23	3.8
25	SAUNDERS, Elijah	3	0	13	4.3	0	0	.000	0	0	.000	0	0	.000	0	3	3	1.0	0	0	1	1	0	0	0	0.0
	TEAM														5	10	15	2.5	0			5			0	
SAN	DIEGO STATE	7				177	388	.456	59	149	.396	107	146	.733	78	171	249	35.6	118	1	87	88	25	47	520	74.3
OPP	ONENTS	7				169	379	.446	58	178	.326	78	101	.772	49	145	194	27.7	129	3	88	84	21	51	474	67.7

SCORE BY PERIODS:	<u>1 st</u>	<u>2nd</u>	<u>0T</u>	<u>Total</u>
SAN DIEGO STATE	262	241	17	-520
OPPONENTS	221	242	11	-474

# HOME/AWAY STATISTICS

Home: 9-1

							TOTAL			3-PTS						REBO	UNDS									
No.	Player	GP	GS	Min	Avg	FG	FGA	Pct	3FG	FGA	Pct	FT	FTA	Pct	Off	Def	Tot	Avg	PF	FO	A	TO	Blk	Stl	Pts	Avg
20	BRADLEY, Matt	10	10	264	26.4	43	102	.422	16	39	.410	21	27	.778	10	37	47	4.7	14	0	29	17	3	6	123	12.3
12	TRAMMELL, Darrion	9	9	262	29.1	35	84	.417	18	45	.400	20	27	.741	3	18	21	2.3	16	0	31	13	1	13	108	12.0
31	MENSAH, Nathan	10	9	220	22.0	33	55	.600	1	1	1.000	16	22	.727	17	45	62	6.2	15	1	6	11	17	11	83	8.3
05	BUTLER, Lamont	10	10	239	23.9	32	71	.451	10	33	.303	6	10	.600	1	23	24	2.4	30	0	36	24	1	26	80	8.0
03	PARRISH, Micah	10	1	197	19.7	24	64	.375	12	36	.333	17	23	.739	7	21	28	2.8	13	0	5	14	3	10	77	7.7
13	LEDEE, Jaedon	10	1	190	19.0	24	52	.462	0	5	.000	28	38	.737	21	33	54	5.4	19	0	16	13	3	6	76	7.6
02	SEIKO, Adam	9	0	168	18.7	21	43	.488	18	35	.514	8	9	.889	5	11	16	1.8	7	0	6	4	0	5	68	7.6
00	JOHNSON, Keshad	10	10	197	19.7	26	49	.531	2	12	.167	16	29	.552	15	27	42	4.2	15	0	10	8	4	8	70	7.0
21	BYRD, Miles	4	0	40	10.0	7	13	.538	2	7	.286	1	2	.500	0	2	2	0.5	3	0	6	4	0	2	17	4.3
<u>11</u>	JOHNSON JR, Demarsha	3	0	24	8.0	3	5	.600	0	0	.000	2	2	1.000	1	3	4	1.3	1	0	1	3	1	0	8	2.7
33	AROP, Aguek	8	0	90	11.3	10	15	.667	0	1	.000	0	4	.000	6	9	15	1.9	12	0	5	3	0	4	20	2.5
14	ALGER, Cade	3	0	11	3.7	2	4	.500	2	4	.500	0	0	.000	0	2	2	0.7	1	0	0	0	0	0	6	2.0
25	SAUNDERS, Elijah	7	0	72	10.3	4	13	.308	2	8	.250	2	5	.400	4	11	15	2.1	1	0	8	6	1	0	12	1.7
04	BARNETT, Jared	3	0	20	6.7	1	5	.200	1	2	.500	0	0	.000	1	2	3	1.0	2	0	3	4	0	1	3	1.0
42	BROUGHTON, Triston	1	0	2	2.0	0	0	.000	0	0	.000	0	0	.000	0	0	0	0.0	0	0	0	0	0	0	0	0.0
24	BROUGHTON, Tyler	2	0	4	2.0	0	0	.000	0	0	.000	0	0	.000	0	1	1	0.5	0	0	0	2	0	1	0	0.0
	TEAM														10	19	29	2.9	0			4			0	
SAN	DIEGO STATE	10				265	575	.461	84	228	.368	137	198	.692	101	264	365	36.5	149	1	162	130	34	93	751	75.1
OPP	ONENTS	10				222	554	.401	68	230	.296	97	133	.729	76	225	301	30.1	183	3	99	160	20	77	609	60.9
					0 1	-																				
	RE BY PERIODS:		<u>1st</u>		<u>2nd</u>		tal																			
	DIEGO STATE		370		381		/51																			
OPPC	INENTS		286		323	-6	509																			

### Away/Neutral: 6-3 (Away: 5-0, Neutral: 1-3)

							TOTAL			3-PTS						REBO	UNDS									
No.	Player	GP	GS	Min	Avg	FG	FGA	Pct	3FG	FGA	Pct	FT	FTA	Pct	Off	Def	Tot	Avg	PF	FO	A	TO	Blk	Stl	Pts	Avg
20	BRADLEY, Matt	9	9	254	28.2	45	114	.395	15	46	.326	29	35	.829	6	32	38	4.2	18	1	14	17	1	6	134	14.9
05	BUTLER, Lamont	9	9	245	27.2	39	86	.453	12	30	.400	22	29	.759	2	12	14	1.6	22	0	16	13	1	8	112	12.4
12	TRAMMELL, Darrion	9	9	265	29.4	29	88	.330	9	36	.250	34	43	.791	2	20	22	2.4	14	0	34	19	0	17	101	11.2
00	JOHNSON, Keshad	9	9	194	21.6	27	49	.551	4	12	.333	14	19	.737	15	28	43	4.8	15	1	3	7	3	2	72	8.0
03	PARRISH, Micah	9	0	208	23.1	23	48	.479	12	30	.400	13	16	.813	5	24	29	3.2	20	0	6	11	2	8	71	7.9
33	AROP, Aguek	9	0	173	19.2	25	34	.735	0	2	.000	4	5	.800	13	17	30	3.3	23	0	9	10	3	6	54	6.0
13	LEDEE, Jaedon	9	0	152	16.9	19	42	.452	0	0	.000	15	19	.789	16	31	47	5.2	20	0	6	7	1	6	53	5.9
02	SEIKO, Adam	8	0	170	21.3	12	23	.522	8	18	.444	7	11	.636	1	13	14	1.8	11	0	5	8	0	3	39	4.9
31	MENSAH, Nathan	9	9	182	20.2	15	37	.405	0	0	.000	9	13	.692	21	31	52	5.8	25	2	4	10	15	6	39	4.3
25	SAUNDERS, Elijah	2	0	7	3.5	0	2	.000	0	1	.000	0	0	.000	0	0	0	0.0	1	0	0	1	0	0	0	0.0
	TEAM														13	12	25	3.1	0			6			0	
SAN	DIEGO STATE	9				234	523	.447	60	175	.343	147	190	.774	94	220	314	34.9	169	4	97	109	26	62	675	75.0
OPP	ONENTS	9				229	499	.459	68	208	.327	124	167	.743	72	216	288	32.0	185	5	110	120	35	58	650	72.2
	<u>RE BY PERIODS:</u>		<u>1 st</u>		<u>2nd</u>		<u>0T</u>	<u>Total</u>																		
	DIEGO STATE		335		316		24	-675																		
OPPC	INENTS		287		341		22	-650																		

# WIN/LOSS STATISTICS

Wins: 15

							TOTAL			3-PTS						REBO	UNDS									
No.	Player	GP	GS	Min	Avg	FG	FGA	Pct	3FG	FGA	Pct	FT	FTA	Pct	Off	Def	Tot	Avg	PF	FO	A	TO	Blk	Stl	Pts	Avg
20	BRADLEY, Matt	15	15	401	26.7	69	159	.434	28	67	.418	36	45	.800	14	52	66	4.4	23	1	37	25	4	9	202	13.5
12	TRAMMELL, Darrion	14	14	410	29.3	49	124	.395	24	61	.393	42	52	.808	5	31	36	2.6	22	0	57	27	1	25	164	11.7
05	BUTLER, Lamont	15	15	382	25.5	60	124	.484	21	54	.389	18	24	.750	3	29	32	2.1	41	0	45	26	2	29	159	10.6
03	PARRISH, Micah	15	1	313	20.9	39	89	.438	21	51	.412	24	31	.774	10	37	47	3.1	27	0	10	19	5	16	123	8.2
13	LEDEE, Jaedon	15	1	271	18.1	38	77	.494	0	5	.000	38	51	.745	32	54	86	5.7	29	0	18	15	3	9	114	7.6
02	SEIKO, Adam	13	0	264	20.3	28	55	.509	23	44	.523	11	15	.733	5	18	23	1.8	14	0	9	7	0	5	90	6.9
00	JOHNSON, Keshad	15	15	290	19.3	36	74	.486	5	21	.238	25	37	.676	23	39	62	4.1	21	0	11	13	6	7	102	6.8
31	MENSAH, Nathan	15	14	326	21.7	38	79	.481	1	1	1.000	22	31	.710	31	63	94	6.3	23	0	9	15	28	13	99	6.6
21	BYRD, Miles	4	0	40	10.0	7	13	.538	2	7	.286	1	2	.500	0	2	2	0.5	3	0	6	4	0	2	17	4.3
33	AROP, Aguek	14	0	196	14.0	26	37	.703	0	2	.000	3	7	.429	14	22	36	2.6	28	0	9	11	1	9	55	3.9
11	JOHNSON JR, Demarsha	3	0	24	8.0	3	5	.600	0	0	.000	2	2	1.000	1	3	4	1.3	1	0	1	3	1	0	8	2.7
14	ALGER, Cade	3	0	11	3.7	2	4	.500	2	4	.500	0	0	.000	0	2	2	0.7	1	0	0	0	0	0	6	2.0
25	SAUNDERS, Elijah	7	0	71	10.1	4	13	.308	2	8	.250	2	5	.400	4	9	13	1.9	1	0	7	7	1	0	12	1.7
04	BARNETT, Jared	3	0	20	6.7	1	5	.200	1	2	.500	0	0	.000	1	2	3	1.0	2	0	3	4	0	1	3	1.0
42	BROUGHTON, Triston	1	0	2	2.0	0	0	.000	0	0	.000	0	0	.000	0	0	0	0.0	0	0	0	0	0	0	0	0.0
24	BROUGHTON, Tyler	2	0	4	2.0	0	0	.000	0	0	.000	0	0	.000	0	1	1	0.5	0	0	0	2	0	1	0	0.0
	TEAM														14	24	38	2.7	0			8			0	
	DIEGO STATE	15				400	858	.466	130	327	.398	224	302	.742	157	388		36.3	236	1	222	186	52	126	1,154	76.9
OPP	ONENTS	15				342	828	.413	112	365	.307	154	206	.748	117	323	440	29.3	287	5	172	222	44	103	950	63.3
SCO	RE BY PERIODS:		1 st		2nd		ОТ	т.	otal																	
	DIEGO STATE		<u>151</u> 574		<u>2110</u> 563		17																			
			574 437				17		154																	
UPPU	INENTS		43/		502		11	-	950																	

### Losses: 4

			TOT	L		3-PTS						REBO	UNDS									
No. Player	GP GS	Min Avg	FG FG	A Pct	3FG	FGA	Pct	FT	FTA	Pct	Off	Def	Tot	Avg	PF	FO	A	TO	Blk	Stl	Pts	Avg
20 BRADLEY, Matt	4 4	117 29.3	19 5	7.333	3	18	.167	14	17	.824	2	17	19	4.8	9	0	6	9	0	3	55	13.8
12 TRAMMELL, Darrion	4 4	117 29.3	15 4	8.313	3	20	.150	12	18	.667	0	7	7	1.8	8	0	8	5	0	5	45	11.3
00 JOHNSON, Keshad	4 4	101 25.3	17 2	4 .708	1	3	.333	5	11	.455	7	16	23	5.8	9	1	2	2	1	3	40	10.0
05 BUTLER, Lamont	4 4	102 25.5	11 3	3.333	1	9	.111	10	15	.667	0	6	6	1.5	11	0	7	11	0	5	33	8.3
33 AROP, Aguek	30	67 22.3	9 1	2.750	0	1	.000	1	2	.500	5	4	9	3.0	7	0	5	2	2	1	19	6.3
03 PARRISH, Micah	4 0	92 23.0	8 2	3.348	3	15	.200	6	8	.750	2	8	10	2.5	6	0	1	6	0	2	25	6.3
31 MENSAH, Nathan	4 4	76 19.0	10 1	3.769	0	0	.000	3	4	.750	7	13	20	5.0	17	3	1	6	4	4	23	5.8
02 SEIKO, Adam	4 0	74 18.5	5 1	I .455	3	9	.333	4	5	.800	1	6	7	1.8	4	0	2	5	0	3	17	4.3
13 LEDEE, Jaedon	4 0	71 17.8	5 1	7.294	0	0	.000	5	6	.833	5	10	15	3.8	10	0	4	5	1	3	15	3.8
25 SAUNDERS, Elijah	20	8 4.0	0	2 .000	0	1	.000	0	0	.000	0	2	2	1.0	1	0	1	0	0	0	0	0.0
TEAM											9	7	16	4.0	0			2			0	
SAN DIEGO STATE	4		99 24	.413	14	76	.184	60	86	.698	38	96	134	33.5	82	4	37	53	8	29	272	68.0
<b>OPPONENTS</b>	4		109 22	5.484	24	73	.329	67	94	.713	31	118	149	37.2	81	3	37	58	11	32	309	77.2
	_																					
SCORE BY PERIODS:	<u>1 st</u>	<u>2nd</u>	<u>0</u>		<u>tal</u>																	
SAN DIEGO STATE	131	134	7	-)	272																	
OPPONENTS	136	162	11	-:	309																	

## **2022 MAUI JIM MAUI INVITATIONAL TOURNAMENT**

Record: 1-2 (Neutral: 1-2)

						TOTAL			3-PTS						REBO	UNDS									
No.	Player	GP GS	Min	Avg	FG	FGA	Pct	3FG	FGA	Pct	FT	FTA	Pct	Off	Def	Tot	Avg	PF	FO	Α	TO	Blk	Stl	Pts	Avg
20	BRADLEY, Matt	3 3	76	25.3	16	39	.410	5	15	.333	9	11	.818	1	10	11	3.7	8	1	2	5	0	3	46	15.3
12	TRAMMELL, Darrion	3 3	87	29.0	12	37	.324	2	14	.143	14	17	.824	0	6	6	2.0	5	0	8	4	0	6	40	13.3
05	BUTLER, Lamont	33	77	25.7	11	29	.379	1	6	.167	5	7	.714	0	4	4	1.3	8	0	4	8	0	3	28	9.3
03	PARRISH, Micah	30	76	25.3	10	19	.526	5	14	.357	2	3	.667	0	10	10	3.3	5	0	2	4	0	2	27	9.0
00	JOHNSON, Keshad	33	74	24.7	9	16	.563	0	2	.000	6	9	.667	6	11	17	5.7	8	1	3	2	1	0	24	8.0
33	AROP, Aguek	30	63	21.0	8	10	.800	0	1	.000	3	4	.750	3	7	10	3.3	6	0	3	2	1	1	19	6.3
02	SEIKO, Adam	30	59	19.7	6	9	.667	2	5	.400	4	4	1.000	0	8	8	2.7	2	0	1	4	0	2	18	6.0
13	LEDEE, Jaedon	30	50	16.7	5	17	.294	0	0	.000	7	8	.875	2	7	9	3.0	7	0	2	2	1	3	17	5.7
31	MENSAH, Nathan	33	59	19.7	5	8	.625	0	0	.000	3	4	.750	6	10	16	5.3	9	1	1	3	5	3	13	4.3
25	SAUNDERS, Elijah	10	4	4.0	0	2	.000	0	1	.000	0	0	.000	0	0	0	0.0	1	0	0	0	0	0	0	0.0
	TEAM													7	3	10	3.3	0			1			0	
SAN	DIEGO STATE	3			82	186	.441	15	58	.259	53	67	.791	25	76	101	33.7	59	3	26	35	8	23	232	77.3
OPP	ONENTS	3			86	184	.467	19	59	.322	51	67	.761	27	88	115	38.3	62	2	33	43	11	19	242	80.7
		_					_																		
<u>SCO</u>	RE BY PERIODS:	<u>l st</u>		<u>2nd</u>		<u>0T</u>	Tot	al																	
SAN	DIEGO STATE	105		120		7	-23	32																	
OPPC	INENTS	89		142		11	-24	42																	

# **2022 JERRY COLANGELO CLASSIC**

Record: 0-1 (Neutral: 0-1)

							TOTAL			3-PTS						REBO	UNDS									
No.	Player	GP	GS	Min	Avg	FG	FGA	Pct	3FG	FGA	Pct	FT	FTA	Pct	Off	Def	Tot	Avg	PF	FO	A	TO	Blk	Stİ	Pts	Avg
20	BRADLEY, Matt	1	1	29	29.0	4	13	.308	0	4	.000	5	5	1.000	1	4	5	5.0	2	0	0	3	0	0	13	13.0
00	JOHNSON, Keshad	1	1	21	21.0	5	6	.833	1	2	.500	1	1	1.000	1	3	4	4.0	0	0	0	0	0	1	12	12.0
05	BUTLER, Lamont	1	1	30	30.0	3	7	.429	0	1	.000	5	8	.625	0	3	3	3.0	2	0	2	0	0	1	11	11.0
12	TRAMMELL, Darrion	1	1	27	27.0	3	11	.273	1	4	.250	0	1	.000	0	2	2	2.0	3	0	4	2	0	0	7	7.0
33	AROP, Aguek	1	0	21	21.0	3	5	.600	0	0	.000	0	0	.000	3	0	3	3.0	2	0	4	1	1	1	6	6.0
31	MENSAH, Nathan	1	1	19	19.0	2	4	.500	0	0	.000	0	0	.000	2	2	4	4.0	5	1	0	2	1	0	4	4.0
03	PARRISH, Micah	1	0	19	19.0	1	4	.250	1	2	.500	1	2	.500	0	1	1	1.0	1	0	0	1	0	0	4	4.0
13	LEDEE, Jaedon	1	0	18	18.0	2	4	.500	0	0	.000	0	0	.000	3	5	8	8.0	2	0	1	2	0	0	4	4.0
02	SEIKO, Adam	1	0	16	16.0	0	2	.000	0	2	.000	0	1	.000	0	1	1	1.0	2	0	0	1	0	0	0	0.0
	TEAM														2	2	4	4.0	0			1			0	
SAN	DIEGO STATE	1				23	56	.411	3	15	.200	12	18	.667	12	23	35	35.0	19	1	11	13	2	3	61	61.0
OPP	ONENTS	1				24	49	.490	6	18	.333	14	20	.700	5	27	32	32.0	24	1	8	11	3	9	68	68.0

SCORE BY PERIODS:	1 st	2nd	Total
SAN DIEGO STATE	35	26	-61
OPPONENTS	35	33	-68

# QUADRANT 1 & 2 GAMES

Record: 5-4 (Home: 1-1, Away: 3-0, Neutral: 1-3)

Pts         Avg           134         14.9           102         11.3           95         10.6
102 11.3
95 10.6
75 10.0
73 8.1
71 7.9
48 6.0
51 5.7
48 5.3
44 4.9
0 0.0
0
666 74.0
656 72.9

SCORE BY PERIODS:	1 st	2nd	OT	Total
SAN DIEGO STATE	325	317	24	-666
OPPONENTS	286	348	22	-656

## TEAM GAME-BY-GAME

Opponent	Site/Date	FG-FGA	Pct	3P-3PA	Pct	FT-FTA	Pct	Off-Def	Tot	PF	AT	TO	ST	BS	1 st-2nd	Pts
at (19/20) SDSU	H	28-52	.538	8-18	.444	16-23	.696	5-25	30	16	18	12	12	1	32-48	80
Cal State Fullerton	11/7	20-51	.392	4-22	.182	13-17	.765	8-23	31	20	6	18	6	3	25-32	57
at (19/20) SDSU	H	26-65	.400	4-14	.286	26-37	.703	14-25	39	19	15	10	16	4	36-46	82
Brigham Young	11/11	28-61	.459	9-26	.346	10-16	.625	10-27	37	26	10	20	5	4	40-35	75
(17/19) SDSU	A	26-51	.510	8-21	.381	14-18	.778	3-24	27	21	15	11	9	2	41-33	74
at Stanford	11/15	21-52	.404	4-18	.222	16-24	.667	12-20	32	19	10	17	3	4	30-32	62
(17/19) SDSU	N	31-61	.508	10-21	.476	16-20	.800	7-30	37	16	14	7	3	5	37-51	88
vs. Ohio State	11/21	28-66	.424	7-22	.318	14-15	.933	8-26	34	20	9	8	4	4	26-51	77
(17/19) SDSU	N	24-63	.381	3-19	.158	19-24	.792	11-19	30	20	4	13	11	1	33-37	70
vs. (14/12) Arizona	11/22	34-58	.586	9-20	.450	10-14	.714	9-32	41	22	16	19	6	4	37-50	87
(17/19) SDSU	N	27-63	.435	2-18	.111	18-23	.783	7-27	34	23	8	15	9	2	35-32-7	74
vs. (9/9) Arkansas	11/23	24-60	.400	3-17	.176	27-38	.711	10-30	40	20	8	16	9	3	26-41-11	78
at (24/24) SDSU	H	27-58	.466	6-21	.286	12-20	.600	10-24	34	15	16	14	9	3	32-40	72
UC Irvine	11/29	25-56	.446	7-17	.412	12-14	.857	7-24	31	19	13	16	7	1	30-39	69
at (24/24) SDSU	H	35-67	.522	19-37	.514	6-11	.545	15-26	41	4	26	12	5	4	59-36	95
Occidental	12/2	24-57	.421	7-21	.333	2-2	1.000	5-21	26	14	15	17	7	2	29-28	57
at (22/22) SDSU	H	22-53	.415	4-22	.182	12-13	.923	11-26	37	13	12	17	9	1	29-31	60
Troy	12/5	19-58	.328	9-28	.321	8-11	.727	13-19	32	16	10	17	7	2	33-22	55
(22/22) SDSU	N	23-56	.411	3-15	.200	12-18	.667	12-23	35	19	11	13	3	2	35-26	61
vs. Saint Mary's	12/10	24-49	.490	6-18	.333	14-20	.700	5-27	32	24	8	11	9	3	35-33	68
at (rv/rv) SDSU	H	31-61	.508	8-24	.333	18-25	.720	9-30	39	21	21	22	13	3	39-49	88
Kennesaw State	12/12	17-49	.347	8-23	.348	12-20	.600	6-22	28	25	12	21	9	2	25-29	54
at (rv/rv) SDSU	H	22-61	.361	10-24	.417	8-10	.800	13-34	47	13	12	15	9	7	35-27	62
UC San Diego	12/20	18-57	.316	5-28	.179	5-8	.625	6-25	31	14	4	16	12	2	16-30	46
at (rv/rv) SDSU	H	24-49	.490	11-23	.478	12-18	.667	9-21	30	13	10	14	8	5	36-35	71
Air Force	12/28	21-49	.429	8-22	.364	5-5	1.000	6-14	20	16	15	15	7	2	23-32	55
(rv/rv) SDSU	A	23-51	.451	11-21	.524	19-27	.704	14-25	39	16	8	22	8	4	44-32	76
at UNLV	12/31	22-60	.367	10-36	.278	13-15	.867	13-15	28	26	15	15	8	3	33-34	67
(rv/rv) SDSU	A	29-58	.500	12-26	.462	10-12	.833	11-18	29	20	14	10	8	2	43-37	80
at Wyoming	1/7	26-45	.578	10-22	.455	13-16	.813	4-20	24	12	11	14	6	2	42-33	75
at (23/25) SDSU	H	25-50	.500	8-21	.381	16-20	.800	7-26	33	15	18	12	6	3	44-30	74
Nevada	1/10	23-58	.397	5-25	.200	14-18	.778	8-21	29	18	9	8	9	1	27-38	65
at (23/25) SDSU	H	25-59	.424	6-24	.250	11-21	.524	8-27	35	20	14	12	6	3	28-39	67
New Mexico	1/14	27-58	.466	6-18	.333	16-22	.727	7-29	36	15	5	12	8	1	38-38	76
(rv/rv) SDSU	A	29-64	.453	7-19	.368	17-25	.680	14-24	38	17	17	10	10	4	28-37-17	82
at Colorado State	1/18	26-57	.456	11-29	.379	13-15	.867	7-25	32	23	19	14	7	8	34-31-11	76
(rv/rv) SDSU	A	22-57	.386	4-15	.267	22-23	.957	15-30	45	17	6	8	1	4	39-31	70
at Air Force	1/21	24-52	.462	8-26	.308	4-10	.400	4-21	25	19	14	6	6	4	24-36	60

## **INDIVIDUAL GAME-BY-GAME (POINTS/REBOUNDS/ASSISTS)**

	0 Keshad	2 Adam	3 Micah	4 Jared	5 Lamont	11 Demarshay	12 Darrion	13 Jaedon	14 Cade	20 Matt	21 Miles	24 Tyler	25 Elijah	31 Nathan	33 Aguek	42 Triston
Opponent	Johnson	Seiko	Parrish	Barnett	Butler	Johnson Jr.		LeDee	Alger	Bradley	Byrd	Broughton		Mensah	Arop	Broughton
CAL STATE FULLERTON	4/3/2	6/1/1	5/0/2	0/1/1	11/3/6	0/0/0	18/2/1	11/4/3	3/0/0	8/4/2	2/0/0	0/0/0	0/0/0	10/6/0	2/1/0	0/0/0
BRIGHAM YOUNG	4/2/0	0/2/1	7/2/2	CD	5/2/4	CD	21/3/4	23/6/0	CD	6/4/2	CD	CD	CD	14/10/1	2/4/1	CD
at Stanford	11/2/0	8/3/1	9/2/0	CD	11/0/6	CD	6/3/6	14/4/0	CD	7/5/0	CD	DNT	CD	2/6/0	6/0/2	DNT
#vs. Ohio State	6/5/2	14/5/0	15/5/1	CD	15/2/3	CD	6/2/4	6/5/1	INJ	18/1/1	INJ	DNT	CD	2/5/0	5/4/2	DNT
#vs. Arizona	8/5/0	2/1/0	10/4/0	CD	4/0/1	CD	21/2/2	5/3/1	INJ	5/3/0	INJ	DNT	0/0/0	9/7/0	6/3/0	DNT
#vs. Arkansas	10/7/1	2/2/1	2/1/1	CD	9/2/0	CD	13/2/2	6/1/0	INJ	23/7/1	INJ	DNT	CD	2/4/1	7/3/1	DNT
UC IRVINE	10/4/1	6/0/1	9/5/0	CD	6/4/4	CD	7/1/5	0/3/0	INJ	14/6/2	INJ	INJ	CD	18/6/0	2/3/0	INJ
OCCIDENTAL	6/5/1	20/1/1	14/2/0	3/2/0	9/4/3	8/3/1	INJ	7/5/2	3/2/0	9/4/8	8/1/6	INJ	4/8/3	4/2/1	INJ	INJ
TROY	0/2/0	3/2/0	0/2/0	CD	5/2/3	CD	14/4/4	4/2/0	CD	19/4/2	CD	CD	0/1/0	7/9/2	8/5/1	CD
^vs. Saint Mary's	12/4/0	0/1/0	4/1/0	CD	11/3/2	CD	7/2/4	4/8/1	CD	13/5/0	CD	DNT	CD	4/4/0	6/3/4	DNT
KENNESAW STATE	7/6/2	INJ	19/2/0	0/0/2	9/1/3	0/1/0	14/4/4	14/7/2	0/0/0	4/2/4	7/0/0	0/1/0	6/3/3	6/9/0	2/0/1	INJ
UC SAN DIEGO	9/5/0	6/2/0	5/6/0	CD	5/3/3	CD	18/5/4	2/12/3	CD	5/6/1	0/1/0	CD	2/0/1	6/3/0	4/1/0	CD
*AIR FORCE	9/5/1	9/4/0	6/1/0	CD	6/2/2	CD	6/0/5	6/6/0	CD	27/3/1	INJ	CD	0/1/0	2/7/0	0/1/1	CD
*at UNLV	0/1/0	4/0/0	4/5/1	CD	9/0/0	CD	21/6/5	0/4/0	CD	23/4/1	CD	DNT	0/0/0	3/11/1	12/5/0	DNT
*at Wyoming	7/2/0	6/2/3	5/4/1	CD	23/2/2	CD	4/0/3	8/9/0	DNT	18/2/3	CD	DNT	CD	7/3/2	2/1/0	DNT
*NEVADA	11/3/2	5/1/1	3/4/1	INJ	15/2/4	DND	6/1/4	9/6/1	CD	17/10/2	CD	INJ	Ø	8/5/2	0/0/1	CD
*NEW MEXICO	10/7/1	13/3/1	9/4/0	INJ	9/1/4	CD	4/1/0	0/3/2	CD	14/4/5	CD	CD	0/2/1	8/5/0	INJ	CD
*at Colorado State	5/7/0	3/0/0	15/5/0	CD	19/2/2	CD	11/3/6	4/6/2	CD	14/4/7	CD	DNT	Ø	6/6/0	5/3/0	DNT
*at Air Force	13/10/0	DNT	7/2/2	CD	11/3/0	CD	12/2/2	6/7/1	CD	13/7/1	INJ	DNT	Ø	4/6/0	4/8/0	DNT
*UTAH STATE																
*SAN JOSE STATE																
*at Nevada																
*BOISE STATE																
*at Utah State																
*UNLV																
*at Fresno State																
*COLORADO STATE																
*at New Mexico																
*at Boise State																
*WYOMING																
+vs. (MWC-QF)																
+vs. MWC-SF)																

+vs. (MWC-CH)

Red indicates players started. CD – Did Not Play-Coach's Decision. DND - Did Not Dress. DNT - Did Not Travel. INJ – Did Not Play-Injured. SUSP - Suspension. Caps denotes home game. # - Lahaina Civic Center (Lahaina, Maui). ^ - Footprint Center, (Phoenix, Ariz.). \* - Mountain West Game. + - Mountain West Man's Basketball Championship (Thomas & Mack Center; Las Vegas, Nevada).

### **STARTING LINEUPS**

F	F	G	G	G	W-L	Record As SDSU Starter	Season	Career*
Johnson	Mensah	Bradley	Butler	Trammell	13-4	Matt Bradley	15-4	38-13
Johnson	Mensah	Bradley	Butler	Parrish	1-0	Lamont Butler	15-4	35-11
Johnson	LeDee	Bradley	Butler	Trammell	1-0	Keshad Johnson	15-4	38-13
						Jaedon LeDee	1-0	1-0
						Nathan Mensah	14-4	85-25

\* - Aztec career

Darrion Trammell

Micah Parrish

1-0

14-4

1-0

14-4

# **INDIVIDUAL SUPERLATIVES**

Category	San Diego State	Opponent
Points Scored	27, Matt Bradley vs. Air Force* (12-28-22)	29, Jaelen House, New Mexico* (1-14-23)
Field Gogls	9 - two times, last: Matt Bradley vs. Air Force* (12-28-22)	10, Jaelen House, New Mexico* (1-14-23)
Field Goals Attempted	20, Matt Bradley vs. Arkansas (11-23-22)	21, Jaelen House, New Mexico* (1-14-23)
Highest FG Percentage (min. 5 made)	1.000 (5-5), Micah Parrish at Colorado State* (1-18-23)	.833 (5-6) - two times, last: Oumar Ballo, Arizona (11-22-22)
Highest FG Percentage (min. 10 made)		.476 (10-21), Jaelen House, New Mexico* (1-14-23)
3-Point Field Goals Made	6 - two times, last: - two times, last: Matt Bradley vs. Air Force* (12-28-22)	5 - two times, last: Jalen Lake at Colorado State* (1-18-23)
3-Point Field Goals Attempted	11, Lamont Butler at Wyoming* (1-7-23)	10 - three times, last: Elijah Harkless, UNLV*, (12-31-22)
3-Point Field Goal Percentage (min. 4 made)	.857 (6-7), two times, last: Matt Bradley vs. Air Force* (12-28-22)	1.000 (5-5), Courtney Ramey, Arizona (11-22-22)
3-Point Field Goal Percentage (min. 5 made)	.857 (6-7), two times, last: Matt Bradley vs. Air Force* (12-28-22)	1.000 (5-5), Courtney Ramey, Arizona (11-22-22)
Free Throws	10, Jaedon LeDee vs. Kennesaw State (12-12-22)	9, Anthony Black, Arkansas (11-23-22)
Free Throws Attempted	11 - three times, last: Darrion Trammell at UNLV* (12-31-22)	11, Ricky Council IV, Arkansas (11-23-22)
Free Throw Percentage (min. 7 made)	1.000 (7-7), Micah Parrish at Air Force* (1-21-23)	.900 (9-10), Anthony Black, Arkansas (11-23-22)
Free Throw Percentage (min. 10 made)	.909 (10-11), Jaedon LeDee vs. Kennesaw State (12-12-22)	
Offensive Rebounds	5, Jaedon LeDee, vs. UC San Diego (12-20-22)	4 - three times, last: Nick Davidson, Nevada* (1-10-23)
Defensive Rebounds	8 - two times, last: Matt Bradley vs. Nevada* (1-10-23)	12, Morris Udeze, New Mexico* (1-14-23)
Total Rebounds	12, Jaedon LeDee, vs. UC San Diego (12-20-22)	15, Morris Udeze, New Mexico* (1-14-23)
Assists	8, Matt Bradley vs. Occidental (12-2-22)	11, Isaiah Stevens, Colorado State* (1-18-23)
Blocked Shots	4, Nathan Mensah vs. Ohio State (11-21-22)	4, James Moors, Colorado State* (1-18-23)
Steals	6, Lamont Butler vs. Brigham Young (11-11-22)	5 - two times, last: Bryce Pope & Jace Roquemore, UC San Diego (12-20-22)
Minutes Played	35:46, Darrion Trammell vs. Troy (12-5-22)	44:12, Isaiah Stevens, Colorado State* (1-18-23)

\* - Mountain West game

## **TEAM SUPERLATIVES**

SDSU High         SDSU Low         Category         Opponent High         Opponent Low           95, vs. Occidental (12-2-22)         60, vs. Troy (12-5-22)         Points Scored         87, Arizona (11-22-22)         46, UC San Diego (12-20-22)           35, vs. Occidental (12-2-22)         22 - three times, last: at Air Force* (1-21-23)         Field Goals         34, Arizona (11-22-22)         17, Kennesaw State (12-12-22)           67, vs. Occidental (12-2-22)         49, vs. Air Force* (12-28-22)         Field Goals Attempted         66, Ohio State (11-21-22)         45, Wyoming* (1-7-23)           .538, vs. Cal State Fullerton (11-7-22)         .361, vs. UC San Diego (12-20-22)         FG Percentage         .586, Arizona (11-22-22)         .316, UC San Diego (12-20-22)           19, vs. Occidental (12-2-22)         2, vs. Arkansas (11-23-22)         3-Point Field Goals Made         11, Colorado State* (1-18-23)         3, Arkansas (11-23-22)	9-22)
35, vs. Occidental (12-2-22)         22 - three times, last: at Air Force* (1-21-23)         Field Goals         34, Arizona (11-22-22)         17, Kennesaw State (12-12-22)           67, vs. Occidental (12-2-22)         49, vs. Air Force* (12-28-22)         Field Goals Attempted         66, Ohio State (11-21-22)         45, Wyoming* (1-7-23)           .538, vs. Cal State Fullerton (11-7-22)         .361, vs. UC San Diego (12-20-22)         FG Percentage         .586, Arizona (11-22-22)         .316, UC San Diego (12-20-22)	9-22)
67, vs. Occidental (12-2-22)         49, vs. Air Force* (12-28-22)         Field Goals Attempted         66, Ohio State (11-21-22)         45, Wyoming* (1-7-23)           .538, vs. Cal State Fullerton (11-7-22)         .361, vs. UC San Diego (12-20-22)         FG Percentage         .586, Arizona (11-22-22)         .316, UC San Diego (12-20-22)	9-22)
.538, vs. Cal State Fullerton (11-7-22) .361, vs. UC San Diego (12-20-22) FG Percentage .586, Arizona (11-22-22) .316, UC San Diego (12-20-22)	9-22)
	9-22)
	9-22)
37, vs. Occidental (12-2-22) 14, vs. Brigham Young (11-11-22) 3-Point Field Goals Attempted 36, UNLV* (12-31-22) 17 - two times, last: UC Irvine (11-	
.524, at UNLV* (12-31-22) .111, vs. Arkansas (11-23-22) <b>3-Point Field Goal Percentage</b> .455, Wyoming* (17-23) .176, Arkansas (11-23-22)	
26, vs. Brigham Young (11-11-22) 6, vs. Occidental (12-2-22) Free Throws Made 27, Arkansas (11-23-22) 2, Occidental (12-2-22)	
37, vs. Brigham Young (11-11-22) 10, vs. UC San Diego (12-20-22) Free Throws Attempted 38, Arkansas (11-23-22) 2, Occidental (12-2-22)	
.957, at Air Force* (1-21-23) .524, vs. New Mexico* (1-14-23) Free Throw Percentage 1.000 - two times, last: Air Force* (12-28-22) .600, Kennesaw State (12-12-22)	
15 - two times, last: at Air Force* (1-21-23) 3, at Stanford (11-15-22) Offensive Rebounds 13 - two times, last: UNLV* (12-31-22) 4 - two times, last: at Air Force* (1-	21-23)
34, vs. UC San Diego (12-20-22) 18, at Wyoming* (1-7-23) Defensive Rebounds 32, Arizona (11-22-22) 14, Air Force* (12-28-22)	
47, vs. UC San Diego (12-20-22) 27, at Stanford (11-15-22) Total Rebounds 41, Arizona (11-22-22) 20 - two times, last: Wyoming* (1-	-23)
23, vs. Arkansas (11-23-22) 4, vs. Occidental (12-2-22) Fouls 26 - two times, last: UNLV* (12-31-22) 12, Wyoming* (1-7-23)	
2, vs. Arkansas (11-23-22) 0 - 14 times, last: at Colorado State* (1-18-23) Fouled Out 2, UNLV* (12-31-22) 0 - 11 times, last: at Colorado State	(1-19-23)
26, vs. Occidental (12-2-22) 4, vs. Arizona (11-22-22) Assists 19, Colorado State* (1-18-23) 4, UC San Diego (12-20-22)	
22, at UNLV* (12-31-22) 7, vs. Ohio State (11-21-22) <b>Turnovers</b> 21, Kennesaw State (12-12-22) 6, at Air Force* (1-21-23)	
7, vs. UC San Diego (12-20-22) 1 - three times, last: vs. Troy (12-5-22) Blocked Shots 8, Colorado State* (1-18-23) 1 - three times, last vs. New Mexico	* (1-14-23)
16, vs. Brigham Young (11-11-22) 1 at Air Force* (1-21-23) Steals 12, UC San Diego (12-20-22) 3, Stanford (11-15-22)	
59 (1st), vs. Occidental (12-2-22) 26 (2nd), vs. Saint Mary's (12-10-22) Points/Half 51 (2nd), Ohio State (11-21-22) 16 (1st), UC San Diego (12-20-22)	
.654 (2nd), vs. Cal State Fullerton (11-7-22) .286 (2nd), at UNLV* (12-31-22) FG Percentage/Half .677 (2nd), Arizona (11-22-22) .207 (2nd), Troy (12-5-22)	
4 - four times, last at Air Force (1-21-23) 1 - two times, last: vs. Air Force (12-28-22) Double-Figure Scorers 5 - two times, last: Colorado State (1-19-23) 1 - three times, last: Air Force (12-	8-22)
+20, at Air Force* (1-21-23) -11, vs. Arizona (11-22-22) <b>Rebound Margin</b> -20, at Air Force* (1-21-23) -16, UC San Diego (12-20-22)	
+30, vs. Occidental (12-2-22) -10, vs. New Mexico* (1-14-23) Halftime Scoring Margin +10, vs. New Mexico* (1-14-23) -30, Occidental (12-2-22)	

\* - Mountain West game

# **BIGGEST LEADS/TIME IN LEAD/SPECIALTY STATISTICS**

				SDSU Big	Opp Big			SDSU in	Opp in		Pa	uint	Off	TOs	2nd	Ch.	Bei	nch
Date	Opponent	SDS	U Result	Lead	Lead	Ties	LC	Lead	Lead	Tied	SD	Орр	SD	Орр	SD	Орр	SD	Орр
Nov. 7	CAL STATE FULLERTON	W	80-57	28	0	0	0	! 39:47	0:00	0:13	32	24	22	12	7	9	29	17
Nov. 11	BRIGHAM YOUNG	W	82-75	9	10	5	8	5:46	30:54	3:20	36	34	17	9	19	14	32	13
Nov. 15	at Stanford	W	74-62	17	0	0	0	! 39:35	0:00	0:25	26	34	21	7	0	11	37	32
Nov. 21	#vs. Ohio State	W	88-77	16	5	0	1	32:37	5:07	2:16	28	26	9	8	9	9	41	27
Nov. 22	#vs. Arizona	L	70-87	2	21	1	2	0:15	38:59	0:46	28	36	23	14	13	10	23	12
Nov. 23	#vs. Arkansas	ot-L	74-78	13	4	5	10	33:47	8:52	2:21	34	32	16	16	4	11	17	33
Nov. 29	UC IRVINE	W	72-69	9	4	3	8	29:08	8:27	2:25	32	30	9	16	5	8	17	16
Dec. 2	OCCIDENTAL	W	95-57	43	2	1	3	! 36:05	2:22	1:33	30	24	15	10	19	2	53	21
Dec. 5	TROY	W	60-55	8	8	6	4	15:50	18:47	5:23	30	16	14	7	15	5	15	34
Dec. 10	^vs. Saint Mary's	L	61-68	4	9	11	9	7:37	25:04	7:19	36	28	11	14	13	2	14	7
Dec. 12	KENNESAW STATE	W	88-54	40	3	2	6	! 35:03	4:14	0:43	40	16	19	17	14	2	48	22
Dec. 20	UC SAN DIEGO	W	62-46	26	0	0	0	! 38:18	0:00	1:42	18	16	17	10	8	10	23	8
Dec. 28	*AIR FORCE	W	71-55	19	0	1	0	! 38:57	0:00	1:03	20	22	26	8	17	7	21	26
Dec. 31	*at UNLV	W	76-67	14	7	2	5	! 31:10	7:03	1:47	18	20	16	18	12	17	20	8
Jan. 7	*at Wyoming	W	80-75	8	3	17	9	27:35	7:20	5:05	28	28	20	16	6	8	21	17
Jan. 10	*NEVADA	W	74-65	22	0	0	0	! 39:35	0:00	0:00	26	24	14	14	13	17	17	24
Jan. 14	*NEW MEXICO	L	67-76	2	13	5	3	1:26	35:17	3:17	28	34	8	14	8	2	22	5
Jan. 18	*at Colorado State	ot-W	82-76	7	9	6	7	13:27	29:03	2:30	28	28	20	10	6	9	27	15
Jan. 21	*at Air Force	W	70-60	18	5	1	2	29:06	9:44	1:10	32	30	10	4	18	0	17	14

Caps denotes home game. ! - Game in which San Diego State never trailed in the second half. D - Game what was played during the day (tip prior to 5 p.m. local time). # - Maui Jim Maui Invitational (Lahaina Civic Center; Lahaina, Maui). ^ - Jerry Colangelo Classic (Footprint Center; Phoenix, Ariz.). \* - Mountain West Game. + - Mountain West Man's Basketball Championship (Thomas & Mack Center; Las Vegas, Nevada).

## LARGEST SAN DIEGO STATE RUNS (runs of at least 10-0)

					SDSU First	Opponent	SDSU	SDSU	SDSU	Opp.	Opp.	Opp.	San Diego State
Date	Opponent	Run	H Ti	me Elapsed	Scored	Scored	FGM-A	3FG-A	FTM-A	FGM-A	3FG-A	FTM-A	Points By:
Nov. 7	CAL STATE FULLERTON	13-0	2nd	3:43	18:44	15:01	5-8	2-3	1-2	0-3	0-3	0-0	Butler 5, Johnson 3, Trammell 3, Bradley 2
Nov. 11	BRIGHAM YOUNG	12-0	1 st	2:46	14:32	11:46	3-6	1-3	5-5	0-2	0-0	0-0	Parrish 5, LeDee 4, Trammell 3
Nov. 15	at Stanford	10-0	1 st	1:56	14:22	12:26	3-3	3-3	1-1	0-5	0-0	0-0	Parrish 4, Johnson 3, Butler 3
Nov. 23	#vs. Arkansas	11-0	1 st	5:03	9:47	5:44	3-5	0-1	5-7	0-6	0-3	0-0	Bradley 4, LeDee 4, Butler 3
Dec. 2	OCCIDENTAL	13-0	1st/2nd	3:35	0:59/1st	17:19/2nd	5-8	3-3	0-0	0-5	0-1	0-0	Bradley 6, Byrd 3, Johnson 2, Mensah 2
Dec. 5	TROY	11-0	2nd	6:14	10:24	4:10	4-8	2-3	1-1	0-9	0-1	0-0	Butler 3, Seiko 3, Arop 2, Bradley 2,
													Trammell 1
Dec. 12	KENNESAW STATE	11-0	1 st	3:30	11:03	7:33	4-9	1-7	2-2	0-5	0-2	0-0	Butler 5, Bradley 2, Johnson 2, Mensah 2
		10-0	2nd	2:36	14:16	11:40	2-2	0-0	6-6	0-4	0-2	0-0	LeDee 8, Trammell 2
Dec. 20	UC SAN DIEGO	11-0	1 st	4:23	18:18	13:55	5-7	1-2	0-0	0-4	0-2	0-0	Johnson 4, Buter 3, Bradley 2, Trammell 2
Dec. 28	*AIR FORCE	13-0	1 st	4:05	18:23	14:18	5-7	2-4	1-1	0-4	0-1	0-0	Johnson 5, Bradley 3, Trammell 2,
													Mensah 2
Jan. 10	*NEVADA	10-0	1 st	3:27	19:35	16:08	4-7	2-4	0-0	0-4	0-2	0-0	Johnson 5, Butler 3, Mensah 2
Caps den	otes home game. D - Game	what was p	olayed during	the day. # - M	aui Jim Maui I	nvitational (Lah	aina, Maui). @	- Jerry Colan	gelo Classic (P	hoenix, Ariz.).	* — Mountain	West Game.	+ - Mountain West Men's Basketball

Championship (Thomas & Mack Center; Las Vegas, Nevada).

# LARGEST LEADS/DEFICITS

LEADS AND DEFICITS	SEASON	MOUNTAIN WEST GAME	
SDSU Biggest Halftime Lead	30, vs. Occidental (12-2-22)	17, vs. Nevada* (1-10-23)	
SDSU Biggest Halftime Lead Lost	9, vs. Arkansas (11-23-22)		
SDSU Biggest Halftime Lead Lost in a Loss	9, vs. Arkansas (11-23-22)		
SDSU Biggest Halftime Deficit	10, vs. New Mexico* (1-14-23)	10, vs. New Mexico* (1-14-23)	
SDSU Biggest Halftime Deficit Overcome	10, vs. New Mexico* (1-14-23)	10, vs. New Mexico* (1-14-23)	
SDSU Biggest Halftime Deficit Overcome for Victory	6, at Colorado State* (1-18-23)	6, at Colorado State* (1-18-23)	
SDSU Biggest Lead	43, vs. Occidental (12-2-22)	22, vs. Nevada* (1-10-23)	
SDSU Biggest Lead Lost	13, vs. Arkansas (11-23-22)	8, at Wyoming* (1-7-23)	
SDSU Biggest Lead Lost in a Loss	13, vs. Arkansas (11-23-22)		
SDSU Biggest Deficit	21 vs. Arizona (11-22-22)	13, vs. New Mexico* (1-14-23)	
SDSU Biggest Deficit Overcome	16 vs. Arizona (11-22-22)	11, vs. New Mexico* (1-14-23)	
SDSU Biggest Deficit Overcome in a Victory	10 vs. Brigham Young (11-11-22)	9, at Colorado State* (1-18-23)	

# **MISCELLANEOUS STATISTICS**

	SDSU Team	Leader		Games With					Double-Doubles-	
SEASON	Points	Rebounds	Assists	10+ Pts	20+Pts	30+Pts	10+Rebs	10+Ast	Point/Reb.	Point/Ast
Cade Alger									· · · · ·	
Aguek Arop			1							
Jared Barnett										
Matt Bradley	9	3	5	12	3		1		1	
Triston Broughton										
Tyler Broughton										
Lamont Butler	2		4	8	1					
Miles Byrd										
Demarshay Johnson Jr.										
Keshad Johnson	1	5		7			1		1	
Cam Lawin										
Jaedon LeDee	2	4		4	1		1			
Nathan Mensah	1	10		3			2		1	
Micah Parrish	1	1	1	5						
Elijah Saunders		1	•							
Adam Seiko	1	1	1	3	1					
Darrion Trammell	3		15	10	3					
CAREER	SDSU Team Points		Assists	Games With 10+ Pts	20+Pts	 30+Pts	10+Rebs	10+Ast	Double-Doubles- Point/Reb.	
CAREER Cade Alger	SDSU Team Points	Leader Rebounds	Assists	Games With 10+ Pts	20+Pts	30+Pts	10+Rebs	10+Ast	Double-Doubles- Point/Reb.	Point/Ast
Cade Alger			Assists 4	10+ Pts	20+Pts	30+Pts	10+Rebs	10+Ast		
Cade Alger Aguek Arop		Rebounds			20+Pts	30+Pts	10+Rebs	10+Ast		
Cade Alger Aguek Arop Jared Barnett	Points	Rebounds 4	4	<b>10+ Pts</b> 4		30+Pts	10+Rebs 5	10+Ast		
Cade Alger Aguek Arop Jared Barnett Matt Bradley		Rebounds		10+ Pts	20+Pts 38			10+Ast	Point/Reb.	
Cade Alger Aguek Arop Jared Barnett Matt Bradley Triston Broughton	Points	Rebounds 4	4	<b>10+ Pts</b> 4				10+Ast	Point/Reb.	
Cade Alger Aguek Arop Jared Barnett Matt Bradley Triston Broughton Tyler Broughton	Points	Rebounds 4	4	10+ Pts 4 109				10+Ast	Point/Reb.	
Cade Alger Aguek Arop Jared Barnett Matt Bradley Triston Broughton Tyler Broughton Lamont Butler	Points 28	Rebounds 4	4	<b>10+ Pts</b> 4				10+Ast	Point/Reb.	
Cade Alger Aguek Arop Jared Barnett Matt Bradley Triston Broughton Tyler Broughton Lamont Butler Miles Byrd	Points 28	Rebounds 4	4	10+ Pts 4 109				10+Ast	Point/Reb.	
Cade Alger Aguek Arop Jared Barnett Matt Bradley Triston Broughton Tyler Broughton Lamont Butler Miles Byrd Demarshay Johnson Jr.	Points 28	Rebounds 4	4	10+ Pts 4 109 20				10+Ast	Point/Reb.	
Cade Alger Aguek Arop Jared Barnett Matt Bradley Triston Broughton Tyler Broughton Lamont Butler Miles Byrd Demarshay Johnson Jr. Keshad Johnson	Points 28 4	Rebounds 4 18	4 18 8	10+ Pts 4 109			5	10+Ast	Point/Reb.	
Cade Alger Aguek Arop Jared Barnett Matt Bradley Triston Broughton Tyler Broughton Lamont Butler Miles Byrd Demarshay Johnson Jr.	Points 28 4	Rebounds 4 18	4 18 8	10+ Pts 4 109 20			5	10+Ast	Point/Reb.	
Cade Alger Aguek Arop Jared Barnett Matt Bradley Triston Broughton Tyler Broughton Lamont Butler Miles Byrd Demarshay Johnson Jr. Keshad Johnson Cam Lawin Jaedon LeDee	Points 28 4 2 2 2 2 2 2 2 2 2 2 2 2 2 2 2 2 2	Rebounds           4           18           11	4 18 8	10+ Pts 4 109 20 19 12	38		5	10+Ast	Point/Reb.	
Cade Alger Aguek Arop Jared Barnett Matt Bradley Triston Broughton Tyler Broughton Lamont Butler Miles Byrd Demarshay Johnson Jr. Keshad Johnson Cam Lawin Jaedon LeDee Nathan Mensah	Points 28 4 2 2 2 2 2 2 2 2 2 2 2 2 2 2 2 2 2	Rebounds           4           18           11           4	4 18 8	10+ Pts 4 109 20 19 12 30	38		5 5 1	10+Ast	Point/Reb. 5	
Cade Alger Aguek Arop Jared Barnett Matt Bradley Triston Broughton Tyler Broughton Lamont Butler Miles Byrd Demarshay Johnson Jr. Keshad Johnson Cam Lawin Jaedon LeDee Nathan Mensah Micah Parrish	Points           28           4           2           2           2           7	Rebounds           4           18           11           4	4 18 8	10+ Pts 4 109 20 19 12	38 1 2		5 5 1 17	10+Ast	Point/Reb.	
Cade Alger Aguek Arop Jared Barnett Matt Bradley Triston Broughton Tyler Broughton Lamont Butler Miles Byrd Demarshay Johnson Jr. Keshad Johnson Cam Lawin Jaedon LeDee Nathan Mensah	Points           28           4           2           2           2           7	Rebounds           4           18           11           4	4 18 8	10+ Pts 4 109 20 19 12 30	38 1 2		5 5 1 17	10+Ast	Point/Reb.	

# **SEASON BESTS**

DUNKS	Season	Gm. High
(eshad Johnson	17	3
lathan Mensah	14	3
aedon LeDee	9	3 2 3
Aguek Arop	8	3
Demarshay Johnson Jr	2	2
Aicah Parrish	2	2
ijah Saunders	2	2
Ailes Byrd	2	1
.amont <sup>*</sup> Butler	1	1
Natt Bradley	<u>l</u>	1 5
TOTAL	58	5
TOP SCORING PERFORMANCES		
Aatt Bradley vs. *Air Force (12-28-22)		97
amont Butler at *Wyoming (1-7-23)		
Aatt Bradley at *IINIV (12-31-22)		
Aatt Bradley at *UNLV (12-31-22) Aatt Bradley vs. Arkansas (11-23-22)		
aedon LeDee vs. Brigham Young (11-11-22)		
Darrion Trammell at *UNLV* (12-31-22)		21
Darrion Trammell vs. Arizona (11-22-22)		21
Darrion Trammell vs. Brigham Young (11-11-22)		
dam Seiko vs. Occidental (12-2-22)		20
amont Butler at Colorado State* (1-18-23)		19
Aicah Parrish vs. Kennesaw State (12-12-22)		
Aatt Bradley vs. Troy (12-5-22)		
Aatt Bradley at *Wyoming (1-7-23)		
Darrion Trammell vs. UC San Diego (12-20-22)		
lathan Mensah vs. UC Irvine (11-29-22)		
Aatt Bradley vs. Ohio State (11-21-22)		
Darrion Trammell vs. Cal State Fullerton (11-7-22		

TOP REBOUNDING PERFORMANCES
Jaedon LeDee vs. UC San Diego (12-20-22) 12
Nathan Mensah at *UNLV (12-31-22)
Keshad Johnson at *Air Force (1-21-23) 10
Matt Bradley vs. *Nevada (1-10-23)         10           Nathan Mensah vs. Brigham Young (11-11-22)         10
Nathan Mensah vs. Brigham Young (11-11-22) 10
Jaedon LeDee at *Wyoming (1-7-23)
Nathan Mensah vs. Kennesaw State (12-12-22)
Nathan Mensah vs. Troy (12-5-22)
Jaedon LeDee vs. Saint Mary's (12-10-22)
Elijah Saunders vs. Occidental (12-2-22)
TOP ASSISTS PERFORMANCES
Matt Bradley vs. Occidental (12-2-22)
Matt Bradley at Colorado State* (1-18-23)
Miles Byrd vs. Occidental (12-2-22)
Lamont Butler at Stanford (11-15-22)
Darrion Trammell at Stanford (11-15-22)
Lamont Butler vs. Cal State Fullerton (11-7-22)
Matt Bradley vs. *New Mexico (1-14-23)
Darrion Trammell at *UNLV (12-31-22)
Darrion Trammell vs. *Air Force (12-28-22)
Darrion Trammell vs. UC Irvine (11-29-22)
TOP 3-POINT FG PERFORMANCES
Matt Bradley vs. *Air Force (12-28-22)6
Adam Seiko vs. Occidental (12-2-22)
Lamont Butler at *Wyoming (1-7-23)
Matt Bradley at *UNLV (12-31-22)
Darrion Irammell at *UNLV (12-31-22)
Darrion Trammell vs. UC San Diego (12-20-22)
Matt Bradley vs. Ohio State (11-21-22)

Darrion Trammell vs. Cal State Fullerton (11-7-22)

	TOP STEALS PERFORMANCES	
	Lamont Butler vs. Brigham Young (11-11-22)	6
	Lamont Butler vs. Kennesaw State (12-12-22)	4
I	Darrion Trammell at Stanford (11-15-22)	4
	Nathan Mensah vs. Brigham Young (11-11-22)	4
I	Lamont Butler vs. Cal State Fullerton (11-7-22)	4
I	Micah Parrish at Colorado State* (1-18-23)	
I	Darrion Trammell at Colorado State* (1-18-23)	
I	Keshad Johnson vs. *Nevada (1-10-23)	3
I	Darrion Trammell at *UNLV (12-31-22)	
I	Darrion Trammell vs. UC San Diego (12-20-22)	
I	Lamont Butler vs. UC Irvine (11-Ž9-22)	
I	Matt Bradley vs. Arkansas (11-23-22)	
I	Jaedon LeDee vs. Arizona (11-22-22)	
I	Darrion Trammell (11-22-22)	
I	Aquek Arop at Stanford (11-15-22)	3
I	Micah Parrish vs. Brigham Young (11-11-22)	
I	Darrion Trammell vs. Cal State Fullerton (11-7-22)	
I	· · · · · · · · · · · · · · · · · · ·	
I	GAMES MISSED	
I		,

#### Miles Byrd...... Cade Alger ...... Tyler Broughton. 5 3 Jared Barnett . 3 **Triston Broughton** 3 Aguek Arop .. Adam Seiko .. 2 Demarshay Johnson Jr... Darrion Trammell ..

\* - conference game. ^ - conference tournament game. red - career high

## **SEASON/CAREER HIGHS**

### **#0 • KESHAD JOHNSON**

	Season	Career
Points	13 at Air Force*, 1-21-23	15 vs. Wyoming*, 1-30-21
Rebounds	10 at Air Force*, 1-21-23	13 vs. San Jose State*, 2-8-21
Assists	2 - 4x; last: vs. Nevada*, 1-10-23	4 vs. UC San Diego, 12-22-21
Steals	3 vs. Nevada*, 1-10-23	3 - 3x; last: vs. Nevada*, 1-10-23
Blocked Shots	1 - 8x; last: at Air Force*, 1-21-23	3 - 2x; last: at Nevada*, 3-5-22
Minutes	35:16 vs. Arkansas, 11-23-22	42:06 vs. Fresno State*, 3-3-22
10+ Scoring Games	7 times (4-3)	19 times (16-3)
10+ Rebounding Games	1 time (1-0)	5 times (5-0)
Double-Doubles	1 time (1-0)	3 times (3-0)

#### #2 • ADAM SEIKO

	Season	Career
Points	20 vs. Occidental, 12-2-22	20 vs. Occidental, 12-2-22
Rebounds	5 vs. Ohio State, 11-21-22	7 at UNLV*, 1-1-22
Assists	3 at Wyoming* (1-7-23)	5 - 2x; last: vs. San Jose State*, 2-8-21
Steals	2 vs. Troy (12-5-22)	3 vs. Jackson State, 11-27-18
Blocked Shots		1 at New Mexico*, 2-5-19
Minutes	28:52 at Wyoming* (1-7-23)	38:06 at UNLV*, 1-1-22
20+ Scoring Games	1 time (1-0)	
10+ Scoring Games	3 times (2-1)	12 times (10-2)

#### **#3 • MICAH PARRISH**

	Season	Career
Points	19 vs. Kennesaw State, 12-12-22	20 - 3x; last Wright State#, 3-3-22
Rebounds	6 vs. UC San Diego, 12-20-22	12 - 3x; last: at West Virginia#, 11-9-21
Assists	2 - 3x; last: at Air Force*, 1-21-23	4 - 5x; last: at Robert Morris#, 2-11-22
Steals	3 - 2x; last: at Colorado State*, 1-18-23	4 - 7x; last: vs. IUPUI#, 3-1-22
Blocked Shots	2 vs. UC San Diego, 12-20-22	2 - 5x; last: vs. UC San Diego, 12-20-22
Minutes	29:45 at Colorado State*, 1-18-23	48:09 at Milwaukee#, 2-20-21
20+ Scoring Games		3 times (1-2)
10+ Scoring Games	5 times (4-1)	38 times (21-17)
10+ Rebounding Games		5 times (0-5)
Double-Doubles		4 times (0-4)

### **#4 • JARED BARNETT**

	Season	Career
Points	3 vs. Occidental, 12-2-22	3 vs. Occidental, 12-2-22
Rebounds	2 vs. Occidental, 12-2-22	2 vs. Occidental, 12-2-22
Assists	2 vs. Kennesaw State, 12-12-22	vs. Kennesaw State, 12-12-22
Steals	1 vs. Occidental, 12-2-22	1 - 6x; last: vs. Occidental, 12-2-22
Blocked Shots		
Minutes	11:13 vs. Occidental, 12-2-22	11:13 vs. Occidental, 12-2-22

### **#5 • LAMONT BUTLER**

	Season	Career
Points	23 at Wyoming* (1-7-23)	23 at Wyoming* (1-7-23)
Rebounds	4 - 2x; last: vs. Occidental, 12-2-22	6 - 3x; last: vs. Creighton, 3-17-22
Assists	6 - 2x; last: at Stanford, 11-15-22	6 - 3x; last: at Stanford, 11-15-22
Steals	6 vs. Brigham Young, 11-11-22	6 vs. Brigham Young, 11-11-22
Blocked Shots	1 - 2x; last: vs. UC Irvine, 11-29-22	1 - 7x; last: vs. UC Irvine, 11-29-22
Minutes	33:51 at Colorado State*, 1-18-23	35:16 at San Jose State*, 2-9-22
20+ Scoring Games	1 time (1-0)	1 time (1-0)
10+ Scoring Games	8 times (7-1)	20 times (16-4)

#### **#11 • DEMARSHAY JOHNSON JR.**

	Season	Career
Points	8 vs. Occidental, 12-2-22	8 vs. Occidental, 12-2-22
Rebounds	3 vs. Occidental, 12-2-22	3 vs. Occidental, 12-2-22
Assists	1 vs. Occidental, 12-2-22	1 vs. Occidental, 12-2-22
Steals		
Blocked Shots	1 vs. Occidental, 12-2-22	1 vs. Occidental, 12-2-22
Minutes	13:54 vs. Occidental, 12-2-22	13:54 vs. Occidental, 12-2-22
10+ Scoring Games		

### **#12 • DARRION TRAMMELL**

	Season	Career
Points	21 - 3x; last: at UNLV*, 12-31-22	39 vs. Abilene Christian+, 3-11-22
Rebounds	6 at UNLV*, 12-31-22	8 vs. Utah Valley+, 1-12-22
Assists	6 - 2x; last: at Colorado State* (1-18-	23) 13 vs. Portland+, 12-30-20
Steals	4 at Stanford, 11-15-22	6 - 3x; last: at Stanford, 11-15-22
Blocked Shots	1 vs. Air Force*, 12-28-22	2 vs. CSUN+, 11-30-20
Minutes	35:46 vs. Troy (12-5-22)	41 at Cal Baptist+, 1-17-22
20+ Scoring Games	3 times (2-1)	25 times (14-11)
10+ Scoring Games	10 times (8-2)	59 times (40-19)
10+ Assist Games		1 time (1-0)
Double-Doubles		1 time (1-0)

#### #13 • JAEDON LeDEE

	Season	Career
Points	23 vs. Brigham Young, 11-11-22	23 vs. Brigham Young, 11-11-22
Rebounds	12 vs. UC San Diego, 12-20-22	12 vs. UC San Diego, 12-20-22
Assists	3 - 3x; last: vs. UC San Diego, 12-20-22	3 - 3x; last: vs. UC San Diego, 12-20-22
Steals	3 vs. Arizona, 11-22-22	3 - 2x; last: vs. Arizona, 11-22-22
Blocked Shots	1 - 4x; last: vs. New Mexico*, 1-14-23	4 vs. Purdue Fort Wayne@, 11-11-18
Minutes	28:35 vs. Brigham Young, 11-11-22	24 vs. UC Irvine&, 11-21-19
20+ Scoring Games	1 time (1-0)	2 times (1-1)
10+ Scoring Games	4 times (4-0)	12 times (8-4)
10+ Rebounding Games	1 time (1-0)	1 time (1-0)

#### #14 • CADE ALGER

	Season	Career
Points	3 - 2x; last: vs. Occidental, 12-2-22	6 vs. Wyoming, 1-30-21
Rebounds	2 vs. Occidental, 12-2-22	2 - 2x; last: vs. Occidental, 12-2-22
Assists		
Steals		1 - 2x; last: vs. Long Beach State, 11-30-21
Blocked Shots		1 vs. UNLV, 1-24-22
Minutes	5:08 vs. Occidental, 12-2-22	5:08 vs. Occidental, 12-2-22
10+ Scoring Games		

#### **#20 • MATT BRADLEY**

	Season	Career
Points	27 vs. Air Force*, 12-28-22	30 at Wyoming*, (2-28-22)
Rebounds	10 vs. Nevada*, 1-10-23	10 - 5x; last: vs. Nevada*, 1-10-23
Assists	8 vs. Occidental, 12-2-22	8 vs. Occidental, 12-2-22
Steals	3 - 2x; last: at UNLV*, 12-31-22	4 vs. Colorado~, 3-13-19
Blocked Shots	2 vs. UC San Diego, 12-20-22	2 - 3x; last: vs. UC San Diego, 12-20-22
Minutes	35:29 - 2x; last: at UNLV*, 12-31-22	42 vs. Washington~, 1-11-20
20+ Scoring Games	3 times (2-1)	38 times (21-17)
10+ Scoring Games	12 times (9-3)	109 times (54-55)
10+ Rebounding Games	1 time (1-0)	5 times (3-2)
Double-Doubles	1 times (1-0)	5 times (3-2)

#### **#21 • MILES BYRD**

	Season	Career
Points	8 vs. Occidental, 12-2-22	8 vs. Occidental, 12-2-22
Rebounds	1 - 2x; last: vs. UC San Diego, 12-20-22	1 - 2x; last: vs. UC San Diego, 12-20-22
Assists	6 vs. Occidental, 12-2-22	6 vs. Occidental, 12-2-22
Steals	1 - 2x; last: vs. Kennesaw St., 12-12-22	1 - 2x; last: vs. Kennesaw St., 12-12-2
Blocked Shots		
Minutes	19:35 vs. Occidental, 12-2-22	19:35 vs. Occidental, 12-2-22
10+ Scoring Games		

#### **#25 • ELIJAH SAUNDERS**

	Season	Career
Points	6 vs. Kennesaw State, 12-12-22	6 vs. Kennesaw State, 12-12-22
Rebounds	8 vs. Occidental, 12-2-22	8 vs. Occidental, 12-2-22
Assists	3 - 2x; last: vs. Kennesaw St., 12-12-22	3 - 2x; last: vs. Kennesaw St., 12-12-22
Steals		
Blocked Shots	1 vs. Occidental, 12-2-22	1 vs. Occidental, 12-2-22
Minutes	24:58 vs. Occidental, 12-2-22	24:58 vs. Occidental, 12-2-22
10+ Scoring Games		

\* - Mountain West game; ^ - Mountain West Tournament game; ~ - at California; # - at Oakland; @ - at Ohio State; + - at Seattle U; & - at TCU

# **SEASON/CAREER HIGHS**

### #31 • NATHAN MENSAH

	Season	Career
Points	18 vs. UC Irvine, 11-29-22	19 vs. UC San Diego, 12-22-21
Rebounds	11 at UNLV*, 12-31-22	15 at Arizona State, 12-10-20
Assists	2 - 3x; last: vs. Nevada*, 1-10-23	4 vs. San Jose State*, 3-2-19
Steals	4 vs. Brigham Young, 11-11-22	5 vs. New Mexico*, 1-31-22
Blocked Shots	4 vs. Ohio State, 11-21-22	6 vs. Saint Mary's, 12-22-20
Minutes	30:38 vs. Troy (12-5-22)	34:12 vs. Utah State*, 2-15-22
10+ Scoring Games	3 times (3-0)	30 times (26-5)
10+ Rebounding Games	2 time (2-0)	17 times (15-2)
Double-Doubles	1 time (1-0)	7 times (6-1)

### #33 • AGUEK AROP

Season	Career
12 at UNLV*, 12-31-22	14, at Air Force*, 1-22-21
5 - 2x; last: at UNLV*, 12-31-22	8 - 3x; last: at Colorado State*, 2-4-22
4 vs. Saint Mary's, 12-10-22 2	4 vs. Saint Mary's, 12-10-22
3 at Stanford, 11-15-22	4 - 2x; last:: at UNLV*, 1-1-22
1 - 2x; last: vs. Saint Mary's, 12-10-22	2 - 8x; last: at Wyoming* (2-28-22)
28:09 vs. Arkansas, 11-23-22	30:34 vs. Creighton, 3-17-22
1 time (1-0)	6 times (5-1)
	12 at UNLV*, 12-31-22 5 - 2x; last: at UNLV*, 12-31-22 4 vs. Saint Mary's, 12-10-22 2 3 at Stanford, 11-15-22 1 - 2x; last: vs. Saint Mary's, 12-10-22 28:09 vs. Arkansas, 11-23-22

\* - Mountain West game; ^ - Mountain West Tournament game

# **MISCELLANEOUS STATISTICS**

#### San Diego State's Record When...

Catonory	2022-23	Dutcher	SDSU Strogk	Noto
Category Home	Season 9-1	<b>Era</b> 76-10	Streak Lost 1	Note SDSU is 32-2 in its last 34, 50-5 in its last 55 and 59-6 in its last 65 home games; 16-game homecourt win streak snapped vs. New Mexico (1-14-23)
Away	5-0	36-21	Won 7	SDSU is S2-2 in its last 35, 50-3 in its last 52 and 57-6 in its last 65 nome games, Aztecs are 88-40 in last 128 road games vs. non-AP top 25 teams.
Neutral	1-3	21-13	Lost 3	Aztecs have won 54 of the last 84 games at neutral sites (54-30); Won four of last nine meetings with AP Top 25 teams
Scoring First	10-2	93-22	Won 1	SDSU is 210-56 in its last 266 games in which it has scored first. Last loss: vs. New Mexico (1-14-23)
Opponent Scores First Leading at Half	<u>5-2</u> 12-1	41-22	Won 4 Won 9	SDSU is 30-10 in its last 40 and 112-48 in its last 160 games in which the opponent has scored first SDSU is 47-3 in its last 50; 85-6 in its last 91 and 179-22 in its last 201 games when ahead at half; 143-9 in last 152 at home when leading at half
Frailing at Half	3-2	16-27	Won 1	SDSU is 47-3 in the last 59, 60-6 in its last 77 that 177-22 in its last 201 games when aread at han, 143-7 in last 152 at home when reduing at han SDSU is 21-38 the last 59 times trailing at the half and 46-67 since the start of '10-11
Tied at Half	0-1	1-3	Lost 1	SDSU is 8-6 in last 14 games that have been tied at half
Leading with 5:00 Left	11-1	121-9	Won 8	Won 374 of last 388; 164-game win streak snapped vs. Boise (2-27-16); Last loss before 164-game win streak: at WYO (1-9-10); 37-game streak snapped vs. Creighton (3-17-22)
Trailing with 5:00 Left Tied with 5:00 Left	4-3	<u>10-32</u> 3-3	Won 1 Lost 2	SDSU is 17-75 in its last 92; Last wins: at Colorado State (1-19-23), at Wyoming (1-7-23), vs. UC Irvine (11-29-22), vs. Brigham Young (11-11-22), vs. Fresno State (3-4-22) SDSU is 6-6 in last 12 outinas
In Overtime	1-1	3-3	Won 1	SDSU is 0-0 in its 1/2 doilings SDSU is 24-4 in its last 28 in OT; Last loss: vs. Arkansas (11-23-22); Won last nine OT home games
SDSU Outrebounds Opp.	13-1	98-11	Won 8	SDSU is 50-2 in its last 52; 67-3 in its last 70; 129-18 in its last 147 and 239-37 in its last 276 games
DSU is Outrebounded	2-3	30-33	Lost 3	SDSU is 20-18 in its last 38 and 70-63 in its last 133 games when outrebounded; Last win: at Stanford (11-15-22)
DSU Commits Fewer TOs	11-2	93-18	Won 7	SDSU is 65-12 in its last 77 and 138-25 in its last 163 when committing fewer turnovers. Last loss: vs. Arkansas (11-23-22)
Opp. Commits Fewer TOs SDSU More FT Attempts	3-1 12-1	<u>29-22</u> 87-8	Won 3 Won 10	SDSU is 92-56 in its last 148 games when committing more turnovers; Last win: at Air Force (1-21-23) SDSU is 58-3 in its last 61 and 225-33 in its last 258 games in the category. Last loss: vs. Arizona (11-22-22)
Dop. More FT Attempts	3-3	43-31	Lost 1	SDSU is 36-62 in its last 148 games in this category. Last win: at Wyoming (1-7-23)
SDSU Shoots Better than Opp.	11-1	112-8	Won 8	SDSU is 30-2 in last 32; 84-4 in last 88; 114-8 in last 122; 274-18 in last 292 with higher FG pct. Last loss: vs. Arkansas (11-23-22)
Opp. Shoots Better than SDSU SDSU Shoots 50% or Better	4-3	21-36	Won 2	SDSU is 55-84 since the start of '10-11 when the opponent has a higher FG pct.; Last win: at Air Force (1-21-23)
5DSU Shoots 50% or Better 5DSU Shoots Between 40-50%	7-0	<u>50-1</u> 61-21	Won 38 Won 1	70-game win streak snapped at California (12-8-18). Have won 94 straight at home when FG pct. >= 50.0 pct. (last loss: UNLY, 1-26-02)
SDSU Shoots 40% or Less	<u>6-3</u> 2-1	22-22	Won 1 Won 2	Since March 3, 2010, SDSU is 156-39 overall and 83-11 at home SDSU is 164-31 when shooting 38.9 pct. or better (since Jan. 31, 2015); SDSU is 124-8 since Feb. 22, 2012, at home, when shooting at least 38.9 pct.
	4-1		ATON L	
Opp. Shoots 50% or Better	1-1	3-12	Won 1	Last win: at Wyoming (1-7-23)
Dpp. Shoots Between 40-50%	8-2	45-23	Won 2	Last loss: vs. New Meixco (1-14-23); Last win: at Air Force (1-21-23)
Opp. Shoots 40% or Less	6-1	86-9	Won 5	SDSU is 64-6 in last 70; 295-39 in last 334 times the opponent has shot 40 pct. or less; Last loss: vs. Arkansas (11-23-22)
Opp. Shoots 35% or Less	3-0	40-2	Won 4	Had won 35 straight until vs. Boise State (1-22-22); Prior last loss in the category was at CSU (2-25-17); SDSU 37-1 in last 38 gms. at Viejas dating back to 12-18-15 (GCU)
DSU Bench Outscores Opp.	12-3	85-21	Won 2	SDSU is 64-13 in its last 77 and 212-45 in this category since the beginning of the 2010-11 season; Aztecs are 180-41 in last 221 games
pp. Bench Outscores SDSU	3-1	46-22	Won 3	SDSU is 102-56 in this category since the beginning of the 2010-11 season
SDSU Scores Less Than 60		2-16	Lost 1	SDSU is 25-44 in its last 69 games when scoring less than 60 points; Last win: vs. Fresno State (3-10-22), snapped 9-game losing streak
DSU Scores At Least 60 & Less Than 7		36-18	Lost 1	SDSU is 92-41 in its last 133 games. Last loss: vs.New Mexico (1-14-23); 69-4 since March 15, 2019
SDSU Scores Between 70-79 SDSU Scores Between 80-89	<u> </u>	<u>49-7</u> 32-3	Won 5 Won 25	SDSU is 51-7 in last 58, 138-15 in its last 153 when scoring 70-79; 31-game win streak snapped vs. Arizona (11-22-22); 50-3 at home in last 53 SDSU is 53-5 in its last 58 games when scoring between 80-89 points
SDSU Scores Between 90-99	1-0	14-0	Won 25 Won 29	The Aztecs have won 29 straight games and are 39-2 since 1999-2000 when scoring 90+ points
SDSU Scores 100+		1-0	Won 27	The Aztes have won 27 straight games when reaching triple digits. SDSU is 4-0 in games where it has scored 100+ points since the 1999-2000 season.
Opp. Scores Less Than 50	1-0	14-1	Won 3	SDSU is 18-1 in last 19; 67-4 in last 71 in this category (losses: at UW, 12-7-14; vs. Wyo., 3-14-15; Little Rock, 11-21-15; vs. Boise 1-22-22)
Opp. Scores Less Than 60	6-0	72-7	Won 6	SDSU is 81-7 in its last 88 games in the category; Last loss: vs. Boise State (3-12-22) SDSU is 136-4 the last 140 home games when holding the opponent to 60 points or less (last loss: vs. Boise State, 1-22-22)
Opp. Scores Between 50-59	4-0	55-5	Won 4	SDSU is 136-4 the last 140 nome games when notaing the opponent to bu points or less (last loss; vs. Boise state, 1-22-22) SDSU is 55-5 in its last 60 games and 95-13 in last 108 games in this category
Opp. Scores Between 60-69	5-1	41-9	Won 3	SDSU is 25-3 in the last of games and 75-13 in tast for games in this category since the start of 2010-11.
Opp. Scores Between 70-79	4-2	20-14	Won 1	SDSU is 36-35 in its last 71 games when allowing between 70-79 points
Opp. Scores Between 80-89	0-1	1-11	Lost 5	SDSU is 3-16 since the beginning of the 2010-11 season in this category.
Opp. Scores Between 90-99		0-3	Lost 3	SDSU snapped a 24-game losing streak in the category by winning at TCU (3-3-12)
Opp. Scores 100+			Lost 9	The Aztecs are 0-3 in this category since the 1999-2000 season.
Nearing Black	4-1	44-27	Won 4	SDSU is 30-10 in last 40 and 87-58 in its last 145 in the black uniforms; Last worn at home: vs. Air Force (2-12-22)
Wearing Alternate Black (Red Writi		16-4	Won 4	Worn for first time of season at Colorado State (1-18-23) and again at Air Force (1-21-23), both wins
Vearing Red	g, 20	2-0	Won 3	Aztecs are 17-5 in their last 22 when wearing red since the start of 2010-11; Last worn: vs. Nevada (1-18-20)
Vearing White	10-2	82-16	Lost 1	53-7 in last 60; Last worn on the road at Stanford (11-15-22); Last neutral: vs. Arkansas (11-23-22); 15-game win streak ended vs. Utah State (3-7-20)
Wearing Retro White		3-1	Won 2	Wore vs. USD and vs. No. 2/3 Kansas in 2015-16; vs. Alabama State, Wyoming, Air Force in 2016-17; vs. Georgia and California, USU, CSU in 2017-18
Wearing Retro White Shorts		7-0	Won 7	Debuted vs. Colorado State (1-4-21)
Vearing Camouflage			Lost 1	SDSU lost to No. 9/9 Syracuse (11-11-12)
Vearing Pewter Gray Vearing Turquoise	1-1	6-1	Won 2 Lost 1	Uniforms made its debut vs. USD (12-15-12); Also worn against UNLV (1-16-13), FS (2-9-13), BSU (3-13-13) Made its debut vs. Bakersfield (11-20-14); Also vs. SD Christian (11-18-15), vs. Savannah St. (11-28-16), vs. McNeese (11-17-17), vs. Jackson St. (11-27-18),
veuring iorquoise	1-1	0-1	LUSI I	vs. Tennessee State (11-25-19), vs. UC Irvine (11-27-20), vs. UT Arlington (11-20-21), vs. UC Irvine (11-29-22), vs. Saint Mary's (12-10-22)
Dn Monday	4-0	11-1	Won 10	Aztecs are 23-3 on Monday since the beginning of 2010-11. Last loss: vs. (1/1) Duke (11-19-18)
Dn Tuesday	4-1	23-7	Won 3	SDSU is 55-14 in its last 69 games played on Tuesday. Last loss: vs. Arizona (11-22-22)
Dn Wednesday	2-1	23-7	Won 2	SDSU is 38-11 in last 49 and 68-19 in its last 87 games played on Wednesday Arteer played just 47 Thursday armse jines the start of the 2010 11 concep
Dn Thursday Dn Friday	2-0	17-3 16-5	Lost 1 Won 4	Aztecs played just 42 Thursday games since the start of the 2010-11 season. SDSU is 38-10 in its last 48 games played on the day
211 1 1 1 U U V	3-2	37-20	Won 1	SDSU is 36-10 in its last 40 games played on hite day SDSU is 91-44 in its last 135 games played on Saturday. Seven-game win streak snapped vs. UNLV (2-22-20)
	02	7-1	Won 7	The Aztecs have played only 28 Sunday games since the beginning of the 2010-11 campaign (20-8)
On Saturday				
On Saturday				
Dn Saturday Dn Sunday n November	5-2	30-8	Won 1	SDSU is 64-17 in November since the beginning of the 2010-11 campaign
Dn Saturday Dn Sunday In November In December	6-1	24-8	Won 4	The Aztecs are 68-17 in their last 85 games played in December. Last loss: vs. Saint Mary's (12-10-22)
On Saturday On Sunday In November In December In January In February				SDSU is 64-17 in November since the beginning of the 2010-11 campaign The Azters are 68-17 in their last 85 games played in December. Last loss: vs. Saint Mary's (12-10-22) SDSU is 60-20 in last 80 and 76-24 in last 100 January games SDSU is 58-20 in its last 78 games played during the month