

SAN DIEGO STATE BASKETBALL

2017-18 MEN'S BASKETBALL GAME NOTES

Mike May, Senior Associate Athletics Director of Communications and Media Relations 🔶 E-Mail: mmay@mail.sdsu.edu 🔶 Office: 619.594.5547 🔶 Cell: 619.957.8372 Darin Wong, Assistant Athletics Director of Media Relations 🔶 E-Mail: dwong@mail.sdsu.edu 🔶 Office: 619.594.5548 🔶 Cell: 310.489.2378

GAME INFORMATION

Date / Time: Friday, Nov. 10 / 7 p.m. PT

Site: Steve Fisher Court at Viejas Arena (12,414) / San Diego, Calif. Television: None

Talent: N/A

SDSU Radio: 101.5 KGB / XTRA 1360

Talent: Ted Leitner (play by play), Jon Schaeffer (pre, half, post) Live Stats: GoAztecs.com

Series vs. San Diego Christian: San Diego State leads, 7-0

Streak: San Diego State, W7

at San Diego: San Diego State leads, 7-0

at Santee: N/A

Neutral: N/A

First Meeting: Nov. 26, 2010: SDSU - W, 88-69 at Viejas Arena Last Meeting: Nov. 16, 2016: SDSU - W, 81-58 at Viejas Arena Dutcher vs. San Diego Christian: First Meeting

SCHEDULE / RESULTS

Date	SDSU	Opp.	Opponent (TV/Stream)	lime / Result
N.2			UC San Diego - Exhibition	W, 98-79
N.10			San Diego Christian	7 p.m. PT
N.14			at Arizona State (Pac-12 Networks)	7 p.m. MT
N.17			McNeese State (FOX Sports San Diego)	7:30 p.m. PT
N.20			Eastern Illinois (FOX Sports San Diego)	7:30 p.m. PT
N.23			#vs. Sacramento State (ESPNU)	10 p.m. PT
N.24			#vs. TBD (espn2/3)	4 or 6 p.m. PT
N.26			#vs. TBD (ESPN Networks)	TBD
N.30			at San Diego (FOX Sports West)	8 p.m. PT
D.3			Bradley (Mountain West Network on STADIUM) 3 p.m. PT
D.9			California (CBS Sports Network)	2 p.m. PT
D.21			Gonzaga (CBS Sports Network)	7 p.m. PT
D.27			*at Wyoming (ESPN3)	7 p.m. MT
D.30			*Utah State (ESPN3)	7 p.m. PT
J.2			*at Colorado State (CBS Sports Network) 7 p.m. MT
J.9			*San José State (CBS Sports Network)	8 p.m. PT
J.13			*at Boise State (ESPN2)	8 p.m. MT
J.17			*Fresno State (ESPNU/3)	8 p.m. PT
J.20			*at New Mexico (CBS Sports Network)	5 p.m. MT
J.24			*Colorado State (CBS Sports Network)	8 p.m. PT
J.27			*at UNLV (CBS Sports Network)	7 p.m. PT
F.3			*Air Force (espnu/3)	5 p.m. PT
F.6			*at Fresno State (CBS Sports Network)	8 p.m. PT
F.10			*at Nevada (ESPN2)	5 p.m. PT
F.14			*Wyoming (CBS Sports Network)	8 p.m. PT
F.17			*UNLV (CBS Sports Network)	1 p.m. PT
F.21			*at Air Force (CBS Sports Network)	7:30 p.m. MT
F.24			*at San José State (ESPNU/3)	7 p.m. PT
F.27			*Boise State (CBS Sports Network)	8 p.m. PT
M.3			*Nevada (CBS Sports Network)	7 p.m. PT
M.7-10)		+at MW Championship (TBD)	TBD

- Wooden Legacy (Titan Gym; Fullerton, Calif.); * - Mountain West game; + - Mountain West Championship (Thomas & Mack Center; Las Vegas, Nev.)

GAME



Record: 0-0 (0-0 Mountain West) Head Coach: Brian Dutcher Career Record: 0-0 (1st Season), Record at San Diego State: Same

SAN DIEGO CHRISTIAN HAWKS

Head Coach: Edgar Mendez Career Record: 25-54 (4th Season), Record at San Diego Christian: Same

NEWS AND NOTES

- Game No. 1 of the Brian Dutcher era begins when San Diego State plays host to San Diego Christian. The Aztecs are entering their 97th season of men's basketball and the 48th of in their Division I history.
- SDSU has won four straight season openers and 11 of the last 12 lidlifters. The one hiccup came in 2012-13 opener when San Diego State fell to No. 9/9 Syracuse on the USS Midway.
- The Aztecs have won 11 straight season-opening games against unranked teams, a streak that dates back to the 2005-06 campaign. SDSU's last loss to an unranked foe on opening night occurred on Nov. 19, 2004, when it was on the wrong end of an 80-72 double-overtime score. SDSU has also won seven straight openers that have taken place at home.
- Dutcher will look to become the third consecutive SDSU head coach to win in his debut, following in the footsteps of Fred Trenkle in 1994-95, and the recently retired Steve Fisher in 1999-2000. Dutcher was alongside Fisher 19 seasons ago when he helped the Aztecs defeat UC Riverside, 73-57.
- Although new to head coaching at SDSU. Dutcher is no stranger to the University or the program. The 19th-year Aztec coach has experienced 386 victories and 10 Mountain West championships while atop Montezuma Mesa.
- The Aztecs go into the season opener with a 62-6 record in their last 68 games vs. California schools and 50-1 in their last 50 vs. non-league California teams (50-0 in last 50 in games played indoors).
- San Diego State has faced San Diego Christian in each of the last seven years, but has never opened the season with them. In seven victories, the Aztecs have won by an average of 27.3 points.
- SDSU enters the game with the Hawks having played just one exhibition, a 98-79 decision over UC San Diego last Thursday night at Viejas Arena. San Diego State had six players score in double figures, shot 60.7 percent from the floor, including 53.8 percent from the three-point arc (7-13), and committed just six turnovers.
- Senior guard Trey Kell, a preseason all-Mountain West selection, led the Aztecs in the exhibition with a team-high 14 points, seven rebounds and game-high seven assists. Starting backcourt teammate and junior transfer Devin Watson added 13 points in his first action in an SDSU uniform.
- A pair of freshman enjoyed strong first showings in the game vs. the Tritons. Redshirt freshman forward Jalen McDaniels registered 10 points and a game-high eight rebounds, and true freshman Matt Mitchell posted 13 points and a game-high two steals. Both came off the bench and played more than 20 minutes (Mitchell - 22, McDaniels - 21).
- Returning starters Malik Pope and Jeremy Hemsley also had solid showings vs. UCSD. Pope, a senior, turned in 11 points on 4-of-7 shooting and six boards, while Hemsley made five of his seven attempts from the floor and also finished with 11 points.
- Last month, San Diego State was picked to finish second in the MW's preseason media poll. SDSU earned 229 points and two firstplace votes and trailed only Nevada (257 points; 19 first-place votes). The Aztecs, however, were ahead of third-place Boise State (211; 2), fourth-place Fresno State (188) and fifth-place Colorado State (154). The remaining first-place tally went to UNLY, which was predicted to finish in sixth (138). The rest of the poll: Wyoming (7th; 133), Utah State (8th; 102), New Mexico (9th; 93), San José State (10th; 41), Air Force (11th; 38).

CONSECUTIVE 19-WIN SEASONS

seasons entering 2017-18.

School

Kansas Duke

Gonzaga

Louisville

Wisconsin

VCU

Akron

North Carolina

Michigan State 13

Below is a list of the longest active 19-win

No. School

Belmont

34

21

20

16

16

15

14

13

No.

12

San Diego State 12

Brigham Young 12

CLASS OF THE MOUNTAIN WEST

Below is a list of the most men's basketball conference championships (regular season and tournament) won by current Mountain West institutions entering 2017-18.

School	No.	School	No.
San Diego Sta	te 10	Colorado State	1
New Mexico	8	Fresno State	1
UNLV	4	San José State	0
Wyoming	3	Utah State	0
Nevada	2		
Air Force	1		
Boise State	1		

BEST RECORD SINCE '10-11

Below is a list of the highest winning percentages since the beginning of 2010-11.

School	W-L	Pct.
Gonzaga	212-40	84.1
Wichita State	208-43	82.9
Kansas	214-45	82.6
Kentucky	214-50	81.1
Arizona	204-51	80.0
Duke	203-51	79.9
Louisville	196-57	77.5
North Carolina	202-61	76.8
Saint Mary's	182-55	76.8
San Diego State	188-60	75.8



1

Diego Christian Nov. 10, 2017	2017-18 Record	Diego State Aztecs d: 0-0; 0-0 MW Berths in Last 12 Years, 10-Time MW Champions	 The Azters have won at least 19 games 12 straight years, which is tied for the 10th-longest active streak in the nation. San Diego State has advanced to postseason play in 11 of the last 12 seasons (2006 NCAA, 2007-09 NIT, 2010-15 NCAA, 2016 NIT). Trends: Trends: SDSU is 10th nationally in winning percentage since ning of 2010-11, trailing Gonzaga, Wichita State, K tucky, Arizona, Duke, Louisville, North Carolina and S straight games when s percent or better from the field. 	Kansas, Ken- Saint Mary's.
San Diego (Nov. 1	0	Devin Watson Guard, 6-1, 172, JrTR Oceanside, Calif. (San Francisco)	PPG RPG APG FG 3FG FT 6-17 as a sophomore in 2015-16 2016 all-West Coast Con team selection Sixth-highest scoring sophomore in 2015-16 Scored in double figures 29 of 30 games in 2 W 2015-16 Scoreer in double figures 29 of 30 games in 2 <t< th=""><th>nference first Division I in 2015-16 (42 against 148 CSD (exh.).</th></t<>	nference first Division I in 2015-16 (42 against 148 CSD (exh.).
vs. S	2	Adam Seiko Guard, 6-3, 195, FrHS Boston, Mass. (Sierra Canyon HS (Calif.))	PPG RPG APG FG 3FG FT 6-17 points, 3.2 rebounds, 2.0 assists, 1.6 steals as a seni W Canyon High Sierra Canyon went 27-3, and was rank areer Highs: Points: California and No. 15 nationally his senior year Known ing opposing team's best perimeter player in high sch Assists:	ior at Sierra ked No. 5 in n for defend- 100l Strong CSD (exh.).
	3	Trey Kell Guard, 6-4, 216, Sr3L San Diego, Calif. (St. Augustine HS)	PPG RPG APG FG 3FG FT 6-17 13.1 4.9 2.9 37.8 26.8 76.6 W 12.8 5.3 2.8 37.3 25.4 71.4 areer Highs: Points: 27 vs. Fresno State (1-19-16) Rebounds: 12 vs. Air Force (3-1-17) Assists: 7 - two times Norce (3-1-17) Assists: 7 - two times Areaged 6.7 rebounds the last two months or last year (12 games) 14 pts., 7 rebs., 7 ast. vs. UCSD (100)	w/10+ pts ess 55x Av- 1 assists (2.9) of the season (exh.).
TES	5	Jalen McDaniels Forward, 6-10, 195, FrRS Federal Way, Wash. (Federal Way HS)	PPG RPG APG FG 3FG FT Named the preseason MW Co-Freshman of the Year last season last year, but played in both exhibitions 4-star player last year, but played in both exhibitions with year 4-star player last year, but player last year, bu	by Scout and Led his high as a senior in nior All-state
PLAYER NOTES	10	Max Montana Forward, 6-9, 210, Jr1L Calabasas, Calif. (Indiana)	PPG RPG APG FG 3FG FT Started 10 of 29 games last year, his first at SDSU 32 6-17 7.7 3.8 0.4 36.4 34.7 81.0 W 7.5 3.9 0.5 37.5 36.9 78.3 areer Highs: Points: 21 vs. Boise State (3-9-17) Rebounds: 9 - two times Assists: 2 - four times Not times Not times	ist year Ca- season (2nd career dou- ecs in scoring
YER	11	Matt Mitchell Foward, 6-6, 230, FrHS Riverside, Calif. (Roosevelt HS)	PPG RPG APG FG 3FG FT A three-star signee, according to Rivals and Scout Name 6-17 Enterprise's HSGametime Boys Basketball Player of the Y W 17 Helped his high school win its first league title, cap areer Highs: Points: <u>Rebounds:</u> Assists: Assists:	/ear in 2016- pture the CIF ite Division I ebounds, 3.0
PLA	20	Jordan Schakel Guard, 6-6, 195, FrHS Torrance, Calif. (Bishop Montgomery HS)	PPG RPG APG FG 3FG FT 6-17 time of his signing Won a school-record 118 games in his p IW Bishop Montgomery Scored 1,607 points to rank 10th at BN Gareer Highs: Points: Rebounds: Assists: Assists:	prep career at MHS Helped uthern Section e ranking and
Į	21	Malik Pope Forward, 6-10, 220, Sr3L Sacramento, Calif. (Laguna Creek HS)	PPG RPG APG FG 3FG FT 6-17 11.0 6.1 1.5 45.3 39.2 70.3 WW 10.6 6.2 1.4 44.2 40.0 72.1 'areer Highs: Points: 22 - two times range in the final 14 games SDSU is 21-8 when he pts Had 29 career double-figure scoring games, inc reer-high 13 in '16-17 Returns as the team's top rebo and shot blocker (23) 11 pts., 6 rebs. vs. UCSD (exh.	n three-point e scores 10+ cluding a ca- ounder (6.1)
ST	24	Nolan Narain Forward, 6-10, 226, So1L Hamilton, Ontario, Canada (La Lumiere School (Ind.))	PPG RPG APG FG 3FG FT 6-17 1.4 1.0 0.0 33.3 1/4 0/0 W 1.7 1.7 0.0 2/4 1/2 0/0 Kareer Highs: Points: 5 at Utah State (2-15-17) Rebounds: 3 at Utah State (2-15-17) Minimum one rebound in last seven games played Is a form high school player by Scout Arrived on campus early ar the 2015-16 campaign 6 pts., 4 rebs., 2 blk. vs. UCS	s. last year s one of five mer four-star nd redshirted
09	31	Montaque Gill-Caesar Guard, 6-6, 216, Jr11 Vaughn, Ontario, Canada (Missouri)	PPG RPG APG FG 3FG FT 6-17 3.3 1.8 0.2 28.0 13.9 75.8 IW 3.0 1.7 0.2 29.2 0/17 68.8 Veraged Highs: Points: 21 vs. UMKC (11-14-14) Assists: 3 vs. Florida (2-24-15) with SDSU in 2016-17 Had four games with at least season Has 17 career double-figure scoring games Played for the season of the s	i last season is first season 10+ pts. last layed his true
SAN DIEGO STAT	42	Jeremy Hemsley Guard, 6-3, 200, Jr21 Rancho Cucamonga, Calif. (Damien HS)	PPG RPG APG FG 3FG FT 6-17 12.9 2.4 2.1 41.5 37.9 62.7 W 11.4 2.2 1.9 36.5 26.4 64.3 career Highs: Points: 30 at Nevada (1-4-17) he has at least four assists and 21-7 when he has one TO nine career 20-pt. games Fam-best 56 3FG last season tures in scoring 47 times 11 pts. vs. UCSD (exh.).	s career Led is 10-1 when or less Has
SAN	45	Kameron Rooks Center, 7-1, 266, SrTR San Marcos, Calif. (California)	PPG RPG APG FG 3FG FT 6-17 4.9 4.5 0.3 54.7 0/0 60.0 W	er double-fig- r 54.1 percent t from the FT o JJ O'Brien D (exh.).

red indicates probable starter, **black** indicates reserve, gold indicates inactive.

SCHEDULE / RESULTS

Date	Opponent (Television/Stream)	Time/Result	Note
N.2	UC San Diego - Exhibition	W, 98-79	► SDSU shoots 60.7 percent from the floor; Six Aztecs reach double figures in scoring; SDSU commits only six turnovers
N.10	San Diego Christian	7 p.m. PT	► Aztecs have won four straight season openers; San Diego State leads series, 7-0
N.14	at Arizona State (Pac-12 Networks)	7 p.m. MT	► SDSU to finish home-and-home series after falling last season at Viejas Arena; Last win came on Dec. 16, 2000
N.17	McNeese State (TBD)	7:30 p.m. PT	► Aztecs are 2-0 all-time vs. McNeese State; Last meeting came in 2013-14 (W, 65-36; Dec. 21, 2013)
N.20	Eastern Illinois (TBD)	7:30 p.m. PT	► First meeting; SDSU is 2-0 all-time vs. current members of the OVC, but has never hosted an OVC schools
N.23	#vs. Sacramento State (ESPNU)	10 p.m. PT	▶ SDSU is 3-1 all-time vs. Sacramento State; Last meeting was on Dec. 2, 2000, at then-Cox Arena (W, 92-69)
N.24	#vs. Georgia/at Cal State Fullerton (ESPN2/3)	4 or 6 p.m. PT	▶ SDSU won the Wooden Legacy in 2013, defeating College of Charleston, No. 20/18 Creighton, No. 25/ Marquette
N.26	#vs. TBD (ESPN Networks)	TBD	► SDSU has played in the title game of an in-season event seven straight times
N.30	at San Diego (TBD)	7 p.m. PT	► SDSU has won four straight in the series at Jenny Craig Pavilion; SDSU leads the all-time series, 30-18
D.3	Bradley (Mountain West Network on STADIUM)	3 p.m. PT	► First meeting between the Aztecs and Braves since Dec. 20, 1967; SDSU is 0-4 all-time vs. Bradley
D.9	California (CBS Sports Network)	2 p.m. PT	► Aztecs have won four straight in series, including last season in Sacramento; SDSU leads series, 7-4
D.21	Gonzaga (CBS Sports Network)	7 p.m. PT	► The conclusion of a home-and-home series that started last season; The teams have split the last two meetings
D.27	*at Wyoming (ESPN3)	7 p.m. MT	▶ First trip to Laramie since 2016; SDSU has won two straight and four of the last six at Arena-Auditorium
D.30	*Utah State (ESPN3)	7 p.m. PT	► Only meeting of the season; SDSU has won all four home games vs. USU in the Mountain West era
J.2	*at Colorado State (CBS Sports Network)	7 p.m. MT	▶ SDSU dropped a 56-55 decision last year at Moby Arena; Aztecs are 11-26 in Fort Collins and split last four
J.9	*San José State (CBS Sports Network)	8 p.m. PT	► The Aztecs have won five straight home games vs. SJSU; 18.7 avg. winning margin at home vs. SJSU in MW era
J.13	*at Boise State (ESPN2)	8 p.m. MT	► Teams have split six games inside Taco Bell Arena; SDSU lost, 78-68, last season in Boise
J.17	*Fresno State (ESPNU/3)	8 p.m. PT	► San Diego State has won six of the last seven home games vs. Fresno State, but lost last season at Viejas Arena, 63-55
J.20	*at New Mexico (CBS Sports Network)	5 p.m. MT	► SDSU has won two of the last three meetings at The Pit, but fell five points short in last year's season finale
J.24	*Colorado State (CBS Sports Network)	8 p.m. PT	► San Diego State has won 13 of the last 14 home games vs. the Rams, but lost last season, 78-77
J.27	*at UNLV (CBS Sports Network)	7 p.m. PT	► SDSU has won seven straight games vs. UNLV inside Thomas & Mack Center and won both games last year
F.3	*Air Force (espnu/3)	5 p.m. PT	► San Diego State has won 12 consecutive home games vs. Air Force; The Aztecs are 31-6 all-time vs. the Falcons at home
F.6	*at Fresno State (CBS Sports Network)	8 p.m. PT	► The Aztecs snapped a two-game road losing streak at Fresno State last year; SDSU has won five of last seven at FS
F.10	*at Nevada (ESPN2)	5 p.m. PT	► SDSU has won three of the last four games at Nevada; The Aztecs are 5-3 all-time vs. the Wolf Pack in Reno
F.14	*Wyoming (CBS Sports Network)	8 p.m. PT	▶ San Diego State has won nine straight vs. Wyoming inside Viejas Arena; SDSU is 25-11 all-time vs. the Cowboys at home
F.17	*UNLV (CBS Sports Network)	1 p.m. PT	► SDSU has won four home games in a row and eight of the last nine vs. UNLV; SDSU is 15-12 vs. UNLV at home
F.21	*at Air Force (CBS Sports Network)	7:30 p.m. MT	► The Aztecs have won two of the last three games at Air Force and lost by three points a year ago
F.24	*at San José State (ESPNU/3)	7 p.m. PT	► SDSU has won three of the last four games at SJSU in the Mountain West era; SDSU lost last year, 76-71
F.27	*Boise State (CBS Sports Network)	8 p.m. PT	► San Diego State will welcome Boise State to Viejas Arena for first time since Jan. 16, 2016; SDSU is 4-2 vs. Boise at home
M.3	*Nevada (CBS Sports Network)	7 p.m. PT	▶ Second time in four years SDSU will play Nevada on Senior Night; San Digeo State has won 12 straight Senior Night games
M.7-10	+at Mountain West Championship (TBD)	TBD	▶ San Diego State has reached the MW championship game seven of the last nine years

- Wooden Legacy (Titan Gym; Fullerton, Calif.), * - Mountain West game, + - MW Championship (Thomas & Mack Center; Las Vegas, Nev.)

AZTECS PICKED SECOND IN MW PRESEASON POLL

SDSU was picked to finish second in the Mountain West media poll. It marked the 13th consecutive year in which San Diego State was picked to finish in the top four of the MW preseason poll and the fourth year in a row that it has been selected either first or second.

KELL NAMED PRESEASON ALL-MW

• Trey Kell was named a preseason all-Mountain West selection at the conference's media summit in Las Vegas in October. With the recognition, he became just the third Aztec to be named to the preseason team multiple times in MW history, joining Brandon Heath (2005-06, 2006-07) and Winston Shepard (2014-15, 2015-16).

HEMSLEY CLOSING IN ON A GRAND

• Jeremy Hemsley is quickly closing in on 1,000 points for his career. In 69 career games, the junior has scored 855 points. Once he hits the milestone, he will be the 32nd member of the Aztecs' 1,000-point club and the first since Trey Kell accomplished the feat on Feb. 12, 2017.

HIGH-END EXPERIENCE

• The Aztecs welcome six new players to the roster, but two come loaded with high-level experience in Devin Watson and Kameron Rooks. The childhood friends from North San Diego County are eligible after transferring from a pair of Bay Area schools (Watson - San Francisco; Rooks - California).

• Watson brings 61 career games, including 47 starts, with him to the table, while Rooks has seen action in 83 games (20 starts) and played in the NCAA tournament (2016) and the NIT (2017).

FRESHMAN CONTRIBUTION

• SDSU played three freshmen (Jalen McDaniels, Matt Mitchell, Jordan Schakel) in the exhibition vs. UC San Diego and they figure to get their fair share of minutes as the trio logged at least 15 in the minutes played column.

As a group, they made 11 of 17 from the floor (64.7 percent), including all five from three-point range, for 29 points and grabbed nine rebounds.

MEDIA RELATIONS

MEDIA RELATIONS OFFICE

Fowler Athletics Center 5302 55th Street, Suite 3014 San Diego, CA 92182 Office: 619.594.5547 Fax: 619.582.6541

MIKE MAY

Senior Associate A.D. of Communications and Media Relations

- Coach Fisher Interviews
- E-Mail: mmay@mail.sdsu.edu
- Office: 619.594.5547
- Cell: 619.957.8372

DARIN WONG

- Assistant A.D. Media Relations
- Student-Athlete Interviews
- E-Mail: dwong@mail.sdsu.edu
- Office: 619.594.5547
- Cell: 310.489.2378
- Twitter: @dwong_

STAY CONNECTED

- Athletics Website: goaztecs.com
- Twitter: @GoAztecs / @Aztec_MBB
- Facebook: facebook.com/goaztecs
- Instagram: @goaztecs / @aztecs_mbb
- YouTube: youtube.com/goaztecscom

SERIES VS. SAN DIEGO CHRISTIAN

SAN DIEGO STATE LEADS, 7-0

Home: 7-	0, Away	: 0-0, N	eutral: 0-0
----------	---------	----------	-------------

Location		Score
San Diego (VA)	W	88-69
San Diego (VA)	W	83-52
San Diego (VA)	W	91-57
San Diego (VA)	W	93-41
San Diego (VA)	W	72-50
San Diego (VA)	W	71-61
San Diego (VA)	W	81-58
	San Diego (VA) San Diego (VA) San Diego (VA) San Diego (VA) San Diego (VA) San Diego (VA)	San Diego (VA) W San Diego (VA) W

VA - Viejas Arena

TWO POINTS SHY OF 100

San Diego State scored 98 points in the exhibition vs. UC San Diego. The Aztecs scored more than that just once last season (100 vs. Savannah State on Nov. 28). Outside of that, SDSU scored more than 80 points just three other times (San Diego Christian, vs. Tulsa, vs. Boise State).

The last three seasons, the Aztecs have averaged 61.8 points per game in 2014-15, 68.6 in 2015-16, and 68.5 in 2016-17.

The school record for points per game for an entire season is 86.9, which occurred in SDSU's first season as a Division I member (1970-71).

SERIES HISTORY VS. SAN DIEGO CHRISTIAN

- San Diego State has defeated San Diego Christian all seven times.
- SDSU is averaging 82.7 points per game vs. the Hawks, while limiting SDC to 55.4 points.
- The Aztecs' 52-point win in 2013 is the fifth-largest margin of victory in school history.
- Below is a look at what current Aztecs have done vs. San Diego Christian.

SDSU	G-GS	FG-A	3FG-A	FT-A	REB	AVG.	A	TO	BS	ST	PTS	AVG	HI
Jeremy Hemsley	2-2	14-19	4-5	5-9	5	2.5	7	1	2	2	37	18.5	23
Trey Kell	3-3	9-17	2-5	5-8	10	3.3	7	3	1	1	25	8.3	19
Malik Pope	2-1	8-16	2-6	3-4	11	5.5	4	1	3	1	21	10.5	14
Nolan Narain	1-0	2-6	0-1	0-0	1	1.0	0	1	0	0	4	4.0	4
Montaque Gill-Caesar	1-1	0-2	0-0	1-2	1	1.0	0	0	0	0	1	1.0	1

AZTEC STAPLE: DEFENSE

The Aztecs have been one of the elite defensive teams in the nation over the last few seasons and this year they return six letterwinners off a team that finished eighth in the nation in field-goal percentage defense and 15th in scoring defense. Both were tops in the Mountain West.

According to KenPom.com, SDSU last season ranked eighth nationally in effective field-goal percentaged defnse, ninth in two-point field-goal percentage defense and 20th in blocked shot percentage.

- 2013-14 ranks: 2nd in scoring defense, 6th in scoring margin, 8th in field-goal percentage defense.
- 2014-15 ranks: 2nd in scoring defense, 7th in field-goal percentage defense, 24th in blocked shots.
- 2015-16 ranks: 1st in field-goal percentage defense, 3rd in scoring defense, 10th in blocked shots.
- = 2016-17 ranks: 8th in field-goal percentage defense, 15th in scoring defense, 34th in blocked shots.

TOUGH OUT AT HOME

B

SDSU has been one of the hardest teams to beat at home since the start of the 2005-06 campaign.

EST HOM	E RECORDS,	SINCE	START	OF	2005-06	(th	rougl	1 Nov.	6)	

Rk.	Team	W	L	Pct.
1.	Kansas	200	10	95.2
2.	Duke	185	15	92.5
3.	Gonzaga	165	17	90.7
4.	Belmont	137	16	89.5
5.	Brigham Young	174	21	89.2
6.	Kentucky	185	23	88.9
7.	VCU	163	21	88.6
8.	Stephen F. Austin	156	21	88.1
9.	Notre Dame	189	26	87.9
10.	Michigan State	172	24	87.8
11.	San Diego State	169	24	87.6

STREAKING THROUGH CALIFORNIA

SDSU had won 47 straight games vs. teams from the state of California, a streak that dated to Dec. 2, 2009, before falling at Fresno State, 59-57, on Jan. 3, 2015.

The Aztecs are now 62-6 in their last 68 vs. California schools and 50-1 in their last 50 vs. non-league California teams (50-0 in last 50 in games played indoors).

- San Diego State has also beaten seven Pac-12 schools during this remarkable run.
- The 47-game winning streak vs. California schools was the longest active streak in the country ahead of second-place BYU (22 straight vs. Colorado teams) and Pittsburgh (22 straight vs. Pennsylvania teams).

NICE RUN

• San Diego State is a member of the California State University system and it had won 22 straight home games against CSU schools dating to the 2000-01 campaign. The streak ended on Feb. 22, 2017, when Fresno State earned a 63-55 victory. Prior to the defeat, the Aztecs' last loss to a Cal State school at home happened back on Jan. 5, 2000, against Cal State Fullerton.

SDSU has also won 21 consecutive non-conference games vs. its fellow CSU institutions. The Aztecs have not suffered a loss since Nov. 27, 2000, at Fresno State (WAC).

PRETTY GOOD WHEN LOW ON TIME

The Aztecs have been good at preparing when short on time. When there is less than 24 hours to prepare, SDSU is 17-2 in its last 19 regular-season tries.

ATOP THE MOUNTAIN

Since the beginning of the Mountain West in 1999-00, San Diego State has the most men's basketball championships than any other current member of the league, which is a remarkable feat considering the Aztecs went 0-14 in league play the first season (1999-2000) and 4-10 the second year (2000-01). Here is the list of current Mountain West schools with their regular-season championships (includes ties) and tournament championships: 1. San Diego State 10, 2. New Mexico 8, t-3. UNLV 3, t-3. Wyoming 3, 5. Nevada 2, t-6. Air Force 1, t-6. Colorado State 1, t-6. Boise State 1, t-6. Fresno State 1.

MOUNTAIN WEST RECORDS (through Nov. 6), SINCE 2010-11 SEASON (includes MW Championship)

Rk.	Team	W	L	Pct.	RS Championships	Tourney Championships
1.	San Diego State	102	36	73.9	5	1
2.	New Mexico	83	49	62.9	2	3
3.	Colorado State	76	56	57.6	0	0
4.	Boise State	61	50	55.0	1	0
5.	Fresno State	53	44	54.6	0	1
6.	UNLV	67	65	50.8	0	0
7.	Nevada	46	50	47.9	1	1
8.	Utah State	35	44	44.3	0	0
9.	Wyoming	52	76	40.6	0	1
10.	Air Force	40	87	31.5	0	0
11.	San José State	12	63	16.0	0	0

TOUGH AWAY FROM HOME

SDSU is 88-46 (65.7 percent) in road/neutral games since March 6, 2010, which is the seventh-highest winning percentage nationally.

BEST ROAD/NEUTRAL RECORDS, SINCE MARCH 6, 2010 (through Nov. 6)

Rk.	Team	W	L	Pct.
1.	Gonzaga	112	31	78.3
2.	Wichita State	103	35	74.6
3.	Kansas	106	41	72.1
4.	Duke	104	43	70.7
5.	Kentucky	104	45	69.8
6.	Arizona	92	44	67.6
7.	North Carolina	103	52	66.5
8.	San Diego State	90	47	65.7
9.	Villanova	89	47	65.4
10.	Saint Mary's	74	40	64.9

Included in that stretch are victories at Kansas, at Arizona, at Gonzaga, at New Mexico (four times), at UNLV (nine times), at California, at Utah State (twice), at Utah and at USC. Also included are neutral court victories over UCLA, California (twice), Marquette, Creighton, New Mexico, BYU (twice), Oklahoma, Pittsburgh and St. John's.

AMONG THE BEST

BEST FOOTBALL AND MEN'S BASKETBALL WINNING PERCENT-AGE SINCE THE BEGINNING OF THE 2010-11 ACADEMIC YEAR (through Nov. 6)

Rk.	Team	W	L	Pct.
1.	Ohio State	267	85	75.9
2.	Wisconsin	269	90	74.9
3.	Louisville	264	89	74.8
4.	San Diego State	259	92	73.8
5.	Oregon	265	95	73.6
6.	Arizona	257	97	72.6
7.	Michigan State	255	101	71.6
8.	Duke	250	101	71.2
9.	North Carolina	258	105	71.1
10.	Kentucky	252	107	70.2

BEST MEN'S BASKETBALL WINNING PERCENTAGE SINCE THE BEGINNING OF THE 2010-11 SEASON (through Nov. 6)

Rk.	Team	W	L	Pct.
1.	Gonzaga	212	40	84.1
2.	Wichita State	208	43	82.9
3.	Kansas	214	45	82.6
4.	Kentucky	214	50	81.1
5.	Arizona	204	51	80.0
6.	Duke	203	51	79.9
7.	Louisville	196	57	77.5
8.	North Carolina	202	61	76.8
9.	Saint Mary's	182	55	76.8
10.	San Diego State	188	60	75.8

PRESEASON MOUNTAIN WEST POLL

Rk.	Team	Points	1P Votes
1.	Nevada	257	19
2.	San Diego State	229	2
3.	Boise State	211	2
4.	Fresno State	188	
5.	Colorado State	154	
6.	UNLV	138	1
7.	Wyoming	133	
8.	Utah State	102	
9.	New Mexico	93	
10.	San José State	41	
11.	Air Force	38	

All-MW Team

Trey Kell, Sr., G, San Diego State
Chandler Hutchison, Sr., G, Boise State
Jordan Caroline, Jr., G/F, Nevada
Koby McEwen, So., G, Utah State
Justin James, Jr., G, Wyoming

Player of the Year: Chandler Hutchison, Sr., G, Boise State Freshman of the Year: Brandon McCoy, F, UNLV Newcomer of the Year: Caleb Martin, Jr., F, Nevada

SDSU BROADCAST ROSTER

San Diego Christian at San Diego State | Steve Fisher Court at Viejas Arena | November 10, 2017



0 DEVIN WATSON

#4

FG%:

FG%:

Guard 6-1, 172, Junior-TR Oceanside, Calif. San Francisco


-- <u>APG</u>: <u>PPG</u>: -- <u>RPG</u>: -- <u>FT%</u>: -- <u>3FG</u>: FG%∙



2 **ADAM SEIKO**

Guard 6-3, 195, Freshman-HS Boston, Mass. Sierra Canyon High (Calif.)

PPG: -- RPG: -- APG: -- <u>3FG</u>: -- <u>FT%</u>: FG%:



#3 TREY KELL

Guard 6-4, 216, Senior-3L San Diego, Calif. St. Augustine High

PPG: 13.2 RPG: 4.9 APG: 2.9 FG%: 37.5 3FG: 26.8 FT%: 76.6



MICHAEL SOHIKISH Guard 5-9, 160, Junior-HS San Diego, Calif. University City High PPG: RPG: APG:

-- <u>3FG</u>:

FT%:

-- FT%:



JALEN MCDANIELS Forward 6-10, 195, Freshman-RS Federal Way, Wash. Federal Way High

PPG: RPG: APG: -- <u>3FG</u>: -- <u>FT%</u>: FG%:



#10 MAX MONTANA

Forward 6-9, 210, Junior-1L Calabasas, Calif. Indiana

<u>PPG</u> :	7.7	<u>RPG</u> :	3.8	<u>APG</u> :	0.4
<u>FG%</u> :	36.4	<u>3FG</u> :	34.7	<u>FT%</u> :	81.0



#11 **MATT MITCHELL** Forward 6-6, 230, Freshman-HS Riverdale, Calif. **Roosevelt High** RPG: APG:

-- <u>3FG</u>:



20 JORDAN SCHAKEL Guard 6-6, 195, Freshman-HS Torrance, Calif. **Bishop Montgomery High**

RPG:

-- <u>3FG</u>:

APG:

-- <u>FT%</u>:

PPG:

FG%·



21 MALIK POPE Forward 6-10, 220, Senior-3L Sacramento, Calif. Laguna Creek High

> PPG: 11.0 RPG: 6.1 APG: 1.5 FG%: 45.3 3FG: 39.2 FT%: 70.3



24 **NOLAN NARAIN** Forward 6-10, 226, Sophomore-1L Hamilton, Ontario, Canada La Lumiere School (Ind.)

1.4 <u>RPG</u>: 1.0 <u>APG</u>: PPG: 0.0 FG%: 33.3 3FG: 1/4 FT%: 0/0



31 **MONTAQUE GILL-CAESAR**

Guard 6-6, 216, Junior-1L Vaughan, Ontario, Canada Huntington Prep (W.Va.)

3.3 RPG: 1.8 APG: 0.2 PPG: F6%: 28.0 3FG: 13.9 FT%: 75.8



Guard 6-3, 200, Junior-2L Rancho Cucamonga, Calif. Damien Hiah

PPG: 12.9 RPG: 2.4 APG: 2.1 FG%: 41.5 3FG: 37.3 FT%: 62.7



# 45 <u>Kam</u>	ERON	ROO	KS		
	266, Se Narcos,				
	4.0		4.5	480	

0.3 **PPG**· 4.9 RPG: 4.5 APG: FG%: 54.7 3FG: 0/0 FT%: 60.0



HEAD COACH BRIAN DUTCHER

- 1st season as head coach
- 19th year at SDSU
- 1989 NCAA champion
- 3 NCAA title game appearances 16 NCAA tournament appearances
- 10-time Mountain West champion

2017-18 SAN DIEGO STATE ALPHABETICAL ROSTER

	Most Recent Div. I Season									
No.	Name	Pos.	Ht.	Wt.	Yr.	Exp.	PPG	RPG	APG	Hometown (High School/Previous School)
31	Montaque Gill-Caesar	G	6-6	216	Jr.	1Ĺ	3.3	1.8	0.2	Vaughan, Ontrario, Canada (Huntington Prep (W.Va.)/Missouri)
42	Jeremy Hemsley	G	6-3	200	Jr.	2L	12.9	2.4	2.1	Rancho Cucamonga, Calif. (Damien High)
3	Trey Kell	G	6-4	216	Sr.	3L	13.2	4.9	2.9	San Diego, Calif. (St. Augustine High)
5	Jalen McDaniels	F	6-10	195	Fr.	RS				Federal Way, Wash. (Federal Way High)
11	Matt Mitchell	F	6-6	230	Fr.	HS				Riverside, Calif. (Roosevelt High)
10	Max Montana	F	6-9	210	Jr.	1L	7.7	3.8	0.4	Calabasas, Calif. (Wilbraham & Monson Academy (Mass.)/Indiana)
24	Nolan Narain	F	6-10	226	So.	1L	1.4	1.0	0.0	Hamilton, Ontario, Canada (La Lumiere School (Ind.))
21	Malik Pope	F	6-10	220	Sr.	3L	11.0	6.1	1.5	Sacramento, Calif. (Laguna Creek High)
45	Kameron Rooks	C	7-1	266	Sr.	TR	4.9	4.5	0.3	San Marcos, Calif. (Mission Hills High/California)
20	Jordan Schakel	G	6-6	195	Fr.	HS				Torrance, Calif. (Bishop Montgomery High)
2	Adam Seiko	G	6-3	195	Fr.	HS				Boston, Mass. (Sierra Canyon High (Calif.))
4	Michael Sohikish	G	5-9	160	Jr.	HS				San Diego, Calif. (University City High)
0	Devin Watson	G	6-1	172	Jr.	TR	20.3	2.5	4.9	Oceanside, Calif. (El Camino High/San Francisco)

2017-18 SAN DIEGO STATE NUMERICAL ROSTER

	Most Recent Div. I Season											
No.	Name	Pos.	Ht.	Wt.	Yr.	Exp.	PPG	RPG	APG	Hometown (High School/Previous School)		
0	Devin Watson	G	6-1	172	Jr.	TŔ	20.3	2.5	4.9	Oceanside, Calif. (El Camino High/San Francisco)		
2	Adam Seiko	G	6-3	195	Fr.	HS				Boston, Mass. (Sierra Canyon High (Calif.))		
3	Trey Kell	G	6-4	216	Sr.	3L	13.2	4.9	2.9	San Diego, Calif. (St. Augustine High)		
4	Michael Sohikish	G	5-9	160	Jr.	HS				San Diego, Calif. (University City High)		
5	Jalen McDaniels	F	6-10	195	Fr.	RS				Federal Way, Wash. (Federal Way High)		
10	Max Montana	F	6-9	210	Jr.	1L	7.7	3.8	0.4	Calabasas, Calif. (Wilbraham & Monson Academy (Mass.)/Indiana)		
11	Matt Mitchell	F	6-6	230	Fr.	HS				Riverside, Calif. (Roosevelt High)		
20	Jordan Schakel	G	6-6	195	Fr.	HS				Torrance, Calif. (Bishop Montgomery High)		
21	Malik Pope	F	6-10	220	Sr.	3L	11.0	6.1	1.5	Sacramento, Calif. (Laguna Creek High)		
24	Nolan Narain	F	6-10	226	So.	1L	1.4	1.0	0.0	Hamilton, Ontario, Canada (La Lumiere School (Ind.))		
31	Montaque Gill-Caesar	G	6-6	216	Jr.	1L	3.3	1.8	0.2	Vaughan, Ontrario, Canada (Huntington Prep (W.Va.)/Missouri)		
42	Jeremy Hemsley	G	6-3	200	Jr.	2L	12.9	2.4	2.1	Rancho Cucamonga, Calif. (Damien High)		
45	Kameron Rooks	C	7-1	266	Sr.	TR	4.9	4.5	0.3	San Marcos, Calif. (Mission Hills High/California)		

Head Coach: Associate Head Coach: Assistant Coaches:

Assistant Couches: Duvia Velasquez Tim Shelton (San Assistant to the Head Coach: Mark Fisher (Mic Assistant A.D.-Director of Operations: Director of Player Development: JD Pollock (Kenn

Brian Dutcher (Minnesota, 1982), First Season (19th Season Overall at SDSU) Justin Hutson (CSU Bakersfield, 1994), First Season (10th Season Overall at SDSU) David Velasquez (San Diego State, 2007), Fifth Season (16th Season Overall at SDSU) Tim Shelton (San Diego State, 2011), First Season (11th Season Overall at SDSU) Mark Fisher (Michigan, 2001), Fifth Season (16th Season Overall at SDSU) Matt Soria (San Diego State, 2002), 11th Season (18th Season Overall at SDSU) JD Pollock (Kennesaw State, 2009), First Season (First Season Overall at SDSU)

ELIGIBLE IN 2018-19

							Most Re	ecent Div.	l Season	
No.	Name	Pos.	Ht.	Wt.	Yr.	Exp.	PPG	RPG	APG	Hometown (High School/Previous School)
13	Patrick Fisher	G	6-4	200	So.	TŔ	2.0	0.0	0.0	Carlsbad, Calif. (Vermont Academy/Winthrop)

PRONUNCIATIONS

Montaque Gill-Caesar Mahn-take Gill-Caesar

Jordan Schakel Jordan SHACK-kull

Adam Seiko Adam SAY-ko

Michael Sohikish Michael so-HE-kish



BRIAN DUTCHER

Head Coach

1st Season • 19th Season Overall at SDSU • Minnesota, 1982

Brian Dutcher, a long-time San Diego State men's basketball assistant coach, is entering his first season as head coach following Steve Fisher's retirement announcement on April 11, 2017. Dutcher, who was on Montezuma Mesa for all of Fisher's 18 seasons, held the title of associate head coach/head coach in waiting the previous six years and is the program's 15th head coach.

Over the course of his time at San Diego State, Dutcher helped the Aztecs reach the postseason 13 times, including eight trips to the NCAA tournament, win a conference-best 10 Mountain West titles and record 12 seasons of at least 20 victories.

Since 2008-09, Dutcher and SDSU twice advanced to the NCAA Sweet 16 (2011, 2014) and NIT semifinal round (2009, 2016), won at least 25 games seven times and captured seven MW championships (five regular season, two tournament).

Dutcher arrived at SDSU shortly after Fisher was hired on March 26, 1999. In his first year in "America's Finest City," the Aztecs won only five games, but improved upon their win total from the season before. After that, San Diego State posted a 14-14 record in 2000-01, before winning the 2002 MW Championship, earning an NCAA tournament bid and finishing with a 21-12 record. The 2002-03 campaign saw SDSU receive an NIT invitation, which culminated in the program's first Division I postseason victory.

After helping attract the first McDonald's All-American to the 2002-03 squad, Dutcher assisted in securing the signatures of future starters and all-league performers Brandon Heath and Marcus Slaughter. The duo started their first two seasons on The Mesa, leading to the 2005-06 season that produced the school's first Mountain West regular-season and tournament title sweep.

The Aztecs advanced to the NCAA tournament and ultimately won a then-school-record 24 games. That appearance led to a string of 10 consecutive postseason berths.

From the 2006-07 campaign through 2008-09, San Diego State registered 20 or more wins and went to three straight NITs. In 2009, the Aztecs advanced to the NIT semifinals and broke the previous school record with 26 victories.

The run to the NIT semifinals was a springboard to the most successful run in SDSU basketball history. Led by future NBA first-round draft pick and NBA champion Kawhi Leonard, the 2009-10 Aztecs won the MW Championship, advanced to the NCAA tournament and fell four points shy of moving on to the second round before finishing with a 25-9 record.

The NCAA experience from the 2009-10 squad proved fruitful in 2010-11 when it returned all five starters, including Leonard, and a freshman named Jamaal Franklin, who would turn out to be a future MW Player of the Year and NBA draft selection. With Dutcher on staff, SDSU won its first 20 games of the year, shared the MW regular-season title and captured the MW tournament crown. The Aztecs moved on to the NCAA tournament as a No. 2 seed and won the program's first Division I NCAA tournament game. San Diego State, which was ranked as high as No. 4 and received first-place votes at one point in the season, advanced to the Sweet 16 and fell to the eventual national champion, finishing with a school-record 34 wins, a mark that still stands today. The Aztecs' also found themselves in the final top-25 polls, ranking sixth in the AP and 11th in the USA Today Coaches Poll.

Five months after SDSU's record-setting 2010-11 campaign, the University elevated Dutcher from associate head coach to associate head coach/head coach in waiting.

In his first season with his new title, Dutcher and the Aztecs advanced to the 2011-12 NCAA tournament as an at-large team and recorded 26 wins. The next season, SDSU was again an at-large selection to the 2013 NCAA tournament, moved on to the round of 32 for the second time in three years and finished with 23 victories.

Another NCAA Sweet 16 run was in the cards in Dutcher's third season as the head coach in waiting. The Aztecs opened the season by winning 21 of their first 22 games, including 20 in a row at one point, and were led by seniors Xavier Thames, who would become an NBA draft pick, and Josh Davis. SDSU won the program's second outright Mountain West regular-season title and later swept through two games in Spokane, Washington, to secure its second Sweet 16 appearance in four seasons. San Diego State compiled 31 wins and finished the season ranked 13th in the AP and 12th in the Coaches after rising to as high as fifth nationally in both polls.

The 2014-15 campaign saw the Aztecs spend their fifth straight season in the top 25. In the process of winning 27 games, San Diego State grabbed its second straight MW regular-season crown and earned an atlarge invitation to the NCAA tournament where they defeated St. John's in the round of 64. One season later, the Aztecs found themselves in the NIT after winning the MW by three games with a 16-2 record. Nevertheless, San Diego State won three games and qualified for the NIT national semifinals, eventually logging 28 victories.

More recently, San Diego State completed the 2016-17 slate with a 19-14 record despite experiencing a rash of injuries. The 2016 Hawaiian Airlines Diamond Head Classic champions will enter 2017-18 as one of 12 teams to have won at least 19 games in 12 consecutive seasons.

Before Dutcher arrived at San Diego State, he served as assistant coach and later associate head coach at Michigan under Fisher. He spent 10 seasons on the Wolverine staff, establishing himself as one of the nation's top assistant coaches. His first year in Ann Arbor was 1989 and resulted in a national title for Michigan as he assisted then-interim head coach Fisher on the bench. The Bloomington, Minn., native led UM's recruiting efforts in 1990-91 when the Wolverines inked Juwan Howard, Ray Jackson, Jimmy King, Jalen Rose and Chris Webber. The "Fab Five" is considered perhaps the best recruiting class in NCAA history. Dutcher helped lead that group to nearly 100 wins, two berths in the NCAA championship game and a regional final over a four-year period. He was also on the Michigan staff for an NIT championship (1997).

Dutcher's recruiting prowess, however, was demonstrated by more than just the "Fab Five" haul. Michigan had the nation's top-ranked recruiting class in 1993-94 and in 1994-95, with a group that included Maurice Taylor and Jerod Ward. The accomplishment marked the first time that a university had the nation's top class in consecutive years, according to recruiting analyst Bob Gibbons.

Dutcher was born Oct. 30, 1959, in Alpena, Mich. He attended Jefferson High School in Bloomington, Minn., and went on to earn a bachelor's degree in physical education from Minnesota in 1982. While an undergraduate, he worked for his father, then-Gopher head coach Jim Dutcher. He then spent one season in the prep ranks at Apple Valley (Minn.) High School before becoming a graduate assistant at Illinois, where he earned his master's degree in physical education and athletic administration.

While in Champaign, Dutcher helped Lou Henson lead the Illini to a Big Ten championship, two appearances in the Sweet 16 and one regional final.

Dutcher's first full-time coaching job came at South Dakota State, where he spent three seasons helping turn around the Division II program before departing in 1988 for Michigan.

His final season in Ann Arbor ended with the Wolverines claiming the first-ever Big Ten Tournament championship.

Brian Dutcher Year-By-Year (Division I Only)

		Overo	ıll	Confer	ence	
Year	School	W-L	Pct.	W-L	Pct.	Postseason; Championships
1988-89	Michigan	30-7	.811	12-6	.667	NCAA Champions
1989-90	Michigan	23-8	.742	12-6	.667	NCAA 2nd Round
1990-91	Michigan	14-15	.483	7-11	.389	NIT 1st Round
1991-92	Michigan	25-9	.735	11-7	.611	NCAA Runner-Up
1992-93	Michigan	31-5	.861	15-3	.833	NCAA Runner-Up
1993-94	Michigan	24-8	.750	13-5	.722	NCAA Regional Finalist
1994-95	Michigan	17-14	.548	11-7	.611	NCAA 1st Round
1995-96	Michigan	20-12	.625	10-8	.556	NCAA 1st Round
1996-97	Michigan	24-11	.686	9-9	.500	NIT Champions
1997-98	Michigan	25-9	.735	11-5	.688	NCAA 2nd Round; Big 10 Tournament
10 Seasons	at UM	233-98	.704	111-67	.624	8 NCAAs, 10 Postseason Appearances
		Overo	ıll	Confer	ence	
Year	School	W-L	Pct.	W-L	Pct.	Postseason; Championships
1999-00	San Diego State	5-23	.179	0-14	.000	rosisouson, championsmps
2000-01	San Diego State	14-14	.500	4-10	.286	
2000-01	San Diego State	21-12	.636	7-7	.500	NCAA 1st round; MW Tournament
2002-03	San Diego State	16-14	.533	6-8	.429	NIT second round
2002-00	San Diego State	14-16	.467	5-9	.357	
2004-05	San Diego State	11-18	.379	4-10	.286	
2005-06	San Diego State	24-9	.727	13-3	.813	NCAA 1st Round; MW RS, Tournament
2006-07	San Diego State	22-11	.667	10-6	.625	NIT 2nd Round
2007-08	San Diego State	20-13	.606	9-7	.563	NIT 1st Round
2008-09	San Diego State	26-10	.722	11-5	.688	NIT Semifinals
2009-10	San Diego State	25-9	.735	11-5	.688	NCAA 1st Round; MW Tournament
2010-11	San Diego State	34-3	.919	14-2	.875	NCAA Sweet 16; MW RS,Tournament
2011-12	San Diego State	26-8	.765	10-4	.714	NCAA 2nd Round; MW RS
2012-13	San Diego State	23-11	.676	9-7	.563	NCAA 3rd Round
2013-14	San Diego State	31-5	.861	16-2	.889	NCAA Sweet 16; MW RS
2014-15	San Diego State	27-9	.750	14-4	.778	NCAA 3rd Round; MW Co-RS
2015-16	San Diego State	28-10	.737	16-2	.889	NIT Semifinals; MW RS
2016-17	San Diego State	19-14	.576	9-9	.500	
18 Seasons	•	386-209	.649	168-114	.596	8 NCAAs, 13 Postseason Appearances
		Overo	.11	Confer	onco	
		W-I	nn Pct.	W-I	ence Pct.	Postseason
28 Sources	Career Totals	W-L 619-307	PCT.	W-L 279-181	PCT.	Postseason 16 NCAAs, 23 Postseason Appearances
70-2602011	Cureer Totuis	017-30/	.000	2/7-101	.007	TO INCARS, 25 TOSISEUSUIT APPEULUILLES

Points

Season

Career 33 vs. Pepperdine (3-5-16)

33 vs. Gonzaga (1-2-16)

Rebounds Season

Career 8 vs. Coppin State (12-18-15)

Assists

Season Career 8 at Portland (1-28-16)

Field Goals

Season Career 12 vs. Gonzaga (1-2-16)

Field Goals Attempted Season Career 26 vs. Gonzaga (1-2-16)

Three-Point Field Goals

Season Career 5 vs. Gonzaga (1-2-16)

Cureer 5 vs. conzugu (1-2-10)

Three-Point FG Attempted

Season Career 12 vs. Gonzaga (1-2-16)

Free Throws

Season Career 14 vs. UC Riverside (11-21-15)

Free Throws Attempted

Season Career 17 at Pacific (2-25-16)

Steals

Season Career 6 at Florida Gulf Coast (11-25-14)

Blocked Shots

Season Career

Minutes Played

Season

Career 42 vs. Santa Clara (2-6-16) 42 vs. Gonzaga (1-2-16)



O • DEVIN WATSON

GUARD • 6-1 • 172 • JUNIOR - TR OCEANSIDE, CALIF. (SAN FRANCISCO)

Quick Hits

* His scoring and assist averages, along with his field-goal and three-point field goal totals in 2015-16 would have led all Aztecs in 2016-17.

* Had seven games of at least 25 points in 2015-16 at San Francisco.

 * Enters the season with an active 19-game double-figure scoring streak.

2017-18 GAME-BY-GAME STATISTICS												
Opponent	GS	FG	3FG	FT	O-D-R	PF	TP	A	T0	B	S	MP
San Diego Christian												
at Arizona State												
McNeese State												
Eastern Illinois												
vs. Sacramento State												
vs. TBD												
vs. TBD												
at San Diego												
Bradley												
California												
Gonzaga												
at Wyoming												
Utah State												
at Colorado State												
San Jose State												
at Boise State												
Fresno State												
at New Mexico												
Colorado State												
at UNLV												
Air Force												
at Fresno State												
at Nevada												
Wyoming												
UNLV												
at Air Force												
at San Jose State												
Boise State												
Nevada												

MISCELLANEOUS STATS / SAN DIEGO STATE RECORD

2017-	18 Season		Career	Caree
Category	Games	SDSU W/L	Games	SDSU W/
Double-Figure Scoring	0	0-0	42	0-0
Double-Figure Assists	0	0-0	0	0-
Double-Doubles	0	0-0	0	0-
Led SDSU in Scoring	0	0-0	0	0-
Led SDSU in Rebounding	0	0-0	0	0-
Led SDSU in Assists	0	0-0	0	0-
15+ Point Games	0	0-0	27	0-
5+ Assist Games	0	0-0	23	0-
Consecutive Games	Current	Long		
Double-Figure Scoring	19	19		
With At Least 1 Assist	9	37		
Played 30 or More Minutes	8	18		
Consecutive Made FTs	8	N/A		

► W/	ATSON	CAREER S	TATISTIC	CS														* - San F	rancisco
Year	G-GS	MinAvg.	FG-FGA	Pct.	3P-3PA	Pct.	FT-FTA	Pct.	OR	DR	Reb	Avg.	PF-D	AT	то	BS	ST	Pts	Avg.
14-15*	31-17	732-23.6	82-214	.383	16-64	.250	81-111	.730	13	39	52	1.7	58-2	78	59	0	31	261	8.4
15-16*	30-30	1,041-34.7	192-459	.418	65-186	.349	159-217	.733	9	65	74	2.5	53-2	146	89	0	27	608	20.3
17-18																			
Totals	61-47	1,773-29.1	274-673	.407	81-250	.324	240-328	.732	22	104	126	2.1	111-4	224	148	0	58	869	14.2

CAREER HIGHS

Points Career

Rebounds Career

Assists

Career

Field Goals Career

Field Goals Attempted Career

Three-Point Field Goals Career

Three-Point FG Attempted Career

Free Throws Career

Free Throws Attempted Career

Steals Career

Blocked Shots Career

Minutes Played Career



2 • ADAM SEIKO

GUARD • 6-3 • 195 • FRESHMAN - HS BOSTON, MASS. (SIERRA CANYON HIGH (CALIF.))

Quick Hits

* Rated a three-star player by Rivals at the time of his signing.

* Averaged 10.4 points (.430 3FG), 3.2 rebounds, 2.0 assists and 1.6 steals as a senior, according to MaxPreps.

* Helped SCHS to a 27-3 record (7-0 Gold Coast League), a No. 5 state ranking and a No. 15 national ranking in 2016-17, according to MaxPreps.

					GAME S				-			
Opponent	GS	FG	3FG	FT	O-D-R	PF	TP	A	TO	B	S	MP
San Diego Christian												
at Arizona State												
McNeese State												
Eastern Illinois												
vs. Sacramento State												
vs. TBD												
vs. TBD												
at San Diego												
Bradley												
California												
Gonzaga												
at Wyoming												
Utah State												
at Colorado State												
San Jose State												
at Boise State												
Fresno State												
at New Mexico												
Colorado State												
at UNLV												
Air Force												
at Fresno State												
at Nevada												
Wyoming												
UNLV												
at Air Force												
at San Jose State												
Boise State												
Nevada												

MISCELLANEOUS STATS / SAN DIEGO STATE RECORD

Category	Games	SDSU W/L	
Double-Figure Scoring	0	0-0	
15-Point Games	0	0-0	
Led SDSU in Scoring	0	0-0	
Led SDSU in Rebounding	0	0-0	
Led SDSU in Assists	0	0-0	
Multiple Steals	0	0-0	
One Turnover or Less	0	0-0	
Consecutive Games	Current	Long	
Consecutive Games Played	0	0	
Without Fouling Out	0	0	
Scoring A Point	0	0	
One Turnover or Less	0	0	

SEIKO CAREER STATISTICS

Year G-GS 3P-3PA FT-FTA TO ST Pts Avg. Min.-Avg. FG-FGA Pct. Pct. Pct. OR DR Reb Avg. PF-D AT BS 17-18

Points

Season Career 27 vs. Fresno State (1-19-16)

Rebounds

Season

Career 12 vs. Air Force (3-1-17)

Assists Season

Career 7 vs. UNLV (2-19-17) 7 vs. Savannah State (11-28-16)

Field Goals

Season Career 9 at UNLV (1-17-17) 9 vs. Fresno State (1-19-16)

Field Goals Attempted

Season

Career 17 vs. New Mexico (2-6-16) 17 at Colorado State (1-13-16)

Three-Point Field Goals

Season Career 4 - seven times

Three-Point FG Attempted

Season Career 12 vs. Air Force (2-13-16)

Free Throws

Season Career 9 at Wyoming (1-14-15)

Free Throws Attempted

Season Career 12 vs. Fresno State (1-19-16) 12 vs. St. John's (3-20-15)

Steals

Season Career 5 vs. Tulsa (12-23-16) 5 vs. Arizona State (12-10-16)

Blocked Shots


Season

Se

Career 2 vs. Boise State (3-9-17) 2 vs. San José State (1-10-17) 2 vs. Utah State (3-10-16)

Minutes Played

eason	
areer	37 vs. Colorado State (3-10-17)
	37 vs. Tulsa (12-23-16)
	37 at Fresno State (2-10-16)
	37 at Nevada (1-26-16)
	37 vs. Fresno State (1-19-16)
	37 at Colorado State (1-13-16)



3 • TREY KELL

GUARD • 6-4 • 216 • SENIOR - 3L SAN DIEGO, CALIF. (ST. AUGUSTINE HIGH)

Quick Hits

* Enters the season as the team's top returner in scoring, assists, steals, free throws and minutes.

* Averaged 6.7 rebounds in the last two months of the 2016-17 season (12 games). * Owns the most starting experience of any Aztec on the roster with 85 career starting

assignments, including 70 of the last 71 after not starting on Senior Night last year.

Opponent	GS	FG	3FG	FT	O-D-R	PF	TP	A	TO	В	s	MP
San Diego Christian	•••				•••					-	-	
at Arizona State												
McNeese State												
Eastern Illinois												
vs. Sacramento State												
vs. TBD												
vs. TBD												
at San Diego												
Bradley												
California												
Gonzaga												
at Wyoming												
Utah State												
at Colorado State												
San Jose State												
at Boise State												
Fresno State												
at New Mexico												
Colorado State												
at UNLV												
Air Force												
at Fresno State												
at Nevada												
Wyoming												
UNLV												
at Air Force												
at San Jose State												
Boise State												
Nevada												

MISCELLANEOUS STATS / SAN DIEGO STATE RECORD

2017-	18 Season		Career	Caree
Category	Games	SDSU W/L	Games	SDSU W/I
Double-Figure Scoring	0	-0	58	43-15
Double-Figure Assists	0	0-0	0	0-0
Double-Doubles	0	0-0	1]-
Led SDSU in Scoring	0	0-0	28	20-
Led SDSU in Rebounding	0	0-0	8	4-
Led SDSU in Assists	0	0-0	30	20-1
15+ Point Games	0	0-0	32	25-
5+ Assist Games	0	0-0	8	7-
Consecutive Games	Current	Long		
Double-Figure Scoring	3	20		
With At Least 1 Assist	26	26		
Played 30 or More Minutes	3	13		
Consecutive Made FTs	0	17		

► KELL CAREER STATISTICS

Year	G-GS	MinAvg.	FG-FGA	Pct.	3P-3PA	Pct.	FT-FTA	Pct.	OR	DR	Reb	Avg.	PF-D	AT	TO	BS	ST	Pts	Avg.
14-15	35-15	709-20.3	62-186	.333	15-68	.221	58-91	.637	19	/9	98	2.8	33-0	56	38	3	20	197	5.6
15-16	38-38	1,084-28.5	158-390	.405	71-185	.384	90-135	.667	29	113	142	3.7	51-1	54	68	7	30	477	12.6
16-17	33-32	1,050-31.8	143-381	.375	38-142	.268	111-145	.766	17	145	162	4.9	56-2	96	57	14	45	435	13.2
17-18																			
Totals	106-85	2,843-26.8	363-957	.379	124-395	.314	259-371	.698	65	337	402	3.8	140-3	206	163	24	95	1,109	10.5

CAREER HIGHS

Points Career

Rebounds Career

Assists

Career

Field Goals Career

Field Goals Attempted Career

Three-Point Field Goals Career

Three-Point FG Attempted Career

Free Throws Career

Free Throws Attempted Career

Steals Career

Blocked Shots Career

Minutes Played Career



4 • MICHAEL SOHIKISH

GUARD • 5-9 • 160 • JUNIOR - RS SAN DIEGO, CALIF. (UNIVERSITY CITY HIGH)

Quick Hits

* Named team co-captain for the Centurions and was a San Diego Union-Tribune All-Academic Team selection in 2013 and 2014.

* Led University City in scoring his final two seasons.

* During his senior season in 2014, he helped the Centurions to a 15-12 record, which was a seven-win improvement over the year before, while averaging 13.6 points, 5.6 assists and 2.1 steals.

Onnonant	GS	FG	3FG	FT	O-D-R	PF	TP	Α	TO	В	s	MF
Opponent San Diego Christian	63	ru	310	ri.	0-D-K	rr	IF	A	10	D	3	INIP
at Arizona State												
McNeese State												
Eastern Illinois												
vs. Sacramento State												
vs. TBD												
vs. TBD												
at San Diego												
Bradley												
California												
Gonzaga												
at Wyoming												
Utah State												
at Colorado State												
San Jose State												
at Boise State												
Fresno State												
at New Mexico												
Colorado State												
at UNLV												
Air Force												
at Fresno State												
at Nevada												
Wyoming												
UNLV												
at Air Force												
at San Jose State												
Boise State												
Nevada												

MISCELLANEOUS STATS / SAN DIEGO STATE RECORD

Category	Games	SDSU W/L	
Double-Figure Scoring	0	0-0	
15-Point Games	0	0-0	
Led SDSU in Scoring	0	0-0	
Led SDSU in Rebounding	0	0-0	
Led SDSU in Assists	0	0-0	
Multiple Steals	0	0-0	
One Turnover or Less	0	0-0	
Consecutive Games	Current	Long	
Consecutive Games Played	0	0	
Without Fouling Out	0	0	
Scoring A Point	0	0	
One Turnover or Less	0	0	

SOHIKISH CAREER STATISTICS

Pts Avg. Year G-GS 3P-3PA FT-FTA Avg. TO ST Min.-Avg. FG-FGA Pct. Pct. Pct. OR DR Reb PF-D AT BS 17-18

CAREER HIGHS

Points Career

Rebounds Career

Assists

Career

Field Goals Career

Field Goals Attempted Career

Three-Point Field Goals Career

Three-Point FG Attempted Career

Free Throws Career

Free Throws Attempted Career

Steals Career

Blocked Shots Career

Minutes Played Career



5 • JALEN MCDANIELS

FORWARD • 6-10 • 195 • FRESHMAN - RS FEDERAL WAY, WASH. (FEDERAL WAY HIGH)

Quick Hits * Redshirted last season.

 * Finished his prep career at No. 98 on the Rivals 150 to go with four stars after signing with the Aztecs at No. 127 and three stars.

* Named an Associated Press Washington state Class 4A first-team selection as a senior after averaging 19 points, 10 rebounds and four blocked shots during the regular season.

* During his final campaign, he helped Federal Way to an undefeated 29-0 record and a Class 4A state title for the second time in as many years.

Opponent	GS	FG	3FG	FT	O-D-R	PF	TP	Α	TO	В	s	MF
San Diego Christian	03	ru	310	ri.	0-D-K	rr.	IF	A	10	D	3	MI
at Arizona State												
McNeese State												
Eastern Illinois												
vs. Sacramento State												
vs. TBD												
vs. TBD												
at San Diego												
Bradley												
California												
Gonzaga												
at Wyoming												
Utah State												
at Colorado State												
San Jose State												
at Boise State												
Fresno State												
at New Mexico												
Colorado State												
at UNLV												
Air Force												
at Fresno State												
at Nevada												
Wyoming												
UŃLV												
at Air Force												
at San Jose State												
Boise State												
Nevada												

MISCELLANEOUS STATS / SAN DIEGO STATE RECORD

Category	Games	SDSU W/L	
Double-Figure Scoring	0	0-0	
15-Point Games	0	0-0	
Led SDSU in Scoring	0	0-0	
Led SDSU in Rebounding	0	0-0	
Led SDSU in Assists	0	0-0	
Multiple Steals	0	0-0	
One Turnover or Less	0	0-0	
Consecutive Games	Current	Long	
Consecutive Games Played	0	0	
Without Fouling Out	0	0	
Scoring A Point	0	0	
One Turnover or Less	0	0	

MCDANIELS CAREER STATISTICS

Year	G-GS	MinAvg.	FG-FGA	Pct.	3P-3PA	Pct.	FT-FTA	Pct.	OR	DR	Reb	Avg.	PF-D	AT	TO	BS	ST	Pts	Avg.
17-18		·										•							•

Points

Season Career 21 vs. Boise State (3-9-17)

Rebounds

Season

Career 9 vs. San José State (1-10-17) 9 vs. Miss. Valley State (11-14-14)

Assists

Season 2 at Air Force (1-24-17) Career 2 vs. San José State (1-10-17) 2 vs. Georgetown (12-27-14) 2 vs. Savannah State (12-6-14)

Field Goals

Season Career 7 vs. Boise State (3-9-17)

Field Goals Attempted

Season Career 13 at Boise State (1-7-17)

Three-Point Field Goals

eason	
areer	5 vs. Boise State (3-9-17)
	5 at Boise State (1-7-17)
	5 at Nevada (1-4-17)

Three-Point FG Attempted

beuson	
Career	9 vs. San José State (1-10-17
	9 at Nevada (1-4-17)
	9 vs. Tulsa (12-23-16)

Free Throws

Season Career 6 vs. Fresno State (2-22-17) 6 vs. Alabama State (12-12-16) 6 vs. Miss. Valley State (11-14-14)

Free Throws Attempted

Season 9 vs. Fresno State (2-22-17) Career

Steals

Season 3 at UNLV (1-17-17) Career

Blocked Shots

Season Career 1 - 10 times

Minutes Played

Season Career 34 at Boise State (1-7-17)



10 • MAX MONTANA

FORWARD • 6-9 • 210 • JUNIOR - 1L CALABASAS, CALIF. (INDIANA)

Quick Hits

* Made 52 three-pointers, just four behind the team leader last season, despite missing four games due to injury.

* Is one of five returners to have started at least one game in 2016-17.

 * Ranked fifth on the team last season in offensive rebounds (31) while only playing the seventh most minutes.

	20	17-18	3 GAM	E-BY-	GAME S	TATIS	TICS					
Opponent	GS	FG	3FG	FT	O-D-R	PF	TP	A	TO	B	S	M
San Diego Christian												
at Arizona State												
McNeese State												
Eastern Illinois												
vs. Sacramento State												
vs. TBD												
vs. TBD												
at San Diego												
Bradley												
California												
Gonzaga												
at Wyoming												
Utah State												
at Colorado State												
San Jose State												
at Boise State												
Fresno State												
at New Mexico												
Colorado State												
at UNLV												
Air Force												
at Fresno State												
at Nevada												
Wyoming												
UNLV												
at Air Force												
at San Jose State												
Boise State												
Nevada												

MISCELLANEOUS STATS / SAN DIEGO STATE RECORD

2017-	18 Season		Career	Career
Category	Games	SDSU W/L	Games	SDSU W/L
Double-Figure Scoring	0	0-0	11	4-6
Double-Figure Rebounds	0	0-0	0	0-0
Double-Doubles	0	0-0	0	0-0
Led SDSU in Scoring	0	0-0	1	1-0
Led SDSU in Rebounding	0	0-0	6	5-1
Led SDSU in Assists	0	0-0	0	0-0
15+ Point Games	0	0-0	5	2-2
One Turnover or Less	0	0-0	52	15-9
Multiple Three-Pointers	0	0-0	14	6-8
Consecutive Games	Current	Long		
Double-Figure Scoring	0	4		
With At Least 1 Assist	0	2		
Played 30 or More Minutes	0	1		
Consecutive Made FTs	1	10		

► HO	ETZEL (CAREER S	TATISTIC	:S														*-	Indiana
Year	G-GS	MinAvg.	FG-FGA	Pct.	3P-3PA	Pct.	FT-FTA	Pct.	OR	DR	Reb	Avg.	PF-D	AT	TO	BS	ST	Pts	Avg.
14-15*	31-0	240-7.7	24-56	.429	10-29	.345	15-21	.714	10	31	41	1.3	32-1	10	13	3	4	73	2.4
16-17	29-10	556-19.2	68-187	.364	52-150	.347	34-42	.810	31	80	111	3.8	50-2	12	25	7	17	222	7.7
17-18																			
Totals	60-10	796-13.3	92-243	.379	62-179	.346	49-63	.778	41	111	152	2.5	82-3	22	38	10	21	295	4.9

CAREER HIGHS

Points Career

Rebounds Career

Assists

Career

Field Goals Career

Field Goals Attempted Career

Three-Point Field Goals Career

Three-Point FG Attempted Career

Free Throws Career

Free Throws Attempted Career

Steals Career

Blocked Shots Career

Minutes Played Career



11 • MATT MITCHELL

FORWARD • 6-6 • 230 • FRESHMAN - HS RIVERSIDE, CALIF. (ROOSEVELT HIGH)

Quick Hits

* A three-star forward, according to Rivals and Scout and was named *The Press-Enterprise's* HSGametime Boys Basketball Player of the Year for the 2016-17 campaign.
* Helped Roosevelt High School (26-8; 10-0) win its first Big VIII League title, capture the CIF Southern California Regional championship and claim the CIF State Division I crown.
* Finished with senior-season averages of 25.4 points, 9.5 rebounds, 3.0 assists and 2.2 steals, while making 41 percent of his three-point attempts and 89 percent from the charity stripe.

* Posted 10 games with at least 30 points, had 26 games where he scored a minimum of 20, and recorded 16 double-doubles.

GS	50										
	FG	3FG	FT	O-D-R	PF	TP	A	TO	B	s	MP

MISCELLANEOUS STATS / SAN DIEGO STATE RECORD

Category	-18 Season Games	SDSU W/L	
Double-Figure Scoring	0	0-0	
15-Point Games	0	0-0	
Led SDSU in Scoring	0	0-0	
Led SDSU in Rebounding	0	0-0	
Led SDSU in Assists	0	0-0	
Multiple Steals	0	0-0	
One Turnover or Less	0	0-0	
Consecutive Games	Current	Long	
Consecutive Games Played	0	Ö	
Without Fouling Out	0	0	
Scoring A Point	0	0	
One Turnover or Less	0	0	

MITCHELL CAREER STATISTICS

Pts Avg. G-GS Min.-Avg. 3P-3PA Year FG-FGA Pct. Pct. FT-FTA Pct. OR DR Reb Avg. PF-D AT TO BS ST 17-18

CAREER HIGHS

Points Career

Rebounds Career

Assists

Career

Field Goals Career

Field Goals Attempted Career

Three-Point Field Goals Career

Three-Point FG Attempted Career

Free Throws Career

Free Throws Attempted Career

Steals Career

Blocked Shots Career

Minutes Played Career



20 • JORDAN SCHAKEL

GUARD • 6-6 • 195 • FRESHMAN - HS TORRANCE, CALIF. (BISHOP MONTGOMERY HIGH)

Quick Hits

* Tabbed as a four-star player by both ESPN and Scout, and the 137th player nationally on the Rivals 150, at the time of his signing.

* Won a school-record 118 games in his career.

* Guided the Knights to their first CIF State Open Division championship, a CIF Southern Section Open Division title and a Del Rey League crown as a senior.

* Pushed Bishop Montgomery to No. 1 in the CalHiSports rankings, and finished at No. 1 in the state and No. 3 in the nation, according to MaxPreps.

	20	17-10	J UAINI	C-D -	GAME S	TATIS	ncs					
Opponent	GS	FG	3FG	FT	O-D-R	PF	TP	A	TO	B	S	MF
San Diego Christian												
at Arizona State												
McNeese State												
Eastern Illinois												
vs. Sacramento State												
vs. TBD												
vs. TBD												
at San Diego												
Bradley												
California												
Gonzaga												
at Wyoming												
Utah State												
at Colorado State												
San Jose State												
at Boise State												
Fresno State												
at New Mexico												
Colorado State												
at UNLV												
Air Force												
at Fresno State												
at Nevada												
Wyoming												
UNLV												
at Air Force												
at San Jose State												
Boise State												
Nevada												

MISCELLANEOUS STATS / SAN DIEGO STATE RECORD

Category	Games	SDSU W/L	
Double-Figure Scoring	0	0-0	
15-Point Games	0	0-0	
Led SDSU in Scoring	0	0-0	
Led SDSU in Rebounding	0	0-0	
Led SDSU in Assists	0	0-0	
Multiple Steals	0	0-0	
One Turnover or Less	0	0-0	
Consecutive Games	Current	Long	
Consecutive Games Played	0	0	
Without Fouling Out	0	0	
Scoring A Point	0	0	
One Turnover or Less	0	0	

SCHAKEL CAREER STATISTICS

Year	G-GS	MinAvg.	FG-FGA	Pct.	3P-3PA	Pct.	FT-FTA	Pct.	OR	DR	Reb	Avg.	PF-D	AT	TO	BS	ST	Pts	Avg.
17-18		-										-							-

Points

Season

Career 22 vs. Boise State (3-9-17) 22 at Colorado State (1-24-15)

Rebounds

Season Career 12 at UNLV (3-8-17 12 vs. Washington (3-21-16)

Assists

Season Career 5 vs. UNLV (3-5-16)

Field Goals

Season Career 9 at Colorado State (1-24-15)

Field Goals Attempted

Season Career 16 vs. Fresno State (3-12-16)

Three-Point Field Goals

Season Career 4 at Colorado State (1-24-15)

Three-Point FG Attempted

Season

Career 5 - nine times

Free Throws

Season Career 7 vs. Boise State (3-9-17)

Free Throws Attempted

Season Career 8 vs. Boise State (3-9-17) 8 at New Mexico (3-4-17) 8 vs. Wyoming (1-31-17)

Steals

Season Career 4 vs. Wyoming (1-31-17)

Blocked Shots

Season Career 3 vs. Southern Miss (12-22-16) 3 vs. Colorado State (2-2-16) 3 vs. Nevada (3-7-15) 3 vs. Boise State (2-28-15)

Minutes Played

Season Career 37 at New Mexico (3-1-16)

21 • MALIK POPE

FORWARD • 6-10 • 220 • SENIOR - 3L SACRAMENTO, CALIF. (LAGUNA CREEK HIGH)

Quick Hits

* Enters the season as the team's top returning rebounder (6.1) and shot blocker (23), and third-leading scorer (11.0).

* In his final 14 games of 2016-17, he averaged 13.1 points and 7.1 rebounds, while shooting 46.0 percent, including 46.9 percent from three-point range.

* In his final three games of the season, at the MW Championship, he averaged 17.7 points (.474 FG, .667 3FG, .813 FT), 9.0 rebounds, 2.0 assists, 1.0 blocked shots and 1.0 steals.

Opponent	GS	FG	3FG	FT	O-D-R	PF	TP	Α	TO	B	S	М
San Diego Christian			010		0 J K			^			5	
at Arizona State												
McNeese State												
Eastern Illinois												
vs. Sacramento State												
vs. TBD												
vs. TBD												
at San Diego												
Bradley												
California												
Gonzaga												
at Wyoming												
Utah State												
at Colorado State												
San Jose State												
at Boise State												
Fresno State												
at New Mexico												
Colorado State												
at UNLV												
Air Force												
at Fresno State												
at Nevada												
Wyoming												
UNLV												
at Air Force												
at San Jose State												
Boise State												
Nevada												

MISCELLANEOUS STATS / SAN DIEGO STATE RECORD

2017-	18 Season		Career	Career
Category	Games	SDSU W/L	Games	SDSU W/I
Double-Figure Scoring	0	0-0	29	21-8
Double-Doubles	0	0-0	7	6-1
Led SDSU in Scoring	0	0-0	14	9-5
Led SDSU in Rebounding	0	0-0	22	15-1
Led SDSU in Assists	0	0-0	9	6-
15+ Point Games	0	0-0	13	9-4
2+ Assist Games	0	0-0	22	15-3
Consecutive Games	Current	Long		
Double-Figure Scoring	3	4		
With At Least 1 Assist	5	5		
Played 30 or More Minutes	1	3		
Consecutive Made FTs	0	8		

POPE CAREER STATISTICS

Year 14-15	G-GS 31-0	<i>MinAvg.</i> 459-14.8	FG-FGA 56-123	Pct. .455	3P-3PA 20-49	<i>Pct.</i> .408	FT-FTA 27-40	<i>Pct.</i> .675	OR 25	DR 59	Reb 84	Avg.	PF-D 30-0	AT 19	TO 25	BS 24	ST 8	Pts 159	Avg.
15-16	38-16	810-21.3	101-252	.401	38-102	.373	37-57	.649	33	156	189	5.0	56-1	29	41	29	10	277	7.3
16-17 17-18	24-21	621-25.9	96-212	.453	20-51	.392	52-74	.703	42	105	147	6.1	52-1	36	34	23	18	264	11.0
Totals	93-37	1,890-20.3	253-587	.431	78-202	.386	116-171	.678	100	320	420	4.5	138-2	84	100	76	36	700	7.5

Points Season

Career 5 at Utah State (2-15-17)

Rebounds Season

Career 3 at Utah State (2-15-17)

Assists

Season Career

Field Goals

Season Career 2 at Utah State (2-15-17) 2 vs. SD Christian (11-16-16)

Field Goals Attempted

Season Career 6 vs. SD Christian (11-16-16)

Three-Point Field Goals

Season Career 1 at Utah State (2-15-17)

Three-Point FG Attempted

Season

5045011	
Career	1 vs. Fresno State (2-22-17)
	1 at Utah State (2-15-17)
	1 vs. SD Christian (11-16-16)
	1 at Gonzaga (11-14-16)

Free Throws

Season Career

Free Throws Attempted Season Career

Steals

Season Career 1 at Utah State (2-15-17)

Blocked Shots

Season

Career

Minutes Played

Season Career 18 vs. SD Christian (11-16-16)

24 • NOLAN NARAIN

FORWARD • 6-10 • 226 • SOPHOMORE - 1L HAMILTON, ONTARIO, CANADA (LA LUMIERE SCHOOL (IND.))

Quick Hits

* Entering his third season in the program and his second as an active roster player.

- * Grabbed at least one rebound in his last seven outings of 2016-17.
- * Is part of a four-man frontcourt that features no player under 6-9.

	20	17-18	B GAM	E-BY	-GAME S	TATIS	TICS					
Opponent	GS	FG	3FG	FT	O-D-R	PF	TP	A	T0	B	S	MP
San Diego Christian												
at Arizona State												
McNeese State												
Eastern Illinois												
vs. Sacramento State												
vs. TBD												
vs. TBD												
at San Diego												
Bradley												
California												
Gonzaga												
at Wyoming												
Utah State												
at Colorado State												
San Jose State												
at Boise State												
Fresno State												
at New Mexico												
Colorado State												
at UNLV												
Air Force												
at Fresno State												
at Nevada												
Wyoming												
UNLV												
at Air Force												
at San Jose State												
Boise State												
Nevada												

MISCELLANEOUS STATS / SAN DIEGO STATE RECORD

2017	-18 Season		Career	Caree
Category	Games	SDSU W/L	Games	SDSU W/
Double-Figure Scoring	0	0-0	0-0	0-
15-Point Games	0	0-0	0-0	0-
Led SDSU in Scoring	0	0-0	0-0	0-
Led SDSU in Rebounding	0	0-0	0-0	0-
Led SDSU in Assists	0	0-0	0-0	0-
Multiple Steals	0	0-0	0-0	0-
One Turnover or Less	0	0-0	9	7-
Consecutive Games	Current	Long		
Consecutive Games Played	0	3		
Without Fouling Out	9	9		
Scoring A Point	0	1		
One Turnover or Less	9	9		

► NARAIN CAREER STATISTICS

-				-															
Year	G-GS	MinAvg.	FG-FGA	Pct.	3P-3PA	Pct.	FT-FTA	Pct.	OR	DR	Reb	Avg.	PF-D	AT	TO	BS	ST	Pts	Avg.
16-17	9-0	55-6.1	6-18	.333	1-4	.250	0-0	.000	2	7	9	1.0	9-0	0	3	0	1	13	1.4
17-18																			
Totals	9-0	55-6.1	6-18	.333	1-4	.250	0-0	.000	2	7	9	1.0	9-0	0	3	0	1	13	1.4



Points Season 21 vs. UMKC (11-14-14) Career

Rebounds

Season Career 7 vs. UMKC (11-14-14)

Assists

Season Career 3 vs. Florida (2-24-15)

Field Goals

Season 9 vs. UMKC (11-14-14) Career

Field Goals Attempted

Season 23 vs. UMKC (11-14-14) Career

Three-Point Field Goals

Season Career 4 at Chaminade (11-26-14)

Three-Point FG Attempted Season

8 at Chaminade (11-26-14) Career

Free Throws

Season 8 vs. Arizona (11-24-14) Career

Free Throws Attempted

Season Career 12 vs. Arizona (11-24-14)

Steals

Season 3 at Chaminade (11-26-14) Career

Blocked Shots

Season Career 1 at New Mexico (3-4-17) 1 vs. San José State (1-10-17) 1 vs. Oklahoma State (12-30-14) 1 vs. Elon (12-11-14)

Minutes Played

Season Career 36 vs. UMKC (11-14-14)

31 • MONTAQUE GILL-CAESAR

GUARD • 6-6 • 216 • JUNIOR - 1L VAUGHAN, ONTARIO, CANADA (MISSOURI)

Quick Hits

* Is one of five returning Aztecs who started at least one game in 2016-17. * Enters the season with 17 career double-figure scoring games, the fifth most among

active Aztecs.

* Committed one turnover or less in 20 of 26 games in 2016-17.

		17-18								-		
Opponent	GS	FG	3FG	FT	O-D-R	PF	TP	A	TO	B	S	M
San Diego Christian												
at Arizona State												
McNeese State												
Eastern Illinois												
vs. Sacramento State												
vs. TBD												
vs. TBD												
at San Diego												
Bradley												
California												
Gonzaga												
at Wyoming												
Utah State												
at Colorado State												
San Jose State												
at Boise State												
Fresno State												
at New Mexico												
Colorado State												
at UNLV												
Air Force												
at Fresno State												
at Nevada												
Wyoming												
UNLV												
at Air Force												
at San Jose State												
Boise State												
Nevada												

MISCELLANEOUS STATS / SAN DIEGO STATE RECORD

2017-	-18 Season		Career	Caree
Category	Games	SDSU W/L	Games	SDSU W/I
Double-Figure Scoring	0	0-0	17	4-(
Double-Figure Rebounds	0	0-0	0	0-
Double-Doubles	0	0-0	0	0-
Led SDSU in Scoring	0	0-0	0	0-0
Led SDSU in Rebounding	0	0-0	1	0-
Led SDSU in Assists	0	0-0	0	0-
15+ Point Games	0	0-0	7	0-
One Turnover or Less	00	0-0	31	12-
Multiple Three-Pointers	0	0-0	9]-
Consecutive Games	Current	Long		
Double-Figure Scoring	0	ĩ		
With At Least 1 Assist	0	3		
Played 30 or More Minutes	0	1		
Consecutive Made FTs	2	13		

► GII	LL-CAES	AR CARE	ER STATI	STICS														*-	Missouri
Year	G-GS	MinAvg.	FG-FGA	Pct.	3P-3PA	Pct.	FT-FTA	Pct.	OR	DR	Reb	Avg.	PF-D	AT	TO	BS	ST	Pts	Avg.
14-15*	27-13	647-24.0	84-231	.364	29-94	.309	49-66	.742	20	60	80	3.0	55-1	14	52	2	19	246	9.1
16-17	26-2	320-12.3	28-100	.280	5-36	.139	25-33	.758	15	31	46	1.8	25-0	6	23	2	9	86	3.3
17-18																			
Totals	53-15	967-18.2	112-331	.338	34-130	.262	74-99	.747	35	91	126	2.4	80-1	20	75	4	28	332	6.3



Points

Season Career 30 at Nevada (1-4-17)

Rebounds

Season Career 7 vs. San José State (1-10-17)

Assists

Season Career 9 vs. Savannah State (11-28-16)

Field Goals

Season Career 12 at Nevada (1-4-17)

Field Goals Attempted

Season Career 25 at Nevada (1-4-17)

Three-Point Field Goals

Season Career 7 at Grand Canyon (12-7-16)

Three-Point FG Attempted

Season Career 12 at Nevada (1-4-17)

Free Throws

Season Career 10 vs. New Mexico (2-6-16)

Free Throws Attempted

Season Career 10 vs. New Mexico (2-6-16)

Steals


Season Career 4 at Wyoming (2-24-16)

Blocked Shots

Season Career 2 vs. San José State (1-10-17) 2 vs. California (11-21-16) 2 vs. Wyoming (12-30-15) 2 at Utah (11-16-15)

Minutes Played

Season Career 38 vs. New Mexico (2-6-16)



42 • JEREMY HEMSLEY

GUARD • 6-3 • 200 • JUNIOR - 2L RANCHO CUCAMONGA, CALIF. (DAMIEN HIGH)

Quick Hits

* Averaged career highs in scoring, rebounding and assists last season.

- * Enters the season just 145 points shy of reaching the 1,000-point plateau.
- * SDSU is 10-1 when he has at least four assists, 15-5 when he scored at least 15 points

and 21-7 when he commits one turnover or less.

	20	17-10	5 GAM	E-RI.	-GAME S	TATIS	IICS					
Opponent	GS	FG	3FG	FT	O-D-R	PF	TP	A	TO	B	S	MP
San Diego Christian												
at Arizona State												
McNeese State												
Eastern Illinois												
vs. Sacramento State												
vs. TBD												
vs. TBD												
at San Diego												
Bradley												
California												
Gonzaga												
at Wyoming												
Utah State												
at Colorado State												
San Jose State												
at Boise State												
Fresno State												
at New Mexico												
Colorado State												
at UNLV												
Air Force												
at Fresno State												
at Nevada												
Wyoming												
UNLV												
at Air Force												
at San Jose State												
Boise State												
Nevada												

MISCELLANEOUS STATS / SAN DIEGO STATE RECORD

2017-	-18 Season		Career	Career
Category	Games	SDSU W/L	Games	SDSU W/L
Double-Figure Scoring	0	0-0	47	32-15
Double-Figure Assists	0	0-0	0	0-0
Double-Doubles	0	0-0	0	0-0
Led SDSU in Scoring	0	0-0	26	16-10
Led SDSU in Rebounding	0	0-0	0	0-0
Led SDSU in Assists	0	0-0	25	16-9
15+ Point Games	0	0-0	20	15-5
5+ Assist Games	0	0-0	8	7-
One Turnover or Less	0	0-0	29	22-7
Consecutive Games	Current	Long		
Double-Figure Scoring	2	8		
With At Least 1 Assist	4	11		
Played 30 or More Minutes	1	4		
Consecutive Made FTs	0	17		

HEMSLEY CAREER STATISTICS

-																			
Year	G-GS	MinAvg.	FG-FGA	Pct.	3P-3PA	Pct.	FT-FTA	Pct.	OR	DR	Reb	Avg.	PF-D	AT	TO	BS	ST	Pts	Avg.
15-16	37-25	1,014-27.4	147-342	.430	42-118	.356	107-141	.759	19	70	89	2.4	82-3	68	71	12	27	443	12.0
16-17	32-31	917-28.7	146-352	.415	56-150	.373	64-102	.627	16	62	78	2.4	67-1	66	64	9	20	412	12.9
17-18																			
Totals	69-56	1,931-28.0	293-694	.422	98-268	.366	171-243	.704	35	132	167	2.4	149-4	134	135	21	47	855	12.4

Points

Season Career 15 vs. UC Irvine (11-16-16)

Rebounds

Season Career 14 at Washington (2-18-16)

Assists

Season Career 2 vs. Stanford (2-6-16) 2 at Utah (1-27-16)

Field Goals

Season Career 4 vs. Oregon (2-22-17) 4 vs. Colorado (2-5-17) 4 at Washington State (2-21-16) 4 vs. Stanford (2-6-16)

Field Goals Attempted

Season Career 8 at Washington State (2-21-16)

Three-Point Field Goals Season Career

Three-Point FG Attempted Season Career

Free Throws

Season Career 7 vs. UC Irvine (11-16-16)

Free Throws Attempted

Season Career 12 vs. UC Irvine (11-16-16)

Steals

Season Career 2 vs. UC Irvine (11-16-16)

Blocked Shots

Season Career 4 vs. San Diego State (11-21-16) 4 vs. South Dakota State (11-11-16)

Minutes Played

Season Career 34 vs. UC Irvine (11-16-16)

45 • KAMERON ROOKS

CENTER • 7-1 • 266 • SENIOR - TR SAN MARCOS, CALIF. (CALIFORNIA)

Quick Hits

- * Earned his bachelor's degree from California and is a graduate transfer.
- * Is a 54.1-percent shooter for his career.
- * Has previously played against four teams (Arizona State, Fresno State, Nevada, Wyoming) on this season's schedule.

					-GAME S							
Opponent	GS	FG	3FG	FT	O-D-R	PF	TP	A	TO	B	S	MF
San Diego Christian												
at Arizona State												
McNeese State												
Eastern Illinois												
vs. Sacramento State												
vs. TBD												
vs. TBD												
at San Diego												
Bradley												
California												
Gonzaga												
at Wyoming												
Utah State												
at Colorado State												
San Jose State												
at Boise State												
Fresno State												
at New Mexico												
Colorado State												
at UNLV												
Air Force												
at Fresno State												
at Nevada												
Wyoming												
UNLV												
at Air Force												
at San Jose State												
Boise State												
Nevada												

MISCELLANEOUS STATS / SAN DIEGO STATE RECORD

2017-	18 Season		Career	Career
Category	Games	SDSU W/L	Games	SDSU W/L
Double-Figure Scoring	0	0-0	4	0-0
Double-Figure Rebounds	0	0-0	3	0-0
Double-Doubles	0	0-0	1	0-0
Led SDSU in Scoring	0	0-0	0	0-0
Led SDSU in Rebounding	0	0-0	0	0-0
Led SDSU in Assists	0	0-0	0	0-0
15+ Point Games	0	0-0	1	0-0
One Turnover or Less	0	0-0	52	0-0
Multiple Blocked Shots	0	0-0	16	0-0
Consecutive Games	Current	Long		
Double-Figure Scoring	0	ī		
With At Least 1 Blocked Shot	1	4		
With At Least 1 Assist	0	3		
One Turnover or Less	5	11		

► RO	OKS C/	AREER STA	TISTICS															* - 60	alifornia
Year 13-14*	G-GS 26-0	<i>MinAvg.</i> 182-7.0	FG-FGA 12-28	<i>Pct.</i> .429	3P-3PA 0-0	<i>Pct.</i> .000	FT-FTA 9-17	Pct.	OR 13	DR 28	Reb 41	Avg. 1.6	PF-D 31-0	AT 4	ТО 6	BS 10	ST 3	Pts 33	Avg. 1.3
15-16*	33-10	566-17.2	47-82	.573	0-0	.000	26-46	.565	63	98	161	4.9	98-6	12	18	28 22	5	120	3.6
16-17* 171-8	24-10	411-17.1	41-75	.547	0-0	.000	36-60	.600	42	65	107	4.5	60-4	Ö	20	22	4	118	4.9
Totals	83-20	1,159-14.0	100-185	.541	0-0	.000	71-123	.577	118	191	309	3.7	189-10	24	44	60	12	271	3.3

SAN DIEGO STATE SCHEDULE/RESULTS

Record: 19-14 (Home: 10-4, Away: 4-9, Neutral: 5-1) Mountain West: 9-9 (Home: 6-3, Away: 3-6)

	SDSU			moomun	1 11051. 7		, .	,	Diego State High		
Date	NR	Opponent	SDSU R	esult	W-L	Record	MW	Scorer	Rebounder	Assists	Attendance
Nov. 11	rv/rv	SAN DIEGO	W	69-59	W1	1-0		Hemsley - 25	Williams - 5	Hemsley, Kell - 2	12,414 (c)
Nov. 14	rv/rv	at [14/14] Gonzaga	L	48-69	L1	1-1		, Kell, Hemsley - 14	Cheatham, Gill-Caesar - 6	Cheatham, Hemsley - 2	
Nov. 16	rv/rv	SAN DIEGO CHRISTIAN	W	81-58	W1	2-1		Hemsley - 23	Allen, Williams - 9	Hemsley - 5	12,414 (c)
Nov. 21		vs. [rv/rv] California~	W	77-65	W2	3-1		Hemsley - 15	Hoetzel - 7	Hemsley, Kell - 3	10,104
Nov. 28	rv/	SAVANNAH STATE	W	100-67	W3	4-1		, Cheatham - 18	Cheatham, Hoetzel - 8	Hemsley - 9	12,414 (c)
Dec. 3	rv/	at Loyola	L	59-65	L1	4-2		Kell - 16	Pope - 7	Pope - 3	2,189
Dec. 7		at Grand Canyon	L	72-76	L2	4-3		Hemsley - 28	Cheatham - 12	Pope - 3	7,171
Dec. 10		ARIZONA STATE	L	63-74	L3	4-4		Kell - 20	Allen - 8	Allen, Cheatham - 2	12,414 (c)
Dec. 12		ALABAMA STATE	W	73-41	W1	5-4		Pope - 16	Pope - 7	Allen, Cheatham - 3	12,414 (c)
Dec. 22		vs. Southern Miss#	W	66-51	W2	6-4		Cheatham - 16	Cheatham - 13	Kell - 5	5,942
Dec. 23		vs. Tulsa#	W	82-63	W3	7-4		Hemsley - 20	Hoetzel - 5	Kell - 4	5,873
Dec. 25		vs. San Francisco#	W	62-48	W4	8-4		Cheatham - 16	Cheatham - 11	Kell, Williams - 3	6,119
Jan. 1		NEW MEXICO*	L	62-68	L1	8-5	0-1	Hemsley - 16	Cheatham - 8	Kell - 5	12,414 (c)
Jan. 4		at Nevada*	L	69-72	L2	8-6	0-2	Hemsley - 30	Cheatham - 8	Cheatham - 6	8,461
Jan. 7		at Boise State*	L	68-78	L3	8-7	0-3	Allen - 17	Izundu - 8	Kell - 4	4,411
Jan. 10		SAN JOSÉ STATE*	W	76-61	W1	9-7	1-3	Hemsley, Hoetzel, Kell - 12	Hoetzel - 9	Hemsley, Kell - 4	12,414 (c)
Jan. 14		UTAH STATE*	W	74-55	W2	10-7	2-3	Hemsley, Shrigley - 14	Cheatham - 7	Kell - 5	12,414 (c)
Jan. 17		at UNLV*	W	64-51	W3	11-7	3-3	Kell - 24	Hoetzel, Pope - 5	Williams - 3	10,007
Jan. 24		at Air Force*	L	67-70	L1	11-8	3-4	Kell - 14	Hoetzel - 8	Cheatham, Hemsley - 3	1,705
Jan. 28		COLORADO STATE* (:03.8)	L	77-78	L2	11-9	3-5	Pope - 19	Pope - 7	Hemsley - 3	11,881
Jan. 31		WYOMING*	W	77-68	W1	12-9	4-5	Kell - 18	Pope - 8	Kell, Pope - 3	11,883
Feb. 4		at Fresno State*	W	70-67	W2	13-9	5-5	Kell - 22	Kell, Pope - 7	Pope - 3	8,882
Feb. 7		at San José State*	L	71-76	L1	13-10	5-6	Hemsley, Kell - 13	Kell - 9	Kell - 3	3,107
Feb. 12		NEVADA*	W	70-56	W1	14-10	6-6	Kell - 17	Pope - 10	Hemsley - 3	11,697
Feb. 15		at Utah State*	W	66-62	W2	15-10	7-6	Kell - 21	Kell - 7	Kell - 3	6,427
Feb. 19		UNLV*	W	77-64	W3	16-10	8-6	Pope - 17	Pope - 9	Kell - 7	11,896
Feb. 22		FRESNO STATE*	L	55-63	L1	16-11	8-7	Allen, Hemsley - 13	Pope - 6	Hemsley, Kell - 2	12,029
Feb. 25		at Colorado State* (:04.1)	L	55-56	L2	16-12	8-8	Allen - 12	Cheatham - 9	Allen, Hemsley, Kell - 2	7,856
Mar. 1		AIR FORCE*	W	51-38	W1	17-12	9-8	Pope - 11	Kell - 12	Kell - 4	12,044
Mar. 4		at New Mexico*	L	59-64	L1	17-13	9-9	Cheatham - 13	Kell - 9	Cheatham, Hemsley - 2	13,958
Mar. 8		at [11] UNLV` (MW-Opening Round)	W-ot	62-52	W1	18-13		Kell, Pope - 13	Pope - 12	Kell, Williams - 3	4,979
Mar. 9		vs. [3] Boise State` (MW-Quarterfinals)	W	87-68	W2	19-13		Pope - 22	Pope - 10	Kell - 5	5,057
Mar. 10		vs. [2] Colorado State` (MW-Semifinals)	L	63-71	L1	19-14		Pope - 18	Allen, Cheatham, Pope - 5	Kell - 3	6,211

Caps denotes home game. ~ - Golden 1 Center (Sacramento, Calif.). # - Hawaiian Airlines Diamond Head Classic (Stan Sheriff Center; Honolulu, Hawaii). * – Mountain West Game. ` - Mountain West Men's Basketball Championship (Thomas & Mack Center; Las Vegas, Nevada). c - Capacity crowd. SDSU NR - San Diego State national ranking (Associated Press and USA Today coaches polls at game time). Time to the right of opponent name indicates time remaining on a game-winning shot.

Record/Attendance Summary

				G	W-	L	T	otal	A	verag	e	Hig	h													
Home			1	4	10-4	4	170	,142		12,19	6	12,4	414 - ei	ght tim	es											
Mountain We	it			9	6-3	1	108	,672		12,07	5	12,4	414 - th	ree tim	es											
Away			1	3	4-9)	85	,153		6,55	0	13,9	958 at I	New Me	xico (M	ar. 4)										
Mountain We	t			8	3-5	;	64	,814		7,20	2	13,9	958 at I	New Me	xico (M	ar. 4)										
Neutral				6	5-1		34	,249		5,70	8	10,	104 vs.	Califor	nia (Nov	v. 21)										
Total			3	3	19-1	4	290	,144		8,79	2	13,9	958 at I	New Me	xico (M	ar. 4)										
Mountain We	it		1	8	9-9	1	173	,486		9,63	8	13,9	958 at I	New Me	xico (M	ar. 4)										
Win/Loss M	argin																									
1	2	3	4	5	6	7	8	9	10	11	12	13	14	15	16	17	19	20	21	23	32	33	:	=<3	=<5	=<10
Win		1	1					1	2		1	3	2	2			3			1	1	1		1	2	5
Loss 2		2	1	2	2		2			1	1								1					4	7	11

SEASON STATS

Record: 19-14 (Home: 10-4, A	way: 4-9, Neutral: 5-1)
------------------------------	-------------------------

							TOTAI	-		3-PTS	5					REBC	UNDS									
No.	Player	GP	GS	Min	Avg	FG	FGA	Pct	3FG	FGA	Pct	FT	FTA	Pct	Off	Def	Tot	Avg	PF	FO	A	TO	Blk	Stl	Pts	Avg
03	KELL, Trey	33	32	1050	31.8	143	381	.375	38	142	.268	111	145	.766	17	145	162	4.9	56	2	96	57	14	45	435	13.2
42	HEMSLEY, Jeremy	32	31	917	28.7	146	352	.415	56	150	.373	64	102	.627	16	62	78	2.4	67	1	66	64	9	20	412	12.9
14	CHEATHAM, Zylan	31	22	726	23.4	95	183	.519	2	12	.167	90	119	.756	69	125	194	6.3	83	2	43	60	18	33	282	9.1
04	ALLEN, Dakarai	33	33	932	28.2	102	194	.526	13	47	.277	56	86	.651	42	96	138	4.2	97	5	47	52	28	44	273	8.3
21	POPE, Malik	24	21	621	25.9	96	212	.453	20	51	.392	52	74	.703	42	105	147	6.1	52	1	36	34	23	18	264	11.0
30	HOETZEL, Max	29	10	556	19.2	68	187	.364	52	150	.347	34	42	.810	31	80	111	3.8	50	2	12	25	7	17	222	7.7
20	SHRIGLEY, Matt	29	4	591	20.4	48	149	.322	43	132	.326	12	19	.632	13	47	60	2.1	36	0	19	16	9	19	151	5.2
23	GILL-CAESAR, Montaqu	26	2	320	12.3	28	100	.280	5	36	.139	25	33	.758	15	31	46	1.8	25	0	6	23	2	9	86	3.3
45	IZUNDU, Valentine	30	9	508	16.9	32	52	.615	0	0	.000	12	30	.400	52	48	100	3.3	68	2	4	16	53	5	76	2.5
11	WILLIAMS, D'Erryl	28	1	331	11.8	18	46	.391	3	9	.333	6	11	.545	11	41	52	1.9	26	0	31	19	0	14	45	1.6
24	NARAIN, Nolan	9	0	55	6.1	6	18	.333	1	4	.250	0	0	.000	2	7	9	1.0	9	0	0	3	0	1	13	1.4
12	WILSON, Emmanuel	4	0	18	4.5	0	4	.000	0	3	.000	1	2	.500	0	1	1	0.3	3	0	0	4	1	2	1	0.3
	TEAM														40	61	101	3.1	0			14			0	
SAN I	DIEGO STATE	33				782	1878	.416	233	736	.317	463	663	.698	350	849	1199	36.3	572	15	360	387	164	227	2260	68.5
OPPO	INENTS	33				715	1845	.388	219	676	.324	415	587	.707	342	815	1157	35.1	628	•	366	424	116	175	2064	62.5

SCORE BY PERIODS:	1 st	2nd	OT	20T Total
SAN DIEGO STATE	1,121	1,127	12	- 2,260
OPPONENTS	942	1,120	2	- 2,064

Mountain West: 9-9 (Home: 6-3, Away: 3-6)

							TOTAL	L		3-PTS	;					REBO	UNDS									
No.	Player	GP	GS	Min	Avg	FG	FGA	Pct	3FG	FGA	Pct	FT	FTA	Pct	Off	Def	Tot	Avg	PF	FO	Α	TO	Blk	Stl	Pts	Avg
03	KELL, Trey	18	17	569	31.6	76	204	.373	18	71	.254	60	84	.714	9	86	95	5.3	37	2	51	35	7	19	230	12.8
42	HEMSLEY, Jeremy	18	17	513	28.5	73	200	.365	23	87	.264	36	56	.643	9	31	40	2.2	33	0	35	35	3	11	205	11.4
04	ALLEN, Dakarai	18	18	524	29.1	63	107	.589	8	22	.364	32	46	.696	27	46	73	4.1	57	4	23	33	14	24	166	9.2
21	POPE, Malik	14	11	370	26.4	53	120	.442	12	30	.400	31	43	.721	20	67	87	6.2	33	0	20	20	13	10	149	10.6
10	HOETZEL, Max	17	8	355	20.9	39	104	.375	31	84	.369	18	23	.783	21	46	67	3.9	34	2	9	17	4	13	127	7.5
14	CHEATHAM, Zylan	16	10	339	21.2	41	86	.477	0	6	.000	36	50	.720	33	64	97	6.1	48	1	25	33	8	19	118	7.4
20	SHRIGLEY, Matt	16	3	346	21.6	26	89	.292	24	81	.296	11	17	.647	3	24	27	1.7	20	0	11	7	4	10	87	5.4
45	IZUNDU, Valentine	16	5	275	17.2	21	29	.724	0	0	.000	8	18	.444	28	30	58	3.6	41	1	2	7	32	2	50	3.1
23	GILL-CAESAR, Montaqu	13	0	136	10.5	14	48	.292	0	17	.000	11	16	.688	11	11	22	1.7	12	0	2	9	2	5	39	3.0
11	WILLIAMS, D'Erryl	17	1	157	9.2	8	23	.348	1	5	.200	2	4	.500	7	15	22	1.3	13	0	11	7	0	9	19	1.1
24	NARAIN, Nolan	3	0	14	4.7	2	4	.500	1	2	.500	0	0	.000	1	4	5	1.7	4	0	0	1	0	1	5	1.7
12	WILSON, Emmanuel	1	0	2	2.0	0	0	.000	0	0	.000	1	2	.500	0	0	0	0.0	0	0	0	0	0	0	1	1.0
	TEAM														19	29	48	2.7	0			7			0	
SAN	DIEGO STATE	18				416	1014	.410	118	405	.291	246	359	.685	188	453	641	35.6	332	10	189	211	87	123	1196	66.4
OPPC	ONENTS	18				387	1005	.385	110	349	.315	253	350	.723	204	446	650	36.1	338	-	214	222	63	89	1137	63.2

SCORE BY PERIODS:	1 st	2nd	OT	20T	Total
SAN DIEGO STATE	591	605			- 1,196
OPPONENTS	492	645			- 1,137

HOME/AWAY STATS

Home: 10-4

							TOTA	L		3-PTS	5					REBO	UNDS									
No.	Player	GP	GS	Min	Avg	FG	FGA	Pct	3FG	FGA	Pct	FT	FTA	Pct	Off	Def	Tot	Avg	PF	FO	Α	TO	Blk	Stl	Pts	Avg
03	KELL, Trey	14	13	442	31.6	61	149	.409	16	59	.271	48	64	.750	5	57	62	4.4	21	0	49	28	7	17	186	13.3
42	HEMSLEY, Jeremy	13	12	383	29.5	63	139	.453	20	57	.351	35	55	.636	6	26	32	2.5	27	0	35	21	4	13	181	13.9
21	POPE, Malik	10	9	268	26.8	45	86	.523	6	18	.333	28	41	.683	12	56	68	6.8	20	0	15	14	9	7	124	12.4
04	ALLEN, Dakarai	14	14	379	27.1	49	86	.570	4	20	.200	18	31	.581	18	39	57	4.1	43	2	22	24	12	25	120	8.6
14	CHEATHAM, Zylan	12	10	301	25.1	39	72	.542	0	3	.000	27	40	.675	26	50	76	6.3	33	1	19	27	8	20	105	8.8
10	HOETZEL, Max	12	4	230	19.2	28	77	.364	20	62	.323	23	27	.852	16	33	49	4.1	29	2	4	11	3	5	99	8.3
20	SHRIGLEY, Matt	11	2	226	20.5	23	65	.354	20	56	.357	10	15	.667	3	19	22	2.0	8	0	10	8	2	10	76	6.9
23	GILL-CAESAR, Montaqu	12	2	167	13.9	17	57	.298	3	24	.125	15	16	.938	8	16	24	2.0	10	0	4	11	1	7	52	4.3
45	IZUNDU, Valentine	13	3	194	14.9	16	24	.667	0	0	.000	3	8	.375	21	23	44	3.4	20	0	1	6	21	3	35	2.7
11	WILLIAMS, D'Erryl	13	1	160	12.3	8	20	.400	1	3	.333	1	2	.500	5	22	27	2.1	16	0	15	6	0	7	18	1.4
24	NARAIN, Nolan	6	0	32	5.3	4	12	.333	0	2	.000	0	0	.000	1	4	5	0.8	4	0	0	2	0	0	8	1.3
12	WILSON, Emmanuel	4	0	18	4.5	0	4	.000	0	3	.000	1	2	.500	0	1	1	0.3	3	0	0	4	1	2	1	0.3
	TEAM														16	23	39	2.8	0			4			0	
SAN	DIEGO STATE	14				353	791	.446	90	307	.293	209	301	.694	137	369	506	36.1	234	5	174	166	68	116	1005	71.8
OPPC	ONENTS	14				295	798	.370	100	302	.331	160	222	.721	151	324	475	33.9	285	-	156	200	39	71	850	60.7
UPPC	JNENIS	14				295	/98	.3/0	100	302	.531	160	111	./21	151	524	4/5	33.9	265	-	120	200	59	/1	õcõ	00./

SCORE BY PERIODS:	1 st	2nd	OT	20T	Total
SAN DIEGO STATE	518	487			- 1,005
OPPONENTS	364	486			- 850

Road/Neutral: 9-10 (Away: 4-9, Neutral: 5-1)

							TOTAI			3-PTS	5					REBO	UNDS									
No.	Player	GP	GS	Min	Avg	FG	FGA	Pct	3FG	FGA	Pct	FT	FTA	Pct	Off	Def	Tot	Avg	PF	FO	Α	TO	Bik	Stl	Pts	Avg
03	KELL, Trey	19	19	608	32.0	82	232	.353	22	83	.265	63	81	.778	12	88	100	5.3	35	2	47	29	7	28	249	13.1
42	HEMSLEY, Jeremy	19	19	534	28.1	83	213	.390	36	93	.387	29	47	.617	10	36	46	2.4	40	1	31	43	5	7	231	12.2
14	CHEATHAM, Zylan	19	12	425	22.4	56	111	.505	2	9	.222	63	79	.797	43	75	118	6.2	50	1	24	33	10	13	177	9.3
04	ALLEN, Dakarai	19	19	553	29.1	53	108	.491	9	27	.333	38	55	.691	24	57	81	4.3	54	3	25	28	16	19	153	8.1
21	POPE, Malik	14	12	353	25.2	51	126	.405	14	33	.424	24	33	.727	30	49	79	5.6	32	1	21	20	14	11	140	10.0
30	HOETZEL, Max	17	6	326	19.2	40	110	.364	32	88	.364	11	15	.733	15	47	62	3.6	21	0	8	14	4	12	123	7.2
20	SHRIGLEY, Matt	18	2	365	20.3	25	84	.298	23	76	.303	2	4	.500	10	28	38	2.1	28	0	9	8	7	9	75	4.2
30	IZUNDU, Valentine	17	6	314	18.5	16	28	.571	0	0	.000	9	22	.409	31	25	56	3.3	48	2	3	10	32	2	41	2.4
23	GILL-CAESAR, Montaqu	14	0	153	10.9	11	43	.256	2	12	.167	10	17	.588	7	15	22	1.6	15	0	2	12	1	2	34	2.4
11	WILLIAMS, D'Erryl	15	0	171	11.4	10	26	.385	2	6	.333	5	9	.556	6	19	25	1.7	10	0	16	13	0	7	27	1.8
24	NARAIN, Nolan	3	0	23	7.7	2	6	.333	1	2	.500	0	0	.000	1	3	4	1.3	5	0	0	1	0	1	5	1.7
	TEAM														24	38	62	3.3	0			10			0	
SAN	DIEGO STATE	19				429	1087	.395	143	429	.333	254	362	.702	213	480	693	36.5	338	10	186	221	96	111	1255	66.1
OPPC	DNENTS	19				420	1047	.401	119	374	.318	255	365	.699	191	491	682	35.9	343	-	210	224	77	104	1214	63.9

SCORE BY PERIODS:	1 st	2nd	OT	20T Total
SAN DIEGO STATE	603	640	12	- 1,255
OPPONENTS	578	634	2	- 1,214

WIN/LOSS STATS

Wins: 19

							TOTAI			3-PTS	5					REBO	UNDS									
No.	Player	GP	GS	Min	Avg	FG	FGA	Pct	3FG	FGA	Pct	FT	FTA	Pct	Off	Def	Tot	Avg	PF	FO	A	TO	Blk	Stl	Pts	Avg
03	KELL, Trey	19	18	602	31.7	90	211	.427	23	75	.307	67	85	.788	8	89	97	5.1	26	0	68	33	11	23	270	14.2
42	HEMSLEY, Jeremy	18	17	492	27.3	77	178	.433	29	70	.414	40	62	.645	7	36	43	2.4	41	1	40	34	9	13	223	12.4
14	CHEATHAM, Zylan	18	13	428	23.8	59	103	.573	2	7	.286	60	80	.750	35	77	112	6.2	43	0	19	28	13	21	180	10.0
21	POPE, Malik	14	12	369	26.4	61	125	.488	10	28	.357	33	48	.688	27	73	100	7.1	31	1	21	21	15	9	165	11.8
04	ALLEN, Dakarai	19	19	506	26.6	56	110	.509	8	30	.267	29	48	.604	19	49	68	3.6	51	1	30	29	15	23	149	7.8
20	SHRIGLEY, Matt	17	3	364	21.4	39	98	.398	35	86	.407	11	17	.647	6	30	36	2.1	22	0	15	9	8	16	124	7.3
30	HOETZEL, Max	17	5	307	18.1	36	99	.364	25	82	.305	23	27	.852	14	52	66	3.9	29	1	6	11	4	11	120	7.1
23	GILL-CAESAR, Montaqu	15	2	190	12.7	20	65	.308	4	22	.182	17	19	.895	7	19	26	1.7	15	0	3	13	1	9	61	4.1
45	IZUNDU, Valentine	17	5	256	15.1	18	28	.643	0	0	.000	6	14	.429	28	27	55	3.2	40	2	2	7	31	4	42	2.5
11	WILLIAMS, D'Erryl	18	1	249	13.8	15	34	.441	1	5	.200	5	9	.556	9	32	41	2.3	17	0	29	15	0	10	36	2.0
24	NARAIN, Nolan	7	0	44	6.3	6	14	.429	1	2	.500	0	0	.000	2	6	8	1.1	8	0	0	3	0	1	13	1.9
12	WILSON, Emmanuel	4	0	18	4.5	0	4	.000	0	3	.000	1	2	.500	0	1	1	0.3	3	0	0	4	1	2	1	0.3
	TEAM														19	32	51	2.7	0			10			0	
SAN	DIEGO STATE	19				477	1069	.446	138	410	.337	292	411	.710	181	523	704	37.1	326	6	233	217	108	142	1384	72.8
OPPO	ONENTS	19				381	1061	.359	119	397	.300	213	308	.692	185	450	635	33.4	387	-	190	274	56	90	1094	57.6
																										-

SCORE BY PERIODS:	l st	2nd	OT	20T Total
SAN DIEGO STATE	693	679	12	- 1,384
OPPONENTS	526	566	2	- 1,094

Losses: 14

							TOTAL			3-PTS	5					REBO	UNDS									
No.	Player	GP	GS	Min	Avg	FG	FGA	Pct	3FG	FGA	Pct	FT	FTA	Pct	Off	Def	Tot	Avg	PF	FO	Α	TO	Blk	Stl	Pts	Avg
42	HEMSLEY, Jeremy	14	14	425	30.4	69	174	.397	27	80	.338	24	40	.600	9	26	35	2.5	26	0	26	30	0	7	189	13.5
03	KELL, Trey	14	14	448	32.0	53	170	.312	15	67	.224	44	60	.733	9	56	65	4.6	30	2	28	24	3	22	165	11.8
04	ALLEN, Dakarai	14	14	426	30.4	46	84	.548	5	17	.294	27	38	.711	23	47	70	5.0	46	4	17	23	13	21	124	8.9
14	CHEATHAM, Zylan	13	9	298	22.9	36	80	.450	0	5	.000	30	39	.769	34	48	82	6.3	40	2	24	32	5	12	102	7.8
10	HOETZEL, Max	12	5	249	20.8	32	88	.364	27	68	.397	11	15	.733	17	28	45	3.8	21	1	6	14	3	6	102	8.5
21	POPE, Malik	10	9	252	25.2	35	87	.402	10	23	.435	19	26	.731	15	32	47	4.7	21	0	15	13	8	9	99	9.9
30	IZUNDU, Valentine	13	4	252	19.4	14	24	.583	0	0	.000	6	16	.375	24	21	45	3.5	28	0	2	9	22	1	34	2.6
20	SHRIGLEY, Matt	12	1	227	18.9	9	51	.176	8	46	.174	1	2	.500	7	17	24	2.0	14	0	4	7	1	3	27	2.3
23	GILL-CAESAR, Montaqu	11	0	130	11.8	8	35	.229	1	14	.071	8	14	.571	8	12	20	1.8	10	0	3	10	1	0	25	2.3
11	WILLIAMS, D'Erryl	10	0	82	8.2	3	12	.250	2	4	.500	1	2	.500	2	9	11	1.1	9	0	2	4	0	4	9	0.9
24	NARAIN, Nolan	2	0	11	5.5	0	4	.000	0	2	.000	0	0	.000	0	1	1	0.5	1	0	0	0	0	0	0	0.0
	TEAM														21	29	50	3.6	0			4			0	
SAN	DIEGO STATE	14				305	809	.377	95	326	.291	171	252	.679	169	326	495	35.4	246	9	127	170	56	85	876	62.6
OPPC	NENTS	14				334	784	.426	100	279	.358	202	279	.724	157	365	522	37.3	241	-	176	150	60	85	970	69.3

SCORE BY PERIODS:	1 st	2nd	OT	20T	Total
SAN DIEGO STATE	428	448			- 876
OPPONENTS	416	554			- 970

2016-17 STATISTICS

MOUNTAIN WEST TOURNAMENT

							TOTAL			3-PTS	5					REBO	UNDS									
No.	Player	GP	GS	Min	Avg	FG	FGA	Pct	3FG	FGA	Pct	FT	FTA	Pct	Off	Def	Tot	Avg	PF	FO	Α	TO	Blk	Stl	Pts	Avg
21	POPE, Malik	3	3	88	29.3	18	38	.474	4	6	.667	13	16	.813	13	14	27	9.0	6	0	6	1	3	3	53	17.7
03	KELL, Trey	3	3	108	36.0	10	38	.263	3	10	.300	15	18	.833	1	16	17	5.7	6	0	11	5	3	6	38	12.7
42	HEMSLEY, Jeremy	3	3	81	27.0	12	28	.429	4	12	.333	1	6	.167	0	7	7	2.3	10	1	5	8	0	1	29	9.7
10	HOETZEL, Max	3	0	47	15.7	8	15	.533	6	13	.462	4	5	.800	2	4	6	2.0	2	0	0	2	0	0	26	8.7
14	CHEATHAM, Zylan	3	0	54	18.0	8	13	.615	0	0	.000	7	9	.778	8	7	15	5.0	6	0	1	5	2	0	23	7.7
04	ALLEN, Dakarai	3	3	103	34.3	5	15	.333	1	3	.333	5	12	.417	3	11	14	4.7	9	1	4	8	3	5	16	5.3
45	IZUNDU, Valentine	3	3	61	20.3	5	8	.625	0	0	.000	2	3	.667	5	2	7	2.3	6	0	0	2	10	0	12	4.0
11	WILLIAMS, D'Erryl	3	0	33	11.0	3	8	.375	0	1	.000	4	5	.800	0	3	3	1.0	3	0	5	2	0	1	10	3.3
20	SHRIGLEY, Matt	3	0	43	14.3	2	5	.400	1	3	.333	0	0	.000	3	3	6	2.0	6	0	2	3	0	2	5	1.7
23	GILL-CAESAR, Montagu	1	0	7	7.0	0	2	.000	0	0	.000	0	0	.000	0	1	1	1.0	0	0	0	0	0	0	0	0.0
	TEAM														2	8	10	3.3	0			2			0	
SAN	DIEGO STATE	3				71	170	.418	19	48	.396	51	74	.689	37	76	113	37.7	54	2	34	38	21	18	212	70.7
OPPO	DNENTS	3				63	155	.406	20	57	.351	45	60	.750	19	70	89	29.7	59	-	25	37	8	20	191	63.7

2016-17 Record: 2-1 (Away: 1-0, Neutral: 1-1)

SCORE BY PERIODS:	1 st	2nd	OT	2 0 T	Total
SAN DIEGO STATE	92	108	12		- 212
OPPONENTS	99	90	2		- 191

HAWAIIAN AIRLINES DIAMOND HEAD TOURNAMENT

Record: 3-0

							TOTAL	_		3-PT	5					REBO	UNDS									
No.	Player	GP	GS	Min	Avg	FG	FGA	Pct	3FG	FGA	Pct	FT	FTA	Pct	Off	Def	Tot	Avg	PF	FO	Α	TO	Blk	Stl	Pts	Avg
14	CHEATHAM, Zylan	3	3	89	29.7	14	21	.667	1	1	1.000	18	21	.857	7	21	28	9.3	3	0	4	4	1	4	47	15.7
42	HEMSLEY, Jeremy	3	3	80	26.7	15	29	.517	8	16	.500	3	6	.500	3	3	6	2.0	7	0	4	8	2	3	41	13.7
03	KELL, Trey	3	3	87	29.0	14	29	.483	5	17	.294	7	7	1.000	1	10	11	3.7	3	0	12	3	1	5	40	13.3
04	ALLEN, Dakarai	3	3	72	24.0	8	19	.421	2	8	.250	3	3	1.000	2	6	8	2.7	8	0	5	3	1	1	21	7.0
20	SHRIGLEY, Matt	3	0	71	23.7	7	17	.412	7	15	.467	0	0	.000	2	6	8	2.7	5	0	2	1	4	3	21	7.0
10	HOETZEL, Max	3	2	55	18.3	6	23	.261	3	19	.158	1	2	.500	0	12	12	4.0	5	0	1	1	0	1	16	5.3
23	GILL-CAESAR, Montaqu	3	0	39	13.0	2	9	.222	1	3	.333	4	4	1.000	0	3	3	1.0	4	0	1	3	0	2	9	3.0
21	POPE, Malik	1	1	24	24.0	3	7	.429	2	5	.400	1	2	.500	2	2	4	4.0	2	0	0	1	3	0	9	9.0
11	WILLIAMS, D'Erryl	3	0	50	16.7	3	6	.500	0	1	.000	0	2	.000	2	7	9	3.0	0	0	6	6	0	0	6	2.0
45	IZUNDU, Valentine	3	0	32	10.7	0	1	.000	0	0	.000	0	1	.000	3	2	5	1.7	11	1	1	1	0	2	0	0.0
24	NARAIN, Nolan	1	0	1	1.0	0	0	.000	0	0	.000	0	0	.000	0	1	1	1.0	1	0	0	1	0	0	0	0.0
	TEAM														1	3	4	1.3	0			1			0	
SAN	DIEGO STATE	3				72	161	.447	29	85	.341	37	48	.771	23	76	99	33.0	49	1	36	33	12	21	210	70.0
OPPC	NENTS	3				59	157	.376	17	62	.274	27	40	.675	22	67	89	29.7	54	-	21	43	6	14	162	54.0
OPPC	INENTS	3				59	157	.376	17	62	.274	27	40	.675	22	67	89	29.7	54	-	21	43	6	14	162	54.

SCORE BY PERIODS:	1 st	2nd	OT	2 0 T	Total
SAN DIEGO STATE	109	101			- 210
OPPONENTS	85	77			- 162

TEAM GAME-BY-GAME

Opponent	Site/Date	FG-FGA	Pct	3P-3PA	Pct	FT-FTA	Pct	Off-Def	Tot	PF	AT	TO	BS	ST	1 st-2nd	Pts
at [rv/rv] SDSU San Diego	H 11/11	23-51 24-49	.451 .490	7-17 6-15	.412 .400	16-22 5-10	.727 .500	10-21 7-21	31 28	17 23	7 10	7 14	4 2	10 0	35-34 33-26	69 59
[rv/rv] SDSU	А	16-56	.286	5-21	.238	11-14	.786	7-33	40	12	5	15	5	5	21-27	48
at [14/14] Gonzaga	11/14	26-66	.394	8-24	.333	9-14	.643	10-35	45	17	16	7	8	13	36-33	69
at [rv/rv] SDSU San Diego Christian	H 11/16	32-57 20-62	.561 .379	4-12 11-29	.333 .379	13-21 7-8	.619 .875	3-34 8-26	37 34	13 20	18 12	13 17	8 2	8 6	37-44 23-35	81 58
SDSU	N	24-65	.369	7-19	.368	22-31	.710	12-25	37	24	8	5	4	5	42-35	77
vs. [rv/rv] California [rv/] SDSU	11/21 H	17-53 35-83	.321 .422	5-14 14-40	.357 .350	26-36 16-21	.722 .762	15-35 16-39	50 55	26 15	7 22	16 10	9 7	2	25-40 60-40	65 100
Savannah State	11/28	24-75	.320	10-38	.263	9-17	.529	15-33	48	19	12	17	3	3	32-35	67
[rv/] SDSU	A	23-57	.404	11-26	.423	2-3	.667	13-24	37	13	8	12	3	4	33-26	59
at Loyola SDSU	12/3 A	27-53 24-62	.509 .387	7-20 8-23	.350 .348	4-10 16-26	.400 .615	4-24 20-21	28 41	11 16	12 9	7	5 3	7	35-30 27-45	65 72
at Grand Canyon	12/7	29-56	.518	8-17	.471	10-20	.625	9-24	33	23	17	ii	4	8	35-41	76
at SDSU	H	21-57	.368	6-24	.250	15-18	.833	12-18	30	17	9	17	3	12	32-31	63
Arizona State at SDSU	12/10 H	24-54 25-45	.444 .556	10-23 5-16	. 435 .313	16-18 18-26	.889 .692	13-21 9-29	34 38	16 10	12 15	18 15	6 7	7 9	25-49 42-31	74 73
Alabama State	12/12	15-60	.250	7-28	.250	4-8	.500	16-13	29	22	8	15	0	6	22-19	41
SDSU	N	22-50	.440	7-26	.269	15-18	.833	7-32	39	14	10	12	6	1	36-30	66
vs. Southern Miss SDSU	12/22 N	19-57 27-59	.333 .458	8-23 13-32	.348 .406	5-6 15-22	.833 .682	6-20 9-15	26 24	19 20	11 15	9 8	2 3	3 16	20-31 41-41	51 82
vs. Tulsa	12/23	21-49	.429	5-19	.263	16-21	.762	11-26	37	20	5	23	2	3	37-26	63
SDSU	N N	23-52	.442	9-27	.333	7-8	.875	7-29	36	15	11	13	3	4	32-30	62
vs. San Francisco at SDSU	12/25 H	19-51 22-53	.373 .415	4-20 5-23	.200 .217	6-13 13-18	.462 . 722	5-21 8-19	26 27	15 18	5 12	11 16	2	8 13	28-20 36-26	48 62
New Mexico	1/1	21-51	.412	6-12	.500	20-26	.769	11-27	38	17	13	16	4	6	25-43	68
SDSU at Nevada	A 1/4	26-67 26-65	.388 .400	13-35 9-28	.371 .321	4-6 11-16	.667 .688	8-26 14-32	34 46	16 12	15 14	7 8	3 6	4 3	31-38 35-37	69 62
SDSU at Boise State	A 1/7	21-52 26-58	.404 .448	6-18 10-28	.333 .357	18-25 16-23	.720 .696	12-22 15-23	34 38	23 19	8 15	15 11	4 3	5 2	35-31 39-39	66 78
at SDSU San José State	Н	25-52	.481	8-23	.348	18-26	.692	7-35	42	18	17 13	18	8	6 7	42-34	76
at SDSU	1/10 H	25-66 28-49	.379 .571	3-20 10-24	.150 .417	8-12 8-13	.667 .615	7-23 5-23	30 28	22 16	13	15 11	4	6	23-38 41-33	61 74
Utah State	1/14	19-50	.380	7-16	.438	10-14	.714	8-18	26	16	8	13	0	4	34-21	55
SDSU at UNLV	A 1/17	22-53 20-56	.415 .357	6-18 3-13	.333 .231	14-15 8-12	.933 .667	10-26 13-22	36 35	17 16	7 8	10 12	8 6	8 4	34-30 31-20	64 51
SDSU	Α	21-56	.375	8-29	.276	7-12	.583	10-27	37	21	12	14	4	5	34-23	57
at Air Force	1/24	20-52	.385	6-18	.333	14-23	.609	11- 27	38	12	12	11	4	4	24-36	60
at SDSU Colorado State	H 1/28	26-58 28-61	.448 .459	6-22 10-18	.273 .556	19-28 12-14	.679 .857	14-21 13-20	35 33	15 22	9 11	5 7	2 3	4 2	33-44 23-55	77 78
at SDSU Wyoming	H 1/31	22-56 22-60	.393 .367	5-21 8-26	.238 .308	28-39 16-24	.718 .667	12-28 14-26	40 40	26 30	11 13	13 17	6 2	14 4	31-46 27-41	77 68
SDSU	А	23-52	.442	5-18	.278	19-24	.792	10-21	31	16	8	15	7	6	27-43	70
at Fresno State	2/4	22-54	.407	7-18	.389	16-21	.762	13-22	35	22	11	14	3	6	26-41	67
SDSU at San José State	A 2/7	25-57 25-67	.439 .373	3-13 7-24	.231 .292	23-26 14-21	.885 .667	9-24 17-23	33 40	19 20	15 10	10 15	2 7	6 4	29-42 33-43	71 76
at SDSU	H	30-62	.484	4-18	.222	6-11	.545	10-31	41	16	11	13	5	9	42-28	70
Nevada	2/12	20-67	.299	5-23	.217	11-17	.647	17-21	38	17	10	13	5	10	28-28	56
SDSU at Utah State	A 2/15	23-56 22-52	.411 .423	8-22 6-20	.364 .300	12-19 12-19	.632 .632	7-26 7-29	33 36	17 14	11 17	9 15	4 3	8 4	32-34 29-33	66 62
at SDSU	H	29-57	.509	8-21	.381	11-17	.647	8-23	31	19	13	9	2	8	41-36	77
UNLV	2/19	20-48	.417	8-18	.444	16-19	.842	5-22	27	20	13	14	2	5	26-38	64

TEAM GAME-BY-GAME

Opponent	Site/Date	FG-FGA	Pct	3P-3PA	Pct	FT-FTA	Pct	Off-Def	Tot	PF	AT	TO	BS	ST	1st-2nd	Pts
at SDSU	H	18-52	.346	4-19	.211	15-22	.682	9-18	27	16	7	10	5	4	24-31	55
Fresno State	2/22	22-51	.431	6-15	.400	13-19	.684	12-25	37	21	11	9	4	6	30-33	63
SDSU	A	21-59	.356	7-22	.318	6-7	.857	14-23	37	16	6	9	5	4	33-22	55
at Colorado State	2/25	19-60	.317	7-30	.233	11-15	.733	20-25	45	11	9	10	6	4	21-35	56
at SDSU	H	17-59	.288	4-27	.148	13-19	.684	14-30	44	18	9	9	3	7	22-29	51
Air Force	3/1	11-44	.250	3-21	.143	13-16	.813	5-28	33	20	10	15	2	5	13-25	38
SDSU	A	17-54	.315	4-21	.190	21-37	.568	13-31	44	24	9	13	6	8	24-35	59
at New Mexico	3/4	19-53	.358	3-12	.250	23-34	.676	10-32	42	28	11	12	4	7	25-39	64
[6] SDSU	A - MW, OR	18-58	.310	5-15	.333	21-26	.808	12-32	44	20	11	17	10	8	14-36-12	62
at [11] UNLV	3/8	18-57	.316	4-16	.250	12-18	.667	8-26	34	20	7	12	5	7	32-18-2	52
[6] SDSU	N - MW, QF	29-53	.547	9-14	.643	20-33	.606	13-24	37	16	15	10	9	3	42-45	87
vs. [3] Boise State	3/9	23-51	.451	9-20	.450	13-16	.813	5-18	23	26	10	12	2	3	37-31	68
[6] SDSU	N- MW, SF	24-59	.407	5-19	.263	10-15	.667	12-20	32	19	8	11	2	7	36-27	63
vs. [2] Colorado State	3/10	22-47	.468	7-21	.333	20-25	.800	6-26	32	13	8	13	1	10	30-41	71

LONGEST RUNS (most consecutive points scored by SDSU)

Runs of 10-0 or More: Season: 23 / Mountain West: 10 Home: 12, Away: 7, Neutral 4 Current Consecutive Game Streak: 1 Record in Games with at Least 1 10-0 Run: 12-6 (Home: 7-2, Away: 2-3, Neutral: 3-1) Streak: Lost 1 Record in Games with at Least 2 10-0 Runs: 4-0 Record in Games with at Least 3 10-0 Runs: 1-0

Points	Opponent	Date	Outcor	ne	Half	Started	Elapsed	Scoring	FG	3FG	FT
15	Air Force*	3-1-17	W	51-38	lst	9:19	8:40	Pope 7, Hoetzel 3, Allen 2, Cheatham 2, Kell	4-14	1-8	6-8
15	vs. Southern Mississippi (DH-QF)	12-22-16	W	66-51	1st	19:02	5:21	Allen 7, Pope 3, Shrigley 3, Kell 2	6-12	3-7	0-0
14	at UNLV (MW-OR)	3-8-17	W-ot	62-52	2nd	17:27	3:38	Hemsley 6, Kell 6, Pope 2	5-6	2-2	2-4
14	San Jose State*	1-10-17	W	76-61	1st	9:23	3:55	Gill-Caesar 4, Hoetzel 3, Shrigley 3, Cheatham 2, Kell 2	4-7	2-5	4-6
13	Colorado State*	1-28-17	L	77-78	1st+	4:13	4:21	Allen 7, Hemsley 2, Hoetzel 2, Kell 2	6-9	0-1	1-1
13	San Diego	11-11-16	W	69-59	2nd	15:06	7:56	Kell 6, Hemsley 4, Williams 3	6-14	1-4	0-0
13	San Diego	11-11-16	W	69-59	1st	5:02	4:21	Kell 7, Hemsley 6	4-5	2-2	3-7
12	at UNLV (MW-OR)	3-8-17	W-ot	62-52	OT	4:41	3:56	Kell 7, Allen 3, Pope 2	3-4	1-2	5-6
12	at Colorado State*	2-25-17	L	55-56	1st	9:55	3:32	Kell 5, Pope 5, Allen 2	5-7	2-2	0-0
12	vs. Tulsa (DH-SF)	12-23-16	W	82-63	2nd	11:00	2:35	Hemsley 6, Hoetzel 3, Shrigley 3	4-5	4-5	0-0
12	Savannah State	11-28-16	W	100-67	2nd	8:31	2:09	Cheatham 5, Gill-Caesar 3, Hemsley 2, Pope 2	5-7	1-1	1-3
11	at UNLV (MW-OR)	3-8-17	W-ot	62-52	2nd	12:40	3:43	Izundu 4, Shrigley 3, Hoetzel 2, Williams 2	4-6	1-2	2-2
11	Utah State*	1-14-17	W	74-55	2nd	19:54	2:07	Allen 5, Cheatham 4, Hemsley 2	5-5	1-1	0-1
11	at Grand Canyon	12-7-16	L	72-76	2nd	12:25	1:54	Hemsley 6, Cheatham 4, Izundu 1	3-4	2-2	3-4
11	Savannah State	11-28-16	W	100-67	1st	3:20	2:10	Gill-Caesar 3, Kell 3, Hoetzel 2, Izundu 2, Hemsley 1	4-7	1-3	2-3
10	vs. Colorado State` (MWC-SF)	3-10-17	L	63-71	1st	17:07	2:26	Pope 5, Kell 3, Allen 2	4-6	2-3	0-0
10	Fresno State*	2-22-17	L	55-63	2nd	9:29	1:57	Hemsley 5, Hoetzel 3, Allen 2	4-4	2-2	0-0
10	at Utah State*	2-15-17	W	66-62	2nd	8:46	2:10	Hemsley 5, Kell 5	3-4	2-2	2-2
10	Wyoming*	1-31-17	W	77-68	1st	7:59	3:21	Allen 5, Kell 3, Williams 2	4-7	2-3	0-0
10	at Air Force*	1-24-17	L	67-70	1st	18:07	2:35	Hemsley 5, Hoetzel 3, Allen 2	4-7	2-3	0-0
10	Utah State*	1-14-17	W	74-55	1st	5:20	3:00	Pope 4, Kell 3, Shrigley 3	4-5	1-2	1-1
10	vs. California	11-21-16	W	77-65	1st	6:39	3:21	Hemsley 10	3-5	1-3	3-3
10	Alabama State	12-12-16	W	73-41	1st~	19:43	3:15	Pope 6, Allen 2, Cheatham 2	5-6	0-1	0-1

+ indicates run entered the next half or overtime. ~ - indicates run opened game.

INDIVIDUAL GAME-BY-GAME (POINTS/REBS./ASTS.)

	2	3	4	5	10	11	12	14	20	21	23	24	33	42	45
	Ben	Trey	Dakarai	Jalen	Max	D'Erryl	Emmanuel	Zylan	Matt	Malik	Montaque	Nolan	Niksha	Jeremy	Valentine
Opponent	Perez	Kell	Allen	McDaniels	Hoetzel	Williams	Wilson	Cheatham	Shrigley	Pope	Gill-Caesar	Narain	Federico	Hemsley	Izundu
SAN DIEGO	INJ	23/4/2	6/4/1	CD	INJ	3/5/1	CD	8/4/1	INJ	INJ	2/4/0	2/0/0	DND	25/4/2	0/3/0
at [14/14] Gonzaga	DNT	14/4/1	5/5/0	CD	DNT	3/0/0	DNT	4/6/2	0/3/0	INJ	6/6/0	DNT	DNT	14/4/2	2/5/0
SAN DIEGO CHRISTIAN	INJ	19/6/4	15/9/4	CD	INJ	4/9/3	0/0/0	15/7/2	INJ	INJ	1/1/0	4/1/0	DND	23/2/5	INJ
vs. [rv/rv] California~	DNT	11/2/3	6/6/1	DND	11/7/1	CD	DNT	8/2/0	10/1/0	14/5/0	2/1/0	CD	DNT	15/3/3	0/3/0
SAVANNAH STATE	DND	9/7/7	2/1/1	DND	15/8/0	0/2/3	0/1/0	18/8/1	15/4/0	8/5/1	12/5/0	0/1/0	DND	14/3/9	7/7/0
at Loyola	DNT	16/6/2	9/3/1	DNT	6/5/0	CD	DNT	6/4/1	5/1/0	7/7/3	2/0/0	CD	DNT	8/4/0	0/1/1
at Grand Canyon	DNT	8/3/0	9/4/2	DNT	0/0/1	CD	DNT	17/12/1	3/5/2	4/2/3	0/0/0	CD	DNT	28/5/0	3/7/0
ARIZONA STATE	DND	20/4/1	8/8/2	DND	12/4/0	CD	CD	7/5/2	0/1/1	4/3/1	2/1/1	CD	DND	10/0/1	0/1/0
ALABAMA STATE	DND	7/3/2	10/3/3	DND	9/2/0	0/2/2	0/0/0	11/6/3	5/4/1	16/7/2	11/2/2	2/1/0	DND	INJ	2/3/0
vs. Southern Miss#	DNT	11/3/5	7/4/1	DND	4/2/0	4/6/1	DNT	16/13/3	6/4/0	9/4/0	0/0/0	0/1/0	DNT	9/1/0	0/0/0
vs. Tulsa#	DNT	19/3/4	8/2/2	DND	5/5/1	0/1/2	DNT	15/4/1	6/2/2	INJ	9/1/0	CD	DNT	20/4/2	0/1/1
vs. San Francisco#	DNT	10/5/3	6/2/2	DND	7/5/0	2/2/3	DNT	16/11/0	9/2/0	INJ	0/2/1	CD	DNT	12/1/2	0/4/0
NEW MEXICO*	DND	12/0/5	8/6/1	DND	10/4/1	0/1/1	DND	7/8/1	INJ	INJ	0/1/1	INJ	DND	16/3/2	9/3/0
at Nevada*	DNT	3/6/1	6/4/2	DND	15/4/1	3/2/0	DNT	6/8/6	INJ	INJ	3/2/0	CD	DNT	30/3/5	3/2/0
at Boise State*	DNT	9/7/4	17/5/0	DND	16/5/0	INJ	DNT	12/1/2	0/2/0	INJ	0/2/1	CD	DNT	7/1/1	5/8/0
SAN JOSÉ STATE*	DND	12/2/4	7/0/1	DND	12/9/2	4/2/1	DND	10/8/2	4/0/3	INJ	10/4/0	CD	DND	12/7/4	5/7/0
UTAH STATE*	DND	12/3/5	9/2/2	DND	6/4/0	1/0/1	1/0/0	8/7/1	14/1/1	9/5/1	0/2/0	0/1/0	DND	14/1/3	0/1/0
at UNLV*	DNT	24/4/1	10/3/1	DND	9/5/0	2/3/3	DNT	8/4/0	3/4/0	2/5/1	0/0/0	CD	DNT	4/1/1	2/3/0
at Air Force*	DNT	14/5/1	7/4/2	DNT	11/8/2	1/2/1	DNT	4/6/3	6/2/0	7/4/0	0/1/0	CD	DNT	7/2/3	CD
COLORADO STATE*	DND	16/3/2	11/5/2	DND	10/6/0	0/0/0	DND	INJ	0/2/0	19/7/2	0/1/0	CD	DND	17/3/3	4/5/0
WYOMING*	DND	18/2/3	13/7/2	DND	6/5/0	2/2/2	DND	INJ	2/2/1	17/8/3	12/1/0	CD	DND	5/2/0	2/4/0
at Fresno State*	DNT	22/7/2	13/4/1	DNT	0/0/0	0/0/0	DNT	8/4/0	3/0/2	9/7/3	INJ	CD	DNT	7/2/0	8/6/0
at San José State*	DNT	13/9/3	12/3/1	DNT	INJ	0/1/0	DNT	8/7/2	6/2/0	10/3/2	6/3/0	CD	DNT	13/2/2	3/6/0
NEVADA*	DND	17/7/1	6/4/1	DND	0/1/1	0/0/0	DND	4/6/2	10/1/2	12/10/0	2/0/0	CD	DND	15/2/3	4/5/1
at Utah State*	DNT	21/7/3	7/3/2	DNT	3/4/1	0/1/1	DNT	5/5/0	6/1/1	6/5/2	INJ	5/3/0	DNT	13/3/1	INJ
UNLV*	DND	6/7/7	6/3/2	DND	5/0/0	0/1/0	DND	9/5/2	16/2/0	17/9/1	INJ	CD	DND	16/0/1	2/3/0
FRESNO STATE*	DND	9/2/2	13/3/0	DND	9/3/0	0/0/0	DND	0/4/1	0/3/1	11/6/1	INJ	0/1/0	DND	13/2/2	0/1/0
at Colorado State*	DNT	10/3/2	12/8/2	DNT	6/0/0	2/3/0	DNT	8/9/0	0/1/0	10/7/0	INJ	CD	DNT	7/1/2	0/1/0
AIR FORCE*	DND	6/12/4	6/2/0	DND	5/3/0	4/3/1	DND	8/8/1	10/2/0	11/8/3	0/2/0	CD	DND	1/3/0	0/1/0
at New Mexico*	DNT	6/9/1	3/7/1	DND	4/6/1	0/1/0	DNT	13/7/2	7/2/0	9/3/1	6/3/0	CD	DNT	8/2/2	3/2/1
at [11] UNLV` (MWC-OR)	DNT	13/7/3	3/5/1	DND	2/2/0	8/2/3	DNT	4/5/0	3/4/1	13/12/2	0/1/0	CD	DNT	8/2/1	8/3/0
vs. [3] Boise State` (MWC-DF)	DNT	10/6/5	9/4/2	DND	21/4/0	2/0/2	DNT	9/5/0	2/2/1	22/10/2	CD	CD	DNT	10/2/3	2/1/0
vs. [2] Colorado State` (MWC-SF)	DNT	15/4/3	4/5/1	DND	3/0/0	0/1/0	DNT	10/5/1	0/0/0	18/5/2	CD	CD	DNT	11/3/1	2/3/0

Red indicates players started. CD — Did Not Play-Coach's Decision. DND - Did Not Dress. DNT - Did Not Travel. INJ — Did Not Play-Injured. SUSP - Suspension. Caps denotes home game. ~ - Golden I Center (Sacramento, Calif.). # - Hawaiian Airlines Diamond Head Classic (Stan Sheriff Center; Honolulu, Hawaii). * — Mountain West Game. ` - Mountain West Men's Basketball Championship (Thomas & Mack Center; Las Vegas, Nevada).

STARTING LINEUPS

F/G	F / G	F/C	G	G	W-L	Record As SDSU Starter	Season	Career*
Allen	Cheatham	Pope	Kell	Hemsley	5-4	Dakarai Allen	19-14	32-19
Allen	Cheatham	Pope	Kell	Shrigley	1-0	Zylan Cheatham	13-9	34-14
Allen	Hoetzel	Cheatham	Kell	Hemsley	5-4	Montaque Gill-Caesar	2-0	2-0
Allen	Gill-Caesar	Cheatham	Kell	Hemsley	2-0	Jeremy Hemsley	17-14	35-21
Allen	Izundu	Cheatham	Kell	Hemsley	0-1	Max Hoetzel	5-5	5-5
Allen	Hoetzel	Pope	Kell	Hemsley	0-1	Valentine Izundu	5-4	5-4
Allen	Роре	Izundu	Kell	Hemsley	4-3			
Allen	Shrigley	Pope	Kell	Hemsley	1-1	Trey Kell	18-14	57-28
Allen	Williams	Izundu	Pope	Shrigley	1-0	Malik Pope	12-9	23-14
			·	0 /		Matt Shrigley	3-1	20-4

D'Erryl Williams

* Aztec career

1-0

1-0

INDIVIDUAL SUPERLATIVES

Category	San Diego State	Opponent
Points Scored	30 Jeremy Hemsley at Nevada (1-4-17)	37 - Gian Clavell, Colorado State (1-28-17)
Field Goals	12 Jeremy Hemsley at Nevada (1-4-17)	14 - Gian Clavell, Colorado State (1-28-17)
Field Goals Attempted	25 Jeremy Hemsley at Nevada (1-4-17)	24 - Gian Clavell, Colorado State (2-25-17)
Highest FG Percentage (min. 5 made)	1.000 (6-6) - Cheatham vs. Savannah St. (11-28-16), 1.000 (5-5) - Cheatham vs. Alabama St.	.917 (11-12) - Aundre Jackson, Loyola (12-3-16)
Highest FG Percentage (min. 10 made)	.480 (12-25) - Jeremy Hemsley at Nevada (1-4-17)	.917 (11-12) - Aundre Jackson, Loyola (12-3-16)
3-Point Field Goals Made	7 - Jeremy Hemsley at Grand Canyon (12-7-16)	5 - Duncan, Boise (3-9-17), Frayer, GCU (12-7-16), Mathews, Gonzaga (11-14-16)
3-Point Field Goals Attempted	12 - Jeremy Hemsley at Nevada (1-4-17), Matt Shrigley vs. Savannah State (11-28-16)	15 - Gian Clavell, Colorado State (2-25-17)
3-Point Field Goal Percentage (min. 4 made)	.875 (7-8), Jeremy Hemsley at Grand Canyon (12-7-16)	1.000 (4-4) - Luis Salgado, San Diego Christian (11-16-16)
3-Point Field Goal Percentage (min. 5 made)	.875 (7-8), Jeremy Hemsley at Grand Canyon (12-7-16)	.714 (5-7) - Jordan Mathews, Gonzaga (11-14-16)
Free Throws	9 - Zylan Cheatham at Grand Canyon (12-7-16)	15 - Elijah Brown, New Mexico (3-4-17)
Free Throws Attempted	11 - Zylan Cheatham at Grand Canyon (12-7-16)	17 - Elijah Brown, New Mexico (3-4-17)
Free Throw Percentage (min. 7 made)	.889 (8-9) - Zylan Cheatham vs. Southern Miss (12-22-16)	1.000 (9-9) - Deshon Taylor, Fresno State (2-22-17)
Free Throw Percentage (min. 10 made)	N/A	.882 (15-17) - Elijah Brown, New Mexico (3-4-17)
Offensive Rebounds	6 - Malik Pope vs. Boise State (3-9-17)	6 - Nico Carvacho, Colorado State (2-25-17)
Defensive Rebounds	12 - Trey Kell vs. Air Force (3-1-17)	10 - Chandler Hutchinson, Boise State (1-7-17)
Total Rebounds	13 - Zylan Cheatham vs. Southern Miss (12-22-16)	13 - Chandler Hutchinson, Boise State (1-7-17)
Assists	9 - Jeremy Hemsley vs. Savannah State (11-28-16)	9 - DeWayne Russell, Grand Canyon (12-7-16)
Blocked Shots	5 - Valentine Izundu at UNLV (3-8-17), Dakarai Allen vs. San Diego Christian (11-16-16)	
Steals	5 - Trey Kell vs. Tulsa (12-23-16), vs. Arizona State (12-10-16)	6 - Gian Clavell, Colorado State (3-10-17), Frankie Ferrari, San Francisco (12-25-16)
Minutes Played	39 - Dakarai Allen vs. Nevada (2-12-17)	43 - Christian Jones, UNLV (3-8-17)

TEAM SUPERLATIVES

SDSU High	SDSU Low	Category	Opponent High	Opponent Low
100 vs. Savannah State (11-28-16)	48 at Gonzaga (11-14-16)	Points Scored	78, Colorado State (1-28-17), Boise State (1-7-17)	38, Air Force (3-1-17)
35 vs. Savannah State (11-28-16)	16 at Gonzaga (11-14-16)	Field Goals	29, Grand Canyon (12-7-16)	11, Air Force (3-1-17)
83 vs. Savannah State (11-28-16)	45 vs. Alabama State (12-12-16)	Field Goals Attempted	75, Savannah State (11-28-16)	44, Air Force (3-1-17)
.571 vs. Utah State (1-14-17)	.286 at Gonzaga (11-14-16)	FG Percentage	.518, Grand Canyon (12-7-16)	.250, Air Force (3-1-17), Alabama St. (12-12-16)
14 vs. Savannah State (11-28-16)	4 - five times	3-Point Field Goals Made	11, San Diego Christian (11-16-16)	3 - five times
40 vs. Savannah State (11-28-16)	12 vs. San Diego Christian (11-16-16)	3-Point Field Goals Attempted	38, Savannah State (11-28-16)	12, Nw Mexico (3-4-17), New Mexico (1-1-17)
.643 vs. Boise State (3-9-17)	.190 at New Mexico (3-4-17)	3-Point Field Goal Percentage	.500, New Mexico (1-1-17)	.143 , Air Force (3-1-17)
28 vs. Wyoming (1-31-17)	2 at Loyola (12-3-16)	Free Throws Made	26, California (11-21-16)	4, Alabama State (12-12-16), Loyola (12-3-16)
39 vs. Wyoming (1-31-17)	3 at Loyola (12-3-16)	Free Throws Attempted	36, California (11-21-16)	6, Southern Miss (12-22-16)
.933 at UNLV (1-17-17)	.545 vs. Nevada (2-12-17)	Free Throw Percentage	.889, Arizona State (12-10-16)	.400, Loyola (12-3-16)
20 at Grand Canyon (12-7-16)	3 vs. San Diego Christian (11-16-16)	Offensive Rebounds	20, Colorado State (2-25-17)	4, Loyola (12-3-16)
39 vs. Savannah State (11-28-16)	15 vs. Tulsa (12-23-16)	Defensive Rebounds	35, California (11-21-16), Gonzaga (11-14-16)	13, Alabama State (12-12-16)
55 vs. Savannah State (11-28-16)	24 vs. Tulsa (12-23-16)	Total Rebounds	50, California (11-21-16)	23, Boise State (3-9-17)
26 vs. Wyoming (1-31-17)	10 vs. Alabama State (12-12-16)	Fouls	30, Wyoming (1-31-17)	11, CSU (2-25-17), USM (12-22-16), Loyola (12-3-16)
1 - 14 times	0 - 19 times	Fouled Out	3, New Mexico (3-4-17)	0 - 21 times
22 vs. Savannah State (11-28-16)	5 at Gonzaga (11-14-16)	Assists	17, Utah State (2-15-17), Grand Canyon (12-7-16)	5, San Francisco (12-25-16), Tulsa (12-23-16)
18 vs. San José State (1-10-17)	5 vs. Colorado State (1-28-17), vs. California (11-21-16)	Turnovers	23, Tulsa (12-23-16)	7, Colorado State, Loyola, Gonzaga
10 at UNLV (3-8-17)	2- vs. CSU (3-10-17), vs. UNLV (2-19-17), vs. CSU (1-28-1	7) Blocked Shots	9, California (11-21-16)	0, Utah St. (1-14-17), Alabama St. (12-12-16)
16 vs Tulsa (12-23-16)	1 vs. Southern Miss (12-22-16)	Steals	13, Gonzaga (11-14-16)	0, San Diego (11-11-16)
60 (1st) vs. Savannah State (11-28-16)	21 (1st) at Gonzaga (11-14-16)	Points/Half	55 (2nd) Colorado State (1-28-17)	13 (1st), Air Force (3-1-17)
.630 (1st) vs. Utah State (1-14-17)	.148 (1st) at UNLV (3-8-17)	FG Percentage/Half	.613 (2nd) Colorado State (1-28-17)	.150 (1st), Air Force (3-1-17)
5 vs. CSU, vs. SJSU, vs. Savannah State, vs. Cal	1 at New Mexico (3-4-17), at Loyola (12-3-16)	Double-Figure Scorers	5, Boise State (1-7-17)	1 - five times
+14 vs. Boise State (3-9-17)	-13 vs. Tulsa (12-23-16), vs. California (11-21-16)	Rebound Margin		
+28 vs. Savannah State (11-28-16)	-15 at Gonzaga (11-14-16)	Halftime Scoring Margin		

WIN SHARES

Player	Win Shares	OWS	DWS
Dakarai Allen	3.3	1.3	2.0
Zylan Cheatham	3.3	1.5	1.8
Niksha Federico			
Montaque Gill-Caesar	-0.5	0.6	0.1
Jeremy Hemsley	1.1	1.4	2.5
Max Hoetzel	2.1	1.0	1.2
Valentine Izundu	1.6	0.5	1.1
Trey Kell	3.8	1.5	2.3
Nolan Narain	-0.1	0.1	0.0
Ben Perez			
Malik Pope	2.7	1.3	1.4
Matt Shrigley	1.5	0.4	1.1
D'Erryl Williams	0.7	0.0	0.7
Emmanuel Wilson	-0.2	0.1	-0.1

BIGGEST LEADS/TIME IN LEAD/SPECIALTY STATS

				SDSU Big	Opp Big			SDSU in	Opp in		Pa	int	Off 1	FO s	2nd	Ch.	Ben	ch
Date	Opponent	SDS	U Result	Lead	Lead	Ties	LC	Lead	Lead	Tied	SD	Орр	SD	Орр	SD	Opp	SD	Opp
Nov. 11	SAN DIEGO	W	69-59	19	9	3	9	21:35	16:15	1:51	32	30	13	7	8	8	5	11
Nov. 14	at [14/14] Gonzaga	L	48-69	4	30	1	1	2:23	33:45	3:52	22	34	8	25	6	9	9	28
Nov. 16	SAN DIEGO CHRISTIAN	W	81-58	15	0	0	0	38:17	0:00	1:43	14	4	12	3	0	7	4	14
Nov. 21	vs. [rv/rv] California~	W	77-65	19	2	5	3	33:12	0:44	5:48	30	22	23	5	8	14	23	38
Nov. 28	SAVANNAH STATE	W	100-67	37	0	0	0	38:56	0:00	1:04	40	26	23	4	19	11	49	31
Dec. 3	at Loyola	L	59-65	2	10	5	10	2:39	33:13	4:08	22	32	2	6	12	4	13	11
Dec. 7	at Grand Canyon	L	72-76	5	11	3	7	13:20	24:24	2:16	26	30	11	14	22	10	6	24
Dec. 10	ARIZONA STATE	L	63-76	10	12	2	1	22:38	16:37	0:45	30	24	20	16	13	4	14	32
Dec. 12	ALABAMA STATE	W	73-41	32	0	0	0	39:43	0:00	0:17	38	10	16	10	10	9	24	16
Dec. 22	vs. Southern Miss#	W	66-51	19	1	0	2	39:28	0:20	0:12	20	20	10	11	2	0	14	6
Dec. 23	vs. Tulsa#	W	82-63	19	8	6	5	30:20	4:34	5:05	26	22	26	8	5	8	15	12
Dec. 25	vs. San Francisco#	W	62-48	14	3	4	6	32:23	3:00	4:08	20	16	14	6	7	2	11	33
Jan. 1	NEW MEXICO*	L	62-68	11	6	3	2	35:41	1:57	1:56	32	26	17	11	-11	7	9	22
Jan. 4	at Nevada*	L	69-72	4	10	4	8	4:01	34:23	1:36	22	24	6	2	12	23	9	0
Jan. 7	at Boise State*	L	66-78	11	16	1	1	17:35	21:56	0:29	30	30	4	30	6	21	5	40
Jan. 10	SAN JOSÉ STATE*	W	76-61	23	2	4	3	36:09	1:17	2:34	34	38	14	12	5	2	23	14
Jan. 14	UTAH STATE*	W	74-55	25	3	1	4	37:08	1:31	1:21	28	18	24	8	5	5	25	8
Jan. 17	at UNLV*	W	64-51	16	7	4	6	23:24	11:57	4:39	28	24	15	10	7	10	9	2
Jan. 24	at Air Force*	L	57-60	14	3	3	2	32:50	1:49	5:21	22	22	15	13	4	8	14	25
Jan. 28	COLORADO STATE*	L	77-78	13	4	10	9	30:02	3:22	6:30	36	22	7	4	14	-11	4	6
Jan. 31	WYOMING*	W	77-68	17	0	0	0	39:12	0:00	0:40	26	22	25	7	15	16	22	33
Feb. 4	at Fresno State*	W	70-67	11	8	3	2	25:13	12:15	1:59	34	26	16	16	11	10	16	37
Feb. 7	at San José State*	L	71-76	7	12	3	1	10:54	25:31	3:35	30	34	8	27	10	2	17	21
Feb. 12	NEVADA*	W	70-56	20	3	2	3	35:56	2:49	1:15	38	24	16	9	7	16	16	5
Feb. 15	at Utah State*	W	66-62	13	2	5	2	35:07	1:43	3:10	22	24	5	11	8	10	11	14
Feb. 19	UNLV*	W	77-64	17	2	5	6	32:49	1:41	5:30	38	20	18	12	8	2	23	6
Feb. 22	FRESNO STATE*	L	55-63	7	11	2	1	8:09	29:11	2:40	26	24	11	13	8	-11	9	19
Feb. 25	at Colorado State*	L	55-56	13	1	2	3	34:57	2:01	3:02	24	16	8	10	9	18	16	5
Mar. 1	AIR FORCE*	W	51-38	14	6	2	1	24:56	8:39	6:19	22	12	12	9	10	2	20	4
Mar. 4	at New Mexico*	L	59-64	7	15	5	5	11:41	27:46	0:33	26	26	11	9	11	9	12	8
Mar. 8	at [11] UNLV' (MWC-OR)	W-ot	62-52	13	21	4	5	12:27	28:54	3:39	26	18	15	12	14	6	17	7
Mar. 9	vs. [3] Boise State (MWC-QF)	W	87-68	22	6	3	4	32:06	5:41	2:13	34	18	16	7	21	4	34	30
Mar. 10	vs. [2] Boise State (MWC-SF)	L	63-71	13	9	3	1	30:40	6:14	3:06	32	20	19	10	14	3	13	7

Caps denotes home game. ~ - Golden 1 Center (Sacramento, Calif.). # - Hawaiian Airlines Diamond Head Classic (Stan Sheriff Center; Honolulu, Hawaii). * – Mountain West Game. ` - Mountain West Men's Basketball Championship (Thomas & Mack Center; Las Vegas, Nevada).

LEADS AND DEFICITS	SEASON	MOUNTAIN WEST GAME
SDSU Biggest Halftime Lead	28 vs. Savannah State (11-28-16)	19 vs. San José State (1-10-17)
SDSU Biggest Halftime Lead Lost	12 at Colorado State (2-25-17)	12 at Colorado State (2-25-17)
SDSU Biggest Halftime Lead Lost in a Loss	12 at Colorado State (2-25-17)	12 at Colorado State (2-25-17)
SDSU Biggest Halftime Deficit	18 at UNLV (3-8-17)	6 vs. Fresno State (2-22-17)
SDSU Biggest Halftime Deficit Overcome	18 at UNLV (3-8-17)	
SDSU Biggest Halftime Deficit Overcome for Victory	18 at UNLV (3-8-17)	
SDSU Biggest Lead	37 vs. Savannah State (11-28-16)	25 vs. Utah State (1-14-17)
SDSU Biggest Lead Lost	14 at Air Force (1-24-17)	14 at Air Force (1-24-17)
SDSU Biggest Lead Lost in a Loss	14 at Air Force (1-24-17)	14 at Air Force (1-24-17)
SDSU Biggest Deficit	30 at Gonzaga (11-11-16)	16 at Boise State (1-7-17)
SDSU Biggest Deficit Overcome	21 at UNLV (3-8-17)	8 at Fresno State (2-4-17)
SDSU Biggest Deficit Overcome in a Victory	21 at UNLV (3-8-17)	8 at Fresno State (2-4-17)

INDIVIDUAL STREAKS

	Current		Career	Current		Career	Current Stre	aks		Career Long	Streaks	
Player	GP Strk	Last GP/DNP	Lg GP	GS Strk	Last GS/DNS	Lg GS	10+Pts.	20+Pts.	10+Rebs.	10+Pts.	20+Pts.	10+Rebs.
Dakarai Allen	71	DNP - vs. Duke (3-22-15)	71	39	DNS - vs. Utah St (3-10-16)	39	-	-	-	4		-
Zylan Cheatham	12	DNP - vs. Wyoming (1-31-17)	57	-	GS - Fresno State (2-22-17)	19	1	-	-	4		1
Niksha Federico	-	GP - vs. GWU (3-29-16)	3	-	no career starts	-	-	-	-	-	-	-
Montaque Gill-Caesar	-	GP - at UNLV (3-9-17)	21	-	GS - SD Christian (11-16-16)	13	-	-	-	4	1	-
Jeremy Hemsley	23	DNP - Alabama St. (12-12-16)	25	3	DNS - Air Force (3-1-17)	25	1	-	-	8	1	-
Max Hoetzel	10	DNP - at San Jose St. (2-7-17)	19	-	GS - Colorado St. (1-28-17)	10	-	-	-	4	-	-
Valentine Izundu	8	DNP - at Utah St. (2-15-17)	15	6	DNS - Fresno State (2-22-17)	6	-	-	-	1	-	-
Trey Kell	86	DNP - Fresno St. (2-27-15)	86	4	DNS - Air Force (3-1-17)	66	2	-	-	20	1	1
Jalen McDaniels	-	no career games	-	-	no career starts	-	-	-	-	-	-	-
Nolan Narain	-	GP - Fresno State (2-22-17)	3	-	no career starts	-	-	-	-	-	-	-
Ben Perez	-	GP - vs. GWU (3-29-16)	11	-	no career starts	-	-	-	-	2	-	-
Malik Pope	17	DNP - San Jose St. (1-10-17)	64	14	DNS - at Air Force (1-24-17)	14	3	-	-	4	1	2
Matt Shrigley	18	DNP - at Nevada (1-4-17)	36	-	GS - Air Force (3-1-17)	15	-	-	-	3	-	-
D'Erryl Williams	18	DNP - at Boise St. (1-7-17)	18	-	GS - Air Force (3-1-17)	1	-	-	-	-	-	-
Emmanuel Wilson	-	no career games	-	-	no career starts	-	-	-	-	-	-	-

Red indicates streak is current.

MOUNTAIN WEST CONFERENCE STANDINGS GAME-BY-GAME

				Entering Game Day			At the End of Game Day						
Date	Opponent		SDSU Result	W-L	Pl.	GA/GB	W-L	Pl.	GA/GB	H&A +/-	Margin	Avg.	Rk.
Jan. 1	NEW MEXICO*	L	62-68	0-0	T-3	-1.0	0-1	T-9	-1.5	-1	-6	-6.0	10
Jan. 4	at Nevada*	L	69-72	0-1	T-9	-1.5	0-2	T-10	-2.5	-1	-9	-4.5	9
Jan. 7	at Boise State*	L	66-78	0-2	T-10	-2.5	0-3	11	-3.5	-1	-21	-7.0	8
Jan. 10	SAN JOSÉ STATE*	W	76-61	0-3	11	-3.5	1-3	T-10	-3.0	-1	-6	-1.5	7
Jan. 14	UTAH STATE*	W	74-55	1-3	T-10	-3.0	2-3	T-6	-2.0	-1	+13	+2.6	4
Jan. 17	at UNLV*	W	64-51	2-3	T-6	-2.0	3-3	T-5	-1.5	0	+26	+4.3	3
Jan. 24	at Air Force*	L	57-60	3-3	6	-1.5	3-4	T-6	-2.0	0	+23	+3.3	5
Jan. 28	COLORADO STATE*	L	77-78	3-4	7	-2.5	3-5	T-7	-3.5	-1	+22	+2.8	4
Jan. 31	WYOMING*	W	77-68	3-5	T-7	-3.5	4-5	6	-3.0	-]	+31	+3.4	2
Feb. 4	at Fresno State*	W	70-67	4-5	6	-3.0	5-5	6	-3.0	0	+34	+3.4	3
Feb. 7	at San José State*	L	71-76	5-5	6	-3.0	5-6	T-7	-3.0	0	+29	+2.6	3
Feb. 12	NEVADA*	W	70-56	5-6	8	-3.5	6-6	T-5	-3.0	0	+43	+3.6	3
Feb. 15	at Utah State*	W	66-62	6-6	T-5	-3.0	7-6	5	-2.5	+1	+47	+3.6	3
Feb. 19	UNLV*	W	77-64	7-6	5	-2.5	8-6	5	-2.0	+1	+60	+4.3	3
Feb. 22	FRESNO STATE*	L	55-63	8-6	4	-2.5	8-7	6	-3.0	0	+52	+3.5	3
Feb. 25	at Colorado State*	L	55-56	8-7	6	-3.0	8-8	6	-4.0	0	+51	+3.2	3
Mar. 1	AIR FORCE*	W	51-38	8-8	6	-4.5	9-8	T-5	-4.0	0	+64	+3.8	3
Mar. 4	at New Mexico*	L	59-64	9-8	T-5	-4.0	9-9	6	-5.0	0	+59	+3.3	4

* - indicates Mountain West Conference game.

MISCELLANEOUS STATISTICS

CEACON				Games With			10 0 1		Double-Doubles	D /A .
SEASON	Points	Rebounds	Assists	10+ Pts	20+Pts	30+Pts	10+Rebs	10+Ast	Point/Reb.	Point/Ast.
Dakarai Allen	3	3	3	10						
Zylan Cheatham	4	10	6	11			3		3	
Niksha Federico		1		4						
Montaque Gill-Caesar	12	I	12	4 21	5	1				
Jeremy Hemsley Max Hoetzel	12	6	12	21	<u> </u>	I				
	1	1		9	I					
Valentine Izundu Trey Kell	12	5	19	24	5		1			
Jalen McDaniels	12)	17	24)		I			
Nolan Narain										
Ben Perez Malik Pope	7	12	4	13	1		3		3	
Matt Shrigley	1	12	7	6	I		J		J	
D'Erryl Williams	1	2	3	U						
Emmanuel Wilson		Z	3							
Emmanuel Wilson										
	Team Leader			Games With					Double-Doubles	
CAREER	Points	Rebounds	Assists	10+ Pts	20+Pts	30+Pts	10+Rebs	10+Ast	Point/Reb.	Point/Ast.
Dakarai Allen	5	5	8	22	20110					
Zylan Cheatham	6	21	10	21			9		5	
Niksha Federico										
Montaque Gill-Caesar		1		17	1					
Jeremy Hemsley	26		25	47	. 9	1				
Max Hoetzel	1	6		11	1					
Valentine Izundu	•	1		3						
Trey Kell	28		30	58	7		2		1	
Jalen McDaniels	20				,		-		•	
Nolan Narain										
Ben Perez				2						
Malik Pope	14	21	9	29	3		7		7	
Matt Shriqley	2		4	21	5		,			
	2		т							
D'Erryl Williams		2	6							
D'Erryl Williams Emmanuel Wilson		2	6							
Emmanuel Wilson										
Emmanuel Wilson DUNKS	SEASON	GM. HIGH	TOP REBOUNDIN	G PERFORMANCES	99.14)		5, Jeremy Hemsley v			
Emmanuel Wilson DUNKS Zylan Cheatham		GM. HIGH	TOP REBOUNDIN	ı vs. Southern Miss (12-	22-16)		5, Matt Shrigley vs. S	Savannah State (11-		
Emmanuel Wilson DUNKS		GM. HIGH	TOP REBOUNDIN 13, Zylan Cheatham 12, Malik Pope at UI	ı vs. Southern Miss (12- NLV` (3-8-17)	22-16)		5, Matt Shrigley vs. 9 4, Matt SHrigley vs.	Savannah State (11- UNLV* (2-19-17)	28-16)	
Emmanuel Wilson DUNKS Zylan Cheatham. Valentine Izundu.		GM. HIGH 3 2	TOP REBOUNDIN 13, Zylan Cheatham 12, Malik Pope at UI 12, Trey Kell vs. Air	ı vs. Southern Miss (12- NLV` (3-8-17)	-		5, Matt Shrigley vs. S	Savannah State (11- UNLV* (2-19-17) Utah State* (1-14-1)	28-16) 7)	
Emmanuel Wilson DUNKS Zylan Cheatham Valentine Izundu Dakarai Allen Malik Pope Trey Kell		GM. HIGH 3 2 1 2 1 2	TOP REBOUNDIN 13, Zylan Cheatham 12, Malik Pope at UI 12, Trey Kell vs. Air 12, Zylan Cheatham 11, Zylan Cheatham	1 vs. Southern Miss (12- NLV` (3-8-17) Force* (3-1-17) 1 at Grand Canyon (12-2 1 vs. San Francisco (12-2	7-16)		5, Matt Shrigley vs. 5 4, Matt Shrigley vs. 1 4, Matt Shrigley vs. 1 4, Max Hoetzel vs. S 4, Max Hoetzel vs. A	Savannah State (11 - UNLV* (2-19-17) Utah State* (1-14-1) an José State* (1-10 rizona State (12-10	28-16) 7) J-17)	
Emmanuel Wilson DUNKS Zylan Cheatham. Valentine Izundu. Dakarai Allen. Malik Pope. Trey Kell. Jeremy Hemsley.		GM. HIGH 3 2 1 2 1 1 1	TOP REBOUNDIN 13, Zylan Cheatham 12, Malik Pope at UI 12, Trey Kell vs. Air 12, Zylan Cheatham 11, Zylan Cheatham 10, Malik Pope vs. B	ı vs. Southern Miss (12- NLV` (3-8-17) Force* (3-1-17) 1 at Grand Canyon (12-1 1 vs. San Francisco (12-2 Boise State` (3-9-17)	7-16)		5, Matt Shrigley vs. 5 4, Matt Shrigley vs. 4, Matt Shrigley vs. 1 4, Max Hoetzel vs. 5 4, Max Hoetzel vs. A 4, Trey Kell at Loyold	Savannah State (11- UNLV* (2-19-17) Utah State* (1-14-1) an José State* (1-10 rizona State (12-10 a (12-3-16)	28-16) 7))-17) -16)	
Emmanuel Wilson DUNKS Zylan Cheatham. Valentine Izundu. Dakarai Allen. Malik Pope. Trey Kell. Jeremy Hemsley. Max Hoetzel.	21 	GM. HIGH 3 2 1 2 1 1 1 1	TOP REBOUNDIN 13, Zylan Cheatham 12, Malik Pope at UI 12, Trey Kell vs. Air 12, Zylan Cheatham 11, Zylan Cheatham 10, Malik Pope vs. N 10, Malik Pope vs. N	vs. Southern Miss (12- NLV` (3-8-17) Force* (3-1-17) a at Grand Canyon (12- a vs. San Francisco (12-3 Boise State` (3-9-17) Vevada* (2-12-17)	7-16)		5, Matt Shrigley vs. 5 4, Matt Shrigley vs. 1 4, Matt Shrigley vs. 1 4, Max Hoetzel vs. S 4, Max Hoetzel vs. A	Savannah State (11- UNLV* (2-19-17) Utah State* (1-14-1) an José State* (1-10 rizona State (12-10 a (12-3-16)	28-16) 7))-17) -16)	
Emmanuel Wilson DUNKS Zylan Cheatham. Valentine tzundu. Dakarai Allen. Malik Pope. Trey Kell. Jeremy Hemsley.	21 	GM. HIGH 3 2 1 2 1 1 1	TOP REBOUNDIN 13, Zylan Cheatham 12, Malik Pope at UI 12, Trey Kell vs. Air 12, Zylan Cheatham 11, Zylan Cheatham 10, Malik Pope vs. N 9, Trey Kell at New M	vs. Southern Miss (12- NLV` (3-8-17) Force* (3-1-17) a at Grand Canyon (12- a vs. San Francisco (12- Boise State` (3-9-17) Vevada* (2-12-17) Mexico* (3-4-17)	7-16) 25-16)		5, Matt Shrigley vs. 5 4, Matt Shrigley vs. 1 4, Matt Shrigley vs. 1 4, Max Hoetzel vs. 5 4, Max Hoetzel vs. A 4, Trey Kell at Loyold 4, Jeremy Hemsley v	Savannah State (11- UNLV* (2-19-17) Utah State* (1-14-1) an José State* (1-10 rizona State (12-10 a (12-3-16)	28-16) 7))-17) -16)	
Emmanuel Wilson DUNKS Zylan Cheatham. Valentine Izundu. Dakarai Allen. Malik Pope. Trey Kell. Jeremy Hemsley. Max Hoetzel.	21 	GM. HIGH 3 2 1 2 1 1 1 1	TOP REBOUNDIN 13, Zylan Cheatham 12, Malik Pope at UI 12, Trey Kell vs. Air 12, Zylan Cheatham 11, Zylan Cheatham 10, Malik Pope vs. N 9, Trey Kell at New M	vs. Southern Miss (12- NLV` (3-8-17) Force* (3-1-17) 1 at Grand Canyon (12-: 1 vs. San Francisco (12-: 3oise State` (3-9-17) Newada* (2-12-17) Mexico* (3-4-17) at Colorado State* (2-2:	7-16) 25-16)		5, Matt Shrigley vs. 5 4, Matt Shrigley vs. 4, Matt Shrigley vs. 1 4, Max Hoetzel vs. 5 4, Max Hoetzel vs. A 4, Trey Kell at Loyold	Savannah State (11- UNLV* (2-19-17) Utah State* (1-14-1; an José State* (1-1(rizona State (12-10 a (12-3-16) ss. San Diego (11-11	28-16) 7))-17) -16)	
Emmanuel Wilson DUNKS Zylan Cheatham. Valentine Izundu. Dakarai Allen. Malik Pope. Trey Kell. Jeremy Hemsley. Max Hoetzel. TOTAL. TOP SCORING PERFORMANCES 30, Jeremy Hemsley at Nevada* (1-4-17)	21 	GM. HIGH 3 2 1 2 1 1 1 1	TOP REBOUNDIN 13, Zylan Cheatham 12, Malik Pope at UI 12, Trey Kell vs. Air 12, Zylan Cheatham 11, Zylan Cheatham 10, Malik Pope vs. B 9, Trey Kell at New M 9, Zylan Cheatham a 9, Malik Pope vs. UN 9, Trey Kell at San Ja	vs. Southern Miss (12- NLV' (3-8-17) 1 at Grand Canyon (12-: vs. San Francisco (12-: Boise State' (3-9-17) levada* (2-12-17) Mexica* (3-4-17) at Colorado State* (2-2 UV* (2-19-17) osé State* (1-10-17)	7-16) 25-16) 5-17)		5, Matt Shrigley vs. 5 4, Matt Shrigley vs. 4 4, Matt Shrigley vs. 1 4, Maxt Hoetzel vs. S 4, Max Hoetzel vs. S 4, Trey Kell at Loyold 4, Jeremy Hemsley v TOP STEALS 5, Trey Kell vs. Tulsa 5, Trey Kell vs. Arizo	Savannah State (11- UNU* (2-19-17) Utah State* (1-14-1: an José State* (1-16) rizzona State (12-10 a (12-3-16) rs. San Diego (11-11 (12-23-16) na State (12-10-16)	28-16) 7) J-17) -16) I-16)	
Emmanuel Wilson DUNKS Zylan Cheatham. Valentine Izundu. Dakarai Allen. Malik Pope. Trey Kell. Jeremy Hemsley. Max Hoetzel. TOTAL. TOP SCORING PERFORMANCES 30, Jeremy Hemsley at Nevada" (1-4-17) 28, Trey Kell at UNLV* (1-17-17)	21 17 8 6 5 2 2 62	GM. HIGH 3 2 1 2 1 1 1 1	TOP REBOUNDIN 13, Zylan Cheatham 12, Malik Pope at UI 12, Trey Kell vs. Air 12, Zylan Cheatham 10, Malik Pope vs. B 10, Malik Pope vs. N 9, Trey Kell at New h 9, Trey Kell at San Jt 9, Trey Kell at San Jt 9, Trey Kell at San Jt 9, Max Hoetzel vs. SX	vs. Southern Miss (12- NLV' (3-8-17) at Grand Canyon (12-: vs. San Francisco (12-: Boise State' (3-9-17) levada* (2-12-17) Mexico* (3-4-17) at Colorado State* (2-2 NLV* (2-19-17) ian José State* (1-10-17) ian José State* (1-10-1	7-16) 25-16) 5-17) 7)		5, Matt Shrigley vs. 5 4, Matt Shrigley vs. 4 4, Matt Shrigley vs. 1 4, Max Hoetzel vs. 5 4, Max Hoetzel vs. 5 4, Trey Kell at Loyok 4, Jeremy Hemsley v TOP STEALS 5, Trey Kell vs. Tulsa 5, Trey Kell vs. Arizo 4, Malik Pope vs. Wy	Savannah State (11- UNLV* (2-19-17) Utah State* (1-14-1: an José State* (1-14) rizona State (12-10 a (12-3-16) rs. San Diego (11-11 (12-23-16) na State (12-10-16) roming* (1-31-17)	28-16) 7) 1-17) 1-16) 1-16)	
Emmanuel Wilson DUNKS Zylan Cheatham. Valentine Izundu. Dakarai Allen. Malik Pope. Trey Kell. Jeremy Hemsley. Max Hoetzel. TOTAL. TOP SCORING PERFORMANCES 30, Jeremy Hemsley at Nevada* (1-4-17) 28, Irey Kell at UNLY* (1-17-17) 28, Jeremy Hemsley at Grand Canyon (12-7-1)	21 17 	GM. HIGH 3 2 1 2 1 1 1 1	TOP REBOUNDIN 13, Zylan Cheatham 12, Malik Pope at UI 12, Trey Kell vs. Air 12, Zylan Cheatham 10, Malik Pope vs. N 9, Trey Kell at New M 9, Zylan Cheatham 9, Malik Pope vs. N 9, Trey Kell at San Ja 9, Max Hoetzel vs. S 9, Max Hoetzel vs. S 9, Dakarai Allen vs.	vs. Southern Miss (12- NLV [*] (3-8-17) Force [*] (3-1-17) 1 at Grand Canyon (12-i 1 vs. San Francisco (12-i 0 sise State [*] (3-9-17) Vevada [*] (2-12-17) Mexico [*] (3-4-17) at Colorado State [*] (2-2) NLV [*] (2-19-17) osé State [*] (1-10-17) San Diego Christian (11)	7-16) 25-16) 5-17) 7) 1-16-16)		5, Matt Shrigley vs. 5 4, Matt Shrigley vs. 4 4, Matt Shrigley vs. 1 4, Max Hoetzel vs. 5 4, Max Hoetzel vs. 4 4, Trey Kell at Loyold 4, Jeremy Hemsley v TOP STEALS 5, Trey Kell vs. Tulsa 5, Trey Kell vs. Tulsa 5, Trey Kell vs. Arizo 4, Malik Pope vs. Wy 4, Dakarai Allen vs.	Savannah State (11- UNLV* (2-19-17) Utah State* (1-14-1; an José State* (1-14-1; rizona State (12-10 (12-3-6) ////////////////////////////////////	28-16) 7))-17) -16) I-16) I-16) 7)	
Emmanuel Wilson DUNKS Zylan Cheatham. Valentine Izundu. Dakarai Allen. Malik Pope. Trey Kell. Jeremy Hemsley. Max Hoetzel. TOTAL. TOF SCORING PERFORMANCES 30, Jeremy Hemsley at Nevada" (1-4-17) 28, Trey Kell at UNLV* (1-71-17) 28, Jeremy Hemsley at Grand Canyon (12-7-1 25, Jeremy Hemsley us. San Diago (11-11-16)		GM. HIGH 3 2 1 2 1 1 1 1	TOP REBOUNDIN 13, Zylan Cheatham 12, Malik Pope at UI 12, Trey Kell vs. Air 12, Zylan Cheatham 10, Malik Pope vs. N 9, Trey Kell at New M 9, Zylan Cheatham 9, Malik Pope vs. N 9, Trey Kell at San Ja 9, Max Hoetzel vs. S 9, Max Hoetzel vs. S 9, Dakarai Allen vs.	vs. Southern Miss (12- NLV' (3-8-17) at Grand Canyon (12-: vs. San Francisco (12-: Boise State' (3-9-17) levada* (2-12-17) Mexico* (3-4-17) at Colorado State* (2-2 NLV* (2-19-17) ian José State* (1-10-17) ian José State* (1-10-1	7-16) 25-16) 5-17) 7) 1-16-16)		5, Matt Shrigley vs. 5 4, Matt Shrigley vs. 4 4, Matt Shrigley vs. 1 4, Max Hoetzel vs. 5 4, Max Hoetzel vs. 5 4, Trey Kell at Loyok 4, Jeremy Hemsley v TOP STEALS 5, Trey Kell vs. Tulsa 5, Trey Kell vs. Arizo 4, Malik Pope vs. Wy	Savannah State (11- UNLV* (2-19-17) Utah State* (1-14-1; an José State* (1-14-1; rizona State (12-10 (12-3-6) ////////////////////////////////////	28-16) 7))-17) -16) I-16) I-16) 7)	
Emmanuel Wilson DUNKS Zylan Cheatham. Valentine Izundu. Dakarai Allen. Malik Pope. Trey Kell. Jeremy Hemsley. Max Hoetzel. TOTAL. TOP SCORING PERFORMANCES 30, Jeremy Hemsley at Nevada" (1-4-17) 28, Jeremy Hemsley at Grand Canyon (12-7-1 28, Jeremy Hemsley to San Diego (11-11-16) 23, Jeremy Hemsley vs. San Diego (Thristian (1)		GM. HIGH 3 2 1 2 1 1 1 1	TOP REBOUNDIN 13, Zylan Cheatham 12, Malik Pope at UI 12, Trey Kell vs. Air 12, Zylan Cheatham 10, Malik Pope vs. B 10, Malik Pope vs. B 9, Trey Kell at New M 9, Zylan Cheatham a 9, Zylan Cheatham a 9, Malik Pope vs. UN 9, Trey Kell at San J 9, Max Hoetzel vs. S 9, Dakarai Allen vs. 9, D'Erryl Williams v	vs. Southern Miss (12- NLV [*] (3-8-17) Force* (3-1-17) at Grand Canyon (12- i vs. San Francisco (13- 3oise State* (3-9-17) Vexada* (2-12-17) Mexico* (3-4-17) at Colorado State* (2-2: NLV* (2-19-17) sosé State* (1-10-17) San Diego Christian (11 s. San Diego Christian (11)	7-16) 25-16) 5-17) 7) 1-16-16)		5, Matt Shrigley vs. 5 4, Matt Shrigley vs. 1 4, Max Hoetzel vs. 5 4, Max Hoetzel vs. 5 4, Max Hoetzel vs. A 4, Trey Kell at Loyolc 4, Jeremy Hemsley v TOP STEALS 5, Trey Kell vs. Tulsa 5, Trey Kell vs. Arizo 4, Malik Pope vs. Wy 4, Dakarai Allen vs. 4, Dakarai Allen vs.	Savannah State (11- UNLV* (2-19-17) Utah State* (1-14-1; an José State* (1-14-1; rizona State (12-10 (12-3-6) ////////////////////////////////////	28-16) 7))-17) -16) I-16) I-16) 7)	
Emmanuel Wilson DUNKS Zylan Cheatham Dakarai Allen Malik Pope Trey Kell. Jeremy Hemsley Max Hoetzel TOTAL TOF SCORING PERFORMANCES 30, Jeremy Hemsley at Nevada" (1-4-17) 28, Trey Kell at UNLY* (1-71-17) 28, Jeremy Hemsley at Grand Canyon (12-7-1 25, Jeremy Hemsley s. San Diago (11-11-16)		GM. HIGH 3 2 1 2 1 1 1 1	TOP REBOUNDIN 13, Zylan Cheatham 12, Malik Pope at UI 12, Trey Kell vs. Air 12, Zylan Cheatham 10, Malik Pope vs. B 10, Malik Pope vs. B 9, Trey Kell at New M 9, Zylan Cheatham a 9, Malik Pope vs. UN 9, Trey Kell at San Ja 9, Max Hoetzel vs. S 9, Dakarai Allen vs. 9, D'Erryl Williams v TOP ASSIST PERF	vs. Southern Miss (12- NLV [*] (3-8-17) Force* (3-1-17) at Grand Canyon (12- i vs. San Francisco (13- 3oise State* (3-9-17) Vexada* (2-12-17) Mexico* (3-4-17) at Colorado State* (2-2: NLV* (2-19-17) sosé State* (1-10-17) San Diego Christian (11 s. San Diego Christian (11)	7-16) 25-16) 5-17) 7) 1-16-16) 111-16-16)		5, Matt Shrigley vs. 5 4, Matt Shrigley vs. 4 4, Matt Shrigley vs. 1 4, Maxt Hoetzel vs. S 4, Maxt Hoetzel vs. S 4, Trey Kell at Loyold 4, Jeremy Hemsley v TOP STEALS 5, Trey Kell vs. Tulsa 5, Trey Kell vs. Tulsa 5, Trey Kell vs. Arizo 4, Malik Pope vs. Wy 4, Dakarai Allen vs. 4, Dakarai Allen vs. 5, GAMES MISSED	Savannah State (11- UNU* (2-19-17) Utah State* (1-14-1: an José State* (1-16) izzona State (12-10) izs. San Diego (11-11) (12-23-16) na State (12-10-16) roming* (1-31-17) New Mexico* (1-1-1 Alabama State (12-1	28-16) 7))-17) -16) I-16) I-16) 7)	
Emmanuel Wilson DUNKS Zylan Cheatham Dakarai Allen Malik Pope Trey Kell at UNLY* (1-17-17) 28, Trey Kell at UNLY* (1-17-17) 28, Jeremy Hemsley at Grand Canyon (12-7-1 25, Jeremy Hemsley vs. San Diego (11-11-16) 23, Trey Kell Ares Diego (11-11-16) 24, Maik Pope vs. Boise State' (2-4-17) 22, Maik Pope vs. Boise State' (2-4-17)		GM. HIGH 3 2 1 2 1 1 1 1	TOP REBOUNDIN 13, Zylan Cheatham 12, Malik Pope at UI 12, Trey Kell vs. Air 12, Zylan Cheatham 10, Malik Pope vs. N 10, Malik Pope vs. N 9, Trey Kell at New M 9, Zylan Cheatham c 9, Malik Pope vs. UN 9, Trey Kell at San Jo 9, Max Hoetzel vs. S 9, Dakarai Allen vs. 9, D'Erryl Williams v TOP ASSIST PERF 9, Jeremy Hemsley t 6, Zylan Cheatham c	vs. Southern Miss (12- NLV' (3-8-17) Force* (3-1-17) at Grand Canyon (12-: vs. San Francisco (12-: dise State* (3-9-17) Vevada* (2-12-17) Mexico* (3-4-17) at Colorado State* (2-2 VLV* (2-19-17) san José State* (1-10-1 San Diego Christian (1) ss. San Diego Christian (1) ss. Savannoh State (11) at Nevada* (1-4-17)	7-16) 25-16) 5-17) 7) 1-16-16) 111-16-16)		5, Matt Shrigley vs. 5 4, Matt Shrigley vs. 4 4, Matt Shrigley vs. 1 4, Max Hoetzel vs. 5 4, Max Hoetzel vs. 5 4, Trey Kell at Loyole 4, Jeremy Hemsley v TOP STEALS 5, Trey Kell vs. Tulsa 5, Trey Kell vs. Tulsa 5, Trey Kell vs. Arizo 4, Malik Pope vs. Wy 4, Dakarai Allen vs. 4, Dakarai Allen vs. 5, Matter Step Malik Pope	Savannah State (11- UNLV* (2-19-17) Utah State* (1-14-1: an José State* (1-14) rizona State (12-10) a (12-3-16) rs. San Diego (11-11) (12-23-16) na State (12-10-16) roming* (1-31-17) New Mexico* (12-1 Alabama State (12-1	28-16) 7) 1-17) -16) 1-16) 1-16) 7) 12-16)	4
Emmanuel Wilson DUNKS Zylan Cheatham Dakarai Allen Malik Pope Trey Kell. Jeremy Hemsley Ax Hoetzel TOTAL TOP SCORING PERFORMANCES 30, Jeremy Hemsley at Nevada" (1-4-17) 28, Jeremy Hemsley at Nevada" (1-4-17) 28, Jeremy Hemsley at San Diago (11-11-16) 23, Jeremy Hemsley vs. San Diago (11-11-16) 22, Malik Pope vs. Boise State' (3-9-17) 21, Max Hoetzel vs. Boise State' (3-9-17)		GM. HIGH 3 2 1 2 1 1 1 1	TOP REBOUNDIN 13, Zylan Cheatham 12, Malik Pope at UI 12, Irey Kell vs. Air 12, Zylan Cheatham 11, Zylan Cheatham 10, Malik Pope vs. IN 9, Trey Kell at New M 9, Zylan Cheatham c 9, Malik Pope vs. UN 9, Trey Kell at San J 9, Max Hoetzel vs. S 9, Dakarai Alfen vs. 9, D'Erryl Williams v TOP ASSIST PERF 9, Jeremy Hensley t 6, Zylan Cheatham c 7, Trey Kell vs. UNIV	vs. Southern Miss (12- NLV' (3-8-17) Force* (3-1-17) at Grand Canyon (12 i vs. San Francisco (12 joise State* (3-9-17) Vevada* (2-12-17) Mexico* (3-4-17) at Colorado State* (2-2. VLV* (2-19-17) osé State* (1-10-17) san José State* (1-10-17) san Diego Christian (11 vs. San Diego Christian (11 vs. San Diego Christian (11 vs. Savannah State (11) at Nevada* (1-4-17) /* (2-19-17)	7-16) 25-16) 5-17) 1-16-16) (11-16-16) -28-16)		5, Matt Shrigley vs. 5 4, Matt Shrigley vs. 4 4, Matt Shrigley vs. 1 4, Max Hoetzel vs. 3 4, Max Hoetzel vs. 3 4, Trey Kell at Loyold 4, Jeremy Hemsley v TOP STEALS 5, Trey Kell vs. Tulsa 5, Trey Kell vs. Tulsa 5, Trey Kell vs. Tulsa 5, Trey Kell vs. Tulsa 4, Dakarai Allen vs. 4 4, Dakarai Allen vs. 4 5, Matt Pope	Savannah State (11- UNLV* (2-19-17) Utah State* (1-14-1: an José State* (1-14-1: rizona State (12-10 (12-3-16) rs. San Diego (11-11) (12-23-16) na State (12-10-16) roming* (1-31-17) New Mexico* (1-1-1 Alabama State (12-1	28-16) 7))-17) -16) -16) -16) 	
Emmanuel Wilson DUNKS Zylan Cheatham. Valentine Izundu. Dakarai Allen. Malik Pope. Trey Kell Jeremy Hemsley. Max Hoetzel. TOTAL. TOTAL. TOTAL. TOTAL. Sol, Jeremy Hemsley at Nevada" (1-4-17) 28, Ireemy Hemsley at Grand Canyon (12-7-125, Jeremy Hemsley at Grand Canyon (12-7-125, Jeremy Hemsley vs. San Diego (11-11-16) 23, Jeremy Hemsley vs. San Diego (11-11-16) 23, Jeremy Hemsley vs. San Diego (11-11-16) 22, Malik Pope vs. Boise State' (3-9-17) 21, Max Hoetzel vs. Boise State' (3-9-17) 21, Max Hoetzel vs. Boise State' (3-9-17)		GM. HIGH 3 2 1 2 1 1 1 1	TOP REBOUNDIN 13, Zylan Cheatham 12, Malik Pope at UI 12, Trey Kell vs. Air 12, Zylan Cheatham 10, Malik Pope vs. IN 9, Trey Kell at New M 9, Zylan Cheatham c 9, Malik Pope vs. UN 9, Trey Kell at San J 9, Max Hoetzel vs. S 9, Dakarai Allen vs. 9, D'Erryl Williams v TOP ASSIST PERP 9, Jeremy Hemsley v 6, Zylan Cheatham c 7, Trey Kell vs. UNIV 7, Trey Kell vs. Sava	vs. Southern Miss (12- NLV [*] (3-8-17) Force* (3-1-17) at Grand Canyon (12-i y s. San Francisco (12-i olise State* (3-9-17) levada* (2-12-17) Mexico* (3-4-17) at Colorado State* (2-2) NLV [*] (2-19-17) osé State* (1-10-17) san Diego Christian (11 vs. San Diego Christian (11 vs. Savannah State (11- t Nevada* (1-4-17) /* (2-19-17) mnah State (11-28-16)	7-16) 25-16) 5-17) 1-16-16) (11-16-16) -28-16)		5, Matt Shrigley vs. 5 4, Matt Shrigley vs. 4 4, Matt Shrigley vs. 1 4, Max Hoetzel vs. S 4, Max Hoetzel vs. A 4, Trey Kell vs. Tulsa 5, Trey Kell vs. Arizo 4, Malik Pope vs. Wy 4, Dakarai Allen vs. 5, Matt Shrigley Ben Perez	Savannah State (11- UNLV* (2-19-17) Utah State* (1-14-1; an José State* (1-16) rizona State (12-10) a (12-3-16) (12-23-16) na State (12-10-16) coming* (1-31-17) New Mexico* (1-1-1 Alabama State (12-1	28-16) 7))-17) (-16) -16) -16) -16) 	
Emmanuel Wilson DUNKS Zylan Cheatham. Valentine Izundu. Dokarai Allen. Malik Pope. Trey Kell. Jeremy Hemsley. Max Hoetzel. TOTAL. TOP SCORING PERFORMANCES 30, Jeremy Hemsley at Nevada" (1-4-17) 28, Jeremy Hemsley at Grand Canyon (12-7-125, Jeremy Hemsley vs. San Diego (11-11-16) 23, Jeremy Hemsley vs. San Diego (11-11-16) 24, Jeremy Hemsley vs. San Diego (11-11-16) 27, Trey Kell at Fresno State" (3-9-17) 21, Max Hoetzel vs. Boise State' (3-9-17) 21, Max Hoetzel vs. Boise State' (3-9-17) 21, Max Hoetzel vs. Boise State' (3-9-17) 21, Trey Kell at Utah State* (2-15-17)		GM. HIGH 3 2 1 2 1 1 1 1	TOP REBOUNDIN 13, Zylan Cheatham 12, Malik Pope at UI 12, Trey Kell vs. Air 12, Zylan Cheatham 10, Malik Pope vs. B 10, Malik Pope vs. B 9, Tylan Cheatham 9, Zylan Cheatham 9, Malik Pope vs. UN 9, Trey Kell at New M 9, Trey Kell at New J 9, Max Hoetzel vs. S 9, Dakarai Allen vs. 9, D'Erryl Williams v TOP ASSIST PERF 9, Jeremy Hemsley t 6, Zylan Cheatham c 7, Trey Kell vs. Sava 5, Trey Kell vs. Sava 5, Trey Kell vs. Sava	vs. Southern Miss (12- NLV' (3-8-17) Force" (3-1-17) 1 at Grand Canyon (12-: vs. San Francisco (12-: Boise State' (3-9-17) levada" (2-12-17) Mexico" (3-4-17) at Colorado State" (2-2 VW* (2-19-17) osé State" (1-10-17) San Diego Christian (11 vs. San Diego Christian (11) state (1-12) manah State (11-28-16) a State' (3-9-17)	7-16) 25-16) 5-17) 1-16-16) (11-16-16) -28-16)		5, Matt Shrigley vs. 5 4, Matt Shrigley vs. 4 4, Matt Shrigley vs. 1 4, Maxt Hoetzel vs. S 4, Maxt Hoetzel vs. S 4, Trey Kell at Loyold 4, Jeremy Hemsley v TOP STEALS 5, Trey Kell vs. Tulsa 5, Trey Kell vs. Tulsa 5, Trey Kell vs. Tulsa 5, Trey Kell vs. Arizo 4, Malik Pope vs. Wy 4, Dakarai Allen vs. 4, Dakarai Allen vs. 6AMES MISSED Malik Pope Matt Shrigley Ben Perez	Savannah State (11- UNU* (2-19-17) Utah State* (1-14-17: an José State* (1-16) rizzona State (12-10 a (12-3-16) rs. San Diego (11-11 (12-23-16) na State (12-10-16) roming* (1-31-17) New Mexico* (1-1-1 Alabama State (12-1	28-16) 7) 1-17) 16) 1-16) 1-16) 7) 12-16)	
Emmanuel Wilson DUNKS Zylan Cheatham. Dakarai Allen. Dakarai Allen. Malik Pope. Trey Kell. Jeremy Hemsley. Max Hoetzel. TOTAL. TOTAL. TOTAL. TOTAL. Sol, Jeremy Hemsley at Nevada" (1-4-17) 28, Trey Kell at UNLY* (1-17-17) 28, Jeremy Hemsley at Grand Canyon (12-7-125, Jeremy Hemsley vs. San Diego (11-11-16) 23, Jeremy Hemsley vs. San Diego (11-11-16) 22, Malik Pope vs. Boise State' (3-9-17) 21, Max Hoetzel vs. Boise State' (3-9-17) 21, Max Hoetzel vs. Boise State' (3-9-17) 21, Max Hoetzel vs. Boise State' (3-9-17)		GM. HIGH 3 2 1 2 1 1 1 1	TOP REBOUNDIN 13, Zylan Cheatham 12, Malik Pope at UI 12, Trey Kell vs. Air 12, Zylan Cheatham 10, Malik Pope vs. IN 9, Trey Kell at New M 9, Zylan Cheatham c 9, Malik Pope vs. UN 9, Trey Kell at San J 9, Max Hoetzel vs. S 9, Dakarai Allen vs. 9, D'Erryl Williams v TOP ASSIST PEREP 9, Jeremy Hemsley v 6, Zylan Cheatham c 7, Trey Kell vs. UNIV 7, Trey Kell vs. Sava	vs. Southern Miss (12- NLV' (3-8-17) Force* (3-1-17) at Grand Canyon (12-: vs. San Francisco (12-: Boise State' (3-9-17) levada* (2-12-17) Mexico* (3-4-17) at Colorado State* (2-22 NLV* (2-19-17) san José State* (1-10-17) san Diego Christian (1 ''s. San Diego State* (1-10-17) so State (1-28-16) ''s State (1-28-16) ''s. State* (1-14-17)	7-16) 25-16) 5-17) 1-16-16) (11-16-16) -28-16)		5, Matt Shrigley vs. 5 4, Matt Shrigley vs. 1 4, Matt Shrigley vs. 1 4, Maxt Hoetzel vs. S 4, Trey Kell at Loyold 4, Jeremy Hemsley v TOP STEALS 5, Trey Kell vs. Tulsa 5, Trey Kell vs. Tulsa 5, Trey Kell vs. Arizo 4, Malik Pope vs. Wy 4, Dakarai Allen vs. 4, Dakarai Allen vs. 5, Matt Shrigley Ben Perez Yylan Cheatham Montaque Gill-Caesa	Savannah State (11- UNU* (2-19-17) Utah State* (1-14-17: an José State* (1-14-17: an José State* (1-10) (12-23-16) (12-23-16) (12-23-16) na State (12-10-16) /oming* (1-31-17) New Mexico* (1-1-1 Alabama State (12-1	28-16) 7))-17) (-16) -16) -16) -16) 	
Emmanuel Wilson DUNKS Zylan Cheatham. Valentine Izundu. Dokarai Allen. Malik Pope. Trey Kell. Jeremy Hemsley. Max Hoetzel. TOTAL. TOP SCORING PERFORMANCES 30, Jeremy Hemsley at Nevada" (1-4-17) 28, Terey Kell at UNLV* (1-17-17) 28, Jeremy Hemsley va Grand Canyon (12-7-125, Jeremy Hemsley vs. San Diego (11-11-16) 23, Jeremy Hemsley vs. San Diego (11-11-16) 22, Malik Pope vs. Boise State' (3-9-17) 21, Trey Kell at Tresno State' (3-9-17) 21, Trey Kell at Unab State' (23-9-17) 21, Trey Kell at Unab State' (23-9-17) 21, Trey Kell at Unab State' (23-9-17) 20, Jeremy Hemsley vs. Tousies State' (3-9-17) 20, Jeremy Hemsley vs. Tousies State' (3-9-17) 21, Trey Kell at Unab State' (21-5-17) 20, Jeremy Hemsley vs. Touse (32-23-16)		GM. HIGH 3 2 1 2 1 1 1 1	TOP REBOUNDIN 13, Zylan Cheatham 12, Malik Pope at UI 12, Trey Kell vs. Air 12, Zylan Cheatham 10, Malik Pope vs. B 10, Malik Pope vs. B 9, Trey Kell at New M 9, Zylan Cheatham a 9, Malik Pope vs. UN 9, Trey Kell at San Ja 9, Mak Hoetzel vs. S 9, Dakarai Allen vs. 9, D'Erryl Williams v TOP ASSIST PERF 9, Jeremy Hemsley t 6, Zylan Cheatham a 7, Trey Kell vs. Sava 5, Trey Kell vs. Sava 5, Trey Kell vs. Sava 5, Trey Kell vs. Sava	vs. Southern Miss (12- NLV' (3-8-17) Force* (3-1-17) at Grand Canyon (12-i- vs. San Francisco (12-: Boise State' (3-9-17) levada* (2-12-17) Mexico* (3-4-17) at Colorado State* (2-2. NLV* (2-19-17) san José State* (1-10-1 San Diego Christian (1) s. San Diego Christian (1) s. San Diego Christian (1) s. San Diego Christian (1) s. Savannah State (1-10-17) to Nevada* (1-4-17) /* (2-19-17) nnah State (11-28-16) § State' (1-4-17) at Nevada* (1-4-17)	7-16) 25-16) 5-17) 1-16-16) (11-16-16) -28-16)		5, Matt Shrigley vs. 5 4, Matt Shrigley vs. 4 4, Matt Shrigley vs. 1 4, Maxt Shrigley vs. 1 4, Max Hoetzel vs. 5 4, Max Hoetzel vs. 4 4, Trey Kell at Layok 4, Jeremy Hemsley v TOP STEALS 5, Trey Kell vs. Tulsa 5, Trey Kell vs. Arizo 4, Malik Pope vs. Wy 4, Dakarai Allen vs. 4, Dakarai Allen vs. 4, Dakarai Allen vs. 5, Matt Shrigley Ben Perez	Savannah State (11- UNLV* (2-19-17) Utah State* (1-14-1: an José State* (1-14) rizona State (12-10) 1 (12-3-16) (12-23-16) na State (12-10-16) roming* (1-31-17) New Mexico* (12-1 Alabama State (12-1	28-16) 7) 1-17) 1-16) 1-16) 1-16) 7) 12-16)	
Emmanuel Wilson DUNKS Zylan Cheatham. Valentine Izundu. Dakarai Allen. Malik Pope. Trey Kell. Jeremy Hemsley. Max Hoetzel. TOTAL. TOTAL. Totak. Trey Kell vs. San Diego Chistian (12-1-1)		GM. HIGH 3 2 1 2 1 1 1 1	TOP REBOUNDIN 13, Zylan Cheatham 12, Malik Pope at UI 12, Trey Kell vs. Air 12, Zylan Cheatham 11, Zylan Cheatham 10, Malik Pope vs. IN 9, Trey Kell at New 9, Zylan Cheatham c 9, Malik Pope vs. UN 9, Trey Kell at New 9, Max Hoetzel vs. S 9, Dakarai Allen vs. 9, D'Erryl Williams v TOP ASSIST PERF 9, Jeremy Hemsley t 6, Zylan Cheatham c 7, Trey Kell vs. UNIV 7, Trey Kell vs. UNIV 7, Trey Kell vs. UNIV 7, Trey Kell vs. UNIV 5, Jeremy Hemsley t 5, Trey Kell vs. New 5, Trey Kell vs. New	vs. Southern Miss (12- NLV' (3-8-17) Force* (3-1-17) at Grand Canyon (12-i vs. San Francisco (12-i oise State* (3-9-17) Vevada* (2-12-17) Mexico* (3-4-17) at Colorado State* (2-2. VLV* (2-19-17) san José State* (1-10-17) san Diego Christian (11) <i>ss.</i> Savannah State (11) at Nevada* (1-4-17) Mexico* (1-1-17) hern Miss (12-22-16)	7-16) 25-16) 5-17) 1-16-16) (11-16-16) -28-16)		5, Matt Shrigley vs. 5 4, Matt Shrigley vs. 4 4, Matt Shrigley vs. 1 4, Max Hoetzel vs. 3 4, Max Hoetzel vs. 3 4, Max Hoetzel vs. 4 4, Jerermy Hemsley v TOP STEALS 5, Trey Kell vs. Tulsa 5, Trey Kell vs. Tulsa 6, Topologic States 7, Tulsa 7,	Savannah State (11- UNLV* (2-19-17) Utah State* (1-14-1; an José State* (1-14-1; rizona State (12-10 (1(2-31-6) /s. San Diego (11-11) (12-23-16) na State (12-10-16) /oming* (1-31-17) New Mexico* (1-1-1 Alabama State (12-1	28-16) 7))-17) -16) -16) -16) 	
Emmanuel Wilson DUNKS Zylan Cheatham. Valentine Izundu. Dakarai Allen. Malik Pope. Trey Kell Jeremy Hemsley. Max Hoetzel. TOTAL. Total. <tr< td=""><td></td><td>GM. HIGH 3 2 1 2 1 1 1 1</td><td>TOP REBOUNDIN 13, Zylan Cheatham 12, Malik Pope at UI 12, Trey Kell vs. Air 12, Zylan Cheatham 11, Zylan Cheatham 10, Malik Pope vs. IN 9, Trey Kell at New 9, Zylan Cheatham c 9, Malik Pope vs. UN 9, Trey Kell at New 9, Max Hoetzel vs. S 9, Dakarai Allen vs. 9, D'Erryl Williams v TOP ASSIST PERF 9, Jeremy Hemsley t 6, Zylan Cheatham c 7, Trey Kell vs. UNIV 7, Trey Kell vs. UNIV 7, Trey Kell vs. UNIV 7, Trey Kell vs. UNIV 5, Jeremy Hemsley t 5, Trey Kell vs. New 5, Trey Kell vs. New</td><td>vs. Southern Miss (12- NLV' (3-8-17) Force* (3-1-17) at Grand Canyon (12-i- vs. San Francisco (12-i- loise State' (3-9-17) Vevada* (2-12-17) Mexico* (3-4-17) at Colorado State* (2-22 NLV* (2-19-17) san José State* (1-10-17) san Diego Christian (11 s. San Diego Christian (11 sv. Savannoh State (11 at Nevada* (1-4-17) As State* (1-14-17) Mexico* (1-1-17)</td><td>7-16) 25-16) 5-17) 1-16-16) (11-16-16) -28-16)</td><td></td><td>5, Matt Shrigley vs. 5 4, Matt Shrigley vs. 4 4, Matt Shrigley vs. 1 4, Max Hoetzel vs. 3 4, Max Hoetzel vs. 3 4, Max Hoetzel vs. 4 4, Jerermy Hemsley v TOP STEALS 5, Trey Kell vs. Tulsa 5, Trey Kell vs. Tulsa 6, Topologic States 7, Tulsa 7, Tulsa 7,</td><td>Savannah State (11- UNLV* (2-19-17) Utah State* (1-14-1; an José State* (1-14-1; rizona State (12-10 (1(2-31-6) /s. San Diego (11-11) (12-23-16) na State (12-10-16) /oming* (1-31-17) New Mexico* (1-1-1 Alabama State (12-1</td><td>28-16) 7) -17) -16) I-16) J I-16) J I2-16)</td><td></td></tr<>		GM. HIGH 3 2 1 2 1 1 1 1	TOP REBOUNDIN 13, Zylan Cheatham 12, Malik Pope at UI 12, Trey Kell vs. Air 12, Zylan Cheatham 11, Zylan Cheatham 10, Malik Pope vs. IN 9, Trey Kell at New 9, Zylan Cheatham c 9, Malik Pope vs. UN 9, Trey Kell at New 9, Max Hoetzel vs. S 9, Dakarai Allen vs. 9, D'Erryl Williams v TOP ASSIST PERF 9, Jeremy Hemsley t 6, Zylan Cheatham c 7, Trey Kell vs. UNIV 7, Trey Kell vs. UNIV 7, Trey Kell vs. UNIV 7, Trey Kell vs. UNIV 5, Jeremy Hemsley t 5, Trey Kell vs. New 5, Trey Kell vs. New	vs. Southern Miss (12- NLV' (3-8-17) Force* (3-1-17) at Grand Canyon (12-i- vs. San Francisco (12-i- loise State' (3-9-17) Vevada* (2-12-17) Mexico* (3-4-17) at Colorado State* (2-22 NLV* (2-19-17) san José State* (1-10-17) san Diego Christian (11 s. San Diego Christian (11 sv. Savannoh State (11 at Nevada* (1-4-17) As State* (1-14-17) Mexico* (1-1-17)	7-16) 25-16) 5-17) 1-16-16) (11-16-16) -28-16)		5, Matt Shrigley vs. 5 4, Matt Shrigley vs. 4 4, Matt Shrigley vs. 1 4, Max Hoetzel vs. 3 4, Max Hoetzel vs. 3 4, Max Hoetzel vs. 4 4, Jerermy Hemsley v TOP STEALS 5, Trey Kell vs. Tulsa 5, Trey Kell vs. Tulsa 6, Topologic States 7, Tulsa 7,	Savannah State (11- UNLV* (2-19-17) Utah State* (1-14-1; an José State* (1-14-1; rizona State (12-10 (1(2-31-6) /s. San Diego (11-11) (12-23-16) na State (12-10-16) /oming* (1-31-17) New Mexico* (1-1-1 Alabama State (12-1	28-16) 7) -17) -16) I-16) J I-16) J I2-16)	
Emmanuel Wilson DUNKS Zylan Cheatham. Valentine Izundu. Dakarai Allen. Malik Pope. Trey Kell. Jeremy Hemsley. Max Hoetzel. TOTAL. TOP SCORING PERFORMANCES 30, Jeremy Hemsley at Nevada" (1-4-17) 28, Jeremy Hemsley at Grand Canyon (12-7-125, Jeremy Hemsley vs. San Diego (11-11-16) 23, Jeremy Hemsley vs. San Diego (11-11-16) 24, Malik Pope vs. Boise State' (3-9-17) 27, Trey Kell at URLY vs. San Diego (11-11-16) 29, Jeremy Hemsley vs. San Diego (11-11-16) 20, Jeremy Hemsley vs. San Diego (11-11-16) 21, Max Hoetzel vs. Boise State' (3-9-17) 21, Max Hoetzel vs. Boise State' (3-9-17) 21, Max Hoetzel vs. Boise State' (3-9-17) 21, Max Hoetzel vs. Tulsa (12-23-16) 20, Trey Kell at Uth State* (2-15-17) 20, Jeremy Hemsley vs. Tulsa (12-23-16) 20, Trey Kell vs. Arizona State (12-10-16) 19, Trey Kell vs. San Diego Christian (11-16-16) 19, Trey Kell vs. San Diego Christian (11-16-16) 19, Trey Kell vs. San Diego Christian (11-16-17) 18, Malik Pope vs. Colorado State' (3-10-17) 18,		GM. HIGH 3 2 1 2 1 1 1 1	TOP REBOUNDIN 13, Zylan Cheatham 12, Malik Pope at UI 12, Trey Kell vs. Air 12, Zylan Cheatham 10, Malik Pope vs. B 10, Malik Pope vs. B 9, Zylan Cheatham 9, Zylan Cheatham 9, Malik Pope vs. UN 9, Trey Kell at New M 9, Zylan Cheatham 9, Max Hoetzel vs. S 9, Dakarai Allen vs. 9, D'Erryl Williams v TOP ASSIST PERF 9, Jeremy Hemsley v 6, Zylan Cheatham 7, Trey Kell vs. Sust 5, Trey Kell vs. Boise 5, Trey Kell vs. Boise 5, Trey Kell vs. Sout 5, Jeremy Hemsley v 5, Trey Kell vs. Sout 5, Jeremy Hemsley v	vs. Southern Miss (12- NLV' (3-8-17) Force" (3-1-17) I at Grand Canyon (12-i) vs. San Francisco (12-i) Boise State' (3-9-17) levada" (2-12-17) Mexico" (3-4-17) at Colorado State* (2-2 NLV* (2-19-17) son José State* (1-10-17) San José State* (1-10-17) San José State* (1-10-17) San José State* (1-10-17) San Diego Christian (1 ''s. San Cheer (1- ''s. San Cheer (1- 's. San Cheer (1	7-16) 25-16) 5-17) 1-16-16) (11-16-16) -28-16)		5, Matt Shrigley vs. 5 4, Matt Shrigley vs. 1 4, Matt Shrigley vs. 1 4, Maxt Hoetzel vs. S 4, Maxt Hoetzel vs. S 4, Trey Kell at Loyold 4, Jeremy Hemsley v TOP STEALS 5, Trey Kell vs. Tulsa 5, Trey Kell vs. Tulsa 5, Trey Kell vs. Tulsa 5, Trey Kell vs. Arizo 4, Malik Pope vs. Wy 4, Dakarai Allen vs. 4, Dakarai Allen vs. 4, Dakarai Allen vs. 6 GAMES MISSED Malik Pope Maxt Hoetzel Matt Bhrigley Sen Perez Sylan Cheatham Montaque Gill-Caesa Valentine Izundu Nolan Narain D'Erryl Williams	Savannah State (11- UNU* (2-19-17) Utah State* (1-14-17: an José State* (1-14-17: an José State* (1-10) (12-23-16) (12-23-16) (12-23-16) na State (12-10-16) /oming* (1-31-17) New Mexico* (1-1-1 Alabama State (12-1	28-16) 7) 1-17) 1-6) 1-16) 1-16) 7) 12-16)	
Emmanuel Wilson DUNKS Zylan Cheatham. Valentine Izundu. Dakarai Allen. Malik Pope. Trey Kell. Jeremy Hemsley. Max Hoetzel. TOTAL. TOP SCORING PERFORMANCES 30, Jeremy Hemsley at Nevada* (1-4-17) 28, Trey Kell at UNLY* (1-17-17) 28, Trey Kell at UNLY* (1-17-17) 28, Jeremy Hemsley vs. San Diego (11-11-16) 23, Jeremy Hemsley vs. San Diego (11-11-16) 23, Trey Kell at San State* (2-4-17) 21, Max Hoetzel vs. Boise State* (3-9-17) 22, Trey Kell at UHah State* (2-4-17) 21, Max Hoetzel vs. Boise State* (3-9-17) 21, Trey Kell vs. Arizona State (12-10-16) 20, Jeremy Hemsley vs. Tulsa (12-23-16) 20, Trey Kell vs. Julsa (12-23-16) 19, Trey Kell vs. Sun Diego Christian (11-16-16) 18, Malik Pope vs. Golorado State* (3-10-17) 18, Trey Kell vs. Wyoming* (1-31-17) 18, Trey Kell vs. Wyoming* (1-31-17) 18, Trey Kell vs. San Diego Christata (11-26-16)		GM. HIGH 3 2 1 2 1 1 1 1	TOP REBOUNDIN 13, Zylan Cheatham 12, Malik Pope at UI 12, Trey Kell vs. Air 12, Zylan Cheatham 11, Zylan Cheatham 10, Malik Pope vs. B 10, Malik Pope vs. B 9, Trey Kell at New M 9, Zylan Cheatham at 9, Malik Pope vs. UM 9, Trey Kell at San Ja 9, Max Hoetzel vs. S 9, Dakarai Allen vs. 9, D'Erryl Williams v TOP ASSIST PERF 9, Jeremy Hemsley vf 5, Trey Kell vs. Bais 5, Trey Kell vs. Sout 5, Jeremy Hemsley vf 5, Je	vs. Southern Miss (12- NLV' (3-8-17) Force* (3-1-17) at Grand Canyon (12-i- vs. San Francisco (12-i- Boise State' (3-9-17) levada* (2-12-17) Mexico* (3-4-17) at Colorado State* (2-2- NLV* (2-19-17) san José State* (1-10-17) san José State* (1-10-17) her Miss (12-21-16) vs. San Diego Christian PERFORMANCES	7-16) 25-16) 5-17) 1-16-16) 11-16-16) -28-16) (11-16-16)		5, Matt Shrigley vs. 5 4, Matt Shrigley vs. 4 4, Matt Shrigley vs. 1 4, Max Hoetzel vs. 3 4, Max Hoetzel vs. 3 4, Max Hoetzel vs. 4 4, Jerermy Hemsley v TOP STEALS 5, Trey Kell vs. Tulsa 5, Trey Kell vs. Tulsa 6, Topologic States 7, Tulsa 7,	Savannah State (11- UNU* (2-19-17) Utah State* (1-14-17: an José State* (1-14-17: an José State* (1-10) (12-23-16) (12-23-16) (12-23-16) na State (12-10-16) /oming* (1-31-17) New Mexico* (1-1-1 Alabama State (12-1	28-16) 7) 1-17) 1-6) 1-16) 1-16) 7) 12-16)	
Emmanuel Wilson DUNKS Zylan Cheatham. Valentine Izundu. Dakarai Allen. Malik Pope. Trey Kell. Jeremy Hemsley. Max Hoetzel. TOTAL. TOP SCORING PERFORMANCES 30, Jeremy Hemsley at Nevada* (1-4-17) 28, Jeremy Hemsley at Nevada* (1-4-17) 28, Jeremy Hemsley at San Diego (11-11-16) 23, Jeremy Hemsley vs. San Diego (11-11-16) 23, Jeremy Hemsley vs. San Diego (11-11-16) 22, Malik Pope vs. Boise State* (3-9-17) 21, Tary Kell at UNLY* (2-17-17) 20, Jeremy Hemsley vs. Tulsa (12-23-16) 20, Trey Kell vs. San Diego Christian (11-16-16) 19, Trey Kell vs. San Diego Christian (12-17) 21, Max Hoetzel vs. Boise State* (2-9-17) 21, Max Hoetzel vs. Boise State* (2-9-17) 20, Jeremy Hemsley vs. Tulsa (12-23-16) 20, Trey Kell vs. San Diego Christian (11-16-16) 19, Trey Kell vs. San Diego Christian (11-16-17) 18, Trey Kell vs. San Diego Christian (11-16-17) 18, Trey Kell vs. San Diego Christian (11-17) 18, Trey Kell vs. Sun Diego Christian (11-12-17) 18, Trey Kell vs. Sun Diego Christian (11-21-17) 18, Trey Kell vs. San Diego Christian (11-21-17) 19, Trey Kell vs. San Diego Christian (11-12-17) 19, Trey Kell vs. San Diego Christian (11-12-17) 10, Tere Y Kell vs. San Diego Christian (11-21-17) 11, Trey Kell vs. Sun Diego Christian (11-21-17) 12, Maxik Pope vs. UNIV* (2-19-17)		GM. HIGH 3 2 1 2 1 1 1 1	TOP REBOUNDIN 13, Zylan Cheatham 12, Malik Pope at UI 12, Irey Kell vs. Air 12, Zylan Cheatham 11, Zylan Cheatham 10, Malik Pope vs. N 9, Trey Kell at New M 9, Zylan Cheatham c 9, Malik Pope vs. UN 9, Trey Kell at San Ju 9, Max Hoetzel vs. S 9, Dakarai Allen vs. 9, D'Erryl Williams v TOP ASSIST PERF 9, Jeremy Hemsley t 5, Trey Kell vs. Buts 5, Trey Kell vs. Soutf 5, Jeremy Hemsley t 100	vs. Southern Miss (12- NLV' (3-8-17) Force* (3-1-17) at Grand Canyon (12-i vs. San Francisco (12-: Boise State' (3-9-17) levada* (2-12-17) Mexico* (3-4-17) at Colorado State* (2-2 NLV* (2-19-17) san José State* (1-10-17) san José State* (1-10-17) her Alexada* (1-4-17) Mexico* (1-1-17) hern Miss (12-22-16) vs. San Diego Christian PERFORMANCES at Grand Canyon (12-7	7-16) 25-16) 5-17) 1-16-16) 11-16-16) -28-16) (11-16-16)		5, Matt Shrigley vs. 5 4, Matt Shrigley vs. 1 4, Matt Shrigley vs. 1 4, Maxt Hoetzel vs. S 4, Maxt Hoetzel vs. S 4, Trey Kell at Loyold 4, Jeremy Hemsley v TOP STEALS 5, Trey Kell vs. Tulsa 5, Trey Kell vs. Tulsa 5, Trey Kell vs. Tulsa 5, Trey Kell vs. Arizo 4, Malik Pope vs. Wy 4, Dakarai Allen vs. 4, Dakarai Allen vs. 4, Dakarai Allen vs. 6 GAMES MISSED Malik Pope Maxt Hoetzel Matt Bhrigley Sen Perez Sylan Cheatham Montaque Gill-Caesa Valentine Izundu Nolan Narain D'Erryl Williams	Savannah State (11- UNU* (2-19-17) Utah State* (1-14-17: an José State* (1-14-17: an José State* (1-10) (12-23-16) (12-23-16) (12-23-16) na State (12-10-16) /oming* (1-31-17) New Mexico* (1-1-1 Alabama State (12-1	28-16) 7) 1-17) 1-6) 1-16) 1-16) 7) 12-16)	
Emmanuel Wilson DUNKS Zylan Cheatham. Valentine Izundu. Dakarai Allen. Malik Pope. Trey Kell. Jeremy Hemsley. Max Hoetzel. TOTAL. TOP SCORING PERFORMANCES 30, Jeremy Hemsley at Nevada* (1-4-17) 28, Trey Kell at UNLY* (1-17-17) 28, Trey Kell at UNLY* (1-17-17) 28, Jeremy Hemsley vs. San Diego (11-11-16) 23, Jeremy Hemsley vs. San Diego (11-11-16) 23, Trey Kell at San State* (2-4-17) 21, Max Hoetzel vs. Boise State* (3-9-17) 22, Trey Kell at UHah State* (2-4-17) 21, Max Hoetzel vs. Boise State* (3-9-17) 21, Trey Kell vs. Arizona State (12-10-16) 20, Jeremy Hemsley vs. Tulsa (12-23-16) 20, Trey Kell vs. Julsa (12-23-16) 19, Trey Kell vs. Sun Diego Christian (11-16-16) 18, Malik Pope vs. Golorado State* (3-10-17) 18, Trey Kell vs. Wyoming* (1-31-17) 18, Trey Kell vs. Wyoming* (1-31-17) 18, Trey Kell vs. San Diego Christata (11-26-16)		GM. HIGH 3 2 1 2 1 1 1 1	TOP REBOUNDIN 13, Zylan Cheatham 12, Malik Pope at UI 12, Trey Kell vs. Air 12, Zylan Cheatham 11, Zylan Cheatham 10, Malik Pope vs. B 10, Malik Pope vs. B 9, Trey Kell at New M 9, Zylan Cheatham at 9, Malik Pope vs. UM 9, Trey Kell at San Ja 9, Max Hoetzel vs. S 9, Dakarai Allen vs. 9, D'Erryl Williams v TOP ASSIST PERF 9, Jeremy Hemsley vf 5, Trey Kell vs. Bais 5, Trey Kell vs. Sout 5, Jeremy Hemsley vf 5, Je	vs. Southern Miss (12- NLV' (3-8-17) Force* (3-1-17) at Grand Canyon (12-i- vs. San Francisco (12-i- soise State' (3-9-17) levada* (2-12-17) Mexico* (3-4-17) at Colorado State* (2-22 NLV* (2-19-17) san José State* (1-10-17) san José State* (1-10-17) her Neuda* (1-4-17) Mexico* (1-4-17) Mexico* (1-4-17) hern Miss (12-22-16) vs. San Diego Christian PERFORMANCES at Grand Canyon (12-7 at Nevada* (1-4-17)	7-16) 25-16) 5-17) 1-16-16) 11-16-16) -28-16) (11-16-16)		5, Matt Shrigley vs. 5 4, Matt Shrigley vs. 1 4, Matt Shrigley vs. 1 4, Maxt Hoetzel vs. S 4, Maxt Hoetzel vs. S 4, Trey Kell at Loyold 4, Jeremy Hemsley v TOP STEALS 5, Trey Kell vs. Tulsa 5, Trey Kell vs. Tulsa 5, Trey Kell vs. Tulsa 5, Trey Kell vs. Arizo 4, Malik Pope vs. Wy 4, Dakarai Allen vs. 4, Dakarai Allen vs. 4, Dakarai Allen vs. 6 GAMES MISSED Malik Pope Maxt Hoetzel Matt Bhrigley Sen Perez Sylan Cheatham Montaque Gill-Caesa Valentine Izundu Nolan Narain D'Erryl Williams	Savannah State (11- UNU* (2-19-17) Utah State* (1-14-17: an José State* (1-14-17: an José State* (1-10) (12-23-16) (12-23-16) (12-23-16) na State (12-10-16) /oming* (1-31-17) New Mexico* (1-1-1 Alabama State (12-1	28-16) 7) 1-17) 1-6) 1-16) 1-16) 7) 12-16)	
Emmanuel Wilson DUNKS Zylan Cheatham. Valentine Izundu. Dakarai Allen. Malik Pope. Trey Kell. Jeremy Hemsley. Max Hoetzel. TOTAL. TOP SCORING PERFORMANCES 30, Jeremy Hemsley at Nevada" (1-4-17) 28, Jeremy Hemsley at Nevada" (1-4-17) 28, Jeremy Hemsley at Nevada" (1-4-17) 28, Jeremy Hemsley as San Diego (11-11-16) 23, Jeremy Hemsley vs. San Diego (11-11-16) 23, Jeremy Hemsley vs. San Diego (11-11-16) 24, Trey Kell at Fresno State* (2-4-17) 21, Max Hoetzel vs. Boise State' (3-9-17) 21, Trey Kell at Utab State* (2-4-17) 21, Max Hoetzel vs. Boise State' (3-9-17) 21, Trey Kell at Utab State* (2-4-17) 20, Jeremy Hemsley vs. Tulsa (12-23-16) 20, Trey Kell vs. Arizona State (12-10-16) 20, Trey Kell vs. San Diego Christian (11-16-16) 21, Trey Kell vs. San Diego Christian (11-16-17) 23, Jeremy Hemsley vs. Colorado State' (3-10-17) 24, Trey Kell vs. Wyoming* (1-31-17) 27, Tery Kell vs. Wyoming* (1-31-17) 28, John Cheatham vs. Savannah State (11-2:17) 27, Maik Pope vs. UNIV* (2-19-17)		GM. HIGH 3 2 1 2 1 1 1 1	TOP REBOUNDIN 13, Zylan Cheatham 12, Malik Pope at UI 12, Irey Kell vs. Air 12, Zylan Cheatham 11, Zylan Cheatham 10, Malik Pope vs. N 9, Trey Kell at New M 9, Zylan Cheatham c 9, Malik Pope vs. UN 9, Trey Kell at San J 9, Max Hoetzel vs. S 9, Dakrari Allen vs. 9, D'Erryl Williams v TOP ASSIST PERF 9, Jeremy Hemsley t 5, Trey Kell vs. UNIV 7, Trey Kell vs. UNIV 7, Trey Kell vs. UNIV 7, Trey Kell vs. UNIV 5, Jeremy Hemsley t 5, Trey Kell vs. Sout 5, Trey Kell vs. Sout 5, Jeremy Hemsley t 7, Jeremy Hemsley t 7, Jeremy Hemsley t 100 3-POINT FG 7, Jeremy Hemsley t	vs. Southern Miss (12- NLV' (3-8-17) Force" (3-1-17) a d Grand Canyon (12-: yos. San Francisco (12-: Boise State' (3-9-17) levada" (2-12-17) Mexico" (3-4-17) at Colorado State* (2-2 WY (2-19-17) sos Éstate" (1-10-17) san José State* (1-10-17) san Diego Christian (1 ''''''''''''''''''''''''''''''''''''	7-16) 25-16) 5-17) 1-16-16) 11-16-16) -28-16) (11-16-16)		5, Matt Shrigley vs. 5 4, Matt Shrigley vs. 1 4, Matt Shrigley vs. 1 4, Maxt Hoetzel vs. S 4, Maxt Hoetzel vs. S 4, Trey Kell at Loyold 4, Jeremy Hemsley v TOP STEALS 5, Trey Kell vs. Tulsa 5, Trey Kell vs. Tulsa 5, Trey Kell vs. Tulsa 5, Trey Kell vs. Arizo 4, Malik Pope vs. Wy 4, Dakarai Allen vs. 4, Dakarai Allen vs. 4, Dakarai Allen vs. 6 GAMES MISSED Malik Pope Maxt Hoetzel Matt Bhrigley Sen Perez Sylan Cheatham Montaque Gill-Caesa Valentine Izundu Nolan Narain D'Erryl Williams	Savannah State (11- UNU* (2-19-17) Utah State* (1-14-17: an José State* (1-14-17: an José State* (1-10) (12-23-16) (12-23-16) (12-23-16) na State (12-10-16) /oming* (1-31-17) New Mexico* (1-1-1 Alabama State (12-1	28-16) 7) 1-17) 1-6) 1-16) 1-16) 7) 12-16)	

#3 • TREY KELL

	Season	Career
Points	24 at UNLV*, 1-17-17	27 vs. Fresno State*, 1-19-16
Rebounds	12 vs. Air Force*, 3-1-17	12 vs. Air Force*, 3-1-17
Assists	7 - two times	7 - two times
Steals	5 - two times	5 - two times
Blocked Shots	2 - two times	2 - three times
Minutes	37 - two times	37 - six times
10+ Scoring Games	24 times (15-9)	58 times (43-15)
20+ Scoring Games	5 times (4-1)	7 times (6-1)

#4 • DAKARAI ALLEN

	Season	Career
Points	17 at Boise State*, 1-7-17	17 at Boise State*, 1-7-17
Rebounds	9 vs. San Diego Christian, 11-16-16	9 vs. San Diego Christian, 11-16-16
Assists	4 vs. San Diego Christian, 11-16-16	4 - four times
Steals	4 - two times	4 - seven times
Blocked Shots	5 vs. San Diego Christian, 11-16-16	5 vs. San Diego Christian, 11-16-16
Minutes	39 vs. Nevada*, 1-12-17	39 vs. Nevada*, 1-12-17
10+ Scoring Games	10 times (5-5)	22 times (14-8)

#5 • JALEN MCDANIELS

Season/Career

Points Rebounds	
Rebounds	
Assists Steals Blocked Shots	
Steals	
Blocked Shots	
Minutes	

#10 • MAX HOETZEL

	Season	Career
Points	21 vs. Boise State`, 3-9-17	21 vs. Boise State`, 3-9-17
Rebounds	9 vs. San José State*, 1-10-17	9 - two times
Assists	2 - two times	2 - four times
Steals	3 at UNLV*, 1-17-17	3 at UNLV*, 1-17-17
Blocked Shots	1 - seven times	1 - nine times
Minutes	34 at Boise State*, 1-7-17	34 at Boise State*, 1-7-17
10+ Scoring Games	10 times (4-6)	11 times

#11 • D'ERRYL WILLIAMS

	Season	Career
Points	8 at UNLV`, 3-8-17	9 vs. San Diego Christian, 11-18-15
Rebounds	9 vs. San Diego Christian, 11-16-16	9 vs. San Diego Christian, 11-16-16
Assists	3 - five times	4 vs. Nicholls, 12-10-15
Steals	2 - three times	2 - seven times
Blocked Shots		1 - two times
Minutes	30 vs. San Diego Christian, 11-16-16	30 vs. San Diego Christian, 11-16-16

#12 • EMMANUEL WILSON

	Season/Career
Points	1 vs. Utah State*, 1-14-17
Rebounds	1 vs. Savannah State, 11-28-16
Assists	
Steals	1 - two times
Blocked Shots	2 vs. San Diego Christian, 11-21-16
Minutes	12 vs. San Diego Christian, 11-21-16

#14 • ZYLAN CHEATHAM

	Season	Career
Points	18 vs. Savannah State, 11-28-16	18 vs. Savannah State, 11-28-16
Rebounds	13 vs. Southern Miss, 12-22-16	13 vs. Southern Miss, 12-22-16
Assists	6 at Nevada*, 1-4-17	6 at Nevada*, 1-4-17
Steals	3 - three times	3 - three times
Blocked Shots	2 - two times	4 at Fresno State*, 2-10-16
Minutes	36 vs. San Diego, 11-11-16	36 vs. San Diego, 11-11-16
10+ Scoring Games	11 times (7-4)	21 times (15-6)
10+ Rebounding Games	3 times (2-1)	9 times (6-3)
Double-Doubles	3 times (2-1)	5 times (4-1)

#20 • MATT SHRIGLEY

	Season	Career
Points	16 vs. UNLV*, 2-19-17	16 - two times
Rebounds	5 at Grand Canyon, 12-7-16	5 - five times
Assists	3 vs. San José State*, 1-10-17	6 vs. Air Force*, 2-13-16
Steals	3 vs. UNLV*, 2-19-17	3 - two times
Blocked Shots	2 - two times	3 at Air Force*, 1-20-15
Minutes	30 at Air Force*, 1-24-17	30 at Air Force*, 1-24-17
10+ Scoring Games	6 times (6-0)	21 times (19-2)

#21 • MALIK POPE

	Season	Career
Points	22 vs. Boise State`, 3-9-17	22 - two times
Rebounds	12 at UNLV`, 3-8-17	12 - two times
Assists	3 - five times	5 vs. UNLV*, 3-5-16
Steals	4 vs. Wyoming*, 1-31-17	4 vs. Wyoming*, 1-31-17
Blocked Shots	3 vs. Southern Miss, 12-22-16	3 - five times
Minutes	33 at UNLV`, 3-8-17	37 at New Mexico* (3-1-16)
10+ Scoring Games	13 times (8-5)	29 times (21-8)
20+ Scoring Games	1 time (1-0)	3 times (2-1)
Double-Doubles	3 times (3-0)	7 times (6-1)

#23 • MONTAQUE GILL-CAESAR

Season	Career
12 - two times	21 vs. UMKC, 11-14-14
6 at Gonzaga, 11-14-16	7 vs. UMKC, 11-14-14
2 vs. Alabama State, 12-12-16	3 vs. Florida, 2-24-15
2 - three times	3 at Chaminade, 11-26-14
1 - two times	1 - four times
32 vs. San Diego, 11-11-16	36 vs. UMKC, 11-14-14
4 times (4-0)	17 times
	6 at Gonzaga, 11-14-16 2 vs. Alabama State, 12-12-16 2 - three times 1 - two times 32 vs. San Diego, 11-11-16

#24 • NOLAN NARAIN

	Season/Career
Points	5 at Nevada*, 2-15-17
Rebounds	3 at Nevada*, 2-15-17
Assists	
Steals	1 at Nevada*, 2-15-17
Blocked Shots	
Minutes	18 vs. San Diego Christian, 11-16-16

#33 • NIKSHA FEDERICO

Career
6 vs. San José State*, 2-25-14
1 - five times
1 - two times
1 vs. San Diego Christian, 12-27-14
4 vs. St. Katherine, 12-27-13

#42 • JEREMY HEMSLEY

	Season	Career
Points	30 at Nevada*, 1-4-17	30 at Nevada*, 1-4-17
Rebounds	7 vs. San José State*, 1-10-17	7 vs. San José State*, 1-10-17
Assists	9 vs. Savannah State, 11-28-16	9 vs. Savannah State, 11-28-16
Steals	3 - two times	4 at Wyoming, 2-24-16
Blocked Shots	2 - two times	2 - four times
Minutes	37 vs. New Mexico*, 1-1-17	38 vs. New Mexico*, 2-6-16
10+ Scoring Games	21 times (12-9)	47 times (32-15)
20+ Scoring Games	5 times (3-2)	9 times (7-2)
30+ Scoring Games	1 time (0-1)	1 time (0-1)

#45 • VALENTINE IZUNDU

	Season	Career
Points	9 vs. New Mexico*, 1-1-17	10 - three times
Rebounds	8 at Boise State*, 1-7-17	8 at Boise State, 1-7-17
Assists	1 - four times	2 vs. New Mexico, 12-25-15
Steals	1 - five times	1 - 13 times
Blocked Shots	5 at UNLV`, 3-8-17	6 vs. Idaho State, 11-20-15
Minutes	29 at UNLV`, 3-8-17	29 at UNLV`, 3-8-17
10+ Scoring Games	· · · · · · · · · · · · · · · · · · ·	3 times

MISCELLANEOUS STATISTICS

San Diego State's Record When...

. .	2016-17		SDSU	
Category	Season	Era	Streak	Note
Home	10-4	228-61	Won 1	SDSU is 56-9 in its last 65 home games and 37-5 in its last 42 Mountain West home games (since Jan. 26, 2013)
Away	4-9	104-115	Won 1	SDSU is 55-29 in its last 84 road games; Aztecs are 54-22 in last 76 road games vs. non-AP top 25 teams
Neutral	5-1	55-32	Lost 1	Aztecs have won 33 of the last 50 games at neutral sites (33-17)
Scoring First	12-10		Lost 1	SDSU is 117-34 in its last 151 games in which it has scored first
Opponent Scores First	7-4		Won 3	SDSU is 71-26 in its last 97 games in which the opponent has scored first
Leading at Half	18-6	301-51	Lost 1	SDSU is 62-8 in its last 70 games when ahead at half; 72-4 in last 76 at home when leading at half
Trailing at Half	1-8	69-152	Won 1	SDSU is 5-11 the last 16 times trailing at the half and 31-40 since the beginning of the 2010-11 season when trailing at halftime
Tied at Half		16-6	Won 1	SDSU is 7-3 in last 10 games that have been tied at half
Leading with 5:00 Left	19-3		Won 3	Won 253 of last 258 times; SDSU had 164-game winning streak snapped vs. Boise State (2-27-16); Last previous loss: at Wyoming (1-9-10)
Trailing with 5:00 Left	0-9		Lost 11	SDSU is 7-43 in its last 50; Last wins: vs. Boise (2-6-13), at USU (1-25-14), vs. LBSU (12-10-14), at UNLV (3-4-15), at UN (1-26-16), vs. USU (3-10-16)
Tied with 5:00 Left	0-2		Lost 3	SDSU is 3-3 in last 6; at Boise (2-5-14), at UNLV (3-1-14), at CSU (1-13-16), at Fresno (2-10-16), at AFA (1-24-17) , vs. CSU (1-28-17)
In Overtime	1-0	22-14	Won 3	SDSU is 21-2 in its last 23 overtime games; Last loss: at Cincinnati (12-17-14); Won last seven overtime games played at home
SDSU Outrebounds Opp.	14-5	284-86	Won 2	SDSU is 31-7 in its last 38 and 141-26 in its last 167 games when outrebounding foe. Last loss: at New Mexico (3-4-17)
SDSU is Outrebounded	4-8	91-115	Lost 2	SDSU is 40-30 in its last 70 games when outrebounded; Last win: at Utah State (2-15-17)
SDSU Commits Fewer TOs	12-5	228-67	Lost 1	SDSU is 45-7 in its last 52 when committing fewer turnovers. Last loss: vs. Colorado State (3-10-17)
Opp. Commits Fewer TOs	5-7	131-126	Won 1	SDSU is 63-34 in its last 97 games when committing more turnovers; Last win: at UNLV (3-8-17)
SDSU More FT Attempts	13-5	283-75	Won 2	SDSU is 138-25 in its last 163 games in the category. Last loss: at New Mexico (3-4-17)
Opp. More FT Attempts	5-7	90-127	Lost 2	SDSU is 43-31 in its last 74 games in this category. Last win: vs. UNLV (2-19-17)
SDSU Shoots Better than Opp.	16-2	311-43	Won 2	SDSU is 163-10 in last 173 with higher FG pct. Last loss: at Colorado State (2-25-17)
Opp. Shoots Better than SDSU	3-12	70-163	Lost 1	SDSU is 163-10 in last 173 with higher FG pct. Last loss; at Colorado State (2-25-17) SDSU is 34-48 since the beginning of the 2010-11 season when the opponent has a higher FG pct.; Last win: at UNLV (3-8-17)
SDSU Shoots 50% or Better	5-0	129-14	Won 58	Won 58 straight games; Last loss: at No. 15 UNM (2-6-10); Won 65 straight at home when FG pct. \geq 50.0 pct. (UNLV, 1-26-02)
SDSU Shoots 40-50%	10-5	129-14	Lost 1	Since March 3, 2010, SDSU is 95-18 overall; and 50-5 at home
SDSU Shoots 40% or Less	4-9	67-109	Won 1	SDSU is 51-8 when shooting 38.9 pct. or better (since Jan. 31, 2015); SDSU is 59-3 since Feb. 22, 2012, at home when shooting at least 38.9 pct.
Opp. Shoots 50% or Better	0-2	24-60	Lost 2	Duke snapped streak of 41 straight SDSU opponents to less than 50 pct. from the field in the 2015 NCAA tournament
Opp. Shoots 40-50%	6-7	147-114	Lost 1	Losses this season: vs. ASU(12-10-16), vs. UNM (1-1-17), at Boise (1-7-17), CSU (1-28-17), SJSU (2-7-17), Fresno (2-22-17), vs. CSU (3-10-17)
Opp. Shoots 40% or Less	13-5	215-35	Won 1	SDSU is 209-30 in last 239 games. Last Ls: at Gonzaga (11-14-16), at UN (1-4-17), at AFA (1-24-17), at CSU (2-25-17), at UNM (3-4-17)
	10.4	005.04	1	
SDSU Bench Outscores Opp.	13-4	225-84	Lost 1	SDSU is 127-24 in this category since the beginning of the 2010-11 season; Aztecs are 95-20 in last 115 games
Opp. Bench Outscores SDSU	6-10	152-116	Lost 3	SDSU is 56-34 in this category since the beginning of the 2010-11 season
SDSU Scores Less Than 60	1-6	37-78	Lost 1	SDSU is 23-28 in its last 51 games when scoring less than 60 points; Last win: vs. Air Force (3-1-17)
SDSU Scores At Least 60 & Less Than 70	6-5	109-84	Lost 1	SDSU is 56-23 in its last 79 games. Last loss: vs. Colorado (3-10-17)
SDSU Scores Between 70-79	8-3	148-29	Won 2	The Aztecs are 89-8 in their last 97 games when scoring 70-79 points. Last loss: at San José State (2-7-17); ; 27-1 at home in last 28 occurrences
SDSU Scores Between 80-89	3-0	69-16	Won 14	SDSU is 21-2 in its last 23 games when scoring between 80-89 points
SDSU Scores Between 90-99	1.0	20-2	Won 15	The Aztecs have won 15 straight games and are 20-2 under Steve Fisher in this category
SDSU Scores 100+	1-0	3-0	Won 26	The Aztecs have won 26 straight games when reaching triple digits
Opp. Scores Less Than 60	10-1	197-22	Won 2	SDSU is 124-12 in the category in last 136 games; Last losses: vs. USD (12-6-15), vs. GC (12-18-15), at Fresno (2-10-16), at CSU (2-25-17)
	101	177 22	11011 2	SDSU is 105-4 the last 109 home games when holding the opponent to 60 points or less
	• •			
Opp. Scores Less Than 50	3-0	68-4	Won 4	SDSU is 53-3 in last 56 games in this category (at UW, 12-7-14; vs. Wyoming, 3-14-15; Little Rock, 11-21-15); SDSU is 55-1 under Fisher at home
Opp. Scores Between 50-59	<u>7-1</u> 9-6	128-18	Won 1	SDSU is 42-7 in last 49 games in this category; 50-2 in last 52 home games; 71-5 under Fisher at home
Opp. Scores Between 60-69 Opp. Scores Between 70-79	<u>9-0</u> 0-7	123-58 59-73	Won 1 Lost 7	SDSU is 55-22 in the category since the start of 2010-11. SDSU is 16-21 in its last 37 games when allowing between 70-79 points
Opp. Scores Between 80-89	0-7	6-39	Lost 7	SDSU is 76-21 in its day 57 games when anowing between 70-79 points SDSU is 2-5 since the beginning of the 2010-11 season in this category.
Opp. Scores Between 90-99		1-14	Won 1	SDSU sizes since the beginning of the 2010-11 season in this category. SDSU snapped a 24-game losing streak in the category by winning at TCU (3-3-12)
Opp. Scores 100+		0-3	Lost 9	Soos shupped a z-rgame losing shouk in me taregoly by miniming at ite (3-3-12)
	7.11			
Wearing Black	7-11		Lost 1	SDSU is 16-13 in last 29 and 44-31 in its last 75 games in the black uniforms; Last worn at home vs. New Mexico (1-1-17)
Wearing Red Wearing White	10-3		Won 1 Won 1	Aztecs are 15-5 in their last 20 when wearing red since the start of 2010-11; Last worn: at San Jose State (2-21-15) SDSU is 122-22 in white uniforms since the beginning of the 2010-11 season
Wearing Retro White	3-0	3-2	Won 3	Wore vs. USD and vs. No. 2/3 Kansas in 2015-16; vs. Alabama State, Wyoming, Air Force in 2016-17
Wearing Camouflage	3-0	0-1	Lost 1	SDSU lost to No. 9/9 Syracuse (11-11-12)
Wearing Pewter Gray		3-1	Won 2	Uniforms made its debut vs. USD (12-15-12); also worn against UNLV (1-16-13), FS (2-9-13), BSU (3-13-13)
Wearing Turgouise	1-0	3-0	Won 3	Uniforms made its debut vs. Bakersfield (11-20-14), worn again vs. San Diego Christian (11-18-15), and this season vs. Savannah St. (11-28-16)
v				
On Monday	3-1		Won 3	Azters are 12-2 on Monday since the beginning of 2010-11
On Tuesday On Wednesday	3-2		Lost 1 Won 2	SDSU is 32-7 in its last 39 games played on Tuesday. Last loss: at San José State (2-7-17) SDSU is 15-4 in last 19 and 45-12 in its last 57 games played on Wednesday
On Wednesday On Thursday	<u>4-3</u> 2-0		Won 2 Won 8	Aztecs played just 22 Thursday games since the start of the 2010-11 season
On Friday	2-0		Lost 1	SDSU is 23-5 in its last 28 games played on the day
On Saturday	2-1		Lost 1 Lost 2	SDSU is 25-2 in its last 20 games played on line day SDSU is 55-24 in its last 79 games played on Saturday
	3-1		Won 2	The Aztecs have played only 20 Sunday games since the beginning of the 2010-11 campaign (13-7)
UN SUNDAV				
On Sunday				VINL is 74 M in November since the beginning of the 2010 11 compaign
In November	4-1		Won 3	SDSU is 34-9 in November since the beginning of the 2010-11 campaign
In November In December	4-3		Won 4	The Aztecs are 44-9 in their last 53 games played in December. Last loss: vs. Arizona State (12-10-16)
In November In December In January	4-3 4-5		Won 4 Won 1	The Aztecs are 44-9 in their last 53 games played in December. Last loss: vs. Arizona State (12-10-16) SDSU is 28-7 in last 35 and 44-11 in last 55 January games
In November In December	4-3		Won 4	The Aztecs are 44-9 in their last 53 games played in December. Last loss: vs. Arizona State (12-10-16)