



2018-19 MEDIA GUIDE





- The Aztecs have had a winning record at home in 10 of their past 12 seasons.
- Set program record for average attendance (1,379) and total attendance (22,069) in the 2017-18 season
- Has hosted four NCAA men's basketball tournaments since 2001

AZTEC BASKETBALL FACILITIES

- \$15 million, 23,500 square-foot practice facility that opened Aug. 23, 2015
- Features two full-length courts, eight baskets, team locker rooms, team lounges and film room

JEFF JACOBS JAM CENTER

TABLE OF CONTENTS





GENERAL INFORMATION	
Table of Contents	1
Quick Facts/Media Information	2
2018-19 Season Outlook by Mick McGrane	3
2018-19 Rosters/Roster Breakdown	4-5
Jeff Jacobs JAM Center	
2018-19 Schedule/NCAA Tournament Info	8
COACHES/STAFF PROFILES	
Head Coach Stacie Terry	
Assistant Coach Kevin Morrison	
Assistant Coach Ciara Carl	
Assistant Coach Nick Grant	
Director of Basketball Operations Jon Silver	16
Director of Player Development Mercedes Riggs	17
Graduate Assistant Sheila Boykin	
Support Staff	18
PLAYER PROFILES	
Téa Adams	20-22
Kiara Edwards	23-25
Naomi Ekwedike	26-28
Loli Gomez	29-31
Aranta Gómez Ferrer	32-34
Abby Lowe	35-37
Najé Murray	38-40
Monique Terry	41-43

Kennedi Villa	47-49
Mallry Adams	50
Zayn Dornstauder	51
Taylor Kalmer	52
Jayden Perez	53
Sophia Ramos	54
2017-18 SEASON REVIEW	
Results/Stats	56-59
Superlatives	60-61
Miscellaneous Stats	62
Box Scores	63-69
Mountain West Review	70-72
AZTEC RECORDS	
AZTEC RECORDS Team Records	74
Team Records	75
Team RecordsIndividual Records	75 76
Team Records	75 76 77
Team Records	75 76 77
Team Records	
Team Records	
Team Records	

Baylee Vanderdoes44-46

All-Time Series Records	93
All-Time Versus Conferences	94
All-Time Scores	95-101
Postseason History	102-105
All-Time Letterwinners	106
Honors And Awards	107
1,000-Point Scorers	108-109
Aztec Hall of Fame Members	110
THE UNIVERSITY	
San Diego State University	112-113
Prominent Alumni	114
University President	115

Director Of Athletics.......116

Aztec Basketball Program History121-122



QUICK FACTS/MEDIA INFORMATION



GENERAL INFORMATION

Location: San Diego, Calif., 92182 Founded: 1897

Enrollment: 33,917 Nickname: Aztecs

School Colors: Scarlet and Black Affiliation: NCAA Division I Conference: Mountain West Home Arena (Capacity):

Steve Fisher Court at Viejas Arena (12,414) President: Dr. Adela de la Torre Director of Athletics: John David Wicker Faculty Athletic Representative: Patrick Papin Athletics Dept. Phone: 619-594-3019

AZTEC BASKETBALL FACTS

First Year of Basketball: 1976-77
All-Time Record: 651-592 (.524) / 42 seasons
Postseason Appearances/NCAA Appearances: 12/9
Last Postseason Appearance: 2013
Lost to BYU (69-58) in WNIT Second Round

SDSU TEAM INFORMATION

2017-18 Record: 11-19 (.367)
2017-18 MW Record/Finish: 5-13/t-8th
2018 MW Tournament Record: 0-1
2018 Final NCAA RPI: 270
Letterwinners Returning/Lost: 6/5
Starters Returning/Lost: 1/4
Newromers: 5

AZTEC BASKETBALL STAFF

Head Coach: Stacie Terry
Alma Mater: UT Arlington, 1998
Career Record/Years: 59-93/Sixth Year
Record at SDSU: Same
Best Time to Call: Contact SID
Basketball Office Phone: 619-594-4095
Basketball Office Fax: 619-594-8057
Assistant Coaches:
Kevin Morrison

First season at SDSU Alma Mater: Cal Poly Pomona, 1994 Ciara Carl

Sixth season at SDSU

Alma Mater: Point Loma Nazarene, 2005

Nick Grant

Fifth season at SDSU Alma Mater: Baylor, 2010 Director of Basketball Operations: Jon Silver

Third season at SDSU

Alma Mater: UCLA, 2009

Player Development Coordinator: Mercedes Riggs

First season at SDSU
Alma Mater: Duke, 2016
Graduate Assistant: Sheila Boykin
First season at SDSU
Alma Mater: LSU, 2015
Administrative Assistant: Anne Shadle
Athletic Trainer: Queenie Soriano

Strength and Conditioning: Eddie Padilla

SDSU MEDIA RELATIONS

Academic Advisor: Dr. Bre White

Women's Basketball SID: Ben Pearson E-mail: ben.pearson@sdsu.edu Office Phone: 619-594-5549 The 2018-19 SDSU basketball media guide has been prepared to assist media members in their coverage of the Aztecs. Additional information, including media releases and photographs, may be obtained by contacting assistant media relations director Ben Pearson at 619-594-5549.

CREDENTIALS

All requests for working credentials (press, radio, television, scouting) should be directed to Ben Pearson at least 24 hours prior to tip-off. Credentials will not be mailed. They may be picked up at the media entrance at Viejas Arena (lower level) 90 minutes prior to the start of all home games.

CAMPUS PARKING

Media desiring to cover Aztec practices on campus can park in P7 and obtain a special parking pass from the Aztec media relations office. Media parking (via permit) will be provided for all home games in P12, adjacent to Viejas Arena.

DIRECTIONS TO VIEJAS ARENA

Take I-8 East to the College Avenue exit. Take College Avenue south towards SDSU. Turn right on Montezuma Road. Turn right on 55th Street. Viejas Arena is on the right-hand side.

PRACTICE AND INTERVIEWS

Media wishing to attend practice should contact the Aztec media relations department at least one day in advance.

Head coach Stacie Terry and the players are generally available to meet with the media following each workout, as requested. Coaches and players are also available to conduct television and radio interviews, which must be set up through the media relations office at 619-594-5547.

Please request all interviews with a minimum of 24 hours notice. San Diego State players and coaches will not be available for interviews on game days until postgame.

GAMEDAY SERVICES

The Aztec media relations office furnishes game programs, pregame notes and media guides prior to each game in the media room at Viejas Arena. Play-by-play accounts, halftime and final statistics and shot charts are also provided.

TELEPHONES

Several phones are available in the media room and on press row, but are available on a first-come, first-serve basis. For more information on phone-line installation, contact Viejas Arena at (619) 594-3533.

Phone lines for visiting radio broadcasts (one ISDN, one business) will be provided on a reciprocal basis.

MEDIA SEATING

Media will be assigned seats along press row tables located behind the visitor's bench. Please check the media seating chart in the media workroom.

PHOTOGRAPHERS

Photographers are restricted to either designated areas along the baseline and are not permitted near team benches during the game.

WEEKLY PRESS RELEASE

Weekly Aztec basketball releases in pdf format (Acrobat) are available for download from the women's basketball page at www.goaztecs.com or via e-mail. Please contact assistant media relations director Ben Pearson if you would like to be placed on the Aztec basketball e-mail list.

AZTEC WEBCASTS

All Aztec home games will be streamed on the Mountain West Network. A link for the stream can be found on www.GoAztecs.com on the women's basketball schedule page. Additionally, all road games will have an audio-only broadcast available to SDSU fans.

For the 12th consecutive year, SDSU alumnus Chris Ello will be the voice of Aztec basketball both at home and on the road.

AZTEC MEDIA RELATIONS

Ben Pearson Assistant Media Relations Director Women's Basketball Contact Office: 619-594-5549 E-Mail: ben.pearson@sdsu.edu

Shipping Address

Aztec Media Relations Fowler Athletics Center, Suite 3014 5302 55th Street San Diego, CA 92115

Viejas Arena Press Row Phone

619-265-5853

2018-19 SDSU WOMEN'S BASKETBALL MEDIA GUIDE

Aztec Media Relations Office
San Diego State University - Dept. of Athletics
Fowler Athletics Center, Suite 3014
5302 55th Street

San Diego, CA 92115 Office Phone: 619-594-5549 Office Fax: 619-594-6541 Press Row: 619-265-5853 Website: www.goaztecs.com

MEDIA GUIDE CREDITS

Editor/Layout And Design: Ben Pearson

Editorial Assistance: Darin Wong, Jim Solien, Martin Foley, Olivia Stevens, Kinsey Linton

Photography: Ernie Anderson, Derrick Tuskan, Gladie Jaffe, Terrell Lloyd, Mollie McClure, Ken Jacques Photography, Dolwain Green, Jamie Schwaberow & Steve Nowland/NCAA Photos, Sandy Huffaker, Patrick Meredith, Joe Murphy, WNBA/Getty Images, Joel Zwink.

Cover Design: Martin Foley & Ben Pearson Printing: RR Donnelley, San Diego

CSU COMMITMENT

The California State University is committed to providing equal opportunities to men and women CSU students in all campus programs, including intercollegiate athletics.

ON THE INTERNET

Information on Aztec basketball is available at www.goaztecs.com. Press releases and recaps, along with in-game and season statistics, are updated on a weekly basis. In addition, the basketball media guide is also located on the site and includes player profiles, school records and team history.

AZTEC WOMEN'S BASKETBALL SOCIAL MEDIA

Facebook: facebook.com/aztecwbb

Twitter: @aztecwbb Instagram: @aztecwbb

YouTube: youtube.com/goaztecscom

.

PARTING WITH THE PAST, GAZING TO THE FUTURE

by Mick McGrane



Ideally, there would be five seniors with multiple skill sets, seasoned veterans who know the arduous demands of travel in the

Ideally, there would be a wealth of depth, of practiced players in reserve roles whose contributions routinely prove critical to team

Ideally, there would be offensive numbers that make the eyes pop and defensive numbers that drain the flush from opponents' faces.

Of course, not everyone's interpretation of ideal is necessarily identical

Consider San Diego State women's basketball coach Stacie Terry, whose squad does not feature an overabundance of any of the aforementioned traits

Further proof that, with Terry, the glass is never in danger of being deemed half full.

As she enters her sixth season at SDSU, Terry does so with two seniors, three new staff members and an outlook that borders somewhere between fervent and fascinated.

"I think we're better right now than we were last year," Terry said of a team that includes a combined seven freshmen and sophomores. "That said, we have a long way to go, but this group is really competing hard. We're so young, but they're tough and they're gritty and we haven't always had that type of team. Maybe it's their youth, and the fact that they don't know any other way, but I've been really pleased with them."

To suggest the Aztecs have some holes to fill is to say the sky is high. In McKynzie Fort, Geena Gomez, Lexy Thorderson, Khalia Lark and Cheyenne Greenhouse, Terry lost five players who combined to average nearly 10.0 points apiece and more than 26.0 minutes per aame.

The most notable loss is Fort, an all-Mountain West selection who started all 29 games last season while averaging 16.4 points and 34.9 minutes. The only other player who averaged double figures for SDSU last season was Gomez (11.0 points per game).

"We've had a lot of conversations as a staff and with our team about doing things by committee," Terry said. "We don't have the kind of dynamic scorers like we had last year in McKynzie and Geena. We've been focusing on a mantra of team over everything, because we're going to have to have four or five kids scoring 10 points, as opposed to two scoring 18 and 16.

"Our plan is to distribute the points differently than we've had in the past, and I think that's going to make us a tougher guard. We don't have just one or two players now who can score; we have a lot of kids that can put the ball in the basket. We're excited about that, but it's going to have to be done by committee. We don't have that type of player yet who can just go get us a bucket, but I'm really interested in seeing who evolves into becoming that type of player."

An early candidate could be sophomore guard Najé Murray, the team's third-leading scorer last season with an average of 9.3 points per game. Murray, who was named to the Mountain West All-Freshmen team, led all freshmen in the league with an average of 1.8 made three-pointers per game. In 16 starts last season, she finished second on the team in three-point field goals (53) and steals (30).

Murray, who scored in double figures 16 times last season, is likely to be joined in the backcourt by fellow sophomore Téa Adams. Considered the 22nd-best point guard in the nation by ESPN as a senior at Juanita High in Kirkland, Wash., Adams appeared in 29 games as a freshman last season, averaging 16.6 minutes and 4.6 points.

"Najé is a natural leader, just because she's such a perfectionist," Terry said. "She wants to do her best every time she's on the floor. She could be (the successor to Fort). She has the scoring capability, but they're different types of players. Najé is a better shooter than McKynzie was, but McKynzie was more of a slasher who could get to the rim. Najé has the capability to put up the same type of numbers, but I'm not going to put any kind of pressure on her. Our success is going to depend on our ability to play as a unit. Najé may have games where she has really high numbers, but I also think there are going to be people surrounding her who have the capability of putting up those same numbers. The key for us is sharing the ball; we have to share the hall

"With Téa, there aren't many people who can guard her when she gets going downhill. When she's determined to get to the rim, you

better get out of her way, because she's most likely going to score and draw a foul. She's been playing a lot at the point for us and has become a good distributor of the ball, something she's added to her game. Our goal is get her assists up, because of the playmakers we lost. We're going to have to manufacture those (missing) points, but you also need to find somebody who can create for others. We think Téa is going to be that person for us."

If the Aztecs are not overly experienced on the perimeter, such is not the case inside, where senior Arantxa Gómez Ferrer, juniors Baylee Vanderdoes and Monique Terry, sophomore Kiara Edwards and redshirt sophomore Naomi Edwedike combined to give SDSU one of the top offensive rebounding teams in the league in 2017-18. That production is expected to be augmented by the arrival of 6-3 redshirt junior Zayn Dornstauder, a native of Regina, Saskatchewan, who joins the Aztecs after redshirting last season at Ball State. Dornstauder spent her first two seasons at the University of San Francisco, where she was a member of a West Coast Conference championship and NCAA Tournament team.

"Our rebounding has never been where I really want it to be, but I think everyone is going to be very surprised by how much better our post play is," Terry said. "I expect Baylee Vanderdoes to become more consistent, not only in terms of the minutes she plays, but also in terms of her offensive production and her defense. The rest of our post crew has all been working really hard and I've been very pleased with them.

"Zayn is a great defender and has a skill set that I don't think she quite understands yet. She has very good moves. Now we need to focus on her ability to finish those moves. I just don't think she knows how good she can be. She's obviously at a bit of a disadvantage because she wasn't with us during the summer (Dornstauder officially signed with the Aztecs in late July), so we're just getting her acclimated to our system. But once we get her up to speed, I expect big things out of her

"We may put a bigger lineup on the floor than people became used to seeing in years past. We may put two post players on the floor as opposed to playing four guards, and I think (our post players) have earned that. If they continue to work like they have been, there's a good chance we could go with a bigger lineup. We're going to play a lot more inside-out, as opposed to just being guard-driven."

Terry believes one of the major factors in regrouping following the exit of a senior-laden squad has been the new NCAA rule that allows teams to begin practicing six weeks before their first game and gives coaches four hours each week with players over the summer.

"It's been crazy what a difference it's made," she said. "We've been able to put some of our offensive schemes in already, which is crazy when I think that when I played you couldn't start until Oct. 16.

"We're so far ahead of where we normally are, and because of that I think my expectations are higher. I find myself thinking, 'We should already know this, we've already been through it,' instead of being grateful that we've had the extra time. We have our full-court man-to-man defense in, we have our transition offense and defense in, we have our sideline out-of-bounds in, we're really ahead of the game. I'm sure that's not unique to San Diego State, but I think it speaks to how productive your freshmen can be with the practices they've already had."

The newcomers include a trio of perimeter players in Sophia Ramos, Mallory Adams and Jayden Perez.

Ramos is a product of Incarnate Word High in San Antonio, where she scored for more than 2,000 career points and was considered a four-star prospect by Prospects Nation. She was a four-time Texas Association of Private and Parochial Schools all-state and all-district first-team selection.

The 6-foot Adams (no relation to Téa), who also scored over 2,000 points in high school, drew interest from the likes of Alabama, Kansas, SMU and Houston. She was deemed the 14th-best wing in the nation by ESPN after averaging 22.8 points and 10.3 rebounds as a senior at Lone Star High in Frisco, Texas, where she helped lead her team to an overall mark of 34-5 and 14-0 in district play.

Perez, meanwhile, was a three-time all-state pick at Onate High in Las Cruces, N.M. Despite missing her senior season due to injury, she still amassed 1,586 career points, and averaged 20.0 points and 5.8 rebounds as a junior.

"Sophia, as a point guard, has the potential to play significant minutes," Terry said. "She's a very high IQ kid who understands the game. She's not overly dynamic like McKynzie was, but she's a very

cerebral player who knows where she needs to be and what she needs to do. She can knock down the open jumper and is probably one of the best passers on our team right now. She never gets too high or too low. The fact that she's so even-keeled is great for us, because we've got some emotional kids. She keeps us steady. Jayden also gives us depth at that position and plays hard every time she's on the floor.

"Mallory just does the intangibles, the things that fill up a stat sheet. You see her in practice and all of the sudden you look up and she has eight points and eight rebounds just out of nowhere. For us, she's going to be that utility player, sort of like Jalen McDaniels was last year for the men's team. She can do a little bit of everything. One of her best qualities is her toughness and her ability to go get rebound. She may be a little undersized — she's playing the four spot for us right now — but when we go to that lineup, we'll have four guards and a big who can play. We also have the option of moving Mallory to the three spot and bringing in Aranxta or Baylee.

"It's going to be fun to play around with these lineups, because we have a lot of options."

And new staff members to assist in the implementation.

New assistant coach Kevin Morrison, who has worked under four NCAA Final Four head coaches, spent the last three seasons at Georgia Tech after stops at Washington and Cal. Prior to joining the college ranks, Morrison was president and head coach of the West Coast Elite AAU program, which produced 74 Division I players and 19 McDonald's All-Americans.

Sheila Boykin, who will serve as a graduate assistant to Terry, spent last year as an assistant at Warren High in Downey after playing professionally for two years in Europe. Boykin played under Terry during her college career at LSU, when the latter was an assistant on the Tigers' staff (2011-13).

New director of player development Mercedes Riggs was a point guard at Duke who has spent the past two years as an assistant at Salt Lake Community College.

"Kevin is a phenomenal recruiter who is known throughout the West, especially the Pacific Northwest," Terry said. "He brings a little more attention and spotlight to San Diego State.

"Sheila has been a huge addition who really serves as a mentor to our current players. She's played overseas and she's played at the highest level of college basketball having been in the SEC at LSU.

"I recruited Mercedes out of junior college. It broke my heart, because it came down to (LSU) and Duke. I've been trying to hire her as a (graduate assistant), but when this position came open she finally accepted. She's another person who has played at the highest level collegiately and understands what it looks like. All of our new coaches have taken to this team and the kids have taken to them. It's nice to have taken as mentors."

It's also nice to have a player like Taylor Kalmer waiting in the wings. Kalmer, a transfer from Oregon State who must sit out this season per NCAA rules, was part of a Beavers team that earned a berth in the NCAA tournament all three years during her time at the school. OSU also made a Final Four run in 2016.

"She's really helped raise the level of practice, just because she plays at such a great tempo," Terry said. "That's been huge for us, because she's a player who's been to a Final Four. She knows what it's like to play on a championship team in the Pac-12. I wish we had her this year, because she really raises our level. You never want to look past the season at-hand, but it's fun to think about what she'll bring, especially with our young players having another year of growing up."

A process that occasionally may test Terry's patience, but one she's also anxious to observe.

"Obviously, we signed a really good class two years ago with Najé, Téa, Kennedi (Villa) and Kiara," Terry said. "And this year's freshmen class, when you watch them play, you'd think they've been here with us for a long time. I see them as being a great addition to what we've already started. Our recruiting classes have gotten better every year, and I think people will see that in the quality of the player we're putting on the floor.

"We're young, and it's maddening and it's crazy and it's hectic, and I'm going to have my share of anxiety, but these kids are playing their tails off. We're far from being perfect, but what excites me and my staff is they've bought in to what we're selling. That was our recruiting pitch to our freshmen last year. We knew we had a big senior class and we wanted them to know that they were going to be the ones taking over. Now's their time, and they'll have the opportunity. We'll find out what they do with it."



ROSTERS



2018-19 NUMERICAL ROSTER

No.	Name	Pos.	Ht.	Yr.	Hometown (Previous School/High School)
0	Kennedi Villa	G	6-0	So.	Albany, Calif. (Saint Mary's HS)
2	Sophia Ramos	G	5-9	Fr.	San Antonio, Texas (Incarnate Word HS)
3	Mallory Adams	G/F	6-0	Fr.	Frisco, Texas (Lone Star HS)
4	Monique Terry	F	6-2	Jr.	San Antonio, Texas (Brennan HS)
5	Téa Adams	G	5-9	So.	Kirkland, Wash. (Juanita HS)
10	Najé Murray	G	5-6	So.	Stockton, Calif. (Saint Mary's HS)
11	Arantxa Gómez Ferrer	F	6-0	Sr.	Valencia, Spain (Parque Colegio Santa Ana HS)
15	Jayden Perez	G	5-8	Fr.	Las Cruces, N.M. (Onate HS)
21	Abby Lowe	G	5-11	Jr.	Stockport, England (Barking Abbey Academy)
22	Zayn Dornstauder	C	6-3	RS-Jr.	Regina, Saskatchewan, Canada (Ball State/Hamilton HS (Ariz.))
23	Loli Gomez	G	5-10	Sr.	Huntington Beach, Calif. (CSU San Bernardino/Edison HS)
24	Kiara Edwards	F	6-1	So.	Surprise, Ariz. (Valley Vista HS)
25	Taylor Kalmer*	G	5-8	Sr.	Chandler, Ariz. (Oregon State/Corona del Sol HS)
34	Baylee Vanderdoes	F	6-1	Jr.	Auburn, Calif. (Placer HS)
45	Naomi Ekwedike	C	6-6	RS-So.	Lagos, Nigeria (Potter's House Christian Academy (Fla.))

2018-19 ALPHABETICAL ROSTER

No.	Name	Pos.	Ht.	Yr.	Hometown (Previous School/High School)
3	Mallory Adams	G/F	6-0	Fr.	Frisco, Texas (Lone Star HS)
5	Téa Adams	G	5-9	So.	Kirkland, Wash. (Juanita HS)
22	Zayn Dornstauder	C	6-3	RS-Jr.	Regina, Saskatchewan, Canada (Ball State/Hamilton HS (Ariz.))
24	Kiara Edwards	F	6-1	So.	Surprise, Ariz. (Valley Vista HS)
45	Naomi Ekwedike	C	6-6	RS-So.	Lagos, Nigeria (Potter's House Christian Academy (Fla.))
23	Loli Gomez	G	5-10	Sr.	Huntington Beach, Calif. (CSU San Bernardino/Edison HS)
11	Arantxa Gómez Ferrer	F	6-0	Sr.	Valencia, Spain (Parque Colegio Santa Ana HS)
25	Taylor Kalmer*	G	5-8	Sr.	Chandler, Ariz. (Oregon State/Corona del Sol HS)
21	Abby Lowe	G	5-11	Jr.	Stockport, England (Barking Abbey Academy)
10	Najé Murray	G	5-6	So.	Stockton, Calif. (Saint Mary's HS)
15	Jayden Perez	G	5-8	Fr.	Las Cruces, N.M. (Onate HS)
2	Sophia Ramos	G	5-9	Fr.	San Antonio, Texas (Incarnate Word)
4	Monique Terry	F	6-2	Jr.	San Antonio, Texas (Brennan HS)
34	Baylee Vanderdoes	F	6-1	Jr.	Auburn, Calif. (Placer HS)
0	Kennedi Villa	G	6-0	So.	Albany, Calif. (Saint Mary's HS)

^{*} Will redshirt in 2018-19 season

Head Coach: Stacie Terry (UT Arlington, 1998), Sixth season at SDSU

Assistant Coach: Kevin Morrison (Cal Poly Pomona, 1994), First season at SDSU
Assistant Coach: Ciara Carl (Point Loma Nazarene, 2005), Sixth season at SDSU

Assistant Coach: Nick Grant (Baylor, 2010), Fifth season at SDSU

Director of Operations: Jon Silver (UCLA, 2009; LSU 2017), Third season at SDSU **Director of Player Development:** Mercedes Riggs (Duke, 2016), First season at SDSU

Graduate Assistant: Sheila Boykin (LSU, 2015), First season at SDSU

Administrative Assistant: Anne Shadle (Nebraska, 2006; Missouri, 2011, 2013), Third season at SDSU

2018-19 PRONUNCIATION GUIDE

Téa Adams Taylor Kalmer CALM-er Naomi Ekwedike nay-O-mee ECK-weh-DEE-kay <u>Najé</u> Murray Nah-ZHAY Zayn Dornstauder Zane dorn-STOU-der Baylee Vanderdoes VAN-der-doze Arantxa Gómez Ferrer uh-RON-cha fur-AIR Kennedi <u>Villa</u> VILL-uh LOW-lee Ciara Carl see-ARR-uh Loli Gomez

ROSTER BREAKDOWN





Returning Starters (1) Arantxa Gómez Ferrer, Sr., F (2.3 ppg, 2.3 rpg, .617 FG %)

Starters Lost (4) McKynzie Fort, Sr., G (16.4 ppg, 5.9 rpg, 3.3 apg) Geena Gomez, Sr., G (11.0 ppg, 3.9 apg, 56 3-pt FGs) Khalia Lark, Sr., G/F (25.7 mpg, 6.5 ppg, 5.2 rpg) Lexy Thorderson, Sr., G (7.7 ppg, 2.5 rpg, .407 3-point FG %)











Other Letterwinners Returning (5) Téa Adams, So., G (16.6 mpg, 4.6 ppgm 1.8 rpg, 1.6 apg) Naomi Ekwedike RS-So., C (22 gms, 2.2 ppg, 2.5 rpg, 52.3 FG %) Abby Lowe, Jr., G (14 gms, 0.9 ppg) Najé Murray, So., G (9.3 ppg, 3.5 rpg, 53 3-pt FGs) Baylee Vanderdoes, Jr., F (16.7 mpg, 3.3 ppg, 3.8 rpg, 0.7 bpg)

Other Players Lost (1) Allison Brown, G (8 gms)



















Newcomers (5) Mallory Adams, Fr., G/F, 6-0, Frisco, Tex. (Lone Star HS) Zayn Dornstauder, RS-Jr., C, 6-3, Regina, Saskatchewan (Ball State) Taylor Kalmer*, Sr., G, 5-8, Chandler, Ariz. (Oregon State) Jayden Perez, Fr., G, 5-8, Las Cruces, N.M. (Onate HS) Sophia Ramos, Fr., G, 5-9, San Antonio Texas (Incarnate Word)

* Will redshirt in 2018-19

► ROSTER BREAKDOWN

By Class

Seniors (3): A. Gómez Ferrer, L. Gomez, Kalmer; Juniors (4): Dornstauder, Lowe, Terry, Vanderdoes; Sophomores (5): T. Adams, Edwards, Ekwedike, Murray, Villa; Freshmen (3): M. Adams, Perez, Ramos

By State (5)/Country (5)

Blocked Shots Per Game Baylee Vanderdoes ..

Arizona (2): Edwards, Kalmer; California (4): L. Gomez, Murray, Vanderdoes, Villa; New Mexico (1): Perez; Texas (3): M. Adams, Ramos, Terry; Washington (1): T. Adams; Canada (1): Dornstauder; England (1): Lowe; Nigeria (1): Ekwedike; Spain (1): A. Gómez Ferrer

By Position

Centers (2): Dornstauder, Ekwedike; Forwards (4): A. Gómez Ferrer, Edwards, Terry, Vanderdoes; Guards (9): M. Adams, T. Adams, L. Gomez, Kalmer, Lowe, Murray, Perez, Ramos, Villa

By Height

6-6 (1): Ekwedike; 6-3 (1): Dornstauder; 6-2 (1): Terry; 6-1 (2): Edwards, Vanderdoes; 6-0 (3): M. Adams, A. Gómez Ferrer, Villa; 5-11 (1): Lowe; 5-10 (1): L. Gomez; 5-9 (2): T. Adams, Ramos; 5-8 (2): Kalmer, Perez; 5-6 (1): Murray

▶ RETURNING CATEGORY LEADERS FROM 2017-18

Minutes Per Game Najé Murray22.2	Steals Per Game Najé Murray1.0
Points Per Game Vajé Murray9.3	Field Goal Percentage (min 80 att.) Baylee Vanderdoes
Rebounds Per Game Baylee Vanderdoes	Free-Throw Percentage (min 10 made) Najé Murray
Assists Per Game léa Adams1.6	Three-Point Field Goal Percentage Najé Murray338

JEFF JACOBS JAM CENTER



"This has been a priority for some time and will help both basketball programs immensely. This will be another showcase facility for the athletic department as well as the University as a whole."

- Steve Fisher, Former SDSU Men's

Basketball Head Coach

BASKETBALL



San Diego State held a grand-opening ceremony for the 23,500-square foot Jeff Jacobs JAM Center on Sunday, Aug. 23, 2015. The event marked the official opening of the Aztecs' on-campus basketball performance center, which broke ground on Aug. 27, 2014.

Speaking before the ceremonial ribbon cutting was former SDSU president Elliot Hirshman, former men's basketball head coach Steve Fisher and former women's hoops senior guard Ahjalee Harvey.

Preliminary site work started in July 2014, just south of the Fowler Athletics Center and east of the football practice fields. The facility, which will support the continued growth and development of the SDSU men's and women's basketball teams, includes two full-length courts, eight baskets, locker rooms, film room, team lounges, athletic training room and coaches locker rooms.

Hundreds of supporters contributed to the effort to make the Jeff Jacobs JAM Center a reality. In addition to the naming gift from Jeff Jacobs, Hal and Debby Jacobs, Steve and Lisa Altman and Jim Morris, creating the name "JAM" Center, sizeable donations were made from the Manna Charitable Foundation and the Walter and Betty Zable Foundation. The total cost of the project was \$15 million.

The project was designed by JCJ Architecture and was built by The Hunt Construction Group.



JEFF JACOBS JAM CENTER FEATURES

23,500 square feet
Two full-length courts
Eight baskets
Two scoreboards
Keiser strength equipment
Locker rooms
Film room
Team lounges
Athletic training room



"This is more than just a building, it is our classroom. This will provide an opportunity for our student-athletes to enhance their individual games, which will in turn benefit our programs. This also keeps SDSU competing at the highest level not only in basketball, but in recruiting as well."

- Stacie Terry, SDSU Women's Basketball Head Coach



SCHEDULE/NCAA TOURNAMENT



▶2018-19 AZTEC BASKETBALL SCHEDULE

Day	<u>Date</u>	Opponent	Time
Fri.	Nov. 2	Biola (exhibition)	6:30 p.m.
Fri.	Nov. 9	Hawai'i	11 a.m.
Tues.	Nov. 13	at Santa Clara	2 p.m.
Thurs.	Nov. 15	at Cal State Fullerton	7 p.m.
Sun.	Nov. 18	Incarnate Word	1 p.m.

Thurs.	Nov. 15	at Cal State Fullerton	7 p.m.
Sun.	Nov. 18	Incarnate Word	1 p.m.
SDSU The	anksgiving Classic		
Fri.	Nov. 23	Cal Baptist	5 p.m.
Sat.	Nov. 24	TCU	7:15 p.m.
Wed.	Nov. 28	at San Diego	6 p.m.
Sun.	Dec. 2	Arizona	1 p.m.
Fri.	Dec. 7	at UC Irvine	7 p.m.
Sun.	Dec. 9	at CSUN	4 p.m.
Fri.	Dec. 21	UC Santa Barbara	1 p.m.
Sat.	Jan. 5	Boise State*	1 p.m.
Wed.	Jan. 9	at Wyoming*	6:30 p.m.
Sat.	Jan. 12	Air Force*	1 p.m.
Wed.	Jan. 16	at New Mexico*	7 p.m.
Wed.	Jan. 23	Fresno State*	6:30 p.m.
Sat.	Jan. 26	at UNLV*	3 p.m.
Wed.	Jan. 30	at Air Force*	7 p.m.
Sat.	Feb. 2	San José State*	1 p.m.
Wed.	Feb. 6	New Mexico*	11 a.m.
Sat.	Feb. 9	at Utah State*	2 p.m.
Wed.	Feb. 13	Colorado State*	6:30 p.m.
Sat.	Feb. 16	at Boise State*	2 p.m.
Wed.	Feb. 20	at Nevada*	6:30 p.m.
Sat.	Feb. 23	UNLV*	1 p.m.
Wed.	Feb. 27	Utah State*	7 p.m .
Sat.	March 2	at San José State*	2 p.m.
Mon.	March 4	at Fresno State*	7 p.m.
Thurs.	March 7	Nevada*	5:30 p.m.

Mountain West Championship (Las Vegas, Nev.)

,
SunWed. March 10-13 TBD

NCAA Tournament

114701 1001	II WIII VIII		
FriMon.	March 22-25	NCAA 1st and 2nd Rounds (Location TBD)	TBA
FriMon.	March 29- April 1	NCAA Regionals (Location TBD)	TBA
Fri. & Sun.	April 5 & 7	NCAA Final Four (Tampa, Fla.)	TBA

All times local to site Home games in **Bold**

All home games at Steve Fisher Court at Viejas Arena

▶2018-19 AZTEC BASKETBALL HOME GAME PROMOTIONS

Friday, November 9 - vs. Hawai'i Field Trip Day

Sunday, December 2 - vs. Arizona Beach Towel Giveaway (First 500 fans)

Saturday, January 5 - vs. Boise State T-Shirt Giveaway (First 500 fans)

Saturday, January 12 - vs. Air Force Sandals Giveaway (First 500 fans)

Wednesday, January 23 - vs. Fresno State Sunglasses Giveaway (First 250 fans)

Saturday, February 2 - vs. San José State Girls and Women in Sport Day

Wednesday, February 6 - vs. New Mexico Field Trip Day

Saturday, February 23 - vs. UNLV Play4Kay Pink Game

Thursday, March 7 - vs. Nevada Senior Day



Over 4,500 fans came out to cheer on the Aztecs for Girls and Women in Sports Day

▶2019 NCAA TOURNAMENT INFORMATION

NCAA First and Second Rounds

March 22-25 16 Campus Sites

NCAA Regionals March 29-April 1 Albany Regional

Times Union Center (Albany, N.Y.)

Host: MAAC

March 29-April 1 Chicago Regional Wintrust Arena (Chicago, Ill.) Host: DePaul

NCAA Final Four April 5 & 7

Amalie Arena (Tampa, Fla.) Host: South Florida March 29-April 1 Greensboro Regional Greensboro Coliseum (Greensboro, N.C.)

Host: ACC

March 29-April 1 Portland Regional Moda Center (Portland, Ore.) Host: Oregon State

^{* =} Mountain West game





STACIE TERRY Head Coach | Sixth Year at SDSU

UT Arlington (1998)











THE STACIE TERRY FILE

Hometown

San Diego, Calif.

Education

Bachelor of Arts Broadcast Journalism UT Arlington, 1998

Playing Experience

1994-98 UT Arlington

Head Coaching Experience

2013-Present San Diego State

Previous Coaching Experience

2011-13 LSU Assistant Coach

2008-11 UCLA Assistant Coach

2007-08 Southern Mississippi Recruiting Coordinator

2004-07 Illinois Assistant Coach

2003-04 Dayton Assistant Coach

2000-03 Louisville Assistant Coach

1999-2000 UT Arlington Graduate Assistant San Diego native Stacie Terry is entering her sixth year at the helm of the Aztec women's basketball team after she was named the eighth head coach in program history on May 15, 2013.

The 2018-19 campaign will feature the 60th-ranked recruiting class in the country according to Prospects Nation. It is the second consecutive year the Aztecs have had a nationally-ranked recruiting class after not having one since 2010-11.

In 2017-18, the Aztecs once again were an elite three-point shooting team. For the second straight year, SDSU hit at least 200 three-pointers, the top two totals in program history. Additionally, the team's 33.7 three-point field goal percentage was the best since the 2009-10 campaign.

Under Terry's guidance, McKynzie Fort became the Aztecs' thirdleading scorer in program history with 1,708 points. Fort was an all-Mountain West honoree in 2017-18 and was also named to the conference's all-defensive team. Najé Murray also was recognized by the conference, making the MW all-freshman team. The Aztecs have now picked up a conference nod each of the last 19 seasons.

The 2017-18 campaign was a banner year for Aztec community support. SDSU drew 22,069 fans over their 16 games for an average of 1,379. This broke the total and average attendance records set in 2007-08, when the Aztecs welcomed 14,730 fans for an average of 1,133 per game.

During her first season on Montezuma Mesa, Terry was saddled with the unenviable task of replacing four senior starters who accounted for nearly 64 percent of the team's scoring offense from the previous year, as well as overcoming the loss of two key players to injuries prior to conference play.

Despite those obstacles and a demanding schedule featuring nine games against teams that eventually advanced to postseason competition, Terry's squad flashed its resiliency during the 2013-14 campaign. The Aztecs led the league in rebounding margin and rebounding defense while ranking second in field-goal percentage.

Individually, Terry also oversaw the progress of senior center Cierra Warren, who became the fifth SDSU player in a six-year span to receive first-team all-MW recognition.

Prior to her arrival on The Mesa, Terry gained a wealth of experience as an assistant coach at the Division I level for 14 years, including five under head coach Nikki (Caldwell) Fargas, who transformed UCLA into a powerhouse before restoring LSU to national prominence.

During Terry's two seasons at LSU, the Lady Tigers compiled a 45-23 overall record and earned two NCAA tournament bids, including a Sweet 16 appearance during the 2012-13 campaign. During that season, the Lady Tigers also posted six victories against ranked opponents and finished with their second-highest scoring average (69.0) in the last seven years. Under Terry's guidance, forward LaShondra Barrett garnered first-team all-Southeastern Conference accolades and received honorable mention All-America distinction in 2012 before becoming a first-round draft choice of the WNBA's Washington Mystics.

Prior to her appointment at LSU, Terry served as an assistant under Fargas at UCLA from 2008-11, helping the Bruins gain national acclaim with a pair of NCAA tournament appearances. During Terry's tenure, UCLA posted 72 overall victories, as the 2010-11 squad finished with a 28-5 record, setting a school record for fewest losses in a single season to go with a No. 7 national ranking. In addition, the Bruins signed the fourth-ranked recruiting class that season, according to ESPN HoopGurlz, while Terry helped mentor first-team all-Pac-10 performers in Doreena Campbell, Darxia Morris and Jasmine Dixon, a 2012 honorable mention AP All-America selection, as well as all-conference freshman honorees Atonye Nyingifa and Markel Walker.

Terry spent the 2007-08 campaign at Southern Mississippi, as the Golden Eagles posted a 21-14 record and earned a postseason berth in the Women's National Invitation Tournament (WNIT). While at Southern Miss, Terry spearheaded the development and coordination of the Lady Eagle recruiting campaign. Her responsibilities also included working with the perimeter players, scouting opponents and film breakdown, as well as coordinating all of the team's community service events.

Terry also coached for three seasons from 2004-07 as an assistant under Hall of Fame head coach Theresa Grentz at Illinois, where the Fighting Illini had three straight recruiting classes ranked among the top 25 in the nation, according to Blue Star Basketball, and made three consecutive trips to the WNIT. Her primary duties included defensive instruction and working with the perimeter players.

In addition, Terry coached at Dayton during the 2003-04 season following a three-year stint at Louisville from 2000-03. With the Cardinals, Terry's responsibilities encompassed recruiting, scouting, player development, summer camps and serving as a liaison for the program's community service outreach. Louisville captured the Conference USA regular-season title and earned a trip to the NCAA tournament in 2001 before making a WNIT appearance in 2002. She also assisted in signing the nation's 21st-ranked recruiting class in 2002-03, according to All-Star Girls Report. Terry recruited and coached all-Conference USA honoree Lori Nero, a draft choice of the WNBA's Houston Comets, as well as Sara Nord, who finished her collegiate career as the Cardinals' all-time assist leader and ranks among the top 15 scorers in school history.

Terry enjoyed a successful collegiate playing career at the University of Texas at Arlington, winning four varsity letters from 1994-98 under head coach Mike Dean. She earned first-team all-Southland Conference honors after leading the Mavericks in scoring with 17.4 points per



2018-19 STAFF



game as a senior in 1997-98. Terry scored 1,169 points during her career at UTA and still ranks among the school's top 10 in 3-point field goals made (third), assists (t-sixth), steals (eighth) and free-throw percentage (10th). She is just one of 17 players in Maverick history to surpass the 1,000-point plateau, while her .421 career 3-point field-goal percentage ranks second in the Southland Conference.

Terry played one season of professional basketball in Warsaw, Poland, averaging 12.0 points and 6.0 assists with the Polonia Phoenix, before returning to UT Arlington to begin her coaching career as a graduate assistant in 1999.

Terry prepped at El Capitan High and held the Vaqueros' career scoring record for three years following her graduation. She was inducted into the school's athletic hall of fame in 2008.

"I am thrilled for Stacie and San Diego State. They have hired not only an outstanding basketball
coach but a quality person, who has been influential to the lives of so many since she joined my staff
at UCLA in 2008 and then at LSU in 2011. Not many coaches have had the opportunity to work in six
different conferences, including the SEC, Pac-12 and Big Ten, so she has been exposed to basketball at
every level. She is very respected in the profession, and she is a difference maker in every aspect of
the program from recruiting to scouting."
ISU Wannay's Brokesthall Hand Couch Nikki (Coldwall) Farana

- LSU Women's Basketball Head Coach Nikki (Caldwell) Fargas

	6.8			e Zan	
	ē		10/10		
eason			- 4	L EWY	
	1				
					3
eason					
Round					
Round				1	
NOUIIU			3		
			- 22	78	1
Round	3				
Round		2			1
Round		2			
Round			-	1	
Round					
Round				1	
Round	1				
eet 16	The state of the s				
<u> </u>					
	E ATTENDED				

Caurille 1	

STACIE TERRY'S COACHING LEDGER

Head Coach Year	School	Overall	Conf.	Postseason
2013-14	SDSU	13-17	9-9	1 0313643011
2013-14	SDSU	12-17	8-10	
2015-16	SDSU	12-17	6-12	
2015-10	SDSU	11-19	6-12	
2017-18	SDSU	11-19	5-13	
Totals		59-93	34-56	

Assistant Co	ach			
Year	School	Overall	Conf.	Postseason
2000-01	Louisville	19-10	14-2	NCAA First Round
2001-02	Louisville	17-13	8-6	WNIT First Round
2002-03	Louisville	15-14	5-9	
2003-04	Dayton	3-25	1-15	
2004-05	Illinois	17-13	7-9	WNIT First Round
2005-06	Illinois	16-15	6-10	WNIT Second Round
2006-07	Illinois	19-12	8-8	WNIT Third Round
2007-08	Southern Mississippi	21-13	8-8	WNIT Second Round
2008-09	UCLA	19-12	9-9	
2009-10	UCLA	25-9	15-3	NCAA Second Round
2010-11	UCLA	28-5	16-2	NCAA Second Round
2011-12	LSU	23-11	10-6	NCAA Second Round
2012-13	LSU	22-12	10-6	NCAA Sweet 16
Totals		292-238	140-121	

- · 13 years as an assistant coach
- · 9 postseason appearances
- · 5 NCAA tournament appearances
- \cdot Won a game in the NCAA tournament four straight seasons (2010-13)
- · Averaged 23.4 wins per year while working with head coach Nikki (Caldwell) Fargas at UCLA and LSU in five years (2008-13)

STACIE TERRY'S COLLEGIATE ACCOMPLISHMENTS

- · First-Team All-Southland Conference selection (1998)
- · Southland Conference Career Top 10

3-point field goal percentage

.421 (155-368) - 2nd

· UT Arlington Career Top 10

3-point field goals (3rd - 158)

3-point field goal attempts (3rd - 472)

Assists (t-6th - 250)

Steals (8th -193)

3-point field goal percentage (10th - .335)







THE KEVIN MORRISON FILE

Hometown

La Verne, Calif.

Education

Bachelor of Science Cal Poly Pomona Social Work, 1994

Coaching Background

2015-18 Assistant Coach Georgia Tech

2011-15 Associate Head Coach Washington

2007-11 Assistant Coach California

2003-07 President & Head Coach West Coast Flite AAU

KEVIN MORRISON

Assistant Coach | First Year at SDSU Cal Poly Pomona (1994)

San Diego State women's basketball head coach Stacie Terry announced the addition of Kevin Morrison to her staff as an assistant coach on June 18, 2018. Morrison, who has 11 years of Division-I coaching experience, spent the last three years as an assistant coach at Georgia Tech after stops at Washington (2011-15) and California (2007-11).

In his career, Morrison has coached with four head coaches who have reached the NCAA Final Four.

"Kevin is a huge addition to our staff," head coach Stacie Terry said. "The experience he brings after spending the last 10-plus years at three very successful programs will be invaluable. He also has an exceptional track record in recruiting, especially on the West Coast. I am very excited about the future of our program and the qualities Kevin will bring in."

"I want to thank coach Terry for this great opportunity," Morrison said. "I am very excited to come back to the West Coast and I can't wait to work with the amazing student-athletes and staff here at San Diego State."

While at Georgia Tech, he worked under head coach MaChelle Joseph, the school's all-time winningest coach. During his time at GT, he helped lead the Yellow Jackets to three consecutive 20-win seasons and three trips to the WNIT. Along with the staff at GT, he oversaw the development of All-American Aaliyah Whiteside, 2017 ACC Freshman of the Year Francesca Pan and 2018 ACC Sixth Player of the Year Zaire

Before Georgia Tech, Morrison spent four seasons at Washington, the final two as the associate head coach. He aided Washington to a 23-10 record in the 2014-15, which was the most wins in a season for

the Huskies since 2002-03. He was instrumental in the development of Aminah Williams who finished her career as the school's all-time rebounding leader. A notable recruiter, Morrison helped UW sign three McDonald's All-Americans in four years, including the NCAA's career leader in points, Kelsey Plum. Over his four seasons at UW, the Huskies had three top-25 recruiting classes, including a top-10 class in

Morrison got his start in collegiate women's basketball at California, serving as an assistant coach for four years under Joanne Boyle. He helped guide the program to the postseason in each of his four seasons, including a trip to the Sweet Sixteen in 2009 and a WNIT Championship in 2010. Cal also had back-to-back 27-win seasons in the 2007-08 and 2008-09 seasons, which was a school record at the

Morrison displayed his recruiting acumen at Berkeley by helping the Golden Bears bring in three straight top-10 recruiting classes from 2009-11, including the nation's top-ranked class in 2009.

Prior to joining the college ranks, Morrison was the president and head coach of the West Coast Elite AAU program, where he helped 74 players sign with Division I teams, including 19 McDonald's All-Americans, six Gatorade State Players of the Year and one Gatorade National Player of the Year.

Morrison is a 1994 graduate of Cal Poly Pomona with a degree in social work. He spent over nine years as a social worker and high school guidance counselor as well as a varsity girls' basketball coach.

Kevin and his wife Heather have four children: sons Jayce, Jaylen, Myles and daughter Mya.







THE CIARA CARL FILE

Hometown

Los Angeles, Calif.

Education

Bachelor of Science Exercise Science Point Loma Nazarene, 2005

Master of Science Performance Enhancement and Injury Prevention California Univ. (Pa.), 2006

Playing Experience

Point Loma Nazarene, 2000-05

Coaching Background

2013-Present San Diego State Assistant Coach

2012-13 Metro State (Colo.) Assistant Coach

2010-12 Cal Poly Pomona Assistant Coach

CIARA CARL

Assistant Coach | Sixth Year at SDSU Point Loma Nazarene (2005), California University (Pa.) (2006)

Ciara Carl joined the Aztec basketball staff as an assistant coach on July 15, 2013. Carl directs the Aztecs' scouting efforts, works with the team's guards, and recruits.

Carl assisted in the signing of the 60th-ranked 2018 recruiting class in the country according to Prospects Nation. It is the second consecutive year the Aztecs have had a nationally ranked recruiting class after not having one since 2010-11.

In 2017-18, the Aztecs once again were an elite three-point shooting team. For the second straight year, SDSU hit at least 200 three-pointers, the top two totals in program history. Additionally, the team's 33.7 three-point field goal percentage was the best since the 2009-10 campaign.

Carl helped McKynzie Fort climb the scoring charts to become the Aztecs' third-leading scorer (1,708 points) in program history. Fort was an all-Mountain West honoree in 2017-18 and was also named to the conference's all-defensive team. Najé Murray also as recognized by the conference, making the MW all-freshman team. Since Carl began serving on SDSU's coaching staff, the Aztecs collected at least one all-MW honor each season.

Carl was instrumental in the development of Geena Gomez, who finished her career with a three-point field-goal percentage of .361 (115-319), the third best in school history.

During her one season at Metro State, Carl helped coach the Roadrunners to 21 victories and a spot in the NCAA Division II tournament, where they advanced to the second round. Under her tutelage, five Metro State players garnered all-Rocky Mountain Athletic Conference accolades, including Kristin Valencia, who was named the league's defensive player of the year. As a team, the

Roadrunners led the RMAC in scoring defense (51.2 ppg) and limited opponents to a league-worst .350 field-goal percentage.

Carl also witnessed success during her tenure at Cal Poly Pomona from 2010-12, as the Broncos compiled a two-year mark of 47-14 (.770) and made a pair of NCAA DII tournament appearances, including a berth in the Elite Eight in 2011. During that season, Carl assisted in the development of senior guard Reyana Colson, who earned All-America honors after capturing the California Collegiate Athletic Association's Most Valuable Player award.

Prior to arrival at CPP, Carl gained valuable coaching experience during stops with the San Diego Sol, the San Diego Super 60 League, as well as her prep alma mater, Saint Mary's School in Raleigh, N.C.

As a collegian, Carl starred at point guard for PLNU, helping the Sea Lions compile an 83-27 overall record in her final three seasons. During that stretch, PLNU made three consecutive trips to the NAIA tournament, capped by a Final Four appearance in 2005. She still holds the school's career record with 647 assists and ranks second with 277 steals.

Carl received her undergraduate degree in exercise science from PLNU in 2005 and earned her master's of science degree from California University (Pa.) in 2006 with an emphasis in performance enhancement and injury prevention. She later completed an internship at North Carolina State, working with the Wolfpack's strength and conditioning program.

A native of Los Angeles, Carl was raised in Cary, N.C., before graduating from Saint Mary's School in 2000. In addition to earning all-state honors in basketball as a senior, Carl also lettered in volleyball and golf during her prep career.



心



THE NICK GRANT FILE

Hometown

Arlington, Texas

Education

Bachelor of Arts Communications Baylor, 2010

Master of Education Business Education Dallas Baptist, 2015

Coaching Background

2014-Present San Diego State Assistant Coach

2012-14 Texas A&M Video Coordinator

2011-12 Texas A&M Strength and Conditioning Intern

Baylor Women's Basketball Team Manager

NICK GRANT

Assistant Coach | Fifth Year at SDSU Baylor (2010), Dallas Baptist (2015)

Nick Grant was hired as an assistant coach on August 4, 2014.

Grant, SDSU's recruiting coordinator, primarily works with the Aztecs' guards while also coaching the defensive side of the ball.

As recruiting coordinator, Grant has helped bring in two straight top-75 recruiting classes, including the 2017 class, which was ranked No. 21 nationally.

In 2017-18, the Aztecs were deadly from three-point territory, hitting at least 200 three-pointers for the second straight season (the top two totals in program history). Additionally, the team's 33.7 three-point field goal percentage was the best since the 2009-10 campaign.

Grant also helped McKynzie Fort climb the scoring charts to become the Aztecs' third-leading scorer (1,708 points) in school history. Fort was an all-Mountain West honoree in 2017-18 and was also named to the conference's all-defensive team. Najé Murray also was recognized by the conference, making the MW all-freshman team. Since Grant began serving on SDSU's coaching staff, he has helped one of his position players collect all-MW honors each season (Fort & Murray).

Grant, an Arlington, Texas, native arrived on Montezuma Mesa after spending three seasons at Texas A&M, including the final two as video coordinator.





During his tenure with the Aggies, Grant was part of a program that made three consecutive NCAA Tournament appearances, highlighted by a run to the Elite Eight in 2014. In addition to the recording, breakdown, and analysis of all practices and games, Grant's responsibilities included serving as a liaison between the players and coaching staff.

Prior to his appointment as video coordinator, Grant served as a strength and conditioning intern with the Texas A&M athletic department for the 2011-12 season, working full-time with the women's basketball team. He also aided the Aggies' recruiting efforts in the summer of 2012, evaluating women's basketball talent at the AAU level.

Grant received his Bachelor of Arts degree in communication from Baylor in 2010. While on the Waco campus, he served as a team manager with the women's basketball squad from 2006-08, assisting with guards on fundamentals and skill work. During those two seasons, the Lady Bears amassed 53 victories and twice reached the second round of the NCAA Tournament. Upon graduation, Grant remained at Baylor, working with seven scholarship programs in the weight room as an athletic performance intern during the 2010-11 campaign.





THE JON SILVER FILE

Hometown

Dresher, Pa.

Education

Bachelor of Arts History/Political Science UCLA, 2009

Master of Arts Liberal Arts LSU, 2017

Background

2016-Present San Diego State Director of Basketball Operations

2015-16 Vermont **Assistant Coach**

2011-15 **Director of Basketball Operations**

2010-11 Video Coordinator/Staff Associate

2008-09 Women's Basketball Team Manager

JON SILVER

Director of Basketball Operations | Third Year at SDSU UCLA (2009), LSU (2017)

Jon Silver was named the San Diego State women's basketball director of operations on May 12, 2016.

In his role, Silver is involved with all facets of the program. Entering his 12th season working with Division I women's basketball, he coordinates practice and game schedules, non-conference scheduling, team travel, equipment, community service, fundraising and oversees student managers and male practice team members. Silver also serves as the program liaison within the athletic

Prior to the 2017-18 season, Silver reformatted the program's booster club, Full Court Press, and introduced the country's first women's basketball-specific customizable benefits package. Silver is also responsible for bringing "Field Trip Day", "High School Night", and "Stacie's Squad" to San Diego State which has helped the Aztecs triple their attendance in just two seasons. In collaboration with marketing and ticketing, Silver helped the Aztecs shatter both the all-time season attendance records (22,069 up from 7,789) and alltime average game attendance (1,379 up from 480). Additionally, Silver is also responsible for advanced analytics for the team



including lineup analysis, plus/minus charts, substitution patterns and offensive/defensive efficiencies.

Silver arrived on Montezuma Mesa after spending the 2015-16 campaign as an assistant coach at the University of Vermont. A Women's Basketball Coaches Association (WBCA) "Thirty under 30" honoree, the Catamounts nearly doubled its win total from a year prior during his tenure.

While at Vermont, Silver also oversaw the administration and contract negotiations for the program's TD Bank Thanksgiving Tournament and was the team's main liaison with UVM senior staff and administration. He is highly regarded for the strong recruiting ties he established in New York, New Jersey, Pennsylvania, Connecticut and Massachusetts.

Silver arrived at Vermont after four seasons on staff at LSU, working for head coach Nikki (Caldwell) Fargas. He was involved with all facets of the LSU Women's Basketball program as director of basketball operations. Silver coordinated practice and game scheduling, team travel, fundraising, equipment, the studentmanager program, community service initiatives. His four years in Baton Rouge were highlighted by four consecutive trips to the NCAA Tournament, including back-to-back Sweet 16 runs in 2013 and 2014. During Silver's tenure, the Lady Tigers sent four players to the WNBA and 12 players overseas to compete professionally.

Silver executed the non-conference game scheduling for the Lady Tigers since Coach Fargas' arrival in Baton Rouge in 2011. LSU's 2013-14 overall schedule was rated the nation's toughest by the NCAA as the Lady Tigers played 28 of their 34 games against RPI Top 100 opponents. The non-conference portion of the schedule ranked No. 2 in the nation and the team's non-conference RPI rank was fourth. Over Silver's four seasons with LSU, the Lady Tigers faced a top-30 schedule each year.

Silver joined the Lady Tigers after serving dual roles at UCLA as video coordinator and staff associate during the 2010-11 campaign. With Fargas and Terry on the same Bruin coaching staff, Silver oversaw all video-related operations, including film exchange, pregame and postgame film breakdowns, capturing live games and creating weekly highlight tapes.

Silver graduated from UCLA in 2009 with Phi Beta Kappa honors and spent three seasons as a practice player with the Bruin women's hoops squad, including one season as head manager and scout team captain. Silver received his master's degree in liberal arts from LSU in May 2017.





MERCEDES RIGGS

Director of Player Development First Year at SDSU Duke (2016)

Mercedes Riggs was hired as the Aztecs' director of player development in the summer of 2018. A former point guard at Duke, Riggs spent the past two years as an assistant coach and video coordinator at Salt Lake Community College in Utah.

"I am thankful for the opportunity to be a part of the Aztecs women's basketball program and am excited to help this team reach success in every possible way I can," Riggs stated.

In her role, Riggs will coordinate film exchange, edit game and practice film and develop team highlight videos. She will assist in the Aztecs' recruiting efforts and oversee the team's student managers. Additionally, she will lend support to Jon Silver, SDSU's director of basketball operations, in the planning and preparation of all team events.

A native of Lindon, Utah, Riggs played two years at Salt Lake Community College, where she earned All-America honors. She then transferred to Duke, where she appeared in 56 games and was team captain as a senior.

Following her graduation, she returned to SLCC where she assisted the Bruins' staff as a video coordinator and volunteer assistant coach the past two seasons.



SHEILA BOYKIN

Graduate Assistant First Year at SDSU LSU (2015)

Head coach Stacie Terry announced the addition of Sheila Boykin to her staff as a graduate assistant in the fall of 2018. A four-year letterwinner at LSU (2011-15), Boykin spent two seasons playing professionally in Europe, before spending the last year as an assistant coach at Warren High School in Downey, Calif.

"I am excited to join the Aztec women's basketball staff because I strongly believe Coach Terry and her staff have an incredible ability to make SDSU a successful program, as well as providing these young women with the tools they need to be successful in life after basketball," Boykin stated.

A Los Angeles native, Boykin was one of the nation's top high school recruits in 2011. She went on to play in 113 games over four years at LSU, making 42 starts. As a senior, she averaged 5.9 points, 6.1 rebounds and 1.5 assists per game. In 2014, she received the Eye of the Tiger Award, which is given out annually to a LSU student-athlete who overcomes adversity in their life to success both in the classroom and in competition.

Upon graduating with a degree in mass communications, she embarked on a professional career overseas, playing for Panathlitikos (Greece) and Bayrakli (Turkey). In 2017-18. she helped lead Warren High School to a CIF Southern Section Championship as an assistant coach.

In her role, Boykin will oversee opponent practice coverage, the team photoshoot and coordinate alumni relations and parent outreach.

While on staff, Boykin will be working towards a master's degree in Homeland Security.

THE MERCEDES RIGGS FILE

Hometown

Lindon, Utah

Education

Bachelor of Science Psychology Duke, 2016

Collegiate Playing Experience

2014-16 Duke

2012-14

Salt Lake Community College

Coaching Background

2018-Present San Diego State Director of Player Personnel

2016-18 Salt Lake Community College

Video Coordinator/Volunteer Assistant

THE SHEILA BOYKIN FILE

Hometown

Los Angeles, Calif.

Education

Bachelor of Arts Interdisciplinary Studies LSU, 2015

Collegiate Playing Experience

2011-15 LSU

Professional Playing Experience

2016-17 Panathlitikos (Greece)

2017 Bayrakli (Turkey)

Coaching Background

2018-Present San Diego State Graduate Assistant

2017-18

Warren High School (Downey, Calif.)

Assistant Coach

2018-19 STAFF





EDDIE PADILLA

Assistant Director of Strength and Conditioning Sixth Year at San Diego State San Diego State (2010, 2012)

Eddie Padilla enters his fourth season as the strength and conditioning coach for the Aztec women's basketball team and sixth overall at San Diego State.

In addition to his duties on the hardwood, Padilla serves as the strength and conditioning coach for the Aztec men's and

women's soccer teams, as well as the SDSU women lacrosse and volleyball programs.

Padilla received his undergraduate degree in kinesiology with an emphasis in fitness, nutrition and health from San Diego State in 2010 and continued his education on Montezuma Mesa over the next two years, earning a master's degree in kinesiology with an emphasis in biomechanics in 2012.

Padilla began his coaching career in 2008, serving as an intern with the Aztec strength and conditioning coaches before spending one season as a graduate assistant with the department in 2011-12. After completing his master's degree, Padilla became a full-time staffer at SDSU as an assistant strength and conditioning coach before his promotion to assistant director of strength and conditioning in the summer of 2015.

A 2005 graduate of Mira Mesa High School in San Diego, Padilla is a member of the National Strength and Conditioning Association and is a Certified Strength and Conditioning Specialist (CSCS).

Padilla is married to the former Brandi Jones, who is an assistant coach with the SDSU women's lacrosse team. The couple resides in San Diego with their two sons.



DR. BRE WHITE

Assistant Director of Academic Services
Academic Advisor
19th Year at San Diego State
Utah State (1994, 1997)
San Diego State (2007, 2011)

Dr. SaBrina "Bre" White is in her 23rd year as a student-athlete support services professional and enters her 19th year at SDSU, where she is the assistant director of academic ser-

vices. She works directly with the Aztec women's basketball team, as well as the football squad (offense), men's and women's golf, and cross country and track and field teams. White is also in charge of the department's community service program and works with the Student-Athlete Advisory Committee (SAAC).

Prior to coming to SDSU, White was an academic coordinator at her alma mater Utah State University for six years (1994-2000). She started off her career as an interim academic coordinator at Utah State in 1994 right after graduation, and then was hired as a full-time academic coordinator in 1995. With the Aggies, she served as an advisor for the football, men's basketball, women's soccer, women's volleyball, men's golf, softball, gymnastics, men's and women's tennis, and track and field teams.

White earned her first degree from Utah State in liberal arts and science, and later went on to earn a second bachelor's degree in business. She received her master's degree in educational leadership, with an emphasis in student affairs, from San Diego State in 2007, and was tabbed the College of Education's outstanding graduate student. White finished her Doctorate of Education (Ed.D) in 2011, completing her dissertation on "Transfer Shock and the Student-Athlete."

Born in Wethersfield, England, White enjoys boxing, crocheting and scrapbooking. She also is a member of the National Association of Academic Advisors for Athletics, is a lifetime member of the SDSU alumni association and is an "Aztec for Life."



QUEENIE SORIANO

Athletic Trainer
Eighth Year at San Diego State
San Diego State (2004)
New Mexico (2006)

Queenie Soriano is in her eighth year as an athletic trainer at San Diego State. Soriano works directly with the women's basketball team, as well as the women's golf program.

As the team's head athletic trainer, her primary responsibility is the overall health of the student-athletes,

working closely with a team of physicians and other athletic trainers on staff to provide the best quality care. In addition, Soriano has state-of-the-art equipment at her disposal, including a SWIM-Ex Unit and Alter G anti-gravity treadmill to rehabilitate injuries and return the student-athletes to the court better than before.

A graduate of San Diego State, Soriano received her bachelor of science degree in kinesiology with an emphasis in athletic training in 2004. During her undergraduate studies, she worked as a student athletic trainer for the Aztec football, women's tennis, women's soccer and water polo teams and became certified by the National Athletic Trainers Association in 2004.

Prior to her return to Montezuma Mesa, Soriano spent seven years at New Mexico, including the last five as an assistant athletic trainer after receiving her master's degree in sports administration from the school in 2006.

Born in Manila, Philippines, Soriano prepped at Mount Miguel High School in nearby Spring Valley, where she competed for the basketball and volleyball teams. Soriano and her wife, Sarah, live in La Mesa, Calif., with their daughter, Brooklyn.



ANNE SHADLE

Administrative Assistant Third Year at San Diego State Nebraska (2006) Missouri (2011, 2013)

Anne Shadle is in her third year as the administrative assistant for the San Diego State women's basketball team. In her position, Shadle handles the daily operations and

administrative duties of the team, helping the staff organize daily schedules, travel and budget. She also works closely with members of the Full Court Press booster club by organizing and running the club's events.

At Missouri, Shadle completed a Master of Education in counseling psychology in 2011 and a Doctor of Philosophy in health education in 2013. Shadle has taught multiple courses at both Missouri and within the San Diego community college system on exercise science, gender issues in sports and sport psychology. She is the author or co-author of 12 articles or book chapters.

Shadle has served as a volunteer track and field and cross country coach at the Missouri and Nebraska. From 2014-15, she was also a guide runner for the USOC Paralympics. A decorated track and field athlete at Nebraska from 2002-05, Shadle was a two-time All-American and NCAA Champion in the mile and 1,500-meters while attending Nebraska. She was also a five-time USATF National Team Championships qualifier and a 2008 Olympic Trials semifinalist in the 1,500-meters.

Shadle is a member of several professional organizations including Yoga Alliance; Yoga Journal Teachers; Bigger, Faster, Stronger; Preventative Health Society, USA Track and Field Sport Psychology Committee; National Association of Collegiate Women Athletics Administrators (NACWAA); Women's Intersport Network; Wakonse; Friends of Positive Psychology; Association for Applied Sport Psychology; USA Track and Field Athlete Advisory Committee.





2017-18 Mountain West All-Academic Team

As a Freshman (2017-18)


Appeared in 29 games off the bench during her freshman campaign, averaging 16.6 minutes per game ... Averaged 4.6 points, 1.8 rebounds and 1.6 assists per game ... Had her best game of the season against Hope International (12-10-17) with season-highs in points (20 on 9-for-13 shooting), rebounds (8), assists (7) and steals (4) in just 22 minutes ... Had 10 points against Fresno State (2-7-18) on 4-for-8 shooting ... Had seven points and five assists against New Mexico (1-20-18) ... Was third on team in assists (47) and fourth in steals (22) ... Played at least 13 minutes in all but three games ... Named SDSU scholar-athlete and to the Mountain West All-Academic Team.

At Juanita High School

A three-star recruit ranked No. 22 among point guards in her class according to ESPN with a 90 scouts grade ... Finished her four-year career at Juanita High as the program's all-time leading scorer with 1,835 career points, leading the team in scoring each season ... As a senior, was a first-team All-3A/2A KingCo Conference honoree, her fourth consecutive all-conference honor, and was a *Seattle Times* Class 3A first team pick following career-high tallies in points (22.5), assists (3.3), rebounds (4.1) and steals (4.7) ... A 2016 All-USA Western Washington Preseason Girls Basketball Team honorable mention and KingCo 3A/2A First Team pick after recording 20.0 points per game ... Named to the 2015 All-USA Western Washington Preseason Girls Basketball first team and captured KingCo 2A/3A Co-MVP and Defensive Player of the Year accolades as a sophomore ... Collected All-KingCo 2A/3A first-team honors her freshman year.

Personal

Téa Adams was born in Kirkland, Wash., to Erika and Sam Adams ... Sam was a three-year starter on Texas A&M's football team and a member of the Aggies' track team, getting inducted into the school's Hall of Fame in 2001 ... Sam, a three-time Pro Bowl defensive tackle, was a first-round pick of the Seattle Seahawks in 1994, for whom he played six seasons, and also played for Baltimore, Oakland, Buffalo, Cincinnati and Denver, winning two AFC Championships and Super Bowl XXXV with the Ravens ... Adams has two brothers, Terin and Sam ... Majoring in business.





ADAMS ⁴	' CAREER	R STATISTI	CS														
Year	GP-GS	MIN-AVG	FG-A	PCT	3P-A	PCT	FT-A	PCT	REB	AVG	PF-FO	A	TO	BLK	STL	PTS	AVG
2017-18	29-0	482-16.7	51-182	.280	6-45	.133	26-39	.667	53	1.8	48-1	47	41	4	22	134	4.6
Totals	29-0	482-16.7	51-182	.280	6-45	.133	26-39	.667	53	1.8	48-1	47	41	4	22	134	4.6

GETTING TO KNOW TÉA ADAMS

Favorite TV Show: Gossip Girl

Best Basketball Memory: Meeting my friends for life

Player I model my game after: LeBron James

Favorite class at SDSU: International Security & Conflict Resolution 200

Favorite place to eat on campus: Farmers Market on Thursdays

Favorite thing about playing at SDSU: Playing with my teammates

Favorite place in San Diego: Coronado

Favorite spot on campus: The fountain in the Mediterranean Garden

What I wanted to do when I grew up: Make money

In the next five years, I want to: Travel the world and begin a successful career

My personal motto: Life goes on

If I could see anyone in concert, past or present, I'd see: . Prince

Funniest person or people on the team: Monique Terry, Sophia Ramos and Kennedi Villa

Music that always pumps me up: Gunna

What do you want to add to your game? An improved jump shot

Teammate who will surprise people this year:

Sophia Ramos

Three words to describe you: Peace, Love, Light

Your hidden talent: Sleeping

Advice to incoming freshmen: Growing up sucks. Lean on the people you love.

Best memory from this past summer: Being around all my friends from the different SDSU sports teams





As a Freshman (2017-18)

Appeared in nine games off the bench, totaling 46 minutes ... Averaged 1.8 points and 1.6 rebounds per game ... Was 7-for-16 (.438) from the field ... Totaled season-highs in points (6), rebounds (5) and minutes (15) against Hope International (12-10-17) ... Hit first career three-pointer at Wyoming (2-14-18).

At Valley Vista High School

A four-star recruit ranked No. 119 by Prospects Nation at Valley Vista High (Surprise, Ariz.) . . . Invited to the 2016 Women's U17 World Championships team trials . . . Averaged nearly a double-double over her four-year varsity career (12.9 PPG, 9.8 RPG) . . . Her senior season, helped Valley Vista to a state title, the school's first, after averaging 12.1 points and 8.8 rebounds per game, both team highs . . . Competed in the 2017 Arizona Girls High School Basketball All-Star game . . . Was a 2016-17 All-West Valley Preps first team pick for the third-straight year after earning Girls Basketball Player of the Year runner-up nods each of the previous two seasons . . . Also a two-time (2013-14, 2015-16) Sports360AZ All-Academic Girls Basketball Team honorable mention.

Personal

Kiara Edwards was born in Fresno, Calif., to Stephanie and Demetrius Edwards ... Demetrius was a threeyear letterwinner at defensive tackle for Fresno State ... Also has a brother, Demetrius Jr. ... Uncle Johnny McWilliams played five seasons in the NFL after playing for USC ... Majoring in journalism at SDSU with plans of working in broadcasting.





EDWARD	DWARDS' CAREER STATISTICS																
Year	GP-GS	MIN-AVG	FG-A	PCT	3P-A	PCT	FT-A	PCT	REB	AVG	PF-FO	Α	TO	BLK	STL	PTS	AVG
2017-18	9-0	46-5.1	7-16	.438	1-3	.333	1-2	.500	14	1.6	2-0	0	7	0	1	16	1.8
Totals	9-0	46-5.1	7-16	.438	1-3	.333	1-2	.500	14	1.6	2-0	0	7	0	1	16	1.8

GETTING TO KNOW KIARA EDWARDS

Favorite TV Show:

Best Basketball Memory:

Winning the state championship my senior year in high school

Player I model my game after:

Blake Griffin

Favorite class at SDSU:

African American Studies

Most memorable community service project:

All the wonderful elementary and middle school kids we visited last year and then seeing them at our games.

Favorite thing about playing at SDSU:

The people who surround me on a daily basis

What I wanted to do when I grew up: Be a sports broadcaster or have my own TV show

In the next five years, I want to: Have some internships, graduate college and start my dream job of being a broadcaster for ESPN

My personal motto:

Never fall, just trip

If I could see anyone in concert, past or present, I'd see:

Tupac

Funniest person or people on the team: Téa Adams

Music that always pumps me up:

Lil Baby and Gunna

What do you want to add to your game? Improved perimeter shooting and attacking the basket more

Teammate who will surprise people this year:

Kennedi Villa

Three words to describe you:

Unique, loyal and blessed

Your hidden talent:

Singing

Advice to incoming freshmen:

Just have fun and take your time to enjoy it because it does fly by!

Best memory from this past summer:

Meeting my lifelong friends and teammates that I truly love







Center • 6-6 RS Sophomore Lagos, Nigeria Potter's House Christian Academ

SAN DIEU.

EKWEDIKE'S CAREER HIGHS

8, vs. Nevada (3-5-18) **Points** Rebounds

7, at UNLV (2-17-18)
2, vs. Hope International (12-10-17)
2, vs. UC Irvine (12-8-17) Assists Steals Blocks 2, vs. UC Irvine (12-8-17) 4, vs. Nevada (3-5-18) 5, Three times, Last: vs. Nevada (3-5-18) N/A **Field Goals**

Field Goal Attempts 3-Point Field Goals **3-Point Field Goal Attempts** N/A

Free Throws 2, at Nevada (3-2-18) 4, at Nevada (3-2-18) Free Throw Attempts 15, at UNLV (2-17-18) Minutes

CAREER NUMBERS	16-17	17-18	TOTAL
Double-figure scoring games	0	0	0
Double-figure rebounding games	0	0	0
Double-doubles	0	0	0
Led SDSU in scoring	0	0	0
Led SDSU in rebounding	0	0	0
Led SDSU in assists	0	0	0
Led SDSU in steals	0	0	0
Led SDSU in blocks	0	2	2

As a Redshirt Freshman (2017-18)

Appeared in 22 games, while making one start ... In 7.2 minutes per game, averaged 2.2 points and 2.5 rebounds ... Was 23-for-44 from the field (.523) ... Had career-high eight points on 4-for-5 shooting against Nevada in Mountain West Tournament (3-5-18) ... Earned start against Santa Clara and scored four points and grabbed four rebounds in season-high 15 minutes ... Had six points and career-high seven rebounds (four offensive) at UNLV (2-17-18) ... Had five points, two blocks and two steals against UC Irvine (12-8-17) ... Named SDSU scholar-athlete.

As a Freshman (2016-17)

Played in the first nine games of the year before suffering a season-ending knee injury on Dec. 11 against UC Santa Barbara ... Averaged 1.9 points and 1.2 rebounds in 7.0 minutes per game ... Logged double-digit minutes three times, spending a season-high 12 minutes on the floor in the Seton Hall Thanksgiving Classic finale, a win over Central Connecticut (11-27-16) ... Knocked down a pair of field goals three times, going 2-for-4 for five points in a win against San Diego Christian (11-14-16) ... Pulled down a trio of rebounds twice: at San Diego (11-17-16) and UC Davis (12-2-16) ... SDSU Scholar-Athlete honoree.

At Potter's House Christian Academy (Fla.)

A native of Lagos, Nigeria, who competed for three years as a prep at Potter's House Christian Academy in Jacksonville, Fla. ... Was a member of two state championship teams and helped the Lions secure a national title in the National Christian School Athletic Association tournament as junior ... Averaged 3.8 points, 7.3 rebounds and 2.5 blocks during the 2014-15 campaign, posting four or more rejections in eight different games, according to *MaxPreps* ... Was named her squad's most improved player ... Received a scouts grade of 89 and was rated a three-star recruit by espnW ... Also drew interest from Virginia Tech, East Carolina, Prairie View A&M and Maryland-Eastern Shore during the recruiting process ... National Honor Society member and Good Citizenships award recipient.

Personal

Naomi Kelechi Ekwedike was born in Lagos, Nigeria ... Parents are Raymond and Bukola Ekwedike ... Has an aunt who played for the Nigerian national soccer team ... Majoring in business administration with a concentration in human resources at SDSU.





EKWED	IKE'S CA	REER STAT	ISTICS														
Year	GP-GS	MIN-AVG	FG-A	PCT	3P-A	PCT	FT-A	PCT	REB	AVG	PF-FO	Α	TO	BLK	STL	PTS	AVG
2016-17	9-0	63-7.0	8-19	.421	0-0	.000	1-3	.333	11	1.2	10-0	0	13	0	0	17	1.9
2017-18	22-1	158-7.2	23-44	.523	0-0	.000	3-11	.273	54	2.5	28-1	6	16	5	3	49	2.2
Totals	31-1	221-7.1	31-63	.429	0-0	.000	4-14	.286	65	2.1	38-1	6	29	5	3	66	2.1

GETTING TO KNOW NAOMI EKWEDIKE

Favorite TV Show: Bones

Best Basketball Memory: Loli Gomez being awarded a scholarship

Player I model my game after: Shaquille O'Neal

Favorite class at SDSU: Math 120

Most memorable community service project: Toy Drive at the Rock Church

Favorite thing to eat on campus: Chipotle

Favorite thing about playing at SDSU: Our team's togetherness

Favorite place in San Diego: Any movie theater

Favorite spot on campus: The JAM Center

What I wanted to do when I grew up: Be a human resources manager

In the next five years, I want to: Be a working professional and starting my own family

My personal motto: You are here for a reason

If I could see anyone in concert, past or present, I'd see:
Rihanna

The funniest person or people on the team: Monique Terry

Music that always pumps me up: Anything by Gunna

What do you want to add to your game?
Better ball-handling

Teammate who will surprise people this year:

. Téa Adams

Three words to describe you: Strong, beautiful and caring

Your hidden talent: Dancing

Advice to incoming freshmen: Stay strong and be yourself

Best memory from this past summer: Seeing my entire family in Texas



Loli GOMEZ



Guard • 5-10 Senior Huntington Beach, Calif. Edison HS

AN DIEGO STATE

GOMEZ'S CAREER HIGHS

Points

Minutes

5, vs. San Francisco State (1-29-15) 1, Twice, Last: vs. Hope International Rebounds Assists Steals Blocks N/AField Goals 2, vs. San Francisco State (1-29-15)

6, vs. San Francisco State (1-29-15)*

TOTAL

Field Goal Attempts 3, vs. vs. San Francisco State (1-29-15)*

3-Point Field Goals

2, vs. San Francisco State (1-29-15)* 2, vs. San Francisco State (1-29-15)* 5, vs. San Francisco State (1-29-15)* **3-Point Field Goal Attempts** Free Throws **Free Throw Attempts** 3, vs. Tulane (11-25-17)

* at CSU San Bernardino

CAREER NUMBERS (at SDSU)

17-18 Double-figure scoring games Double-figure rebounding games Double-doubles Led SDSU in scoring Led SDSU in rebounding Led SDSU in assists Led SDSU in steals 0 Led SDSU in blocks

As a Junior (2017-18)

Appeared in eight games, totaling 11 minutes \dots Had an assist against Hope International (12-10-17) \dots Had an offensive rebound at Nevada (3-2-18).

At Cal State San Bernardino (2014-15)

Appeared in eight games during the 2014-15 season as a true freshman at Cal State San Bernardino, averaging 3.8 minutes per game ... Scored a season-high six points against San Francisco State, going 2-for-3 with a pair of free throws, both of which were season bests.

At Edison High School (2014-15)

Four-year varsity letterwinner at Edison High ... Helped her team as a freshman win the CIF Division I championship ... Team reached the CIF semis her sophomore year and the quarterfinals in both her junior and senior seasons ... A three-time all-league selection with first-team honors her junior and senior seasons ... Nominated her senior year for the National Society of High School Scholars.

Personal

Dolores Gomez was born in South Bronx, N.Y. to Wanda and Ismael Gomez ... One of five children, including older sister Geena, who played for the Aztecs from 2015-18 ... Majoring in business with aspirations of working in real estate or marketing after graduation.





GOMEZ'S	GOMEZ'S CAREER STATISTICS * at CSU San Bernar															ernardino	
Year	GP-GS	MIN-AVG	FG-A	PCT	3P-A	PCT	FT-A	PCT	REB	AVG	PF-FO	Α	TO	BLK	STL	PTS	AVG
2014-15*	8-0	30.3.8	3-10	.300	0-5	.000	2-5	.400	8	1.0	4-0	2	1	0	0	8	1.0
2017-18	8-0	11-1.4	0-1	.000	0-0	.000	0-0	.000	1	0.1	1-0	1	3	0	0	0	0.0
SDSU Totals	8-0	11-1.4	0-1	.000	0-0	.000	0-0	.000	1	0.1	1-0	1	3	0	0	0	0.0
Career Totals	16-0	41-2.6	3-11	.272	0-5	.000	2-5	.400	9	0.6	5-0	3	4	0	0	8	0.5

GETTING TO KNOW LOLI GOMEZ

Best Basketball Memory: Playing vs. Central Michigan in the Bahamas in 2017

Player I model my game after: Myself

Favorite class at SDSU:

Philosophy of Race, Racism and Reparations

Most memorable community service project: Playing basketball with kids at all the different elementary schools we have visited

Favorite thing to eat on campus: Shakesmart & Epic Wings 'N Things

Favorite thing about playing at SDSU: The diversity of the community

Favorite place in San Diego: La Jolla

Favorite spot on campus: Scripps Cottage

What I wanted to do when I grew up: Be a millionaire

My personal motto:

Pain is temporary, pride is forever

If I could see anyone in concert, past or present, I'd see: Michael Jackson

Funniest person or people on the team: Naomi Ekwedike

Music that always pumps me up: Jhene Aiko, YG & Tupac

What do you want to add to your game? Finishing around the basket

Teammate who will surprise people this year:

Baylee Vanderdoes

Three words to describe you: Resilient, dedicated and genuine

Your hidden talent:

I can sing

Advice to incoming freshmen:

Enjoy your time in college. It goes by super fast. Experience things that you may not usually and have no regrets.

Best memory from this past summer: Being able to mentor and spend time with young kids while working at the YMCA in La Jolla







Malik Award Winner (Fall 2017) Three-time Mountain West Scholar-Athlete (2016-18) Three-time Mountain West All-Academic Team (2015-18)

As a Junior (2017-18)

Appeared in 28 games while making 20 starts ... Averaged career-highs in points (2.3), rebounds (2.3) and minutes per game (13.8) ... Shot 61.7 percent from the floor (29-for-47) on the season and 63.6 percent (21-for-33) in conference play ... Second on the team with 11 blocks ... Posted career-high in points (11 on 5-for-6 shooting) and rebounds (6) against San José State (2-24-18) ... Had four games with two blocks... Received Malik Award for having 4.0 GPA in the 2017 fall semester ... A Mountain West and SDSU scholarathlete who also earned a MW All-Academic Team distinction.

As a Sophomore (2016-17)

Played in 28 games, starting the final seven contests of the year ... Logged 20 or more minutes in four games, including a season-high 25 against UC Santa Barbara (12-11-16), while averaging 11.5 minutes per game ... Tied for the team lead with nine blocks, getting two in three games ... Posted 49 points and 61 rebounds with six assists and four steals ... Recorded a season-best six points in a win against Utah State (2-15-17) ... Grabbed five rebounds three times for a season high ... Dished out a pair of assists in a home victory vs. Boise State (1-7-17) ... Posted five points each in wins against Nevada (1-4-17) and at Cal State Fullerton (12-22-16) ... Notched two-or-more points in seven consecutive games to end conference play ... A Mountain West and SDSU scholar-athlete who also earned MW all-academic team distinction.

As a Freshman (2015-16)

Appeared in 18 games as a reserve during her freshman campaign before suffering a season-ending knee injury at Air Force (2-13-16) ... Finished with a combined 10 points, 16 rebounds and four steals in 118 minutes of action ... Recorded her first collegiate basket in the season opener at Long Beach State (11-13-15) ... Grabbed a career-high three rebounds and came up with one steal in a season-high 15 minutes vs. UC Riverside (11-16-15) ... Also posted identical totals in the Aztecs' non-conference finale against San Diego Christian (12-21-15) ... Received Mountain West scholar-athlete recognition and earned a spot on the league's all-academic team.

Prior to SDSU

Gained extensive experience as a six-year member off the Ros Casares Valencia club program in her home town of Valencia, Spain ... Team was Spanish U16 champions in 2012-13 ... Averaged 13.0 points, 9.0 rebounds and 3.0 assists, leading her squad to an undefeated regular season as a prep senior in 2014-15



... Earned most valuable player honors after Ros Casares captured the Comunidad Valenciana U18 Regional Championships in April 2015 ... Was also named MVP at the MHL Tournament in Zaragoza, Spain, after club finished in first place ... Competed for Valenica BC at the Spanish club national championships in May, helping her team to a group title and a spot in the quarterfinals ... Averaged a double-double with 15.0 points and 10 rebounds while shooting 50.0 percent (28-56) from the floor in five games ... Received an invitation to training camp for the Spanish U18 national team in July ... Graduated from Parque Colegio Santa Ana High School.

Personal

Has one sister, Sandra who played professional basketball in Spain for El Pilar ... Lists Zach Randolph as her favorite NBA player ... Majoring in aerospace engineering.



GÓMEZ	GÓMEZ FERRER'S CAREER STATISTICS																
Year	GP-GS	MIN-AVG	FG-A	PCT	3P-A	PCT	FT-A	PCT	REB	AVG	PF-FO	Α	TO	BLK	STL	PTS	AVG
2015-16	18-0	118-6.6	5-12	.417	0-0	.000	0-12	.000	16	0.9	18-0	2	5	1	4	10	0.6
2016-17	28-7	322-11.5	18-34	.529	0-0	.000	13-27	.481	61	2.2	34-0	6	17	9	4	49	1.8
2017-18	28-20	386-13.8	29-47	.617	0-0	.000	5-11	.455	65	40	47-2	8	17	11	8	63	2.3
Totals	74-27	826-11.2	52-93	.559	0-0	.000	18-50	.360	142	1.9	99-2	16	39	21	16	122	1.6

GETTING TO KNOW ARANTXA GÓMEZ FERRER

Favorite TV Show:

Prison Break

Best Basketball Memory:

Taking second place in the Spanish National Tournament in 2011

Player I model my game after: Marc Gasol

Favorite class at SDSU:

Any math-related class. Currently, Low-Speed Aerodynamics

Most memorable community service project: Shop with a Jock

Favorite thing to eat on campus: The Habit Burger Grill

Favorite thing about playing at SDSU: My teammates

Favorite place in San Diego: Ocean Beach Dog Beach

Favorite spot on campus: Trader Joe's cheese aisle

What I wanted to do when I grew up: Astronaut

In the next five years, I want to: Work at NASA

My personal motto:

Dreams don't work unless you do

If I could see anyone in concert, past or present, I'd see:

Ed Sheeran... again!

Funniest person or people on the team: Monique Terry

Music that always pumps me up: Any Spanish song

What do you want to add to your game? Shooting threes

Teammate who will surprise people this year:

Sophia Ramos

Three words to describe you: Bubbly, cheerful optimistic

Your hidden talent: I can play the saxophone

Best memory from this past summer: Seeing Ed Sheeran in concert



Abby LOWE



Guard • 5-11 Junior Stockport, England Barking Abbey Academy

SAN DIEGO STAT

LOWE'S CAREER HIGHS

7, at UC Davis (12-2-16) 3, vs. Tulane (11-25-17) **Points** Rebounds

1, vs. Hope International (12-10-17) **Assists**

2, at Nevada (3-2-18) Steals 1, at San Diego (11-20-16)
2, vs. Tulane (11-25-17)
4, vs. San Diego Christian (11-14-16)
1, vs. Tulane (11-25-17) Blocks **Field Goals**

Field Goal Attempts 3-Point Field Goals **3-Point Field Goal Attempts** 2, vs. Tulane (11-25-17) Free Throws 2, vs. Air Force (2-21-18)

2, Two times, Last: vs. Air Force (2-21-18) 13, vs. Air Force (2-3-18) Free Throw Attempts

Minutes

CAREER NUMBERS	16-17	17-18	TOTAL
Double-figure scoring games	0	0	0
Double-figure rebounding games	0	0	0
Double-doubles	0	0	0
Led SDSU in scoring	0	0	0
Led SDSU in rebounding	0	0	0
Led SDSU in assists	0	0	0
Led SDSU in steals	0	1	1
Led SDSU in blocks	0	0	0

Mountain West All-Academic Team Selection (2017-18)

As a Sophomore (2017-18)

Appeared in 14 games, totaling 67 minutes ... Had 13 points on 5-12 shooting ... Was 1-4 from three-point territory and 2-4 from the free-throw line ... Had five points and three rebounds in 12 minutes against Tulane (11-25-17) ... Had career-high two steals at Nevada (3-2-18) ... Played career-high 13 minutes vs. Air Force (2-3-18) ... Garnered MW all-academic team and SDSU scholar-athlete distinction.

As a Freshman (2016-17)

Made 15 appearances, finishing the year with 18 points, 10 rebounds and a pair of assists in 79 minutes (5.3/gm) ... Saw action in the first eight games of the season ... At UC Davis (12-2-16), was 2-for-3 with a long ball for seven points ... Grabbed a trio of boards each in games against San Diego Christian (11-14-16) and UC Riverside (11-11-16) ... Season-high 12 minutes logged against Biola (12-28-16) and at the Highlanders ... Garnered MW all-academic team and SDSU scholar-athlete distinction.

Prior to SDSU

Brings international experience to The Mesa after competing for two years at Barking Abbey Academy in London, England ... Helped the Crusaders capture the first-ever Women's Elite Academy Basketball League title in 2016 ... Also earned a silver medal for the U16 squad representing England at the European Championships in 2014.

Personal

Abigail Lowe was born in Stockport, England ... Parents are Danny and Julie Lowe ... Majoring in business administration.





LOWE'S	CAREER	STATISTIC	CS														
Year	GP-GS	MIN-AVG	FG-A	PCT	3P-A	PCT	FT-A	PCT	REB	AVG	PF-FO	Α	TO	BLK	STL	PTS	AVG
2016-17	15-0	79-5.3	6-19	.316	1-6	.167	57	.714	10	0.7	12-0	2	8	1	0	18	1.2
2017-18	14-0	67-4.8	5-12	.417	1-4	.250	2-4	.500	5	.4	7-0	1	6	0	3	13	0.9
Totals	29-0	146-5.0	11-31	.355	2-10	.200	7-11	.636	15	.5	19-0	3	14	1	3	31	1.1

GETTING TO KNOW ABBY LOWE

Favorite TV show:

Friends

Best Basketball Memory:

Getting promoted to Division A with England's U16 national team

Player I model my game after:

Johannah Leedham

Favorite class at SDSU:

Management 350

Most memorable community service project:

When we read stories to children at a local library

Favorite thing to eat on campus: Chipotle

Favorite thing about playing at SDSU: My teammates

Favorite place in San Diego: Pacific Beach

Favorite spot on campus:

The turtle pond

What I wanted to do when I grew up: Manage my own brand

In the next five years, I want to:

Have a master's degree and have traveled to Asia and South America

My personal motto:

You'll never know until you try

If I could see anyone in concert, past or present, I'd see:

Eminem

Funniest person or people on the team: Téa Adams

Music that always pumps me up: Anything by Eminem

What do you want to add to your game? Handles

Teammate who will surprise people this year:

Baylee Vanderdoes

Three words to describe you: Conscientious, sarcastic and observant

Your hidden talent:

I speak French

Advice to incoming freshmen:

Manage your time well!



1 O Najé MURRAY



Guard • 5-6 Sophomore Stockton, Calif. Saint Mary's HS

MURRAY'S CAREER HIGHS

Points 29, vs. New Mexico (1-20-18) 8, at Nevada (3-2-18) Rebounds Assists 8, vs. San José State (2-24-18) 4, Twice, Last: vs. Air Force (2-21-18) Steals 1, Three times, Last: vs. Nevada (2-10-18)
11, vs. New Mexico (1-20-18) Blocks Field Goals 18, vs. New Mexico (1-20-18) **Field Goal Attempts 3-Point Field Goals** 7, vs. New Mexico (1-20-18) **3-Point Field Goal Attempts** 13, vs. New Mexico (1-20-18) 6, vs. Central Michigan (11-24-17) 6, vs. Central Michigan (11-24-17) Free Throws Free Throw Attempts 37, at Boise State (2-27-18) Minutes

CAREER NUMBERS	17-18	TOTAL
Double-figure scoring games	16	16
Double-figure rebounding games	0	0
Double-doubles	0	0
Led SDSU in scoring	1	1
Led SDSU in rebounding	4	4
Led SDSU in assists	1	1
Led SDSU in steals	11	11
Led SDSU in blocks	1	1



Mountain West All-Freshman Team (2017-18)

As a Freshman (2017-18)

Named to the Mountain West All-Freshman Team ... Led all freshmen in the Mountain West with 1.8 three-point field-goals per game ... Was fourth in the MW in scoring among freshmen ... Appeared in all 30 games and made 16 starts ... Was third on the team in scoring (9.3) ... Second on the team in steals (30) and three-point field goals (53)... Scored in double-digits in eight of her first 11 games ... Averaged 22.2 minutes per game and 25 per game in MW play ... Was 78.4 percent from the free-throw line (29-37)... Scored in double-digits 16 times ... Had seven three-pointers and scored 29 points against New Mexico (1-20-18). The seven three-pointers were tied for the second most in a game in Aztec history ... Had eight assists against San José State (2-24-18) ... Had eight rebounds at Nevada (3-2-18) ... Had back-to-back games with four steals against UNLV (2-17-18) and Air Force (2-21-18) ... Scored 14 points in her collegiate debut vs. Presbyterian (11-10-17).

At Saint Mary's High School

Ranked 30th among guards in her class, earned three stars and a 90 scouts grade by *ESPNW* as a three-year letterwinner at perennial national powerhouse Saint Mary's (Stockton, Calif.) under head coach Tom Gonsalves ... Reached the 1,000-career-point mark as a senior en route to a spot on the *NorCal Sports TV* Girls West All-Star roster alongside classmate Kennedi Villa ... As a junior, named to the Cal-Hi Sports All-State Underclass Junior First Team after averaging 12.9 points and 2.76 steals per game when the Rams were ranked No. 1 in the nation for part of the year ... Cal-Hi Sports All-State Underclass Sophomore First Team honoree with 9.1 points and 2.5 steals per game as Saint Mary's won the CIF Open Division state title ... All-Sac-Joaquin Section Tri-City Athletic League Second Team pick as a freshman after knocking down 8.2 points, 2.7 rebounds, 2.7 steals and 2.1 assists per game.

Personal

Najé Murray was born in Hayward, Calif. ... Parents are Douglas and Natalia Murray ... Has a younger brother named Nicolas ... Douglas played football at Hayward (now Cal State East Bay) ... Majoring in criminal justice and hopes to become a profiler in the FBI.





MURRA	Y'S CAR	EER STATI	STICS														
Year	GP-GS	MIN-AVG	FG-A	PCT	3P-A	PCT	FT-A	PCT	REB	AVG	PF-FO	A	TO	BLK	STL	PTS	AVG
2017-18	30-16	667-22.2	99-279	.355	53-157	.338	29-37	.784	88	2.9	70-2	37	49	3	30	280	9.3
Totals	30-16	667-22.2	99-279	.355	53-157	.338	29-37	.784	88	2.9	70-2	37	49	3	30	280	9.3

GETTING TO KNOW NAJÉ MURRAY

Favorite TV show:

The 100

Best basketball memory:

Winning the state championship in high school and going to the Bahamas for the Junkanoo Jamlast season

Player I model my game after: Kobe Bryant

Favorite class at SDSU: Philosophy

Favorite thing to eat on campus: Rubio's

Favorite place in San Diego: Sunset Cliffs

Favorite spot on campus:

The sitting area in front of Hepner Hall

What I wanted to be when I grew up: A coach

In the next five years, I want to:

Have my degree, have started my career and live close to my mom

My personal motto:

She believed she could, so she did

If I could see anyone in concert, past or present, I'd see:

Michael Jackson

Funniest person or people on the team: Kiara Edwards and Téa Adams

What do you want to add to your game? Jumpers inside the arc and becoming a better leader

Music that always pumps me up: Whatever I'm feeling that day, but Drake is consistent

Teammates who will surprise people this

Mallory Adams and Baylee Vanderdoes

Three words to describe you: Compassionate, committed and sincere

Your hidden talent:

Surfing

Advice to incoming freshmen:

Remember you're here because you are supposed to he

Best memory from this past summer:

Getting coffee with my teammates after morning workouts





2017-18 Mountain West All-Academic Team

As a Sophomore (2017-18)

Limited to 10 games due to injury... Scored in four games, totaling 10 points on 4-for-5 shooting ... Had season-highs in points (4) and rebounds (3) at Arizona (12-3-17) ... Had career-high two blocks vs. Hope International (12-10-17).

As a Freshman (2016-17)

Appeared in 28 of the Aztecs' 30 games, making 10 starts ... Started 10 of 11 games between Nov. 27 and Jan. 14, including four of five to open conference play ... Second among freshmen in scoring (2.7/gm), rebounding (2.0/gm), assists (0.1/gm) and steals (0.25/gm) ... Best offensive output came in a win against Biola (12-28-16), shooting 4-for-6 for eight points and grabbing three offensive boards in a season-high 23 minutes ... Pulled down a season-best five rebounds in the game prior at Cal State Fullerton (12-22-16) ... Dished out two of three assists on the year in the final game of the Seton Hall Thanksgiving Classic, a win over Central Connecticut (11-27-16) ... Logged double-digit minutes in 19 games, playing 20-or-more minutes in four straight games from Dec. 28 to Jan. 7 ... Named to the MW all-academic team and earned SDSU scholar-athlete distinction.

At Brennan High School

Graduated from Brennan High School in her hometown of San Antonio, Texas ... A McDonald's All-American nominee who helped her squad to a pair of appearances in the University Interscholastic League (UIL) 4A state tournament ... Was the lone player in District 27-6A to average a double-double during her junior campaign, posting 10.3 points and 10.4 rebounds per game while leading the district with a .540 fieldgoal percentage ... Was named the District 27-6A defensive player of the year and garnered all-region accolades ... Also served as team captain and landed on the Northside Independent School District's (NISD) all-tournament team ... Earned a scouts grade of 89 and was rated a three-star recruit by espnW ... Drew interest on the recruiting trail from Utah State, Houston, Tulsa, Western Kentucky, Arkansas State and Denver ... Received District 6A all-academic distinction and was a three-year National Honor Society member.

Personal

Born in Odessa, Texas ... Parents are Steven and Elizabeth Terry ... Enjoys reading, shopping and traveling in her spare time ... Lists New York Knicks center Joakim Noah, Green Bay Packers linebacker Clay Matthews and three-time Naismith Women's College Player of the Year Breanna Stewart as her favorite athletes ... Majoring in geological sciences at SDSU.





TERRY'S	S CAREE	R STATISTI	CS														
Year	GP-GS	MIN-AVG	FG-A	PCT	3P-A	PCT	FT-A	PCT	REB	AVG	PF-FO	Α	TO	BLK	STL	PTS	AVG
2016-17	28-10	344-12.3	33-62	.532	0-3	.000	10-19	.526	57	2.0	38-0	3	16	3	7	76	2.7
2017-18	10-0	62-6.2	4-5	.800	0-0	.000	2-2	1.000	13	1.3	9-0	0	3	2	1	10	1.0
Totals	38-10	406-10.7	37-67	.552	0-3	.000	12-21	.571	70	1.8	47-0	3	19	5	8	86	2.3

GETTING TO KNOW MONIQUE TERRY

Favorite TV show:

The Office

Best basketball memory:

Signing my NLI with San Diego State

Player I model my game after:

Joakim Noah

Favorite class at SDSU:

Oceanography

Most memorable community service project:

Wrapping christmas gifts for children

Favorite thing about playing at SDSU:

My teammates

Favorite thing to eat on campus:

Oggi's

Favorite place in San Diego:

Dog Beach

Favorite spot on campus:

The JAM Center

What I wanted to be when I grew up:

A research meteorologist

In the next five years, I want to:

Have my master's and have started my career

My personal motto:

I'm here for a good time, not a long time

If I could see anyone in concert, past or present, I'd see:

The Weeknd (again)

Funniest person or people on the team:

Téa Adams

Music that always pumps me up:

Hip-hop

What do you want to add to your game?

Three-point shooting

Teammate who will surprise people this

year:

. Sophia Ramos

Three words to describe you:

Determined, motivated and confident

Your hidden talent:

I can juggle

Advice to incoming freshmen:

Be prepared to work

Best memory from this past summer:

Coachella





As a Sophomore (2017-18)

Appeared in all 30 games and made eight starts ... Averaged 3.3 points and 3.8 rebounds per game ... Led the team with 20 blocks ... Second on the team with 55 offensive rebounds... Led the Aztecs in blocks 10 times ... Had career-high 13 rebounds, including 11 offensive boards, vs. Central Michigan (11-24-17) ... Had career-high 13 points on 5-5 shooting at Nevada (3-2-18) ... Had career-high three blocks twice ... Scored 11 points vs. Boise State (1-13-18).

As a Freshman (2016-17)

Appeared in 23 contests with nine starts ... Began collegiate career by starting the season's first eight games ... Led all SDSU freshmen in scoring (3.9/gm), rebounding (2.7/gm), minutes per game (13.6/gm), assists (0.4/gm) and blocks (0.1/gm) ... Became the first Aztec freshman since 2013 to notch a double-double since 2013 with a 10-point, 10-rebound performance against San Diego Christian (11-14-16) in her second collegiate game ... Best offensive performance of the year came in the MW Tournament game against No. 8-seed San José State (3-6-17), a 12-point effort on 5-for-6 shooting in 16 minutes ...Played 20-ormore minutes five times, with 25 minutes logged against Loyola Marymount (11-20-16), during which she grabbed six boards, serving as a season high ... Pulled down five rebounds at Fresno State (2-22-17) ... Dished out a pair of assists in the final game of the Seton Hall Thanksgiving Classic, a win over Central Connecticut (11-27-16).

At Placer High School

A standout player at Placer High School in Auburn, Calif., who won four varsity letters under head coach Tony Camillucci ... Averaged 21.1 points, 11.0 rebounds and 3.6 blocks per game during her senior campaign, earning a spot on the MaxPreps Division IV all-California state second team ... Captured the Pioneer Valley League most valuable player award on two occasions and garnered second-team All-Metro accolades from the Sacramento Bee ... Holds Placer High's single-game record for points scored (41) and blocked shots (11) ... Was rated a three-star recruit by espnW and received a scouts grade of 89 ... Chose the Aztecs over the likes of Oregon State, Fresno State, UNLY, Utah State, East Carolina and Florida Atlantic among others ... Also competed in volleyball as a prep.

Personal

Parents are Eddie and Behia Vanderdoes ... Has one older brother, Eddie, who was a defensive lineman at UCLA and was drafted by the Oakland Raiders ... Grandfather played professional basketball in Germany ... Lists Minnesota Timberwolves guard Derrick Rose as her favorite athlete ... Majoring in history.





VANDE	RDOES' (AREER ST	TATISTICS	5													
Year	GP-GS	MIN-AVG	FG-A	PCT	3P-A	PCT	FT-A	PCT	REB	AVG	PF-FO	Α	TO	BLK	STL	PTS	AVG
2016-17	23-9	312-13.6	33-67	.493	0-0	.000	23-37	.622	61	2.7	43-1	8	20	3	6	89	3.9
2017-18	30-8	500-16.7	33-88	.375	0-1	.000	34-56	.607	115	3.8	53-1	7	30	20	11	100	3.3
Totals	53-17	812-15.3	66-155	.426	0-1	.000	57-93	.613	176	3.3	96-2	15	50	23	17	189	3.6

GETTING TO KNOW BAYLEE VANDERDOES

Favorite TV show:

American Horror Story

Best basketball memory:

Playing in the Bahamas last season

Player I model my game after: My grandpa

Favorite class at SDSU:

Biology

Most memorable community service project:

Helping set up the Christmas toy drive

Favorite thing to eat on campus:

SoCal Chicken or the Broken Yolk

Favorite thing about playing at SDSU: Playing with my teammates

Favorite place in San Diego: The beach

Favorite spot on campus:

Storm Hall

What I wanted to be when I grew up:

Veterinarian

In the next five years, I want to:

Be a social worker

My personal motto:

If it was easy, everybody would do it

If I could see anyone in concert, past or present, I'd see:

Lil Uzi Vert

Funniest person or people on the team:

Téa Adams, Naomi Ekwedike and Monique Terry

Music that always pumps me up:

Anything by Migos

What do you want to add to your game?

Play out the perimeter more

Three words to describe you:

Loud, goofy, funny

Your hidden talent:

Twister

Advice to incoming freshmen:

The game doesn't know your age

Best memory from this past summer:

Getting straight A's in my summer classes





As a Freshman (2017-18 Season)

Appeared in three games before suffering an injury ... Scored one point and dished out one assist in her collegiate debut vs. Presbyterian (11-10-17) ... Had two rebounds vs. Tulane (11-25-17) ... Played season-high six minutes vs. Hope International (12-10-17).

At Saint Mary's High School

A three-star recruit according to ESPN, earning a scouts grade of 88 at Saint Mary's High in Albany, Calif. ... Named to the NorCal Sports TV Girls West All-Star team her senior season alongside classmate Najé Murray ... Also named an All-Bay Area News Group honorable mention that year after pacing Saint Mary's with 1.9 assists per game while ranking second with 10.6 points and 2.7 steals per game ... Saint Mary's advanced to the 2017 CIF Division III Northern regional championship game, finishing the year 22-11 ... As a junior, averaged a team-best 11.3 points per game alongside 5.06 rebounds per game ... Averaged 8.4 points per game to rank second on the team as a sophomore, tacking on 5.3 rebounds per game with 70 total steals and 68 assists.

Personal

Kennedi Villa was born in Oakland, Calif. to Carrie and Joe Villa ... Has one brother, Joe Jr. ... Majoring in communications.





VILLA'S	CAREER	STATISTIC	:S														
Year	GP-GS	MIN-AVG	FG-A	PCT	3P-A	PCT	FT-A	PCT	REB	AVG	PF-FO	Α	TO	BLK	STL	PTS	AVG
2017-18	3-0	13-4.3	0-0	.000	0-0	.000	1-2	.500	3	1.0	1-0	1	0	0	0	1	0.3
Totals	3-0	13-4.3	0-0	.000	0-0	.000	1-2	.500	3	1.0	1-0	1	0	0	0	1	0.3

GETTING TO KNOW KENNEDI VILLA

Favorite TV show:

Fresh Prince of Bel-Air

Best basketball memory:

Senior Night in high school

Favorite class at SDSU:

Rhetoric and Writing Studies 200

Most memorable community service project:

Giving food to the homeless on Thanksgiving

Favorite thing to eat on campus: Rubio's

Favorite thing about playing at SDSU: My teammates

Favorite place in San Diego: The beach

Favorite spot on campus: The JAM Center

What I wanted to be when I grew up: A veterinarian

In the next five years, I want to: Own a home and have a high-paying job

My personal motto:

Failure can be the foundation of success

If I could see anyone in concert, past or present, I'd see:
Drake

Funniest person or people on the team: Téa Adams

Music that always pumps me up: Future

What do you want to add to your game? Improved three-point shooting

Teammate who will surprise people this year:

Mallory Adams

Three words to describe you: Quiet, goofy and optimistic

Your hidden talent: Volleyball

Advice to incoming freshmen:

Embrace what you are good at, and learn to love whatever that is, because it will make things more enjoyable

Best memory from this past summer:

Going to Spain and Italy with Arantxa, Téa and old teammates



3

Mallory ADAMS

Guard/Forward • 6-0 • Freshman Frisco, Texas • Lone Star HS

High School

A four-star recruit according to Prospects Nation, she earned an ESPN scout's grade of 90 as the 14th-ranked wing in her class ... Scored over 2,000 points in high school and was named the Dallas-Fort Worth High School Player of the Year ... Averaged 22.8 points and 10.3 rebounds per game in her senior year, leading Lone Star High School to a 34-5 overall record and a perfect 14-0 in the district ... As a junior, she garnered Texas Association of Basketball Coaches (TABC) and Texas Girls Coaches Association (TGCA) all-state and all-region honors and was the District 13-5A Offensive MVP after averaging 18.9 points and 9.0 rebounds en route to Lone Star's district championship ... She attended Centennial High School her first two years where she was the District 9-5A MVP and a TGCA all-state and TABC all-region honoree ... As a freshman, she was named the 2015 District 9-5A Newcomer of the Year after averaging 18 points and 10 boards per game ... Adams played AAU for Cy-Fair EYB L... She piqued interest from a number of schools, including SMU, Kansas, Alabama, Tulsa, Houston, New Mexico, Rutgers and New Mexico State among others ... Was a member of the National Honor Society.



Personal

Born in Bryant, Ark. ... Parents are Michelle and Gary Adams ... Adams' older sister, McKenzie, was a guard on SMU's women's basketball team ... Her father, Gary, played four years of football at Arkansas and her mother, Michelle, played volleyball at Missouri Southern State ... Her favorite athletes are Kobe Bryant and Skylar Diggins ... Enjoys watching movies, swimming and going to the beach.





GETTING TO KNOW MALLORY ADAMS

Favorite TV show: Keeping up with the Kardashians

Best basketball memory: Signing Day

Player I model my game after: My sister McKenzie Adams (former SMU guard)

Favorite class at SDSU: Psychology

Favorite thing to eat on campus: Shake Smart

Favorite thing about playing at SDSU: The team and all the good times we have off the court

Favorite place in San Diego: The beach

Favorite spot on campus: The turtle pond

What I wanted to be when I grew up: Marine biologist

In the next five years, I want to: Have graduated from college and have started my dream job

My personal motto:

"Whatever you do, do it from the heart, as something done for the Lord and not for people." Colossians 3:23

If I could see anyone in concert, past or present, I'd see:

Michael Jackson or Drake

Funniest person or people on the team: Téa Adams or Baylee Vanderdoes

Music that always pumps me up: Rap

What do you want to add to your game?
Be a more dynamic defender

Teammate who will surprise people this year:

Sophia Ramos

Three words to describe you: Genuine, caring, loyal

Your hidden talent:

I can place a quarter on my elbow and catch it

Advice to incoming freshmen: It gets easier

Best memory from this past summer: Swimming with the seals in La Jolla

Zayn DORNSTAUDER

Center • 6-3 • RS Junior

Regina, Saskatchewan, Canada • Ball State/Hamilton HS

Prior to SDSU

Spent the 2017-18 season as a redshirt at Ball State... Played her first two years at the University of San Francisco ... In her freshman year (2015-16) at San Francisco, Dornstauder appeared in 17 games, averaging 6.8 minutes per game and 2.1 points. She had two games with a career-high eight points and helped the Dons win the WCC Tournament and advance to the NCAA Tournament ... Dornstauder appeared in five games the following season (2016-17), totaling five points.

Prep/International Career

Completed her prep career at Hamilton High in Chandler, Ariz., playing one season for the Huskies ... Helped Hamilton HS finish with a 22-9 overall record and placed fifth in the 2015 Division 1 state championships in 2015 ... Played in the Arizona Senior All-star game to end her high school career ... Played three years at Dr. Martin Leboldus High, in Regina, Saskatchewan, helping them go 77-8 overall and win the 2013 provincial 5A championship ... Played four years for Team Saskatchewan, on the U15 and U17 squads ... In 2014, helped the U17 team finish fourth at the Canadian Women's National



Personal

Born in Prince Albert, Saskatchewan, Canada to Gord Dornstauder and Patty Urbaniak ... Her sister, Quinn, played basketball at Arizona State and left in third place on the school's all-time career block list (138) ... Also has two brothers: Declan and Kaz... Lists her favorite athlete as Allen Iverson ... Enjoys drawing, photography and longboarding ... Is majoring in social work.



GETTING TO KNOW ZAYN DORNSTAUDER

Favorite TV show: Breaking Bad

Best basketball memory:Winning the WCC Championship in 2016 (with

Player I model my game after: Allen Iverson

Favorite class at SDSU:

Most memorable community service project:

Working at the Boys and Girls Club while at Rall State

Favorite thing about playing at SDSU: The close connection amongst our team

What I wanted to be when I grew up: College basketball coach

In the next five years, I want to: Be playing professionally or begin coaching at the collegiate level

If I could see anyone in concert, past or present, I'd see: Chance the Rapper

Funniest person or people on the team: Kiara Edwards

Music that always pumps me up: Nipsey Hussle, 03 Greedo and Snoop Dogg

What do you want to add to your game?
Better ball handling

Teammate who will surprise people this year:

Mallory Adams

Three words to describe you: Positive, considerate, caring

Advice to incoming freshmen:
Focus on what's important. College is supposed to be fun, so have fun, but don't let outside distractions prevent you from doing what you're supposed to do.

Best memory from this past summer: Going to Vegas with my sister for my 21st birthday

DORNSTAUDER'S CAREER STATISTICS (at San Francisco) **GP-GS** MIN-AVG 2015-16 115-6.8 2.0 2016-17 5-0 37-7.4 3-17 .176 0-0 .000 4-7 .571 1.2 11-1 10 6 16-23 Totals 22-0 152-6.9 15-54 .278 0-0 35-1 46

25 Taylor KALMER

Guard • 5-8 • Senior

Chandler, Ariz. • Oregon State/Corona del Sol HS

At Oregon State (2015-18)

Appeared in 80 games as a reserve in her three years at Oregon State... Improved her scoring each season: 2.7 ppg as a freshman, 3.3 ppg as a sophomore an 6.0 ppg as a junior ... As a junior, averaged 17.7 minutes per game and shot 38.4 percent from the floor and 37.2 percent from three-point territory ... Had career-high 19 points on 8-for-10 shooting against San José State (12/10/17)... Helped the Beavers advance to the second weekend of the NCAA Tournament all three years, including a run to the Final Four in 2016 ... Named Oregon State's Most Improved Player after the 2015-16 season ... Three-time Pac-12 Academic Honorable Mention selection.

At Corona del Sol High School

A four-year starter at Corona del Sol High School, Kalmer tallied 1,648 points, 303 assists and 197 steals in her prep career ... A four-time all-city and all-



state selection, Kalmer averaged 20 points as a junior and 18.7 as a senior and helped her team make the playoffs all four years ... McDonald's All-American nominee ... Kalmer was rated the No. 31 point guard nationally by ESPN before signing with Oregon State.

Personal

Born in Plano, Texas to Christi and John Kalmer ... Lists Russell Westbrook as her favorite athlete ... Enjoys hiking, working out, being outdoors, creative designing, crafts and reading ... Majored in merchandising management at Oregon State and hopes to work for Nike when her playing career is over.





GETTING TO KNOW TAYLOR KALMER

Favorite TV show: The Office

Best basketball memory: Traveling to Italy my freshman year

Player I model my game after: Former OSU teammate Jamie Weisner

Favorite class at SDSU: Philosophy

Favorite thing to eat on campus: Shake Smart

Favorite thing about playing at SDSU: Having the ability to work hard on and off the court with my new teammates and coaches while having fun and soaking in the amazing

Favorite place in San Diego: Mission Beach

What I wanted to be when I grew up: Be a professional basketball player

In the next five years, I want to: Travel, play basketball and work for Nike

My personal motto: If you doubt, then do it

If I could see anyone in concert, past or present, I'd see: . The Weeknd

Music that always pumps me up:

What do you want to add to your aame?

More assists

Teammate who will surprise people this year:

They all will

Three words to describe you: Determined, goofy, adventurous

Your hidden talent:

I can eat lemons and limes like they're candy

Best memory from this past summer: Visiting my family in Arizona

KALMER'S CAREER STATISTICS (at Oregon State)

Year	GP-GS	MIN-AVG	FG-A	PCT	3P-A	PCT	FT-A	PCT	REB	AVG	PF-FO	Α	TO	BLK	STL	PTS	AVG
2015-16	24-0	163-6.8	24-70	.343	11-32	.344	6-8	.750	14	0.6	12-0	16	12	0	6	65	2.7
2016-17	24-0	215-9.0	29-69	.420	7-29	.241	14-17	.824	17	0.8	9-0	21	21	0	5	79	3.3
2017-18	32-0	566-17.7	76-198	.384	32-86	.372	7-10	.700	74	2.3	22-0	60	36	1	10	191	6.0
Totals	80-0	944-11.8	129-337	.383	50-147	.340	27-35	.771	105	1.3	43-0	97	69	1	21	335	4.2

Jayden PEREZ

Guard ● 5-8 ● Freshman
Las Cruces. N.M. ● Onate HS

At Onate High School

A three-star recruit according to ESPN, earning a scout's grade of 89 as the 73rd-ranked point guard in her class ... Missed her senior year due to injury, but still amassed 1,586 career points ... As a junior, averaged nearly 20 points with 5.8 rebounds, 2.7 assists and 1.7 steals ... Selected to the 2017 All-U.S.A. New Mexico Girls Basketball Team, she led Onate HS to the Class 6A state tournament, earning Class 6A all-state second-team honors along the wa y... A three-time New Mexico All-State honoree, she played her freshman and sophomore seasons at Las Cruces High, capturing District 3-6A Player of the Year and Class 6A all-state second-team honors each year ... Plays AAU for Team Fusion in El Paso, Texas, under head coach Lee Williams ... A 4.0 student, ranked ninth in her clas s... Also competed for Onate's volleyball team as a junior ... She was also recruited by numerous D-I schools including San Diego, New Mexico, Nebraska, Saint Mary's, UTEP and Long Beach State.



Personal

Parents are Vanessa and Saul Perez... Plans to major in kinesiology as a fitness specialist ... Enjoys spending time with family, cooking and lifting weights ... Favorite athlete is Kelly Oubre Jr. of the Washington Wizards.



GETTING TO KNOW JAYDEN PEREZ

Favorite TV show: Keeping up with the Kardashians

Best basketball memory: Signing my NLI

Player I model my game after: My dad

Favorite class at SDSU: Psychology

Favorite thing to eat on campus: Acai bowls from Shake Smart

Favorite thing about playing at SDSU: The staff

Favorite place in San Diego: Baked Bear at the beach

Favorite spot on campus: The JAM Center

What I wanted to be when I grew up: A singer

In the next five years, I want to: Help this team be the best it can be on and off the floor

My personal motto:

In a world where you can be anything, be kind

If I could see anyone in concert, past or present, I'd see:

Funniest person or people on the team: Monique Terry and Baylee Vanderdoes

Music that always pumps me up:

What do you want to add to your game? Become a better defensive player

Teammate who will surprise people this year:
Mallory Adams

.....

Three words to describe you: Hardworking, positive, happy

Your hidden talent: Baking

Advice to incoming freshmen:

Be yourself, love yourself and never let the low moments bring you down.

Best memory from this past summer: Meeting and getting close to all my teammates!

Sophia **RAMOS**

Guard • 5-9 • Freshman San Antonio, Texas • Incarnate Word HS

At Incarnate Word High School

A four-star recruit according to Prospects Nation ... She scored over 2,000 career points at Incarnate Word High School in San Antonio, where she was a four-time Texas Association of Private and Parochial Schools (TAPPS) All-State and All-District first-team pick ... Two-time Express News Super Team member ... Four-time Express News All-Area Private Schools MVP ... As a senior averaged 22.4 points, 6.2 rebounds, 4.1 assists and 3.7 steals and was named to the TAPPS 6A state all-tournament team ... As a junior, averaged 16.6 points. 8.2 rebounds, 4.2 assists and 2.9 steals per game, leading Incarnate Word to a 27-6 record ... Ramos played AAU for SA Finest and coach Ray Caldwell. The team won the Super 64 National Championship with a buzzer-beater in 2017



Personal

Born in San Antonio to Nicola and Gavino Ramos ... Enjoys swimming, traveling and playing tennis ... Plans to major in kinesiology with hopes of having a career in physical therapy or coaching.



Favorite class at SDSU: Chemistry

> Most memorable community service project:

Going to the Davidson Respite House to work with special needs kids

GETTING TO KNOW SOPHIA RAMOS

Favorite TV show:

winning at the buzzer

Best basketball memory: Coming back from down 20 points in the PBR Super 64 tournament championship and

Player I model my game after: San Antonio native Leslie Vorpahl

Grey's Anatomy

Favorite thing to eat on campus: The Habit Burger Grill

Favorite thing about playing at SDSU: My teammates and the great bonds we've built

Favorite places in San Diego: Mission Beach and La Jolla

What I wanted to be when I grew up: A soccer player

In the next five years, I want to: Be a graduate assistant

My personal motto:

We don't meet people by accident. They are meant to cross our path for a reason.

If I could see anyone in concert, past or present, I'd see: Beyoncé or Lady Gaga

Funniest person or people on the team: Téa Adams or Baylee Vanderdoes

What do you want to add to your game? A consistent jump shot

Teammates who will surprise people this year:

Najé Murray and Mallory Adams

Three words to describe you: Sarcastic, funny, calm

Your hidden talent: I can iuaale

Advice to incoming freshmen: Build bonds early and find your people. They'll make moving away from home a little easier

Best memory from this past summer: The team workout on the beach







2017-18 GAME-BY-GAME RESULTS

Overall: 11-19 • MW: 5-13 • Home: 9-7 • Away: 2-9 • Neutral: 0-3

DATE	OPPONENT	RESULT	POINTS	REBOUNDS	ASSISTS	STEALS	BLOCKED SHOTS
Nov. 10	Presbyterian	W, 77-50	16 - Fort	7 - Fort	6 - G. Gomez	Seven with 1	1 - Lark/Vanderdoes
Nov. 14	CSUN	W, 58-55	17 - Thorderson	9 - Lark	10 - G. Gomez	3 - Fort/Lark	2 - Gómez Ferrer
Nov. 18	Cal State Fullerton	W, 59-58	17 - Fort	10 - Lark	4 - Fort	Three tied with 1	2 - Gómez Ferrer
Nov. 24	vs. Central Michigan~	L, 76-85 (OT)	17 - Fort	13 - Vanderdoes	7 - G. Gomez	2 - Fort	None
Nov. 25	vs. Tulane~	L, 46-80	9 - Thorderson	5 - Greenhouse	3 - Fort	2 - Adams/Vanderdoes	1 - Thorderson
Nov. 29	San Diego	W, 77-76	24 - Fort	6 - Fort	8 - Fort	Five tied with 1	3 - Vanderdoes
Dec. 3	at Arizona	W, 78-67	26 - Fort	6 - Fort/Vanderdoes	7 - G. Gomez	2 - Fort	1 - Vanderdoes
Dec. 8	UC Irvine	L, 65-67	16 - Fort	Four with 5	7 - G. Gomez	3 - G. Gomez	Three tied with 2
Dec. 10	Hope International	W, 92-68	20 - Adams	8 - Adams	7 - Adams	4 - Adams	2 - Terry
Dec. 14	Santa Clara	L, 34-48	10 - Fort	8 - Fort	3 - G. Gomez	4 - G. Gomez	None
Dec. 22	at UC Santa Barbara	L, 64-77	14 - Lark	5 - Lark	4 - Fort	2 - Murray	1 - Ekwedike
Dec. 28	Wyoming*	W, 68-62	20 - Fort	9 - Vanderdoes	3 - G. Gomez	3 - Fort	1 - Gómez Ferrer/Lark
Dec. 30	at Utah State*	L, 58-62	19 - Fort	6 - Fort/Murray	3 - Fort/G. Gomez	2 - Gómez Ferrer/Murray	1 - Thorderson
Jan. 3	Colorado State*	L, 63-65	22 - Fort	16 - Fort	7 - Fort	3 - Greenhouse	None
Jan. 10	at San José State*	W, 75-65	21 - G. Gomez	9 - Fort	7 - Fort	Three tied with 2	1 - Adams/Gómez Ferrer
Jan. 13	Boise State*	L, 70-86	14 - G. Gomez	8 - Vanderdoes	4 - Fort	Four tied with 1	1 - G. Gomez
Jan. 17	at Fresno State*	L, 53-64	20 - Fort	8 - Lark	5 - G. Gomez	3 - Fort	1 - G. Gomez/Vanderdoes
Jan. 20	New Mexico*	W, 97-89	32 - Fort	9 - Fort	11 - G. Gomez	Three tied with 1	None
Jan. 24	at Colorado State*	L, 43-72	12 - G. Gomez/Murray	6 - Lark	3 - Fort	2 - Murray	1 - Vanderdoes
Jan. 27	UNLV*	L, 64-75	17 - G. Gomez/Lark	6 - G. Gomez	8 - Fort	Three tied with 1	2 - Fort
Feb. 3	at Air Force*	L, 51-61	20 - Fort	8 - Fort	2 - G. Gomez	2 - Gómez Ferrer	3 - Vanderdoes
Feb. 7	Fresno State*	L, 60-66	14 - G. Gomez	10 - Fort	9 - Fort	3 - Fort	1 - G. Gomez
Feb. 10	Nevada*	W, 75-72	18 - G. Gomez	5 - Adams	6 - G. Gomez	3 - Fort	1 - Murray
Feb. 14	at Wyoming*	L, 50-70	17 - Fort	5 - G. Gomez/Lark	Five tied with 1	1 - Murray	1 - Vanderdoes
Feb. 17	at UNLV*	L, 67-73 (OT)	24 - Fort	8 - Fort/Lark	3 - Fort	4 - Murray	2 - Vanderdoes
Feb. 21	Air Force*	L, 48-56	18 - G. Gomez	8 - Greenhouse	3 - G. Gomez	4 - Murray	1 - Vanderdoes
Feb. 24	San José State*	W, 85-78	22 - G. Gomez	16 - Fort	8 - Murray	Five tied with 2	1 - Gómez Ferrer
Feb. 27	at Boise State*	L, 53-64	13 - Fort	7 - Lark/Murray	3 - G. Gomez	3 - Fort/Murray	1 - Vanderdoes
March 2	at Nevada*	L, 72-84	19 - Fort	8 - Murray	5 - G. Gomez	2 - Lowe	1 - Ekwedike/Gómez Ferrer
March 5	vs. Nevada#	L, 84-95 (OT)	25 - Fort	7 - Fort/Greenhouse	6 - Fort	1 - Gómez Ferrer/Greenhouse	2 - Fort

[~] Junkanoo Jam (Bimini, Bahamas)

Attendance Summary

	Games	Totals	Average	High
Home	16	22,069	1,379	4,568 - vs. UNLV (Jan. 27)
Away	11	13,828	1,257	2,525 - at Wyoming (Feb. 14)
Neutral	3	583	1,750	1,414 - vs. Nevada (March 5)
Total	30	37,647	1,255	4,568 - vs. UNLV (Jan. 27)

Bold - School Record

SDSU Win/Loss Margin

	1	2	3	4	5	6	7	8	9	10-14	15-19	20-24	25+	
Wins (11)	2		1			1	1	1		2		2	1	
Losses (19)		2		1		2		1	1	7	1	1	1	

^{*} Mountain West Game

[#] Mountain West Tournament (Las Vegas, Nev.)



2017-18 AZTEC INDIVIDUAL STATS - OVERALLOverall: 11-19 • MW: 5-13 • Home: 9-7 • Away: 2-9 • Neutral: 0-3

					TOTA	L	3-P0I	NT	F-THR	w		REBO	JNDS									
No.	Player		GP-GS	Min-Avg	FG-A	Pct	3FG-A	Pct	FT-A	Pct	Off	Def	Tot	Avg	PF	FO	A	TO	Blk	Stl	Pts	Avg
15	FORT, McKynzie		29-29	1013-34.9	184-397	.463	12-40	.300	95-127	.748	56	116	172	5.9	54	1	96	83	5	41	475	16.4
20	GOMEZ, Geena		30-30	966-32.2	106-311	.341	56-148	.378	61-72	.847	17	87	104	3.5	64	0	116	90	5	28	329	11.0
10	MURRAY, Najé		30-16	667-22.2	99-279	.355	53-157	.338	29-37	.784	15	73	88	2.9	70	2	37	49	3	30	280	9.3
22	THORDERSON, Lexy		15-15	319-21.3	36-91	.396	33-81	.407	11-15	.733	8	29	37	2.5	25	0	6	10	4	8	116	7.7
1	LARK, Khalia		30-30	772-25.7	71-189	.376	36-105	.343	16-23	.696	29	126	155	5.2	54	1	22	60	4	16	194	6.5
30	GREENHOUSE, Cheyer	nne	30-1	509-17.0	66-134	.493	1-5	.200	36-50	.720	37	47	84	2.8	25	0	31	18	0	13	169	5.6
5	ADAMS, Téa		29-0	482-16.6	51-182	.280	6-45	.133	26-39	.667	7	46	53	1.8	48	1	47	41	4	22	134	4.6
34	VANDERDOES, Baylee	;	30-8	500-16.7	33-88	.375	0-1	.000	34-56	.607	55	60	115	3.8	53	1	7	30	20	11	100	3.3
3	BOJORQUEZ, Jenay		5-0	57-11.4	5-17	.294	1-1	1.000	2-3	.667	1	6	7	1.4	7	0	3	6	0	2	13	2.6
11	GÓMEZ FERRER, Aran	txa	28-20	386-13.8	29-47	.617	0-0	.000	5-11	.455	25	40	65	2.3	47	2	8	17	11	8	63	2.3
45	EKWEDIKE, Naomi		22-1	158-7.2	23-44	.523	0-0	.000	3-11	.273	22	32	54	2.5	28	1	6	16	5	3	49	2.2
24	EDWARDS, Kiara		9-0	46-5.1	7-16	.438	1-3	.333	1-2	.500	2	12	14	1.6	2	0	0	7	0	1	16	1.8
40	TERRY, Monique		10-0	62-6.2	4-5	.800	0-0	.000	2-2	1.000	6	7	13	1.3	9	0	0	3	2	1	10	1.0
21	LOWE, Abby		14-0	67-4.8	5-12	.417	1-4	.250	2-4	.500	2	3	5	0.4	7	0	1	6	0	3	13	0.9
0	VILLA, Kennedi		3-0	13-4.3	0-0	.000	0-0	.000	1-2	.500	0	3	3	1.0	1	0	1	0	0	0	1	0.3
13	BROWN, Allison		8-0	45-5.6	0-8	.000	0-4	.000	0-0	.000	0	4	4	0.5	5	0	3	6	1	0	0	0.0
23	GOMEZ, Loli		8-0	11-1.4	0-1	.000	0-0	.000	0-0	.000	1	0	1	0.1	1	0	1	3	0	0	0	0.0
TM	TEAM										63	80	143	4.1	4.8			11				
	Total		30		719-1821	.395	200-594	.337	324-454	.714	346	771	1117	37.2	500	9	385	456	64	187	1962	65.4
	Opponents		30		782-1871	.418	207-647	.320	319-437	.730	348	789	1137	37.9	460	-	471	403	79	219	2090	69.8
sco	RE BY PERIODS:	1st	2nd	3rd	4th		ОТ	Total														
	Diego State	485	483	451	526		17	1962														
	nents	486	455	546	560		43	2090														

2017-18 AZTEC INDIVIDUAL STATS - CONFERENCE ONLY Mountain West: 5-13 • Home: 4-5 • Away: 1-8

					TOTA	L	3-P0I	NT	F-THR	ow		REBOI	JNDS									
No.	Player		GP-GS	Min-Avg	FG-A	Pct	3FG-A	Pct	FT-A	Pct	Off	Def	Tot	Avg	PF	FO	A	TO	Blk	Stl	Pts	Avg
15	FORT, McKynzie		18-18	647-35.9	115-249	.462	6-21	.286	56-76	.737	37	78	115	6.4	36	1	57	54	2	29	292	16.2
20	GOMEZ, Geena		18-18	614-34.1	70-207	.338	40-101	.396	50-56	.893	9	56	65	3.6	41	0	60	57	4	17	230	12.8
10	MURRAY, Najé		18-14	448-24.9	58-180	.322	28-95	.295	14-20	.700	14	53	67	3.7	45	1	23	31	3	23	158	8.8
1	LARK, Khalia		18-18	485-26.9	46-114	.404	21-63	.333	8-10	.800	12	86	98	5.4	35	1	14	41	2	9	121	6.7
30	GREENHOUSE, Cheyen	nne	18-1	319-17.7	42-86	.488	0-1	.000	27-39	.692	19	29	48	2.7	16	0	16	13	0	6	111	6.2
22	THORDERSON, Lexy		4-4	67-16.8	6-15	.400	5-14	.357	4-4	1.000	2	2	4	1.0	8	0	1	1	1	0	21	5.3
5	ADAMS, Téa		17-0	321-18.9	30-101	.297	3-17	.176	16-23	.696	2	23	25	1.5	35	1	27	25	2	0	79	4.6
34	VANDERDOES, Baylee		18-4	297-16.5	18-44	.409	0-1	.000	26-39	.667	24	45	69	3.8	33	0	6	24	11	4	62	3.4
11	GÓMEZ FERRER, Arant	txa	18-13	271-15.1	21-33	.636	0-0	.000	5-9	.556	17	25	42	2.3	32	2	8	11	5	6	47	2.6
24	EDWARDS, Kiara		5-0	16-3.2	3-5	.600	1-2	.500	1-2	.500	0	4	4	0.8	2	0	0	4	0	1	8	1.6
45	EKWEDIKE, Naomi		12-0	58-4.8	6-17	.353	0-0	.000	3-9	.333	14	10	24	2.0	10	0	0	6	1	1	15	1.3
21	LOWE, Abby		12-0	47-3.9	3-8	.375	0-1	.000	2-2	1.000	1	0	1	0.1	5	0	0	5	0	2	8	0.7
13	BROWN, Allison		7-0	29-4.1	0-6	.000	0-2	.000	0-0	.000	0	3	3	0.4	4	0	3	3	0	0	0	0.0
23	GOMEZ, Loli		5-0	6-1.2	0-0	.000	0-0	.000	0-0	.000	1	0	1	0.2	1	0	0	1	0	0	0	0.0
TM	TEAM										42	52	94	5.2	0			7			0	
	Total		18		418-1065	.392	104-318	.327	212-289	.734	194	466	660	36.7	303	6	215	283	31	107	1152	64.0
	Opponents		18		476-1128	.422	116-369	.314	196-267	.734	208	475	683	37.9	292	-	271	236	41	138	1264	70.2
SCOI	RE BY PERIODS:	1st	2nd	3rd	4th		ОТ	Total														
San D)iego State	298	268	262	316		8	1152														
Орро	nents	294	283	325	348		14	1264														



2017-19	A 77F/	~	DV /		
7017-12	A / ILC	CANNE.	-B A-L	i a ar L	CIAIC

				2017	IO ALIEC O	AINE DI OAN	IL JIAIJ						
	Score	FG-A	PCT.	3FG-A	PCT.	FT-A	PCT.	REB	PF	Α	TO	BL	ST
Aztecs	77	30-60	.500	12-26	.462	5-7	.714	45	13	22	18	2	7
vs. Presbyterian	50	21-62	.339	4-31	.129	4-8	.500	26	8	12	13	1	12
Aztecs	58	21-64	.328	11-29	.379	5-7	.714	39	17	15	17	5	10
vs. CSUN	55	20-61	.328	7-32	.219	8-10	.800	44	16	18	17	5	4
Aztecs	59	23-61	.377	8-22	.364	5-9	.556	42	18	9	14	4	7
vs. Cal State Fullerton	<u>58</u> 76	22-57 26-82	.386	7-21 9-30	.333	7-12	.583	35 40	7 20	15 13	14 4	<u> </u>	<u>5</u>
Aztecs vs. Central Michigan	76 85	20-82 31-67	.317 .463	9-30 10-30	.300 .333	15-21 13-18	.714 .722	40 54	20 17	20	4 16	2	2
Aztecs	46	17-56	.304	5-16	.313	7-13	.538	36	15	7	19	1	7
vs. Tulane	80	31-62	.500	15-27	.556	3-5	.600	38	16	21	12	2	2
Aztecs	77	28-67	.418	7-18	.389	14-24	.583	38	17	16	12	4	 5
vs. San Diego	76	29-62	.468	5-12	.417	13-17	.765	36	23	22	15	4	8
Aztecs	78	23-50	.460	11-21	.524	21-25	.840	36	12	12	10	1	3
at Arizona	67	27-72	.375	7-25	.280	6-9	.667	37	17	10	8	4	6
Aztecs	65	24-59	.407	8-24	.333	9-12	.750	41	11	14	21	6	7
vs. UC Irvine	67 92	25-63	.397	5-21	.238	12-18	.667	37	13	13	13	8	14
Aztecs vs. Hope International	92 68	38-71 24-62	.535 .387	13-31 12-32	.419 .375	3-3 8-11	1.000 .727	41 29	10 8	25 18	16 17	4 0	11 10
Aztecs	34	13-59	.220	3-28	.107	5-9	.556	38	15	6	15	0	12
vs. Santa Clara	48	19-50	.380	4-11	.364	6-12	.500	38	11	12	16	2	8
Aztecs	64	25-54	.463	4-12	.333	10-18	.556	23	23	11	16	1	3
at UC Santa Barbara	77	25-50	.500	9-23	.391	18-21	.857	35	19	21	18	1	6
Aztecs	68	23-54	.426	3-12	.250	19-25	.760	36	17	6	14	2	9
vs. Wyoming	62	21-59	.356	10-25	.400	10-11	.909	34	19	12	16	22	
Aztecs	58	21-58	.362	6-28	.214	10-14	.714	34	21	9	14	1	6
at Utah State	62	20-51	.392	4-13 7-22	.308	18-20	.900	38	15 13	11 10	15	<u>4</u> 0	10
Aztecs vs. Colorado State	63 65	23-63 27-60	.365 .450	7-22 7-16	.318 .438	10-15 4-9	.667 .444	41 33	13 13	10 9	11 9	0 4	4 6
Aztecs	75	28-67	.418	4-16	.250	15-21	.714	50	21	13	20	6	7
at San José State	65	24-81	.296	5-23	.217	12-19	.632	46	19	11	16	2	3
Aztecs	70	23-52	.442	3-9	.333	21-24	.875	29	18	7	15	1	4
vs. Boise State	86	32-65	.492	12-25	.480	10-13	.769	33	18	25	10	2	6
Aztecs	53	20-57	.351	3-14	.214	10-17	.588	36	17	10	17	2	8
at Fresno State	64	27-57	.474	3-16	.188	7-14	.500	38	16	12	16	1	7
Aztecs	97	37-72	.514	12-28	.429	11-14	.786	45	19	28	12	0	3
vs. New Mexico	89	33-74	.446	9-27	.333	14-17	.824	33	21	14	4	<u>3</u>	5
Aztecs at Colorado State	43 72	15-52 30-63	.288 .476	8-23 7-21	.348 .333	5-10 5-6	.500 .833	31 41	13 9	10 13	20 12	1 2	5 11
Aztecs	64	25-61	.410	10-25	.400	4-8	.500	36	20	19	16	3	3
vs. UNLV	75	25-63	.397	6-16	.375	19-26	.731	45	15	13	11	2	8
Aztecs	51	17-46	.370	3-12	.250	14-16	.875	32	11	4	20	5	7
at Air Force	61	24-62	.387	6-23	.261	7-10	.700	38	14	14	15	1	11
Aztecs	60	23-65	.354	5-21	.238	9-14	.643	43	16	16	18	1	8
vs. Fresno State	66	26-54	.481	5-17	.294	9-16	.563	32	15	21	16	1	13
Aztecs	75	28-62	.452	8-16	.500	11-14	.786	32	20	16	13	1	6
vs. Nevada	72	29-69	.420	2-12	.167	12-17	.706	42	19	19	14	<u>2</u> 1	8
Aztecs at Wyoming	50 70	18-53 27-57	.340 .474	4-10 13-27	.400 .481	10-13 3-3	.769 1.000	30 36	11 9	5 20	8 9	1	2
Aztecs	67	24-60	.400	6-19	.316	13-17	.765	41	22	8	25	2	8
at UNLY	73	26-63	.413	5-24	.208	16-25	.640	37	18	13	19	2	11
Aztecs	48	14-50	.280	2-7	.286	18-21	.857	29	16	4	17	ī	10
vs. Air Force	56	21-52	.404	2-17	.118	12-13	.923	36	17	13	18	6	<u>11</u>
Aztecs	85	35-78	.449	9-23	.391	6-9	.667	43	19	29	13	1	10
vs. San José State	78	26-68	.382	9-34	.265	17-19	.895	44	15	16	15	3	8
Aztecs	53	20-67	.299	5-23	.217	8-12	.667	40	11	8	15	1	6
at Boise State	64	26-63	.413	6-22	.273	6-8	.750	44	18	16	14	3	4
Aztecs	72 84	24-48	.500	6-10 5-11	.600	18-25	.720	32	18 22	13 19	15 7	2	2
at Nevada Aztecs	<u>84</u> 84	32-67 33-73	.478 .452	<u>5-11</u> 5-19	.455 .263	15-21 13-17	<u>.714</u> .765	33 38	<u>22</u> 26	19 20	/ 11	<u> </u>	<u>7</u> 2
vs. Nevada	95	33-73 32-75	.432 .427	6-13	.203 .462	25-29	.765 .862	30 45	20 13	20 18	8	3 7	4
13. Novuuu	/3	JL'I J	.7 <i>LI</i>	UTIJ	.702	LJ*LI	.002	-17	10	10	U		



▶2017-18 AZTEC GAME-BY-GAME POINTS-REBOUNDS-ASSISTS

	0	1	5	10	11	13	15	20	21	22	23	24	30	34	40	45
	Kennedi	Khalia	Téa	Najé	Arantxa	Allison	McKynzie	Geena	Abby	Lexy	Loli	Kiara	Cheyenne	Baylee	Monique	Naomi
Opponent	Villa	Lark	Adams	Murray	Gómez	Brown	Fort	Gomez	Lowe	Thorderson	Gomez	Edwards	Greenhouse	Vanderdoes	Terry	Ekwedike
Presbyterian	1-0-1	0-4-1	4-0-2	14-3-1	4-3-0	DNP	16-7-2	6-2-6	DNP	12-6-2	DNP	0-2-0	6-4-4	8-5-1	2-2-0	4-1-0
CSUN	DNP	13-9-1	0-0-0	5-0-0	2-5-0	DNP	16-6-3	2-2-10	DNP	17-6-1	DNP	DNP	0-1-0	0-1-0	0-0-0	0-5-0
Cal State Fullerton	DNP	3-10-1	2-1-3	11-0-0	0-2-0	DNP	17-6-4	7-6-1	DNP	6-2-0	DNP	DNP	3-3-0	8-3-0	0-0-0	0-5-0
Central Michigan	DNP	2-4-0	5-1-1	12-0-0	0-1-0	DNP	21-3-3	15-6-7	DNP	12-3-0	0-0-0	DNP	4-3-2	3-13-0	0-1-0	DNP
Tulane	0-2-0	2-1-1	5-2-0	0-2-0	0-3-0	DNP	2-3-3	6-0-0	5-3-0	9-0-0	0-0-0	2-3-0	3-5-1	0-2-0	2-1-0	4-3-1
San Diego	DNP	0-4-1	5-4-2	10-4-1	8-3-0	DNP	24-6-8	7-5-3	DNP	16-1-0	DNP	DNP	2-0-0	5-3-0	0-2-0	0-1-1
Arizona	DNP	7-5-2	0-4-1	13-2-0	DNP	DNP	26-6-2	12-3-7	DNP	8-1-0	DNP	DNP	4-2-0	4-6-0	4-3-2	DNP
UC Irvine	DNP	10-5-0	2-3-2	10-1-1	0-3-0	DNP	16-4-3	12-2-7	DNP	9-5-0	DNP	DNP	0-1-1	0-5-0	0-0-0	6-5-0
Hope Int'l	0-1-0	14-4-1	20-8-7	16-1-4	DNP	0-1-0	DNP	10-1-4	0-1-1	6-4-1	0-0-1	6-5-0	10-6-4	2-2-0	2-2-0	6-3-2
Santa Clara	DNP	2-2-0	2-3-0	9-3-0	2-2-0	DNP	10-8-1	7-6-3	DNP	0-2-0	DNP	0-0-0	0-2-2	0-2-0	0-2-0	2-1-0
UCSB	DNP	14-5-0	5-0-0	12-3-2	0-1-0	DNP	10-1-4	9-1-3	DNP	0-3-1	DNP	DNP	10-2-2	0-0-0	DNP	4-4-1
Wyoming	DNP	10-4-0	9-0-1	3-2-0	3-2-0	DNP	20-3-1	9-3-3	DNP	4-1-0	DNP	DNP	6-3-0	4-9-1	DNP	0-0-0
Utah State	DNP	6-3-0	5-3-2	6-2-0	4-2-0	DNP	19-6-3	4-1-3	DNP	11-1-1	0-0-0	DNP	4-1-0	0-4-0	DNP	2-1-0
Colorado State	DNP	2-5-0	DNP	12-5-1	2-3-0	DNP	22-16-7	14-5-1	DNP	6-2-0	DNP	DNP	2-0-1	3-5-0	DNP	DNP
San José State	DNP	11-8-0	2-1-1	6-3-0	2-6-1	DNP	19-9-7	21-3-2	0-0-0	DNP	DNP	DNP	11-4-2	3-4-0	DNP	DNP
Boise State	DNP	8-6-1	4-1-0	4-1-0	4-2-0	0-0-0	13-1-4	14-4-0	0-0-0	DNP	DNP	0-0-0	12-3-2	11-8-0	DNP	DNP
Fresno State	DNP	7-8-0	6-1-2	0-1-0	2-4-0	0-1-1	20-5-1	3-1-5	DNP	DNP	DNP	DNP	12-4-1	3-6-0	DNP	0-0-0
New Mexico	DNP	4-6-1	7-4-5	29-6-1	4-1-2	DNP	32-9-4	6-4-11	DNP	DNP	DNP	DNP	11-3-2	4-6-2	DNP	0-2-0
Colorado State	DNP	5-6-1	2-2-1	12-5-1	1-0-1	0-1-0	7-3-3	12-0-1	0-0-0	DNP	0-0-0	3-3-0	0-1-1	0-2-0	DNP	1-4-0
UNLV	DNP	17-5-1	7-0-1	5-4-2	4-4-1	DNP	10-5-8	17-6-6	DNP	DNP	DNP	0-0-0	4-1-1	0-2-0	DNP	0-1-0
Air Force	DNP	10-4-1	4-0-0	5-1-0	2-1-0	0-0-0	20-8-1	5-7-2	2-0-0	DNP	DNP	DNP	0-2-0	3-5-0	DNP	0-1-0
Fresno State	DNP	4-7-1	10-1-1	7-2-4	0-1-0	DNP	8-10-9	14-4-1	DNP	DNP	DNP	DNP	12-2-0	5-2-0	DNP	0-2-0
Nevada	DNP	6-2-0	8-5-3	11-4-3	2-3-1	DNP	15-2-1	18-3-6	0-0-0	DNP	DNP	DNP	9-4-1	4-2-1	DNP	2-2-0
at Wyoming	DNP	4-5-1	6-3-1	4-0-0	0-2-0	0-1-0	17-3-0	11-5-1	0-0-0	DNP	0-0-0	3-1-0	4-2-1	1-2-1	DNP	DNP
at UNLV	DNP	4-8-2	0-0-0	16-7-0	0-0-0	DNP	24-8-3	15-4-1	0-0-0	DNP	DNP	DNP	2-1-1	0-2-1	DNP	6-7-0
Air Force	DNP	7-4-0	0-0-0	9-2-0	0-0-0	DNP	2-2-1	18-5-3	4-1-0	DNP	DNP	DNP	6-8-0	2-0-0	DNP	0-0-0
San José State	DNP	7-7-4	4-0-3	15-2-8	11-6-2	0-0-2	12-16-12	22-3-6	2-0-0	0-0-0	0-0-0	2-0-0	10-3-2	0-1-0	DNP	DNP
at Boise State	DNP	3-7-1	2-1-2	12-7-0	4-4-0	DNP	13-5-1	11-2-3	0-0-0	DNP	DNP	DNP	2-3-1	6-6-0	DNP	DNP
at Nevada	DNP	6-3-0	3-3-4	5-8-2	2-0-0	0-0-0	19-4-1	16-4-5	0-0-0	DNP	0-1-0	DNP	4-0-1	13-2-0	DNP	4-4-0
vs. Nevada	DNP	6-4-0	5-3-2	10-2-5	0-0-0	DNP	25-5-5	6-5-4	DNP	DNP	DNP	DNP	16-7-1	8-4-0	DNP	8-2-1

Game	F	G/F	G	G	G
vs. Presbyterian (W)	Gómez Ferrer	Lark	Fort	G. Gomez	Thorderson
vs. CSUN (W)	Gómez Ferrer	Lark	Fort	G. Gomez	Thorderson
vs. CS Fullerton (W)	Gómez Ferrer	Lark	Fort	G. Gomez	Thorderson
vs. Central Michigan (L)	Gómez Ferrer	Lark	Fort	G. Gomez	Thorderson
vs. Tulane (L)	Gómez Ferrer	Lark	Fort	G. Gomez	Thorderson
vs. San Diego (W)	Gómez Ferrer	Lark	Fort	G. Gomez	Thorderson
at Arizona (W)	Vanderdoes	Lark	Fort	G. Gomez	Thorderson
vs. UC Irvine (L)	Vanderdoes	Lark	Fort	G. Gomez	Thorderson
vs. Hope Int'l (W)	Vanderdoes	Lark	Murray	G. Gomez	Thorderson
vs. Santa Clara (L)	Vanderdoes	Lark	Fort	G. Gomez	Thorderson
at UC Santa Barbara (L)	Ekwedike	Lark	Fort	G. Gomez	Thorderson
vs. Wyoming (W)	Gómez Ferrer	Lark	Fort	G. Gomez	Thorderson
at Utah State (L)	Gómez Ferrer	Lark	Fort	G. Gomez	Thorderson
vs. Colorado State (L)	Gómez Ferrer	Lark	Fort	G. Gomez	Thorderson
at San José State (W)	Gómez Ferrer	Lark	Fort	G. Gomez	Murray
vs. Boise State (L)	Gómez Ferrer	Lark	Fort	G. Gomez	Murray
at Fresno State (L)	Gómez Ferrer	Lark	Fort	G. Gomez	Murray
vs. New Mexico (W)	Gómez Ferrer	Lark	Fort	G. Gomez	Murray
at Colorado State (L)	Gómez Ferrer	Lark	Fort	G. Gomez	Murray
vs. UNLV (L)	Gómez Ferrer	Lark	Fort	G. Gomez	Murray

Game	F	G/F	G	G	G
at Air Force (L)	Gómez Ferrer	Lark	Fort	G. Gomez	Murray
Fresno State (L)	Gómez Ferrer	Lark	Fort	G. Gomez	Murray
Nevada (W)	Vanderdoes	Lark	Fort	G. Gomez	Murray
at Wyoming (L)	Vanderdoes	Lark	Fort	G. Gomez	Murray
at UNLV (L)	Vanderdoes	Lark	Fort	G. Gomez	Murray
Air Force (L)	Vanderdoes	Lark	Fort	G. Gomez	Murray
San José State (W)	Thorderson	Lark	Fort	G. Gomez	Greenhouse
at Boise State (L)	Gómez Ferrer	Lark	Fort	G. Gomez	Murray
at Nevada (L)	Gómez Ferrer	Lark	Fort	G. Gomez	Murray
vs. Nevada (L)	Gómez Ferrer	Lark	Fort	G. Gomez	Murray

Lineup Records

Thorderson-Lark-Fort-G. Gomez-Greenhouse	1-0
Vanderdoes-Lark-Fort-G. Gomez-Murray	1-3
Gómez Ferrer-Lark-Fort-G. Gomez-Thorderson	5-4
Vanderdoes-Lark-Fort-G. Gomez-Thorderson	1-2
Vanderdoes-Lark-Murray-G. Gomez-Thorderson	1-0
Ekwedike-Lark-Murray-G. Gomez-Thorderson	0-1
Gómez Ferrer-Lark-Fort-G. Gomez-Murray	2-9



▶2017-18 TEAM SUPERLATIVES

	-	
Aztec	leam	Highs

Points	97	vs. New Mexico (1-20-18)
Field Goals Made	38	vs. Hope International (12-10-17)
Field Goal Attempts	82	vs. Central Michigan (11-24-17)
Field Goal Percentage	.535 (38-71)	vs. Hope International (12-10-17)
3-pt Field Goals Made	13	vs. Hope International (12-10-17)
3-pt Field Goals Attempted	31	vs. Hope International (12-10-17)
3-pt Field Goal Percentage	.600 (6-11)	at Nevada (3-2-18)
Free Throws Made	21	vs. Boise State (1-13-18)
		at Arizona (12-3-17)
Free Throw Attempts	25	at Nevada (3-2-18)
		vs. Wyoming (12-28-17)
		at Arizona (12-3-17)
Free Throw Percentage	.875	21-24 vs. Boise State (1-13-18)
		14-16 at Air Force (2-3-18)
Rebounds	50	at San José State (1-10-18)
Assists	29	vs. San José State (2-24-18)
Steals	12	vs. Santa Clara (12-14-17)
Blocked Shots	6	at San José State (1-10-18)
		vs. UC Irvine (12-8-17)
Turnovers	25	at UNLV (2-17-18)
Fouls	26	vs. Nevada (3-5-18)

Aztec Team Lows

34	vs. Santa Clara (12-14-17)
13	vs. Santa Clara (12-14-17)
46	at Air Force (2-3-18)
.220 (13-59)	vs. Santa Clara (12-14-17)
2	vs. Air Force (2-21-18)
7	vs. Air Force (2-21-18)
.107 (3-28)	vs. Santa Clara (12-14-17)
3	vs. Hope International (12-10-17)
3	vs. Hope International (12-10-17)
.500 (4-8)	vs. UNLV (1-27-18)
.500 (5-10)	at Colorado State (1-24-18)
23	at UC Santa Barbara (12-22-17)
4	at Air Force (2-3-18)
1	at Wyoming (2-14-18)
0	vs. Colorado State (1-3-18)
	vs. Santa Clara (12-14-17)
	vs. Central Michigan (11-24-17)
4	vs. Central Michigan (11-24-17)
10	vs. Hope International (12-10-17)
	46 .220 (13-59) 2 7 .107 (3-28) 3 3 .500 (4-8) .500 (5-10) 23 4 1

Aztec Scoring

First Half High	46	at San José State (1-10-18)
First Quarter High	28	vs. New Mexico (1-20-18)
Second Quarter High	27	vs. Central Michigan (11-24-17)
Second Half High	49	vs. San José State (2-24-18)
		vs. New Mexico (1-20-18)
Third Quarter High	23	vs. CSUN (11-14-17)
Fourth Quarter High	34	vs. San José State (2-24-18)
First Half Low	15	vs. Air Force (2-21-18)
First Quarter Low	6	vs. Wyoming (12-28-17)
Second Quarter Low	7	vs. Air Force (2-21-18)
Second Half Low	14	at Colorado State (1-24-18)
Third Quarter Low	5	vs. Tulane (11-25-17)
Fourth Quarter Low	2	at Air Force (2-3-18)
Largest Halftime Lead	15 (42-27)	vs. Presbyterian (11-10-17)
Largest Halftime Deficit	17 (15-32)	vs. Air Force (2-21-18)
Largest Lead	31 (71-40)	vs. Presbyterian (11-10-17)
Largest Deficit	36 (27-63)	vs. Tulane (11-25-17)
Largest Deficit in a Win	10 (11-21)	vs. New Mexico (1-20-18)
Largest Lead in a Loss	18 (35-17)	vs. UNLV (1-27-18)

Opponent Team Highs

Points	95	vs. Nevada (3-5-18)
Field Goals Made	33	vs. New Mexico (1-20-18)
Field Goal Attempts	81	at San José State (1-10-18)
Field Goal Percentage	.500	(31-62) vs. Tulane (11-25-17)
		(25-50) at UC Santa Barbara (12-22-17)
3-pt Field Goals Made	15	vs. Tulane (11-25-17)
3-pt Field Goals Attempts	32	vs. Hope International (12-10-17)
	32	vs. CSUN (11-14-17)
3-pt Field Goal Percentage	.556 (15-27)	vs. Tulane (11-25-17)
Free Throws Made	25	vs. Nevada (3-5-18)
Free Throws Attempts	29	vs. Nevada (3-5-18)
Free Throw Percentage	.923 (12-13)	vs. Air Force (2-21-18)
Rebounds	54	vs. Central Michigan (11-24-17)
Assists	25	vs. Boise State (1-13-18)
Steals	14	vs. UC Irvine (12-8-17)
Blocked Shots	8	vs. UC Irvine (12-8-17)
Turnovers	19	at UNLV (2-17-18)
Fouls	23	vs. San Diego (11-29-17)

Opponent Team Lows

Points	48	vs. Santa Clara (12-14-17)
Field Goals Made	19	vs. Santa Clara (12-14-17)
Field Goal Attempts	50	at UC Santa Barbara (12-22-17)
		vs. Santa Clara (12-14-17)
Field Goal Percentage	.296 (24-81)	at San José State (1-10-18)
3-pt Field Goals Made	2	vs. Nevada (2-10-18)
		vs. Air Force (2-21-18)
3-pt Field Goal Attempts	11	at Nevada (3-2-18)
		vs. Santa Clara (12-14-17)
3-pt Field Goal Percentage	.118 (2-17)	vs. Air Force (2-21-18)
Free Throws Made	3	at Wyoming (2-14-18)
Free Throw Attempts	3	at Wyoming (2-14-18)
Free Throw Percentage	.444 (4-9)	vs. Colorado State (1-3-18)
Rebounds	26	vs. Presbyterian (11-10-17)
Assists	9	vs. Colorado State (1-3-18)
Steals	2	at Wyoming (2-14-18)
		vs. Tulane (11-25-17)
		vs. Central Michigan (11-24-17)
Blocked Shots	0	at Nevada (3-2-18)
		vs. Hope International (12-10-17)
Turnovers	4	vs. New Mexico (1-20-18)
Fouls	7	vs. Cal State Fullerton (11-18-17)

Opponent Scoring

44	vs. New Mexico (1-20-18)
32	vs. Tulane (11-25-17)
23	at UC Santa Barbara (12-22-17)
54	at Nevada (3-2-18)
30	at Nevada (3-2-18)
	at Colorado State (1-24-18)
30	vs. San José State (2-24-18)
16	vs. Santa Clara (12-14-17)
7	at UC Santa Barbara (12-22-17)
5	vs. Santa Clara (12-14-17)
23	vs. Presbyterian (11-10-17)
11	at Utah State (12-30-17)
9	vs. Air Force (2-21-18)
16 (43-27)	vs. Tulane (11-25-17)
17 (15-32)	vs. Air Force (2-21-18)
36 (63-27)	vs. Tulane (11-25-17)
31 (40-71)	vs. Presbyterian (11-10-17)
18 (17-35)	vs. UNLV (1-27-18)
10 (21-11)	vs. New Mexico (1-20-18)
	32 23 54 30 30 16 7 5 23 11 9 16 (43-27) 17 (15-32) 36 (63-27) 31 (40-71) 18 (17-35)



► 2017-18 INDIVIDUAL SUPERLATIVES

Aztec Individual Highs

Points

32, McKynzie Fort vs. New Mexico (1-20-18)

Field Goals Made

12, McKynzie Fort vs. New Mexico (11-29-17)

Field Goals Attempted

21, McKynzie Fort vs. vs. Nevada (3-5-18)

Field Goal Percentage (min. 5 made)

1.000 (5-5), Baylee Vanderdoes at Nevada (3-2-18)

3-Point Field Goals Made

7, Najé Murray vs. New Mexico (1-20-18)

3-Point Field Goals Attempted

13, Najé Murray vs. New Mexico (1-20-18)

3-Pt Field Goal Percentage (min. 2 made)

1.000 (2-2, Khalia Lark at Nevada (3-2-18)

1.000 (2-2), McKynzie Fort vs. New Mexico (1-20-18)

1.000 (2-2), Najé Murray at UC Santa Barbara (12-22-17)

Free Throws Made

12, Geena Gomez vs. Air Force (2-21-18)

Free Throws Attempted

13, McKynzie Fort at Arizona (12-3-17)

13, Geena Gomez vs. Air Force (2-21-18)

Free Throw Percentage (min 4 made)

1.000 (7-7). Geena Gomez at UNLV (2-17-18)

1.000 (6-6), Najé Murray vs. Central Michigan (11-24-17)

1.000 (6-6), Geena Gomez vs. Nevada (2-10-18)

1.000 (5-5), Geena Gomez at Nevada (3-2-18)

Rebounds

16, McKynzie Fort vs. San José State (2-24-18)

16, McKynzie Fort vs. Colorado State (1-3-18)

Assists

11, Geena Gomez vs. New Mexico (1-20-18)

Steals

- 4, Najé Murray vs. Air Force (2-21-18)
- 4, Najé Murray at UNLV (2-17-18)
- 4, Geena Gomez vs. Santa Clara (12-14-17)
- 4, Téa Adams vs. Hope International (12-10-17)

Blocked Shots

- 3, Baylee Vanderdoes at Air Force (2-3-18)
- 3, Baylee Vanderdoes vs. San Diego (11-29-17)

7, Geena Gomez vs. Fresno State (2-7-18)

Minutes

- 43. McKvnzie Fort at UNLV (2-17-18)
- 43, McKynzie Fort vs. Nevada (3-5-18)

Opponent Individual Highs

Points

41, Cherise Beynon vs. New Mexico (1-20-18)

Field Goals Made

17, Cherise Beynon vs. New Mexico (1-20-18)

Field Goals Attempted

31, Cherise Beynon vs. New Mexico (1-20-18)

Field Goal Percentage (min 5 made)

.833 (5-6), Veronika Mirkovic at Colorado State (1-24-18)

3-Point Field Goals Made

7, Riley Lupfer vs. Boise State (1-13-18)

7, Kolby Morgan vs. Tulane (11-25-17)

3-Point Field Goals Attempted

12. Rilev Lupfer vs. Boise State (1-13-18)

12, Julia Pihl vs. Hope International (12-10-17)

3-Pt Field Goal Percentage (min 2 made)

1.000 (2-2) Danae Miller at UC Santa Barbara (12-22-17)

1.000 (2-2) Sarah Porter at UC Santa Barbara (12-22-17)

1.000 (2-2) Vanessa DeSimone vs. Hope International (12-10-17)

1.000 (2-2) Sydney Williams vs. San Diego (11-29-17)

Free Throws Made

12. T Moe vs. Nevada (3-5-18)

Free Throws Attempted

14. T Moe vs. Nevada (3-5-18)

Free Throw Percentage (min 4 made)

1.000 (9-9), Drew Edelman at UC Santa Barbara (12-22-17)

1.000 (8-8), Victoria Price at Utah State (12-30-17)

1.000 (6-6), Cydni Lewis vs. San José State (2-24-18)

1.000 (5-5), Erika Chapman vs. Air Force (2-21-18)

1.000 (5-5), Liv Roberts vs. Wyoming (12-28-17)

Rebounds

19, Tinara Moore vs. Central Michigan (11-24-17)

10, Braydey Hodgins vs. Boise State (1-13-18)

Steals

5, Kaelin Immel at Air Force (2-3-18)

Blocked Shots

4, Channon Fluker vs. CSUN (11-14-17)

Turnovers

8, Kaelin Immel vs. Air Force (2-21-18)

13

▶2017-18 MISCELLANEOUS STATS

►The Last Time an Aztec...

Scored 20-24 points

22, Geena Gomez, 2-24-18 vs. San José State

Scored 25-29 points

25, McKynzie Fort, 3-5-18 vs. Nevada (MW Tournament)

Scored 30-39 points

32, McKynzie Fort, 1-20-18 vs. San José State

Scored 40+ points

41, Chana Perry, 1-2-88 vs. Northern Illinois

Had 20+ rebounds

27, Chana Perry, 11-25-88 vs. Alabama State

Had 15-19 rebounds

16, McKynzie Fort, 2-24-18 vs. San José State

Had 10-14 rebounds

10, McKynzie Fort, 2-7-18 vs. Fresno State

Had 10+ assists

11, Geena Gomez, 1-20-18 vs. New Mexico

Had A Double-Double

McKynzie Fort, 12 points, 16 rebounds, 2-24-18 vs. San José State

Had A Triple-Double

Chelsea Hopkins, 13 points, 11 rebounds, 12 assists, 3-9-13 vs. Boise State

►The Last Time San Diego State...

Had two players score 20 points in the same game

McKynzie Fort (32) and Najé Murray (29), 1-20-18 vs. New Mexico

Had two players with a double-double in the same game

Erimma Amarikwa (19 points, 13 rebounds) and Cheyenne Greenhouse (19 points, 11 rebounds), 11-14-14 vs. Sacramento State

Scored 100+ points

101, vs. Colorado State (101-62), 1-25-92

Allowed 100+ points

104, vs. UCLA (56-104), 12-11-98

Won by 20+ points

24, vs. Hope International (92-68), 12-10-17

Won by 30+ points

35, vs. San Diego Christian (60-25), 12-21-15

Won by 40+ points

41, vs. Boise State (86-45), 3-9-13

Won by 50+ points

51, vs. Air Force (79-28), 1-7-09

Won in Overtime

vs. Fresno State (65-54), 2-10-16

Lost in Overtime

vs. Nevada (84-95), 3-5-17

►2017-18 Aztec Leaders

Double-Figure Scoring Games

McKynzie Fort (25), Geena Gomez (16), Najé Murray (16), Khalia Lark (8), Cheyenne Greenhouse (8), Lexy Thorderson (5), Téa Adams (1), Baylee Vanderdoes (2), Arantxa Gomez Ferrer (1)

SDSU High Scorer

McKynzie Fort (18), Geena Gomez (6), Khalia Lark (2), Lexy Thorderson (2), Téa Adams (1), Najé Murray (1)

Double-Figure Rebounding Games

McKynzie Fort (3). Khalia Lark (1). Baylee Vanderdoes (1)

Games Led SDSU In Rebounds

McKynzie Fort (12), Khalia Lark (8), Baylee Vanderdoes (5), Najé Murray (4), Téa Adams (2), Naomi Ekwedike (1), Cheyenne Greenhouse (3), Geena Gomez (2), Lexy Thorderson (1)

Games Led SDSU In Assists

Geena Gomez (16), McKynzie Fort (12), Téa Adams (2), Baylee Vanderdoes (1), Khalia Lark (1), Cheyenne Greenhouse (1), Naje Murray (1)

Games Led SDSU In Steals

McKynzie Fort (13), Najé Murray (11), Téa Adams (8), Geena Gomez (8), Khalia Lark (4), Baylee Vanderdoes (3), Lexy Thorderson (3), Arantxa Gómez Ferrer (3), Cheyenne Greenhouse (3), Jenay Bojorquez (1), Kiara Edwards (1), Abby Lowe (1)

Games Led SDSU In Blocks

Baylee Vanderdoes (10), Arantxa Gómez Ferrer (6), Geena Gomez (2), Khalia Lark (2), Naomi Ekwedike (2), Lexy Thorderson (2), McKynzie Fort (2), Naje Murray (1), Téa Adams (1), Cheyenne Greenhouse (1), Monique Terry (1)

►2017-18 SPECIALITY STATS

San Diego State/Opponent

	Points	Points	2nd Chance	Fast Break	Bench
Drock stories (M)	<u>in Paint</u> 34/28	off TOs 11/14	Points 12/5	Points 13/12	Points 39/5
vs. Presbyterian (W)	,	,	,	-,	. , .
vs. CSUN (W)	10/18	9/7	5/6	4/5	8/7
vs. Cal State Fullerton (W)	26/26	11/7	11/9	9/2	26/27
vs. Central Michigan (L)	26/42	17/4	10/13	2/4	26/8
vs. Tulane (L)	18/22	6/28	9/9	2/0	27/23
vs. San Diego (W)	40/42	4/8	17/13	4/4	22/21
at Arizona (W)	18/30	5/6	6/11	5/10	21/15
vs. UC Irvine (L)	20/36	16/29	9/16	2/9	18/37
vs. Hope Int'l (W)	44/22	26/17	8/4	12/7	44/18
vs. Santa Clara (L)	18/22	9/12	4/7	6/2	15/12
at UC Santa Barbara (L)	28/38	17/19	9/12	10/12	27/21
vs. Wyoming (W)	32/19	20/13	1/10	4/2	22/15
at Utah State (L)	26/28	8/15	6/10	2/2	14/12
vs. Colorado State (L)	28/38	11/15	12/9	5/16	17/7
at San José State (W)	34/36	19/13	11/13	2/4	16/24
vs. Boise State (L)	38/36	12/19	9/9	6/13	27/15
at Fresno State (L)	24/42	15/20	12/8	4/6	21/29
vs. New Mexico (W)	36/38	8/15	8/10	13/13	22/14
at Colorado State (L)	10/38	6/16	5/6	4/11	6/20
vs. UNLV (L)	22/36	14/17	3/15	7/4	11/11
at Air Force (L)	24/22	8/16	4/5	2/0	9/9
vs. Fresno State (L)	32/40	15/12	12/0	10/8	27/24
vs. Nevada (W)	34/48	23/15	14/18	11/4	21/13
at Wyoming (L)	14/22	9/10	5/4	0/2	13/21
at UNLV (L, OT)	14/32	17/23	12/9	6/4	8/10
Air Force (L)	20/28	13/15	12/13	8/4	10/14
vs. San José State (W)	44/32	11/9	17/17	17/11	36/16
at Boise State (L)	28/32	17/8	8/14	8/4	10/8
at Nevada (L)	34/50	6/24	4/17	2/8	24/18
vs. Nevada (L, OT)	44/36	11/15	18/23	6/4	37/29

SAN DIEGO STATE 77, PRESB	YTERIAN 50
Game 1 Nov. 10 Viejas Arena	San Diego, Calif.

PC	FG	3FG	FT	REB	F	TP	Α	Т	В	s	MP
Blackwell	2-5	0-0	1-4	2	1	5	0	0	1	2	22
Storey	10-17	2-5	0-0	6	2	22	3	5	0	1	40
Hall	6-14	1-9	0-0	1	1	13	5	2	0	4	36
Miles	0-7	0-5	0-0	4	0	0	3	2	0	0	26
Kennedy	1-8	1-6	2-2	2	0	5	1	0	0	1	24
Hemm	0-0	0-0	0-0	0	0	0	0	1	0	0	4
Tamminen	0-0	0-0	0-0	0	1	0	0	0	0	0	3
Santos	0-4	0-2	0-0	2	1	0	0	1	0	1	15
Jackson	1-3	0-1	1-2	3	2	3	0	1	0	1	12
Buckner	1-4	0-3	0-0	2 3 3 3	0	2	0	0	0	2	18
TEAM											
Totals	21-62	4-31	4-8	26	8	50	12	13	1	12	200
Pct.	26.7	0	100								
					_			_	_	_	
SDSU	FG	3FG	FT	REB	F	<u>TP</u>	A	Ţ	B	<u>\$</u>	MP
Gomez, L.	2-3	0-0	0-0	3	0	4	0	0	0	0	14
Thorderson	4-7	4-7	0-0	6	2	12	2	1	0	1	20
Lark	0-2	0-1	0-0	4	1	0	1	3	1	1	16
Fort	5-9	2-3	4-4	7	0	16	2	3	0	1	25
Gomez, G.	2-5	2-4	0-0	2	1	6	6	5	0	0	21
Villa	0-0	0-0	1-2	0	0	1	1	0	0	0	4
Bojorquez	0-2	0-0	0-0	3	2	0	2	1	0	1	19
Adams	2-7	0-4	0-0	0	3	4	2	1	0	1	17
Murray	5-9	4-7	0-0	3	2	14	1	1	0	1	13
Edwards	0-1	0-0	0-0	2	0	0	0	0	0	0	4
Greenhouse	3-5 0-			0	6	4 (17		
Vanderdoes	4-7 0	-0 0-		0	8	1 (0 1	0	16	1	
Terry		0-0	-0 2	- 1	2	0		0 0	7		
Ekwedike	2-2 0)-O O-	-0 1	1	4	0	2	0 0	7	'	
TEAM				3				_1_			
Totals	30-60	12-16	5-7	45	13	77	22	18	2	7	200
Pct.	46.2	66.7	100								

Officials: Randy Campbell, Gator Parrish, Kristen Bell Technical fouls: None Attendance: 464

Score by Periods	1st	2nd	3rd	4th	Total
Presbyterian	10	17	12	11	50
San Diego State	18	24	16	19	77



Lexy Thorerson knocked down five three-pointers and had 17 points in the Aztecs' 58-55 win over CSUN (11-14-17).

SAN DIEGO STATE 58, CSUN 55
Game 2 Nov. 14 Viejas Arena San Diego, Calif.

CSUN	FG	3FG	FT	REB	F	TP	A	T	В	S	MP
Boagni	7-10	1-3	2-2	10	2	17	2	3	0	0	34
Matthews	1-4	0-1	0-0	5	3	2	2	3	0	0	24
Fluker	4-5	0-0	4-4	5	4	12	0	1	4	0	20
Maulupe	4-16	3-10	0-2	6	2	11	5	2	0	2	33
Henderson	1-5	1-3	0-0	5	1	3	6	5	1	2	30
Sullivan	2-8	1-5	0-0	4	1	5	3	1	0	0	26
Brooks	1-9	1-8	2-2	1	3	5	0	1	0	0	22
Louis	0-1	0-0	0-0	2	0	0	0	0	0	0	3
Nate	0-0	0-0	0-0	0	0	0	0	0	0	0	- 1
Ramos	0-3	0-2	0-0	2	0	0	0	1	0	0	7
TEAM				4							
Totals	20-16	7-32	8-10	44	16	55	18	17	5	4	200
Pct.	32.8	21.9	80.0								
SDSU	FG	3FG	FT	REB	F	TP	A	т	В	S	MP
Gomez, A.	1-3	0-0	0-0	5	2	2	0	1	2	2	24
Thorderson	6-11	5-10	0-0	6	1	17	1	0	0	2	29
Lark	4-10	3-6	2-2	9	1	13	1	4	1	3	31
Fort	6-17	1-2	3-5	6	1	16	3	2	0	3	34
Gomez, G.	1-6	0-3	0-0	2	4	2	10	6	1	2	32
Bojorquez	1-3	1-1	0-0	1	3	3	0	0	0	0	7
Adams	0-3	0-2	0-0	0	0	0	0	1	1	0	4
Murray	2-7	1-5	0-0	0	0	5	0	1	0	0	13
Greenhouse	0-3	0-0	0-0	1	0	0	0	1	0	0	10
Vanderdoes	0-1	0-0	0-0	1	4	0	0	0	0	0	7
Terry	0-0	0-0	0-0	0	0	0	0	0	0	0	- 1
Ekwedike	0-0	0-0	0-0	5	1	0	0	0	0	0	8
TEAM				3		_1_					
Totals	21-64	11-29	5-7	39	17	58	15	17	5	10	200
Pct.	32.8	37.9	71.4								

Officials: Michol Murray, In'Fini Robinson, Ify Seales Technical fouls: None Attendance: 366

Score by Periods	1st	2nd	3rd	4th	Total
CSUN	13	9	17	16	55
San Diego State	12	19	23	4	58

SAN DIEGO STATE 59, CS FULLERTON 58 Game 3 | Nov. 18 | Viejas Arena | San Diego, Calif.

CSF	FG	3FG	FT	REB	F	TP	A	T	В	S MP
Ane	1-4	1-2	0-0	1	0	3	1	4	0	0 14
Smith	2-7	0-0	0-0	6	2	4	1	3	1	1 32
Thompson	1-8	1-7	0-0	4	0	3	2	2	0	2 27
Vega [*]	6-14	3-7	1-5	1	1	16	3	1	0	0 37
Henderson	2-7	0-2	1-2	6	3	5	2	2	0	2 32
Thompson	3-6	2-3	2-2	5	0	10	3	0	0	1 25
Foreman	7-10	0-0	3-3	5	1	17	3	0	1	1 28
Gill	0-1	0-0	0-0	0	0	0	0	0	0	0 5
TEAM				7				2		
Totals	22-57	7-21	7-12	35	7	58	15	14	2	5 200
Pct.	38.6	33.3	58.3							
CDCII		250	FT	DED	F	TD				S MP
SDSU	FG	3FG		REB		<u>TP</u>	<u>A</u>	Ţ	B	
Gomez, A.	0-0	0-0	0-0	2	2	Ó	0	1	2	0 11
Thorderson	2-8	2-6	0-0	2	0	6	0	1	1	2 24
Lark	1-10	1-4	0-0	10	4	3	1	3	0	0 30
Fort	7-15	1-2	2-3	6	1	17	4	1	0	2 34
Gomez, G.	3-5	1-3	0-0	6	1	7	1	1	0	0 25
Bojorquez	1-3	0-0	0-0	1	1	2	0	2	0	0 12
Adams	1-5	0-1	0-0	1	1	2	3	1	0	2 8
Murray	4-6	3-5	0-0	0	3	-11	0	3	0	0 16
Greenhouse	1-3	0-1	1-2	3	0	3	0	0	0	1 12
Vanderdoes	3-5	0-0	2-4	3	3	8	0	0	1	0 18
Terry	0-0	0-0	0-0	0	0	0	0	0	0	0 2
Ekwedike	0-1	0-0	0-0	5	2	0	0	1	0	0 8
TEAM				3						
Totals	23-61	8-22	5-9	42	18	59	9	14	4	7 200
Pct.	37.7	36.4	55.6							

Officials: Brenda Pantoja, Kyle Bacon, Anita Ortega Technical fouls: None Attendance: 1,108

Score by Periods	lst	2nd	3rd	4th	Total
CS Fullerton	14	10	18	16	58
San Diego State	19	9	12	19	59

CENTRAL MICHIGAN 85 , SAN DIEGO STATE 76 (OT) Game 4 | Nov. 24 | Junkanoo Jam | Bimini, Bahamas

SDSU	FG	3FG	FT	REB	F	TP	Α	T	В	S MP	
Lark	0-5	0-3	2-2	4	4	2	0	0	0	1 25	
Gomez, A.	0-1	0-0	0-0	1	1	0	0	0	0	0 5	
Fort	9-19	0-1	3-4	3	3	21	3	2	0	2 37	
Gomez, G.	5-11	3-6	2-5	6	2	15	7	0	0	0 34	
Thorsderson	4-11	4-10	0-0	3	2	12	0	1	0	0 30	
Bojorquez	1-4	0-0	0-0	0	0	2	0	0	0	0 5	
Adams	2-8	0-3	1-1	1	1	5	1	0	0	1 13	
Murray	2-9	2-7	6-6	0	0	12	0	0	0	0 16	
Gomez, L.	0-0	0-0	0-0	0	0	0	0	0	0	0 0+	
Greenhouse	2-5	0-0	0-0	3	2	4	2	0	0	1 20	
Vanderdoes	1-9	0-0	1-3	13	3	3	0	1	0	1 29	
Terry	0-0	0-0	0-0	1	2	0	0	0	0	0 11	
TEAM				5							
Totals	26-82	9-30	15-21	40	20	76	13	4	0	6 225	
Pct.	31.7	30.0	71.4								
CMU	FG	3FG	FT	REB	F	TP	Α	T	В	S MP	
Kelly	5-10	2-6	1-2	6	3	13	6	3	0	1 35	
Moore	11-16	0-1	5-8	19	1	27	1	2	2	0 40	
Hudson	4-12	4-10	4-4	7	5	16	4	6	0	0 38	
Breen	3-9	2-8	2-2	1	4	10	2	1	0	0 29	
Frost	5-10	0-0	1-2	15	3	11	1	2	0	0 45	
Watters	2-4	2-4	0-0	1	0	6	3	2	0	0 18	
Swary	1-5	0-1	0-0	3	0	2	3	0	0	1 19	
Bussell	0-1	0-0	0-0	0	1	0	0	0	0	0 1	
TEAM				2							
Totals	31-67	10-30	13-18	54	17	85	20	16	2	2 225	
Pct.	46.3	33.3	72.2								

Officials: Rodney Creech, Katie Lukanich, Brandon Appel Technical fouls: None Attendance: 150

Score by Periods	1st	2nd	3rd	4th	0T	Total
San Diego State	11	27	17	18	3	76
CMII	20	17	21	15	12	85

TULANE 80, SAN DIEGO STATE 46 Game 5 | Nov. 25 | Junkanoo Jam | Bimini, Bahamas

TL	FG	3FG	FT	REB	F	TP	A	T	В	S	MP
Schulte	2-3	0-0	0-0	5	1	4	0	1	0	1	18
Wyatt	3-4	0-0	0-0	2	3	6	1	1	1	1	16
Morgan	10-16	7-11	0-1	1	2	27	2	1	0	0	24
Manuirirangi	6-8	4-6	2-2	3	2	18	5	3	0	2	27
Thompson	1-5	0-0	0-0	4	1	2	3	1	0	0	12
Anderson	1-3	1-2	0-0	1	2	3	3	0	1	0	15
Lofton	1-3	0-1	0-0	3	1	2	1	0	0	0	15
Cheatham	3-7	3-7	0-0	2	2	9	3	2	0	2	16
Cruickshank	0-1	0-0	1-2	1	0	1	1	0	0	0	13
Freeman	2-6	0-0	0-0	7	1	4	2	1	0	0	19
Wells	1-4	0-0	0-0	2	0	2	0	0	0	0	14
Madzarevic TEAM	1-2	0-0	0-0	1 6	1	2	0	2	0	0	11
Totals	31-62	15-27	3-5	38	16	80	21	12	2	2	200
Pct.	50.0	55.6	60.0	•••		•••			-	_	
SDSU	FG	3FG	FT	REB	F	TP	A	T	В	s	MP
Gomez, A.	0-0	0-0	0-0	3	1	0	0	1	0	0	9
Thorderson	3-6	3-5	0-0	0	2	9	0	1	1	0	15
Lark	1-3	0-1	0-0	1	0	2	1	3	0	1	-11
Fort	1-5	0-0	0-0	3	1	2	3	2	0	0	22
Gomez, G.	2-9	0-2	2-2	0	2	6	0	2	0	0	20
Villa	0-0	0-0	0-0	2	1	0	0	0	0	0	3
Bojorquez	2-5	0-0	2-3	2	1	6	1	3	0	1	14
Adams	1-3	1-1	2-4	2	0	5	0	1	0	2	5
Murray	0-6	0-4	0-0	2	3	0	0	1	0	0	24
Lowe	2-3	1-2	0-2	3	1	5	0	1	0	1	12
Gomez, L.	0-1	0-0	0-0	0	0	0	0	1	0	0	3
Edwards	1-5	0-1	0-0	3	0	2	0	0	0	0	8
Greenhouse	1-3	0-0	1-2	5	0	3	1	2	0	0	20
Vanderdoes	0-1	0-0	0-0	2	1	0	0	0	0	2	15
Terry	1-1	0-0	0-0	1	2	2	0	0	0	0	8
Ekwedike TEAM	2-5	0-0	0-0	3 4	0	4	1	1	0	0	9
Totals	17-56	5-16	7-13	36	15	46	7	19	1	7	200
Pct.	30.4	31.3	53.8		.,	.0	•	.,	'	,	200

Officials: Kathy Lynch, Kate Lucanich, Brandon Appel Technical fouls: None Attendance: 186

Score by Periods	1st	2nd	3rd	4th	Tota
Tulane '	32	11	20	17	80
San Diego State	10	17	5	14	46



	SAN D	IEGO	STAT	E 77,	SA	N D	IEG (0 70	6		
Game	6 No	v. 29	Vie	as Ar	ena	Sc	ın C)ieg	o, (Cali	f.
USD	FG	3FG	FT	REB	F	TP	Α	T	В	S	MP
Hood	4-6	0-0	1-1	8	4	9	3	0	0	2	32
Buhr	1-6	0-0	0-0	4	1	2	1	0	1	1	22
Williams	7-11	2-2	1-3	4	3	17	2	2	0	0	25
Ward-El	4-12	2-6	4-4	2	5	14	4	3	0	1	21
Hagen	5-9	1-2	2-2	1	4	13	2	3	0	0	31
Ramos	1-2	0-1	0-0	0	0	2	1	1	0	0	8
Pace	3-7	0-0	4-6	3	3	10	7	1	0	2	24
Pollock	0-3	0-0	0-0	1	1	0	1	0	0	0	6
Shepard	0-0	0-0	0-0	0	0	0	0	2	0	0	1
Hunter	0-0	0-0	0-0	0	0	0	0	0	0	0	1
Brossmann	2-3	0-1	0-0	3	1	4	1	2	1	1	14
Kissinger	0-0	0-0	0-0	0	1	0	0	0	0	0	0+
Young	2-3	0-0	1-1	3	0	5	0	0	2	1	15
TEAM				7				1			
Totals 29	9-62	5-12	13-17	36	23	76	22	15	4	8	200
Pct.	46.8	41.7	76.5								
SDSU	FG	3FG	FT	REB	F	TP	Α	т	В	S	MP
Gomez, A.											
	4-6	0-0	0-0	3	3	8	0	0	0	0	16
Thorderson	4-6 5-9	0-0 5-8	1-2	3 1	3	8 16	Ŏ	0	0		25
					3			•		0	
Thorderson	5-9	5-8	1-2	Ĭ	3	16	Ŏ	Ĭ	Ŏ	0	25
Thorderson Lark	5-9 0-4	5-8 0-1	1-2 0-2	1	3 4 0	16 0	0	Ì 1	0	0 1 1	25 23
Thorderson Lark Fort	5-9 0-4 10-16	5-8 0-1 0-0	1-2 0-2 4-6	1 4 6	3 4 0 1	16 0 24	0 1 8	1 1 3	0 0 1	0 1 1 0	25 23 34
Thorderson Lark Fort Gomez, G.	5-9 0-4 10-16 3-9	5-8 0-1 0-0 0-4	1-2 0-2 4-6 1-2	1 4 6 5	3 4 0 1 3	16 0 24 7	0 1 8 3	1 1 3 1	0 0 1 0	0 1 1 0 1	25 23 34 33
Thorderson Lark Fort Gomez, G. Adams	5-9 0-4 10-16 3-9 1-7	5-8 0-1 0-0 0-4 0-1	1-2 0-2 4-6 1-2 3-5	1 4 6 5 4	3 4 0 1 3	16 0 24 7 5	0 1 8 3 2	1 1 3 1 2	0 0 1 0 0	0 1 1 0 1	25 23 34 33 15
Thorderson Lark Fort Gomez, G. Adams Murray	5-9 0-4 10-16 3-9 1-7 3-8	5-8 0-1 0-0 0-4 0-1 2-4	1-2 0-2 4-6 1-2 3-5 2-2	1 4 6 5 4 4	3 4 0 1 3 1 2	16 0 24 7 5	0 1 8 3 2 1	1 1 3 1 2	0 0 1 0 0 0	0 1 1 0 1 1	25 23 34 33 15 13
Thorderson Lark Fort Gomez, G. Adams Murray Greenhouse.	5-9 0-4 10-16 3-9 1-7 3-8 1-2	5-8 0-1 0-0 0-4 0-1 2-4 0-0	1-2 0-2 4-6 1-2 3-5 2-2 0-0	1 4 6 5 4 4 0	3 4 0 1 3 1 2	16 0 24 7 5 10 2	0 1 8 3 2 1 0	1 1 3 1 2 1 0	0 0 1 0 0 0 0 0	0 1 1 0 1 1 1 0	25 23 34 33 15 13 16 15
Thorderson Lark Fort Gomez, G. Adams Murray Greenhouse. Vanderdoes	5-9 0-4 10-16 3-9 1-7 3-8 1-2 1-6	5-8 0-1 0-0 0-4 0-1 2-4 0-0 0-0	1-2 0-2 4-6 1-2 3-5 2-2 0-0 3-5	1 4 6 5 4 4 0 3	3 4 0 1 3 1 2	16 0 24 7 5 10 2 5	0 1 8 3 2 1 0 0	1 1 3 1 2 1 0	0 0 1 0 0 0 0 0 3	0 1 1 0 1 1 1 0 0	25 23 34 33 15 13
Thorderson Lark Fort Gomez, G. Adams Murray Greenhouse. Vanderdoes Terry	5-9 0-4 10-16 3-9 1-7 3-8 1-2 1-6 0-0	5-8 0-1 0-0 0-4 0-1 2-4 0-0 0-0	1-2 0-2 4-6 1-2 3-5 2-2 0-0 3-5 0-0	1 4 6 5 4 4 0 3 2	3 4 0 1 3 1 2 1 0	16 0 24 7 5 10 2 5 0	0 1 8 3 2 1 0 0	1 1 3 1 2 1 0 1	0 0 1 0 0 0 0 0 3 0	0 1 1 0 1 1 1 0 0	25 23 34 33 15 13 16 15 7
Thorderson Lark Fort Gomez, G. Adams Murray Greenhouse. Vanderdoes Terry Ekwedike	5-9 0-4 10-16 3-9 1-7 3-8 1-2 1-6 0-0	5-8 0-1 0-0 0-4 0-1 2-4 0-0 0-0	1-2 0-2 4-6 1-2 3-5 2-2 0-0 3-5 0-0	1 4 6 5 4 4 0 3 2	3 4 0 1 3 1 2 1 0	16 0 24 7 5 10 2 5 0	0 1 8 3 2 1 0 0	1 1 3 1 2 1 0 1 1 0	0 0 1 0 0 0 0 0 3 0	0 1 1 0 1 1 1 0 0	25 23 34 33 15 13 16 15

Officials: Melissa Barlow, Chuck Gonzalez, Michael Price Technical fouls: None Attendance: 790

Score by Periods	1st	2nd	3rd	4th	Tota
San Diego	17	17	17	25	76
San Diego State	17	18	17	25	77

UC IRVINE 67, SAN DIEGO STATE 65	
Game 8 Dec. 8 Viejas Arena San Diego, Cali	f.

UCI	rG	316	H	KFR	r	۱ľ	Α	- 1	В	>	MP
Garza	3-7	0-0	0-0	5	0	6	0	1	3	0	26
Sanders	4-9	0-0	0-0	5	1	8	0	1	0	1	20
Saiki	4-8	1-1	0-0	3	3	9	4	4	0	1	21
Ritter	1-8	1-7	0-0	6	3	3	1	2	2	2	24
Sa'Dullah	1-6	1-4	1-2	2	2	4	0	1	0	3	20
Bayman	3-4	0-0	4-4	3	0	10	5	2	0	0	28
Guglielmo	1-2	1-2	0-0	1	0	3	1	1	0	1	7
Talbert	2-7	1-5	2-4	0	0	7	1	1	0	3	21
Baumgartner	0-4	0-2	0-0	0	0	0	1	0	0	0	7
Engelstad	3-3	0-0	4-4	3	3	10	0	0	3	2	14
Blanks	3-5	0-0	1-4	5	1	7	1	0	0	1	12
TEAM				4							
Totals	25-63	5-21	12-18	37	13	67	13	13	8	14	200
Pct.	39.7	23.8	66.7								

SDSU	FG	3FG	FT	REB	F	TP	Α	T	В	S	MP
Thorderson	2-9	2-8	3-5	5	1	9	0	2	0	1	25
Vanderdoes	0-1	0-0	0-0	5	0	0	0	1	2	0	20
Lark	4-7	2-4	0-0	5	1	10	0	2	0	0	29
Fort	5-9	0-2	6-7	4	1	16	3	6	0	0	32
Gomez, G.	5-14	2-5	0-0	2	2	12	7	5	0	3	36
Adams	1-7	0-2	0-0	3	1	2	2	1	0	1	15
Murray	4-6	2-3	0-0	1	2	10	1	2	0	0	13
Gomez, A.	0-0	0-0	0-0	3	1	0	0	1	2	0	9
Greenhouse	0-1	0-0	0-0	1	0	0	1	0	0	0	8
Terry	0-0	0-0	0-0	0	0	0	0	0	0	0	2
Ekwedike	3-5	0-0	0-0	5	2	6	0	0	2	2	11
TEAM				7				1			
Totals	24-59	8-24	9-12	41	11	65	14	21	6	7	200
Pct.	41.4	18.8	60.9								

Officials: Brenda Pantoja, Bart Baldwin, Tiffany Bird Technical fouls: None Attendance: 4,148

Score by Periods	1st	2nd	3rd	4th	Total
UC Irvine	12	15	20	20	67
San Diego State	16	19	17	13	65

	JAN D										
Game 9) Dec	c. 10	Viej	as Ar	ena	Sa	n D	iego	o, C	alil	
HIU	FG	3FG	FT	REB	F	TP	Α	T	В	S	MF
Nunes	1-3	0-1	4-6	2	2	6	0	1	0	1	22
Forel	2-6	0-0	5-6	4	1	9	4	5	0	0	26
Pihl	6-13	0-0	3-6	9	3	15	2	3	0	1	30
Pendergrass	2-6	0-0	3-4	2	0	7	1	0	0	1	2
Andaya	1-7	1-5	1-2	3	2	4	1	1	0	1	13
Obong	0-1	0-0	0-0	0	0	0	1	2	0	1	
DeSimone	1-4	0-2	0-0	1	2	2	1	1	0	0	
Dougan	3-8	3-8	0-0	1	1	9	0	0	0	2	12
Davis	2-7	0-1	0-0	2	1	4	0	2	0	0	- 19
TEAM				6							
Totals	21-59	5-19	18-28	33	16	65	11	20	0	8	200
Pct.	35.6	26.3	64.3								
SDSU	FG	3FG	FT	REB	F	TP	Α	Т	В	S	MF
Thorderson	2-7	2-6	0-0	4	0	6	1	0	1	1	2
Vanderdoes	1-3	4-7	0-0	2	0	2	0	0	0	2	7
Lark	5-9	4-7	0-0	4	0	14	1	0	0	0	18
Murray	6-11	1-3	0-0	1	2	16	4	4	0	1	2
Gomez, G.	3-7	0-0	3-3	1	1	10	4	0	0	0	- 19
Villa	0-0	2-4	0-0	1	0	0	0	0	0	0	(
Adams	9-13	0-2	0-0	8	0	20	7	1	0	4	2
Brown	0-2	0-1	0-0	1	1	0	0	3	1	0	10
Lowe	0-1	0-0	0-0	1	1	0	1	0	0	0	- 1
Gomez, L.	0-0	0-0	0-0	0	0	0	1	1	0	0	
Edwards	3-5	0-0	0-0	5	0	6	0	3	0	0	1.
Greenhouse	5-8	0-1	0-0	6	1	10	4	2	0	2	10
Terry	1-1	0-0	0-0	2	2	2	0	1	2	1	13
Ekwedike	3-4	0-0	0-0	3	2	6	2	1	0	0	12
TEAM				2							
Totals	38-71	13-31	3-3	41	10	92	25	16	4	11	200
D-4	E3 E	41.0	100 0								

SAN DIEGO STATE 92 HOPE INT'I 68

Officials: Laura Rahe, Gabe Beechum, Kristyne Esparza Technical fouls: None Attendance: 588

53.5 41.9 100.0

Score by Periods	1st	2nd	3rd	4th	Total
Hope Intl.	13	14	22	19	68
San Diego State	20	21	25	27	92

SAN DIEGO STATE 78, ARIZONA 67 Game 7 | Dec. 3 | McKale Center | Tuscon, Ariz.

טכעכ	16	316	H	KFR	r	I۲	Α		В	2	MP
Vanderdoes	2-3	0-0	0-0	6	2	4	0	1	1	0	24
Lark	2-6	2-3	1-2	5	3	7	2	1	0	0	29
Fort	7-12	1-3	11-13	6	2	26	2	2	0	2	32
Gomez, G.	4-9	4-7	0-0	3	0	12	7	3	0	0	32
Thorderson	2-2	1-1	3-4	1	1	8	0	0	0	0	23
Adams	0-5	0-3	0-0	4	1	0	1	2	0	0	14
Murray	4-9	3-4	2-2	2	0	13	0	1	0	1	17
Greenhouse	1-2	0-0	2-2	2	2	4	0	0	0	0	17
Terry	1-2	0-0	2-2	3	1	4	0	0	0	0	12
TEAM				4							
Totals	23-50	11-21	21-25	36	12	78	12	10	1	3	200
ъ.	4/0	FO 4	040								
Pct.	46.0	52.4	84.0								
Pct.	46.0	52.4	84.0								
Pct.	46.U FG	3FG	84.U FT	REB	F	TP	A	Т	В	S	MP
ARIZ				REB 2	F	TP 3	A	<u>T</u>	B	S	<u>MP</u> 28
	FG	3FG	FT								
ARIZ Wright	FG	3FG	FT 0-0	2	1	3	1		0	1	28
ARIZ Wright Thomas	FG 1-6 3-9	3FG 1-4 2-7	FT 0-0 4-4	2 5	1	3 12	1		0	1	28 27
ARIZ Wright Thomas Graham	FG 1-6 3-9 7-16	3FG 1-4 2-7 0-0	FT 0-0 4-4 0-1	2 5 6	1 4 5	3 12 14	1 0 1		0 1 1	1 3 0	28 27 32
ARIZ Wright Thomas Graham Bennett	FG 1-6 3-9 7-16 10-21	3FG 1-4 2-7 0-0 1-3	FT 0-0 4-4 0-1 2-2	2 5 6 6	1 4 5 3	3 12 14 23	1 0 1	1 1 1	0 1 1 1	1 3 0 1	28 27 32 32
ARIZ Wright Thomas Graham Bennett Alonso Fatkin	1-6 3-9 7-16 10-21 0-8	3FG 1-4 2-7 0-0 1-3 0-5	0-0 4-4 0-1 2-2 0-0	2 5 6 6 4	1 4 5 3 2	3 12 14 23 0	1 0 1 1 7	1 1 1 1 0	0 1 1 1 0	1 3 0 1	28 27 32 32 35
ARIZ Wright Thomas Graham Bennett Alonso	FG 1-6 3-9 7-16 10-21 0-8 4-8	3FG 1-4 2-7 0-0 1-3 0-5 3-5	0-0 4-4 0-1 2-2 0-0 0-2	2 5 6 6 4 3	1 4 5 3 2 0	3 12 14 23 0 11	1 0 1 1 7 0	1 1 1 1 0 2	0 1 1 1 0 0	1 3 0 1 1	28 27 32 32 35 17
ARIZ Wright Thomas Graham Bennett Alonso Fatkin Kyles	FG 1-6 3-9 7-16 10-21 0-8 4-8	3FG 1-4 2-7 0-0 1-3 0-5 3-5	0-0 4-4 0-1 2-2 0-0 0-2	2 5 6 4 3 6	1 4 5 3 2 0	3 12 14 23 0 11	1 0 1 1 7 0	1 1 1 1 0 2	0 1 1 1 0 0	1 3 0 1 1	28 27 32 32 35 17

Officials: Penny Davis, Richard Waters, Rochelle Bennett Technical fouls: None Attendance: 1,555

Score by Periods	1st	2nd	3rd	4th	Tota
San Diego State	21	20	16	21	78
Arizona	20	14	15	18	67



McKynzie Fort was named the MW Player of the Week scoring 26 points to help the Aztecs beat Arizona on the road 78-67.

SANTA CLARA 48, SAN DIEGO STATE 34 Game 10 | Dec. 14 | Viejas Arena | San Diego, Calif.

SCU	FG	3FG	FT	REB	F	TP	Α	T	В	S	MP
McGwire	4-13	0-2	1-2	8	0	9	0	4	2	2	32
Berry	2-5	0-0	5-10	9	3	9	1	2	0	2	32
Toleafoa	3-9	1-4	0-0	10	3	7	0	1	0	1	25
Martin	3-10	0-0	0-0	1	0	6	6	6	0	1	36
Jimenez	2-4	1-1	0-0	2	3	5	3	0	0	0	35
Herlihy	4-6	2-3	0-0	2	1	10	2	0	0	2	25
Brigham	0-1	0-1	0-0	1	0	0	0	0	0	0	4
Flor	0-0	0-0	0-0	0	0	0	0	1	0	0	3
Braggs	1-2	0-0	0-0	0	1	2	0	0	0	0	8
TEAM				5				2			
Totals	19-50	4-11	6-12	38	11	48	12	16	2	8	200
Pct.	38.0	36.4	50.0								
SDSU	FG	3FG	FT	REB	F	TP	Α	Т	В	s	MP
Thorderson	0-4	0-4	0-0	2	4	0	0	0	0	0	17
Vanderdoes	0-4	0-4	0-0	2	i	0	Ö	Ö	Ö	2	14
				2							
Vanderdoes	0-2	0-0	0-0		1	Ŏ	Ō	Ō	Ŏ	2	14
Vanderdoes Lark	0-2 1-6	0-0 0-5	0-0 0-0	2	1	0	0	0	0	2	14 27
Vanderdoes Lark Fort	0-2 1-6 3-13	0-0 0-5 1-5	0-0 0-0 3-4	2 2 8 6	0	0 2 10	0	0	0 0 0	2 0 2	14 27 35
Vanderdoes Lark Fort Gomez, G.	0-2 1-6 3-13 3-9	0-0 0-5 1-5 1-3	0-0 0-0 3-4 0-0	2 2 8 6 3	1 0 1	0 2 10 7	0 0 1 3	0 0 6 2	0 0 0	2 0 2 4	14 27 35 30
Vanderdoes Lark Fort Gomez, G. Adams	0-2 1-6 3-13 3-9 1-9	0-0 0-5 1-5 1-3 0-4	0-0 0-0 3-4 0-0 0-0	2 2 8 6	1 0 1 1 0	0 2 10 7 2	0 0 1 3 0	0 0 6 2 2	0 0 0 0 0	2 0 2 4 1	14 27 35 30 15
Vanderdoes Lark Fort Gomez, G. Adams Murray	0-2 1-6 3-13 3-9 1-9 3-9	0-0 0-5 1-5 1-3 0-4 1-6	0-0 0-0 3-4 0-0 0-0 2-3	2 2 8 6 3	1 0 1 1 0 4	0 2 10 7 2 9	0 0 1 3 0	0 0 6 2 2 2	0 0 0 0 0 0	2 0 2 4 1	14 27 35 30 15 22
Vanderdoes Lark Fort Gomez, G. Adams Murray Gomez, A.	0-2 1-6 3-13 3-9 1-9 3-9 1-1	0-0 0-5 1-5 1-3 0-4 1-6 0-0	0-0 0-0 3-4 0-0 0-0 2-3 0-2	2 2 8 6 3 3 2 0 2	1 0 1 1 0 4 0	0 2 10 7 2 9 2	0 0 1 3 0 0	0 0 6 2 2 2	0 0 0 0 0 0 0	2 0 2 4 1 1	14 27 35 30 15 22 11 3
Vanderdoes Lark Fort Gomez, G. Adams Murray Gomez, A. Edwards Greenhouse Terry	0-2 1-6 3-13 3-9 1-9 3-9 1-1 0-0	0-0 0-5 1-5 1-3 0-4 1-6 0-0	0-0 0-0 3-4 0-0 0-0 2-3 0-2 0-0	2 2 8 6 3 3 2 0 2 2	1 0 1 1 0 4 0 0	0 2 10 7 2 9 2	0 0 1 3 0 0 0	0 0 6 2 2 2 1 0	0 0 0 0 0 0 0	2 0 2 4 1 1 0	14 27 35 30 15 22 11
Vanderdoes Lark Fort Gomez, G. Adams Murray Gomez, A. Edwards	0-2 1-6 3-13 3-9 1-9 3-9 1-1 0-0 0-4	0-0 0-5 1-5 1-3 0-4 1-6 0-0 0-0	0-0 0-0 3-4 0-0 0-0 2-3 0-2 0-0 0-0	2 2 8 6 3 3 2 0 2	1 0 1 1 0 4 0 0	0 2 10 7 2 9 2 0	0 0 1 3 0 0 0 0	0 0 6 2 2 2 1 0	0 0 0 0 0 0 0 0 0	2 0 2 4 1 1 0 1	14 27 35 30 15 22 11 3
Vanderdoes Lark Fort Gomez, G. Adams Murray Gomez, A. Edwards Greenhouse Terry Ekwedike IEAM	0-2 1-6 3-13 3-9 1-9 3-9 1-1 0-0 0-4 0-0 1-2	0-0 0-5 1-5 1-3 0-4 1-6 0-0 0-0 0-1 0-0 0-0	0-0 0-0 3-4 0-0 0-0 2-3 0-2 0-0 0-0 0-0	2 2 8 6 3 3 2 0 2 2 1 5	1 0 1 1 0 4 0 0 1 0 3	0 2 10 7 2 9 2 0 0 0	0 0 1 3 0 0 0 0 2 0	0 0 6 2 2 2 1 0 0 1	0 0 0 0 0 0 0 0	2 0 2 4 1 1 0 1 0	14 27 35 30 15 22 11 3 13 3
Vanderdoes Lark Fort Gomez, G. Adams Murray Gomez, A. Edwards Greenhouse Terry Ekwedike TEAM Totals	0-2 1-6 3-13 3-9 1-9 3-9 1-1 0-0 0-4 0-0 1-2	0-0 0-5 1-5 1-3 0-4 1-6 0-0 0-0 0-1 0-0 0-0	0-0 0-0 3-4 0-0 0-0 2-3 0-2 0-0 0-0 0-0 0-0	2 8 6 3 3 2 0 2 2 1	1 0 1 1 0 4 0 0	0 2 10 7 2 9 2 0 0	0 0 1 3 0 0 0 0 2	0 0 6 2 2 2 1 0 0	0 0 0 0 0 0 0 0 0 0	2 0 2 4 1 1 0 1 0	14 27 35 30 15 22 11 3 13
Vanderdoes Lark Fort Gomez, G. Adams Murray Gomez, A. Edwards Greenhouse Terry Ekwedike IEAM	0-2 1-6 3-13 3-9 1-9 3-9 1-1 0-0 0-4 0-0 1-2	0-0 0-5 1-5 1-3 0-4 1-6 0-0 0-0 0-1 0-0 0-0	0-0 0-0 3-4 0-0 0-0 2-3 0-2 0-0 0-0 0-0	2 2 8 6 3 3 2 0 2 2 1 5	1 0 1 1 0 4 0 0 1 0 3	0 2 10 7 2 9 2 0 0 0	0 0 1 3 0 0 0 0 2 0	0 0 6 2 2 2 1 0 0 1	0 0 0 0 0 0 0 0	2 0 2 4 1 1 0 1 0	14 27 35 30 15 22 11 3 13 3

Officials: Melissa Barlow, Cheryl Flores, Brian Woods Technical fouls: None Attendance: 617

core by Periods	1st	2nd	3rd	4th	Total
anta Clara	11	5	14	18	48
an Diego State	9	10	8	7	34

UC S	ANTA	BARB	ARA 2	77, S	AN [DIEG	io s	TAT	E 6	4	
Game 11											alif.
SDSU	FG	3FG	FT	REB	F	TP	Α	Т	В	S	MP
Thorderson	0-2	0-2	0-0	3	0	0	1	2	0	0	24
Ekwedike	2-3	0-0	0-2	4	5	4	1	2	1	0	15
<u>L</u> ark	5-8	1-2	3-5	5	2	14	0	2	0	0	26
Fort	5-12	0-1	0-1	1	3	10	4	2	0	0	38
Gomez, G.	3-10	1-2	2-2	1	2	9	3	4	0	1	30
Adams	2-8	0-3	1-2	0	2	5	0	2	0	0	15
Murray	4-5	2-2	2-2	3	5	12	2	0	0	2	13
Gomez, A.	0-0	0-0	0-0	1	3	0	0	1	0	0	.7
Greenhouse	4-4	0-0	2-2	2	0	10	0	0	0	0	15
Vanderdoes	0-2	0-0	0-2	0	1	4	0	1	0	0	17
TEAM	05.54	4 10	10.0		00		11	1/	,	3	000
Totals	25-54	4-12	10-8	23	23	64	11	16	1	3	200
Pct.	46.3	33.3	55.6								
UCSB	FG	3FG	FT	REB	F	TP	Α	T	В	S	MP
Edelman	8-12	0-0	9-9	10	3	25	0	6	0	0	26
Durr	1-3	1-2	1-2	5	2	4	2	0	1	2	27
Miller	1-4	0-1	2-2	2	5	4	1	0	0	0	13
Bates	5-12	3-8	2-4	7	2	15	3	4	0	2	40-
Porter	2-5	2-4	2-2	5	1	8	6	2	0	2	33
Jennings	0-0	0-0	0-0	0	0	0	0	0	0	0	2
Hernandez	1-3	1-3	0-0	0	0	3	1	1	0	0	10
Sahar	3-3	1-1	0-0	0	0	7	0	1	0	0	2
Roper	4-7	1-4	2-2	2	4	11	8	1	0	0	29
Radford	0-1	0-0	0-0	1	ļ	0	0	1	0	0	5
Bruening TEAM	0-0	0-0	0-0	0	1	0	0	1	0	0	3
Totals	25-50	9-23	18-21	35	19	77	21	18	1	6	200

Officials: Victor Dunomes, Andy Wolf, Sydney Mott Technical fouls: None Attendance: 638

Score by Periods San Diego State UC Santa Barbara 2nd 10 23 1st 16 7 Total

	UIAH										
Game 13	Dec.	30 1	Dee Gl	en Sn	nith S	Stadi	um	Lo	gar	1, U	tah
SDSU	FG	3FG	FT	REB	F	TP	Α	T	В	S	MP
Gomez, A.	2-3	0-0	0-0	2	1	4	0	1	0	2	18
Thorderson	3-8	3-8	2-2	2	3	11	1	0	1	0	23
Lark	2-5	2-5	0-0	3	1	6	0	0	0	0	28
Fort	8-12	0-1	3-4	6	4	19	3	4	0	1	33
Gomez, G.	1-13	0-7	2-2	1	0	4	3	4	0	0	27
Adams	1-3	0-2	3-4	3	4	5	2	0	0	0	18
Murray	1-8	1-5	0-0	6	2	3	0	2	0	2	20
Gomez L.	0-0	0-0	0-0	0	0	0	0	0	0	0	0+
Greenhouse	2-4	0-0	0-1	1	2	4	0	0	0	0	12
Vanderdoes	0-1	0-0	0-0	4	1	0	0	2	0	0	12
Ekwedike	1-1	0-0	0-1	1	3	2	0	1	0	1	9
TEAM				6							
Totals	21-58	6-28	10-14	34	21	58	9	14	1	6	200
Pct.	32.6	21.4	71.4								
USU	FG	3FG	FT	REB	F	TP	A	T	В	S	MP
Dufficy	2-7	1-4	0-0	13	4	5	3	5	1	1	36
Bassett	6-9	1-1	0-0	4	3	13	0	1	0	3	21
West	3-7	0-0	3-4	2	1	9	2	3	0	0	35
Jensen	2-6	1-2	0-0	3	3	5	1	1	0	1	21
Price	5-9	0-2	8-8	10	1	18	1	1	1	3	32
Geer	1-1	0-0	0-0	0	0	2	0	0	0	0	6
Brewster	1-11	1-4	7-8	2	0	10	2	2	1	2	27
Franson	0-0	0-0	0-0	0	0	0	0	0	0	0	1
Mason		0-0 0-0	0-0 0-0	2	0 3	0 0	0 2	0 1	0 1	0	1 21
Mason TEAM	0-0 0-1	0-0	0-0	2 2	3	Ö	2	i 1	ì	Ö	21
Mason	0-0			2				•	•	Ö	

LITAH CTATE 42 CAN DIECO CTATE 50

Officials: Cheryl Flores, Darren Krzesnik, Peter Contreras Technical fouls: San Diego State- Fort Attendance: 368

Score by Periods	1st	2nd	3rd	4th	Total
San Diego State	11	16	7	24	58
Utah State	21	15	- 11	15	62



Geena Gomez scored 21 points and dished out seven assists to help lift the Aztecs to a 75-65 win at San José State (1-10-18).

SAN DIEGO STATE 68, WYOMING 62 Game 12 | Dec. 28 | Viejas Arena | San Diego, Calif

WY0	FG	3FG	FT	REB	F	TP	Α	T	В	S	MP
Rusk	5-12	4-8	0-0	4	2	14	2	1	0	3	38
Roberts	2-10	1-4	5-5	6	4	10	1	2	0	1	35
Baker	4-10	2-6	0-0	4	1	10	0	1	0	0	24
Cotton	4-7	0-0	0-1	7	3	8	0	3	2	2	23
Tapia	1-7	0-3	3-3	1	3	5	8	5	0	0	33
Rakovic	1-4	0-0	2-2	5	1	4	0	1	0	0	13
Gomez	4-9	3-4	0-0	4	3	11	1	0	0	1	31
Snodgrass	0-0	0-0	0-0	0	0	0	0	0	0	0	- 1
Campbell	0-0	0-0	0-0	1	2	0	0	1	0	0	2
TEAM				2				_1_			
Totals	21-59	10-25	10-11	34	19	62	12	16	2	7	200
Pct.	35.6	40.0	90.9								
SDSU	FG	3FG	FT	REB	F	TP	Α	T	В	S	MP
Gomez, A.	1-2	3FG 0-0	1-2	REB 2	<u>F</u>	<u>TP</u>	A 0		<u>B</u>	<u>\$</u>	20
		0-0 2-5		2				0		1	20 27
Gomez, A.	1-2	0-0	1-2 2-2 2-6	2 4 3	3 1 1	3	0 0 1	0 1 2	1	1	20 27 36
Gomez, A. Lark Fort Gomez, G.	1-2 3-7	0-0 2-5	1-2 2-2	2	3 1 1 2	3 10	0	0 1 2 5	1	1	20 27 36 31
Gomez, A. Lark Fort Gomez, G. Thorderson	1-2 3-7 9-15	0-0 2-5 0-0	1-2 2-2 2-6	2 4 3	3 1 1	3 10 20 9 4	0 0 1	0 1 2	1 1 0	1 1 3	20 27 36 31 21
Gomez, A. Lark Fort Gomez, G.	1-2 3-7 9-15 3-8	0-0 2-5 0-0 0-2	1-2 2-2 2-6 3-4	2 4 3 3	3 1 1 2	3 10 20 9	0 0 1 3	0 1 2 5	1 1 0 0	1 1 3 1	20 27 36 31
Gomez, A. Lark Fort Gomez, G. Thorderson	1-2 3-7 9-15 3-8 1-2	0-0 2-5 0-0 0-2 0-1	1-2 2-2 2-6 3-4 2-2	2 4 3 3 1 0 2	3 1 1 2 3	3 10 20 9 4	0 0 1 3 0	0 1 2 5 0	1 1 0 0	1 1 3 1 0	20 27 36 31 21
Gomez, A. Lark Fort Gomez, G. Thorderson Adams	1-2 3-7 9-15 3-8 1-2 3-8	0-0 2-5 0-0 0-2 0-1 1-1	1-2 2-2 2-6 3-4 2-2 2-2	2 4 3 3 1 0	3 1 1 2 3 1	3 10 20 9 4 9	0 0 1 3 0	0 1 2 5 0	1 1 0 0 0	1 1 3 1 0	20 27 36 31 21 19
Gomez, A. Lark Fort Gomez, G. Thorderson Adams Murray	1-2 3-7 9-15 3-8 1-2 3-8 1-7	0-0 2-5 0-0 0-2 0-1 1-1 0-3	1-2 2-2 2-6 3-4 2-2 2-2 1-1	2 4 3 3 1 0 2	3 1 1 2 3 1 2	3 10 20 9 4 9	0 0 1 3 0 1	0 1 2 5 0 0	1 0 0 0 0	1 1 3 1 0 1	20 27 36 31 21 19
Gomez, A. Lark Fort Gomez, G. Thorderson Adams Murray Greenhouse	1-2 3-7 9-15 3-8 1-2 3-8 1-7 1-1	0-0 2-5 0-0 0-2 0-1 1-1 0-3 0-0	1-2 2-2 2-6 3-4 2-2 2-2 1-1 4-4	2 4 3 3 1 0 2 3	3 1 1 2 3 1 2	3 10 20 9 4 9 3 6	0 0 1 3 0 1 0	0 1 2 5 0 0 1	1 0 0 0 0 0	1 3 1 0 1 1	20 27 36 31 21 19 13
Gomez, A. Lark Fort Gomez, G. Thorderson Adams Murray Greenhouse Vanderdoes	1-2 3-7 9-15 3-8 1-2 3-8 1-7 1-1	0-0 2-5 0-0 0-2 0-1 1-1 0-3 0-0	1-2 2-2 2-6 3-4 2-2 2-2 1-1 4-4 2-2	2 4 3 3 1 0 2 3 9	3 1 1 2 3 1 2 1 3	3 10 20 9 4 9 3 6 4	0 0 1 3 0 1 0 0	0 1 2 5 0 0 1 1	1 0 0 0 0 0 0	1 3 1 0 1 1 1	20 27 36 31 21 19 13 14 18
Gomez, A. Lark Fort Gomez, G. Thorderson Adams Murray Greenhouse Vanderdoes Ekwedike	1-2 3-7 9-15 3-8 1-2 3-8 1-7 1-1	0-0 2-5 0-0 0-2 0-1 1-1 0-3 0-0	1-2 2-2 2-6 3-4 2-2 2-2 1-1 4-4 2-2	2 4 3 3 1 0 2 3 9	3 1 1 2 3 1 2 1 3	3 10 20 9 4 9 3 6 4	0 0 1 3 0 1 0 0	0 1 2 5 0 0 1 1	1 0 0 0 0 0 0	1 3 1 0 1 1 1	20 27 36 31 21 19 13 14 18
Gomez, A. Lark Fort Gomez, G. Thorderson Adams Murray Greenhouse Vanderdoes Ekwedike IEAM	1-2 3-7 9-15 3-8 1-2 3-8 1-7 1-1 1-3 0-1	0-0 2-5 0-0 0-2 0-1 1-1 0-3 0-0 0-0	1-2 2-2 2-6 3-4 2-2 2-2 1-1 4-4 2-2 0-0	2 4 3 1 0 2 3 9 0	3 1 1 2 3 1 2 1 3 0	3 10 20 9 4 9 3 6 4 0	0 0 1 3 0 1 0 0 1	0 1 2 5 0 0 1 1 4	1 0 0 0 0 0 0	1 1 3 1 0 1 1 1 0	20 27 36 31 21 19 13 14 18

Officials: Anita Ortega, Kent Johnson, Jack Jones Technical fouls: Wyoming- Campbell Attendance: 1,325

3rd 4th Score by Periods 2nd Total 17 20 14 18 6 San Diego State

COLORADO STATE 65, SAN DIEGO STATE 63 Game 14 | Jan. 3 | Viejas Arena | San Diego, Calif.

CSU	FG	3FG	FT	REB	F	TP	Α	T	В	S	MP
Mirkovic	4-10	0-1	0-1	9	5	8	1	1	1	1	39
Brady	0-4	0-0	0-0	2	0	0	0	0	1	0	11
Austgulen	2-7	1-3	0-0	5	0	5	1	1	0	0	37
Tvrdy	6-11	3-4	1-4	4	3	16	3	0	0	2	38
Colaívalu	12-20	2-3	3-4	7	3	29	4	4	1	2	37
Linden	2-3	0-1	0-0	0	0	4	0	2	0	0	20
Edwards	0-1	0-0	0-0	0	0	0	0	0	0	0	2
Tryggedsson	1-4	1-4	0-0	4	1	3	0	0	1	1	14
Svanholm	0-0	0-0	0-0	0	1	0	0	1	0	0	2
TEAM				2							
Totals	27-60	7-16	4-9	33	13	65	9	9	4	6	200
Pct.	45.0	43.8	44.4								
SDSU	FG	3FG	FT	REB	F	TP	A	T	В	S	MP
SDSU Gomez, A.	FG	3FG 0-0	FT 0-0	3	F 1	TP 2	A	T	B	S	21
Gomez, A. Thorderson				3							21 23
Gomez, A.	1-2	0-0	0-0	3	1 2 1	2 6 2	0 0 0	0	0	0	21 23 32
Gomez, A. Thorderson	1-2 2-5	0-0 2-5	0-0 0-0	3 2 5 16	1 2 1 2	2 6	0	0	0	0	21 23
Gomez, A. Thorderson Lark	1-2 2-5 0-6	0-0 2-5 0-3	0-0 0-0 2-2	3 2 5	1 2 1	2 6 2	0 0 0	0	0 0 0	0 0	21 23 32
Gomez, A. Thorderson Lark Fort	1-2 2-5 0-6 8-14	0-0 2-5 0-3 0-1	0-0 0-0 2-2 6-8	3 2 5 16	1 2 1 2	2 6 2 22	0 0 0 7	0 1 1 3	0 0 0 0	0 0 0	21 23 32 36
Gomez, A. Thorderson Lark Fort Gomez, G.	1-2 2-5 0-6 8-14 5-20	0-0 2-5 0-3 0-1 3-8	0-0 0-0 2-2 6-8 1-2	3 2 5 16 5	1 2 1 2 3	2 6 2 22 14	0 0 0 7 1	0 1 1 3 4	0 0 0 0	0 0 0 0	21 23 32 36 38
Gomez, A. Thorderson Lark Fort Gomez, G. Murray	1-2 2-5 0-6 8-14 5-20 5-12	0-0 2-5 0-3 0-1 3-8 2-5	0-0 0-0 2-2 6-8 1-2 0-1	3 2 5 16 5	1 2 1 2 3 2	2 6 2 22 14 12	0 0 0 7 1	0 1 1 3 4	0 0 0 0 0	0 0 0 0 0	21 23 32 36 38 23
Gomez, A. Thorderson Lark Fort Gomez, G. Murray Greenhouse	1-2 2-5 0-6 8-14 5-20 5-12 1-2	0-0 2-5 0-3 0-1 3-8 2-5 0-0	0-0 0-0 2-2 6-8 1-2 0-1 0-0	3 2 5 16 5 0	1 2 1 2 3 2 1	2 6 2 22 14 12 2	0 0 0 7 1 1	0 1 1 3 4 1	0 0 0 0 0 0	0 0 0 0 0 1 3	21 23 32 36 38 23
Gomez, A. Thorderson Lark Fort Gomez, G. Murray Greenhouse Vanderdoes	1-2 2-5 0-6 8-14 5-20 5-12 1-2	0-0 2-5 0-3 0-1 3-8 2-5 0-0	0-0 0-0 2-2 6-8 1-2 0-1 0-0	3 2 5 16 5 5 0 5	1 2 1 2 3 2 1	2 6 2 22 14 12 2	0 0 0 7 1 1	0 1 1 3 4 1	0 0 0 0 0 0	0 0 0 0 0 1 3	21 23 32 36 38 23
Gomez, A. Thorderson Lark Fort Gomez, G. Murray Greenhouse Vanderdoes TEAM	1-2 2-5 0-6 8-14 5-20 5-12 1-2	0-0 2-5 0-3 0-1 3-8 2-5 0-0 0-0	0-0 0-0 2-2 6-8 1-2 0-1 0-0 1-2	3 2 5 16 5 5 0 5	1 2 1 2 3 2 1 1	2 6 2 22 14 12 2 3	0 0 7 1 1 1 0	0 1 1 3 4 1 0	0 0 0 0 0 0	0 0 0 0 0 1 3	21 23 32 36 38 23 15

Officials: Brenda Pantoja, Bob Scofield, Cheryll Blue Technical fouls: None Attendance: 490

Score by Periods Colorado State 3rd 11 12 2nd 15 13 San Diego State

SAN DIEGO STATE 75, SAN JOSÉ STATE 65 Game 15 | Jan. 10 | The Event Center | San Jose, Calif.

CDCII	FG	250	FT	REB	F	TP		т	D	s	MP
SDSU Comoz A	1-3	3FG 0-0	0-0	6	_ <u>r_</u>	2	A 1	2	B	0	19
Gomez, A. Lark	4-8	1-3	2-4	8	3	11	0	5	0	0	27
Murray	2-8	0-4	2-4	3	2	6	0	1	1	0	20
Fort	8-15	0-4	3-4	9	2	19	7	4	0	2	39
	8-15	3-7	3-4 2-2	3	3	21	2	3	0	2	39
Gomez, G. Adams	0-13	0-1	2-2	l l	ა 4	21	1	ა 1	2	2	
						0		i	0	0	21
Lowe	0-0	0-0	0-0	0	ļ		0				3
Greenhouse	4-10	0-1	3-4	4	1	11	2	2	0	0	19
Vanderdoes	1-5	0-0	1-2	4	3	3	0	0	1	1	13
TEAM	00.77	4.17	15.01	12		7.5	10			_	000
Totals	28-67	4-16	15-21	50	21	75	13	20	6	7	200
Pct.	41.8	25.0	71.4								
SJSU	FG	3FG	FT	REB	F	TP	Α	т	В	S	MP
Lewis	4-10	0-0	0-0	4	f	8	0	t	0	0	20
Lass	6-20	0-3	4-6	ii	3	16	3	0	0	0	38
Turney	4-12	0-3	3-5	2	3	11	4	6	0	0	29
Hafoka	3-11	0-2 0-1	0-0	7	2	6	2	2	0	0	20
Anderson	0-0	0-0	0-0	Ó	í	0	0	0	0	0	16
Benally	3-9	3-9	0-0	2	i	9	0	2	0	0	23
	3-8	2-6	0-0	3	2	8	2	3	0	0	18
Marquez			0-0	11	1	0	0	ა 0	0		
Gennett	0-2	0-2						0		2	7
Harris	1-1	0-0	0-0	2	1	12	0		ļ	0	9
Wilson	0-7	0-0	4-6	9	4	4	0	2	1	1	16
Clark	0-0	0-0	0-0	0	0	0	0	0	0	0	1
Ezeonu	0-1	0-0	1-2	Ō	0	1	0	0	0	0	3
TEAM				_5_					_	_	
Totals Pct.	24-81 29.6	5-23 21.7	12-19 63.2	46	19	65	11	16	2	3	200

Officials: Michael Price, In'Fini Robinson, Gator Parrish Technical fouls: None Attendance: 813

Score by Periods 1st 2nd Total San Diego State San Jose State 20 5 26 20 14 11 75 65 15 19



	BOISE	STAT	E 86,	SAN	DIE	30 S	TAT	E 70)		
Game										Cal	if.
BSU	FG	3FG	FT	REB	F	TP	Α	T	В	S	MP
Shaw	7-9	1-1	1-1	6	3	16	2	1	0	2	27
Amundsen	6-13	3-7	4-5	4	3	19	1	0	0	0	31
Hodgins	2-5	0-0	0-0	5	2	4	10	6	1	1	34
Hermida	1-8	0-3	2-4	5	3	4	8	0	0	1	27
Lupfer	9-17	7-12	3-3	4	2	28	2	2	0	2	36
Vice-Neat	0-0	0-0	0-0	0	0	0	0	0	1	0	4
Woerner	3-6	1-2	0-0	3	1	7	0	0	0	0	19
Harrell	2-4	0-0	0-0	3	2	4	1	0	0	0	13
Coleman TEAM	2-3	0-0	0-0	2 1	2	4	1	1	0	0	9
Totals	32-65	12-25	10-13	33	18	86	25	10	2	6	200
Pct.	49.2	48.0	76.9						_	-	
SDSU	FG	3FG	FT	REB	F	TP	A	T	В	S	MP
Gomez, A.	2-2	0-0	0-0	2	1	4	0	0	0	0	15
Lark	3-6	2-3	0-0	6	1	8	1	1	0	0	24
Murray	2-6	0-1	0-0	1	2	4	0	2	0	0	17
Fort	4-9	0-0	5-6	1	1	13	4	1	0	1	35
Gomez, G.	3-13	1-4	7-8	4	3	14	0	4	1	1	36
Adams	2-6	0-1	0-0	1	5	4	0	2	0	1	23
Brown	0-0	0-0	0-0	0	0	0	0	0	0	0	0+
Lowe	0-0	0-0	0-0	0	0	0	0	1	0	0	1
Edwards	0-0	0-0	0-0	0	0	0	0	0	0	0]
Greenhouse	4-7	0-0	4-5	3	1	12	2	1	0	0	25
Vanderdoes	3-3	0-0	5-5	8 3	4	11	0	3	0	1	23
TEAM				29	18	70	7	15	1	4	200
TEAM Totals	23-52	3-9	21-24	29	10	70	1	1)	- 1	4	200

7 Jar	ı. 17	Save	e Mai	rt Ce	ente	r F	resi	10,	Ca	lif.
FG	3FG	FT	REB	F	TP	Α	T	В	S	MP
										30
										17
										12
										39
										38
										26
							•	•	•	7
									•	15
										13
0-0	0-0	0-0		0	0	0	0	0	0	3
			36	17	53	10	17	2	8	200
35.1	21.4	58.8								
FG	3FG	FT	REB	F	TP	Α	Т	В	S	MP
5-8	0-0	1-2	6	3	11	1		0	1	30
4-6	0-0	0-0	3	4	8	0	2	1	1	17
3-11	0-5	1-2	9	1	7	2	1	0	1	33
1-5	1-3	0-0	7	1	3	2	2	0	3	31
2-6	0-2	2-3	5	1	6		2	0	0	38
0-0	0-0	0-0	0	0	0	1	1	0	1	2
1-3	0-1	0-0	0	1		0	0	0	0	3
1.0	Λ1	0.0	2	1	2	1	1	0	0	13
1-2	1-2	0-0	0	2	3	Ó	0	0	0	2
				2		0	0 1	0	0	2 26
1-2	1-2	0-0	0	2	3	•	•	•		-
1-2 9-12	1-2 1-2 0-0	0-0 3-7 0-0	0 5 1 0	2 2 0	3 22 0	1 0	1 0 1	0	0	26 5
1-2 9-12	1-2 1-2	0-0 3-7	0 5 1	2	3 22	ĭ	ĭ	Ö	0	26
	7 Jan FG 3-7 1-1 0-5 8-17 1-9 3-8 0-2 3-6 1-2 0-0 0-2 0-57 35.1 FG 5-8 4-6 0-0 0-1 3-1	FG 3FG 3-7 1-4 1-1 0-0 0-5 0-2 8-17 1-2 1-9 1-4 3-8 0-2 0-2 0-0 3-6 0-0 1-2 0-0 0-0 0-0 20-57 3-14 35.1 21.4 FG 3FG 5-8 0-0 4-6 0-0 3-11 0-5 1-5 1-3 2-6 0-2 0-0 0-0 1-3 0-1	Jan. 17 Save FG 3FG FT	Main Main					FG 3FG FI REB F TP A T B 3.7 1.4 0-0 8 1 7 0 4 0 0 1 0 0 0 0 0 0 0 0 0 0 0 0 0 0 0 0 0 0 0 0 0 0 0 0 0 0 0 0 0 0 0 0 0 0 0 0 0 0 0 0 0 0 0 0 0 0 0 0 0 0 0 0 0 0 0 0 0 0 0 0 0 0 0 0 0 0 0 0 0 0 0 0 0 0 0 0 0 0 0 0 0 0 0 0 0	

SDSU	FG	3FG	FT	REB	F	TP	A	Ţ	В	S	MF
Gomez, A.	0-0	0-0	1-2	0	0	1	1	0	0	0	
Lark	2-5	1-2	0-0	6	1	5	1	4	0	0	26
Murray	5-13	2-6	0-0	5 3	1	12	2	2	0	2	26
Fort	2-10	1-5	2-2	3	1	7	3	1	0	1	35
Gomez, G.	4-8	4-6	0-0	0	2	12	1	5	0	1	34
Adams	1-6	0-0	0-0	2	3	2	1	2	0	1	14
Brown	0-2	0-2	0-0	1	1	0	0	1	0	0	8
Lowe	0-2	0-1	0-0	0	0	0	0	0	0	0	4
Gomez, L.	0-0	0-0	0-0	0	0	0	0	1	0	0	7
Edwards	1-2	0-1	1-2	3	1	3	0	2	0	0	
Greenhouse	0-1	0-0	0-2	1	0	0	1	0	0	0	21
Vanderdoes	0-1	0-0	0-0	2	3	0	0	0	1	0	9
Ekwedike	0-2	0-0	1-2	4	0	1	0	1	0	0	6
TEAM				4				_1_			
Totals	15-52	8-23	5-10	31	13	43	10	20	1	5	200
Pct.	28.8	34.8	50.0								
CSU	FG	3FG	FT	REB	F	TP	A	T	В	S	MF
Mirkovic	5-6	1-1	1-1	3	1	12	1	2	2	1	23
Austgulen	4-8	2-5	0-0	5	0	10	2	1	0	1	31
Tryggedsson	1-3	0-2	0-0	5	1	2	2	1	0	0	27
Tvrdy	12-18	2-5	2-3	10	1	28	1	0	0	4	36
Colaívalu	0-4	0-1	0-0	3	1	0	5	1	0	2	21
Linden	0-2	0-1	2-2	3	2	2	0	2	0	1	15
Edwards	0-4	0-1	0-0	1	1	0	0	1	0	1	9
Svanholm	0-1	0-1	0-0	0	0	0	0	0	0	0	3
Kaiser	2-3	1-2	0-0	2	0	5	0	0	0	0	8
Brady	1-2	0-0	0-0	0	0	2	0	0	0	0	4
Davis	2-6	0-0	0-0	5	Ō	4	Ĩ	Ō	Ō	Ō	9
Devos	3-6	1-2	0-0	4	2	7	i	3	Ō	i	14
				Ò				Ĺ			
IEAM				41	9	72	13	12	2	11	200
TEAM Totals	30-63	7-21	5-6	41	7	1 L	ıο	17		11	200

COLORADO STATE 72, SAN DIEGO STATE 43

Officials: Kyle Bacon, Bob Scofield, Ify Sea Technical fouls: None Attendance: 1,175

Score by Periods	1st	2nd	3rd	4th	Total
San Diego State	17	12	9	5	43
Colorado State	15	20	30	7	72

 Score by Periods
 1st
 2nd
 3rd
 4th
 Total

 Boise State
 18
 18
 24
 26
 86

 San Diego State
 22
 21
 14
 13
 70

Attendance: 674

(Regional Property of the Prop	
	AN DIEGO STATE
	120
-	\$ (5)/S
-	

Najé Murray scored a career-high 29 points and hit seven threepointers in SDSU's 97-89 win over New Mexico (1-20-18).

SAN DIEGO STATE 97, NEW MEXICO 89
Game 18 Jan. 20 Viejas Arena San Diego, Calif.

3rd 4th 12 16 18 19 Total 53 64

Officials: Chuck Gonzalez, Randy Campbell, Cheryl Flores

1st 2nd 14 11 13 14

Technical fouls: None Attendance: 2,122

Score by Periods San Diego State Fresno State

NM	FG	3FG	FT	REB	F	TP	A	T	В	S	MP
Nunn	3-7	0-0	4-4	2	5	10	1	1	0	0	16
Beynon	17-31	4-11	3-4	5	3	41	8	0	0	4	40
Buck	3-11	1-7	0-0	7	3	7	2	1	1	0	31
Lapeyrolerie	4-9	3-7	2-2	8	3	13	2	0	0	0	38
Smith	1-2	0-0	2-2	1	1	4	0	0	0	0	16
Flye	1-4	1-2	0-0	3	3	3	1	0	0	1	14
Burleson	1-3	0-0	2-3	4	2	4	0	2	0	0	18
Moore	1-2	0-0	0-0	0	1	2	0	0	0	0	8
Anderson	2-3	0-0	1-2	0	0	5	0	0	2	0	16
Washington	0-2	0-0	0-0	0	0	0	0	0	0	0	3
TEAM				3							
Totals	33-74	9-27	14-17	33	21	89	14	4	3	5	200
Pct.	44.6	33.3	82.4								
SDSU	FG	3FG	FT	REB	F	TP	A	T	В	S	MP
Gomez, A.	2-2	0-0	0-0	1	3	4	2	1	0	0	15
Lark '	2-6	0-3	0-0	6	3	4	1	2	0	0	24
Murray	11-18	7-13	0-0	6	3	29	2	0	0	1	36
Fort '	12-19	2-2	6-8	9	4	32	4	3	0	0	34
Gomez, G.	2-8	2-6	0-0	4	3	6	11	1	0	1	30
Adams [']	3-7	1-3	0-0	4	1	7	5	2	0	0	20
Greenhouse	4-7	0-0	3-4	3	0	11	2	0	0	0	21
Vanderdoes	1-3	0-1	2-2	6	1	4	2	2	0	1	18
Ekwedike	0-2	0-0	0-0	2	1	0	0	1	0	0	2
TEAM				4							
Totals	37-72	12-28	11-14	45	19	97	28	12	0	3	200

Officials: Kent Johnson, Lorena Ahumada, Robert Strong Technical fouls: None Attendance: 886

Score by Periods	1st	2nd	3rd	4th	Total
New Mexico	28	16	23	22	89
San Diego State	28	20	18	31	97

UNLV 75, SAN DIEGO STATE 64
Game 20 Jan. 27 Viejas Arena San Diego, Calif.

FG 3FG FT REB F TP A T B S MP

	7-21	3-8	4-6	16	- 1	21	2	0	0	- 1	3/
Bell	2-4	0-1	0-0	2	2	4	1	1	2	0	26
Strawther	2-5	0-0	0-0	9	4	4	1	5	0	1	23
Johnson	6-14	2-6	9-10	2	3	23	2	2	0	1	36
Wheatley	4-12	0-0	4-6	6	0	12	5	2	0	2	36
Wharton	0-0	0-0	0-0	0	1	0	0	0	0	0	7
Sheppard	0-1	0-0	2-4	1	1	2	0	0	0	0	4
Anderson	2-3	0-1	0-0	4	2	5	1	1	0	1	13
Wade	2-3	0-0	0-0	4	1	4	1	0	0	2	18
TEAM				_1_							
Totals	25-63	6-16	19-26	45	15	75	13	11	2	8	200
Pct.	39.7	37.5	73.1								
SDSU	FG	3FG	FT	REB	F	TP	Α	T	В	s	MP
Gomez, A.	2-2	0-0	0-0	4	1	4	1	0	0	0	18
						17	1	•			OΓ
Lark	7-10	3-4	0-0	5	5	17	1	3	0	0	25
Lark Murray	7-10 2-10	3-4 1-5	0-0 0-0	4	3	5	2	2	0	0	22
Murray	2-10	1-5	0-0	4	3 4 4	5	2	2 5 0	Ō	Ö	22
Murray Fort Gomez, G Adams	2-10 4-12	1-5 0-4	0-0 2-4	4	3 4 4 2	5 10	2	2 5	0	0	22 40
Murray Fort Gomez, G	2-10 4-12 6-12	1-5 0-4 5-8	0-0 2-4 0-0	4 5 6	3 4 4	5 10 17	2 8 6	2 5 0	0 2 1	0	22 40 37
Murray Fort Gomez, G Adams	2-10 4-12 6-12 2-9	1-5 0-4 5-8 1-4	0-0 2-4 0-0 2-4	4 5 6 0 0	3 4 4 2	5 10 17 7	2 8 6 1	2 5 0 3	0 2 1 0	0 1 1 0	22 40 37 21
Murray Fort Gomez, G Adams Edwards	2-10 4-12 6-12 2-9 0-0	1-5 0-4 5-8 1-4 0-0	0-0 2-4 0-0 2-4 0-0	4 5 6 0 0	3 4 4 2 0	5 10 17 7 0	2 8 6 1 0	2 5 0 3 1	0 2 1 0 0	0 1 1 0 1	22 40 37 21 3
Murray Fort Gomez, G Adams Edwards Greenhouse Vanderdoes Ekwedike	2-10 4-12 6-12 2-9 0-0 2-4	1-5 0-4 5-8 1-4 0-0	0-0 2-4 0-0 2-4 0-0 0-0	4 5 6 0 0 1 2	3 4 4 2 0 0	5 10 17 7 0 4	2 8 6 1 0	2 5 0 3 1	0 2 1 0 0	0 1 1 0 1	22 40 37 21 3 12
Murray Fort Gomez, G Adams Edwards Greenhouse Vanderdoes	2-10 4-12 6-12 2-9 0-0 2-4 0-1	1-5 0-4 5-8 1-4 0-0 0-0	0-0 2-4 0-0 2-4 0-0 0-0 0-0	4 5 6 0 0 1 2	3 4 4 2 0 0	5 10 17 7 0 4 0	2 8 6 1 0 0	2 5 0 3 1 0	0 2 1 0 0 0	0 1 1 0 1 0	22 40 37 21 3 12 19

Officials: Chuck Gonzalez, Shelley Nakasone, Darla Foutz Technical fouls: UNLY- Wade, San Diego State- Lark Attendance: 2,400

Score by Periods	1st	2nd	3rd	4th	Tota
UNLY '	11	15	23	26	75
San Diego State	21	14	15	14	64





Naomi Ekwedike hauled in a career-high seven rebounds and chipped in six points at UNLV (2-17-18).

FRESNO STATE 66, SAN DIEGO STATE 60 Game 22 | Feb. 7 | Viejas Arena | San Diego, Calif.

FS	FG	3FG	FT	REB	F	TP	Α	T	В	S	MP
Utti	6-8	0-0	2-3	5	2	14	1	4	1	4	39
Ogier	4-7	0-1	0-1	3	3	8	1	0	0	2	21
Knishka	2-6	0-3	0-0	5	3	4	3	3	0	0	28
White	2-11	1-5	3-6	3	3	8	4	3	0	1	25
Gamez	3-6	0-2	2-3	4	1	8	4	5	0	4	38
Noyer	3-5	1-1	0-0	5	0	7	2	0	0	0	11
Porter	0-1	0-0	0-0	2	1	0	1	0	0	0	8
Delaney	3-4	2-3	0-0	0	0	8	0	0	0	0	9
Cavey	3-6	1-2	2-3	2	2	9	5	1	0	2	21
TEAM				3							
Totals	26-54	5-17	9-16	32	15	66	21	16	1	13	200
Pct.	48.1	29.4	56.3								
SDSU	FG	3FG	FT	REB	F	TP	Α	T	В	S	MP
Gomez, A.	0-1	0-0	0-0	2	0	0	0	0	0	0	9
Gomez, A. Lark	0-1 2-7	0-0 0-3	0-0 0-0	2 7	0	0 4	0	0	0	0	9 32
Gomez, A.	0-1 2-7 2-13	0-0 0-3 1-10	0-0 0-0 2-2	2 7 3	0 3 3	0 4 7	0 1 4	0 4 1	0 0	0 2 0	9 32 27
Gomez, A. Lark	0-1 2-7 2-13 3-16	0-0 0-3	0-0 0-0 2-2 2-2	2 7 3 10	0 3 3 2	0 4	0	0 4 1 3	0	0 2 0 3	9 32 27 40
Gomez, A. Lark Murray Fort Gomez, G.	0-1 2-7 2-13 3-16 5-9	0-0 0-3 1-10 0-1 4-6	0-0 0-0 2-2 2-2 0-0	2 7 3 10 5	0 3 3 2 3	0 4 7 8 14	0 1 4 9	0 4 1 3 7	0 0 0 0 0	0 2 0 3 2	9 32 27 40 34
Gomez, A. Lark Murray Fort	0-1 2-7 2-13 3-16	0-0 0-3 1-10 0-1	0-0 0-0 2-2 2-2	2 7 3 10	0 3 3 2	0 4 7 8	0 1 4 9	0 4 1 3	0 0 0 0	0 2 0 3	9 32 27 40
Gomez, A. Lark Murray Fort Gomez, G.	0-1 2-7 2-13 3-16 5-9	0-0 0-3 1-10 0-1 4-6	0-0 0-0 2-2 2-2 0-0	2 7 3 10 5 1	0 3 3 2 3	0 4 7 8 14	0 1 4 9	0 4 1 3 7	0 0 0 0 0	0 2 0 3 2	9 32 27 40 34
Gomez, A. Lark Murray Fort Gomez, G. Adams Lowe Greenhouse	0-1 2-7 2-13 3-16 5-9 4-8	0-0 0-3 1-10 0-1 4-6 0-1	0-0 0-0 2-2 2-2 0-0 2-2	2 7 3 10 5 1 0 5	0 3 3 2 3 3	0 4 7 8 14 10	0 1 4 9 1	0 4 1 3 7	0 0 0 0 0	0 2 0 3 2	9 32 27 40 34 20
Gomez, A. Lark Murray Fort Gomez, G. Adams Lowe	0-1 2-7 2-13 3-16 5-9 4-8 0-0	0-0 0-3 1-10 0-1 4-6 0-1 0-0	0-0 0-0 2-2 2-2 0-0 2-2 0-0	2 7 3 10 5 1 0 5	0 3 3 2 3 3 0	0 4 7 8 14 10 0	0 1 4 9 1 1 0	0 4 1 3 7 1 0	0 0 0 0 1 0	0 2 0 3 2 1 0	9 32 27 40 34 20 0+
Gomez, A. Lark Murray Fort Gomez, G. Adams Lowe Greenhouse	0-1 2-7 2-13 3-16 5-9 4-8 0-0 5-8	0-0 0-3 1-10 0-1 4-6 0-1 0-0 0-0	0-0 0-0 2-2 2-2 0-0 2-2 0-0 2-5	2 7 3 10 5 1 0 5	0 3 3 2 3 3 0	0 4 7 8 14 10 0	0 1 4 9 1 1 0 0	0 4 1 3 7 1 0	0 0 0 0 1 0 0	0 2 0 3 2 1 0 0	9 32 27 40 34 20 0+ 17
Gomez, A. Lark Murray Fort Gomez, G. Adams Lowe Greenhouse Vanderdoes	0-1 2-7 2-13 3-16 5-9 4-8 0-0 5-8 2-3	0-0 0-3 1-10 0-1 4-6 0-1 0-0 0-0	0-0 0-0 2-2 2-2 0-0 2-2 0-0 2-5 1-3	2 7 3 10 5 1 0 5 3 2	0 3 3 2 3 3 0 1	0 4 7 8 14 10 0 12 5	0 1 4 9 1 1 0 0	0 4 1 3 7 1 0 1	0 0 0 0 1 0 0	0 2 0 3 2 1 0 0	9 32 27 40 34 20 0+ 17 18
Gomez, A. Lark Murray Fort Gomez, G. Adams Lowe Greenhouse Vanderdoes Ekwedike	0-1 2-7 2-13 3-16 5-9 4-8 0-0 5-8 2-3	0-0 0-3 1-10 0-1 4-6 0-1 0-0 0-0	0-0 0-0 2-2 2-2 0-0 2-2 0-0 2-5 1-3	2 7 3 10 5 1 0 5 3 2	0 3 3 2 3 3 0 1	0 4 7 8 14 10 0 12 5	0 1 4 9 1 1 0 0	0 4 1 3 7 1 0 1	0 0 0 0 1 0 0	0 2 0 3 2 1 0 0	9 32 27 40 34 20 0+ 17 18

Officials: Lisa Jones, Anita Oretga, Chuck Gonzalez Technical fouls: None Attendance: 4,306

Score by Periods	1st	2nd	3rd	4th	Tota
Fresno Śtate	12	11	16	27	66
San Diego State	13	11	19	17	60

WYOMING 70, SAN DIEGO STATE 50 Game 24 | Feb. 14 | Arena-Auditorium | Laramie, Wyo.

SDSU	FG	3FG	FT	REB	F	TP	Α	Т	В	S	MP
Vanderdoes	0-5	0-0	1-2	2	1	1	1	1	1	0	18
Lark	2-3	0-1	0-0	5	2	4	1	0	0	0	23
Murray	1-7	1-3	1-2	0	3	4	0	1	0	1	22
Fort	6-12	1-1	4-5	3	0	17	0	0	0	0	32
Gomez, G.	5-10	1-4	0-0	5	0	11	1	2	0	0	32
Adams	1-8	0-0	4-4	3	1	6	1	0	0	0	21
Gomez, A.	0-1	0-0	0-0	2	1	0	0	1	0	0	15
Brown	0-0	0-0	0-0	1	0	0	0	1	0	0	3
Lowe	0-1	0-0	0-0	0	2	0	0	1	0	0	9
Gomez, L.	0-0	0-0	0-0	0	0	0	0	0	0	0	2
Edwards	1-2	1-1	0-0	1	0	3	0	0	0	0	4
Greenhouse	2-4	0-0	0-0	2	1	4	1	1	0	0	19
TEAM				6							
Totals	18-53	4-10	10-13	30	11	50	5	8	1	1	200
Pct.	34.0	40.0	76.9								
WYO	FG	3FG	FT	REB	F	TP	A	T	В	S	MP
Rusk	5-11	5-8	2-2	5	0	17	3	0	0	0	32
Rusk Baker	5-11 0-4	5-8 0-2	2-2 0-1	5	0	17 0	3	0	0	0	32 18
Rusk Baker Cotton	5-11 0-4 5-9	5-8 0-2 0-0	2-2 0-1 1-1	5 6 10	0 0 2	17 0 11	3 4 2	0 0 2	0 0	0 0 1	32 18 27
Rusk Baker Cotton Roberts	5-11 0-4 5-9 7-9	5-8 0-2 0-0 4-5	2-2 0-1 1-1 0-0	5 6 10 6	0 0 2 3	17 0 11 18	3 4 2 0	0 0 2 0	0 0 0 0	0 0 1 0	32 18 27 25
Rusk Baker Cotton Roberts Tapia	5-11 0-4 5-9 7-9 1-2	5-8 0-2 0-0 4-5 1-1	2-2 0-1 1-1 0-0 0-0	5 6 10 6	0 0 2 3 1	17 0 11 18 3	3 4 2 0 5	0 0 2 0 4	0 0 0 0	0 0 1 0 0	32 18 27 25 29
Rusk Baker Cotton Roberts Tapia Rakovic	5-11 0-4 5-9 7-9 1-2 1-4	5-8 0-2 0-0 4-5 1-1 0-1	2-2 0-1 1-1 0-0 0-0 0-0	5 6 10 6 1	0 0 2 3 1 0	17 0 11 18 3 2	3 4 2 0 5	0 0 2 0 4 0	0 0 0 0 0	0 0 1 0 0	32 18 27 25 29 15
Rusk Baker Cotton Roberts Tapia Rakovic Kepenc	5-11 0-4 5-9 7-9 1-2 1-4 0-1	5-8 0-2 0-0 4-5 1-1 0-1	2-2 0-1 1-1 0-0 0-0 0-0 0-0	5 6 10 6 1 2	0 0 2 3 1 0	17 0 11 18 3 2 0	3 4 2 0 5 1	0 0 2 0 4 0 0	0 0 0 0 0 0	0 0 1 0 0 0	32 18 27 25 29 15 3
Rusk Baker Cotton Roberts Tapia Rakovic Kepenc Gomez	5-11 0-4 5-9 7-9 1-2 1-4 0-1 4-8	5-8 0-2 0-0 4-5 1-1 0-1 0-1 2-4	2-2 0-1 1-1 0-0 0-0 0-0 0-0 0-0	5 6 10 6 1 2 0 3	0 0 2 3 1 0 0	17 0 11 18 3 2 0	3 4 2 0 5 1 0 5	0 0 2 0 4 0 0	0 0 0 0 0 0	0 0 1 0 0 0	32 18 27 25 29 15 3 22
Rusk Baker Cotton Roberts Tapia Rakovic Kepenc Gomez Snodgrass	5-11 0-4 5-9 7-9 1-2 1-4 0-1 4-8 0-0	5-8 0-2 0-0 4-5 1-1 0-1 0-1 2-4 0-0	2-2 0-1 1-1 0-0 0-0 0-0 0-0 0-0	5 6 10 6 1 2 0 3	0 0 2 3 1 0 0 0	17 0 11 18 3 2 0 10	3 4 2 0 5 1 0 5	0 0 2 0 4 0 0 1	0 0 0 0 0 0 0	0 0 1 0 0 0 0	32 18 27 25 29 15 3 22 2
Rusk Baker Cotton Roberts Tapia Rakovic Kepenc Gomez Snodgrass Raca	5-11 0-4 5-9 7-9 1-2 1-4 0-1 4-8 0-0 4-8	5-8 0-2 0-0 4-5 1-1 0-1 0-1 2-4 0-0 1-5	2-2 0-1 1-1 0-0 0-0 0-0 0-0 0-0 0-0	5 6 10 6 1 2 0 3	0 0 2 3 1 0 0 0	17 0 11 18 3 2 0 10 0	3 4 2 0 5 1 0 5 0 0	0 0 2 0 4 0 0	0 0 0 0 0 0	0 0 1 0 0 0 0 0	32 18 27 25 29 15 3 22 2
Rusk Baker Cotton Roberts Tapia Rakovic Kepenc Gomez Snodgrass Raca Campbell	5-11 0-4 5-9 7-9 1-2 1-4 0-1 4-8 0-0 4-8 0-1	5-8 0-2 0-0 4-5 1-1 0-1 2-4 0-0 1-5 0-0	2-2 0-1 1-1 0-0 0-0 0-0 0-0 0-0 0-0 0-0	5 6 10 6 1 2 0 3 0	0 0 2 3 1 0 0 0	17 0 11 18 3 2 0 10 0 9	3 4 2 0 5 1 0 5 0 0	0 0 2 0 4 0 0 1 0	0 0 0 0 0 0 0 0	0 0 1 0 0 0 0 0	32 18 27 25 29 15 3 22 2 16
Rusk Baker Cotton Roberts Tapia Rakovic Kepenc Gomez Snodgrass Raca Campbell Tucker	5-11 0-4 5-9 7-9 1-2 1-4 0-1 4-8 0-0 4-8	5-8 0-2 0-0 4-5 1-1 0-1 0-1 2-4 0-0 1-5	2-2 0-1 1-1 0-0 0-0 0-0 0-0 0-0 0-0	5 6 10 6 1 2 0 3 0	0 0 2 3 1 0 0 0	17 0 11 18 3 2 0 10 0	3 4 2 0 5 1 0 5 0 0	0 0 2 0 4 0 0 1 0	0 0 0 0 0 0 0	0 0 1 0 0 0 0 0	32 18 27 25 29 15 3 22 2
Rusk Baker Cotton Roberts Tapia Rakovic Kepenc Gomez Snodgrass Raca Campbell Tucker TEAM	5-11 0-4 5-9 7-9 1-2 1-4 0-1 4-8 0-0 4-8 0-1 0-0	5-8 0-2 0-0 4-5 1-1 0-1 2-4 0-0 1-5 0-0 0-0	2-2 0-1 1-1 0-0 0-0 0-0 0-0 0-0 0-0 0-0 0-0	5 6 10 6 1 2 0 3 0 1 1 0	0 0 2 3 1 0 0 0 0	17 0 11 18 3 2 0 10 0 9	3 4 2 0 5 1 0 5 0 0 0	0 0 2 0 4 0 0 1 0 0 1	0 0 0 0 0 0 0 0 0	0 0 1 0 0 0 0 0 0	32 18 27 25 29 15 3 22 2 16 9
Rusk Baker Cotton Roberts Tapia Rakovic Kepenc Gomez Snodgrass Raca Campbell Tucker	5-11 0-4 5-9 7-9 1-2 1-4 0-1 4-8 0-0 4-8 0-1	5-8 0-2 0-0 4-5 1-1 0-1 2-4 0-0 1-5 0-0	2-2 0-1 1-1 0-0 0-0 0-0 0-0 0-0 0-0 0-0	5 6 10 6 1 2 0 3 0	0 0 2 3 1 0 0 0	17 0 11 18 3 2 0 10 0 9	3 4 2 0 5 1 0 5 0 0	0 0 2 0 4 0 0 1 0	0 0 0 0 0 0 0 0	0 0 1 0 0 0 0 0	32 18 27 25 29 15 3 22 2 16

Officials: Brena Pantoja, Julie Krommenhoek, Randy Campbell Technical fouls: None Attendance: 2,525

Score by Periods	lst	2nd	3rd	4th	Tota
San Diego State	13	13	8	16	50
Wyoming	19	19	17	15	70

AIR FORCE 61, SAN DIEGO STATE 51 Game 21 | Feb. 3 | Clune Arena | USAF Academy, Colo.

	•										
SDSU	FG	3FG	FT	REB	F	TP	Α	T	В	S	MP
Gomez, A.	1-1	0-0	0-0	1	1	2	0	1	0	2	19
Lark	4-8	2-6	0-0	4	3	10	1	4	1	1	27
Murray	2-7	1-2	0-0	1	3	5	0	0	1	1	22
Fort '	6-12	0-0	8-9	8	1	20	1	5	0	1	33
Gomez, G.	1-6	0-2	3-3	7	0	5	2	4	0	1	31
Adams	2-7	0-2	0-0	0	2	4	0	3	0	0	21
Brown	0-0	0-0	0-0	0	0	0	0	0	0	0	- 1
Lowe	1-2	0-0	0-0	0	0	2	0	0	0	0	13
Greenhouse	0-0	0-0	0-0	2	0	0	0	2	0	1	12
Vanderdoes	0-2	0-0	3-4	5	1	3	0	1	3	0	19
Ekwedike	0-1	0-0	0-0	i	0	0	0	0	0	0	2
TEAM				3							
Totals	17-46	3-12	14-16	32	11	51	4	20	5	7	200
Pct.	37.0	25.0	87.5								
AF	FG	3FG	FT	REB	F	TP	A	т	В	S	MP
Itugbu	0-2	0-0	0-0	2	4	0	0	1	0	1	22
Porter	5-9	0-0	2-2	14	1	12	4	3	0	1	39
Conroe	8-17	3-10	0-0	6	2	19	2	2	0	2	35
Chapman	3-4	0-0	3-4	3	2	9	1	2	0	0	27
Immel	4-15	3-10	1-2	4	0	12	3	4	0	5	34
Bennett	4-12	0-1	1-2	3	4	9	2	1	1	1	30
Springfield	0-0	0-0	0-0	0	0	0	1	0	0	0	2
Beale	0-3	0-2	0-0	0	1	0	1	0	0	0	8
McFalls	0-0	0-0	0-0	1	0	0	0	0	0	1	3
TEAM				5				2			
Totals	24-62	6-23	7-10	38	14	61	14	15	1	11	200
Pct.	38.7	26.1	70.0								

Officials: Melissa Barlow, Randy Campell, Robert Strong Technical fouls: None Attendance: 918

 Score by Periods
 1st
 2nd
 3rd
 4th
 Toto

 San Diego State
 10
 18
 21
 2
 51

 Air Force
 17
 11
 19
 14
 61

SAN DIEGO STATE 75, NEVADA 72 Game 23 | Feb. 10 | Viejas Arena | San Diego, Calif.

NV	FG	3FG	FT	REB	F	TP	Α	Т	В	S	MP
Zeller	8-14	0-0	3-4	9	4	19	0	5	1	0	25
Cephas	7-10	0-0	1-2	18	1	15	2	2	1	0	31
Bergman	2-6	1-3	0-0	2	3	5	3	1	0	1	16
Moe	3-12	0-3	3-5	3	4	9	4	4	0	0	34
Redmon	4-11	0-1	3-4		3	11	3	0	0	3	37
Sumilong	0-3	0-2	0-0	0	0	0	0	0	0	0	5
Briggs	2-3	0-0	2-2	5	2	6	3	0	0	1	24
Tobey	0-0	0-0	0-0	0	0	0	0	0	0	0	1
King	3-10	1-3	0-0	1	2	7	4	2	0	3	27
TEAM				_1_							
Totals	29-69	2-12	12-17	42	19	72	19	14	2	8	200
Pct.	42.0	16.7	70.6								
SDSU	FG	3FG	FT	REB	F	TP	Α	T	В	S	MP
Vanderdoes	2-2	0-0	0-0	2	4	4	1	0	0	1	19
Vanderdoes Lakrk	2-2 2-5	0-0 2-3	0-0 0-0	2	4	4 6	1 0	0	0	1	19 14
Vanderdoes Lakrk Murray	2-2 2-5 4-9	0-0 2-3 2-5	0-0 0-0 1-2	2 2 4	4 3 2	4 6 11	1 0 3	0 1 3	0 0 1	1 0 0	19 14 25
Vanderdoes Lakrk Murray Fort	2-2 2-5 4-9 6-15	0-0 2-3 2-5 0-0	0-0 0-0 1-2 3-4	2 2 4 2	4 3 2 0	4 6 11 15	1 0 3 1	0 1 3 2	0 0 1 0	1 0 0 3	19 14 25 36
Vanderdoes Lakrk Murray Fort Gomez, G.	2-2 2-5 4-9 6-15 4-9	0-0 2-3 2-5 0-0 4-8	0-0 0-0 1-2 3-4 6-6	2 2 4 2 3	4 3 2 0 4	4 6 11 15 18	1 0 3 1 6	0 1 3 2 5	0 0 1 0	1 0 0	19 14 25 36 35
Vanderdoes Lakrk Murray Fort	2-2 2-5 4-9 6-15 4-9 4-12	0-0 2-3 2-5 0-0 4-8 0-0	0-0 0-0 1-2 3-4 6-6 0-0	2 2 4 2 3 5	4 3 2 0 4 1	4 6 11 15 18 8	1 0 3 1 6 3	0 1 3 2 5 0	0 0 1 0 0	1 0 0 3 1	19 14 25 36 35 23
Vanderdoes Lakrk Murray Fort Gomez, G.	2-2 2-5 4-9 6-15 4-9 4-12 1-2	0-0 2-3 2-5 0-0 4-8 0-0 0-0	0-0 0-0 1-2 3-4 6-6 0-0 0-0	2 2 4 2 3 5 3	4 3 2 0 4 1 5	4 6 11 15 18 8 2	1 0 3 1 6 3 1	0 1 3 2 5 0	0 0 1 0	1 0 0 3 1	19 14 25 36 35 23 18
Vanderdoes Lakrk Murray Fort Gomez, G. Adams Gomez, A. Lowe	2-2 2-5 4-9 6-15 4-9 4-12 1-2 0-0	0-0 2-3 2-5 0-0 4-8 0-0 0-0 0-0	0-0 0-0 1-2 3-4 6-6 0-0 0-0	2 2 4 2 3 5 3 0	4 3 2 0 4 1 5	4 6 11 15 18 8 2 0	1 0 3 1 6 3 1 0	0 1 3 2 5 0 0	0 0 1 0 0 0 0	1 0 0 3 1 1 1	19 14 25 36 35 23 18
Vanderdoes Lakrk Murray Fort Gomez, G. Adams Gomez, A. Lowe Greenhouse	2-2 2-5 4-9 6-15 4-9 4-12 1-2 0-0 4-7	0-0 2-3 2-5 0-0 4-8 0-0 0-0	0-0 0-0 1-2 3-4 6-6 0-0 0-0 0-0	2 2 4 2 3 5 3 0 4	4 3 2 0 4 1 5 0	4 6 11 15 18 8 2 0 9	1 0 3 1 6 3 1 0	0 1 3 2 5 0 0 0	0 0 1 0 0 0 0	1 0 0 3 1 1	19 14 25 36 35 23 18 1 25
Vanderdoes Lakrk Murray Fort Gomez, G. Adams Gomez, A. Lowe Greenhouse Ekwedike	2-2 2-5 4-9 6-15 4-9 4-12 1-2 0-0	0-0 2-3 2-5 0-0 4-8 0-0 0-0 0-0	0-0 0-0 1-2 3-4 6-6 0-0 0-0	2 2 4 2 3 5 3 0 4 2	4 3 2 0 4 1 5	4 6 11 15 18 8 2 0	1 0 3 1 6 3 1 0	0 1 3 2 5 0 0	0 0 1 0 0 0 0	1 0 0 3 1 1 1	19 14 25 36 35 23 18
Vanderdoes Lakrk Murray Fort Gomez, G. Adams Gomez, A. Lowe Greenhouse Ekwedike TEAM	2-2 2-5 4-9 6-15 4-9 4-12 1-2 0-0 4-7 1-1	0-0 2-3 2-5 0-0 4-8 0-0 0-0 0-0 0-0	0-0 0-0 1-2 3-4 6-6 0-0 0-0 0-0 1-2 0-0	2 2 4 2 3 5 3 0 4 2 5	4 3 2 0 4 1 5 0 1	4 6 11 15 18 8 2 0 9	1 0 3 1 6 3 1 0	0 1 3 2 5 0 0 0	0 0 1 0 0 0 0 0	1 0 0 3 1 1 1 0 0	19 14 25 36 35 23 18 1 25 4
Vanderdoes Lakrk Murray Fort Gomez, G. Adams Gomez, A. Lowe Greenhouse Ekwedike	2-2 2-5 4-9 6-15 4-9 4-12 1-2 0-0 4-7	0-0 2-3 2-5 0-0 4-8 0-0 0-0 0-0	0-0 0-0 1-2 3-4 6-6 0-0 0-0 0-0	2 2 4 2 3 5 3 0 4 2	4 3 2 0 4 1 5 0	4 6 11 15 18 8 2 0 9	1 0 3 1 6 3 1 0	0 1 3 2 5 0 0 0	0 0 1 0 0 0 0	1 0 0 3 1 1 1 0	19 14 25 36 35 23 18 1 25

Officials: Benny Luna, Kali Kimura, Peter Contreras Technical fouls: None Attendance: 812

Score by Periods	lst	2nd	3rd	4th	Total
Nevada	14	15	20	23	72
San Diego State	20	10	16	29	75

UNLV 73, SAN DIEGO STATE 67 (OT) Game 25 | Feb. 17 | Cox Pavilion| Las Vegas, Nev.

SDSU	FG	3FG	FT	REB	F	TP	Α	Т	В	S	MP
Lark	1-6	0-3	2-2	8	3	4	2	5	0	0	38
Vanderdoes	0-1	0-0	0-0	2	1	0	1	2	2	0	25
Murray	6-13	4-9	0-0	7	5	16	0	6	0	4	36
Fort	10-18	0-1	4-5	8	5	24	3	4	0	3	43
Gomez, G.	3-13	2-6	7-7	4	ĺ	15	1	2	0	1	42
Admas	0-3	0-0	0-0	0	1	0	0	3	0	0	13
Gomez, A.	0-1	0-0	0-0	Ō	2	Ō	Ō	ī	Ō	0	5
Lowe	0-0	0-0	0-0	Õ	Õ	Ŏ	Ŏ	Ö	Õ	Õ	0+
Greenhouse	1-1	0-0	0-1	ĭ	2	2	ĭ	ĭ	Õ	Õ	8
Ekwedike	3-4	0-0	0-2	7	2	6	Ò	i	Õ	Õ	15
TEAM	• .	• •	٠-	4	-	•	•	•	٠	٠	
Totals	24-60	6-19	13-17	41	22	67	8	25	2	8	225
Pct.	40.0	31.6	76.5	•			-		_	-	
UNLV	FG	3FG	FT	REB	F	TP	Α	T	В	S	MP
Strawther	FG 3-6	3FG 1-2	FT 0-0	7	F 5	7	0	4	B	S	36
					5						
Strawther	3-6	1-2	0-0	7 9		7	0	4	0	3	36
Strawther Bell	3-6 3-6	1-2 2-4	0-0 0-0	7 9 5 3	5	7 8	0	4	0	3	36 38
Strawther Bell Powell Johnson	3-6 3-6 7-14	1-2 2-4 0-3	0-0 0-0 4-8	7 9	5 2 2	7 8 18	0 3 0	4 3 2	0 0 1	3 0 3	36 38 40-
Strawther Bell Powell	3-6 3-6 7-14 4-17	1-2 2-4 0-3 2-10	0-0 0-0 4-8 7-8	7 9 5 3	5 2 2 1	7 8 18 17	0 3 0 7	4 3 2 2	0 0 1 0	3 0 3 1	36 38 40- 43
Strawther Bell Powell Johnson Wheatley Wharton	3-6 3-6 7-14 4-17 5-11	1-2 2-4 0-3 2-10 0-1	0-0 0-0 4-8 7-8 3-7	7 9 5 3 7	5 2 2 1 4	7 8 18 17 13	0 3 0 7 0	4 3 2 2 2	0 0 1 0	3 0 3 1	36 38 40- 43 31
Strawther Bell Powell Johnson Wheatley	3-6 3-6 7-14 4-17 5-11 0-1	1-2 2-4 0-3 2-10 0-1 0-1 0-0	0-0 0-0 4-8 7-8 3-7 0-0 2-2	7 9 5 3 7 0	5 2 2 1 4 1 0	7 8 18 17 13 0	0 3 0 7 0 0	4 3 2 2 2 2 0 1	0 0 1 0 0	3 0 3 1 1 0	36 38 40- 43 31 2 8
Strawther Bell Powell Johnson Wheatley Wharton Sheppard	3-6 3-6 7-14 4-17 5-11 0-1 0-0	1-2 2-4 0-3 2-10 0-1 0-1	0-0 0-0 4-8 7-8 3-7 0-0	7 9 5 3 7 0	5 2 2 1 4	7 8 18 17 13 0 2	0 3 0 7 0 0 0	4 3 2 2 2 2 0	0 0 1 0 0 0	3 0 3 1 1 0 0	36 38 40- 43 31 2
Strawther Bell Powell Johnson Wheatley Wharton Sheppard Anderson	3-6 3-6 7-14 4-17 5-11 0-1 0-0 1-4	1-2 2-4 0-3 2-10 0-1 0-1 0-0 0-3	0-0 0-0 4-8 7-8 3-7 0-0 2-2 0-0	7 9 5 3 7 0 0	5 2 2 1 4 1 0 3	7 8 18 17 13 0 2 2	0 3 0 7 0 0 2 1	4 3 2 2 2 0 1 3	0 0 1 0 0 0 1	3 0 3 1 1 0 0 3	36 38 40- 43 31 2 8
Strawther Bell Powell Johnson Wheatley Wharton Sheppard Anderson Wade	3-6 3-6 7-14 4-17 5-11 0-1 0-0 1-4	1-2 2-4 0-3 2-10 0-1 0-1 0-0 0-3	0-0 0-0 4-8 7-8 3-7 0-0 2-2 0-0	7 9 5 3 7 0 0 0	5 2 2 1 4 1 0 3	7 8 18 17 13 0 2 2	0 3 0 7 0 0 2 1	4 3 2 2 2 0 1 3	0 0 1 0 0 0 1	3 0 3 1 1 0 0 3 0	36 38 40- 43 31 2 8 15
Strawther Bell Powell Johnson Wheatley Wharton Sheppard Anderson Wade TEAM	3-6 3-6 7-14 4-17 5-11 0-1 0-0 1-4 3-4	1-2 2-4 0-3 2-10 0-1 0-1 0-0 0-3 0-0	0-0 0-0 4-8 7-8 3-7 0-0 2-2 0-0 0-0	7 9 5 3 7 0 0 0 0	5 2 2 1 4 1 0 3	7 8 18 17 13 0 2 2 6	0 3 0 7 0 0 2 1	4 3 2 2 2 0 1 3 2	0 0 1 0 0 0 1 0	3 0 3 1 1 0 0 3 0	36 38 40- 43 31 2 8 15

Officials: Scott Allen Fruehling, Gadi Parrish, Kaili Kimura Technical fouls: None Attendance: 783

Score by Periods	1st	2nd	3rd	4th	OT	Total
San Diego State	13	17	18	11	8	67
UNLV	16	16	15	12	14	73



AIR FORCE 56, SAN DIEGO STATE 48											
Game 2	26 Fe	b. 21	Vie	jas A	renc	ı S	an l	Dieç	JO,	Ca	if.
AF	FG	3FG	FT	REB	F	TP	Α	T	В	S	MP
Itugbu	1-5	0-0	0-0	3	2	2	2	1	1	3	33
Porter	1-3	0-0	2-2	4	4	4	3	2	0	1	20
Conroe	5-8	1-4	0-0	7	2	11	1	0	1	0	22
Chapman	6-10	0-0	5-5	7	2	17	3	2	1	3	35
Immel	3-11	0-7	2-2	3	1	8	2	8	0	2	32
Bennett	3-7	0-3	3-4	5	3	9	1	3	2	2	31
Springfield	1-5	0-1	0-0	3	3	2	1	0	0	0	22
Urbaniak	1-2	1-1	0-0	0	0	3	0	0	1	0	3
Rains	0-1	0-1	0-0	0	0	0	0	0	0	0	2
TEAM				4				2			
Totals	21-52	2-17	12-13	36	17	56	13	18	6	11	200
Pct.	40.4	11.8	92.3								
SDSU	FG	3FG	FT	REB	F	TP	Α	T	В	S	MP
Lark	3-6	1-3	0-0	4	1	7	0	2	0	1	33
Vanderdoes	0-1	0-0	2-4	0	2	2	0	0	1	0	13
Murray	4-8	1-2	0-0	2	2	9	0	5	0	4	30
Fort	1-8	0-0	0-0	2	3	2	1	4	0	2	33
Gomez, G.	3-14	0-2	12-13	5	0	18	3	3	0	-1	34
Adams	0-4	0-0	0-0	0	2	0	0	1	0	0	14
Gomez, A.	0-0	0-0	0-0	0	0	0	0	0	0	1	4
Lowe	1-1	0-0	2-2	1	2	4	0	0	0	0	8
Greenhouse	2-7	0-0	2-2	8	2	6	0	1	0	-1	28
Ekwedike	0-1	0-0	0-0	0	2	0	0	1	0	0	3
TEAM				7							
Totals	14-50	2-7	18-21	29	16	48	4	17	1	10	200
Pct.	28.0	28.6	85.7								

Officials: Lisa Jones, Jack Jones, Tiffany Jump Technical fouls: None Attendance: 414

Score by Periods	1st	2nd	3rd	4th	Tota
Air Force	20	12	15	9	56
San Diego State	8	7	14	19	48

8				ı
9	J 0,	Cal	if.	
	В	S	MP	5
	1 0 1 1 0 2 0 1	3 1 0 3 2 2 0 0	33 20 22 35 32 31 22 3	S G L L H A A B N C
3	6	11	200	I
	0 1 0 0 0 0 0	1 0 4 2 1 0 1	MP 33 13 30 33 34 14 4 8 28	S L T G G

Game 2	// Fe	b. 24	Vie	jas A	rena	1 2	an I	Dieć	JO,	Cal	IŤ.
SJSU	FG	3FG	FT	REB	F	TP	Α	T	В	S	MP
Gennett	4-10	4-8	0-0	3	0	12	2	0	0	0	17
Lewis	8-12	0-0	6-6	7	2	22	0	1	1	1	30
Ladd	4-11	2-3	6-7	7	2	16	5	2	0	2	34
Hafoka	1-8	0-5	1-2	3	2	3	2	3	1	0	26
Anderson	3-9	3-9	0-0	6	0	9	1	1	0	1	27
Benally	0-3	0-3	2-2	1	1	2	1	2	0	0	13
Marquez	2-7	0-5	0-0	3	3	4	5	2	0	2	20
Harris	0-0	0-0	0-0	Ō	Õ	Ó	Ō	Ō	i	0	4
Wilson	4-7	0-1	2-2	6	4	10	0	3	0	0	20
Clark	0-1	0-0	0-0	3	1	1	0	1	0	2	9
TEAM				5							
Totals	26-68	9-34	17-19	44	15	78	16	15	3	8	200
Pct.	38.2	26.5	89.5								
SDSU	FG	3FG	FT	REB	F	TP	Α	Т	В	S	MP
Lark	3-11	1-7	0-0	7	1	7	4	1	0	2	27
Thorderson	0-0	0-0	0-0	0	0	0	0	0	0	0	0+
Fort	5-15	1-2	1-2	16	1	12	2	1	0	2	38
	0.10			•	•	00	,	•	•	•	0.0

SAN DIEGO STATE 85, SAN JOSÉ STATE 78

SDSU	FG	3FG	FT	REB	F	TP	Α	T	В	S	MP
Lark	3-11	1-7	0-0	7	1	7	4	1	0	2	27
Thorderson	0-0	0-0	0-0	0	0	0	0	0	0	0	0+
Fort	5-15	1-2	1-2	16	1	12	2	1	0	2	38
Gomez, G.	8-13	4-6	2-2	3	3	22	6	3	0	2	33
Greenhouse	5-11	0-0	0-0	3	2	10	2	2	0	0	21
Adams	2-5	0-0	0-0	0	2	4	3	1	0	2	13
Murray	5-14	3-8	2-4	2	2	15	8	2	0	2	27
Gomez, A.	5-6	0-0	1-1	6	3	11	2	0	1	0	24
Brown	0-1	0-0	0-0	0	2	0	2	1	0	0	9
Lowe	1-1	0-0	0-0	0	0	2	0	0	0	0	2
Gomez, L.	0-0	0-0	0-0	0	1	0	0	0	0	0	1
Edwards	1-1	0-0	0-0	0	1	2	0	1	0	0	- 1
Vanderdoes	0-0	0-0	0-0	1	1	0	0	0	0	0	4
TEAM				5				_1_			
Totals	35-78	9-23	6-9	43	19	85	29	13	1	10	200
Pct.	44.9	39.1	66.7								

Officials: Zac Brost, Nicole Brannon, Mark Penaflor Technical fouls: None Attendance: 513

Score by Periods	1st	2nd	3rd	4th	Total
San Jose State	11	22	15	30	78
San Diego State	22	14	15	34	85



Cheyenne Greenhouse had season-highs in points (16) and rebounds (7) against Nevada in the MW Tournament (3-5-18).

AN DIEGO STATE

McKynzie Fort set a program record with 11 made field goals in the first round of the MW Tournament.

BOISE STATE 64, SAN DIEGO STATE 53 Game 28 | Feb. 27 | Taco Bell Arena | Boise, Idaho

FG	3FG	FT	REB	F	TP	Α	T	В	S	MP
2-4	0-0	0-0	4	2	4	0	3	0	0	18
1-6	1-3	0-0		1	3	1	1	0	0	26
4-15	1-9	3-4	7		12	0	0	0	3	37
4-16	3-10	0-0	2		11	3	1	0	0	31
6-16	0-1	1-1	5	2	13	1	3	0	3	33
1-3	0-0	0-0	1	0	2	2	3	0	0	18
0-0	0-0	0-0	0	0	0	0	0	0	0	1
1-3	0-0	0-0	3	0	2	1	0	0	0	16
1-4	0-0	4-7	6	1	6	0	4	1	0	20
			5							
20-67	5-23	8-12	40	11	53	8	15	1	6	200
29.9	21.7	66.7								
FG	3FG	FT	REB	F	TP	Α	T	В	S	MP
			9	4	10					23
			5							29
				3			3		3	32
				1					0	24
5-11	4-10	2-2	2	1	16	4	2	0	1	34
0-0	0-0		0	0	2	0	1	0	0	1
0-1	0-1	0-0	1		0	0	1	0	0	8
2-7	0-1	0-0	4	2	4	0	0	0	0	30
0-0	0-0	0-0	0	0	0	0	0	0	0	1
1-4	0-0	0-0	6	3	2	0	0	1	0	17
0.0	0.0	0.0	Λ	Λ	Λ	0	0	Λ	Λ	- 1
U-U	U-U	U-U	U	U	U	U	U	U	U	
0-0	0-0	0-0	4	U	U					
26-63	6-22	6-8		18	64	16	14	3	4	200
	2.4 1-6 4-15 4-16 6-16 1-3 0-0 1-3 1-4 20-67 29.9 FG 5-11 0-0 0-1 2-7 0-0 1-4	2-4 0-0 1-6 1-3 4-15 1-9 4-16 3-10 6-16 0-1 1-3 0-0 0-0 0-0 1-3 0-0 1-4 0-0 20-67 5-23 29.9 21.7 FG 3FG 5-11 0-2 6-11 0-1 4-9 2-5 3-9 0-2 5-11 4-10 0-0 0-0 0-1 0-1 2-7 0-1 0-0 0-0 1-4 0-0	2-4 0-0 0-0 1-6 1-3 0-0 4-15 1-9 3-4 4-16 3-10 0-0 6-16 0-1 1-1 1-3 0-0 0-0 0-0 0-0 0-0 1-3 0-0 0-0 1-4 0-0 4-7 20-67 5-23 8-12 29-9 21.7 66.7 FG 3FG FT 5-11 0-2 0-0 6-11 0-1 2-5 0-2 3-9 0-2 0-0 5-11 4-10 2-2 0-1 0-1 0-0 0-0 0-0 0-0 0-0 0-0 0-0 0-0 0-0 0-0 0-0	2-4 0-0 0-0 4 1-6 1-3 0-0 7 4-15 1-9 3-4 7 4-16 3-10 0-0 2 6-16 0-1 1-1 5 1-3 0-0 0-0 1 0-0 0-0 0-0 0 1-3 0-0 0-0 3 1-4 0-0 4-7 6 5 20-67 5-23 8-12 40 29.9 21.7 666.7 FG 3FG FT REB 5-11 0-2 0-0 9 6-11 0-1 0-2 7 3-9 0-2 0-0 6 5-11 4-10 2-2 7 3-9 0-2 0-0 6 5-11 4-10 2-2 2 0-0 0-0 2-2 2 0-0 0-1 0-1 0-0 1 2-7 0-1 0-0 1 2-7 0-1 0-0 4 0-0 0-0 0-0 6	2-4 0-0 0-0 4 2 1-6 1-3 0-0 7 1 4-15 1-9 3-4 7 3 4-16 3-10 0-0 2 2 6-16 0-1 1-1 5 2 1-3 0-0 0-0 1 0 0-0 0-0 0-0 0 0 1-3 0-0 0-0 3 0 1-4 0-0 4-7 6 1 29.9 21.7 66.7 FG 3FG FT REB F 5-11 0-2 0-0 9 4 6-11 0-1 2-2 5 7 3-9 0-2 0-0 6 1 5-11 4-10 2-2 2 1 0-0 0-0 2-2 0 0 0-1 0-1 0-0 1 2 2-7 0-1 0-0 4 2 0-0 0-0 0-0 0 6 3	2-4 0-0 0-0 4 2 4 1-6 1-3 0-0 7 1 3 4-15 1-9 3-4 7 3 12 2 4-16 3-10 0-0 2 2 11 6-16 0-1 1-1 5 2 13 1-3 0-0 0-0 1 0 2 0 1-3 0-0 0-0 0 0 0 0 1-3 0-0 0-0 0-0 0-0 0-0 0-0 0-0 0-0 0-0 0	2-4	2-4	2-4	2-4

Officials: Brenda Pantoja, Julie Krommenhoek, Tiffany Blue Technical fouls: None Attendance: 809

Score by Periods	1st	2nd	3rd	4th	Total
San Diego State	18	15	12	8	53
Boise State	24	12	13	15	64

NEVADA 84, SAN DIEGO STATE 72 Game 29 | March 2 | Lawlor Events Center | Reno, Nev.

SDSU	FG	3FG	FT	REB	F	TP	Α	T	В	s	MP
Gomez, A.	0-0	0-0	2-4	0	5	2	0	1	1	0	8
Lark	2-2	2-2	0-0	3	1	6	0	2	0	0	22
Murray	1-7	1-3	2-2	8	2	5	2	1	0	0	33
Fort	9-14	0-0	1-2	4	0	19	1	3	0	0	32
Gomez, G.	4-11	3-5	5-5	4	4	16	5	2	0	0	32
Adams	1-1	0-0	1-2	3	1	3	4	2	0	0	16
Brown	0-1	0-0	0-0	0	0	0	0	0	0	0	1
Lowe	0-1	0-0	0-0	0	0	0	0	2	0	2	5
Gomez, L.	0-0	0-0	0-0	1	0	0	0	0	0	0	1
Greenhouse	1-3	0-0	2-2	0	0	4	1	0	0	0	19
Vanderdoes	5-5	0-0	3-4	2	3	13	0	0	0	0	24
Ekwedike	1-3	0-0	2-4	4	2	4	0	0	1	0	7
TEAM				3				2			
Totals	24-48	6-10	18-25	32	18	72	13	15	2	2	200
Pct.	50.0	60.0	72.0								
	50.0	00.0	,								
NV	FG	3FG	FT	REB	F	TP	Α	T	В	s	MP
NV Zeller				REB 4	4	20	1	T	B	0	25
	FG	3FG	FT 4-5 3-4	4	4	20 15	1				25 33
Zeller Briggs	FG 8-13	3FG 0-0 0-0 3-4	FT 4-5 3-4 0-0	4 4 9	4 2 2	20 15 19	1 1 4	3	0	0	25 33 25
Zeller	FG 8-13 6-12 8-11 2-7	3FG 0-0 0-0	FT 4-5 3-4 0-0 7-8	4 4 9 3	4 2 2 4	20 15	1	3 0 0 0	0	0	25 33 25 23
Zeller Briggs Bergman	FG 8-13 6-12 8-11	3FG 0-0 0-0 3-4	FT 4-5 3-4 0-0 7-8 0-0	4 4 9 3 2	4 2 2	20 15 19 12 0	1 1 4 8 1	3 0 0	0 0 0	0 3 0	25 33 25 23 30
Zeller Briggs Bergman Moe	FG 8-13 6-12 8-11 2-7	3FG 0-0 0-0 3-4 1-3	4-5 3-4 0-0 7-8 0-0 1-2	4 4 9 3 2 2	4 2 2 4	20 15 19 12 0 5	1 1 4 8	3 0 0 0	0 0 0 0	0 3 0 1	25 33 25 23
Zeller Briggs Bergman Moe Redmon Sumilong Jones	8-13 6-12 8-11 2-7 0-2 2-3 1-4	3FG 0-0 0-0 3-4 1-3 0-0 0-0 0-2	FT 4-5 3-4 0-0 7-8 0-0 1-2 0-2	4 9 3 2 2	4 2 2 4 3 4 0	20 15 19 12 0 5 2	1 1 4 8 1 1	3 0 0 0 3 0	0 0 0 0 0 0	0 3 0 1 1 1	25 33 25 23 30 13 7
Zeller Briggs Bergman Moe Redmon Sumilong	8-13 6-12 8-11 2-7 0-2 2-3	3FG 0-0 0-0 3-4 1-3 0-0 0-0 0-2 1-2	4-5 3-4 0-0 7-8 0-0 1-2	4 4 9 3 2 2 1 2	4 2 2 4 3 4 0	20 15 19 12 0 5 2	1 1 4 8 1 1 1 2	3 0 0 0 0 3	0 0 0 0 0	0 3 0 1 1	25 33 25 23 30 13 7 23
Zeller Briggs Bergman Moe Redmon Sumilong Jones King Cephas	8-13 6-12 8-11 2-7 0-2 2-3 1-4	3FG 0-0 0-0 3-4 1-3 0-0 0-0 0-2	FT 4-5 3-4 0-0 7-8 0-0 1-2 0-2	4 4 9 3 2 2 1 2 5	4 2 2 4 3 4 0	20 15 19 12 0 5 2	1 1 4 8 1 1	3 0 0 0 3 0	0 0 0 0 0 0	0 3 0 1 1 1	25 33 25 23 30 13 7
Zeller Briggs Bergman Moe Redmon Sumilong Jones King	8-13 6-12 8-11 2-7 0-2 2-3 1-4 4-8 1-7	3FG 0-0 0-0 3-4 1-3 0-0 0-0 0-2 1-2 0-0	4-5 3-4 0-0 7-8 0-0 1-2 0-2 0-0 0-0	4 4 9 3 2 2 1 2 5 1	4 2 2 4 3 4 0 0	20 15 19 12 0 5 2 9	1 1 4 8 1 1 2 0	3 0 0 0 3 0 0	0 0 0 0 0 0 0	0 3 0 1 1 1 0 0	25 33 25 23 30 13 7 23 21
Zeller Briggs Bergman Moe Redmon Sumilong Jones King Cephas TEAM	8-13 6-12 8-11 2-7 0-2 2-3 1-4 4-8	3FG 0-0 0-0 3-4 1-3 0-0 0-0 0-2 1-2	4-5 3-4 0-0 7-8 0-0 1-2 0-2 0-0	4 4 9 3 2 2 1 2 5	4 2 2 4 3 4 0	20 15 19 12 0 5 2	1 1 4 8 1 1 1 2	3 0 0 0 3 0 0	0 0 0 0 0 0 0	0 3 0 1 1 1 0 0	25 33 25 23 30 13 7 23
Zeller Briggs Bergman Moe Redmon Sumilong Jones King Cephas	8-13 6-12 8-11 2-7 0-2 2-3 1-4 4-8 1-7	3FG 0-0 0-0 3-4 1-3 0-0 0-0 0-2 1-2 0-0	4-5 3-4 0-0 7-8 0-0 1-2 0-2 0-0 0-0	4 4 9 3 2 2 1 2 5 1	4 2 2 4 3 4 0 0	20 15 19 12 0 5 2 9	1 1 4 8 1 1 2 0	3 0 0 0 3 0 0	0 0 0 0 0 0 0	0 3 0 1 1 1 0 0	25 33 25 23 30 13 7 23 21

Officials: Jack Jones, Robert Strong, Alecia Murray Technical fouls: None Attendance: 2,122

Score by Periods	1st	2nd	3rd	4th	Tota
San Diego State	22	10	20	20	72
Nevada	15	15	30	24	84



	NEVADA 95. SAN DIEGO STATE 84 (UT) Game 30 March 5 Thomas & Mack Center Las Vegas, Nev.										
Game 3	0 Mar	ch 5	Thoma	s & Mo	ick C	enter	La	s Ve	gas,	Ne	٧.
SDSU	FG	3FG	FT	REB	F	TP	Α	ī	В	s	MP
Gomez, A.	0-0	0-0	0-0	0	2	0	0	0	0	1	9
Lark '	2-5	2-5	0-0	4	3	6	0	0	0	0	22
Murray	4-14	1-8	1-2	2	2	10	5	2	0	0	33
Fort '	11-21	0-0	3-4	7	4	25	6	0	2	0	43
Gomez, G.	2-10	1-5	1-2	5	4	6	5	4	0	0	40-
Adams [']	1-6	0-0	3-4	2 7	3	5	2	2	1	0	18
Greenhouse	6-8	1-1	3-3			16	1	0	0	1	26
Vanderdoes	3-4	0-0	2-2	4	5	8	0	1	1	0	21
Ekwedike	4-5	0-0	0-0	2	1	8	1	2	1	0	13
TEAM				5							
Totals	33-73	5-19	13-17	38	26	84	20	_11	5	2	225
Pct.	45.2	26.3	76.5								
	13.2	20.0	70.5								
NV				RFR	F	TP	Δ	т	R	ς	MP
NV 7eller	FG	3FG	FT	REB	F	TP	A	<u>T</u>	B	S	<u>MP</u>
Zeller	FG 6-12	3FG 0-0	FT 5-5	11	3	17	1	1	B 0 0	0	38
Zeller Bergman	FG 6-12 2-6	3FG 0-0 1-3	FT 5-5 1-1	11 1	3				0		38 14
Zeller	FG 6-12	3FG 0-0	FT 5-5	11	3	17 6	1	1	0	0	38
Zeller Bergman Briggs	FG 6-12 2-6 1-7	3FG 0-0 1-3 0-0	5-5 1-1 2-3	11 1 6	3 3 2	17 6 4	1 0 1	1 1 0	0 0 3	0 0 0	38 14 27
Zeller Bergman Briggs Moe Redmon	FG 6-12 2-6 1-7 7-15	3FG 0-0 1-3 0-0 3-5	FT 5-5 1-1 2-3 12-14	11 1 6 7	3 3 2 1	17 6 4 29	1 0 1 4	1 1 0 3	0 0 3 0	0 0 0 1	38 14 27 33
Zeller Bergman Briggs Moe	6-12 2-6 1-7 7-15 4-12	3FG 0-0 1-3 0-0 3-5 0-1	5-5 1-1 2-3 12-14 2-2	11 1 6 7 2	3 3 2 1 2	17 6 4 29 10	1 0 1 4 3	1 1 0 3 1	0 0 3 0 3	0 0 0 1 1	38 14 27 33 40-
Zeller Bergman Briggs Moe Redmon Sumilong	6-12 2-6 1-7 7-15 4-12 3-4	0-0 1-3 0-0 3-5 0-1 0-0	5-5 1-1 2-3 12-14 2-2 1-2	11 1 6 7 2 3	3 3 2 1 2	17 6 4 29 10 7	1 0 1 4 3	1 1 0 3 1	0 0 3 0 3 0	0 0 0 1 1	38 14 27 33 40- 18
Zeller Bergman Briggs Moe Redmon Sumilong Jones	FG 6-12 2-6 1-7 7-15 4-12 3-4 0-0	0-0 1-3 0-0 3-5 0-1 0-0 0-0	5-5 1-1 2-3 12-14 2-2 1-2 0-0	11 6 7 2 3 0	3 3 2 1 2 1 0	17 6 4 29 10 7 0	1 0 1 4 3 3	1 1 0 3 1 2	0 0 3 0 3 0	0 0 0 1 1 0	38 14 27 33 40- 18
Zeller Bergman Briggs Moe Redmon Sumilong Jones King	FG 6-12 2-6 1-7 7-15 4-12 3-4 0-0 4-8	3FG 0-0 1-3 0-0 3-5 0-1 0-0 0-0 2-4	5-5 1-1 2-3 12-14 2-2 1-2 0-0 0-0	11 6 7 2 3 0	3 3 2 1 2 1 0 0	17 6 4 29 10 7 0	1 0 1 4 3 3 0 4	1 1 0 3 1 2 0 0	0 0 3 0 3 0 0	0 0 0 1 1 0 0	38 14 27 33 40- 18 1 28
Zeller Bergman Briggs Moe Redmon Sumilong Jones King Cephas	FG 6-12 2-6 1-7 7-15 4-12 3-4 0-0 4-8	3FG 0-0 1-3 0-0 3-5 0-1 0-0 0-0 2-4	5-5 1-1 2-3 12-14 2-2 1-2 0-0 0-0	11 6 7 2 3 0 0	3 3 2 1 2 1 0 0	17 6 4 29 10 7 0	1 0 1 4 3 3 0 4	1 1 0 3 1 2 0 0	0 0 3 0 3 0 0	0 0 0 1 1 0 0	38 14 27 33 40- 18 1 28

Officials: Michael Price, Julie Krommenhoek, Maj Forsberg Technical fouls: None Attendance: 614

Score by Periods	1st	2nd	3rd	4th	OT.	Total
San Diego State	18	21	19	20	6	84
Nevada	23	20	17	17	17	95





► 2017-18 FINAL MOUNTAIN WEST STANDINGS

	Conference Games		All Games				
	Team	W	L	Pct.	W	L	Pct.
1.	Boise State*+	14	4	.778	23	10	.697
	UNLV^	14	4	.778	19	12	.613
3.	Wyoming^	13	5	.722	22	11	.667
4.	Colorado State^	11	7	.611	21	12	.636
	Fresno State~	11	7	.611	17	15	.531
6.	New Mexico^	10	8	.556	25	11	.694
7.	Nevada~	7	11	.389	19	17	.528
8.	San Diego State	5	13	.278	11	19	.367
	Utah State	5	13	.278	7	23	.233
	Air Force	5	13	.278	6	25	.194
11.	San José State	4	14	.222	7	23	.233

^{*}MW Tournament Champion; +NCAA Tournament participant; ^WNIT participant; ~WBI participant

2017-18 ALL-MOUNTAIN WEST TEAMS **MAJOR AWARDS**

Player of the Year: Liv Roberts, Sr., G, Wyoming

Defensive Player of the Year: Brooke Johnson, Sr., G, UNLV Newcomer of the Year: Tesha Buck, Sr., G, New Mexico Freshman of the Year: Kaelin Immel, Fr., G, Air Force Sixth Player of the Year: Marta Gomez, Jr., F, Wyoming

Coach of the Year: Joe Legerski, Wyoming

ALL-MOUNTAIN WEST TEAM

Candice White, Jr., G, Fresno State

Brooke Johnson, Sr., G, UNLV

Marta Hermida, Fr., G, Boise State

Riley Lupfer, So., G, Boise State

Hannah Tvrdy, Sr., Colorado State

Teige Zeller, Sr., F, Nevada

Jaisa Nunn, Jr., C, New Mexico

Katie Powell, Jr., C, UNLV

HONORABLE MENTION

Cherise Beynon, Sr., G, New Mexico

Liv Roberts, Sr., G, Wyoming

McKynzie Fort, Sr., G, San Diego State

Myzhanique Ladd, Sr., G, San José State

Nikki Wheatley, Jr., G, UNLV

ALL-DEFENSIVE TEAM

Hannah Tvrdy, Sr., Colorado State

Cherise Beynon, Sr., G, New Mexico

McKynzie Fort, Sr., G, San Diego State

Brooke Johnson, Sr., G, UNLV

Katie Powell, Jr., C, UNLV

Bailee Cotton, Jr, F, Wyoming

ALL-FRESHMAN TEAM

Kaelin Immel, Fr., G, Air Force

Emily Conroe, Fr., G, Air Force

Grace Colaivalu, Fr., G, Colorado State

Aly Gamez, Fr., G, Fresno State

Maddi Utti, Fr., F, Fresno State

Najé Murray, Fr., G, San Diego State

MW ALL-TOURNAMENT TEAM

Braydey Hodgins, So., G, Boise State

Riley Lupfer, So., G, Boise State (MVP)

T Moe, Sr., G, Nevada

Teige Zeller, Sr., F, Nevada

Jaisa Nunn, Jr., C, New Mexico

2017-18 MW PLAYERS OF THE WEEK

Nov. 13 - Cherise Beynon, Sr., G, New Mexico

Nov. 20 - Jaisa Nunn, Jr., C, New Mexico

Nov. 27 - Tesha Buck, Sr., G, New Mexico

Dec. 4 - McKynzie Fort, Sr., G, San Diego State

Dec. 11 - Candice White, Jr., G, Fresno State

Dec. 18 - Teige Zeller, Sr., F, Nevada

Dec. 26 - Annie Brady, Jr., F, Colorado State

Jan. 2 - Riley Lupfer, So., G, Boise State

Jan. 8 - Myzhanique Ladd, Sr., G, San José State

Jan. 15 - Riley Lupfer, So., G, Boise State

Jan. 22 - Katie Powell, Jr., C, UNLV

Jan. 29 - Hannah Tvrdy, Sr., Colorado State

Feb. 5 - Katie Powell, Jr., C, UNLV

Feb. 12 - Marta Hermida, Jr., G, Boise State

Feb. 19 - Riley Lupfer, So., G, Boise State

Feb. 26 - Katie Powell, Jr., C, UNLV

D

► 2017-18 FINAL MOUNTAIN WEST STATISTICS

OVERALL GAMES

OVERALL GAM	Ę			
Scoring Offense	G	Pt	ς.	Avg/G
1. New Mexico	36	289		80.4
2. Nevada	36	25		69.8
3. San José State	30	20:		68.5
4. Boise State 5. UNLV	34 31	22: 210		68.4 47.0
6. Fresno State	32	217		67.9 66.4
7. San Diego State	30	190		65.4
8. Wyoming	33	203		61.5
9. Colorado State	33	202		61.2
10. Utah State	30	177		59.1
11. Air Force	31	172	28	55.7
Scoring Defense	G	Pt	s	Ava/G
1. Wyoming	33	188		Avg/G 57.2
2. Colorado State	33	190		5/.6
3. Boise State	33 31	204		61.8 62.3
4. Air Force 5. UNLV	31	193 200		66.6
6. Fresno State	32	217		67.8
7. Utah State	30	204		68.1
8. Nevada	36	240		68.5
9.San Diego State 10. New Mexico	30 36	20 9		69.7 70.7
11. San José State	30	244		81.4
11. 3411 3030 31410	•		••	•
FG Pct.	G	FG		Pct
1. Boise State	33	83		.426
2. New Mexico 3. Nevada	36 36	102 91		.424 .422
4. Wyoming	33	źί		.420
5. Colorado State	33	76		.409
6. Fresno State	32	76		.406
7. UNLV	31	73	6	.403
8. San Diego State 9. Utah State	30 30	71 67		.395 .392
10. San José State	30	74		.384
11. Air Force	31	62		.355
FG Pct. Defense	G	FG	FGA	Pct
1. Colorado State	33	673	FGA	Pct .351
1. Colorado State 2. Boise State 3. UNLV	33 33		FGA	Pct 9 .351 3 .390
1. Colorado State 2. Boise State 3. UNLV 4. Wyoming	33 33 31 33	673 743 716 711	FGA 1919 1903 1805 1787	Pct 9 .351 3 .390 5 .397 7 .398
1. Colorado State 2. Boise State 3. UNLV 4. Wyoming 5. Fresno State	33 33 31 33 32	673 743 716 711 810	FGA 1919 1903 1805 1787 1982	Pct 9 .351 8 .390 5 .397 7 .398 2 .409
1. Colorado State 2. Boise State 3. UNLV 4. Wyoming 5. Fresno State 6. New Mexico	33 33 31 33 32 36	673 743 716 711 810 954	FGA 1919 1903 1805 1787 1982 2332	Pct 9 .351 3 .390 5 .397 7 .398 2 .409 2 .409
1. Colorado State 2. Boise State 3. UNLV 4. Wyoming 5. Fresno State 6. New Mexico 7. San Diego State	33 33 31 33 32 36 30	673 743 716 711 810 954 782	FGA 1919 1903 1805 1787 1982 2332 187	Pct 9 .351 3 .390 5 .397 7 .398 2 .409 2 .409 1 .418
1. Colorado State 2. Boise State 3. UNLV 4. Wyoming 5. Fresno State 6. New Mexico	33 33 31 33 32 36	673 743 716 711 810 954	1919 1903 1805 1787 1982 2332 187 1729 1592	Pct 9 .351 3 .390 5 .397 7 .398 2 .409 2 .409 1 .418 9 .422 2 .432
1. Colorado State 2. Boise State 3. UNLV 4. Wyoming 5. Fresno State 6. New Mexico 7. San Diego State 8. Utah State 9. Air Force 10. Nevada	33 33 31 33 32 36 30 31 36	673 743 716 711 810 954 782 729 688 942	FGA 1919 1903 1805 1787 1982 2332 187 1729 1592 2156	Pct 7 .351 8 .390 5 .397 7 .398 2 .409 2 .409 1 .418 7 .422 2 .432 5 .437
Colorado State Boise State UNLV Wyoming Fresno State New Mexico T.San Diego State Utah State Air Force	33 33 31 33 32 36 30 30	673 743 716 711 810 954 782 729 688	1919 1903 1805 1787 1982 2332 187 1729 1592	Pct 7 .351 8 .390 5 .397 7 .398 2 .409 2 .409 1 .418 7 .422 2 .432 5 .437
Colorado State Boise State UNLY Wyoming Fresno State New Mexico T.San Diego State Utah State Air Force Nevada San José State	33 31 33 32 36 30 31 36 30	673 743 716 711 810 954 782 729 688 942 920	1919 1903 1805 1787 1982 2332 187 1729 1592 2156 2095	Pct 3 .351 3 .390 5 .397 7 .398 2 .409 2 .409 4 .418 6 .422 2 .432 6 .437 6 .439
Colorado State Soise State SuNLV Wyoming Fresno State New Mexico T.San Diego State Utah State Air Force Nevada San José State 3-Pt. FG Pct.	33 33 31 33 32 36 30 31 36 30 6	673 743 716 711 810 954 782 729 688 942	FGA 1919 1903 1805 1787 1982 2332 187 1729 2156 2095 FGA 628	Pct 3.351 3.390 7.398 2.409 2.409 1.418 0.422 2.432 6.437 6.439 Pct 376
1. Colorado State 2. Boise State 3. UNLV 4. Wyoming 5. Fresno State 6. New Mexico 7. San Diego State 8. Utah State 9. Air Force 10. Nevada 11. San José State 3-Pt. FG Pct. 1. Wyoming 2. Nevada	33 33 31 33 32 36 30 31 36 30 G	673 743 716 711 810 954 782 729 688 942 920 FG	FGA 1919 1903 1805 1787 1982 2332 187 1729 2156 2095 FGA 475	Pct 3 .351 3 .390 5 .397 7 .398 2 .409 2 .409 1 .418 0 .422 2 .432 6 .437 6 .439 Pct 376 .364
1. Colorado State 2. Boise State 3. UNLV 4. Wyoming 5. Fresno State 6. New Mexico 7. San Diego State 8. Utah State 10. Nevada 11. San José State 3-Pt. FG Pct. 1. Wyoming 2. Nevada 3. Boise State	33 33 31 33 32 36 30 31 36 30 G	673 743 716 711 810 954 782 729 688 942 920 FG 236 173 242	FGA 1919 1903 1805 1787 1982 2332 187 1729 2156 2093 FGA 475 700	Pct 9 .351 5 .397 7 .398 2 .409 2 .409 1 .418 4 .422 2 .432 4 .437 5 .439 Pct .376 .364 .346
1. Colorado State 2. Boise State 3. UNLV 4. Wyoming 5. Fresno State 6. New Mexico 7. San Diego State 8. Utah State 9. Air Force 10. Nevada 11. San José State 3-Pt. FG Pct. 1. Wyoming 2. Nevada 3. Boise State 4. Fresno State	33 33 31 33 32 36 30 31 36 30 G 33 33 34 33	673 743 716 711 810 954 782 729 688 942 920 FG 236 173 242 226	FGA 1919 1903 1805 1787 1982 2332 187 1729 2156 2093 FGA 628 475 700 654	Pct 351 390 351 397 398 2 409 1 418 376 376 376 346 346 346
1. Colorado State 2. Boise State 3. UNLV 4. Wyoming 5. Fresno State 6. New Mexico 7. San Diego State 8. Utah State 9. Air Force 10. Nevada 11. San José State 3. Pt. FG Pct. 1. Wyoming 2. Nevada 3. Boise State 4. Fresno State 5. New Mexico	33 33 31 33 32 36 30 31 36 30 31 36 33 36 33 36 33	673 743 716 711 810 954 782 729 688 942 920 FG 236 173 242 226 319	FGA 1919 1903 1787 1982 2332 187 1729 2156 2095 FGA 628 475 700 654 932	Pct 3 .351 3 .390 5 .397 7 .398 2 .409 2 .409 2 .432 6 .437 6 .439 Pct .376 .364 .346 .346 .342
1. Colorado State 2. Boise State 3. UNLV 4. Wyoming 5. Fresno State 6. New Mexico 7. San Diego State 8. Utah State 9. Air Force 10. Nevada 11. San José State 3. Pt. FG Pct. 1. Wyoming 2. Nevada 3. Boise State 4. Fresno State 4. Fresno State 6. San Diego State	33 33 31 33 32 36 30 31 36 30 G 33 33 34 33	673 743 716 711 810 954 782 729 688 942 920 FG 236 173 242 226	FGA 1919 1903 1805 1787 1982 2332 187 1729 2156 2093 FGA 628 475 700 654	Pct 3.351 3.390 5.397 7.398 2.409 1.418 0.422 2.437 5.439 Pct 376 346 346 346 346 346 346 346 34
1. Colorado State 2. Boise State 3. UNLV 4. Wyoming 5. Fresno State 6. New Mexico 7. San Diego State 8. Utah State 9. Air Force 10. Newada 11. San José State 3-Pt. FG Pct. 1. Wyowada 2. Nevada 3. Boise State 4. Fresno State 5. New Mexico 6. San Diego State 7. Colorado State 8. San José State	33 33 33 33 33 36 30 33 36 33 36 33 36 33 36 33 33 33 33 33	673 743 716 711 810 954 782 729 688 942 920 FG 236 173 242 226 319 200 213 231	FGA 1919 1903 1787 1787 1729 1592 2156 2095 FGA 628 475 700 654 932 594 648 710	Pct 3.351 3.390 3.397 3.398 2.409 1.418 3.422 2.432 3.437 3.376 3.346 3.342 3.327 3.329
1. Colorado State 2. Boise State 3. UNLV 4. Wyoming 5. Fresno State 6. New Mexico 7. San Diego State 8. Utah State 9. Air Force 10. Nevada 11. San José State 3-Pt. FG Pct. 1. Wyoming 2. Nevada 3. Boise State 4. Fresno State 5. New Mexico 6. San Diego State 7. Colorado State 8. San José State 9. UNLV	33 33 33 33 33 36 30 31 36 33 36 33 36 33 36 33 31 31 31 31 31 31 31 31 31 31 31 31	673 743 716 810 954 729 688 942 920 FG 236 173 242 226 319 200 213 231	FGA 1919 1903 1787 1982 2332 187 1729 1592 2156 2095 FGA 628 475 654 932 594 648 710 518	Pct 3.351 3.390 5.397 7.398 2.409 1.418 0.422 2.432 6.437 6.376 376 346 346 342 4.337 325 2.22
1. Colorado State 2. Boise State 3. UNLV 4. Wyoming 5. Fresno State 6. New Mexico 7. San Diego State 8. Utah State 9. Air Force 10. Nevada 11. San José State 3-Pt. FG Pct. 1. Wyoming 2. Nevada 3. Boise State 4. Fresno State 5. New Mexico 6. San Diego State 7. Colorado State 8. San José State 9. UNLY 10. Utah State	33 33 31 32 36 30 31 36 33 36 33 32 36 33 32 36 30 31 31 32 33 33 33 34 35 30 30 31 31 31 31 31 31 31 31 31 31 31 31 31	673 743 716 711 8954 729 688 942 920 FG 236 173 242 226 319 200 213 231 146 120	FGA 1919 1903 1805 1787 1982 2332 187 1729 1592 2156 2095 FGA 628 475 700 654 932 594 710 518 448	Pct 3.351 3.390 3.398 2.409 2.409 2.432 2.432 3.376 3.376 3.364 3.346 3.342 3.377 3.29 3.29 3.29 3.29 3.29 3.29 3.29 3.29 3.29 3.29 3.29 3.29 3.29 3.29 3.29 3.20 3.20 3.20 3.20 3.20 3.20 3.20 3.20 3.20 3.20 3.20 3.20 3.20 3.20 3.20 3.20 3.20 3.20 3.20 3.20 3.20 3.20 3.20 3.20 3.20 3.20 3.20 3.20 3.20 3.20 3.20 3.20 3.20 3.20 3.20 3.20 3.20 3.20 3.20 3.20 3.20 3.20 3.20 3.20 3.20 3.20 3.20 3.20 3.20 3.20 3.20 3.20 3.20 3.20 3.20 3.20 3.20 3.20 3.20 3.20 3.20 3.20 3.20 3.20 3.20 3.20 3.20 3.20 3.20 3.20 3.20 3.20 3.20 3.20 3.20 3.20 3.20 3.20 3.20 3.20 3.20 3.20 3.20 3.20 3.20 3.20 3.20 3.20 3.20 3.20 3.20 3.20 3.20 3.20 3.20 3.20 3.20 3.20 3.20 3.20 3.20 3.20 3.20 3.20 3.20 3.20 3.20 3.20 3.20 3.20 3.20 3.20 3.20 3.20 3.20 3.20 3.20 3.20 3.20 3.20 3.20 3.20 3.20 3.20 3.20 3.20 3.20 3.20 3.20 3.20 3.20 3.20 3.20 3.20 3.20 3.20 3.20 3.20 3.20 3.20 3.20 3.20 3.20 3.20 3.20 3.20 3.20 3.20 3.20 3.20 3.20 3.20 3.20 3.20 3.20 3.20 3.20 3.20 3.20 3.20 3.20 3.20 3.20 3.20 3.20 3.20 3.20 3.20 3.20 3.20 3.20 3.20 3.20 3.20 3.20 3.20 3.20 3.20 3.20 3.20 3.20 3.20 3.20 3.20 3.20 3.20 3.20 3.20 3.20 3.20 3.20 3.20 3.20 3.20 3.20 3.20 3.20 3.20 3.20 3.20 3.20 3.20 3.20 3.20 3.20 3.20 3.20 3.20 3.20 3.20 3.20 3.20 3.20 3.20 3.20 3.20 3.20 3.20 3.20 3.20 3.20 3.20 3.20 3.20 3.20 3.20 3.20 3.20 3.20 3.20 3.20 3.20 3.20 3.20 3.20 3.20 3.20 3.20 3.20 3.20 3.20 3.20 3.20 3.20 3.20 3.20 3.20 3.20 3.20 3.20 3.20 3.20 3.20 3.20 3.20 3.20 3.20 3.20 3.20 3.20 3.20 3.20 3.20 3.20 3.20 3.20 3.20 3.20 3.20 3.20 3.20 3.20 3.20 3.20 3.20 3.20 3.20 3.20 3.20 3.20 3.20 3.20 3.20 3.20 3.20 3.20 3.20 3.20 3.20 3.20 3.20 3.20 3.20 3.20 3.20 3.20 3.20 3.20 3.20 3.20 3.20 3.20 3.20 3.20 3.20 3.20 3.20 3.20 3.20 3.20
1. Colorado State 2. Boise State 3. UNLV 4. Wyoming 5. Fresno State 6. New Mexico 7. San Diego State 8. Utah State 9. Air Force 10. Nevada 11. San José State 3-Pt. FG Pct. 1. Wyoming 2. Nevada 3. Boise State 4. Fresno State 5. New Mexico 6. San Diego State 7. Colorado State 8. San José State 9. UNLV	33 33 33 33 33 36 30 31 36 33 36 33 36 33 36 33 31 31 31 31 31 31 31 31 31 31 31 31	673 743 716 810 954 729 688 942 920 FG 236 173 242 226 319 200 213 231	FGA 1919 1903 1787 1982 2332 187 1729 1592 2156 2095 FGA 628 475 654 932 594 648 710 518	Pct 3.351 3.390 5.397 7.398 2.409 1.418 0.422 2.432 6.437 6.376 376 346 346 342 4.337 325 2.22
1. Colorado State 2. Boise State 3. UNLV 4. Wyoming 5. Fresno State 6. New Mexico 7. San Diego State 8. Utah State 9. Air Force 10. Nevada 11. San José State 3-Pt. FG Pct. 1. Wyoming 2. Nevada 3. Boise State 4. Fresno State 5. New Mexico 6. San Diego State 7. Colorado State 9. UNLV 10. Utah State 11. Air Force 3-Pt. FG Pct. Def.	33 33 33 33 33 33 33 33 33 33 34 33 36 30 31 31 32 36 30 31 31 31 31 31 31 31 31 31 31 31 31 31	673 743 716 711 8954 729 688 942 920 FG 236 173 242 226 319 200 213 231 146 120	FGA 1919 1903 1787 1782 2332 187 1729 2156 2095 FGA 628 475 700 654 932 594 648 710 518 448 435	Pct 3.351 3.390 3.397 3.398 2.409 1.418 3.422 2.432 3.376 3.346 3.342 3.327 3.327 3.325 2.268 2.268 2.262
1. Colorado State 2. Boise State 3. UNIV 4. Wyoming 5. Fresno State 6. New Mexico 7. San Diego State 8. Utah State 9. Air Force 10. Nevada 11. San José State 3. Pt. FG Pct. 1. Wyoming 2. Nevada 3. Boise State 4. Fresno State 5. New Mexico 6. San Diego State 7. Colorado State 8. San José State 9. UNIV 10. Utah State 11. Air Force 3. Pt. FG Pct. Def. 1. Colorado State	33 33 33 33 33 33 33 33 33 33 33 33 33	673 743 716 711 810 954 782 729 688 942 920 FG 236 173 242 226 319 200 213 146 120 114 FG	FGA 1919 1903 1805 1787 1982 2332 187 1729 1592 2156 2095 FGA 628 475 700 654 654 710 518 448 435 FGA 711	Pct 3 .351 3 .390 5 .397 7 .398 2 .409 1 .418 0 .422 2 .432 6 .437 5 .439 Pct 376 .346 .342 .342 .325 .282 .268 .262 Pct .273
1. Colorado State 2. Boise State 3. UNLV 4. Wyoming 5. Fresno State 6. New Mexico 7. San Diego State 8. Utch State 9. Air Force 10. Nevada 11. San José State 3. Pt. FG Pct. 1. Wyoming 2. Nevada 3. Boise State 4. Fresno State 5. New Mexico 6. San Diego State 7. Colorado State 8. San José State 9. UNLV 10. Utah State 11. Air Force 3. Pt. FG Pct. Def. 1. Colorado State 2. Fresno State	33 33 33 33 33 36 30 31 36 33 36 33 36 33 31 36 31 31 31 31 31 31 31 31 31 31 31 31 31	673 743 716 810 954 782 688 942 920 FG 236 173 242 226 319 200 213 231 146 120 114 FG	FGA 1919 1903 1803 1877 1787 1787 1789 2332 187 1729 1592 2156 2093 FGA 628 475 700 654 710 518 448 435 FGA 711 639	Pct 351 390 351 390 398 2 409 2 409 1 418 376 364 346 346 346 342 2 268 262 2 4273 275
1. Colorado State 2. Boise State 3. UNLV 4. Wyoming 5. Fresno State 6. New Mexico 7. San Diego State 8. Utah State 9. Air Force 10. Nevada 11. San José State 3. Pt. FG Pct. 1. Wyoming 2. Nevada 3. Boise State 4. Fresno State 7. Colorado State 8. San José State 9. UNLV 10. Utah State 11. Air Force 3. Pt. FG Pct. Def. 1. Colorado State 2. Fresno State 3. Boise State	33 33 33 33 33 36 30 30 31 36 33 33 32 36 33 31 31 31 31 31 31 31 31 31 31 31 31	673 743 716 810 954 782 729 688 942 920 FG 236 173 242 226 213 231 146 160	FGA 1913 1903 1787 1982 2332 187 1729 2053 FGA 628 475 700 654 932 594 648 435 FGA 711 639 544	Pct 351 390 397 398 2 409 4418 342 2 437 364 346 346 342 268 262 462 462 462 375 305
1. Colorado State 2. Boise State 3. UNLV 4. Wyoming 5. Fresno State 6. New Mexico 7. San Diego State 8. Utch State 9. Air Force 10. Nevada 11. San José State 3. Pt. FG Pct. 1. Wyoming 2. Nevada 3. Boise State 4. Fresno State 5. New Mexico 6. San Diego State 7. Colorado State 8. San José State 9. UNLV 10. Utah State 11. Air Force 3. Pt. FG Pct. Def. 1. Colorado State 2. Fresno State	33 33 33 33 33 36 30 31 36 33 36 33 36 33 31 36 31 31 31 31 31 31 31 31 31 31 31 31 31	673 743 716 810 954 782 688 942 920 FG 236 173 242 226 319 200 213 231 146 120 114 FG	FGA 1919 1903 1803 1877 1787 1787 1789 2332 187 1729 1592 2156 2093 FGA 628 475 700 654 710 518 448 435 FGA 711 639	Pct 3.351 3.390 3.397 3.398 2.409 1.418 3.422 2.432 4.437 5.439 Pct 3.376 3.346 3.342 3.342 3.342 3.325 3.282 3.268 3.263 3.275 3.306 3.313
1. Colorado State 2. Boise State 3. UNLV 4. Wyoming 5. Fresno State 6. New Mexico 7. San Diego State 8. Utah State 9. Air Force 10. Nevada 11. San José State 3. Pt. FG Pct. 1. Wyoming 2. Nevada 3. Boise State 4. Fresno State 5. New Mexico 6. San Diego State 7. Colorado State 8. San José State 9. UNLV 10. Utah State 11. Air Force 3. Pt. FG Pct. Def. 1. Colorado State 2. Fresno State 3. Boise State 4. Wyoming 5. San José State 6. San Diego State 6. San Diego State	33 33 33 33 33 33 33 33 33 33 33 33 33	673 743 711 810 954 782 688 942 920 FG 236 173 242 226 319 200 213 231 146 120 114 FG 194 176 166 154 189 207	FGA 1913 1803 1787 1982 2332 2156 2093 FGA 628 475 700 654 932 594 648 435 FGA 711 639 544 604 604	Pct 3.351 3.390 3.397 3.398 2.409 2.409 1.418 3.422 2.437 3.364 3.346 3.346 3.346 3.346 3.346 3.346 3.346 3.346 3.346 3.346 3.346 3.346 3.346 3.346 3.346 3.346 3.346 3.346 3.346 3.346 3.346 3.346 3.346 3.346 3.346 3.346 3.346 3.346 3.346 3.346 3.346 3.346 3.346 3.346 3.346 3.346 3.346 3.346 3.346 3.346 3.346 3.346 3.346 3.346 3.346 3.346 3.346 3.346 3.346 3.346 3.346 3.346 3.346 3.346 3.346 3.346 3.346 3.346 3.346 3.346 3.346 3.346 3.346 3.320 3.320
1. Colorado State 2. Boise State 3. UNLV 4. Wyoming 5. Fresno State 6. New Mexico 7. San Diego State 8. Utch State 9. Air Force 10. Nevada 11. San José State 3. Pt. FG Pct. 1. Wyoming 2. Nevada 3. Boise State 4. Fresno State 5. New Mexico 6. San Diego State 7. Colorado State 8. San José State 9. UNLV 10. Utah State 11. Air Force 3. Pt. FG Pct. Def. 1. Colorado State 2. Fresno State 2. Fresno State 4. Wyoming 5. San José State 6. San Diego State 7. Air Force	33 33 33 33 33 33 33 33 33 33 33 33 33	673 743 716 810 954 782 688 942 920 FG 236 173 242 226 231 1120 114 FG 1194 176 166 154 189 207	FGA 1913 1903 1787 1982 2332 187 1592 2156 2093 FGA 628 475 700 654 475 518 448 435 FGA 647 368	Pct 3.351 3.390 3.397 4.398 2.409 2.409 2.437 3.364 3.364 3.346 3.346 3.346 3.346 3.325 2.82 2.62 2.73 3.275 3.305 3.306 3.313 3.320 3.23
1. Colorado State 2. Boise State 3. UNLV 4. Wyoming 5. Fresno State 6. New Mexico 7. San Diego State 8. Utah State 9. Air Force 10. Nevada 11. San José State 3. Pt. FG Pct. 1. Wyoming 2. Nevada 3. Boise State 4. Fresno State 5. New Mexico 6. San Diego State 7. Colorado State 8. San José State 9. UNLV 10. Utah State 11. Air Force 3. Pt. FG Pct. Def. 1. Colorado State 2. Fresno State 3. Boise State 4. Wyoming 5. San José State 6. San Diego State 7. Air Force	33 33 33 33 33 33 33 30 33 33 33 33 33 3	673 743 716 810 954 782 920 FG 236 173 242 226 226 231 146 154 189 207 119 227	FGA 1913 1803 1787 1787 1787 1787 1787 1787 1787 178	Pct 3 .351 3 .390 5 .397 7 .398 2 .409 1 .418 9 .422 2 .432 5 .437 5 .376 376 376 376 346 346 342 325 268 262 4 Pct 2773 275 305 306 313 320 323
1. Colorado State 2. Boise State 3. UNLV 4. Wyoming 5. Fresno State 6. New Mexico 7. San Diego State 8. Utah State 9. Air Force 10. Nevada 11. San José State 3. Pt. FG Pct. 1. Wyoming 2. Nevada 3. Boise State 4. Fresno State 5. New Mexico 6. San Diego State 7. Colorado State 9. UNLV 10. Utah State 11. Air Force 3. Pt. FG Pct. Def. 1. Colorado State 2. Fresno State 3. Boise State 4. Wyoming 5. San José State 6. San Diego State 7. Air Force 7. Air Force 8. UNLV 9. New Mexico 9. New Mexico 9. New Mexico 9. New Mexico	33 33 33 33 33 33 33 33 33 33 33 33 33	673 743 743 711 810 954 782 7688 942 920 FG 236 173 202 213 146 120 114 FG 194 176 1654 189 207 119 227 2253	FGA 1913 1803 1787 1787 1787 1787 1787 1787 1787 178	Pct 3.351 3.390 3.397 3.398 2.409 1.418 3.422 2.432 3.76 3.376 3.346 3.342 3.327 3.325 2.268 2.268 2.262 4.273 2.75 3.306 3.313 3.330 3.330 3.331
1. Colorado State 2. Boise State 3. UNLV 4. Wyoming 5. Fresno State 6. New Mexico 7. San Diego State 8. Utah State 9. Air Force 10. Nevada 11. San José State 3. Pt. FG Pct. 1. Wyoming 2. Nevada 3. Boise State 4. Fresno State 5. New Mexico 6. San Diego State 7. Colorado State 8. San José State 9. UNLV 10. Utah State 11. Air Force 3. Pt. FG Pct. Def. 1. Colorado State 2. Fresno State 3. Boise State 4. Wyoming 5. San José State 6. San Diego State 7. Air Force	33 33 33 33 33 33 33 30 33 33 33 33 33 3	673 743 716 810 954 782 920 FG 236 173 242 226 226 231 146 154 189 207 119 227	FGA 1913 1803 1787 1787 1787 1787 1787 1787 1787 178	Pct 3 .351 3 .390 5 .397 7 .398 2 .409 1 .418 9 .422 2 .432 5 .437 5 .376 376 376 376 346 346 342 325 268 262 4 Pct 2773 275 305 306 313 320 323

WEST STATIS	1103		
3FG Made 1. New Mexico 2. San José State 3. Boise State 4. Wyoming 5. Fresno State 6. San Diego State 7. Colorado State 8. Nevada 9. UNLV 10. Utah State 11. Air Force	36 30 33 33 32 30 33 36 31 30 31	3FG 319 231 242 236 226 200 213 173 146 120 114	Avg/G 8.9 7.7 7.3 7.2 7.1 6.7 6.5 4.8 4.7 4.0 3.7
Free Throw Pct. 1. Wyoming 2. New Mexico 3. Fresno State 4. Nevada 5. Boise State 6. Utah State 7. UNLV 8. San Diego State 9. Colorado State 10. Air Force 11. San José State	33 3 36 5 32 3 36 5 33 3 30 3 31 4 30 3 33 2 31 3	FM FTA 74 488 22 691 69 491 13 698 42 470 02 416 86 670 24 454 70 390 62 534 28 496	766 .755 .752 .735 .728 .726 .725 . 714 .692 .678
Rebound Margin 1. UNLY 2. Boise State 3. Nevada 4. Wyoming 5. San Diego State 6. New Mexico 7. Colorado State 8. Utah State 9. Air Force 10. Fresno State 11. San José State	31 12 33 12 36 13 33 11 30 11 36 14 33 12 30 10 31 10 32 11	OR OPP 248 1073 263 1092 366 1230 102 1035 117 1137 133 1472 204 1252 122 1117 137 1151 121 1282 112 1394	+5.6 +5.2 +3.8 +2.0
Blocked Shots 1. Utah State 2. Colorado State 3. Boise State 4. San José State 5. Air Force 6. New Mexico 7. UNLY 8. Nevada 9. Fresno State 10. San Diego State 11. Wyoming	30 33 32 30 31 36 31 36 32 e 30	128 128 124 109 108 112 76 85 69 64	Avg/G 4.3 3.9 3.8 3.6 3.5 3.1 2.5 2.4 2.2 2.1 2.0
Assists 1. New Mexico 2. Boise State 3. San José State 4. Nevada 5. Wyoming 6. Fresno State 7. San Diego State 8. UNLY 9. Air Force 10. Colorado State 11. Utah State	36 33 30 36 33 32 30 31 31 33 30	589 493 429 511 463 445 385 386 367 375 340	Avg/G 16.4 14.9 14.3 14.2 14.0 13.9 12.8 12.5 11.5 11.4 11.3
Steals 1. Air Force 2. New Mexico 3. UNLV 4. Fresno State 5. San José State 6. Nevada 7. Utah State 8. San Diego State 9. Colorado State 10. Boise State 11. Wyoming	31 36 31 32 30 36 30 33 33 33	317 291 246 249 228 263 213 187 198 186 174	Avg/G 10.2 8.1 7.9 7.8 7.6 7.3 7.1 6.2 6.0 5.6 5.3

CONFERENCE GAMES

CONFERENCE GA	AM	ES			
Scoring Offense 1. Colorado State 2. San José State 3. Boise State 4. Utah State 5. Wyoming 6. Fresno State 7. UNLV 8. New Mexico 9. San Diego State 10. Nevada 11. Air Force	1 1 1 1 1 1 1	8 1 8 1 8 1 8 1 8 1 8 1 8 1	1276 259 212 181 100 094 057 055 046 042 898	70.9 69.9 67.3 65.6 61.1 60.8 58.7 58.6 58.1 57.9 49.9	
Scoring Defense 1. Colorado State 2. New Mexico 3. Fresno State 4. UNLV 5. Wyoming 6. San Diego State 7. Boise State 8. Utah State 9. Nevada 10. Air Force 11. San José State	1 1 1 1 1 1 1 1	8 8 8 8 8 1 8 1 8 1 8 1 8 1 8 1 8	Pts 969 998 999 073 100 136 163 168 185 213 216	Avg/G 53.8 55.4 55.5 59.6 61.1 63.1 64.6 64.9 65.8 67.6	
FG Pct. 1. Colorado State 2. Fresno State 3. Utah State 4. Boise State 5. Wyoming 6. San José State 7. San Diego State 8. Nevada 9. New Mexico 10. UNLY 11. Air Force	18 18 18 18 18 18 18 18 18	483 404 424 434 399 447 392 388 389 382 325	1041 952 1051 1079 994 1148 1009 1056 1078 1090	.464 .424 .403 .402 .401 .389 .389 .367 .361 .350	
FG Pct. Def. 1. Colorado State 2. Fresno State 3. Utah State 4. San José State 5. New Mexico 6. Wyoming 7. UNLY 8. Boise State 9. Nevada 10. San Diego State	18 18 18 18 18 18 18 18 18 18	346 363 399 446 344 430 388 429 449 418	1011 1032 1075 1186 910 1098 984 1085 1125 979 1024	Pct .342 .352 .371 .376 .378 .392 .394 .395 .399 .427	
3-Pt. FG Pct. 1. Colorado State 2. Boise State 3. San José State 4. Fresno State	18 18 18 18	FG	FGA	Pct	
1. Colorado State 2. Wyoming 3. Fresno State 4. Nevada 5. San José State 6. New Mexico 7. UNLY 8. Boise State	18 18 18 18 18 18 18 18 18 18	80 66 81 84 109 78 111 109 142 83 116	328 267 291 284 344 243 343 335 413 239 320	Pct .244 .247 .278 .296 .317 .321 .324 .325 .344 .347 .363	

3FG Made 1. San José State	G		FG	Avg/G
			35	7.5 7.2
2. Boise State 3. Colorado State	18 18		29 21	7.2 6.7
4. Wyoming	18		15	6.4
5. UŃLV Č	18		94	5.2
6. San Diego State	18		88	4.9
7. Fresno State 8. Utah State	18 18		84 82	4.7 4.6
9. New Mexico	18		76	4.2
10. Nevada	18		73	4.1
11. Air Force	18		62	3.4
Free Throw Pct.	G	FTM	FTA	Pct
1. Utah State 2. Boise State 3. Wyoming 4. Colorado State 5. UNLY	18	251	322	
2. Boise State	18	215 187	289 258	.744 .725
3. Wydning 4. Colorado State	10 18	189	265	
5. UNLV	18	199	282	.706
6. San José State	18	230	330	.697
/. Nevada	8 1 0	193 174	278 256	
9. New Mexico	18	201	309	.650
10. Fresno State	18	202	318	.635
6. San José State 7. Nevada 8. San Diego State 9. New Mexico 10. Fresno State 11. Air Force	18	186	294	.633
Rebound Margin		FOR	OPP	Mar
1. UNLV	18			+7.1
1. UNLY 2. Utah State 3. Colorado State 4. New Mexico 5. Boise State 6. Fresno State 7. San José State 8. Nevada 9. Wyoming 10. San Diego State 11. Air Force	18	737	643	
3. Colorado State	18	656	610 644	
4. New Mexico 5. Roise State	18	686 686	682	+2.2
6. Fresno State	18	642	682 665	-1.3
7. San José State	18	736	764	-1.6
8. Nevada 9. Wyomina	18	688	/31	-2.4 -2.7
7. Wyddiilig 10. San Dieao State	18	576	691 648	-4.0
11. Air Force	18	629	724	-5.3
Blocked Shots	G	R	lks	Avg/G
1. Fresno State	18		07	5.9
2. Utah State	18		74	4.1
3. Nevada	18 18		69 57	3.8
4. San José State 5. New Mexico	18		57 56	3.2 3.1
6 IINIV	18		56 50 47	2.8
7. Colorado State 8. Boise State 9. Air Force 10. Wyoming	18		47	2.6
8. Boise State	18 18		46 41	2.6 2.3
9. Air Force 10. Wyoming	18		41 34	2.3 1.9
11. San Diego State	18		30	1.7
Assists	G	٨٠	cicto	Ava /G
Assists 1. Boise State	18	AS	274	15.2
2. Colorado State	18	2	271	15.1
3. San José State	18		255	14.2
4. Fresno State 5. New Mexico	18 18		248 226	13.8 12.6
6. Wyoming	18		223	12.4
7. San Diego State	18		209	11.6
8. Utah State 9. Air Force	18 18	_	200 81	11.1 10.1
10. Nevada	18		76	9.8
11. UNLV	18	1	67	9.3
Steals	G	St	eals	Avg/G
1. New Mexico	18	1	75	9.7
2. UNLV	18		55	8.6
3. San José State 4. Fresno State	18 18		45 37	8.1 7.6
5. Boise State	18		33	7.4
6. San Diego State	18	1	31	7.4 7.3
7. Colorado State	18		27	7.1
8. Nevada 9. Air Force	18 18		19 14	6.6 6.3
9. Air Force 10. Wyoming	18		12	6.3 6.2
11. Utah State	18		10	6.1




► 2017-18 FINAL MOUNTAIN WEST STATISTICS

OVERALL GAMES				
Points Per Game	(;	Pts	Avg
1. Candice White - FS	3	2	605	18.9
2. Jaisa Nunn - NM	3	5	595	17.0
3. Cherise Beynon - NM	3	6	607	16.9
4.McKynzie Fort - SD	2	9	475	16.4
5. Riley Lupfer - BS	3	3	533	16.2
Rebounds Per Game	(;	No	Avg
1. Jaisa Nunn - NM	3	5	358	10.2
2. Katie Powell - LV	3	10	261	8.7
3. Teige Zeller - NV	2	7	310	8.6
4. Shannon Dufficy - US	2	9	238	8.2
5. Shalen Shaw - BS	3	2	228	6.9
Offensive Rebounds Per Game		•	No	Avg
1. Jaisa Nunn - NM	_	7	177	5.1
2. Teige Zeller - NV		4	124	3.4
3. Paris Strawther - LV	-	0	84	2.8
4. AJ Cephas - NV		10	85	2.7
5.Shannon Dufficy - US	2	9	75	2.6
Defensive Rebounds Per Game		;	No	Avg
1. Katie Powell - LV	3	10	191	6.4
2. Shannon Dufficy - US	2	9	163	5.6
3. Candice White - FS	3	12	168	5.3
4. Hannah Tvrdy - CS	3	3	173	5.2
5. Jaisa Nunn - NM	3	35	181	5.2
Field Goal Percentage	G	FG	FGA	Pct
1. Jaisa Nunn - NM	35	221	347	.637
2. Maddi Utti - FS	32	129	235	.549
3. Teige Zeller - NV	36	213	414	.514
4. Paris Strawther - LV	30	102	200	.510
5. Hailey Bassett - US	30	114	227	.502
Free Throw Percentage	G	FTM	FTA	Pct
1. Candice White - FS	32	125	136	.919
2. Brooke Johnson - LV	31	107	126	.849
3. Geena Gomez - SD	30	61	72	.847
4. Liv Roberts - WY	32	109	133	.820
5. Jaisa Nunn - NM	35	152	188	.809
3-Point FG Percentage	G	3FG	3FGA	Pct
1. Marta Gomez - WY	33	59	122	.484
2. Riley Lupfer - BS	33	122	270	.452
3. Megan Anderson - SJ	30	46	105	.438
4. Taylor Rusk - WY	33	61	142	.430
5. Stine Austgulen - CS	32	66	154	.429
3-Point FG Made Per Game	(;	3FG	Avg
1. Riley Lupfer - BS	3	13	122	3.7
2. Tesha Buck - NM	3	16	104	2.9
3. Alex Lapeyrolerie - NM	2	27	64	2.4
4. Candice White - FS	3	32	74	2.3
5. Brooke Johnson - LV	3	31	64	2.1

Assists Per Game	(;	No	Avg
1.Cherise Beynon - NM	3	6	243	6.8
2. Marta Hermida - BS	3	3	155	4.7
3. Eliza West - US	2	9	127	4.4
4. Clara Tapia - WY	3	3	143	4.3
5. Cortney Porter - AF	3	1	133	4.3
Assist-Turnover Ratio	G	A	T	Ratio
1. Clara Tapia - WY	33	143	78	1.8
2. Cherise Beynon - NM	36	243	146	1.7
3. Tesha Buck - NM	36	117	71	1.6
4. Eliza West - US	29	127	83	1.5
5. Cortney Porter - AF	31	133	87	1.5
Steals Per Game		3	No	Avg
1. Cortney Porter - AF	3	31	80	2.6
2. Cherise Beynon - NM	3	36	85	2.4
3. Nikki Wheatley - LV	2	25	46	1.8
4. Brooke Johnson - LV	3	31	57	1.8
5. Dee Bennett - AF	3	31	54	1.7
Blocks Per Game	(3	No	Avg
1. Deja Mason - US	3	4	52	1.7
2. Cyndi Lewis - SJ	2	6	33	1.1
3. Antonia Anderson - NM	2	9	34	1.1
4. A'Shanti Coleman - BS	3	0	35	1.1
5. Hailey Bassett - US	3	0	31	1.0
CONFERENCE GAMES				
Points Per Game	(;	Pts	Avg
1. Candice White - FS	1	8	347	19.3
2. Riley Lupfer - BS	1	8	340	18.9
3. Jaisa Nunn - NM	1	8	330	18.3
4. Katie Powell - LV	1	7	292	17.2
5. Brooke Johnson - LV	1	8	298	16.6
Total Rebounds	(No	Avg
1. Jaisa Nunn - NM		8	174	
A = 4 = 11 ····	-	-		9.7
2. Teige Zeller - NV	1	8	173	9.6
3. Katie Powell - LV	1	8 7	173 144	9.6 8.5
3. Katie Powell - LV 4. Shannon Dufficy - US	1 1 1	8 7 8	173 144 140	9.6 8.5 7.8
3. Katie Powell - LV 4. Shannon Dufficy - US 5. Paris Strawther - LV	1 1 1	8 7 8 8	173 144 140 125	9.6 8.5 7.8 6.9
3. Katie Powell - LV 4. Shannon Dufficy - US 5. Paris Strawther - LV Shalen Shaw - BS	1 1 1	8 7 8	173 144 140	9.6 8.5 7.8
3. Katie Powell - LV 4. Shannon Dufficy - US 5. Paris Strawther - LV	1 1 1 1	8 7 8 8	173 144 140 125	9.6 8.5 7.8 6.9
3. Katie Powell - LV 4. Shannon Dufficy - US 5. Paris Strawther - LV Shalen Shaw - BS Myzhanique Ladd - SJ Offensive Rebounds	1 1 1 1 1	8 7 8 8 8 8	173 144 140 125 125 125	9.6 8.5 7.8 6.9 6.9 6.9
3. Katie Powell - LV 4. Shannon Dufficy - US 5. Paris Strawther - LV Shalen Shaw - BS Myzhanique Ladd - SJ Offensive Rebounds 1. Jaisa Nunn - NM	1 1 1 1 1 1	8 7 8 8 8 8 8	173 144 140 125 125 125 125	9.6 8.5 7.8 6.9 6.9 6.9 Avg
3. Katie Powell - LV 4. Shannon Dufficy - US 5. Paris Strawther - LV Shalen Shaw - BS Myzhanique Ladd - SJ Offensive Rebounds 1. Jaisa Nunn - NM 2. Teige Zeller - NV	1 1 1 1 1 1 (8 7 8 8 8 8 8	173 144 140 125 125 125 No	9.6 8.5 7.8 6.9 6.9 6.9 Avg 5.1 3.8
3. Katie Powell - LV 4. Shannon Dufficy - US 5. Paris Strawther - LV Shalen Shaw - BS Myzhanique Ladd - SJ Offensive Rebounds 1. Jaisa Nunn - NM 2. Teige Zeller - NV 3. Paris Strawther - LV	1 1 1 1 1 1 (8 7 8 8 8 8 8 8	173 144 140 125 125 125 125 No 91 68 55	9.6 8.5 7.8 6.9 6.9 6.9 Avg 5.1 3.8 3.1
3. Katie Powell - LV 4. Shannon Dufficy - US 5. Paris Strawther - LV Shalen Shaw - BS Myzhanique Ladd - SJ Offensive Rebounds 1. Jaisa Nunn - NM 2. Teige Zeller - NV 3. Paris Strawther - LV 4. Shannon Dufficy - US	1 1 1 1 1 ((8 7 8 8 8 8 8 8 8 8	173 144 140 125 125 125 125 No 91 68 55 53	9.6 8.5 7.8 6.9 6.9 6.9 5.1 3.8 3.1 2.9
3. Katie Powell - LV 4. Shannon Dufficy - US 5. Paris Strawther - LV Shalen Shaw - BS Myzhanique Ladd - SJ Offensive Rebounds 1. Jaisa Nunn - NM 2. Teige Zeller - NV 3. Paris Strawther - LV	1 1 1 1 1 ((8 7 8 8 8 8 8 8	173 144 140 125 125 125 125 No 91 68 55	9.6 8.5 7.8 6.9 6.9 6.9 Avg 5.1 3.8 3.1
3. Katie Powell - LV 4. Shannon Dufficy - US 5. Paris Strawther - LV Shalen Shaw - BS Myzhanique Ladd - SJ Offensive Rebounds 1. Jaisa Nunn - NM 2. Teige Zeller - NV 3. Paris Strawther - LV 4. Shannon Dufficy - US 5. AJ Cephas - NV Defensive Rebounds	1 1 1 1 1 1 1 1 1	8 8 8 8 8 8 8 8 8 8 8 8 8 8 8 8 8 8 8	173 144 140 125 125 125 125 No 91 68 55 53 45	9.6 8.5 7.8 6.9 6.9 6.9 Avg 5.1 3.8 3.1 2.9 2.6
3. Katie Powell - LV 4. Shannon Dufficy - US 5. Paris Strawther - LV Shalen Shaw - BS Myzhanique Ladd - SJ Offensive Rebounds 1. Jaisa Nunn - NM 2. Teige Zeller - NV 3. Paris Strawther - LV 4. Shannon Dufficy - US 5. AJ Cephas - NV Defensive Rebounds 1. Katie Powell - LV	1 1 1 1 1 1 1 1 1	8 8 8 8 8 8 8 8 8 8 8 8 8 8 8 8 8 8 8	173 144 140 125 125 125 125 No 91 68 55 53 45 No	9.6 8.5 7.8 6.9 6.9 6.9 5.1 3.8 3.1 2.9 2.6 Avg
3. Katie Powell - LV 4. Shannon Dufficy - US 5. Paris Strawther - LV Shalen Shaw - BS Myzhanique Ladd - SJ Offensive Rebounds 1. Jaisa Nunn - NM 2. Teige Zeller - NV 3. Paris Strawther - LV 4. Shannon Dufficy - US 5. AJ Cephas - NV Defensive Rebounds 1. Katie Powell - LV 2. Teige Zeller - NV	1 1 1 1 1 1 1 1 1	8 8 8 8 8 8 8 8 8 8 8 8 8 8 8 8 8 8 8	173 144 140 125 125 125 125 No 91 68 55 53 45	9.6 8.5 7.8 6.9 6.9 6.9 Avg 5.1 3.8 3.1 2.9 2.6
3. Katie Powell - LV 4. Shannon Dufficy - US 5. Paris Strawther - LV Shalen Shaw - BS Myzhanique Ladd - SJ Offensive Rebounds 1. Jaisa Nunn - NM 2. Teige Zeller - NV 3. Paris Strawther - LV 4. Shannon Dufficy - US 5. AJ Cephas - NV Defensive Rebounds 1. Katie Powell - LV	11 11 11 11 11 11 11 11	8 8 8 8 8 8 8 8 8 8 8 8 8 8 8 8 8 8 8	173 144 140 125 125 125 125 No 91 68 55 53 45 No	9.6 8.5 7.8 6.9 6.9 6.9 5.1 3.8 3.1 2.9 2.6 Avg
3. Katie Powell - LV 4. Shannon Dufficy - US 5. Paris Strawther - LV Shalen Shaw - BS Myzhanique Ladd - SJ Offensive Rebounds 1. Jaisa Nunn - NM 2. Teige Zeller - NV 3. Paris Strawther - LV 4. Shannon Dufficy - US 5. AJ Cephas - NV Defensive Rebounds 1. Katie Powell - LV 2. Teige Zeller - NV	1 1 1 1 1 1 1 1 1 1	8 8 8 8 8 8 8 8 8 8 8 8 8 8 8 8 8 8 8	173 144 140 125 125 125 125 No 91 68 55 53 45 No 109 105	9.6 8.5 7.8 6.9 6.9 6.9 5.1 3.8 3.1 2.9 2.6 Avg 6.4 5.8

Field Goal Percentage	G	FG	FGA	Pc
1. Jaisa Nunn - NM	18	121	195	.62
2. Paris Strawther - LV	18	69	140	.56
3. Maddi Utti - FS	18	79	103	.56
4. Terae Briggs - NV	18	58	143	.56
5. Hailey Bassett - US	18	79	106	.55
Free Throw Percentage	G	FTM	FTA	Pc
1. Brooke Johnson - LV	18	71	78	.91
2. Candice White - FS	18	72	80	.90
3. Geena Gomez - SD	18	50	56	.89
4. Liv Roberts - WY	17	59	69	.85
5. Paris Strawther - LV	18	43	52	.82
3-Point FG Percentage	G	3FG	3FGA	Pc
1. Riley Lupfer - BS	18	79	158	.50
2. Taylor Rusk - WY	18	40	82	.48
3. Marta Gomez - WY	18	35	73	.47
4. Liv Roberts - WY	17	30	65	.46
5. Jordanna Porter - FS	18	19	42	.45
3-Point FG Made Per Game		G	3FG	Av
1. Riley Lupfer - BS		18	79	4.4
2. Alex Lapeyrolerie - NM		14	34	2.4
3. Candice White - FS		18	43	2.4
4. Tesha Buck - NM		18	41	2.3
5. Geena Gomez - SD	-	8	40	2.2
Taylor Rusk - WY		18	40	2.2
Assists	(G	No	Av
1. Cherise Beynon - NM	1	8	127	7.1
2. Clara Tapia - WY	1	8	88	4.9
3. Marta Hermida - BS	1	8	83	4.6
4. Eliza West - US	1	8	81	4.5
5. Cortney Porter - AF	1	8	80	4.4
Assist-Turnover Ratio	G	A	Т	Rat
1. Clara Tapia - WY	18	88	46	1.9
2. T Moe - NV	18	62	33	1.9
3. Cherise Beynon - NM	18	127	69	1.8
4. Danae Marquez - SJ	18	59	34	1.7
5. Eliza West - US	18	81	49	1.7
Steals Per Game		G	No	Av
1. Cortney Porter - AF		18	42	2.3
2. Cherise Beynon - NM		18	33	1.8
3. Brooke Johnson - LV		18	32	1.8
4. Nikki Wheatley - LV		14	24	1.7
5. Dee Bennett - AF		18	30	1.7
Blocks		G	No	Av
	1	8	29	1.6
1. Deja Mason - US		•	24	1.3
1. Deja Mason - US 2. Cydni Lewis - SJ		8	47	
1. Deja Mason - US 2. Cydni Lewis - SJ 3. Mikaylah Wilson - SJ	1	8	21	1.2
1. Deja Mason - US 2. Cydni Lewis - SJ	1 1			1.2 1.2 1.1



TEAM RECORDS

AZTEC TEAM RECORDS

Game High - 132, vs. Utah State, 12/16/83 Game Low - 22, at Utah, 2/20/03 Season High - 2,600 (1988-89) Season Low - 1,084 (1976-77)

Scoring Average

Season High - 86.6 (2,597 pts. in 30 gm.), 1983-84 Season Low - 52.1 (1,435 pts. in 27 gm.), 2005-06

Game High - 58, vs. Utah State, 12/16/83 Game Low - 8, at Utah, 2/20/03; vs. Utah, 2/5/04 Season High - 1.098 (1983-84) Season Low - 421 (1976-77)

Field Goals Attempts

Game High - 96, vs. Utah State, 12/16/83 Game Low - 35, vs. Long Beach State, 1/23/82 Season High - 2,228 (1988-89) Season Low - 1,321 (1976-77)

Field Goal Percentage

Game High - .681 (32-47), vs. Illinois State, 11/24/00 High Half - .836, vs. Cal State Fullerton, 1/14/82 Game Low - .190 (8-42), vs. Utah, 2/5/04 Season High - .494 (1098-2222), (1983-84) Season Low - .319 (421-1321), (1976-77)

3-Point Field Goals

Game High - 17, vs. Utah Valley State, 2/10/05 Game Low - 0, many times, last vs. Nevada, 3/11/14 Season High - 204 (2016-17) Season Low - 4 (1987-88)

3-Point Field Goal Attempts

Game High - 31, vs. Hope International, 12/10/17 Game Low - 0, many times, last at TCU, 2/4/12 Season High - 639 (2016-17) Season Low - 24 (1987-88)

3-Point Field Goal Percentage

Game High - 1.000, many times, last: vs. New Mexico, 3/11/94 Game Low - .000, many times, last: vs. Nevada, 3/11/14 Season High - .404 (64-161) (1993-94) Season Low - .146 (6-41) (1991-92)

Free Throws

Game High - 31, vs. Duquesne, 12/30/98 Game Low - 0, six times, last: at UC Davis, 12/3/05 Season High - 527 (1988-89) Season Low - 240 (1976-77)

Free Throw Attempts

Game High - 45, vs. Colorado, 1/9/81 Game Low - 0, vs. Utah, 1/25/03 Season High - 796 (1980-81) Season Low - 395 (1976-77)

Free Throw Percentage - (min. 10 att.) Game High - 1.000 (20-20), vs. UCLA, 2/2/81;

(10-10), vs. Boise State, 3/9/13 Game Low - .000, vs. Cal State Fullerton, 1/22/90; vs. Wyoming, 2/14/02; at UC Davis, 12/3/05 Season High - .745 (475-638) (1981-82)

Rebounds

Game High - 76, vs. Pepperdine, 12/12/77 Game Low - 14, vs. USC, 2/5/80 Season High - 1,479 (1988-89) Season Low - 735 (1998-99)

Game High - 34, vs. UTEP, 1/14/84; vs. UCSB, 1/7/84 Game Low - 1, vs. UC Irvine, 2/15/82 Season High - 637 (1983-84) Season Low - 188 (1976-77)

Game High - 48, vs. UCLA, 2/23/79 Game Low - 4, vs. Central Michigan, 11/24/17 Season High - 726 (1985-86) Season Low - 420 (2016-17)

Blocked Shots

Season High - 195 (2008-09) Season Low - 38 (2016-17)

Season High - 555 (1983-84) Season Low - 178 (2016-17)

Personal Fouls

Game High - 34, vs. Cal Poly, 12/18/76 Game Low - 6, vs. Virginia, 12/27/81 Season High - 674 (1985-86) Season Low - 429 (1999-00)

OPPONENT TEAM RECORDS

Game High - 116, vs. Long Beach State, 3/8/86 Game Low - 17, vs. San Diego, 12/11/78 Season High - 2.423 (1985-86) Season Low - 1,467 (1976-77)

Scoring Average

Season High - 78.2 (2,423 pts. in 31 gm.), 1985-86 Season Low - 52.0 (1,559 pts. in 30 gm.), 1996-97

Field Goals

Game High - 47, vs. Long Beach State, 2/10/86 Game Low - 6, vs. Cal State Dominguez Hills, 11/18/12 Season High - 973 (1984-85) Season Low - 421 (1976-77)

Field Goal Attempts

Game High - 91, at Cal State Fullerton, 2/11/78: vs. Pepperdine, 12/12/77 Game Low - 31, vs. San Diego, 12/11/78; vs. Cal State Dominguez Hills, 11/18/12 Season High - 2,099 (1984-85) Season Low - 1,321 (1976-77)

Field Goal Percentage

Game High - .680 (34-50), at UCLA, 1/25/79 Game Low - .190 (8-42), vs. Air Force, 1/7/09 Season High - .490 (905-1848) (1982-83) Season Low - .337 (632-1877) (2012-13)

3-Point Field Goals Made

Game High - 15, vs. Tulane, 11/25/17 Game Low - 0, many times, last: vs. UCSB, 3/20/13 Season High - 255 (2013-14) Season Low - 49 (1987-88)

3-Point Field Goal Attempts

Game High - 49, at Sacramento State, 11/10/14 Game Low - 0, many times, last vs. Auburn, 12/30/09 Season High - 717 (2013-14) Season Low - 148 (1987-88)

3-Point Field Goal Percentage

Game High (min. 7) - .889 (8-9), at Pacific, 3/4/89 Game Low - .000, many times, last vs. UCSB, 3/20/13 Season High - .385, 119-309 (2005-06) Season Low - .269, 76-283 (1996-97)

Free Throws

Game High - 37, at Wichita State, 11/19/05 Game Low - 0, at San Diego, 2/10/82 Season High - 462 (2011-12) Season Low - 219 (1981-82)

Free Throw Attempts

Game High - 50, at Wichita State, 11/19/05 Game Low - 1, vs. San Diego, 11/17/09 Season High - 743 (1994-95) Season Low - 350 (1981-82)

Free Throw Percentage

Game High (min. 10) - 1.000 (18-18), vs. Cal State Northridge, 12/28/03; (12-12) at UC Davis, 12/3/05 Game Low - .182 (2-11), vs. UNLV, 1/21/88 Season High - .728 (385-529) (2004-05) Season Low - .601 (252-419) (1979-80)

Rebounds

Game High - 71, at Cal State Fullerton, 1/25/83 Game Low - 14, vs. Arizona, 1/31/81 Season High - 1,291 (1977-78) Season Low - 894 (1978-79)


AZTEC TEAM SCORING RECORDS

Largest Victory Margin	
(81) 98-17 vs. San Diego	1978-79
(75) 112-37 vs. Hardin-Simmons	1984-85
(70) 111-41 vs. Lewis-Clark State	1983-84
(68) 132-64 vs. Utah State	1983-84
(62) 97-35 vs. Fresno State	1994-95
Largest Losing Margin	
(65) 38-103 vs. Cal Poly Pomona	1976-77
(64) 45-109 vs. Stanford	1989-90
(60) 44-104 vs. UCLA	1977-78
(60) 30-90 vs. UCLA	1978-79
(53) 45-98 vs. UCLA	
100-Point Games (Opponent Score)	
132 vs. Utah State (64)	1983-84
122 vs. UCSB (62)	1983-84
116 vs. Texas-El Paso (59)	1983-84
112 vs. Hardin-Simmons (37)	1984-85
111 vs. Lewis-Clark State (41)	1983-84
105 vs. Texas-El Paso (72)	1982-83
104 vs. Arizona State (82)	1984-85
103 vs. Pepperdine (81)	1983-84
103 vs. Northern Illinois (92)	1987-88
101 vs. Pacific (58)	1987-88
101 vs. McNeese State (55)	
101 vs. Colorado State (62)	1001-02

Season Low - .512 (264-516) (1992-93)

INDIVIDUAL RECORDS





Chelsea Hopkins led the nation with an incredible four tripledoubles during her senior season in 2012-13.

Games Played

Season - 36 by Diena Pels, Monica Rebbe, Heidi Bauer, 1980-81

Career - 128, Marsha Overton, 1980-83

Minutes Played

Game - 50, Michelle Miles at UTEP, 1/19/91 Season - 1,244, Judy Porter, 1980-81

Career - 4,319, Judy Porter, 1980-83

Points

Game - 46, Tina Hutchinson vs. Cal State Fullerton, 1/10/84

Season - 898, Tina Hutchinson, 1983-84

Career - 2,318, Judy Porter, 1980-83

Scoring Average

Season - 29.9, Tina Hutchinson, 1983-84 (898/30 games) Career - 23.3, Chana Perry, 1988-89 (1,445/62 games)

Game - 20, Tina Hutchinson vs. Utah State, 12/16/83;

Chana Perry vs. Fresno State, 1/14/89 Season - 383, Tina Hutchinson, 1983-84 Career - 882, Judy Porter, 1980-83

Field Goal Attempts

Game - 38, Tina Hutchinson at Long Beach State, 3/7/84

Season - 717, Tina Hutchinson, 1983-84

Career - 1,685, Judy Porter, 1980-83

Field Goal Percentage

Game (Min. 10 att.) - 1.000 (10-10), Heidi Bauer vs. Arizona,

Season (Min. 150 att.) - .667 (156-234), Michelle Suman, 1991-92 Career (Min. 300 attempts) - .612 (524-858), Michelle Suman, 1992-95

3-Point Field Goals

Game - 8, Falisha Wright at Wyoming, 2/25/93;

Carmelia Bloodsaw at UTEP, 1/19/91

Season - 77, Courtney Clements, 2012-13; Jamey Cox, 2002-03

Career - 249, Jamey Cox, 1999-2003

3-Point Field Goal Attempts

Game - 18, Jamey Cox vs. Wyoming, 2/8/03

Season - 237, Jamey Cox, 2002-03

Career - 693, Jamey Cox, 1999-2003

3-Point Field Goal Percentage

Season - .454, (49-108), Falisha Wright, 1991-92 Career - .382, (206-539), Falisha Wright, 1992-95

Free Throw Percentage

Game (Min. 10 att.) -

1.000 (10-10), Quenese Davis vs. DePaul, 3/21/09 1.000 (10-10), Chana Perry vs. Northern Illinois, 1/2/88

Season - .920 (46-50), Lisa Stevens, 1986-87

Free Throws

Game - 16, Tina Hutchinson vs. Cal State Fullerton, 1/10/84

Season - 183, Judy Porter, 1981-82

Career - 564, Judy Porter, 1980-83

Rehounds

Game - 27, Chana Perry vs. Nevada, 11/25/88

Season - 436, Judy Porter, 1980-81

Career - 1,498, Judy Porter, 1980-83

Rebounding Average


Season - 13.1, Chana Perry, 1988-89 (406/31 gm.)

Career - 12.5, Judy Porter, 1980-83 (1,498/120 gm.)

Assists

Game - 16, Crystal Lee at Long Beach State, 2/1/90

Season - 232, Chelsea Hopkins, 2012-13 Career - 670, Quenese Davis, 2006-10



Claire Swinbank earned third-team all-MW honors in 2002 and was a two-time all-academic selection.



Monica Rebbe was one of three Aztecs to play in a school-record 36 games during the 1980-81 season.

Game - 15, Tina Hutchinson vs. Arizona State, 3/1/84

Season - 185, Tina Hutchinson, 1983-84

Career - 330, Judy Porter, 1980-83

Game - 9, Paris Johnson at UNLV, 3/07/09;

Michelle Suman vs. Utah, 3/11/95

Season - 94, Paris Johnson, 2008-09

Career - 267, Paris Johnson, 2008-11

Consecutive Starts

Career - 122, Quenese Davis, 11/24/06 to 3/27/10

Triple Doubles

Season - 4, Chelsea Hopkins, 2012-13

Career - 4, Chelsea Hopkins, 2011-13

SINGLE-GAME BESTS



Poir	•••	
1.	Tina Hutchinson vs. Cal State Fullerton, 1/10/84	
2.	Chana Perry vs. Fresno State, 1/14/89	
	Tina Hutchinson vs. Utah State, 12/16/83	
4.	Kieishsha Garnes vs. Creighton, 3/8/91	
5.	Chana Perry vs. Northern Illinois, 1/2/89	41
7	Tina Hutchinson vs. USC, 1/19/84	
7. 8.	Christina Murguia vs. San Francisco, 177793	
0.	Penny Toler vs. Arizona State, 2/16/85	
	Tina Hutchinson vs. Arizona State, 3/1/84	38
	110 TOTALIST 13. 14 ESTA 5410, 0, 1, 0 1	
Field	l Goals	
1.	Chana Perry vs. Fresno State, 1/14/89	
	Tina Hutchinson vs. Utah State, 12/16/83	
3.	Tina Hutchinson vs. Long Beach State, 3/7/84	
4.	Kieishsha Garnes vs. Creighton, 2/2/92	
	Kieishsha Garnes vs. Creighton, 3/8/91	
7.	Penny Toler vs. Arizona State, 2/16/85	
7.	Kieishsha Garnes vs. Wyoming, 2/2/91 Shelda Arceneaux vs. Pacific, 1/23/86	
9.	Paris Johnson at Hawai'i, 11/28/08	
/.	Christina Murguia vs. San Francisco, 1/7/93	
	Falisha Wright vs. UCLA, 12/6/92	
	Kieishsha Garnes vs. Fresno State, 1/21/92	
	Kieishsha Garnes vs. St. Louis, 12/24/90	
	Julie Evans vs. Long Beach State, 2/1/90	
	Chana Perry vs. San Diego, 12/6/88	
	Shelda Arceneaux vs. UCLA, 1/28/86	
	Tina Hutchinson vs. Oregon, 3/16/84	
	Tina Hutchinson vs. Stanford, 2/11/84 Tina Hutchinson vs. Cal State Fullerton, 1/10/84	
	Tina Hutchinson vs. Pepperdine, 12/27/83	
	Tina Hutchinson vs. San Diego, 12/3/83	
	Tina Hutchinson vs. Lewis-Clark, 12/2/83	
	Judy Porter vs. UTEP, 12/10/82	
	pint Field Goals	_
1.	Falisha Wright at Wyoming, 2/25/93	
2	Carmelia Bloodsaw at UTEP, 1/19/91	
3.	Najé Murray vs. New Mexico, 1/20/18 Lexy Thorderson vs. UNLV, 1/18/17	
	Courtney Clements vs. UC Santa Barbara, 3/20/2013	7
	Jené Morris at UNLV, 1/26/08	
	Jamev Cox vs. Murray State, 11/29/02	7
	Jamey Cox vs. Wyoming, 2/3/00	7
	Jamey Cox at Cal State Fullerton, 12/30/99	7
9.	Lexy Thorderson vs. Boise State, 1/7/17	
	Courtney Clements vs. Auburn 11/23/13	
	Jamey Cox at Air Force, 2/1/03	
	Jamey Cox at Portland State, 1/9/03	
	Jamey Cox vs. Navy, 11/25/01	
	Jurate Zukauskaite vs. USC, 12/6/95	
	55.2.5 25005000 15. 650 ₁ 12 ₁ 0/ /3	0
Free	Throws	
1.	Tina Hutchinson vs. Cal State Fullerton, 1/10/84	16
2.	Geena Gomez vs. Air Force, 2/21/18	
	Jené Morris vs. DePaul, 3/21/09	
	Atim Otii vs. Air Force, 2/21/02	
_	Sophia Sledge vs. Duquesne, 12/30/98	
5.	McKynzie Fort at Arizona, 12/3/17	[]
	Jené Morris at UNLY, 3/13/09	
	Quenese Davis at Cal Poly, 11/29/07	
	Quenese Davis vs. Utah, 2/3/07	
	Atim Otii vs. Boston College, 12/21/98	
	Olivia DiCamilli vs. Pittsburgh, 12/30/95	
	Michelle Suman vs. St. John's, 12/11/92	11
	Debbie Hoistad vs. Long Beach State, 1/29/79	11

2.	Chana Perry vs. Alabama State, 11/25/88 Jessica Haynes vs. San José State, 1/16/88	
3.	Judy Porter vs. Pepperdine, 11/22/80	
١.	Jessica Haynes vs. Pacific, 1/4/88	
	Judy Porter vs. UCLA, 2/2/82	
).	Judy Porter vs. San Diego, 2/26/81	
' .	Chana Perry vs. Fresno State, 2/13/88	
	Jessica Hayes vs. Pacific, 2/26/87	
	Judy Porter vs. Colorado State, 1/9/81	
	Judy Porter vs. Cal State Fullerton, 1/14/81	
lssi	ists	
	Crystal Lee vs. Long Beach State, 2/1/90	
	Michelle Miles vs. Creighton, 2/23/91	
	Crystal Lee vs. San José State, 3/1/90	
	Chelsea Hopkins vs. Nevada, 3/14/13	
	Shannon Lee vs. Illinois State, 11/24/00	
	Michelle Miles vs. Fresno State, 1/21/92	
	Michelle Miles vs. UTEP, 2/16/91	
	Michelle Miles vs. Utah, 1/12/91	
).	Crystal Lee vs. Long Beach State, 1/6/90	
	Maria Stack vs. Cal State Fullerton, 1/10/84	
	Laura Dion vs. Cal State Fullerton, 2/15/80	
tec	als	
	Tina Hutchinson vs. Arizona State, 3/1/84	
	Tina Hutchinson vs. Lewis-Clark, 12/2/83	
	Tina Hutchinson vs. San Diego, 12/6/82	
	Jessica Haynes vs. UCLA, 1/21/88	
	Jessica Haynes vs. UC Irvine, 1/9/88	
	Shelda Arceneaux vs. San Diego, 12/21/86	
	Tina Hutchinson vs. Oregon, 3/16/84	
	Tina Hutchinson vs. UCLA, 1/28/84	
^	Judy Porter vs. Pacific, 1/27/81	
0.	Michelle Miles vs. San Diego, 11/23/91	
	Michelle Miles vs. UTEP, 2/16/91	
	Jessica Haynes vs. Portland State, 12/12/86Shelda Arceneaux vs. UNLV, 2/1/86	
	Tina Hutchinson vs. Cal Poly Pomona, 11/21/84	
	Theresa McGlade vs. Cal State Fullerton, 1/14/82	
	Judy Porter vs. Pepperdine, 11/20/80	
	Judy Porter vs. Northern Colorado, 12/11/79	
	·	
loc	cks Paris Johnson at UNLV, 3/7/09	
•	Michelle Suman vs. Utah, 3/1/95	
١.	Chana Perry vs. Hawai'i, 1/26/89	
	Cierra Warren vs. Nevada, 3/11/14	
•	Jessika Bradley at UNLV, 1/11/11	
	Jessika Bradley vs. Wyoming, 3/10/10	
	Paris Johnson at UNLY, 3/13/09	
	Michelle Suman vs. UTEP, 3/10/95	
	Malia Nahinu vs. Boise State, 3/9/13	
	Paris Johnson at Wyomina, 2/10/10	
	Paris Johnson at Wyoming, 2/10/10 Jessika Bradley vs. UNLV, 1/13/10	
•	Jessika Bradley vs. UNLV, 1/13/10	
•	Jessika Bradley vs. UNLV, 1/13/10 Paris Johnson at Wyoming, 2/15/09	
•	Jessika Bradley vs. UNLV, 1/13/10 Paris Johnson at Wyoming, 2/15/09 Paris Johnson vs. Utah, 2/11/09	
-	Jessika Bradley vs. UNLV, 1/13/10 Paris Johnson at Wyoming, 2/15/09	
•	Jessika Bradley vs. UNLV, 1/13/10	
•	Jessika Bradley vs. UNLV, 1/13/10	
•	Jessika Bradley vs. UNLV, 1/13/10	
•	Jessika Bradley vs. UNLV, 1/13/10	

Gan	ies Played
1.	Diena Pels (1981)
	Monica Rebbe (1981)36
	Heidi Bauer (1981)
4.	Judy Porter (1981)
4.	
	Theresa McGlade (1981)35
6.	Erimma Amarikwa (2013)34
	Gabrielle Clark (2013)34
	Courtney Clements (2013)
	Chelsea Hopkins (2013)
	Jessika Bradley (2010)34
	Quenese Davis (2010)
	Paris Johnson (2010)34
	Jené Morris (2010)34
	Demetrice Davis (1989)
	Angelica Jackson (1989)34
	Crystal Lee (1989)
	Brooke Meadows (1989)
	Drooke Meddows (1707)
	_
Poin	
1.	Tina Hutchinson (1984)898
2.	Chana Perry (1989)727
3.	Chana Perry (1988)718
4.	Julie Evans (1990)
٦. 5.	Kieishsha Garnes (1991)
6.	Judy Porter (1982)651
7.	Judy Porter (1981)645
8.	Courtney Clements (2013)607
9.	Jené Morris (2010)580
10.	Kieishsha Garnes (1992)574
	100515110 001105 (1772)
C	ing Average
3001].	
	Tina Hutchinson (1984)
2.	Kieishsha Garnes (1991)23.6
3.	Chana Perry (1989)23.5
4.	Chana Perry (1988)23.2
5.	Judy Porter (1983)22.6
6.	Julie Evans (1990)22.3
7.	Kieishsha Garnes (1992)
8.	Judy Porter (1982)
	Judy Porter (1981)18.4
10.	Jessica Haynes (1988)18.2
Field	l Goals
1.	Tina Hutchinson (1984)
2.	Julie Evans (1990)
3.	Chana Perry (1989)
4.	Chana Perry (1988)
5.	Kieishsha Garnes (1991)271
6.	Judy Porter (1981)255
7.	Kieishsha Garnes (1992)249
8.	Judy Porter (1982)
o. 9.	Courtney Clements (2013)
10.	Diena Pels (1981)228
	l Goal Attempts
1.	Tina Hutchinson (1984)717
2.	Julie Evans (1990)601
3.	Courtney Clements (2013)561
4.	Chana Perry (1989)
5.	Kieishsha Garnes (1991)
6.	Jené Morris (2010)510
7.	Chana Perry (1988)504
8.	Judy Porter (1991)499
9.	Jessica Haynes (1988)485
10	Courtney Clements (2012) 484

SINGLE-SEASON RECORDS


Eiold	Goal Percentage (Min. 100 attempts)
l.	Michelle Suman (1992)667
2.	Michelle Suman (1994)
3.	Judy Porter (1983)
4.	Melanie Usher (1990)595
5.	Michelle Suman (1995)591
6.	Alyssa Fredrick (1998)577
7.	Melanie Usher (1991)571
8.	Kieishsha Garnes (1992)551
9.	La-Taya Woods (1997)548
10.	Tina Hutchinson (1985)546
3-Po	int Field Goals
1.	Courtney Clements (2013)77
••	Jamey Cox (2003)77
3.	Jamey Cox (2000)69
4.	Lexy Thorderson (2017)66
5.	Carmelia Bloodsaw (1991)65
6.	Courtney Clements (2012)63
	Courtney Fritz (2004)
8.	Falisha Wright (1994)
9.	Kymberly Ellison (2017)61
10.	Jené Morris (2010)
3-Pn	int Field Goal Attempts
1.	Jamey Cox (2003)237
2.	Carmelia Bloodsaw (1991)212
3.	Courtney Clements (2013)203
4.	Lexy Thorderson (2017)192
5.	Courtney Clements (2012)
6.	Kymberly Ellison (2017)177
7.	Jamey Cox (2000)
8.	Jené Morris (2010)
9. 10.	Courtney Fritz (2004)
10.	Nuje morray (2010)137
3-Po	int Field Goal Percentage (Min. 50 attempts)
3-P o	int Field Goal Percentage (Min. 50 attempts) Falisha Wright (1992)49-108 (.454)
	int Field Goal Percentage (Min. 50 attempts) Falisha Wright (1992)
1.	Falisha Wright (1992)
1. 2.	Falisha Wright (1992) 49-108 (.454) Falisha Wright (1994) 62-148 (.419) Charley Murray (1998) 27-66 (.409) Lexy Thorderson (2018) 33-81 (.407)
1. 2. 3. 4.	Falisha Wright (1992) 49-108 (.454) Falisha Wright (1994) 62-148 (.419) Charley Murray (1998) 27-66 (.409) Lexy Thorderson (2018) 33-81 (.407) Quenese Davis (2010) 33-81 (.407)
1. 2. 3. 4.	Falisha Wright (1992) 49-108 (.454) Falisha Wright (1994) 62-148 (.419) Charley Murray (1998) 27-66 (.409) Lexy Thorderson (2018) 33-81 (.407) Quenese Davis (2010) 33-81 (.407) Jurate Zukauskaite (1996) 35-88 (.399)
1. 2. 3. 4. 6. 7.	Falisha Wright (1992) 49-108 (.454) Falisha Wright (1994) 62-148 (.419) Charley Murray (1998) 27-66 (.409) Lexy Thorderson (2018) 33-81 (.407) Quenese Davis (2010) 33-81 (.407) Jurate Zukauskaite (1996) 35-88 (.399) Jamey Cox (2000) 69-174 (.397)
1. 2. 3. 4. 6. 7. 8.	Falisha Wright (1992) 49-108 (.454) Falisha Wright (1994) 62-148 (.419) Charley Murray (1998) 27-66 (.409) Lexy Thorderson (2018) 33-81 (.407) Quenese Davis (2010) 33-81 (.407) Jurate Zukauskaite (1996) 35-88 (.399) Jamey Cox (2000) 69-174 (.397) Chelsea Hopkins (2013) 33-85 (.388)
1. 2. 3. 4. 6. 7. 8. 9.	Falisha Wright (1992)
1. 2. 3. 4. 6. 7. 8.	Falisha Wright (1992) 49-108 (.454) Falisha Wright (1994) 62-148 (.419) Charley Murray (1998) 27-66 (.409) Lexy Thorderson (2018) 33-81 (.407) Quenese Davis (2010) 33-81 (.407) Jurate Zukauskaite (1996) 35-88 (.399) Jamey Cox (2000) 69-174 (.397) Chelsea Hopkins (2013) 33-85 (.388)
1. 2. 3. 4. 6. 7. 8. 9.	Falisha Wright (1992)
1. 2. 3. 4. 6. 7. 8. 9.	Falisha Wright (1992)
1. 2. 3. 4. 6. 7. 8. 9. 10.	Falisha Wright (1992)
1. 2. 3. 4. 6. 7. 8. 9. 10. Free 1. 2. 3.	Falisha Wright (1992)
1. 2. 3. 4. 6. 7. 8. 9. 10. Free 1. 2. 3. 4.	Falisha Wright (1992)
1. 2. 3. 4. 6. 7. 8. 9. 10. Free 1. 2. 3. 4. 5.	Falisha Wright (1992)
1. 2. 3. 4. 6. 7. 8. 9. 10. Free 1. 2. 3. 4. 5. 6.	Falisha Wright (1992)
1. 2. 3. 4. 6. 7. 8. 9. 10. Free 1. 2. 3. 4. 5. 6. 7.	Falisha Wright (1992)
1. 2. 3. 4. 6. 7. 8. 9. 10. Free 1. 2. 3. 4. 5. 6.	Falisha Wright (1992)
1. 2. 3. 4. 6. 7. 8. 9. 10. Free 1. 2. 3. 4. 5. 6. 7.	Falisha Wright (1992)
1. 2. 3. 4. 6. 7. 8. 9. 10. Free 1. 2. 3. 4. 5. 6. 7. 8.	Falisha Wright (1992)
1. 2. 3. 4. 6. 7. 8. 9. 10. Free 1. 2. 3. 4. 5. 6. 7. 8. 10. Free 7. 8.	Falisha Wright (1992)
1. 2. 3. 4. 6. 7. 8. 9. 10. Free 1. 2. 3. 4. 5. 6. 7. 8. 10. Free 1. 10.	Falisha Wright (1992)
1. 2. 3. 4. 6. 7. 8. 9. 10. Free 1. 2. 3. 4. 5. 6. 7. 8. 10.	Falisha Wright (1992)
1. 2. 3. 4. 6. 7. 8. 9. 10. Free 1. 2. 3. 4. 5. 6. 7. 8. 10.	Falisha Wright (1992)
1. 2. 3. 4. 6. 7. 8. 9. 10. Free 1. 2. 3. 4. 5. 6. 7. 8. 10. Free 1. 2. 3. 4. 4. 4. 4. 4. 4.	Falisha Wright (1992)
1. 2. 3. 4. 6. 7. 8. 9. 10. Free 1. 2. 3. 4. 5. 6. 7. 8. 10.	Falisha Wright (1992)
1. 2. 3. 4. 6. 7. 8. 9. 10. Free 1. 2. 3. 4. 5. 6. 7. 8. 10.	Falisha Wright (1992)
1. 2. 3. 4. 6. 7. 8. 9. 10. Free 1. 2. 3. 4. 5. 6. 7. 8. 10.	Falisha Wright (1992)
1. 2. 3. 4. 6. 7. 8. 9. 10. Free 1. 2. 3. 4. 5. 6. 7. 8. 10. Free 7. 2. 3. 4. 5. 6. 7. 8. 7. 9. 10.	Falisha Wright (1992)

Free	Throw Percentage (Min. 50 attempts)	
1.	Lisa Stevens (1987)	920
2.	Julie Evans (1990)	884
3.	Courtney Clements (2013)	
4.	Courtney Clements (2012)1	869
5.	Quenese Davis (2009)	
6.	Geena Gomez (2018	
7.	Julie Evans (1989)	844
8.	Marsha Overton (1983)	837
9.	Jamey Cox (2003)	831
10.	Allison Duffy (2008)	820
Rebo	ounds	
1.	Judy Porter (1981)	
2.	Judy Porter (1982)	
3.	Chana Perry (1989)	406
4.	Chana Perry (1988)	391
5.	Jessica Haynes (1988)	364
6.	Judy Porter (1980)	
7.	Jessica Haynes (1987)	
8.	Tina Hutchinson (1984)	299
9.	Kieishsha Garnes (1991)	295
10.	Diena Pels (1981)	294
Assi	sts	
1.	Chelsea Hopkins (2013)	232
2.	Chelsea Hopkins (2012)	
3.	Crystal Lee (1989)	
4.	Maria Stack (1984)	
5.	Michelle Miles (1992)	
6.	Quenese Davis (2009)	
7.	Michelle Miles (1991)	
8.	Coco Davis (2011)	
	Quenese Davis (2010)	
10.	Crystal Lee (1988)	
Stea	le .	
1.	Tina Hutchinson (1984)	185
2.	Jessica Haynes (1988)	
3.	Judy Porter (1982)	
4.	Falisha Wright (1994)	
5.	Jené Morris (2010)	
6.	Jené Morris (2009)	
7.	Jodi Nowlin-Tres (1996)	
8.	Jessica Haynes (1987)	
9.	Jené Morris (2008)	
7.	Judy Porter (1981)	
	Diena Pels (1981)	
Block		
J.	rs Paris Johnson (2009)	94
2.	Michelle Suman (1995)	87
3.	Jessika Bradley (2011)	
4.	Michelle Suman (1994)	
٦. 5.	Malia Nahinu (2013)	
6.	Chana Perry (1988)	
7.	Jessika Bradley (2010)	
,.	Chana Perry (1989)	
9.	Paris Johnson (2010)	
7. 10.	Malia Nahinu (2012)	
10.	munu munino (2012)	01

CAREER RECORDS



	es Played	
1.	Marsha Overton (1980-83)	
2.	Heidi Bauer (1981-83, '85)	
3.	Paris Johnson (2008-11)	
4.	Ahjaleé Harvey (2011-16)	
	Quenese Davis (2007-10)	
	Brooke Meadows (1986-89)	
7.	McKynzie Fort (2015-18)	
	Cheyenne Greenhouse (2015-18)	
	Coco Davis (2008-11)	121
10.	Desi Culberson (2012-15)	
	Judy Porter (1980-83)	120
Point		
1.	Judy Porter (1980-83)2,	318
2.	Falisha Wright (1992-95)1,	733
3,	McKynzie Fort (2015-18)1,	708
4.	Paris Johnson (2008-11)	598
5.	Jené Morris (2008-10)1,	499
6.	Courtney Clements (2011-13)	
7.	Chana Perry (1988-89)	
8.	Jessica Haynes (1986-88)	
9.	Quenese Davis (2007-10)	370
10.	Michelle Suman (1992-95)	
10.	microno 30mun (1772 737	
Fiold	Goals	
1.	Judy Porter (1980-83)	227
2.	McKynzie Fort (2015-18)	
2. 3.		
	Paris Johnson (2008-11)	
4.	Falisha Wright (1992-95)	
5.	Jessica Haynes (1986-88)	5//
6.	Courtney Clements (2011-13)	507
7.	Jené Morris (2008-10)	
8.	Chana Perry (1988-89)	
9.	Tina Hutchinson (1984-85)	
	Brooke Meadows (1986-89)	536
Field	Goal Attempts	
Field 1.	Goal Attempts Judy Porter (1980-83)	685
	Judy Porter (1980-83)	656
1.	Judy Porter (1980-83)	656 445
1. 2.	Judy Porter (1980-83)	656 445
1. 2. 3.	Judy Porter (1980-83) 1, Falisha Wright (1992-95) 1, McKynzie Fort (2015-18) 1, Courtney Clements (2011-13) 1,	656 445 361
1. 2. 3. 4.	Judy Porter (1980-83) 1, Falisha Wright (1992-95) 1, McKynzie Fort (2015-18) 1, Courtney Clements (2011-13) 1, Jené Morris (2008-10) 1,	656 445 361 337
1. 2. 3. 4. 5.	Judy Porter (1980-83) 1, Falisha Wright (1992-95) 1, McKynzie Fort (2015-18) 1, Courtney Clements (2011-13) 1, Jené Morris (2008-10) 1, Jessica Haynes (1985-87) 1,	656 445 361 337 332
1. 2. 3. 4. 5.	Judy Porter (1980-83) 1, Falisha Wright (1992-95) 1, McKynzie Fort (2015-18) 1, Courtney Clements (2011-13) 1, Jené Morris (2008-10) 1, Jessica Haynes (1985-87) 1, Paris Johnson (2008-11) 1,	656 445 361 337 332 277
1. 2. 3. 4. 5. 6. 7.	Judy Porter (1980-83) 1, Falisha Wright (1992-95) 1, McKynzie Fort (2015-18) 1, Courtney Clements (2011-13) 1, Jené Morris (2008-10) 1, Jessica Haynes (1985-87) 1, Paris Johnson (2008-11) 1, Quenese Davis (2007-10) 1,	656 445 361 337 332 277 215
1. 2. 3. 4. 5. 6. 7. 8. 9.	Judy Porter (1980-83)	656 445 361 337 332 277 215 198
1. 2. 3. 4. 5. 6. 7.	Judy Porter (1980-83) 1, Falisha Wright (1992-95) 1, McKynzie Fort (2015-18) 1, Courtney Clements (2011-13) 1, Jené Morris (2008-10) 1, Jessica Haynes (1985-87) 1, Paris Johnson (2008-11) 1, Quenese Davis (2007-10) 1,	656 445 361 337 332 277 215 198
1. 2. 3. 4. 5. 6. 7. 8. 9.	Judy Porter (1980-83)	656 445 361 337 332 277 215 198
1. 2. 3. 4. 5. 6. 7. 8. 9. 10.	Judy Porter (1980-83)	656 445 361 337 332 277 215 198 088
1. 2. 3. 4. 5. 6. 7. 8. 9. 10. Free 1.	Judy Porter (1980-83)	656 445 361 337 332 277 215 198 088
1. 2. 3. 4. 5. 6. 7. 8. 9. 10. Free 1. 2.	Judy Porter (1980-83)	656 445 361 337 332 277 215 198 088
1. 2. 3. 4. 5. 6. 7. 8. 9. 10. Free 1. 2. 3.	Judy Porter (1980-83)	656 445 361 337 332 277 215 198 088 564 375 320
1. 2. 3. 4. 5. 6. 7. 8. 9. 10. Free 1. 2. 3. 4.	Judy Porter (1980-83)	656 445 361 337 332 277 215 198 088 564 375 320 317
1. 2. 3. 4. 5. 6. 7. 8. 9. 10. Free 1. 2. 3. 4. 5.	Judy Porter (1980-83)	656 445 361 337 332 277 215 198 088 564 375 320 317 299
1. 2. 3. 4. 5. 6. 7. 8. 9. 10. Free 1. 2. 3. 4. 5. 6.	Judy Porter (1980-83)	656 445 361 337 332 277 215 198 088 564 375 320 317 299 293
1. 2. 3. 4. 5. 6. 7. 8. 9. 10. Free 1. 2. 3. 4. 5.	Judy Porter (1980-83)	656 445 361 337 332 277 215 198 088 564 375 320 317 299 293 259
1. 2. 3. 4. 5. 6. 7. 8. 9. 10. Free 1. 2. 3. 4. 5. 6. 7.	Judy Porter (1980-83)	656 445 361 337 277 215 198 088 564 375 320 317 299 293 259
1. 2. 3. 4. 5. 6. 7. 8. 9. 10. Free 1. 2. 3. 4. 5. 6. 7.	Judy Porter (1980-83)	656 445 361 337 332 277 215 198 088 564 375 320 317 299 293 259 259 258
1. 2. 3. 4. 5. 6. 7. 8. 9. 10. Free 1. 2. 3. 4. 5. 6. 7.	Judy Porter (1980-83)	656 445 361 337 332 277 215 198 088 564 375 320 317 299 293 259 259 258
1. 2. 3. 4. 5. 6. 7. 8. 9. 10. Free 1. 2. 3. 4. 5. 6. 7.	Judy Porter (1980-83)	656 445 361 337 332 277 215 198 088 564 375 320 317 299 293 259 259 258
1. 2. 3. 4. 5. 6. 7. 8. 9. 10. Free 1. 2. 3. 4. 5. 6. 7. 9. 10. Free 10.	Judy Porter (1980-83)	656 445 361 337 332 277 215 198 088 564 375 320 317 299 293 259 259 258 238
1. 2. 3. 4. 5. 6. 7. 8. 9. 10. Free 1. 2. 3. 4. 5. 6. 7. 9. 10. Free 1.	Judy Porter (1980-83)	656 445 361 337 332 277 215 198 088 564 375 320 317 299 259 259 259 258 238
1. 2. 3. 4. 5. 6. 7. 8. 9. 10. Free 1. 2. 6. 7. 9. 10. Free 1. 2. 9. 10.	Judy Porter (1980-83)	656 445 361 337 277 215 198 088 564 375 320 317 299 293 259 259 258 238
1. 2. 3. 4. 5. 6. 7. 8. 9. 10. Free 1. 2. 3. 4. 5. 6. 7. 9. 10.	Judy Porter (1980-83)	656 445 361 337 277 215 198 088 564 375 320 317 299 293 259 259 258 238 891 530 521
1. 2. 3. 4. 5. 6. 7. 8. 9. 10. Free 1. 2. 3. 4. 5. 6. 7. 9. 10.	Judy Porter (1980-83)	656 445 361 337 332 277 215 198 088 564 375 320 317 299 259 259 258 238 891 530 521 477
1. 2. 3. 4. 5. 6. 7. 8. 9. 10. Free 1. 2. 3. 4. 5. 6. 7. 9. 10. Free 1. 2. 3. 4. 5. 6. 7.	Judy Porter (1980-83)	656 445 361 337 332 277 215 198 088 564 375 320 317 299 259 259 258 238 891 530 521 477 411
1. 2. 3. 4. 5. 6. 7. 8. 9. 10. Free 1. 2. 3. 4. 5. 6. 7. 9. 10. Free 5. 6. 7. 9. 10. Free 6. 6. 7. 9. 10. 10. 10. 10. 10. 10. 10. 10. 10. 10	Judy Porter (1980-83)	656 445 361 337 332 277 215 198 088 564 375 320 317 299 259 259 259 258 238 891 530 521 477 411 407
1. 2. 3. 4. 5. 6. 7. 8. 9. 10. Free 1. 2. 3. 4. 5. 6. 7. 9. 10. Free 7. 2. 3. 4. 5. 6. 7. 9. 10.	Judy Porter (1980-83)	656 445 361 337 332 277 215 198 088 564 375 320 317 299 259 259 258 238 891 530 521 477 411 407 388
1. 2. 3. 4. 5. 6. 7. 8. 9. 10. Free 1. 2. 3. 4. 5. 6. 7. 9. 10. Free 1. 2. 3. 4. 5. 6. 7. 8. 6. 7. 8.	Judy Porter (1980-83)	656 445 361 337 332 277 215 198 088 564 375 320 317 299 259 259 258 238 891 530 521 477 411 407 388 377
1. 2. 3. 4. 5. 6. 7. 8. 9. 10. Free 1. 2. 3. 4. 5. 6. 7. 9. 10. Free 7. 2. 3. 4. 5. 6. 7. 9. 10.	Judy Porter (1980-83)	656 445 361 337 332 277 215 198 088 564 375 320 317 299 259 259 259 259 259 477 411 407 388 377 372



Judy Porter holds seven Aztec career records, including most points (2,318) and rebounds (1,498).

3-Point Field Goals

Ι.	Jamey Cox (2000-03)	249
2.	Falisha Wright (1992-95)	206
3.	Courtney Clements (2011-13)	182
4.	Jené Morris (2008-10)	154
5.	Lexy Thorderson (2015-18)	152
6.	Geena Gomez (2016-18)	115
7.	Quenese Davis (2007-10)	100
8.	Coco Davis (2008-11)	98
9.	Ahjalee Harvey (2011-16)	89
10.	Michelle Strawberry (2004-06)	83
	Michelle Elliott (2004-05)	

3-Point Field Goal Attempts 1. Jamey Cox (2000-03)

1.	Jamey Cox (2000-03)	733
2.	Falisha Wright (1992-95)	539
3.	Courtney Clements (2011-13)	514
4.	Lexy Thorderson (2014-18)	455
5.	Jené Morris (2008-10)	446
6.	Coco Davis (2008-11)	337
7.	Geena Gomez (2016-18)	319
	Ahjaleé Harvey (2011-16)	319
9.	Quenese Davis (2007-10)	306
10.	Sophia Sledge (1997-2001)	300

3-Point Field Goal Percentage (Min. 100 att.)

	Charley Murray (1998-99)	03-104 (.370)
	Falisha Wright (1992-95)	206-539 (.382)
١.	Geena Gomez (2016-18)	115-319 (.361)
	Courtney Fritz (2004-06)	62-202 (.356)
i.	Chelsea Hopkins (2012-13)	39-110 (.355)
	Courtney Clements (2011-13)	182-514 (.354)
	Jené Morris (2008-10)	154-446 (.345)
	Jodi Nowlin-Tres (1994-97)	57-166 (.343)
	Jamey Cox (2000-03)	249-733 (.340)
0.	Najé Murray (2018)	53-157 (.338)

Rebo	ounds	
1.	Judy Porter (1980-83)	1,498
2.	Shelda Arceneaux (1984-87)	999
3.	Jessica Haynes (1986-88)	932
4.	Paris Johnson (2008-11)	902
5.	Chana Perry (1988-89)	797
6.	Michelle Suman (1992-95)	759
7.	Brooke Meadows (1986-89)	693
8.	Christina Murguia (1992-95)	692
9.	Heidi Bauer (1981-85)	573
10.	Jodi Nowlin-Tres (1994-97)	572
Accie	rte.	

١.	Quenese Davis (2007-10)	670
2.	Falisha Wright (1992-95)	448
3.	Chelsea Hopkins (2012-13)	44
4.	Coco Davis (2008-11)	
5.	Crystal Lee (1989-90)	
6.	Michelle Miles (1991-92)	
7.	Lakeysha Wright (1992-95)	
3.	Marsha Overton (1980-83)	
9.	Jamey Cox (2000-03)	
10.	McKynzie Fort (2015-18)	
	, , , , , , , , , , , , , , , , , , , ,	

Stea	ls	
1.	Judy Porter (1980-83)	33
2.	Falisha Wright (1992-95)	32
3.	Jessica Haynes (1986-88)	29
4.	Jené Morris (2008-10)	29
	Marsha Overton (1980-83)	29
6.	Quenese Davis (2007-10)	27
7.	Tina Hutchinson (1984-85)	27
8.	Shelda Arceneaux (1984-87)	25
9.	Jodi Nowlin-Tres (1993-97)	23
10.	Christina Murguia (1992-95)	19
	•	

Blocks

1.	Paris Johnson (2008-11)	267
2.	Michelle Suman (1992-95)	251
3.	Malia Nahinu (2011-13)	139
4.	Jessika Bradley (2010-11)	137
	Judy Porter (1980-83)	137
6.	Chana Perry (1988-89)	
7.	Jessica Haynes (1986-88)	114
8.	Nicolette McCartny (2001-04)	108
9.	Brooke Meadows (1986-89)	95
10.	Desiree Johnson (2006-07)	79

ANNUAL LEADERS




Points	Torrest and a	CM FOI	ETAA DT	DDC	Year 2005 06	Team Leader	GM 27	REB	RPG	Year	Team Leader	GM 20	STL	SPG
Year 1976-77	Team Leader Jennie Hinkle	GM FGM			2005-06 2006-07	Desiree Johnson	27 28	152 177	5.6 6.3	1994-95 1995-96	Falisha Wright Jodi Nowlin-Tres	29 28	81 94	2.8 3.4
1976-77 1977-78	Jennie Hinkle Mary Jackson	17 67 27 190			2006-07	Desiree Johnson Paris Johnson	28 31	1// 199	6.3 6.4	1995-96 1996-97	Jodi Nowlin-Ires Jodi Nowlin-Tres	28 28	94 96	3.4 3.4
1977-78	Mary Jackson Mary Jackson	27 190			2007-08	Paris Johnson Paris Johnson	31	265	8.3	1996-97	Shaneya Harris	26 25	96 39	3.4 1.6
1976-79	Judy Porter		105 503		2000-09	Jessika Bradley	32 34	203	6.5	1997-96	Shannon Lee	25 25	58	2.3
1980-81	Judy Porter		145 645		2010-11	Jessika Bradley	28	226	8.1	1999-00	Mary Apiafi	28	64	2.3
1981-82	Judy Porter	33 234	183 651	1 19.7	2011-12	Chelsea Hopkins	32	179	5.6	2000-01	Jamey Cox	27	39	1.4
1982-83	Judy Porter	23 194	131 519	9 22.6	2012-13	Chelsea Hopkins	34	272	8.0	2001-02	Claire Swinbank	28	64	2.3
1983-84	Tina Hutchinson	30 383	132 898	8 29.9	2013-14	Khristina Hunter	30	208	6.9	2002-03	Ashlee Dunlap	27	50	1.9
1984-85	Penny Toler	30 180			2014-15	Erimma Amarikwa	31	223	7.2	2003-04	Veronica Shaw	25	38	1.5
1985-86	Jessica Haynes	27 188			2015-16	Deidra Smith	31	152	4.9	0004.05	Ashlee Dunlap	28	38	1.4
1986-87	Jessica Haynes	29 176			2016-17	Khalia Lark	21 20	129 172	6.1 5.0	2004-05	Lindsey Casey	28 27	53	1.9
1987-88 1988-89	Chana Perry Chana Perry		162 391 155 727		2017-18	McKynzie Fort	29	172	5.9	2005-06 2006-07	Veronica Shaw Shanna Demus	2/ 28	43 60	1.6 2.1
1988-89	Julie Evans	30 293			ASSISTS					2006-07	Jené Morris	28 31	92	3.0
1990-91	Kieishsha Garnes	28 271			Year	Team Leader	GM	ASST	APG	2007-08	Jené Morris	30	100	3.3
1991-92	Kieishsha Garnes	28 249			1976-77	Tari Rhea	20	31	1.6	2009-10	Jené Morris	34	101	3.0
1992-93	Falisha Wright	26 164	77 456	6 17.5	1977-78	Laura Dion	27	115	4.3	2010-11	Coco Davis	27	39	1.4
1993-94	Falisha Wright	31 147	52 408	8 13.2	1978-79	Laura Dion	29	54	1.9	2011-12	Chelsea Hopkins	32	72	2.3
1994-95	Falisha Wright	29 144	80 412		1979-80	Laura Dion	32	109	3.4	2012-13	Chelsea Hopkins	34	75	2.2
1995-96	Jodi Nowlin-Tres	28 180			1980-81	Marsha Overton	35	120	3.4	2013-14	Khristina Hunter	30	37	1.2
1996-97	Jodi Nowlin-Tres	28 199			1981-82	Theresa McGlade	33	90	2.7	2014-15	Khristina Hunter	30	41	1.4
1997-98 1998-99	Alyssa Fredrick	24 109 26 98			1982-83 1983-84	Marci Blackman Maria Stack	28 30	107 191	3.8 6.4	2015-16	McKynzie Fort Ariell Bostick	31 30	62 51	2.0 1.7
1998-99 1999-00	Sophia Sledge Jamey Cox	26 98 27 121			1983-84	Maria Stack Penny Toler	30 30	191 151	6.4 5.0	2016-17 2017-18	Ariell Bostick McKynzie Fort	30 29	51 41	1.7 1.4
2000-01	Jamey Cox Jamey Cox	27 121			1984-85	Lisa Stevens	30 30	100	3.3	2017-10	11011 IIII	£1	41	1.4
2001-02	Claire Swinbank	28 137			1986-87	Jessica Haynes	29	92	3.2	BLOCKS				
2001-02	Jamey Cox	27 109	49 344	4 12.7	1987-88	Demetrice Davis	27	89	3.3	Year	Team Leader	GM	BLKS	BPG
2003-04	Michelle Elliott	27 125	46 334	4 12.4	1988-89	Crystal Lee	34	169	5.0	1980-81	Judy Porter	35	38	1.1
2004-05	Michelle Strawberry	28 96	64 289	9 10.3	1989-90	Crystal Lee	30	199	6.6	1981-82	Judy Porter	33	31	0.9
2005-06	Michelle Strawberry	27 132			1990-91	Michelle Miles	21	177	8.4	1982-83	Judy Porter	23	39	1.7
2006-07	Quenese Davis	28 94			1991-92	Michelle Miles	27	190	7.0	1983-84	Toni Wallace	26	38	1.5
2007-08	Jené Morris	31 157			1992-93	Lakeysha Wright	28	86 140	3.1	1984-85	Toni Wallace	29	38	1.3
2008-09 2009-10	Jené Morris Jené Morris	30 188 34 221			1993-94 1994-95	Falisha Wright Lakeysha Wright	31 30	149 165	4.8 5.5	1985-86 1986-87	Jessica Haynes Jessica Haynes	29 29	35 35	1.2 1.2
2009-10 2010-11	Jene Morris Paris Johnson	34 221 29 161			1994-95	Lakeysha Wright Sandy Wright	30 27	165	5.5 4.8	1986-87	Jessica Haynes Chana Perry	29 31	35 64	1.2 2.1
2010-11	Courtney Clements	32 210			1995-96	Sandy Wright	28	162	5.8	1988-89	Chana Perry	31 31	63	2.1
2011-12	Courtney Clements	34 233			1997-98	Charlie Murray	25	87	3.5	1989-90	Melanie Usher	28	21	0.8
2013-14	Cierra Warren	29 178	89 446	6 15.4	1998-99	Shannon Lee	25	70	2.8	1990-91	Kieishsha Garnes	28	25	0.9
2014-15	Erimma Amarikwa	31 127	85 339	9 10.9	1999-00	Shannon Lee	28	166	5.9	1991-92	Michelle Suman	29	42	1.4
2015-16	McKynzie Fort	31 169			2000-01	Jamey Cox	27	106	3.9	1992-93	Michelle Suman	28	54	1.9
2016-17	McKynzie Fort	30 176			2001-02	Jamey Cox	28	111	4.0	1993-94	Michelle Suman	31	68	2.2
2017-18	McKynzie Fort	29 184	397 475	16.4	2002-03	Amber Fouse	23	57 51	2.5	1994-95	Michelle Suman	30	87	2.9
REBOUND	ıs				2003-04 2004-05	Michelle Elliott Kate Eveland	27 28	51 59	1.9 2.1	1995-96 1996-97	Jodi Nowlin-Tres	28 30	17 16	0.6 0.5
Year	75 Team Leader	GM	REB	RPG	2004-05	Kate Eveland Veronica Shaw	28 27	59 61	2.1	1996-97	Courtney Bale Alyssa Fredrick	30 24	16 43	0.5 1.8
	Laurie Montag	20	144	7.2	2005-00	Quenese Davis	28	149	5.3	1998-99	Mary Apiafi	26	23	0.9
1977-78	Mary Jackson	27	232	8.6	2007-08	Quenese Davis	31	163	5.3	1999-00	Mary Apiafi	28	44	1.6
1978-79	Debbie Hoistad	28	160	5.7	2008-09	Quenese Davis	32	187	5.8	2000-01	Tanisha Knight	25	28	1.1
1979-80	Judy Porter	29	355	12.2	2009-10	Quenese Davis	34	171	5.0	2001-02	Atim Otii	28	20	0.7
1980-81	Judy Porter	35	436	12.5	2010-11	Coco Davis	27	171	6.3	2002-03	Nicolette McCartny	27	45	1.7
1981-82	Judy Porter	33	427 200	12.9	2011-12	Chelsea Hopkins	32	209	6.5	2003-04	Nicolette McCartny	28	32	1.1
1982-83 1983-84	Judy Porter Tina Hutchinson	23 30	280 299	12.2 10.0	2012-13 2013-14	Chelsea Hopkins Ariell Bostick	34 23	232 65	6.8 2.8	2004-05 2005-06	Lindsey Casey Desiree Johnson	28 27	28 38	1.0
1983-84 1984-85	Shelda Arceneaux	30 30	299 280	9.3	2013-14	Ariell Bostick Ahjaleé Harvey	23 29	65 68	2.8	2005-06	Desiree Johnson Desiree Johnson	27	38 41	1.4
1985-86	Shelda Arceneaux	30 28	282	9.3 10.1	2014-13	Anjaiee narvey Ariell Bostick	31	89	2.3 2.9	2006-07	Paris Johnson	20 31	41 54	1.5 1.7
1986-87	Jessica Haynes	29	320	10.1	2015-10	Ariell Bostick	30	106	3.5	2007-00	Paris Johnson	32	94	2.9
1987-88	Chana Perry	31	391	12.6	2017-18	Geena Gomez	30	116	3.9	2009-10	Jessika Bradley	34	63	1.9
1988-89	Chana Perry	31	406	13.1		-	- -			2010-11	Jessika Bradley	28	74	2.6
1989-90	Melanie Usher	30	153	5.1	STEALS					2011-12	Malia Nahinu [*]	32	62	1.9
1990-91	Kieishsha Garnes	28	295	10.5	Year	Team Leader	GM	STLS	SPG	2012-13	Malia Nahinu	33	67	2.0
1991-92	Michelle Suman	29	252	8.7	1980-81	Judy Porter	35	80	2.3	2013-14	Cierra Warren	29	42	1.4
1992-93	Christina Murguia	28 21	201	7.2 g 1	1981-82	Judy Porter	33 22	112 80	3.4	2014-15	Erimma Amarikwa Doidza Smith	31 31	22	0.7
1993-94 1994-95	Rachelle Johnson Christina Murguia	31 27	252 213	8.1 7.9	1982-83 1983-84	Judy Porter Tina Hutchinson	23 30	80 185	3.5 6.2	2015-16 2016-17	Deidra Smith Lexy Thorderson	31 28	16 9	1.9 0.3
1994-95 1995-96	Unristing Murguia Jodi Nowlin-Tres	27	213	7.9 7.9	1983-84	Tina Hutchinson	30 21	185 85	6.2 4.0	2010-1/	Arantxa Gómez Ferrer		9 9	0.3 0.3
1996-97	Olivia DiCamilli	30	202	6.7	1985-86	Shelda Arceneaux	28	84	3.0	2017-18	Baylee Vanderdoes	30	20	0.3 0.7
1997-98	Courtney Bale	23	165	7.2	1986-87	Jessica Haynes	29	94	3.2		,	- •		
1998-99	Anita Bundage	26	169	6.5	1987-88	Jessica Haynes	30	127	4.2					
1999-00	Mary Apiafi	28	255	9.1	1988-89	Chana Perry	31	74	2.4					
2000-01	Anita Bundage	27	140	5.2	1989-90	Crystal Lee	30	82	2.7					
2001-02	Atim Otii	28	162	5.8	1990-91	Carmelia Bloodsaw	28	47	1.7					
2002-03	Ashlee Dunlap	27 28	238	8.8 7.6	1991-92	Falisha Wright	29 26	71 60	2.4 2.7					
2003-04	Ashlee Dunlap	28 28	214 145	7.6 5.2	1992-93	Falisha Wright	26 31	69 103	2.7 3.3					
2004-05	Ashley Cheesman	20	140	3.2	1993-94	Falisha Wright	31	103	3.3					

YEAR-BY-YEAR STATISTICS



- A1/II																				
▶ OVER	ALL G	AMES								REBOUN	DS									
Year 1977-78	GP 28	Min N/A	FG-A 795-1899	Pct .419	3FG-A N/A	Pct N/A	FT-A 317-530	Pct .598	Off N/A	Def. N/A	Tot. 1336	Avg 47.7	PF 552	FO	A 434	TO.	Blk	Stl	Pts 1907	Avg
1978-79	29	-	653-1598	.408	N/A	N/A	331-497	.665	N/A	N/A	930	32.0	561	-	290	526			1635	68.1 56.3
1979-80 1980-81	32 36	6500 7190	832-1899 919-2009	.438 .457	N/A N/A	N/A N/A	431-680 486-796	.634 .611	N/A N/A	N/A N/A	1229 1351	38.4 37.5	531 553	16	469 559	638 636	72	346	2095 2324	65.5 64.6
1981-82	33	6202	847-1855	.457	N/A	N/A	475-638	.745	N/A	N/A	1119	33.9	472	10	458	568	58	381	2169	65.7
1982-83 1983-84	28 30	5625 6025	837-1831 1098-2221	.457 .494	N/A N/A	N/A N/A	373-516 401-607	.723 .661	N/A N/A	N/A N/A	981 1301	35.0 43.4	527 633	<u>9</u> 21	471 637	515 554	82 139	341 555	2047 2597	73.1 86.6
1984-85	30	5925	973-2099	.464	N/A	N/A	428-633	.676	N/A	N/A	1306	43.5	623	16	581	570	109	349	2374	79.1
1985-86 1986-87	31 29	6200 5825	897-2010 783-1839	.446 .426	N/A 0-0	N/A .000	389-607 376-542	.641 .694	N/A -	N/A -	1303 1222	42.0 42.1	674 519	18 8	472 393	726 590	102 104	290 288	2183 1942	70.4 67.0
1987-88 1988-89	31 34	6200 6850	918-2024 1032-2228	.552 .463	4-24 9-45	.167 .200	525-773 527-710	.679 .742	510	830	1427 1479	46.0 43.5	516 612	9 15	439 608	621 624	162 145	356 303	2365 2600	76.3 76.5
1989-90	30	6000	746-1749	.427	6-41	.146	337-505	.667	312	556	1035	34.5	578	16	438	641	49	287	1835	61.2
1990-91 1991-92	28 29	5725 5782	795-1870 873-1802	.425 .485	88-310 65-161	.284 .404	364-586 362-562	.621 .644	418 425	655 694	1191 1209	42.5 41.7	488 522	11 14	432 507	515 590	71 88	306 320	2042 2173	72.9 74.9
1992-93	28	5583	706-1701	.415	56-177	.316	313-516	.607	381	614	995	35.5	564	22	361	489	110	323	1781	63.6
1993-94 1994-95	31 30	6171 5998	872-1662 797-1807	.525 .441	81-228 84-289	.355 .291	417-651 404-677	.641 .597	452 413	655 688	1107 1240	35.7 41.3	531 646	6 21	512 490	525 559	117 159	404 385	2243 2082	72.4 69.4
1995-96	28	5600	737-1618	.456	99-327	.303	324-533	.608	376	545	1041	37.2	570	23	430	591	50	378	1897	67.8
1996-97 1997-98	30 25	5939 5023	771-1754 584-1365	.440 .428	75-266 76-243	.282 .313	409-666 350-535	.614 .654	417 284	606 512	1134 895	37.8 35.8	555 439	12	490 327	578 528	80 92	410 203	2026 1594	67.5 63.8
1998-99	26	5200	569-1440	.395	120-389	.308	352-541	.651	302	433	867	33.3	507	7	342	598	60	297	1610	63.8
1999-00 2000-01	28 28	5600 5600	567-1404 613-1461	.404 .420	103-304 101-301	.339 .336	364-562 350-558	.648 .627	351 333	625 600	976 933	34.9 33.3	429 510	8 15	357 406	631 547	93 88	238 246	1601 1677	57.2 59.9
2001-02 2002-03	28 27	5600 5475	619-1600 553-1458	.387 .379	124-373 121-388	.332 .312	286-438 271-441	.653 .615	361 302	618 583	979 885	35.0 32.8	522 500	19 19	380 312	527 510	85 99	276 235	1648 1498	58 9
2003-04	28	5600	542-1426	.380	130-418	.311	289-456	.634	267	632	899	32.1	513	19	295	470	82	205	1503	55.5 53.7
2004-05 2005-06	28 27	5600 5425	578-1559 525-1497	.371 .351	140-479 100-395	.292 .253	313-453 285-452	.691 .631	265 348	543 544	808 892	28.9 33.0	510 544	13 19	320 311	454 512	65 95	281 224	1609 1435	57.5 53.1
2006-07	28	5650	574-1553	.370	102-371	.275	322-495	.651	353	600	953	34.0	538	11	356	547	129	276	1572	56.1
2007-08 2008-09	31 32	6200 6400	752-1799 784-1856	.418 .422	126-391 155-471	.322 .329	385-563 341-557	.684 .612	423 437	618 671	1041 1108	33.6 34.6	618 558	25 9	487 485	588 551	135 195	391 360	2015 2064	65.0 64.5
2009-10	34	6850	859-1932	.445	155-450	.344	350-501	.699	466	763	1229	36.1	540	11 5	534	647	182	320	2223	65.4
2010-11 2011-12	29 32	5850 6428	644-1569 772-1924	.410 .401	124-416 140-469	.298 .299	308-494 405-583	.623 .695	364 516	740 766	1104 1282	38.1 40.1	477 574	6	404 374	543 467	187 152	182 288	1720 2089	59.3 65.3
2012-13 2013-14	34 30	6800 6000	909-2111 721-1719	.431 .419	164-519 92-323	.316 .285	342-489 383-597	.699 .627	502 460	880 759	1382 1219	40.6 40.6	518 505	<u>7</u> 10	444 376	448 565	190 97	289 221	2324 1917	68.4 63.9
2014-15	31	6200	673-1687	.399	73-291	.251	350-536	.653	418	753	1171	37.8	504	2	344	563	84	236	1769	57.1
2015-16 2016-17	31 30	6275 6025	668-1730 682-1732	.386 .394	146-496 204-639	.294 .319	320-493 337-479	.649 .704	347 318	677 692	1024 1010	33.0 33.7	478 496	3 8	345 366	463 420	59 38	239 178	1802 1905	58.1 63.5
2017-18	30	6073	719-1821	.395	200-594	.337	324-454	.714	356	771	1117	37.2	500	9	385	456	64	187	1962	65.4
► CONE	FDFN/	T 0 4 441																		
CONL	EKENC	E GAMI	:5						D	FROLIND	S									
Year	GP	Min	FG-A	Pct	3FG-A	Pct	FT-A	Pct	Off	EBOUND Def.	Tot.	Avg	PF	FO	A	TO	Blk	Stl	Pts	Avg
Year 1977-78 1978-79				.371 .353	3FG-A N/A N/A	N/A N/A	FT-A 104-157 85-120	Pct .662 .708	Off N/A N/A	Def. N/A N/A		Avg 42.4 31.7	PF 160 153	FO 5	A 95 66	TO - 173	Blk -	Stl -	Pts 494 377	Avg 61.8 47.1
Year 1977-78 1978-79 1979-80	GP 8 8 12	Min N/A -	FG-A 195-525 147-416	.371 .353 .440	N/A N/A N/A	N/A N/A N/A	104-157 85-120 -	.662 .708 .634	Off N/A N/A N/A	Def. N/A N/A N/A	Tot. 339 254	42.4 31.7	160 153	5 - -	95 66 -	173 -	-	-	494 377 -	47.1 64.4
Year 1977-78 1978-79 1979-80 1980-81 1981-82	8 8 12 12 12	Min N/A - - 2403 2398	FG-A 195-525 147-416 - 299-676 285-626	.371 .353 .440 .442 .455	N/A N/A N/A N/A N/A	N/A N/A N/A N/A N/A	104-157 85-120 - 152-254 198-269	.662 .708 .634 .598 .736	Off N/A N/A N/A N/A	Def. N/A N/A N/A N/A	Tot. 339 254 - 414 369	42.4 31.7 34.5 30.8	160 153 - 161 184	5 - - 3 5	95 66 - 182 161	173 - 199 223	- - 19 23	- - 105 111	494 377 - 750 768	47.1 64.4 62.5 64.0
Year 1977-78 1978-79 1979-80 1980-81 1981-82 1982-83	8 8 12 12 12 12	Min N/A - - 2403	FG-A 195-525 147-416 - 299-676	.371 .353 .440 .442 .455 .441	N/A N/A N/A N/A N/A	N/A N/A N/A N/A N/A	104-157 85-120 - 152-254	.662 .708 .634 .598	Off N/A N/A N/A N/A N/A	Def. N/A N/A N/A N/A N/A N/A	Tot. 339 254 - 414 369 454	42.4 31.7 34.5 30.8 32.4	160 153 - 161 184 281	5 - - 3 5 6	95 66 - 182	173 - 199 223 263	- - 19 23 40	- - 105 111 176	494 377 - 750	47.1 64.4 62.5
Year 1977-78 1978-79 1979-80 1980-81 1981-82 1982-83 1983-84 1984-85	8 8 12 12 12 12 14 -	Min N/A - 2403 2398 2800 -	FG-A 195-525 147-416 - 299-676 285-626 396-897	.371 .353 .440 .442 .455 .441 -	N/A N/A N/A N/A N/A N/A N/A	N/A N/A N/A N/A N/A N/A N/A	104-157 85-120 - 152-254 198-269 161-251	.662 .708 .634 .598 .736 .641 -	Off N/A N/A N/A N/A N/A N/A N/A	Def. N/A N/A N/A N/A N/A N/A N/A	339 254 - 414 369 454 -	42.4 31.7 - 34.5 30.8 32.4	160 153 - 161 184 281 -	5 - 3 5 6 -	95 66 - 182 161 205 - 272	173 - 199 223 263	- - 19 23 40	- - 105 111 176 -	494 377 - 750 768 953 - 1108	47.1 64.4 62.5 64.0 68.1
Year 1977-78 1978-79 1979-80 1980-81 1981-82 1982-83 1983-84 1984-85 1985-86	8 8 12 12 12 14 - 14	Min N/A - 2403 2398 2800 - - 2753	FG-A 195-525 147-416 - 299-676 285-626 396-897 - - 422-942	.371 .353 .440 .442 .455 .441 .464	N/A N/A N/A N/A N/A N/A N/A	N/A N/A N/A N/A N/A N/A N/A N/A	104-157 85-120 - 152-254 198-269 161-251 - 176-264	.662 .708 .634 .598 .736 .641	Off N/A N/A N/A N/A N/A N/A N/A	Def. N/A N/A N/A N/A N/A N/A N/A	Tot. 339 254 - 414 369 454 - 512	42.4 31.7 34.5 30.8 32.4	160 153 - 161 184 281 - 313	5 - - 3 5 6	95 66 - 182 161 205 - 272 203 249	173 - 199 223 263 - - 311	- - - 19 23 40 - - 42	- - 105 111 176 - - 147	494 377 - 750 768 953 - 1108 1020	47.1 64.4 62.5 64.0 68.1
Year 1977-78 1978-79 1979-80 1980-81 1981-82 1982-83 1983-84 1984-85 1985-86 1986-87 1987-88	8 8 12 12 12 14 - 14 14 18 20	Min N/A 2403 2398 2800 	FG-A 195-525 147-416 - 299-676 285-626 396-897 - - 422-942 484-1113 576-1305	.371 .353 .440 .442 .455 .441 - .464 .448 .435	N/A N/A N/A N/A N/A N/A N/A N/A O-0	N/A N/A N/A N/A N/A N/A N/A N/A N/A 000	104-157 85-120 - 152-254 198-269 161-251 - 176-264 252-360 330-481	.662 .708 .634 .598 .736 .641 - .676 .667 .700	Off N/A	Def. N/A N/A N/A N/A N/A N/A N/A N/A N/A N/A	Tot. 339 254 414 369 454 512 749 884	42.4 31.7 34.5 30.8 32.4 - 36.6 41.6 44.2	160 153 - 161 184 281 - - 313 319 331	5 - 3 5 6 - -	95 66 - 182 161 205 - 272 203 249 275	173 - 199 223 263 - - 311 382 375	- - 19 23 40 - - 42 67 109	105 111 176 - 147 178 237	494 377 	47.1 64.4 62.5 64.0 68.1 79.1 72.9 67.8 74.3
Year 1977-78 1978-79 1979-80 1980-81 1981-82 1982-83 1983-84 1984-85 1985-86 1986-87 1987-88 1988-89	GP 8 8 12 12 12 14 - 14 14 18 20 18	Min N/A 2403 2398 2800 - 2753 3625	FG-A 195-525 147-416 - 299-676 285-626 396-897 - - 422-942 484-1113 576-1305 518-1130 461-1023	.371 .353 .440 .442 .455 .441 - .464 .448	N/A N/A N/A N/A N/A N/A N/A N/A O-0	N/A N/A N/A N/A N/A N/A N/A N/A N/A -000 -167 -182 -115	104-157 85-120 152-254 198-269 161-251 	.662 .708 .634 .598 .736 .641 .676 .667 .700 .686 .707	Off N/A	Def. N/A N/A N/A N/A N/A N/A N/A N/A N/A 2 2 345	Tot. 339 254 - 414 369 454 - 512 749 884 743 585	42.4 31.7 34.5 30.8 32.4 36.6 41.6 44.2 41.3 32.5	160 153 - 161 184 281 - 313 319 331 324 343	5 - - 3 5 6 - - - 10 3 6 7	95 66 - 182 161 205 - 272 203 249 275 312 280	173 - 199 223 263 - 311 382 375 346 376	- - 19 23 40 - - 42 67 109 77	- - 105 111 176 - - 147 178	494 377 - 750 768 953 - 1108 1020 1220 1485 1305 1117	47.1 64.4 62.5 64.0 68.1 79.1 72.9 67.8 74.3 72.5 62.1
Year 1977-78 1978-79 1979-80 1980-81 1981-82 1982-83 1983-84 1984-85 1985-86 1986-87 1987-88 1988-89 1989-90	GP 8 8 12 12 12 14 - 14 14 18 20 18 18	Min N/A - 2403 2398 2800 - 2753 3625 4000 3600 2525	FG-A 195-525 147-416 	.371 .353 .440 .442 .455 .441 .448 .435 .441 .458 .451	N/A N/A N/A N/A N/A N/A N/A O-O 3-18 4-22 3-26 48-155	N/A N/A N/A N/A N/A N/A N/A N/A N/A .000 .167 .182 .115	104-157 85-120 152-254 198-269 161-251 	.662 .708 .634 .598 .736 .641 - .676 .667 .700 .686 .707 .653	Off N/A N/A N/A N/A N/A N/A N/A N/A N/A N/A	Def. N/A N/A N/A N/A N/A N/A N/A N/A N/A N/A	Tot. 339 254 - 414 369 454 - 512 749 884 743 585 506	31.7 34.5 30.8 32.4 36.6 41.6 44.2 41.3 32.5 42.2	160 153 - 161 184 281 - 313 319 331 324 343 193	5 - - 3 5 6 - - 10 3 6 7	95 66 - 182 161 205 - 272 203 249 275 312 280 195	173 - 199 223 263 - 311 382 375 346 376 216	- - 19 23 40 - - 42 67 109 77 20 23	- - - 105 111 176 - - - 147 178 237 167 187	494 377 - 750 768 953 - 1108 1020 1220 1485 1305 1117 888	47.1 64.4 62.5 64.0 68.1 79.1 72.9 67.8 74.3 72.5 62.1
Year 1977-78 1978-79 1979-80 1980-81 1981-82 1982-83 1983-84 1984-85 1985-86 1986-87 1987-88 1988-89 1989-90 1990-91 1991-92	GP 8 8 12 12 14 - 14 14 18 20 18 18 18 12 14	Min N/A - 2403 2398 2800 - - 2753 3625 4000 3600 2525 2800 2790	FG-A 195-525 147-416 - 299-676 285-626 396-897 - - 422-942 484-1113 576-1305 518-1130 461-1023 337-797 436-852 259-857	.371 .353 .440 .442 .455 .441 - .464 .448 .435 .441 .451 .423 .512	N/A N/A N/A N/A N/A N/A N/A O-0 3-18 4-22 3-26 48-155 45-100 28-89	N/A N/A N/A N/A N/A N/A N/A N/A N/A N/A	104-157 85-120 152-254 198-269 161-251 	.662 .708 .634 .598 .736 .641 .676 .667 .700 .686 .707 .653 .639	Off N/A N/A N/A N/A N/A N/A N/A N/A N/A N/A	Def. N/A N/A N/A N/A N/A N/A N/A N/A N/A N/A	Tot. 339 254 - 414 369 454 - 512 749 884 743 585 506 574 542	42.4 31.7 34.5 30.8 32.4 36.6 41.6 44.2 41.3 32.5 42.2 41.0 38.7	160 153 - 161 184 281 - 313 319 331 324 343 343 193 259 275	5 - - 3 5 6 - - - 10 3 6 7 8 6	95 66 - 182 161 205 - 272 203 249 275 312 280 195 263 179	173 - 199 223 263 - 311 382 375 346 376 216 271	- - - 19 23 40 - - - 42 67 109 77 20 23	105 111 176 - 147 178 237 167 187 124 128 159	494 377 - 750 768 953 - 1108 1020 1220 1485 1305 1117 888 1096 888	47.1 64.4 62.5 64.0 68.1 79.1 72.9 67.8 74.3 72.5 62.1
Year 1977-78 1978-79 1979-80 1980-81 1981-82 1982-83 1983-84 1984-85 1985-86 1986-87 1987-88 1988-89 1989-90 1990-91 1991-92 1992-93	GP 8 8 12 12 14 - 14 14 18 20 18 18 18 11 14 14 14	Min N/A - 2403 2398 2800 - 2753 3625 4000 3600 3600 2525 2800 2790 2759	FG-A 195-525 147-416 - 299-676 285-626 396-897 - - 422-942 484-1113 576-1305 518-1303 461-1023 337-797 436-852 259-857 405-869	.371 .353 .440 .442 .455 .441 .464 .435 .441 .458 .451 .423 .512 .419	N/A N/A N/A N/A N/A N/A N/A N/A 0-0 3-18 4-22 3-26 48-155 45-100 28-89 36-112	N/A N/A N/A N/A N/A N/A N/A N/A N/A N/A	104-157 85-120 152-254 198-269 161-251 	.662 .708 .634 .598 .736 .641 - .676 .667 .700 .686 .707 .653 .639 .642 .573	Off N/A N/A N/A N/A N/A N/A N/A N/A N/A 175 181 199 187 194	Def. N/A N/A N/A N/A N/A N/A N/A N/A N/A N/A	Tot. 339 254 - 414 369 454 - - 512 749 884 743 585 506 574 542 501	42.4 31.7 34.5 30.8 32.4 36.6 41.6 44.2 41.3 32.5 42.2 41.0 38.7 35.8	160 153 - 161 184 281 - 313 319 331 324 343 193 259 275 243	5 - 3 5 6 - - 10 3 6 7 8 6 7	95 66 - 182 161 205 - 272 203 249 275 312 280 195 263 179 230	173 	- - 19 23 40 - - 42 67 109 77 20 23 52 49	105 111 176 - 147 178 237 167 187 124 128 159 240	494 377 	47.1 64.4 62.5 64.0 68.1 79.1 72.9 67.8 74.3 72.5 62.1 74.0 78.3 63.4 74.6
Year 1977-78 1978-79 1979-80 1980-81 1981-82 1982-83 1983-84 1984-85 1985-86 1986-87 1987-88 1988-89 1989-90 1990-91 1991-92 1992-93 1993-94	GP 8 8 12 12 14 14 18 20 18 18 12 14 14 14 14	Min N/A - 2403 2398 2800 - - 2753 3625 4000 3600 3600 2525 2800 2790 2790 2794 2800	FG-A 195-525 147-416 	.371 .353 .440 .442 .455 .441 .448 .435 .441 .458 .451 .423 .512 .419 .464	N/A N/A N/A N/A N/A N/A N/A O-O 3-18 4-22 4-22 48-155 45-100 28-89 36-112 35-106 48-163	N/A N/A N/A N/A N/A N/A N/A N/A N/A N/A	104-157 85-120 152-254 198-269 161-251 	.662 .708 .634 .598 .736 .641 .676 .667 .700 .686 .707 .653 .639 .642 .573	Off N/A N/A N/A N/A N/A N/A N/A N/A N/A N/A	Def. N/A N/A N/A N/A N/A N/A N/A N/A N/A N/A	Tot. 339 254 - 414 369 454 - 512 749 884 743 585 506 574 542 501 534 519	42.4 31.7 - 34.5 30.8 32.4 - 36.6 41.6 44.2 41.3 32.5 42.2 41.0 38.7 35.8 38.1 37.1	160 153 	5 - - 3 5 6 - - 10 3 6 7 8 6 7 11 2 2	95 66 - 182 161 205 - 272 203 249 275 312 280 195 263 179 230 254 279 270 275 275 275 275 275 275 275 275	173 	- - 19 23 40 - - 42 67 109 77 20 23 52 49 95 67	105 111 176 - 147 178 237 167 187 124 128 159 240 197 169	494 377 - 750 768 953 - 1108 1020 1220 1485 1305 1315 1317 1888 1096 888 1044 1044 1044	47.1 64.4 62.5 64.0 68.1 79.1 72.9 67.8 74.3 72.5 62.1 74.0 78.3 63.4 74.6 66.5
Year 1977-78 1978-79 1979-80 1980-81 1981-82 1982-83 1983-84 1984-85 1985-86 1986-87 1987-88 1988-89 1989-90 1990-91 1991-92 1992-93 1993-94 1994-95 1995-96	GP 8 8 12 12 12 14 14 18 20 18 18 12 14 14 14	Min N/A - 2403 2398 2800 - - 2753 3625 4000 3600 3600 2525 2800 2790 2799 2794	FG-A 195-525 147-416 - 299-676 285-626 396-897 - - 422-942 484-1113 576-1305 518-1130 461-1023 337-797 436-852 259-857 407-849	.371 .353 .440 .442 .455 .441 .464 .448 .435 .441 .458 .451 .423 .512 .419 .466 .479	N/A N/A N/A N/A N/A N/A N/A O-0 3-18 4-22 3-26 48-155 45-100 28-89 36-112 35-106	N/A N/A N/A N/A N/A N/A N/A N/A N/A N/A	104-157 85-120 152-254 198-269 161-251 	.662 .708 .634 .598 .736 .641 - .676 .667 .700 .686 .707 .653 .639 .642 .573 .653	Off N/A N/A N/A N/A N/A N/A N/A N/A N/A N/A	Def. N/A N/A N/A N/A N/A N/A N/A N/A N/A N/A	Tot. 339 254 - 414 369 454 - - 512 749 884 743 585 506 574 542 501 534	42.4 31.7 34.5 30.8 32.4 36.6 41.6 44.2 41.3 32.5 42.2 41.0 38.7 35.8 38.1 37.1 37.9 33.5	160 153 - 161 184 281 - - 313 319 331 324 343 193 259 275 243 275 243 275	5 - 3 5 6 - - 10 3 6 7 8 6 7	95 66 - 182 161 205 - 272 203 249 275 312 280 195 263 179 230 254 207 272	173 	- - 19 23 40 - - 42 67 109 77 20 23 52 49 95 67	105 111 176 - 147 178 237 167 187 124 128 159 240 197	494 377 	47.1 64.4 62.5 64.0 68.1 79.1 72.9 67.8 74.3 72.5 62.1 74.0 78.3 63.4 74.6 66.5 71.4 61.6
Year 1977-78 1978-79 1979-80 1980-81 1981-82 1982-83 1983-84 1985-86 1986-87 1987-88 1988-89 1989-90 1990-91 1991-92 1992-93 1993-94 1994-97 1995-96 1996-97 1997-98	GP 8 8 12 12 12 14 14 14 18 20 18 18 12 14 14 14 14 14 14 14	Min N/A - 2403 2398 2800 - 2753 3625 4000 3600 3600 2525 2800 2790 2799 2794 2800 3196 2798 2815	FG-A 195-525 147-416 	.371 .353 .440 .442 .455 .441 .448 .435 .441 .458 .451 .423 .512 .419 .466 .479 .442 .469	N/A N/A N/A N/A N/A N/A N/A N/A O-0 3-18 4-22 3-26 48-155 45-100 28-89 36-112 35-106 48-163 41-136 48-162 62-208	N/A N/A N/A N/A N/A N/A N/A N/A N/A 000 1.67 1.82 3.10 4.50 3.310 4.50 3.321 3.321 3.330 2.94 3.30 2.94 3.94	104-157 85-120 152-254 198-269 161-251 176-264 252-360 330-481 265-375 192-294 166-260 179-279 142-248 198-303 195-313 155-269 221-347 195-268 162-252	.662 .708 .634 .598 .736 .641 .676 .667 .700 .686 .707 .653 .639 .642 .573 .653 .623 .576 .633	Off N/A N/A N/A N/A N/A N/A N/A N/A N/A 175 181 199 187 194 186 208 217 154	Def. N/A N/A N/A N/A N/A N/A N/A N/A N/A N/A	Tot. 339 254 - 414 369 454 - 512 749 884 743 585 506 574 542 501 534 519 607 469	42.4 31.7 34.5 30.8 32.4 36.6 41.6 44.2 41.3 32.5 42.2 41.0 38.7 35.8 38.1 37.1 37.9 33.5 33.9	160 153 	5 - 3 5 6 - 10 3 6 7 8 6 7 11 2 2 17 5	95 66 	173 	- 19 23 40 - 42 67 109 77 20 23 52 49 95 67 25 35 52 35	105 111 176 - 147 178 237 167 187 128 128 159 240 197 169 230 114 186	494 377 	47.1 64.4 62.5 64.0 68.1 72.9 67.8 74.3 72.5 62.1 74.0 78.3 63.4 74.6 66.5 71.4 61.6
Year 1977-78 1978-79 1979-80 1980-81 1981-82 1982-83 1983-84 1984-85 1985-86 1986-87 1987-88 1988-89 1989-90 1990-91 1991-92 1992-93 1993-94 1994-95 1995-96 1996-97 1997-98 1998-99 1999-90	6P 8 8 12 12 14 14 14 18 20 18 18 12 14 14 14 14 14 14 14 14 14	Min N/A - 2403 2398 2800 - - 2753 3625 4000 3600 2759 2752 2800 2790 2759 2794 2800 3196 2798 2810 2800 2800	FG-A 195-525 147-416 299-676 285-626 396-897 - - 422-942 484-1113 576-1305 518-1130 461-1023 337-797 436-852 259-857 405-869 407-849 364-823 440-939 310-762 319-777 296-730 286-714	.371 .353 .440 .442 .455 .441 .464 .448 .435 .441 .458 .451 .423 .512 .419 .466 .479 .442 .469 .407	N/A N/A N/A N/A N/A N/A N/A O-0 3-18 4-22 3-26 48-155 45-100 28-89 36-112 35-106 48-163 41-136 48-162 62-208 64-185	N/A N/A N/A N/A N/A N/A N/A N/A N/A N/A	104-157 85-120 152-254 198-269 161-251 	.662 .708 .634 .598 .736 .641 .676 .667 .700 .686 .707 .653 .639 .642 .573 .653 .623 .576 .637 .728 .643	Off N/A N/A N/A N/A N/A N/A N/A N/A N/A N/A	Def. N/A N/A N/A N/A N/A N/A N/A N/A N/A N/A	Tot. 339 254 - 414 369 454 - 512 749 884 743 585 506 574 542 501 534 519 607 469 446 474 439	42.4 31.7 34.5 30.8 32.4 	160 153 - 161 184 281 - 313 319 331 324 343 193 259 275 243 275 244 282 244 248 215 235	5 - - 3 5 6 - - 10 3 6 7 8 6 7 11 2 2 17 5 5 5 6 7	95 66 	173 199 223 263 	- - - 19 23 40 - - 42 67 109 77 20 23 52 49 95 67 25 25 35 52 37 37	105 111 176 - 147 178 237 167 187 124 128 159 240 197 169 230 114 186 119	494 377 750 768 953 1108 1020 1220 1485 1305 1117 888 1096 888 1044 1044 931 1142 863 862 783	47.1 64.4 62.5 64.0 68.1 79.1 72.9 67.8 74.3 72.5 62.1 74.0 78.3 63.4 74.6 66.5 71.4 61.6 61.6 61.6 65.5,9
Year 1977-78 1978-79 1979-80 1980-81 1981-82 1982-83 1983-84 1984-85 1985-86 1986-87 1987-88 1988-89 1989-90 1990-91 1991-92 1992-93 1993-94 1994-95 1995-96 1996-97 1997-98 1998-99 1999-00 2000-01 2001-02	GP 8 8 12 12 14 - 14 14 18 20 18 18 12 14 14 14 14 14 14 14 14 14 14	Min N/A - 2403 2398 2800 - - 2753 3625 4000 3600 2525 2800 2790 2759 2794 2800 2800 2800 2800 2800	FG-A 195-525 147-416 	.371 .353 .440 .442 .455 .441 .464 .448 .435 .441 .458 .451 .423 .512 .419 .466 .479 .442 .469 .407 .411 .401	N/A N/A N/A N/A N/A N/A N/A N/A O-0 3-18 4-22 3-26 48-155 45-100 28-89 36-112 35-106 48-163 41-136 48-162 62-208 64-185	N/A N/A N/A N/A N/A N/A N/A N/A N/A N/A	104-157 85-120 152-254 198-269 161-251 	.662 .708 .634 .598 .736 .641 .676 .667 .700 .686 .707 .653 .639 .642 .573 .623 .576 .637 .728 .643 .584 .643	Off N/A N/A N/A N/A N/A N/A N/A N/A N/A N/A	Def. N/A N/A N/A N/A N/A N/A N/A N/A N/A N/A	Tot. 339 254 - 414 369 454 - 512 749 884 743 585 506 574 542 501 534 519 607 469 446 474 439	42.4 31.7 34.5 30.8 32.4 36.6 41.6 44.2 41.3 32.5 42.2 41.0 38.7 35.8 38.1 37.9 33.9 33.9 31.9	160 153 	5 - - 3 5 6 - - 10 3 6 7 8 6 7 11 2 2 2 17 5 5 5 6 7	95 66 182 161 205 272 203 249 275 312 280 195 263 179 230 254 207 272 171 199 192 187 156	173 199 223 263 - 311 382 375 346 376 216 271 192 211 265 298 294 305 305 305 305 305 306 241	19 23 40 - 42 67 109 23 52 20 23 52 49 95 67 25 35 37 37 37	105 111 176 147 178 237 167 187 124 128 159 240 197 169 230 114 186 119 109	494 377 	47.1 64.4 62.5 64.0 68.1 79.1 72.9 67.8 74.3 72.5 62.1 74.0 78.3 63.4 74.6 66.5 71.4 61.6 61.6 55.8 55.9
Year 1977-78 1978-79 1979-80 1980-81 1981-82 1982-83 1983-84 1984-85 1985-86 1986-87 1987-88 1988-89 1989-90 1990-91 1991-92 1992-93 1993-94 1994-95 1995-96 1996-97 1997-98 1998-99 1999-00 2000-01 2001-02 2002-03 2002-03	GP 8 8 12 12 14 14 14 18 20 18 18 12 14 14 14 14 14 14 14 14 14 14	Min N/A - 2403 2398 2800 - 2753 3625 4000 3600 2525 2800 2790 2759 2794 2800 2800 2800 2800 2800 2800 2800 280	FG-A 195-525 147-416 	.371 .353 .440 .442 .455 .441 .458 .435 .441 .458 .451 .423 .512 .419 .466 .479 .442 .469 .401 .343 .363 .374	N/A N/A N/A N/A N/A N/A N/A N/A O-0 3-18 4-22 3-26 48-155 45-100 28-89 36-112 35-106 48-163 41-136 48-162 62-208 64-185 49-153 60-195 60-207 62-210	N/A N/A N/A N/A N/A N/A N/A N/A N/A N/A	104-157 85-120 152-254 198-269 161-251 176-264 252-360 330-481 265-375 192-294 166-260 179-279 142-248 198-303 195-313 155-269 221-347 195-268 162-252 139-238 162-266 127-202 131-207 108-185	.662 .708 .634 .598 .736 .641 .676 .667 .700 .686 .707 .653 .639 .642 .573 .623 .576 .637 .728 .637 .728 .643 .584	Off N/A N/A N/A N/A N/A N/A N/A N/A N/A N/A	Def. N/A	Tot. 339 254 414 369 454 512 749 884 743 585 506 574 542 501 534 519 607 469 446 474 439 483 424 421	42.4 31.7 - 34.5 30.8 32.4 - - 36.6 41.6 44.2 41.3 32.5 42.2 41.0 38.7 35.8 38.1 37.9 33.5 31.9 33.9 31.4 34.5	160 153 	5 - 3 5 6 - 10 3 6 7 8 6 7 11 12 2 2 17 5 5 5 6 7 10 10 10 10 10 10 10 10 10 10 10 10 10	95 66 - 182 161 205 - 272 203 249 275 312 280 195 263 179 230 254 207 272 1199 199 192 187 156 145 145 145 145 145 145 145 145	173 199 223 263 - 311 382 375 346 271 214 192 211 265 298 298 294 305 300 276 241 257 223	19 23 40 2- 42 67 1109 77 20 23 49 95 67 25 35 52 32 37 37 37 35 40	105 111 176 178 237 167 187 124 128 159 240 197 169 230 114 186 119 109 134	494 377 	47.1 64.4 62.5 64.0 68.1 79.1 72.9 67.8 74.3 72.5 62.1 74.0 78.3 63.4 74.6 66.5 71.4 61.6 56.8 55.9 53.6 49.9
Year 1977-78 1978-79 1979-80 1980-81 1981-82 1982-83 1983-84 1984-85 1985-86 1986-87 1987-88 1988-89 1989-90 1990-91 1991-92 1992-93 1993-94 1994-95 1995-96 1996-97 1997-98 1998-99 1999-00 2000-01 2001-02 2002-03 2003-04	GP 8 8 12 12 14 14 14 14 18 20 18 18 12 14 14 14 14 14 14 14 14 14 14	Min N/A - 2403 2398 2800 - 2753 3625 4000 3600 2759 2754 2800 3196 2798 2815 2800 2800 2800 2800 2800 2800 2800 280	FG-A 195-525 147-416 299-676 285-626 396-897 	.371 .353 .440 .442 .455 .441 .464 .448 .435 .441 .458 .451 .423 .512 .419 .466 .479 .449 .407 .411 .401 .343 .363 .374 .381	N/A N/A N/A N/A N/A N/A N/A O-0 3-18 4-22 3-26 48-155 45-100 28-89 36-112 35-106 48-163 41-136 48-162 62-208 64-185 49-153 60-195 60-207 62-210 67-229	N/A N/A N/A N/A N/A N/A N/A N/A N/A N/A	104-157 85-120 152-254 198-269 161-251 	.662 .708 .634 .598 .736 .641 .676 .667 .700 .686 .707 .653 .639 .642 .573 .653 .623 .576 .637 .728 .643 .584 .609 .629 .633 .584	Off N/A N/A N/A N/A N/A N/A N/A N/A N/A N/A	Def. N/A	Tot. 339 254 - 414 369 454 - 512 749 884 743 585 506 574 542 501 534 519 607 469 446 474 439 483 421 371	42.4 31.7 34.5 30.8 32.4 - 36.6 41.6 44.2 41.3 32.5 42.2 41.0 38.7 35.8 38.1 37.1 37.9 33.5 31.9 33.9 31.4 34.5 30.3 30.3	160 153 - 161 184 281 - 313 319 331 324 343 193 259 275 243 275 244 282 244 248 215 235 278 249 274	5 - - 3 5 6 - - 10 3 6 7 8 6 7 11 2 2 2 17 5 5 5 10 10 10 10 10 10 10 10 10 10 10 10 10	95 66 182 161 205 272 203 249 275 312 280 195 263 179 230 254 207 272 171 199 192 187 186 145 141 149 178	173 199 223 263 	19 23 40 - 42 67 109 23 52 20 23 52 49 95 67 25 35 37 37 37 37 37 40 40 49 49 49 49 49 49 49 49 49 49 49 49 49	105 111 176 - 147 178 237 167 187 124 128 159 240 197 169 230 114 186 119 109 134 102 98	494 377 750 768 953 1108 1020 1220 1485 1305 1117 888 1096 888 1044 1044 931 1142 863 862 795 783 751 711 698 786	47.1 64.4 62.5 64.0 68.1 79.1 72.9 67.8 74.3 72.5 62.1 74.0 78.3 63.4 74.6 66.5 71.4 61.6 61.6 56.8 55.9 53.6 49.9 56.1
Year 1977-78 1978-79 1979-80 1980-81 1981-82 1982-83 1983-84 1985-86 1985-86 1986-87 1987-88 1988-89 1989-90 1990-91 1991-92 1992-93 1993-94 1994-97 1995-96 1996-97 1997-98 1998-99 1999-00 2000-01 2001-02 2002-03 2003-04 2004-05 2005-06	GP 8 8 12 12 14 14 14 14 18 20 18 18 12 14 14 14 14 14 14 14 14 14 14	Min N/A	FG-A 195-525 147-416 	.371 .353 .440 .442 .455 .441 .448 .435 .441 .458 .451 .423 .512 .419 .466 .479 .442 .469 .407 .411 .405 .401 .343 .363 .374 .381	N/A N/A N/A N/A N/A N/A N/A N/A N/A O-0 3-18 4-122 3-26 48-155 45-100 28-89 36-112 35-106 48-163 41-136 41-136 41-136 48-162 62-208 64-185 49-153 60-195 60-207 62-210 67-229 72-364 56-206	N/A N/A N/A N/A N/A N/A N/A N/A N/A N/A	104-157 85-120 152-254 198-269 161-251 	.662 .708 .634 .598 .736 .641 .676 .667 .700 .686 .707 .653 .639 .642 .573 .653 .623 .574 .637 .728 .643 .584 .609 .633 .584 .669 .639 .639 .639 .649 .649 .649 .659 .659 .659 .659 .659 .659 .659 .65	Off N/A	Def. N/A	Tot. 339 254 414 369 454 512 749 884 743 585 506 574 542 501 534 519 607 469 474 439 483 424 421 371 489 523	42.4 31.7 34.5 30.8 32.4 36.6 41.6 44.2 41.3 32.5 42.2 41.0 38.7 35.8 38.1 37.1 37.9 33.5 31.9 33.9 31.4 34.5 30.8 30.8 30.8 30.8 30.8 30.8 30.8 30.8 30.8 30.8 30.8 30.8 30.8 30.8 30.8 30.8 30.8 30.8 30.8 30.8 30.8 30.8 30.8 30.8 30.8 30.8 30.8 30.8 30.8 30.8 30.8 30.8 30.8 30.8 30.8 30.8 30.8 30.8 30.8 30.8 30.8 30.8 30.8 30.8 30.8 30.8 30.8 30.8 30.8 30.8 30.8 30.8 30.8 30.8 30.8 30.8 30.8 30.8 30.8 30.8 30.8 30.8 30.8 30.8 30.8 30.8 30.8 30.8 30.8 30.8 30.8 30.8 30.8 30.8 30.8 30.8 30.8 30.8 30.8 30.8 30.8 30.8 30.8 30.8 30.8 30.8 30.8 30.8 30.8 30.8 30.8 30.8 30.8 30.8 30.8 30.8 30.8 30.8 30.8 30.8 30.8 30.8 30.8 30.8 30.8 30.8 30.8 30.8 30.8 30.8 30.8 30.8 30.8 30.8 30.8 30.8 30.8 30.8 30.8 30.8 30.8 30.8 30.8 30.8 30.8 30.8 30.8 30.8 30.8 30.8 30.8 30.8 30.8 30.8 30.8 30.8 30.8 30.8 30.8 30.8 30.8 30.8 30.8 30.8 30.8 30.8 30.8 30.8 30.8 30.8 30.8 30.8 30.8 30.8 30.8 30.8 30.8 30.8 30.8 30.8 30.8 30.8 30.8 30.8 30.8 30.8 30.8 30.8 30.8 30.8 30.8 30.8 30.8 30.8 30.8 30.8 30.8 30.8 30.8 30.8 30.8 30.8 30.8 30.8 30.8 30.8 30.8 30.8 30.8 30.8 30.8 30.8 30.8 30.8 30.8 30.8 30.8 30.8 30.8 30.8 30.8 30.8 30.8 30.8 30.8 30.8 30.8 30.8 30.8 30.8 30.8 30.8 30.8 30.8 30.8 30.8 30.8 30.8 30.8 30.8 30.8 30.8 30.8 30.8 30.8 30.8 30.8 30.8 30.8 30.8 30.8 30.8 30.8 30.8 30.8 30.8 30.8 30.8 30.8 30.8 30.8 30.8 30.8 30.8 30.8 30.8 30.8 30.8 30.8 30.8 30.8 30.8 30.8 30.8 30.8 30.8 30.8 30.8 30.8 30.8 30.8 30.8 30.8 30.8 30.8 30.8 30.8 30.8 30.8 30.8 30.8 30.8 30.8 30.8 30.8 30.8 30.8 30.8 30.8 30.8 30.8 30.8 30.8 30.8 30.8 30.8 30.8 30.8 30.8 30.8 30.8 30.8 30.8 30.8 30.8 30.8 30.8 30.8 30.8 30.8 30.8 30.8 30.8 30.8 30.8 30.8 30.8 30.8 30.8 30.8 30.8 30.8 30.8 30.8 30.8 30.8 30.8 30.8 30.8	160 153 	5 - - 3 5 6 - - 10 3 6 7 8 6 7 11 2 2 2 17 5 5 5 6 7 10 8 8 8 8 10 10 10 10 10 10 10 10 10 10 10 10 10	95 66 	173 199 223 263 - 311 382 375 346 376 216 271 214 192 211 265 298 298 278	19 23 40 - 42 67 109 23 52 20 23 52 49 95 67 25 35 37 37 37 37 37 40 40 49 49 49 49 49 49 49 49 49 49 49 49 49	105 111 176 147 178 237 167 187 124 128 159 240 197 169 230 114 186 119 102 98 131 119 135	494 377 	47.1 64.4 62.5 64.0 68.1 79.1 72.9 67.8 74.3 72.5 62.1 74.0 78.3 63.4 74.6 66.5 71.4 61.6 61.6 56.8 55.9 53.6 49.9 56.1
Year 1977-78 1978-79 1979-80 1980-81 1981-82 1982-83 1983-84 1984-85 1985-86 1986-87 1987-88 1988-89 1989-90 1990-91 1991-92 1992-93 1993-94 1994-95 1995-96 1996-97 1997-98 1998-99 1999-00 2000-01 2001-02 2002-03 2003-04 2004-05 2005-06 2006-07 2007-08	6P 8 8 12 12 14 14 14 14 18 20 18 18 12 14 14 14 14 14 14 14 14 14 14	Min N/A	FG-A 195-525 147-416 	.371 .353 .440 .442 .455 .441 .464 .448 .435 .441 .458 .451 .423 .512 .419 .466 .479 .449 .407 .411 .401 .343 .363 .374 .381 .381 .399 .399	N/A N/A N/A N/A N/A N/A N/A N/A O-0 3-18 4-22 3-26 48-155 45-100 28-89 36-112 35-106 48-163 41-136 48-162 62-208 64-185 49-153 60-195 60-207 62-210 67-229 72-364 56-206 53-194 78-252	N/A N/A N/A N/A N/A N/A N/A N/A N/A N/A	104-157 85-120 152-254 198-269 161-251 	.662 .708 .634 .598 .736 .641 .676 .667 .700 .686 .707 .653 .639 .642 .573 .639 .643 .574 .637 .728 .643 .584 .696 .696 .697 .696 .697 .697 .698 .698 .698 .698 .698 .698 .698 .698	Off N/A N/A N/A N/A N/A N/A N/A N/A N/A N/A	Def. N/A	Tot. 339 254 - 414 369 454 512 749 884 743 585 506 574 542 501 534 519 607 469 446 474 439 483 421 371 489 523 525 562	42.4 31.7 34.5 30.8 32.4 	160 153 - 161 184 281 - 313 319 331 324 343 193 259 275 243 275 244 248 215 235 278 247 249 247 249 247 249 219 219 219 219 219 219 219 219 219 21	5 - - 3 5 6 - - 10 3 6 6 7 8 6 7 11 2 2 2 17 5 5 5 2 7 7 7 5 10 8 8 8 8 8 8 8 8 8 8 8 8 8 8 8 8 8 8	95 66 	173 199 223 263 311 382 375 346 376 216 271 214 192 211 265 298 294 305 305 305 276 241 257 223 237 223 237 228 228 229 221 223 237 257 258 258 258 258 258 258 258 258 258 258	19 23 40 - 42 67 109 77 20 23 52 49 95 67 25 32 32 33 37 37 35 40 49 95 67 25 31 49 49 49 49 49 49 49 49 49 49 49 49 49	105 111 176 - 147 178 237 167 187 124 128 159 240 197 169 230 114 186 119 109 134 102 98 131 119 135 185 178	494 377 750 768 953 1108 1020 1220 1485 1305 1117 888 1096 888 1044 1044 931 1142 863 862 795 783 751 711 698 786 796 887 960 1002	47.1 64.4 62.5 64.0 68.1 79.1 72.9 67.8 74.3 72.5 62.1 74.0 78.3 63.4 74.6 61.6 61.6 61.6 61.6 55.9 53.6 50.8 49.9 56.1 49.8 55.4 60.0 62.6
Year 1977-78 1978-79 1979-80 1980-81 1981-82 1982-83 1983-84 1984-85 1985-86 1986-87 1987-88 1988-89 1989-90 1990-91 1991-92 1992-93 1993-94 1994-95 1995-96 1996-97 1997-00 2000-01 2001-02 2002-03 2003-04 2004-05 2008-09 2008-09 2009-10	GP 8 8 12 12 14 14 14 18 20 18 18 12 14 14 14 14 14 14 14 14 14 14	Min N/A	FG-A 195-525 147-416 -285-626 396-897 	.371 .353 .440 .442 .455 .441 .448 .435 .441 .458 .451 .423 .512 .419 .466 .479 .442 .469 .407 .411 .343 .363 .374 .381 .334 .370 .399 .426 .445	N/A N/A N/A N/A N/A N/A N/A N/A N/A 0-0 3-18 4-22 3-26 48-155 45-100 28-89 36-112 35-106 48-163 41-136 48-162 62-208 64-185 56-207 62-210 67-229 72-364 56-206 53-194 78-252 80-245	N/A N/A N/A N/A N/A N/A N/A N/A N/A N/A	104-157 85-120 152-254 198-269 161-251	.662 .708 .634 .598 .736 .641 .676 .667 .700 .686 .707 .653 .639 .642 .573 .623 .576 .637 .728 .643 .584 .609 .633 .586 .699 .633 .586 .699 .699 .699 .699 .699 .699 .699 .6	Off N/A N/A N/A N/A N/A N/A N/A N/A N/A N/A	Def. N/A	Tot. 339 254 414 369 454 512 749 884 743 585 506 574 542 501 534 519 607 469 446 474 483 424 421 489 523 525 562 581	42.4 31.7 34.5 30.8 32.4 36.6 41.6 44.2 41.3 32.5 42.2 41.0 38.7 35.8 38.1 37.9 33.5 31.9 33.5 31.9 33.5 31.9 33.5 30.8 30.8 30.8 30.8 30.8 30.8 30.8 30.8 30.8 30.8 30.8 30.8 30.8 30.8 30.8 30.8 30.8 30.8 30.8 30.8 30.8 30.8 30.8 30.8 30.8 30.8 30.8 30.8 30.8 30.8 30.8 30.8 30.8 30.8 30.8 30.8 30.8 30.8 30.8 30.8 30.8 30.8 30.8 30.8 30.8 30.8 30.8 30.8 30.8 30.8 30.8 30.8 30.8 30.8 30.8 30.8 30.8 30.8 30.8 30.8 30.8 30.8 30.8 30.8 30.8 30.8 30.8 30.8 30.8 30.8 30.8 30.8 30.8 30.8 30.8 30.8 30.8 30.8 30.8 30.8 30.8 30.8 30.8 30.8 30.8 30.8 30.8 30.8 30.8 30.8 30.8 30.8 30.8 30.8 30.8 30.8 30.8 30.8 30.8 30.8 30.8 30.8 30.8 30.8 30.8 30.8 30.8 30.8 30.8 30.8 30.8 30.8 30.8 30.8 30.8 30.8 30.8 30.8 30.8 30.8 30.8 30.8 30.8 30.8 30.8 30.8 30.8 30.8 30.8 30.8 30.8 30.8 30.8 30.8 30.8 30.8 30.8 30.8 30.8 30.8 30.8 30.8 30.8 30.8 30.8 30.8 30.8 30.8 30.8 30.8 30.8 30.8 30.8 30.8 30.8 30.8 30.8 30.8 30.8 30.8 30.8 30.8 30.8 30.8 30.8 30.8 30.8 30.8 30.8 30.8 30.8 30.8 30.8 30.8 30.8 30.8 30.8 30.8 30.8 30.8 30.8 30.8 30.8 30.8 30.8 30.8 30.8 30.8 30.8 30.8 30.8 30.8 30.8 30.8 30.8 30.8 30.8 30.8 30.8 30.8 30.8 30.8 30.8 30.8 30.8 30.8 30.8 30.8 30.8 30.8 30.8 30.8 30.8 30.8 30.8 30.8 30.8 30.8 30.8 30.8 30.8 30.8 30.8 30.8 30.8 30.8 30.8 30.8 30.8 30.8 30.8 30.8 30.8 30.8 30.8 30.8 30.8 30.8 30.8 30.8 30.8 30.8 30.8 30.8 30.8 30.8 30.8 30.8 30.8 30.8 30.8 30.8 30.8 30.8 30.8 30.8 30.8 30.8 30.8 30.8 30.8 30.8 30.8 30.8 30.8 30.8 30.8 30.8 30.8 30.8 30.8 30.8 30.8 30.8 30.8 30.8 30.8 30.8 30.8 30.8 30.8 30.8 30.8 30.8 30.8 30.8 30.8 30.8 30.8 30.8 30.8 30.8 30.8 30.8 30.8 30.8 30.8 30.8 30.8 30.8 30.8 30.8 30.8 30.8 30.8 30.8 30.8 30.8 30.8 30.8 30.8 30.8 30.8 30.8 30.8 30.8 30.8 30.8	160 153 161 184 281 313 319 331 193 24 343 193 275 243 275 244 248 215 278 247 249 247 249 314 298 318 262 260	5 - - 3 5 6 - - 10 3 6 7 8 6 7 11 2 2 2 17 5 5 5 10 8 8 8 10 10 10 10 10 10 10 10 10 10 10 10 10	95 66 182 161 205 272 203 249 275 312 280 195 263 179 230 254 207 272 171 199 192 187 156 145 141 149 178 198 227 224 227 227 227 227 228 230 249 255 260 275 275 275 275 275 275 275 275	173 199 223 263 - 311 382 375 346 376 216 271 214 192 211 265 298 294 305 305 305 305 327 276 241 257 223 237 298 278 278 278 278 278 278 278 27	19 23 40 - 42 67 109 177 20 23 52 49 95 67 25 37 37 37 37 37 37 40 49 49 49 49 49 49 49 49 49 49 49 49 49	105 111 176 147 178 237 167 187 124 128 159 240 197 169 230 114 186 119 134 102 98 131 119 135 178	494 377 750 768 953 1108 1020 1220 1485 1305 1117 888 1094 1044 1044 931 1142 863 862 795 783 751 711 698 786 796 887 960 1002 1002 1040	47.1 64.4 62.5 64.0 68.1 79.1 72.9 67.8 74.3 72.5 62.1 74.0 78.3 63.4 74.6 66.5 71.4 61.6 61.6 55.8 55.8 49.9 56.1 49.8 55.4 60.0 62.6 65.0
Year 1977-78 1977-80 1980-81 1981-82 1982-83 1983-84 1984-85 1985-86 1986-87 1987-88 1988-89 1989-90 1990-91 1991-92 1992-93 1993-94 1994-95 1995-96 1996-97 1997-98 1998-99 2000-01 2001-02 2002-03 2003-04 2004-05 2005-06 2006-07 2007-08 2008-09 2009-10 2011-11	GP 8 8 12 12 12 14 14 14 18 20 18 18 12 14 14 14 14 14 16 16 16 16 16 16	Min N/A 2403 2398 2800 2753 3625 4000 3600 3600 2525 2800 2790 2759 2794 2800 3196 2798 2815 2800 2800 2800 2800 2800 2800 2800 3205 3200 3200 3200 3200 3205 2825	FG-A 195-525 147-416 	.371 .353 .440 .442 .455 .441 .448 .435 .441 .423 .512 .419 .466 .479 .442 .469 .407 .411 .405 .401 .343 .374 .381 .337 .399 .426 .445 .406 .388	N/A N/A N/A N/A N/A N/A N/A N/A N/A 0-0 3-18 4-22 3-26 48-155 45-100 28-89 36-112 35-106 48-163 41-136 48-162 62-208 64-185 49-153 60-195 60-207 62-210 67-229 72-364 56-206 53-194 78-252 80-245 67-239 64-205	N/A N/A N/A N/A N/A N/A N/A N/A N/A N/A	104-157 85-120 152-254 198-269 161-251 176-264 252-360 330-481 265-375 192-294 166-260 179-279 142-248 198-303 195-313 155-269 221-347 195-268 162-252 139-238 162-266 127-202 131-207 108-185 163-238 152-238 152-238 152-238 152-238 152-238 153-252 139-278 142-26 118-176 153-252	.662 .708 .634 .598 .736 .641 .676 .667 .700 .686 .707 .653 .639 .642 .576 .633 .576 .633 .576 .633 .576 .633 .584 .609 .629 .633 .584 .685 .686 .686 .686 .686 .686 .686 .686	Off N/A	Def. N/A	Tot. 339 254 414 369 454 512 749 884 743 585 506 574 542 501 534 519 607 469 446 474 439 483 424 421 371 489 523 525 562 581 588 519	42.4 31.7 34.5 30.8 32.4 - 36.6 41.6 44.2 41.3 32.5 42.2 41.0 38.7 35.8 38.1 37.1 37.9 33.5 31.4 34.5 30.8 30.8 30.8 30.8 30.8 30.8 30.8 30.8 30.8 30.8 30.8 30.8 30.8 30.8 30.8 30.8 30.8 30.8 30.8 30.8 30.8 30.8 30.8 30.8 30.8 30.8 30.8 30.8 30.8 30.8 30.8 30.8 30.8 30.8 30.8 30.8 30.8 30.8 30.8 30.8 30.8 30.8 30.8 30.8 30.8 30.8 30.8 30.8 30.8 30.8 30.8 30.8 30.8 30.8 30.8 30.8 30.8 30.8 30.8 30.8 30.8 30.8 30.8 30.8 30.8 30.8 30.8 30.8 30.8 30.8 30.8 30.8 30.8 30.8 30.8 30.8 30.8 30.8 30.8 30.8 30.8 30.8 30.8 30.8 30.8 30.8 30.8 30.8 30.8 30.8 30.8 30.8 30.8 30.8 30.8 30.8 30.8 30.8 30.8 30.8 30.8 30.8 30.8 30.8 30.8 30.8 30.8 30.8 30.8 30.8 30.8 30.8 30.8 30.8 30.8 30.8 30.8 30.8 30.8 30.8 30.8 30.8 30.8 30.8 30.8 30.8 30.8 30.8 30.8 30.8 30.8 30.8 30.8 30.8 30.8 30.8 30.8 30.8 30.8 30.8 30.8 30.8 30.8 30.8 30.8 30.8 30.8 30.8 30.8 30.8 30.8 30.8 30.8 30.8 30.8 30.8 30.8 30.8 30.8 30.8 30.8 30.8 30.8 30.8 30.8 30.8 30.8 30.8 30.8 30.8 30.8 30.8 30.8 30.8 30.8 30.8 30.8 30.8 30.8 30.8 30.8 30.8 30.8 30.8 30.8 30.8 30.8 30.8 30.8 30.8 30.8 30.8 30.8 30.8 30.8 30.8 30.8 30.8 30.8 30.8 30.8 30.8 30.8 30.8 30.8 30.8 30.8 30.8 30.8 30.8 30.8 30.8 30.8 30.8 30.8 30.8 30.8 30.8 30.8 30.8 30.8 30.8 30.8 30.8 30.8 30.8 30.8 30.8 30.8 30.8 30.8 30.8 30.8 30.8 30.8 30.8 30.8 30.8 30.8 30.8 30.8 30.8 30.8 30.8 30.8 30.8 30.8 30.8 30.8 30.8 30.8 30.8 30.8 30.8 30.8 30.8 30.8 30.8 30.8 30.8 30.8 30.8 30.8 30.8 30.8 30.8 30.8 30.8 30.8 30.8 30.8 30.8 30.8 30.8 30.8 30.8 30.8 30.8 30.8 30.8 30.8 30.8 30.8 30.8 30.8 30.8 30.8 30.8 30.8 30.8 30.8 30.8 30.8 30.8 30.8 30.8 30.8 30.8 30.8 30.8 30.8 30.8 30.8 30.8 30.8 30.8 30.8 30.8 30.8 30.8 30.8 30.8 30.8 30.8 30.8 30.8 30.8 30.8 30.8 30.8 30.	160 153 	5 - - 3 5 6 - - 10 3 6 6 7 8 6 7 11 2 2 2 17 5 5 5 2 7 7 7 5 10 8 8 8 8 8 8 8 8 8 8 8 8 8 8 8 8 8 8	95 66 	173 199 223 263 311 382 375 346 376 216 271 214 192 211 265 298 300 276 241 257 223 237 223 237 228 305 305 259 305 305 259 305 305 259 305 305 259 305 305 305 305 305 305 305 305	19 23 40 	105 111 176 147 178 237 167 187 124 128 159 240 197 169 230 114 186 119 102 98 131 119 102 98 131 119 135 185 178	494 377 	47.1 64.4 62.5 64.0 68.1 72.9 67.8 74.3 72.5 62.1 74.0 78.3 63.4 74.6 66.5 71.4 61.6 56.8 55.9 53.6 49.9 56.1 49.8 60.0 62.6 65.0 65.8
Year 1977-78 1977-80 1980-81 1981-82 1982-83 1983-84 1984-85 1985-86 1986-87 1987-88 1988-89 1989-90 1990-91 1991-92 1992-93 1993-94 1994-95 1996-97 1997-98 1998-99 2000-01 2001-02 2002-03 2003-04 2004-05 2005-06 2006-07 2007-08 2008-09 2009-10 2010-11 2011-12 2011-13	6P 8 8 12 12 14 14 14 14 18 20 18 18 12 14 14 14 14 14 14 14 14 14 14	Min N/A	FG-A 195-525 147-416 	.371 .353 .440 .442 .455 .441 .464 .448 .435 .441 .458 .451 .423 .512 .419 .466 .479 .449 .407 .411 .401 .343 .363 .374 .381 .381 .399 .399 .426 .445 .445	N/A	N/A N/A N/A N/A N/A N/A N/A N/A N/A N/A	104-157 85-120 152-254 198-269 161-251 	.662 .708 .634 .598 .736 .641 .676 .667 .700 .686 .707 .653 .639 .642 .573 .653 .623 .576 .637 .728 .643 .584 .699 .639 .649 .686 .699 .639 .649 .686 .699 .699 .699 .699 .699 .699 .69	Off N/A	Def. N/A	Tot. 339 254 414 369 454 512 749 884 743 585 506 574 542 501 534 519 607 469 446 474 439 483 421 371 489 523 525 562 581 588 519 662	42.4 31.7 34.5 30.8 32.4 	160 153 - 161 184 281 - 313 319 331 324 343 193 259 275 243 275 244 248 215 278 247 249 287 247 249 314 298 318 318 318 326 260 247 246 230	5 - - 3 5 6 - - 10 3 6 7 8 6 7 11 2 2 2 17 5 5 5 10 8 8 8 10 10 10 10 10 10 10 10 10 10 10 10 10	95 66 182 161 205 272 203 249 275 280 195 263 179 230 254 207 272 171 199 192 187 156 145 141 149 178 198 227 249 272 171 199 195 195 195 195 195 195 19	173 199 223 263 311 382 375 346 376 216 271 214 192 211 265 298 294 305 276 241 257 223 237 298 278 305 268 278 298 278 298 278 298 278 298 278 298 278 298 278 298 278 207	19 23 40 	105 111 176 - 147 178 237 167 187 124 128 159 240 197 169 230 114 186 119 109 134 102 98 131 119 135 178 158 97 133 158	494 377 750 768 953 1108 1020 1220 1485 1305 1117 888 1096 888 1044 1044 931 1142 863 862 795 783 751 711 698 786 796 887 7960 1002 1040 890 893 1090	47.1 64.4 62.5 64.0 68.1 72.9 67.8 74.3 72.5 62.1 74.0 78.3 63.4 74.6 66.5 71.4 61.6 56.8 55.9 53.6 49.9 56.1 49.8 60.0 62.6 65.0 65.8
Year 1977-78 1977-80 1978-80 1980-81 1981-82 1982-83 1983-84 1984-85 1985-86 1986-87 1987-88 1988-89 1989-90 1990-91 1991-92 1992-93 1992-93 1993-94 1994-95 1995-96 1996-97 1997-98 1998-99 1999-00 2000-01 2001-02 2002-03 2003-04 2004-05 2005-06 2006-07 2007-08 2008-09 2009-10 2011-12 2011-12 2011-13 2013-14	GP 8 8 8 12 12 12 14 14 14 14 14 14 14 14 14 14 16 16 16 16 16 18 18	Min N/A	FG-A 195-525 147-416 	.371 .353 .440 .442 .455 .441 .448 .435 .441 .458 .451 .423 .512 .419 .466 .479 .442 .469 .407 .411 .405 .343 .363 .374 .381 .370 .399 .426 .438 .445 .445 .445 .445 .445 .445 .445 .44	N/A	N/A N/A N/A N/A N/A N/A N/A N/A N/A N/A	104-157 85-120	.662 .708 .634 .598 .736 .641 .676 .667 .700 .686 .707 .653 .639 .642 .573 .633 .623 .576 .637 .728 .643 .584 .609 .633 .584 .680 .680 .680 .680 .680 .680 .680 .680	Off N/A N/A N/A N/A N/A N/A N/A N/A N/A N/A	Def. N/A	Tot. 339 254 414 369 454 512 749 884 743 585 506 574 542 501 534 519 607 469 446 474 439 483 424 421 371 489 523 525 562 581 588 519 662 774 676	42.4 31.7 34.5 30.8 32.4 36.6 41.6 44.2 41.3 32.5 42.2 41.0 38.7 35.8 38.1 37.1 33.9 31.9 33.9 31.9 33.9 31.9 32.5 32.6 33.7 33.8 34.5 36.6 37.7 36.6 37.7 37.8 38.1 37.9 38.1 37.9 38.1 37.9 38.1 37.9 38.1 37.9 38.1 37.9 38.1 37.9 38.1 37.9 38.1 37.9 38.1 37.9 38.1 37.9 38.1 37.9 38.1 37.9 38.1 37.9 38.1 37.9 38.1 37.9 38.1 37.9 38.1 37.9 38.1 38.1 37.9 38.1 38.1 38.1 38.1 38.1 38.1 38.1 38.1 38.1 38.1 38.1 38.1 38.1 38.1 38.1 38.1 38.1 38.1 38.1 38.1 38.1 38.1 38.1 38.1 38.1 38.1 38.1 38.1 38.1 38.1 38.1 38.1 38.1 38.1 38.1 38.1 38.1 38.1 38.1 38.1 38.1 38.1 38.1 38.1 38.1 38.1 38.1 38.1 38.1 38.1 38.1 38.1 38.1 38.1 38.1 38.1 38.1 38.1 38.1 38.1 38.1 38.1 38.1 38.1 38.1 38.1 38.1 38.1 38.1 38.1 38.1 38.1 38.1 38.1 38.1 38.1 38.1 38.1 38.1 38.1 38.1 38.1 38.1 38.1 38.1 38.1 38.1 38.1 38.1 38.1 38.1 38.1 38.1 38.1 38.1 38.1 38.1 38.1 38.1 38.1 38.1 38.1 38.1 38.1 38.1 38.1 38.1 38.1 38.1 38.1 38.1 38.1 38.1 38.1 38.1 38.1 38.1 38.1 38.1 38.1 38.1 38.1 38.1 38.1 38.1 38.1 38.1 38.1 38.1 38.1 38.1 38.1 38.1 38.1 38.1 38.1 38.1 38.1 38.1 38.1 38.1 38.1 38.1 38.1 38.1 38.1 38.1 38.1 38.1 38.1 38.1 38.1 38.1 38.1 38.1 38.1 38.1 38.1 38.1 38.1 38.1 38.1 38.1 38.1 38.1 38.1 38.1 38.1 38.1 38.1 38.1 38.1 38.1 38.1 38.1 38.1 38.1 38.1 38.1 38.1 38.1 38.1 38.1 38.1 38.1 38.1 38.1 38.1 38.1 38.1 38.1 38.1 38.1 38.1 38.1 38.1 38.1 38.1 38.1 38.1 38.1 38.1 38.1 38.1 38.1 38.1 38.1 38.1 38.1 38.1 38.1 38.1 38.1 38.1 38.1 38.1 38.1 38.1 38.1 38.1 38.1 38.1 38.1 38.1 38.1 38.1 38.1 38.1 38.1 38.1 38.1 38.1 38.1 38.1 38.1 38.1 38.1 38.1 38.1 38.1 38.1 38.1 38.1 38.1 38.1 38.1 38.1 38.1 38.1 38.1 38.1 38.1 38.1 38.1 38.1 38.1 38.1 38.1 38.1 38.1 38.1 38.1 38.1 38.1 38.1 38.1 38.1 38.1 38.1 38.1	160 153 161 184 281 313 319 331 324 343 193 275 243 275 244 248 215 235 278 247 249 274 289 274 249 274 298 318 266 260 247 246 230 306 279	5 - - 3 5 6 - - 10 3 6 7 8 6 7 11 2 2 2 17 5 5 5 10 8 8 8 10 10 10 10 10 10 10 10 10 10 10 10 10	95 66 182 161 205 272 203 249 275 280 195 263 179 230 254 207 272 171 199 192 187 186 145 141 149 178 198 227 249 277 272 272 272 272 273 274 275 277 277 277 277 277 277 277	173 199 223 263 - 311 382 375 346 376 216 271 214 192 211 265 298 294 305 300 276 241 257 223 237 227 228 278 305 305 305 305 305 305 305 305	19 23 40 - 42 67 109 23 52 20 23 52 49 95 67 25 35 35 37 37 37 37 37 37 37 37 37 35 40 40 40 40 40 40 40 40 40 40 40 40 40	105 111 176 147 178 237 167 187 124 128 159 240 197 169 230 114 186 119 102 98 131 119 135 185 178 185 178 178 187 197 197 197 197 197 197 197 197 197 19	494 377 	47.1 64.4 62.5 64.0 68.1 79.1 72.9 67.8 74.3 72.5 62.1 74.0 78.3 63.4 74.6 66.5 71.4 61.6 56.8 55.9 50.8 49.9 56.1 49.8 55.4 60.0 62.0 65.0 65.6 63.8 68.1 66.6 66.6
Year 1977-78 1977-80 1980-81 1981-82 1982-83 1983-84 1984-85 1985-86 1986-87 1987-88 1988-89 1989-90 1990-91 1991-92 1992-93 1993-94 1994-95 1995-96 1996-97 1997-98 1998-99 2000-01 2001-02 2002-03 2003-04 2004-05 2005-06 2006-07 2007-08 2008-09 2009-10 2010-11 2011-12 2011-13 2013-14 2014-15 2015-16	GP 8 8 12 12 12 14 14 14 18 20 18 18 12 14 14 14 14 14 16 16 16 16 16 16 16 18 18 18	Min N/A	FG-A 195-525 147-416 	.371 .353 .440 .442 .455 .441 .448 .435 .441 .458 .451 .423 .512 .419 .466 .479 .442 .469 .407 .411 .405 .401 .343 .374 .381 .334 .370 .399 .426 .445 .432 .416 .388 .432 .416 .395 .388	N/A	N/A N/A N/A N/A N/A N/A N/A N/A N/A N/A	104-157 85-120	.662 .708 .634 .598 .736 .641 .676 .667 .700 .686 .707 .653 .639 .642 .573 .623 .576 .633 .584 .609 .629 .633 .584 .680 .628 .676 .680	Off N/A	Def. N/A	Tot. 339 254 414 369 454 512 749 884 743 585 506 574 542 501 534 519 607 469 446 474 439 483 424 371 489 523 525 562 581 588 519 662 774 676 676	42.4 31.7 34.5 30.8 32.4 - 36.6 41.6 44.2 41.3 32.5 42.2 41.0 38.7 35.8 38.1 37.1 37.9 33.5 31.9 33.5 31.4 34.5 30.8 30.8 30.8 31.9 31.9 32.5 32.5 33.5 31.9 33.5 31.9 32.5 33.5 31.9 33.5 31.9 33.5 31.9 31.9 33.5 31.9 31.9 32.5 33.5 33.5 33.5 33.5 33.5 33.5 33.5 33.7 34.5 35.5 36.6 37.1 37.1 37.9 38.7 37.9 38.7 37.9 38.7 37.9 38.7 37.9 38.7 37.9 38.7 37.9 38.7 37.9 38.7 37.9 38.7 37.9 38.7 38.7 37.9 38.7 37.9 38.7 37.9 38.7 37.9 38.7 37.9 38.7 37.9 38.7 37.9 38.7 37.9 38.7 37.9 38.7 37.9 38.7 37.9 37.9 37.9 37.9 37.9 37.9 37.9 37.9 37.9 37.9 37.9 37.9 37.9 37.9 37.9 37.9 37.9 37.9 37.9 37.9 37.9 37.9 37.9 37.9 37.9 37.9 37.9 37.9 37.9 37.9 37.9 37.9 37.9 37.9 37.9 37.9 37.9 37.9 37.9 37.9 37.9 37.9 37.9 37.9 37.9 37.9 37.9 37.9 37.9 37.9 37.9 37.9 37.9 37.9 37.9 37.9 37.9 37.9 37.9 37.9 37.9 37.9 37.9 37.9 37.9 37.9 37.9 37.9 37.9 37.9 37.9 37.9 37.9 37.9 37.9 37.9 37.9 37.9 37.9 37.9 37.9 37.9 37.9 37.9 37.9 37.9 37.9 37.9 37.9 37.9 37.9 37.9 37.9 37.9 37.9 37.9 37.9 37.9 37.9 37.9 37.9 37.9 37.9 37.9 37.9 37.9 37.9 37.9 37.9 37.9 37.9 37.9 37.9 37.9 37.9 37.9 37.9 37.9 37.9 37.9 37.9 37.9 37.9 37.9 37.9 37.9 37.9 37.9 37.9 37.9 37.9 37.9 37.9 37.9 37.9 37.9 37.9 37.9 37.9 37.9 37.9 37.9 37.9 37.9 37.9 37.9 37.9 37.9 37.9 37.9 37.9 37.9 37.9 37.9 37.9 37.9 37.9 37.9 37.9 37.9 37.9 37.9 37.9 37.9 37.9 37.9 37.9 37.9 37.9 37.9 37.9 37.9 37.9 37.9 37.9 37.9 37.9 37.9 37.9 37.9 37.9 37.9 37.9 37.9 37.9 37.9 37.9 37.9 37.9 37.9 37.9 37.9 37.9 37.9 37.9 37.9 37.9 37.9 37.9 37.9 37.9 37.9 37.9 37.9 37.9 37.9 37.9 37.9 37.9 37.9 37.9 37.9 37.9 37.9 37.9 37.9 37.9 37.9 37.9 37.9 37.9 37.9 37.9 37.9 37.9 37.9 37.9 37.9 37.9 37.9 37.9 37.9 37.9 37.9 37.9 37.9 37.9 37.9 37.9 37.9 37.9 37.	160 153 - 161 184 281 - 313 319 331 324 343 193 275 243 275 244 248 215 235 278 247 314 298 274 314 298 318 262 260 247 246 230 306 277 266	5 - - 3 5 6 - - 10 3 6 7 8 6 7 11 2 2 2 17 5 5 5 10 8 8 8 10 10 10 10 10 10 10 10 10 10 10 10 10	95 66 	173 199 223 263 	19 23 40 	105 111 176 147 178 237 167 187 124 128 159 240 197 169 230 114 186 119 102 98 131 119 135 185 178 159 178 159 178 178 178 178 178 178 178 178 178 178	494 377 	47.1 64.4 62.5 64.0 68.1 72.9 67.8 74.3 72.5 62.1 74.0 78.3 63.4 74.6 66.5 71.4 61.6 65.8 55.9 53.6 49.9 56.1 49.8 60.0 62.6 65.0 65.0 65.0 65.1
Year 1977-78 1977-80 1978-80 1980-81 1981-82 1982-83 1983-84 1984-85 1985-86 1986-87 1987-88 1988-89 1989-90 1990-91 1991-92 1992-93 1992-93 1993-94 1994-95 1995-96 1996-97 1997-98 1998-99 1999-00 2000-01 2001-02 2002-03 2003-04 2004-05 2005-06 2006-07 2007-08 2008-09 2009-10 2011-12 2011-12 2011-13 2013-14	GP 8 8 8 12 12 12 14 14 14 14 14 14 14 14 14 14 16 16 16 16 16 18 18	Min N/A	FG-A 195-525 147-416 	.371 .353 .440 .442 .455 .441 .448 .435 .441 .458 .451 .423 .512 .419 .466 .479 .442 .469 .407 .411 .405 .343 .363 .374 .381 .370 .399 .426 .438 .445 .445 .445 .445 .445 .445 .445 .44	N/A	N/A N/A N/A N/A N/A N/A N/A N/A N/A N/A	104-157 85-120	.662 .708 .634 .598 .736 .641 .676 .667 .700 .686 .707 .653 .639 .642 .573 .633 .623 .576 .637 .728 .643 .584 .609 .633 .584 .680 .680 .680 .680 .680 .680 .680 .680	Off N/A N/A N/A N/A N/A N/A N/A N/A N/A N/A	Def. N/A	Tot. 339 254 414 369 454 512 749 884 743 585 506 574 542 501 534 519 607 469 446 474 439 483 424 421 371 489 523 525 562 581 588 519 662 774 676	42.4 31.7 34.5 30.8 32.4 36.6 41.6 44.2 41.3 32.5 42.2 41.0 38.7 35.8 38.1 37.1 33.9 31.9 33.9 31.9 33.9 31.9 32.5 32.6 33.7 33.8 34.5 36.6 37.7 36.6 37.7 37.8 38.1 37.9 38.1 37.9 38.1 37.9 38.1 37.9 38.1 37.9 38.1 37.9 38.1 37.9 38.1 37.9 38.1 37.9 38.1 37.9 38.1 37.9 38.1 37.9 38.1 37.9 38.1 37.9 38.1 37.9 38.1 37.9 38.1 37.9 38.1 37.9 38.1 38.1 37.9 38.1 38.1 38.1 38.1 38.1 38.1 38.1 38.1 38.1 38.1 38.1 38.1 38.1 38.1 38.1 38.1 38.1 38.1 38.1 38.1 38.1 38.1 38.1 38.1 38.1 38.1 38.1 38.1 38.1 38.1 38.1 38.1 38.1 38.1 38.1 38.1 38.1 38.1 38.1 38.1 38.1 38.1 38.1 38.1 38.1 38.1 38.1 38.1 38.1 38.1 38.1 38.1 38.1 38.1 38.1 38.1 38.1 38.1 38.1 38.1 38.1 38.1 38.1 38.1 38.1 38.1 38.1 38.1 38.1 38.1 38.1 38.1 38.1 38.1 38.1 38.1 38.1 38.1 38.1 38.1 38.1 38.1 38.1 38.1 38.1 38.1 38.1 38.1 38.1 38.1 38.1 38.1 38.1 38.1 38.1 38.1 38.1 38.1 38.1 38.1 38.1 38.1 38.1 38.1 38.1 38.1 38.1 38.1 38.1 38.1 38.1 38.1 38.1 38.1 38.1 38.1 38.1 38.1 38.1 38.1 38.1 38.1 38.1 38.1 38.1 38.1 38.1 38.1 38.1 38.1 38.1 38.1 38.1 38.1 38.1 38.1 38.1 38.1 38.1 38.1 38.1 38.1 38.1 38.1 38.1 38.1 38.1 38.1 38.1 38.1 38.1 38.1 38.1 38.1 38.1 38.1 38.1 38.1 38.1 38.1 38.1 38.1 38.1 38.1 38.1 38.1 38.1 38.1 38.1 38.1 38.1 38.1 38.1 38.1 38.1 38.1 38.1 38.1 38.1 38.1 38.1 38.1 38.1 38.1 38.1 38.1 38.1 38.1 38.1 38.1 38.1 38.1 38.1 38.1 38.1 38.1 38.1 38.1 38.1 38.1 38.1 38.1 38.1 38.1 38.1 38.1 38.1 38.1 38.1 38.1 38.1 38.1 38.1 38.1 38.1 38.1 38.1 38.1 38.1 38.1 38.1 38.1 38.1 38.1 38.1 38.1 38.1 38.1 38.1 38.1 38.1 38.1 38.1 38.1 38.1 38.1 38.1 38.1 38.1 38.1 38.1 38.1 38.1 38.1 38.1 38.1 38.1 38.1 38.1 38.1 38.1 38.1 38.1 38.1 38.1 38.1 38.1 38.1 38.1 38.1 38.1 38.1 38.1 38.1 38.1 38.1 38.1 38.1 38.1 38.1	160 153 161 184 281 313 319 331 324 343 193 275 243 275 244 248 215 235 278 247 249 274 289 274 249 274 298 318 266 260 247 246 230 306 279	5 - - 3 5 6 - - 10 3 6 7 8 6 7 11 2 2 2 17 5 5 5 10 8 8 8 10 10 10 10 10 10 10 10 10 10 10 10 10	95 66 182 161 205 272 203 249 275 280 195 263 179 230 254 207 272 171 199 192 187 186 145 141 149 178 198 227 249 277 272 272 272 272 273 274 275 277 277 277 277 277 277 277	173 199 223 263 - 311 382 375 346 376 216 271 214 192 211 265 298 294 305 300 276 241 257 223 237 227 228 278 305 305 305 305 305 305 305 305	19 23 40 - 42 67 109 23 52 20 23 52 49 95 67 25 35 35 37 37 37 37 37 37 37 37 37 35 40 40 40 40 40 40 40 40 40 40 40 40 40	105 111 176 147 178 237 167 187 124 128 159 240 197 169 230 114 186 119 102 98 131 119 135 185 178 185 178 178 187 197 197 197 197 197 197 197 197 197 19	494 377 	47.1 64.4 62.5 64.0 68.1 79.1 72.9 67.8 74.3 72.5 62.1 74.0 78.3 63.4 74.6 66.5 71.4 61.6 56.8 55.9 50.8 49.9 56.1 49.8 55.4 60.0 62.0 65.0 65.6 63.8 68.1 66.6 66.6



COACHING HISTORY



















Barb Smith

Jim Tomey Beth Burns

Stacie Terry

Western Collegiate Athletic Association

		Overall	Conf.			
Year	W-L	W-L	Place	Coach	MVP	Postseason
1976-77	4-16	1-7	4th	Kathleen Wallace	N/A	N/A
1977-78	10-18	0-8	5th	Kathleen Wallace	Laura Dion	N/A
1978-79	13-16	0-8	5th	Richie Spears	Deb Hoistad	N/A
1979-80	23-10	6-6	4th	Richie Spears	Judy Porter	N/A
1980-81	25-11	6-6	4th	Richie Spears	Diena Pels	AIAW Regionals
1981-82	20-13	4-8	5th	Richie Spears	Judy Porter	N/A
1982-83*	10-18	3-11	6th	Spears/Steve Salvo*	Judy Porter	N/A
1983-84	24-6	9-5	3rd	Earnest Riggins	Tina Hutchinson	NCAA Second Round
1984-85	21-9	9-5	4th	Earnest Riggins	Penny Toler	NCAA Second Round

Big West Conference (Formerly the Pacific Coast Athletic Association)

3	,	Overall	Conf.	,		
Year	W-L	W-L	Place	Coach	MVP	Postseason
1985-86	14-17	6-8	t-4th	Earnest Riggins	Shelda Arceneaux	N/A
1986-87	13-16	9-9	t-6th	Earnest Riggins	Jessica Haynes	N/A
1987-88	21-10	11-7	t-4th	Earnest Riggins	Chana Perry	N/A
1988-89	25-9	12-6	t-4th	Earnest Riggins	Chana Perry	WNIT Finals
1989-90	7-23	6-12	8th	Beth Burns	Julie Evans´	N/A

Western Athletic Conference

		Overall	Conf.			
Year	W-L	W-L	Place	Coach	MVP	Postseason
1990-91	14-14	6-6	4th	Beth Burns	Kieishsha Garnes	N/A
1991-92	18-11	9-5	4th	Beth Burns	Michelle Miles	N/A
1992-93	19-9	9-5	t-2nd	Beth Burns	Falisha Wright	NCAA First Round
1993-94	26-5	13-1	lst	Beth Burns	Sorii Epps, Rachelle Johnson	NCAA Second Round
1994-95	24-6	14-0	lst	Beth Burns	Falisha Wright, Christina Murguia	NCAA First Round
1995-96	20-8	9-5	3rd	Beth Burns	Jodi Nowlin	N/A
1996-97	23-7	15-1	lst	Beth Burns	Jodi Nowlin-Tres, Sandy Wright	NCAA First Round
1997-98	10-15	4-10	7th	Barb Smith	Charley Murray	N/A
1998-99	7-19	4-10	7th	Barb Smith	Charleý Murraý	N/A

Mountain West Conference

			Overall	Cont.			
	Year	W-L	W-L	Place	Coach	MVP	Postseason
	1999-00	9-19	4-10	t-6th	Barb Smith	Team	N/A
	2000-01	13-15	5-9	6th	Barb Smith	Team	N/A
	2001-02	10-18	2-12	7th	Barb Smith	N/A	N/A
	2002-03	9-18	3-11	7th	Jim Tomey	N/A	N/A
	2003-04	8-20	3-11	7th	Jim Tomey	N/A	N/A
	2004-05	8-20	2-12	t-7th	Jim Tomey	N/A	N/A
	2005-06	3-24	0-16	9th	Beth Burns	Michelle Strawberry	N/A
	2006-07	12-16	5-11	7th	Beth Burns	Quenese Davis	N/A
	2007-08	18-13	7-9	t-5th	Beth Burns	Jené Morris	N/A
	2008-09	24-8	13-3	t-1st	Beth Burns	Quenese Davis, Jené Morris	NCAA Second Round
l	2009-10	23-11	10-6	t-3rd	Beth Burns	Quenese Davis, Jené Morris	NCAA Sweet 16
l	2010-11	12-17	6-10	6th	Beth Burns	N/A	N/A
l	2011-12	25-7	12-2	lst	Beth Burns	N/A	NCAA First Round
l	2012-13	27-7	15-1	1st	Beth Burns	N/A	WNIT Second Round
l	2013-14	13-17	9-9	t-6th	Stacie Terry	N/A	N/A
l	2014-15	12-19	8-10	7th	Stacie Terry	N/A	N/A
l	2015-16	12-19	6-12	t-8th	Stacie Terry	N/A	N/A
l	2016-17	11-19	6-12	9th	Stacie Terry	McKynzie Fort	N/A
	2017-18	11-19	5-13	t-8th	Stacie Terry	McKýnzie Fort	N/A

COACHING RECORDS - ALL GAI	WES		Win	Pts.	Pts.	Avg.	Avg.	
	Gm.	W	L	Pct.	SDSU	Opp.	SDŠŪ	Opp.
Kathleen Wallace (1976-78)	48	14	34	.292	3,011	3,501	62.7	72.9
Richie Spears (1979-83)	146	88	58	.603	9,383	8,502	64.7	58.6
Steve Salvo* (1983)	13	3	10	.231	887	1,073	68.2	82.5
Earnest Riggins (1984-89)	185	118	67	.638	14,061	12,694	69.1	63.1
Beth Burns (1990-97; 2005-13)	481	295	186	.613	31,523	28,912	65.5	60.1
Barb Smith (1997-2002)	135	49	86	.363	8,130	8,646	60.2	64.0
Jim Tomey (2002-05)	83	25	58	.301	4,610	5,156	55.5	62.1
Stacie Terry (2013-present)	152	59	93	.388	9,358	10,058	61.6	66.2
Totals	1,243	651	592	.524	79,058	76,431	63.6	61.5

*Steve Salvo was appointed acting head coach on Jan. 21, 1983.

ALL-TIME AZTEC ASSISTANT COACHES

Yvette Angel 1990-92 Adam Barrett 2013 Mike Callahan 1978-83 Ciara Carl 2014-19 Jorge Cerna 2011-12 Fred Chmiel 2009-10 Jesse Clark 2014-18 DeAnn Craft 1998-19 Eileen Feeney 1996-97 Dustin Finley 2005 Kathy Flannigan 1985-87 Susie Gardner 1993-96 Nick Grant 2015-19 Jennifer Gross 2003-04 Matt Hart 2003-04 Steve Huber 2000-02 Renee Jimenez 2006-08 Carlos Knox 2011 Susan Kubala 1991-93 Judy LoWinter 1979 Jundy LoWinter 1979 Jundy LoWinter 1979 Mickey McGlade 1988-82 Dana McGraw 2001-02 Mickey McGlade 1980-82 Dana McGraw 2001-02 Kevin Morrison 2018-19 Kevin Morrison 2018-		2003-04
Mike Callahan 1978-83 Ciara Carl 2014-19 Jorge Cerna 2011-12 Fred Chmiel 2009-10 Jesse Clark 2014-18 DeAnn Craft 1998 Eileen Feeney 1996-97 Dustin Finley 2005 Kathy Flannigan 1985-87 Susie Gardner 1993-96 Nick Grant 2015-19 Jennifer Gross 2003-04 Matt Hart 2003-04 Steve Huber 2000-02 Renee Jimenez 2006-08 Carlos Knox 2011 Susan Kubala 1991-93 Judy LaWinter 1979 Jan Martin 1989 Kyla McDaniel 1998-99 Cathy McDonald 1997 Mickey McGlode 1980-82 Dana McGraw 2001-02 Michelle Miles 1993 Kevin Morrison 2018-19 Kevin Morrison 2018-19 Kevista Poehler 2005 Jennifer Price 1998-99<	Yvette Angel	1990-92
Ciara Carl 2014-19 Jorge Cerna 2011-12 Fred Chmiel 2009-10 Jesse Clark 2014-18 DeAnn Craft 1998 Eileen Feeney 1996-97 Dustin Finley 2005 Kathy Flannigan 1985-87 Susie Gardner 1993-96 Nick Grant 2015-19 Jennifer Gross 2003-04 Matt Hart 2003-04 Steve Huber 2000-02 Renee Jimenez 2006-08 Carlos Knox 2011 Susan Kubala 1991-93 Judy LaWinter 1979 Jandy LaWinter 1979 Jand McDaniel 1988-9 Cathy McDonald 1997 Mickey McGlode 1980-82 Dana McGraw 2001-02 Michelle Miles 1993 Kevin Morrison 2018-19 Kevin Morrison 2018-19 Kevin Poehler 2005 Jennifer Price 1998-99 Tammi Reiss 2011-13 </td <td>Adam Barrett</td> <td>2013</td>	Adam Barrett	2013
Ciara Carl 2014-19 Jorge Cerna 2011-12 Fred Chmiel 2009-10 Jesse Clark 2014-18 DeAnn Craft 1998 Eileen Feeney 1996-97 Dustin Finley 2005 Kathy Flannigan 1985-87 Susie Gardner 1993-96 Nick Grant 2015-19 Jennifer Gross 2003-04 Matt Hart 2003-04 Steve Huber 2000-02 Renee Jimenez 2006-08 Carlos Knox 2011 Susan Kubala 1991-93 Judy LaWinter 1979 Jandy LaWinter 1979 Jand McDaniel 1988-9 Cathy McDonald 1997 Mickey McGlode 1980-82 Dana McGraw 2001-02 Michelle Miles 1993 Kevin Morrison 2018-19 Kevin Morrison 2018-19 Kevin Poehler 2005 Jennifer Price 1998-99 Tammi Reiss 2011-13 </td <td>Mike Callahan</td> <td>1978-83</td>	Mike Callahan	1978-83
Fred Chmiel 2009-10 Jesse Clark 2014-18 DeAnn Craft 1998-97 Lileen Feeney 1996-97 Dustin Finley 2005 Kathy Flannigan 1985-87 Susie Gardner 1993-96 Nick Grant 2015-19 Jennifer Gross 2003-04 Matt Hart 2000-02 Renee Jimenez 2006-08 Carlos Knox 2011 Susan Kubala 1991-93 Judy LaWinter 1979 Jundy LaWinter 1979 Mickey McGlade 1988-99 Cathy McDonald 1997 Mickey McGlade 1988-82 Dana McGraw 2001-02 Michelle Miles 1993 Kevin Morrison 2018-19 Kevin Morrison 2018-19 Kevin Morrison 2018-19 Kevin Poehler 2005 Jennifer Price 1998-99 Tammi Reiss 2011-13 Steve Salvo 1983-84 Yonne Sanchez <t< td=""><td>Ciara Carl</td><td>2014-19</td></t<>	Ciara Carl	2014-19
Jesse Clark 2014-18 DeAnn Craft 1998 Eileen Feeney 1996-97 Dustin Finley 2005 Kathy Flannigan 1985-87 Susie Gardner 1993-96 Nick Grant 2015-19 Jennifer Gross 2003-04 Matt Hart 2000-02 Renee Jimenez 2006-08 Carlos Knox 2011 Susan Kubala 1991-93 Judy LaWinter 1979 Jan Martin 1988 Kyla McDaniel 1998-99 Carlhy McDonald 1997 Mickey McGlade 1980-82 Dana McGraw 2001-02 Michelle Miles 1993 Kevin Morrison 2018-19 Kevin Morrison 2018-19 Kevin Peokler 2005 Jennifer Price 1998-99 Tammi Reiss 2011-13 Steve Salvo 1983-84 Yonne Sanchez 2000 Trisha Sears 2001-02 Shanele Stires 2001-02	Jorge Cerna	2011-12
Jesse Clark 2014-18 DeAnn Craft 1998 Eileen Feeney 1996-97 Dustin Finley 2005 Kathy Flannigan 1985-87 Susie Gardner 1993-96 Nick Grant 2015-19 Jennifer Gross 2003-04 Matt Hart 2000-02 Renee Jimenez 2006-08 Carlos Knox 2011 Susan Kubala 1991-93 Judy LaWinter 1979 Jan Martin 1988 Kyla McDaniel 1998-99 Carlhy McDonald 1997 Mickey McGlade 1980-82 Dana McGraw 2001-02 Michelle Miles 1993 Kevin Morrison 2018-19 Kevin Morrison 2018-19 Kevin Peokler 2005 Jennifer Price 1998-99 Tammi Reiss 2011-13 Steve Salvo 1983-84 Yonne Sanchez 2000 Trisha Sears 2001-02 Shanele Stires 2001-02	Fred Chmiel	2009-10
Eileen Feeney 1996-97 Dustin Finley 2005-8 Kathy Flannigan 1985-87 Susie Gardner 1993-96 Nick Grant 2015-19 Jennifer Gross 2003-04 Matt Hart 2003-04 Steve Huber 2000-08 Renee Jimenez 2006-08 Carlos Knox 2011 Susan Kubala 1991-93 Judy LaWinter 1979 Jan Martin 1989 Kyla McDaniel 1998-99 Cathy McDonald 1997 Mickey McGlade 1980-82 Dana McGraw 2001-02 Michelle Miles 1993 Kevin Morrison 2018-19 Kevin Morrison 2018-19 Kevin Peye 1996, 2006-07 Krista Poehler 2005 Jennifer Price 1998-99 Tammi Reiss 2011-13 Steves Salvo 1983-84 Yvonne Sanchez 2000 Trisha Sears 2001-02 Shanele Stires	Jesse Clark	2014-18
Eileen Feeney 1996-97 Dustin Finley 2005-8 Kathy Flannigan 1985-87 Susie Gardner 1993-96 Nick Grant 2015-19 Jennifer Gross 2003-04 Matt Hart 2003-04 Steve Huber 2000-08 Renee Jimenez 2006-08 Carlos Knox 2011 Susan Kubala 1991-93 Judy LaWinter 1979 Jan Martin 1989 Kyla McDaniel 1998-99 Cathy McDonald 1997 Mickey McGlade 1980-82 Dana McGraw 2001-02 Michelle Miles 1993 Kevin Morrison 2018-19 Kevin Morrison 2018-19 Kevin Peye 1996, 2006-07 Krista Poehler 2005 Jennifer Price 1998-99 Tammi Reiss 2011-13 Steves Salvo 1983-84 Yvonne Sanchez 2000 Trisha Sears 2001-02 Shanele Stires	DeAnn Craft	1998
Dustin Finley 2005 Karthy Flannigan 1985-87 Susie Gardner 1993-96 Nick Grant 2015-19 Jennifer Gross 2003-04 Matt Hart 2000-02 Renee Jimenez 2006-08 Carlos Knox 2011 Susan Kubala 1991-93 Judy LaWinter 1979 Jan Martin 1989 Kyla McDaniel 1998-99 Cathy McDonald 1997 Mickey McGlade 1980-82 Dana McGraw 2001-02 Michelle Miles 1993 Kevin Morrison 2018-19 Kevin Morrison 2018-19 Kevista Poehler 2005 Jennifer Price 1998-99 Tammi Reiss 2011-13 Steve Salvo 1983-84 Yvonne Sanchez 2000 Trisha Sears 2001-02 Shanele Stires 2001-02 Shanele Stires 2001-02 Pam Tanner 1994-95 Mark Trakh 20	Eileen Feeney	1996-97
Susie Gardner 1993-96 Nick Grant 2015-19 Jennifer Gross 2003-04 Matt Hart 2003-04 Steve Huber 2000-02 Renee Jimenez 2006-08 Carlos Knox 2011 Susan Kubala 1991-93 Judy LeWinter 1979 yan Martin 1988 Kyla McDaniel 1998-99 Cathy McDonald 1997 Mickey McGlade 1980-82 Dana McGraw 2001-02 Michelle Miles 1993 Kevin Morrison 2018-19 Kevin Morrison 2018-19 Kevin Morrison 2018-19 Kevin Morrison 2018-19 Kevin Poehler 2005 Jennifer Price 1998-99 Tammi Reiss 2011-13 Steve Salvo 1983-84 Yvonne Sanchez 2000 Trisha Sears 2001-02 Shanele Stires 2009-10 Pam Tanner 1994-95 Mark Trakh 2010<	Dustin Finley	2005
Nick Grant 2015-19 Jennifer Gross 2003-04 Matt Hart 2003-04 Steve Huber 2000-02 Renee Jimenez 2006-08 Carlos Knox 2011 Susan Kubala 1991-93 Judy LaWinter 1979 Jan Martin 1989-99 Cathy McDaniel 1998-99 Cathy McDonold 1997 Mickey McGlade 1980-82 Dana McGraw 2001-02 Michelle Miles 1993 Kevin Morrison 2018-19 Kate Paye 1996, 2006-07 Krista Poehler 2005 Jennifer Price 1998-99 Tammi Reiss 2011-13 Steve Salvo 1983-84 Yvonne Sanchez 2000 Trisha Sears 2001-02 Shanele Stires 2001-02 Shanele Stires 2009-10 Pam Tanner 1994-95 Mark Trakh 2010 Heidi VanDerveer 2007 Aisha Veasley 201	Kathy Flannigan	1985-87
Nick Grant 2015-19 Jennifer Gross 2003-04 Matt Hart 2003-04 Steve Huber 2000-02 Renee Jimenez 2006-08 Carlos Knox 2011 Susan Kubala 1991-93 Judy LaWinter 1979 Jan Martin 1989-99 Cathy McDaniel 1998-99 Cathy McDonold 1997 Mickey McGlade 1980-82 Dana McGraw 2001-02 Michelle Miles 1993 Kevin Morrison 2018-19 Kate Paye 1996, 2006-07 Krista Poehler 2005 Jennifer Price 1998-99 Tammi Reiss 2011-13 Steve Salvo 1983-84 Yvonne Sanchez 2000 Trisha Sears 2001-02 Shanele Stires 2001-02 Shanele Stires 2009-10 Pam Tanner 1994-95 Mark Trakh 2010 Heidi VanDerveer 2007 Aisha Veasley 201	Susie Gardner	1993-96
Matt Hart 2003-04 Steve Huber 2000-02 Renee Jimenez 2006-08 Carlos Knox 2011 Susan Kubala 1991-93 Judy LaWinter 1979 Jan Martin 1989 Kyla McDaniel 1998-99 Cathy McDonald 1997 Mickey McGlade 1980-82 Dana McGraw 2001-02 Michelle Miles 1993 Kevin Morrison 2018-19 Kate Paye 1996, 2006-07 Krista Poehler 2005 Jennifer Price 1998-99 Tammi Reiss 2011-13 Steve Salvo 1983-84 Yvonne Sanchez 2000 Trisha Sears 2001-02 Shanele Stires 2009-10 Pam Tanner 1994-95 Mark Trakh 2010 Heidi VanDerveer 2007 Aisha Veasley 2014 Ken Weeks 1988-89 Fentriss Winn 2005	Nick Grant	2015-19
Steve Huber 2000-02 Renee Jimenez 2006-08 Carlos Knox 2011 Susan Kubala 1991-93 Judy LaWinter 1979 Jan Martin 1988 Kyla McDaniel 1998-99 Cathy McDonald 1997 Mickey McGlade 1980-82 Dana McGraw 2001-02 Michelle Miles 1993 Kevin Morrison 2018-19 Kate Paye 1996, 2006-07 Krista Poehler 2005 Jennifer Price 1998-99 Iammi Reiss 2011-13 Steve Salvo 1983-84 Yvonne Sanchez 2000 Trisha Sears 2001-02 Shanele Stires 2009-10 Pam Tanner 1994-95 Mark Trakh 2010 Heidi VanDerveer 2007 Aisha Veasley 2014 Ken Weeks 1988-89 Fentriss Winn 2005	Jennifer Gross	2003-04
Renee Jimenez 2006-08 Carlos Knox 2011 Susan Kubala 1991-93 Judy LaWinter 1979 Jan Martin 1988 Kyla McDaniel 1998-99 Cathy McDonald 1997 Mickey McGlade 1980-82 Dana McGraw 2001-02 Michelle Miles 1993 Kevin Morrison 2018-19 Kate Paye 1996, 2006-07 Krista Poehler 2005 Jennifer Price 1998-99 Tammi Reiss 2011-13 Steve Salvo 1983-84 Yvonne Sanchez 2000 Trisha Sears 2001-02 Shanele Stires 2009-10 Pam Tanner 1994-95 Mark Trakh 2010 Heidi VanDerveer 2007 Aisha Veasley 2014 Ken Weeks 1988-89 Fentriss Winn 2005		
Carlos Knox 2011 Susan Kubala 1991-93 Judy LaWinter 1979 Jan Martin 1988 Kyla McDaniel 1998-99 Cathy McDonald 1997 Mickey McGlade 1980-82 Dana McGraw 2001-02 Michelle Miles 1993 Kevin Morrison 2018-19 Kate Paye 1996, 2006-07 Krista Poehler 2005 Jennifer Price 1998-99 Tammi Reiss 2011-13 Steve Salvo 1983-84 Yvonne Sanchez 2000 Trisha Sears 2001-02 Shanele Stires 2009-10 Pam Tanner 1994-95 Mark Trakh 2010 Heid VanDerveer 2007 Aisha Veasley 2014 Ken Weeks 1988-89 Fentriss Winn 2005		
Susan Kubala 1991-93 Judy LaWinter 1979 Jan Martin 1989 Kyla McDaniel 1998-99 Cathy McDonald 1997 Mickey McGlade 1980-82 Dana McGraw 2001-02 Michelle Miles 1993 Kevin Morrison 2018-19 Kate Paye 1996, 2006-07 Krista Poehler 2005 Jennifer Price 1998-99 Tammi Reiss 2011-13 Steve Salvo 1983-84 Yvonne Sanchez 2000 Trisha Sears 2001-02 Shanele Stires 2009-10 Pam Tanner 1994-95 Mark Trakh 2010 Heidi VanDerveer 2007 Aisha Veasley 2014 Ken Weeks 1988-89 Fentriss Winn 2005		
Judy LaWinter 1979 Jan Martin 1989 Kyla McDaniel 1998-99 Cathy McDonald 1997 Mickey McGlade 1980-82 Dana McGraw 2001-02 Michelle Miles 1993 Kevin Morrison 2018-19 Kate Paye 1996, 2006-07 Krista Poehler 2005 Jennifer Price 1998-99 Tammi Reiss 2011-13 Steve Salvo 1983-84 Yvonne Sanchez 2000-10 Shanele Stires 2001-02 Shanele Stires 2009-10 Pam Tanner 1994-95 Mark Trakh 2010 Heidi VanDerveer 2007 Aisha Veasley 2014 Ken Weeks 1988-89 Fentriss Winn 2005		
Jan Martin 1989 Kyla McDaniel 1998-99 Carthy McDonald 1997 Mickey McGlade 1980-82 Dana McGraw 2001-02 Michelle Miles 1993 Kevin Morrison 2018-19 Kate Paye 1996, 2006-07 Krista Poehler 2005 Jennifer Price 1998-99 Tammi Reiss 2011-13 Steve Salvo 1983-84 Yvonne Sanchez 2000 Irisha Sears 2001-02 Shanele Stires 2009-10 Pam Tanner 1994-95 Mark Trakh 2010 Heidi VanDerveer 2007 Aisha Veasley 2014 Ken Weeks 1988-89 Fentriss Winn 2005		
Kyla McDaniel 1998-99 Cathy McDonald 1997 Mickey McGlade 1980-82 Dana McGraw 2001-02 Michelle Miles 1993 Kevin Morrison 2018-19 Kate Paye 1996, 2006-07 Krista Poehler 2005 Jennifer Price 1998-99 Tammi Reiss 2011-13 Steve Salvo 1983-84 Yvonne Sanchez 2000 Trisha Sears 2001-02 Shanele Stires 2009-10 Pam Tanner 1994-95 Mark Trakh 2010 Heidi VanDerveer 2007 Aisha Veasley 2014 Ken Weeks 1988-89 Fentriss Winn 2005		
Cathy McDonald 1997 Mickey McGlade 1980-82 Dana McGraw 2001-02 Michelle Miles 1993 Kevin Morrison 2018-19 Kate Paye 1996, 2006-07 Krista Poehler 2005 Jennifer Price 1998-99 Iammi Reiss 2011-13 Steve Salvo 1983-84 Yvonne Sanchez 2000 Trisha Sears 2001-02 Shanele Stires 2009-10 Pam Tanner 1994-95 Mark Trakh 2010 Heidi VanDerveer 2007 Aisha Veasley 2014 Ken Weeks 1988-89 Fentriss Winn 2005	Jan Martin	1989
Cathy McDonald 1997 Mickey McGlade 1980-82 Dana McGraw 2001-02 Michelle Miles 1993 Kevin Morrison 2018-19 Kate Paye 1996, 2006-07 Krista Poehler 2005 Jennifer Price 1998-99 Iammi Reiss 2011-13 Steve Salvo 1983-84 Yvonne Sanchez 2000 Trisha Sears 2001-02 Shanele Stires 2009-10 Pam Tanner 1994-95 Mark Trakh 2010 Heidi VanDerveer 2007 Aisha Veasley 2014 Ken Weeks 1988-89 Fentriss Winn 2005	Kyla McDaniel	1998-99
Dann McGraw. 2001-02 Michelle Miles. 1993 Kevin Morrison 2018-19 Kate Paye 1996, 2006-07 Krista Poehler 2005 Jennifer Price 1998-99 Tammi Reiss 2011-13 Steve Salvo 1983-84 Yvonne Sanchez 2000 Trisha Sears 2001-02 Shanele Stires 2009-10 Pam Tanner 1994-95 Mark Trakh 2010 Heid I VanDerveer 2007 Aisha Veasley 2014 Ken Weeks 1988-89 Fentriss Winn 2005		
Dann McGraw. 2001-02 Michelle Miles. 1993 Kevin Morrison 2018-19 Kate Paye 1996, 2006-07 Krista Poehler 2005 Jennifer Price 1998-99 Tammi Reiss 2011-13 Steve Salvo 1983-84 Yvonne Sanchez 2000 Trisha Sears 2001-02 Shanele Stires 2009-10 Pam Tanner 1994-95 Mark Trakh 2010 Heid I VanDerveer 2007 Aisha Veasley 2014 Ken Weeks 1988-89 Fentriss Winn 2005	Cathy McDonald	199/
Kevin Morrison 2018-19 Kate Paye 1996, 2006-07 Krista Poehler 2005 Jennifer Price 1998-99 Tammi Reiss 2011-13 Steve Salvo 1983-84 Yvonne Sanchez 2000 Trisha Sears 2001-02 Shanele Stires 2009-10 Pam Tanner 1994-95 Mark Trakh 2010 Heidi VanDerveer 2007 Aisha Veasley 2014 Ken Weeks 1988-89 Fentriss Winn 2005	Mickey McGlade	1980-82
Kate Paye 1996, 2006-07 Krista Poehler 2005 Jennifer Price 1998-99 Tammi Reiss 2011-13 Steve Salvo 1983-84 Yvonne Sanchez 2000 Trisha Sears 2001-02 Shanele Stires 2009-10 Pam Tanner 1994-95 Mark Trakh 2010 Heidi VanDerveer 2007 Aisha Veasley 2014 Ken Weeks 1988-89 Fentriss Winn 2005	Mickey McGlade Dana McGraw	1980-82 2001-02
Kate Paye 1996, 2006-07 Krista Poehler 2005 Jennifer Price 1998-99 Tammi Reiss 2011-13 Steve Salvo 1983-84 Yvonne Sanchez 2000 Trisha Sears 2001-02 Shanele Stires 2009-10 Pam Tanner 1994-95 Mark Trakh 2010 Heidi VanDerveer 2007 Aisha Veasley 2014 Ken Weeks 1988-89 Fentriss Winn 2005	Mickey McGlade Dana McGraw Michelle Miles	1980-82 2001-02
Krista Poehler 2005 Jennifer Price 1998-99 Tammi Reiss 2011-13 Steve Salvo 1983-84 Yvonne Sanchez 2000 Trisha Sears 2001-02 Shanele Stires 2009-10 Pam Tanner 1994-95 Mark Trakh 2010 Heidi VanDerveer 2007 Aisha Veasley 2014 Ken Weeks 1988-89 Fentriss Winn 2005	Mickey McGlade	
Tammi Reiss 2011-13 Steve Salvo 1983-84 Yvonne Sanchez 2000 Trisha Sears 2001-02 Shanele Stires 2009-10 Pam Tanner 1994-95 Mark Trakh 2010 Heidi VanDerveer 2007 Aisha Veasley 2014 Ken Weeks 1988-89 Fentriss Winn 2005	Mickey McGlade Dana McGraw Michelle Miles Kevin Morrison Kate Paye	
Steve Salvo 1983-84 Yvonne Sanchez 2000 Trisha Sears 2001-02 Shanele Stires 2009-10 Pam Tanner 1994-95 Mark Trakh 2010 Heidi VanDerveer 2007 Aisha Veasley 2014 Ken Weeks 1988-89 Fentriss Winn 2005	Mickey McGlade Dana McGraw Michelle Miles. Kevin Morrison Krate Paye Krista Poehler	
Yvonne Sanchez 2000 Trisha Sears 2001-02 Shanele Stires 2009-10 Pam Tanner 1994-95 Mark Trakh 2010 Heidi VanDerveer 2007 Aisha Veasley 2014 Ken Weeks 1988-89 Fentriss Winn 2005	Mickey McGlade Dana McGraw Michelle Miles Kevin Morrison Kate Paye Krista Poehler Jennifer Price	
Trisha Sears 2001-02 Shanele Stires 2009-10 Pam Tanner 1994-95 Mark Trakh 2010 Heidi VanDerveer 2007 Aisha Veasley 2014 Ken Weeks 1988-89 Fentriss Winn 2005	Mickey McGlade Dana McGraw. Michelle Miles. Kevin Morrison Krate Paye Krista Poehler Jennifer Price Tammi Reiss	
Shanele Stires 2009-10 Pam Tanner 1994-95 Mark Trakh 2010 Heidi VanDerveer 2007 Aisha Veasley 2014 Ken Weeks 1988-89 Fentriss Winn 2005	Mickey McGlade Dana McGraw Michelle Miles Kevin Morrison Kate Paye Lynnifer Price Tammi Reiss Steve Salvo	
Pam Tanner 1994-95 Mark Trakh 2010 Heidi VanDerveer 2007 Aisha Veasley 2014 Ken Weeks 1988-89 Fentriss Winn 2005	Mickey McGlade Dana McGraw Michelle Miles Kevin Morrison Kate Paye Krista Poehler Jennifer Price Tammi Reiss Steve Salvo Yvonne Sanchez	
Mark Trakh 2010 Heidi VanDerveer 2007 Aisha Veasley 2014 Ken Weeks 1988-89 Fentriss Winn 2005	Mickey McGlade Dana McGraw. Michelle Miles. Kevin Morrison Kate Paye Krista Poehler Jennifer Price Tammi Reiss Steve Salvo Yvonne Sanchez Trisha Sears	
Heidi VanDerveer 2007 Aisha Veasley 2014 Ken Weeks 1988-89 Fentriss Winn 2005	Mickey McGlade Dana McGraw. Michelle Miles. Kevin Morrison Kate Paye Krista Poehler Jennifer Price Tammi Reiss Steve Salvo Yvonne Sanchez Trisha Sears. Shanele Stires.	
Aisha Veasley 2014 Ken Weeks 1988-89 Fentriss Winn 2005	Mickey McGlade Dana McGraw Michelle Miles. Kevin Morrison Kate Paye Krista Poehler Jennifer Price Tammi Reiss Steve Salvo Yvonne Sanchez Trisha Sears Shanele Stires. Pam Tanner	
Ken Weeks	Mickey McGlade Dana McGraw. Michelle Miles. Kevin Morrison Kate Paye Krista Poehler Jennifer Price. Tammi Reiss Steve Salvo Yvonne Sanchez Trisha Sears. Shanele Stires. Pam Tanner. Mark Trakh	
Fentriss Winn2005	Mickey McGlade Dana McGraw. Michelle Miles. Kevin Morrison Kitale Paye Krista Poehler Jennifer Price. Tammi Reiss Steve Salvo Yvonne Sanchez Trisha Sears. Shanele Stires. Pam Tanner Mark Trakh Heidi VanDerveer	
	Mickey McGlade Dana McGraw. Michelle Miles. Kevin Morrison. Kate Paye Krista Poehler Jennifer Price Tammi Reiss Steve Salvo Yvonne Sanchez Trisha Sears. Shanele Stires. Pam Tanner Mark Trakh Heidi VanDerveer Aisha Veasley.	
Jualeah Woods	Mickey McGlade Dana McGraw. Michelle Miles. Kevin Morrison Kate Paye Krista Poehler Jennifer Price Tammi Reiss Steve Salvo Yvonne Sanchez Trisha Sears. Shanele Stires. Pam Tanner Mark Trakh Heidi VanDerveer Aisha Veasley Ken Weeks	
	Mickey McGlade Dana McGraw. Michelle Miles. Kevin Morrison Kate Paye Krista Poehler Jennifer Price Tammi Reiss Steve Salvo Yvonne Sanchez Trisha Sears. Shanele Stires. Pam Tanner Mark Trakh Heidi VanDerveer Aisha Veasley Ken Weeks Fentriss Winn	
	Mickey McGlade Dana McGraw. Michelle Miles. Kevin Morrison Kate Paye Krista Poehler Jennifer Price Tammi Reiss Steve Salvo Yvonne Sanchez Trisha Sears. Shanele Stires. Pam Tanner Mark Trakh Heidi VanDerveer Aisha Veasley Ken Weeks Fentriss Winn	



Nick Grant, Ciara Carl, Kevin Morrison



1976-77
Overall record: 4-16
Conference record: 1-7 (Western Collegiate)
Hand Canche Vathlass Wallace

neuu V	outii. Kullileeli wallate		
N.29	Northern Arizona	W	64-44
D.10	Cal State L.A.	L	62-67
Cal Poly	Pomona Tournament (Pomona, Ca	ılif.)	
D.17	at Cal Poly Pomona	L	38-103
D.18	vs. Cal Poly	L	46-55
Chico St	ate Tournament (Chico, Calif.)		
J.6	vs. Pepperdine	W	62-45
J.7	at Chico State	L	53-62
J.8	vs. Long Beach State	L	60-81
J.13	Fresno State	W	61-42
J.14	Cal State Fullerton*	L	40-78
J.21	at USC*	W	62-59
J.22	at Biola	L	60-70
J.25	at UCLA*	L	42-93
J.29	at Long Beach State*	L	60-76
F.5	at Cal Poly Pomona	L	68-82
F.8	USC*	L	61-85
E.11	at Cal State Fullerton*	L	56-101
F.12	at UC Santa Barbara	L	43-56
F.18	Long Beach State*	L	74-95
F.25	UCLA*	L	45-98
M.4	Cal Poly Pomona	L	47-80

1977-78

Overall record: 10-18


Conference record: 0-8 (Western Collegiate)

Head Coach: Kathleen Wallace

Cal Poly	/ SLO Tournament (San Luis Obisp	o, Calif.)	
D.2	at Cal Poly SLO	L	79-80
D 2	vs. Fresno State	W	82-60
D.3	vs. San José State	W	89-83
D.9	Cal Poly Pomona	L	60-69
D.12	Pepperdine (OT)	L	71-72
D.16	UC Irvine	W	93-55
D.23	Brigham Young	L	60-70
J.5	at Cal State L.A.	W	75-40
J.10	Cal State Fullerton*	L	76-80
J.13	at Northern Arizona	W	77-65
J.14	at Arizona State	L	65-86
J.17	USC*	L	57-69
J.20	UC Santa Barbara	W	66-57
J.21	Cal State L.A.	W	68-58
J.26	at Long Beach State*	L	68-81
J.28	UCLA*	L	49-96
F.1	at Cal Poly SLO	W	62-50
F.2	at Fresno State	W	61-44
F.3	at UC Santa Barbara	L	59-73
F.7	USC*	L	83-99
E.11	at Cal State Fullerton*	L	65-102
F.14	at Cal State Northridge	L (OT)	70-76
F.16	Long Beach State*	L	52-79
F.17	at Pepperdine	L	64-75
F.22	at UCLA*	L	44-104
F.23	Biola	L	58-79
F.28	San Diego	W	83-31
M.3	at Cal Poly Pomona	L	71-96

1978-79 Overall record: 13-16 Conference record: 0-8 (Western Collegiate) **Head Coach: Richie Spears**

N.28	UC San Diego	W	72-33
D.1	Cal Poly SLO	W	50-37
D.3	Pepperdine	L	53-59
D.8	at Cal Poly Pomona	L	31-74
D.9	Cal State L.A.	W	52-49
D.11	San Diego	W	98-17
Californ	ia Invitational (Berkeley, Calif.)		
D.14	at California	W	74-69
D.15	vs. Texas Tech	W	52-50
D.16	vs. Long Beach State	L	50-74
D.19	UC Irvine	W	69-54
D.19	Biola	L	48-50
J.13	at UC Santa Barbara	W	51-47
J.17	at Cal State Fullerton*	L	42-58
J.20	USC*	L	47-61
J.25	at UCLA*	L	30-90
J.27	Long Beach State*	L	66-82
F.2	at UNLV	L	58-78
F.6	Cal State Northridge	W	74-65
F.7	at Pepperdine	L	44-60
F.9	Cal Poly Pomona	L	59-72
F.10	Cal State Fullerton*	L	48-53
F.15	at Long Beach State*	L	51-52
F.16	Cal State L.A.	L	67-74
F.17	UC Santa Barbara	W	55-37
F.23	UCLA*	L	51-84
F.24	at UC Irvine	W	54-53
F.25	CS Dominguez Hills	W	71-33
M.1	USC*	L	44-67
M.3	San Diego	W	74-35



Diena Pels was the team MVP in 1980-81, after leading the Aztecs to a 25-11 record and a spot in the AIAW regionals.

1979-80

Overall record: 23-10

Conference record: 6-6 (Western Collegiate)

		•	
Head (Coach: Richie Spears		
N.13	at U.S. International	W	85-25
Cal Poly	SLO Tournament (San Luis Obisp	o, Calif.)	
N.16	vs. San José State	L	45-56
N.16	vs. UC Santa Barbara	W	67-45
N.17	vs. Fresno State	W	61-59
N.20	Biola	W	88-64
N.27	at Cal State Northridge	W	68-36
N.30	at UNLV	L	67-90
D.7	at Cal Poly Pomona	L	60-63
D.8	UC Irvine	W	67-66
D.11	Northern Colorado	W	85-61
Cal Poly	Pomona Tournament (Pomona, C	Calif.)	
D.13	vs. Pepperdine	W	65-46
D.14	vs. Michigan State	L	42-58
D.15	vs. Utah	W	57-54
D.17	at UC Irvine	W	47-42
J.5	Cal Poly Pomona	W	60-53
J.8	UCLA*	L	60-73
J.10	Alaska Anchorage	W	70-40
J.13	Cal State Fullerton*	W	49-46
J.15	Hawai'i	W	58-54
J.19	Long Beach State*	L	63-73
J.22	San Diego	W	80-41
J.25	at Arizona*	W	66-65
J.26	at Arizona State*	W	52-49
F.1	UNLV	W	75-67
F.5	USC*	L	62-65
F.7	at UCLA*	L	63-95
F.8	at U.S. International	W	(forfeit)
F.12	at Long Beach State*	L	61-63
F.15	at Cal State Fullerton*	W	67-59
F.22	Arizona State*	W	79-60
F.23	Arizona*	W	88-37
F.28	at San Diego	W	75-21
F.29	at USC*	L	63-66

1980-81

Overall record: 25-11

Conference record: 6-6 (Western Collegiate)

Hond (Coach: Richie Spears	nogiuio,	
N.22	at Pepperdine	W	78-61
D.2	San Diego	W	79-34
Dial Cla	ssic (Peterson Gym)		
D.5	Utah State	W	79-51
D.6	Bishop's University	W	55-47
D.9	Pepperdine	W	58-52
D.13	at UNLV	W	70-61
Cal Poly	Pomona Tournament (Pomona, C	alif.)	
D.18	vs. Cal State Northridge	W	70-47
).19	vs. Arizona State	W	62-54
0.20	at Cal Poly Pomona	W	66-50
Sourdou	igh Invitational (San Francisco, Ca	lif.)	
J.2	vs. Montclair State	W	64-61
J.3	at San Francisco	L	52-61
J.7	Memphis State	L	56-69
J.9	Colorado	W	71-55
J.11	Hawai'i	W	65-35



J.14	at Cal State Fullerton*	W	66-58
J.21	USC*	L	46-75
J.26	UNLV	W	78-59
J.27	Pacific	L	62-70
J.30	Arizona State*	W	65-55
J.31	Arizona*	W	73-54
F.3	UCLA*	W	64-56
E.11	Long Beach State*	L	65-76
F.14	Cal State Fullerton*	W	77-52
F.17	Cal Poly Pomona	W	64-50
F.20	at Arizona State*	L	66-70
F.21	at Arizona*	W	64-46
F.24	at Long Beach State*	L	58-68
F.26	at San Diego	W	65-46
M.6	at UCLA*	L	61-82
M.8	at USC*	L	45-58
AIAW R	egional Tournament (Malibu, Cal	if.)	
M.12	vs. California	W	77-64
M.13	vs. Long Beach State	L	56-71
M.14	vs. UCLA	L	54-61
Norther	n Lights Invitational (Anchorage,	Alaska)	
M.20	vs. Purdue	W	72-48
M.21	vs. Notre Dame	W	71-34
M.22	vs. Houston	W	50-41

1981-82 Overall record: 20-13 Conference record: 4-8 (Western Collegiate) Head Coach: Richie Spears

at Biola

N.13

11.10	ui biolu	**	7.7-00
N.17	U.S. International	W	90-39
N.23	Washington State	W	59-58
N.28	Brigham Young	W	75-55
N.29	San Francisco	W	62-47
D.1	at Pepperdine	W	75-50
Dial Clas	ssic (Peterson Gym)		
D.4	Houston	W	59-57
D.10	San Diego	W	76-57
D.11	at Cal Poly Pomona	L	62-66
D.14	Santa Clara	W	65-48
Queens	College Tournament (Flushing, N.Y.)		
D. 27	vs. Detroit	L	47-56
D. 28	at Queens	W	81-64
D. 29	vs. Virginia	L	34-38
J.5	Northern Arizona	W	77-42
J.6	Oklahoma	W	68-65
J. 11	Old Dominion	L	62-79
J.14	Cal State Fullerton*	W	91-77
J.18	at UC Irvine	L	56-58
J.21	Hawai'i	W	80-28
J.23	at Long Beach State*	L	53-65
J.29	at Arizona*	W	71-59
J.30	at Arizona State*	L	57-78
F.2	UCLA*	L	64-70
F.6	USC*	L	59-77
F.10	at San Diego	W	72-46
F.12	Pepperdine	W	58-52
F.15	UC Irvine	W	64-60
F.17	Long Beach State*	L	70-79
F.20	at Cal State Fullerton*	W	56-54
F.24	Arizona State*	L	67-69



Heidi Bauer scored 1,024 points over her four-year SDSU career that spanned from 1981 to 1985.

F.26	Arizona*	W	74-42
M.3	at UCLA*	L	51-76
M.5	at USC*	L	55-73

1982-83 Overall record: 10-18 Conference record: 3-11 (Western Collegiate) Head Coach: Richie Spears/Steve Salvo

79-36

	,		
N.27	at Pepperdine	L	59-62
D.1	at Weber State (OT)	L	93-95
D.2	at Utah State	W	96-63
D.4	at Utah	L	77-87
Dial Clas	ssic (Peterson Gym)		
D.10	Texas-El Paso	W	105-72
D.11	San Francisco	W	80-61
D.14	USC*	L	66-102
D.18	New Mexico State	W	90-65
D.31	Oregon State	L	49-54
J.3	Cal Poly Pomona	W	65-59
J.6	Oregon	W	79-71
J.8	San Diego	W	83-56
J.13	at North Carolina	L	74-84
J.14	at Duke	L	68-82
J.16	at Old Dominion	L	76-79
J.21	Arizona*	W	82-60
J.22	Arizona State*	L	73-78
J.25	at Cal State Fullerton*	L	58-97
J.29	UCLA*	L	56-72
F.4	at Arizona State*	L	78-82
F.5	at Arizona*	W	64-63
F.9	at Long Beach State*	L	67-112
F.12	at Stanford*	L	60-78
F.15	Cal State Fullerton*	W	80-77
F.23	at UCLA*	L	58-100
F.26	at USC*	L	63-89
M.1	Long Beach State*	L	76-80
M.8	Stanford*	L	72-85

1983-84 Overall record: 24-6

Conference record: 9-5 (Western Collegiate)

Head (Coach: Ernest Riggins		
N.21	Biola	W	99-59
N.26	at Cal State Northridge	W	95-65
N.29	Hawai'i	W	95-67
Dial Cla	ssic (Peterson Gym)		
D.2	Lewis-Clark State	W	111-41
D.3	San Diego	W	74-51
D.6	at San Diego	W	73-44
D.8	Pepperdine	W	95-82
D.16	Utah State	W	132-64
D.20	at UC Riverside	W	92-58
D.27	at Pepperdine	W	103-81
J.2	Nevada	W	90-44
J.4	Texas-El Paso	W	116-59
J.7	UC Santa Barbara	W	122-62
J.10	Cal State Fullerton*	W	77-65
J.14	at Texas-El Paso	W	85-65
J.17	Long Beach State*	L	76-82
J.19	at USC*	L	84-101
J.28	UCLA*	W	82-66
F.2	at Arizona*	W	68-66
F.4	at Arizona State*	L	81-83
E.11	Stanford*	W	81-67
F.15	at UCLA*	W	71-68
F.18	USC*	L	67-86
F.21	at Cal State Fullerton*	W	78-64
M.1	Arizona State*	W	83-65
M.3	Arizona*	W	75-63
M.7	at Long Beach State*	L	63-68
M.10	at Stanford*	W	86-43
NCAA To	ournament (Peterson Gym)		
M.16	Oregon	W	70-63
NCAA To	ournament (Los Angeles, Calif.)		
M.17	vs. Long Beach State	L	73-91

1984-85 Overall record: 21-9 Conference record: 9-5 (Western Collegiate) Head Coach: Ernest Riggins

N.21	Cal Poly Pomona	W	87-71
L'EGGS	Classic (Las Cruces, N.M.)		
N.23	vs. Texas-El Paso	W	92-52
N.24	vs. West Texas State	W	82-63
N.28	at Missouri	W	76-70
Illinois	Classic (Champaign, Ill.)		
N.30	vs. Central Michigan	W	81-45
D.1	vs. Loyola of Chicago	W	83-62
D.4	San Diego	W	97-57
Dial Cla	issic (Peterson Gym)		
D.14	Montana State	W	87-52
D.15	Southern Illinois	L	73-77
D.21	San José State	W	97-67
D.27	Minnesota	W	82-66
D.31	Oregon State	L	66-68
Kangar	oo Shootout (Peterson Gym)		
J.4	Hardin-Simmons	W	112-37
J.5	Louisiana-Monroe (OT)	L	87-89
J.9	Arizona State*	W	78-65



J.11	Arizona*	W	74-56
J.16	Long Beach State*	L	78-105
J.19	UCLA*	W	77-68
J.23	at Cal State Fullerton*	L	65-73
J.28	at USC*	W	61-59
F.5	at Long Beach State*	L	65-92
F.9	at Stanford*	W	73-59
F.14	at Arizona*	W	63-56
F.16	at Arizona State*	W	104-82
F.20	Cal State Fullerton*	W	83-73
F.23	USC*	L	77-90
F.27	at UCLA*	L	64-86
M.8	Stanford*	W	76-60
NCAA To	ournament (Las Vegas, Nev.)		
M.15	at UNLV	W	70-68
NCAA To	ournament (Monroe, La.)		
M.22	at Louisiana Tech	1	64-94

1985-86
Overall record: 14-17
Conference record: 6-8 (Big West)
II IC I E. IBI I

Head (Loach: Ernest Riggins		
N.27	at Minnesota	L	59-72
N.29	at Southern Illinois	L	55-76
Dial Cla	ssic (Peterson Gym)		
D.6	Jackson State	W	90-77
D.7	New Orleans	W	60-58
D.11	at San Diego	W	67-54
D.21	at Cal Poly Pomona	L	74-78



Brooke Meadows pulled down 693 rebounds and also scored 1,310 points in 125 games from 1986-89.

Orange	Bowl Super 8 Classic (Miami, Fla.)		
D.29	at Miami	L	51-88
D.30	vs. Rutgers	L	66-76
D.31	vs. West Virginia	W	73-71
Kangar	oo Shootout (Peterson Gym)		
J.3	New Mexico State	W	65-56
J.4	Temple	W	66-61
J.10	at Cal State Fullerton*	L	70-71
J.13	at Louisiana Tech	L	43-87
J.15	at Louisiana-Monroe	L	63-109
J.23	Pacific*	W	97-80
J.25	UC Santa Barbara*	W	88-57
J.28	UCLA	W	96-77
J.30	at UC Irvine*	W	57-52
F.1	UNLV*	W	77-71
F.4	USC	L	73-91
F.6	at UNLV*	L	75-102
F.8	at UC Santa Barbara*	L	63-77
F.10	Long Beach State*	L	77-111
F.13	Cal State Fullerton*	W	91-72
F.15	UC Irvine*	L	69-82
F.18	at Long Beach State*	L	57-104
F.20	at Pacific*	L	75-102
F.28	at Hawai'i*	L	75-79
M.2	at Hawai'i*	W	64-60
PCAA To	ournament (Long Beach/Inglewood, C	alif.)	
M.6	vs. UC Irvine	W	73-56
M.8	vs. Long Beach State	L	74-116

1986-	·87		
Overa	ll record: 13-16		
Confe	rence record: 9-9 (Big West)		
Head	Coach: Ernest Riggins		
Big O (Classic (Corvallis, Ore.)		
N.28	vs. Texas Tech	L	45-79
N.29	vs. Iowa State	L	66-83
Dial Cla	assic (Peterson Gym)		
D.5	Monmouth College	W	54-52
D.6	Southern Illinois	L	57-59
D.9	at USC	L	77-90
D.12	Portland State	W	92-63
D.21	San Diego	W	73-63
D.29	at UCLA	L	56-81
J.3	UC Irvine*	L	48-50
J.6	Cal Poly Pomona	L	60-75
J.8	Long Beach State*	L	59-80
J.10	Cal State Fullerton*	W	68-59
J.15	Fresno State*	W	66-62
J.19	Hawai'i*	W	96-56
J.20	Hawai'i *(OT)	L	67-70
J.24	at UNLV*	L	52-85
J.26	at UC Irvine*	L	53-55
J.29	at Fresno State*	L	63-85
J.31	at San José State*	W	64-60
F.2	at Pacific*	W	85-74
F.5	UC Santa Barbara*	W	67-57
F.7	UNLV*	L	58-63
F.14	at Cal State Fullerton*	L	55-65
F.19	at UC Santa Barbara*	W	69-57
F.21	at Long Beach State*	L	73-109
F.26	Pacific*	W	80-52

F.28	San José State*	W	97-56
PCAA To	ournament (Long Beach/Inglewood	, Calif.)	
M.5	vs. Hawai'i	W	68-62
M.6	at Long Beach State	L	74-108
	a. zong zoata otato		7
1987-	88		
Overal	l record: 21-10		
Confer	ence record: 11-7 (Big West)		
	Coach: Ernest Riggins		
	Tournament (Orono, Maine)		
N.27	vs. Connecticut	W	69-64
N.28	at Maine	Ĺ	65-66
D.1	at San Diego	W	85-61
	lassic (Peterson Gym)		
D.3	Houston	L	80-84
D.4	Purdue	W	80-74
D.11	Cal State Northridge	W	81-48
	ssic (Peterson Gym)		01-40
D.29	Texas-El Paso	W	79-68
D.27 D.30	Kansas	W	76-63
J.2	Northern Illinois	W	103-92
	at Pacific*	W	77-56
J.4	UC Santa Barbara*		
J.7		W	77-51
J.9	UC Irvine*	W	91-45
J.12	at Cal Poly Pomona	W	76-50
J.14	at Fresno State*	L	61-69
J.16	at San José State*	W	95-69
J.21	UNLV*	W	69-63
J.25	Cal State Fullerton*	L	64-67
J.28	at Hawai'i*	W	83-75
J.30	at Hawai'i*	L	58-70
F.4	at UC Irvine*	W	59-55
F.6	at UC Santa Barbara*	W	78-39
<u>F.11</u>	San José State*	W	96-54
F.13	Fresno State*	W	78-57
F.18	at Long Beach State*	L	76-96
F.20	at UNLV*	L	62-67
F.23	Oral Roberts	W	86-61
F.25	at Cal State Fullerton*	L	53-55
M.1	Long Beach State*	L	65-90
M.3	Pacific*	W	101-58
	ournament (Long Beach/Inglewood		
M.10	vs. Fresno State	W	64-60
M.11	vs. Long Beach State	L	78-94
1988-			
	l record: 25-9		
	ence record: 12-6 (Big West)		
	Coach: Ernest Riggins		
	-Reno Holiday Classic (Reno, Nev.)		
N.25	vs. Alabama State	W	82-64
N.26	vs. Nicholls State	W	88-45
N.27	vs. Fairfield	W	78-56
	lassic (Peterson Gym)		
D.2	Baylor	W	85-40
D.3	Tennessee Tech	W	78-56
D.6	San Diego	W	82-47
D.16	Pacific*	W	76-55
D.19	at Arizona State	W	87-69
12	Murray State	W	81-58



W

W

J.2

J. 3

Murray State

Missouri

81-58



<u>J.5</u>	at UC Irvine*	W	78-47	M.1	San José State*	W	66-42	J.25	Colorado State*	W	101-62
J.7	at UC Santa Barbara*	W	91-61	M.3	Fresno State*	L	60-93	J.30	at Texas-El Paso*	W	82-64
J.12	San José State*	W	77-64	Big We	st Tournament (Long Beach,	Calif.)		F.1	at Creighton*	L	73-82
<u>J.14</u>	Fresno State*	W	94-80	<u>M.7</u>	vs. San José State	L	59-81	F.6	Utah*	W	74-51
J.19	at Long Beach State*	L	80-99					F.8	Brigham Young*	L	76-84
J.21	at UNLV*	W	55-51	1990-				F.15	at New Mexico*	W	74-52
J.25	Hawai'i*	L	60-73		ll record: 14-14			F.20	at Colorado State*	W	82-74
J.26	Hawai'i*	W	56-52		rence record: 6-6 (Weste	ern Athletic)		F.22	at Wyoming*	W	78-69
J.28	at Cal State Fullerton*	L	56-57		Coach: Beth Burns			F.27	Creighton*	L	75-76
F.2	UC Santa Barbara*	W	69-55		lary's Invitational (Moraga,			F.29	Texas-El Paso*	W	80-44
F.9	at Fresno State*	W	66-61	N.23	vs. McNeese State	W	101-55	M.5	at Brigham Young*	L	65-66
F.11	at San José State*	W	84-52	N.24	at Saint Mary's	L	68-83	M.7	at Utah*	L	61-77
F.13	UC Irvine*	W	85-62	N.27	San Diego	W	79-75		urnament (Salt Lake City, Utah		
F.16	UNLV*	W	65-64	D.4	USC	L	54-68	M.12	vs. Wyoming	W	66-58
F.18	Long Beach State*	L	80-91	1 -	each State Dial Classic (Long			M.13	vs. Creighton	L	66-89
F.20	Cal State Fullerton*	L	65-71	D.7	vs. Kansas State	L	65-73				
	n Lights Tournament (Anchorage, A			D.8	vs. Southern Utah	W	89-46	1992-			
F.24	vs. Monmouth	W	71-48	D.13	UC Santa Barbara	W	76-71		ll record: 19-9		
F.25	vs. Old Dominion	L	69-90	D.18	Texas Tech	L	57-72		ence record: 9-5 (Western	n Athletic)	
F.26	vs. Providence	W	77-69	D.28	UC Riverside	W	94-61		Coach: Beth Burns		
M.4	at Pacific*	L	68-85	D.30	Eastern Michigan	W	73-59	D.2	San Diego	W	72-66
-	t Tournament (Long Beach, Calif.)			J.2	Cal Poly Pomona	W	72-54	<u>D.4</u>	Loyola Marymount	W	59-45
M.9	vs. Cal State Fullerton	L	60-68	J.5	at San Francisco	L	63-65	D.6	at UCLA	W	77-52
	lmarillo, Texas)			J.10	Brigham Young* (OT)	W	74-70	D.11	St. John's	W	51-42
M.23	vs. Radford	W	99-92	<u>J.12</u>	Utah*	W	87-80	D.17	Oregon State	W	61-50
M.24	vs. Murray State	W	97-81	J.15	at Fresno State	L	69-85	D.20	Texas A&M	L	62-63
M.25	vs. Oregon	L	64-67	J.19	at Texas-El Paso* (20T)	L	71-77		va Tournament (Philadelphia, I		
				J.25	at Creighton*	L	76-90	D.28	vs. Georgia	W	70-63
1989-				J.31	Colorado State*	W	73-50	D.29	at Villanova	W	56-54
	l record: 7-23			<u>F.2</u>	Wyoming* (OT)	W	79-75	<u>J.3</u>	USC	W	63-61
	ence record: 6-12 (Big West)			<u>F.7</u>	at Brigham Young*	W	83-80	<u>J.7</u>	at San Francisco	W	78-56
	oach: Beth Burns			<u>F.9</u>	at Utah*	L	58-79	<u>J.11</u>	at Arizona	L	58-75
	& Lybrand Invitational (Chicago, II	II.)		<u>F.14</u>	at Cal State Fullerton	L	49-77	<u>J.15</u>	Fresno State*	W	63-40
N.24	vs. Alcorn State	L	48-67	<u>F.16</u>	Texas-El Paso*	W	84-62	J.22	at Texas-El Paso*	L	59-70
N.25	vs. Clemson	L	45-62	F.19	Cal State Northridge	W	70-60	J.24	at New Mexico*	W	55-44
D.2	at USC	L	66-73	F.23	Creighton*	L	76-82	J.28	Colorado State*	W	82-59
D.6	San Diego	L	68-76	F.28	at Colorado State* (OT)	L	69-73	J.30	Wyoming*	W	53-48
D.8	at California	L	68-80	M.2	at Wyoming*	L	58-69	F.4	at Utah*	L	42-68
D.10	at Stanford	L	45-109	WAC To	urnament (Laramie, Wyo.)			F.6	at Brigham Young*	L	73-82
D.18	Northern Arizona	W	66-53	M 8	vs. Creighton	L	75-78	F.13	at Fresno State*	W	58-55
Zuma Ju	ay's Lady Wave Classic (Malibu, Cal	lif.)						F.18	New Mexico*	W	78-51
D.29	vs. Iowa State	L	59-65	1991-	92			F.20	Texas-El Paso*	L	53-54
D.30	vs. Texas-San Antonio	L	65-67	Overa	ll record: 18-11			F.25	at Wyoming*	L	72-78
D.31	Arizona State	L	50-76	Confe	rence record: 9-5 (Weste	ern Athletic)		F.27	at Colorado State*	W	64-60
J.3	Northern Illinois	L	79-99	Head	Coach: Beth Burns			M.4	Brigham Young*	W	73-57
J.6	Long Beach State*	L	53-74	N.23	at San Diego	W	72-68	M.6	Utah*	W	63-57
J.9	UNLV*	L	60-91	Titan G	atorade Classic (Fullerton, Co	alif.)		WAC To	urnament (Salt Lake City, Utah	1)	
J.13	Cal State Fullerton*	W	71-68	N.29	vs. Georgetown	L	74-78	M.10	vs. Fresno State	W	62-38
J.16	at Fresno State*	L	69-83	N.30	vs. Gonzaga	W	69-54	M.12	at Utah	L	56-74
J.18	at Pacific*	L	64-68	D.3	USC	W	71-64	NCAA T	ournament (Athens, Ga.)		
J.20	at San José State*	W	84-74	D.10	Cal Poly Pomona	W	72-49	M.17	at Georgia	L	68-85
J.22	at Cal State Fullerton*	L	42-61	D.17	UC Irvine	W	70-49				
J.25	UC Santa Barbara*	L	57-65	D.21	Hawai'i	L	70-72	1993-	94		
J.27	UC Irvine*	W	67-39	D.28	at Seton Hall	L	61-71	Overa	ll record: 26-5		
F.1	at Long Beach State*	L	63-94	D.30	at Iona	W	83-51	Confe	ence record: 13-1 (Wester	rn Athletic)	
F.3	at UNLV*	L	51-91	J.3	UCLA	L	59-82		Coach: Beth Burns	•	
F.8	at Hawai'i*	L	49-73	J.5	at Loyola Marymount	W	65-54		Thanksgiving Tournament (Ch	icago, Ill.)	
F.10	at Hawai'i*	L	73-88	J.11	Cal State Northridge	W	97-41	N.26	vs. Purdue	L	60-86
F.17	Pacific*	L	68-82	J.18	New Mexico*	W	91-44	N.27	vs. Army	W	71-53
F.22	at UC Irvine*	W	67-54	J.21	Fresno State	Ĺ	84-86	D.1	at Loyola Marymount	W	60-49
F.24	at UC Santa Barbara*	W	53-51	J.23	Wyoming*	W	83-63	D.4	at San Diego	W	72-51
			22.21		,						



D.7	Arizona State	W	76-46
D.11	Arizona	L	58-63
Santa Cl	lara Diet Pepsi Shoot-Out (Santa Cla	ra, Calif.)	
D.18	vs. Memphis State	W	72-56
D.19	vs. Princeton	W	59-47
D.30	Oregon	W	84-77
J.2	at USC	L	62-82
J.11	Gonzaga	W	69-54
J.13	Utah*	W	62-38
J.15	Brigham Young*	W	74-56
J.18	Cal State Fullerton	W	85-44
J.22	at Fresno State*	W	75-50
J.27	at Colorado State*	W	53-47
J.29	at Wyoming*	W	76-54
F.4	Wyoming*	W	70-61
F.6	Colorado State*	W	84-50
E11	at New Mexico*	W	98-52
F.13	at Texas-El Paso*	W	67-65
F.18	Texas-El Paso*	W	69-53
F.20	New Mexico*	W	96-36
F.24	at Brigham Young*	L	66-68
F.25	at Utah*	W	71-52
M.5	Fresno State*	W	83-58
WAC Tou	ırnament (Salt Lake City, Utah)		
M.9	vs. New Mexico	W	95-60
M.11	vs. Fresno State	W	73-53
M.12	vs. Colorado State	W	51-47
NCAA To	ournament (Peterson Gym)		
M.16	Hawai'i	W	81-75
M.20	Texas A&M	L	72-75

1994-95

Overall record: 24-6

Conference record: 14-0 (Western Athletic)

Head Coach: Beth Burns Colorado Coors Classic (Boulder, Colo.) N.25 W 76-60 vs. George Mason 51-70 N.26 at Colorado N.30 San Diego 67-62 D.3 Pepperdine W 59-56 D.6 USC 55-67 D.11 Oregon State 55-59 D.17 Loyola Marymount W 72-32 D.20 Southern Utah W 77-51 St. John's Tournament (Jamaica, N.Y.) D.28 vs. Alabama W 79-76 D.29 at St. John's 77-81 J.3 at Northern Arizona 72-58 J.5 67-52 at Arizona State at Utah * J.12 70-55 J.14 at Brigham Young* 63-55 J.19 New Mexico* 85-61 J.21 Texas-El Paso* W 73-50 W 68-49 J.26 at Wyoming* J.28 at Colorado State* W 56-46 <u>F.2</u> Colorado State* W 73-51 F.4 Wyoming* W 81-55 F.9 at Texas-El Paso* W 72-56 E.11 at New Mexico* W 75-47 F.17 Fresno State* W 97-35 F.23 87-63 Brigham Young*



Sandy Wright led San Diego State in assists in each of her two campaigns in 1995-96 and 1996-97.

F.25	Utah*	W	71-55
M.3	at Fresno State*	W	73-54
WAC To	urnament (Albuquerque, N.M.)		
M.8	at New Mexico	W	57-39
M.10	vs. Texas-El Paso	W	71-49
M.11	vs. Utah	L	57-64
NCAA To	ournament (Peterson Gym)		
M.16	Montana	L	46-57

1995-9

Overall record: 20-8

Conference record: 9-5 (Western Athletic)

Head Coach: Beth Burns

N.26	at Texas	L	58-69
N.28	at San Diego	W	60-47
D.3	California	W	82-70
D.6	at USC	W	67-66
D.16	Long Beach State	W	72-53
D.18	at Gonzaga	W	78-59
D.20	at Oregon	L	52-59
D.27	Long Island	W	83-38
D.30	Pittsburgh	W	83-69
J.2	Northern Arizona	W	66-61
J.4	at Pepperdine	W	74-62
J.7	Cal Poly	W	64-31
J.11	Brigham Young*	W	85-59
J.13	Utah*	W	67-55
J.18	at New Mexico*	L	56-62
J.20	at Texas-El Paso*	W	81-71
J.25	Texas-El Paso *	W	62-40
J.27	New Mexico*	W	74-52
F.1	at Colorado State*	L	58-66

F.3	at Wyoming*	L	60-66
F.8	Colorado State*	W	66-64
F.10	Wyoming*	W	55-38
F.16	at Fresno State*	W	74-57
F.22	at Utah*	L	56-69
F.24	at Brigham Young*	L	61-78
M.1	Fresno State*	W	76-48
WAC Tour	nament (Albuquerque, N.M.)		
M.6	vs. Fresno State	W	69-48
M.8	vs. Colorado State	L	58-64

1996-97

Overall record: 23-7

Conference record: 15-1 (Western Athletic)

Head C	oach: Beth Burns		
Baylor 1	ournament (Waco, Texas)		
N.22	vs. Stephen F. Austin	L	62-67
N.23	vs. North Texas	W	64-40
N.26	San Diego	W	55-34
D.1	USC	L	60-71
D.7	Pepperdine	W	66-51
D.10	at Long Beach State	W	75-49
D.13	Georgia State	W	75-46
D.19	Arizona	L	48-66
Marylan	d Dial Classic (College Park, Md.)		
D.28	vs. Southwest Texas State	L	65-68
D.29	vs. Radford	L	59-65
J.2	at San José State*	W	82-37
J.4	at Fresno State*	W	63-50
J.9	UNLV*	W	92-48
J.11	Air Force*	W	70-41
J.16	at Wyoming*	W	54-48
J.19	at Colorado State*	W	70-53
J.22	Texas-El Paso*	W	75-42
J.25	at Hawai'i*	L	44-54
J.30	Fresno State*	W	70-41
F.1	San José State*	W	92-47
F.6	at Air Force*	W	89-57
F.8	at UNLV*	W	62-50
F.13	Colorado State*	W	61-53
F.15	Wyoming*	W	79-48
F.20	Hawai'i*	W	58-53
F.26	at Texas-El Paso*	W	81-52
WAC Tou	rnament (Las Vegas, Nev.)		
M.5	vs. New Mexico	W	57-50
M.7	vs. Hawai'i	W	74-48
M.8	vs. Utah	W	56-50
NCAA To	urnament (Knoxville, Tenn.)		
M.15	vs. Oregon	L	68-80

1997-98

Overall record: 10-15

Conference record: 4-10 (Western Athletic)


Head Coach: Barb Smith

	evaciii baib biiiiiii		
N.16	Oregon State	W	63-56
N.23	Toledo	L	67-75
Pepsi Sl	hootout (Eugene, Ore.)		
N.28	vs. Portland State (OT)	L	66-68
D.4	at Penn State	L	56-70
D.7	at Duquesne	W	64-59
D.13	at USC	ī	51-62



D.15	UC Santa Barbara	L	79-82	Pacif
D.19	at Long Beach State	W	68-60	N.26
D.28	Kansas State	W	57-53	N.27
J.2	Fresno State* San José State*	L W	52-74	D.1 D.4
J.4 J.10	at Hawai'i*	L	68-55 38-88	D.4 D.9
J.15	at TCU*	L	68-83	D.7 D.19
J.17	at SMU*	L L	62-71	D.17
J.22	Tulsa*	W	80-58	D.28
J.25	Rice*	Ľ	63-66	D.30
J.29	at San José State*	W	77-49	J.4
E.I	at Fresno State*	L	72-82	J.13
F.3	Hawai'i*	L	48-85	J.15
F.7	at Air Force%	W	78-54	J.17
F.12	SMU*	L	54-66	J.20
F.14	TCU*	W	72-66	J.22
F.19	at Rice*	L	61-66	J.29
F.21	at Tulsa*	L	52-54	F.3
F.26	Air Force%	W	68-59	F.5
% WAC	Crossover game			F.10
				F.12
1998-	= =			F.17
	l record: 7-19			F.19
	ence record: 4-10 (Western Athle	etic)		F.26
	Coach: Barb Smith		40.54	M.2
N.14	San Francisco	L	43-54	M.4
N.17 N.23	at Oregon State	<u> </u>	67-71	MW M.8
	at Arizona purnament (Cox Arena)	_ L	69-76	W1.0
N.27	Idaho State	W	66-58	200
N.28	Penn State	Ľ	53-76	Ove
	State Tournament (Manhattan, Kan.)		33-70	Conf
D.4	vs. Detroit	W	78-59	Hea
D.5	at Kansas State	Ĺ	56-77	N.18
D.11	UCLA	L	56-104	N.21
D.21	Boston College	L	56-86	Pacit
D.28	at Toledo	L	72-89	N.24
D.30	Duquesne	W	72-65	N.25
J.2	at UC Santa Barbara	L	50-78	N.28
<u>J.7</u>	New Mexico*	L	53-66	Unile
J.9	Texas-El Paso*	W	67-50	D.1
J.14	at Utah*	L	60-74	D.2
<u>J.16</u>	at Brigham Young* (OT)	L	71-72	D.6
J.23	Hawai'i*	L	57-65	D.18
J.28	San José State*	W	89-51	D.22
J.30	Fresno State*	W	89-68	D.30
F.4	at New Mexico*	L	51-75	J.2
F.6	at Texas-El Paso*	_ <u>L</u>	58-64	J.7
F.11	Utah*	_ <u>L</u>	42-64	J.]]
F.13	Brigham Young* at Hawai'i*	<u> </u>	53-66	J.13
F.20 F.25	at Fresno State*	L L	39-66 55-68	J.18 J.20
F.27	at Fresno State*	W	78-46	J.20 J.27
1.27	ui Juli Juse Jiule	VV	7 0-40	J.27 F.1
1999-	2000			F.3
	2000 record: 9-19			F.8
	ence record: 4-10 (Mountain We:	st)		F.10
	Coach: Barb Smith			F.15
	ın Dream Classic (Pocatello, Idaho)			F.17
N.19	at Idaho State	L	68-72	F.24
N.20	vs. Portland	Ĺ	49-50	M.1

	Hel		
	ell Classic (Cox Arena)		
N.26	Indiana State	W	53-39
N.27	Missouri	L	61-85
D.1	at San Francisco	L	58-67
D.4	USC	L	60-72
D.9	at UCLA	L	61-82
D.19	Loyola Marymount	L	51-62
D.21	Montana	W	51-49
D.28	at Northern Arizona	L	57-65
D.30	at Cal State Fullerton	W	80-51
J.4	TCU	W	63-51
J.13	Utah*	L	44-53
J.15	Brigham Young*	L	37-60
J.17	Texas A&M-CC	W	57-52
J.20	at New Mexico*	L	47-65
J.22	at Air Force*	L	72-77
J.29	UNLV*	W	54-52
F.3	Wyoming*	Ĺ	71-78
F.5	Colorado State*	W	68-58
F.10	at Utah*		38-63
F.12	at Brigham Young*	L	58-84
F.17	New Mexico*	L	60-66
F.19	Air Force*	W	
			70-38
F.26	at UNLV*	L	63-69
M.2	at Wyoming*	L	55-63
M.4	at Colorado State*	W	58-51
	rnament (Las Vegas, Nev.)		
M.8	Brigham Young	L	37-78
2000-0	· ·		
Overal	record: 13-15		
Overal Confer	record: 13-15 ence record: 5-9 (Mountain West)	
Overal Confer Head C	record: 13-15 ence record: 5-9 (Mountain West oach: Barb Smith		
Overall Conference Head C	record: 13-15 ence record: 5-9 (Mountain West oach: Barb Smith at Montana	L	58-68
Overall Confere Head C N.18 N.21	record: 13-15 ence record: 5-9 (Mountain West oach: Barb Smith at Montana at Loyola Marymount		58-68 59-69
Overall Confere Head C N.18 N.21 Pacific E	record: 13-15 ence record: 5-9 (Mountain West oach: Barb Smith at Montana at Loyola Marymount cell Classic (Cox Arena)	L L	
Overall Confere Head C N.18 N.21 Pacific E N.24	record: 13-15 ence record: 5-9 (Mountain West oach: Barb Smith at Montana at Loyola Marymount tell Classic (Cox Arena) Illinois State	L	59-69 88-59
Overall Confero Head C N.18 N.21 Pacific E N.24 N.25	record: 13-15 ence record: 5-9 (Mountain West oach: Barb Smith at Montana at Loyola Marymount tell Classic (Cox Arena) Illinois State Chattanooga	L L W L	59-69 88-59 59-74
Overall Confere Head C N.18 N.21 Pacific E N.24	record: 13-15 ence record: 5-9 (Mountain West oach: Barb Smith at Montana at Loyola Marymount tell Classic (Cox Arena) Illinois State	L L	59-69 88-59
Overall Confere Head C N.18 N.21 Pacific B N.24 N.25 N.28	Precord: 13-15 ence record: 5-9 (Mountain West oach: Barb Smith at Montana at Loyola Marymount cell Classic (Cox Arena) Illinois State Chattanooga at Portland State Lady Tiger Classic (Columbia, Mo.)	L L W L	59-69 88-59 59-74
Overall Confere Head C N.18 N.21 Pacific B N.24 N.25 N.28	Precord: 13-15 ence record: 5-9 (Mountain West oach: Barb Smith at Montana at Loyola Marymount fell Classic (Cox Arena) Illinois State Chattanooga at Portland State	L L W L	59-69 88-59 59-74
Overali Confere Head C N.18 N.21 Pacific E N.24 N.25 N.28 Unilevel	Precord: 13-15 ence record: 5-9 (Mountain West oach: Barb Smith at Montana at Loyola Marymount cell Classic (Cox Arena) Illinois State Chattanooga at Portland State Lady Tiger Classic (Columbia, Mo.)	L L W L	59-69 88-59 59-74 53-50
Overall Conference Head C N.18 N.21 Pacific B N.24 N.25 N.28 Unilevel D.1	Precord: 13-15 ence record: 5-9 (Mountain West oach: Barb Smith at Montana at Loyola Marymount cell Classic (Cox Arena) Illinois State Chattanooga at Portland State 'Lady Tiger Classic (Columbia, Mo.) vs. Alcorn State	L L W L	59-69 88-59 59-74 53-50
Overall Conference Head C N.18 N.21 Pacific B N.24 N.25 N.28 Unilevel D.1 D.2	Precord: 13-15 ence record: 5-9 (Mountain West oach: Barb Smith at Montana at Loyola Marymount tell Classic (Cox Arena) Illinois State Chattanooga at Portland State **Lady Tiger Classic (Columbia, Mo.) vs. Alcorn State at Missouri	L L W L W	59-69 88-59 59-74 53-50 60-43 69-89
Overall Conference Head C N.18 N.21 Pacific E N.24 N.25 N.28 Unilevel D.1 D.2 D.6 D.18	Precord: 13-15 ence record: 5-9 (Mountain West oach: Barb Smith at Montana at Loyola Marymount tell Classic (Cox Arena) Illinois State Chattanooga at Portland State ** Lady Tiger Classic (Columbia, Mo.) vs. Alcorn State at Missouri at San José State	L L W L W	59-69 88-59 59-74 53-50 60-43 69-89 54-59 84-47
Overall Conference Head C N.18 N.21 Pacific B N.24 N.25 N.28 Unilevel D.1 D.2 D.6 D.18 D.22	l record: 13-15 ence record: 5-9 (Mountain West oach: Barb Smith at Montana at Loyola Marymount fell Classic (Cox Arena) Illinois State Chattanooga at Portland State Lady Tiger Classic (Columbia, Mo.) vs. Alcorn State at Missouri at San José State Cal State Fullerton	L L W L W	59-69 88-59 59-74 53-50 60-43 69-89 54-59 84-47 63-49
Overall Conference Head C N.18 N.21 Pacific E N.24 N.25 N.28 Unilevel D.1 D.2 D.6 D.18 D.22 D.30	l record: 13-15 ence record: 5-9 (Mountain West oach: Barb Smith at Montana at Loyola Marymount stell Classic (Cox Arena) Illinois State Chattanooga at Portland State Lady Tiger Classic (Columbia, Mo.) vs. Alcorn State at Missouri at San José State Cal State Fullerton California Northern Arizona	L L W L W	59-69 88-59 59-74 53-50 60-43 69-89 54-59 84-47 63-49 58-50
Overall Conference Head C N.18 N.21 Pacific B N.24 N.25 N.28 Unilevel D.1 D.2 D.6 D.18 D.22 D.30 J.2	l record: 13-15 ence record: 5-9 (Mountain West oach: Barb Smith at Montana at Loyola Marymount fell Classic (Cox Arena) Illinois State Chattanooga at Portland State Lady Tiger Classic (Columbia, Mo.) vs. Alcorn State at Missouri at San José State Cal State Fullerton California Northern Arizona at Cal Poly	L L W L W	59-69 88-59 59-74 53-50 60-43 69-89 54-59 84-47 63-49 58-50 73-63
Overall Conference Head C N.18 N.21 Pacific B N.24 N.25 N.28 Unilevel D.1 D.2 D.6 D.18 D.22 D.30 J.2 J.7	record: 13-15 ence record: 5-9 (Mountain West oach: Barb Smith at Montana at Loyola Marymount cell Classic (Cox Arena) Illinois State Chattanooga at Portland State **Lady Tiger Classic (Columbia, Mo.) vs. Alcorn State at Missouri at San José State Cal State Fullerton California Northern Arizona at Cal Poly at Texas A&M-CC	L L W L W W L L W W W	59-69 88-59 59-74 53-50 60-43 69-89 54-59 84-47 63-49 58-50 73-63 67-59
Overall Conference Head C N.18 N.21 Pacific B N.24 N.25 N.28 Unilevel D.1 D.2 D.6 D.18 D.22 D.30 J.2 J.7 J.11	l record: 13-15 ence record: 5-9 (Mountain West oach: Barb Smith at Montana at Loyola Marymount dell Classic (Cox Arena) Illinois State Chattanooga at Portland State **Lady Tiger Classic (Columbia, Mo.)* vs. Alcorn State at Missouri at San José State Cal State Fullerton California Northern Arizona at Cal Poly at Texas A&M-CC Brigham Young*	L L W L W W L L W W W	59-69 88-59 59-74 53-50 60-43 69-89 54-59 84-47 63-49 58-50 73-63 67-59 63-61
Overall Conference Head C N.18 N.21 Pacific B N.24 N.25 N.28 Unilevel D.1 D.2 D.6 D.18 D.22 D.30 J.2 J.7 J.11 J.13	l record: 13-15 ence record: 5-9 (Mountain West oach: Barb Smith at Montana at Loyola Marymount tell Classic (Cox Arena) Illinois State Chattanooga at Portland State Lady Tiger Classic (Columbia, Mo.) vs. Alcorn State at Missouri at San José State Cal State Fullerton California Northern Arizona at Cal Poly at Texas A&M-CC Brigham Young*	L L W L W W L L W W W W	59-69 88-59 59-74 53-50 60-43 69-89 54-59 84-47 63-49 58-50 73-63 67-59 63-61 47-56
Overall Conference Head C N.18 N.21 Pacific E N.24 N.25 N.28 Unilevel D.1 D.2 D.6 D.18 D.22 D.30 J.2 J.7 J.11 J.13 J.18	l record: 13-15 ence record: 5-9 (Mountain West oach: Barb Smith at Montana at Loyola Marymount tell Classic (Cox Arena) Illinois State Chattanooga at Portland State ** Lady Tiger Classic (Columbia, Mo.) vs. Alcorn State at Missouri at San José State Cal State Fullerton California Northern Arizona at Cal Poly at Texas A&M-CC Brigham Young** Utah* at Air Force*	L L W L W W L L W W W W	59-69 88-59 59-74 53-50 60-43 69-89 54-59 84-47 63-49 58-50 73-63 67-59 63-61 47-56 50-49
Overall Conference Head C N.18 N.21 Pacific B N.24 N.25 N.28 Unilevel D.1 D.2 D.6 D.18 D.22 D.30 J.2 J.7 J.11 J.13 J.18 J.20	l record: 13-15 ence record: 5-9 (Mountain West oach: Barb Smith at Montana at Loyola Marymount tell Classic (Cox Arena) Illinois State Chattanooga at Portland State ** Lady Tiger Classic (Columbia, Mo.) vs. Alcorn State at Missouri at San José State Cal State Fullerton California Northern Arizona at Cal Poly at Texas A&M-CC Brigham Young** Utah* at Air Force* at New Mexico*	L L W L W W L L W W W W	59-69 88-59 59-74 53-50 60-43 69-89 54-59 84-47 63-49 58-50 73-63 67-59 63-61 47-56 50-49 66-86
Overall Conference Head C N.18 N.21 Pacific B N.24 N.25 N.28 Unilevel D.1 D.2 D.6 D.18 D.22 D.30 J.2 J.7 J.11 J.13 J.18 J.20 J.27	l record: 13-15 ence record: 5-9 (Mountain West oach: Barb Smith at Montana at Loyola Marymount fell Classic (Cox Arena) Illinois State Chattanooga at Portland State Lady Tiger Classic (Columbia, Mo.) vs. Alcorn State at Missouri at San José State Cal State Fullerton California Northern Arizona at Cal Poly at Texas A&M-CC Brigham Young* Utah* at Air Force* at New Mexico* UNLV*	L L W L W W L L W W W W W U L L	59-69 88-59 59-74 53-50 60-43 69-89 54-59 84-47 63-49 58-50 73-63 67-59 63-61 47-56 50-49 66-86 41-82
Overall Conference Head C N.18 N.21 Pacific E N.24 N.25 N.28 Unilevel D.1 D.2 D.6 D.18 D.22 D.30 J.2 J.7 J.11 J.13 J.18 J.20 J.27 E.1	l record: 13-15 ence record: 5-9 (Mountain West oach: Barb Smith at Montana at Loyola Marymount fell Classic (Cox Arena) Illinois State Chattanooga at Portland State Lady Tiger Classic (Columbia, Mo.) vs. Alcorn State at Missouri at San José State Cal State Fullerton California Northern Arizona at Cal Poly at Texas A&M-CC Brigham Young* Utah* at Air Force* at New Mexico* UNILV* Wyoming*	L L W L W W L L W W W W U L W	59-69 88-59 59-74 53-50 60-43 69-89 54-59 84-47 63-49 58-50 73-63 67-59 63-61 47-56 50-49 66-86 41-82 58-50
Overall Conference Head C N.18 N.21 Pacific E N.24 N.25 N.28 Unilevel D.1 D.2 D.6 D.18 D.22 D.30 J.2 J.7 J.11 J.13 J.18 J.20 J.27 E.1 E.3	l record: 13-15 ence record: 5-9 (Mountain West oach: Barb Smith at Montana at Loyola Marymount fell Classic (Cox Arena) Illinois State Chattanooga at Portland State Lady Tiger Classic (Columbia, Mo.) vs. Alcorn State at Missouri at San José State Cal State Fullerton California Northern Arizona at Cal Poly at Texas A&M-CC Brigham Young* Utah* at Air Force* at New Mexico* UNIV* Wyoming* Colorado State*	L L W L W W U W W W W U L W U L	59-69 88-59 59-74 53-50 60-43 69-89 54-59 84-47 63-49 58-50 73-63 67-59 63-61 47-56 50-49 66-86 41-82 58-50 54-55
Overall Conference Head C N.18 N.21 Pacific E N.24 N.25 N.28 Unilevel D.1 D.2 D.6 D.18 D.22 D.30 J.2 J.7 J.11 J.13 J.18 J.20 J.27 E.1	l record: 13-15 ence record: 5-9 (Mountain West oach: Barb Smith at Montana at Loyola Marymount fell Classic (Cox Arena) Illinois State Chattanooga at Portland State Lady Tiger Classic (Columbia, Mo.) vs. Alcorn State at Missouri at San José State Cal State Fullerton California Northern Arizona at Cal Poly at Texas A&M-CC Brigham Young* Utah* at Air Force* at New Mexico* UNILV* Wyoming*	L L W L W W L L W W W W U L W	59-69 88-59 59-74 53-50 60-43 69-89 54-59 84-47 63-49 58-50 73-63 67-59 63-61 47-56 50-49 66-86 41-82 58-50



Jamey Cox drained 249 three-pointers during her four-year stay from 1999-2003.

M.3	at Wyoming*	L	59-73
MW To	ournament (Las Vegas, Nev.)		
M.7	vs. New Mexico	L	49-55

2001-02 Overall record: 10-18 Conference record: 2-12 (Mountain West) **Head Coach: Barb Smith**

neuu v	Coucii. Dui b Sillilli		
N.16	Cal Poly	W	63-54
N.18	at California	L	60-74
N.23	UC San Diego	L	59-63
N.25	Navy	W	73-69
Cook Cl	hildren's Hoops Classic (Ft. Worth, i	Texas)	
D.1	vs. Prairie View A&M	W	68-46
D.2	at TCU	L	49-75
D.6	San José State	L	62-65
D.16	Sacramento State	W	72-51
D.20	at UMKC	W	52-51
D.22	at Creighton	L	55-66
D.28	Radford	W	89-42
J.30	Detroit	W	70-56
J.5	Portland State	W	73-51
J.12	at UNLV*	L	55-67
J.17	at Colorado State*	L	49-58
J.19	at Wyoming*	L	51-86
J.23	New Mexico*	L	49-58
J.26	Air Force*	W	58-50
J.31	at Brigham Young*	L	41-67
F.2	at Utah*	L	59-75
F.9	UNLV*	L	49-57
F.14	Wyoming*	L	43-53
F.16	Colorado State*	L	60-69
F.21	at Air Force*	W	83-79
F.23	at New Mexico*	L	53-63
F.28	Utah*	L	45-47
M.2	Brigham Young*	L	56-72
MW Tou	ırnament (Las Vegas, Nev.)		
M.6	vs. New Mexico	L	52-65

New Mexico*

at Colorado State*

Air Force*

at UNLV *

W

W

L

56-53

57-30

67-68

67-81



											Ш,
2002-0	3			<u>F. 21</u>	at Wyoming*	L	46-71	<u>J. 18</u>	TCU*	L	60-77
Overall	record: 9-18			F. 26	Air Force* (Peterson Gym)	W	52-50	<u>J. 21</u>	at Brigham Young*	L	39-64
Confere	ence record: 3-11 (Mountain V	Nest)		F. 28	New Mexico* (Peterson Gym)	L	44-47	J. 25	at New Mexico*	L	45-76
Head C	oach: Jim Tomey			M. 4	at Brigham Young*	L	45-56	J. 28	Wyoming*	L	53-64
N.22	Centenary	W	75-58	M. 6	at Utah*	L	51-63	F. 4	Colorado State*	L	55-68
N.25	at Saint Mary's	L	47-60	MW Tou	rnament (Denver, Colo.)			F. 8	at Air Force*	L	45-74
	tate Classic (Fresno, Calif.)			M. 10	vs. Utah	L	51-68	<u>F. 11</u>	at Utah*	L	43-78
N.29	vs. Murray State	W	59-54					F. 15	UNLV*	L	48-64
N.30	at Fresno State	L	49-59	2004-				F. 18	at TCU*	L	49-80
D.4	UC Irvine (OT)	L	58-61		l record: 8-20			F. 22	Brigham Young*	L	49-67
D.11	at San Diego	L	53-72	1	ence record: 2-12 (Mountain V	Vest)		F. 25	New Mexico*	L	48-75
D.19	American	W	62-45	1	oach: Jim Tomey			M. 2	at Wyoming*	L	45-78
D.22	Creighton (OT)	L L	72-79	N. 23	at San Diego	L	49-64	1	rnament (Denver, Colo.)		50.70
D.28	Cal State Northridge	W	75-54	N. 30	Cal State Stanislaus	W	80-65	M. 7	Colorado State	L	58-69
J.5	UMKC	W (ot)	56-52	D. 4	Northern Colorado	W	68-65	0007	\ -		
J.9	at Portland State	L w	55-59	D. 7	at Nevada	L	55-74	2006-0	· -		
J.11	at Sacramento State UNLV*	W I	77-68	D. 11	Washington St. (Peterson Gym)	L	50-55	1	record: 12-16 ence record: 5-11 (Mountain V	V4\	
J.18		L	49-50	D. 18	Cal State Fullerton	W	69-43	1		vest)	
J.23 J.25	Brigham Young* Utah*	L	46-61 44-59	D. 20 D. 22	UC Riverside at SMU	<u> </u>	53-65 36-80	N. 14	oach: Beth Burns Nevada	L	62-68
J.25 J.30	at New Mexico*	L L	44-59	D. 22 D. 28	at Kansas	<u> </u>	45-71	N. 14 N. 17	Nevada UC Davis	W W	59-52
J.30 F.1	at Air Force*	W	73-55	D. 20	Southern Utah	W	51-37	N. 17	at San Diego	L VV	46-76
F.6	Colorado State*	W	60-47	J. 4	Canisius	L VV	61-71	N. 22	at Utah Valley State	L	44-75
F.8	Wyoming*	L	52-66	J. 7	Eastern Washington	W	63-59	N. 24	at Southern Utah	W	55-52
F.15	at UNLV*	L	61-81	J. 15	UNLV*	W	76-60	D. 3	Wichita State (OT)	W	74-73
F.20	at Utah*	L	22-66	J. 20	at Colorado State*	L	50-63	D. 7	Cal Poly (OT)	W	70-68
F.22	at Brigham Young*	L	56-87	J. 22	at Wyoming*	L	43-69	D. 10	St. Mary's	W	62-57
F.27	Air Force*	W	69-57	J. 27	Air Force*	<u> </u>	44-48	D. 21	Pepperdine	W	64-53
M.1	New Mexico*		46-64	J. 29	New Mexico*	Ĺ	53-72		go Surf 'N Slam (Cox Arena)		01-33
M.5	at Wyoming*	Ĺ	43-60	F. 3	at Brigham Young*	L	49-62	D. 28	Brown	W	63-52
M.7	at Colorado State*	L	49-81	F. 5	at Utah*	L	52-65	D. 30	No. 17/16 George Washington	L	42-76
	nament (Las Vegas, Nev.)		.,	F. 10	Utah Valley State	W	91-45	J. 4	at Utah*		48-51
M.12	vs. New Mexico	L	49-54	F. 12	at UNLV*	L	54-77	J. 6	at UNLV*	L	54-71
				F. 17	Wyoming*	L	66-69	J. 14	Air Force*	W	60-51
2003-0	4			F. 19	Colorado State*	L	49-56	J. 17	at Wyoming*	L	47-71
Overall	record: 8-20			F. 24	at New Mexico*	L	58-78	J. 20	Colorado State*	W	75-66
Confere	nce record: 3-11 (Mountain V	Nest)		F. 26	at Air Force*	W	77-61	J. 25	Brigham Young*	L	49-54
Head C	oach: Jim Tomey			M. 3	Utah*	L	54-64	J. 28	at TCU*	L	57-83
N.21	Saint Mary's	L	47-52	M. 5	Brigham Young*	L	61-69	J. 31	at New Mexico*	L	46-76
N.24	Nevada	W	67-52	MW Tou	rnament (Denver, Colo.)			F. 3	Utah*	W	71-66
D.1	at Cal State Fullerton	W	73-50	M. 9	vs. New Mexico	L	52-81	F. 8	UNLV*	W	67-54
D. 2	at UC Irvine	W	51-40					F. 15	at Air Force*	L	52-60
D.6	at Cal State Northridge	L	52-71	2005-0				F. 18	Wyoming*	W	55-47
D.10	San Diego	L	60-65		l record: 3-24			F. 22	at Colorado State*	L	56-67
D.14	Southern Methodist	L	55-64	1	ence record: 0-16 (Mountain V	Vest)		F. 24	at Brigham Young*	L	41-65
D.20	Oral Roberts	L	54-63		oach: Beth Burns			F. 28	TCU*	L	61-78
D.22	at Washington State	W	63-56	N. 19	at Wichita State	L	79-91	M. 3	New Mexico*	L	48-67
•	zer Invitational (Birmingham, Ala.			N. 22	San Diego	L	57-67		rnament (Las Vegas, Nev.)		
D.29	vs. Tennessee-Martin	L	56-59	N. 26	at UC Riverside	L	66-71	M. 7	vs. Wyoming	L	44-56
D.30	vs. Brown	L	49-57	D. 3	at UC Davis	L	36-58	0007			
J.6	Santa Clara	L w	68-70	D. 10	at Pepperdine	L	56-70	2007-0			
J.9	Texas Pan-American	W	59-38	D. 16	Portland State	W	75-71	1	record: 18-13	4\	
J. 17	at UNLV*	<u> </u>	58-76	D. 20	Boise State	W	54-51	1	ence record: 7-9 (Mountain We	251)	
J. 22	Wyoming*	L W	60-71	D. 22	Pittsburgh	L	56-78		oach: Beth Burns	W	<i>[7 [</i> 1
<u>J. 24</u> J. 29	Colorado State* at New Mexico*	w L	58-55 42-76	D. 28	go Surf 'N Slam (Cox Arena) Loyola College	1	43-52	N. 11 N. 17	at Nevada at St. Mary's	W W	67-61 83-60
J. 29 J. 31	at New Mexico* at Air Force*	W	51-46	D. 20 D. 30	UC Davis	L W	43-52 59-45	N. 17 N. 20	Southern Utah	W	86-52
J. 31 F. 5	Utah*	I I	29-56	J. 5	at Colorado State*	w L	65-68		res Hotel Tournament (Los Angeles,		00-32
F. 7	Brigham Young*	L	50-82	J. 7	Air Force* (OT)	L	59-63	N. 23	vs. Indiana State	, <i>cam.,</i> 	68-75
F. 14	UNLY*	L	56-65	J. 11	Utah*	L	39-76	N. 24	vs. Jackson State	W	63-44
F. 19	at Colorado State*	L	56-65	J. 14	at UNLV*	L	54-71	N. 29	at Cal Poly	W	80-70
1. 17	ai colorado Jiulo	L	20-03	· 2. 17	ai VIILi		JT'T I	1 11. 47	ur cui i oiy	17	00-70

2008-09





Jené Morris was a two-time WBCA honorable mention All-American after leading the Aztecs to back-to-back NCAA tournament appearances in 2009 and 2010.

D. 2	Cal State Fullerton	W	76-45
D. 5	San Diego	W	58-53
D. 18	Navy	W	91-33
D. 21	No. 2/2 Connecticut	L	53-85
San Dieg	go Surf 'N Slam (Cox Arena)		
D. 28	Quinnipiac	L	59-78
D. 30	Western Michigan	W	77-72
J. 9	at TCU*	L	63-86
J. 12	New Mexico*	L	47-60
J. 16	at Utah*	L	62-74
J. 19	at No. 20/21 Wyoming*	L	49-65
J. 23	Brigham Young*	W	62-39
J. 26	at UNLV*	W	75-55
J. 30	Colorado State*	W	86-52
F. 6	at Air Force*	W	62-45
F. 9	TCU*	L	54-75
F. 13	at New Mexico*	L	54-63
F. 16	No. 19/20 Utah*	L	51-63
F. 20	Wyoming*	L	44-55
F. 23	at Brigham Young*	L	43-46
F. 27	UNLV*	W	68-50
M. 1	at Colorado State*	W	76-56
M. 8	Air Force*	W	64-34
MW Tou	rnament (Las Vegas, Nev.)		
M. 12	vs. Wyoming	W	66-54
M. 14	vs. TCU	W	69-67
M. 15	vs. New Mexico	L	59-62

N.14	Overal	l record: 24-8		
N.14 Northwestern State W 67-47 N.16	Confer	ence record: 13-3 (Mountain \	Nest)	
N.16	Head C	Coach: Beth Burns		
N.20	N.14	Northwestern State	W	67-47
N.25	N.16	at Long Beach State	W	67-69
Waikiki Beach Marriott Classic (Honolulu, Hawaii) N.28 at Hawaii' W 71-48 N.29 vs. Prairie View A&M W 58-53 N.30 vs. No. 25/22 lowa State L 71-87 D.4 UC Riverside W 54-52 D.11 Montana State W 85-70 D.21 Loyola Marymount W 85-70 San Diego Surf 'N Slam (Cox Arena) D.28 Sacramento State W 75-47 D.30 No. 4/4 Texas W 60-55 40-55 40-55 40-55 J.7 Air Force* W 79-28 40-55 40-55 40-55 40-55 40-55 40-55 40-55 40-55 40-55 40-55 40-55 40-55 40-55 40-55 40-55 40-55 40-55 40-55 40-55 40-55 40-55 40-55 40-55 40-55 40-55 40-55 40-55 40-55 40-55 40-55 40-55 40-55 40-55 40-55 40-55 40-55 <td>N.20</td> <td>at No. 1/1 Connecticut</td> <td>L</td> <td>55-99</td>	N.20	at No. 1/1 Connecticut	L	55-99
N.28 at Hawai'i W 71-48 N.29 vs. Prairie View A&M W 58-53 N.30 vs. No. 25/22 lowa State L 71-87 D.4 UC Riverside W 54-52 D.11 Montana State W 85-70 D.21 Loyola Marymount W 85-70 D.21 Loyola Marymount W 75-47 D.30 No. 4/4 Texas W 60-55 J.7 Air Force* W 79-28 J.11 at Utah* L 52-58 J.14 Wyoming* W 49-42 J.21 at No. 23 New Mexico* W 57-52 J.24 Brigham Young* W 56-36 J.28 at TCU* L 62-65 J.31 Colorado State* W 62-61 E-4 UNLV* W 83-58 E-7 at Air Force* W 55-37 E-11 Utah* W 55-49 E-15 at Wyoming* L 61-64 E-21 New Mexico* W 75-64 E-22 At Brigham Young* W 59-47 E-28 TCU* W 68-63 M.4 at Colorado State* W 68-63 M.4 at Colorado State* W 68-63 M.4 at Colorado State* W 68-63 M.7 at UNLV* W 68-63 M.4 at Colorado State* W 68-63 M.7 at UNLV* W 68-63 M.7 at UNLV* W 68-63 M.7 at UNLV* W 68-63 M.9 At Colorado State* W 68-64 M.7 at UNLV* W 68-63 M.9 At Colorado State* W 68-64 M.9 At Colorado State* W 68-63 M.10 At Colorado State* W 68-63 M.11 vs. Utah L 58-63 M.12 DePaul W 76-70 M.13 At UNLV W 71-63 M.14 vs. Utah L 58-63 MCAA Tournament (Cox Arena) M.21 DePaul W 76-70 M.23 No. 2/2 Stanford L 49-77 2009-10 Overall record: 23-11 Conference record: 10-6 (Mountain West) Head Coach: Beth Burns	N.25	at San Diego	L	60-63
N.29 vs. Prairie View A&M W 58-53 N.30 vs. No. 25/22 lowa State L 71-87 D.4 UC Riverside W 54-52 D.11 Montana State W 85-70 D.21 Loyola Marymount W 85-70 San Diego Surf 'N Slam (Cox Arena) D.28 Sacramento State W 75-47 D.30 No. 4/4 Texas W 60-55 J.7 Air Force* W 79-28 J.11 at Utah* L 52-58 J.14 Wyoming* W 49-42 J.21 at No. 23 New Mexico* W 57-52 J.24 Brigham Young* W 56-36 J.28 at TCU* L 62-65 J.31 Colorado State* W 62-61 E.7 at Air Force* W 55-37 E.7 at Air Force* W 55-37 E.11 Utah* W 55-49 E.15 at Wyoming* L 61-64 E.21 New Mexico* W	Waikiki	Beach Marriott Classic (Honolulu, F	ławaii)	
N.30	N.28	at Hawai'i	W	71-48
D.4 UC Riverside W 54-52 D.11 Montana State W 85-70 D.21 Loyola Marymount W 85-70 D.28 Sacramento State W 75-47 D.30 No. 4/4 Texas W 60-55 J.7 Air Force* W 79-28 J.11 at Utah* L 52-58 J.14 Wyoming* W 49-42 J.21 at No. 23 New Mexico* W 57-52 J.24 Brigham Young* W 62-61 J.31 Colorado State* W 62-61 E-4 UNLV* W 83-58 E-7 at Air Force* W 55-37 E-11 Utah* W 55-49 E-15 at Wyoming* L 61-64 E-21 New Mexico* W 75-64 E-22 At Brigham Young* W 68-63 M.4 at Colorado State* W 68-63 M.4 at Colorado State* W 68-63 M.7 at UNLV* W 68-63 M.4 at Colorado State* W 68-63 M.7 at UNLV* W 68-63 M.9 At Colorado State* W 68-64 M.9 At Colorado State W 68-65 M.13 at UNLV W 71-63 M.14 vs. Utah L 58-63 NCAA Tournament (Cas Vegas, Nev.) M.13 at UNLV W 71-63 M.21 DePaul W 76-70 M.23 No. 2/2 Stanford L 49-77 2009-10 Overall record: 23-11 Conference record: 10-6 (Mountain West) Head Coach: Beth Burns	N.29	vs. Prairie View A&M	W	58-53
D.11 Montana State W 85-70 D.21 Loyola Marymount W 85-70 San Diego Surf 'N Slam (Cox Arena) D.28 Sacramento State W 75-47 D.30 No. 4/4 Texas W 60-55 J.7 Air Force* W 79-28 J.11 at Utah* L 52-58 J.14 Wyoming* W 49-42 J.21 at No. 23 New Mexico* W 57-52 J.24 Brigham Young* W 56-36 J.28 at TCU* L 62-65 J.31 Colorado State* W 62-61 F.4 UNLV* W 83-58 F.7 at Air Force* W 55-37 F.11 Utah* W 55-49 F.15 at Wyoming* L 61-64 F.21 New Mexico* W 75-64 F.22 at Brigham Young* W 68-63 M.4 at Colorado State* W 68-63 M.4 at Colorado State* W 68-63 M.7 at UNLV* W 68-63 M.7 at UNLV W 71-63 M.13 at UNLV W 71-63 M.14 vs. Utah L 58-63 NCAA Tournament (Cox Arena) M.21 DePaul W 76-70 M.23 No. 2/2 Stanford L 49-77 2009-10 Overall record: 23-11 Conference record: 10-6 (Mountain West) Head Coach: Beth Burns	N.30	vs. No. 25/22 Iowa State	L	71-87
D.21 Loyola Marymount W 85-70	D.4	UC Riverside	W	54-52
D.28 Sacramento State W 75-47	D.11	Montana State	W	85-70
D.28 Sacramento State W 75-47	D.21	Loyola Marymount	W	85-70
D.28	San Die	go Surf 'N Slam (Cox Arena)		
J.1	D.28	Sacramento State	W	75-47
1.11	D.30	No. 4/4 Texas	W	60-55
1.11	J.7	Air Force*	W	79-28
3.21	J.11	at Utah*	L	
1.24 Brigham Young* W 56-36 1.28 at TCU* L 62-65 1.31 Colorado State* W 62-61 1.4 UNLV* W 83-58 1.7 at Air Force* W 55-37 1.1 Utah* W 55-49 1.5 at Wyoming* L 61-64 1.21 New Mexico* W 75-64 1.22 at Brigham Young* W 59-47 1.28 TCU* W 68-63 1.4 at Colorado State* W 68-66 1.5 M.4 at Colorado State* W 61-55 1.6 M.7 at UNLV* W 61-55 1.7 MW Tournament (Las Vegas, Nev.) 1.13 at UNLV W 71-63 1.14 vs. Utah L 58-63 1.15 NCAA Tournament (Cox Arena) 1.16 M.21 DePaul W 76-70 1.17 M.23 No. 2/2 Stanford L 49-77 1.18 Verall record: 23-11 1.19 Conference record: 10-6 (Mountain West) 1.19 Head Coach: Beth Burns	J.14	Wyoming*	W	49-42
1.24 Brigham Young* W 56-36 1.28 at TCU* L 62-65 1.31 Colorado State* W 62-61 1.4 UNLV* W 83-58 1.7 at Air Force* W 55-37 1.1 Utah* W 55-49 1.5 at Wyoming* L 61-64 1.21 New Mexico* W 75-64 1.22 at Brigham Young* W 59-47 1.28 TCU* W 68-63 1.4 at Colorado State* W 68-66 1.5 M.4 at Colorado State* W 61-55 1.6 M.7 at UNLV* W 61-55 1.7 MW Tournament (Las Vegas, Nev.) 1.13 at UNLV W 71-63 1.14 vs. Utah L 58-63 1.15 NCAA Tournament (Cox Arena) 1.16 M.21 DePaul W 76-70 1.17 M.23 No. 2/2 Stanford L 49-77 1.18 Verall record: 23-11 1.19 Conference record: 10-6 (Mountain West) 1.19 Head Coach: Beth Burns	J.21	at No. 23 New Mexico*	W	57-52
1.28			W	56-36
F.4 UNLV* W 83-58 E.7 at Air Force* W 55-37 E.11 Utah* W 55-49 E.15 at Wyoming* L 61-64 E.21 New Mexico* W 75-64 E.25 at Brigham Young* W 59-47 E.28 TCU* W 68-63 M.4 at Colorado State* W 68-66 M.7 at UNLV* W 61-55 MW Tournament (Las Vegas, Nev.) W 71-63 M.13 at UNLV W 71-63 M.14 vs. Utah L 58-63 NCAA Tournament (Cox Arena) W 76-70 M.21 DePaul W 76-70 M.23 No. 2/2 Stanford L 49-77 2009-10 Overall record: 23-11 Conference record: 10-6 (Mountain West) Head Coach: Beth Burns	J.28	at TCU*	L	
E.7 at Air Force* W 55-37 E.11 Utah* W 55-49 E.15 at Wyoming* L 61-64 E.21 New Mexico* W 75-64 E.25 at Brigham Young* W 59-47 E.28 TCU* W 68-63 M.4 at Colorado State* W 68-66 M.7 at UNLV* W 61-55 MW Tournament (Las Vegas, Nev.) M.13 at UNLV W 71-63 M.14 vs. Utah L 58-63 NCAA Tournament (Cox Arena) M.21 DePaul W 76-70 M.23 No. 2/2 Stanford L 49-77 2009-10 Overall record: 23-11 Conference record: 10-6 (Mountain West) Head Coach: Beth Burns	J.31	Colorado State*	W	62-61
E.7 at Air Force* W 55-37 E.11 Utah* W 55-49 E.15 at Wyoming* L 61-64 E.21 New Mexico* W 75-64 E.25 at Brigham Young* W 59-47 E.28 TCU* W 68-63 M.4 at Colorado State* W 68-66 M.7 at UNLV* W 61-55 MW Tournament (Las Vegas, Nev.) M.13 at UNLV W 71-63 M.14 vs. Utah L 58-63 NCAA Tournament (Cox Arena) M.21 DePaul W 76-70 M.23 No. 2/2 Stanford L 49-77 2009-10 Overall record: 23-11 Conference record: 10-6 (Mountain West) Head Coach: Beth Burns			W	
E.15 at Wyoming* L 61-64 E.21 New Mexico* W 75-64 E.25 at Brigham Young* W 59-47 E.28 TCU* W 68-63 M.4 at Colorado State* W 68-66 M.7 at UNLV* W 61-55 MW Tournament (Las Vegas, Nev.) M.13 at UNLV W 71-63 M.14 vs. Utah L 58-63 NCAA Tournament (Cox Arena) M.21 DePaul W 76-70 M.23 No. 2/2 Stanford L 49-77 2009-10 Overall record: 23-11 Conference record: 10-6 (Mountain West) Head Coach: Beth Burns	F.7	at Air Force*	W	55-37
E.21 New Mexico* W 75-64 E.25 at Brigham Young* W 59-47 E.28 TCU* W 68-63 M.4 at Colorado State* W 68-66 M.7 at UNLV* W 61-55 MW Tournament (Las Vegas, Nev.) W 71-63 M.13 at UNLV W 71-63 M.14 vs. Utah L 58-63 NCAA Tournament (Cox Arena) W 76-70 M.21 DePaul W 76-70 M.23 No. 2/2 Stanford L 49-77 2009-10 Overall record: 23-11 Conference record: 10-6 (Mountain West) Head Coach: Beth Burns	E.11	Utah*	W	55-49
E.25 at Brigham Young* W 59-47 E.28 TCU* W 68-63 M.4 at Colorado State* W 68-66 M.7 at UNLV* W 61-55 MW Tournament (Las Vegas, Nev.) W 71-63 M.13 at UNLV W 71-63 M.14 vs. Utah L 58-63 NCAA Tournament (Cox Arena) W 76-70 M.21 DePaul W 76-70 M.23 No. 2/2 Stanford L 49-77 2009-10 Overall record: 23-11 Conference record: 10-6 (Mountain West) Head Coach: Beth Burns	F.15	at Wyoming*	L	61-64
E.25 at Brigham Young* W 59-47 E.28 TCU* W 68-63 M.4 at Colorado State* W 68-66 M.7 at UNLV* W 61-55 MW Tournament (Las Vegas, Nev.) W 71-63 M.13 at UNLV W 71-63 M.14 vs. Utah L 58-63 NCAA Tournament (Cox Arena) W 76-70 M.21 DePaul W 76-70 M.23 No. 2/2 Stanford L 49-77 2009-10 Overall record: 23-11 Conference record: 10-6 (Mountain West) Head Coach: Beth Burns	F.21	New Mexico*	W	75-64
Number N		at Brigham Young*	W	59-47
M.7 at UNLV* W 61-55 MW Tournament (Las Vegas, Nev.) M.13 at UNLV W 71-63 M.14 vs. Utah L 58-63 NCAA Tournament (Cox Arena) M.21 DePaul W 76-70 M.23 No. 2/2 Stanford L 49-77 2009-10 Overall record: 23-11 Conference record: 10-6 (Mountain West) Head Coach: Beth Burns	F.28	•	W	68-63
MW Tournament (Las Vegas, Nev.) M.13 at UNLV W 71-63 M.14 vs. Utah L 58-63 NCAA Tournament (Cox Arena) M.21 DePaul W 76-70 M.23 No. 2/2 Stanford L 49-77 2009-10 Overall record: 23-11 Conference record: 10-6 (Mountain West) Head Coach: Beth Burns	M.4	at Colorado State*	W	68-66
MW Tournament (Las Vegas, Nev.) M.13 at UNLV W 71-63 M.14 vs. Utah L 58-63 NCAA Tournament (Cox Arena) M.21 DePaul W 76-70 M.23 No. 2/2 Stanford L 49-77 2009-10 Overall record: 23-11 Conference record: 10-6 (Mountain West) Head Coach: Beth Burns	M.7	at UNLV*	W	61-55
M.13 at UNLV W 71-63 M.14 vs. Utah L 58-63 NCAA Tournament (Cox Arena) M.21 DePaul W 76-70 M.23 No. 2/2 Stanford L 49-77 2009-10 Overall record: 23-11 Conference record: 10-6 (Mountain West) Head Coach: Beth Burns				
NCAA Tournament (Cox Arena) M.21 DePaul W 76-70 M.23 No. 2/2 Stanford L 49-77 2009-10 Overall record: 23-11 Conference record: 10-6 (Mountain West) Head Coach: Beth Burns		• •	W	71-63
NCAA Tournament (Cox Arena) M.21 DePaul W 76-70 M.23 No. 2/2 Stanford L 49-77 2009-10 Overall record: 23-11 Conference record: 10-6 (Mountain West) Head Coach: Beth Burns	M.14	vs. Utah	L	58-63
M.23 No. 2/2 Stanford L 49-77 2009-10 Overall record: 23-11 Conference record: 10-6 (Mountain West) Head Coach: Beth Burns	NCAA To			
M.23 No. 2/2 Stanford L 49-77 2009-10 Overall record: 23-11 Conference record: 10-6 (Mountain West) Head Coach: Beth Burns	M.21	DePaul	W	76-70
2009-10 Overall record: 23-11 Conference record: 10-6 (Mountain West) Head Coach: Beth Burns				
Overall record: 23-11 Conference record: 10-6 (Mountain West) Head Coach: Beth Burns				
Conference record: 10-6 (Mountain West) Head Coach: Beth Burns	2009-	10		
Conference record: 10-6 (Mountain West) Head Coach: Beth Burns				
Head Coach: Beth Burns			Nest)	
N.13 at UC Irvine W 64-42				
			W	64-47
N.17 San Diego W 79-42				
JHG Jam (Viejas Arena)		•		

N.13	at UC Irvine	W	64-42	
N.17	San Diego	W	79-42	
JHG Jam	(Viejas Arena)			
N.21	Arizona	W	57-38	
U.S. Virgir	ı Islands Paradise Jam (Charlotte Amalie, S	t. Thomas)		
N.26	vs. No. 5/6 Notre Dame	L	79-84	
N.27	vs. No. 20/17 Oklahoma	L	48-87	
N.28	vs. South Carolina	L	55-58	
D.4	at UC Riverside	W	66-59	
D.8	Pepperdine (OT)	L	61-62	
D.11	Long Beach State	W	67-62	
D.21	at Loyola Marymount	W	75-54	
San Diego Surf 'N Slam (Viejas Arena)				
D.28	Wake Forest	W	63-62	
D.30	Auburn	W	66-55	
J.6	at New Mexico*	W	61-39	

J.9	Wyoming*	W	65-50
J.13	UNLV*	W	70-41
J.16	at No. 22/rv TCU*	L	63-80
J.20	Utah*	W	51-42
J.23	at Brigham Young*	L	63-73
J.30	Colorado State*	W	59-38
F.3	at Air Force*	W	68-48
F.6	New Mexico*	L	58-65
F.10	at Wyoming*	L	51-63
F. 13	at UNLV*	L	59-66
F.16	No. 23/25 TCU*	W	84-61
F.21	at Utah*	L	55-73
F.24	Brigham Young*	W	73-71
M.3	at Colorado State*	W	73-54
M.6	Air Force*	W	87-52
MW Tou	rnament (Las Vegas, Nev.)		
M.10	vs. Wyoming	W	60-51
M.12	vs. Brigham Young	W	77-47
M.13	vs. Utah (OT)	W	70-60
NCAA Fi	irst & Second Rounds (Austin, Texas)		
M.21	at No. 17/20 Texas	W	74-63
M.23	vs. No. 10/10 West Virginia	W	64-55
NCAA M	lemphis Regional (Memphis, Tenn.)		
M.27	vs. No. 6/6 Duke	L	58-66

2010-11

Overall record: 12-17

Conference record: 6-10 (Mountain West)

Head Coach: Beth Burns

N.12	at No. 16/15 UCLA	L	48-55
N.17	Cal State Bakersfield	L	62-73
N.23	UC Irvine	L	66-68
Nugget	Classic (Reno, Nev.)		
N 26	vs Minnesota	W	61-59



Quenese Davis (2007-10) is the Aztecs' career leader with 670 assists and ranks eighth on the school's all-time list with 1,370 points.



N.27	at Nevada	L	61-63	
N.30	at San Diego (OT)	W	72-63	
D.7	at Pepperdine	W	75-61	
Women	of Troy Basketball Classic (Los Ang	eles, Calif.)		
D.18	vs. Dayton	W	74-62	
D.19	at USC	L	64-74	
D.21	Washington State	W	66-57	
San Die	go Surf 'N Slam (Viejas Arena)			
D.28	Texas-San Antonio	W	72-52	
D.30	Texas A&M	L	52-96	
J.5	TCU*	L	47-49	
J.8	Utah* (OT)	L	67-70	
J.11	at UNLV*	W	55-52	
J.15	New Mexico*	W	56-53	
J.19	at Air Force*	L	58-61	
J.26	Brigham Young*	L	55-66	
J.29	at Wyoming*	L	51-59	
F.2	Colorado State*	L	51-56	
F.5	at TCU	L	52-63	
F.9	at Utah*	W	50-49	
F.12	UNLV*	W	77-60	
F.15	at New Mexico	W	50-44	
F.19	Air Force*	W	68-50	
F.26	at Brigham Young*	L	52-56	
M.2	Wyoming*	L	50-63	
M.5	at Colorado State*	L	51-66	
MW Tournament (Las Vegas, Nev.)				
M.8	vs. New Mexico	L	57-65	

	SAN DIERO	
	STATE	Page 1
ANA	1. 4.	

Gabrielle Clark helped the Aztecs capture two straight MW regular-season titles in 2012-13 and earned a spot on the league's all-defensive team as a senior.

2011-1	-		
	record: 25-7		
	ence record: 12-2 (Mountain We	st)	
	oach: Beth Burns		
N.14		W	86-43
	Wahine Classic (Honolulu, Hawaii)		
N.18	vs. No. 18/18 DePaul	W	79-84
N.19	at Hawai'i	W	71-44
N.20	vs. Portland	L	58-59
N.26	Washington	W	63-51
N.30	at UCLA	L	71-78
D.2	at Washington State	L	50-65
D.8	San Diego	L	45-56
D.16	at UC Irvine	W	76-57
D.21	Cal Poly	W	79-78
San Die	go Surf 'N Slam (Viejas Arena)		
D.28	UNC Greensboro	W	47-36
D.30	Penn	W	51-37
J.4	Longwood	W	79-37
J.7	Cal State Bakersfield	W	74-60
<u>J.11</u>	TCU*	W	61-46
J.14	at UNLV* (OT)	W	66-62
J.18	New Mexico*	W	77-47
J.21	at Air Force*	W	75-62
J.24	Wyoming*	W	56-45
J.28	Colorado State*	W	66-57
F.1	at Boise State*	W	69-59
F.4	at TCU*	L	39-58
E.11	UNLV*	W	77-64
F.15	at New Mexico*	W	57-44
F.18	Air Force*	W	59-46
F.21	at Wyoming*	W	68-55
F.25	at Colorado State*	L	61-65
F.29	Boise State*	W	58-41
MW Tou	rnament (Las Vegas, Nev.)		
M.7	vs. Air Force	W	68-58
M.9	vs. Wyoming	W	73-55
M.10	vs. New Mexico	W	57-43
NCAA Fi	rst Round (Baton Rouge, La.)		
M.18	at LSU	L	56-64
2012-	13		
Overal	record: 27-7		

l	Confer	ence record: 15-1 (Mountain V	Vest)	
l	Head (Coach: Beth Burns		
l	N.10	at UCLA	L	52-60
l	N.14	UC Irvine	W	63-53
l	N.18	Cal State Dominiguez Hills	W	66-30
l	Omni H	otels Classic (Boulder, Colo.)		
l	N.23	vs. Auburn	W	78-57
l	N.24	at Colorado	L	53-67
l	N.30	USC	W	80-46
l	D.5	at Washington	L	58-59
l	D.8	at San Diego	W	58-54
l	D.16	at Cal Poly	W	73-57
l	D.19	Fresno Pacific	W	90-4
l	San Die	go Surf 'N Slam (Viejas Arena)		
l	D.28	SMU	W	88-72
l	D.30	No. 14/13 Oklahoma State	L	72-80
l	J.2	Savannah State	W	72-5

J.9

Fresno State*

J.13	at Colorado State*	W	48-44
J.16	at UNLV*	W	74-60
J.19	Wyoming*	W	66-43
J.23	Nevada*	W	69-57
J.26	at New Mexico*	W	63-39
F.2	Air Force*	W	68-46
F.6	at Boise State*	W	64-40
F.9	at Fresno State*	W	74-49
F.13	Colorado State*	W	60-44
F.17	UNLV*	W	86-50
F.20	at Wyoming*	W	57-51
F.23	at Nevada*	W	58-45
F.27	New Mexico*	W	72-44
M.6	at Air Force*	W	73-55
M.9	Boise State*	W	86-45
	rnament (Las Vegas, Nev.)		00 13
M.14	vs. Nevada	W	67-39
M.15	vs. New Mexico	W	67-39
M.16	vs. Fresno State	L"	70-76
	rst Round (Viejas Arena)	L	70-70
	UC Santa Barbara	W	/0.4/
M.20		VV	69-46
	econd Round (Provo, Utah)		50.70
M.23	at Brigham Young	L	58-69
2013-			
	l record: 13-17		
	ence record: 9-9 (Mountain We	est)	
	Coach: Stacie Terry		
N.10	at Sacramento State	L	89-93
N.13	at USC	L	61-65
N.18	San Diego	L	45-48
N.23	No. 19/14 South Carolina	L	54-88
N.30	at UC Santa Barbara	W	71-67
D.3	at No. 23/20 Texas A&M	L	35-72
D.15	UCLA	L	55-56
D.19	Miami (OH)	W	75-64
San Die	go Surf 'N Slam (Viejas Arena)		
D.28	UC Riverside	W	58-57
D.30	North Carolina State	L	67-84
J.2	Colorado State*	L	61-64
J.8	at Boise State*	L	64-73
J.11	Air Force*	W	72-39
J.15	at Fresno State*	W	70-69
J.18	at UNLV*	L	59-74
J.22	San José State*	W	88-65
J.25	Utah State*	W	88-72
F.1	at Colorado State*	L	48-95
F.5	Boise State*	W	75-65
F.8	at Nevada*	<u>"</u>	
	Wyoming*	L	65-84
F.12			60-69
F.15	at Air Force*	W	77-66
F.19	at Utah State*	L	69-79
F.22	New Mexico*	W	53-48
F.26	at San José State*	W	77-63
M.1	Fresno State*	L	63-67
M.4	UNLV*	W	64-63
M.7	at New Mexico	L	6-62
MW Tou	rnament (Las Vegas, Nev.)		
M 10	А: Г	\A/	/2 [/

J.13

at Colorado State*

72-80

M.11

vs. Air Force

vs. Nevada

63-56

48-53

<u>J.23</u>

at Utah State*

YEAR-BY-YEAR RESULTS



2014-15 Overall record: 12-19 Conference record: 8-10 (Mountain West) Head Coach: Stacie Terry			
N.14	Sacramento State	W	99-91
N.16	Long Beach State	L	62-74
N.21	at Furman		43-60
N.23	at No. 2/3 South Carolina		38-89
	n Shootout (Guaynabo, Puerto Rico)		
N.27	vs. Idaho State	W	68-53
N.29	vs. Michigan	Ĺ	50-70
D.7	UC Santa Barbara	W	64-58
D.9	at San Diego		44-66
D.18	Washington	L	48-69
D.20	Cal State Northridge	L	54-65
D.23	at UC Riverside	L	54-64
D.31	at Air Force*	W	74-65
J.3	Fresno State*	L	44-56
J.7	at New Mexico*		53-62
J.14	Wyoming*	W	57-54
J.17	at UNLY*	L	47-64
J.21	Air Force*	W	70-47
J.24	Colorado State*	L	36-49
J.28	at Fresno State*	L	50-57
J.31	at Utah State*	W	70-59
F.4	Nevada*	W	57-49
F.7	Boise State*	W	57-40
E.11	at Wyoming*	L	66-74
F.14	at Colorado State*		42-65
F.18	New Mexico*	 L	47-63
F.21	San José State*	W	71-61
F.28	at Boise State*	L	58-64
M.3	UNLV*	W	76-61
M.6	at Nevada	L	44-50
MW Tou	rnament (Las Vegas, Nev.)		
M. 9	vs. Nevada	W	70-48
M. 10	vs. New Mexico	L	56-57
Confere Head C N.13 N.16 N.19	I record: 12-19 ence record: 6-12 (Mountain W toach: Stacie Terry at Long Beach State UC Riverside UC Davis	L L	54-74 68-85 54-65
N.23	at Washington	L	51-80
S <i>USU II</i> N.27	nanksgiving Classic (Viejas Arena) North Dakota State	W	64-54
N.27 N.29	Wisconsin	W	63-57
D.3	San Diego	vv L	53-60
<u>υ.ა</u> D.7	at CSUN	<u> </u>	
D.10			65-92
D.10	at Loyola Marymount Cal State Fullerton	W W	43-54
D.19 D.21	San Diego Christian	W W	60-25
D.30	at Wyoming*	W	84-77
<u>р.зо</u> J.2	Utah State*	w L	36-55
J.2 J.6	at San José State*	<u> </u>	73-78
J.13	Colorado State*	<u> </u>	57-60
J.13 J.16	Roise State*	<u> </u>	45-75
J.10 J.20	at Fresno State*	<u> </u>	43-73
J. ZU	ui (16310 Jiule	L	47-34

J.27	Nevada*	L	64-70
J.30	UNLV*	L	41-55
F.3	at Colorado State*	L	54-70
F.6	at New Mexico*	W	51-46
F.10	Fresno State*	W	65-54
F.13	at Air Force*	W	69-66
F.20	San José State*	W	87-70
F.24	Wyoming*	W	53-40
F.27	at Boise State*	L	63-68
M.1	New Mexico*	L	45-64
M.4	at UNLV*	ī	51-62
	ırnament (Las Vegas, Nev.)		<u> </u>
M.7	vs. Wyoming	W	62-44
M.8	vs. No. 22/23 Colorado State	Ľ	41-53
M.U	vs. No. 22/ 23 Colorado Sidio		T1-73
001/			
2016-	==		
	ll record: 11-19		
	ence record: 6-12 (Mountain We	st)	
	Coach: Stacie Terry		
N.11		L	44-72
<u>N.14</u>		W	80-70
<u>N.17</u>	at San Diego	L	53-91
N.20	Loyola Marymount	L	53-60
Seton H	Iall Tournament (South Orange, N.J.)		
N.26	vs. UT Arlington	L	58-64
N.27	vs. Central Connecticut	W	80-62
D.2	at UC Davis	L	55-75
D.9	Michigan	L	57-92
D.11	UC Santa Barbara	W	84-70
D.22	at Cal State Fullerton	W	71-61
D.28	Biola	W	63-48
D.31	at New Mexico*	L	42-85
J.4	Nevada*	W	83-78
<u>J.7</u>	Boise State*	W	84-77
<u>J.11</u>	at San José State*	L	81-80
J.14	at Utah State*	L	47-53
J.18	UNLV*	W	87-68
J.25	Air Force*	L	59-62
J.28	at Colorado State*	L	43-60
F.1	at Wyoming*	L	
F.4	Fresno State*	L	
		L	
	at Nevada*	L	65-88
	Utah State*	W	66-59
F.18	at UNLV*		62-80
F.22	at Fresno State*	Ĺ	50-59
F.25	Colorado State*	Ĺ	46-80
F.28	at Air Force*	W	64-51
M.3	New Mexico*	W	63-51
	ırnament (Las Vegas, Nev.)	VV	03-31
	vs. San José State		58-76
M.0	vs. san Jose State	L	58-76
0017	10		
2017-			
	ll record: 11-19		
	ence record: 5-13 (Mountain We	st)	
	Coach: Stacie Terry		
	Cal State LA (exh.)		W, 71-50
	Presbyterian Presbyterian		W, 77-50
<u>Nov. 14</u>			W, 58-55
Nov 18	Cal State Fullerton		W 50_58

Nov. 24	vs. Central Michigan (OT)	L, 76-85
Nov. 25	vs. Tulane	L, 46-80
Nov. 29	San Diego	W, 77-76
Dec. 3	at Arizona	W, 78-67
Dec. 8	UC Irvine	L, 65-67
Dec. 10	Hope International	W, 92-68
Dec. 14	Santa Clara	L, 34-48
Dec. 22	at UC Santa Barbara	L, 64-77
Dec. 28	Wyoming*	W, 68-62
Dec. 30	at Utah State*	L, 58-62
Jan. 3	Colorado State*	L, 63-65
<u>Jan. 10</u>	at San José State*	W, 75-65
<u>Jan. 13</u>	Boise State*	L, 70-86
<u>Jan. 17</u>	at Fresno State*	L, 53-64
<u>Jan. 20</u>	New Mexico*	W, 97-89
<u>Jan. 24</u>	at Colorado State*	L, 43-72
<u>Jan. 27</u>	UNLV*	L, 64-75
Feb. 3	at Air Force*	L, 51-61
Feb. 7	Fresno State*	L, 60-66
Feb. 10	Nevada*	W, 75-72
Feb. 14	at Wyoming*	L, 50-70
Feb. 17	at UNLV* (OT)	L, 67-73
Feb. 21	Air Force*	L, 48-56
Feb. 24	San José State*	W, 85-78
Feb. 27	at Boise State*	L, 53-64
March 2	at Nevada*	L, 72-84
MW Tourname	ent (Las Vegas, Nev.)	
March 5	Nevada (OT)	L, 84-95

Nov. 18

59-72

Cal State Fullerton

Junkanoo Jam (Bimini, Bahamas)

W, 59-58

ALL-TIME SERIES RECORDS



Opponent	w	L	Pct.	Pts. SDSU	Pts. Opp.	SDSU Avg.	Opp Avg.
Air Force	34	9	.791	2,808	2,290	Avg. 65.3	Avg. 53.3
Alabama Alabama State	<u> </u>	0	1.000 1.000	79 82	<u>76</u> 64	79.0 82.0	76.0 64.0
Alaska Anchorage	- i	0	1.000	70	40	70.0	40.0
Alcorn State	i	1	.500	108	110	54.0	55.0
American	1	0	1.000	62	45	62.0	45.0
Arizona Arizona State	14 10	4 8	.777 .556	1,230 1,290	1,052 1,219	68.3 71.1	58.4 67.7
Arkansas-Pine Bluff	10	0	1.000	86	43	86.0	43.0
Army	i	0	1.000	71	53	71.0	53.0
Auburn	2	<u>0</u>	1.000	144	112	72.0	56.0
<u>Baylor</u> Biola	<u>1</u> 4	<u>0</u> 3	1.000 .571	85 495	40 406	85.0 70.7	40.0 58.0
Bishop's University	1	0	1.000		47		47.0
Boisė State	8	Ğ	.571	55 850	877	55.0 60.7	62.6
Boston College	. 0	1	.000	56	86	56.0	86.0
Brigham Young Brown	14 1	29 1	.326 .500	2,567 112	2,795 109	59.7 56.0	65.0 54.5
Cal Baptost	Ó	0	.300	112	107	30.0	34.3
Cal Poly Pomona	8	11	.421	1,192	1,294	62.7	68.1
Cal Poly	9	2	.818	739	642	67.2	58.4
California CSU Bakersfield	4	2 1	.667 .500	424 136	406 133	70.6 68.0	67.7 66.5
Cal State Dominguez Hills	2	0	1.000	131	63	65.5	31.5
Cal State Fullerton	22	17	.564	2,569	2,500	65.9	64.1
Cal State L.A.	3	2	.600	324	288	64.8	57.6
CSUN	10	3	.769	931	748	71.6	57.5
<u>Canisius</u> Centenary	0 1	1 0	.000 1.000	61 75	<u>71</u> 58	61.0 75.0	71.0 58.0
Central Connecticut	1	0	1.000	80	62	80.0	62.0
Central Michigan	i	ĭ	.500	157	130	78.5	65.0
Chattanooga	0		.000	59	74	59.0	74.0
Chico State	<u> </u>	<u> </u>	.000	53 45	62 62	53.0	62.0 62.0
Clemson Colorado	<u>U</u> 1	2	.333	45 175	202	45.0 58.3	67.3
Colorado State	27	29	.482	3,371	3,391	60.2	60.6
Connecticut	1	2	.333	177	248	61.0	82.7
Creighton	0	8	.000	568	642	71.0	80.3
Dayton DePaul	1 2	0	1.000 1.000	74 158	62 144	74.0 79.0	62.0 72.0
Detroit	2	1	.667	195	171	65.0	57.0
Duke	0	ż	.000	126	148	63.0	74.0
Duquesne	2	0	1.000	136	124	68.0	62.0
Eastern Michigan	1	0	1.000	73 63	59 59	73.0 63.0	59.0 59.0
Eastern Washington Fairfield	<u> </u>	0	1.000	03 78	56	78.0	56.0
Fresno Pacific	i	Ö	1.000	90	41	90.0	41.0
Fresno State	26	20	.565	3,063	2,566	66.6	58.6
Furman	0	1	.000	43	60	43.0	60.0
George Mason George Washington	1 0	0 1	1.000	76 42	60 76	76.0 42.0	60.0 76.0
Georgetown	0	- i	.000	74	78	74.0	78.0
Georgia	i	i	.500	138	148	69.0	74.0
Georgia State	1	0	1.000	75	46	75.0	46.0
Gonzaga UJ: C:	3	0	1.000	216 112	167	72.0 112.0	55.7 37.0
Hardin-Simmons Hawai'i	14	0 12	1.000 .538	1,698	37 1,640	65.3	63.1
Hope International	17	0	1.000	92	68	92.0	68.0
Houston	2	ĺ	.667	189	182	92.0 63.0	60.7
Idaho State	2	1	.500	134	130	67.0	65.0
Illinois State Incarnate Word	0	0 0	.1000	88	59	88.0	59.0
Indiana State	ĭ	ĭ	.500	121	114	60.5	57.0
lona College	i	Ó	1.000	83	51	83.0	51.0
lowa State	0	3	.000	196	235	65.3	78.3
Jackson State Kansas	<u>2</u> 1	0 1	1.000 .500	153 121	121 134	76.5 60.5	60.5 67.0
Kansas State	i	2	.333	178	203	593	67.6
Lewis-Clark State	1	0	1.000	111	41	111.0	41.0
Long Beach State	5	37	.119	2,779	3,442	66.2	82.0
Long Island	1	0	1.000	83	38	83.0	38.0
Longwood Louisiana-Monroe	0	2	1.000 .000	79 150	37 198	79.0 75.0	37.0 99.0
Louisiana Tech	0	2	.000	107		53.5	90.5
Louisiana Tech Loyola (III.)	ĺ	0	1.000	83	181 62	53.5 83.0	90.5 62.0
Loyola (Md.)	0	1	.000	43	52	43.0	52.0
Loyola Marymount LSU	6 0	<u>4</u> 1	.600 .000	644 56	587 64	64.4 56.0	58.7 64.0
Maine	0	- -	.000	65	66	65.0	66.0
McNeese State	ì	Ö	1.000	101	55 125	101.0	55.0 62.5
Memphis	1	1	.500	128	125	64.0	62.5
Miami (Florida) Miami (Ohio)	0	1 0	.000	51 75	88 64	51.0 75.0	88.0 64.0
Michigan	0	2	.000	50	162	75.0 53.5	81.0
Michigan State	0	1	.000	42	58	42.0	58.0
Minnesota	2	1	.667	202	58 197	67.3	58.0 65.7
Missouri	2	2	.500	303	319	75.8	79.8
Missouri-Kansas City Monmouth College	<u>2</u> 2	0	1.000	108 125	103 100	54.0 62.5	51.5 50.0
Montana	1	2	1.000 .333	155	174	51.7	58.0
Montana State	2	Ō	1.000	172	122	86.0	61.0
Montclair State	1	0	1.000	64	61	64.0	61.0
Murray State	3 2	0	1.000 1.000	237 164	193 102	79.0 82.0	64.3 51.0
Navy Nevada	10	10	.500	1,323	1,274	66.2	63.7
New Mexico	28	33	.459	3,515	3,624	57.6	59.4

Opponent New Mexico State	<u>W</u>	<u>L</u>	Pct.	Pts. SDSU 155	Pts. Opp. 121	SDSU Avg. 77.5	Opp Avg. 60.5
New Orleans	1	0	1.000	60	58	60.0	58.0
Nicholls State	i i	0	1.000	88	45	88.0	45.0
North Carolina	Ö	Ĭ	.000	74	84	74.0	84.0
North Carolina-Greensboro	1	0	1.000	57	29	57.0	29.0
North Carolina State	0	1	.000	67	84	67.0	84.0
North Dakota State	ļ	0	.000	64	54	64.0	54.0
North Texas	<u>l</u>	0	1.000	64	40 438	64.0	40.0 54.8
Northern Arizona Northern Colorado	2	0	.875 1.000	537 153	126	67.1 76.5	63.0
Northern Illinois	1	1	.500	182	191	91.0	95.5
Northwestern State	i	Ö	1.000	67	47	67.0	47.0
Notre Dame	i	ì	.500	150	118	75.0	59.0
Oklahoma	1	1	.500	116	152	58.0 72.0	76.0
Oklahoma State	0	1	.000	72	80	72.0	80.0
Old Dominion	Ō	3	.000	207	247	69.0	82.3
Oral Roberts	<u>l</u>	<u>1</u> 3	.500	140	125 415	70.0	62.5 69.2
Oregon Oregon State	3 2	<u>3</u> 4	.500 .333	417 361	358	69.5 60.1	59.6
Pacific	6	5	.545	853	782	77.5	71.1
Penn	i	ő	1.000	51	37	51.0	37.0
Penn State	Ö	2	.000	109	146	54.5	73.0
Pepperdine	13	7	.650	1,340	1,330	67.0	66.5
Pittsburgh	1	1	.500	139	147	69.5	73.5
Portland	0	2	.000	107	109	53.5 69.0	54.5
Portland State	4	2	.666	414	362	69.0	60.3
Prairie View A&M	2	0	1.000	126	99	63.0	49.5
Presbyterian Princeton	-	0	1.000 1.000	77	50 47	77.0 59.0	50.0 47.0
Providence		0	1.000	59 77	69	77.0	69.0
Purdue	ż	ì	.667	212	208	70.7	69.3
Queens College	Ĩ	Ö	1.000	81	64	81.0	64.0
Quinnipiac	0	i	.000	59	78	59.0	78.0
Radford	2	1	.667	247	199	82.3	66.3
Rice	0	2	.000	124	132	62.0	66.0
Rutgers	0		.000	66	76	66.0	76.0
Sacramento State	4		.800	412	350	82.4	70.0
St. John's	1 2	<u>l</u>	.500	128	123	64.0	61.5
Saint Mary's (Calit.) San Diego	29	3 12	.400 .707	307 2,790	312 2,190	61.4 68.0	62.4 55.3
San Diego Christian	2	0	1.000	140	95	70.0	
San Francisco	3	4	.429	436	411	62.3	47.5 58.7
San José State	22	8	.733	2,340	1,903	78.0	63.4
<u>Santa Clara</u>]	2	.333	167	166	55.6	55.3
Savannah State	1	Q	1.000	72	51	72.0	51.0
Seton Hall	0	1	.000	61	71	61.0	71.0
South Carolina Southern Illinois	0	3	.000	109 185	146 212	54.5 61.7	73.0 70.7
Southern Methodist	1	4	.200	295	353	59.0	70.7
Southern Utah	5	0	1.000	358	238	71.6	47.6
Stanford	4	4	.500	542	578	67.8	72.3
Stanislaus State	1	0	1.000	80	65	80.0	65.0
Stephen F. Austin	0	1	.000	62	67	62.0	67.0
<u>TCU</u>		13	.316	1,141	1,306	60.1	68.7
Temple	I	<u> </u>	1.000	66	61	66.0	61.0
Tennessee-Martin	0	0	.000 1.000	56 78	59 56	56.0	59.0 56.0
Tennessee Tech Texas	2	1	.667	192	187	78.0 64.0	62.3
Texas A&M	0	4	.000		306	55.3	76.2
Texas A&M Corpus Christi	ž	Ö	1.000	221 124	111	55.3 62.0	76.2 55.5
Texas State	0	i	.000	65	68	65.0	68.0
Texas Tech	1	2	.333	154	201	51.3	67.0
Toledo	0	2	.000	139	164	69.5	82.0
Tulane	<u>0</u>	1	.000	46	80	7/0	
Tulsa	1 2	<u>l</u>	.500	152	112	76.0	56.0
UC Davis UC Irvine	19	3 7	.400 . 731	263 1, 710	295 1,422	52.6 65.8	59.0 54.7
UC Riverside	5	5	.500	662	664	66.2	66.4
UC San Diego	í	í	.500	131	96	65.5	48.0
UC Santa Barbara	18	7	.720	1,732	1,496	69.3	59.8
UCLA	6	23	.207	1.717	2.271	59.2	78.3
ÜNLV	28	29	.491	1,717 3,669	2,271 3,597	59.2 64.3	78.3 65.7
USC	6	27	.182	2,066	2,433	62.6	73.7
U.S. International	3 0	Q	1.000	175 58	64	87.5 58.0	32.0 64.4
UT Arlington		1	.000	58	64	58.0	64.4
UTEP	18	4	.818	1,682	1,279	76.5	58.1
UT Rio Grande Valley UT San Antonio	1	0 1	1.000 .500	59 137	119	59.0 68.5	38.0 59.5
Utah	15	31	.326	2,540	2,872	55.2	62.4
Utah State	6	5	.545	800	689	72.7	62.6
Utah Valley	ĭ	ĺ	.500	135	120	67.5	60.0
Villanova	1	Ö	1.000	56	54	56.0	54.0
Virginia	Ó	1	.000	34	38	34.0	38.0
Wake Forest		0	1.000	63	62	63.0	62.0
Washington		3 2	.250	220	259 291	55.0 57.6	64.8
Washington State	3		.600	288	291	57.6	58.2
Weber State	0	1	.000	93	95	93.0	95.0
West Texas A&M	<u>1</u>	0	1.000	82	63	82.0	63.0
West Virginia Western Michigan	<u> </u>	0	1.000 1.000	137 77	126 72	68.5 77.0	63.0 72.0
Wichita State	1	1	.500	153	164	76.5	82.0
Wisconsin	i	Ö	.000	63	57	63.0	57.0
Wyoming	28	28	.500	3,356	3,389	59.9	60.5
-, <u>3</u>				2,000	-,,		

Bold indicates 2018-19 opponent

ALL-TIME VS. CONFERENCES



	W L	Providence	1 0	Colonial Athletic	W L	Toledo 0 2	California 4 2	Miss. Valley 0 0
America East Albany	0 0	St. John's	ii	Charleston	0 0	Western Michigan 1 0	Colorado 1 2	Prairie View A&M 2 0
Binghamton	0 0	Seton Hall	0 1	Delaware	0 0	Total 5 4	Oregon 3 3	Southern 0 0
Hartford	0 0	Villanova	10	Drexel	0 0		Oregon State 2 4	Texas Southern 0 0
Maine	0 1	Xavier	0 0	Elon	0 0	Mid-Eastern	Stanford 4 4	Total 7 1
UMBC	0 0	Total	5 11	Hofstra	0 0	Athletic W L	UCLA 6 23	
UMass-Lowell	0 0			James Madison	0 0	Bethune-Cookman 0 0	USC 6 27	Summit W L
New Hampshire	0 0	Big Sky	W L	Northeastern	0 0	Coppin State 0 0	Utah 15 31	Denver 0 0
	0 0	E. Washington	1 0	Towson	0 0		Washington 1 3	IPFW 0 0
Stony Brook							washingion 1 3	
Vermont	0 0	Idaho	0 0	UNC Wilmington	0 0	Florida A&M 0 0	Washington State 3 2	IUPUI 0 0
Total	0 1	Idaho State	2 1	William & Mary	0 0	Hampton 0 0	Total 68 1 1 3	North Dakota State 1 0
		Montana	1 2	Total	0 0	Howard 0 0		Omaha 0 0
American Athletic	W L	Montana State	2 0			MdE. Shore 0 0	Patriot League W L	Oral Roberts 1 1
Cincinnati	0 0	North Dakota	0 0	Conference USA	W L	Morgan State 0 0	American 1 0	South Dakota 0 0
Connecticut	1 2	Northern Arizona	7 1	Charlotte	0 0	Norfolk State 0 0	Army 1 0	South Dakota State 0 0
East Carolina	0 0	Northern Colo.	2 0	Florida Atlantic	0 0	NC A&T 0 0	Boston U. 0 0	Western Illinois 0 0
		Portland State		Florida Int'l				Total 2 1
Houston					0 0			lotai Z i
Memphis	1 1	Sacramento State	3 1	Louisiana Tech	0 2	Savannah State 1 0	Colgate 0 0	
SMU	1 4	Southern Utah	5 0	Marshall	0 0	So. Carolina State 0 0	Holy Cross 0 0	Sun Belt W L
South Florida	0 0	Weber State	0 1	Middle Tenn.	0 0	Total 1 0	Lafayette 0 0	Appalachian State 0 0
Temple	1 0	Total	28 8	North Texas	10		Lehigh 0 0	Arkansas State 0 0
Tulane	0 1			Old Dominion	0 3	Missouri Valley W L	Loyola (Md.) 0 1	ArkLittle Rock 0 0
Tulsa	ii	Big South	W L	Rice	0 2	Bradley 0 0	Navy 2 0	Georgia Southern 0 0
UCF	0 0	Campbell	0 0	Southern Miss	0 0	Drake 0 0	Total 4 1	Georgia State 1 0
Total	7 10			UAB UAB		Evansville 0 0	13141 4 1	
IOTAI	/ 10	Charleston So.						
l		Coastal Carolina	0 0	UTEP	18 4	Illinois State 1 0	Southeastern W L	LaMonroe 0 2
Atlantic Coast	<u> </u>	Gardner Webb	0 0	UTSA	1 1	Indiana State 1 1	Alabama 1 0	South Alabama 0 0
Boston College	0 1	High Point	0 0	W. Kentucky	0 0	Loyola (III.) 1 0	Arkansas 0 0	Texas State 0 1
Clemson	0 1	Liberty	0 0	Total	20 12	Missouri State 0 0	Auburn 2 0	Troy 0 0
Duke	0 2	Longwood	1 0			Northern Iowa 0 0	Florida 0 0	UT Arlington 0 1
Florida State	0 0	Presbyterian	1 0	Horizon League	W L	Southern Illinois 0 3	Georgia 1 1	Total 1 4
	0 0	Radford	2 1	Cleveland State	0 0	Wichita State 1 1	Kentucky 0 0	Iolui i 4
Georgia Tech								W . Add W .
Louisville	0 0	UNC Asheville	0 0	Detroit	2 1	Total 4 5	LSU 0 1	Western Athletic W L
Miami	0 1	<u>Winthrop</u>	0 0	Green Bay	0 0		Mississippi 0 0	CSU Bakersfield 1 1
North Carolina	0 1	Total	4 1	Illinois-Chicago	0 0	Mountain West W L	Mississippi State 0 0	Chicago State 0 0
NC State	0 1			Milwaukee	0 0	Air Force 34 9	Missouri 2 2	Grand Canyon 0 0
Notre Dame	1 1	Big Ten	W L	Oakland	0 0	Boise State 8 6	South Carolina 0 3	New Mexico State 2 0
Pittsburgh	i i	Illinois	0 0	Valparaiso	0 0	Colorado State 27 29	Tennessee 0 0	Seattle 0 0
Syracuse	0 0	Indiana	0 0	Wright State	0 0	Fresno State 26 20	Texas A&M 0 4	TX-Pan Am. 1 0
Virginia	0 1	lowa	0 0	Youngstown State	0 0	Nevada 10 10	Vanderbilt 0 0 Total 6 11	UMKC 2 0
Virginia Tech	0 0	Marvland	0 0	Total	2 1	New Mexico 28 33	Total 6 11	Utah Valley 1 1
				ioiui	2 1		Total 6 11	
Wake Forest	1 0	Michigan	0 2			San José State 22 8		Total 7 2
	1 0 3 10			Ivy League	WL		Southern W L	
Wake Forest	1 0 3 10	Michigan	0 2 0 1		W L	San José State 22 8	Southern W L	Total 7 2
<u>Wake Forest</u> Total	3 10	Michigan Michigan State Minnesota	0 2 0 1 2 1	Ivy League Brown	W L	San José State 22 8 UNLV 28 29 Utah State 6 5	Southern W L Chattanooga 0 1	Total 7 2 West Coast W L
<u>Wake Forest</u> Total Atlantic Sun	3 10 W L	Michigan Michigan State Minnesota Nebraska	0 2 0 1 2 1 0 0	Ivy League Brown Columbia	W L 1 1 0 0	San José State 22 8 UNLV 28 29 Utah State 6 5 Wyoming 28 28	Southern W L Chattanooga 0 1 East Tenn. State 0 0	Total 7 2 West Coast W L Brigham Young 14 29
Wake Forest Total Atlantic Sun Fla. Gulf Coast	3 10 W L 0 0	Michigan Michigan State Minnesota Nebraska Northwestern	0 2 0 1 2 1 0 0 0 0	Ivy League Brown Columbia Cornell	W L 1 1 0 0 0 0	San José State 22 8 UNLV 28 29 Utah State 6 5	Southern W L Chattanooga 0 1 East Tenn. State 0 0 Furman 0 1	Total
Wake Forest Total Atlantic Sun Fla. Gulf Coast Jacksonville	3 10 W L 0 0 0 0	Michigan Michigan State Minnesota Nebraska Northwestern Ohio State	0 2 0 1 2 1 0 0 0 0 0 0	Ivy League Brown Columbia Cornell Dartmouth	W L 1 1 0 0 0 0 0 0	San José State 22 8 UNLV 28 29 Utah State 6 5 Wyoming 28 28 Total 217 175	Southern W L	Total 7 2
Wake Forest Total Atlantic Sun Fla. Gulf Coast Jacksonville Kennesaw State	3 10 W L 0 0 0 0 0 0	Michigan Michigan State Minnesota Nebraska Northwestern Ohio State Penn State	0 2 0 1 2 1 0 0 0 0 0 0 0 2	Ivy League Brown Columbia Cornell Dartmouth Harvard	W L 1 1 0 0 0 0 0 0 0 0 0 0	San José State 22 8 UNLV 28 29 Utah State 6 5 Wyoming 28 28 Total 217 175 Northeast W L	Southern W L	Total 7 2
Wake Forest Total Atlantic Sun Fla. Gulf Coast Jacksonville Kennesaw State Lipscomb	3 10 W L 0 0 0 0 0 0 0 0	Michigan Michigan State Minnesota Nebraska Northwestern Ohio State Penn State Purdue	0 2 0 1 2 1 0 0 0 0 0 0 0 2 2 1	Ivy League Brown Columbia Cornell Dartmouth Harvard Pennsylvania	W L 1 1 0 0 0 0 0 0 0 0 1 0	San José State	Southern W L	Total 7 2
Wake Forest Total Atlantic Sun Fla. Gulf Coast Jacksonville Kennesaw State Lipscomb North Florida	3 10 W L 0 0 0 0 0 0 0 0 0 0	Michigan Michigan State Minnesota Nebraska Northwestern Ohio State Penn State Purdue Rutgers	0 2 0 1 2 1 0 0 0 0 0 0 0 2	Ivy League Brown Columbia Cornell Dartmouth Harvard Pennsylvania Princeton	W L 1 1 0 0 0 0 0 0 0 0 1 0 1 0	San José State	Southern W L	Total 7 2 West Coast W L Brigham Young 14 29 Gonzaga 3 0 Loyola Marymount 6 4 Pacific 6 5 Pepperdine 13 7 Portland 0 2
Wake Forest Total Atlantic Sun Fla. Gulf Coast Jacksonville Kennesaw State Lipscomb	3 10 W L 0 0 0 0 0 0 0 0	Michigan Michigan State Minnesota Nebraska Northwestern Ohio State Penn State Purdue	0 2 0 1 2 1 0 0 0 0 0 0 0 2 2 1	Ivy League Brown Columbia Cornell Dartmouth Harvard Pennsylvania	W L 1 1 0 0 0 0 0 0 0 0 1 0	San José State	Southern W L	Total 7 2
Wake Forest Total Atlantic Sun Fla. Gulf Coast Jacksonville Kennesaw State Lipscomb North Florida Northern Kentucky	3 10 W L 0 0 0 0 0 0 0 0 0 0 0 0	Michigan Michigan State Minnesota Nebraska Northwestern Ohio State Penn State Purdue Rutgers	0 2 0 1 2 1 0 0 0 0 0 0 0 2 2 1 0 1	Ivy League Brown Columbia Cornell Dartmouth Harvard Pennsylvania Princeton	W L 1 1 0 0 0 0 0 0 0 0 1 0 1 0	San José State	Southern W L	Total 7 2
Wake Forest Total Atlantic Sun Fla. Gulf Coast Jacksonville Kennesaw State Lipscomb North Florida Northern Kentucky S.C. Upstate	3 10 W L 0 0 0 0 0 0 0 0 0 0 0 0 0 0	Michigan Michigan State Minnesota Nebraska Northwestern Ohio State Penn State Purdue Rutgers Wisconsin	0 2 0 1 2 1 0 0 0 0 0 0 0 2 2 1 0 1 1 0	Ivy League Brown Columbia Cornell Dartmouth Harvard Pennsylvania Princeton	W L 1 1 0 0 0 0 0 0 0 0 1 0 1 0 1 0 0 0	San José State	Southern W L	Total 7 2 West Coast W L Brigham Young 14 29 Gonzaga 3 0 Loyola Marymount 6 4 Pacific 6 5 Pepperdine 13 7 Portland 0 2 Saint Mary's 2 3 San Diego 29 12
Wake Forest Total Atlantic Sun Fla. Gulf Coast Jacksonville Kennesaw State Lipscomb North Florida Northern Kentucky S.C. Upstate Stetson	3 10 W L 0 0 0 0 0 0 0 0 0 0 0 0 0 0 0	Michigan Michigan State Minnesota Nebraska Northwestern Ohio State Penn State Purdue Rutgers Wisconsin	0 2 0 1 2 1 0 0 0 0 0 0 0 2 2 1 0 1 1 0 5 8	Ivy League Brown Columbia Cornell Dartmouth Harvard Pennsylvania Princeton Yale	W L 1 1 0 0 0 0 0 0 0 0 1 0 1 0 1 0 3 1	San José State	Southern W L	Total 7 2 West Coast W L Brigham Young 14 29 Gonzaga 3 0 Loyola Marymount 6 4 Pacific 6 5 Pepperdine 13 7 Portland 0 2 Saint Mary's 2 3 San Diego 29 12 San Francisco 3 4
Wake Forest Total Atlantic Sun Fla. Gulf Coast Jacksonville Kennesaw State Lipscomb North Florida Northern Kentucky S.C. Upstate	3 10 W L 0 0 0 0 0 0 0 0 0 0 0 0 0 0	Michigan Michigan State Minnesota Nebraska Northwestern Ohio State Penn State Purdue Rutgers Wisconsin Total	0 2 0 1 2 1 0 0 0 0 0 0 0 2 2 1 0 1 1 0 5 8	Ivy League Brown Columbia Cornell Dartmouth Harvard Pennsylvania Princeton Yale Total	W L 1 1 0 0 0 0 0 0 0 0 1 0 1 0 1 0 3 1 W L	San José State	Southern W L	Total 7 2 West Coast W L Brigham Young 14 29 Gonzaga 3 0 Loyolo Marymount 6 4 Pacific 6 5 Pepperdine 13 7 Portland 0 2 Saint Mary's 2 3 San Diego 29 12 San Francisco 3 4 Santa Clara 1 2
Wake Forest Total Atlantic Sun Fla. Gulf Coast Jacksonville Kennesaw State Lipscomb North Florida Northern Kentucky S.C. Upstate Stetson Total	W L 0 0 0 0 0 0 0 0 0 0 0 0 0 0 0 0 0 0	Michigan Michigan State Minnesota Nebraska Northwestern Ohio State Penn State Purdue Rutgers Wisconsin Total Big 12 Baylor	0 2 0 1 2 1 0 0 0 0 0 0 0 0 2 2 1 0 1 1 0 5 8 W L 1 0	Ivy League Brown Columbia Cornell Dartmouth Harvard Pennsylvania Princeton Yale Total Metro Atlantic Canisius	W L 1 1 0 0 0 0 0 0 0 0 1 0 1 0 1 0 3 1 W L 0 1	San José State	Southern W L Chattanooga 0 1 East Tenn. State 0 0 Furman 0 1 Mercer 0 0 UNC Greensboro 1 0 Samford 0 0 VMI 0 0 Western Carolina 0 0 Wofford 0 0 Total 1 2 Southland W L	Total 7 2 West Coast W L Brigham Young 14 29 Gonzaga 3 0 Loyola Marymount 6 4 Pacific 6 5 Pepperdine 13 7 Portland 0 2 Saint Mary's 2 3 San Diego 29 12 San Francisco 3 4
Make Forest Total Atlantic Sun Fla. Gulf Coast Jacksonville Kennesaw State Lipscomb North Florida Northern Kentucky S.C. Upstate Stetson Total Atlantic 10	3 10 W L 0 0 0 0 0 0 0 0 0 0 0 0 0 0 0 0 0 0 0	Michigan Michigan State Minnesota Nebraska Northwestern Ohio State Penn State Purdue Rutgers Wisconsin Total Big 12 Baylor Iowa State	0 2 0 1 2 1 0 0 0 0 0 0 0 2 2 1 0 1 1 0 5 8	Ivy League Brown Columbia Cornell Dartmouth Harvard Pennsylvania Princeton Yale Total Metro Atlantic Canisius Fairfield	W L 1 1 0 0 0 0 0 0 0 0 1 0 1 0 0 0 3 1 W L 0 1 1 0	San José State	Southern W L Chattanooga 0 1 East Tenn. State 0 0 Furman 0 1 Mercer 0 0 UNC Greensboro 1 0 Samford 0 0 VMI 0 0 0 Western Carolina 0 0 0 Uncompared 0 0 Total 1 2 Southland W L Abilene Christian 0 0	Total 7 2
Make Forest Total Atlantic Sun Fla. Gulf Coast Jacksonville Kennesaw State Lipscomb North Florida Northern Kentucky S.C. Upstate Stetson Total Atlantic 10 Davidson	W L 0 0 0 0 0 0 0 0 0 0 0 0 0 0 0 0 0 0	Michigan Michigan State Minnesota Nebraska Northwestern Ohio State Penn State Purdue Rutgers Wisconsin Total Big 12 Baylor Iowa State Kansas	0 2 0 1 2 1 0 0 0 0 0 0 0 2 2 1 0 1 1 0 5 8 W L 1 0 0 3 1 1	Ivy League Brown Columbia Cornell Dartmouth Harvard Pennsylvania Princeton Yale Total Metro Atlantic Canisius Fairfield	W L 1 1 0 0 0 0 0 0 0 0 1 0 1 0 0 0 3 1 W L 0 1 1 0 1 0	San José State	Southern W L	Total 7 2
Make Forest Total Atlantic Sun Fla. Gulf Coast Jacksonville Kennesaw State Lipscomb North Florida Northern Kentucky S.C. Upstate Stetson Total Atlantic 10 Davidson Dayton	W L 0 0 0 0 0 0 0 0 0 0 0 0 0 0 0 0 0 0 0 0 0 0 1 0	Michigan Michigan State Minnesota Nebraska Northwestern Ohio State Penn State Purdue Rutgers Wisconsin Total Big 12 Baylor Iowa State Kansas Kansas State	0 2 0 1 2 1 0 0 0 0 0 0 0 0 2 2 2 1 0 1 1 0 5 8	Ivy League Brown Columbia Cornell Dartmouth Harvard Pennsylvania Princeton Yale Total Metro Atlantic Canisius Fairfield Iona Manhattan	W L 1 1 0 0 0 0 0 0 0 0 1 0 1 0 0 0 3 1 W L 0 1 1 0 0 0 0 0 0 0 0 0 0 0 0 0 0 0 0 0	San José State	Southern W L	Total 7 2
Wake Forest Total Atlantic Sun Fla. Gulf Coast Jacksonville Kennesaw State Lipscomb North Florida Northern Kentucky S.C. Upstate Stetson Total Atlantic 10 Davidson Dayton Duquesne	W L 0 0 0 0 0 0 0 0 0 0 0 0 0 0 0 0 0 0 0 0 0 0 1 0 2 0	Michigan Michigan State Minnesota Nebraska Northwestern Ohio State Penn State Penn State Purdue Rutgers Wisconsin Total Big 12 Baylor Iowa State Kansas Kansas Kansas State Oklahoma	0 2 0 1 2 1 0 0 0 0 0 0 0 0 2 2 1 0 1 1 0 5 8	Ivy League Brown Columbia Cornell Dartmouth Harvard Pennsylvania Princeton Yale Total Metro Atlantic Canisius Fairfield Iona Manhattan Marist	W L 1 1 1 0 0 0 0 0 0 0 0 0 1 0 0 1 0 0 3 1 W L 0 1 0 1 0 0 0 0 0 0 0 0 0	San José State	Southern W L	Total 7 2
Make Forest Total Atlantic Sun Fla. Gulf Coast Jacksonville Kennesaw State Lipscomb North Florida Northern Kentucky S.C. Upstate Stetson Total Atlantic 10 Davidson Dayton	W L 0 0 0 0 0 0 0 0 0 0 0 0 0 0 0 0 0 0 0 0 0 0 1 0	Michigan Michigan State Minnesota Nebraska Northwestern Ohio State Penn State Purdue Rutgers Wisconsin Total Big 12 Baylor Iowa State Kansas Kansas State	0 2 0 1 2 1 0 0 0 0 0 0 0 0 2 2 2 1 0 1 1 0 5 8	Ivy League Brown Columbia Cornell Dartmouth Harvard Pennsylvania Princeton Yale Total Metro Atlantic Canisius Fairield Iona Manhattan Marist Monmouth	W L 1 1 0 0 0 0 0 0 0 0 1 0 1 0 0 0 3 1 W L 0 1 1 0 0 0 0 0 0 0 0 0 0 0 0 0 0 0 0 0	San José State	Southern W L	Total 7 2
Wake Forest Total Atlantic Sun Fla. Gulf Coast Jacksonville Kennesaw State Lipscomb North Florida Northern Kentucky S.C. Upstate Stetson Total Atlantic 10 Davidson Dayton Duquesne	W L 0 0 0 0 0 0 0 0 0 0 0 0 0 0 0 0 0 0 0 0 0 0 1 0 2 0	Michigan Michigan State Minnesota Nebraska Northwestern Ohio State Penn State Penn State Purdue Rutgers Wisconsin Total Big 12 Baylor Iowa State Kansas Kansas Kansas State Oklahoma	0 2 0 1 2 1 0 0 0 0 0 0 0 0 2 2 1 0 1 1 0 5 8	Ivy League Brown Columbia Cornell Dartmouth Harvard Pennsylvania Princeton Yale Total Metro Atlantic Canisius Fairield Iona Manhattan Marist Monmouth	W L 1 1 1 0 0 0 0 0 0 0 0 0 1 0 0 1 0 0 3 1 W L 0 1 0 1 0 0 0 0 0 0 0 0 0	San José State	Southern W L	Total 7 2
Wake Forest Total Atlantic Sun Fla. Gulf Coast Jacksonville Kennesaw State Lipscomb North Florida Northern Kentucky S.C. Upstate Stetson Total Atlantic 10 Daydson Duquesne Fordham George Mason	W L 0 0 0 0 0 0 0 0 0 0 0 0 0 0 0 0 0 0 0 0 0 0 0 0 0 0 2 0 0 0	Michigan Michigan State Minnesota Nebraska Northwestern Ohio State Penn State Penn State Purdue Rutgers Wisconsin Total Big 12 Baylor Iowa State Kansas Kansas State Oklahoma Oklahoma	0 2 0 1 2 1 0 0 0 0 0 0 0 0 2 2 1 0 1 1 0 5 8	Ivy League Brown Columbia Cornell Dartmouth Harvard Pennsylvania Princeton Yale Total Metro Atlantic Canisius Fairield Iona Manhattan Marist Monmouth Niagara	W L 1 1 0 0 0 0 0 0 0 0 1 0 1 0 0 0 3 1 W L 0 1 1 0 0 0 0 0 2 0	San José State	Southern W L	Total 7 2
Wake Forest Total Atlantic Sun Fla. Gulf Coast Jacksonville Kennesaw State Lipscomb North Florida Northern Kentucky S.C. Upstate Stetson Total Atlantic 10 Davidson Dayton Duquesne Fordham George Mason Geo. Washington	3 10 W L 0 0 0 0 0 0 0 0 0 0 0 0 0 0 0 0 0 0 0	Michigan Michigan State Minnesota Nebraska Northwestern Ohio State Penn State Purdue Rutgers Wisconsin Total Big 12 Baylor Iowa State Kansas Kansas State Oklahoma Oklahoma State TCU Texas	0 2 0 1 2 1 0 0 0 0 0 0 0 0 2 2 1 1 0 1 1 0 5 8 W L 1 0 0 3 1 1 1 2 1 1 1 0 0 0 3 1 1 1 1 0 0 0 1 0 1 0 1 0 0 0 0 0 0 0 0	Ivy League Brown Columbia Cornell Dartmouth Harvard Pennsylvania Princeton Yale Total Metro Atlantic Canisius Fairfield Iona Manhattan Marist Monmouth Niagara Quinnipiac	W L 1 1 0 0 0 0 0 0 0 0 1 0 1 0 0 0 3 1 W L 0 1 1 0 0 0 0 0 0 0 1 0 1 0 1 0 0 0 1 0 1	San José State	Southern W L	Total 7 2
Wake Forest Total Atlantic Sun Fla. Gulf Coast Jacksonville Kennesaw State Lipscomb North Florida Northern Kentucky S.C. Upstate Stetson Total Atlantic 10 Davidson Dayton Duquesne Fordham George Mason Geo. Washington La Salle	3 10 W L 0 0 0 0 0 0 0 0 0 0 0 0 0 0 0 0 0 0 0	Michigan Michigan State Minnesota Nebraska Northwestern Ohio State Penn State Purdue Rutgers Wisconsin Total Big 12 Baylor Iowa State Kansas Kansas State Oklahoma Oklahoma State TCU Texas Texas Tech	0 2 0 1 2 1 0 0 0 0 0 0 0 2 2 1 0 1 1 0 5 8 W L 1 0 0 3 1 1 1 2 1 1 0 0 5 8	Ivy League Brown Columbia Cornell Dartmouth Harvard Pennsylvania Princeton Yale Total Metro Atlantic Conisius Fairfield Iona Manhattan Marist Monmouth Niagara Quinnipiac Rider	W L 1 1 0 0 0 0 0 0 0 0 1 0 1 0 0 0 3 1 W L 0 1 1 0 0 0 0 0 0 0 0 0 1 0 0 0 0 0 0 0	San José State	Southern W L	Total 7 2
Wake Forest Total Atlantic Sun Fla. Gulf Coast Jacksonville Kennesaw State Lipscomb North Florida Northern Kentucky S.C. Upstate Stetson Total Atlantic 10 Davidson Dayton Duquesne Fordham George Mason Geo. Washington La Salle Massachusetts	W L	Michigan Michigan State Minnesota Nebraska Northwestern Ohio State Penn State Purdue Rutgers Wisconsin Total Big 12 Baylor Iowa State Kansas Kansas State Oklahoma Oklahoma State TCU Texas Texas Texas Tech West Virginia	0 2 0 1 2 1 0 0 0 0 0 0 0 2 2 1 0 1 1 0 5 8 W L 1 1 0 3 1 1 1 2 1 1 0 1 6 13 2 1 1 2 2 0	Ivy League Brown Columbia Cornell Dartmouth Harvard Pennsylvania Princeton Yale Total Metro Atlantic Canisius Fairfield Iona Manhattan Marist Monmouth Niagara Quinnipiac Rider St. Peter's	W L 1 1 0 0 0 0 0 0 0 0 1 0 1 0 1 0 1 0 1 0	San José State	Southern W L	Total 7 2
Wake Forest Total Atlantic Sun Fla. Gulf Coast Jacksonville Kennesaw State Lipscomb North Florida Northern Kentucky S.C. Upstate Stetson Total Atlantic 10 Davidson Dayton Duquesne Fordham George Mason Geo. Washington La Salle Massachusetts Rhode Island	W L	Michigan Michigan State Minnesota Nebraska Northwestern Ohio State Penn State Purdue Rutgers Wisconsin Total Big 12 Baylor Iowa State Kansas Kansas State Oklahoma Oklahoma State TCU Texas Texas Texas Tech West Virginia	0 2 0 1 2 1 0 0 0 0 0 0 0 2 2 1 0 1 1 0 5 8 W L 1 0 0 3 1 1 1 2 1 1 0 0 5 8	Ivy League Brown Columbia Cornell Dartmouth Harvard Pennsylvania Princeton Yale Total Metro Atlantic Canisius Fairfield Iona Manhattan Marist Monmouth Niagara Quinnipiac Rider St. Peter's Siena	W L 1 1 0 0 0 0 0 0 0 0 1 0 1 0 1 0 3 1 W L 0 1 1 0 0 0 0 0 0 0 0 0 0 0 0 0 0 0 0 0	San José State	Southern W L	Total 7 2
Wake Forest Total Atlantic Sun Fla. Gulf Coast Jacksonville Kennesaw State Lipscomb North Florida Northern Kentucky S.C. Upstate Stetson Total Atlantic 10 Davidson Dayton Duquesne Fordham George Mason Geo. Washington La Salle Massachusetts Rhode Island Richmond	W L 0 0 0 0 0 0 0 0 0 0 0 0 0 0 0 0 0	Michigan Michigan State Minnesota Nebraska Northwestern Ohio State Penn State Penn State Purdue Rutgers Wisconsin Total Big 12 Baylor Iowa State Kansas Kansas State Oklahoma Oklahoma State TCU Texas Texas Tech West Virginia Total	0 2 0 1 2 1 0 0 0 0 0 0 0 0 2 2 1 0 1 1 0 5 8 W L 1 0 3 1 1 1 2 1 1 1 6 13 2 1 1 1 2 2 0 15 24	Ivy League Brown Columbia Cornell Dartmouth Harvard Pennsylvania Princeton Yale Total Metro Atlantic Canisius Fairfield Iona Manhattan Marist Monmouth Niagara Quinnipiac Rider St. Peter's	W L 1 1 0 0 0 0 0 0 0 0 1 0 1 0 1 0 1 0 1 0	San José State	Southern W L	Total 7 2
Make Forest Total Atlantic Sun Fla. Gulf Coast Jacksonville Kennesaw State Lipscomb North Florida Northern Kentucky S.C. Upstate Stetson Total Atlantic 10 Davidson Dayton Duquesne Fordham George Mason Geo. Washington La Salle Massachusetts Rhode Island Richmond St. Bonaventure	W L	Michigan Michigan State Minnesota Nebraska Northwestern Ohio State Penn State Penn State Purdue Rutgers Wisconsin Total Big 1 2 Baylor Iowa State Kansas Kansas State Oklahoma Oklahoma State TCU Texas Texas Tech West Virginia Total Big West	0 2 0 1 2 1 0 0 0 0 0 0 0 0 2 2 1 0 1 1 0 5 8 W L 1 0 3 1 1 1 2 1 1 2 1 1 2 1 1 2 1 1 2 1 1 2 2 0 15 24	Ivy League Brown Columbia Cornell Dartmouth Harvard Pennsylvania Princeton Yale Total Metro Atlantic Canisius Fairfield Iona Manhattan Marist Monmouth Niagara Quinnipiac Rider St. Peter's Siena Total	W L 1 1 0 0 0 0 0 0 0 0 1 0 1 0 1 0 1 0 0 0 2 0 0 0 0 0 0 0 1 0 4 2	San José State	Southern W L	Total 7 2
Wake Forest Total Atlantic Sun Fla. Gulf Coast Jacksonville Kennesaw State Lipscomb North Florida Northern Kentucky S.C. Upstate Stetson Total Atlantic 10 Davidson Dayton Duquesne Fordham George Mason Geo. Washington La Salle Massachusetts Rhode Island Richmond St. Bonaventure St. Joseph's	3 10 W L 0 0 0 0 0 0 0 0 0 0 0 0 0 0 0 0 0 0 0 0 0 1 0 0 0 0 0 0 0 0 0 0 0 0 0 0 0 0 0 0 0 0 0 0 0 0 0 0 0 0 0 0 0 0 0 0 0 0 0 0 0 0 0 0 0 0 0 0 0	Michigan Michigan State Minnesota Nebraska Northwestern Ohio State Penn State Purdue Rutgers Wisconsin Total Big 12 Baylor Iowa State Kansas Kansas State Oklahoma Oklahoma State TCU Texas Texas Tech West Virginia Total Big West Cal Poly	0 2 0 1 2 1 0 0 0 0 0 0 0 0 0 2 2 1 0 1 1 0 5 8 W L 1 0 0 3 1 1 2 1 1 1 2 1 1 1 2 2 1 1 1 2 2 2 0 0	Ivy League Brown Columbia Cornell Dartmouth Harvard Pennsylvania Princeton Yale Total Metro Atlantic Canisius Fairfield Iona Manhattan Marist Monmouth Niagara Quinnipiac Rider St. Peter's Siena Total Mid-American	W L 1 1 0 0 0 0 0 0 0 0 1 0 1 0 1 0 1 0 1	San José State 22 8 UNLV 28 29 Utah State 6 5 Wyoming 28 28 7 Total 217 175 Northeast W L	Southern W L	Total 7 2
Wake Forest Total Atlantic Sun Fla. Gulf Coast Jacksonville Kennesaw State Lipscomb North Florida Northern Kentucky S.C. Upstate Stetson Total Atlantic 10 Davidson Dayton Duquesne Fordham George Mason Geo. Washington La Salle Massachusetts Rhode Island Richmond St. Bonaventure St. Joseph's Saint Louis	3 10 W L 0 0 0 0 0 0 0 0 0 0 0 0 0 0 0 0 0 0 0 0 0 1 0 0 0 0 0 0 0 0 0 0 0 0 0 0 0 0 0 0 0 0 0 0 0 0 0 0 0 0 0 0 0 0 0 0 0 0 0 0 0 0 0 0 0 0 0 0 0 0 0 0	Michigan Michigan State Minnesota Nebraska Northwestern Ohio State Penn State Purdue Rutgers Wisconsin Total Big 12 Baylor lowa State Kansas Kansas State Oklahoma Oklahoma State TCU Texas Texas Tech West Virginia Total Big West Cal Poly CS Fullerton	0 2 0 1 2 1 0 0 0 0 0 0 0 0 2 2 1 1 0 1 1 0 5 8 W L 1 0 0 3 1 1 1 2 1 1 2 2 0 15 24 W L 9 2 22 17	Ivy League Brown Columbia Cornell Dartmouth Harvard Pennsylvania Princeton Yale Total Metro Atlantic Canisius Fairfield Iona Manhattan Marist Monmouth Niagara Quinnipiac Rider St. Peter's Siena Total Mid-American Akron	W L 1 1 0 0 0 0 0 0 0 0 1 0 1 0 0 0 3 1 W L 0 1 1 0 0 0 0 0 0 0 1 0 0 0 0 0 0 0 0 0	San José State	Southern W L	Total 7 2
Wake Forest Total Atlantic Sun Fla. Gulf Coast Jacksonville Kennesaw State Lipscomb North Florida Northern Kentucky S.C. Upstate Stetson Total Atlantic 10 Davidson Dayton Duquesne Fordham George Mason Geo. Washington La Salle Massachusetts Rhode Island Richmond St. Bonaventure St. Joseph's Saint Louis VCU	3 10 W L 0 0 0 0 0 0 0 0 0 0 0 0 0 0 0 0 0 0 0 0 0 1 0 0 0 0 0 0 0 0 0 0 0 0 0 0 0 0 0 0 0 0 0 0 0 0 0 0 0 0 0 0 0 0 0 0 0 0 0 0 0 0 0 0 0 0 0 0 0	Michigan Michigan State Minnesota Nebraska Northwestern Ohio State Penn State Purdue Rutgers Wisconsin Total Big 12 Baylor lowa State Kansas Kansas State Oklahoma Oklahoma State TCU Texas Texas Tech West Virginia Total Big West Cal Poly CS Fullerton	0 2 0 1 2 1 0 0 0 0 0 0 0 0 0 2 2 1 0 1 1 0 5 8 W L 1 0 0 3 1 1 2 1 1 1 2 1 1 1 2 2 1 1 1 2 2 2 0 0	Ivy League Brown Columbia Cornell Dartmouth Harvard Pennsylvania Princeton Yale Total Metro Atlantic Canisius Fairfield Iona Manhattan Marist Monmouth Niagara Quinnipiac Rider St. Peter's Siena Total Mid-American	W L 1 1 0 0 0 0 0 0 0 0 1 0 1 0 1 0 1 0 1	San José State	Southern W L	Total 7 2
Wake Forest Total Atlantic Sun Fla. Gulf Coast Jacksonville Kennesaw State Lipscomb North Florida Northern Kentucky S.C. Upstate Stetson Total Atlantic 10 Davidson Dayton Duquesne Fordham George Mason Geo. Washington La Salle Massachusetts Rhode Island Richmond St. Bonaventure St. Joseph's Saint Louis VCU	3 10 W L 0 0 0 0 0 0 0 0 0 0 0 0 0 0 0 0 0 0	Michigan Michigan State Minnesota Nebraska Northwestern Ohio State Penn State Purdue Rutgers Wisconsin Total Big 12 Baylor Iowa State Kansas Kansas State Oklahoma Oklahoma State TCU Texas Texas Tech West Virginia Total Big West Cal Poly CS Fullerton CSUN	0 2 0 1 2 1 0 0 0 0 0 0 0 2 2 1 0 1 1 0 5 8 W L 1 0 0 3 1 1 1 2 1 1 0 1 2 1 1 1 2 2 1 1 2 2 2 0 15 24 W L 3 2 17 10 3 3	Ivy League Brown Columbia Cornell Dartmouth Harvard Pennsylvania Princeton Yale Total Metro Atlantic Canisius Fairfield Iona Manhattan Marist Monmouth Niagara Quinnipiac Rider St. Peter's Siena Total Mid-American Akron Ball State	W L 1 1 0 0 0 0 0 0 0 0 1 0 1 0 1 0 1 0 1 0	San José State	Southern W L	Total 7 2
Wake Forest Total Atlantic Sun Fla. Gulf Coast Jacksonville Kennesaw State Lipscomb North Florida Northern Kentucky S.C. Upstate Stetson Total Atlantic 10 Davidson Dayton Duquesne Fordham George Mason Geo. Washington La Salle Massachusetts Rhode Island Richmond St. Bonaventure St. Joseph's Saint Louis	3 10 W L 0 0 0 0 0 0 0 0 0 0 0 0 0 0 0 0 0 0 0 0 0 1 0 0 0 0 0 0 0 0 0 0 0 0 0 0 0 0 0 0 0 0 0 0 0 0 0 0 0 0 0 0 0 0 0 0 0 0 0 0 0 0 0 0 0 0 0 0 0 0 0 0	Michigan Michigan State Minnesota Nebraska Northwestern Ohio State Penn State Penn State Purdue Rutgers Wisconsin Total Big 12 Baylor Iowa State Kansas Kansas State Oklahoma Oklahoma State TCU Texas Texas Tech West Virginia Total Big West Cal Poly CS Fullerton CSUN Hawai'i	0 2 0 1 2 1 0 0 0 0 0 0 0 2 2 1 0 1 1 0 5 8 W L 1 0 0 3 1 1 1 2 1 1 0 1 2 1 1 2 2 1 1 2 2 2 0 15 24 W L 9 2 9 2 9 2 10 3 10 3 10 4 10 4 10 4 10 4 10 4 10 4 10 4 10 4	Ivy League Brown Columbia Cornell Dartmouth Harvard Pennsylvania Princeton Yale Total Metro Atlantic Canisius Fairfield Iona Manhattan Marist Monmouth Niagara Quinnipiac Rider St. Peter's Siena Total Mid-American Akron Ball State Bowling Green	W L 1 1 0 0 0 0 0 0 0 0 1 0 1 0 1 0 1 0 1	San José State	Southern W L	Total 7 2
Wake Forest Total Atlantic Sun Fla. Gulf Coast Jacksonville Kennesaw State Lipscomb North Florida Northern Kentucky S.C. Upstate Stetson Total Atlantic 10 Davidson Dayton Duquesne Fordham George Mason Geo. Washington La Salle Massachusetts Rhode Island Richmond St. Bonaventure St. Joseph's Saint Louis YCU Total	3 10 W L 0 0 0 0 0 0 0 0 0 0 0 0 0 0 0 0 0 0 0	Michigan Michigan State Minnesota Nebraska Northwestern Ohio State Penn State Penn State Purdue Rutgers Wisconsin Total Big 12 Baylor Iowa State Kansas Kansas State Oklahoma Oklahoma State TCU Texas Texas Tech West Virginia Total Big West Cal Poly CS Fullerton CSUN Hawai'i Long Beach State	0 2 0 1 2 1 0 0 0 0 0 0 0 2 2 1 0 1 1 0 5 8 W L 1 0 0 3 1 1 1 2 1 1 2 1 1 2 2 1 1 2 2 2 1 2 2 2 1 1 2 3 1 4 1 5 1 5 1 6 1 7 1 7 1 7 1 7 1 7 1 7 1 7 1 7 1 7 1 7	Ivy League Brown Columbia Cornell Dartmouth Harvard Pennsylvania Princeton Yale Total Metro Atlantic Canisius Fairfield Iona Manhattan Marist Monmouth Niagara Quinnipiac Rider St. Peter's Siena Total Mid-American Akron Ball State Bowling Green Buffalo	W L 1 1 0 0 0 0 0 0 0 0 1 0 1 0 1 0 1 0 1	San José State	Southern W L	Total 7 2
Make Forest Total Atlantic Sun Fla. Gulf Coast Jacksonville Kennesaw State Lipscomb North Florida Northern Kentucky S.C. Upstate Stetson Total Atlantic 10 Davidson Dayton Duquesne Fordham George Mason Geo. Washington La Salle Massachusetts Rhode Island Richmond St. Bonaventure St. Joseph's Saint Louis VCU Total	3 10 W L 0 0 0 0 0 0 0 0 0 0 0 0 0 0 0 0 0 0 0	Michigan Michigan State Minnesota Nebraska Northwestern Ohio State Penn State Penn State Penn State Rutgers Wisconsin Total Big 12 Baylor lowa State Kansas Kansas State Oklahoma Oklahoma State TCU Texas Texas Tech West Virginia Total Big West Cal Poly CS Fullerton CSUN Hawai'i Long Beach State UC Davis	0 2 0 1 2 1 0 0 0 0 0 0 0 0 0 1 1 0 5 8	Ivy League Brown Columbia Cornell Dartmouth Harvard Pennsylvania Princeton Yale Total Metro Atlantic Canisius Fairfield Iona Manhattan Marist Monmouth Niagara Quinnipiac Rider St. Peter's Siena Total Mid-American Akron Ball State Bowling Green Buffalo Central Michigan	W L 1 1 0 0 0 0 0 0 0 0 1 0 1 0 1 0 1 0 1	San José State	Southern W L	Total 7 2
Make Forest Total Atlantic Sun Fla. Gulf Coast Jacksonville Kennesaw State Lipscomb North Florida Northern Kentucky S.C. Upstate Stetson Total Atlantic 10 Davidson Dayton Duquesne Fordham George Mason Geo. Washington La Salle Massachusetts Rhode Island Richmond St. Bonaventure St. Joseph's Saint Louis VCU Total Big East Butler	W L	Michigan Michigan State Minnesota Nebraska Northwestern Ohio State Penn State Penn State Penn State Rutgers Wisconsin Total Big 12 Baylor Iowa State Kansas Kansas State Oklahoma Oklahoma State TCU Texas Texas Tech West Virginia Total Big West Cal Poly CS Fullerton CSUN Hawai'i Long Beach State UC Davis UC Irvine	0 2 0 1 2 1 0 0 0 0 0 0 0 0 0 1 1 0 5 8	Ivy League Brown Columbia Cornell Dartmouth Harvard Pennsylvania Princeton Yale Total Metro Atlantic Canisius Fairfield Iona Manhattan Marist Monmouth Niagara Quinnipiac Rider St. Peter's Siena Total Mid-American Akron Ball State Bowling Green Buffalo Central Michigan Eastern Michigan	W L	San José State	Southern W L	Total 7 2
Wake Forest Total Atlantic Sun Fla. Gulf Coast Jacksonville Kennesaw State Lipscomb North Florida Northern Kentucky S.C. Upstate Stetson Total Atlantic 10 Davidson Dayton Duquesne Fordham George Mason Geo. Washington La Salle Massachusetts Rhode Island Richmond St. Bonaventure St. Joseph's Saint Louis YCU Total Big East Butler Creighton	3 10 W L 0 0 0 0 0 0 0 0 0 0 0 0 0 0 0 0 0 0 0 0 0 0 0 0 0 0 0 0 0 0 0 0 0 0 0 0 0 0 0 0 0 0 0 0 0 0 0 0 0 0 0 0 0 0 0 0 0 0 0 0 0 0 0 0 0 0 0 0 0 0 0 0 0 0 0 0 0 0 0 0 0 0 0 0 0 0 0 0 0 0 0 0 0 0 0 0 0 0 0 0 0 0 0 0 0 0 0 0 0 0 0 0 0 0 0 0 0 0 0 0 0 0 0 0 0 0 0 0 0 0 0 0 0 0 0 0 0 0 0 0 0 0 0 0 0 0 0 0 0 0 0 0 0 0 0 0 0 0 0 0 0 0 0 0 0 0 0 0 0 0 0 0 0 0 0 0 0 0 0 0 0 0 0 0 0 0 0 0 0 0 0 0 0 0 0 0 0 0 0 0 0 0 0 0 0 0 0 0 0 0 0 0 0 0 0 0 0 0 0 0 0 0 0 0 0 0 0 0 0 0 0 0 0 0 0 0 0 0 0 0 0 0 0 0 0 0 0 0 0 0 0 0 0 0 0 0 0 0 0 0 0 0 0 0 0 0 0 0 0 0 0 0 0 0 0 0 0 0 0 0 0 0 0 0 0 0 0 0 0 0 0 0 0 0 0 0 0 0 0 0 0 0 0 0 0 0 0 0 0 0 0 0 0 0 0 0 0 0 0 0 0 0 0 0 0 0 0 0 0 0 0 0 0 0 0 0 0 0 0 0 0 0 0 0 0 0 0 0 0 0 0 0 0 0 0 0 0 0 0 0 0 0 0 0 0 0 0 0 0 0 0 0 0 0 0 0 0 0 0 0 0 0 0 0 0 0 0 0 0 0 0 0 0 0 0 0 0 0 0 0 0 0 0 0 0 0 0 0 0 0 0 0 0 0 0 0 0 0 0 0 0 0 0 0 0 0 0 0 0 0 0 0 0 0 0 0 0 0 0 0 0 0 0 0 0 0 0 0 0 0 0 0 0 0 0 0 0 0 0 0 0 0 0 0 0 0 0 0 0 0 0 0 0 0 0 0 0 0 0 0 0 0 0 0 0 0 0 0 0 0 0 0 0 0 0 0 0 0 0 0 0 0 0 0 0 0 0 0 0 0 0 0 0 0 0 0 0 0 0 0 0 0 0 0 0 0 0 0 0 0 0 0 0 0 0 0 0 0 0 0 0 0 0 0 0 0 0 0 0 0 0 0 0 0 0 0 0 0 0 0 0 0 0 0 0 0 0 0 0 0 0 0 0 0 0 0 0 0 0 0 0 0 0 0 0 0 0 0 0 0 0 0 0 0 0 0 0 0 0 0 0 0 0 0 0 0 0 0 0 0 0 0 0 0 0 0 0 0 0 0 0 0 0 0 0 0 0 0 0 0 0 0 0 0 0 0 0 0 0 0 0 0 0 0 0 0 0 0 0 0 0 0 0 0 0 0 0 0 0 0 0 0 0 0 0 0 0 0 0 0 0 0 0 0 0 0 0 0 0 0 0 0 0 0 0 0 0 0 0 0 0 0 0 0 0 0 0 0 0 0 0 0 0 0 0 0 0 0 0 0 0 0 0 0 0 0 0 0 0 0 0 0 0 0 0 0 0 0 0 0 0 0 0 0 0 0 0 0 0 0 0 0 0 0 0 0 0 0 0 0 0 0 0 0 0 0 0 0 0 0 0 0 0 0 0 0 0 0 0 0 0 0 0 0 0 0 0 0 0 0 0 0 0 0 0 0 0 0 0 0 0 0 0 0 0 0 0 0 0 0 0 0 0 0 0 0 0 0 0 0 0 0 0 0 0 0 0 0 0 0 0 0 0 0 0 0 0 0 0 0 0 0 0 0 0 0 0 0 0 0 0 0 0 0 0 0 0 0 0 0 0 0 0 0 0 0 0 0 0 0 0 0 0 0 0 0 0 0 0 0 0 0 0 0 0 0 0 0 0 0 0 0 0 0 0 0 0 0 0 0 0 0 0 0 0 0 0 0 0 0 0 0 0 0 0 0 0 0 0 0 0 0 0 0 0 0 0 0 0 0 0 0 0 0 0 0 0 0 0 0 0 0 0 0 0 0 0 0 0 0 0 0 0 0 0 0 0 0 0 0 0 0 0 0 0 0 0 0 0 0 0 0 0 0 0 0 0 0 0 0 0 0 0 0 0 0 0 0 0 0 0 0 0 0 0 0 0 0 0 0 0 0 0 0 0 0 0 0 0 0 0 0 0 0 0 0 0 0 0 0 0 0 0 0 0 0 0 0	Michigan Michigan State Minnesota Nebraska Northwestern Ohio State Penn State Purdue Rutgers Wisconsin Total Big 12 Baylor lowa State Kansas Kansas State Oklahoma Oklahoma State TCU Texas Texas Tech West Virginia Total Big West Cal Poly CS Fullerton CSUN Hawai'i Long Beach State UC Davis UC Irvine UC Riverside	0 2 0 1 2 1 0 0 0 0 0 0 0 0 2 2 1 1 0 0 1 1 1 0 0 0 0	Ivy League Brown Columbia Cornell Dartmouth Harvard Pennsylvania Princeton Yale Total Metro Atlantic Canisius Fairfield Iona Manhattan Marist Monmouth Niagara Quinnipiac Rider St. Peter's Siena Total Mid-American Akron Ball State Bowling Green Buffalo Central Michigan Eastern Michigan Kent State	W L 1 1 0 0 0 0 0 0 1 0 0	San José State	Southern W L	Total 7 2
Wake Forest Total Atlantic Sun Fla. Gulf Coast Jacksonville Kennesaw State Lipscomb North Florida Northern Kentucky S.C. Upstate Stetson Total Atlantic 10 Davidson Dayton Duquesne Fordham George Mason Geo. Washington La Salle Massachusetts Rhode Island Richmond St. Bonaventure St. Joseph's Saint Louis VCU Total Big East Butler Creighton DePaul	3 10 W L 0 0 0 0 0 0 0 0 0 0 0 0 0 0 0 0 0 0 0	Michigan Michigan State Minnesota Nebraska Northwestern Ohio State Penn State Penn State Purdue Rutgers Wisconsin Total Big 12 Baylor lowa State Kansas Kansas State Oklahoma Oklahoma State TCU Texas Texas Tech West Virginia Total Big West Cal Poly CS Fullerton CSUN Hawai'i Long Beach State UC Davis UC Irvine UC Riverside UC Santa Barbara	0 2 0 1 2 1 0 0 0 0 0 0 0 2 2 1 1 0 0 1 1 1 0 0 5 8 8 W L 1 1 2 1 1 1 2 2 1 1 1 2 2 1 1 1 2 2 1 1 1 2 2 1 1 1 2 2 1 1 1 2 2 1 1 1 2 2 1 1 1 2 2 1 1 1 2 2 1 1 1 2 2 1 1 1 2 2 1 1 1 2 2 1 1 1 2 2 1 1 1 2 2 1 1 1 2 2 1 1 1 2 2 1 1 1 2 2 1 1 1 2 2 1 1 1 2 2 1 1 1 2 2 1 1 1 2 2 1 1 1 2 2 1 1 1 2 2 1 1 1 2 2 1 1 1 2 2 1 1 1 2 2 1 1 1 2 2 1 1 1 2 2 1 1 1 2 2 1 1 1 2 2 1 1 1 2 2 1 1 1 2 2 1 1 1 2 2 1 1 1 2 2 1 1 1 2 2 1 1 1 2 2 1 1 1 2 2 1 1 1 2 2 1 1 1 2 2 1 1 1 2 2 1 1 1 2 2 1 1 1 2 2 1 1 1 2 2 1 1 1 1 2 2 1 1 1 1 2 2 1 1 1 1 1 1 1 1 1 1 1 1 1 1 1 1 1 1 1 1	Ivy League Brown Columbia Cornell Dartmouth Harvard Pennsylvania Princeton Yale Total Metro Atlantic Canisius Fairfield Iona Manhattan Marist Monmouth Niagara Quinnipiac Rider St. Peter's Siena Total Mid-American Akron Ball State Bowling Green Buffalo Central Michigan Eastern Michigan Eastern Michigan Eastern Michigan Kent State Miami (Ohio)	W L 1 1 0 0 0 0 0 0 1 0 0	San José State	Southern W L	Total 7 2
Wake Forest Total Atlantic Sun Fla. Gulf Coast Jacksonville Kennesaw State Lipscomb North Florida Northern Kentucky S.C. Upstate Stetson Total Atlantic 10 Davidson Dayton Duquesne Fordham George Mason Geo. Washington La Salle Massachusetts Rhode Island Richmond St. Bonaventure St. Joseph's Saint Louis YCU Total Big East Butler Creighton	3 10 W L 0 0 0 0 0 0 0 0 0 0 0 0 0 0 0 0 0 0 0 0 0 0 0 0 0 0 0 0 0 0 0 0 0 0 0 0 0 0 0 0 0 0 0 0 0 0 0 0 0 0 0 0 0 0 0 0 0 0 0 0 0 0 0 0 0 0 0 0 0 0 0 0 0 0 0 0 0 0 0 0 0 0 0 0 0 0 0 0 0 0 0 0 0 0 0 0 0 0 0 0 0 0 0 0 0 0 0 0 0 0 0 0 0 0 0 0 0 0 0 0 0 0 0 0 0 0 0 0 0 0 0 0 0 0 0 0 0 0 0 0 0 0 0 0 0 0 0 0 0 0 0 0 0 0 0 0 0 0 0 0 0 0 0 0 0 0 0 0 0 0 0 0 0 0 0 0 0 0 0 0 0 0 0 0 0 0 0 0 0 0 0 0 0 0 0 0 0 0 0 0 0 0 0 0 0 0 0 0 0 0 0 0 0 0 0 0 0 0 0 0 0 0 0 0 0 0 0 0 0 0 0 0 0 0 0 0 0 0 0 0 0 0 0 0 0 0 0 0 0 0 0 0 0 0 0 0 0 0 0 0 0 0 0 0 0 0 0 0 0 0 0 0 0 0 0 0 0 0 0 0 0 0 0 0 0 0 0 0 0 0 0 0 0 0 0 0 0 0 0 0 0 0 0 0 0 0 0 0 0 0 0 0 0 0 0 0 0 0 0 0 0 0 0 0 0 0 0 0 0 0 0 0 0 0 0 0 0 0 0 0 0 0 0 0 0 0 0 0 0 0 0 0 0 0 0 0 0 0 0 0 0 0 0 0 0 0 0 0 0 0 0 0 0 0 0 0 0 0 0 0 0 0 0 0 0 0 0 0 0 0 0 0 0 0 0 0 0 0 0 0 0 0 0 0 0 0 0 0 0 0 0 0 0 0 0 0 0 0 0 0 0 0 0 0 0 0 0 0 0 0 0 0 0 0 0 0 0 0 0 0 0 0 0 0 0 0 0 0 0 0 0 0 0 0 0 0 0 0 0 0 0 0 0 0 0 0 0 0 0 0 0 0 0 0 0 0 0 0 0 0 0 0 0 0 0 0 0 0 0 0 0 0 0 0 0 0 0 0 0 0 0 0 0 0 0 0 0 0 0 0 0 0 0 0 0 0 0 0 0 0 0 0 0 0 0 0 0 0 0 0 0 0 0 0 0 0 0 0 0 0 0 0 0 0 0 0 0 0 0 0 0 0 0 0 0 0 0 0 0 0 0 0 0 0 0 0 0 0 0 0 0 0 0 0 0 0 0 0 0 0 0 0 0 0 0 0 0 0 0 0 0 0 0 0 0 0 0 0 0 0 0 0 0 0 0 0 0 0 0 0 0 0 0 0 0 0 0 0 0 0 0 0 0 0 0 0 0 0 0 0 0 0 0 0 0 0 0 0 0 0 0 0 0 0 0 0 0 0 0 0 0 0 0 0 0 0 0 0 0 0 0 0 0 0 0 0 0 0 0 0 0 0 0 0 0 0 0 0 0 0 0 0 0 0 0 0 0 0 0 0 0 0 0 0 0 0 0 0 0 0 0 0 0 0 0 0 0 0 0 0 0 0 0 0 0 0 0 0 0 0 0 0 0 0 0 0 0 0 0 0 0 0 0 0 0 0 0 0 0 0 0 0 0 0 0 0 0 0 0 0 0 0 0 0 0 0 0 0 0 0 0 0 0 0 0 0 0 0 0 0 0 0 0 0 0 0 0 0 0 0 0 0 0 0 0 0 0 0 0 0 0 0 0 0 0 0 0 0 0 0 0 0 0 0 0 0 0 0 0 0 0 0 0 0 0 0 0 0 0 0 0 0 0 0 0 0 0 0 0 0 0 0 0 0 0 0 0 0 0 0 0 0 0 0 0 0 0 0 0 0 0 0 0 0 0 0 0 0 0 0 0 0 0 0 0 0 0 0 0 0 0 0 0 0 0 0 0 0 0 0 0 0 0 0 0 0 0 0 0 0 0 0 0 0 0 0 0 0 0 0 0 0 0 0 0 0 0 0 0 0 0 0 0 0 0 0 0 0 0 0 0 0 0 0 0 0 0 0 0 0 0 0 0 0 0 0 0 0 0 0 0 0 0 0 0 0 0 0 0 0 0 0 0 0 0 0 0 0 0 0 0 0 0 0 0 0 0 0 0 0 0 0 0 0 0 0 0 0 0 0 0 0 0 0 0 0 0 0 0 0 0 0 0 0 0 0 0 0 0 0 0 0 0 0 0 0 0 0 0 0 0 0 0 0 0 0 0 0	Michigan Michigan State Minnesota Nebraska Northwestern Ohio State Penn State Penn State Purdue Rutgers Wisconsin Total Big 12 Baylor lowa State Kansas Kansas State Oklahoma Oklahoma State TCU Texas Texas Tech West Virginia Total Big West Cal Poly CS Fullerton CSUN Hawai'i Long Beach State UC Davis UC Irvine UC Riverside UC Santa Barbara	0 2 0 1 2 1 0 0 0 0 0 0 0 0 2 2 1 1 0 0 1 1 1 0 0 0 0	Ivy League Brown Columbia Cornell Dartmouth Harvard Pennsylvania Princeton Yale Total Metro Atlantic Canisius Fairfield Iona Manhattan Marist Monmouth Niagara Quinnipiac Rider St. Peter's Siena Total Mid-American Akron Ball State Bowling Green Buffalo Central Michigan Eastern Michigan Kent State	W L 1 1 0 0 0 0 0 0 1 0 0	San José State	Southern W L	Total 7 2
Make Forest Total Atlantic Sun Fla. Gulf Coast Jacksonville Kennesaw State Lipscomb North Florida Northern Kentucky S.C. Upstate Stetson Total Atlantic 10 Davidson Dayton Duguesne Fordham George Mason Geo. Washington La Salle Massachusetts Rhode Island Richmond St. Bonaventure St. Joseph's Saint Louis VCU Total Big East Butler Creighton DePaul Georgetown	3 10 W L 0 0 0 0 0 0 0 0 0 0 0 0 0 0 0 0 0 0 0 0 0 0 0 0 0 0 0 0 0 0 0 0 0 0 0 0 0 0 0 0 0 0 0 0 0 0 0 0 0 0 0 0 0 0 0 0 0 0 0 0 0 0 0 0 0 0 0 0 0 0 0 0 0 0 0 0 0 0 0 0 0 0 0 0 0 0 0 0 0 0 0 0 0 0 0 0 0 0 0 0 0 0 0 0 0 0 0 0 0 0 0 0 0 0 0 0 0 0 0 0 0 0 0 0 0 0 0 0 0 0 0 0 0 0 0 0 0 0 0 0 0 0 0 0 0 0 0 0 0 0 0 0 0 0 0 0 0 0 0 0 0 0 0 0 0 0 0 0 0 0 0 0 0 0 0 0 0 0 0 0 0 0 0 0 0 0 0 0 0 0 0 0 0 0 0 0 0 0 0 0 0 0 0 0 0 0 0 0 0 0 0 0 0 0 0 0 0 0 0 0 0 0 0 0 0 0 0 0 0 0 0 0 0 0 0 0 0 0 0 0 0 0 0 0 0 0 0 0 0 0 0 0 0 0 0 0 0 0 0 0 0 0 0 0 0 0 0 0 0 0 0 0 0 0 0 0 0 0 0 0 0 0 0 0 0 0 0 0 0 0 0 0 0 0 0 0 0 0 0 0 0 0 0 0 0 0 0 0 0 0 0 0 0 0 0 0 0 0 0 0 0 0 0 0 0 0 0 0 0 0 0 0 0 0 0 0 0 0 0 0 0 0 0 0 0 0 0 0 0 0 0 0 0 0 0 0 0 0 0 0 0 0 0 0 0 0 0 0 0 0 0 0 0 0 0 0 0 0 0 0 0 0 0 0 0 0 0 0 0 0 0 0 0 0 0 0 0 0 0 0 0 0 0 0 0 0 0 0 0 0 0 0 0 0 0 0 0 0 0 0 0 0 0 0 0 0 0 0 0 0 0 0 0 0 0 0 0 0 0 0 0 0 0 0 0 0 0 0 0 0 0 0 0 0 0 0 0 0 0 0 0 0 0 0 0 0 0 0 0 0 0 0 0 0 0 0 0 0 0 0 0 0 0 0 0 0 0 0 0 0 0 0 0 0 0 0 0 0 0 0 0 0 0 0 0 0 0 0 0 0 0 0 0 0 0 0 0 0 0 0 0 0 0 0 0 0 0 0 0 0 0 0 0 0 0 0 0 0 0 0 0 0 0 0 0 0 0 0 0 0 0 0 0 0 0 0 0 0 0 0 0 0 0 0 0 0 0 0 0 0 0 0 0 0 0 0 0 0 0 0 0 0 0 0 0 0 0 0 0 0 0 0 0 0 0 0 0 0 0 0 0 0 0 0 0 0 0 0 0 0 0 0 0 0 0 0 0 0 0 0 0 0 0 0 0 0 0 0 0 0 0 0 0 0 0 0 0 0 0 0 0 0 0 0 0 0 0 0 0 0 0 0 0 0 0 0 0 0 0 0 0 0 0 0 0 0 0 0 0 0 0 0 0 0 0 0 0 0 0 0 0 0 0 0 0 0 0 0 0 0 0 0 0 0 0 0 0 0 0 0 0 0 0 0 0 0 0 0 0 0 0 0 0 0 0 0 0 0 0 0 0 0 0 0 0 0 0 0 0 0 0 0 0 0 0 0 0 0 0 0 0 0 0 0 0 0 0 0 0 0 0 0 0 0 0 0 0 0 0 0 0 0 0 0 0 0 0 0 0 0 0 0 0 0 0 0 0 0 0 0 0 0 0 0 0 0 0 0 0 0 0 0 0 0 0 0 0 0 0 0 0 0 0 0 0 0 0 0 0 0 0 0 0 0 0 0 0 0 0 0 0 0 0 0 0 0 0 0 0 0 0 0 0 0 0 0 0 0 0 0 0 0 0 0 0 0 0 0 0 0 0 0 0 0 0 0 0 0 0 0 0 0 0 0 0 0 0 0 0 0 0 0 0 0 0 0 0 0 0 0 0 0 0 0 0 0 0 0 0 0 0 0 0 0 0 0 0 0 0 0 0 0 0 0 0 0 0 0 0 0 0 0 0 0 0 0 0 0 0 0 0 0 0 0 0 0 0 0 0 0 0 0 0 0 0 0 0 0 0 0 0 0 0 0 0 0 0 0 0 0 0 0 0 0 0 0 0 0 0 0 0 0 0 0 0 0 0 0 0 0 0 0 0 0 0 0 0 0 0 0 0	Michigan Michigan State Minnesota Nebraska Northwestern Ohio State Penn State Penn State Purdue Rutgers Wisconsin Total Big 12 Baylor lowa State Kansas Kansas State Oklahoma Oklahoma State TCU Texas Texas Tech West Virginia Total Big West Cal Poly CS Fullerton CSUN Hawai'i Long Beach State UC Davis UC Irvine UC Riverside UC Santa Barbara	0 2 0 1 2 1 0 0 0 0 0 0 0 2 2 1 1 0 0 1 1 1 0 0 5 8 8 W L 1 1 2 1 1 1 2 2 1 1 1 2 2 1 1 1 2 2 1 1 1 2 2 1 1 1 2 2 1 1 1 2 2 1 1 1 2 2 1 1 1 2 2 1 1 1 2 2 1 1 1 2 2 1 1 1 2 2 1 1 1 2 2 1 1 1 2 2 1 1 1 2 2 1 1 1 2 2 1 1 1 2 2 1 1 1 2 2 1 1 1 2 2 1 1 1 2 2 1 1 1 2 2 1 1 1 2 2 1 1 1 2 2 1 1 1 2 2 1 1 1 2 2 1 1 1 2 2 1 1 1 2 2 1 1 1 2 2 1 1 1 2 2 1 1 1 2 2 1 1 1 2 2 1 1 1 2 2 1 1 1 2 2 1 1 1 2 2 1 1 1 2 2 1 1 1 2 2 1 1 1 2 2 1 1 1 2 2 1 1 1 2 2 1 1 1 2 2 1 1 1 2 2 1 1 1 2 2 1 1 1 2 2 1 1 1 2 2 1 1 1 1 2 2 1 1 1 1 2 2 1 1 1 1 1 1 1 1 1 1 1 1 1 1 1 1 1 1 1 1	Ivy League Brown Columbia Cornell Dartmouth Harvard Pennsylvania Princeton Yale Total Metro Atlantic Canisius Fairfield Iona Manhattan Marist Monmouth Niagara Quinnipiac Rider St. Peter's Siena Total Mid-American Akron Ball State Bowling Green Buffalo Central Michigan Eastern Michigan Eastern Michigan Kent State Miami (Ohio) Northern Illinois	W L 1 1 0 0 0 0 0 0 0 0 1 0 1 0 1 0 1 0 1	San José State	Southern W L	Total 7 2
Wake Forest Total Atlantic Sun Fla. Gulf Coast Jacksonville Kennesaw State Lipscomb North Florida Northern Kentucky S.C. Upstate Stetson Total Atlantic 10 Davidson Dayton Duquesne Fordham George Mason Geo. Washington La Salle Massachusetts Rhode Island Richmond St. Bonaventure St. Joseph's Saint Louis VCU Total Big East Butler Creighton DePaul	3 10 W L 0 0 0 0 0 0 0 0 0 0 0 0 0 0 0 0 0 0 0	Michigan Michigan State Minnesota Nebraska Northwestern Ohio State Penn State Penn State Purdue Rutgers Wisconsin Total Big 12 Baylor lowa State Kansas Kansas State Oklahoma Oklahoma State TCU Texas Texas Tech West Virginia Total Big West Cal Poly CS Fullerton CSUN Hawai'i Long Beach State UC Davis UC Irvine UC Riverside UC Santa Barbara	0 2 0 1 2 1 0 0 0 0 0 0 0 2 2 1 1 0 0 1 1 1 0 0 5 8 8 W L 1 1 2 1 1 1 2 2 1 1 1 2 2 1 1 1 2 2 1 1 1 2 2 1 1 1 2 2 1 1 1 2 2 1 1 1 2 2 1 1 1 2 2 1 1 1 2 2 1 1 1 2 2 1 1 1 2 2 1 1 1 2 2 1 1 1 2 2 1 1 1 2 2 1 1 1 2 2 1 1 1 2 2 1 1 1 2 2 1 1 1 2 2 1 1 1 2 2 1 1 1 2 2 1 1 1 2 2 1 1 1 2 2 1 1 1 2 2 1 1 1 2 2 1 1 1 2 2 1 1 1 2 2 1 1 1 2 2 1 1 1 2 2 1 1 1 2 2 1 1 1 2 2 1 1 1 2 2 1 1 1 2 2 1 1 1 2 2 1 1 1 2 2 1 1 1 2 2 1 1 1 2 2 1 1 1 2 2 1 1 1 2 2 1 1 1 2 2 1 1 1 2 2 1 1 1 2 2 1 1 1 2 2 1 1 1 2 2 1 1 1 1 2 2 1 1 1 1 2 2 1 1 1 1 1 1 1 1 1 1 1 1 1 1 1 1 1 1 1 1	Ivy League Brown Columbia Cornell Dartmouth Harvard Pennsylvania Princeton Yale Total Metro Atlantic Canisius Fairfield Iona Manhattan Marist Monmouth Niagara Quinnipiac Rider St. Peter's Siena Total Mid-American Akron Ball State Bowling Green Buffalo Central Michigan Eastern Michigan Eastern Michigan Eastern Michigan Kent State Miami (Ohio)	W L 1 1 0 0 0 0 0 0 1 0 0	San José State	Southern W L	Total 7 2



Air Force (34-9) Record at SDSU16-4	Alcorn State (cont.) 12-1-00	Baylor (1-0) 12-2-88HW85-40	Brigham Young (cont.) 1-31-02A
Record at AF16-5	12-1-00 A	12-2-0003-40	3-2-02HL56-72
Record at Neutral2-0	American (1-0)	Biola (4-3)	1-23-03 H L
Most Points SDSU89, 1997	12-19-02HW62-45	1-22-77AL60-70	2-22-03 A L56-87
Most Points AF79, 2002		2-23-78HL58-79	2-7-04 H L50-82
Largest Margin SDSU51, 2009	Arizona (14-4)	12-19-78HL48-50	3-4-04 A L 45-56
Largest Margin AF29, 2006	Record at SDSU7-2	11-20-79 H	2-3-05 A L
Longest SDSU Win Streak	Record at ARIZ	11-13-81	3-5-05 H L
Longest AF Win Streak	Most Points SDSU	11-21-63 H	1-21-06 H L 49-67
1-11-97 H	Most Points ARIZ	12-20-1011	1-25-07
2-6-97	Largest Margin SDSU51, 1980	Bishop's (1-0)	2-24-07A L
2-7-98	Largest Margin ARIZ18, 1996	12-6-80H	1-23-08H
2-26-98HW68-59	Longest SDSU Win Streak12		2-23-08 A L 43-46
1-22-00AL72-77	Longest ARIZ Win Streak4	Boise State (8-6)	1-24-09HW56-36
2-19-00H	Current StreakSDSU 2	Record at SDSU5-2	2-25-09 A
1-18-01 A	1-25-80A	Record at Boise State2-3	1-23-10 A L63-73
2-17-01HW57-30	2-23-80 H	Record at Neutral0-0	2-24-10HW73-71
1-26-02 HW58-50 2-21-02 AW83-79	1-31-81HW73-54 2-21-81AW64-46	Most Points SDSU	3-12-10NW
2-1-03	1-29-82 A	Most Points BSU86, 2018 Largest Margin SDSU41, 2013	2-26-11
2-27-03HW	2-26-82HW74-52	Largest Margin BSU30, 2016	3-23-13 A L 58-69
1-31-04	1-21-83	Longest SDSU Win Streak5	0 20 10
2-26-04H	2-5-83AW64-63	Longest BSU Win Streak5	Brown (1-1)
1-27-05 HL44-48	2-2-84AW68-66	Current StreakBSU 5	12-30-03 N L 49-57
2-26-05	3-3-84HW75-63	12-2005HW54-51	12-28-06HW63-52
1-7-06 (ot)HL59-63	1-11-85 H	2-1-12	
2-8-06	2-14-85 A	2-29-12HW58-41	California (4-2)
1-14-07 H	1-11-93AL58-75	2-6-13	12-14-78
2-15-07 A L	12-11-93 H L 58-63 12-19-96 H L 48-66	3-9-13 H	3-12-81N
3-8-08 H	11-23-98 A L	2-5-14HHW	12-3-95HW82-70
1-7-09 H	11-21-09HW57-38	2-7-15	12-22-00 H
2-7-09A	12-3-17 A	2-28-15AL58-64	11-18-01
2-3-10 AW68-48		1-16-16HL45-75	
3-6-10HW87-52	Arizona State (10-8)	2-27-16 A L63-68	Cal Poly Pomona (8-11)
1-19-11AL58-61	1-14-78 A L	1-7-17 H	12-17-76AL38-103
2-19-11HW68-50 1-21-12AW75-62	1-26-80 A	1-13-18 H L	2-5-77 A L 68-82 3-4-77 H L 47-80
1-21-12	12-19-80N	2-27-18AL	12-9-77
3-9-12NW	1-30-81HW	Boston College (0-1)	12-8-78
2-2-13HW68-46	2-20-81	12-21-98HL56-86	3-3-78
3-6-13	1-30-82 A L57-78		2-9-79HL59-72
1-11-14HW72-39	2-24-82HL67-69	Brigham Young (14-29)	12-7-79AL60-63
2-15-14	1-22-83 HL	12-23-77HL60-70	1-5-80HW60-53
3-10-14NW63-56	2-4-83 L	11-28-81H	12-20-80 A
12-31-14	2-4-84 A L	1-10-91 (ot)HW74-70	2-17-81HW64-50 12-11-81AL
1-21-15	3-1-84HW	2-7-91 A	12-11-81
1-25-17 H L	2-16-85	3-5-92	11-28-84 H
2-28-17	12-19-88	2-6-93	12-21-85 A L
2-3-18 A L	12-31-89HL50-76	3-4-93HW73-57	1-6-87
2-17-18 H L	12-7-93HW76-46	1-15-94HW74-56	1-12-8876-50
	1-5-95A	2-24-94 A L66-68	1-2-91HW72-54
Alabama (1-0)		1-14-95 A	12-10-91HW72-49
12-28-94NW79-76	Arkansas Pine-Bluff (1-0)	2-23-95HW87-63	C I D I (0.0)
Alabama State (1-0)	11-14-11HW86-43	1-11-96HW85-59 2-24-96AL61-78	Cal Poly (9-2) 12-18-76
11-25-88	Army (1-0)	1-16-99 (ot)	12-2-77
02-07	11-27-93	2-13-99	2-1-78
Alaska Anchorage (1-0)		1-15-00	12-1-78HW
1-10-80H	Auburn (2-0)	2-12-00 A L58-84	1-7-96HW64-31
	12-30-09HW66-55	3-8-00 N L	1-2-01
Alcorn State (1-1)	11-23-12NW78-57	1-11-01HW63-61	11-16-01
11-24-89 NL48-67		2-10-01 A L 53-76	12-7-06 (ot)HW70-68

Cal Poly (cont.)

11-29-07 A W80-70 12-21-11 H W79-78 12-16-12 A W73-56



	sfield (1-1)
	L62-73
Cal Bap	tist (0-0)
First I	Neeting
Cal State Domi	nguez Hills (2-0)
	72-33
11-18-12H	
Cal State Full	erton (22-17)
	15-5
	7-11
	0-1
	91 (twice)
	102, 1978
	41, 1994 45, 1977
	43, 1977 ık8
	6 (twice)
	SDSU 8
	L40-78
	56-101
1-10-78H	76-80
2-11-78A	65-102
	42-58
	48-53
	W66-58
	91-77
	L58-97
	80-77
	77-65
2-21-84A	78-64
	65-73
	83-73
	L70-71
	91-72
	W68-59
	55-65
	L53-55
	56-57
	L65-71
	L60-68
	71-68
1-22-90 A	42-61
	L49-77
	85-44
	80-51
	84-47
	73-50
	W69-43 76-45
. =	

12-10-76		L	62-6/
1-5-78			
1-21-78			
12-9-78			
2-16-79			
2 10 7 7			
cs	UN (1	0-3)	
Record at SDSU			6-1
Record at CSUN			3-2
Record at Neutral			
Most Points SDSU			
Most Points CSUN			
Largest Margin SDS			
Largest Margin CSU	IN	••••••	19 2003
Longest SDSU Win S			
Longest CSUN Win S			
Current Streak			
2-14-78 (ot)			
2-6-79			
11-27-79			
12-18-80			
11-26-83			
12-1-87			
2-19-91			
1-11-92			
12-28-02			
12-6-03			
12-20-14			
12-7-15			
11-14-17	H	W	58-55
_			
	nisius (,, , ,
1-4-05	Н	L	61-/1
Com	Lonari	/1_ 0 \	
11-22-02	tenary H		75-58
11 22 02			7 5 50
Central Con	necticu	t State (1-0)
Central Con			
11-27-16	N	W	80-62
11-27-16 Central	N Michiç	W jan (1-1)	80-62
Central	N Michi ę N	W jan (1-1) W	80-62) 81-45
11-27-16 Central	N Michi ę N	W jan (1-1) W	80-62) 81-45
Central	N Michi ę N	W jan (1-1) W	80-62) 81-45
Central 11-30-84 11-24-17 (ot)	N Michi ç N N	W jan (1-1) W	80-62) 81-45
Central 11-30-84 11-24-17 (ot)	Michiq N N	W gan (1-1) W L	80-62) 81-45 76-85
Central 11-30-84 11-24-17 (ot) Chatt 11-25-00	N Michię N N tanoog	W gan (1-1) W L a (0-1) L	80-62) 81-45 76-85
Central 11-30-84 11-24-17 (ot) Chatt 11-25-00	Michiq N N	W gan (1-1) W L a (0-1) L	80-62) 81-45 76-85
Central 11-30-84 11-24-17 (ot) Chatt 11-25-00	N	W gan (1-1) L a (0-1) L	80-62) 81-45 76-85
Central 11-30-84 11-24-17 (ot) Chatt 11-25-00	N	W gan (1-1) L a (0-1) L	80-62) 81-45 76-85
Central 11-30-84 11-24-17 (ot) Chatt 11-25-00 Chical	Michig N danoog H o State A	W gan (1-1) L u (0-1) L	80-62) 81-45 76-85 59-74
Central 11-30-84	Michig N danoog H o State A	W gan (1-1) L u (0-1) L	80-62) 81-45 76-85 59-74
Central 11-30-84	Michig N danoog H o State A	W gan (1-1) L u (0-1) L	80-62) 81-45 76-85 59-74
Central 11-30-84	Michig N danoog H o State A	W gan (1-1) L a (0-1) L (0-1) L	80-62) 81-45 76-85 59-74
Central 11-30-84	MichigN	W yan (1-1) a (0-1) (0-1) L	80-62) 81-45 76-85 59-74 53-62
Central 11-30-84	N	W gan (1-1)L a (0-1)L (0-1)L (0-1)L	80-62)81-4576-8559-7453-6245-62
Central 11-30-84	N	W	80-62)81-4576-8559-7453-6245-6245-62
Central 11-30-84	N	W	80-62)81-4576-8559-7453-6245-6245-62
Central 11-30-84	Michique Michique Michique Michique Michique Michique Michique Michique Michigan Mic	W	80-6281-4559-7453-6245-6251-7053-67
Central 11-30-84		W	80-62)81-4576-8559-7453-6245-6253-67
Central 11-30-84	Michique Michique Michique Michique Michique Michique Michique Michigan Mic	W	80-62)81-4576-8559-7453-6245-6253-67)53-67
Central 11-30-84	Michique Michique Michique Michique Michique Michique Michique Michigan Mic	W	80-62)81-4576-8559-7453-6245-6251-7053-67)16-1010-16
Central 11-30-84	Michique Michique Michique Michique Michique Michique Michique Michigan Mic	W	80-62)81-4576-8559-7453-6245-6251-7053-67)16-101-3

Cal State Los Angeles (3-2)

Largest Margin CSL	J		47, 2014
Longest SDSU Win	Streal	C	10
Longest CSU Win St	reak .	•••••	9
Current Streak 2-28-91 (ot)		 I	LSU 9
1-31-91			
1-25-92	II H	VV W	101-67
2-20-92			
1-28-93			
2-27-93			
1-27-94			
2-6-94			
3-12-94			
1-28-95			
2-2-95	H	W	73-51
2-1-96			
2-8-96			
3-8-96			
1-19-97	A	W	70-53
2-13-97			
2-5-00	H	W	68-58
3-4-00	A	W	58-51
2-3-01			
3-1-01			
1-17-02 2-16-02			
2-6-03			
3-7-03			
1-24-04			
2-19-04			
1-20-05			
2-19-05			
1-5-06			
2-4-06			
3-7-06			
1-20-07	H	W	75-66
2-22-07			
1-30-08			
3-1-08			
1-31-09	H	W	62-61
3-4-09	A	W	68-66
1-30-10			
3-3-10			
2-2-11			
3-5-11 1-28-12			
2-25-12			
1-13-13			
2-13-13			
1-2-14			
2-1-14			
1-24-15			
2-14-15			
1-13-16			
2-3-16			
3-8-16			
1-28-17			
2-25-17			
1-3-18			
1-24-18	A	L	43-72
-			
Conr 11-27-87		ut (1-2) w	<u> ۲</u> ۵
11-27-87			

11-20-08 A L 55-99

	Creighton	(0-8)	
1-25-91			76-90
2-23-91			
3-8-91			
2-1-92			
2-1-72			
3-13-92			
3-13-92 12-22-01			
12-22-01 12-22-02 (ot)			
12-22-02 (01)	П	L	1 2-19
	Daviton /	1_0\	
12-18-10	Dayton (1- U) W	71 49
12-10-10	N	vv	7 4-02
	DePaul (2-0)	
3-21-09			76-70
11-18-11			
	Detroit (2-1)	
12-27-81			47-56
12-4-98	Н	W	78-59
12-30-01	Н	W	70-56
	Duke (0	-2)	
1-14-83	A	L	68-82
3-27-10	N	L	58-66
	Duquesne	(2-0)	
12-7-97			64-59
12-30-98	Н	W	72-65
	tern Michi		
12-30-90	H	W	73-59
	rn Washin		
1-7-05	H	W	63-59
	Fairfield		
11-27-88	N	W	/8-56
F.,	D	:. /1 A\	
	esno Pacif		00.41
12-19-12	П	W	90-41
Fre	sno State	(26-20)	
Record at SDSU			13-8
Record at FS			
Record at Neut			
Most Points SDS	SU		97. 1995
Most Points FS			93 1990
Largest Margin			
Largest Margin			
Longest SDSU V			
Longest FS Win			
Current Streak			
1-13-77			
12-2-77			

.94-80

..66-61

1-14-88 2-13-88 3-10-88

Most Points CSU.......95, 2014

Largest Margin SDSU39, 1992

..71-61

..59-58

12-22-16...

11-18-17



F	Ca /	. \
	State (con	
1-15-91	. AL	69-85
1-21-92	.HL	84-86
1-15-93		
2-13-93	. AW	58-55
3-10-93	. NW	62-38
1-22-94	۸ w	75-50
3-5-94	. HW	83-58
3-11-94	.HW	73-53
2-17-95	н w	07 25
3-3-95		
2-16-96	. AW	74-57
3-1-96		
3-6-96	. NW	69-48
1-4-97	. AW	63-50
1-30-97		
1-2-98	.HL	52-74
2-1-98	Δ Ι	72-82
1-30-99		
2-25-99	. A L	55-68
11-30-02	Δ Ι	49-59
1-9-13		
2-9-13	. AW	74-49
3-16-13	N I	70-76
1-15-14		
3-1-14	.HL	63-67
1-3-15	H I	44-56
1-28-15		
1-20-16	. A L	49-54
2-10-16 (ot)	H W	65-54
2-4-17		
2-22-17	. A L	50-59
1-17-18	Δ Ι	53-64
2-7-18	. П L	0U-00
Fur	man (0-1)	
11-21-14	۸ ۱	42.40
11-21-14	. A L	
George		
George	Mason (1-	-0)
George 11-25-94	Mason (1-	-0)
George 11-25-94	Mason (1-	-0)
11-25-94	e Mason (1 NW	-0) 76-60
11-25-94George V	e Mason (1: NW Vashington	-0) 76-60
11-25-94	e Mason (1: NW Vashington	-0) 76-60
11-25-94George V	e Mason (1: NW Vashington	-0) 76-60
11-25-94 George V 12-30-06	e Mason (1: NW Vashington HL	-0) 76-60 (0-1) 42-76
11-25-94 George V 12-30-06	e Mason (1: NW Vashington HL getown (0-	-0) 76-60 (0-1) 42-76
11-25-94 George V 12-30-06	e Mason (1: NW Vashington HL getown (0-	-0) 76-60 (0-1) 42-76
George V 12-30-06 George I 12-30-07	e Mason (1: NW Vashington HL Jetown (0- NL	-0) 76-60 (0-1) 42-76
George V 12-30-06 George I 12-30-07	e Mason (1: NW Vashington HL getown (0-	-0) 76-60 (0-1) 42-76
George V 12-30-06 George I 12-30-07 George V	e Mason (1: NW Vashington HL getown (0: NL	-0) 76-60 (0-1) 42-76 1)
George V 12-30-06 George I1-29-91 George V	e Mason (1- N	-0)76-60 (0-1)42-76 1)74-78
George V 12-30-06 George I 12-30-07 George V	e Mason (1- N	-0)76-60 (0-1)42-76 1)74-78
George V 12-30-06 George V 11-29-91 George V 11-29-91 George V 11-29-91	e Mason (1- N	-0)76-60 (0-1)42-76 1)74-7870-6368-85
George V 12-30-06 George V 11-29-91 George V 11-29-91 George V 11-29-91	e Mason (1- N	-0)76-60 (0-1)42-76 1)74-7870-6368-85
George V 12-30-06 George I1-29-91 George V 12-30-06 George V 12-28-92 3-17-93 George V George V	e Mason (1- N	-0)76-60 (0-1)42-76 1)74-7870-6368-85
George V 12-30-06 George V 11-29-91 George V 11-29-91 George V 11-29-91	e Mason (1- N	-0)76-60 (0-1)42-76 1)74-7870-6368-85
George V 12-30-06 George I1-29-91 George V 12-30-06 George V 12-28-92 3-17-93 George V George V	e Mason (1- N	-0)76-60 (0-1)42-76 1)74-7870-6368-85
George V 12-30-06 George I1-29-91 George V 12-30-06 George V 12-29-91 George V 12-29-91 George I1-29-91 George I2-13-96	e Mason (1- N	-0)76-60 (0-1)42-76 1)74-7870-6368-85
George V 12-30-06 George I1-29-91 George V 12-30-06 George V 12-29-91 George V 12-29-91 George I1-29-91 George I2-13-96 George V 12-13-96 George V 12-13-96	e Mason (1- N	-0)
George V 12-30-06 George I1-29-91 George V 12-30-06 George V 12-29-91 George V 11-29-91 George I1-29-91 George I1-30-96 George I1-30-91	e Mason (1- N	-0)
George V 12-30-06 George I1-29-91 George V 12-30-06 George V 12-29-91 George V 12-29-91 George I1-29-91 George I2-13-96 George V 12-13-96 George V 12-13-96	e Mason (1- N	-0)
George V 12-30-06 George I1-29-91 George V 12-30-06 George V 12-29-91 George V 11-29-91 George I1-29-91 George I1-30-96 George I1-30-91	e Mason (1- N	-0)
George V 12-30-06	e Mason (1- N	-0)
George V 12-30-06	e Mason (1-N	-0)
George V 12-30-06	e Mason (1-N	-0)
George V 12-30-06	e Mason (1-N	-0)
George V 12-30-06	e Mason (1-N	-0)
George V 12-30-06	e Mason (1-N	-0)
George V 12-30-06	e Mason (1-N	-0)
George V 12-30-06	e Mason (1-N	-0)
George V 12-30-06	e Mason (1-N	-0)

Record at Neutral .

Most Points SDSU						
Most Points UH		88, 1998				
Largest Margin SD	SU	52, 1982				
Largest Margin UH		50, 1998				
Longest SDSU Win	Streak	4				
Longest UH Win St						
Current Streak		SDSU 2				
1-15-80						
1-11-81						
1-21-82	HW	<i>I</i> 80-28				
11-29-83	HW	<i>1</i> 95-67				
2-28-86	AL	75-79				
3-2-86	AW	<i>I</i> 64-60				
1-19-87	HW	<i>1</i> 96-56				
1-20-87 (ot)	HL	67-70				
3-5-87	HW	<i>I</i> 68-62				
1-28-88						
1-30-88	A L	58-70				
1-25-89	HL	60-73				
1-26-89	HW	<i>1</i> 56-52				
2-8-90	AL	49-73				
2-10-90						
12-21-91	HL	70-72				
3-16-94	NW	<i>I</i> 81-75				
1-25-97	A L	44-54				
2-20-97						
3-7-97						
1-10-98						
2-3-98						
1-23-99						
2-20-99						
11-28-08						
11-19-11						
11-17-11	V\	1-44				
Hone In	ternational	(1-0)				
	ternational HV					
Hope In 12-10-17						
12-10-17	HW	J92-68				
12-10-17	HW	J92-68				
12-10-17 Ha 3-22-81	HW ouston (2-1) N	/92-68 /50-41				
12-10-17 Ho 3-22-81 12-4-81	HW ouston (2-1) NW HW	/92-68 /50-41 /59-57				
12-10-17 Ha 3-22-81	HW ouston (2-1) NW HW	/92-68 /50-41 /59-57				
12-10-17	HW uston (2-1) N H HL	/				
12-10-17	HW ouston (2-1) NW HL o State (2-	/92-68 /50-41 /59-57 80-84				
12-10-17	HW uston (2-1) NW HW HL o State (2-	/				
12-10-17	HW NW HW HL Co State (2- HW	7				
12-10-17	HW NW HW HL Co State (2- HW	7				
12-10-17	HWNWH	92-68 1				
12-10-17	HWHWH	7				
12-10-17	HWHWH	7				
12-10-17	HWHWH	7				
12-10-17	HWHWH					
12-10-17	HWHWH					
12-10-17	H					
12-10-17	H					
12-10-17	H					
12-10-17	H					
12-10-17	H					
12-10-17	H					
12-10-17	H					
12-10-17	H					
12-10-17	H					
12-10-17	H					
12-10-17	H	7				
12-10-17	H	7				

Jacks	son Stat	e (2-0)			
12-6-85					
11-24-07	N	W	63-44		
Kansas (1-1)					
12-30-87			76-63		
12-28-04					
Kans	as State	e (1-2)			
12-7-90					
12-28-97					
12-5-98	A	L	56-77		
		/1 A)			
12-2-83	is-Clark ⊔		111 41		
12-2-03		VV	111-41		
Long Be	each Sta	te (5-37)		
1-8-77					
1-29-77	A	L	60-76		
2-18-77					
1-26-78					
2-16-78					
12-16-78					
1-27-79					
2-15-79 1-19-80					
2-12-80					
2-11-81					
2-24-81					
3-13-81					
1-23-82	A	L	53-65		
2-17-82					
2-9-83	A	L	67-112		
3-1-83					
1-17-84					
3-7-84					
3-17-84					
1-16-85 2-5-85					
2-10-86					
2-10-00					
3-8-86					
1-8-87					
2-21-87	A	L	73-109		
3-6-87	N	L	74-108		
2-18-88					
3-1-88					
3-11-88					
1-19-89					
2-18-89 1-6-90					
2-1-90					
12-16-95					
12-10-96					
12-19-97					
11-16-08					
12-11-09	H	W	67-62		
11-16-14					
11-13-15	A	L	54-74		
_					
Long	g Island	(1-0)	20.22		
12-27-95	H	W	83-38		
1	لدديس	/1_A\			
Lon 1-4-12	igwood H	(1-U) W	70,27		
1-7-14	11	¥¥	1 1-31		
i					

Louisia	na-Monre	oe (0-2)	
1-5-85 (ot)	H	L	87-89
1-15-86	A	L	.63-109
Louisi	iana Tech	(0-2)	
3-22-85	N	L	64-94
1-13-86	A	L	43-87
	ola (III.) (
12-1-84	A	W	83-62
	la (Md.)		
12-28-05	Н	L	43-52
	Marymou		/ 4
1-5-92			
12-4-92			
12-1-93			
12-17-94			
12-19-99 11-21-00			
12-21-08			
12-21-00			
12-10-15			
11-20-16			
11-20-10	11	L	33-00
1	LSU (0-1	١	
3-18-12			56-64
J-10-12	A	L	50-07
M	laine (0-	1)	
11-28-87			65-66
11 20 07		L	05 00
McNe	ese State	(1-0)	
11-23-90			.101-55
Me	mphis (1	-1)	
1-7-81		-	56-69
12-18-93			
Mian	ni (Fla.)	(0-1)	
12-29-85	A	L	51-88
	ii (Ohio)		
12-19-13	H	W	75-64
	chigan (0		F0 70
11-29-14			
12-9-16	Н	L	57-92
A4:.L:.	Caa.	<i>(</i> 0.1)	
Micniç 12-14-79	gan State		40 E0
12-14-79	N	L	42-30
AA:	nesota (9_1\	
12-27-84			92 44
11-27-85			
11-26-10			
11-20-10		11	01-37
Mi	ssouri (2	-2)	
11-28-84			76-70
1-3-89			
11-27-99			
12-2-00			
••		=	
Missouri-	-Kansas (City (2-0)	
12-20-01			52-51
1-05-03 (ot)			



Monmouth (2-0)	Longest UNM Win Streak19	New Mexico State (cont.)	Oregon (3-3)
12-5-86N	Current Streak	1-3-86	1-6-83HW79-71
2-24-89NW71-48	1-18-92 HW91-44	1-5-00	3-16-84
2-27-07	2-15-92	New Orleans (1-0)	3-25-89
Montana (1-2)	1-24-93	12-7-85NW60-58	12-30-93
3-16-95	2-18-93HW78-51	12 / 03	12-20-95
12-21-99HW51-49	2-11-94	Nicholls State (1-0)	3-15-97NL
11-18-00 L 58-68	2-20-94HW96-38	11-26-88	0 13 //
77 10 00	3-9-94	11 20 00	Oregon State (2-4)
Montana State (2-0)	1-19-95HW85-61	North Carolina (0-1)	12-31-82
12-14-84HW87-52	2-11-95AW	1-13-83	12-31-84HL68-66
12-21-08HW85-70	3-8-95AW57-39		12-17-92HW61-50
	1-18-96 A L 56-62	North Carolina-Greensboro (1-0)	12-11-94HL55-59
Montclair State (1-0)	1-27-96 H	12-28-11HW	11-16-97HW
1-2-8164-61	3-5-97NW57-50		11-17-98AL67-71
	1-7-99 H L 53-66	North Carolina State (0-1)	
Murray State (3-0)	2-4-99 A L 51-75	12-30-13 H L 67-84	Pacific (6-5)
1-2-8981-58	1-20-00 A L 47-65		1-27-81HL62-70
3-24-8997-81	2-17-00 H L 60-66	North Dakota State (1-0)	1-23-8697-80
11-29-02N	1-20-01 A L 66-86	11-27-15 H	2-20-86AL75-102
	2-15-01HW56-53		2-2-87 A
Navy (2-0)	3-7-01NL49-55	North Texas (1-0)	2-26-87HW80-52
11-25-01HW73-69	1-23-02 HL	11-23-96NW64-40	1-4-8877-56
12-18-07HW91-33	2-23-02 A L53-63		3-3-88H
	3-6-02 N L 52-65	Northern Arizona (7-1)	12-16-88HW76-55
Nevada (10-10)	1-30-03 A L 42-75	12-29-76HW64-44	3-4-89 A L
Record at SDSU6-2	3-1-03 H L 46-64	1-13-78	1-18-90AL64-68
Record at Nevada2-6	3-12-03 NL49-54	1-5-82HW77-42	2-17-90HL68-82
Record at Neutral2-2	1-29-04 A L 42-76	12-18-89HW66-53	
Most Points SDSU90, 1984	2-28-04 H L 44-47	1-3-95	Penn (1-0)
Most Points Nevada95, 2018	1-29-05HL53-72	1-2-96HW66-61	12-30-11HW51-37
Largest Margin SDSU46, 1984	2-24-05 A L58-78	12-28-99 A L57-65	
Largest Margin Nevada23, 2017	3-9-05 N L52-81	12-30-00HW58-50	Penn State (0-2)
Longest SDSU Win Streak3	1-25-06 A L 45-76		12-4-97 A L56-70
Longest Nevada Win Streak2	2-25-06HL48-75	Northern Colorado (2-0)	11-28-98HLL53-76
Current StreakNevada 2	1-31-07 A L 46-76	12-11-79HW85-61	<u>.</u>
1-2-8490-44	3-3-07 H L 48-67	12-04-04HW68-65	Pepperdine (13-7)
11-24-03HW67-52	1-12-08 H L47-60		1-6-77
12-7-04 A L55-74	2-13-08 L54-63	Northern Illinois (1-1)	12-12-77 (ot)HL
11-14-06HL62-68	3-15-08	1-2-88 H	2-17-78
11-11-07	1-21-09	1-3-90HL79-99	12-3-78HL53-59
11-27-10AL	2-21-09HW	N .1	2-7-79
1-23-13 HW69-57 2-23-13	1-6-10	Northwestern State (1-0)	12-13-79NW65-46 11-22-80
3-14-13	2-0-10	11-14-08HW67-47	11-22-80 A
2-8-14		Notes Dame (1.1)	12-1-81
2-8-14 L	2-15-11	Notre Dame (1-1) 3-21-8171-34	2-12-81H
2-4-15	1-18-12	11-26-09NL	11-27-82 A L 59-62
3-6-15 A L	2-15-12	11-20-07	12-8-83HW95-82
3-9-15	3-10-12	Oklahoma (1-1)	12-27-83
1-27-16 H L	1-26-13	1-6-82 H	12-3-94H
1-4-17 H	2-27-13	11-27-09NL	1-4-96
2-11-17 A L	3-15-13 N	11-27-07	12-7-96HW66-51
2-10-18 HW75-72	2-22-14	Oklahoma State (0-1)	12-10-05
3-2-18	3-7-14AL46-62	12-30-12HL	12-21-06
3-5-18 (ot)NL84-95	1-7-15AL53-62	12-30-1211	12-8-09 (ot)HL
0.5 10 (01)	2-18-15HL47-63	Old Dominion (0-3)	12-7-10
New Mexico (28-33)	3-10-15NL56-57	1-11-82H	12.7 10
Record at SDSU13-12	2-6-16	1-16-83AL	Pittsburgh (1-1)
Record at UNM11-14	3-1-16	2-25-89 N L	12-30-95
Record at Neutral4-7	12-31-16 L 42-85		12-22-05 A L
Most Points SDSU98, 1995	3-3-17	Oral Roberts (1-1)	
Most Points UNM89, 2018	1-20-18 H	2-23-88HW86-61	Portland (0-2)
Largest Margin SDSU58, 1994	· · · · · · · · · · · · · · · · · · ·	12-20-03HL54-63	11-20-99NL
Largest Margin UNM43, 2017	New Mexico State (2-0)		11-20-11 N L
Longest SDSU Win Streak10	12-18-82H		
-			



Portland	State (4-2)
	92-63
11-28-97 (ot)N	66-68
	53-50
	73-51
	55-59
12-16-05H	75-71
Prairie Vie	ew A&M (2-0)
	58-53
	terian (1-0) 77-50
11-10-10п	
Prince	eton (1-0)
12-19-93N	59-47
	ence (1-0) 77-69
Z-Z0-07IV	//-07
Purd	ue (2-1)
3-20-81N	72-48
	80-74
11-26-93N	60-86
•	
	College (1-0) 81-64
12-20-01A	01-04
Quinni	ipiac (0-1)
	59-78
	ord (2-1)
	99-92
	59-65
12-28-U1H	89-42
Ric	e (0-2)
1-25-98H	63-66
2-19-98A	61-66
Rutg	ers (0-1)
12-30-85N	66-76
Sacramen	to State (4-1)
	72-51
1-11-03A	77-68
	75-47
	89-93
11-14-14H	99-91
Çı la	hu/a /1_1\
17-11-97 H	hn's (1-1) 51-42
	L
,,	
Saint M	lary's (2-3)
	68-83
	47-60
	47-52
11-1/-U/A	83-60
San Die	go (29-12)
	20-6
	9-6
	0-0

Most Points SDSU		98, 1978		
Most Points USD		91, 2017		
Largest Margin SDSU				
Largest Margin U	SD		38, 2017	
Longest SDSU Wi				
Longest USD Win				
Current Streak 2-28-78				
12-11-78				
3-2-79	Н	W	74-35	
1-22-80				
2-28-80				
12-2-80				
2-26-81				
12-10-81				
2-10-82				
1-8-83 12-3-83				
12-3-83				
12-4-84				
12-11-85				
12-21-86				
12-1-87				
12-6-88				
12-6-89				
11-27-90				
11-23-91				
12-2-92				
12-4-93 11-30-94				
11-28-95				
11-26-96				
12-11-02				
12-10-03				
11-23-04				
11-22-05				
11-19-06				
12-5-07	H	W	58-53	
11-25-08	A	L	60-63	
11-17-09 11-30-10 (ot)				
12-5-11				
12-8-12				
11-18-13				
12-9-14				
12-3-15	Н	L	53-60	
11-17-16				
11-29-17	Н	W	77-76	
San Diego Christian (2-0)				
12-21-15				
11-14-16HW80-70				
San Francisco (3-4)				
		L	52-61	
11-29-81				
12-11-82				
1-5-91				
1-7-93				
11-14-98		L	43-54	

12-1-99

Record at SJSU . Record at Neutral ..

San José State (22-8)

Record at SDSU.....

Most Points SDSU			97, twice	
Most Points SJSU			99, 2017	
Largest Margin SI	DSU		45, 1997	
Largest Margin S.				
Longest SDSU Win	n Streak .		9	
Longest SJSU Win				
Current Streak				
12-3-77	N	W	89-83	
11-16-79	N	L	46-56	
12-21-84	Н	W	97-67	
1-31-87	A	W	64-60	
2-28-87				
1-16-88				
2-11-88				
1-12-89				
2-11-89				
1-20-90				
3-1-90				
3-7-90				
1-2-97	A	W	82-37	
2-1-97	Н	W	92-47	
1-4-98				
1-29-98				
1-28-99				
2-27-99				
12-6-00				
12-6-01				
1-22-14				
2-26-14				
2-21-15				
1-6-16				
2-20-16	н	W	87-70	
1-11-17 (ot)	Α	1	80-81	
2-8-17				
3-6-17				
1-10-18				
2-24-18	н	W	85 ₋ 78	
£ £ 1 10	11			
Santa Clara (1-2)				
Record at SDSU		/	1-9	
Record at SCU			N/Δ	
Record at Neutral				

Sa	ınta Clar	a (1-2)	
Record at SDSU			1-2
Record at SCU			N/A
Record at Neutro	ıl		N/A
Most Points SDSU	J		68, 2004
Most Points SCU.			70, 2004
Largest Margin S	SDSU		17, 1981
Largest Margin S	CU		14, 2018
Longest SDSU Wi	in Streak .		1
Longest SCU Win			
Current Streak			SCU 2
12-14-81	Н	W	65-48
1-6-04	Н	L	68-70
12-14-17	Н	L	34-48
		ato (1-0)	

12-17-17		L	
Sa	vannah St	ate (1-0)	
1-2-13	Н	W	72-51
	Seton Hal	l (0-1)	
12-28-91	A	L	61-71
So	uth Caroli	na (0-3)	
11-28-09	N	L	55-58
11-23-13	Н	L	54-88
Sou	uthern Illir	iois (0-3)	

Southern Illinois (cont.)			
12-6-86	N	L	57-59
South	ern Meth	odist (1-4	l)
1-17-98	A	L	62-71
2-12-98	Н	L	54-66
12-14-03	Н	L	55-64
12-22-04	A	L	36-80
12-28-12	Н	W	88-72
Sou	thern Ut	ah (5-0)	
12-8-90	N	W	89-46
12-20-94	Н	W	77-51
12-30-04	Н	W	51-37
11-24-06	A	W	55-52
11-20-07	Н	W	86-52
9	Stanford	(4-4)	
2-12-83	A	L	60-78
3-8-83	Н	L	72-85
2-11-84	Н	W	81-67
3-10-84	A	W	86-43
2-9-85	A	W	73-59
3-8-85	Н	W	76-60
12-10-89	Н	L	45-109
3-23-09	Н	L	49-77
Stanislaus State (1-0)			
11-30-04	Н	W	80-65
Stephen F. Austin (0-1)			
11-22-96	N	L	62-67
TCU (6-13)			

	ICU (6-	13)	
Record at SDSU.			5-4
Record at TCU			
Record at Neutro	ıl		1-0
Most Points SDSI	J		84, 2010
Most Points TCU			86, 2008
Largest Margin S	SDSU		23, 2010
Largest Margin 1	CU		31, 2006
Longest SDSU W	in Streak		2
Longest TCU Win			
Current Streak			
1-15-98	A	L	68-83
2-14-98	Н	W	72-66
1-4-00	Н	W	63-51
12-2-01	A	L	49-75
1-18-06	Н	L	60-77
2-18-06	A	L	49-80
1-28-07	A	L	57-83
2-28-07	Н	L	61-78
1-9-08	A	L	63-86
2-9-08	Н	L	54-75
3-14-08	N	W	69-67
1-28-09	A	L	62-65
2-28-09	Н	W	68-63
1-16-10	A	L	63-80
2-16-10	Н	W	84-61
1-5-11	Н	L	47-49
2-5-11	A	L	52-63
1-11-12	Н	W	61-46
2-4-12	A	L	39-58

Temple (1-0)



Tennessee-Martin (0-1)	2-15-86 H L 69-82	UC Santa Barbara (18-7)	1-29-00HW54-52
12-29-03 N L56-59	3-6-86 N	Record at SDSU11-2	2-26-00 A L63-69
	1-3-87 H L 48-50	Record at UCSB6-5	1-27-01 H L
Tennessee Tech (1-0)	1-26-87 A L 53-55	Record at Neutral1-0	2-24-01
12-3-8878-56	1-9-88 H	Most Points SDSU94, 1990	1-12-02 A L 55-67
	2-4-88 59-55	Most Points UCSB85, 2016	2-9-02 H L
Texas (2-1)	1-5-89 A	Largest Margin SDSU34, 1983	1-18-03 H L
11-26-95 L 58-69	2-13-89 H	Largest Margin UCSB17, 2016	2-15-03AL61-81
12-30-08HW60-55	1-27-90 H W 67-39	Longest SDSU Win Streak3	1-17-04
3-21-10	2-22-90	Longest UCSB Win Streak2	2-14-04 H L 56-65
0 21 10	12-17-91 HW 70-49	Current StreakUCSB 1	1-15-05HW76-60
Texas A&M (0-4)	12-4-02 (ot) H L 58-61	2-12-77 A L	2-12-05 A L54-77
12-20-92HL62-63	12-2-03 A W 51-40	1-20-78 HW66-57	1-14-06 A L 54-71
3-20-94	11-13-09 A	2-3-78 A L	2-15-06 H L 48-64
12-30-10HL52-96	11-23-10 H L 66-68	1-13-79 AW51-47	1-6-07 A L 54-71
12-3-13	12-16-11 A	2-17-79HW55-37	2-8-07 H
12-0-10	11-14-12 H W 63-53	11-16-79	1-26-08 A
Texas A&M-Corpus Christi (2-0)	12-8-17 H L 65-67	1-7-84	2-27-08 HW68-50
1-17-00H	12-0-17 11 L	1-25-86 HW88-57	2-4-09 H
1-7-01	UCLA (6-23)	2-8-86	3-7-09
1-7-01A	1-25-77 A L 42-93	2-5-87HW67-57	3-14-09
Texas State (0-1)	2-25-77 H L 45-98	2-19-87	1-13-10
12-28-96	2-23-77 H L 43-76 2-28-78 H L 49-96	1-7-88HW77-51	2-13-10
12-20-70N L	2-22-78 A L 44-104	2-6-88	1-11-11
Texas Tech (1-2)	1-25-79 A L 30-90	1-7-89	2-12-11
12-15-78N	2-23-79 H L 51-84	2-2-89HW69-55	1-14-12 (ot)
11-28-86NL	1-8-80 H L 60-73	1-25-90HL57-64	2-11-12HW77-64
12-18-90HL57-72	2-7-80 A L	2-24-90 A	1-16-13AW74-60
12-10-70 II L 37-7 L	2-3-81	12-13-90HW	2-17-13 HW86-50
Toledo (0-2)	3-6-81	12-15-97HL79-82	1-18-14 A L59-74
11-23-97 H L 67-75	3-14-81 N L	1-2-99 A L 50-78	3-4-14HW64-63
12-28-98	2-2-82HL64-70	3-20-13 HW68-45	1-17-15 A L 47-64
12 20 70 72 07	3-3-82	11-30-13	3-3-15HW76-61
Tulane (0-1)	1-29-83HL56-72	12-7-14HW64-58	1-30-16 H L41-55
11-25-17 N L 46-80	2-23-83 A L 58-100	12-11-16HW84-70	3-4-16
	1-28-84 H	12-22-17AL	1-18-17 HW87-68
Tulsa (1-1)	2-15-84		2-18-17 A L
2-21-98 A L 52-54	1-19-85 H	UNLV (28-29)	1-27-18HL64-75
1-22-98 HW 80-58	2-27-85 A L 64-86	Record at SDSU18-9	2-27-18 (ot)
	1-28-86 H	Record at UNLV10-20	
UC Davis (2-3)	12-29-86 A L56-81	Record at Neutral0-0	USC (6-27)
12-3-05 A L 36-58	1-3-92 H L 59-82	Most Points SDSU92, 1997	1-21-77
12-30-05 HW 59-45	12-6-92	Most Points UNLV102, 1986	2-8-77HL61-85
11-17-06 H	12-11-98HL56-104	Largest Margin SDSU44, 1997	1-17-78HL57-69
11-19-15 H L 54-65	12-9-99AL61-82	Largest Margin UNLV41, 2001	2-7-78HL83-99
12-2-16 A L 55-75	11-12-10HL48-55	Longest SDSU Win Streak7	1-20-79HL47-61
	11-30-11 A L	Longest UNLV Win Streak9	3-1-79HL44-67
UC Irvine (19-7)	11-10-12 A L52-66	Current StreakUNLV 3	2-5-80 HL
Record at SDSU 9-5	12-15-13 H L 55-56	2-2-79 A L58-78	2-29-80 A L63-66
Record at UCI9-2	_	11-30-79AL67-90	1-21-81HL
Record at Neutral1-0	UC Riverside (5-5)	2-1-80HW75-67	3-8-81 A L
Most Points SDSU93, 1977	12-20-83 A	12-13-80	1-2-94AL62-82
Most Points UCI82, 1986	12-28-90 H	1-26-81HW78-59	12-6-94 HL
Largest Margin SDSU46, 1987	12-20-04 H L 53-65	3-15-85	12-6-95
Largest Margin UCI13, 1986	11-26-05ALL	2-1-86W	12-1-96HL60-71
Longest SDSU Win Streak7	12-4-08 H	2-6-86	12-13-97 A L51-62
Longest UCI Win Streak1	12-4-09AW66-59	1-24-87 A L	12-4-99HL60-72
Current StreakUCI 1	12-28-13HWS8-57 12-23-14AL54-64	2-7-87 H L58-63 1-21-88 H	12-19-10 A L
12-16-77			
12-19-78HW	11-16-15HL	2-20-88	11-13-1361-65
2-24-79 A	11-11-1044-/2	1-21-89 H	II C International (2 O)
12-17-79 AW 47-42	IIC Cam Diama (1.11)	2-10-89 H	U.S. International (3-0) 11-13-79
1-18-82 A L 56-58	UC San Diego (1-1) 11-28-78HW72-33	2-3-90 A L	2-8-80
2-15-82H	11-23-01 H L 59-63	1-9-97HW92-48	11-17-81
1-30-86 A	11 20-01	2-8-97	11-17-0170-37
, 55 56		2 77	



	Utah (1:	5-31)	
12-15-79	N	W	57-54
12-4-82	A	L	77-87
1-12-91			
2-9-91	A	L	58-79
2-6-92	H	W	74-51
		L	
2-4-93			
		W	
3-12-93			
1-13-94			
		W	
1-12-95			
		W	
3-11-95			
1-13-96			
2-22-96			
		W	
1-14-99			
2-11-99			
1-13-00			
2-10-00			
		L	
		L	
		L	
2-28-02			
1-25-03			
2-20-03			
2-5-04			
3-6-04			
3-10-04			
2-5-05			
3-3-05			
1-11-06			
2-11-06			
1-4-07 2-3-07			
1-16-08			
2-16-08			
1-11-09 2-11-09		L W	
2-11-09 3-14-09			
		L W	
		L	
2-21-10 3-13-10 (ot)			
		V L	
		L W	
L-7-11	A	vv	30-47

U	tah State	(6-5)		
Record at SDSU.			4-1	
Record at USU			1-4	
Record at Neutro	al		0-0	
Most Points SDS	U		132, 1983	
Most Points USU	l		79, 2014	
Largest Margin	SDSU		68, 1983	
Largest Margin	USU		19, 2016	
Longest SDSU Win Streak				
Longest USU Wi	n Streak		3	
Current Streak			USU 1	
12-5-80	Н	W	79-51	
12-2-82	A	W	96-63	
12-16-83	Н	W	132-64	
1-25-14	Н	W	88-72	
2-19-14	A	L	69-79	
1-31-15	A	W	70-59	
1-2-16	Н	L	36-55	

1-23-16	A	L	59-72	
1-14-17	A	L	47-53	
2-15-17				
12-30-17	A	L	58-62	
Ut	ah Valle	y (1-1)	01.45	
2-10-05 11-22-06	H	W	91-45	
11-22-00	A	L	44-/3	
UT	Arlingto	n (0-1)		
11-26-16			58-64	
	UTEP (1	0_4\		
12-10-82			105-72	
1-4-84				
1-14-84				
11-23-84				
12-29-87				
1-19-91 (2ot)				
2-16-91				
1-30-92 2-29-92				
1-22-93				
2-20-93				
2-13-94				
2-18-94			I .	
1-21-95	Н	W	73-50	
2-9-95				
3-10-95			I .	
1-20-96			I .	
1-25-96 1-22-97				
1-22-97 2-26-97				
1-9-99				
2-6-99				
UT Rio 1-9-04		Valley (1-		
1-7-04	П	vv	37-30	
UT S	an Anto	nio (1-1)		
		L	65-67	
12-28-10	Н	W	72-52	
v	illanova	/1 A\		
12-29-92			56-54	
1 L-L /- / L	A		50-54	
,	/irginia	(0-1)		
12-29-81	N	L	34-38	
	ke Fore			
12-28-09	Н	W	63-62	
Washington (1-3)				
11-26-11			63-51	
12-5-12			I .	
12-18-14	Н	L	48-69	
11-23-15	A	L	51-80	
w. I		tate /2 01	,	
Wash 		tate (3-2) W		
12-22-03				
12-11-04				
12-21-10			I .	

We	ber Sta	te (0-1)	
12-1-82 (ot)			93-95
12 1 02 (01)		2	
West	Texas /	A&M (1-0)	١
11-24-84			
11-24-04	۱۱		02-03
Wa	Vii.	.: (2_0\	
		1ia (2-0)	70 71
12-31-85			
3-23-10	N	W	64-55
•••	1		
		igan (1-0	
12-30-07	Н	W	77-72
		ıte (1-1)	
11-19-05			
12-3-06 (ot)	Н	W	74-73
W	/isconsir	ı (1-0)	
11-29-15 (ot)	Н	W	63-57
W	oming ((28-28)	
Record at SDSU			16-9
Record at WYO			
Record at Neutra			
Most Points SDSL			
Most Points WYO	,	•••••	86 2002
Largest Margin S			
Largest Margin V			
Longest SDSU Wi	n Streak		
Longest WYO Win			
Current Streak			
2-2-91 (ot)			
3-2-91			
1-23-92			
2-22-92			
3-12-92			
1-30-93			
2-25-93			
1-29-94			
2-4-94	Н	W	70-61
1-26-95	A	W	68-49
2-4-95			
2-3-96			60-66
2-10-96	Н	W	55-38
1-16-97			
2-15-97			
2-3-00			
3-2-00			
2-1-01			
3-3-01			
1-19-02			
2-14-02			
. 7 X U.5			
	Н	L	52-66
3-5-03	H	L L	52-66 43-60
3-5-03 1-22-04	H A H	L L	52-66 43-60 60-71
3-5-03 1-22-04 2-21-04	H A H A	L L L	52-66 43-60 60-71 46-71
3-5-03 1-22-04 2-21-04 1-22-05	H A H A	L L L	52-66 43-60 60-71 46-71 43-69
3-5-03	H H A A	L	52-66 60-71 46-71 43-69 66-69
3-5-03 1-22-04 2-21-04 1-22-05	H H A A	L	52-66 60-71 46-71 43-69 66-69
3-5-03	H A A A H	L	52-66 43-60 60-71 46-71 43-69 66-69
3-5-03	H H A A H	L	52-66 43-60 60-71 46-71 66-69 53-64 45-78
3-5-03	HAAAAAA	L	52-66 43-60 46-71 46-71 43-69 53-64 53-64
3-5-03	HAAAAHAHAH	LLLLL	52-66 43-60 46-71 43-69 66-69 53-64 45-78 47-71
3-5-03	H A A H A H A A A A A A A A A A A N N	L	52-66 43-60 46-71 43-69 66-69 53-64 45-78 47-71 55-47

Wyoming (cont.)							
1-14-09	H	W	49-42				
2-15-09	A	L	61-64				
1-9-10	Н	W	65-50				
2-10-10	A	L	51-63				
3-10-10	N	W	61-50				
1-29-11	A	L	51-59				
3-2-11	Н	L	50-63				
1-24-12	Н	W	56-45				
2-21-12	A	W	68-55				
3-9-12	N	W	73-55				
1-19-13	Н	W	66-43				
2-20-13	A	W	57-51				
2-12-14	Н	L	60-69				
1-14-15	Н	W	57-54				
2-11-15	A	L	66-74				
12-30-15	A	W	84-77				
2-24-16	Н	W	53-40				
3-7-16	N	W	62-44				
2-1-17	A	L	67-80				
12-28-17	Н	W	68-62				
2-14-18	A	L	50-70				

WAC TOURNAMENT CHAMPIONS





1994 WAC TOURNAMENT CHAMPIONS Salt Lake City, Utah (Huntsman Center), March 9-12 San Diego State 95, New Mexico 60 San Diego State 73, Fresno State 53 Championship: San Diego State 51, Colorado State 47

SALT LAKE CITY - SDSU used a 16-point performance from tournament MVP Christina Murguia to claim the 1994 WAC championship, 51-47, over Colorado State.

The Aztecs shot just over 33 percent from the field, but Murguia's basket with 1:01 remaining gave her team a four-point lead at 49-45. An offensive rebound by Falisha Wright with 15 seconds left and two game-icing free throws by her sister Lakeysha Wright with 8.2 seconds secured the Aztec victory.

SDSU trailed by just one at the break, but then fell behind the Rams 35-32 in the opening part of the second half. Murguia, however, provided the spark off the bench, turning a one-point Aztec deficit into the lead with consecutive jumpers from the top of the key, followed by a steal, which led to a layup by temmate Tammy Blarkburn. teammate Tammy Blackburn.

With the win, SDSU tied the school record for victories and completed the sweep of both the WAC regular season and tournament titles. The Aztecs would go on to play host to the NCAA first and second rounds at Peterson Gym.

CSU Meadows Dominguez Bainum Smith James Brunner Wormal TEAM TOTALS Pct.	FG 2-9 1-2 4-7 4-8 5-16 3-7 1-1 20-50 40.0	3FG 0-0 0-0 0-1 0-1 0-0 1-3 0-0	FT 2-2 0-0 0-0 2-2 2-2 0-0 0-0 0-0 0-0	REB 9 1 6 12 2 3 1 4 38	F 2 2 2 0 2 3 1	TP 6 2 8 10 12 7 2	A 1 4 1 3 2 1 0	T 2 6 1 6 3 1 0 1 20	B 0 0 0 0 1 0 0	\$\frac{\sigma}{0}\$ 0 0 1 1 0 1	MP 27 40 33 39 27 23 11
SDSU Wright Blackburn Epps Johnson Suman Wright, L. Murguia DiCamilli TEAM TOTALS	FG 3-14 3-7 3-15 1-4 3-8 0-0 8-14 1-4	3FG 1-1 0-0 0-0 0-0 0-0 0-0 0-0 0-0	FT 0-0 0-0 1-6 0-0 3-4 2-2 0-0 0-0	REB 7 6 8 2 5 1 5 1 2 37	F 1 0 1 0 3 2 3 0	TP 7 6 7 2 9 2 16 2	A 9 2 0 1 1 1 3 0 0	1 2 1 2 3 1 2 0 0	B 1 0 0 0 2 0 0 0	\$\\\\\\\\\\\\\\\\\\\\\\\\\\\\\\\\\\\\\	MP 39 30 32 22 28 10 30 9
Pct.	33.3	1.000	6-12 50.0	3/	10	31	1/	12	3	10	200

Technical fouls: N/A Attendance: 1,126

Score by Periods	1 st	2nd	Total
Score by Periods Colorado State	27	20	47
San Diego State	26	25	51



1997 WAC TOURNAMENT CHAMPIONS

Las Vegas, Nev. (Thomas & Mack Center), March 5-8 San Diego State 57, New Mexico 50 San Diego State 74, Hawai'i 48

Championship: San Diego State 56, Utah 50

LAS VEGAS - San Diego State won its second WAC tournament title by defeating the University of Utah, 56-50, in the championship game.

The Aztecs, who trailed most of the game, entered the halftime locker room down, 27-23. SDSU opened the second half on a 9-5 run to cut the score to 34-32, but the Utes managed to rebuild their lead to five at 43-38 with 12:33 left in the game. From that point, SDSU went on a 9-3 run to take its first lead of the game, 44-43, with 10:47 left.

שטווה, אייריא, אייוו ועיאר ופוז.
After exchanging baskets with Utah, the Aztecs took the lead for good, holding the Utes to just one field goal in the last 10:39 of the game. Pacing the Aztecs was Jodi Nowlin-Tres, who scored a team-high 19 points and eight rebounds. Also scoring in double figures was Falisha Wright (15) and junior forward Olivia DiCamilli (12).

UTAH FG 3FG FT REB F TP A T B S MP Krommenhoek 7-15 5-12 2-3 2 2 21 2 5 0 1 40 King-Noel 4-6 0-0 2-4 9 1 10 4 3 0 0 36 Works, Sara 7-11 0-0 0-1 5 3 14 0 0 2 3 33 Bills 1-7 0-3 0-1 7 2 2 7 7 0 1 39 Thueson 0-2 0-2 0-0 2 4 0 1 3 0 1 16 Fuertes 0-0 0-0 0-0 1 1 0 4 6 0 1 22 Red 1-1 0-0 0-0 0 0 2 0 0 0	SDSU Bale Harris Nowlin-Tres Wright DiCamilli Rucker Woods TEAM TOTALS Pct.	FG 1-2 1-7 8-15 5-9 5-8 0-2 1-7 21-50 42.0	3FG 0-0 0-0 1-2 1-1 0-0 0-1 0-0	FT 0-0 2-2 2-3 4-6 2-5 0-1 2-2	REB 0 1 8 5 6 1 8 1	F 1 4 3 1 2 0 1	TP 2 4 19 15 12 0 4	A 1 1 1 6 1 2 2	10 1 2 6 1 2 4	B 0 0 1 0 1 0 0	\$\bar{1}\063210	MP 11 27 40 40 39 14 29	
TEAM 2 TOTALS 20-42 5-17 5-10 29 16 50 18 24 2 8 200	Krommenhoek King-Noel Works, Sara Bills Thueson Fuertes Red Thill Rose TEAM	7-15 4-6 7-11 1-7 0-2 0-0 1-1 0-0 0-0	5-12 0-0 0-0 0-3 0-2 0-0 0-0 0-0	2-3 2-4 0-1 0-1 0-0 0-0 0-0 1-1 0-0	2 9 5 7 2 1 0 0 1 2	1 3 2 4 1 0 1 2	10 14 2 0 0 2 1	4 0 7 1 4 0 0	0 7 3 6 0 0	0 2 0 0 0 0 0	0 3 1 1 0 1 0	40 36 33 39 16 22 3 5	

Technical fouls: N/A Attendance: 2.177

Score by Periods	1 st	2nd	Tota
San Diego State	23	33	56
Utah	27	22	50

MW TOURNAMENT CHAMPIONS





2010 MW TOURNAMENT CHAMPIONS Las Vegas, Nev. (Thomas & Mack Center), March 8-12 San Diego State 60, Wyoming 51 San Diego State 77, Brigham Young 47 **Championship:** San Diego State 70, Utah 60 (OT)

LAS VEGAS - San Diego State outscored Utah 12-2 in overtime to cap a dramatic rally, giving the Aztecs their first Mountain West tournament title with a 70-60 victory at the Thomas & Mack Center in Las Vegas. SDSU claimed the league's automatic bid to the NCAA tournament, improving to 21-10 overall and avenging last year's loss to the Utes in the same MW championship contest.

Aztec seniors Jené Morris and Quenese Davis combined to score 43 of the team's 70 points, including 16 of the final 22, and also chipped in 12 assists and five steals together. Junior Paris Johnson had 10 points and a team-best seven rebounds and three blocks and classmate Coco Davis tallied three steals.

San Diego State got off to a quick start, jumping ahead by nine points twice, including at the 14:31 mark. Utah would eventually catch up and take its first advantage of the afternoon only four minutes later at 17-16. Five ties and six lead changes later, the Utes headed into the locker room up 34-33 on a last-second 3-point heave by Kalee Whipple.

Utah was up by as many as eight points in the second half, including at 56-48 with four minutes left.

Utah was up by as many as eight points in the second half, including at 56-48 with four minutes left. From there, the SDSU defense proved stifling, limiting the Utes to only two points - both from the free throw line - as the Aztecs tied the game at 58 on a basket by Coco Davis with 1:04 remaining to send the game

San Diego State dominated the extra time, scoring first on a rebound basket by Allison Duffy and forcing Utah into four turnovers and four missed shots from the field. The Aztecs converted two of those giveaways into points and went on to outscore the Utes 12-2 to come away with the win.

UTAH Whipple Sawyer Wicijowski Badon Messer Rodrigues Rolniak TEAM	FG 5-22 3-7 7-12 3-8 1-2 3-5 0-0	3FG 3-8 0-1 0-0 0-1 1-2 1-1 0-0	FT 2-2 0-0 5-6 2-2 0-0 2-2 0-0	REB 9 11 7 2 0 0 0 3	F 2 2 3 2 2 0 0	TP 15 6 19 8 3 9	A 3 1 0 4 1 1 0	T 2 4 3 4 1 3 1 2	B 0 2 0 0 0 0 0 0	\$\frac{\script{S}}{2}\\ 0\\ 2\\ 1\\ 0\\ 0\\ 0\\ 0\\ 0\\ 0\\ 0\\ 0\\ 0	MP 45 41 42 43 22 25 7
TOTALS Pct.	22-56 39.3	5-13 38.5	11-12 91.7	32	11	60	10	20	2	5	225
SDSU Bradley Johnson Davis, C. Davis, Q. Morris Duffy, As. Duffy, Al. Tutt TEAM TOTALS	FG 3-5 5-9 2-4 9-15 9-18 0-0 2-4 0-0	3FG 0-0 0-0 1-2 2-4 0-3 0-0 0-1 0-0	FT 2-2 0-2 0-0 2-2 3-4 0-0 0-0 0-0	REB 4 7 4 2 2 0 4 1 1	F 2 2 0 4 2 0 3 1	TP 8 10 5 22 21 0 4 0	A 0 2 3 6 6 0 1 0	1 2 1 5 0 2 0 1 1 4	B 0 3 0 0 0 0 0	\$\bigcolumn{5}{0} 1 3 2 3 0 2 0 0	MP 27 38 44 43 44 3 22 4
Pct.	54.4	30.0	70.0	23	14	70	10	14	3	"	223

Technical fouls: N/A Attendance: 3,829

Score by Periods	1 st	2nd	OT	Total
Utah '	34	24	2	60
San Diego State	33	25	12	70



2012 MW TOURNAMENT CHAMPIONS Las Vegas, Nev. (Thomas & Mack Center), March 7-10 San Diego State 68, Air Force 58 San Diego State 73, Wyoming 55 **Championship:** San Diego State 57, New Mexico 43

LAS VEGAS - San Diego State claimed its second Mountain West championship and earned its third trip to the NCAA tournament in the last four years with a 57-43 victory over New Mexico at the Thomas & Mack Center. The Aztecs moved to 25-6 overall with the win, while the seventh-seeded Lobos concluded their season with an 11-20 mark.

season with an 11-20 mark.

SDSU was led by Courtney Clements, who scored a game-high 16 points and added six rebounds and two assists, while Chelsea Hopkins recorded 14 points, four assists and four steals in 29 minutes to capture MVP honors. Malia Nahinu, who joined Clements and Hopkins on the all-tournament squad, grabbed a game-best eight boards and blocked four shots.

Neither side shot well most of the afternoon, as the sides combined for just 16 points through the first 10 minutes of the game. UNM scored the first basket of the game, but then never led again, as the Aztecs were up by as many as 15 points at 19-4 by the 7:06 mark. The Lobos used a 6-0 run to cut into their deficit and only trailed by seven at the break

were up by as many as 15 points at 19-4 by the 7:06 mark. The Lobos used a 6-0 run to cut into their deticit and only trailed by seven at the break.

New Mexico came out strong out of the locker room, narrowing the gap to just four points at 26-22 on a Lauren Taylor three-point play, but the Aztecs countered immediately with a triple from freshman Ahjalee Harvey and were eventually back up by double-figures with 12 minutes remaining in the championship.

SDSU received six points from Desi Culberson during a key 10-1 spurt to build its largest lead at 41-25 and eventually went on to claim the title by a 14-point margin at 57-43.

The Aztecs short 48 percent from the field and 90 percent at the line in the second half and dominated the alace has 46-20 margin. The victor were the first in course decrease at the Mayurtain West towards the second half and dominated the alace has 46-20 margin. The victor were the second half and dominated

the glass by a 45-29 margin. The victory was the first in seven chances at the Mountain West tournament

UNM Taylor Nelson Erskine Jackson Torrance Durbin Rhoades Muraida Nnaji Parker Stark TEAM TOTALS	FG 4-8 1-7 0-3 0-0 5-12 3-13 0-1 0-0 0-1 0-0 0-0	3FG 1-5 1-3 0-0 0-0 0-0 0-6 0-0 0-0 0-0 0-0	FT 5-5 4-4 2-4 0-0 2-6 0-0 0-0 1-2 1-2 0-0	REB 5 3 4 1 6 3 0 0 5 0 0 2 2 2 9	F 0 2 4 1 3 2 0 0 0 3 0 1	TP 14 7 2 0 12 6 0 0 1 1 0	A 1 2 1 1 1 2 0 0 0 1 0 0	14 3 1 2 1 2 1 0 2 0 0	B 0 0 0 0 0 0 0 0 0 0 0 0 0 0 0 0 0 0 0	\$\frac{\sqrt{1}}{1}\\ 1\\ 0\\ 2\\ 0\\ 0\\ 0\\ 0\\ 0\\ 0\\ 0\\ 0	MP 28 37 17 16 36 38 2 1 23 1 1	
Pct.	28.9	14.36	5.2	27	10	43	7	10	3	,	200	
SDSU Tutt Nahinu Hopkins Stamps Clements Sweat Harvey Culberson Clark Griffin Amarikwa TEAM TOTALS	FG 0-1 1-3 5-12 2-6 7-18 0-0 1-5 3-6 0-1 0-2 0-0	3FG 0-0 0-1 0-1 2-9 0-0 1-4 0-1 0-0 0-0	FT 0-2 4-4 4-7 2-3 0-0 2-4 0-0 2-4 0-0 2-2 0-1	REB 3 8 5 2 6 0 3 4 1 2 3 8 45	F 0 3 3 1 2 1 0 2 3 1 3 1 3 1 2 1 3 3 1 3	TP 0 6 14 6 16 2 3 8 0 2 0	A 0 1 4 0 2 0 0 0 1 0 3 0	1 2 2 2 1 3 1 3 0 0 0 1 1 1 4	B 0 4 0 0 0 0 0 0	\$\bigcolumn{5}{0} & 0 & 4 & 0 & 1 & 0 & 1 & 2 & 1 & 1 & 1 & 1 & 1 & 1 & 1 & 1	MP 26 24 29 22 27 6 11 17 13 11 14	

Technical fouls: N/A Attendance: 4.872

Score by Periods	1 st	2nd	Total
New Mexico	15	28	43
San Diego State	22	35	57

POSTSEASON HISTORY



NCAA Tournament (6-9)

1984 (1-1)

NCAA West Regional First Round, March 16 San Diego, Calif. (Peterson Gym) San Diego State 70, Oregon 63

NCAA West Regional Semifinals, March 22 Los Angeles, Calif. (L.A. Sports Arena)

Long Beach State 91, San Diego State 73 (OT)

NCAA Midwest Regional First Round, March 15 Las Vegas, Nev. (Thomas & Mack Center) San Diego State 70, UNLV 68

NCAA Midwest Regional Semifinals, March 22 Monroe, La. (Ewing Coliseum)

Louisiana Tech 94, San Diego State 64

1993 (0-1)

NCAA West Regional First Round, March 19 Athens, Ga. (Georgia Coliseum) Georgia 85, San Diego State 68

1994 (1-1)

NCAA West Regional First Round, March 18 San Diego, Calif. (Peterson Gym) San Diego State 81, Hawai'i 75

NCAA West Regional Second Round, March 20 San Diego, Calif. (Peterson Gym) Texas A&M 75, San Diego State 72 (OT)

1995 (0-1)

NCAA West Regional First Round, March 16 San Diego, Calif. (Peterson Gvm) Montana 57, San Diego State 46

NCAA Midwest Regional First Round, March 15 Knoxville, Tenn. (Thompson-Boling Arena) Oregon 80, San Diego State 68

2009 (1-1)

NCAA First Round, March 21 San Diego, Calif. (Cox Arena) San Diego State 76, DePaul 70

NCAA Second Round, March 23 San Diego, Calif. (Cox Arena) Stanford 77. San Diego State 49

NCAA First Round, March 21 Austin, Texas (Frank Erwin Center) San Diego State 74, Texas 63

NCAA Second Round, March 23 Austin, Texas (Frank Erwin Center) San Diego State 64, West Virginia 55

NCAA Memphis Regional, March 27 Memphis, Tenn. (FedExForum) Duke 66, San Diego State 58

2012 (0-1)

NCAA First Round, March 18 Baton Rouge, La. (Pete Maravich Assembly Center) LSU 64, San Diego State 56

AIAW Tournament (1-2)

AIAW Western Regionals, March 12-14 Malibu, Calif. (Pepperdine University) San Diego State 77, California 64 Long Beach State 71, San Diego State 56 UCLA 61, San Diego State 54 (Consolation)

Women's NIT (3-2)

1989 (2-1)

WNIT First Round, March 23 Amarillo, Texas (Cal Farley Coliseum) San Diego State 99, Radford 92 (20T)

WNIT Second Round, March 24 Amarillo, Texas (Cal Farley Coliseum) San Diego State 97, Murray St. 81

WNIT Final, March 25 Amarillo, Texas (Cal Farley Coliseum) Oregon 67, San Diego State 64

WNIT First Round, March 20 San Diego, Calif. (Viejas Arena) San Diego State 69, UC Santa Barbara 46

WNIT Second Round, March 23 Provo, Utah (Marriott Center) Brigham Young 69, San Diego State 58

Conference Tournaments (26-24)

■ PACIFIC COAST ATHLETIC ASSOCIATION (3-3) 1986 (1-1)

Long Beach, Calif./Inglewood, Calif., March 6-8 San Diego State 73, UC Irvine 56 Long Beach State 116, San Diego State 74

1987 (1-1)

Long Beach, Calif./Inglewood, Calif., March 5-6 San Diego State 68, Hawai'i 62 Long Beach State 108, San Diego State 74

Long Beach, Calif./Inglewood, Calif., March 10-11 San Diego State 64, Fresno State 60 Long Beach State 94, San Diego State 78

■ BIG WEST CONFERENCE (0-2) 1989 (0-1)

Long Beach, Calif. (Long Beach Arena), March 9 Cal State Fullerton 68, San Diego State 60

Long Beach, Calif. (Long Beach Arena), March 7 San Jose State 81, San Diego State 59

■ WESTERN ATHLETIC CONFERENCE (11-5) 1991 (0-1)

Laramie, Wyo. (Arena Auditorium), March 8 Creighton 78, San Diego State 75

Salt Lake City, Utah (Huntsman Center), March 12-13 San Diego State 66, Wyoming 58 Creighton 89, San Diego State 66

1993 (1-1)

Salt Lake City, Utah (Huntsman Center), March 10-12 San Diego State 62, Fresno State 38 Utah 74, San Diego State 56

1994 (3-0) WAC Tournament Champions Salt Lake City, Utah (Huntsman Center), March 9-12

San Diego State 95, New Mexico 60 San Diego State 73. Fresno State 53 San Diego State 51, Colorado State 47

1995 (2-1) WAC Tournament Runner-Up Albuquerque, N.M. (University Arena), March 8-11 San Diego State 57, New Mexico 39 San Diego State 71, Texas-El Paso 49

1996 (1-1)

Utah 64, San Diego State 57

Albuquerque, N.M. (University Arena), March 6-8 San Diego State 69. Fresno State 48 Colorado State 64, San Diego State 58

1997 (3-0) WAC Tournament Champions Las Vegas, Nev. (Thomas & Mack Center), March 5-8 San Diego State 57, New Mexico 50 San Diego State 74. Hawai'i 48 San Diego State 56, Utah 50

■ MOUNTAIN WEST (14-15) 2000 (0-1)

Las Vegas, Nev. (Thomas & Mack Center), March 8 Brigham Young 78, San Diego State 37

Las Vegas, Nev. (Thomas & Mack Center), March 7 New Mexico 55. San Diego State 49

Las Vegas, Nev. (Thomas & Mack Center), March 6 New Mexico 65, San Diego State 52

2003 (0-1)

Las Vegas, Nev. (Thomas & Mack Center), March 12 New Mexico 54, San Diego State 49

Denver, Colo. (Pepsi Center), March 10 Utah 68, San Diego State 51

Denver, Colo. (Pepsi Center), March 9 New Mexico 81, San Diego State 52

2006 (0-1)

Denver, Colo. (Pepsi Center), March 7 Colorado State 69, San Diego State 58

Las Vegas, Nev. (Thomas & Mack Center), March 7 Wyoming 56, San Diego State 44

2008 (2-1) MW Tournament Runner-Up Las Vegas, Nev. (Thomas & Mack Center), March 12-15 San Diego State 66, Wyoming 54 San Diego State 69, TCU 67 New Mexico 62, San Diego State 59

2009 (1-1) MW Tournament Runner-Up Las Vegas, Nev. (Thomas & Mack Center), March 13-14 San Diego State 71. UNLV 63 Utah 63, San Diego State 58

POSTSEASON HISTORY



2010 (3-0) MW Tournament Champions

Las Vegas, Nev. (Thomas & Mack Center), March 8-12

San Diego State 60, Wyoming 51 San Diego State 77, Brigham Young 47 San Diego State 70, Utah 60 (OT)

2011 (0-1)

Las Vegas, Nev. (Thomas & Mack Center), March 8-12 New Mexico 65. San Diego State 57

2012 (3-0) MW Tournament Champions Las Vegas, Nev. (Thomas & Mack Center), March 7-10

San Diego State 68, Air Force 58 San Diego State 73, Wyoming 55 San Diego State 57, New Mexico 43

2013 (2-1) MW Tournament Runner-Up

Las Vegas, Nev. (Thomas & Mack Center), March 12-16

San Diego State 67, Nevada 39 San Diego State 67, New Mexico 39 Fresno State 76, San Diego State 70

Las Vegas, Nev. (Thomas & Mack Center), March 10-15 San Diego State 63, Air Force 56 Nevada 53. San Diego State 48

2015 (1-1)

Las Vegas, Nev. (Thomas & Mack Center), March 9-14 San Diego State 70, Nevada 48 New Mexico 57, San Diego State 56

2016 (1-1)

Las Vegas, Nev. (Thomas & Mack Center), March 7-12 San Diego State 62, Wyoming 44 Colorado State 53. San Diego State 41

2017 (0-1)

Las Vegas, Nev. (Thomas & Mack Center), March 6-10 San José State 76, San Diego State 58

2018 (0-1)

Las Vegas, Nev. (Thomas & Mack Center), March 5-9 Nevada 95, San Diego State 84 (OT)

■ MOUNTAIN WEST TOURNAMENT RECORD VS:

Air Force	2-0
Boise State	0-0
Fresno State	0-1
Nevada	2-2
New Mexico	2-6
Colorado State	0-2
San José State	0-1
UNLV	1-0
Utah State	0-0
Wyoming	4-1

Former Mountain West Members

Brigham Young	1-1
TCU	1-0
Utah	1-2

► MOUNTAIN WEST TOURNAMENT SUPERLATIVES

■ INDIVIDUAL

Points

28, Jené Morris vs. Brigham Young, 3/12/10 27, Jené Morris vs. UNLV, 3/13/09 25, McKynzie Fort vs. Nevada, 3/5/18

Field Goals

11, McKynzie Fort vs. Nevada, 3/5/18 10, Jené Morris vs. Brigham Young, 3/12/10 9, Cierra Warren vs. Air Force, 3/10/14 9, Courtney Clements vs. Wyoming, 3/9/12 9, Quenese Davis vs. Utah (0T), 3/13/10 9, Jené Morris vs. Utah (0T), 3/13/10

Field Goal Attempts 22, Jené Morris vs. Utah, 3/14/09 21, McKynzie Fort vs. Nevada, 3/5/18 21, Courtney Clements vs. Fresno State, 3/16/13 20, Jené Morris vs. TCU, 3/14/08 20, McKynzie Fort vs. San José State, 3/6/17

Field Goal Percentage (min 5 made) .857 (6-7), Erimma Amarikwa vs. Nevada, 3/14/13 .750 (6-8), Cheyenne Greenhouse vs. Nevada, 3/5/18 .714 (10-14), Jené Morris vs. Brigham Young, 3/12/10

3-Point Field Goals 4, Danesha Long vs. Air Force, 3/10/14 4, Jené Morris vs. Wyoming, 3/12/08 4, Courtney Fritz vs. Utah, 3/10/04 4, Sophia Sledge vs. New Mexico, 3/6/02

3-Point Field Goal Attempts
12, Michelle Strawberry vs. Colorado State, 3/7/06
11, Courtney Clements, vs. Fresno State, 3/16/13
10, Danesha Long vs. Air Force, 3/10/14 10, Courtney Fritz vs. Utah, 3/10/04

11, Jené Morris vs. UNLV, 3/13/09 9, Chelsea Hopkins vs. Air Force, 3/7/12 6, Cierra Warren vs. Nevada, 3/11/14 6, Jené Morris vs. Brigham Young, 3/12/10 6, Quenese Davis vs. Wyoming, 3/10/10 6, Allison Duffy vs. Wyoming, 3/12/08

Free Throw Attempts 15, Jené Morris vs. UNLV, 3/13/09 11, Chelsa Hopkins vs. Air Force, 3/7/12 10, Quenese Davis vs. Wyoming, 3/7/07 10, Mary Apiafi vs. Brigham Young, 2000

Free Throw Percentage (min 5 made) 1.000 (6-6), Cierra Warren vs. Nevada, 3/11/14 1.000 (6-6), Jené Morris vs. Brigham Young, 3/12/10 1.000 (6-6), Allison Duffy vs. Wyoming, 3/12/08

15, Chelsea Hopkins vs. Fresno State, 3/16/13 14, Chelsea Hopkins vs. New Mexico, 3/15/13 13, Deajanae Scurry vs. Air Force 3/10/14

14, Chelsea Hopkins vs. Nevada, 3/11/13 10, Chelsa Hopkins vs. Wyoming, 3/8/12 10, Quenese Davis vs. TCU, 3/14/08

6, Jené Morris vs. Brigham Young, 3/12/10 5, Quenese Davis vs. New Mexico, 3/15/08 4, Ariell Bostick vs. Wyoming, 3/7/16 4, McKynzie Fort vs. Wyoming, 3/7/16 4, Frimma Amarikwa vs. Nevada, 3/9/15 4, Chelsea Hopkins, vs. Nevada, 3/14/13 4, Chelsea Hopkins vs. New Mexico, 3/10/12 4, Jené Morris vs. UNLV, 3/13/09 4, Jené Morris vs. Wyoming, 3/12/08

Blocked Shots

7, Cierra Warren vs. Nevada, 3/11/14 7, Jessica Bradley vs. Wyoming, 3/10/10 7, Paris Johnson vs, UNLY, 3/13/09

■ TFAM

Points

84, vs. Nevada, 3/5/18 77, vs. Brigham Young, 3/12/10 73, vs. Wyoming, 3/9/12

Field Goals

33, vs. Nevada, 3/5/18 32, vs. Wyoming, 3/9/12 30, vs. Utah (OT), 3/13/10

Field Goal Attempts

73, vs. Nevada, 3/5/18 72, vs. Fresno State, 3/16/13 63, vs. Utah, 3/14/09

Field Goal Percentage

.561 (32-57), vs. Wyoming, 3/9/12 .544 (30-55), vs. Utah, 3/13/10 .529 (27-51), vs. Brigham Young, 3/12/10

3-Point Field Goals

7, vs. New Mexico, 3/8/11 6, vs. Air Force, 3/9/14 6, vs. Fresno State, 3/16/13 6, vs. New Mexico, 3/15/08 6, vs. Utah, 3/10/04

3-Point Field Goal Attempts 23, vs. Fresno State, 3/16/13 19, vs. Nevada, 3/5/18 19, vs. Air Force, 3/9/14 19, vs. Utah, 3/14/09 19, vs. Colorado State, 3/7/06

Free Throws

18, vs. Nevada, 3/10/14 18, vs. Brigham Young, 3/12/10 16, vs. Wyoming, 3/10/10

Free Throw Attempts 27, vs. New Mexico, 3/10/12 26, vs. Air Force, 3/7/12 23, vs. Brigham Young, 3/12/10 23, vs. New Mexico, 3/9/05

Free Throw Percentage (min 5 mode) .900 (18-20), vs. Nevada, 3/10/14 .842 (16-19), vs. Wyoming, 3/10/10 .833 (5-6), vs. Utah, 3/10/04

Rebounds

48, vs. Fresno State, 3/16/13 45, vs. New Mexico, 3/10/12 42, vs. Wyoming, 3/12/08

Assists

21, vs. Brigham Young, 3/12/10 20, vs. Nevada, 3/5/18 20, vs. UNLV, 3/13/09

Steals

13, vs. Nevada, 3/9/15 13, vs. Brigham Young, 3/12/10 13, vs. TCU, 3/14/08

Blocked Shots

11, vs. Wyoming, 3/10/10 10, vs. Nevada, 3/10/14 10, vs. Fresno State, 3/16/13

LETTERWINNERS



AAA	
Adams, Téa	2018
Apiafi, Mary	
Amarikwa, Érimma	
Arceneaux, Shelda	
Arreola, Cheryl	
RRR	

BBB	
Bale, Courtney	1997-98
Barnes, Ijlal	
Bauer, Heidi	
Blackburn, Tammy	
Blackman, Marci	
Bloodsaw, Carmelia	
Bostick, Ariell	2014-17
Bundage, Anita	
Burleigh, Kainoa	
Bradley, Jessika	2010-11
Brandon, Aleiah	

ccc	
Cardin, Rachel	1981
Carrillo, Liza	1990-91
Casey, Lindsey	2004-05
Cazier, Anje	1996
Chamberlain, Tonya	
Chambers, Candace	
Chambers, Cheryl	1983-85
Cheesman, Ashley	
Clark, Gabrielle	2009, 11-13
Clay, Shannon	2 [′] 007-08
Clements, Courtney	
Cohee, Angela	
Coleman, Genevieve	
Coleman, Kim	1990
Cox, Jamey	2000-03
Culberson, Desi	2012-15

DDD	
Davis, Coco	2008-11
Davis, Demetrice	
Davis, Quenese	. 2007-08-09-10
Demus, Shanna	2006-07-08
Dewitt, Darlene	1979
de Vries, Maryke	1993



Desi Culberson lettered all four years and played in 120 games, which is tied for seventh on the Aztecs' career list.

DiCamilli, Olivia	1994, 96-98
Dion, Laura	1978-80
Dixon, Beverly	
Dixon, LaSandra	2006-09
Dodge, Sue	
Dossman, Falene	1999
Duffy, Allison	2008-10
Duffy, Ashley	2010
Duncan, Dee Dee	1983-86
Dunlap, Ashlee	
EEE	

EEE	
Edmonds, Sheri	1984-87
Ekwedike, Naomi	2018
Elliott, Michelle	2004-05
Ellis, Kim	1977-79
Ellison, Kymberly	2016-17
Epps, Śorii	
Evans, Julie	1989-90
Evans, Kristy	1998-99
Eveland, Kate	2005-08
Evers, Nancy	
EEE	

rrr	•
Farodolu, Olanike	1997
Foli, Fran	
Fort, McKynzie	
Fouse, Amber	2003
Fredrick, Alyssa	1998
Fritz, Courtney	
, ,	

GGG	
Garnes, Kieishsha	1991-92
Garnett, Tami	2003
Gillette, Kaly	
Glass, Monica	1989
Goldblatt, Lindsay	2005-06
Gomez, Geena	
Gómez Ferrer, Arantxa	2016-18
Gould, Joanne	
	1986-87
Gould, Joanne	1986-87 2006
Gould, Joanne	1986-87 2006 2015-18

ННН	
Hall, Stephanie	1995
Harmer, Barbara	
Harris, Shaneya	
Harvey, Ahjalee	2012-13, 15
Harvey, Inca	1985
Hauser, Ilene	1986
Hayes, Robin	1997, 99-00
Haynes, Jessica	1986-87-88
Heinrich, Jana	2006
Hines, Lisa	1977
Hinkle, Jennie	1977
Hoisington, Lauren	2007
Hoistad, Debbie	
Hollingsworth, Rita	1990
Hopkins, Chelsea	2012-13
Howard, Valencia	2002-03
Huettl, Jessica	2004-05
Hutchinson, Tina	1984-85
Hunter, Khristina	2012-13-14-15

Holliel, Killisilila 2012-13-14-13	
JJJ	
Jackson, Angelica	1989
Jackson, Erin	
Jackson, Mary	1978-79
Johns, Elisha	
Johnson, Chloe	2014-15
Johnson, Desiree	2006-07
Johnson, Jennifer	1991
Johnson, Paris	
Johnson, Rachelle	
Johnson, Tameka	1996
Jointer, Demetrice	1984
Jump, Dawn	

KKK	
Koller, Pamela	1977
Kiesling, Andrea	2000-03
King, Tynisha	2002-03
Knight, Tanisha	2001-02
LLL	
Lamar, Stephanie	1988-89
Lark, Khalia	2017-18
Lawrence, Alyssa	
Layton-Bailes, Jennifer	
Lee, Crystal	1989-90
Lee, Shannon	1998-00
Leo, Lindsay	2009
Lewis, Farryn	2004
Lipford, Tamika	2006-08
Lollis, Lori	1990
Long, Danesha	2013-14
Lowe, Abby	
MMM	
Mann, Kristin	1990
Massie, Stefanie	1989
Matthews, Kawai	1997

MMM	
Mann, Kristin	1990
Massie, Stefanie	1989
Natthews, Kawai	1997
Nattson, Candace	
McCartny, Nicolette	2001-04
McConnéİl, Amy	1991-92
McCue, Marin	2005
McGlade, Theresa	1980-83
NcGlawn, Tameka	
McNamee, Lisa	1981
Meadows, Brooke	
Mercier, Ŕita	1978
Michaels, Audrey	1977
Milburn, Taryn	
Niles, Michelle	
Mitroff, Terry	1982
Montag, Laurie	
Morris, Jené	
Murguia, Christina	1992-95
Murray, Charley	
Nurray, Najé	

NNN	
Nahinu, Malia	2011-13
Neely, Michelle	1997
Newman, Taree	1978-79
Newsome, Rhonda	1981
Novak, Nikki	2013
Nowlin-Tres, Jodi	1994-97
Nutter, Lynette	1984-87
000	
Otii, Atim	1999-02
Overton, Marsha	1980-83
0 ' N	1000 05

PPP		
1977-78		
1980-81		
1984-85		
1982		
1988-89		
1990		
2011		
1980-83		

RRR

Overton, Renee1983-85

NNN		
Rebbe, Monica	1981-83	
Rhea. Tari	1977-79	
Rice, Pat	1985	
Rinder, Debbie	1986-87	
Rodriguez, Edna	1995-96	
Rose, Barbara	1977-78	
Rowan, Renee		
Rucker, Deidra	1997	
Rushford, Kelly	1999	
• •		

SSS		
Santos, Brittany	2006	
Sauls, Maggie		
Schomaker, Missy	2001-02	
Shaw, Cathy	1983	
Shaw, Veronica		
Shelton, Vicky		
Shue, Sue		
Shuttles, Gayle		
Sledge, Sophia		
Small, Sheree		
Smith, Alison		
Smith, Deidra		
Smith, Jordie		
Sorensen, Stephanie		
Spinardi, Kim		
Stack, Maria		
Stamps, Kiyana		
Stanton, Debbie		
Stevens, Lisa		
Strawberry, Michelle		
Suman, Michelle		
Sweat, Melissa		
Swinbank, Claire		
, , , , , , , , , , , , , , , , , , ,	, 2001-02	

III	
Terry, Monique	2017
Thorderson, Lexy	2015-18
Toler, Penny	1985
Tutt, Kalena	2009-12
UUU	
Usher, Melanie	1989-91
VVV	
Vander Poel, Jackie	1982
Vanderdoes, Baylee	2017-18
Vargas, Morgan	
Vita, Adrienne	
www	

Waikle, Connie	1987-88
Walker, Angela	
Wallace, Toni	
Walters, Micheale	
Warren, Cierra	
Wheeler, Kacee	2000
White, Ashley	2003
Williams, Ashonda	2002-03
Williams, Atiya	1994-95
Williams, Jerica	
Williams, Tonda	1997
Williamson, Chelsea	
Winter, Darlene	1980
Wolf, Heather	2002-03
Woods, La-Taya	1996-97
Wright, Falisha	1992-95
Wright, Lakeysha	
Wright, Sandy	

ZZZ	
Zukauskaite, Jurate	1996-97

Bold = 2017-18 Returnees

AZTEC HONORS

2011-12 .. 2012-13 ..



Jodi Nowlin-Tres

First Tec		Chana Perry
1992-93		Falisha Wright Falisha Wright
Honoral	ted Press All-A ble Mention	American Courtney Clements
Honorat 2008-09 2009-10 2011-12 2012-13		-American Jené Morris Jené Morris Courtney Clements Courtney Clements Chelsea Hopkins
	MIC ALL-A ic All-American	

ALL-CONFERENCE HONOREES

.Susan Shue

Quenese Davis Quenese Davis

Jessika Bradley . Paris Johnson

2004-05

2005-06

Kate Eveland

Mountain West

First Team 1979-80

2006-07 2009-10

2010-11..

First Team	
2008-09	Jené Morris
	Paris Johnson
2009-10	Jené Morris
2011-12	Courtney Clements
	Chelsea Hopkins
2012-13	
	Chelsea Hopkins
2013-14	
2016-17	McKynzie Fort
Second Team	
1999-2000	
2000-01	Jamey Cox
2007-08	Jené Morris
2008-09 2009-10	Quenese Davis
2009-10	Paris Johnson
-1.1-	
Third Team	1.1 0.11
2000-01	Atim Otii
2001-02	Atim Otii
	Claire Swinbank
2002-03	Jamey Cox
2003-04	Michelle Ellioff

2011-12	Malia Nahinu Erimma Amarikwa
Honorable Mention	
	Ashlee Dunlap
2003-04	Courtney Fritz
2004-05	Michelle´Elliott
	Michelle Strawberry
	Michelle Strawberry
	Shanna Demus
	Allison Duffy
	Paris Johnson
2010-11	Courtney Clements
2010-11	Kiyana Stamps
2012-13	Malia Nahinu
	Erimma Amarikwa
	McKynzie Fort
2017-18	McKynzie Fort

Player of the Year 2011-12 2012-13	Courtney Clements
Tournament MVD	

2009-10 2011-12	
Coach of the Year 2008-09	Beth Burns

2012-13 Delli Dollis
Defensive Player of the Year
2008-09 Jené Morris
2009-10 Jené Morris
411.57
All-Defensive Team 2008-09Quenese Davis
ZUUO-U9Queriese Davis
Jené Morris
2009-10 lené Morris
2010-11Paris Johnson
2011-12 Kaleena Tutt
2012-13 Gabrielle Clark Chelsea Hopkins
Chelsea Hopkins
2015-16McKynzie Fort
2017-18McKýnzie Fort
Newcomer of the Year
2009-10 Jessika Bradley
•
All-Newcomer Team
1999-2000 Jamey Cox
All-Freshman Team
2013-14 Ariell Bostick
2014-15 McKynzie Fort
2017-18Najé Murray
All-Academic Team
2000-01Sophia SledgeClaire Swinbank
Morgan Vargas 2001-02Valencia Howard
Morgan Vargas
Morgan Vargas Ashonda Williams
Heather Wolf
2002-03 Andrea Kiesling
2003-04Lindsey Casey
Jessicá Huetí
2004-05 Lindsey Casey Kate Eveland
Jessica Huett
2005-06 Kate Eveland
Tamika Lipford
2006-07Kate Eveland
2007-08 Shanna Demus
Kate Eveland
Tamika Lipford
Kim Spinardi
2011-12 Chelsea Hopkins
2012-13Aleiah BrandonChelsea Hopkins
2013-14 Chloe Johnson
2014-15 Desi Culberson
Cheyenne Greenhouse
Deidra Smith
Lexy Thorderson 2015-16
Cheyenne Greenhouse Aranxta Gómez Ferrer
Deidra Smith
Lexy Thorderson
2016-17Kymberly Ellison
Abby Lowe
Monique Terry
Lexy Thorderson
ZUI/-10Iea Adams
McKynzie Fort
Cheyenne Greenhouse
Khalia Lark
Lexy Thorderson
Scholar-Athletes
2003-04Jessica Huettl
2003-04

	Tamika Lipford Kate Eveland
2006-07	Kate Eveland
	lamika Liptord
2007-08	Kate Eveland
2015-16	Aranxta Gómez Ferrer
	Kylie Herd
2016-17	Aranxta Gómez Ferrer
2017-18	Aranxta Gómez Ferrer

Western Athletic Conference

. Beth Burns . Beth Burns

Mezieili Villielic	Conterence
First Team	
1990-91	Kieishsha Garnes
1991-92	Kieishsha Garnes
1992-93	Falisha Wriaht
1993-94	Falisha Wriaht
	Sorii Epps
	Rachelle Johnson
1994-95	Christina Murauia
	Michelle Suman
	Falisha Wriaht
1995-96	Tameka Johnson
.,,,,,,,,,,,,,,,,,,,,,,,,,,,,,,,,,,,,,,	Indi Nowlin
1996-97-Pacific Division	
	Jodi Nowlin-Tres

1991-92 1996-97	Falisha Wright Olivia DiCamilli
Honorable Mention	url II c
1992-93 1003-04	Michelle Suman

77Z-73	Michelle Suman
1993-94	Michelle Suman
	Christina Murauia
1994-95	Lakevsha Wright
1995-96	Lakeysha Wright Olivia DiCamilli

Tournament MVP	
1993-94	Christina Murquia
	Jodi Nowlin-Tres

Coach of the Year	
1993-94	Beth Burns
1994-95	
1995-96-Pacific Division	Beth Burns

Player of the Year 1990-91	Kieishsha Garnes
1994-95	Christina Murguia
All-Defensive Team	

1994-95	
	Falisha Wright
	Lakeysha Wright
1995-96	Jodi Nowlin-Tres
	Edna Rodriauez

•••••	Shaneya Harris Sandy Wright
1998-99	Shannon Lee
All-Newcomer Team	1
1995-96	Deidra Rucker
1996-97	Alvssa Fredrick
1998-99	Alyssa Fredrick Claire Swinbank
All A I · T	
All-Academic Team	
	Rachelle Johnson
1992-93	
1992-93	Amy McConnell
1992-93 1993-94	Amy McConnell Olivia DiCamilli
1992-93	Amy McConnell Olivia DiCamilli Rachelle Johnson
1992-93 1993-94 1995-96	Amy McConnell Olivia DiCamilli Rachelle Johnson Olivia DiCamilli
1992-93 1993-94 1995-96 1996-97	Amy McConnell Olivia DiCamilli Rachelle Johnson

Big West Conference

1996-97

First Team	
1986-87	Jessica Haynes
1987-88	Chana Perry
1988-89	Chana Perry
1989-90	Julie Evans

	Shelda Arceneaux Jessica Haynes
All-Freshman Team 1988-89	Crystal Lee

.,,,,,,,,,,,,,,,,,,,,,,,,,,,,,,,,,,,,,,	
Player of the Year	Cḥana Perry (co-pḷayer)
1987-88	Chana Perry (co-player)
1988-89	Chana Perry (co-player)

Freshman of the Year 1988-89	Crystal Lee
Western Collegiate Athletic Association First Team	

Second Team	
1983-84	Tina Hutchinson
1980-81	Judy Porter
1979-80	Judv Portei

	JULUITA	
Judy Porter	1981-82	
Judy Porter	1982-83	
Judy Porter Judy Porter Shelda Arceneaux	1984-85	
Penny Tolei		
,		

Bold = 2017-18 Returnees



Susan Shue became the program's first Academic All-American, garnering first-team honors in her final season in 1979-80.

1,000-POINT SCORERS





1. JUDY PORTER (1980-83) - 2,318 Points							
Year	Games	FG	3FG	FT	Pts.	Avg.	
1979-80	29	199	N/A	105	503	17.3	
1980-81	35	255	N/A	145	645	18.4	
1981-82	33	234	N/A	183	651	19.7	
1982-83	23	194	N/A	131	519	22.6	
Totals	120	882	N/A	564	2,318	19.3	



5. JÉNÉ MORRIS (2008-10) - 1,499 Points								
Year	Games	FG	3FG	FT	Pts.	Avg.		
2007-08	31	157	46	76	436	14.1		
2008-09	30	188	49	58	483	16.1		
2009-10	34	221	59	79	580	17.1		
Totals	95	566	154	213	1,499	15.8		



2. FALISHA WRIGHT (1992-95) - 1,733 Points						
Year	Games	FG	3FG	FT	Pts.	Avg.
1991-92	29	179	49	50	457	15.8
1992-93	26	164	51	77	456	17.5
1993-94	31	147	62	52	408	13.2
1994-95	29	144	44	80	412	14.2
Totals	115	634	206	259	1,733	15.1



6. COURTNEY CLEMENTS (2011-13) - 1,495 Points								
Year	Games	FG	3FG	FT	Pts.	Avg.		
2010-11	29	126	42	38	332	11.4		
2011-12	32	210	63	73	556	17.4		
2012-13	34	233	77	64	607	17.9		
Totals	95	520	124	174	1,495	15.7		



3. MCKYNZIE FORT (2015-18) - 1,708 Points									
Year	Games	FG	3FG	FT	Pts.	Avg.			
2014-15	31	125	2	60	312	10.1			
2015-16	31	169	3	104	445	14.4			
2016-17	30	176	8	116	476	15.9			
2017-18	29	184	12	95	475	16.4			
Totals	121	654	35	375	1,708	14.1			



7. CHANA PERRY (1988-89) - 1,445 Points								
Year	Games	FG	3FG	FT	Pts.	Avg.		
1987-88	31	278	0	162	718	23.2		
1988-89	31	286	0	155	727	23.5		
Totals	62	564	0	317	1,445	23.3		



4. PARIS JOHNSON (2008-11) - 1,598 Points							
Year	Games	FG	3FG	FT	Pts.	Avg.	
2007-08	31	144	0	85	373	12.0	
2008-09	32	186	0	64	436	13.6	
2009-10	34	156	0	67	379	11.1	
2010-11	29	161	5	83	410	14.1	
Totals	126	647	5	299	1,598	12.2	



8. JESSICA HAYNES (1986-88) - 1,395 Points									
Year	Games	FG	3FG	FT	Pts.	Avg.			
1985-86	27	188	N/A	57	433	16.0			
1986-87	29	176	0	65	417	14.4			
1987-88	30	213	3	116	545	18.2			
Totals	86	577	3	238	1,395	16.2			







1,000-POINT SCORERS





9. QUENESE DAVIS (2007-10) - 1,370 Points							
Year	Games	FG	3FG	FT	Pts.	Avg.	
2006-07	28	94	15	70	273	9.8	
2007-08	31	92	19	72	275	8.9	
2008-09	32	120	33	101	374	11.7	
2009-10	34	169	33	77	448	13.2	
Totals	125	475	100	320	1.370	11.0	



16. KIEIS	16. KIEISHSHA GARNES (1991-92) - 1,235 Points								
Year	Games	FG	3FG	FT	Pts.	Avg.			
1990-91	28	271	0	119	661	23.6			
1991-92	28	249	0	76	574	20.5			
Totals	56	520	0	195	1,235	22.1			



10. MICHELLE SUMAN (1992-95) - 1,341 Points						
Year	Games	FG	3FG	FT	Pts.	Avg.
1991-92	29	156	0	99	411	14.2
1992-93	28	111	0	65	287	10.3
1993-94	31	134	0	65	333	10.7
1994-95	30	123	0	64	310	10.3
Totals	118	524	0	293	1.341	11.4



17. SHELDA ARCENEAUX (1984-87) - 1,232 Points							
Year	Games	FG	3FG	FT	Pts.	Avg.	
1983-84	30	122	N/A	47	297	9.9	
1984-85	30	129	N/A	34	295	9.8	
1985-86	28	178	N/A	62	418	14.9	
1986-87	24	95	0	32	222	9.3	
Totals	112	524	0	175	1 232	11.0	



11. BROOKE MEADOWS (1986-89) - 1,310 Points							
Year	Games	FG	3FG	FT	Pts.	Avg.	
1985-86	31	105	N/A	66	276	8.9	
1986-87	29	125	0	67	317	10.9	
1987-88	31	130	0	46	306	9.9	
1988-89	34	166	0	79	411	12.1	
Totals	125	526	0	258	1,310	10. 5	



18. DEE DEE DUNCAN (1983-86) - 1,108 Points								
Year	Games	FG	3FG	FT	Pts.	Avg.		
1982-83	27	72	N/A	33	177	6.6		
1983-84	30	124	N/A	42	290	9.7		
1984-85	29	147	N/A	58	352	12.1		
1985-86	17	122	N/A	45	289	17.0		
Totals	103	465	N/A	178	1.108	10.8		



12. JAMEY COX (2000-03) - 1,275 Points							
Year	Games	FG	3FG	FT	Pts.	Avg.	
1999-00	27	121	69	59	370	13.7	
2000-01	27	90	50	58	288	10.7	
2001-02	28	93	53	34	273	9.8	
2002-03	27	109	77	49	344	12.7	
Totals	109	413	249	200	1,275	11.7	



19. JULIE EVANS (1989-90) - 1,106 Points						
Year	Games	FG	3FG	FT	Pts.	Avg.
1988-89	30	191	0	54	436	14.5
1989-90	30	293	0	84	670	22.3
Totals	60	484	0	138	1,106	18.4



13. MARSHA OVERTON (1980-83) - 1,273 Points						
Year	Games	FG	3FG	FT	Pts.	Avg.
1979-80	32	125	N/A	92	342	10.7
1980-81	35	147	N/A	61	355	10.1
1981-82	33	149	N/A	70	368	11.2
1982-83	28	86	N/A	36	208	6.6
Totals	128	507	N/A	259	1,273	9.9



20. JODI NOWLIN-TRES (1994-97) - 1,089 Points						
Year	Games	FG	3FG	FT	Pts.	Avg.
1993-94	17	20	4	9	53	3.3
1994-95	27	61	5	27	154	5.7
1995-96	28	180	25	40	425	15.2
1996-97	28	199	23	36	457	16.3
Totals	100	460	57	112	1,089	10.9



14. TINA HUTCHINSON (1704-05) - 1,230 POINTS						
Year	Games	FG	3FG	FT	Pts.	Avg.
1983-84	30	383	N/A	132	898	29.9
1984-85	21	153	N/A	52	358	17.0
Totals	51	536	N/A	184	1,256	20.6



21. HEIDI BAUER (1981-83, 1985) - 1,024 Points						
Year	Games	FG	3FG	FT	Pts.	Avg.
1980-81	36	68	N/A	44	180	5.0
1981-82	33	145	N/A	54	344	10.4
1982-83	28	134	N/A	40	308	11.0
1984-85	30	70	N/A	52	192	6.4
Totals	127	417	N/A	190	1,024	8.1




15. CHRISTINA MURGUIA (1992-95) - 1,237 Points						
Year	Games	FG	3FG	FT	Pts.	Avg.
1991-92	28	88	1	46	223	8.0
1992-93	28	156	2	52	366	13.1
1993-94	30	122	1	52	297	9.9
1994-95	27	140	2	69	351	13.0
Totals	113	366	6	219	1,237	10.9

HALL OF FAME





► JUDY PORTER
Hall of Fame Class of 1990
Four-Time All-Conference
SDSU's All-Time Leading Scorer



► CHANA PERRY
Hall of Fame Class of 1998
First Team Kodak All-American
Two-Time Big West Co-Player of the Year



► FALISHA WRIGHT
Hall of Fame Class of 2002
Two-Time Honorable Mention All-American
1,733 Points, 448 Assists, 324 Steals




► KIEISHSHA GARNES
Hall of Fame Class of 2008
1990-91 WAC Player of the Year
Career Scoring Average - 22.1 ppg.



► MICHELLE SUMAN
Hall of Fame Class of 2013
Two-Time All-WAC Selection
1,341 Points, 759 Rebounds, 251 Blocks



► AZTEC HALL OF FAME Presented by the Wise Foundation Fowler Athletics Center



THE UNIVERSITY





San Diego State University has grown and developed through its 121-year history into one of the nation's major public research institutions. Our 36,000 students and over 400,000 alumni are proud to live the ethos "Leadership Starts Here."

The university offers bachelor's degrees in 95 areas, master's degrees in 78 areas and doctorates in 22

SDSU is committed to diversity and to excellence. Over 54 percent of our undergraduate students are students of color, and the university is nationally recognized for sending 88 students abroad as Fulbright Scholars since 2005, as well as its programs that serve nearly 3,700 military-affiliated students.

Students from all backgrounds have opportunities for transformative educational experiences such as undergraduate research, study abroad, internships and entrepreneurship training.

Classified as a high-research university, SDSU received \$134 million in research funding during the 2016-17 fiscal year. Our researchers focus on real-world challenges, and our students benefit from access to cutting-edge technology and engaging in research alongside mentors who are leaders in their fields.


SDSU faculty, staff and students lead the way in fields such as understanding and treating heart disease; engineering brain-controlled robotic devices and alternative energy solutions; studying health issues such as autism, fetal alcohol syndrome and childhood obesity; and learning more about bacteriophages — viruses that kill bacteria and hold important keys to human health problems.

SDSU leverages its strategic location on the Pacific Rim and the border of Latin America to advance international study and research. The university has nearly 400 education programs in 65 countries and is among the nation's leaders in the number of students who study abroad.

Led by our Lavin Entrepreneurship Center and our Zahn Innovation Center, SDSU is recognized as one of the top universities in the nation for entrepreneurship.

SDSU engages our greater community by hosting more than 300 on-campus arts events annually and fielding nationally recognized athletics teams.

The university's first comprehensive fundraising campaign helped fuel this academic and research excellence. The recently concluded Campaign for SDSU raised over \$815 million for scholarships, faculty and staff support, and innovative programs. Generous donors established a culture of philanthropy that will continue and ensure that San Diego State will thrive throughout this century and beyond.



Hepner Hall

UNIVERSITY DISTINCTIONS



ACADEMIC STRENGTH

- SDSU continues to gain recognition as a leader in higher education. It is currently ranked as one of the top 70 public universities in the nation, according to U.S. News & World Report's annual ranking of America's Best Colleges.
- SDSU's undergraduate international business program is ranked No. 12 in the nation. The undergraduate
 business and engineering programs also rank among the top 100, while several graduate programs are
 standouts in their fields, according to U.S. News and World Report. These graduate programs include clinical
 psychology, public health, audiology, rehabilitation counseling and speech language pathology.
- SDSU is a hub of student invention and innovation, led by the Lavin Entrepreneurship Center and our ZIP
 Launchpad. Forbes magazine ranked SDSU No. 23 on its list of America's Most Entrepreneurial Universities,
 while U.S. News and World Report ranked SDSU's entrepreneurship program No. 21 among the nation's
 public universities and Fortune ranked the university among the top 25 most entrepreneurial in the nation.
- SDSU's campus includes more than 1,200 students enrolled in the Susan and Stephen Weber Honors
 College and a growing number of SDSU Merit Scholars—students with a minimum high school GPA of 4.0
 and SAT scores of at least 1400.

A CULTURE OF ENGAGEMENT

- More than 74,000 alumni, faculty, staff, students and friends contributed to The Campaign for SDSU —
 the university's first comprehensive fundraising campaign which raised over S815 million to support the
 growth and development of San Diego State University. More than 10 percent of the total came from faculty
 and staff gifts.
- SDSU is one of only a handful of universities nationwide to be recognized for five consecutive years by
 the Council for Advancement and Support of Education (CASE) for the sustained excellence of its fundraising
 program.
- "Building on Excellence" is SDSU's broadly consultative strategic plan establishing the direction and priorities of the university and focusing on three areas: student success, research and creative endeavors, and community and communication.
- SDSU engages its alumni and encourages them to share their professional expertise and experience with current students through programs such as the Aztec Mentor Program and Aztecs Hiring Aztecs.

COMMUNITY ROOTS

- The Price Community Scholars program provides financial support for local, first-generation students with track records of strong academic achievement and leadership in high school. They, in turn, mentor neighborhood middle school students who aspire to earn college degrees.
- Associated Students confronted the significant challenges of hunger and food insecurity in our community
 by raising more than 590,000 pounds of food in the Aztecs Rock Hunger drive during fall 2017. AS and
 SDSU also support the College Area Community Garden, which unites the university and its neighbors in
 cultivating an urban space for growing fruits and vegetables.
- SDSU's Guardian Scholars program is a unique opportunity for students leaving the foster care system.
 Young men and women accepted into the program receive full scholarships, year-round housing and academic mentoring to support them in becoming active community members.
- Each year, SDSU partners with one of 23 local governments in a university initiative known as the Sage Project, through which students engage in real-world urban planning that contributes to the sustainability and quality of life in the San Diego region.

A DIVERSE CAMPUS

 SDSU was selected for the fourth consecutive year as a recipient of the INSIGHT Into Diversity Higher Education Excellence in Diversity Award. The national honor recognizes U.S. colleges and universities that demonstrate outstanding commitment to diversity and inclusion.

- U.S. News and World Report ranked SDSU in the top 25 nationally for ethnic diversity a point of pride
 for the university, where students from all backgrounds are achieving academic excellence.
- Arts Alive SDSU integrates arts events and arts practices into the curriculum and recognizes art as a campus-wide value on par with research and international study. With nearly 300 events scheduled each vear. Arts Alive reaches an audience of more than 125.000 annually.
- SDSU is consistently recognized by CampusPride.org as among the top 25 LGBT-friendly campuses in the nation. The university's Pride Center is an inclusive, safe, and affirming gathering space and organizes programs and events for persons of all sexual and gender identities and their allies.

AN INTERNATIONAL PERSPECTIVE

- San Diego State University ranked No. 8 in the nation for the number of students studying abroad in the
 latest Institute for International Education's Open Doors report. More than 3,000 students have international
 experiences each year, choosing from nearly 400 programs in 65 countries.
- SDSU has been named a Gilman International Scholarship Top Producing Institution by the U.S.
 Department of State. The university tied for 14th in the nation among large colleges and universities for the number of students sent abroad through the Benjamin A. Gilman International Scholarship Program
- Each year, SDSU welcomes more than 2,300 international students from dozens of countries, including China, India, Saudi Arabia, Kuwait, South Korea, Japan and several European nations. They are enrolled as fully matriculated students or as part of the American Language Institute (ALI), of which SDSU's affiliate is one of the largest in the country

RESEARCH ACCOMPLISHMENTS

- San Diego State University faculty continue to win significant research funding. In fiscal 2016-17, they secured \$134 million in public and private funding—a total of 783 awards—up from \$130 million the previous year and \$120.6 million in 2014-15
- In cutting-edge facilities like the privately funded Donald P. Shiley BioScience Center, San Diego State
 researchers are developing novel treatments for healing hearts with stem cells and studying the role of
 inflammation in heart disease.
- To further support research, SDSU has built an Engineering and Interdisciplinary Science Complex, where
 researchers are developing collaborative projects to turn discoveries into real-world applications. The EIS
 Complex enhances the university's teaching and research capacities and help attract the best and brightest
 faculty, graduate and undergraduate students.
- SDSU's Center for Sensorimotor Neural Engineering, funded by the National Science Foundation, is
 partnering with MIT and the University of Washington in an \$18.5-million project to perfect brain-controlled
 robotic devices that interact seamlessly with the human body to improve and restore muscle function and
 movement
- The Student Research Symposium is an annual forum for SDSU's graduate and undergraduate students to present their faculty-mentored research. More than 500 undergraduate, graduate and doctoral students across 70 majors and disciplines participated in 2018.

MOVING FORWARD

- While there are many ways to measure San Diego State University's progress and achievements, the foundational issue is who we can be and what we can accomplish as a leading public university.
- Moving forward, we will continue to establish ourselves as a university of the highest quality where all
 students achieve success, where faculty, staff and student researchers address pressing societal challenges,
 where we come together to experience the beauty and power of the arts, and where we harness our
 knowledge and our talents to serve our community and the broader society.



PROMINENT ALUMNI









Dennis Conner





Merrill R. McPeak

Timothy J. Muris



Armen Keteyian



Jim Sinegal



R. Andrew Rathbone



Marion Ross



Ellen Ochoa



Kawhi Leonard

Arts/Actors

Robert Hays, television/film actor, "Airplane" Julie Kavner, television actor, "The Simpsons" Kathleen Kennedy, film producer, "Schindler's List" Kathy Najimy, television/film actor, "Sister Act" Gregory Peck, film actor, "To Kill a Mockingbird" Marion Ross, television/stage actor, "Happy Days" Claire Van Vliet, visual artist, founder of the Janus Press Carl Weathers, film actor, "Rocky" Gary David Goldberg, executive producer and co-creator, "Spin City" Raquel Welch, film and television actor, starred in "The Three Musketeers"

Authors

Patricia Benke, best-selling crime novelist Sid Fleischman, author, The Whipping Boy (Newbery Medal, 1987) Susan Vreeland, author, The Girl in Hyacinth Blue (New York Times Bestseller)

Business

Norman Brinkler, Brinkler International, Ltd., (Chili's, Macaroni Grill and On the Border) Robert Peterson, founder, Jack in the Box Sol Price, founder, Price Club R. Andrew Rathbone, creator, "....for Dummies" book series Ralph Rubio, founder/CEO, Rubio's Baja Grill Jim Sinegal, co-founder and President/CEO, Costco Julia Stewart, CEO. International House of Pancakes Suzy Spafford, creator, Suzy's Zoo Sue Swenson, COO, Leap Wireless Jack Williams, retired COO, Royal Caribbean International and Celebrity Cruises

Communication/Media

Art Linkletter, television show host Jeanne Zelasko, Fox Sports anchor/reporter Armen Keteyian, CBS Sports reporter

Education

Sandra McBraver, 1994 National Teacher of the Year Janis Gabay, 1990 National Teacher of the Year Dr. Doris Alvarez, 1997 Principal of the Year

Government/Military

Timothy J. Muris. Chairman, Federal Trade Commission General Merrill R. McPeak, former chief of staff, United States Air Force

Robert Kaplan, nationally known psychologist Ellen Ochoa, astronaut, world's first Hispanic female astronaut Siegfried Reich, HIV testing researcher pioneer Gerald Schleif, WD-40 inventor

Sports Michael Cage, former NBA basketball player

Dennis Conner, America's Cup-winning sailor Mark Grace, former Chicago Cubs & Arizona Diamondbacks baseball player Tony Gwynn, former San Diego Padres baseball player/former Aztec baseball coach Fred Dryer, former Los Angeles Rams football player/actor Marshall Faulk, former NFL MVP and 2011 Pro Football Hall of Fame Inductee Stephen Strasburg, 2009 MLB No. 1 overall draft pick, current Washington Nationals pitcher Xander Schauffele, 2017 PGA TOUR champion, 2017 PGA TOUR Rookie of the Year Kawhi Leonard, Toronto Raptors forward, two-time NBA Defensive Player of the Year, 2014 NBA Finals MVP Joe Gibbs, former Washington Redskins football coach, founder Joe Gibbs Racing Graig Nettles, former New York Yankees baseball player Brian Sipe, former Cleveland Browns football player/former Aztec assistant football coach Mark Reynolds, sailor, four-time Olympian, two-time Olympic gold medalist, three-time world champion Marla Runyan, 1991-1994-2000 Olympian, visually impaired marathon runner Gene Littler, former PGA tour golfer, winner - 1961 US Open Kevin Kennedy, former major league manager





UNIVERSITY PRESIDENT





ADELA DE LA TORRE

University President Entering First Year at SDSU

r. Adela de la Torre was recently appointed by the California State University Board of Trustees as the new president of San Diego State University.

Arriving on campus in June 2018, Dr. de la Torre is the ninth permanent president of SDSU and the first woman to serve in that role. She brings with her 30 years of service in leadership roles at institutions of higher education, including the California State University system, the University of Arizona and the University of California, Davis.

Prior to her appointment as President, Dr. de la Torre worked in a variety of leadership positons at UC Davis, culminating in her role as vice chancellor for student affairs and campus diversity, where she oversaw a division encompassing 28 departments and units that provide services and facilities to foster academic success, student development and campus community. In addition, she spent 14 years from 2004-18 directing the UC Davis Center for Transnational Health and served a two-year stint (2009-11) as chair of the UC Davis Chicana/ Chicano Studies Department, after becoming the first Latina to receive the rank of distinguished professor.

During her tenure at Arizona from 1996-2002, Dr. de la Torre was the director of the Mexican American Studies and Research Center, successfully developing the first graduate program in Mexican American Studies. She also founded the College of Medicine's first federally funded Hispanic Center of Excellence.

Dr. de la Torre was also a professor at California State University, Long Beach, serving as chair of the department of Chicano/Latino Stuies. She was additionally selected by members of the California State University system to serve a one-year appointment (1995-96) as a management fellow. which involved systemwide strategic planning, higher education legislative initiatives, enrollment and growth planning, as well as systemwide presidential and board of trustee meetings.

Dr. de la Torre's research focuses on aspects of Latino community health — an area where SDSU is a national leader. Her research was previously recognized by the American Society of Hispanic Economists in 2016, when it honored her with its biennial Academic Achievement Award.

Dr. de la Torre's grandparents immigrated to the Central Valley from Mexico. She grew up in the Bay Area, where her grandmother and mother taught her important cultural traditions - the importance of family, the value of hard work and the power of education. Her mother attended both Modesto Community College and the University of California. Berkeley and was a public school teacher for 40 years.

Dr. de la Torre earned a bachelor of science degree in the political economy of natural resources and a master of science and Ph.D. in agricultural and resource economics all from Cal.

SDSU President's Cabinet

Adela de la Torre President

Marcie Bober-Michel **University Senate Chair**

Joseph F. Johnson Jr., Interim Provost

Mary Ruth Carleton

Vice President for University Relations & Development

Thomas McCarron

Vice President for Business and Financial Affairs & CFO

Eric Rivera

Vice President for Student Affairs

Stephen Welter

Vice President for Research & Dean of Graduate Affairs

Sandra Cook

Associate Vice President for Academic Affairs, Enrollment

Agnes Wong Nickerson

Associate Vice President, Financial Operations

Chris Xanthos

Associate Vice President and CIO, **Business Operations**

John David Wicker

Director of Intercollegiate Athletics

Tom Karlo

General Manager, KPBS

Brittany Santos-Deriea

Chief of Staff

Christine Hutchins

Associate Vice President, Marketing and Communications

Jim Herrick

Assistant Vice President, Special Projects

Dan Montoya

Assistant Vice President, SDSU Alumni







DIRECTOR OF ATHLETICS



ohn David Wicker was introduced as San Diego State University's new Director of Intercollegiate Athletics on Oct. 24, 2016.

"It feels great to be back on the Mesa," Wicker said. "I loved my four years here with the coaches, the staff and all the student athletes. I'm thrilled with this opportunity and I am looking forward to helping SDSU Athletics move to next level of success."

Wicker was SDSU's Deputy Athletic Director from 2011 until leaving for Georgia Tech in July 2015. During his first term at SDSU, he was responsible for the day-to-day operations of the Aztecs athletics department, overseeing business operations, human resources, events and facilities, capital projects, strength and conditioning, academics, video and sport oversight for football, rowing, and men's and women's basketball.

"When we began this search, we envisioned a person who cares about our student athletes, whose integrity is paramount and whose competitive fire inspires greatness. In short, someone who embodies our ideal of `winning it right.' John David Wicker is that person," said then-SDSU President Elliot Hirshman.

Prior to his time at SDSU, he was the Associate Athletic Director for Event and Facility Operations at Washington State from 2001-11. While at Washington State, he was responsible for event planning and game day responsibilities for all home athletic events, conference tournaments and NCAA championships, day-to-day oversight and operations of all athletic facilities, and the liaison for the athletic department on capital projects.

From 1999 to 2001 Wicker served as Director of Event and Facility Operations at Southern Miss. At USM, he oversaw regular season and championship event operations, coordinated day-to-day maintenance of facilities, and was the liaison to the university on all capital projects. He also oversaw the design and initial construction of USM's S11 million Athletic Center, which houses administrative and coaching offices, football locker room, weight room and training area.

Wicker also spent three years at Georgia from (1996-99), where he also worked for the Atlanta Committee for the Olympic Games in preparation for the 1996 Summer Olympics as the venue logistics manager for Sanford Stadium, home to the medal rounds for men's and women's soccer.

Wicker took over an athletic department that has enjoyed great success in recent years. The football team, which has posted three consecutive 10-win seasons, made its eighth consecutive bowl game appearance in 2017. Men's basketball has been to the postseason in 12 out of the last 13 years. Teams, from women's track and field to men's and women's golf, to baseball and softball, have combined for 41 team conference championships since the beginning of the 2012-13 school year.

"One of our top priorities will be to generate more excitement about Aztec Athletics on campus, in the community, and with our close to 300,000 alumni across the nation," Wicker said. "People around the country know what an incredible atmosphere Viejas Arena is. And that is in no small part because of the fans. There is no reason why we can't have a similar atmosphere at our football games, at Tony Gwynn Stadium for baseball, on the Sports Deck for soccer games and more."

Wicker graduated from Mississippi State in 1992 with a bachelor's degree in professional accountancy. He received his master's degree in education with an emphasis in sports management from Georgia in 1997.

Wicker resides in Santee, Calif., with and his wife Rachel and daughters Scarlett Anne and Waverly Lile.



JOHN DAVID WICKER

Director of Athletics

Entering Third Year at SDSU (Entering Seventh Year Overall)

Education

1997 - Master of Arts (Georgia) Education - Sport Management

1992 - Bachelor of Arts (Mississippi State) Professional Accountancy

Career Experience

2016-Present
San Diego State
Director of Athletics

2015-16 Georgia Tech Sr. Associate Director of Athletics

2011-15 San Diego State Deputy Director of Athletics

2001-11 Washington State Associate Athletic Director Event and Facility Operations

1999-2001 Southern Miss Event and Facilities Director

1996-99 Georgia Assistant Director Event Management







ne of the premier on-campus basketball arenas in all of America, Viejas Arena at Aztec Bowl provides a 12,414-seat, state-of-the-art venue while keeping fans close to the floor and part of the action. It serves as the home of SDSU men's and women's basketball.

Opened in 1997, the facility is the home of San Diego State basketball and provides a venue for university functions, cultural events, concerts and other special-event programming. It features a unique open-air concourse design that allows fans to enjoy the excellent San Diego climate and adds a new experience to attending arena-type events. Prior to the 2015-16 season, the hardwood was named Steve Fisher Court.

The arena is built on the site of the old Aztec Bowl stadium which hosted San Diego State football games as well as other athletic, entertainment and cultural events from the time of its construction in 1936 until 1967.

Built directly into a canyon hillside, Viejas Arena encloses one end of the old horseshoe-shaped Aztec Bowl. Two sections of the stadium's original concrete bleachers and cobblestone walls frame each side of the arena's north entrance. In addition, the university's 10-ton granite boulder, a California landmark commemorating President John F. Kennedy's 1963 commencement address at Aztec Bowl, has also been placed in this area.

In addition SDSU hoops, Viejas Arena has played host to concerts by such artists as Cher, Eric Clapton, Britney Spears, No Doubt, Barry Manilow and Aerosmith. In 2001, Billy Joel and Elton John opened their world tour with a sold-out show at Viejas.

Viejas Arena seats 12,414 for basketball games. Seating includes 240 ADA accessible and companion seats in Row 36, form-fitted bench seats in rows 30-35 with the remaining being stadium seats. For special events and concerts, the venue can become intimate down to 3,000 seats and, depending on configuration, accommodate as many as 13,500.

The facility features a \$2.3-million center-hung Daktronics scoreboard with modern features including up-to-the minute statistical information on individual players.

In addition, the venue offers six locker rooms, two team rooms, a green room, which includes three individual dressing rooms and a common area, a training room, and a work room.

Concessions are provided by Aztec Shops and include a traditional sports-themed menu as well as specialty foods. In addition, catering is provided by Aztec Shops and includes a wide-ranging menu with various levels of service.

The Mezzanine Level houses a VIP Room for banquets, pre- and post-game functions, and other formal and informal gatherings. The room consists of a 2,200-square-foot space that can be divided into

two rooms of 800- and 1,400-square feet. The 800-square foot area can also serve as an interview room for sporting events.

After serving as host to the first and second rounds of the NCAA men's basketball championship in 2001, the venue was the home of the 2001 NCAA women's volleyball national championship. In 2006, it played host to the NCAA men's basketball first and second rounds, along with the McDonald's All-American High School basketball games.

In 2009, the NCAA women's basketball first and second rounds graced the Viejas Arena floor and in 2014 the NCAA men's basketball second and third rounds had a return visit. This past March, the arena, once again, played host to the 2018 NCAA men's basketball first and second rounds. The March Madness event is set to return to San Diego State's on-campus venue in 2022.



VIEJAS ARENA



VIEJAS ARENA SERIES RECORDS	
Team	Record
Air Force	14-4
American	1-0
Arizona	1-0
Arkansas-Pine Bluff	1-0
Auburn	1-0
Biola	1-0
Boise State	6-2
Boston College	0-1
Brigham Young	4-9
Brown	1-0
California	1-0
Cal Poly	3-0
Cal State Bakersfield	0-1
Cal State Dominguez Hills	1-0
Cal State Fullerton	5-0
Cal State Stanislaus	1-0
Canisius	0-1
Centenary	1-0
Chattanooga	0-1
Colorado State	10-9
Connecticut	0-1
Creighton	0-1
CSUŇ	2-1
Detroit	1-0
Duquesne	1-0
Eastern Washington	1-0
Fresno Pacific	1-0
Fresno State	2-6
George Washington	0-1
Hawai'i	0-2
Hope International	1-0
Idaho State	1-0
Illinois State	1-0
Indiana State	1-0

Kansas State	1-0
Long Beach State	1-1
Longwood	1-0
Loyola (Md.)	0-1
Loyola Marymount	1-2
Miami (OH)	1-0
Michigan	0-1
Missouri	0-1
Missouri-Kansas City	1-0
Montana	1-0
Montana State	1-0
Navy	2-0
NC Greensboro	1-0
Nevada	5-2
New Mexico	8-11
North Carolina State	0-1
North Dakota State	1-0
Northern Arizona	1-0
Northern Colorado	1-0
Northwestern State	1-0
Oklahoma State	0-1
Oral Roberts	0-1
Oregon State	1-0
Penn	1-0
Penn State	0-1
Pepperdine	1-1
Pittsburgh	0-1
Portland State	2-0
Presbyterian	1-0
Quinnipiac	0-1
Radford	1-0
Rice	0-1
Sacramento State	3-0
Saint Mary's	1-1
San Diego	3-5
San Diego Christian	2-0

1 W I I I I	107 121 (1300)
TOTALS	169-121 (.583)
Wyoming	9-9
Wisconsin	1-0
Wichita State	1-0
Western Michigan	1-0
Washington State	1-0
Washington	1-1
Wake Forest	1-0
UT Rio Grande Valley	1-0
Utah Valley	1-0
Utah State	2-1
Utah	3-10
IISC	1-1
IINIV	12-7
IICI A	0-3
UC Santa Barbara	4-1
UC San Diego	0-1
UC Riverside	7-7
UC Irvine	7-7
UC Davis	2-1
Tulsa	1-0
Toledo	0-1
Texas-San Antonio	1-0
Texas-El Paso	1-0
Texas A&M-Corpus-Christi	0-1
Texas A&M	0-1
Texas	3-4 1-0
TCU	Z-U 5-4
Southern Utah	2-0
South Carolina	0-1
SMI	1-0
Savannah State	1-0
Santa Clara	0-2
San Francisco San José State	0-1 6-2
C F	0.1









ACADEMIC COMMITMENT





he dual role of student and athlete can be a daunting challenge for any person at the Division I level. Recognizing that academic challenge, the Student Athlete Academic Support Services program has been developed at San Diego State to assist all student-athletes in achieving academic excellence.

It is a source of pride within San Diego State athletics that the department has developed one of the most comprehensive academic support programs in the country.

THE STAFF

The SAASS staff includes a director, a learning specialist, four academic advisors, the department's director of compliance, an eligibility coordinator, a financial aid coordinator as well as a recruitment coordinator.

In addition to the full-time staff, the department employs more than 20 mentors and tutors.

Collectively, they operate a program that enhances each student's satisfactory progress toward graduation.

THE SERVICES

Throughout the academic year, advisors offer a variety of services to aid individuals in the development of their personal goals and the blueprint for pursuing those goals.

All new student-athletes are invited to an orientation that helps lay the foundation for future successes. Each advisor teaches a section of the University's Freshman Success course (General Studies 100), which deals with specific transition issues for student-athletes. Topics include time management, study skills and test taking. The course also introduces new students to services such as the Love Library, University Advising Center, Career Services, Health Services and the counseling center.

THE RESOURCES

In the fall of 2001, the academic unit joined the rest of the athletic department in moving into the S30 million, 130,000-square-foot

Aztec Athletics Center. The academic staff is located on the third floor of the complex and includes a new 40-station computer lab, individual study rooms and two lecture rooms.

THE COMMITMENT

SDSU's annual Scholar-Athlete Awards Banquet honors students with at least a 3.0 cumulative or a 3.2 semester GPA during a calendar year. In the spring of 2018, a University record 336 scholar-athletes and athletic training students were honored for their work in the classroom.

LIFE SKILLS

To further increase the opportunities for success, San Diego State is part of the NCAA's CHAMPS/Life Skills Program. The curriculum of Aztec Pride (Promoting Responsibility, Integrity, Diversity, Education) offers a wide range of programs and activities that enhance the educational experience. Special emphasis is placed on the areas of personal development, community service and career development.

In conjunction with SAAC, the Life Skills Program represents SDSU's total commitment to enhancing the quality of each student's experience.

Another program geared towards helping student-athletes after graduation is "Aztecs Going Pro." The goal of this learning community is to provide student-athletes with a four-year program that fosters academic, social and personal success. Each year, student-athletes will receive programming in a classroom setting that enhances their academic preparedness, furthers personal growth, and creates a greater understanding and appreciation of the social connections that are available at SDSU. Due to the time demands of practice and competition, student-athletes typically are not afforded the opportunity to access the various resources of the general campus community. This program creates opportunities for student-athletes to understand themselves and others and to facilitate academic and social success in a supportive and inclusive learning environment.

AZTEC BASKETBALL SCHOLAR-ATHLETES

2017-18 SDSU Scholar-Athletes (3.0 Cumulative or 3.2 semester GPA)

Téa Adams
Naomi Ekwedike
McKynzie Fort
Arantxa Gómez Ferrer
Cheyenne Greenhouse
Khalia Lark
Abby Lowe
Monique Terry
Lexy Thorderson
Kennedi Villa

2017-18 Academic All-Mountain West Team

Téa Adams McKynzie Fort Arantxa Gómez Ferrer Cheyenne Greenhouse Khalia Lark Lexy Thorderson

2017-18 Mountain West Scholar Athletes

Arantxa Gómez Ferrer

2017 Fall Malik Award (4.0 GPA in a semester)

Arantxa Gómez Ferrer

LIFE SKILLS

D

Part of being an Aztec means giving back to the community as well as developing as an individual. The Life Skills Program at San Diego State University offers student-athletes a wide range of off-the-court experiences in the areas of personal development, community service and career development.

To ensure success in all three areas, the NCAA Life Skills program began at San Diego State in the fall of 1999. The program provides leadership and community service opportunities, encourages personal and social responsibility and utilizes athletics as preparation for success in life.

The personal development section of Life Skills covers a wide variety of areas, including personal health and drug awareness programs, as well as financial planning, ethics and integrity, and public-speaking opportunities.

The Life Skills Program brings in experts in each field to discuss the topics with each team in an open-forum setting that promotes interaction by those in attendance.

In the crea of community service, the Life Skills program matches students and teams to specific groups in the community, providing athletes with the opportunity to play a meaningful role in community involvement.

The San Diego State women's basketball team has embraced this section of the program since its inception. Last year, the Aztecs volunteered their time with the California State Games, Saving Horses and at La Presa Middle School

Previous Aztec basketball service projects included a skills clinic with the San Diego Senior Women's Basketball Association (SWBA), a beach cleanup with San Diego Coastkeeper, delivering goods to Rachel's Women's Shelter during the holiday season, building a house with Habitat for Humanity and serving as volunteers at the Special Olympics.

In the past, the team has also promoted literacy by reading to kids at various elementary schools and libraries in the region, taken part in the San Diego Breast Cancer Awareness Walk, and made visits to San Diego's Children's Hospital.

The team has also hosted basketball clinics at the

Boys and Girls Club of San Diego, providing young girls with the opportunity to learn the fundamentals of basketball and enjoy one-on-one time with the players.

Previously, the women's basketball team has helped celebrate National Girls and Women in Sports Day by inviting 200 young women from STAR/PAL to Take A Girl to the Game. In addition to receiving free admission to the game, participants were provided with an individual autograph session with the team following the game. Annually, the team participates in National Girls and Women in Sports Day, dedicating one of its games to promoting girls and women in sport.

The Life Skills Program also assists student-athletes with post-graduate career development planning, offering résumé writing and interview workshops while working closely with mentors and career placement services.

The Life Skills Program at SDSU continues to evolve, striving to fit the needs of student-athlete, while benefiting the San Diego community at large.







PROGRAM HISTORY





40 YEARS AND COUNTING

The 2018-19 season is the 43rd in Aztec women's basketball history. Since beginning basketball operations in 1976-77, San Diego State has posted a 651-592 (.524) record.

AZTECS IN THE POSTSEASON

The Aztecs have made 12 postseason appearances since achieving varsity status, including nine berths in the NCAA tournament.

SDSU last punched its ticket to the big dance in 2012, when it lost to LSU in the first round by a 64-56 count. Ironically, Stacie Terry was in her first season as an assistant coach with the Lady Tiger staff.

In 2010, the Aztecs advanced to the NCAA Sweet Sixteen for the first time in program history since the tournament was expanded to 64 teams. SDSU knocked off a pair of ranked foes in No. 17 Texas on the Longhorns' home floor, and then upset No. 10 West Virginia before falling to No. 6 Duke, despite trailing by only a point at halftime, in the regional round.

The Aztecs also earned an at-large berth to the 2009 NCAA tournament, defeating DePaul, 76-70, in the first round for what was the program's first postseason victory in 14 years.

Prior to 2009, the Aztecs most recent trip to the NCAAs occurred in 1997, when San Diego State squared off against Oregon in the NCAA Midwest Regional in Knoxville, Tenn.

TOPPING 20

The Aztecs have finished 15 seasons with 20 victories or more in the 41 years of the program, including a school-record 27-win campaign in 2012-13, when SDSU reeled off a 17-game unbeaten streak en route to claiming its second consecutive MW regular-season championship.

AZTECS AND THE MOUNTAIN WEST

SDSU enters the 20th year of conference play in the Mountain West after spending the previous nine in the WAC. The Aztecs captured two straight regular-season conference titles in 2012 and 2013, while sharing the top spot in 2009.

In the final six years of San Diego State's competition in the Western Athletic Conference, the Aztecs won three regular-season conference championships, including back-to-back titles in 1994 and 1995. SDSU also captured conference tournament titles in 1994 and

1,000-POINT CLUB

San Diego State's top 21 scorers have all recorded in excess of 1.000 points, including the Aztecs' all-time leader, Judy Porter, who tallied an amazing 2,318 points from 1980-83.

McKvnzie Fort became the most recent member of the 1.000-point club during the 2016-17 season. She reached the career 1,000-point mark at San José State on Jan. 11, 2017, becoming just the eighth SDSU third-year to accomplish the feat. She finished her career third all-time in scoring (1,708 points).

In the past eight years, SDSU had five star players finish among the top 10 scorers in school history, including McKynzie Fort (3rd -1,708 points), Paris Johnson (4th - 1,598 points), Jené Morris (5th - 1,499 points), Courtney Clements (6th - 1,495 points) and Quenese Davis (9th - 1,370 points).

ALL-CONFERENCE HONORS

The Aztecs have garnered first-team all-conference accolades on 28 occasions in program history, including two apiece by Chelsea Hopkins and Courtney Clements. In all, SDSU has produced three Western Collegiate Athletic Association honorees, four all-Big West selections 12 all-Western Athletic Conference choices and nine all-MW

ALL-AMERICA ACCOLADES

San Diego State players have garnered nine All-America accolades in school history, including Courtney Clements, who collected three certificates during her illustrious career on The Mesa. Clements received honorable mention recognition from the Associated Press in 2012 and twice earned the same distinction from the Women's Basketball Coaches Association (WBCA) in back-to-back seasons in

In addition, Chelsea Hopkins was a WBCA honorable mention choice in 2013, giving the Scarlet and Black two All-Americans in the same season for the first time ever.

Jené Morris became the second Aztec to earn All-America recognition twice in her career after landing on the State Farm/WBCA honorable mention squad in 2009 and 2010.

Prior to Morris, another Aztec standout Falisha Wright was a twotime honorable mention choice in both 1993 and 1994.

Chang Perry (1989) was the program's first All-American. She was a two-time first-team Big West selection in 1988 and 1989 and ranks sixth on SDSU's all-time scoring list with 1,445 career points. Perry was also the Big West's player of the year in each of her final two seasons.

WADE HONOREE

The Aztecs' all-time leading scorer Judy Porter was a finalist for the Wade Trophy in 1982. Porter averaged 19.7 points per game as a junior in 1982-83, and 22.6 points per outing as a senior.

During the 2012-13 campaign, Chelsea Hopkins was named to the mid-season watch list for the Wade Trophy en route to receiving honorable mention All-America recognition. Hopkins wound up leading the nation with a whopping four triple-doubles and ranked seventh in assists.



Prior to the 2009-10 campaign, Jené Morris was selected to the preseason watch list for the Wade Trophy, as well as the John R. Wooden Award and Naismith Trophy, becoming the first Aztec so

The Wade Trophy honors the NCAA Division I player of the year and was first presented in 1978.

FABULOUS FRESHMAN

San Diego State has produced some of the top freshman performances in NCAA history. Tina Hutchinson owns the Division I scoring record for a freshman for both points (899) and points per game (29.9), which she recorded in 1984. In addition, Michelle Suman's 66.7 field-goal percentage in her first season on The Mesa (1992) still ranks fifth in the record books.

TOUGH ON D

The 1996-97 Aztecs led the nation in scoring defense with a 52.0 points per game average en route to a 23-7 overall record. The mark was third-best all-time and is currently tied for 20th in NCAA Division

In addition, San Diego State established a program record during the 2012-13 campaign by limiting opponents to a .337 field-goal percentage, which ranked seventh in the nation. The Aztecs also finished ninth in the country that season with 5.6 blocked shots per

PROGRAM HISTORY






AZTECS IN THE PROS

Courtney Clements played in the WNBA championship finals for two straight years (2013-2014), as her Chicago Sky club fell to the Phoenix Mercury in three games.

After completing her senior campaign at SDSU, Clements began her professional career as a rookie free agent with the Dream in 2013. Clements played in 30 games for Atlanta, including a WNBA finals appearance against the Minnesota Lynx. Former Aztec teammate Chelsea Hopkins was a late-season pickup in 2013 by the San Antonio Silver Stars. She has also played for the Atlanta Dream, New York Liberty and most recenetly with the Chicago Sky, where she averaged 14.5 minutes per game in four starts.

Not to be outdone, Jené Morris was the first-ever Aztec selected in the WNBA Draft, going in the first round with the 11th overall pick to the Indiana Fever in 2010.

Morris made her pro debut with the Fever on May 15, 2010, vs. the Washington Mystics and went on to play in 25 games overall during her rookie campaign. After the WNBA season, she went to



Europe to compete for CCC Polkowice in Poland before returning to the WNBA for a one-year stint in 2012 with the Tulsa Shock.

Falisha Wright, a member of the Aztec Hall of Fame, also played professionally with both the Portland Power and the Nashville Noise of the American Basketball League (ABL).

In addition, Cierra Warren, a first-team all-MW selection in 2014, signed a contract to play professionally in Europe with the Haskovo 2012 club based in Bulgaria.

PLAYERS OF THE YEAR

San Diego State boasted the Mountain West Player of the Year for two years in a row as point guard Chelsea Hopkins captured the award after guiding the Aztecs to their second consecutive conference regular-season title in 2012-13. Hopkins topped the MW in assists and finished among the top five in scoring, rebounding and steals.


Meanwhile, Hopkins' backcourt mate Courtney Clements was tabbed the MW Player of the Year in 2011-12, after leading the league with 17.4 points per game overall, which included 13 performances of 20 points or higher.

SDSU also produced a pair of conference players of the year during its affiliation with the WAC in Christina Murguia (1995) and Kieishsha Garnes (1991). An honorable mention all-WAC selection in 1994, Murguia ranks 14th in points (1,237), eighth in rebounds (692) and 10th in steals (191) on the Aztecs all-time career charts.

ACADEMICS JOB NO. 1

Over the past 19 seasons, SDSU basketball players have earned allacademic honors from the Mountain West Conference 50 times, thus proving that athletic and academic success can go hand-in-hand.

The academic accolades also go back to the program's early years as two-year letterwinner Susan Shue was a first team Academic All-American in 1980.





MOUNTAIN WEST





Mountain West

10807 New Allegiance Drive Suite 250 Colorado Springs, CO 80921

Phone: (719) 488-4040 Fax: (719) 487-7240

This is the Mountain West

From its inception in 1999, the Mountain West has been committed to excellence in intercollegiate athletics, while promoting the academic missions of its member institutions. Progressive in its approach, the MW continues to cultivate opportunities for student-athletes to compete at the highest level, while fostering academic achievement and sportsmanship. Now in its 20th year, the MW has been assertive in its involvement with the NCAA governance structure and has taken a leadership role in the overall administration of intercollegiate

The Mountain West has marked several achievements during its first 19 years, most notably becoming the first to establish a sports television network dedicated solely to an intercollegiate athletic conference (The Mtn.). The Mountain West also was the first to experiment with the coaches' challenge in the college football instant replay system, and was the first non-automatic-qualifying BCS conference to participate in four BCS bowl games, winning three. In the inaugural year of the new College Football Playoff system, Boise State earned the automatic slot into a New Year's Six bowl game as the highest-ranked champion from the Group of Five 5 conferences. The Broncos defeated then 10th-ranked Arizona 38-30 in the VIZIO Fiesta Bowl. In 2011-12, the Mountain West was among the first conferences to implement a league-wide state-of-the-art basketball instant replay system.

Changes in the NCAA governance structure set the table for another Conference first, when two members of the MW Student-Athlete Advisory Committee (SAAC) were included in the June 2014 meeting of the Mountain West Board of Directors. New Mexico track and field athlete Kendall Spencer, the national chair of the 2014-15 NCAA Division I Student-Athlete Advisory Committee, and Air Force Academy volleyball player Emma Dridge joined the BOD members in this historic meeting to advance the discussion on student-athlete involvement in the NCAA and MW governance structure. During the last two academic years, MW student-athletes participated on monthly membership calls and have joined MW administrators in the annual Joint Council Spring Meetings in Arizona.

The Mountain West is well-represented within the new NCAA governance structure, including individuals who were appointed to serve on committees tasked with managing the day-to-day business of Division I athletics. Colorado State President Tony Frank currently sits on the DI Board of Directors, while MW Commissioner Craig Thompson and Fresno State Faculty Athletics Representative Dawn Lewis are members of the DI Council. Kendall Spencer, the former chair of the DI Student-Athlete Advisory Committee and UNM track & field athlete, was the first student-athlete in the history of the organization to serve on the Division I Board.

Additionally, the Mountain West was the first conference to have a member institution with No. 1 overall picks in both the NFL and NBA drafts in the same year (Utah's Alex Smith and Andrew Bogut, respectively in 2005). With UNLV's Anthony Bennett claiming the No. 1 pick in the 2013 NBA Draft, the Mountain West is one of three conferences to have multiple No. 1 NBA draft selections since 2000. Also, with San Diego State's Stephen Strasburg earning the No. 1 pick in the 2009 MLB Draft, the Mountain West is one of two conferences to have the No. 1 selection in each of the NFL, NBA and MLB drafts since the MW was founded in 1999.

The Mountain West is noted for its geographic diversity. Some of the most beautiful terrain and landscapes in the nation can be found within Mountain West boundaries, including the majestic Rocky Mountain range, which borders five MW institutions (Air Force, Boise State, Colorado State, New Mexico and Utah State). The high plains of Wyoming (elevation 7,220 feet — the highest Division I campus in the nation) contrast with the desert cities of Las Vegas and Reno, home to UNLV and Nevada, respectively, while Fresno State, San Diego State and San Jose State add a West coast influence with their locations in Central, Southern and Northern California. The inclusion of the Hawai'i football program extends the Mountain West footprint to the beautiful islands in the Pacific Ocean, while the addition of the women's soccer program at Colorado College gives the MW an additional presence in the Rocky Mountains.

Histor

The Mountain West was conceived on May 26, 1998, when the presidents of eight institutions — Air Force, BYU, Colorado State, New Mexico, San Diego State, UNLV, Utah and Wyoming — decided to form a new NCAA Division I-A intercollegiate athletic conference. The split from a former 16-team conference re-established continuity and stability among the membership within the new league and signaled the continuation of its tradition-rich, long-standing athletic rivalries. Three of the MW's eight original members have been conference rivals since the 1960s (New Mexico, Wyoming and Colorado State), while San Diego State (1978) and Air Force (1980) were longtime members as well. UNLV and TCU entered the fold in 1996 and the Rebels continued as one of the original eight institutions that formed the MW in 1999. TCU re-joined the group with its first year of competition in the Mountain West in 2005-06. With conference realignment sweeping the nation in recent years, the MW has been proactive in addressing membership changes. Boise State joined the Mountain West in 2011-12, followed by Fresno State and Nevada on July 1, 2012. Also on July 1, 2012, Hawai'i became a football-only member of the Conference. On July 1, 2013, the Mountain West further expanded when San José State and Utah State joined the Conference, bringing to 11 the number of full-time member institutions and 12 footballplaying members. On July 1, 2014, the Colorado College women's soccer program became the first non-football affiliate member of the Mountain West, expanding that sport to 12 Conference participants.

Entering the 2018 season, the MW has agreements with seven different bowl games that will generate at least five guaranteed postseason opportunities for its member institutions. These include primary positions with the Famous Idaho Potato Bowl, Gildan New Mexico Bowl, NOVA® Home Loans Arizona Bowl, Las Vegas Bowl and Hawai'i Bowl - and secondary positions with the Cactus Bowl and the Foster Farms Bowl.

An innovator in the postseason bowl structure, the MW engineered many "firsts," as league teams have participated in six inaugural bowl games (2000 Silicon Valley, 2001 New Orleans, 2002 San Francisco (Emerald), 2005 Poinsettia, 2006 New Mexico, 2015 Arizona), as well as placing the first non-automatic-qualifying FBS team into a BCS bowl game with Utah's appearance in the 2005 Tostitos Fiesta Bowl and into the College Football Playoff (CFP) with Boise State's selection to the 2014 Tostitos Fiesta Bowl.

2017-18 Review

From the gridiron to the diamond, Mountain West teams enjoyed a strong year in 2017-18. In football, the fifth annual MW Football Championship Game took place on December 2, 2017 at Albertsons Stadium in Boise, Idaho. The Broncos, champions of the Mountain Division, hosted three-time defending West Division champion Fresno State, with the Broncos claiming their second Conference title in four

years, 17-14.

For the fifth straight season, the Mountain West sent six or more teams into postseason bowl games. The league has earned 90 bowl bids since 1999 and holds a 49-41 (.544) all-time record. The 2017 bowl season marked the 11th consecutive year the MW sent at least five teams to bowls and the 14th time overall since the league's inception.

Opportunity

The Mountain West provides a first-class athletic and academic experience for more than 5,100 student-athletes each year. Over the past 19 years, 42 Mountain West student-athletes have earned NCAA Postgraduate Scholarships, and since the league's inception in 1999, an additional 38 student-athletes have been named MW Scholar-Athlete of the Year and awarded league-sponsored postgraduate scholarships. Four Mountain West student-athletes have earned distinction as Rhodes Scholars (Jessica Mellinger, Wyoming and Delavane Diaz, Brittany Morreale and Rebecca Esselstein, Air Force).

Conference student-athletes are also given a voice regarding pertinent issues within the MW and NCAA governance structure through representation on the Student-Athlete Advisory Committee (SAAC). The Mountain West SAAC consists of 24 representatives; two student-athletes from each full member institution, the MW representative the Division I National SAAC and one faculty athletics representative. The committee reviews and reacts to legislation and to other topics referred by the Conference constituent groups or committees related to the student-athlete experience. Since the inclusion of two SAAC members at the June 2014 meeting of the MW Board of Directors, the Conference maintains its commitment to the participation of student-athletes in its governance structure, consistent with the Mountain West's focus on enhancing the student-athlete experience.

Achievement

The MW has produced 1,149 All-America selections among its 18 sponsored sports (men's swimming was discontinued as a Conference sport following the 2010-11 season) in the last 19 years, including a league-record 103 All-America honorees in 2016-17. A total of 200 MW student-athletes have also earned Academic All-America accolades in that span. The Mountain West has sent at least 25 teams to NCAA postseason events in each of the past 19 years, capturing five team national championships in women's cross country and producing 47 individual national champions in the sports of men's golf, men's cross country, women's diving, and men's and women's indoor track & field and outdoor track & field.

Mountain West members have participated in 90 bowl games under the league umbrella, including four appearances in BCS games and one CFP game. The MW has earned 82 postseason bids in men's basketball, with six Sweet 16 appearances, as well as three NIT Final Four berths. MW women's basketball has tallied 76 postseason slots, including 37 NCAA bids, five Sweet 16 appearances and one Elite Eight berth since 2000. Wyoming won the MW's first WNIT championship in 2007 with a win over Wisconsin. In women's volleyball, the MW has had 43 NCAA bids with nine Sweet 16 berths and one Elite Eight appearance. Women's soccer has earned 32 NCAA bids since 1999, with two Sweet 16 berths and one Elite Eight appearance. Mountain West men's golf has sent at least three teams to the NCAA Men's Golf Regionals in each of its 19 years, while women's golf has had at least three teams participate in NCAA Regionals 15 of the last 19 years.

BROADCAST ROSTER





KENNEDI VILLA So. | 6-0 | G Albany, Calif. Saint Mary's HS



SOPHIA RAMOS Fr. | 5-9 | G San Antonio, Texas Incarnate Word HS



MALLORY ADAMS Fr. | 6-0 | G/F Frisco, Texas Lone Star HS



MONIQUE TERRY Jr. | 6-2 | F San Antonio, Texas Brennan HS



TÉA ADAMS So. | 5-9 | G Kirkland, Wash. Juanita HS





NAJÉ MURRAY So. | 5-6 | G Stockton, Calif. Saint Mary's HS



ARANTXA GÓMEZ FERRER Sr. | 6-0 | F Valencia, Spain Parque Colegio Santa Ana HS



JAYDEN PEREZ
Fr. | 5-8 | G
Las Cruces, N.M.
Onate HS



ABBY LOWE

Jr. | 5-11 | G

Stockport, England

Barking Abbey Academy



ZAYN DORNSTAUDER RS-Jr. | 6-3 | C Regina, Saskatchewan, Canada Ball State /Hamilton HS (Ariz.)



CSL | Source | Color |

Sr. | 5-10 | G

Huntington Beach, Calif.

CSU San Bernardino/Edison HS



KIARA EDWARDS
So. | 6-1 | F
Surprise, Ariz.
Valley Vista HS



TAYLOR KALMER
Sr. | 5-8 | G
Chandler, Ariz.
Oregon State/Corona del Sol HS



BAYLEE VANDERDOES

Jr. | 6-1 | F

Auburn, Calif.
Placer HS



NAOMI EKWEDIKE RS-So. | 6-6 | C Lagos, Nigeria Potters House Christian Academy (Fla.)



STACIE TERRY
Head Coach
Sixth Season
UT Arlington (1998)



KEVIN MORRISON Assistant Coach First Season Cal Poly Pomona (1994)




CIARA CARL
Assistant Coach
Sixth Season
Point Loma Nazarene (2005)



NICK GRANT Assistant Coach Fifth Season Baylor (2010)







CCHEDILE

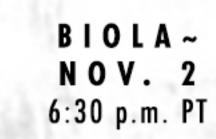


* Denotes contest

~ Exhibition

SDSU Thanksgiving Classic.







HAWAI'I NOV. 9 11:00 a.m. PT



at SANTA CLARA
NOV. 13
2:00 p.m. PT



at CAL STATE
FULLERTON
NOV. 15
7:00 p.m. PT



INCARNATE WORD NOV. 18 1:00 p.m. PT



CAL BAPTIST#
NOV. 23
5:00 p.m. PT



T C U #
N O V . 2 4
7:15 p.m. PT



at SAN DIEGO NOV. 28 6:00 p.m. PT



ARIZONA DEC. 2 1:00 p.m. PT



at UC IRVINE DEC. 7 7:00 p.m. PT



at CSUN DEC. 9 4:00 p.m. PT



UCSANTA
BARBARA
DEC. 21
1:00 p.m. PT



BOISE STATE*

JAN. 5
1:00 p.m. PT



at WYOMING* JAN. 9 6:30 p.m. MT



AIR FORCE*
JAN. 12
1:00 p.m. PT



at NEW MEXICO*
JAN. 16
7:00 p.m. MT



FRESNO STATE*

JAN. 23
6:30 p.m. PT



a t UNLV*
JAN. 26
3:00 p.m. PT



at AIR FORCE*
JAN. 30
7:00 p.m. MT



SAN JOSÉ STATE FEB. 2 1:00 p.m. PT



NEW MEXICO* FEB. 6 11:00 a.m. PT



at UTAH STATE* FEB. 9 2:00 p.m. MT



COLORADO STATE*
FEB. 13
6:30 p.m. PT



at BOISE STATE* FEB. 16 2:00 p.m. MT



at NEVADA*
FEB. 20
6:30 p.m. MT



UNLV*
FEB. 23
1:00 p.m. PT



UTAH STATE*
FEB. 27
6:30 p.m. PT



at SAN JOSÉ STATE*

MARCH 2
2:00 p.m. PT



at FRESNO STATE*

MARCH 4
7:00 p.m. PT



N E V A D A *
M A R C H 7
5:30 p.m. PT



MOUNTAIN WEST CHAMPIONSHIP MARCH 10-13