N DIEGO STATE BASKETBA

14 NCAA Tournament Appearances (9 times in last 13 years) • Record 15-Time Mountain West Conference Champion Contacts: Richard Stern, Assistant Athletic Director - Media Relations (e-mail: rstern@sdsu.edu) • Jenna Meyer, Media Relations Coordinator (e-mail: jameyer@sdsu.edu)

LIVE COVERAGE

TV/Stream: CBS Sports Network

Rich Waltz (play-by-play) Dan Dickau (commentary) Jason Lewis (producer)



Aztec Radio Network: San Diego Sports 760

(pregame starts at 5:30 p.m. PT) Ted Leitner (play-by-play) Jon Schaeffer (pre-half-post)



Live Stats: GoAztecs.com

SiriusXM: Channel 81 SiriusXM App: Channel 81

SCHEDULE / RESULTS

Record: 23-5 | Home: 14-1, Away: 8-1, Neutral: 1-3 MW Record: 14-2 | Home: 7-1, Away: 7-1

Date	SDSU	Opp.	Opponent (TV/Stream)	Time/Results
N.7	19/20		CAL STATE FULLERTON (YurView)	W, 80-57
<u>N.11</u>	19/20		BRIGHAM YOUNG (YurView)	W, 82-75
<u>N.15</u>	17/19		at Stanford (Pac-12 Network)	W, 74-62
<u>N.21</u>	17/19		^vs. Ohio State (ESPN2)	W, 88-77
<u>N.22</u>	17/19	14/12	^vs. Arizona (ESPN)	L, 70-87
<u>N.23</u>	17/19	9/9	vs. Arkansas (ESPN2)	ot-L, 74-78
<u>N.29</u>	24/24		UC IRVINE (YurView)	<u>W, 72-69</u>
<u>D.2</u>	24/24		OCCIDENTAL (YurView)	W, 95-57
<u>D.5</u>	22/22		TROY (YurView)	W, 60-55
<u>D.10</u>	22/22		#vs. Saint Mary's (ESPN+)	L, 61-68
<u>D.12</u>	rv/rv		KENNESAW STATE (YurView)	<u>W, 88-54</u>
<u>D.20</u>	rv/rv		UC SAN DIEGO (FS1)	W, 62-46
<u>D.28</u>	rv/rv		*AIR FORCE (FS1)	W, 71-55
<u>D.31</u>	rv/rv		*at UNLV (CBS)	W, 76-67
<u>J.7</u>	rv/rv		*at Wyoming (CBS)	W, 80-75
<u>J.10</u>	23/25	rv/rv	*NEVADA (CBSSN)	W, 74-65
<u>J.14</u>	23/25	rv/rv	*NEW MEXICO (CBSSN)	L, 67-76
<u>J.18</u>	rv/rv		*at Colorado State (FS1)	ot-W, 82-76
<u>J.21</u>	rv/rv		*at Air Force (CBSSN)	W, 70-60
<u>J.25</u>	rv/rv		*UTAH STATE (CBSSN)	W, 85-75
<u>J.28</u>	rv/rv		*SAN JOSE STATE (FS1)	W, 72-51
<u>J.31</u>	22/rv	rv/	*at Nevada (CBSSN)	L, 66-75
<u>F.</u> 3	22/rv	rv/	*BOISE STATE (FS1)	W, 72-52
<u>F.8</u>	25/23	rv/rv	*at Utah State (CBSSN)	W, 63-61
<u>F.11</u>	25/23		*UNLV (FOX)	W, 82-71
<u>F.15</u>	21/20		*at Fresno State (CBSSN)	W, 45-43
F.21	22/20		*COLORADO STATE (CBSSN)	W, 77-58
F.25	22/20		*at New Mexico (CBSSN)	W, 73-71
F.28	18/19	rv/rv	*at Boise State (CBSSN)	7 p.m. MT
<u>M.4</u>			*WYOMING (CBSSN)	7 p.m. PT
<u>M.9</u>			+MWT Quarterfinal (CBSSN)	TBA
<u>M.10</u>			+MWT Semifinal (CBSSN)	TBA
M.11			+MWT Championship (CBS)	TBA
^ - Maui J	lim Maui In	vitational	(Lahaina, Mavi)	

- Jerry Colangelo Classic (Phoenix, Ariz.)

+ - MW Tournament (Thomas & Mack Center, Las Vegas Nev.) - Mountain West Game.

GAME 29

No. 18/19 SAN DIEGO STATE AZTECS (23-5, 14-2 MW) vs. rv/rv BOISE STATE BRONCOS (22-7, 12-4 MW)

Tuesday, February 28 • 7 p.m. MT/7:05 p.m. MT (tip) • ExtraMile Arena • Boise, Idaho



Head Coach: Brian Dutcher Career Record: 142-45 (6th Season) Record at San Diego State: Same

Record vs. Boise State: 8-5

SAN DIEGO STATE

BOISE STATE

SERIES INFORMATION

Home (Vieias Arena).....

Head Coach: Leon Rice Career Record: 262-151 (13th season) Record at BSU: Same Record vs. San Diego State: 10-17

OFF THE BOUNCE (through games of Sunday, February 26)

- In possession of at least a share of the Mountain West regular season title, No. 18 San Diego State plays Boise State on Tuesday at ExtraMile Arena in Boise Idaho, a venue the Aztecs have won one game in its last five visits.
- Lamont Butler's buzzer beating 3-pointer at New Mexico gave SDSU a 73-71 victory and at least a share of Mountain West regular-season title.
- San Diego State has won a league record 15 regular season (nine) and tournament titles (six) and will be the No. 1 seed in the upcoming MW Tournament.
- With one victory in its final two regular season games, San Diego State will win the reaular season Mountain West title outriaht.
- With its win at New Mexico, San Diego State has avenged both of its losses in • Mountain West play and will be the No. 1 in next week's league tournament.
- San Diego State has won 33 of its last 37 conference contests (33-4), since the start of the 20219-20 campaign, and overall has emerged the victor in nine of its last 10 (9-1) and 17 of its last 21 (17-4) Mountain West road games.
- San Diego State has a 30-8 record (78.9 percent) in true road games since the start of the 2019-20 season. That is the second best record in the nation trailing only Gonzaga's 29-4 record (87.9 percent).
- San Diego State owns a 99-21 record (82.5 percent) since the start of the 2019-20 campaign. That's the fourth best record in the nation, trailing Gonzaga's 115-12, Houston (110-20) and Baylor (102-21), and better than, among the other 359 Division 1 programs, Kansas' 107-23
- San Diego State owns the fifth-best road record in the nation, since the start of the 2009-10 campaian, 101-58 (.635) and its 355-114 • (.757) overall record in that time frame is the sixth best in the nation (see boxes on page 8).
- . The last time out, San Diego State defeated New Mexico, 73-71, on a 3-point shots from Lamont Butler as time expired. The Aztecs have beaten the Lobos in four of its last five meetings, including its last two in Albuquerque.
- SDSU is 14-1 in its last 15 Mountain West home aames and 79-11 since January 8, 2013, as a host in Mountain West aames. •
- SDSU is 52-1 in its last 53 games and has won 40 straight games in which it has shot at least 50.0 percent from the field, which it last did against UNLV (51.7 percent) on February 11 in its 82-71 win.
- The Aztecs are battle tested having played the ninth toughest schedule in the nation based on its average opponent's NET rank, through the games of February 26. There are five schools, which are ranked higher in the AP Top 25 that have a tougher schedule than San Diego State, but SDSU is the only program from a men's basketball non-power conference. Boise State has played the 64th most difficult schedule.
- On Tuesday evening, San Diego State and Boise State will meet for the 29th time overall and for the second time during the 2022-23 campaian, SDSU lead the Broncos 18-10 in the all-time series, but Boise State has taken three of the last four matchups. In Boise, SDSU is 4-6 overall and in the last five meetings the Broncos are 4-1 on its home floor.

INSIDE THE MATCHUP

Below is a look at the averages in the last 10 games in the series between San Diego State and Boise State.

Statistic	SDSU	BSU
Victories	7	3
Victories 9+ Points	5	0
Scoring	66.5	58.2
Field Goal Percentage	44.6	38.3
3-Point FG Percentage	35.4	30.5
Rebounds	34.0	32.1
Turnovers per Game	11.4	13.8
Assists per Game	11.4	9.6
Steals per Game	4.8	6.9

AZTEC METRICS

Below is a look at the Aztecs rankinas in major metrics, through the games of February 26.

Metric	Rank
NET	15
NET SOS	9
KenPom	16
BPI	22
RPI SOS	5
Sagarin	28
KPI	7
T-Rank	8

ON THE MW ROAD

Below are the best records in Mountain West road games, among current members of the conference.

Rk.	Team	W	L	Pct.
1.	San Diego State	97	94	.507
2.	Boise State	47	56	.455
3.	Nevada	42	52	.446
4.	Fresno State	43	55	.438
5.	UNLV	81	113	.418
6.	Utah State	36	52	.409
7.	New Mexico	70	124	.360
8.	Colorado State	62	130	.322
9.	Wyoming	53	139	.276
10.	Air Force	39	154	.202
11.	San Jose State	6	80	.069

vs. Top 25 Boise St. Team MWC Erg MOUNTAIN WEST STANDINGS

Here is a look at the Mountain West Conference standings the games of February 25. Rk. Team W L Pct. Remaining
 1. SDSU
 14
 2
 .875
 @BS, WY (MW RS Champs)

 2. BSU
 12
 4
 .750
 SD, @US
 3. NEV 12 4 .750 @WY.LV

Away (ExtraMile Arena) .4-6 (4-6) Neutral (Thomas & Mack)4-1 (4-1) SDSU as Top 25 Team....11-1 (H: 6-1, A: 3-0, N: 2-0) 0-0 San Diego State leads, 17-10 Dutcher vs. Boise St.8-5 (H: 6-1, A: 1-3, N: 1-1)

Series: San Diego State leads, 18-10 / SDSU won 1 strt.

10-3 (9-3)

at Boise State Feb. 28, 2023	2022-23 Record:	iego State Az 23-5 (H: 14-1; A: 8-1; N: 1-3) 14-2 MW mpions, 13 Postseason Berths in Last 15	 NIT, 2010-15 NCAA, 2016 NIT, 2018, 2021 SDSU has won 53 of last 57 gms. when leading 	f the last 16 sea- 5 NCAA, 2007-09 Since its Founding in 1999, no men's basketball program has won more Mountain West championships (regular season and tournament) than San Diego State's 14. ig at the half. Since 2006, SDSU's 13 appearances in its conference champi- onship game are tied for second most in Division I.
	0	Keshad Johnson Forward, 6-7, 225, Sr3L Oakland, Calif. (San Leandro H5)	PPG RPG APG FG 3FG FT 2022-23 7.9 5.2 0.6 .549 .257 .614 MW 8.3 5.9 0.6 .543 6/20 .610 Career Highs: Pis: 16, vs. San Jose State (1-28-23) Rebs: 13, vs. San Jose State (2-8-21) Asts: 4, vs. UC San Diego (12-22-21)	Scored in double figures in 20 of his last 50 games, incl. 7 of the last 13 (did it 4 times in his first 52) Last 9 gms: 9.1 ppg, 7.0 rpg, 56.7 FG pct) Shot .500+ FG pct. in 58 career games (50-8 record) SDSU is 20-3 when he scores 10+ Last 12 gms: 45-of-78 FG (57.7 percent) Has produced double doubles in 2 of the last 9 games Has played in 77 straight Aztec games (2nd most among active players).
ExtraMile Arena Boise, Idaho	2	Adam Seiko Guard, 6-3, 210 Sr4L Boston, Mass. (Sierra Canyon HS (Calif.))	PPG RPG APG FG 3FG FT 2022-23 6.5 1.5 0.7 .465 .479 19/24 MW 6.9 1.3 0.8 .451 .500 9/12 Career Highs: Pis: 25, vs. Utah State (1-25-23) Rebs: 7, at UNLV (1-1-22) Asts: 5, 2x, last: vs. San Jose State (2-8-21)	<u>CH 7 3s vs. Utah State (1/25) matches prgm record for a bench player</u> 36 career gms. w/multiple treys (30-6) <u>Last 11 gms: 7.2 ppg, 25-of-58 3FGs (43.1 pct.)</u> 10 straight 3s from CSF (12-8-21) to UCSD (12-22-21) 79.1 pct. of career FGs are threes (144-of-182) <u>64 conf. wins, SDSU & MW record SDSU record 111 career wins.</u> Competed for the Ugandan NT in AfroBasket 2021 Know for "3 & D" 6th yr. Aztec
ıMile Are	3	Micch Parrish Forward, 6-6, 200, JrTR Detroit, Mich. (River Rouge HS/Oakland Univ.)	PPG RPG APG FG 3FG FT 2022-23 7.7 3.1 0.6 .425 .396 .755 MW 7.3 3.4 0.7 .422 .395 .793 Career Highs: Ph; 20, 3x, last at Wright St. (3-322) Jks: 12, 3x, last at Wright St. (3-322) Jks: 12, 3x, last at Wright St. (3-321)	2021-22 Horizon League All-Def. Team Hit game-winning 3 w/ 2.4 secs. to play vs. UC Irivne Last 5 gms.: 9.2 ppg. 46.2 F6%, 52.9 3F6% Multiple steals in 37 games (97 total - 2.6/g) 5+ rebs 44 times, incl. 5 games in double digits 10-1 at SDSU w/ 2+ 3PF6M One t/o or less in 51-of-87 career games Shot .400+ from field in 53-of-87 games Went 5-of-5 F6 (3-of-3 3PF6) at CSU, 7-of-7 FT at AFA.
Extro	5	Lamont Butler Guard, 6-2, 195, Jr2L Moreno Valley, Calif. (Riverside Poly HS)	PPG RPG APG FG 3FG FT 2022-23 9.0 2.4 3.3 .417 .333 .725 MW 9.5 2.5 3.3 .407 .339 .821 Career Highs: Pis: 23, at Wyoming (1-7-23) Rebs: 6, 3x, last: vs. Creighton (3-17-22) Asts: 7, vs. UNLV (2-11-23)	2021-22 MW All-Def. Team23 pts (CH), 8-15 FG, 5-11 3FG at Wyoming (1-7-23) Last 2 gms.: 10.5 ppg. 3.5 rebs. 3.5 assists SDSU is 18-4 when he scores 10+ pts 1st Aztec in last 26 yrs w/a perfect shooting night (6-of-6 FG & 3-of-3 3FG vs. George- town, 11-25-21) w/ those minimums 2nd Aztec w/ 6:1 a-to-t/o ratio & 4 stls in a game vs. CS Fullerton (11-7-22) since 1999-00 Hit GW 3-ptr at UNM (2-25)
TES	11	Demarshay Johnson Jr. Forward, 6-9, 225, R-FrHS Richmond, Calif. (Salesian College Prep)	PPG RPG APG FG 3FG FT 2022-23 1.6 1.0 0.2 3/5 - 2/2 MW 0.0 0.5 0.0 - - - Career Highs: Pis: 8, vs. Occidental (12-2-22) Rebs: 3, vs. 0.0 Occidental (12-2-22) Asts: 1, vs. Occidental (12-2-22) - -	Set CHs in points (8), rebounds (3) assists & blocks (1) vs Occidental 3-star recruit out of HS & ranked the No. 27 center in the nation by 247Sports.com Was 101-12 in his HS career, including a 37-0 record in Tri-County Athletic League contests Was back-to-back (Fr. & So. yr) CIF North Coast Section Division III champion In first three HS yrs, Salesian HS finished ranked No. 16, No. 14 & No. 31 nationally, respectively.
NOTES	12	Darrion Trammell Guard, 5-10, 175, SrTR (DAIRY-on TRAH-mel) Marin City, Calif. (Saint Ignatius HS/CCSF/Seattle U)	PPG RPG APG FG 3FG FT 2022-23 10.2 2.2 3.7 .365 .319 .759 MW 8.1 1.8 3.7 .350 .295 .667 Career Highs: Pis: 39, vs. Abilene Christian (3-11-22) <u>Rebs:</u> 8, vs. Utah Valley (1-12-22) <u>Asts:</u> 13, vs. Portland (12-30-20)	2022-23 MW Preseason Newcomer of the Year MW Player of the Week (11/14) 2021-22 1st team NABC District 6, 1st team All-WAC, WAC All-Def. Team Ranked 5th most productive pick & roll scorer in the nation (6,9 ppg) according to Synergy Sports in 2021-22 In 81 career games: 10+ point gms: 62; 20+ point gms: 25 3+ assists in 65 of 81 games (46-19 record) SDSU assist leader in 18-of-27 appearances.
YER	13	Jaedon LeDee Forward, 6-9, 240, SrTR (JAY-din) Houston, Texas (The Kinkaid School/Ohio State/TCU)	PPG RPG APG FG 3FG FT 2022-23 7.4 5.0 1.0 .483 0/9 .773 MW 7.0 5.1 0.7 .527 0/5 .773 Gareer Highs: Pis: 23, vs. BYU (11-11-21) <u>Rebs:</u> 12, vs. UC San Diego (12-20-22) <u>Asts:</u> 3, xa, last: vs. UC San Diego (12-20-22) .54 .54 .54	Six 10+pts games at SDSU (28 gms)/8 in 79 games at OSU & TCU Hit .500+ FG in 47 career games 23 pts (career high), 8-16 FG, 7-11 FT, 6 rebs vs. BYU (11/11) One turnover or less in 90-of-107 career games In his first start as an Aztec, vs. UC San Diego, grabbed a career-high 12 rebounds <u>First double double as an Aztec; at</u> <u>Utah State (14 points, 10 rebounds) on Feb. 8</u> 13-2 at SDSU when he grabs 5+ rebs
PLA	20	Matt Bradley Guard, 6-4, 220, Sr1L San Bernardino, Calif. (Wasatch Academy/Cal)	PPG RPG APG FG 3FG FT 2022-23 13.0 3.9 2.3 .412 .372 .789 MW 14.5 3.6 2.6 .429 .434 .729 Career Highs: Pis: 30, at Wyoming (2-28-22) Rebs: 10, 5x, last: vs. Nevada (1-10-23) Asis: 8, vs. Occidental (12-2-22)	Preseason All-MW Jerry West Award Watch List In 16 MW road gms.: 17.6 ppg. 5.1 rpg, 2.9 apg, 94-of-219 FG (42.9 pct.), 35-of-78 3FG (44.9 pct.) A trey in 40 of last 50 gms (94 total) Multiple treys in 22 of last 44 gms (68 total) 4+ rebs in 97 career games (5.7/gm) Multiple assists in 82 career gms (263 total) 144 career gms: 10+ points: 116 times; 20+ points: 38 times No. 11 NCAA active scorer w/2,194 pts.
H	21	Miles Byrd Guard, 6-7, 175, FrHS Stockton, Calif. (Lincoln HS)	PPG RPG APG FG 3FG FT 2022-23 4.3 0.5 1.5 7/13 2/7 1/2 MW	Set CHs in pts (8) & assts (6) vs Occidental 6 assts equals 2nd most for Frosh in the Dutcher/Fisher era (Chase Tapley 9 on 12/31/09) 53.8 FG% this year <u>4-star</u> prospect rated No. 89 nationally, No. 20 shooting guard & No. 10 overall in Calif Sr. yr. avg 17.2 pts, 5.2 rebs, 3.3 assists, 2.8 steals and 1.2 blocks 1st tm All-Nor Cal, first-team all-state CalHiSports, SacHiSports PoY & Tri-City AL MVP & PoY.
STA	25	Elijah Saunders Forward, 6-8, 240, FrHS (ee-LIE-zha SAWN-ders) Phoenix, Ariz. (Sunnyslope HS)	PPG RPG APG FG 3FG FT 2022-23 1.1 1.3 0.6 5/18 2/11 2/6 MW 0.3 0.7 0.1 1/3 0/2 0/1 Career Highs: Pix: 6, vs. Kennesaw St. (12-12-22) Rebx 8, vs. 0ccidental (12-2-22) Rebx 3, 2x, last: vs. Kennesaw St. (12-12-22)	Set career highs in rebs (8) assts (3) vs Occidental & pts (6) vs. Kennesaw St <u>4-star</u> prospect, 1,000-pt scorer & McDonald's All-American nominee As a Jr. & Sr., earned back-to-back Conference 6A Player of the Year, 6A Southwest Section Player of the Year, and Arizona Republic All-Arizona Team honors In his final 2 seasons, was 46-4 and 14-0 in Conference 6A play & won a state championship.
00	31	Nathan Mensah Forward, 6-10, 230, Sr4L Labadi, Accra, Ghana (Findlay Prep (Nev.))	PPG RPG APG FG 3FG FT 2022-23 6.9 6.0 0.5 .562 1/1 .682 MW 6.8 6.0 0.6 .548 - .683 Career Highs: Pis: 19, vs. UC San Diego (12-22-21) Rebs: 15, at Arizona State (12-10-20) Asts: 4, vs. San Jose State (3-12-19)	2021-22 MW Def. PoY/2nd team All-MW No. 2 on SDSU career blocks list (214) Had a 4-block, 5-steal gm. vs. UNM (1-31-22), the 1st Aztec to do that in the Dutcher/ <u>Fisher era</u> 17 pts, 4-of-4 FG, 9-12 FT, 6 rebs, 2 blocks vs. Boise State (2/3) When he shoots at least 40.0 pct., SDSU is 76-22 <u>A block in 60 of last 70 games & multiple</u> <u>blocks in 37 (102 total - 2.7/g) of those 60 games</u> Dbl. Dbl vs. UNLV (11pts/11rebs)
SAN DIEGO STATE PLA	33	Aguek Arop Forward, 6-7, 225, Sr4L (ah-GW-ook ah-ROPE) Omaha, Neb. (Omaha South HS)	PPG RPG APG FG 3FG FT 2022-23 4.5 2.7 0.8 .671 1/4 15/23 MW 4.5 2.9 0.7 .628 1/2 12/15 Career Highs: Pis: 14, at Air Force (11-22-21) Rebs: 8, 4x, last: at Air Force (1-21-23) Asis: 4, vs. Saint Mary's (12-10-22)	Avg. 11.5 pts. and 6.8 rebs. per 40 minutes played this year 6-of-7 FGs at UNLV & season-best 12 pts 121-of-242 rebs since 2019-20 are on off. glass Multiple offensive rebounds in 23 of the last 60 games he has played Avg. 4.2 off. rebounds per 40 mins. last season When he grabs at least 2 off. boards, SDSU is 34-9 Has a 7-foot wingspan Good mid-range game Does all the little things to win games.
SAN	RED indicates probable starter, B	Brian Dutcher 6th year Head Coach 24th season at SDSU / 34th seas LLACK indicates reserve, GOLD indicates player is injured and is not exp		 His teams are 119-9 when owning a higher FG pct. His teams are 89-10 when the opponent shoots 40 pct. or less from the floor. His teams are 82-10 at home & 55-5 in its last 60 hm gms.

Date	EDULE/RESULTS Opponent (Television/Strea	m)	Note
N.1	SAN DIEGO CHRISTIAN (exhibition)	W, 102-52	» The Aztecs are 10-0 vs. San Diego Christian; SDSU has outscored SDCC 864-to-500 in the series, an average of 86.4-to-50.0 points per game.
N.7	CAL STATE FULLERTON (YurView)	W, 80-57	» San Diego State is 23-10 all-time against the Titans including wins in each of the last four; On its home floor SDSU is 14-4 against the Titans.
<u>N.11</u>	BRIGHAM YOUNG (YurView)	W, 82-75	» The Aztecs improve to 8-9 against the Cougars in Viejas Arena & have wins in five of the last seven games against Brigham Young.
<u>N.15</u>	at Stanford (Pac-12 Network)	W, 74-62	» In its first game agaisnt Stanford since the 1997-98 season, SDSU (1-4) wins its first game in the series.
N.21	^vs. Ohio State (ESPN2)	W, 88-77	» San Diego State is 3-1 vs. the Buckeyes, including back-to-back wins in the quarterfinal round of the Maui Jim Maui Invitational.
<u>N.22</u>	^vs. Arizona (ESPN)	L, 70-87	» Arizona has won 25-of-32 all-time, including the last two matchups, both in the Maui Invitational.
N.23	^vs. Arkansas (ESPN)	ot-L, 74-78	» The Aztecs are 0-3 vs. Arkansas and the last matchup prior to this year's Maui Invitational coming on 12/3/85.
N.29	UC IRVINE (YurView)	W, 72-69	» SDSU has won 12 of the 19 games in the series, including the last four straight, the longest win streak in the series.
D.2	OCCIDENTAL (YurView)	W, 95-57	» Overall SDSU is 26-8 in a series which began in 1927, incl. wins in the last 11 straight.
D.5	TROY (YurView)	W, 60-55	» SDSU ties series w/ victory (1-1); 6 FGs allowed in the 2nd half are the 3rd fewest in a half since the start of 1999-00 (5 FG - 11 times, 3 FG - 2 times).
D.10	#vs. Saint Mary's (ESPN+)	L, 61-68	» The Aztecs & Gaels are 7-7 all-time & SDSU is 2-3 on a neutral court
D.12	KENNESAW STATE (YurView)	W, 88-54	» SDSU is 1-0 in the all-times series and its 34-point margin of victory is the worst the Owls have suffered since a 35-point loss to No. 9 Creighton (12/4/20)
D.20	UC SAN DIEGO (FS1)	W, 62-46	» Aztecs are 13-0 vs. UC San Diego. SDSU has handed the Tritons to its two lowest scoring games (40 & 46 pts) since 11/21/04.
D.28	*AIR FORCE (FS1)	W, 71-55	» SDSU is 35-6 vs. Air Force in games played in San Diego; Aztecs are 16-0 in Viejas against the Falcons since the 2005 season.
D.31	*at UNLV (CBS)	W, 76-67	» Aztecs 20-2 in last 22 vs. UNLV (any location); SDSU 13-1 in its last 14 games vs. UNLV at Thomas & Mack Center.
J.7	*at Wyoming (CBS)	W, 80-75	» SDSU is 11-1 in last 12 games vs. Cowboys regardless of location; The Aztecs were the only visitor to win in the Arena-Auditorium last year.
J.10	*NEVADA (CBSSN)	W, 75-64	» SDSU is 11-0 vs. Nevada at home in the MW era and is 13-1 all-time at home vs. the Wolf Pack.
<u>J.14</u>	*NEW MEXICO (CBSSN)	L, 67-76	» The Aztecs 16-game home win streak snapped on Jan. 1, SDSU is 7-2 in last nine vs. UNM at home.
J.18	*at Colorado State (FS1)	ot-W, 82-76	» SDSU is 12-5 in its last 17 at CSU. Two of the last four times CSU lost by double digits in Moby Arena, it has been at the hands of the Aztecs.
J.21	*at Air Force (cbssn)	W, 70-60	» The Aztecs are 24-17 all-time in games played at USAFA; Aztecs are 7-2 in last nine visits to the Academy, including wins in its last four in a row.
J.25	*UTAH STATE (CBSSN)	W, 85-75	» SDSU is 9-0 vs. Utah State at home since Aggies joined the league in '13-14 & eight of those nine wins are by double digits.
J.28	*SAN JOSE STATE (FS1)	W, 72-51	» The Aztecs are 32-8 all-time vs. SJSU at home and 14-1 in their last 15, including 10 in a row.
J.31	*at Nevada (cbssn)	L, 66-75	» SDSU 9-game win streak, regardless of location, snapped; The Aztecs are 6-5 in games played at Lawlor Events Center.
F.3	*BOISE STATE (FS1)	W, 72-52	» San Diego State is 10-3 all-time at home against the Broncos; 20-point loss is the second worst MW loss for BSU since joined the league in 2011-12.
F.8	*at Utah State (CBSSN)	W, 63-61	» SDSU is 5-4 at USU in the MW era & snapped a three goame losing steak in Logan, its longest losing streak on the Aggies home floor.
E.11	*UNLV (fox)	W, 82-71	» SDSU had gone 342 days without a loss & had a 26-game win streak snapped the last time UNLV was in Viejas (2-22-20). SDSU is 8-1 in the last 9 in VA.
F.15	*at Fresno State (CBSSN)	W, 45-43	» Dating back to 1941, SDSU is 26-33 in Fresno, but in the 14 games since the Save Mart Center opened the Aztecs are 10-4.
F.21	*COLORADO STATE (CBSSN)	W, 77-58	» SDSU has won 10 of the last 12 meetings regardless of location; 20-4 vs. Colorado State all-time in Viejas Arena.
F.25	*at New Mexico (CBSSN)	W, 73-71	» San Diego State is 7-3 in the 10 regular-season games between the teams when the Aztecs have been nationally ranked, all since the 2010-11 season
<u>F.28</u>	*at Boise State (CBSSN)	7 p.m. MT	» SDSU is 4-6 all-time in Boise; the Aztecs were swept in the season series last year for just the second time since the series started in 1976-77.
<u>M.</u> 4	*WYOMING (CBSSN)	7 p.m. PT	» San Diego State closes the regular season against Wyoming for the first time in the MW era & is 30-11 vs. the Cowboys in San Diego.
Mounta	ain West Championship (Thoma	s & Mack Cente	r; Las Vegas, Nev.)
<u>M.9</u>	Quarterfinal (CBSSN)	TBA	» San Diego State is in search of its 7th MW tournament championship having won tourney titles in 2002, 2006, 2010, 2011, 2018, and 2021.
<u>M.10</u>	Semifinal (CBSSN)	TBA	» SDSU is 37-16 all-time at the MW Championship, representing the best overall record in the event in league history.

M.11 Championship (GS) TBA » San Diego State has won a Mountain West-high 15 conference crowns (regular season, tournament).

^ - Maui Jim Maui Invitational, Lahaina Grvic Center, Lahaina, Maui; # - Jerry Colangelo Classic, Footprint Center, Phoenix, Ariz.; * - Mountain West game. All times local to the site. Games and times are subject to change.

- San Diego State's calling card is defense, and it is again playing it at a high level according to Kenpom, which, through the games of February 26, has the Aztecs ranked No. 13 nationally in adjusted defense. In addition, the SDSU offense, which ended the 2021-22 campaign ranked No. 167 in adjusted offense, slots in at No. 44 through 28 games this year and SDSU is No. 16 in adjusted efficiency margin.
- San Diego State has appeared in the Associated Press' Top 25 Poll for 99 weeks since the start of 2010-11 season. SDSU's 99 weeks in the top
 25 are the 18th most nationally and are the most for any California school in that time frame (see graphic on page 9).
- SDSU enters tonight's game battle tested, including having played the fewest Quad 4 games, one (1), among the 363 Division I schools who
 compete in men's basketball. The only teams with fewer than three Quad 4 games, and ranked ahead of the Aztecs is No. 2 Alabama and No.
 14 Arkansas which have played two (2) games against Quad 4 competition.
- San Diego State, which in 2021-22 reached the Mountain West championship game for the fifth time in head coach Brian Dutcher's five
 seasons, looks for its unprecedented 15th Mountain West men's basketball title. San Diego State, the most successful program in conference
 history, has now won all or part of nine regular season and six Mountain West tournament titles.
- San Diego State committed only three turnovers in its game against San Jose State. That is the fewest for an Aztec team, in a Division 1 game, since the start of the 1999-00 season, a span of 781 games.
- Senior Darrion Trammell led the Aztecs in scoring against New Mexico with 18 points. It was the 13th time this season he has scored in
 double figures and the 62nd time in his 82 college game career. It was the fourth time in 2022-23 and 30 time in his career he has led his
 team in scoring.
- Senior Matt Bradley finished the UNM win with 11 points. It was his 19th 10-plus point game of the season and the 116th double-digit
 scoring effort of his career and the fifth straight game with at least 10 points. In addition, his seven assists equals his career-high vs. a
 Division I opponent.

Junior Lamont Butler scored at least 10 points for the11th time this season and 23rd time as an Aztec. His 3-pointer as time expired was
the game winner and gave the Aztecs at least a share of the league's regular season title.

• Brian Dutcher is now in his sixth season as SDSU's head coach and his 24th on the Aztec sidelines. In his five-plus seasons as head coach, he

MEDIA RELATIONS

MEDIA RELATIONS OFFICE

Fowler Athletics Center 5302 55th Street, Suite 3014 San Diego, CA 92182 Office: 619.594.5547 Fax: 619.582.6541

RICHARD STERN

Assistant Athletic Director - Media Relations Coaching Staff & Student-Athlete Interviews E-Mail: rstern@sdsu.edu Office: 619.594.5548 Cell: 408.318.8111

JENNA MEYER

Media Relations Coordinator E-Mail: jameyer@sdsu.edu Office: 619.594.5547

SERIES VS. BOISE STATE

JERIEJ VJ. DUIJE JIAIE						
Series: San Diego State leads, 18-10						
Home (Viejas Arena)10-3 (9-3						
		aMile Arena)				
		omas & Mack Center)				
SDSU as	s Top	25 Team	11-1 (H: 6-1, A:	3-0, N: 2-0)		
vs. Top	vs. Top 25 Boise State Team0-0					
MWC Era San Diego State leads, 17-1						
<u>Dutcher</u>		Boise State	8-5 (H: 6-1, A:			
Date	SD	NV Location		Score		
<u>D.16.76</u>		San Diego (PG)	W	78-68		
F.1.12	17	*San Diego (VA)	W	58-56		
F.29.12	21	*Boise	W	66-53		
<u>M.8.12</u>	18	^N-Las Vegas (Q		65-62		
F.6.13		*San Diego (VA)	(:02.8) W	63-62		
M.9.13		*Boise (d)	L	65-69		
<u>M.13.13</u>		^N-Las Vegas (Q	F) W	73-67		
J.8.14	13	*San Diego (VA)	W	69-66		
<u>F.5.14</u>	5	*Boise (:04.2)	W	67-65		
F.8.15		*Boise (d)	L	46-61		
<u>F.28.15</u>	24	*San Diego (VA)	L	46-56		
J.16.16		*Boise	W	56-53		
<u>F.27.16</u>		*San Diego (VA)	(d) L	63-66		
J.7.17		*Boise	L	68-78		
<u>M.9.17</u>		^N-Las Vegas (Q	F) W	87-68		
J.13.18		*Boise	L	80-83		
<u>F.27.18</u>		*San Diego (VA)	W	72-64		
J.5.19		*Boise	L	64-88		
<u>F.16.19</u>		*San Diego (VA)	W	71-65		
J.11.20	7	*San Diego (VA)	W	83-65		
F.16.20	4	*Boise	W	72-55		
<u>M.6.20</u>	5	^N-Las Vegas (S	F) W	81-68		
F.25.21	22	*San Diego (VA)	ot-W	78-66		
<u>F.27.21</u>	22	*San Diego (VA)	W	62-58		
J.22.22		*San Diego (VA)	L	37-42		
F.22.22		*Boise	L	57-58		
<u>M.12.22</u>		N-Las Vegas (d)	L	52-53		
F.3.23	21	*San Diego (VA)	W	72-62		

d - day; so - season opener; N - neutral site; SA - Sports Arena; CA - Cox Arena; VA -Viejas Arena; SF - Semifinal; KI - San Diego Kiwanis Christmas Tournament; UT - Utah Classic; * - conference game; ^ - conference tournament; 0:00 — Time remaining when winning shot was made in the final 10 seconds; The number under the team's initials is its AP ranking at game time.

30-WIN SEASONS IN CALIFORNIA (since 2010-11)

California schools that have compiled 30 win seasons since the start of the 2010-11 campaign.

San Diego State (3)					
34-3 (2010-11)					
31-5 (2013-14)					
30-2 (2019-20)					
Saint Mary's (1)					

30-6 (2017-18) UCLA (1)

31-5 (2016-17)

has led the Aztecs to four conference titles, five MW championship game appearances, a 142-45 (.759) overall record - eighth best in the nation, has been named the national coach of the year and twice the Mountain West Conference Coach of the Year.

QUICK HITS FROM THE NEW MEXICO GAME

- San Diego State wins at least a share of the Mountain West regular season title and can win it outright with one victory in its final two games.
- SDSU wins its fifth Mountain West title in the Brian Dutcher era and its 15th since the start of the 2001-02 season.
- Lamont Butler hit a 3-pointer as the clock expired to give San Diego State a 73-71 win.
- In its last 38 true road games, SDSU has a 30-8 (78.9 percent) record.
- San Diego State records at least 23-wins in a season in 12 of the last 15 campaigns.
- Head Coach Brian Dutcher records his fourth consecutive season with at least 23 wins in his six seasons of leading the program, and has
 never coached a team that didn't win at least 21 games.
- SDSU wins the 22nd of its last 25 Mountain West games overall (22-3).
- San Diego State improves to 80-24 (.769) in Mountain West games in the Brian Dutcher era, the start of the 2017-18 season, including a 32-18 mark in conference road games in that time frame.
- In Mountain West road games, San Diego State has won nine of its last 10 (9-1), 17 of its last 21 (17-4) and improves to 97-94 in league
 road games since the inception of the conference, at the start of the 1999-00 campaign.
- SDSU improves to 142-45 (.759) under Brian Dutcher.
- San Diego State, as a top-25 team, moves to 6-6 when it has played New Mexico and 2-3 when it is ranked and playing the Lobos in The Pit.
- San Diego State's 10-point halftime deficit matches its season high, which occurred vs. New Mexico at Viejas Arena on Jan. 14, 2023.

SAN DIEGO STATE EARNS AT LEAST A SHARE OF THE MW REGULAR SEASON TITLE

With Lamont Butler's buzzer beating 3-pointer to down New Mexico 73-71 on Saturday night, San Diego State has won at least a share of the 2022-23 Mountain West regular season title.

- The Aztecs have now won a Mountain West record 15 league titles.
- San Diego State has won all or a part of nine regular season crowns and six tournament titles since the inception of the league, both are
 also league records.
- San Diego State has also clinched the No. 1 seed in the upcoming Mountain West Tournament. It is the eighth time in the history of the league the Aztecs have garnered the top seed in the conference tournament.
- As the No. 1 seed, SDSU has a 14-4 record, has won two championships and has a winning record against every other seed except No. 2, which has beaten it in four-of-five meetings.
- SDSU can secure the outright league title with a win in one of its final two games or losses by Boise State and Nevada.

SAN DIEGO STATE'S RESUME

Below is a look at some highlights from San Diego State's NCAA tournament resume (through the games of February 26).

- The Aztecs have impressive metrics, including 15th in the NET (tops in the MWC), 16th in KenPom (tops in the MWC), 8th in T-Rank (tops in the MWC) and 28th in Sagarin Rating (tops in the MWC).
- San Diego State has played the ninth toughest schedule in the nation based on its opponent's NET ranking.
- San Diego State has a 9-5 record in Quad 1 and Quad 2 games this year.
- San Diego State has quality wins, including a 20-point win over No. 29 Boise State (72-52), a 9-point win over No. 30 Nevada (74-65), a 10-point home win over No. 31 Utah State (85-75) and a 63-61 win at Utah State, a two-point win at No. 48 New Mexico (73-71), an 11-point neutral court win over No. 63 Ohio State (88-77), a pair of wins over No. 90 UNLV - 9-points (76-67 in Las Vegas and an 11-point (82-71) in San Diego, and a 7-point win over No. 89 Brigham Young (82-75).
- San Diego State has played the fewest number of Quad 4 games, one, in the nation. Only two programs, other than San Diego State, has
 played less than three Quad 4 games No. 2 Alabama & No. 14 Arkansas.
- The Aztecs are 4-4 in Q1 games, but it is worth noting that only two of those eight games were played at home.
- San Diego State has suffered only one true road loss (at NET No. 30 Nevada) and one home loss (to No. 48 New Mexico).
- San Diego State has suffered three losses on a neutral floor (vs. NET No. 7 Saint Mary's, NET No.11 Arizona & NET No. 14 Arkansas).

STREAKS ON THE LINE FOR THE AZTECS ON TUESDAY

When the Aztecs play Boise State on Tuesday here are some of the streaks that are on the line for SDSU:

- 40-game win streak when shooting 50.0 percent or better.
- 26-game win streak in games in which it scores between 80-89 points.
- 16-game win streak when leading with five minutes to play.
- 15-game win streak when it shoots a higher percentage than its opponent.
- 12-game win streak when it commits fewer turnovers than its opponent.
- 9-game win streak when holding its opponent less than 60 points.
- 8-game win streak in games played in February.
- 3-game win streak in games in which SDSU wears black uniforms.
- 3-game win streak in road contests.

99 WINS IN LESS THAN FOUR YEARS...AND MORE

Since the start of the 2019-20 season, San Diego State, through the games of February 25, has a 99-21 record.

- The 99 victories are the eighth most in four seasons in program history and its 82.5 percent winning percentage is the best for any Aztec team over a four-year period since the start of its Division I era (1970-71).
- In the five-plus seasons Brian Dutcher has been at the helm of the program, his Aztecs' 142 triumphs are the fourth most in program history and his 75.9-win percentage (142-45), is the best of any head coach in the 101 years of San Diego State basketball and the eighth best in the nation in that time frame.

KEYS TO VICTORY

- San Diego State is 18-2 this season when leading at the half. (SDSU is 185-23 (.889) in the last 208)
- San Diego State is 19-1 this season when leading with five minutes to play. (SDSU is 382-14 (.965) in the last 396)
- San Diego State 16-2 this season when scoring first. (SDSU is 216-56 (.794) in the last 272)
- San Diego State is 19-2 this season when it outrebounds its opponent. (SDSU is 245-38 (.866) in the last 283)
- San Diego State is 17-1 this season when it attempts more free throws than its opponent. (SDSU is 230-33 (.875) in the last 263)
- San Diego State is 18-1 this season when it shoots a higher field goal percentage. (SDSU is 281-18 (.940) in the last 299)
- San Diego State is 10-1 this season when its opponent shoots 40% or lower. (SDSU is 299-39 (.885) in the last 338)
- San Diego State is 10-0 this season when it holds its opponent to under 60 points. (SDSU is 85-7 (.924) in the last 92)
- San Diego State is 16-2 this season when it commits fewer turnovers than its opponent. (SDSU is 143-25 (.851) in the last 168)

AZTECS AT NO. 18/19 IN THE POLLS

Owning at least a share of the Mountain West regular-season crown, after its 73-71 victory at New Mexico last Saturday, the San Diego State men's basketball team jumped four spots in this week's Associated Press Top 25 Poll to No. 18 and one sport in the USA Today Coaches Poll to No. 19. The Aztecs totaled 552 points in the AP poll, garnered 251 in the Coaches poll, and remains the only program in the conference to be ranked in either.

With its appearance in this week's AP poll, San Diego State is ranked for the 99th week since the start of the 2010-11 season, more than any other program in the state of California and the 18th most in the nation in that time frame.

San Diego State is ranked No. 18 for the sixth time in school history. SDSU has appeared in every position in the AP poll between No. 4 and No. 25, except for No. 12.

The latest ranking, released on February 27, marks the seventh time SDSU has appeared in the AP Top 25 on this date., and for the year the Aztecs have been included in the poll for 11 weeks.

TOP-25 FACTS

- San Diego State opened the 2022-23 season ranked No. 19 in the Associated Press Top 25 Poll. It is the fourth time that SDSU has been
 included in the AP's preseason poll; all coming during the Dutcher/Fisher era and is the second highest ranking for the program in the
 initial poll of a year.
- The previous three occasions when San Diego State was ranked in the preseason poll by the AP voters was prior to the 2010-11 season
 when the Aztecs were initially No. 25; prior to the 2012-13 campaign, when SDSU was No. 20; and the most recent appearance before this
 year, was 2014-15 when the Scarlet and Black was No. 16, the program's highest ranking in the preseason poll.
- How important is the preseason ranking or what does it portend? The three previous Aztec teams which were ranked in the preseason AP
 poll, finished a combined 84-23, including a 44-3 mark in Viejas Arena. Each squad made at least the round of 32 in the NCAA tournament
 with the 2010-11 team reaching the Sweet 16 and finishing the season with a 34-3 record.
- San Diego State's longest consecutive streak of weeks ranked in the AP Top-25 is 22 straight (Dec. 2, 2013-to-Dec. 15, 2014).
- Entering this season, the Aztecs had appeared in the AP Poll for 88 weeks, and all have come since the start of the 2010-11 campaign.
 As of the Monday, February 27 poll, San Diego State's 99 appearances since the start of the 2010-11 campaign, are the most of any school
- in California. (See box in the left column of page 9)
 Prior to this season's ranking, the last time the Aztecs appeared in the AP poll was March 15, 2021, the final poll of the 2020-21 season.
- Prior to this season's ranking, the last time the Aztecs appeared in the AP poll was March 15, 2021, the final poll of the 2020-21 season, and the Aztecs were ranked No. 16.
- Since the start of the 2019-20 season San Diego State has appeared in the USA Today Coaches Poll 30 times, including this year's preseason ranking of No. 20.

OFF THE BENCH

San Diego State's bench scored 45 of the team's 85 points (52.9 percent) vs. Utah State (1/25), and this group of reserves may be the program's best since the start of the Dutcher/Fisher era (1999-00 season).

- San Diego State's bench scoring ranks No. 1 in the Mountain West and No. 22 in the nation following the games of February 26.
- The Aztecs bench is averaging 26.8 points per game, 3.9 more than the 22.9 of the 2020-21 team's bench, the highest since the start of the 1999-00 season.
- SDSU's 12.8 rebounds from the bench are 1.2 more than the average of the 2015-16 reserves, the best in the Dutcher/Fisher era.
- In addition, the 2022-23 bench's, 8.8 defensive rebounds, 9.3 field goals, 3.1 three-pointers, 4.0 offensive rebounds, and 5.2 free throws
 are all currently single-season bests for the program, since the inception of the Mountain West (1999-00).
- The 2.3 steals and 74.4 free throw percentage rank second for the bench since the start of the Dutcher/Fisher era.
- The Aztec bench has outscored its opponents bench 749-to-480 (26.8-to-17.1 points per game).
- San Diego State's bench has matched or outscored its opponents bench in 24 of the team's 28 games and in those 24 games, SDSU has come away with 20 wins (20-4).

SEIKO...EN FUEGO VS. UTAH STATE

Senior Adam Seiko missed the team's game at Air Force on January 21, but came to Viejas ready to go from the moment he stepped on the floor for the Aztecs game against Utah State on January 25.

- He checked into the game with 15:01 on the clock, took 1:06 to get acclimated and then erupted on the Aggies.
- He hit his first shot, a 3-pointer, at 13:55; his second, a 3-pointer, at 12:47; his third, a 3-pointer, at 11:53; his fourth, a 3-pointer, at 9:50 and, a heat check 3-pointer, his fifth, at 9:30.
- In the span of 4:25 on the floor, the Boston native was 5-of-5 from the bonus distance to propel San Diego State from a 9-7 lead to a 26-11 advantage.
- To let the nets cool off, he subbed out for three minutes, and when he returned, made it an even six threes in the first half; nailing his last
 of the first period with 1:23 to play, making the score 42-27 at intermission.
- He sank his first triple of the second half, making him 7-of-7, all from the bonus distance.
- His seven threes equals the program record for a player coming off the bench (also: David Abramowitz, Feb. 10, 2000 vs. Utah) and was
 one off the program record for a game which has been achieved four times, most recently by Jordan Schakel dropped eight on Colorado
 State on January 4, 2021.

2022-23 MW PRESEASON AWARDS

Preseason All-Conference Team

Matt Bradley, Sr., G, San Diego State Isaiah Stevens, Sr., G, Colorado State Jamal Mashburn Jr., Jr., G, New Mexico Graham Ike, Jr., F, Wyoming Hunter Maldonado, Sr., G, Wyoming

Preseason Player of the Year Graham Ike, Jr., F, Wyoming

Preseason Newcomer of the Year

Darrion Trammell, Sr., G, San Diego State

Preseason Freshman of the Year Joseph Hunter, G, Fresno State

2022-23 MW PREDICTED ORDER OF FINISH

Place	Team	Points (1st place votes)
1.	San Diego State	216 (16)
2.	Wyoming	204 (4)
3.	Boise State	166
4.	Colorado State	156
5.	New Mexico	136
6.	UNLV	110
7.	Fresno State	101
8.	Utah State	96
9.	Nevada	73
10.	San Jose State	35
11.	Air Force	27

2022-23 MW STANDINGS (through the games of February 25)

	Conference			Overall		
	W	L	Pct.	W	L	Pct
San Diego St. (22/20)	14	2	.875	23	5	.821
Boise State (rv/rv)	12	4	.750	22	7	.759
Nevada (rv/)	12	4	.750	22	7	.759
Utah State	11	5	.688	22	7	.759
San Jose State	8	8	.500	17	12	.586
New Mexico	7	9	.438	20	9	.690
UNLV	6	10	.375	17	11	.609
Fresno State	6	11	.353	10	18	.357
Colorado State	5	11	.312	13	16	.448
Air Force	5	12	.294	14	16	.467
Wyoming	3	13	.188	8	20	.286

2022-23 MW PLAYERS OF THE WEEK

Date	Player
Nov. 14	Darrion Trammell, Sr., G, San Diego State
	(Freshman) Darrion Williams, F, Nevada
Nov. 21	Ed Harkless, Sr., G, UNLV
	(Freshman) Darrion Williams, F, Nevada
Nov. 28	Maurice Udeze, Sr., F, New Mexico
	(Freshman) Corbin Green, F, Air Force
Dec. 5	Max Rice, Sr., G, Boise State
	(Freshman) Donavan Dent, G, New Mexico
Dec. 12	Noah Reynolds, So., G, Wyoming
	(Freshman) Rytis Petraitis, F, Air Force
Dec. 19	Isiah Stevens, Sr., G, Colorado State
	(Freshman) Rytis Petraitis, F, Air Force
Dec. 26	Will Baker, Jr., C, Nevada
	(Freshman) Rytis Petraitis, F, Air Force
Jan. 2	Matt Bradley, Sr., G, San Diego State
	(Freshman) Rytis Petraitis, F, Air Force
Jan. 9	Ed Harkless, Sr., G, UNLV
	(Freshman) Nick Davidson, F, Nevada
Jan. 16	Jaelen House, Sr., G, New Mexico
	(Freshman) Marcell McCreary, F, Air Force
Jan. 23	Jamal Mashburn Jr., Jr., G, New Mexico
1 00	(Freshman) Rytis Petraitis, F, Air Force
Jan. 30	Ed Harkless, Sr., G, UNLV
Feb. 6	(Freshman) Darrion Williams, F, Nevada
red. o	Jarod Lucas, Sr., G, Nevada
Feb. 13	(Freshman) Nate Barnhart, F, Wyoming
red. 15	Matt Bradley, Sr., G, San Diego State (Freshman) Darrion Williams, F, Nevada
Feb. 20	Max Shulga, Jr., G, Utah State
100.20	(Freshman) Rytis Petraitis, F, Air Force Feb. 20
Feb. 27	Omari Moore, Sr., G, San Jose State
1 GU. LI	(Freshman) Darrion Williams, F. Nevada

AZTECS VS. MOUNTAIN WEST

vs. CURRENT MEMBERSHIP

Record: 425-311 (H: 247-91, A: 142-199, N: 36-21) Streak: W6 (last: F.25.23 at New Mexico)

	Overall W-L	Home W-L	Away W-L	Neu. W-L	Strk
Air Force	64-24	35-6	24-17	5-1	W8
Boise State	18-10	10-3	4-6	4-1	W1
Colorado State	e 50-43	30-14	15-27	5-2	W3
Fresno State	70-56	41-20	26-33	3-3	W8
Nevada	25-7	13-1	7-6	5-0	LI
New Mexico	44-49	28-14	13-30	3-5	W1
San Jose State	46-35	32-8	13-26	1-1	W10
UNLV	42-37	19-13	22-22	1-2	W5
Utah State	17-9	9-1	5-5	3-3	W3
Wyoming	49-41	30-11	13-27	6-3	W9
TOTAL	425-311	247-91	142-199	36-21	

THE GOOD HANDS PEOPLE

In its game against San Jose State on January 28, the Aztecs committed only three turnovers. It is the fewest it has had in a game since at least the 1999-00 season, a total of 781 games. It bettered the previous best, four turnovers, which SDSU has achieved nine times, the last coming on March 14, 2015, against Wyoming in the championship game of that season's Mountain West tournament.

The team that holds the record for the fewest turnovers by a Mountain West program, since the inception of the league, is Wyoming which
committed just one turnover in a February 28, 2012 game against TCU.

ONCE IS GOOD, BUT TWICE IS NICE

Senior Keshad Johnson has played 102 games in his Aztec career and in the first 91 he compiled two double doubles: 11 points, 10 rebounds at UNLV on Jan. 1, 2022 and 14 points, 10 rebounds vs. New Mexico on Jan. 31, 2022.

- Against Utah State (1/25) Johnson recorded his fourth with 11 points and 10 boards...right on the heels of his third which came the game before that, at Air Force (1/21) with 13 points and 10 rebounds.
- Double doubles are better than good for the Aztecs. When the Aztecs, currently on the roster, reach a double double, the team is a perfect 13-0.

ALL SCHEDULES AND RECORDS ARE NOT THE SAME

Through the games of February 26, San Diego State, 23-5 on the season, has played the ninth most difficult schedule in the nation, based on its opponent's NET rank.

- Of the 363 schools that are competing at the Division I level, the Aztecs have played just one game (1-0) against Quad 4 opponents. That
 is the fewest of any team in the nation. SDSU has played 3.5 percent of its schedule against Quad 4 teams.
- Boise State, two games behind San Diego State at the top in the Mountain West, has played six Quad 4 teams (6-0). Nevada has played five Quad 4 games and has a 5-0 record in those games, and Utah State has played four Quad 4 games and has gone 3-1 in them.
- Of the 14 teams ahead of the Aztecs in the NET, through the games of February 26, there are two that are close to the Aztecs' one (1) Quad 4 game: No. 2 Alabama & No. 14 Arkansas which have played two (2-0).
- Houston, which is No. 1 in the NET, has feasted on Quad teams with a gaudy 10-0 record. Those 10 wins account for 37 percent of the team's Division I win total this season (27).
- No. 11 in the NET, Arizona, having tested themselves eight times against Quad 4 teams, is 8-0, and those eight wins account for 33.3
 percent of its 24 Division 1 wins. In the latest AP poll, published on February 27, Arizona was ranked No. 8.
 So all schedules and records are not the same.

HOME COURT ADVANTAGE

San Diego State has advanced to the NCAA tournament 10 of the last 12 seasons in which a national championship has been crowned, and has an NIT national semifinalist appearance during that span as well. One reason for the success is that Viejas Arena is a very tough place for opponents. Since the start of the 2009-10 campaign, and after 15 home games this season, San Diego State has the seven-highest winning percentage in the country, amassing a 198-25 home record, winning 88.8 percent of its home games during that span. In the midst of the 2022-23 season, here are a few of the categories to keep an eye on.

- In its last 233 home games, San Diego State has compiled a 208-26 mark (88.9 percent), including a 108-12 record (90.0 percent) in its last 120 home games against non-conference competition.
- Since the start of the 2002-03 season, San Diego State has a 144-30 (82.8 percent) home record against conference opponents.
- Since the start of the 2012-13 campaign, the Aztecs are 153-21 (88.0 percent) at home, including a 67-9 (88.2 percent) record in non-conference home contests during that stretch and 64-7 (90.1 percent) against non-top 25 non-conference foes.
- The Aztecs are 76-11 (87.4 percent) in their last 87 conference home games and 71-9 (88.8 percent) in their last 80 non-conference home games.

MORE HOME COOKING

- In the last 58 home games, San Diego State is 53-5, with an average scoring margin of +14.4 points in those victories. In 45 of those 58 home wins, the game was decided in the Aztecs' favor by at least nine points.
- The Aztecs current 13-game non-conference home court win streak, started on November 11, 2021, against UC Riverside, equals the sixth-longest in school history; a win streak that began on December 16, 2000 and ran to November 23, 2002.
- San Diego State is 64-6 in its last 70 home games dating back to January 1, 2019.
- The Aztecs are 46-5 in their 50 Mountain West Conference home games since January 24, 2018.
- San Diego State has never had an undefeated home season as a Division I program. The last time the Aztecs made it through the home
 portion of the schedule unscathed was 1966-67. That season, San Diego State went 16-0 at home en route to a 24-5 record. In the Division
 I era, SDSU has ended the home portion of its schedule with a single loss on seven occasions (1977-78, 2009-10, 2010-11, 2012-13,
 2013-14, 2014-15 and 2019-20).

SWEET HOME CALIFORNIA

.

In the first 27 games of the campaign, from Cal State Fullerton (11/7) to Colorado State (2/21), the Aztecs have won 16-of-17 contests in the state of California. Here is how important that is:

- Since the start of the 2010-11 season, San Diego State is 216-36 (.857) in games played in the state of California.
- Since the start of the 2010-11 season, San Diego State is 184-24 (.885) in games played in Viejas Arena.
- Since the inception of the Mountain West, San Diego State is 151-44 (.774) in league games played in Viejas Arena, which includes a 4-14 record in its first 18 league home games.

CALIFORNIA DREAMIN' FOR SDSU...CALIFORNIA NIGHTMARE FOR IN-STATE OPPONENTS

- Since the start of the Coach Dutcher/Fisher era (1999-2000), the Aztecs are 132-35 (.790) against 24 of the other 25 current Division I schools in California (SDSU has not played Cal Baptist), and have a winning record against all but four of those 24 opponents.
- In the last 96 home games against those same 24 opponents, and starting in 1999-2000, San Diego State is 87-11 (.888).
- In program history against the 24 schools, the Aztecs are 466-325 (.589) overall.

San Diego State opened the 2022-23 season hosting an in-state foe in Cal State Fullerton and improved to 23-10 against the Titans in the all-time series. The Aztecs won at Stanford, 74-62, to capture its first win against the Cardinal in five tries and downed UC Irvine 72-69. SDSU fell 61-68 to Saint Mary's in the Jerry Colangelo Classic at Phoenix, won 62-46 over UC San Diego, and 72-51 against San Jose State. SDSU

won (45-43) at in-state Division I opponents Fresno State on February 15 at the Save Mart Center.

SIX IS ENOUGH

When San Diego State defeated Air Force 70-60 on January 21, it marked the third time since the start of the 2017-18 season the SDSU recorded six or fewer assists in a Mountain West game. SDSU is 2-1 in those three games.

- Since the start of the 2009-10 campaign, the Aztecs are 10-6 in league games when they tally no more than six assists in a game.
- Since the start of the Mountain West era (1999-00), the Aztecs have totaled six or fewer assists in a league game 24 times and earned 11 victories in those games.
- The fewest assists San Diego State has recorded and earned a win in a league game was four against Fresno State (58-47) on January 27, 2015.
- Overall, since at least the start of the 1996-97 season, the fewest assists San Diego State has recorded in a win are four. The Aztecs have
 done it three times; the aforementioned Fresno State game, vs. No. 25 Utah (53-49) on November 18, 2014, and vs. Wyoming (69-64 in
 overtime) on March 11, 2006.

SEIKO ALL-TIME WINNER IN MOUNTAIN WEST LEAGUE GAMES

Playing in the Aztecs 82-76 win at Colorado State on January 18, senior guard Adam Seiko racked up his 56th career win in a Mountain West game. Those 56 wins are the most for any player in Mountain West & Aztec history (The league's initial year of existence was 1999-2000). • Entering the game against Boise State, Seiko has been a part of 64 wins in Mountain West games.

- With two Mountain West games remaining on the regular-season schedule for the Aztecs and if SDSU goes 1-1 in those contests (less than
 the program's conference winning percentage since 2009-10 74.6 percent) and the Boston native stays healthy, Seiko could complete his
 career with 65 conference wins.
- San Diego State has eight of the top-10 players on the all-time league games won list.
- The only non-Aztecs among the top-10 of the most Mountain West wins are Justin Bean (Utah State), Max Rice and Chandler Hutchinson (Boise State) who are tied for eighth place with 50 victories.

Current SDSU players Nathan Mensah (54 wins), Aguek Arop (53 wins) and Keshad Johnson (47 wins) are ranked No. 4, No. 5 and No. 14 on the league's all-time win list, respectively.

MENSAH SWATS HIS WAY TO HISTORY

Senior forward Nathan Mensah, the reigning Mountain West Defensive Player of the Year, cemented his place in Aztec history in SDSU's 82-76 overtime victory on Jan. 18, 2023, at Colorado State.

- With his second blocked shot of the game the Accra, Ghana native reached 200 blocked shots for his career, achieving the final milestone of
 a three-part record. He became the second Aztec in the 102 years of the program to score at least 800 points, grab at least 700 rebounds
 and block at least 200 shots. He joined Leonard Allen, who accomplished the triumvirate during his career from 1982-1985, as the only
 two SDSU players to reach all three milestones.
- Mensah enters the Boise State game with 924 career points, 834 rebounds (No. 3 on the program's career list) and 214 blocked shots (T-No. 2 on the program's career list).
- With one more block he will pass Allen's 214 career rejections to become the No. 2 shot blocker alone in SDSU basketball history.

WELCOME BACK MATT

Senior Matt Bradley is one of the nation's elite scoring guards. In 2021-22 he was one of six players in the nation to average 16.9 points and 5.4 rebounds, while shooting 43.8 percent from the floor, 40.1 percent from the bonus distance, 77.9 percent from the line. In addition, he was one of two players in 2021-22, who in a minimum of 15 home games, averaged 18.2 points while shooting at least 48.2 percent from the floor (with a minimum of 195 shot attempts) and 46.4 percent (on a minimum of 69 3-point attempts)...and is the only Division I player who has returned in 2022-23 with those stats.

- In the team's first eight games, he averaged 8.8 points on 15-of-52 FG (28.8 percent), with 3.4 rebounds and 1.0 assist.
- Since then, in the last 20 games, he is averaging 13.7 points on 97-of-225 FG (43.1 percent), including 35-of-89 3PFG (39.3 percent), with 3.8 rebounds and 2.4 assists and tallied his first double double of the season (17 points and 10 rebounds vs. Nevada 1/10/23) and second as an Aztec.
- For his career, Bradley is a 15.1 points per game scorer on 43.2 percent shooting with 4.5 rebounds and 2.1 assists per game.

MORE ON BRADLEY

Senior Matt Bradley finished the team's game against Air Force (12/28) with a season-high 27 points on 9-of-12 shooting, including 6-of-7 from beyond the arc, 3-of-5 from the charity stripe and added three rebounds, an assist, a steal and did not turn the ball over in 31 minutes of action. He is the eighth Aztec, since at least the start of the 1996-97 season, to enjoy a game of at least 25 points without a turnover and is the first to do is since Jeremey Hemsley (2016-19) scored 30 points in 33 minutes at Nevada without a turnover on January 4, 2017. The other Aztecs to accomplish those minimums are:

- Xavier Thames (January 25, 2014, at Utah State) 31 points, zero turnovers in 39 minutes.
- Xavier Thames (January 15, 2014, vs. Fresno State) 28 points, zero turnovers in 34 minutes.
- Chase Tapley (December 22, 2012, vs. San Francisco) 33 points, zero turnovers in 35 minutes.
- Brandon Heath (January 24, 2004, vs. Colorado State) 26 points, zero turnovers in 43 minutes.
- Aerick Sanders (December 31, 2003, vs. Portland) 34 points, zero turnovers in 40 minutes.
- Evan Burns (February 24, 2003, vs. New Mexico) 31 points, zero turnovers in 34 minutes.
- Jason Richey (December 2, 1997, vs. Oregon) 25 points, zero turnovers in 38 minutes.

TO 2,000 POINTS...AND BEYOND

Senior Matt Bradley emerged from the UNLV game (12/31) the eighth active player in Division I to score 2,000 career points.

- The product of San Bernardino, Calif., enters the Boise State game with 2,194 points, No. 11 among active players, and is one of 22 current
 players who have reached the 2,000-point milestone.
- Among the group, there are 13 players who stand 6-4 or shorter, Bradley among them. Within that group he reached the milestone in the second fewest field goal attempts (1,509) and overall has grabbed the most rebounds (655).
- San Diego State will play a minimum of three more games this season, if he scores at his career average (15.1 points per game), he will
 add 45 more points and would complete his college career with 2,239 points.

SDSU CAREER RECORD BOOK

BLOO	BLOCKED SHOTS (since 1978-79 season)					
Rk	Name	Years	GP	Blk.		
1.	Skylar Spencer	13-14-15-16	144	303		
2.	Leonard Allen	82-83-84-85	116	214		
	Nathan Mensah	19-20-21-22-23	135	214		

REBOUNDS

Rk	Name	Years	GP	REB
1.	Michael Cage	81-82-83-84	112	1,317
2.	Al Skalecky	66-67-68	82	1,090
3.	Nathan Mensah	19-20-21-22-23	135	834

VICTORIES (since 1975-76 season)

Rk	Name	Years	GP	VIC.
1.	Adam Seiko	19-20-21-22-23	143	111
2.	Skylar Spencer	13-14-15-16	144	109
3.	D.J. Gay	08-09-10-11	140	105

CONFERENCE VICTORIES

Rk	Name	Years	GP	VIC.
1.	Adam Seiko	19-20-21-22-23	81	**64
2.	Winston Shepard	13-14-15-16	70	55
	Skylar Spencer	13-14-15-16	70	55
4.	Nathan Mensah	19-20-21-22-23	69	54
5.	Aguek Arop	19-20-21-22-23	67	53
** - als	o the Mountain West record			

GAMES PLAYED

Rk	Name	Years	GP
1.	Skylar Spencer	13-14-15-16	144
2.	Adam Seiko	19-20-21-22-23	143
3.	D.J. Gay	08-09-10-11	140
4.	Winston Shepard	13-14-15-16	139
5.	Nathan Mensah	19-20-21-22-23	135
14.	Aguek Arop	19-20-21-22-23	124

THREE-POINT PERCENTAGE (min. 100 career 3-point field goal)

Rk	Name	Years	3FG/A	3FG%
1.	Tony Ross	87-88-89	270/589	45.84
2.	Jordan Schakel	18-19-20-21	225/527	42.69
3.	Al Faux	01-02	106/256	41.41
4.	Adam Seiko	19-20-21-22-23	144/357	40.33

FREE THROW PERCENTAGE (min. 100 career free throws)

Rk.	Player	Years	FT/A	FT%
1.	Jordan Schakel	18-19-20-21	147/169	86.98
11.	Chad Nelson	94-95-96-97	415/519	79.96
12.	Matt Bradley	22-23	172/220	78.28

FIELD GOAL PERCENTAGE (min. 500 career attempts)

Rk	Name	Years	FG/A	FG%
1.	Billy White	08-09-10-11	529/881	60.04

7.	Michael Cage	81-82-83-84	679/1,238	54.84
8.	Nathan Mensah	19-20-21-22-23	362/666	54.35

GAMES STARTED (since 1978-79)

Rk	Name	Years	GP	GS
1.	Billy White	08-09-10-11	134	124
2.	D.J. Gay	08-09-10-11	140	120
	Brandon Heath	04-05-06-07	125	120
4.	Nathan Mensah	19-20-21-22-23	135	119

BEST OF THE BEST...OF THE BEST

Below is a look at the best records since the start of the 2009-10 campaign. (through the games of Feb. 26)

Rk.	Team	W	L	Pct.
1.	Gonzaga	419	68	.860
2.	Kansas	411	89	.822
3.	Duke	390	102	.793
4.	Kentucky	385	110	.778
5.	Saint Mary's	353	111	.761
6.	San Diego State	355	114	.757
7.	Arizona	359	118	.753
8.	Wichita State	348	116	.750
9.	Villanova	357	120	.748
10.	Belmont	341	116	.746

BEST HOME RECORDS

Below is a look at the best home records in the nation since the start of the 2009-10 campaign. (through the games of Feb. 26)

Rk.	Team	W	L	Pct.
1.	Kansas	221	13	.944
2.	Gonzaga	206	14	.936
3.	Kentucky	220	20	.917
4.	Belmont	172	17	.910
5.	Duke	208	21	.908
6.	South Dakota State	170	19	.899
7.	San Diego State	198	25	.888
8.	Arizona	207	29	.877
9.	Stephen F. Austin	185	26	.877
10.	Murray State	181	26	.874

BEST ROAD RECORDS

Below is a look at the best road records in the nation since the start of the 2009-10 campaign. (through the games of Feb. 26)

Rk.	Team	W	L	Pct.
1.	Gonzaga	112	25	.818
2.	Wichita State	107	45	.704
3.	Saint Mary's	97	44	.688
4.	Kansas	98	49	.667
5.	San Diego State	101	58	.635
6.	Vermont	136	80	.630
7.	Villanova	105	63	.625
8.	Belmont	134	81	.623
9.	VCU	99	61	.619
10.	Stephen F. Austin	109	70	.609

BEST ROAD & NEUTRAL RECORDS

Below is a look at the best road and neutral records in the nation since the start of the 2009-10 campaign. (through the games of Feb. 26)

	L	Pct.
213	54	.798
190	76	.714
182	81	.692
182	91	.667
156	81	.658
165	90	.647
157	89	.638
140	80	.636
146	85	.632
152	89	.631
	190 182 182 156 165 157 140 146	213 54 190 76 182 81 182 91 156 81 165 90 157 89 140 80 146 85

HEAT CHECK FROM THE BONUS DISTANCE

San Diego State has hit 10 or more 3-pointers in eight contests this season and has won each of those eight contests. How effective has the 3-point shooting been in the last 15 games?

- In the last 17 contests, the Aztecs have totaled 134 treys and have shot 38.2 percent from the bonus distance (134-of-351).
- In its four previous games against Division I opponents, before this surge, SDSU made 13 threes and shot 25.6 percent (21-of-82).

DUTCHER KEEPS THE BALL ROLLING...AND ROLLING

Brian Dutcher is on The Mesa in now his 24th season, 18 of them as the top man on San Diego State Hall of Fame Head Coach Steve Fisher's bench. In that time, he's experienced 528 victories, 15 Mountain West titles and helped the Aztecs to 15 postseason tournaments, including 10 NCAA appearances and a pair of Sweet 16 berths (2011, 2014).

- Since his ascension to the top job, prior to the 2017-18 season, he has captured four Mountain West crowns and guided his team to the championship game in the league tournament each of his five years.
- In his inaugural campaign, in 2017-18, he was the only first-year Division I head coach to guide his team to the NCAA Tournament.
- He is the only head coach in program history to win at least 21 games in each of his first six seasons.
 - His 119 wins in his first five seasons are a program record for victories in a coach's first five campaigns.
- His 142 wins to date are the most of any head coach who started at his current institution at the start of the 2017-18 season.

SERIES HISTORY VS. BOISE STATE

- This is the 29th meeting between Boise State and San Diego State with the Aztecs owning a 18-10 advantage in the series.
- Since 2012, when Boise State joined the Mountain West, San Diego State has won nine of the 12 regular season meetings (9-3) in Viejas Arena, including six of the last seven.
- The first meeting, a 78-68 Aztecs win in Peterson Gym, came on Dec. 12, 1976 and the programs didn't get back together until 36 years later when they were Mountain West Conference opponents, on Feb. 1, 2012.
- As head coach, Brian Dutcher has been on the Aztec sideline for the last 13 games against the Broncos and is 8-5 against Boise State.
- Ten of the 13 meetings in San Diego have been decided by 10 points or less, the exceptions being an 83-65 Aztecs win on Jan. 11, 2020, an 78-66 victory on Feb. 27, 2021, and the 72-52 in on Feb. 3, 2023.
- These programs have met 12 times when SDSU has been ranked in the AP top-25, regardless of location, and the Aztecs are 11-1.
- All-time series meetings against Boise State can be found in the column on page four.
- Career stats of current San Diego State student-athletes against the Broncos are located below.

Player R	ecord	GP	GS	MinAvg.	FG-A	Pct.	3FG-A	Pct.	FT-A	Pct.	OR	DR	TR	RPG	Ast.	TO	Blk.	Stl.	Pts.	PPG
Matt Bradley	1-3	4	4	125-31.3	14-49	.286	5-18	.278	6-11	.545	6	13	19	4.8	9	10	0	2	39	9.8
Jaedon LeDee	1-0	1	0	16-16.0	2-5	.400	0-1	.000	5-6	.833	0	4	4	4.0	0	0	0	0	9	9.0
Nathan Mensah	4-4	8	6	202-25.3	29-52	.558	0-0	.000	13-23	.565	21	36	57	7.1	1	2	15	5	71	8.9
Lamont Butler	3-3	6	4	138-23.0	16-36	.444	6-13	.462	7-9	.778	1	8	9	1.5	13	11	1	4	45	7.5
Darrion Trammell	1-0	1	1	26-26.0	2-7	.286	0-2	.000	0-0	.000	0	2	2	2.0	7	3	0	1	4	4.0
Micah Parrish	1-0	1	0	23-23.0	2-4	.500	0-1	.000	0-0	.000	1	4	5	5.0	0	1	0	0	4	4.0
Keshad Johnson	4-3	7	4	108-15.4	9-19	.474	1-3	.333	0-4	.000	6	13	19	2.7	2	5	0	2	19	2.7
Aguek Arop	7-4	11	0	141-12.8	11-27	.407	1-4	.250	1-4	.250	8	16	24	2.2	4	7	4	7	24	2.2
Elijah Saunders	1-0	1	0	1-1.0	1-2	.500	0-1	.000	0-0	.000	0	1	1	1.0	0	0	0	0	2	2.0
Adam Seiko	7-4	11	0	191-17.4	7-27	.259	4-24	.167	2-2	1.000	3	9	12	1.1	6	9	0	3	20	1.8
Jared Barnett	2-0	2	0	3-1.5	0-0	.000	0-0	.000	0-0	.000	0	0	0	0.0	0	0	0	0	0	0.0
Cade Alger	1-0	1	0	1-1.0	0-0	.000	0-0	.000	0-0	.000	0	0	0	0.0	0	0	0	0	0	0.0
Tyler Broughton	1-0	1	0	1-1.0	0-0	.000	0-0	.000	0-0	.000	0	0	0	0.0	0	0	0	0	0	0.0

LAST TIME VS. BOISE STATE

No. 22 San Diego State 72, Boise State 52

February 3, 2023 | Steve Fisher Court at Viejas Arena | San Diego, Calif. | Attn: 12,414

SAN DIEGO — Nathan Mensah scored 17 points as No. 22 San Diego State raced past Boise State 72-52 Friday night in a showdown of the Mountain West Conference's top two teams.

Keshad Johnson added 10 for SDSU (18-5, 9-2), which regained sole possession of first place. Bradley came in leading the Aztecs at 13.2 points per game but didn't score until making a jumper with 9:16 to play, finishing with three points. Trammell came in averaging 11.1 and didn't score until making a shot earlier in the second half, finishing with four.

Max Rice scored 16 for Boise State (18-6, 8-3), which was without its point guard Marcus Shaver Jr., who was out with a high ankle sprain.

The Aztecs raced to a 43-21 halftime lead despite getting zero points from Bradley and Trammell. Mensah led the way with 12 points and Adam Seiko had nine.

Mensah had six points during a 14-0 run that carried the Aztecs to a 29-10 lead with 5:47 left before halftime. Seiko made two 3-pointers, including a 27-footer to cap the run just before a timeout.

The combination of SDSU's defense and the absence of Shaver was too much for the Broncos. BSU shot only 33.3% in the first half and was called for a 10-second violation late in the first half. The Aztecs blocked three shots in the first 20 minutes, two by Aguek Arop and one by Mensah.

Mensah blocked a shot with three minutes left that set up a slam dunk by Johnson on an alley-oop pass from Seiko for a 70-50 lead.

Mensah drew 10 fouls and made 9 of 12 free throws.

BIG PICTURE

San Diego State: It'll be touch-and-go whether the Aztecs remain in the AP Top 25. After popping back into the poll on Monday, the Aztecs lost 75-66 at Nevada on Tuesday night.

LAST TIME OUT

No. 22 San Diego State 73, New Mexico 71 February 25, 2023 | The Pit | Albuquerque, N.M. | Attn: 15,431

ALBUQUERQUE, N.M. - Lamont Butler's 3-pointer at the buzzer gave No. 22 San Diego State a 73-71 win over New Mexico on Saturday night.

After Jaelen House's steal and end-to-end run for a layup with 5.6 seconds left gave New Mexico a 71-70 lead, Butler unhurriedly brought the ball up court before dropping his shot, giving him 10 points for the Aztecs (23-5, 14-2 Mountain West).

"I got the ball with around 5 seconds to go," Butler said. "I got to half court and I fumbled it a little bit. As soon as I looked up, there were 2 seconds left and I knew I had to let it go. I'm just happy the shot went in."

It appeared Micah Parrish's 3-pointer with 23 seconds left that put San Diego State up 70-66 was going to be enough. But Jamal Mashburn Jr. was fouled on a 3-point attempt with 16.7 seconds remaining and he hit all three free throws - setting the stage for the wild closing sequence.

"I was calm," Butler said. "I knew Dutch (Aztecs coach Brian Dutcher) drew up the play for me, so I knew I had to make a play to win the game. So many hours I put in, I came out today and shot the shot and I'm glad it went in."

Dutcher said the play was actually designed for Butler to take the ball to the basket.

"Obviously, I didn't draw a play up for Lamont to come down and shoot a 3 with 6 seconds," he said. "I said we have six dribbles with 6 seconds. We tried to get him up the sidelines and get him to the rim, try to win it at the rim.

"But he came to the middle, I don't know if they sent him to the middle or he came there, but he had the poise to raise up and knock down a really hard 3-point shot."

New Mexico coach Richard Pitino said the long shot took the Lobos by surprise.

"We played hard. We shared the ball pretty well. They just made a big 3 at the end," he said. "I thought they would go to Bradley with something. I thought it was kind of gutsy for them to knock down a 3."

Darrion Trammell scored 18 points to lead the Aztecs, while Matt Bradley added 11 as San Diego State won a sixth straight. Mashburn finished with 20 for New Mexico (20-9, 7-9) and House had 15.

BIG PICTURE

While the Aztecs' vaunted defense was absent for the first 30 minutes of the game, it clamped down by holding New Mexico without a bucket for more than four minutes late in the second half as they climbed back from a 56-47 deficit. Before forcing seven straight misses, San Diego State was allowing the Lobos to score at almost a 55% clip.

The loss left the Lobos a game out of fifth place behind San Jose State in the conference with two games remaining.

UP NEXT

San Diego State: At Boise State on Tuesday in a game between the conference's top two teams. A win clinches San Diego State's third regular-season conference championship in the last four years.

WHAT HAPPENS IN LAS VEGAS... IS USUALLY GOOD FOR SAN DIEGO STATE

- Overall, San Diego State has a 42-37 lead in the all-time series with UNLY. At one time, the Aztecs trailed 26-6 in the series, but is 36-11 in the last 47 meetings between the teams.
- Since the start of the 2008-09 campaign, San Diego State has 42 victories at Thomas & Mack Center. That is the most victories by any
 school in the nation in any venue in which they have not played a home game during that span. In second place is Villanova in Madison
 Square Garden with 34 victories.
- San Diego State is 13-1 in its last 14 games at UNLV (games played at Thomas & Mack Center).
- San Diego State is 20-2 in the last 22 games played between the Aztecs and Rebels.
- Brian Dutcher has been on the sidelines for 37 of San Diego State's 41 victories in the series. While Dutcher has been on the Aztec sidelines
 for the 36 series wins, the victories have come against nine different UNLV head coaches (Bill Bayno, Max Good, Charlie Spoonhour, Jay
 Spoonhour, Lon Kruger, Dave Rice, Todd Simon, Marvin Menzies, T.J. Otzelberger and Kevin Kruger).

PLAYER TIDBITS

Senior Guard Matt Bradley

2022-23: 13.0 points, 3.9 rebounds, 2.3 assists, 41.2 FG%, 37.2 3FG%, 78.9 FT% Career: 15.1 points, 4.5 rebounds, 2.1 assists, 43.2 FG%, 39.6 3FG%, 81.4 FT%

- 2022-23 Preseason All-Mountain West, Mountain West Player of the Week (Jan. 2) & (Feb. 13) 2021-22 - 2nd-team NABC All District 17, MW Newcomer of the Year, 1st-team All-Mountain West
- At UNLV (12/31), became the eighth active player in Division I to surpass 2,000-career points.
- No. 11 active scorer in nation (2,194 career points).
- In 33 career MW games averages 17.2 points on 45.2 percent shooting, including 46.0 percent from distance w/ 4.7 rebs, & 2.7 assists.
 Is one of two active players, who began their career in 2018.19 with 2 194 career points, 655 rebounds and 295 assists (also: Taeviar)
- Is one of two active players, who began their career in 2018-19, with 2,194 career points, 655 rebounds and 295 assists (also: Taevion Kinsey of Marshall).
- Is utilizing the extra year of eligibility offered by the NCAA due to the COVID-19 pandemic.
- The only active player in Division 1, whose first collegiate season was in 2018-19, who has at least 2,194 points, 650 rebounds and has shot at least .430 from both the field and at least .395 from 3-point range.
- As an Aztec, when he shoots at least .400 from the floor, overall SDSU is 28-4 and when he does it at home, SDSU is 19-0.
- In the last 20 games, he is averaging 13.7 points on 97-of-225 FG (43.1 percent), including 35-of-89 3PFG (39.3 percent), with 3.8 rebounds and 2.4 assists vs. 36.4 percent (32-of-88), including 31.3 percent from distance (10-of-32) in the season's first eight contests.
- With 27 points & zero turnovers against Air Force, he is the eighth Aztec since at least the start of the 1996-97 season to total at least 25 points without suffering a turnover in a game.
- In 2021-22, was one of nine players in the nation and the second Aztec since the start of the 1996-97 season, to shoot at least 43.8 percent from the field (minimum 425 shots attempts), 40.1 percent from the bonus distance (minimum 142 shot attempts).
- One of three Aztecs to start all 32 games and played at least 30 minutes in 23 contests last year.
- One of six players in the nation to average 16.9 points and 5.4 rebounds, while shooting 43.8 percent from the floor, 40.1 percent from the bonus distance, 77.9 percent from the line in 2021-22.
- Last season was one of two players in the nation, who in a minimum of 15 home games, averaged 18.2 points while shooting at least 48.2
 percent from the floor (with a minimum of 195 shot attempts) and 46.4 percent (on a minimum of 69 3-point attempts)... and is the only
 Division I player returning in 2022-23 with those stats.
- In 2020-21 at Cal, was one of just five players in Division I to average 18.0 points per game, while shooting at least .455 from the field,

AZTEC COACHING STAFF

HEAD COACH

BRIAN DUTCHER

- Sixth season as head coach (142-45 record, 80-24 MW)
- 24th year at San Diego State
- 1989 NCAA Champion
- 3 NCAA title game appearances
- 19 NCAA tournament appearances
- 14-time Mountain West champion
- 2020 USA Today National Coach of the Year
- 2020 & 2021 MW Coach of the Year (coaches & media)
- 2020 & 2021 NABC District 17 Coach of the Year
- 2020 USBWA District IX Coach of the Year

ASSISTANT COACH

DAVE VELASQUEZ

- 10th season as assistant coach (247-83 record, 135-41 MW)
- 21st season at San Diego State / 10th as AC
- Started as a student manager in 2002-03, then head manager, walk-on, scholarship athlete, director of player development and now AC

ASSISTANT COACH

CHRIS ACKER

- 4th season with San Diego State (99-21 record, 58-10 MW)
- 8th year as a Division I AC
- Was 92-9 in six years as HC at Citrus College in Los Angeles
- Won a state title w/Citrus College in 2008
- Played professionally both internationally and domestically

ASSISTANT COACH

JAYDEE LUSTER

- 2nd season with San Diego State (46-14 record, 27-6 MW)
- 7th as a Division I AC

ELITE LEADERS

Through his first five-plus seasons, head coach Brian Dutcher has led the Aztecs to 142 wins, the most by any SDSU coach, in that time frame, in the 101 seasons of basketball on The Mesa.

Since the start of the 2017-18, the first time head coaches who were hired that year that have the most victories are:

1. Brian Dutcher, San Diego State (142)

2. Bob Richey, Furman (135)

(through the games of February 26)

AP APPEARANCES (since 2010-11)

California schools ranked by total number of appearances.

<u>Rk.</u>	Team	No.
1.	San Diego State	99
2.	UCLA	83
3.	Saint Mary's	50
4.	USC	35
5.	California	11

STAY CONNECTED

- Athletics Website: goaztecs.com
- Twitter:@GoAztecs / @Aztec_MBB
- Facebook: facebook.com/goaztecs / AztecMBB
- Instagram: @goaztecs / aztec_mbb
- YouTube: youtube.com/goaztecscom

AZTECS IN THE TOP-100 NATIONALLY (through February 26)

TEAM RANKINGS

Winning Percentage (No. 11)	821
Three-Point Percentage Defense (No. 12)	291
Bench Points per Game (No. 22)	
Rebound Margin (No. 34)	+4.9/g
Scoring Margin (No. 37)	+8.8/g
Scoring Defense (No. 42)	64.9/g
Three-Point Percentage (No. 76)	360
Turnover Margin (No. 80)	+1.5/g
Steals per Game (No. 84)	7.4
Field Goal Percentage Defense (No. 94)	424
Free Throws Made per Game (No. 96)	14.0
Free Throw Attempts per Game (No. 100)	19.3

PLAYER RANKINGS

Nathan Mensah (Forward)

Blocks per Game (No. 60)1.54	ł
Blocks (No. 61)	
Darrion Trammell (Guard)	

Assist-to-Turnover Ratio (No. 85).....

AZTECS IN THE MOUNTAIN WEST (through February 25)

TEAM RANKINGS

Scoring Offense (No. 4)	73.61/g
Scoring Defense (No. 3)	
Scoring Margin (No. 2)	+8.75/g
Field Goal Percentage (No. 6)	
Field Goal Percentage Defense (No. 3)	424
Three-Point Field Goals Made (No. 8)	7.46/g
Three-Point Field Goal Percentage (No. 4)	360
Three-Point Field Goal Percentage Defense (No. 2)	291
Free Throw Percentage (No. 7)	726
Rebounding Offense (No. 4)	
Rebounding Defense (No. 2)	
Rebounding Margin (No. 2)	
Offensive Rebounds per Game (No. 2)	10.54
Defensive Rebounds per Game (No. 6)	25.11
Assists (No. 5)	13.86/g
Assist-to-Turnover Ratio (No. 6)	1.14:1
Turnover Margin (No. 3)	+1.50/g
Steals (No. 2)	7.36/g
Blocked Shots (No. 6)	

PLAYER RANKINGS

Matt Bradley (Guard) Scoring (No. 18)

off.....

Lamont Butler (Guard)

Steals (No. 5)	1.64/g
Assist-to-Turnover Ratio (No. 11)	1.60:1
Assists (No. 15)	3.25/g

Keshad Johnson (Forward)

Offensive Rebounds (No. 14)	1.64/a
Rebounding (No. 16)	
Jaedon LeDee (Forward)	-
Offensive Rebounds (No. 9)	1.86/g
Rebounding (No. 20)	5.04/g
Nathan Mensah (Forward)	
Blocked Shots (No. 2)	1.54/g
Offensive Rebounds (No. 5)	2.14/g
Rebounding (No. 8)	5.96/g
<u>Adam Seiko (Guard)</u>	
3-Point Field Goals (No. 12)	1.73/g
Darrion Trammell (Guard)	
Assist-to-Turnover Ratio (No. 3)	2.11:1
Steals (No. 9)	

.3.67/a

Assists (No. 10)

.364 from the bonus distance, a minimum of .821 from the line, and grabbing 4.6 rebounds per game.

Senior Guard Darrion Trammell

2022-23: 10.2 points, 2.2 rebs, 3.7 assists, 1.5 steals, 36.5 FG%, 31.9 3FG%, 75.9 FT%

Career: 15.9 points, 3.2 rebounds, 4.7 assists, 2.0 steals, 39.7 FG%, 33.7 3FG%, 82.5 FT% 2022-23 - Preseason Mountain West Newcomer of the Year, MW Player of the Week (Nov. 14) 2021-22 1st-team NABC All District 6, 1st-team All-WAC, WAC All-Defensive Team, WAC All-Tournament Team

- Can play both point and shooting quard, score from all three levels & in 81 career games, has 62 in which he has scored at least 10 points and his team is 42-20 in those contests.
- Versus Cal State Fullerton (11/7) became the first Aztec to shoot at least .857 (6-of-7 FG), with a minimum six made field goals, in an SDSU debut since the start of the 1996-97 season.
- Seven (7) assists vs. Boise State (2/3) is a season-high.
- The only player in the MW with at least 95 assists, at least 40 steals this year, and no more than 47 turnovers.
- One of six active players in Division I, since the start of the 2020-21 campaign, who has shot at least 82.5 percent from the line with a • minimum of 425 attempts.
- One of seven active player in the nation to score at least 1,280 points, while shooting at least 39.5 percent from the floor, and dishing out 375 assists since the start of 2020-21.
- In 14 home games (13-1) is averaging 9.8 points, 3.9 assists, 2.3 rebounds & 1.1 steals.
- Tallied 44 points (14.7 ppg.) over three games at the Maui Jim Maui Invitational.
- In two games in week one, averaged 19.5 pts, 2.5 rebs, 2.5 assists, 2.0 steals vs. Cal State Fullerton & Brigham Young & earned MW Player of the Week.
- One of four players in Division I who totaled at least 539 points, dished out at least 157 assists and had a 1.73:1 assist-to-turnover ratio and if you add his 5-10 height to the mix, he is the only player to accomplish those statistics in 2021-22.
- Left Seattle U ranked No. 2 in free throw percentage (.840), No. 2 in steals average (2.3/g), No. 3 in assists average (5.1), No. 9 in steals (123) and No. 10 in scoring average (18.7 ppg) on its career lists.
- Ranked as the 5th most productive pick and roll scorer in the nation (6.9 ppg) according to Synergy Sports.
- In the 21 games in 2021-22 in which he made a minimum of four field goals, his team was 15-6, and in the 16 games in which he shot at . least 40.0 percent from the floor, the Redhawks were 11-5.
- Reached double figure scoring in 28-of-31 games averaging 17.3 ppg (No. 5 in the WAC) in his final season at Seattle U.
- Led the WAC in steals (78), assists (155) and assists per game. •

Senior Forward Nathan Mensah

2022-23: 6.9 points, 6.0 rebounds, 1.5 blocks, 56.2 FG%, 100.0 3FG%, 68.2 FT% Career: 6.8 points. 6.2 rebounds. 1.6 blocks. 54.4 FG%. 25.0 3FG%. 62.7 FT%

- 2021-22 Mountain West Defensive Player of the Year, Mountain West All-Defensive Team, Third-Team All-MW Is utilizing the extra year of eligibility offered by the NCAA due to the COVID-19 pandemic.
- Is the second player in program history to achieve 800 points, 700 rebounds and 200 blocked shots (also: Leonard Allen 1982-85).
- No. 10 active shot blocker in Division I (214 career blocks).
- Only Aztec, since the start of the 1996-97 season, to shoot 100 percent with a minimum 3 FGA and grab 7 rebounds in a game. Has done it three times, including vs. Arizona (11/21).
- One of three active Division I players who are 6-10 or taller who have amassed at least 924 points, 830 rebounds, 214 blocks and hit two 3-pointers & the only one playing for the school where he started his college career.
- Ranks No. 2 on the program's list for career blocked shots (214) He can pass Leonard Allen (1982-85), who also has 214 blocks with one more block. The program leader in career blocked shots is Skylar Spencer who swatted 303 shots in his Aztec career (2013-16).
 - Last season, he was one of five players nationally who are 6-10 or taller to block at least 71 shots and make at least one 3-pointer. In his last 40 games has totaled 70 blocked shots (1.8 per game).
- Has shot at least 50.0 percent in 20-of-28 games this season & for his career, when he shoots at least 40.0 percent, SDSU is 76-22.
- Has at least one block in 60 of his last 70 games, including two or more in 37 of those 60 outings. •
- In the 62 career games in which he has at least two blocks, SDSU is 49-13 and when he rejects three or more, the Aztecs are 24-4.
- Among seven double-digit scoring games in 2021-22, he established a career-high vs. UC San Diego (12/22) with 19 points.
- In eight career double doubles, averages 13.6 points on 64.6 percent shooting (42-of-65) and 11.7 boards, and the Aztecs are 7-1 in those contests.
- Equaled a career-high with seven offensive boards vs. Boise State (3/12/22) in the championship game of the Mountain West tournament. He became the first Aztec player in at least 25 seasons to produce a game with at least 18 points, 13 rebounds and six blocked shots (vs. • Saint Mary's on 12/22/20). He was one of just two players to do it in Division I basketball that season (also: Charles Bassey, Western Kentucky).

Junior Guard Lamont Butler

2022-23: 9.0 points, 2.4 rebounds, 3.3 assists, 1.3 steals, 41.7 FG%, 33.3 FG%, 72.5 FT%

- Career: 6.9 points, 2.1 rebounds, 2.3 assists, 1.4 steals, 40.4 FG%, 32.4 3FG%, 72.0 FT%
 - 2021-22 Mountain West All-Defensive Team, Paycom Wooden Legacy All-Tournament Team
- A physical guard who can score from all three levels and is an elite defender.
- Recorded career-highs in rebounds (7) and assists (7) vs. UNLV (Feb. 11, 2023)
- In the last 11 games averaging 8.2 pts., with 3.7 assists, and 3.0 rebounds.
- The team is 65-18 in games in which he has played, and is 43-12 in his starts. •
- His 10 assists in the first two games of 2022-23, and again in games two & three equals the best two game total in his collegiate career.
 - In MW games this year, is averaging 9.5 pts. on 55-of-135 (40.7 percent) from the field, 19-of-56 (33.9 percent) from beyond the arc and 23-of-28 (82.1 percent) from the line.
- With 23 points without a turnover at Wyoming (1/7), became the sixth Aztec, since the inception of the Mountain West, to score at least . 23 points without turning the ball over.
- Since the start of the Dutcher/Fisher era (1999-00) he is just the second Aztec to have four steals and a 6:1 assist-to-turnover ratio in a game (also Deandre Moore vs. Wyoming on March 1, 2001). He did it in the season opener vs. Cal State Fullerton (11/7).
- Dished out six assists without a turnover at Stanford (11/15). .
- In games in which he has one or fewer turnovers San Diego State has a 36-7 record & in games in which he has started and recorded one or fewer turnovers, SDSU is 18-5.

•	In MW road games in 2022-23, is averaging 10.1 points and is shooting 37.5 percent (30-of-80), 37.5 percent from distance (12-of-32)
	<u>& 90.0 percent from the line (9-of-10).</u>

- In MW home games in 2022-23, is averaging 8.9 points and is shooting 45.5 percent (25-of-55), and 29.2 percent from long range (7-of-24)
- Has 13 games of three or more steals and in those contests San Diego State has an 12-1 record.
- SDSU is undefeated in the 12 games this season (12-0) in which he has shot at least 50.0 percent and for his career the Aztecs are 28-4 when he makes at least half of his field goal attempts.
- In Viejas in 2022-23, he is averaging 8.1 points and is shooting 45.1 percent (46-of-102), and 31.1 percent from long range (14-of-45).
- A starter in his last 53 appearances (41-12 record).
- Was the only Aztec true freshman (2020-21) to start back-to-back games since Nathan Mensah on March 15 & 16, 2019 and is just the third freshman in the last five seasons to start a game for SDSU (Matt Mitchell & Nathan Mensah).
- Led the team and was second in the Mountain West in steals (46) in his sophomore campaign.
- Scored a then-best 16 points (6-of-6 FG & 3-of-3 3FG) vs. Georgetown in the semifinal of the Paycom Wooden Legacy (the first SDSU player in 26 seasons to post a perfect night shooting from the field with at least six field goal attempts and at least three 3-point field goal attempts).
- In 2021-22, shot 50.0 percent or better in nine games (6-3) and 40.0 percent or better in 13 games (9-4).

Junior Guard Micah Parrish

2022-23: 7.7 points, 3.1 rebounds, 0.6 assists, 0.9 steals, 42.5 FG%, 39.6 3FG%, 75.5 FT% Career: 9.6 points, 5.0 rebounds, 1.1 assists, 1.5 steals, 46.7 FG%, 36.7 3FG%, 76.1 FT%

2021-22 - Horizon League All-Defensive Team

- A wing who can score from all three levels, plays Aztec-level defense and is an accomplished rebounder.
- Hit the game-winner against UC Irvine (11/29) when he drained a 3-pointer from the corner with 2.4 seconds left, putting the Aztecs up 71-69 to seal a 72-69 victory.
- In his last five games, is averaging 9.2 pts on .462 shooting (18-of-39), .529 from distance (9-of-17) with 3.2 rebounds.
- In 11 games as an Aztec, in which he's hit multiple 3-pointers, the team is 10-1 and he is averaging 11.8 points & shooting 52.2 percent from the floor (47-of-90) and .522 (28-of-53) from beyond the arc.
- In 15 home games this season, is averaging 7.5 points, 3.0 rebounds and 0.6 assists & 48.6 percent of his buckets are from the bonus distance (18-of-37)
- Streak of 57 consecutive starts halted vs. Cal State Fullerton (11/7) and failed to grab at least one rebound for just the second time in his collegiate career (70 games).
- Versus Troy (12/5) failed to score a point for just the third time in his college career (70 games) and the first time as an Aztec.
- In 13 games this season in which he has grabbed at least four rebounds, the Aztecs are 11-2.

In nine true road games this year, is averaging 7.9 pts on 44.2 percent shooting (23-of-52), including 48.0 percent from the bonus distance (12-of-25)

- A starter in his last 57 appearances at Oakland, including all 30 last season.
- In 2021-22, reached double figure scoring in 19 games, including three times reaching a career high 20 points at Northern Kentucky (2/4), Cleveland State (2/26) and at Wright State (3/3).
- Recorded two double doubles 10 points and 12 rebounds at West Virginia (11/9) and 15 points and 11 rebounds at Bowling Green (12/7) last season.
- Shot at least 40.0 percent in 17 contests and 50.0 percent or better in 12 games as a sophomore.
- Would have been the fourth player in the MW in 2021-22 to have scored 363 points, dished out 43 assists, and totaled 51 steals. Add in his 179 rebounds and he is one of two and the only one who will compete in the Mountain West in 2022-23.

Senior Forward Jaedon LeDee

2022-23: 7.4 points, 5.0 rebounds, 1.0 assists, 0.5 steals, 48.3 FG%, 77.3 FT% Career: 4.7 points, 3.4 rebounds, 0.4 assists, 48.9 FG%, 73.8 FT%

- Sat out the 2021-22 season due to NCAA transfer rules.
- In the last 13 games is shooting 53.0 percent from the floor (35-of-66) and is grabbing 4.8 rebounds and dishing out 0.8 assists.
- Reached double figure scoring in three consecutive games (Cal State Fullerton to Stanford) for the first time in his career.
- A career 3.2 rebound per game player, in his last 16 contests is averaging 5.1 boards and set a career-high with 12 vs. UC San Diego (12/20).
- Set a career-best with 12 rebounds vs. UC San Diego (12/20) and is the second Aztec two grab at least 12 boards and score two or fewer points in a game since the start of the 1996-97 season (also: Josh Davis vs. Fresno State - January 15, 2014, 13 rebounds, 0 points).
- In 15 home games this year is averaging 8.2 points (49.4 FG%), 4.9 rebs, 1.3 assists and SDSU is 14-1, compared to 3.0 points (45.5 FG%). 2.5 rebs & 0.3 assists & his team was 28-17 in combined home aames at both Ohio State and TCU.
- One of 11 Aztecs, since the start of the Dutcher/Fisher era (1999-00), to have a game with at least 11 free throw attempts in which he shot at least .900 from the line.
- At Stanford, shot 75.0 percent (6-of-8 FG) and scored 14 points. It was the first time in his career he shot at least 75 percent on a minimum of 8 FGAs.
- In 33 career games in which he grabs at least 5 rebounds, his team has a 24-9 record and he is 13-2 as an Aztec when he does it.
- Six of his 14 career double diait scorina aames have come in his first 25 aames as an Aztec. incl. a career-hiah 23 vs. Briaham Youna.
- Set career-highs in points, points per game, assists, rebounds, minutes, field goals, field goal attempts and field goal percentage in 2020-21, his last season at TCU.
- Totaled five double figure scoring contests in 53 games at TCU & three in 26 games at Ohio State. Has six in his 28 SDSU contests.
- As a junior, ranked No. 5 on the Horned Frogs in points per game (5.8) despite playing fewer minutes than any of the top-9 regular players.
- Twice, at Iowa (2/9/21) & at Vest Virginia (3/4/21) equaled a career-best with 8 rebounds, among 10 games of 5+ rebounds.
- His 3.9 rebounds per game ranked No. 3 on the team & his 40 offensive boards were the second most among the Horned Frogs in 2020-21.

SDSU AS A	A NATION	IALLY-R	ANKED	TEAM		
Date*	AP	Pts.	(0	Rcrd.	W	lks.
2010-11 season						
Oct. 28, 2010	25	158		0-0	PS	1
Nov. 15, 2010	25	162		1-0		2
Nov. 22, 2010	18	567	22	4-0		3
Nov. 29, 2010	17	594	19	6-0		4
Dec. 6, 2010	14	759	15	8-0		5
Dec. 13, 2010	11	914	10	10-0		6
Dec. 20, 2010	7	1,134	7	12-0		7
Dec. 27, 2010 Jan. 3, 2011	7 6	1,157 1,198	7 6	14-0 15-0		8 9
Jan. 10, 2011	6	1,170	6	17-0		10
Jan. 17, 2011	6	1,247	6	19-0		11
Jan. 24, 2011	4	1,386	4	20-0		12
Jan. 31, 2011	7	1,218	7	21-1		13
Feb. 7, 2011	6	1,259	6	23-1		14
Feb. 14, 2011	6	1,256	6	25-1		15
Feb. 21, 2011	6	1,327	4	27-1		16
Feb. 28, 2011	9	1,151	9	27-2		17
Mar. 7, 2011	7	1,197	6	29-2		18
Mar. 14, 2011	6	1,322	5	32-2	F	19
2011-12 season		•	1 A A A A A A A A A A A A A A A A A A A		2	
Dec. 26, 2011	25	119		11-2		1
Jan. 2, 2012	24	196	25	12-2		2
Jan. 9, 2012	22	313	22	13-2		3
Jan. 16, 2012	16	621	16	15-2		4 5
Jan. 23, 2012	13 17	832	12 17	17-2 18-3		5 6
Jan. 30, 2012 Feb. 6, 2012	17	566 728	1/	20-3		o 7
Feb. 13, 2012	13	688	15	20-3		8
Feb. 20, 2012	24	176	25	20-4		9
Feb. 27, 2012	21	304	23	22-6		10
Mar. 5, 2012	18	441	21	24-6		11
Mar. 12, 2012	22	223	23	26-7	F	12
2012-13 season	- 12 weeks	Highest Ran	k: 15			
Oct. 26, 2012	20	463	20	0-0	PS	13
Nov. 12, 2012	25	128	23	0-1		14
Nov. 19, 2012	25	98	25	2-1		15
Nov. 26, 2012	23	182	21	4-1		16
Dec. 3, 2012	17	410	15	5-1		17
Dec. 10, 2012	18	491	15	7-1		18
Dec. 17, 2012	18	493	15	8-1		19
Dec. 24, 2012	17	557	16	11-1		20
Dec. 31, 2012	19	437	17	11-2		21
Jan. 7, 2013	16	591	15	12-2		22
Jan. 14, 2013 Jan. 28, 2013	15 22	704 302	14 20	14-2 16-4		23 1
Juli. 20, 2013	22	302	20	10-4		'
2013-14 season	- 16 weeks	Hiahest Ran	k: 5 Fina	Rank: 13		
Dec. 2, 2013	24	150		5-1		1
Dec. 9, 2013	25	159	24	7-1		2
Dec. 16, 2013	24	176	23	7-1		3
Dec. 23, 2013	20	378	20	9-1		4
Dec. 30, 2013	21	371	19	10-1		5
Jan. 6, 2014	13	823	15	12-1		6
Jan. 13, 2014	10	1,020	11	14-1		7
Jan, 20, 2014	7	1,211	7	16-1		8
Jan. 27, 2014	5	1,337	5	18-1		9
Feb. 3, 2014	5	1,370	5	19-1		10
Feb. 10, 2014	5	1,373	5	21-1		11
Feb. 17, 2014	6	1,232	7	22-2		12
Feb. 24, 2014	13	886	13	23-3		13
Mar. 3, 2014	10	995	10	25-3		14
Mar. 10, 2014 Mar. 17, 2014	8	1,143	7	27-3 20 4	F	15

Mar. 17, 2014

* - indicates date of poll. PS - preseason ranking. F - final ranking Continued in the column on the next page.

890

11

29-4

F 16

13

SDSU AS A	A NATIOI	NALLY RA	ANKED	TEAM	(continu	req)
Date*	AP	Pts.	CO	Rcrd.	٧	/ks.
2014-15 season ·	- 7 weeks I	lighest Rank	: 13			
Oct. 31, 2014	16	560	17	0-0	PS	17
Nov. 17, 2014	16	564	16	1-0		18
Nov. 24, 2014	15	736	15	3-0		19
Dec. 1, 2014	13	784	14	5-1		20
Dec. 8, 2014	18	390	16	6-2		21
Dec. 15, 2014	19	424	17	7-2		22
Feb. 23, 2015	24	117	22	22-6		1
2019-20 season ·	- 15 weeks I	Hiahest Ran	k: 4 Fin	al Rank: 6		
Dec. 9, 2019	25	197	24	10-0		1
Dec. 16, 2019	20	431	20	10-0		2
Dec. 23, 2019	15	763	14	12-0		3
Dec. 30, 2019	13	780	12	13-0		4
Jan. 6, 2020	7	1,130	7	15-0		5
Jan. 13, 2020	7	1,266	6	17-0		6
	4		4			7
Jan. 20, 2020	4	1,422	4	19-0		-
Jan. 27, 2020		1,408	-	21-0		8
Feb. 3, 2020	4	1,447	4	23-0		9
Feb. 10, 2020	4	1,422	4	24-0		10
Feb. 17, 2020	4	1,404	4	26-0		11
Feb. 24, 2020	5	1,287	5	26-1		12
March 2, 2020	5	1,375	5	28-1		13
March 9, 2020	6	1,261	6	30-2		14
March 18, 2020	6	1,279	6	30-2	F	15
2020-21 season ·	- 7 weeks I	•	: 16			
Dec. 7, 2020	24	123		4-0		1
Dec. 14, 2020	18	455	20	5-0		2
Dec. 28, 2020			23	6-1		1
Feb. 1 <i>5,</i> 2021	25	75		15-4		1
Feb. 22, 2021	22	222	25	17-4		2
March 1, 2021	19	406	21	19-4		3
March 8, 2021	19	462	19	20-4		4
March 15, 2021	16	521	18	23-4	F	5
2022-23 season ·	- 11 weeks	Highest Ran	k: 17			
Oct. 17, 2022	19	394	20	0-0	PS	1
Nov. 14, 2022	17	524	19	2-0		2
Nov. 21, 2022	17	601	19	4-0		3
	24	189	24	4-2		4
Nov. 28, 2022		265	22	6-2		5
Nov. 28, 2022 Dec. 5, 2022	22					
Dec. 5, 2022			25	12-3		I
Dec. 5, 2022 Jan. 9, 2023	23	222		12-3 17-4		1
Dec. 5, 2022 Jan. 9, 2023 Jan. 30, 2023	23 22	222 170		17-4		1
Dec. 5, 2022 Jan. 9, 2023 Jan. 30, 2023 Feb. 6, 2023	23 22 25	222 170 96	23	17-4 18-5		1 2
Dec. 5, 2022 Jan. 9, 2023 Jan. 30, 2023	23 22	222 170		17-4		

* - indicates date of poll. PS - preseason ranking. F - final ranking.

Senior Forward Keshad Johnson

ed)	Senior Forward Keshad Johnson 2022-23: 7.9 points, 5.2 rebounds, 0.6 assists, 54.9 FG%, 25.7 FG%, 61.4 FT%
ks.	<u>Career:</u> 5.7 points, 4.0 rebounds, 0.7 assists, 51.8 FG%, 24.3 3FG%, 59.3 FT%
к э.	2021-22 - Mountain West Player of the Week (Jan. 3)
17	 The prototypical Aztec wing with strength, speed and the ability to play above and finish at the rim.
18	His 76 consecutive games played for SDSU rank No. 2 on the team among active players (No. 1 - Nathan Mensah, 87 games).
19	 In his career, when he grabs at least 4 rebounds in a game the Aztecs are 42-10. Shot 50.0 percent or better from the floor in 13 of the final 14 regular season games of the 2021-22 season and in 35 of his last 47
20	overall and SDSU is 36-11 in those games.
21 22	• Finished with double figure points in seven of the last 13 games (9.0 ppg., 45-of-78 FGs - 57.7 percent).
1	Has one or fewer turnovers in 84 career games and in those games San Diego State has a 68-16 record.
	 In the 35 career games in which he has grabbed multiple offensive boards, SDSU is 28-7.
	 As starter in the last 60 games (46-14). Averaged 7.2 points, 4.5 rebounds & 1.0 assists in 23.8 minutes per game last year.
1	 Shot a career-best 88-of-159 (55.3 percent) from the field, including 6-of-33 (18.2 percent) from beyond the arc, but was 5-of-11 (54.6
2	percent) in the final 10 games of the 2021-22 season.
3 4	In his junior campaign, established career-best in nearly every statistical category, including field goal percentage.
5	Reached double figure scoring 10 times last season after achieving the mark twice in his first two seasons.
6	 Recorded his first double double (10 points & 11 rebounds) vs. UNLV (1/1/22) and collected his first MW Player of the Week honor. Second double double (14 points, 10 rebounds) came against New Mexico (1/31/22).
7	
8	Senior Guard Adam Seiko
9	2022-23: 6.5 points, 1.5 rebounds, 0.7 assists, 46.5 FG%, 47.9 3FG%, 79.2 FT%
10	Career: 4.1 points, 1.5 rebounds, 0.8 assists, 41.6 FG%, 40.3 3FG%, 75.5 FT%
11 12	 Utilizing the extra year of eligibility offered by the NCAA due to the COVID-19 pandemic. <u>64 career conference wins are the most in Mountain West history.</u>
13	 111 career wins are a program record (one from tying the MW record - 112) and is one of seven players in program history to earn
14	100-career victories.
15	His calling card is "3 and D" 3-pointers and defense.
	Seven 3-ptrs vs. Utah State (1/25) matches the program record for makes for a player coming off the bench.
,	 144-of-182 career buckets (79.1 percent) have been from distance and 357-of-438 shots (81.5 percent) have come from beyond the three-point line & is one of 10 active players in Division I to have made at least 79.0 percent of his buckets from the bonus distance
1 2	(minimum 144 3-pointers).
1	• Competed for the Ugandan National Team in AfroBasket 2021 & in 5 games, averaged 13.0 points (.488 FG%, .469 3FG% & 1.000 FT%),
1	3.4 rebounds, 2.5 assists & 1.2 steals.
2	 Made 10 consecutive 3-pointers over the course of three games (from Cal State Fullerton (12/22/21) to UC San Diego (12/28/21). In available information, was the only player to reach double-digit consecutive made 3-pointers in 2021-22 and the first to do it since Kyle
3	Guy (Virginia) made 11 in a row in the 2018-19 season.
4	• Has 36 career games with multiple 3-pointers & the Aztecs are 30-6 in those games and have won 23 of the last 26.
5	• His 4-of-4 shooting from beyond the arc vs. Saint Mary's (12/17/22) marked the ninth time in the Dutcher/Fisher era that an SDSU player
	has been perfect from three-point range, minimum four attempts, in a game. • San Diego State is 63-15 (.808) in games in which Seiko has at least one 3-pointer and is 58-13 (.817) when he shoots at least 40.0
1	percent from the field.
2	One of four Aztecs, since 1999-00, to record multiple seasons of shooting at least 41.0 percent from both the field and beyond the 3-point
3	line with a minimum of 25 3-point attempts (also: Al Faux, John Sharper & Jordan Schakel).
4 5	• Has at least one 3-pointer in 18-of-23 appearances this season and multiple threes in 11 of those 18 games, including a career-high 7 vs.
1	Utah State (1/25).
1	Senior Forward Aguek Arop
2	2022-23: 4.5 points, 2.7 rebounds, 0.8 assists, 0.5 steals, 67.1 FG%, 25.0 3FG%, 65.2 FT%
3	Career: 3.7 points, 2.7 rebounds, 0.7 assists, 0.6 steals, 51.1 FG%, 19.1 3FG%, 55.1 FT%
4 5	 Is utilizing the extra year of eligibility offered by the NCAA due to the COVID-19 pandemic. Generally does not practice, to limit wear and tear on his body.
2	 When he grabs at least one offensive rebound, the Aztecs are 63-22, and when he has two or more offensive boards, SDSU has a 34-9
	record.
	• Has shot .500 or better in 20-of-25 appearances this season and in 64 career games is 52-12 when he shoots at least .500 from the field.
	For his career, per 40 minutes played, averages 10.5 points, 7.6 rebounds, 2.0 assists, 1.8 steals and 1.0 blocks.
	 In 70-of-124 career games, his defensive boards are fewer than or equal to his offensive rebounds. When he totals more offensive than defensive boards in a game (38 times), SDSU is 31-7 and in games where his offensive rebounds are
	greater than or equal his defensive numbers (70 times) SDSU is 57-13.
	• Grabbed 95 offensive rebounds in 869 minutes in the last three seasons, an average of 4.4 offensive boards per 40 minutes played.
	 158 of his 331 career rebounds (47.7 percent) have come on the offensive glass.
	 Does all the little things that don't end up in the box score but are needed to win games. Pound-for-pound the strongest player on the team who can play from the three to the five and can guard any position.
	 6-7 tall with a 7-1 wingspan.
	AZTECS PREDICTED TO FINISH FIRST IN MOUNTAIN WEST PRESEASON MEDIA POLL
	• San Diego State has won an unprecedented 14 Mountain West titles in men's basketball (eight regular season & six tournament), six
	more than any other Mountain West program, and despite not winning either the regular season and tournament crowns in 2021-22, but
	returning four starters, has been predicted to finish in first by a poll of the media that regularly cover the conference.
	 SDSU has been predicted to finish either first or second in the Mountain West media's preseason poll in each of the last nine years. It is also the 14th time in the last 18 years that San Diego State has been picked first or second in the Mountain West's preseason poll.
	יו היא מוסט הווט די היה חוווט חו חוט ועסד דט צעמיס חוער סער סוערט חעס שכט אוניט ועס שכט ער או זיין אווט אוווט איד

- It is also the 14th time in the last 18 years that San Diego State has been picked first or second in the Mountain West's preseason poll.
 San Diego State received 16 of a possible 20 first place votes.
- The Aztecs have garnered at least one first-place vote in the preseason poll in eight of the last nine years.

2022-23 SAN DIEGO STATE ALPHABETICAL ROSTER

Most R	Most Recent Division I Season									
No.	Name	Pos.	Ht.	Wt.	Yr.	Exp.	PPG	RPG	APG	Hometown (High School/Previous School)
14	Cade Alger	F	6-9	195	Jr.	SQ	0.6	0.3	0.0	Oakdale, Calif. (Ripon Christian High/Seattle U)
33	Aguek Arop	F	6-7	225	*Sr.	4L	3.5	3.3	0.5	Omaha, Neb. (Omaha South High)
4	Jared Barnett	G	6-1	155	Sr.	1L	0.5	0.3	0.1	Los Angeles, Calif. (Westchester High)
20	Matt Bradley	G	6-4	220	*Sr.	1L	16.9	5.4	2.6	San Bernardino, Calif. (Wasatch Academy (Utah)/California)
42	Triston Broughton	G	6-4	190	Jr.	SQ	0.0	0.3	0.3	Ladera Ranch, Calif. (Tesoro High)
24	Tyler Broughton	G	6-4	190	Jr.	SQ	0.0	0.8	0.2	Ladera Ranch, Calif. (Tesoro High)
5	Lamont Butler	G	6-2	195	Jr.	2L	7.3	2.1	2.1	Moreno Valley, Calif. (Riverside Poly High)
21	Miles Byrd	G	6-7	175	Fr.	HS				Stockton, Calif. (Lincoln High)
11	Demarshay Johnson	Jr. F	6-10	235	R-Fr.	HS				Oakland, Calif. (Salesian College Prep)
0	Keshad Johnson	F	6-7	225	Sr.	3L	7.2	4.5	1.0	Oakland, Calif. (San Leandro High)
10	Cam Lawin	G	6-3	175	Fr.	HS				Chicago, Ill. (Orr Academy)
13	Jaedon LeDee^	F	6-9	240	Sr.	TR	5.8	3.9	0.3	Houston, Texas (The Kincaid School/Ohio State/TCU)
31	Nathan Mensah	F	6-10	230	*Sr.	4L	7.0	6.9	0.6	Labadi, Accra, Ghana (Findlay Prep (Nev.))
3	Micah Parrish^	G/F	6-6	200	Jr.	TR	12.1	6.0	1.4	Detroit, Mich. (River Rouge High/Oakland University)
25	Elijah Saunders	F	6-8	240	Fr.	HS				Phoenix, Ariz. (Sunnyslope High)
2	Adam Seiko	G	6-3	210	*Sr.	4L	5.3	2.0	0.9	Boston, Mass. (Sierra Canyon High (Calif.))
12	Darrion Trammell	^ G	5-10	175	Sr.	TR	17.4	3.8	5.1	Marin City, Calif. (St. Ignatius High/City College of San Francisco/Seattle U)

^ - Stats from the final full season at his previous Division I institution. * - utilizing the extra year of eligibility offered by the NCAA due to COVID-19. + - Will sit out the 2021-22 season due to NCAA transfer rules

2021-22 SAN DIEGO STATE NUMERICAL ROSTER

Most R	Most Recent Division I Season									
No.	Name	Pos.	Ht.	Wt.	Yr.	Exp.	PPG	RPG	APG	Hometown (High School/Previous School)
0	Keshad Johnson	F	6-7	225	Sr.	3L	7.2	4.5	1.0	Oakland, Calif. (San Leandro High)
2	Adam Seiko	G	6-3	210	*Sr.	4L	5.3	2.0	0.9	Boston, Mass. (Sierra Canyon High (Calif.))
3	Micah Parrish	G/F	6-6	200	Jr.	TR	12.1	6.0	1.4	Detroit, Mich. (River Rouge High/Oakland University)
4	Jared Barnett	G	6-1	155	Sr.	11	0.5	0.3	0.1	Los Angeles, Calif. (Westchester High)
5	Lamont Butler	G	6-2	195	Jr.	2L	7.3	2.1	2.1	Moreno Valley, Calif. (Riverside Poly High)
10	Cam Lawin	G	6-3	175	Fr.	HS				Chicago, Ill. (Orr Academy)
11	Demarshay Johnson	Jr. F	6-10	235	R-Fr.	HS				Oakland, Calif. (Salesian College Prep)
12	Darrion Trammell	G	5-10	175	Sr.	TR	17.4	3.8	5.1	Marin City, Calif. (St. Ignatius High/City College of San Francisco/Seattle U)
13	Jaedon LeDee	F	6-9	240	Sr.	TR	5.8	3.9	0.3	Houston, Texas (The Kincaid School/Ohio State/TCU)
14	Cade Alger	F	6-9	195	Jr.	SQ	0.6	0.3	0.0	Oakdale, Calif. (Ripon Christian High/Seattle U)
20	Matt Bradley	G	6-4	220	Sr.	11	16.9	5.4	2.6	San Bernardino, Calif. (Wasatch Academy (Utah)/California)
21	Miles Byrd	G	6-7	175	Fr.	HS				Stockton, Calif. (Lincoln High)
24	Tyler Broughton	G	6-4	190	Jr.	SQ	0.0	0.8	0.2	Ladera Ranch, Calif. (Tesoro High)
25	Elijah Saunders	F	6-8	240	Fr.	HS				Phoenix, Ariz. (Sunnyslope High)
31	Nathan Mensah	F	6-10	230	*Sr.	4L	7.0	6.9	0.6	Labadi, Accra, Ghana (Findlay Prep (Nev.))
33	Aguek Arop	F	6-7	225	*Sr.	4L	3.5	3.3	0.5	Omaha, Neb. (Omaha South High)
42	Triston Broughton	G	6-4	190	Jr.	SQ	0.0	0.3	0.3	Ladera Ranch, Calif. (Tesoro High)

^ - Stats from the final full season of competition at previous Division I institution

* - Utilizing extra year of eligibility offered by the NCAA due to COVID-19

Head Coach: Assistant Coaches:

Assistant to the Head Coach: Assistant A.D. - Director of Operations: Director of Player Development: Graduate Assistant: Brian Dutcher (Minnesota, 1982), Sixth Season (24th Season Overall at SDSU) David Velasquez (San Diego State, 2007), 10th Season (21st Season Overall at SDSU) Chris Acker (Chaminade, 2004), Fourth Season (Fourth Season Overall at SDSU) JayDee Luster (Wyoming, 2011) Second Season (Second Season Overall at SDSU) Mark Fisher (Michigan, 2001), 10th Season (21st Season Overall at SDSU) Matt Soria (San Diego State, 2002), 16th Season (23rd Season Overall at SDSU) JD Pollock (Kennesaw State, 2009), Sixth Season (Sixth Season Overall at SDSU) Ali Tavakol (San Diego State, 2022) First Season (First Season Overall at SDSU)

PRONUNCIATIONS

Cade **Alger** AL-jer (like Alger Hiss)

Aguek Arop uh-GWUK uh-ROPE BROUGHT-in Keshad Johnson

KEY-shawd

Triston & Tyler Broughton

Jaedon LeDee JAY-den

Nathan Mensah

MEN-suh

Jaedon LeDee JAY-den Nathan **Mensah**

MEN-suh

Micah Parrish MIKE-uh

Elijah Saunders ee-LIE-zhah SAWN-ders Adam **Seiko** SAY-ko

Darrion Trammell DAIRY-on truh-MEL

San Diego State vs. Boise State | ExtraMile Arena | Boise, Idaho | February 28, 2023



0 Keshad Johnson Forward 6-7, 225, Senior - 3L Oakland, Calif. San Leandro High PPG: 7.9 RPG: 5.2 APG: 0.6 FG%: 54.9 3FG: 25.7 FT%: 61.4



4 Jared Barnett Guard 6-1, 155, Senior - SQ Los Angeles, Calif. Westchester High PPG: 0.5 RPG: 0.5 APG: 0.5 FG%: 16.7 3FG%: 33.3 FT%: -



12 Darrion Trammell Guard 5-10, 175, Senior - TR Marin City, Calif. Saint Ignatius High/Seattle U PBC: 10.2 PBC: 2.2 ABC:





20 <u>Matt Bradley</u> _{Guard}

6-4, 220, Senior - 1L San Bernardino, Calif. Wasatch Academy/California PPG: 13.0 RPG: 3.9 APG: 2.3 FG%: 41.2 3FG%: 37.2 FT%: 78.9





Assistant Coach

6-10, 230, Senior - 4L Labadi, Accra, Ghana Findley Prep (Nev.) PPG: 6.9 RPG: 6.0 BPG: 1.5 FG%: 56.2 3FG%:100.0 FT%: 68.2



Dave Velasquez 10th season (247-83, 135-41 MW) Defensive emphasis 21st season overall at SDSU In 2002-03 was a student manager, then head manager, walk-on, scholarship athlete, director of player development and now AC





Guard 6-3, 210, Senior - 4L Boston, Mass. Sierra Canyon High (Calif.) PPG: 6.5 RPG: 1.5 APG: 0.7 FG%: 46.5 3FG%: 47.9 FT%: 79.2

5 <u>Lamont Butler</u>

Guard 6-2, 195, Junior - 2L Moreno Valley, Calif. Riverside Poly High

PPG: **9.0** RPG: **2.4** APG: **3.3** FG%: **41.7** 3FG%: **33.3** FT%: **72.5**

13 <u>Jaedon LeDee</u>

Forward 6-9, 240, Senior - TR Houston, Texas The Kinkaid School/Ohio State/TCU PPG: **7.4** RPG: **5.0** APG: **1.0** FG%: **48.3** 3FG%: **0.0** FT%: **77.3**

21 <u>Miles Byrd</u> Guard 6-7,175, Freshman - HS Stockton, Calif. Lincoln High PPG: 4.3 RPG: 0.5 APG: 1.5 FG%: 53.8 3FG%: 28.6 FT%: 50.0

33 <u>Aguek Arop</u> Forward 6-6, 220, Senior - 4L Omaha, Neb. Omaha South High PPG: 4.5 RPG: 2.7 APG: 0.8 FG%: 67.1 3FG%: 25.0 FT%: 65.2


Assistant Coach Chris Acker 4th season (99-21, 58-10 MW) Offensive emphasis 8th season as a Division 1 AC In 6 seasons as HC at Citrus College (92-9), and led Citrus to a California state title in 2008













3

Micah Parrish Guard

6-6, 200, Junior - TR Detroit, Mich. River Rogue High/Oakland PPG: 7.7 RPG: 3.1 APG: 0.6 FG%: 42.5 3FG%: 39.6 FT%: 75.5

11

Demarshay Johnson Jr. Forward 6-10, 235, Redshirt Freshman - HS Oakland, Calif. Salesian College Prep PPG: 1.5 RPG: 1.0 APG: 0.2 FG%: 60.0 3FG%: - FT%:100.0

14

 Cade Alger

 Forward

 6-9, 195, Junior - SQ

 Ripon, Calif.

 Ripon Christian High/Seattle U

 PPG:
 1.2

 RPG:
 0.4

 APG:
 0.0

 FG%:
 50.0

 SFG%:
 50.0

25 <u>Elijah Saunders</u> Forward 6-8, 240, Freshman - HS Phoenix, Ariz. Sunnyslope High PPG: 1.1 RPG: 1.3 APG: 0.6 FG%: 27.8 3FG%: 18.2 FT%: 33.3

Head Coach

Brian Dutcher 6th season (142-45, 80-24 MW) <u>Honors</u> USA Today National Coach of the Year 2x NABC Division 1 District 17 Coach of the Year USBWA District IX Coach of the Year Xx MW Coach of the Year Naismith Coach of the Year Finalist

Assistant Coach

JayDee Luster 2nd season (46-14, 27-6 MW) Recruiting emphasis 7th season as a Division I AC







BRIAN DUTCHER

Head Coach Sixth Season • 24th Season Overall at SDSU • Minnesota, 1982

Brian Dutcher enters his sixth season as San Diego State head men's basketball coach, building on the previous five years in which he led the Aztecs to five title games in Mountain West tournament, its conference-record 11th, 12th, 13th & 14th Mountain West crowns, and to a bid to the NCAA tournament three times. He is the only coach in the 101-year history of San Diego State men's basketball to win at least 20 games in each of his first five seasons. His 119 victories in five seasons (119-40) are the most for any Division I head coach whose first year guiding his current program was 2017-18 and the accompanying win percentage, 74.8 percent, is the highest for any head basketball coach in San Diego State history.

Dutcher has been recognized twice, following the 2019-20 and 2020-21 seasons, with Mountain West Coach of the Year honors and was the National Association of Basketball Coaches (NABC) Division I District 17 Coach of the Year in both those years as well. In addition, Dutcher earned USA Today National Coach of the Year and United States Basketball Writers Association (USBWA) District IX Coach of the Year distinction following the 2019-20 campaign and was one of five finalists for the 2020 Werner Ladder Naismith Men's College Coach of the Year Award.

His teams have faced top-25 ranked opponents on 15 occasions and posted a 9-6 record (60.0 percent) and includes wins over Gonzaga, UCLA and Arizona State as well as Nevada (four times) and Colorado State (twice). Since the start of the 2018-19 season, his Aztecs are 4-2 against Pac-12 opponents and 8-4 in multi-team events in season. Since the start of the 2017-18 season, SDSU has the 14th best home win percentage in the nation (88.3 percent), and in the last three years, San Diego State has posted a 91.1-win percentage (41-4) in Viejas Arena, the ninth best in the nation.

The team's success on the court is reflected in the honors his players have earned under his tutelage. In 2020 Malachi Flynn was a consensus All-American, the third Aztecs to earn that honor and the following season Matt Mitchell was recognized by the Associated Press with the All-American moniker.

San Diego State put a player on the USBWA's All-District IX first team in 2020 (Flynn) and 2021 (Mitchell). The NABC has bestowed its All-District 17 honors seven times to an Aztec in the last five years. In 2019, Jalen McDaniels earned first team designation. Flynn, Yanni Wetzell were first team and Mitchell was second team in 2020. In 2021, Mitchell and Jordan Schakel earned first team and second team honors, respectively and in 2022 Matt Bradley was a second team performer.

Within the Mountain West, Flynn was named the 2020 Mountain West Male Athlete of the Year, Player of the Year, Defensive Player of the Year, Newcomer of the Year and a member of the All-Defensive Team. In the same season, KJ Feagin was named to the all-defensive team and one year prior, Jeremy Hemsley was included on the league's all-defensive team. In 2021, Mitchell earned Mountain West Player of the Year, first team All-Mountain West and inclusion on the all-defensive team along with Nathan Mensah. In 2022, Mensah was the Mountain West Defensive Player of the Year and a member of the all-defensive team. Stadley was the Newcomer of the Year. Chad Baker-Mazara was named the Sixth Man of the Year and Lamont Butler garnered all-defensive team honors.

His players have earned 14 all-Mountain West designations and 15 player of the week honors. Two Aztecs, Trey Kell in 2018 and Mitchell in 2021, were named Mountain West tournament MVP among 10 SDSU players who have been included on the league's all-tournament team. In his five seasons, his charges have garnered 14 league all-academic team distinctions with Flynn being named to the 2020 NABC Honors Court.

The 2021-22 campaign featured a 23-9 record and SDSU's second straight appearance in the NCAA tournament and its second consecutive single-digit seed, No. 8. Six of its nine losses were by 6 points or less and after Dec. 8, 2021, five of the team's six defeats were by six points or less. Twice during that stretch, the Aztecs defeated nationally ranked Colorado State.

The team's No. 2 ranking in KenPom's adjusted defensive efficiency was the best for a Dutcher coached team and matched the program's best rating since the start of the 2006-07 season (the team was No. 2 following the 2010-11 campaign). Among its national rankings, SDSU was No. 2 in scoring defense, No. 4 in field goal percentage defense, No. 25 in 3-point field goal percentage defense and No. 32 in blocks per game.

The defensive success was in part due to Mountain West Defensive Player of the Year Nathan Mensah. The Acrra, Ghana native averaged 2.2 blocks per game to lead the Mountain West, totaled a career-high 71 blocks for the season, and was No. 5 in offensive rebounds, No. 7 in total rebounds and No. 13 in defensive boards.

Offensively, the team was led by first year player Matt Bradley, who transfered into the program in the summer of 2021. The Mountain West Newcomer of the Year and first-team all-league designee, led the team in virtually every offensive statistical category, including points (542), field goals (186), 3-pointers (57) and free throws (113).

In 2020-21, he guided San Diego State to the Mountain West regular-season and tournament crowns and earned a No. 6-seed in the NCAA tournament. The Aztecs went 23-5 and finished the regular season ranked No. 7 in field goal percentage defense (.387), No. 8 in scoring defense (60.6), No. 12 in scoring margin (+13.5), No. 14 in total steals (233), and No. 16 in turnover margin (+3.9) nationally. Among the Mountain West teams, San Diego State led the league in turnovers forced (15.15), steals per game (8.19), assist-to-turnover ratio (1.25:1), three-point field goal percentage (.381), field goal percentage defense, scoring defense, scoring margin, turnover margin and total steals. The team posted a 14-game win streak, which is the fourth longest in school history and is the third of at least nine games under Dutcher.

The 2019-20 squad ripped off a program-record 26-straight wins to open the season and peaked, for eight weeks, at a No. 4 ranking in both national polls, before finishing the regular season at No. 6. The Aztecs went 30-2, including 17-1 in Mountain West play.

In program history, his team's 30 wins in 2019-20 are the third most in a season and its two defeats are the fewest. SDSU's 17 wins in conference play are the most in program history, and its one loss is the fewest in the Aztecs' Division I era and equals the fewest since 1926-27, when it moved from junior college competition to the National Association of Intercollegiate Athletics (NAIA). San Diego State opened the 2019-20 league slate with a 15-game

winning streak, which set a new Mountain West record.

Led by junior guard and consensus second-team All-American Malachi Flynn, the team won the Continental Tires Las Vegas Invitational with a blowout victory over Creighton and a 16-point comeback win against Iowa in the championship game. A month later, three days after Utah defeated then No. 6 Kentucky, the Aztecs handed the Utes a 28-point drubbing in the Basketball Hall of Fame Classic.

With the expected return for the postseason of forward Nathan Mensah, who had been sidelined for the final 19 games of the year, San Diego State was poised for a deep run in the NCAA Tournament. The Aztecs were projected to be either a No. 1 or No. 2 seed and some felt were a Final Four team, but the corona virus pandemic put an end to the postseason and fans were left to wonder what could have been.

In 2017-18, his first season as head coach, he was the only Division I coach to guide his team to the NCAA Tournament after going 22-10 in the regular season, including winning the 2018 Mountain West Tournament championship.

Over the course of his 23 years at San Diego State, Dutcher has helped the Aztecs reach the postseason 16 times, including 11 trips to the NCAA tournament, win a conference-best 14 Mountain West titles and record 17 seasons of at least 20 victories.


Since 2008-09, SDSU has twice advanced to the NCAA Sweet 16 (2011, 2014) and NIT semifinal (2009, 2016), won at least 25 games eight times and captured 11 MW championships (seven regular season, four tournament).

In his first year on The Mesa (1999-00) the Aztecs won only five games, but improved upon their win total from the season before. After that, San Diego State posted a 14-14 record in 2000-01, before winning the 2002 MW Championship, earning an NCAA tournament bid, and finishing with a 21-12 record. The 2002-03 campaign saw SDSU receive an NIT invitation, which culminated in the program's first Division I postseason victory.

After helping attract the program's first McDonald's All-American to the 2002-03 squad, Dutcher assisted in securing the signatures of future starters and all-league performers Brandon Heath and Marcus Slaughter. The duo started their first two seasons on The Mesa, leading to the 2005-06 campaign that produced the school's first MW regular-season and tournament title sweep. The Aztecs advanced to the NCAA tournament and ultimately won a then-school-record 24 games. That appearance led to a string of 10 consecutive postseason berths.

Brian Dutcher Year-By-Year (Division I Only)

		'				1-	
		Ove	rall	Confe	rence		
Year	School (Position)	W-L	Pct.	W-L	Pct.	<u>Postseason/Championships</u>	
10 Seasons	at Michigan (AC)	233-98	.704	111-67	.624	8 NCAAs, 10 Postseason Appearances	
						NCAA Champion (1989), NCAA Runne	
						Up (1992, 93)	
		Ove	rall	Confe	rence		
Year	School (Position)	W-L	Pct.	W-L	Pct.	Postseason/Championships	
1999-00	SDSU (Asst. HC)	5-23	.179	0-14	.000		
2000-01	SDSU (Asst. HC)	14-14	.500	4-10	.286		
2001-02	SDSU (Asst. HC)	21-12	.636	7-7	.500	NCAA 1st round; MW Tournament	
2002-03	SDSU (Asst. HC)	16-14	.533	6-8	.429	NIT second round	
2003-04	SDSU (Asst. HC)	14-16	.467	5-9	.357		
2004-05	SDSU (Asst. HC)	11-18	.379	4-10	.286		
2005-06	SDSU (Asst. HC)	24-9	.727	13-3	.813	NCAA 1st Round; MW RS, Tournament	
2006-07	SDSU (Asst. HC)	22-11	.667	10-6	.625	NIT 2nd Round	
2007-08	SDSU (Asst. HC)	20-13	.606	9-7	.563	NIT 1st Round	
2008-09	SDSU (Asst. HC)	26-10	.722	11-5	.688	NIT Semifinals	
2009-10	SDSU (Asst. HC)	25-9	.735	11-5	.688	NCAA 1st Round; MW Tournament	
2010-11	SDSU (Asst. HC)	34-3	.919	14-2	.875	NCAA Sweet 16; MW RS, Tournament	
2011-12	SDSU (HCIW)	26-8	.765	10-4	.714	NCAA 2nd Round; MW RS	
2012-13	SDSU (HCIW)	23-11	.676	9-7	.563	NCAA 3rd Round	
2013-14	SDSU (HCIW)	31-5	.861	16-2	.889	NCAA Sweet 16; MW RS	
2014-15	SDSU (HCIW)	27-9	.750	14-4	.778	NCAA 3rd Round; MW Co-RS	
2015-16	SDSU (HCIW)	28-10	.737	16-2	.889	NIT Semifinals; MW RS	
2016-17	SDSU (HCIW)	19-14	.576	9-9	.500		
18 Seasons	as Asst. Coach	386-209	.648	168-114	.596	8 NCAAs, 13 Postseason Appearances	
2017-18	SDSU (HC)	22-11	.667	11-7	.611	NCAA 1st Round; MW Tournament	
2018-19	SDSU (HC)	21-13	.617	11-7	.611		
2019-20	SDSU (HC)	30-2	.966	17-1	.944	MW Regular Season (postseason canceled	
2020-21	SDSU (HC)	23-5	.821	14-3	.824	NCAA 1st Round, MW RS & Tourname	
2021-22	SDSU (HC)	23-9	.719	13-4	.765	NCAA 1st Round	
2022-23	SDSU (HC)	23-5	.821	14-2	.875	MW Regular Season	
5+ Season	as SDSU HC	142-45	.759	80-24	.769	3 NCAA, 5 MW Titles	
23+ Seasoı	ns at SDSU	528-254	.675	248-138	.642	11 NCAAs, 16 Postseason Appearance	
		Ove	rall	Confe	rence		
		W-L	Pct.	W-L	Pct.	Postseason	
33 - 20000	n Career Totals	761-352	.684	359-205	.637	19 NCAAs, 26 Postseason Appearance	



_					
P		Н	п	4	,
	U	L	ш	L	

Season	16 vs. San Jose State (1/28/23)
Career	16 vs. San Jose State (1/28/23)
Rebour	de
Keboon	
Season	10 at New Mexico (2/25/23)
	10 at Fresno State (2/15/23)
	10 vs. 11tah State (1/25/23)

10 at Air Force (1/21/23) Career 13 vs. San Jose State (2/8/21)

Assists Sea

Season	2 vs. UNLV (2/11/23)
	2 vs. Nevada (1/10/23)
	2 vs. Kennesaw State (12/12/22)
	2 vs. UC Irvine (11/29/22)
	2 vs. Ohio State (11/21/22)
	2 vs. Cal State Fullerton (11/7/22)
Career	4 vs. UC San Diego (12/22/21)

4 vs. UC San Diego (12/22/21)

Field Goals

Season	7 vs. San Jose State (1/28/23)
Career	7 vs. San Jose State (1/28/23)

Field Goals Attempted

Season	10 vs. San Jose State (1/28/23)
Career	12 vs. Texas Southern (11/5/19)

Three-Point Field Goals

Season	1 at New Mexico (2/25/23)					
	1 at Fresno State (2/15/23)					
	1 vs. UNLV (2/11/23)					
	1 at Air Force (1/21/23)					
	1 vs. Nevada (1/10/23)					
	1 at Wyoming (1/7/23)					
	1 vs. Saint Mary's (12/10/22)					
	1 vs. UC Irvine (11/29/22)					
	1 at Stanford (11/15/22)					
Career	3 vs. UC Irvine (11/27/20)					

Three-Point FG Attempted

3 at Utah State (2/8/23)
3 vs. Nevada (1/10/23)
3 vs. UC Irvine (11/29/22)
3 at Stanford (11/15/22)
7 vs. Texas Southern (11/5/19)

Free Throws

6 at Air Force (1/21/23) Season Career 6 at Air Force (1/21/23) 6 vs. San Jose State (2/25/22)

Free Throws Attempted

7 at Air Force (1/21/23) Season Career 7 at Air Force (1/21/23)

Steals

3 vs. Nevada (1/10/23) Season Career 3 vs. Nevada (1/10/23) 3 at Colorado State (2/4/22) 3 vs. Texas Southern (11/5/19)

Blocked Shots

Season	2 at New Mexico (2/25/23)					
Career	3 at Nevada (3/5/22)					
	3 vs. UC San Diego (12/22/21)					

Minutes Played

Season	35:16 vs. Arkansas (11/23/22)
Career	42:06 vs. Fresno State (3/3/22)



• **KESHAD JOHNSON** (KEY-shawd)

FORWARD • 6-7 • 225 • SENIOR - 3L OAKLAND, CALIF. (SAN LEANDRO HIGH)

SDSU Record: 83-19 (.814) MW Record: 47-9 (.839)

Quick Hits

• The prototypical Aztec wing with strength, speed and the ability to play above and finish at the rim.

In the 35 career games in which he has grabbed multiple offensive boards, SDSU is 28-7.

As a Senior (2022-23 Season)

MW Rankings: No. 14 in offensive rebounds, No. 16 in rebounds

- Recorded his first double-digit scoring game of the season and 13th of his career, 11 points, at Stanford (11/15).
- Totaled 10 points vs. Arkansas in a season-high 35 minutes and has shot .500+ FG% in the last five games.
- Tallied 10 points vs. UC Irvine, his second consecutive game with 10 points.
- Season-high 12 points vs. SMC (12/10), where he knocked down a season-best 5 FGs.
- Scored in double figures in back-to-back games (vs. Nevada and New Mexico) for the seventh time in his career.
- Back-to-back double double (at AFA & vs. USU) for the first time in his career.
- Double figure scoring in 7 of the last 10 games. .

As a Junior (2021-22 Season)

- A starter in all 32 games after coming off the bench in the first 42 of his career.
- Averaged 7.2 points, 4.5 rebounds & 1.0 assists in 23.8 minutes per game. •
- Reached double figure scoring 10 times after achieving the mark twice in his first two seasons. Recorded his first double double (10 points & 11 rebounds) vs. UNLV (1/1) and in doing so collected
 - his first MW Player of the Week honor.
- Second double double (14 points, 10 rebounds) came against New Mexico (1/31).
- Scored a career-high 16 points vs. San Jose State (1/28).

As a Sophomore (2020-21 Season)

- Appeared in 24 games, all off the bench, averaging 4.0 points and 3.6 rebounds.
- Shot 33-of-73 (45.2 percent) from the floor, including 7-of-21 (33.3 percent) from three-point range, and 22-of-40 (55.0 percent) from the line.
- Played double digit minutes in 18-of-24 contests, with a career-high 22 vs. Wyoming (1/30).
- Appeared in the last 17 games of the season, the longest streak of consecutive games played in his career to that point.
- In his first 22 career games, went 22-0, at the time the third longest streak in the nation, snapped in a loss to BYU (12/18).

As a Freshman (2019-20 Season)

- Appeared in 18 games, all off the bench, averaging 1.9 points and 1.7 rebounds.
- Made his collegiate debut against Texas Southern on Nov. 5, 2019, recording season-highs of seven . points and 10 rebounds.
 - Played at least 12 minutes in a contest three times, with a season-high 21 vs. San Diego Christian (12/18).
- Appeared in the first five games of the season, the longest streak of the year for him.
- Launched a season-high 12 shots, including seven three pointers against Texas Southern.
- Committed more than one turnover in only 1-of-18 games in which he played.
- Twice, against Texas Southern and at New Mexico, hit a season-best three field goals.

Trending

•

- Recorded back-to-back double doubles (at Air Force & vs. Utah State), the only Aztec on the roster to have accomplished it in consecutive games.
- Shot 50.0 percent or better from the floor in 13 of the final 14 regular season games of the 2021-22 season and in 35 of his last 47 overall and SDSU is 36-11 in those games. .
- Finished with double figure points in seven of the last 13 games (9.0 ppg., 45-of-78 FGs 57.7 percent).
- Has one or fewer turnovers in 84 career games and in those games San Diego State has a 68-16 record. .
 - In his career, when he grabs at least four (4) rebounds in a game the Aztecs are 43-10.
 - His 77 consecutive games played for SDSU rank No. 2 on the team among active players (No. 1 Nathan Mensah, 88 games).
- As starter in the last 60 games (46-14) after coming off the bench in his first 42 as an Aztec.
- In Mountain West road contests in the last two seasons is averaging 7.2 points on 50.6 percent shooting (43-of-85) from the floor, is grabbing 5.6 boards and SDSU is 12-4.
- In MW home games this year, is shooting 59.6 percent (34-of-57 FG) and averaging 10.3 points, 6.0 rebounds and 1.0 assists.

INUNCON CAREER CTATICTICS

JOHI	<u>י אטכר</u>	<u>LAKEEK DI</u>	<u>AIISIICS</u>																
Year	G-GS	MinAvg.	FG-FGA	Pct.	3P-3PA	Pct.	FT-FTA	Pct.	OR	DR	Reb	Avg.	PF-D	AT	TO	BS	ST	Pts	Avg.
19-20	18-0	107-5.9	12-34	.353	4-18	.222	6-16	.375	12	18	30	1.7	12-0	4	8	1	5	34	1.9
20-21	24-0	321-13.4	33-73	.452	7-21	.333	22-40	.550	25	61	86	3.6	26-1	16	12	13	6	95	4.0
21-22	32-32	762-23.8	88-159	.553	6-33	.182	47-73	.644	43	101	144	4.5	39-0	32	37	20	21	229	7.2
22-23	28-28	618-22.1	84-153	.549	9-35	.257	43-70	.614	46	100	146	5.2	41-1	18	22	12	13	220	7.9
TOTAL	102-60	1,808-17.7	217-419	.518	26-107	.243	118-199	.593	126	280	406	4.0	118-2	70	79	46	45	578	5.7

2021-22 Mountain West Player of the Week (Jan. 3)

	2022	-20	UAIM	- וע-	UAN		1311	CJ				
Opponent	GS	MP	FG	3FG	FT	O-D-R	PF	TP	A	TO	s	B
CAL STATE FULLERTON	*	17	1-4	0-1	2-4	0-3-3	1	4	2	1	0	0
BRIGHAM YOUNG	*	7	2-3	0-0	0-0	1-1-2	2	4	0	0	0	0
at Stanford	*	24	5-8	1-3	0-1	0-2-2	0	11	0	1	1	0
vs. Ohio State	*	22	2-4	0-1	2-3	1-4-5	1	6	2	0	0	0
vs. Arizona	*	16	3-6	0-0	2-3	4-1-5	2	8	0	1	0	0
vs. Arkansas	*	35	4-6	0-1	2-3	1-6-7	5	10	1	1	0	1
UC IRVINE	*	26	3-5	1-3	3-6	1-3-4	3	10	1	2	1	1
OCCIDENTAL	*	15	3-3	0-0	0-0	4-1-5	1	6	1	1	0	1
TROY	*	14	0-3	0-2	0-0	0-2-2	0	0	0	2	0	0
vs. Saint Mary's	*	20	5-6	1-2	1-1	1-3-4	0	12	0	0	1	0
KENNESAW STATE	*	20	2-2	0-0	3-4	3-3-6	1	7	2	0	0	0
UC SAN DIEGO	*	20	3-9	0-2	3-4	3-2-5	2	9	0	1	1	1
AIR FORCE	*	24	3-6	0-1	3-5	2-3-5	2	9	1	1	1	1
at UNLV	*	12	0-2	0-1	0-0	0-1-1	3	0	0	4	0	0
at Wyoming	*	17	3-8	1-2	0-0	0-2-2	2	7	0	0	0	0
NEVADA	*	26	4-8	1-3	2-2	0-3-3	1	11	2	0	3	1
NEW MEXICO	*	28	5-6	0-0	0-4	1-6-7	2	10	1	0	2	0
at Colorado State	*	16	2-4	0-0	1-1	4-3-7	0	5	0	0	0	1
at Air Force	*	28	3-5	1-2	6-7	4-6-10	2	13	0	0	0	1
UTAH STATE	*	29	4-9	0-1	3-3	6-4-10	0	11	1	1	0	1
SAN JOSE STATE	*	26	7-10	0-1	2-5	2-6-8	0	16	0	1	0	1
at Nevada	*	20	1-1	0-0	2-2	0-4-4	2	4	0	0	0	0
BOISE STATE	*	23	5-5	0-0	0-1	2-3-5	1	10	0	1	0	0
at Utah State	*	25	2-6	0-3	2-4	1-3-4	1	6	1	1	0	0
UNLV	*	22	6-9	1-2	1-2	1-3-4	3	14	2	0	1	1
at Fresno State	*	29	2-4	1-1	2-3	1-9-10	2	7	0	2	1	0
COLORADO STATE	*	24	0-4	0-2	1-2	1-5-6	1	1	1	0	0	0
at New Mexico	*	29	4-7	1-1	0-0	2-8-10	1	9	0	1	1	2
at Boise State												
WYOMING												

2022-23 GAME-RY-GAME STATISTICS

MISCELLANEOUS STATS/SAN DIEGO STATE RECORD

2022-2	3 Season		Career	
Category	Games	SDSU W/L	Games	SDSU W/L
Double-Figure Scoring	11	10-3	23	20-3
15-Point Games	1	1-0	2	2-0
Double-Figure Rebounding	4	4-0	7	7-0
Dobuble Doubles	2	2-0	4	4-0
Led SDSU in Scoring	2	2-0	3	3-0
Led SDSU in Rebounding	10	8-2	20	16-4
Led SDSU in Assists	0	0-0	2	2-0
Multiple Steals	2	1-1	10	8-2
One Turnover or Less	24	19-5	84	68-16

Consecutive Games	Current	Lone
Consecutive Games Played	77	77
Scoring A Point	14	2
Scoring in Double Digits	-	
One Turnover or Less	2	2

	Points	;
--	--------	---

r units	
Season	25 vs. Utah State (1/25/23)
Career	25 vs. Utah State (1/25/23)
Reboun	ds
Season	5 vs. Ohio State (11/21/22)
Career	7 at UNLV (1/1/22)

Assists

3 at Wyoming (1/7/23) Season Career 5 vs. San Jose State (2/8/21) 5 at Air Force (1/22/21)

Field Goal

rieiu (70uis
Season	7 vs. Utah State (1/25/23)
	7 vs. Occidental (12/2/22)
Career	7 vs. Utah State (1/25/23)
	7 vs. Occidental (12/2/22)

Field Goals Attempted

Season	ı 11 vs. UNLV (2/11/23)
	11 vs. Occidental (12/2/22)
Career	
	11 vs. Occidental (12/2/22)

Three-Point Field Goals

7 vs. Utah State (1/25/23) Season 7 vs. Utah State (1/25/23) Career

Three-Point FG Attempted

Season	10 vs. UNLV (2/11/23))
Career	10 vs. UNLV (2/11/23)
_	

Free Throws

Season	4 vs. Utah State (1/25/23)
Career	6 vs. Pepperdine (12/6/20)

Free Throws Attempted

Season	4 vs. Utah State (1/25/23) 4 at UNLV (12/31/22)
Career	8 - 2x; last: vs. Colorado St. (3/11/2
<u>Steals</u>	

2 vs. Troy (12/5/22) Season 3 vs. Jackson State (11/27/18) Career

Blocked Shots

Season 1 at New Mexico (2/5/19) Career

Minutes Played

28:52 at Wyoming (1/7/23) Season 38:06 at UNLV (1/1/22) Career

IN THE SDSU RECORD BOOK

CAREER

- **Conference Victories** No. 1 - 64 (also the MW record)
- **Victories**
- No. 1 111 (MW record is 112)
- **3-Point Field Goal Percentage** No. 4 - .4033
- Games
- No. 2 143 (SDSU record is 144)
- **3-Point Field Goals** No. 10 - 144
- **3-Point Field Goal Attemp**
- No. 14 357

SINGLE SEASON

3-Point Field Goal Perce No. 19 - .4042 (2021-22)

CEIVA CAREER CTATICTICS

SEIK	<u>U CARI</u>	<u>EER SIAIIS</u>	SIICS																
Year	G-GS	MinAvg.	FG-FGA	Pct.	3P-3PA	Pct.	FT-FTA	Pct.	OR	DR	Reb	Avg.	PF-D	AT	TO	BS	ST	Pts	Avg.
18-19	32-0	389-12.2	17-40	.425	14-33	.424	21-28	.750	3	28	31	1.0	27-0	20	19	1	9	69	2.2
19-20	29-0	359-12.4	28-65	.431	20-54	.370	7-9	.778	4	26	30	1.0	27-0	16	10	0	10	83	2.9
20-21	27-7	542-20.1	34-98	.347	27-82	.329	18-23	.783	6	48	54	2.0	39-0	37	19	0	15	113	4.2
21-22	29-7	681-23.5	50-121	.413	38-94	.404	15-22	.682	7	50	57	2.0	29-0	27	24	0	15	153	5.3
<u>22-23</u>	26-0	533-20.5	53-114	.465	45-94	.479	19-24	.792	8	32	40	1.5	29-0	18	19	0	9	170	6.5
TOTAL	143-14	2,504-17.5	182-438	.416	144-357	.403	80-106	.755	28	184	212	1.5	151-0	118	91	1	58	588	4.1



2 • ADAM SEIKO (SAY-ko) GUARD • 6-3 • 210 • SENIOR - 4L

BOSTON, MASS. (SIERRA CANYON HIGH (CALIF.))

SDSU Record: 111-32 (.776) MW Record: 64-17 (.790)

Quick Hits

- Utilizing the extra year of eligibility offered by the NCAA due to the COVID-19 pandemic.
- . His calling card is "3 and D"... 3-pointers and defense.

Made 10 consecutive 3-pointers over the course of three games (from Cal State Fullerton (12/22/21) to UC San Diego (12/28/21). Was the only player to reach double-digit consecutive made 3-pointers in 2021-22 and the first to do it since Kyle Guy (Virginia) made 11 in a row in the 2018-19 season.

- 144-of-182 career buckets (79.1 percent) have been from distance and 357-of-438 shots (81.5 percent) have come from beyond the three-point line & is one of 10 active players in Division I to have made at least 79.0 percent of his buckets from the bonus distance (minimum 144 3-pointers).
- Competed for the Ugandan National Team in AfroBasket 2021 & in 5 games, averaged 13.0 points (.488 FG%, .469 3FG% & 1.000 FT%), 3.4 rebounds, 2.5 assists & 1.2 steals.
- San Diego State career wins leader (111), one from equaling the MW record.
- Has been part of more wins (64) in MW games than any player in team and conference history.

As a Senior in 2022-23

MW Rankings: No. 12 in 3-point field goals

- Totaled a then season-best 8 points, including his first game of the year with multiple triples, at Stanford (11/15).
- Equaled a then career-high with 14 points vs. Ohio State (11/21).
- <u>at Utah State</u> UNLV Shot 66.7 percent (6-of-9) from the floor, 40.0 percent (2-of-5) from distance, w/ 8 rebs at 2022 . Maui Invitational.
- Scored a career-high 20 points and shot 66.7 percent (6-of-9) f minutes of action vs. Occidental (12/2).
- Reached double figures for the third time in the season w/ 13 vs. Started the Utah State game (1/25) 7-of-7 from the bonus distan 25 points.

As a Senior in 2021-22

- Made seven starts in 29 total appearances, playing a career-high 23.5 minu
- Reached double-digit scoring six times and the Aztecs were 6-0 in those gai total of double digit games (from 3 to 9).
- One of two players in the Mountain West to have at least 76 percent of his t from beyond the arc (minimum: 50 field goals).

As a Junior in 2020-21

- Appeared in 27 games and earned the first start of his career vs. Colorado State (1/2).
- Set career-highs with 14 pts and five assists at Air Force (1/22).

As a Sophomore in 2019-20

- Appeared in 29 games off the bench, including a career-high 23 straight from Nov. 22-to-Feb. 22.
- . A team high 71.4 percent of his field goals were from the bonus distance (20-of-28).

As a Redshirt Freshman in 2018-19

- Made his collegiate debut vs. Arkansas-Pine Bluff on Nov. 6, 2018, scoring two points in 11 minutes.
- Scored 13 points off the bench in the 3 games (most points off the bench for SDSU) at the Maui Jim Maui Invitational (MJMI), including going 3-for-5 (.600) from three-point range.

Trending

- Has 36 career games with multiple 3-pointers & the Aztecs are 30-6 in those games and have won 23 of the last 26.
- For his career, he averages 0.6 turnovers per game & has a 1.30:1 assist-to-turnover ratio.
- San Diego State is 63-15 (.808) in games in which Seiko has at least one 3-pointer and is 58-13 (.817) when he shoots at least 40.0 percent from the field.
- iple seasons of shooting at least 41.0 percent from both the field and beyond the 3-point line with a minimum of 25 3-point attempts. is one of seven players in program history to earn 100-career victories.
 - tes this season and multiple threes in 11 of those 18 games, including a career-high 7 vs. Utah State (1/25).
- program record for makes for a player coming off the bench.

Led SDSU in Scoring Led SDSU in Rebounding

Led SDSU in Assists	1	1-0	4	3-1
Multiple Steals	1	1-0	10	9-1
Multiple 3-Pointers	11	9-2	36	30-6
One Turnover or Less	22	18-4	122	96-26

Consecutive Games	Current	Long
Consecutive Games Played	9	36
Scoring A Point	1	26
One Turnover or Less	8	22
At Least One Three-Pointer	-	11
* Donotos an activo stroak		

	WIOWINO				
h					
	MISCELLANEOUS	STATS/SAN	DIFGO STATE R	FCORD	
	INISCELET INE COST		DIEGO DIAIE A		
er	2022·	·23 Season		Career	
		Games	SDSU W/L	Games	
n	Double-Figure Scoring	5	4-1	14	

2022-23 GAME-BY-GAME STATISTICS

1-1 3-3

2-3 2-2

1-2 0-1 0-0

2-4 1-3 1-2

1-6 1-5 0-0

2-3 2-3 0-0

1-4 1-3 0-0

3-7 3-7 0-0

0-3 0-2 0-0

25 6-11 6-10 0-0

1-4 0-0

21 4-6 3-5 2-2

27 7-10 7-9 4-4

1-5 25

0-2 0-2 0-1 0-1-1

3-7 3-5 0-0 1-3-4

2-5 0-0 0-2-2

16 0-1 0-1 2-2

18 7-11 6-9 0-0

FT O-D-R

0-1-1

1-1-2

1-2-3

0-5-5

0-1-1

0-2-2

0-0-0

20

13 1 1 1

25

٥

0 11

0

0 0

0 0

0 0

0

0 0

Λ

SDSU W/

12-2

3-0

0

1-0-1

1-1-2

0-0-0

0-2-2

0-1-1

1-2-3

0-0-0

1-2-3

0-0-0

0-1-1

0-0-0

0-0-0

0-2-2

FG 3FG

2-3 22

> 5-6 2-3 2-2

16 1-1

16 0-1 0-1 0-0

21

17

19

16

17 2-6

25

20 1-2 1-2 1-4

29

20 1-1 1-1 2-2

23

25 2-4 2-4 0-0

19

17

DNT

IN.

oer game.	MISCELLANEOUS	STATS/SAN	DIEGO	STATE	REC
, tripling his career	2022	2-23 Season Games	SDSU	W/L	
field goals coming	Double-Figure Scoring	5		4-1	
neia goais coming	15-Point Games	3		3-0	

utes per game.	MISCELLANEOUS S	TATS/SAN	DIEGO STATE	RECOR
imes, tripling his career	2022-	23 Season Games	SDSU W/L	G
total field goals coming	Double-Figure Scoring 15-Point Games	5	4-1 3-0	

Opponent CAL STATE FULLERTON

BRIGHAM YOUNG

at Stanford

<u>vs. Ohio State</u>

vs. Arizona

vs. Arkansas

UC IRVINE

TROY

OCCIDENTAL

vs. Saint Mary's

KENNESAW STATE

UC SAN DIEGO

AIR FORCE

at Wyoming

NEW MEXICO

at Air Force

UTAH STATE

<u>at Nevada</u>

BOISE STATE

at Colorado State

SAN JOSE STATE

at UNLV

NEVADA

	at Fresno State	19	0-1	0-1	0-0	0-0-0
from bonus distance in just 18	COLORADO STATE	20	0-3	0-2	0-0	0-2-2
	at New Mexico	19	1-4	0-2	0-0	1-1-2
··· ···	at Boise State					
New Mexico (1/14).	WYOMING					
nce and finished w/ a career-high						
•						
00 F 1	MICCELLANEOLIC CTAT	c/c		ECO.	CTAT	C DC((

mpts	 One of four Aztecs, since 1999-00, to record multip
	 His 111 career wins are the program record and is
	 Has at least one 3-pointer in 18-of-26 appearance
	 Seven 3-ptrs vs. Utah State (1/25) matches the pr
entage	· · · · ·

\SON/CAREER HIGHS

Points	
Season	19 vs. Kennesaw State (12/12/22
Career	20 at Wright State (3/3/22)*
	20 vs. Cleveland State (2/26/22)*
	20 at Northern Kentucky (2/4/22

Rebounds

Season 6 at Utah State (2/8/23) 6 vs. UC San Diego (12/20/22) 12 at West Virginia (11/9/21)* Career 12 at Milwaukee (2/20/21)* 12 vs. Cleveland State (2/5/21)*

Assists

2 at New Mexico (2/25/23) Season 2 at Air Force (1/21/23) 2 vs. Brigham Young (11/11/22) 2 vs. Cal State Fullerton (11/7/22) 4 at Robert Morris (2/11/22)* Career 4 vs. Michigan Dearborn (1/24/22)* 4 vs. Ohio Christian (1/7/22)* 4 vs. Cleveland State (3/9/21)* 4 vs. Northern Kentucky (3/8/21)*

Field Goals

8 vs. Kennesaw State (12/12/22) Season 8 vs. Kennesaw State (12/12/22) Career

Field Goals Attempted

13 vs. Kennesaw State (12/12/22) Season Career 14 vs. Purdue Fort Wayne (2/24/22)* 14 at Northern Kentucky (2/4/22)*

Three-Point Field Goals

Season	4 vs. Occidental (12/2/22)
Career	5 vs. Wright State (2/18/22)*

Three-Point FG Attempted

eason	9 vs. Occidental (12/2/22)
areer	10 vs. IUPUI (3/1/22)*

Free Throws

Season	7 at Air Force (1/21/23)
	7 vs. Brigham Young (11/11/22)
Career	11 at Robert Morris (2/13/21)*

Free Throws Attempted

Season	8 vs. Brigham Young (11/11/22)
Career	15 at Robert Morris (2/13/21)*

Steals

Season	3 at Colorado State (1/18/23)
	3 vs. Brigham Young (11/11/22)
Career	4 vs. IUPUI (3/1/22)*
	4 vs. Purdue Fort Wayne (2/24/22)*
	4 vs. Northern Kentucky (2/20/22)*
	4 vs. Michigan Dearborn (1/24/22)*
	4 vs. Youngstown State (3/2/21)*
	4 at Robert Morris (2/13/21)*
	4 vs. Detroit (2/23/21)*

Blocked Shots

Season	2 vs. UC San Diego (12/20/22)
Career	2 vs. UC San Diego (12/20/22)
	2 vs. Cleveland State (3/9/21)*
	2 at Milwaukee (2/20/21)*
	2 vs. Youngstown State (1/16/21)*
	2 vs. Wright State (1/2/21)*

Minutes Played

Career 48 at Milwaukee (2/20/21)*	Season Career	29:45 at Colorado State (1/18/23) 48 at Milwaukee (2/20/21)*
-----------------------------------	------------------	-----------------------------------------------------------------

* - at Oakland

ADDICH CADEED CTATICTICS

<u>PAKK</u>	<u>KISH C</u>	<u>AREER SIA</u>	AIISTICS														* - at	Oakland	
Year	G-GS	MinAvg.	FG-FGA	Pct.	3P-3PA	Pct.	FT-FTA	Pct.	OR	DR	Reb	Avg.	PF-D	AT	TO	BS	ST	Pts	Avg.
20-21*	29-27	842-29.0	93-169	.550	15-43	.349	53-75	.707	69	98	167	5.8	79-3	33	32	15	50	254	8.8
21-22*	30-30	1030-34.3	114-259	.440	47-133	.353	88-110	.800	50	129	179	6.0	74-3	43	56	7	51	363	12.1
22-23	28-1	597-21.3	71-167	.425	36-91	.396	37-49	.755	21	66	87	3.1	53-1	17	31	5	24	215	7.7
TOTAL	87-58	2,461-28.3	278-595	.467	98-267	.367	178-234	.761	140	293	433	5.0	206-7	93	119	27	125	832	9.6



MICAH PARRISH (MIKE-uh)

$GUARD/FORWARD \bullet 6-6 \bullet 200 \bullet JUNIOR - TR$ ROCHESTER, MICH. (RIVER ROUGE HIGH/OAKLAND UNIVERSITY)

SDSU Record: 23-5 (.821) MW Record: 14-2 (.875)

Quick Hits

First name pronounced MIKE-uh.

- A wing who can score from all three levels, plays Aztec-level defense and is an accomplished rebounder.
- A starter in his last 57 appearances at Oakland.

As a Junior (2022-23 Season)

- Debuted as an Aztec vs. Cal State Fullerton (11/7) and finished with 5 points, two assists and a steal in just shy of 21 minutes.
- Scored 9 points at Stanford (11/15), where he knocked down multiple threes for the first time as an Aztec, and for the 19th time in his collegiate career.
- Hit the game-winner against UC Irvine (11/29) when he drained a 3-pointer from the corner with 2 seconds left, putting the Aztecs up 71-69 to seal the win.
- In his first start as an Aztec, reached double figure scoring, 14 pts vs. Occidental (12/2), for the third time in the last five games.
- Set season-best in points (19), field goals (8) and matched a season-high with 13 field goal attempts (13) vs. Kennesaw State (12/12).
- Is the second Aztec (also: Winston Shepard) since at least 1999-00 to go scorless from the floor, but be successful on at least 7 free throws with out a miss (at Air Force, 1/21).
- Matched season-best w/ 6 rebs & added 12 points at Utah State (2/8). .

As a Sophomore at Oakland (2021-22 Season)

Horizon League Rankings: No. 6 in steals per game, No. 7 in free-throw percentage, No. 8 in steals, No. 8 in minutes per game, No. 9 in free throws, No. 15 in minutes

NCAA Rankings: No. 105 in steals per game, No. 115 in steals, No. 122 in minutes per game, No. 154 in free-throw percentage, No. 285 in free throws, No. 314 in minutes

- A starter in each of his 30 appearances.
- Reached double figure scoring in 19 games, including three times reaching a career high 20 • points at Northern Kentucky (2/4). Cleveland State (2/26) and at Wright State (3/3).
- Recorded two double doubles 10 points and 12 rebounds at West Virginia (11/9) and 15 points . and 11 rebounds at Bowling Green (12/7).
- Shot at least 40.0 percent in 17 contests and 50.0 percent or better in 12 games.
- His 179 rebounds were the second most on the squad. .
- Totaled double digit rebounds in three contests: matching his career-high with 12 at West Virginia (11/9) and 11 each at Bowling Green (12/7) and at Wright State (2/5).
- Grabbed at least five boards in 20 games and the Golden Grizzlies were 14-6 in those contests.
- No. 3 among Golden Grizzlies in steals (51) and assists (43).
- Among 13 games with multiple assists, Oakland was 11-2 in those contests.
- His 1.15:1 steal to turnover ratio, would have ranked No. 2 on the 2021-22 Aztecs.
- Would have been the fourth player in the MW in 2021-22 to have scored 363 points, dished out 43 assists, and totaled 51 steals. Add in his 179 rebounds and he is one of two and the only one who will compete in the Mountain West in 2022-23.
- In games in which he had multiple steals, Oakland was 12-5, and he averaged 2.6 thefts per outina.

As a Freshman at Oakland (2020-21 Season)

Horizon League Rankings: No. 1 in steals, No. 3 in steals per game, No. 9 in minutes, No. 10 in offensive rebounds, No. 11 in rebounds, No. 14 in double doubles NCAA Rankings: No. 34 in steals, No. 82 in steals per game, No. 137 in offensive rebounds, No. 186 in rebounds, No. 212 in minutes, No. 333 in double doubles Made his college debut at Xavier (11/25) grabbing eight rebounds, dishing out an assist and having three steals with two points.

- .
- Among 29 appearances, earned a starting assignment in each of the last 27 games.
- Shot over 40.0 percent in 21 games, over 50.0 percent in 19, over 60.0 percent in 15 and 70.0 percent or higher in nine.

Trendina

- In his last five games, is averaging 9.2 pts on .462 shooting (18-of-39), .529 from distance (9-of-17) with 3.2 rebounds.
- In 11 games as an Aztec, in which he's hit multiple 3-pointers, the team is 10-1 and he is averaging 11.8 points & shooting 52.2 percent from the floor (47-of-90) and .522 (28-of-53) from beyond the arc.
- In nine true road games this year, is averaging 7.9 pts on 44.2 percent shooting (23-of-52), including 48.0 percent from the bonus distance (12-of-25).
- In 13 games this season in which he has grabbed at least four rebounds, the Aztecs are 11-2. •
 - In 15 home games this season, is averaging 7.5 points, 3.0 rebounds and 0.6 assists & 48.6 percent of his buckets are from the bonus distance (18-of-37).

Horizon League All-Freshman Team, Three-Time Horizon League Freshman of the Week 2022-23 GAME-RY-GAME STATISTICS

2021-22

2020-21

Horizon League All-Defensive Team

	2022	2-23	GAM	E-RJ-	GAN	ie siai	1211	(S				
Opponent	GS	MP	FG	3FG	FT	O-D-R	PF	TP	A	TO	s	B
CAL STATE FULLERTON		21	1-3	1-1	2-2	0-0-0	0	5	2	1	1	0
BRIGHAM YOUNG		19	0-3	0-2	7-8	0-2-2	0	7	2	1	3	0
at Stanford		18	3-7	2-5	1-1	0-2-2	4	9	0	0	0	0
<u>vs. Ohio State</u>		23	6-8	3-5	0-1	0-5-5	1	15	1	0	0	0
vs. Arizona		25	4-7	2-5	0-0	0-4-4	2	10	0	2	1	0
<u>vs. Arkansas</u>		28	0-4	0-4	2-2	0-1-1	2	2	1	2	1	0
UC IRVINE		21	3-7	2-3	1-2	2-3-5	1	9	0	2	1	0
OCCIDENTAL	*	25	5-11	4-9	0-1	0-2-2	0	14	0	2	1	0
TROY		14	0-4	0-2	0-0	0-2-2	1	0	0	2	1	0
vs. Saint Mary's		18	1-4	1-2	1-2	0-1-1	1	4	0	1	0	0
KENNESAW STATE		26	8-13	3-7	0-1	0-2-2	4	19	0	0	2	0
UC SAN DIEGO		21	2-6	1-3	0-0	2-4-6	2	5	0	1	1	2
AIR FORCE		12	1-3	1-3	3-3	0-1-1	2	6	0	2	0	0
at UNLV		18	2-5	0-2	0-0	2-3-5	1	4	1	2	2	1
at Wyoming		24	2-4	1-3	0-0	0-4-4	4	5	1	2	1	1
NEVADA		15	1-6	0-2	1-2	1-3-4	2	3	1	2	0	1
NEW MEXICO		20	3-8	0-4	3-4	2-2-4	1	9	0	1	0	0
at Colorado State		30	5-5	3-3	2-3	3-2-5	2	15	0	2	3	0
at Air Force		24	0-4	0-1	7-7	0-2-2	3	7	2	0	0	0
UTAH STATE		21	2-6	2-4	3-4	1-1-2	0	9	1	0	1	0
SAN JOSE STATE		20	1-2	0-0	0-0	1-2-4	2	2	1	1	1	0
at Nevada		24	1-4	1-3	3-4	1-2-3	4	6	0	0	0	0
BOISE STATE		23	2-4	0-1	0-0	1-4-5	3	4	0	1	0	0
<u>at Utah State</u>		21	5-10	2-4	0-0	3-3-6	5	12	0	1	1	0
UNLV		24	4-8	1-4	0-0	1-3-4	3	9	1	1	1	0
at Fresno State		19	2-8	2-3	0-0	0-3-3	1	6	0	1	0	0
COLORADO STATE		19	4-8	3-5	1-2	1-1-2	1	12	1	0	2	0
at New Mexico		20	3-5	1-1	0-0	0-1-1	1	7	2	1	0	0
at Boise State												
WYOMING												

MISCELLANEOUS STATS/SAN DIEGO STATE & OAKLAND RECORD

2022-	23 Season		Career	
Category	Games	W/L	Games	SDSU/OAK W/L
Double-Figure Scoring	7	6-1	40	23-17
15-Point Games	3	3-0	19	10-9
10-Rebound Games	0	0-0	5	0-5
Double Doubles	0	0-0	4	0-4
Led TEAM in Scoring	1	1-0	5	4-1
Led TEAM in Rebounding	1	1-0	13	3-10
Led TEAM in Assists	1	1-0	4	3-1
Multiple Three-Pointers	11	10-1	29	19-10
One Turnover or Less	17	14-3	50	29-21

Consecutive Games	Current	Long
Consecutive Games Played	47	47*
Scoring A Point	19	58
One Turnover or Less	12	12*
* - Denotes an active streak		

Po	intc
10	

3 vs. Occidental (12/2/22) Season 3 vs. Occidental (12/2/22) Career

Rebounds

2 vs. Occidental (12/2/22) Season 2 vs. Occidental (12/2/22) Career

Assists

2 vs. Kennesaw State (12/12/22) Season 2 vs. Kennesaw State (12/12/22) Career

Field Goals

1 vs. Occidental (12/2/22) Season Career 1 vs. Occidental (12/2/22) 1 vs. New Mexico (1/31/22) 1 vs. UNLV (1/24/22) 1 vs. San Jose State (2/8/21) 1 vs. Wyoming (1/28/21) 1 vs. Texas Southern (11/5/19)

Field Goals Attempted

4 vs. Occidental (12/2/22) Season 4 vs. Occidental (12/2/22) Career

Three-Point Field Goals

1 vs. Occidental (12/2/22) Season Career 1 vs. Occidental (12/2/22)

Three-Point FG Attempted

2 vs. Occidental (12/2/22) Season 2 vs. Occidental (12/2/22) Career

Free Throws

Season 1 vs. Cal Poly (12/28/19) Career

Free Throws Attempted

Season Career 2 vs. Cal Poly (12/28/19)

Storly 1

JICUIJ	
Season	1 vs. Occidental (12/2/22)
Career	1 vs. Occidental (12/2/22)
	1 vs. UNLV (1/24/22)
	1 vs. San Jose State (2/8/21)
	1 vs. Wyoming (1/30/21)
	1 at Air Force (1/22/21)
	1 vs. Texas Southern (11/5/19)

Blocked Shots

Season Career

Minutes Played

11:13 vs. Occidental (12/2/22) Season 11:13 vs. Occidental (12/2/22) Career



JARED BARNETT

GUARD • 6-1 • 155 • SENIOR - SQ PLAYA VISTA, CALIF. (WESTCHESTER HIGH)

SDSU Record: 31-1 (.969) MW Record: 17-0 (1.000)

Quick Hits A non-scholarship player who has appeared in 32 games in his three seasons as an Aztec.

As A Senior (2022-23 Season)

• Had a rebound and an assist, both matching a career-high, vs. Cal State Fullerton (11/7).

4

- Sank a 3-pointer and grabbed two rebounds in a career-high 11 minutes vs. Occidental (12/2). •
- Dished out a career-high two assists vs. Kennesaw State (12/12). •

As A Junior (2021-22 Season)

- Made eight appearances all off the bench, with his season debut coming vs. Georgetown (11/25). •
- Saw a career-high 18 minutes of action, including a season-high 3:13 vs. New Mexico (1/31). •
- Scored buckets against UNLV (1/24) and New Mexico (1/31) matching a career high.
- Snatched his first offensive board vs. UNLV (1/24) and had a defensive rebound vs. Colorado State (1/8).
- Lone assists came vs. New Mexico (1/31) and had a steal vs. UNLV (1/34). .

As A Sophomore (2020-21 Season)

- Made his season debut vs. UC Irvine (11/27) and grabbed his first collegiate rebound.
- In a season-high 3:44 of action vs. St. Katherine (12/2) picked up his first assist and attempted his first shot of the season.
- Grabbed his first steal of the year at Air Force (1/22).
- Sank his first bucket of the season vs. Wyoming (1/28).
- . Had an assist & a steal vs. Wyoming (1/30).
- Scored his second bucket of the year vs. San Jose State (2/8) and added a steal and rebound in the aame.
- Totaled one assist vs. Syracuse in the NCAA Tournament (3/19).

As A Freshman (2019-20 Season)

- Made his collegiate debut vs. Texas Southern (11/5).
- Averaged 0.3 points, 0.2 assists, 0.1 steals in 1.6 minutes per game. .
- Went 1-of-6 from the floor (16.7 percent) and 1-of-2 from the free throw line (50.0 percent). .
 - Bucket came vs. Texas Southern where he also picked up his steal.
- Free throw was hit against Cal Poly (12/28), where he also recorded his first collegiate assist. .
- Second assist came versus New Mexico (2/11). .
- Saw a season-high four minutes of floor time against San Diego Christian (12/18).
- Appeared in a season-high three consecutive games, from 12/18 (vs. San Diego Christian) to . 12/28 (vs. Cal Poly).

High School

- A 2019 graduate of Westchester High School in Los Angeles, Calif.
- Earned second-team All-Western League honors as a senior after averaging 13.0 points, 6.0 assists and 3.0 rebounds per game.
- Helped guide the Comets to a 24-5 record and a berth in the Los Angeles City Section finals in • 2018-19.
- Was named to the academic honor roll in each of his four years.
- Also competed in track and field. •

2020-21 Mountain West Scholar-Athlete, Academic All-Mountain West

	2022-23	GAM	E-BY-	GAN	ne stat	ISTI	CS				
Opponent	GS MP	FG	3FG	FT	O-D-R	PF	TP	A	T0	s	B
CAL STATE FULLERTON	4	0-0	0-0	0-0	0-1-1	0	0	1	2	0	0
BRIGHAM YOUNG	DNP										
at Stanford	DNP										
<u>vs. Ohio State</u>	DNP										
vs. Arizona	DNP										
<u>vs. Arkansas</u>	DNP										
UC IRVINE	DNP										
OCCIDENTAL	11	1-4	1-2	0-0	1-1-2	1	3	0	1	1	0
TROY	DNP										
<u>vs. Saint Mary's</u>	DNP										
KENNESAW STATE	5	0-1	0-0	0-0	0-0-0	1	0	2	1	0	0
UC SAN DIEGO	DNP										
AIR FORCE	DNP										_
<u>at UNLV</u>	INJ										
at Wyoming	INJ										
NEVADA	INJ										
NEW MEXICO	INJ										
at Colorado State	DNP										_
at Air Force	DNP										
UTAH STATE	DNP										
SAN JOSE STATE	1	0-0	0-0	0-0	0-0-0	0	0	0	0	0	0
at Nevada	DNP										
BOISE STATE	1	0-0	0-0	0-0	0-0-0	0	0	0	0	0	0
<u>at Utah State</u>	DNP										
UNLV	DNP										
at Fresno State	DNP										
COLORADO STATE	2	0-1	0-1	0-0	0-0-0	0	0	0	0	0	0
at New Mexico	DNP										_
at Boise State											
WYOMING											

MISCELLANEOUS STATS/SAN DIEGO STATE RECORD

2022-	23 Season		Career	
Category	Games	SDSU W/L	Games	SDSU W/L
Double-Figure Scoring	0	0-0	0	0-0
15-Point Games	0	0-0	0	0-0
Led SDSU in Scoring	0	0-0	0	0-0
Led SDSU in Rebounding	0	0-0	0	0-0
Led SDSU in Assists	0	0-0	0	0-0
Multiple Three-Pointers	0	0-0	0	0-0
One Turnover or Less	5	5-0	31	30-1

Consecutive Games	Current	Long
Consecutive Games Played	-	5
Without Fouling Out	32	32*
Scoring A Point	-	2
At Least One Three-Pointer	-	1
One Turnover or Less	5	27
* - Denotes an active streak		

RADNETT CADEED CTATICTICS

DANT	DARNELL VARLER JIANJING																		
Year	G-GS	MinAvg.	FG-FGA	Pct.	3P-3PA	Pct.	FT-FTA	Pct.	OR	DR	Reb	Avg.	PF-D	AT	TO	BS	ST	Pts	Avg.
19-20	10-0	16-1.6	1-6	.167	0-1	.000	1-2	.500	0	0	0	0.0	5-0	2	2	0	1	3	0.3
20-21	8-0	17-2.1	2-3	.667	0-0	.000	0-0	.000	0	2	2	0.3	1-0	4	3	0	3	4	0.5
21-22	8-0	18-2.3	2-4	.500	0-0	.000	0-0	.000	1	1	2	0.3	0-0	1	1	0	1	4	0.5
22-23	6-0	24-4.0	1-6	.167	1-3	.333	0-0	.000	1	2	3	0.5	2-0	3	4	0	1	3	0.5
TOTAL	32-0	75-2.3	6-19	.316	1-4	.250	1-2	.500	2	5	7	0.2	8-0	10	10	0	6	14	0.4

Points Season

23 at Wyoming (1/7/23) Career 23 at Wyoming (1/7/23) Rebounds

7 vs. UNLV (2/11/23) Season 7 vs. UNLV (2/11/23) Career

Assists 7 vs. UNLV (2/11/23) Season Career 7 vs. UNLV (2/11/23)

Field Goals

8 at Wyoming (1/7/23) Season Career 8 at Wyoming (1/7/23)

Field Goals Attempted

15 at Wyoming (1/7/23) Season Career 15 at Wyoming (1/7/23)

Three-Point Field Goals

5 at Wyoming (1/7/23) Season 5 at Wyoming (1/7/23) (greer

Three-Point FG Attempted

11 at Wyoming (1/7/23) Season 11 at Wyoming (1/7/23) Career

Free Throws

Season	5 vs. Colorado State (2/21/23)
	5 vs. Saint Mary's (12/10/22)
Career	5 vs. Colorado State (2/21/23)
	5 vs. Saint Mary's (12/10/22)
	5 vs. UC Riverside (11/9/21)
	5 vs. Nevada (3/12/21)

Free Throws Attempted

Season	8 vs. Saint Ňary's (12/10/22)
Career	8 vs. Saint Mary's (12/10/22)

Steals

Season	6 vs. Brigham Young (11/11/22)
Career	6 vs. Brigham Young (11/11/22)
	5 5 .
Blocked	Shots
Season	1 vs. UC Irvine (11/29/22)

	1 at Stanford (11/15/22)
Career	1 vs. UC Irvine (11/29/22)
	1 at Stanford (11/15/22)
	1 at Utah State (1/26/22)
	1 vs. Boise State (1/22/22)
	1 vs. Colorado State (1/8/22)
	1 vs. Long Beach State (11/30/21)
	1 vs. Pepperdine (12/6/20)

Ninutos Plavor

In Interest	
	36:12 at Utah State (2/8/23)
Career	35:12 at Utah State (2/8/23)



LAMONT BUTLER

GUARD • 6-2 • 195 • JUNIOR - 2L MORENO VALLEY, CALIF. (RIVERSIDE POLY HIGH)

Quick Hits

- A physical guard who can score from all three levels and is an elite defender.
- Was the only Aztec true freshman (2020-21) to start back-to-back games since Nathan Mensah • on March 15 & 16, 2019 and is just the third freshman in the last five seasons to start a game for SDSU (Matt Mitchell & Nathan Mensah).
- Is the 25th Aztec since the start of the 1999-00 season to finish a game with a 6:1 assists-to-turnover ratio (vs. Cal State Fullerton - 11/7/22) and if you include his 4 steals, he is one of two SDSU players, and the first since Deandre Moore vs. Wyoming on 3/1/01.
- Since the start of the Dutcher/Fisher era (1999-00) is just the second Aztec to have four steals & a 6:1 assist-to-turnover ratio in a game (also Deandre Moore vs. Wyoming on March 1, 2001). He did it in the season opener vs. Cal State Fullerton (11/7).

As a Junior (2022-23 Season)

<u>MW Rankings:</u> No. 5 in steals, No. 11 in assists-to-turnover ratio, No. 15 in assists

- Scored 11 pts vs. Cal State Fullerton (11/7) with three boards and a game-high 6 assists & 1 turnover and four steals. Since the start of the Dutcher/Fisher era (1999-00) he is just the second Aztec to have four steals and a 6:1 assist-to-turnover ratio in a game (also Deandre Moore vs. Wyoming on March 1, 2001).
- Back-to-back double digit scoring games for the first time this season, at Stanford (11/15) & vs. Ohio State (11/21), incl. a season-best 15 pts, vs. Ohio State, where he matched a career-hiah six FG.
- Set a career-high with 23 points at Wyoming (1/7) with a career-best five 3-pointers and overall eight made field goals.
- Scored in double figures for the first time eight games w/ 11 vs. CSU (2/21), his longest stretch of the season
- Hit the game-winning three at New Mexico (2/25) to secure at least a share of the MW RS title. •

As a Sophomore (2021-22 Season)

MW Rankings: No. 2 in steals NCAA Rankings: No. 104 in steals per game, No. 191 in steals

- In the first seven games, averaged 9.7 points on 45.8 percent shooting (22-of-48), 47.1 percent from distance (8-of-17) and 72.7 percent from the line (16-of-22), 2.1 rebounds and 2.0 assists, before a wrist injury sidelined him for 40 days.
- Led the team and was second in the Mountain West in steals (46).
- Scored a career-best 16 points (6-of-6 FG & 3-of-3 3FG) vs. Georgetown in the semifinal of the Paycom Wooden Leaacy (the first SDSU player in 26 seasons to post a perfect night shooting from the field with at least six field goal attempts and at least three 3-point field goal attempts).

As A Freshman (2020-21 Season)

- Is the only player, regardless of class, to compile at least 13 points & five steals off the bench (at Utah State on 1/16/21) for SDSU in the last 26 years.
- Combine his 13 pts & 5 steals at Utah State & he is just the third San Diego State true freshman to have at least that many points and steals in a game since the start of the 1996-97 season (Kyle Spain & Richie Williams in 2005-06).
- His 13 pts at Utah State (1/16) are the most by a San Diego State true freshman since Matt Mitchell scored 17 points at Air Force on Feb. 21, 2018.

Trending

•

•

- In the last 11 games averaging 8.2 pts., with 3.7 assists, and 3.0 rebounds.
- The team is 65-18 in games in which he has played, and is 43-12 in his starts.
- His 10 assists in the first two games of 2022-23 equal the best two game total in his collegiate career and he then equaled it in the second and third games of the campaign. •
 - In MW games this year, is averaging 9.5 pts. on 55-of-135 (40.7 percent) from the field, 19-of-56 (33.9 percent) from beyond the arc and 23-of-28 (82.1 percent) from the line.

C

- In games in which he has one or fewer turnovers San Diego State has a 36-7 record & in games in which he has started and recorded one or fewer turnovers, SDSU is 18-5. .
- Has 13 games of three or more steals and in those contests San Diego State has an 12-1 record.
 - In his first two seasons, 55 total games, had 12 double figure scoring games, versus 10 in 28 games this season.
 - In MW road games in 2022-23, is averaging 10.1 points and is shooting 37.5 percent (30-of-80), 37.5 percent from distance (12-of-32) & 90.0 percent from the line (9-of-10).
 - In MW home games in 2022-23, is averaging 8.9 points and is shooting 45.5 percent (25-of-55), and 29.2 percent from long range (7-of-24).

BUITUER CARFER STATISTICS

Year	G-GS	MinAvg.	FG-FGA	Pct.	3P-3PA	Pct.	FT-FTA	Pct.	OR	DR	Reb	Avg.	PF-D	AT	TO	BS	ST	Pts	Avg.
20-21	28-2	349-12.4	40-101	.396	9-31	.290	32-48	.667	5	43	48	1.7	49-1	43	35	1	24	121	4.3
21-22	27-25	685-25.4	70-179	.391	23-70	.329	34-44	.773	11	46	57	2.1	67-1	57	53	4	46	197	7.3
<u>22-23</u>	28-28	714-25.5	93-223	.417	29-87	.333	37-51	.725	9	57	66	2.4	78-1	91	57	2	46	252	9.0
TOTAL	83-55	1,747-21.0	203-503	.404	61-188	.324	103-143	.720	25	146	171	2.1	194-3	191	145	7	116	570	6.9

2021-22 Mountain West All-Defensive Team Paycom Wooden Legacy All-Tournament Team 2020-21

Mountain West Scholar-Athlete, Academic All-Mountain West

2022-23 GAME-BY-GAME STATISTICS

			0/111				-					
Opponent	GS	MP	FG	3FG	FT	O-D-R	PF	TP	A	TO	s	B
CAL STATE FULLERTON	*	23	5-10	1-4	0-0	0-3-3	3	11	6	1	4	0
BRIGHAM YOUNG	*	23	2-4	1-2	0-0	0-2-2	4	5	4	4	6	0
at Stanford	*	28	3-5	2-3	3-4	0-0-0	1	11	6	0	1	1
vs. Ohio State	*	31	6-12	1-3	2-2	0-2-2	2	15	3	0	1	0
vs. Arizona	*	25	2-8	0-2	0-0	0-0-0	4	4	1	5	1	0
vs. Arkansas	*	22	3-9	0-1	3-5	0-2-2	2	9	0	3	1	0
UC IRVINE	*	30	3-7	0-3	0-0	0-4-4	4	6	4	1	3	1
OCCIDENTAL	*	17	3-5	2-3	1-2	1-3-4	0	9	3	1	0	0
TROY	*	22	0-6	1-4	0-0	0-2-2	3	5	3	2	2	0
vs. Saint Mary's	*	30	3-7	0-1	5-8	0-3-3	2	11	2	0	1	0
KENNESAW STATE	*	23	4-7	1-2	0-2	0-1-1	4	9	3	2	4	0
UC SAN DIEGO	*	24	2-8	1-3	0-0	0-3-3	3	5	3	2	1	0
AIR FORCE	*	21	3-6	0-2	0-0	0-2-2	2	6	2	4	2	0
at UNLV	*	15	4-5	1-1	0-0	0-0-0	4	9	0	2	0	0
at Wyoming	*	28	5-15	5-11	2-2	1-1-2	2	23	2	0	1	0
NEVADA	*	31	5-9	2-5	3-4	0-2-2	4	15	4	4	2	0
NEW MEXICO	*	26	3-9	1-5	2-2	0-1-1	3	9	4	3	2	0
at Colorado State	*	34	7-14	2-4	3-4	0-2-2	2	19	2	1	2	0
at Air Force	*	32	3-11	1-4	4-4	1-2-3	3	11	0	2	0	0
UTAH STATE	*	24	2-5	2-2	2-2	0-2-2	3	8	4	3	2	0
SAN JOSE STATE	*	27	3-7	1-3	1-3	0-3-3	4	8	5	0	1	0
at Nevada	*	21	1-6	1-3	0-0	0-2-2	5	3	5	2	0	0
BOISE STATE	*	24	3-7	0-1	1-2	0-3-3	4	7	5	1	1	0
at Utah State	*	36	2-12	0-3	0-0	0-2-2	2	4	5	3	1	0
UNLV	*	26	3-8	1-5	0-0	3-4-7	4	7	7	5	1	0
at Fresno State	*	29	1-6	0-2	0-0	0-2-2	1	2	1	1	2	0
COLORADO STATE	*	24	3-4	0-1	5-5	1-2-3	1	11	5	2	3	0
at New Mexico	*	20	4-11	2-4	0-0	2-2-4	2	10	2	3	1	0
at Boise State												_
WYOMING		_			_		_	_		_		

MISCELLANEOUS STATS/SAN DIEGO STATE RECORD

2022-	23 Season		Career	
Category	Games	SDSU W/L	Games	SDSU W/L
Double-Figure Scoring	10	9-1	22	18-4
15-Point Games	4	4-0	6	5-1
Led SDSU in Scoring	2	2-0	4	3-1
Led SDSU in Rebounding	0	0-0	0	0-0
Led SDSU in Assists	9	8-1	17	15-2
Multiple Three-Pointers	7	7-0	14	11-3
Multiple Steals	11	10-1	31	27-4
One Turnover or Less	11	10-1	43	36-7

Consecutive Games	Current	Long
Consecutive Games Played	48	48*
Scoring A Point	33	33*
One Turnover or Less	-	5
* - Denotes an active streak		

SDSU Record: 65-18 (.783) MW Record: 40-9 (.816)

 Points

 Season
 8 vs. Occidental (12/2/22)

 Rebounds
 Season

 Season
 3 vs. Occidental (12/2/22)

Assists Season 1 vs. Occidental (12/2/22)

Field Goals Season 3 vs. Occidental (12/2/22)

Field Goals Attempted Season 5 vs. Occidental (12/2/22)

Three-Point Field Goals Season

Three-Point FG Attempted Season

Free Throws Season 2 vs. Occidental (12/2/22)

Free Throws Attempted Season 2 vs. Occidental (12/2/22)

Season

Blocked Shots

Season 1 vs. Occidental (12/2/22)

Minutes Played

Season 13:54 vs. Occidental (12/2/22)



SDSU Record: 5-0 (1.000) MW Record: 2-0 (1.000)

Quick Hits

 In four high school seasons, led his team to a 101-12 record, including a 37-0 mark in Tri-County Athletic League (TCAL) play.

As A Sophomore (2022-23 Season)

- Appeared in his first game as an Aztec playing 4 minutes vs. Cal State Fullerton (11/7).
 Scored a season-high eight points in the win over Occidental (12/2), also added 3 rebs, a block
 - Scored a season-nigh eight points in the win over Occidental (12/2), also daded 3 rebs, a t and an assist.

As A Freshman (2021-22 Season)

• Utilized his redshirt season.

<u>High School</u>

- A 2021 graduate of Salesian College Prep in Richmond, California.
- A three-star recruit according to Rivals and 247Sports, who also had him rated as the No. 27 center in the nation.
 The program was three T(A) championships and back-to-back (2017-18 & 2018-19) (JE North Content of the nation).
- The program won three TCAL championships and back-to-back (2017-18 & 2018-19) CIF North Coast Section Division III titles.
- As a sophomore earned honorable mention All-TCAL distinction as Salesian went 31-1, including 10-0 in league play.
- As a junior (2019-20) Salesian posted a 25-7 record, were TCAL champions with a 10-0 mark, and reached the semifinals of the CIF North Coast Section Open Division playoffs.
- In each of his first three years, Salesian finished the season nationally ranked No. 16 (2017-18), No. 14 (2018-19) and No. 31 (2019-20) according to maxpreps.com.
- Selected San Diego State among offers from UNLY, Pepperdine, and Cal Poly among others.

11 • DEMARSHAY JOHNSON JR.

FORWARD • 6-10 • 235 • REDSHIRT FRESHMAN - HS OAKLAND, CALIF. (SALESIAN COLLEGE PREP)

2022-23 GAME-BY-GAME STATISTICS

Opponent	GS	MP	FG	3FG	FT	O-D-R	PF	TP	A	TO	S	B
CAL STATE FULLERTON		4	0-0	0-0	0-0	0-0-0	1	0	0	0	0	0
BRIGHAM YOUNG		DNP										
at Stanford		DNP										
vs. Ohio State		DNP										
vs. Arizona		DNP										
vs. Arkansas		DNP										
UC IRVINE		DNP										
OCCIDENTAL		14	3-5	0-0	2-2	1-2-3	0	8	1	1	0	1
TROY		DNP										
vs. Saint Mary's		DNP										
KENNESAW STATE		6	0-0	0-0	0-0	0-1-1	0	0	0	2	0	0
UC SAN DIEGO		DNP										
AIR FORCE		DNP										
at UNLV		DNP										
at Wyoming		DND										
NEVADA		DNP										
NEW MEXICO		DNP										
at Colorado State		DNP										
at Air Force		DNP										
UTAH STATE		DNP										
SAN JOSE STATE		DNP										
at Nevada		DNP										
BOISE STATE		1	0-0	0-0	0-0	0-1-1	0	0	0	0	0	0
at Utah State		DNP										
UNLV		DNP										
at Fresno State		DNP										
COLORADO STATE		2	0-0	0-0	0-0	0-0-0	0	0	0	0	0	0
at New Mexico		DNP										_
at Boise State												
WYOMING									_			_

MISCELLANEOUS STATS/SAN DIEGO STATE RECORD

2022-5	23 Season		Career	
Category	Games	SDSU W/L	Games	SDSU W/L
Double-Figure Scoring	0	0-0	0	0-0
15-Point Games	0	0-0	0	0-0
Double Figure Rebounds	0	0-0	0	0-0
Led SDSU in Scoring	0	0-0	0	0-0
Led SDSU in Rebounding	0	0-0	0	0-0
Led SDSU in Assists	0	0-0	0	0-0
Multiple Blocked Shots	0	0-0	0	0-0
One Turnover or Less	4	4-0	4	4-0

Consecutive Games	Current	Long
Consecutive Games Played	-]*
Without Fouling Out	5	5*
Scoring A Point	-	1
One Turnover or Less	2	2*
* Donatas an astiva straak		

JOHN	ISON J	IR. CAREE	R STATIS	TICS															
Year	G-GS	MinAvg.	FG-FGA	Pct.	3P-3PA	Pct.	FT-FTA	Pct.	OR	DR	Reb	Avg.	PF-D	AT	TO	BS	ST	Pts	Avg.
22-23	5-0	27-5.4	3-5	.600	0-0	.000	2-2	1.000	1	4	5	1.0	1-0	1	3	1	0	8	1.6

<u>Points</u>	
Season	21 at UNLV (12/31/22)
	21 vs. Arizona (11/22/22)
	21 vs. Brigham Young (11/11/2
Career	39 vs. Abilene Christian (3/11/2

2)

2)

Rebounds

Season	6 at UNLV (12/31/22)
Career	8 vs. Utah Valley (1/12/22)*

Assists

7 vs. Boise State (2/3/23) Season 13 vs. Portland (12/30/20)* Career

Field Gor

6 at New Mexico (2/25/23)
6 vs. UC San Diego (12/20/22)
6 vs. Arizona (11/22/22)
6 vs. Brigham Young (11/11/22)
6 vs. Cal State Fullerton (11/7/22)
12 vs. UC San Diego (12/12/21)*

Field Goals Attempted

16 vs. Arizona (11/22/22) Season 24 at Long Beach State (12/6/20)* Career

Point Field Goal TL.

Ince	
Season	4 at New Mexico (2/25/23)
	4 at UNLV (12/31/22)
	4 vs. UC San Diego (12/20/22)
	4 vs. Cal State Fullerton (11/7/22)
Career	5 at California Baptist (3/5/21)*
	5 at Dixie State (2/6/21)*
	5 at Long Beach State (12/6/20)*

Three-Point FG Attempted

Season	9 at New Mexico (2/25/23)
Career	12 at California Baptist (3/5/21) *

Free Throws

Season	9 at UNLV (12/31/22)
Career	17 vs. Abilene Christian (3/11/22)

Free Throws Attempted

Season	11 at UNLV (12/31/22)
Career	20 vs. Abilene Christian (3/11/22)*

Steals

Season	4 at Stanford (11/15/22)
Career	6 vs. UC San Diego (12/12/21)*
	6 vs. McNeese (12/1/21)*

Blocked Shots

2 vs. UNLV (2/11/23) Season 2 vs. UNLV (2/11/23) Career 2 vs. CSUN (11/30/20)*

Minutes Played

Season	35:46 vs. Troy (12/5/22)
Career	42 at California Baptist (1/17/22) *

* - at Seattle U



12 • DARRION TRAMMELL (DAIRY-on trah-MEL)

GUARD • 5-10 • 175 • SENIOR - TR MARIN CITY, CALIF. (ST. IGNATIUS HIGH/CITY COLLEGE OF SAN FRANCISCO/SEATTLE U)

SDSU Record: 22-5 (.815) MW Record: 14-2 (.875)

2021-22 NABC First Team All-District 6, First Team All-WAC, All-Defensive Team & All-Tournament Team 2020-21

NABC First Team All-District 6, First-Team All-WAC, All-Newcomer Team & All-Tournament Team

Quick Hits

- Can play both point and shooting guard & score from all three levels.
- One of four players in Division I who totaled at least 539 points, dished out at least 157 assists and had a 1.73:1 assist-to-turnover ratio and if you add his 5-10 height to the mix, he is the only player to accomplish those statistics in 2021-22.
- Left Seattle U ranked on its career lists, No. 2 in free throw percentage (.840), No. 2 in steals average (2.3/g), No. 3 in assists average (5.1), No. 9 in steals (123) and No. 10 in scoring average (18.7 ppg).
- Mountain West Player of the Week (Nov. 14)

As a Senior (2022-23 Season)

MW Rankings: No. 3 in assist-to-turnover ratio, No. 9 in steals, No. 10 in assists

- NCAA Rankings: No. 85 in assist-to-turnover ratio
- Made his Aztec debut vs. Cal State Fullerton (11/7) & totaled a team-high 18 pts on 6-of-7 shooting, incl. 4-of-5 from behind the arc.
 - Is the first Aztec to shoot at least .857 (6-of-7 FG) with a minimum 6 made field goals in his SDSU debut since at least the start of the 1996-97 season.
- Led the team with six assists and four steals at Stanford (11/15). . .
 - Matched a season-best w/ 21 pts. vs. Arizona (11/22).
- Tallied 44 points (14.7 ppg.) over three games at the Maui Jim Maui Invitational.
- Set a season-best w/ 5 rebs. & 4 3FGs vs. UC San Diego (12/20)

As a Junior at Seattle U (2021-22 Season)

WAC Rankings: No. 1 in assists, No. 1 in assists per game, No. 1 in steals, No. 1 in steals per game, No. 2 in free throws, No. 3 in free throw attempts, No. 5 in points, No. 5 in free-throw percentage, No. 5 in points per game, No. 6 in field goal attempts, No. 6 in minutes per game, No. 7 in field goals, No. 7 in field-goal percentage, No. 8 in assist-to-turnover ratio, No. 8 in minutes, No. 9 in 3-point field WYO goal attempts

NCAA Rankings: No. 5 in steals, No. 5 in steals per game, No. 19 in free throws, No. 33 in free throw attempts, No. 39 in assists per game, No. 45 in assists, No. 96 in points per game, No. 110 in points, No. 116 in free-throw percentage, No. 143 in field goal attempts, No. 177 in assist-to-turnover ratio

- Ranked as the 5th most productive pick and roll scorer in the nation (6.9 ppg) according to Synergy Sports.
- In the 21 games in which he made a minimum of four field goals, the team was 15-6, and in the 16 games in which he shot at least 40.0 percent from the floor, the Redhawks were 11-5.
- Reached double figure scoring in 28-of-31 games averaging 17.3 ppg (No. 5 in the WAC).
- Led the WAC in steals (78), assists (155) and assists per game.

As a Sophomore at Seattle U (2020-21 Season)

WAC Rankings: No. 1 in points, No. 1 in points per game, No. 1 in field goal attempts, No. 1 in field goals, No. 1 in steals, No. 1 in steals per game, No. 1 in 3-point field goals, No. 1 in 3-point field goal attempts, No. 1 in free throw attempts, No. 1 in free throws, No. 1 in free-throw percentage, No. 1 in minutes, No. 2 in assists, No. 2 in assists per game, No. 2 in 3-point field goals per game, No. 2 in minutes per game, No. 3 in assist-to-turnover ratio, No. 6 in field goal percentage

NCAA Rankings: No. 17 in free throws, No. 19 in points per game, No. 33 in assists per game, No. 34 in free throw attempts, No. 36 in free-throw percentage, No. 38 in steals per game, No. 43 in points, No. 47 in assists, No. 47 in minutes per game, No. 51 in steals, No. 56 in field goal attempts, No. 115 in field goals

- Led the WAC (No. 19 nationally) in scoring at 20.5 ppg, reaching double figure scoring 21 times, including 11 games of 20 or more and three games of 30 or more points. Made at least three buckets in every contest, led by a single-game best 11 field goals at Dixie State (2/6) and also knocked down 10 baskets at Long Beach State (12/6) and at Dixie
- State (2/5). The two Dixie State games marked the sixth time since the start of the 2008-09 season that a Redhawk made 10 or more buckets in back-to-back games Ranked No. 33 nationally and No. 3 in the WAC in assists (5.3/g).
- . Led the conference and was No. 36 nationally with a 86.6 percent shooting mark from the line.

Trendina

- In 81 career games, has 62 in which he has scored at least 10 points and his team is 42-20 in those contests.
- One of seven active player in the nation to score at least 1,280 points, while shooting at least 39.5 percent from the floor, and dishing out 375 assists since the start of 2020-21.
- One of six active players in Division I, since the start of the 2020-21 campaign, who has shot at least 82.5 percent from the line with a minimum of 425 attempts. .
 - The only player in the MW with at least 95 assists, at least 40 steals this year, and no more than 47 turnovers.
- For his career, he has a 1.75:1 assist-to-turnover ratio on 379 dimes in 81 career games (4.7 per game).
- Only active player under 5' 11" in the nation, who since the start of the 2020-21 season has at least 375 assists, 165 steals and 13 blocked shots.

TDAMMELL CADEED STATISTICS

IKAN		<u>. CAREER .</u>	DIAIDIIC)													-	at Seattle I	<u>J</u>
Year	G-GS	MinAvg.	FG-FGA	Pct.	3P-3PA	Pct.	FT-FTA	Pct.	OR	DR	Reb	Avg.	PF-D	AT	το	BS	ST	Pts	Avg.
20-21*	23-18	820-35.7	148-359	.412	46-132	.348	129-149	.866	14	73	87	3.8	57-2	123	79	6	45	471	20.5
21-22*	31-31	1036-33.5	162-403	.402	54-158	.342	161-196	.821	15	102	117	3.8	70-1	157	91	4	80	539	17.4
<u>22-23</u>	27-27	745-27.6	88-241	.365	36-113	.319	63-83	.759	7	52	59	2.2	41-0	99	47	3	40	275	10.2
TOTAL	81-76	2,603-32.1	398-1,003	.397	136-403	.337	353-428	.825	36	227	263	3.2	168-3	379	217	13	165	1,285	15.9

2022-23 GAME-BY-GAME STATISTICS

Opponent	GS	MP	FG	3FG	FT	O-D-R	PF	TP	Α	TO	S	B
CAL STATE FULLERTON	*	24	6-7	4-5	2-2	0-2-2	1	18	1	2	3	0
BRIGHAM YOUNG	*	35	6-13	3-5	6-8	1-2-3	1	21	4	1	1	0
at Stanford	*	29	0-5	0-2	6-7	0-3-3	3	6	6	1	4	0
vs. Ohio State	*	23	1-8	0-3	4-6	0-2-2	1	6	4	1	1	0
vs. Arizona	*	30	6-16	1-7	8-9	0-2-2	4	21	2	1	3	0
vs. Arkansas	*	34	5-13	1-4	2-2	0-2-2	0	13	2	2	2	0
UC IRVINE	*	31	3-8	1-3	0-0	0-1-1	3	7	5	3	1	0
OCCIDENTAL		INJ										
TROY	*	36	4-13	1-6	5-5	0-4-4	4	14	4	2	2	0
vs. Saint Mary's	*	27	3-11	1-4	0-1	0-2-2	3	7	4	2	0	0
KENNESAW STATE	*	24	5-13	2-7	2-2	2-2-4	2	14	4	0	2	0
UC SAN DIEGO	*	28	6-11	4-6	2-2	0-5-5	0	18	4	1	3	0
AIR FORCE	*	31	2-8	1-5	1-2	0-0-0	1	6	5	2	1	1
at UNLV	*	34	4-8	4-5	9-11	2-4-6	0	21	5	3	1	0
at Wyoming	*	26	1-5	1-2	1-2	0-0-0	2	4	3	2	2	0
NEVADA	*	28	2-3	2-3	0-0	0-1-1	3	6	4	2	0	0
NEW MEXICO	*	26	1-8	0-5	2-6	0-1-1	1	4	0	0	0	0
at Colorado State	*	32	4-11	0-5	3-4	0-3-3	0	11	6	5	3	0
at Air Force	*	30	5-11	1-4	1.1	0-2-2	1	12	2	2	1	0
UTAH STATE	*	29	2-7	1-3	2-2	0-3-3	0	7	4	1	1	0
SAN JOSE STATE	*	23	2-7	2-5	1-1	1-2-3	3	7	2	0	1	0
at Nevada	*	22	4-10	0-5	2-2	0-1-1	2	10	4	2	2	0
BOISE STATE	*	26	2-7	0-2	0-0	0-2-2	2	4	7	3	1	0
at Utah State	*	10	2-5	1-2	0-1	0-1-1	2	5	1	0	0	0
UNLV	*	23	0-4	0-2	0-0	1-0-1	1	0	6	6	0	2
at Fresno State	*	26	2-6	0-1	0-0	0-1-1	0	4	2	0	3	0
COLORADO STATE	*	29	4-8	1-3	2-3	0-2-2	0	11	5	1	0	0
at New Mexico	*	32	6-15	4-9	2-4	0-2-2	1	18	3	2	2	0
at Boise State												
WYOMING												

MISCELLANEOUS STATS/SAN DIEGO STATE & SEATTLE U RECORD

2022	-23 Season		Career	
Category	Games	SDSU W/L	Games	SDSU/SU W/L
Double-Figure Scoring	13	10-3	62	42-20
15-Point Games	6	5-1	43	28-15
Double-Figure Assists	0	0-0	1	1-0
Double Doubles	0	0-0	1	1-0
Led TEAM in Scoring	4	3-1	30	18-12
Led TEAM in Rebounding	0	0-0	6	3-3
Led TEAM in Assists	18	15-3	66	45-21
1				
Multiple Steals	12	9-3	45	28-17
One Turnover or Less	12	10-2	20	17-3

.

Consecutive Games	Current	Long
onsecutive Games Played	20	26
coring A Point	3	77
)ne Turnover or Less	-	4
- Denotes an active streak		

D		٠		
- 12	2	П	п.	r
	U.			Þ

romis	
Season	23 vs. Brigham Young (11/11/22)
Career	23 vs. Brigham Young (11/11/22)
Reboun	ds
Season	12 vs. UC San Diego (12/20/22)

Season	12 vs. UC San Diego (12/20/22)
Career	12 vs. UC San Diego (12/20/22)

Accist

Season	3 vs. UC San Diego (12/20/22)
	3 vs. UC Irvine (11/29/22)
	3 vs. Cal State Fullerton (11/7/22)
Career	3 vs. UC San Diego (12/20/22)
	3 vs. UC Irvine (11/29/22)
	3 vs. Cal State Fullerton (11/7/22)

Field Goals

Season	8 vs. Brigham Young (11/11/22)
Career	8 vs. Brigham Young (11/11/22)

Field Goals Attempted

Season	16 vs. Brigham Young (11/11/22)
Career	16 vs. Brigham Young (11/11/22)

Three-Point Field Goals Season

Career

Three-Point FG Attempted

Intee	
Season	2 vs. Brigham Young (11/11/22)
Career	2 vs. Brigham Young (11/11/22)
	2 vs. Northwestern State (12/2/20)*

Free Throws

10 vs. Kennesaw State (12/12/22) Season 12 vs. Purdue Ft. Wayne (11/11/18)+ Career

Free Throws Attempted

Season	11 vs. Kennesaw State (12/12/22)
	11 vs. Brigham Young (11/11/22)
Career	14 vs. Purdue Ft. Wayne (11/11/18)

Steals

Season	3 vs. Arizona (11/22/22)
Career	3 vs. Arizona (11/22/22)
	3 vs. UC Irvine (11/21/19)*

Blocked Shots

Season	1 at New Mexico (2/25/23)
	1 vs. UNLV (2/11/23)
	1 vs. New Mexico (1/14/23)
	1 vs. Air Force (12/28/22)
	1 vs. Ohio State (11/21/22)
	1 vs. Brigham Young (11/11/22)
Career	4 vs. Purdue Ft. Wayne (11/11/18

Minutes Played

28:35 vs. Brigham Young (11/11/22) Season 28:35 vs. Brigham Young (11/11/22) Career

* - at TCU + - at Ohio State



SDSU Record: 23-5 (.821)

13 • JAEDON LEDEE (JAY-den)

MW Record: 14-2 (.875)

Quick Hits

• First name is pronounced JAY-den. Sat out the 2021-22 season due to NCAA transfer rules.

As a Senior (2022-23 Season)

<u>MW Rankings:</u> No. 9 in offensive rebounds, No. 20 in rebounding

- Scored 11 points and dished out a career-best 3 assists vs. Cal State Fullerton (11/7), in his first career game as an Aztec.
- Totaled 23 points vs. Brigham Young, a career-high, on 8-of-16 FGs, both also career-bests.
- Was an efficient 6-of-8 (.750) from the floor in a 14-point effort at Stanford (11/15), his third straight double digit scoring effort to start his Aztec career.
- Grabbed a then career-high matching and season-best 8 rebounds vs. Saint Mary's (12/10).
- In his first start as an Aztec, pulled down a career-high 12 rebounds, equaling a career-best w/ 5 offensive boards and three assists.
- Led the team in rebounds with 5 at Nevada (1/31).
- Recorded his first double double as an Aztec (14 pts, 10 rebs) at Utah State (2/8) and the second of his college career.

As a Senior (2021-22 Season) Utilized his redshirt season

As a Junior at TCU (2020-21 Season)

- Played in 23 of the team's 26 games, including his first start for the Horned Frogs vs. Providence (12/9).
- Set career-highs in points, points per game, assists, rebounds, minutes, field goals, field goal attempts and field goal percentage.
- Totaled three double figure scoring games including a career-high 20 points at West Virginia (3/4). MISCELLANEOUS STATS/OHIO STATE-TCU RECORD
- Ranked No. 5 on the team in points per game (5.8) despite playing fewer minutes than any of the top-9 regular players.
- Twice, at Iowa (2/9) & at Vest Virginia (3/4) equaled a career-best with 8 rebounds, among nine games of 5+ rebounds.
- 3.9 rebounds per game ranked No. 3 on the team & his 40 offensive boards were the second most among the Horned Frogs.

As a Sophomore at TCU (2019-20 Season)

- Played in all 30 games for the Horned Frogs.
- Made his TCU debut vs. Air Force (11/18) after transferring from Ohio State. .
- His .523 field goal percentage (23-of-44) ranked No. 2 on the squad. ٠
- Twice scored a season-high 11 points vs. Winthrop (12/11) & at Oklahoma (1/18). •

As a Freshman at Ohio State (2018-19 Season)

- Made his collegiate debut vs. Purdue Fort Wayne (11/11) and played in 26 games.
- Reached double-figure scoring three times, including season-highs of 16 points vs. Purdue Fort • Wayne (11/11) and at Purdue (3/2).

Trending

- Reached double figure scoring in three consecutive games (Cal State Fullerton to Stanford) for the first time in his career.
- In 33 career games in which he grabs at least 5 rebounds, his team has a 24-9 record and he is 13-2 as an Aztec when he does it.
- In the last eight games is averaging 8.8 points on 23-of-47 FG (48.9 percent) with 4.6 rebounds.
 - A career 3.2 rebound per game player, in his last 16 contests is averaging 5.1 boards and set a career-high with 12 vs. UC San Diego (12/20).
 - One of 11 Aztecs, since the start of the Dutcher/Fisher era (1999-00), to have a game with at least 11 free throw attempts in which he shot at least .900 from the line (vs. Kennesaw State - 12/12).
- In the last 13 games is shooting 53.0 percent from the floor (35-of-66) and is grabbing 4.8 rebounds and dishing out 0.8 assists.
- In 15 home games this year is averaging 8.2 points (49.4 FG%), 4.9 rebs, 1.3 assists and SDSU is 14-1, compared to 3.0 points (45.5 FG%), 2.5 rebs & 0.3 assists & his team was 28-17 in combined home games at both Ohio State and TCU.
- In nine road games this year is averaging 7.1 points on 23-of-43 field goals (53.5 percent) and 18-of-13 from the line (78.3 percent) with 5.6 rebounds and SDSU is 8-1.

FF CADEED CTATICTICS

LEDEE	<u>: CAKE</u>	<u>EK SIAIIS</u>	IICS														+ - at Ol	hio State	*- at TCU
Year	G-GS	MinAvg.	FG-FGA	Pct.	3P-3PA	Pct.	FT-FTA	Pct.	OR	DR	Reb	Avg.	PF-D	AT	TO	BS	ST	Pts	Avg.
18-19+	26-2	171-6.6	18-47	.383	0-3	.000	41-55	.745	18	27	45	1.7	27-0	6	12	6	3	77	3.0
19-20*	30-0	348-11.6	23-44	.523	0-0	.000	36-51	.706	45	41	86	2.9	75-2	3	14	12	13	82	2.7
20-21*	23-1	350-15.2	49-91	.538	0-4	.000	35-50	.700	40	50	90	3.9	48-0	6	12	3	7	133	5.8
<u>22-23</u>	28-1	496-17.7	70-145	.483	0-9	.000	68-88	.773	52	89	141	5.0	60-1	27	25	6	13	208	7.4
TOTAL	107-4	1,363-12.7	160-327	.489	0-16	.000	180-244	.738	155	207	362	3.4	210-3	42	63	27	36	500	4.7

		2022	-23	GAM	E-BY	-GAN	ie stat	ISTI	CS				
	Opponent	GS	MP	FG	3FG	FT	O-D-R	PF	TP	A	T0	S	В
	CAL STATE FULLERTON		18	4-9	0-1	3-6	1-3-4	1	11	3	1	1	0
	BRIGHAM YOUNG		29	8-16	0-2	7-11	3-3-6	3	23	0	3	1	1
	at Stanford		22	6-8	0-0	2-2	0-4-4	2	14	0	1	0	0
	vs. Ohio State		21	2-6	0-0	2-2	1-4-5	2	6	1	1	0	1
	<u>vs. Arizona</u>		15	1-7	0-0	3-4	1-2-3	2	5	1	1	3	0
t	<u>vs. Arkansas</u>		15	2-4	0-0	2-2	0-1-1	3	6	0	0	0	0
	UC IRVINE		13	0-2	0-1	0-0	1-2-3	0	0	3	0	0	0
	OCCIDENTAL		17	2-4	0-0	3-4	3-2-5	1	7	2	0	0	0
	TROY		11	1-1	0-0	2-2	1-1-2	2	4	0	2	0	0
h	vs. Saint Mary's		18	2-4	0-0	0-0	3-5-8	2	4	1	2	0	0
u	KENNESAW STATE		17	2-3	0-0	10-11	2-5-7	3	14	2	1	2	0
	UC SAN DIEGO	*	23	1-7	0-0	0-0	5-7-12	3	2	3	2	1	0
	AIR FORCE		22	2-3	0-0	2-3	3-3-6	2	6	0	2	1	1
-	at UNLV		13	0-3	0-0	0-0	2-2-4	2	0	0	0	1	0
5	at Wyoming		18	2-2	0-0	4-4	4-5-9	2	8	0	1	1	0
	NEVADA		16	4-5	0-1	1-1	1-5-6	1	9	1	0	0	0
	NEW MEXICO		23	0-2	0-0	0-0	1-2-3	3	0	2	2	0	1
	at Colorado State		13	2-3	0-0	0-3	2-4-6	3	4	2	0	1	0
d	at Air Force		19	2-5	0-0	2-2	3-4-7	2	6	1	1	0	0
	UTAH STATE		17	4-4	0-0	1-1	1-2-3	2	9	2	0	0	0
	SAN JOSE STATE		17	4-7	0-0	1-3	4-0-4	2	9	0	0	0	0
	at Nevada		20	3-4	0-0	2-2	0-5-5	3	8	1	1	0	0
	BOISE STATE		16	2-5	0-1	5-6	0-4-4	2	9	0	0	0	0
	at Utah State		21	5-9	0-1	4-4	4-6-10	1	14	1	0	0	0
	UNLV		20	2-5	0-0	2-3	1-2-3	3	6	1	2	1	1
	at Fresno State		12	1-6	0-0	4-6	3-2-5	2	6	0	1	0	0
	COLORADO STATE		21	4-8	0-1	6-6	2-4-6	1	14	0	1	0	0
	at New Mexico		9	2-3	0-1	0-0	0-0-0	5	4	0	0	0	1
e	at Boise State												

WYOMING

2022	-23 Season		Career	SDSU/TCU/OSU
Category	Games	SDSU W/L	Games	W/L
Double-Figure Scoring	6	6-0	14	10-4
15-Point Games	1	1-0	4	2-2
Led TEAM in Scoring	3	3-0	7	5-2
Led TEAM in Rebounding	7	5-2	13	7-6
Led TEAM in Assists	0	0-0	0	0-0
Multiple Blocked Shots	0	0-0	4	4-0
Multiple Steals	2	1-1	6	5-1
One Turnover or Less	21	18-3	90	52-38

Consecutive Games	Current	Long
Consecutive Games Played	51	51*
Without Fouling Out	59	59*
Scoring A Point	11	22
One Turnover or Less	3	23
* Donotos an astivo stroak		



Point

Season	3 vs. Occidental (12/2/22)
	3 vs. Cal State Fullerton (11/7/22)
Career	6 vs. Wyoming (1/30/21)

Rebounds

2 vs. Occidental (12/2/22) Season 2 vs. Occidental (12/2/22) Career 2 at Air Force (1/24/21)

Assists Season

Career

Field Goals

1 vs. Occidental (12/2/22) Season 1 vs. Cal State Fullerton (11/7/22) Career 2 vs. Wyoming (1/30/21) 2 at Air Force (1/24/21)

Field Goals Attempted

2 vs. Occidental (12/2/22) Career 3 vs. Long Beach State (11/30/21) 3 at Air Force (1/24/21)

Three-Point Field Goals

Season	1 vs. Occidental (12/2/22)
	1 vs. Cal State Fullerton (11/7/22)
Career	1 vs. Occidental (12/2/22)
	1 vs. Cal State Fullerton (11/7/22)

Three-Point FG Attempted

2 vs. Occidental (12/2/22)
2 vs. Occidental (12/2/22)
2 vs. Long Beach State (11/30/21)

Free Throws Season

Career 2 vs. Wyoming (1/30/21)

Free Throws Attempted

beason	
Career	2 vs. Wyoming (1/30/21)
	2 at Air Force (1/24/21)

Steals

easor Career 1 vs. Long Beach State (11/30/21) 1 vs. Georgetown (11/25/21)

Blocked Shots

euson			
Career	1 vs.	UNLV	(1/24/22

Minutes Played

Season	5:08 vs. Occidental (12/2/22)
Career	5:08 vs. Occidental (12/2/22)



14 • CADE ALGER (AL-ier)

FORWARD \bullet 6-9 \bullet 195 \bullet JUNIOR - SQ OAKDALE, CALIF. (RIPON CHRISTIAN HIGH/SEATTLE U)

SDSU Record: 19-1 (.950) MW Record: 11-0 (1.000)

Quick Hits

- A non-scholarship player who has appeared in 20 games in his three seasons as an Aztec. • His .833 field goal percentage (5-of-6), without minimums applied, was the highest on the squad
- in 2020-21.

As a Junior (2022-23 Season)

- Knocked down his first career 3-pointer vs. Cal State Fullerton (11/7).
- Scored his second career 3-pointer vs. Occidental, and hauled in 2 rebounds vs. Occidental (12/2).

As a Sophomore (2021-22 Season)

- Appeared in seven games and played a total of 15 minutes, all of the bench.
- Sank 2-of-8 field goal attempts.
- Set single-season bests with a block vs. UNLV (1/24) and two steals, one each vs. Georgetown (11/25) and Long Beach State (11/30).
- Attempted the first three 3-pointers of his career, including a single-game high two vs. Long Beach State.

As a Redshirt Freshman (2020-21 Season)

- Made his collegiate debut vs. UC Irvine (11/27).
- Saw a season-high 3:44 of action vs. St. Katherine (12/2).
- Recorded his first collegiate points at Air Force (1/22).
- Scored four points and grabbed the first two rebounds of his career at Air Force (1/24). •
- Went 2-of-2 from the floor & the line against Wyoming (1/30) to set a career-high w/ 6 pts.
- Scored in back-to-back games (at Air Force 1/22 & 1/24) for the first time in his college career. . .
- Five consecutive appearances (Jan. 22 at Air Force-to-Feb. 8 vs. San Jose State) are a career-high.

As a Freshman at Seattle U (2019-20 Season)

Utilized his redshirt season.

High School

- A graduate of Ripon (Calif.) Christian High School.
- As a senior averaged 18.0 points, 13.2 rebounds and 3.0 assists (according to MaxPreps.com) and finished his career with more than 1,000 points.
- Led his team to a 20-11 record, 10-2 in Trans Valley League (TVL) play, and a berth in the CIF state • tournament in 2018-19 and a two-time first-team All-TVL selection.
- In his senior year (2018-19) was named a first-team Front Row Preps All-Region and CalHiSports. com All-State performer as well as D5 Scholar Athlete of the Year.
- As a junior, led team to the CIF Sac-Joaquin Division 6 Section championship, was named Modesto Bee All-District Team and earned the CIF Sac-Joaquin Sportsmanship Award.
- Named team MVP as a sophomore and senior.

2022-23 GAME-BY-GAME STATISTICS FG 3FG FT O-D-R PF TP A TO S Opponent CAL STATE FULLERTON MP GS 2 1-1 1-1 0-0 0-0-0 0 3 0 0 0 BRIGHAM YOUNG DNP at Stanford DNP vs. Ohio State INI vs. Arizona INJ vs. Arkansas INJ UC IRVINE IN. OCCIDENTAL 1-2 1-2 0-0 0-2-2 1 3 0 0 0 5 TROY DNP vs. Saint Mary's DNF **KENNESAW STATE** 4 0-1 0-1 0-0 0-0-0 0 0 0 0 0 UC SAN DIEGO DNP AIR FORCE DNF at UNLV DNP DNT at Wyoming NEVADA DNP NEW MEXICO DNP at Colorado State DNP at Air Force UTAH STATE DNP DNF SAN JOSE STATE 0-0 0-0 0-0 0-0-0 0 0 0 0 0 <u>at Nevada</u> BOISE STATE DNP 1 0-0 0-0 0-0 0-0-0 0 0 0 0 0 at Utah State DNP UNLV DNP at Fresno State DNP COLORADO STATE DNP DNF at New Mexico at Boise State

2020-21

Academic All-Mountain West

MISCELLANEOUS STATS/SAN DIEGO STATE RECORD

WYOMING

2022-	23 Season		Career	
Category	Games	SDSU W/L	Games	SDSU W/L
Double-Figure Scoring	0	0-0	0	0-0
15-Point Games	0	0-0	0	0-0
Led SDSU in Scoring	0	0-0	0	0-0
Led SDSU in Rebounding	0	0-0	0	0-0
Led SDSU in Assists	0	0-0	0	0-0
Multiple Three-Pointers	0	0-0	0	0-0
One Turnover or Less	5	5-0	20	19-1

Consecutive Games	Current	Long
Consecutive Games Played	-	5
Without Fouling Out	20	20*
Scoring A Point	-	3
At Least One Three-Pointer	-	2
One Turnover or Less	20	20*

ALGER CAREER STATISTICS Avg. Avg. G-GS FG-FGA Pct. 3P-3PA Pct. FT-FTA Pct. OR DR PF-D TO BS Pts Year Min.-Avg. Reb ΔT ST 20-21 8-0 17-2.1 .833 0-0 .000 2 0 0.3 0 13 5-6 3-5 .600 2 1-0 1 0 0 1.6 21-22 7-0 15-21 2-8 .250 0-3 .000 0-0 .000 0 2 2 0.3 1-0 0 1 1 2 4 0.6 22-23 5-0 13-2.6 .500 .500 0-0 .000 1-0 2-4 2-4 0 2 0.4 0 0 0 1.2 2 0 6 TOTAL 20-0 45-2.3 9-18 .500 2-7 .286 3-5 .600 2 4 0.3 3-0 ٥ 2 1 2 23 1.2

Points

Season	27 vs. Air Force (12/28/22)
Career	30 at Wyoming (2/28/22)

Rebounds

10 vs. Nevada (1/10/23) Season 10 - 5x; last: vs. Nevada (1/10/23) Career

Assists

8 vs. Occidental (12/2/22) Season 8 vs. Occidental (12/2/22) Career

Field Goals

9 vs. Air Force (12/28/22) Season 9 vs. Arkansas (11/23/22) Caree 10 - 4x; last: at Wyoming (2/28/22)

Field Goals Attempted

20 vs. Arkansas (11/23/22) Season 21 vs. Arizona State (12/3/20)* Career

Three-Point Field Goals

6 vs. Air Force (12/28/22) Season Career 6 vs. Air Force (12/28/22)

Three-Point FG Attempted

10 at UNIV (12/31/22) Season Career 10 at UNLV (12/31/22)

Free Throws

Season 6 at UNLV (12/31/22 2) Career 11 - 2x; last: at Nevada (3/5/22)

Free Throws Attempted

Season	8 at UNLV (12/31/22
Career	12 at Nevada (3/5/22)

Steals

Season	3 - 4x; last at Fresno State
Career	4 vs. Colorado (3/13/19)*

Blocked Shots

Season	2 vs. UC San Diego (12/20/22)
Career	2 - 3x; last: vs. UC San Diego (12/20/22)

Minutes Played

35:29 - 2x; last: at UNLV (12/31/22) Season Career 42 vs. Washington (2/27/20)* *-at California

IN THE SDSU RECORD BOOK

CAREER

Free Throw Percentage No. 12 - .7828

SINGLE SEASON

Field Goal Attempts No. 14 - 425 (2021-22)

Points No. 15 - 542 (2021-22)

Points, Rebounds & Assists No. 18 - 801 (2021-22)

Field Goals

No. 21 - 186 (2021-22) **3-Point Field Goals**

No. 21 - 57 (2021-22)

3-Point Field Goal Percentage

No. 21 - .401 (2021-22)

NDADIEV CADEED CTATICTICS

BKA	DLEY (/	<u>AKEEK SI</u>	AIISTICS													*-	at Califor	nia	
Year	G-GS	MinAvg.	FG-FGA	Pct.	3P-3PA	Pct.	FT-FTA	Pct.	OR	DR	Reb	Avg.	PF-D	AT	TO	BS	ST	Pts	Avg.
18-19*	31-19	879-28.0	109-264	.412	50-106	.472	69-87	.763	28	84	112	3.4	84-3	63	58	11	27	337	10.4
19-20*	32-30	1062-33.2	181-414	.437	66-172	.384	131-151	.868	22	136	158	4.9	89-3	49	75	7	15	559	17.5
20-21*	22-19	665-30.2	130-286	.455	40-110	.364	96-117	.821	23	79	102	4.6	59-2	37	61	4	8	396	18.0
21-22	32-32	1007-31.5	186-425	.438	57-142	.401	113-145	.779	28	146	174	5.4	74-0	84	85	7	33	542	16.9
<u>22-23</u>	28-28	747-26.7	129-313	.412	45-121	.372	60-76	.789	20	89	109	3.9	44-1	64	42	7	20	363	13.0
TOTAL	145-128	4,364-30.1	734-1,701	.432	258-651	.396	468-575	.814	121	534	655	4.5	350-9	298	321	36	103	2,194	15.1



No. 11 active scorer in nation (2,194 career points).

from the bonus distance (minimum 142 shot attempts).

at least 25 points without a turnover since at least 1996-97.

Has reached double digit points in 12 of the last 14 games.

field goal percentage, No. 12 in defensive rebounding, No. 14 in rebounding

NCAA Rankings (top-100): No. 66 in points per game, No. 78 in free throws

points, No. 124 in free throws, No. 129 in field goals, No. 132 in free throw attempts One of three Aztecs to start all 32 games and played at least 30 minutes in 23 contests.

Two-time Mountain West Player of the Week (Jan. 2 & Feb. 13) this season.

line, and grab 4.6 rebounds per game.

line with a minimum of four attempts.

As a Senior (2022-23 Season) MW Rankings: No. 18 in scoring

As a Senior (2021-22 Season)

in 2022-23 with those stats.

in 3-point field goal percentage

As a Junior at California (2020-21 Season)

As a Sophomore at California (2019-20 Season)

in minutes, No. 10 in 3-point field goal percentage

As a Freshman at California (2018-19 Season)

(2/28).

MATT BRADLEY

GUARD • 6-4 • 220 • SENIOR - 1L SAN BERNARDINO, CALIF. (WASATCH ACADEMY (UTAH)/CALIFORNIA)

SDSU Record: 46-14 (.767) MW Record: 27-6 (.818)

Is utilizing the extra year of eligibility offered by the NCAA due to the COVID-19 pandemic.

In 2021-22, was one of nine in the nation and the second Aztec, since the start of the 1996-97

season, to shoot at least 43.8 percent from the field (minimum 425 shots attempts), 40.1 percent

In 2020-21, was one of just five players in Division I to average 18.0 points per game, while

shooting at least .455 from the field, .364 from the bonus distance, a minimum of .821 from the

• Was 4-of-4 FTs vs. Cal State Fullerton (11/7), the 23rd time in his career he was perfect from the

Totaled a season-beset 27 points vs. Air Force (12/28) & became 1-of-8 Aztecs to have a game w/

MW Rankings: No. 6 in free throw percentage, No. 8 in 3-point field goals, No. 9 in scoring, No. 11 in

NCAA Rankings (top-150): No. 104 in points per game, No. 105 in field goal attempts, No. 107 in

Became the 37th Aztec to score at least 30 points in a game when he totaled 30 at Wyoming

Led the team in scoring 18 times (14-4), in assists 13 times (8-5) & rebounds nine times (7-2).

One of six players in the nation to average 16.9 points and 5.4 rebounds, while shooting 43.8 percent from the floor. 40.1 percent from the bonus distance. 77.9 percent from the line.

One of two players in the nation, who in a minimum of 15 home games, averaged 18.2 points while shooting at least 48.2 percent from the floor (with a minimum of 195 shot attempts) and

46.4 percent (on a minimum of 69 3-point attempts)... and is the only Division I player returning

Pac-12 Rankings: No. 3 in scoring, No. 8 in free throw percentage, No. 9 in 3-point field goals, No. 24

Pac-12 Rankings: No. 2 in free throw percentage, No. 5 in scoring, No. 7 in 3-point field goals, No. 8

NCAA Rankings (top-100): No. 81 in points, No. 84 in free throws, No. 98 in points per game

Pac-12 Rankings: No. 1 in 3-point field goal percentage, No. 10 in free throw percentage

Second-Team NABC All-District 17 Mountain West Newcomer of the Year (coaches & media), First-Team All-MW (coaches) Second-Team All-MW (media), MW All-Tournament Team, Two-Time MW Player of the Week ESPN National Player of the Week (March 7), NCAA March Madness Player of the Week (Match 7)

2021-22

		2022	-23	GAM	E-BY-	GAN	ie stat	ISTI	CS				
	Opponent	GS	MP	FG	3FG	FT	O-D-R	PF	TP	A	TO	s	B
	CAL STATE FULLERTON	*	23	2-7	0-2	4-4	2-2-4	2	8	2	1	1	0
	BRIGHAM YOUNG	*	29	3-16	0-1	0-0	1-3-4	2	6	2	0	0	0
ŀ.	at Stanford	*	22	3-10	1-5	0-0	0-5-5	4	7	0	2	0	1
	vs. Ohio State	*	18	6-11	4-6	2-2	1-0-1	5	18	1	2	0	0
	vs. Arizona	*	22	1-8	0-2	3-4	0-3-3	2	5	0	2	0	0
;	vs. Arkansas	*	35	9-20	1-7	4-5	0-7-7	1	23	1	1	3	0
;	UC IRVINE	*	24	5-12	1-3	3-4	2-4-6	1	14	2	4	1	0
	OCCIDENTAL	*	24	3-4	3-4	0-0	0-4-4	0	9	8	1	1	0
	TROY	*	30	7-10	1-3	4-4	1-3-4	1	19	2	2	0	0
	vs. Saint Mary's	*	30	4-13	0-4	5-5	1-4-5	2	13	0	3	0	0
	KENNESAW STATE	*	22	2-7	0-3	0-0	0-2-2	1	4	4	3	1	0
	UC SAN DIEGO	*	23	2-4	1-3	0-0	0-6-6	0	5	1	2	1	2
	AIR FORCE	*	31	9-12	6-7	3-5	1-2-3	1	27	1	0	1	0
	<u>at UNLV</u>	*	35	6-14	5-10	6-8	0-4-4	2	23	1	4	3	0
)	at Wyoming	*	31	7-13	2-4	2-3	1-1-2	0	18	3	1	0	0
	NEVADA	*	27	5-14	2-6	5-7	2-8-10	2	17	2	1	0	1
,	NEW MEXICO	*	31	5-16	2-5	2-3	1-3-4	4	14	5	3	0	0
	at Colorado State	*	30	4-14	1-4	5-6	2-2-4	2	14	7	1	0	0
	at Air Force	*	30	5-11	1-4	2-2	1-6-7	0	13	1	1	0	0
	UTAH STATE	*	21	2-10	0-3	0-0	0-1-1	2	4	3	0	1	0
	SAN JOSE STATE	*	22	5-13	1-2	3-3	0-0-0	1	14	2	0	0	0
	<u>at Nevada</u>	*	27	6-14	3-8	1-1	1-2-3	1	16	2	0	0	0
	BOISE STATE	*	25	1-6	0-4	1-2	0-0-0	2	3	0	1	0	0
1	<u>at Utah State</u>	*	26	7-10	2-2	2-4	1-5-6	2	18	1	2	3	0
	UNLV	*	25	6-8	3-5	2-2	0-4-4	3	17	2	1	1	1
	at Fresno State	*	29	4-12	2-3	0-1	1-2-3	1	10	3	2	3	1
1	COLORADO STATE	*	24	5-9	2-5	1-1	1-1-2	0	13	1	1	0	1
	at New Mexico	*	30	5-15	1-4	0-0	0-5-5	0	11	7	1	0	0
	at Boise State												
	WYOMING												

MISCELLANEOUS STATS/CAL & SAN DIEGO STATE RECORD

2022-:	23 Season		Career	
Category	Games	SDSU W/L	Games	SDSU/Cal W/L
Double-Figure Scoring	19	15-4	116	60-56
15-Point Games	10	8-2	72	40-32
Double-Figure Rebounds	1	1-0	5	3-2
Double Doubles	1	1-0	5	3-2
Led TEAM in Scoring	12	8-4	74	37-37
Led TEAM in Rebounding	3	2-1	23	13-10
Led TEAM in Assists	7	6-1	37	23-14
Multiple Three-Pointers	12	10-2	77	41-36
Multiple Assists	15	13-2	81	47-34
Multiple Steals	4	3-1	21	12-9
One Turnover or Less	16	14-2	54	29-25

Consecutive Games	Current	Long
Consecutive Games Played	72	72*
Without Fouling Out	24	35
Scoring A Point	126	126*
At Least One Three-Pointer	5	20
* Demotes an active stand		

Trending

- The only active player in Division I, whose first collegiate season was in 2018-19, who has at least 2,194 points, 650 rebounds and has shot at least .430 from both the field and at least .395 from 3-point range.
- As an Aztec, when he shoots at least .400 from the floor, overall SDSU is 28-4 and when he does it at home. SDSU is 19-0.
- His 81 points in three games from Feb. 4-9, 2022 are the most in a three-game stretch for an Aztec since Jamaal Franklin scored 84 from Feb. 25-to-March 3, 2012. •
- Is one of two active players, who began their career in 2018-19, with 2,194 career points, 655 rebounds and 295 assists (also: Taevion Kinsey of Marshall). •
- In 33 career MW games averages 17.2 points on 45.2 percent shooting, including 46.0 percent from distance w/ 4.7 rebs, & 2.7 assists.
- In MW road games this season is averaging 16.0 points on 42.7 percent shooting, incl. 43.6 from distance and 72.0 percent from the charity stripe
- In 41 games as an Aztec in which he has dished out multiple assists, SDSU is 31-10 & in MW games when he does it, SDSU is 17-5. •

Quick Hits

SEASON HIGHS

Points 8 vs. Occidental (12/2/22) Season Rebounds

1 vs. UC San Diego (12/20/22) Season 1 vs. Occidental (12/2/22)

Assists 6 vs. Occidental (12/2/22) Season

Field Goals 3 vs. Kennesaw State (12/12/22) Season 3 vs. Occidental (12/2/22)

Field Goals Attempted 9 vs. Occidental (12/2/22) Season

Three-Point Field Goals

2 vs. Occidental (12/2/22) Season

Three-Point FG Attempted 7 vs. Occidental (12/2/22) Season

Free Throws 1 vs. Kennesaw State (12/12/22) Season

Free Throws Attempted 2 vs. Kennesaw State (12/12/22) Season

Steals

1 vs. Kennesaw State (12/12/22) Season 1 vs. Occidental (12/2/22)

Blocked Shots Season

Minutes Played Season 19:35 vs. Occidental (12/2/22)



SDSU Record: 4-0 (1.000) MW Record: 0-0

21 • MILES BYRD

Quick Hits

 A four-star prospect according to 247Sports.com who was rated, at the time of his signing, the No. 89 recruit nationally, the No. 20 shooting guard and No. 10 overall in California.

As a Freshman (2022-23)

- Collegiate debut came vs Cal State Fullerton (11/7) where he knocked down his first FG attempt. Scored a season-high eight points, incl. a season-best two 3-pointers, and dished out a sea-• son-high six assists vs. Occidental (12/2).
- Was 3-of-3 vs. Kennesaw State (12/12), the second game, out of three appearances, where he is perfect from the floor (also: vs. Cal State Fullerton).
- Appeared in back-to-back games (vs. Kennesaw State & UC San Diego) for the first time in his college career.

High School

- A 2022 graduate of Lincoln High School in Stockton, California.
- A four-star prospect according to 247Sports.com who was rated, at the time of his signing, the No. • 89 recruit nationally, the No. 20 shooting guard and No. 10 overall in California.
- In his senior campaign he averaged 17.2 points, 5.2 rebounds, 3.3 assists, 2.8 steals and 1.2 • blocks according to MaxPreps.
- As a senior was a McDonald's All-American nominee, named first team All-Northern California by MaxPreps, first-team all-state by CalHiSports and the SacHiSports Winter Player of the Year, TCAL co-Most Valuable Player of the Year.
- In three varsity seasons, according to MaxPreps, his teams went 58-11, including 26-4 in Tri-City • Athletic League (TCAL) action and, as a senior, won the TCAL title for the first time since 2018 and its first playoff game since 2013.
- He led the program to the state playoffs for the first time since 1982. •
- In the classroom, earned inclusion on the West team of the All-Academic All-America Game as a senior and was an honor roll designee in six of his eight high school semesters
- In a shortened junior campaign, due to COVID, he averaged 16.8 points, 6.8 rebounds 3.5 . assists, 3.5 steals and 2.2 blocks
- Chose San Diego State over the likes of Villanova, Washington, Minnesota, Saint Mary's, and . Colorado State amona others.

Trending

 In his last three appearances, is averaging 12.3 minutes, 5.0 points on 6-of-12 shooting (50.0 percent) and is dishing out 2.0 assists.

2022-23 GAME-BY-GAME STATISTICS Opponent CAL STATE FULLERTON FG 3FG FT O-D-R PF TP A TO S GS MP 1-1 0-0 0-0 0-0-0 0 2 0 0 0 3 DNP BRIGHAM YOUNG at Stanford DNF <u>vs. Ohio State</u> IN. vs. Arizona INI INJ vs. Arkansas UC IRVINE IN OCCIDENTAL 20 3-9 2-7 0-0 0-1-1 0 8 6 3 TROY DNP vs. Saint Mary's DNP KENNESAW STATE 11 3-3 0-0 1-2 0-0-0 2 7 0 0 1 UC SAN DIEGO 0-0 0-0 0-0 0-1-1 0 0 1 0 INJ AIR FORCE <u>at UNLV</u> DNP at Wyoming DNP NEVADA DNP NEW MEXICO DNP at Colorado State DNP at Air Force INJ UTAH STATE DNP SAN JOSE STATE DNP <u>at Nevada</u> DNP BOISE STATE DNP at Utah State DNP UNLV DNF at Fresno State DNP COLORADO STATE DNP at New Mexico DNP at Boise State WYOMING

MISCELLANEOUS STATS/SAN DIEGO STATE RECORD

2022-5	23 Season		Career	
Category	Games	SDSU W/L	Games	SDSU W/L
Double-Figure Scoring	0	0-0	0	0-0
15-Point Games	0	0-0	0	0-0
Led SDSU in Scoring	0	0-0	0	0-0
Led SDSU in Rebounding	0	0-0	0	0-0
Led SDSU in Assists	0	0-0	0	0-0
Multiple Three-Pointers	1	1-0	1	1-0
One Turnover or Less	3	3-0	3	3-0

Consecutive Games	Current	Long
Consecutive Games Played	-	2*
Without Fouling Out	4	4*
Scoring A Point	-	3
At Least One Three-Pointer	-	1
One Turnover or Less	2	2*
* - Denotes an active streak		

BYRD) CARE	ER STATIS	TICS																
Year	G-GS	MinAvg.	FG-FGA	Pct.	3P-3PA	Pct.	FT-FTA	Pct.	OR	DR	Reb	Avg.	PF-D	AT	TO	BS	ST	Pts	Avg.
22-23	4-0	40-10.0	7-13	.538	2-7	.286	1-2	.500	0	2	2	0.5	3-0	6	4	0	2	17	4.3

SEASON HIGHS

D	_	•	 F

Season 6 vs. Kennesaw State (12/12/22)

Rebounds Season 8 vs. Occidental (12/2/22)

Jousoff O VS

Assists Season 3 vs. Kennesaw State (12/12/22) 3 vs. Occidental (12/2/22)

Field Goals

Season 2 vs. Kennesaw State (12/12/22) 2 vs. Occidental (12/2/22)

Field Goals Attempted

Season 5 vs. Kennesaw State (12/12/22) 5 vs. Occidental (12/2/22)

Three-Point Field Goals Season 2 vs. Kennesaw State (12/12/22)

Three-Point FG Attempted Season 4 vs. Kennesaw State (12/12/22)

Free Throws

Season 2 vs. UC San Diego (12/20/22)

Free Throws Attempted

Season 2 vs. UC San Diego (12/20/22) 2 vs. Occidental (12/2/22)

Steals

Season 1 vs. Colorado State (2/21/23)

Blocked Shots

Season 1 vs. Occidental (12/2/22)

Minutes Played Season 24:58 vs. Occidental (12/2/22)



SDSU Record: 11-2 (.846)



 Quick Hits

 • A four-star prospect by 247Sports.com who was ranked No. 115 at his position nationally and No. 23 at power forward and No. 8 in Arizona.

<u>As a Freshman (2022-23)</u>

- Made his collegiate debut vs. Cal State Fullerton (11/7) playing nine minutes.
 Scored his first collegiate points vs. Occidental (12/2), also hauled in a game-best eight rebounds
- Scored his first collegiate points vs. Uccidental (12/2), also hauled in a game-best eight rebound and recorded three assists.
- In hitting his first two 3-ptrs of the year, set a season-best w/ 6 points vs. Kennesaw State (12/12).

<u>High School</u>

- A 2022 graduate of Sunnyslope High School in Phoenix, Arizona.
- As a senior, averaged 22.3 points, 8.4 rebounds, and 2.4 assists per game according to MaxPreps and had 11 double doubles.
- Physically is ready to play immediately and can score from all three levels.
- In three seasons at Sunnyslope, according to MaxPreps, his teams went 69-10, including 23-3 in league play & never finished worse than second place and won the 2021 6A state championship and 2021-22 6A Southwest title finishing ranked No. 6 in the state.
- The Arizona Republic honored him with inclusion on its All-Arizona team following both his junior and senior campaigns.
- Chose San Diego State over the likes of Miami, Notre Dame, South Carolina, St. John's and Virginia, and multiple teams in the Mountain West.

<u>Trending</u>

- Appeared four consecutive games, from Kennesaw State to at UNLV, the longest such streak of his career.
- In the games against Kennesaw State & UC San Diego, averaged 4.0 points on 33.3 percent shooting (2-of-6) from the floor, 40.0 percent (2-of-5) from the bonus distance, with 1.5 rebounds and 2.0 assists.

25 • ELIJAH SAUNDERS

FORWARD • 6-8 • 240 • FRESHMAN - HS Phoenix, Ariz. (Sunnyslope High)

2022-23 GAME-BY-GAME STATISTICS

Opponent	GS	MP	FG	3FG	FT	O-D-R	PF	TP	A	T0	S	B
CAL STATE FULLERTON		9	0-2	0-2	0-0	0-0-0	1	0	0	1	0	0
BRIGHAM YOUNG		DNP										
at Stanford		DNP										
vs. Ohio State		DNP										
vs. Arizona		4	0-2	0-1	0-0	0-0-0	1	0	0	0	0	0
vs. Arkansas		DNP										
UC IRVINE		DNP										
OCCIDENTAL		25	2-5	0-1	0-2	3-5-8	0	4	3	2	0	1
TROY		3	0-0	0-0	0-0	0-1-1	0	0	0	1	0	0
vs. Saint Mary's		DNP										
KENNESAW STATE		15	2-5	2-4	0-1	1-2-3	0	6	3	1	0	0
UC SAN DIEGO		10	0-1	0-1	2-2	0-0-0	0	2	1	1	0	0
AIR FORCE		6	0-0	0-0	0-0	0-1-1	0	0	0	0	0	0
at UNLV		3	0-0	0-0	0-0	0-0-0	0	0	0	1	0	0
at Wyoming		DNP										
NEVADA		DNP										
NEW MEXICO		4	0-0	0-0	0-0	0-2-2	0	0	1	0	0	0
at Colorado State		DNP										
at Air Force		DNP										
UTAH STATE		DNP										_
SAN JOSE STATE		2	0-1	0-1	0-1	0-0-0	0	0	0	0	0	0
at Nevada		DNP										
BOISE STATE		2	1-2	0-1	0-0	0-1-1	1	2	0	0	0	0
at Utah State		DNP										
UNLV		3	0-0	0-0	0-0	0-0-0	0	0	0	0	0	0
at Fresno State		DNP										_
COLORADO STATE		2	0-0	0-0	0-0	1-0-1	0	0	0	0	1	0
at New Mexico		DNP										_
at Boise State												_
WYOMING												_
												_

MISCELLANEOUS STATS/SAN DIEGO STATE RECORD

2022	-23 Season		Career	
Category	Games	SDSU W/L	Games	SDSU W/L
Double-Figure Scoring	0	0-0	0	0-0
15-Point Games	0	0-0	0	0-0
Led SDSU in Scoring	0	0-0	0	0-0
Led SDSU in Rebounding	1	1-0	1	1-0
Led SDSU in Assists	0	0-0	0	0-0
Multiple Three-Pointers	1	1-0	1	1-0
One Turnover or Less	12	10-2	12	10-2

Consecutive Games	Current	Long
Consecutive Games Played	-	4
Without Fouling Out	13	13*
Scoring A Point	-	2
At Least One Three-Pointer	-	1
One Turnover or Less	10	10*
* - Denotes an active streak		

SAUNDERS CAREER STATISTICS G-GS Min.-Avg. FG-FGA Pct. 3P-3PA Pct. FT-FTA OR DR PF-D TO BS Pts Avg. Year Pct. Reb Avg. AT ST 22-23 13-0 88-6.8 5-18 .278 2-11 .182 2-6 .333 5 12 17 1.3 3-0 8 7 1 1 14 1.1

Points	
Season	18 י
~	

19 vs. UC San Diego (12/22/21) Career Rebounds 11 vs. UNLV (2/11/23) Season 11 at IINIV (12/31/22

s. UC Irvine (11/29/22)

Career	15	at /	Arizona	State (12/1	0/20)
Assists						

2 - 4x: last: at Fresno State (2/15/23) Season 4 vs. San José State (3/2/19) Career

Field Goals

7 vs. UC Irvine (11/29/22) Season 9 vs. UC San Diego (12/22/21) Career

Field Goals Attempted

11 vs. UC Irvine (11/29/22) Season 14 at UNLV (1/1/22) Career

Three-Point Field Goals

Season	1 vs. UC San Diego (12/20/22)
Career	1 - 2x, last: vs. UC San Diego (12/20/22)

Three-Point FG Attempted

1 vs. UC San Diego (12/20/22) Season Career 2 at Arizona State (12/10/20)

Free Throws

9 vs. Boise State (2/3/23) Season 9 vs. Boise State (2/3/23) Career

Free Throws Attempted

Season	12 vs. Boise State (2/3/23)
Career	12 vs. Boise State (2/3/23)
	12 at Brigham Young (11/12/21)

Steals

Season	4 vs. Brigham Young (11/11/22)
Career	5 vs. New Mexico (1/31/22)

Blocked Shots

Season	4 at Fresno State (2/15/23)
	4 vs. Ohio State (11/21/22)
Career	6 vs. Saint Mary's (12/22/20)

Minutes Played

30:38 vs. Troy (12/5/22) Season Career 34:12 vs. Utah State (2/15/22)

IN THE SDSU RECORD BOOK

CAREER

Blocked Shots No. 2 - 214 **Field Goal Percentage** No. 8 - .5435 Rebounds No. 3 - 834 Victories No. 5 - 103 **Conference Victories** No. 4 - 54 Starts No. 4 - 119 Games No. 4 - 135

Minutes

No. 20 - 2.888

SINGLE SEASON

Blocked Shots

No. 6 - 71 (2021-22)

MENSAH CAREER STAT	ISTICS
---------------------------	--------

IVIEN		<u>akeek jia</u>																	
Year	G-GS	MinAvg.	FG-FGA	Pct.	3P-3PA	Pct.	FT-FTA	Pct.	OR	DR	Reb	Avg.	PF-D	AT	TO	BS	ST	Pts	Avg.
18-19	34-20	642-18.9	72-133	.541	0-0	.000	46-65	.708	80	107	187	5.5	94-4	20	22	39	9	190	5.6
19-20	13-13	263-20.2	37-60	.617	0-0	.000	16-25	.640	27	62	89	6.8	30-0	4	14	22	10	90	6.9
20-21	28-27	600-21.4	88-152	.579	0-3	.000	51-85	.600	56	114	170	6.1	75-2	16	32	39	16	227	8.1
21-22	32-32	791-24.7	92-191	.482	1-4	.250	40-75	.533	76	145	221	6.9	89-4	20	40	71	27	225	7.0
<u>22-23</u>	28-27	591-21.1	73-130	.562	1-1	1.000	45-66	.682	60	107	167	6.0	59-3	14	30	43	22	192	6.9
TOTAL	135-119	2,888-21.4	362-666	.544	2-8	.250	198-316	.627	299	535	834	6.2	347-13	74	138	214	84	924	6.8

Has shot at least 50.0 percent in 20-of-28 games this season & for his career, when he shoots at least 40.0 percent, SDSU is 76-22.

His 1.589 blocks per game rank fourth in program history, ahead of the likes of SDSU HoF player Michael Cage (1.053/game).



NATHAN MENSAH (MFN-suh)

FORWARD • 6-10 • 230 • SENIOR - 4L LABADI, ACCRA, GHANA (FINDLEY PREP (NEV.))

2021-22 Mountain West Defensive Player of the Year. Mountain West All-Defensive Team. Third-Team All-Mountain West 2020-21

Opponent CAL STATE FULLERTON

BRIGHAM YOUNG

at Stanford

vs. Ohio State

vs. Arizona

vs. Arkansas

UC IRVINE

OCCIDENTAL

vs. Saint Mary's

UC SAN DIEGO

AIR FORCE

at Wyoming

NEW MEXICO

at Utah State

at Fresno State

at New Mexico

at Boise State

WYOMING

COLORADO STATE

UNLV

at UNLV

NEVADA

KENNESAW STATE

TROY

SDSU Record: 103-32 (.763) MW Record: 54-16 (.771)

HM All-Mountain West, MW All-Defensive Team, Dr. Jim Malik Academic Achievement Award Aztec Scholar-Athlete

MP

23

28

22 1-2 0-0 0-1

23

24 3-3 0-0 3-4

11

31

18

19

17 2-7 1-1 1-2

26

18

4-6

1-3 0-0 0-0

1-2

0-5

3-6 0-0 1-1

4-4 21

29 3-4 0-0 2-2

4-4 0-0 9-12

3-5 0-0 2-6

3-4 0-0 0-0

0-0 0-0

20 0-1 0-0 0-0

26 7-11 0-0 4-6

9 2-4 0-0 0-0

3-5 0-0 1-2

2-4 0-0 0-0

2-4 0-0 2-2

18 1-4 0-0 0-0 2-5-7

0-0 0-0

0-0 3-4 4-7-11

2022-23 GAME-BY-GAME STATISTICS

FG 3FG FT O-D-R

5-6 0-0 0-0 1-5-6

0-0 0-0

0-0 6-8 4-6-10

1-5-6

2-3-5

3-4-7

1-3-4

1-5-6

1-1-2

4-5-9

2-2-4

1-8-9

0-3-3

2-1-3

2-3-5

1-4-5

1-5-6

7-4-11

2-6-8

1-2-3

3-3-6

1-2-3

PF TP

10

14

18 0

> 4 0

A TO S

0 0

0 1 0

0 0

0 2 0

0 0 0

0 2

0 0

0 0 1

2 1 0

4 0 1 0

10

8

4 ۵ ٥

17 0 1 0

0

11 0 0

8

6 0 1

4

1 0

٥

0

0

0 0 1

0

4

0

Quick Hits

- Utilizing the extra year of eligibility offered by the NCAA due to the COVID-19 pandemic. At Colorado State (1/18/23) became the second player in program history to achieve 800 points,
- 700 rebounds and 200 blocked shots (also: Leonard Allen 1982-85) in his career. One of three active Division I players who are 6-10 or taller who have amassed at least 924 points, 830 rebounds, 210 blocks and hit two 3-pointers & the only one playing for the school where he started his college career.
- No. 10 active shot blocker in Division I (214 career blocks) No 2 in SDSU history.

As a Senior (2022-23 Season)

<u>MW Rankings:</u> No. 2 in blocks, No. 5 in offensive rebounds, No. 8 in rebounds NCAA Rankings: No. 60 in blocks per game, No. 61 in blocks

- Totaled 10 points, on 5-of-6 from the floor, and grabbed 6 rebounds vs. Cal State Fullerton (11/7). 14-point, 10 rebound double double vs. Brigham Young (11/11) is his first of the campaign and .
- seventh of his career. Posted a season-high 18 points off of 7-11 (63.6%) shooting from the floor in the win over UC Irvine (11/29).
- Knocked down his first 3-point attempts on the year, vs. UC San Diego (12/20). .
- Recorded his second double double of the year w/ 11 pts. & 11 rebs. vs. UNLV (2/11)

As a Senior (2021-22 Season)

MW Rankinas: No. 1 in blocks. No. 5 in offensive rebs. No. 7 in rebounds. No. 11 in defensive rebounds. No. 15 in steals.

NCAA Rankings: No. 26 in blocks, No. 30 in blocks per game, No. 146 in offensive rebounds per game, No. 166 in rebounds, No. 168 in rebounds per game, No. 304 in defensive rebounds per game Was one of five players nationally who are 6-10 or taller to block at least 71 shots and make at least one 3-pointer.

- Against Long Beach State (11/30) grabbed 11 rebounds without scoring a point and became the . only Aztec to grab double digit boards without appearing in the scoring column, since the start of the 1996-97 season.
 - Recorded a block in 30-of-32 appearances & had at least two blocks in 22 contests.

As a Junior (2020-21 Season)

MW Rankings: 3rd in blocks, 9th in offensive rebounds, 9th in rebounds, 14th in defensive rebounds NCAA Rankings: 64th in blocks, 97th in blocks per game, 170th in rebounds, 251st in offensive rebounds per game, 314th in rebounds per game, 333rd in double doubles

- Led the team in field goal percentage, offensive, defensive and overall rebounds, and blocks. •
 - Recorded his fifth and sixth career double doubles.
- Was one of three players in Div. I, to record at least 18 points, 13 rebounds and 6 blocks in a game and had the best shooting .889 (8-of-9 FGs) & free throw percentage 1.000 (2-of-2).
- . Had nine games with multiple blocks including a career-high six vs. Saint Mary's (12/22).

As A Sophomore (2019-20 Season)

Despite the limited number of games his 22 blocks would have still ranked ninth in the MW and extrapolated out to 32 games, he would have led the league with 54.

As a Freshman (2018-19 Season)

minimum of 100 shot attempts.

•

•

•

•

Trending

- <u>MW Rankings:</u> 5th in blocks, 10th in offensive rebounds, 16th in rebounds.
- 187 rebounds and a team-leading 39 blocks rank eighth and fourth, respectively, in SDSU's Division I freshman record book. Shot a team-high .541 (72-of-133) from the floor; the only player to shoot over .500 with a

Has at least one block in 60 of his last 70 games, including two or more in 37 of those 60 outings.

Scored a season-high 16 points on 7-of-7 shooting against New Mexico, equaling a Mountain West & Viejas Arena single-game field goal percentage record.

In eight career double doubles, averages 13.6 points on 64.6 percent shooting (42-of-65) and 11.7 boards, and the Aztecs are 7-1 in those contests.

Only Aztec, since at least 1996-97, to shoot 100 percent with a minimum 3 FGA and grab 7 rebounds in a game. Has done it three times including vs. Arizona (11/21).

After a medical issue in 2019-20 that cost him 19 games of the season, has played in 88 straight, the most among active Aztecs who have only played for SDSU in their career.



at Colorado State 2-6 25 0-0 2-3 2-4-6 at Air Force 14 2-6 0-0 0-0 4-2-6 UTAH STATE 4-6 0-0 2-4 20 2-2-4 SAN JOSE STAT 3-5 0-0 2-2 2-6-8 17 <u>at Nevada</u> BOISE STATE 20 1-3 0-0 2-2 3-1-4

25

24 4-7 0-0 3-5

24

16

23 3-3

MISCELLANEOUS STATS/SAN DIEGO STATE RECORD

	/ -			
2022-23 Season Category	Games	Career SDSU W/L	Games	SDSU W/L
Double-Figure Scoring	6	6-0	33	28-5
15-Point Games	2	2-0	9	8-1
10-Rebound Games	3	3-0	18	16-2
Double-Doubles	2	2-0	8	7-1
Led SDSU in Scoring	2	2-0	10	6-4
Led SDSU in Rebounding	13	12-1	54	43-11
Led SDSU in Assists	0	0-0	1	1-0
One Turnover or Less	21	20-1	101	77,94

15

One Turnover or Les 20-I **Consecutive Games** Current Long Double-Figure Scoring Double-Figure Rebounding **Consecutive Games Played** 88 88* Without Foulina Out 24 Scoring A Point 33 With A Block 24

One Turnover or Less

Points

Season	12 at UNLV (12/31/22)
Career	14 at Air Force (1/22/21)

Rebounds

Season	8 at Air Force (1/21/23)
Career	8 at Air Force (1/21/23)
	8 at Colorado State (2/4/22)
	8 vs. Colorado State (1/8/22)
	8 at UNLV (1/1/22)

Assists

Season	4 vs. Saint Mary's (12/10/22)
Career	4 vs. Saint Mary's (12/10/22)

Field Goal

Season	6 at UNLV (12/31/22)
Career	6 at UNLV (12/31/22)

Field Goals Attompted

7 at New Mexico (2/25/23)
7 at Utah State (2/8/23)
7 at UNLV (12/31/22)
9 vs. UCLA (11/25/20)
9 at Brigham Young (11/9/19)

Three-Point Field Goals

Season	1 vs. Boise State (2/3/23)
Career	1 - 9x; last: vs. vs. Boise State (2/3/23)

Three-Point FG Attempted

Season	1 vs. Boise State (2/3/23)
	1 at Wyoming (1/7/23)
	1 vs. Arizona (11/22/22)
	1 vs. Brigham Young (11/11/22)
Career	3 vs. Pepperdine (12/6/20)

Free Throws

Season	5 at Nevada (1/31/23)
Career	5 at Nevada (1/31/23)

Free Throws Attempted

Season	6 at Nevada (1/31/23)
Career	8 vs. UC Irvine (11/27/20)

Steals

3 at Stanford (11/15/22) Season 4 at UNLV (1/1/22) Career 4 at Colorado State (2/12/19)

Blocked Shots

2 vs. Boise State (2/3/23) Season 2 vs. San Jose State (1/28/23) 2 - 10x; last: vs. Boise State (2/3/23) Career

Minutes Played

28:09 vs. Arkansas (11/23/22) Season 30:34 vs. Creighton (3/17/22) Caree

IN THE SDSU RECORD BOOK

CARE	FR
CAN	LIN

Victories

No 10-93

Conference Victories No. 5 - 53

Games No. 14 - 124

ADOD CADEED CTATICTICS

ANU																			
Year	G-GS	MinAvg.	FG-FGA	Pct.	3P-3PA	Pct.	FT-FTA	Pct.	OR	DR	Reb	Avg.	PF-D	AT	TO	BS	ST	Pts	Avg.
18-19	31-0	453-14.6	37-83	.446	3-15	.200	19-31	.613	34	49	83	2.7	48-1	30	26	18	17	96	3.1
19-20	22-0	218-9.9	32-64	.500	0-6	.000	5-8	.625	26	24	50	2.3	23-0	8	13	5	8	69	3.1
20-21	20-7	278-13.9	33-68	.485	2-13	.154	15-31	.484	30	16	46	2.3	45-0	13	18	3	14	83	4.2
21-22	25-0	375-15.0	37-81	.457	3-9	.333	11-25	.440	39	43	82	3.3	36-0	13	21	7	25	88	3.5
<u>22-23</u>	26-0	404-15.5	51-76	.671	1-4	.250	15-23	.652	28	41	69	2.7	50-0	22	21	12	14	118	4.5
TOTAL	124-7	1,728-13.9	190-372	.511	9-47	.191	65-118	.551	157	173	330	2.7	202-1	86	99	45	78	454	3.7



FORWARD \bullet 6-6 \bullet 220 \bullet SENIOR - 4L OMAHA, NEB. (OMAHA SOUTH HIGH)

SDSU Record: 93-31 (.750) MW Record: 53-15 (.779)

Quick Hits

- Is utilizing the extra year of eligibility offered by the NCAA due to the COVID-19 pandemic. Generally does not practice, to limit wear and tear on his body.
- In 70-of-124 career games, his defensive boards are fewer than or equal to his offensive rebounds.
- When he totals more offensive than defensive boards in a game (38 times), SDSU is 31-7 and in
- games where his offensive rebounds are greater than or equal his defensive numbers (70 times) SDSU is 57-13.
- Grabbed 95 offensive rebounds in 869 minutes in the previous three seasons, an average of 4.4 offensive boards per 40 minutes played.
- In the previous three years pulled down more offensive (95) than defensive rebounds (83).
- Does all the little things that don't end up in the box score, but are needed to win games. .

As a Senior (2022-23 Season)

- In 10 minutes vs. Cal State Fullerton (11/7) scored 2 pts, grabbed a rebound & had a steal.
- . Against Brigham Young, became the third Aztec on the roster to play in at least 100 career games for SDSU.
- Picked up a then season-best six points on 3-of-3 shooting from the floor vs. Stanford (11/15). . Against Arkansas (11/23) scored 7 pts, the 5th time (4-1) in his career where he shot 100 percent in a aame w/ a minimum of 3 FGA.
- Dished out a caree7r-high 4 assists vs. Saint Mary's (12/10).

As a Senior (2021-22 Season)

MW Rankings: No. 10 in offensive rebounds

- Appeared in 24 games, the most since he played in 31 as a freshman.
- Matched single-season bests for field goals (37) and 3-pointers (3) and set a new career-high with 25 steals
- Snatched 39 offensive boards, a single-season high, and his 82 total rebounds was one off his career-best.
- Set a career-high at UNLY (1/1) with 8 rebounds and then matched it vs. Colorado State (1/8), & MISCELLANEOUS STATS/SAN DIEGO STATE RECORD at Colorado State (2/4).
- Was 6-of-7 at UNLV w/ a season-best 12 points, and matched a season best with five rebounds.

As a Junior (2020-21 Season)

- Limited to 20 games, including earning his first seven career starts.
- In 9-of-20 games, totaled more offensive than defensive boards, including a season and career-high five offensive boards vs. San Jose State (2/8).
- For the second consecutive season grabbed more offensive (30) than defensive rebounds (16).
- Scored a career-high 14 points at Air Force (1/22) where he went 5-of-5 from the floor and 4-of-6 . from the line.

As a Sophomore (2019-20 Season

- Due to injury was limited to 22 games, all off the bench.
- The only Aztec to record more offensive rebounds (26) than defensive boards (24).
- In 11-of-22 games he had either more offensive than defensive rebounds or the two stats were equal.

As a Freshman (2018-19 Season)

- Had at least one offensive rebound in 10-of-11 games to finish the season.
- Enjoyed two games in double figure scoring; vs. Brown (11 pts.) and vs. New Mexico (10 pts.) •
- Had 83 rebounds in just 453 minutes this season (7.3 rebounds per 40 minutes).

Trending

- When he grabs at least one offensive rebound, the Aztecs are 63-22, and when he has two or more offensive boards, SDSU has a 34-9 record.
- Has shot .500 or better in 20-of-25 appearances this season and in 64 career games is 52-12 when he shoots at least .500 from the field.
- Is playing a career-high 15.8 minutes per game in 2022-23. •
- For his career, per 40 minutes played, averages 10.5 points, 7.6 rebounds, 2.0 assists, 1.8 steals and 1.0 blocks.
- 158 of his 331 career rebounds (47.7 percent) have come on the offensive glass.

FG 3FG FT O-D-R PF MP TP GS CAL STATE FULLERTON 10 1-1 0-0 0-2 0-1-1 2 2

Opponent

2022-23 GAME-BY-GAME STATISTICS

	10	1.1	0-0	0.7	0-1-1	7	7	0			
BRIGHAM YOUNG	16	1-3	0-1	0-2	1-3-4	2	2	1	0	1	0
at Stanford	12	3-3	0-0	0-0	0-0-0	4	6	2	1	3	0
vs. Ohio State	17	2-3	0-0	2-2	1-3-4	1	6	2	1	1	0
vs. Arizona	18	3-4	0-1	0-0	1-2-3	1	6	0	1	0	0
<u>vs. Arkansas</u>	28	3-3	0-0	1-2	1-2-3	4	7	1	0	0	_1
UC IRVINE	12	1-2	0-0	0-0	1-2-3	1	2	0	0	0	0
OCCIDENTAL	DNP										
TROY	20	4-5	0-0	0-0	3-2-5	2	8	1	1	1	0
vs. Saint Mary's	21	3-5	0-0	0-0	3-0-3	2	6	4	1	1	1
KENNESAW STATE	5	1-2	0-0	0-0	0-0-0	2	2	1	1	0	0
UC SAN DIEGO	10	2-2	0-0	0-0	1-0-1	0	4	0	0	0	0
AIR FORCE	11	0-0	0-0	0-0	0-1-1	1	0	1	0	1	0
at UNLV	23	6-7	0-0	0-0	4-1-5	3	12	0	3	0	0
at Wyoming	9	1-2	0-1	0-0	1-0-1	3	2	0	1	1	0
NEVADA	8	0-0	0-0	0-0	0-0-0	2	0	1	0	0	0
NEW MEXICO	INJ										
at Colorado State	23	2-3	0-0	1-1	0-3-3	2	5	0	1	0	0
at Air Force	23	2-4	0-0	0-0	2-6-8	3	4	0	1	0	1
UTAH STATE	12	1-1	0-0	0-0	1-1-2	1	2	2	0	0	0
SAN JOSE STATE	17	1-1	0-0	3-4	0-1-1	1	5	2	0	0	0
<u>at Nevada</u>	22	2-2	0-0	5-6	0-2-2	0	9	0	1	0	1
BOISE STATE	13	3-4	1-1	0-0	0-4-4	1	7	0	1	1	2
at Utah State	23	2-7	0-0	0-0	2-3-5	3	4	0	2	1	1
UNLV	9	0-0	0-0	0-0	0-1-1	2	0	3	1	0	0
at Fresno State	13	1-1	0-0	0-0	1-0-1	4	2	0	2	1	_1
COLORADO STATE	15	3-4	0-0	3-4	2-0-2	0	9	0	0	1	1
at New Mexico	20	3-7	0-0	0-0	3-3-6	3	6	1	1	0	1
at Boise State											
WYOMING											

	2022-2	23 Season		Career	
	Category	Games	SDSU W/L	Games	SDSU W/L
	Double-Figure Scoring	1	1-0	6	5-1
	15-Point Games	0	0-0	0	0-0
	Led SDSU in Scoring	0	0-0	0	0-0
ı	Led SDSU in Rebounding	1	1-0	5	3-2
	Led SDSU in Assists	1	0-1	4	2-2
	Multiple Steals	1	1-0	14	8-6
)	One Turnover or Less	22	18-4	99	73-26

onsecutive Games	Current	Long
onsecutive Games Played	11	17
/ithout Fouling Out	121	121*
coring A Point	3	16
ne Turnover or Less	2	12
Donotos an activo stroak		

W

33 • AGUEK AROP (ah-GW-ook ah-ROPE)

A TO

0





GAME 1 No. 19 San Diego State 80 Cal State Fullerton 57

Nov. 7, 2022 | San Diego, Calif. Steve Fisher Court at Viejas Arena | Att: 11,923

SAN DIEGO - Darrion Trammell hit three 3-pointers during a 29-10 run to open the second half and finished with 18 points for No. 19 San Diego State, which beat Cal State Fullerton 80-57 Monday night to begin one of the most eagerly anticipated seasons in school history.

Fellow newcomer Jaedon LeDee and Lamont Butler scored 11 points apiece and Nathan Mensah had 10 for the Aztecs, who won their 10th straight opener and their 17th in 18 seasons.

Vincent Lee scored 11 and Jalen Harris 10 for the Titans, the defending Big West Conference champions.

SDSU was the preseason pick to win the Mountain West Conference and Trammell was selected preseason newcomer of the year.

"I just play basketball," Trammell said. "All the accolades are nice but I came here to win. I have bigger things on my mind, tournament dreams. I'm all about the team."

Trammell made a 3-pointer to open the game. The Titans stayed close throughout the first half and the Aztecs made only two shots in the last five minutes to lead 32-25 at halftime.

But SDSU came to life in the opening minutes of the second half. Trammell hit a 3 and Keshad Johnson and Matt Bradley had slam dunks for a 44-29 lead that prompted the Titans to call a timeout. SDSU continued to pour it on with two more 3-pointers from Trammell and 3s from Butler and Micah Parrish. The Aztecs pushed the lead to 61-35 with 11:25 to go.

"We can wear teams down," Trammell said. "We've got a very deep team. Everyone has their own thing that they do. That's definitely going to carry us deep all year."

San Diego State coach Brian Dutcher said the Aztecs had too many turnovers in the first half so he called more set plays in the second half to get them into a pattern.

"I don't want to do that. I want to run, I want to play free and I want them to make better decisions on the break," Dutcher said. "I think that will come as the season goes on.

Cal State Ful		3FG	FT	R	F	TP	A	TO	S	B	MP
Lee *	3-5	0-0	5-6	5	3	11	2	1	0	1	27
<u>Harris</u> *	5-11	0-2	0-1	0	3	10	1	4	1	0	26
Jones *	2-8	2-5	3-3	2	3	9	0	4	0	0	31
<u>Wrightsell Jr. *</u>	3-10	0-6	2-2	3	2	8	1	5	0	0	28
<u>San Antonio</u> *	1-2	0-0	0-0	3	5	2	1	1	0	0	27
Eaton	2-4	0-1	0-0	3	1	4	1	1	1	0	14
Wade	1-4	0-2	1-1	7	1	3	0	1	0	2	22
Bastian	1-1	0-0	1-2	1	1	3	0	0	2	0	9
Doumbia	0-0	0-0	1-2	1	1	1	0	1	1	0	4
Carper	2-6	2-6	0-0	1	0	6	0	0	1	0	<u>9</u> 3
Blackmore	0-0	0-0	0-0	0	0	0	0	0	0	0	3
TEAM				5				0			
Totals	20-51	4-22	13-17	31	20	57	6	18	6	3	200
San Diego St	ate FG	3FG	FT	R	F	TP	A	TO	s	В	MP
Johnson *	1-4	0-1	2-4	3	1	4	2	1	0	0	17
Mensah *	5-6	0-0	0-0	6	3	10	0	0	1	1	23
Butler *	5-10	1-4	0-0	3	3	11	6	1	4	0	23
Trammell *	6-7	4-5	2-2	2	1	18	1	2	3	0	24
Bradley *	2-7	0-2	4-4	4	2	8	2	1	1	0	23
LeDee	4-9	0-1	3-6	4	1	11	3	1	1	0	18
Seiko	1-1	1-1	3-3	1	1	6	1	0	0	0	16
Parrish	1-3	1-1	2-2	0	0	5	2	1	1	0	21
Arop	1-1	0-0	0-2	1	2	2	0	1	1	0	10
Saunders	0-2	0-2	0-0	0	1	0	0	1	0	0	9
Byrd	1-1	0-0	0-0	0	0	2	0	0	0	0	<u>9</u> 3
Barnett	0-0	0-0	0-0	1	0	0	1	2	0	0	4
Johnson Jr.	0-0	0-0	0-0	0	1	0	0	0	0	0	
Alger	1-1	1-1	0-0	0	0	3	0	0	0	0	2
Ty. Broughton	0-0	0-0	0-0	0	0	0	0	1	0	0	4 2 2 2 2
Tr. Broughton	0-0	0-0	0-0	0	0	0	0	0	0	0	2
TEAM				5				0			
Totals	28-52	8-18	16-23	30	16	80	18	12	12	1	200

Halftime: San Diego State 32, Cal State Fullerton 25. FG%: San Diego State 42.3, Cal State Fullerton 40.7. 3FG%: San Diego State 25.0, Cal State Fullerton 0.0. FT%: Cal State Fullerton 100, San Diego State 66.7. Officials: John Higgins, Mike Reed, Tommy Johnson. Technicals: none.



GAME 2 No. 19 San Diego State 82 Brigham Young 75

Nov. 11, 2022 | San Diego, Calif. Steve Fisher Court at Viejas Arena | Att.: 12,414

SAN DIEGO - Jaedon LaDee scored 26 points and Darrion Trammell added 21 to help No. 19 San Diego State beat rival BYU 82-75 on Friday night.

San Diego State led by two with 2 minutes left when Trammell hit a 3-pointer with the shot clock winding down to almost zero. BYU then respond to get back within two with 83 seconds left.

LaDee sealed the game with a layup that gave the Aztecs a fivepoint lead.

Spencer Johnson scored 17 points and Rudi Williams added 15 for BYU.

After a lackluster opening half, the Aztecs turned up their offense in the back-and-forth second half, but were unable to solve BYU's aggressive defense until the final minutes.

"I don't know if it was poetry, but it was hard-fought basketball," said Aztecs coach Brian Dutcher. "We've worn teams down in the first couple of games. We continue to play hard, even though we don't play great all the time. We just made enough plays to get a win today."

For BYU, San Diego State proved to be "a different animal" than Idaho State, the Cougars' season-opening opponent last Monday, reflecting Pope's post-game warning to his team after that tight five-point win.

Last Monday, when San Diego State opened its season with a convincing 80-57 win at home over Cal State Fullerton, 14 of its roster players saw action. That wasn't the case against BYU, as Dutcher went with his core starting lineup, with only four subs coming off the bench.

The Aztecs more than lived up to their preseason billing as a Top 20 team, which gave their raucous 2,500-strong student cheering section known as "The Show" plenty to cheer and jeer about.

Despite the loss, the Cougars retain a 50-26 overall advantage against SDSU. A year from now, the two teams are scheduled to meet in a non-conference game after BYU's move to the Big 12, ending 11 seasons in the WCC.

Friday night's first half ended with BYU holding a 4-point lead, 40-36 lead.

BIG PICTURE

San Diego State: The Aztecs are widely favored to win the league title again under sixth-year coach Brian Dutcher.

Brigham Yo	unq	FG	3FG	FT	R	F	TP	Α	TO	S	В	MP
George	*	4-7	2-3	1-1	6	4	11	2	2	1	0	30
	*	5-6	0-0	4-4	4	4	14	1	2	0	1	24
Robinson	*	2-10	1-7	0-0	3	5	5	0	1	0	1	20
Williams	*	6-12	1-5	2-4	4	1	15	3	8	3	0	29
Johnson	*	7-11	3-5	0-0	7	2	17	1	2	0	0	33
Waterman		0-1	0-0	1-2	1	3	1	0	0	0	0	10
Ally Atiki		1-5	0-0	1-3	4	2	3	0	0	0	2	16
Stewart		1-6	1-5	1-2	1	3	4	1	1	1	0	12
Hall		1-2	0-0	0-0	1	2	2	2	4	0	0	15
Saunders		1-1	1-1	0-0	3	0	3	0	0	0	0	11
TEAM					3				0			
Totals	2	8-61	9-26	10-16	37	26	75	10	20	5	4	200
San Diego S	tate	FG	3FG	FT	R	F	TP	A	TO	s	В	MP
Johnson	*	2-3	0-0	0-0	2	2	4	0	0	0	0	7
Mensah	*	4-6	0-0	6-8	10	2	14	1	1	4	3	28
Butler	*	2-4	1-2	0-0	2	4	5	4	4	6	0	23
Trammell	*	6-13	3-5	6-8	3	1	21	4	1	1	0	35
	*	3-16	0-1	0-0	4	2	6	2	0	0	0	29
Seiko		0-1	0-1	0-0	2	3	0	1	0	0	0	16
LeDee		8-16	0-2	7-11	6	3	23	0	3	1	1	29
Parrish		0-3	0-2	7-8	2	0	7	2	1	3	0	19
Arop		1-3	0-1	0-2	4	2	2	1	0	1	0	16
TEAM			_		4	_			0		_	
Totals	2	6-65	4-14	26-37	39	19	82	15	10	16	4	200

Halftime: Brigham Young 40, San Diego State 36. FG%: Brigham Young 45.9, San Diego State 40.0. 3FG%: Brigham Young 34.6, San Diego State 28.6. FT%: San Diego State 70.3, Brigham Young 62.5. Officials: David Hall, Randy McCall, Verne Harris. Technicals: none.



GAME 3 No. 17 San Diego State 74 Stanford 62

Nov. 15, 2022 | Stanford, Calif. Maples Pavilion | Att.: 3,945

STANFORD, Calif. — Jaedon LeDee scored 10 of his 14 points in the first half and No. 17 San Diego State beat Stanford for the first time, 74-62 on Tuesday night.

The Aztecs (3-0) never trailed to improve to 1-4 in the series. "We play pretty hard against anybody we play," San Diego State coach Brian Dutcher said. "I told them that we're on a really hard five-game stretch — BYU at home, Stanford at home and then three in Maui. Let's see how we do, if we're ready for that kind of challenge."

Lamont Butler had 11 points and six assists and Keshad Johnson added 11 points for the Aztecs.

Spencer Jones led Stanford (1-2) with 15 points, six rebounds and three blocks. Harrison Ingram had 11 points.

"We knew coming in it would be a battle and we'd have to play our A game to be able to get there," Stanford coach Jerod Haase said. "I don't think we played our A game but I also think that they certainly deserve a lot of credit for playing really well."

San Diego State had a 10-0 run early to open a 17-5 advantage and led by 17 in the first half.

Stanford closed the half on a 6-0 spurt to cut it to 41-30. The Cardinal later had a 10-2 run to get within six with 10:10 remaining, but the Aztecs answered with a 16-6 surge to put it out of reach.

"We kind of jumped on them in that first half a little bit and then they kind of fought back, as I thought," LeDee said. "We knew that they were going to fight back. They're at home. They're talented. It's just a little adversity for us. But we just kept wearing them down."

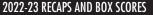
San Diego State scored 21 points off 17 Stanford turnovers. The Aztecs shot 51% from the field, making 8 of 21 3-point attempts. "I was most pleased that our point guards had 12 assists and one turnover," Dutcher said. "That kind of play from the point guard position will get you wins."

BIG PICTURE

The Aztecs were victorious in their first road game of the season, fighting off every Stanford run in the second half. San Diego State displayed its depth and balance offensively, along with its usual tenacious defense. The Aztecs showed why they were picked first in the preseason Mountain West poll.

San Diego	Sto	nte FG	3FG	FT	R	F	TP	Α	TO	S	B	MP
Johnson	*	5-8	1-3	0-1	2	1	11	0	1	1	0	24
Mensah	*	1-2	0-0	0-1	6	2	2	0	3	0	0	22
Butler	*	3-5	2-3	3-4	0	3	11	6	0	1	1	28
Trammell	*	0-5	0-2	6-7	3	6	6	6	1	4	0	29
Bradley	*	3-10	1-5	0-0	5	4	7	0	2	0	1	22
Seiko		2-3	2-3	2-2	3	1	8	1	1	0	0	22
Parrish		3-7	2-5	1-1	2	4	9	0	0	0	0	18
LeDee		6-8	0-0	2-2	4	2	14	0	1	0	0	22
Arop		3-3	0-0	0-0	0	4	6	2	1	3	0	12
TEAM					2				1			
Totals		26-51	8-21	14-18	27	21	74	15	11	9	2	200
e. e .							-			~		
<u>Stanford</u>	~	FG	3FG	FT	R	F	TP	A	<u>T0</u>	S	B	MP
Keefe	*	3-5	0-0	3-5	4	2	9	0	2	0	0	24
	*	3-5 3-5	0-0 0-2	3-5 3-4	4	2	9 9	0 1	2 3	0	0	24 28
<u>Keefe</u> Angel Ingram	*	3-5 3-5 4-9	0-0 0-2 1-3	3-5 3-4 2-2	4 4 4	2 2 5	9 9 11	0 1 2	2 3 3	0 0 0	0 0 1	24 28 32
Keefe Angel	*	3-5 3-5	0-0 0-2	3-5 3-4	4 4 4 2	2 2 5 4	9 9	0 1 2 1	2 3 3 2	0	0	24 28 32 22
<u>Keefe</u> Angel Ingram	*	3-5 3-5 4-9	0-0 0-2 1-3	3-5 3-4 2-2	4 4 4	2 2 5 4 3	9 9 11	0 1 2	2 3 3	0 0 0	0 0 1	24 28 32
<u>Keefe</u> Angel Ingram O'Connell	*	3-5 3-5 4-9 0-2	0-0 0-2 1-3 0-2	3-5 3-4 2-2 1-2	4 4 4 2	2 2 5 4	9 9 11 1	0 1 2 1	2 3 3 2	0 0 0 1	0 0 1 0	24 28 32 22
<u>Keefe</u> Angel Ingram O'Connell Jones	*	3-5 3-5 4-9 0-2 0-4	0-0 0-2 1-3 0-2 0-1	3-5 3-4 2-2 1-2 0-1	4 4 4 2 3	2 2 5 4 3	9 9 11 1 0	0 1 2 1 3	2 3 3 2 2	0 0 0 1 1	0 0 1 0 0	24 28 32 22 27
Keefe Angel Ingram O'Connell Jones Silva	*	3-5 3-5 4-9 0-2 0-4 2-5	0-0 0-2 1-3 0-2 0-1 0-1	3-5 3-4 2-2 1-2 0-1 1-1	4 4 4 2 3 0	2 2 5 4 3 3	9 9 11 1 0 5	0 1 2 1 3 2	2 3 3 2 2 2 2	0 0 1 1 0	0 0 1 0 0 0	24 28 32 22 27 16
Keefe Angel Ingram O'Connell Jones Silva Jones	*	3-5 3-5 4-9 0-2 0-4 2-5 4-15	0-0 0-2 1-3 0-2 0-1 0-1 2-7	3-5 3-4 2-2 1-2 0-1 1-1 5-7	4 4 4 2 3 0 6	2 2 5 4 3 3 1	9 9 11 1 0 5 15	0 1 2 1 3 2 1	2 3 2 2 2 2 0	0 0 1 1 0 1	0 0 1 0 0 0 3	24 28 32 22 27 16 26
Keefe Angel Ingram O'Connell Jones Silva Jones Raynaud	*	3-5 3-5 4-9 0-2 0-4 2-5 4-15 3-5	0-0 0-2 1-3 0-2 0-1 0-1 2-7 0-1	3-5 3-4 2-2 1-2 0-1 1-1 5-7 1-2	4 4 4 2 3 0 6 3	2 2 5 4 3 3 1 1	9 9 11 1 0 5 15 7	0 1 2 1 3 2 1 0	2 3 2 2 2 2 0 1	0 0 1 1 0 1 0	0 0 1 0 0 0 3 0	24 28 32 22 27 16 26 15

Halftime: San Diego State 41, Stanford 30. FG%: San Diego State 59.3, Stanford 40.7. 3FG%: San Diego State 40.0, Stanford 22.2. FT%: San Diego State 100.0, Stanford 85.7. Officials: Tony Padilla, Mike Reed, Gregory Nixon. Technicals: none.





GAME 4 No. 17 San Diego State 88 Ohio State 77

Nov. 21, 2022 | Lahaina, Maui Lahaina Civic Center| Att.: 2,400

LAHAINA, Maui – Matt Bradley scored 18 points before fouling out in the final minutes and helped No. 17 San Diego State rally from a slow start to beat Ohio State 88-77 Monday night in the first round of the Maui Invitational.

Lamont Butler and Micah Parrish had 15 points apiece and Adam Seiko added 14 for the Aztecs (4-0).

Sean McNeil scored 20 of his 22 points in the second half for Ohio State (3-1), which was playing away from Columbus for the first time this season. Brice Sensabuagh scored 17 and Bruce Thornton 13.

Ohio State threatened to turn the momentum three times in the final minutes but the Aztecs answered each time.

Tanner Holden made a dunk and was fouled by Bradley, which was determined to be flagrant. He made both free throws to pull the Buckeyes to 80-72. Sensabaugh made one of two free throws for the Buckeyes before Parrish drained a 3 to give the Aztecs a double-digit lead.

Bradley fouled out with 2:53 left and Thornton made both free throws to pull the Buckeyes to 83-75.

Darrion Trammell of SDSU then made two free throws with 1:49 left.

In a crazy sequence with more than 13 minutes left, the Buckeyes closed within four points but then saw SDSU extend the lead back to double digits. Sensabaugh made a 3-pointer and there was a foul away from the play allowing the Buckeyes to keep the ball, and McNeil made a jumper to pull OSU to 51-47.

But the Aztecs came back to score eight points in less than a minute to jump ahead 59-47. Parrish had consecutive 3s and Butler had a steal and fed Aguek Arop for a layup. The Aztecs extended the run to 17-5 on a 3-pointer by Seiko.

Bradley made 4 of 6 3-pointers, including one to start the second half for a 40-26 lead. He scored 10 points in the first half, when the Aztecs missed their first eight shots and fell behind 5-0 before Seiko made a jumper about five minutes in to get SDSU on the board. Bradley began to heat up, including hitting two 3-pointers.

Seiko and Lamont Butler also hit big 3s to help the Aztecs to a 37-26 halftime lead.

Ohio State	e	FG	3FG	FT	R	F	TP	Α	TO	S	В	MP
Sueing	*	3-11	0-1	0-0	6	2	6	1	1	1	1	23
Key	*	3-8	0-0	1-1	3	4	7	1	0	0	1	21
Thorton	*	4-8	2-5	3-3	3	5	13	3	1	2	0	25
McNeil	*	9-14	3-7	1-1	2	3	22	1	1	0	0	31
Likekele	*	0-5	0-1	2-2	5	1	2	1	3	0	0	29
Sensabaugh	1	5-10	2-4	5-6	5	1	17	0	1	0	1	24
Holden		1-3	0-1	2-2	3	1	4	1	0	0	0	23
Gayle Jr.		1-5	0-3	0-0	0	1	1	2	1	1	0	11
Okpara		2-2	0-0	0-0	2	0	4	0	1	0	1	12
TEAM					5				0			
						~ ~		•	•		4	200
Totals		28-66	7-22	14-15	34	20	77	9	8	4	4	200
San Diego		ite FG	3FG	FT	R	F	TP	A	TO	s	B	MP
	*				R	F	<u>TP</u>	A 2	-	-	-	
San Diego	*	ite FG	3FG	FT	R 5 5	F 1	TP 6 2	A 2 0	TO	s	B	<u>MP</u> 21 23
<mark>San Diego</mark> Johnson Mensah Butler	* * *	te FG 2-4	3FG 0-1	FT 2-3	R 5 5 2	F	<u>TP</u>	A 2	TO	S 0	B	<u>MP</u> 21
<mark>San Diego</mark> Johnson Mensah Butler Trammell	* * *	te FG 2-4 1-3	3FG 0-1 0-0 1-3 0-3	FT 2-3 0-0	R 5 5	F 1 2 2	TP 6 2 15 6	A 2 0 3 4	TO 0 1 0	S 0	B 0 4	MP 21 23
San Diego Johnson Mensah Butler Trammell Bradley	* * *	te FG 2-4 1-3 6-12	3FG 0-1 0-0 1-3	FT 2-3 0-0 2-2	R 5 5 2	F 1 2 2	TP 6 2 15	A 2 0 3	TO 0 1	S 0 0	B 0 4	MP 21 23 31 23 18
<mark>San Diego</mark> Johnson Mensah Butler Trammell	* * *	te FG 2-4 1-3 6-12 1-8	3FG 0-1 0-0 1-3 0-3	FT 2-3 0-0 2-2 4-6	R 5 5 2 2	F 1 2 2	TP 6 2 15 6	A 2 0 3 4	TO 0 1 0	S 0 1	B 0 4 0	MP 21 23 31 23
San Diego Johnson Mensah Butler Trammell Bradley	* * *	te FG 2-4 1-3 6-12 1-8 6-11	3FG 0-1 0-0 1-3 0-3 4-6	FT 2-3 0-0 2-2 4-6 2-2	R 5 5 2 2 1	F 1 2 2 1 5	TP 6 2 15 6 18	A 2 0 3 4 1	TO 0 1 0 1 2	S 0 1 1 0	B 0 4 0 0 0	MP 21 23 31 23 18
San Diego Johnson Mensah Butler Trammell Bradley Seiko	* * *	te FG 2-4 1-3 6-12 1-8 6-11 5-6	3FG 0-1 0-0 1-3 0-3 4-6 2-3	FT 2-3 0-0 2-2 4-6 2-2 2-2 2-2	R 5 5 2 2 1 5	F 1 2 2 1 5 1	TP 6 2 15 6 18 14	A 2 0 3 4 1 0	TO 0 1 0 1 2 1	S 0 1 1 0 0	B 0 4 0 0 0 0	MP 21 23 31 23 18 21
San Diego Johnson Mensah Butler Trammell Bradley Seiko Parrish	* * *	te FG 2-4 1-3 6-12 1-8 6-11 5-6 6-8	3FG 0-1 0-0 1-3 0-3 4-6 2-3 3-5	FT 2-3 0-0 2-2 4-6 2-2 2-2 2-2 0-1	R 5 5 2 2 2 1 5 5	F 1 2 1 5 1	TP 6 2 15 6 18 14 15	A 2 0 3 4 1 0 1	TO 0 1 0 1 2 1 0	S 0 1 1 0 0 0	B 0 4 0 0 0 0 0 0	MP 21 23 31 23 18 21 22
San Diego Johnson Mensah Butler Trammell Bradley Seiko Parrish LeDee	* * *	te FG 2-4 1-3 6-12 1-8 6-11 5-6 6-8 2-6	3FG 0-1 0-0 1-3 0-3 4-6 2-3 3-5 0-0	FT 2-3 0-0 2-2 4-6 2-2 2-2 2-2 0-1 2-2	R 5 5 2 2 2 1 5 5 5 5	F 1 2 1 5 1 1 2	TP 6 15 6 18 14 15 6	A 2 0 3 4 1 0 1	TO 0 1 0 1 2 1 0 1	S 0 1 1 0 0 0 0	B 0 4 0 0 0 0 0 0	MP 21 23 31 23 18 21 22 20

Halftime: San Diego State 37, Ohio State 26. FG%: San Diego State 50.8, Ohio State 42.4. 3FG%: San Diego State 47.6, Ohio State 42.4. FT%: Ohio State 93.3, San Diego State 80.0. Officials: Jeff Clark, Lee Cassell, Tommy Morissey. Technicals: none.



GAME 5 No. 14 Arizona 87 No. 17 San Diego State 70

Nov. 22, 2022 | Lahaina, Maui Lahaina Civic Center| Att.: 2,400

LAHAINA, Maui – Courtney Ramey and Kerr Kriisa scored 21 points apiece and No. 14 Arizona pulled away in the second half to beat 17th-ranked San Diego State 87-70 on Tuesday night in the semifinals of the Maui Invitational.

Arizona (5-0) will play No. 10 Creighton in Wednesday's championship game. San Diego State will take on No. 9 Arkansas in the consolation finals.

Azuola Tubelis had all 14 of his points in the first half and Ramey scored 12 for Arizona. A twisting layup by Tubelis on an alley-oop pass gave the Wildccats a 31-15 lead at 5:06 before intermission. Darrion Trammell hit a 3-pointer for San Diego State and turned two steals into layups to help the Aztecs close out the half on an 18-6 run to get within 37-33.

Keshad Johnson had two rebound baskets and a three-point play dunk and San Diego State used a 9-3 spurt to grab a 42-40 lead just 2:40 into the second half. It was the Aztecs first and only lead of the game.

Pelle Larsson sank a 3-pointer, Trammell missed a 3 and Oumar Ballo followed with a three-point play to put Arizona up 46-42. The Wildcats upped their lead to 10 on a Ballo free throw with 11:43 remaining and pushed it to 71-56 on a Cedric Henderson jumper with 6:58 left to play.

Ramey, a graduate transfer from the University of Texas, hit all five of his 3-point shots in his second game with Arizona. Kerr added five assists. Ballo finished with 12 points and nine rebounds before fouling out. Henderson scored 10.

Trammell topped San Diego State with 21 points. Micah Parrish scored 10.

Arizona, which came in leading the nation shooting 62.9% from the floor, shot 58.6% against the Aztecs and made 9 of 20 from beyond the arc. SDSU shot 38% overall and made only 3 of 19 from distance. GAME 6 No. 9 Arkansas 78 No. 17 San Diego State 74

> Nov. 23, 2022 | Lahaina, Maui Lahaina Civic Center| Att.: 2,400

LAHAINA, Maui - Trevon Brazile had 20 points and nine rebounds off the bench, Ricky Council scored 19 points, and No. 9 Arkansas defeated No. 17 San Diego State 78-74 in overtime on Wednesday night to take third place at the Maui Invitational.

Kamani Johnson's two-handed follow of a missed layup tied the game as time ran out in regulation. In overtime, a 3-pointer by Darrion Trammell gave the Aztecs a 70-69 lead with 3:56 left but Council countered with a jumper that gave the Razorbacks a lead they would not surrender. In the final seconds, the Aztecs' Matt Bradley missed a potential tying layup with 3 seconds left and Johnson made a pair of free throws to seal the win.

San Diego State had a couple of chances to wrap up a win in the final minute or so of regulation. Bradley's reverse layup gave the Aztecs a 65-63 lead with 1:02 remaining and Adam Seiko added two free throws for a 67-63 lead with 17 seconds left. But the Aztecs' Lamont Butler fouled Anthony Black, who made both free throws, then the Razorbacks trapped the inbounds pass and Brazile came up with a steal. A few seconds later, Johnson followed a miss by Black and the game went to overtime.

Bradley scored 23 points, making 9 of 20 shots and grabbing seven rebounds for the Aztecs (4-2). Trammell scored 13 points and Keshad Johnson added 10 points with seven rebounds.

Black finished with 15 points for Arkansas (5-1).

The teams combined to miss their first 17 3-point attempts before Brazile hit one for Arkansas with 19:41 left in the game. Arkansas finished 3 for 17 from distance and San Diego State made 2 of 18.

Despite the rough 3-point shooting, Arkansas managed to shoot 40% from the field and San Diego State finished at 43.5%.

San Diego	Stat	e FG	3FG	FT	R	F	TP	A	T0	S	B	MP
Johnson	*	3-6	0-0	2-3	5	2	8	0	1	0	0	16
Mensah	*	3-3	0-0	3-4	7	2	9	0	0	2	1	24
Butler	*	2-8	0-2	0-0	0	4	4	1	5	1	0	25
Trammell	*	6-16	1-7	8-9	2	4	21	2	1	3	0	30
Bradley	*	1-8	0-2	3-4	3	2	5	0	2	0	0	22
Seiko		1-2	0-1	0-0	1	0	2	0	0	1	0	21
Parrish		4-7	2-5	0-0	4	2	10	0	2	1	0	24
LeDee		1-7	0-0	3-4	3	2	5	1	1	3	0	14
Arop		3-4	0-1	0-0	3	1	6	0	1	0	0	18
Saunders		0-2	0-1	0-0	0	1	0	0	0	0	0	4
TEAM					3				0			
Totals	2	24-63	3-19	19-24	30	20	22	70	4	11	1	200

Arizona		FG	3FG	FT	R	F	TP	Α	TO	S	В	MP
Tuebelus	*	6-8	0-0	2-2	7	4	14	1	4	0	2	27
Ballo	*	5-6	0-0	2-5	9	5	12	2	2	2	1	29
Ramey	*	8-12	5-5	0-0	6	4	21	1	1	1	0	27
Larrson	*	3-6	1-3	0-0	5	3	7	3	3	0	0	31
Krissa	*	6-14	3-10	6-6	4	0	21	5	5	1	0	32
Henderson		5-9	0-2	0-1	2	2	10	2	1	0	0	27
Bal		0-1	0-0	0-0	3	2	0	2	2	1	1	14
Veesaar		1-2	0-0	0-0	1	1	2	0	0	1	0	10
Boswell		0-0	0-0	0-0	0	1	0	1	0	0	0	3
TEAM					4		_	_	0	_	_	
Totals		34-58	9-20	10-14	41	22	87	16	10	6	4	200

Halftime: Arizona 37, San Diego State 33. FG%: Arizona 58.6, San Diego State 38.1.

3FG%: Arizona 45.0, San Diego State 15.8. FT%: San Diego State 79.2, Arizona 71.4. Officials: Jeff Clark, Rob Riley, Jeb Hartness. Technicals: none.

- <u>37</u> -04	5	10	1	1	0	1	35
	5	0					
		7	1	2	1	0	11
-52	2	9	0	3	1	0	21
-22	0	13	2	2	2	0	33
-5 7	1	23	1	1	3	0	35
-21	3	6	0	0	0	0	15
-22	1	2	1	3	1	0	16
-21	2	2	1	2	1	0	28
-2 3	4	7	1	0	0	1	28
4				1			
23 34	23	74	8	15	9	2	225
	-2 2 -5 7 -2 1 -2 2 -2 1 -2 3 -4 4	$\begin{array}{cccccccccccccccccccccccccccccccccccc$	$\begin{array}{cccccccccccccccccccccccccccccccccccc$	$\begin{array}{cccccccccccccccccccccccccccccccccccc$	$\begin{array}{c ccccccccccccccccccccccccccccccccccc$	$\begin{array}{c ccccccccccccccccccccccccccccccccccc$	$\begin{array}{c ccccccccccccccccccccccccccccccccccc$

Arkansas		FG	3FG	FT	R	F	TP	Α	TO	S	B	MP
Walsh	*	3-7	0-2	1-2	5	4	7	2	1	0	1	33
Mitchell	*	0-0	0-0	2-2	3	1	2	0	0	1	0	11
Black	*	3-11	0-2	9-10	5	2	15	1	4	1	0	39
Council IV	*	6-19	0-3	7-11	3	3	19	4	3	2	0	41
Davis	*	1-4	0-2	0-0	2	0	2	1	1	0	0	17
Brazile		6-14	3-8	5-8	9	3	20	0	1	2	0	40
Mitchell		3-3	0-0	0-0	3	3	6	0	1	0	2	14
Graham		0-0	0-0	0-0	0	0	0	0	0	0	0	2
Dunning Jr.		0-0	0-0	0-0	0	1	0	0	1	1	0	8
Johnson		2-2	0-0	3-5	7	3	7	0	1	2	0	19
TEAM					3				3			
Totals		24-60	3-17	27-38	40	20	78	8	16	9	3	225

Halftime: San Diego State 35, Arkansas 26. FG%: San Diego State 43.5, Arkansas 40.0. 3FG%: Arkansas 17.6, San Diego State 11.1. FT%: San Diego State 78.3, Arkansas 71.1. Officials: Terry Oglesby, Byron Jarrett, Jeb Hartness. Technicals: Matt Bradley (San Diego State)



GAME 7 No. 24 San Diego State 72 UC Irvine 69

Nov. 29, 2022 | San Diego, Calif. Steve Fisher Court at Viejas Arena | Att.: 12,414

SAN DIEGO — Micah Parrish hit a 3-pointer from the left corner with 2.4 seconds left to give host No. 24 San Diego State a comefrom-behind 72-69 win over UC Irvine on Tuesday night.

"I knew it was good," Parrish said of his winning shot. "As soon as it left my hand, I looked away. I looked back and I saw it was in."

Nathan Mensah scored 18 points to lead the Aztecs (5-2), who came into the game looking to rebound after consecutive defeats to Arizona and Arkansas at the Maui Invitational last week.

"Players are just tired from the flight. It is a long trip," Mensah said of the journey back from Hawaii and having to face a tough Anteaters squad. "It was not just a hangover from Maui but also we played good competition in UC Irvine."

DJ Davis scored 28 points to lead the Anteaters (6-2), who had a three-game winning streak snapped.

"UC Irvine's guards are dynamic," San Diego State coach Brian Dutcher said. "You go out there to take away the three away, you can't give him (Davis) the three."

Davis was 4-for-6 on threes despite the attempt by the Aztecs defense to limit his perimeter shots.

"He shot so far away I couldn't believe it," Dutcher said of Davis. "So you are going to give him angles. You are guarding him 30 feet from the hoop and he is going to get by you."

It was a tight game throughout, especially in the second half when the lead see-sawed between the teams. San Diego State maintained a small advantage throughout the first half and lead 32-30 at the break.

"The first game after Hawaii is always tough. I have been around long enough to know that. It's super tough when you schedule a team that is 6-1 and playing really good basketball," Dutcher said. "We made a lot of mistakes in the first half. Offensively too careless with the ball."

Matt Bradley had 14 points for the Aztecs and had the crucial assist to Parrish for the game-winner.

"Matt is one of the best passers on the team. I know last year he led the team in assists and he doesn't get enough credit for that," Parrish said. "He is a brilliant passer when he doesn't have a shot." San Diego State shot 6-for-21 for three-point shooting but hit several huge threes in the final minutes, which clinched the win.

UC Irvine		FG	3FG	FT	R	F	TP	Α	TO	S	B	MP
Tillis	*	3-6	1-2	0-0	8	1	7	1	2	3	0	21
Leuchten	*	0-2	0-1	0-0	5	3	0	0	1	0	0	20
Baker	*	6-11	2-4	0-0	1	4	14	0	2	1	0	23
Crockrell II	*	2-5	0-0	0-0	1	1	4	2	1	0	0	23
Davis	*	9-17	4-6	6-7	2	2	28	2	4	2	0	31
Keeler		3-4	0-0	2-2	2	2	8	0	0	0	1	16
McBirney-Grif	fin	0-0	0-0	0-0	0	0	0	1	0	0	0	5
Butler		0-2	0-1	0-0	1	0	0	1	0	0	0	12
Hohn		0-4	0-1	4-5	5	1	4	4	3	1	0	17
Hutchison		1-1	0-0	0-0	2	2	0	0	0	0	0	7
Henry		1-3	0-1	0-0	1	1	2	2	1	0	0	14
Ujadughele		0-1	0-1	0-0	0	2	0	0	0	0	0	12
TĖAM					3				2			
Totals	2	5-56	7-17	12-14	31	19	69	13	16	7	1	200
San Dieao S	tat	e FG	3FG	FT	R	F	TP	Α	TO	s	В	MP
<u>San Diego S</u> Johnson	tat *	e FG 3-5	3FG 1-3	FT 3-6	R 4	F 3	TP 10	A	<u>то</u> 2	s	B	<u>MP</u> 26
Johnson										-		<u>MP</u> 26 26
Johnson Mensah	*	3-5	1-3	3-6	4	3	10 18	1	2	1	1	26 26
Johnson Mensah Butler	*	3-5 7-11	1-3 0-0	3-6 4-6	4	3	10	1 0	2 2	1	1	26 26 30
Johnson Mensah Butler Trammell	* * *	3-5 7-11 3-7	1-3 0-0 0-3	3-6 4-6 0-0	4 6 4	3 2 4	10 18 6	1 0 4	2 2 1	1 1 3	1	26 26 30 31
Johnson Mensah Butler Trammell	* * *	3-5 7-11 3-7 3-8	1-3 0-0 0-3 1-3	3-6 4-6 0-0 0-0	4 6 4 1	3 2 4 3	10 18 6 7	1 0 4 5	2 2 1 3	1 1 3 1	1 1 1 0	26 26 30
Johnson Mensah Butler Trammell Bradley	* * *	3-5 7-11 3-7 3-8 5-12	1-3 0-0 0-3 1-3 1-5	3-6 4-6 0-0 0-0 3-4	4 6 4 1 6	3 2 4 3 1	10 18 6 7 14	1 0 4 5 2	2 2 1 3 4	1 1 3 1	1 1 1 0 0	26 26 30 31 24
Johnson Mensah Butler Trammell Bradley Parrish LeDee	* * *	3-5 7-11 3-7 3-8 5-12 3-7	1-3 0-0 0-3 1-3 1-5 2-3	3-6 4-6 0-0 0-0 3-4 1-2	4 6 4 1 6 5	3 2 4 3 1	10 18 6 7 14 9	1 0 4 5 2 0	2 2 1 3 4 2	1 1 3 1 1	1 1 0 0 0	26 26 30 31 24 21 13
Johnson Mensah Butler Trammell Bradley Parrish	* * *	3-5 7-11 3-7 3-8 5-12 3-7 0-2	1-3 0-0 0-3 1-3 1-5 2-3 0-1	3-6 4-6 0-0 0-0 3-4 1-2 0-0	4 6 4 1 6 5 3	3 2 4 3 1 1 0	10 18 6 7 14 9 0	1 0 4 5 2 0 3	2 2 1 3 4 2 0	1 1 3 1 1 1 0	1 1 0 0 0 0	26 26 30 31 24 21
Johnson Mensah Butler Trammell Bradley Parrish LeDee Arop	* * *	3-5 7-11 3-7 3-8 5-12 3-7 0-2 1-2	1-3 0-0 0-3 1-3 1-5 2-3 0-1 0-0	3-6 4-6 0-0 0-0 3-4 1-2 0-0 0-0	4 6 4 1 6 5 3 3 3	3 2 4 3 1 1 0 1	10 18 6 7 14 9 0 2	1 0 4 5 2 0 3 0	2 2 1 3 4 2 0 0	1 3 1 1 1 0 0	1 1 0 0 0 0 0	26 26 30 31 24 21 13 12

Halftime: San Diego State 32, UC Irvine 30. FG%: UC Irvine 43.5, San Diego State 38.7. 3FG%: UC Irvine 50.0, San Diego State 21.4. FT%: UC Irvine 75.0, San Diego State 55.6. Officials: Gerry Pollard, Keith Kimble, Larry Spaulding. Technicals: DJ Davis, Pierre Cockrell II (UC Irvine)



GAME 8 No. 24 San Diego State 95 Occidental 57

Dec. 2, 2022 | San Diego, Calif. Steve Fisher Court at Viejas Arena | Att.: 12,115

SAN DIEGO - Adam Seiko scored 20 points, including six 3s, to lead No. 24 San Diego State over Division III Occidental 95-57 on Friday night.

The Aztecs (6-2) hit 19 of 37 shots from 3-point range. They won their second in a row after consecutive defeats to Arizona and Arkansas at the Maui Invitational.

"We found our mission, we were moving the ball around. It was good to see it go in for everybody," Seiko said. "We put that (Maui Invitational losses) behind us. ...We want to just get better from here on out."

San Diego State did not use regulars Aguek Arup (knee) and Darrion Trammell (hamstring).

"We sat them intentionally, they could have both played if we needed them," coach Brian Dutcher said. "We tried to get them extra rest leading into Monday because Monday will be a difficult game (hosting Troy)."

Occidental (2-3) trailed 30-18 with 7:40 left in the first half. The Aztecs then broke loose and led 59-29 at the break.

"It was the first zone we have seen all year," Dutcher said. "So that is good because Troy plays some zone and they will zone us on Monday."

Seven players for the Aztecs hit 3s, including four for Micah Parrish. Dutcher said his team needs to hit seven 3s a game in the Mountain West Conference on average.

Against Occidental, the Aztecs were hitting 3s in bunches, including 13 for 22 in the first half.

"It's fun to see the basketball go in and to make 19 3s, I think it was an arena record ... 26 assists, everybody that played scored a basket," Dutcher said. "I thought Matt Bradley was absolutely sensational."

Bradley had nine points and dished out eight assists.

"Matt moved it freely, he got everybody sharing the ball," Dutcher said. "He is by far our best playmaker so when he is playing like that everybody gets involved."

Aiden Williams scored 14 points for the overmatched Tigers.

Occidental		FG	3FG	FT	R	F	TP	Α	TO	S	B	MP
Hollerich	*	6-10	0-2	0-0	5	1	12	3	4	0	1	27
Hakl	*	2-4	0-0	0-0	2	2	4	1	3	3	0	22
Cassidy	*	1-2	0-0	0-0	1	0	2	2	1	1	1	16
Shipp	*	5-11	1-3	0-0	2	2	11	6	2	1	0	34
Waldman	*	3-9	1-3	0-0	5	1	7	1	1	0	0	28
Williams		5-11	4-8	0-0	5	2	14	1	3	1	0	26
Nolet		0-2	0-1	0-0	1	1	0	0	1	0	0	9
Koretz		0-2	0-1	0-0	0	2	0	1	1	1	0	15
Clotfelter		2-3	1-2	2-2	0	2	7	0	0	0	0	9
Ellis		0-0	0-0	0-0	1	0	0	0	0	0	0	3
Wilson		0-1	0-0	0-0	1	1	0	0	0	0	0	3
Miller		0-2	0-0	0-0	2	0	0	0	0	0	0	3
Cheung		0-0	0-0	0-0	0	0	0	0	0	0	0	3
Preston		0-0	0-0	0-0	0	0	0	0	0	0	0	1
Amsler		0-0	0-0	0-0	0	0	0	0	0	0	0	1
TEAM					1				1			
Totals		24-57	7-21	2-2	26	14	57	15	17	7	2	200
Totals San Diego	Sta		7-21 3FG	2-2 FT	26 R	14 F	57 TP	15 A	17 T0	7 S	2 B	200 MP
	Sta *									-	-	
San Diego		te FG	3FG	FT	R	F	TP	A	TO	s	В	MP
San Diego Johnson	*	te FG 3-3	3FG 0-0	FT	R	F	<u>TP</u>	A	TO	S 0	B	<u>MP</u> 15
<mark>San Diego</mark> Johnson Parrish	*	te FG <u>3-3</u> 5-11	3FG 0-0 4-9	FT 0-0 0-1	R 5	F	TP 6	A 1	TO 1 2	S 0	B 1	<u>MP</u> 15 25
<mark>San Diego</mark> Johnson Parrish Mensah	* * *	te FG 3-3 5-11 2-4	3FG 0-0 4-9 0-0	FT 0-0 0-1 0-0	R 5 2 2	F 1 0	TP 6 14 4	A 1 0	TO 1 2 0	S 0 1	B 1 0	MP 15 25 9
San Diego Johnson Parrish Mensah Butler	* * *	te FG 3-3 5-11 2-4 3-5	3FG 0-0 4-9 0-0 2-3	FT 0-0 0-1 0-0 1-2	R 5 2 2 4	F 1 0 0	TP 6 14 4 9	A 1 0 1 3	TO 1 2 0	S 0 1 1 0	B 1 0 1 0	<u>MP</u> 15 25 9 17
San Diego Johnson Parrish Mensah Butler Bradley	* * *	te FG 3-3 5-11 2-4 3-5 3-4	3FG 0-0 4-9 0-0 2-3 3-4	FT 0-0 0-1 0-0 1-2 0-0	R 5 2 2 4 4	F 1 0 0 0	TP 6 14 4 9 9	A 1 0 1 3 8	TO 1 2 0 1	S 0 1 1 0	B 1 0 1 0 0	MP 15 25 9 17 24
San Diego Johnson Parrish Mensah Butler Bradley Seiko	* * *	te FG 3-3 5-11 2-4 3-5 3-4 7-11	3FG 0-0 4-9 0-0 2-3 3-4 6-9	FT 0-0 0-1 0-0 1-2 0-0 0-0	R 5 2 2 4 4	F 1 0 0 0 0	TP 6 14 4 9 9 20	A 1 0 1 3 8 1	TO 1 2 0 1 1 0	S 0 1 1 0 1 0	B 1 0 1 0 0 0	<u>MP</u> <u>15</u> <u>25</u> <u>9</u> <u>17</u> <u>24</u> <u>18</u>
San Diego Johnson Parrish Mensah Butler Bradley Seiko LeDee Saunders	* * *	te FG 3-3 5-11 2-4 3-5 3-4 7-11 2-4	3FG 0-0 4-9 0-0 2-3 3-4 6-9 0-0	FT 0-0 0-1 0-0 1-2 0-0 0-0 3-4	R 5 2 2 4 4 1 5	F 1 0 0 0 0 0	TP 6 14 4 9 9 9 20 7	A 1 0 1 3 8 1 2	TO 1 2 0 1 1 1 0 0	S 0 1 1 0 1 0 0	B 1 0 1 0 0 0 0 0	MP 15 25 9 17 24 18 17
San Diego Johnson Parrish Mensah Butler Bradley Seiko LeDee Saunders	* * *	te FG 3-3 5-11 2-4 3-5 3-4 7-11 2-4 2-5	3FG 0-0 4-9 0-0 2-3 3-4 6-9 0-0 0-1	FT 0-0 0-1 0-0 1-2 0-0 0-0 0-0 3-4 0-2	R 5 2 2 4 4 1 5 8	F 1 0 0 0 0 0 1 0	TP 6 14 4 9 9 20 7 4	A 1 0 1 3 8 1 2 3	TO 1 2 0 1 1 0 0 0 2	S 0 1 1 0 1 0 0 0	B 1 0 1 0 0 0 0 0	MP 15 25 9 17 24 18 17 25
San Diego Johnson Parrish Mensah Butler Bradley Seiko LeDee Saunders Byrd	* * *	te FG 3-3 5-11 2-4 3-5 3-4 7-11 2-4 2-5 3-9	3FG 0-0 4-9 0-0 2-3 3-4 6-9 0-0 0-1 2-4	FT 0-0 0-1 0-0 1-2 0-0 0-0 3-4 0-2 0-0	R 5 2 2 4 4 1 5 8 1	F 1 0 0 0 0 0 1 0 0	TP 6 14 4 9 9 20 7 4 8	A 1 0 1 3 8 1 2 3 6	TO 1 2 0 1 1 0 0 2 3	S 0 1 0 1 0 0 0 0 0	B 1 0 1 0 0 0 0 0 1 0	MP 15 25 9 17 24 18 17 25 20
San Diego Johnson Parrish Mensah Butler Bradley Seiko LeDee Saunders Byrd Johnson Jr.	* * *	te FG 3-3 5-11 2-4 3-5 3-4 7-11 2-4 2-5 3-9 3-5	3FG 0-0 4-9 0-0 2-3 3-4 6-9 0-0 0-1 2-4 0-0	FT 0-0 0-1 0-0 1-2 0-0 0-0 3-4 0-2 0-0 2-2	R 5 2 2 4 4 1 5 8 1 3	F 1 0 0 0 0 0 0 1 0 0 0 0 0 0	TP 6 14 4 9 9 20 7 4 8 8 8	A 1 0 1 3 8 1 2 3 6 1	TO 1 2 0 1 1 0 0 2 3 1	S 0 1 0 1 0 0 0 0 0 1 0	B 1 0 0 0 0 0 0 1 0 1	MP 15 25 9 17 24 18 17 25 20 14
San Diego Johnson Parrish Mensah Butler Bradley Seiko LeDee Saunders Byrd Johnson Jr. Barnett	* * *	te FG 3-3 5-11 2-4 3-5 3-4 7-11 2-4 2-5 3-9 3-5 1-4	3FG 0-0 4-9 0-0 2-3 3-4 6-9 0-0 0-1 2-4 0-0 1-2	FT 0-0 0-1 0-0 1-2 0-0 0-0 3-4 0-2 0-0 2-2 0-0	R 5 2 2 4 4 1 5 8 1 3 2	F 1 0 0 0 0 0 0 1 0 0 0 1	TP 6 14 4 9 9 20 7 4 8 8 8 3	A 1 0 1 3 8 1 2 3 6 1 0	TO 1 2 0 1 1 0 0 2 3 1 1 1	S 0 1 1 0 1 0 0 0 0 1 0 1	B 1 0 0 0 0 0 0 1 0 1 0	MP 15 25 9 17 24 18 17 25 20 14 11

Halftime: San Diego State 59, Occidental 29. FG%: San Diego State 52.2, Occidental 42.1.

Figure 2. and Digg State 57. (Containing 27.) So and Digg State 57.2. (October 12.1.) 3FG%: San Digg State 57.4. (October 101 33.3. FT%- October 101 00.0.) San Digg State 54.5. Officials: John Higgins, Paul Szelc, Ryan Holmes. Technicals: none.



Dec. 5, 2022 | San Diego, Calif. Steve Fisher Court at Viejas Arena | Att.: 12,038

SAN DIEGO - Matt Bradley scored 19 points and No. 22 San Diego State beat Troy 60-55 on Monday night.

Darrion Trammell made a layup in traffic, converted two free throws and forced a key steal in the final three minutes to seal the win for the Aztecs (7-2).

"Another hard-fought game," San Diego State coach Brian Dutcher said. "The schedule has been tough on us, there is no question about that. We knew Troy was good, they had our full attention."

Aamer Muhammad scored 21 points for the Trojans (6-4). "Muhammad was dynamic," Dutcher said. "He created space and shoots it. Whether we had a guard or a big on him, you weren't doing anything about that."

Both teams had been averaging about 80 points per game. Troy relied on a pesky defense to limit the Aztecs to 4-for-22 shooting on 3-pointers.

"Troy took away all of our entries, they do a great job denying," Dutcher said. "We were 12 of 13 from the line, that is really good free throw shooting in a close game so that was part of the win."

San Diego State's defense limited the Trojans to 32.8% shooting for the game. The Aztecs shot 41.5% from the floor.

"The key to the game is Troy hit seven 3s in the first half and if they would have made seven in the second half they would have won, but they only made two," Dutcher said. "We guarded like crazy tonight.... Our defense won the game."

Troy played without guard Duke Miles and forward Nate Tshimanga, who were both in concussion protocol. Additionally, forward Lydell Geffrard left the game with an apparent right knee injury after playing only two minutes in the first half.

"We are grinding games out -- we have had a hard schedule. We have played a lot of great teams," Trammell said. "But we are a tough group of guys, so it is going to pay off."

The Aztecs won points in the paint versus Troy, 30-16, allowing them to get just enough offense to win.

"We our pulling out a lot of tough games," Bradley said. "It's been tough but I'm happy with our record and where we sit right now."

Troy		FG	3FG	FT	R	F	TP	Α	TO	S	В	MP
Williams	*	3-9	0-1	2-2	6	4	8	1	3	1	1	30
Turner	*	1-4	0-0	1-3	4	2	3	1	2	2	0	31
Punter	*	1-7	1-5	0-0	7	1	3	0	1	1	0	27
McNeill	*	0-1	0-0	0-0	1	1	0	1	2	0	1	17
Phillips	*	3-9	1-6	0-0	5	2	7	2	2	0	0	26
Muhammaa		6-17	4-10	5-6	1	3	21	2	0	2	0	26
Eugene		4-8	2-4	0-0	1	2	10	3	4	1	0	29
Fields		1-3	1-2	0-0	1	1	3	0	1	0	0	12
Geffrard		0-0	0-0	0-0	0	0	0	0	1	0	0	2
TEAM					6				1			
Totals		19-58	9-28	8-11	32	16	55	10	17	1	2	200
C D'	.		250			F	TD		-	s	В	
San Diego	510		3FG	FT	R	<u>r</u> 0	TP	<u>A</u>	<u>T0</u>			MP
Johnson	*	0-3	0-2	0-0	2							
Mensah	*			1.0			0	0	2	0	0	14
Butler		3-5	0-0	1-2	9	Ő	7	2	1	1	1	31
		2-6	1-4	0-0	9	0	7	2	1	1	1 0	31 22
Trammell	*	2-6 4-13	1-4 1-6	0-0 5-5	9 2 4	0 3 4	7 5 14	2 3 4	1 2 2	1 2 2	1 0 0	31 22 36
<u>Bradley</u>		2-6 4-13 7-10	1-4 1-6 1-3	0-0 5-5 4-4	9 2 4 4	0 3 4 1	7 5 14 19	2 3 4 2	1 2 2 2 2	1 2 2 0	1 0 0	31 22 36 30
<u>Bradley</u> Arop	*	2-6 4-13 7-10 4-5	1-4 1-6 1-3 0-0	0-0 5-5 4-4 0-0	9 2 4 4 5	0 3 4 1 2	7 5 14 19 8	2 3 4 2 1	1 2 2 2 1	1 2 2 0 1	1 0 0 0 0	31 22 36 30 20
<u>Bradley</u> Arop Parrish	*	2-6 4-13 7-10 4-5 0-4	1-4 1-6 1-3 0-0 0-2	0-0 5-5 4-4 0-0 0-0	9 2 4 4 5 2	0 3 4 1 2 1	7 5 14 19 8 0	2 3 4 2 1 0	1 2 2 2 1 2	1 2 2 0 1	1 0 0 0 0	31 22 36 30 20 14
<u>Bradley</u> Arop	*	2-6 4-13 7-10 4-5	1-4 1-6 1-3 0-0	0-0 5-5 4-4 0-0	9 2 4 4 5	0 3 4 1 2	7 5 14 19 8	2 3 4 2 1	1 2 2 2 1	1 2 2 0 1	1 0 0 0 0	31 22 36 30 20
Bradley Arop Parrish Seiko LeDee	*	2-6 4-13 7-10 4-5 0-4	1-4 1-6 1-3 0-0 0-2	0-0 5-5 4-4 0-0 0-0	9 2 4 4 5 2 2 2 2 2	0 3 4 1 2 1	7 5 14 19 8 0 3 4	2 3 4 2 1 0	1 2 2 2 1 2	1 2 2 0 1	1 0 0 0 0	31 22 36 30 20 14 19 11
<u>Bradley</u> Arop Parrish Seiko	*	2-6 4-13 7-10 4-5 0-4 1-6	1-4 1-6 1-3 0-0 0-2 1-5	0-0 5-5 4-4 0-0 0-0 0-0	9 2 4 4 5 2 2 2	0 3 4 1 2 1 0	7 5 14 19 8 0 3	2 3 4 2 1 0 0	1 2 2 1 2 1 2 0	1 2 2 0 1 1 2	1 0 0 0 0 0	31 22 36 30 20 14 19
Bradley Arop Parrish Seiko LeDee	*	2-6 4-13 7-10 4-5 0-4 1-6 1-1	1-4 1-6 1-3 0-0 0-2 1-5 0-0	0-0 5-5 4-4 0-0 0-0 0-0 0-0 2-2	9 2 4 4 5 2 2 2 2 2	0 3 4 1 2 1 0 2	7 5 14 19 8 0 3 4	2 3 4 2 1 0 0 0	1 2 2 1 2 1 2 0	1 2 2 0 1 1 2 0	1 0 0 0 0 0 0 0 0	31 22 36 30 20 14 19 11

Halftime: Troy 33, San Diego State 29. FG%: San Diego State 41.5, Troy 32.8. 3FG%: Troy, 32.1, San Diego State 18.2. FT%: San Diego State 92.3, Troy 72.7. Officials: Verne Harris, May Bonner, Marcus Hicks. Technicals: Parrish (San Diego State), Williams (Troy).

2022-23 RECAPS AND BOX SCORES



<u>GAME 10</u> Saint Mary's 68 No. 22 San Diego State 61

Dec. 10, 2022 | Phoenix, Ariz. Footprint Center | Att.: 4,781

PHOENIX – Aidan Mahaney scored 20 points, Alex Ducas added 17 and Saint Mary's knocked off No. 22 San Diego State 68-61 in the Jerry Colangelo Classic on Saturday.

Two of the nation's best defensive teams got offensive early at the home of the NBA's Phoenix Suns before the Gaels (8-3) tightened up to take a nine-point second-half lead.

The Aztecs (7-3) took their turn clamping down to pull within 59-56, but Saint Mary's quickly pushed the lead back to seven. Saint Mary's hit 7 of 8 free throws down the stretch to knock off the Aztecs a week after playing a close game again top-ranked Houston.

Matt Bradley had 13 points and Keshad Johnson added 12 to lead San Diego State, which shot 3 of 15 from the 3-point arc.

Saint Mary's arrived in the desert No. 8 in defensive efficiency according to KenPom.com, and San Diego State was No. 18.

So, of course, the game turned into an offensive showdown.

Ducas scored in a variety of ways, putting up 10 points in the first 7 1/2 minutes and 14 by halftime. Johnson took his turn next, scoring eight quick points, and the Gaels shot 13 of 24 in the first half.

San Diego State made 13 of 26 shots in the first half, the last Micah Parrish's 3-point half-court heave at the buzzer to tie the game at 35-all.

Saint Mary's started clamping down defensively in the second half, holding San Diego State scoreless for more than five minutes to build a five-point lead. The Aztecs finally hit a shot, but went on another scoreless drought of nearly four minutes, falling behind 59-50 on a 3-pointer by Ducas.

San Diego State tried to fight back, but the Gaels pushed them away to pull out a key nonconference win.

Saint Mar	y's	FG	3FG	FT	R	F	TP	Α	TO	S	B	MP
Bowen	*	1-4	1-3	0-0	5	5	3	0	0	0	0	33
Saxen	*	3-6	0-0	0-0	9	4	6	3	0	2	3	31
Johnson	*	6-12	0-3	3-5	6	4	15	2	2	4	0	34
Mahaney	*	6-9	2-3	6-6	1	4	20	1	4	0	0	33
Ducas	*	6-13	2-5	3-3	4	4	17	0	1	2	0	38
Wessels		1-1	0-0	1-2	3	1	3	1	0	0	0	9
Marciulionis		1-3	1-3	0-1	0	2	3	1	0	0	0	12
Jefferson		0-1	0-1	0-0	0	0	0	0	0	0	0	5
Howell		0-0	0-0	1-2	1	0	1	0	1	1	0	6
TEAM					3				3			
Totals		24-49	6-18	14-20	32	24	68	8	11	9	3	200
								•			•	200
<u>San Diego</u>	Sta	te FG	3FG	FT	R	F	TP	A	то	s	B	MP
<u>San Diego</u> Johnson	*	te FG 5-6	3FG	FT	R 4	0		-	TO	-	-	
							TP	A	TO	s	В	MP
Johnson	*	5-6	1-2	1.1	4	0	TP 12	A	TO	S	B	<u>MP</u> 20
Johnson Mensah	*	5-6 2-4	1-2 0-0	1-1 0-0	4	0	TP 12 4	A 0 0	TO 0 2	S 1	B 0	<u>MP</u> 20 18
Johnson Mensah Butler	* *	5-6 2-4 3-7	1-2 0-0 0-1	1-1 0-0 5-8	4 4 3	0 5 2	TP 12 4 11	A 0 0 2	TO 0 2 0	S 1 0	B 0 1	<u>MP</u> 20 18 30
Johnson Mensah Butler Trammell	* * *	5-6 2-4 3-7 3-11	1-2 0-0 0-1 1-4	1-1 0-0 5-8 0-1	4 4 3 2	0 5 2 3	TP 12 4 11 7	A 0 0 2 4	TO 0 2 0 2	S 1 0 1	B 0 1 0 0	MP 20 18 30 27
Johnson Mensah Butler Trammell Bradley	* * *	5-6 2-4 3-7 3-11 4-13	1-2 0-0 0-1 1-4 0-4	1-1 0-0 5-8 0-1 5-5	4 4 3 2 5	0 5 2 3 2	TP 12 4 11 7 13	A 0 0 2 4 0	TO 0 2 0 2 3	S 1 0 1 0 0	B 0 1 0 0 0	MP 20 18 30 27 30
Johnson Mensah Butler Trammell Bradley Seiko	* * *	5-6 2-4 3-7 3-11 4-13 0-2	1-2 0-0 0-1 1-4 0-4 0-2	1-1 0-0 5-8 0-1 5-5 0-1	4 4 3 2 5 1	0 5 2 3 2 2 2	TP 12 4 11 7 13 0	A 0 0 2 4 0 0	TO 0 2 0 2 3 1	S 1 0 1 0 0 0	B 0 1 0 0 0 0	MP 20 18 30 27 30 16
Johnson Mensah Butler Trammell Bradley Seiko LeDee	* * *	5-6 2-4 3-7 3-11 4-13 0-2 2-4	1-2 0-0 0-1 1-4 0-4 0-2 0-0	1-1 0-0 5-8 0-1 5-5 0-1 0-0	4 4 3 2 5 1 8	0 5 2 3 2 2 2 2 2	TP 12 4 11 7 13 0 4	A 0 2 4 0 0 1	TO 0 2 0 2 3 1 2	S 1 0 1 0 0 0 0	B 0 1 0 0 0 0 0 0	MP 20 18 30 27 30 16 18
Johnson Mensah Butler Trammell Bradley Seiko LeDee Parrish	* * *	5-6 2-4 3-7 3-11 4-13 0-2 2-4 1-4	1-2 0-0 0-1 1-4 0-4 0-2 0-0 1-2	1-1 0-0 5-8 0-1 5-5 0-1 0-0 1-2	4 4 3 2 5 1 8 1	0 5 2 3 2 2 2 2 2 1	TP 12 4 11 7 13 0 4 4	A 0 2 4 0 0 1 0	TO 0 2 0 2 3 1 2 1 2 1	S 1 0 1 0 0 0 0 0	B 0 1 0 0 0 0 0 0 0	MP 20 18 30 27 30 16 18 18

Halftime: San Diego State 25, Saint Mary's 35. FG%: Saint Mary's 49.0, San Diego State 41.1. 3FG%: Saint Mary's 33.3, San Diego State 20.0. FT%: Saint Mary's 70.0, San Diego State 66.7. Officials: Nate Harris, Justin Sharrion, Tom Nunez. Technicals: none.



<u>GAME 11</u>

San Diego State 88 Kennesaw State 54

Dec. 12, 2022 | San Diego, Calif. Steve Fisher Court at Viejas Arena | Att.: 11,532

SAN DIEGO – San Diego State's men's basketball team, led by a game-high 19 points off the bench from Micah Parrish, defeated Kennesaw State 88-54 on Monday night at Steve Fisher Court at Viejas Arena.

"Well, it felt great to be back in Viejas, we had a great crowd," Aztec head coach Brian Dutcher said. "They brought the energy and that's what I put on the board: we have to bring energy. It feels like we're playing every other night, but we've had a pretty good schedule. It's balanced out. Sometimes it just feels like you're playing every other night and so I was concerned about this game. I knew Kennesaw had a week off before us. We played a tough game against Saint Mary's in Phoenix, [had a] one day prep, but we did a really good job on that one day."

The 34-point loss was the Owls worst since a 35-point loss to No. 9-ranked Creighton in the 2020-21 season.

Parrish's 19 points are a season-high and one off his career-high, 20 points, which he achieved three times at Oakland.

Leading 39-25 at the intermission, SDSU shot 65.2 percent in the second half (15-of-23), finished the game at 50.8 percent (31of-61) and had 21 assists on their 31 made buckets.

Joining Parrish in double-digits were Darrion Trammell and Jaedon LeDee, who each finished with 14 points. LeDee was 10-for-11 from the free throw line and pulled down seven rebounds.

Up 18-14 with 11:03 to play in the first half, SDSU went on an 11-0 run over the succeeding 3:30 to take its first double digit lead, 29-14 and had at 14-point advantage going into the half.

The Aztecs put together another double-digit scoring run in the second half, 10-0, led by eight points from LeDee. San Diego State pushed its lead to 40 points with 5:11 to play before earning the 34-point win.

SDSU used a size advantage to outscore the Owls 40-to-16 in the paint and 14-2 in second chance points

SDSU outrebounded the Owls 39-28 with Nathan Mensah pulling down a game-high nine boards and added three blocked shots.

Kennesaw State was led by Kasen Jennings' 17 points.

Kennesaw St	ate FG	3FG	FT	R	F	TP	Α	TO	S	В	MP
<u>Robinson</u> *	1-5	0-0	1-2	2	1	3	2	1	1	0	18
<u>Burden *</u>	2-8	0-2	2-2	2	2	6	3	2	1	0	24
Youngblood *	2-3	2-2	0-0	1	3	6	1	5	0	0	20
<u>Stroud</u> *	0-7	0-4	0-0	5	1	0	0	1	1	0	22
<u>Jennings</u> *	4-9	4-8	5-6	2	2	17	2	1	3	0	28
Peterson	2-2	0-0	1-2	1	4	5	1	1	0	0	7
<u>Rodgers</u>	2-4	1-2	0-0	4	1	5	1	2	2	0	25
<u>Ademokoya</u>	1-2	1-2	1-3	2	3	4	1	1	0	0	18
Cottle	3-6	0-2	2-3	1	4	8	0	4	1	1	19
LaRue	0-2	0-1	0-0	2	4	0	1	2	0	1	2
Nkomba	0-1	0-0	0-2	1	0	0	0	0	0	0	4
Harris	0-0	0-0	0-0	0	0	0	0	0	0	0	4
TEAM				5				1			
Totals	17-49	8-23	12-20	28	25	54	12	21	9	2	200
San Diego St		3FG	FT	R	F	TP	A	TO	S	B	MP
<u>Johnson</u> *	2-2	0-0	3-4	6	1	7	2	0	0	0	20
<u>Mensah</u> *	2-4	0-0	2-2	9	1	6	0	0	0	3	19
<u>Butler</u> *	4-7	1-2	0-2	1	4	9	3	2	4	0	23
<u>Trammell</u> *	5-13	2-7	2-2	4	2	14	4	0	2	0	24
<u>Bradley</u> *	2-7	0-3	0-0	2	1	4	4	3	1	0	22
Parrish	8-13	3-7	0-1	2	4	19	0	0	2	0	26
LeDee	2-3	0-0	10-11	7	3	14	2	1	2	0	17
Arop	1-2	0-0	0-0	0	2	2	1	1	0	0	5
Saunders	2-5	2-4	0-1	3	0	6	3	1	0	0	15
Byrd	3-3	0-0	1-2	0	2	7	0	0	1	0	11
Johnson Jr.	0-0	0-0	0-0	1	0	0	0	2	0	0	6
Barnett	0-1	0-0	0-0	0	1	0	2	1	0	0	5
Alger	0-1	0-1	0-0	0	0	0	0	0	0	0	4
Broughton, Ty.	0-0	0-0	0-0	1	0	0	0	1	1	0	3
TEAM				3				0			
Totals	31-61	8-24	18-25	39	21	88	21	12	13	3	200

Halftime: San Diego State 39, Kennesaw State 25. FG%: San Diego State 50.8, Kennesaw State 34.7. 3FG%: Kennesaw State 34.8, San Diego State 33.3. FT%: San Diego State 72.0, Kennesaw State 60.0. Officials: David Hall, Kelly Pfeifer, Chad Shepherd. Technicals: none.



<u>GAME 12</u> San Diego State 62 UC San Diego 46

Dec. 20, 2022 | San Diego, Calif. Steve Fisher Court at Viejas Arena | Att.: 12,414

SAN DIEGO – San Diego State wrapped up non-conference play Tuesday with a 62-46 triumph over UC San Diego at Viejas Arena.

With the victory, the Aztecs remain unbeaten in 13 all-time meetings against the Tritons.

Darrion Trammell was the lone player to reach double figures for SDSU (9-3), finishing with 18 points on 6-of-11 from the floor, including a 4-of-6 from beyond the arc, while Jaedon LeDee grabbed a career-high 12 rebounds.

However, both teams witnessed their share of offensive struggles, with the Aztecs shooting 36.1 percent from the floor (22-61) compared to the Tritons' 31.6 percent pace (18-57).

SDSU connected on 10-of-24 tries from three-point range (41.7 percent), while UCSD (5-7) was just 5-for-28 (17.9 percent) on its long-range attempts.

In addition, the Scarlet and Black maintained a sizeable 47-31 advantage in rebounds and a 17-10 edge in points off turnovers to help fuel their win.

The Aztecs never trailed, opening a 11-0 lead through the first five-plus minutes, capped by a Keshad Johnson dunk.

SDSU limited the Tritons to 22.2 percent shooting (6-27) in the first half, including draining just 2-of-15 from three-point range (13.3 percent).

Conversely, Trammell shouldered much of the Aztecs' offensive burden, nailing triples on three consecutive possessions late in the half to give the hosts a commanding 35-16 lead by intermission.

SDSU missed its first nine shots of the second period; however, UCSD could draw no closer than 13 points after Justin DeGraaf's layup cut the margin to 35-22 with 15 minutes remaining.

Unfazed, the Aztecs responded with a 16-3 blitz to quash any Triton comeback hopes. Nathan Mensah scored all six of his points during the run, including his first trey of the season at the 10:05 mark to give SDSU its largest lead of the night at 51-26.

In addition to Trammell's production, which included four assists, the Aztecs received nine points from Johnson, while Matt Bradley and Micah Parrish pulled down six rebounds apiece, with the latter notching a collegiate best.

After a slow start, UCSD's Bryce Pope scored 16 of his game-high 20 points on 7-of-11 shooting in the second half, while Francis Nwaokorie totaled nine points and seven boards for the Tritons in the loss.

UC San Dieg	o FG	3FG	FT	R	E.	TP	A	TO	S	B	MP
Nwaokorie *	3-11	0-3	3-5	7	3	9	1	2	0	1	36
Tshimanga *	1-4	0-0	2-2	6	4	4	0	3	0	0	20
Anderson III *	1-6	0-3	0-0	2	3	2	0	4	1	1	20
Pope *	9-17	2-8	0-1	4	0	20	0	1	5	0	34
Roquemore *	1-5	1-2	0-0	5	0	3	0	2	5	0	34
Kosakowski	1-7	1-6	0-0	1	0	3	1	0	0	0	17
DeGraff	1-1	0-0	0-0	1	2	2	0	2	0	0	11
Patterson	0-3	0-3	0-0	0	1	0	1	0	0	0	14
Vulikic	1-3	1-3	0-0	1	1	3	1	1	1	0	14
TEAM				4				1			
Totals	18-57	5-28	5-8	31	14	46	4	16	12	2	200
San Diego St	ate FG	3FG	FT	R	F	TP	Α	TO	S	B	MP
Johnson *	3-9	0-2	3-4	5	2	9	0	1	1	1	20
1011112011	3-9	0-2	3-4	J	7	7	0				20
LeDee *		0-2	0-0	12	3	2	3	2	1	0	20
LeDee * Butler *	1-7						· ·		<u> </u>	0	
<u>LeDee *</u> Butler * Trammell *	1-7 2-8	0-0	0-0	12	3	2	3	2	i	<u> </u>	23
LeDee * Butler *	1-7 2-8 6-11	0-0 1-3	0-0 0-0	12 3	3	2	3	2	1	Ő	23 24
<u>LeDee *</u> Butler * Trammell *	1-7 2-8 6-11	0-0 1-3 4-6	0-0 0-0 2-2	12 3 5	3 3 0	2 5 18	3 3 4	2 2 1	1 1 3	0	23 24 28
LeDee * Butler * Trammell * Bradley *	1-7 2-8 6-11 2-4	0-0 1-3 4-6 1-3	0-0 0-0 2-2 0-0	12 3 5 6 2 6	3 3 0 0	2 5 18 5	3 3 4 1	2 2 1 2	1 1 3 1	0 0 2	23 24 28 23
LeDee * Butler * Trammell * Bradley * Seiko	1-7 2-8 6-11 2-4 2-6	0-0 1-3 4-6 1-3 2-5	0-0 0-0 2-2 0-0 0-0	12 3 5 6 2	3 3 0 0 1	2 5 18 5 6	3 3 4 1 0	2 2 1 2 0	1 1 3 1 0	0 0 2 0	23 24 28 23 17
LeDee * Butler * Trammell * Bradley * Seiko Parrish	1-7 2-8 6-11 2-4 2-6 2-6	0-0 1-3 4-6 1-3 2-5 1-3	0-0 0-0 2-2 0-0 0-0 0-0	12 3 5 6 2 6	3 3 0 0 1 4	2 5 18 5 6 5	3 3 4 1 0 0	2 2 1 2 0 1	1 1 3 1 0 1	0 0 2 0 2	23 24 28 23 17 21
LeDee * Butler * Trammell * Bradley * Seiko Parrish Mensah	1-7 2-8 6-11 2-4 2-6 2-6 2-6 2-7	0-0 1-3 4-6 1-3 2-5 1-3 1-1	0-0 0-0 2-2 0-0 0-0 0-0 0-0 1-2	12 3 5 6 2 6 3	3 3 0 0 1 4 1	2 5 18 5 6 5 6	3 3 4 1 0 0 0	2 2 1 2 0 1 4	1 1 3 1 0 1 1	0 0 2 0 2 2 2 2	23 24 28 23 17 21 17
LeDee * Butler * Trammell * Bradley * Seiko Parrish Mensah Arop Saunders	1-7 2-8 6-11 2-4 2-6 2-6 2-6 2-7 2-7 2-2	0-0 1-3 4-6 1-3 2-5 1-3 1-1 0-0	0-0 0-0 2-2 0-0 0-0 0-0 1-2 0-0	12 3 5 6 2 6 3 1	3 3 0 0 1 4 1 0	2 5 18 5 6 5 6 4	3 3 4 1 0 0 0 0	2 2 1 2 0 1 4 0	1 1 3 1 0 1 1 1 0	0 0 2 0 2 2 2 0	23 24 28 23 17 21 17 10
LeDee * Butler * Trammell * Bradley * Seiko Parrish Mensah Arop	1-7 2-8 6-11 2-4 2-6 2-6 2-6 2-7 2-7 2-2 0-1	0-0 1-3 4-6 1-3 2-5 1-3 1-1 0-0 0-1	0-0 0-0 2-2 0-0 0-0 0-0 1-2 0-0 2-2	12 3 5 6 2 6 3 1 0	3 3 0 0 1 4 1 0 0	2 5 18 5 6 5 6 4 2	3 3 4 1 0 0 0 0 0	2 2 1 2 0 1 4 0 1	1 3 1 0 1 1 0 0 0	0 0 2 0 2 2 2 0 0 0	23 24 28 23 17 21 17 10 10
LeDee * Butler * Trammell * Bradley * Seiko Parrish Mensah Arop Saunders Byrd	1-7 2-8 6-11 2-4 2-6 2-6 2-6 2-7 2-2 0-1 0-0	0-0 1-3 4-6 1-3 2-5 1-3 1-1 0-0 0-1	0-0 0-0 2-2 0-0 0-0 0-0 1-2 0-0 2-2	12 3 5 6 2 6 3 1 0 1	3 3 0 0 1 4 1 0 0	2 5 18 5 6 5 6 4 2	3 3 4 1 0 0 0 0 0	2 2 1 2 0 1 4 0 1 1 1	1 3 1 0 1 1 0 0 0	0 0 2 0 2 2 2 0 0 0	23 24 28 23 17 21 17 10 10

Halftime: San Diego State 35, UC San Diego 16. F6%: San Diego State 36.1, UC San Diego 31.6. 3FG%: San Diego State 41.7, UC San Diego 17.9. FT%: San Diego State 80.0, UC San Diego 62.5. Officials: Tony Padilla, Keith Kimble, Rick Batsell. Technicals: none.



GAME 13 San Diego State 71 Air Force 55

Dec. 28, 2022 | San Diego, Calif. Viejas Arena | Att.: 12,414

SAN DIEGO - Senior guard Matt Bradley scored a season-high 27 points as the San Diego State Aztecs leaned on his strong shooting night to beat Air Force 71-55 on Thursday night at Steve Fisher Court at Viejas Arena.

The win was SDSU's 15th straight at Steve Fisher Court, the eighth longest streak in program history, and improved to 31-1 in its last 31 games played at home. In addition, the Aztecs have defeated Air Force for the 16th consecutive time In Viejas Arena and overall is 20-3 in the venue against the Falcons.

Bradley finished the game 9-of-12 from the field, including 6-of-7 from the bonus distance and 3-of-5 from the line. He added three rebounds and an assist and a steal without turning the ball over. He the eighth Aztec, since at least the 1996-97 season, to score at least 25 points without committing a turnover. Of those eight, he played the fewest minutes (31).

The Aztecs (10-3, 1-0 Mountain West) started the game knocking down five of its first six shots to take a 12-2 lead capped off by a Bradley first of a career-high six 3-pointers. With just over 12 minutes left in the half, Bradley continued his hot start when he drove into the lane, beat the first defender, and then acrobatically put the ball in the basket to extend the Aztecs lead to 21-9.

Air Force (9-5, 0-1 Mountain West) would respond with an 11-4 run of its own to cut its defecit to five points with six minutes to go before the half. Bradley would again respond with another triple, his third of the half, to push the Aztecs' advantage to 28-20. After a Jaedon LeDee bucket on the next possession the lead back to double digits, 30-20. Adam Seiko would hit the Aztecs fifth triple of the half, and SDSU took a 36-23 advantage into the break.

Both teams would find buckets hard to come by to begin the second half, but Bradley put the Aztecs offense into high gear again. He sank a 3-pointer on back-to-back possessions to push the lead to a game-high 19 points, 44-25, with 15:13 left in the game.

The teams would trade buckets over the next few minutes, and each time Air Force would close the gap, SDSU would respond with a triple. First it was Micah Parrish nailing a corner three, before Seiko re-established the 19-point advantage on his second trey of the night to put the Aztecs up 59-40 with 7:58 remaining.

Bradley would sink his sixth and final three with just over four minutes to play, putting SDSU out front 66-47 and from there the Aztecs finished the game with a 71-55 victory.

Air Force		FG	3FG	FT	R	F	TP	A	TO	S	B	MP
Green	*	1-5	0-0	0-0	3	2	2	1	0	0	0	22
Heidbreder	*	2-9	2-7	0-0	4	0	6	0	3	0	0	26
Taylor	*	3-6	3-5	0-0	2	3	9	1	2	1	0	24
Mills	*	4-6	2-3	0-0	0	2	10	2	2	2	0	27
Vander Zwaa	g*	1-4	0-2	0-0	0	0	2	1	0	0	0	15
Murphy	-	2-5	1-3	2-2	1	2	7	2	1	1	0	19
Petraitis		2-7	0-1	2-2	4	2	6	5	3	2	1	25
McCreary		3-4	0-1	0-0	3	1	6	3	3	1	0	22
Becker		3-3	0-0	1-1	0	4	7	0	0	0	1	18
Murphy		0-0	0-0	0-0	0	0	0	0	0	0	0	2
TEAM					3				1			
Totals		21-49	8-22	5-5	20	16	55	15	15	7	2	200
San Diego	Sta	te FG	3FG	FT	R	F	TP	A	TO	s	В	MP
<u>San Diego</u> Johnson	Sta *	te FG 3-6	3FG 0-1	FT 3-5	R 5	F 2	TP 9	A 1	TO 1	S 1	B 1	<u>MP</u> 24
	*				5 7	2		1 0	1	1 0	_	
Johnson 🗍	*	3-6	0-1	3-5	5	2	9	1	1	1	1	24
Johnson Mensah	*	3-6 1-4	0-1 0-0	3-5 0-0	5 7	2	9 2	1 0	1	1 0	1	24 18
Johnson Mensah Butler	* * *	3-6 1-4 3-6	0-1 0-0 0-2	3-5 0-0 0-0	5 7 2 0 3	2 1 2 1 1	9 2 6	1 0 2	1 1 4 2 0	1 0 2 1 1	1 2 0	24 18 21
Johnson Mensah Butler Trammell	* * *	3-6 1-4 3-6 2-8	0-1 0-0 0-2 1-5	3-5 0-0 0-0 1-2	5 7 2 0	2 1 2 1	9 2 6 6	1 0 2	1 1 4 2	1 0 2 1	1 2 0 1	24 18 21 31
Johnson Mensah Butler Trammell Bradley	* * *	3-6 1-4 3-6 2-8 9-12	0-1 0-0 0-2 1-5 6-7	3-5 0-0 0-0 1-2 3-5	5 7 2 0 3	2 1 2 1 1	9 2 6 6 27	1 0 2 5 1	1 1 4 2 0	1 0 2 1 1	1 2 0 1	24 18 21 31 31
Johnson Mensah Butler Trammell Bradley LeDee	* * *	3-6 1-4 3-6 2-8 9-12 2-3	0-1 0-0 0-2 1-5 6-7 0-0	3-5 0-0 0-0 1-2 3-5 2-3	5 7 2 0 3 6	2 1 2 1 1 2	9 2 6 6 27 6	1 0 2 5 1 0	1 1 4 2 0 2	1 0 2 1 1 1	1 2 0 1 0 1	24 18 21 31 31 22
Johnson Mensah Butler Trammell Bradley LeDee Parrish	* * *	3-6 1-4 3-6 2-8 9-12 2-3 1-3	0-1 0-0 1-5 6-7 0-0 1-3	3-5 0-0 0-0 1-2 3-5 2-3 3-3	5 7 2 0 3 6 1	2 1 2 1 1 2 2 2	9 2 6 27 6 6	1 0 2 5 1 0 0	1 4 2 0 2 2 2	1 0 2 1 1 1 0	1 2 0 1 0 1 0	24 18 21 31 31 22 12
Johnson Mensah Butler Trammell Bradley LeDee Parrish Seiko	* * *	3-6 1-4 3-6 2-8 9-12 2-3 1-3 3-7	0-1 0-0 1-5 6-7 0-0 1-3 3-5	3-5 0-0 1-2 3-5 2-3 3-3 0-0	5 7 2 0 3 6 1 4	2 1 2 1 1 2 2 2 1	9 2 6 6 27 6 6 6 9	1 0 2 5 1 0 0 0	1 4 2 0 2 2 2 1	1 0 2 1 1 1 0 1	1 2 0 1 0 1 0 0	24 18 21 31 31 22 12 25
Johnson Mensah Butler Trammell Bradley LeDee Parrish Seiko Saunders	* * *	3-6 1-4 3-6 2-8 9-12 2-3 1-3 3-7 0-0	0-1 0-0 1-5 6-7 0-0 1-3 3-5 0-0	3-5 0-0 1-2 3-5 2-3 3-3 0-0 0-0	5 7 2 0 3 6 1 4 1	2 1 2 1 2 2 2 1 0	9 2 6 27 6 6 6 9 9	1 0 2 5 1 0 0 0 0	1 4 2 0 2 2 1 0	1 2 1 1 0 1 0	1 2 0 1 0 1 0 0 0 0	24 18 21 31 31 22 12 25 6

Halftime: San Diego State 36, Air Force 23. FG%: San Diego State 49.0, Air Force 42.9. 3FG%: San Diego State 47.8, Air Force 36.4. FT%: Air Force 100.0, San Diego State 66.7. Officials: Gregory Nixon, Randy Richardson, Deron White. Technicals: none.



GAME 14 San Diego State 76

Dec. 31, 2022 | Las Vegas, Nev. Thomas & Mack Center | Att.: 7,249

UNLV 67

LAS VEGAS — Matt Bradley surpassed 2,000 career points and the Aztecs had another strong offensive performance on Saturday afternoon, en-route to a 76-67 win over UNLV at the Thomas and Mack Center.

2022-23 RECAPS AND BOX SCORES

The Aztecs (11-3, 2-0 MW) and Rebels (11-3, 0-2 MW) traded buckets early on, with Bradley and Lamont Butler scoring five early points each, before UNLV used an 8-0 run to take a 17-10 lead with just over 12 minutes to play in the first half.

Aguek Arop ended the Rebels run with a dunk off a nice feed from Darrion Trammell to make it a 17-12 game. Trammell would get on the scoresheet himself a few minutes later, connecting on a tough three pointer, making it a two point UNLV lead, 19-17, with 10 minutes to go in the half.

Arop would tie the game at 21-21 and then give the Aztecs the lead 23-21 when he scored on two straight possessions before Trammell made another three to give the Aztecs a 26-23 lead with 7:02 left in the first half. Bradley then sank his second triple of the game to give the Aztecs a 31-23 lead, which capped a 14-2 San Diego State run to retake control of the game. That three gave Bradley 2,000 career points for his career, making him the eighth active player to reach that milestone.

San Diego State would end the half on a 34-16 run over the final 12 minutes to take a 44-33 lead at the halftime break. Bradley finished the half with 14 points, while Arop was a perfect 5-5 from the field for 10 points.

Both teams would find scoring hard to come by to begin the second half, with only the Rebels able to sink a basket in the opening four minutes of the half. Arop then came through again, for his sixth bucket of the game, this one a monster slam to get the Aztecs on the board in the half, and still lead 48-36.

UNLV would then go on a 7-0 run to make it a 48-43 game with 12:30 left, before Bradley and Trammell would answer with a run of their own, sinking back-to-back threes, extending the Aztecs lead to 57-43.

The Rebels would go on another run to make it a five point game, 59-54, with 4:08 left before Bradley made two free throws to bring the SDSU lead back to seven, 61-54. Trammell would then ice the game with another three with 1:40 to go to make it a 66-57 game. UNLV would result to fouling for the remainder of the game, but the Aztecs made their free throws to secure the 76-67 win.

San Diego	Sto	nte FG	3FG	FT	R	F	TP	A	TO	S	B	MP
Johnson	*	0-2	0-1	0-0	1	3	0	0	4	0	0	12
Mensah	*	0-5	0-0	3-4	11	3	3	1	1	1	3	26
Butler	*	4-5	1-1	0-0	0	4	9	0	2	0	0	15
Trammell	*	4-8	4-5	9-11	6	0	21	5	3	1	0	34
Bradley	*	6-14	5-10	6-8	4	2	23	1	4	3	0	35
Seiko		1-2	1-2	1-4	0	0	4	0	0	0	0	20
LeDee		0-3	0-0	0-0	4	2	0	0	0	1	0	13
Arop		6-7	0-0	0-0	5	3	12	0	3	0	0	23
Parrish		2-5	0-2	0-0	5	1	4	1	2	2	1	18
Saunders		0-0	0-0	0-0	0	0	0	0	1	0	0	3
TEAM					3				2			
Totals		23-51	11-21	19-27	39	16	76	8	22	8	4	200
UNLV		FG	3FG	FT	R	F	TP	A	TO	s	В	MP
Muoka	*	3-5	0-0	0-0	5	3	6	0	1	0	1	18
Webster	*	3-9	3-9	1-1	0	2	10	0	1	1	0	36
Gilbert	*	0-4	0-3	1-3	2	3	1	3	6	2	0	28
Rodriguez	*	8-14	4-8	4-4	6	5	24	1	0	2	1	36
Harkless	*	6-19	2-10	4-4	3	4	18	8	4	2	0	37
Iwuakor		1-2	0-0	2-2	6	3	4	0	2	0	1	22
McCabe		1-6	1-6	1-1	3	5	4	3	0	1	0	20
Johnson III		0-1	0-0	0-0	0	1	0	0	1	0	0	4
TEAM					3				0			_
IEAM												

Halftime: San Diego State 44, UNLV 33. FG%: San Diego State 45.1, UNLV 36.7. 3FG%: San Diego State 52.4, UNLV 27.8. FT%: UNLV 86.7, San Diego State 70.4. Officials: Tony Padilla, Larry Scirotto, Rick O'Neil. Technicals: Bradley, Parrish (San Diego State).



GAME 15 San Diego State 80 Wyoming 75

Jan. 7, 2023 | Laramie, Wyo. Arena-Auditorium | Att.: 4,346

LARAMIE, Wyo. – Lamont Butler scored a career-high 23 points, and the Aztecs played tough at altitude to earn an 80-75 win at Wyoming on Saturday afternoon.

The Aztecs (12-3, 3-0 MW) and Cowboys (5-10, 0-3 MW) traded buckets early on, with Butler scoring nine early points and was 3-3 from the three-point line as SDSU took a 14-11 lead early.

Wyoming would respond with a 7-2 run to take a 18-16 lead before Darrion Trammell hit another three for the Aztecs, who took a 19-18 lead with 12:36 left in the first half. San Diego State started the game 5-6 from beyond the arc.

SDSU would stretch the lead to seven, 31-24 with 9:40 remaining in the half when Adam Seiko sank another three. The teams would continue their hot shooting for the rest of the first half, and the Aztecs took a 43-42 lead into the halftime break. In total the Aztecs finished the half 17-29 (58.6%) from the field and 8-14 (57%) from behind the arc.

Wyoming would take an early second half lead, 48-47, with 17 minutes to go before Nathan Mensah made a contested basket at the rim to give SDSU a 49-48 lead. A few possessions later, Seiko picked off a pass and fed Micah Parrish who drilled the triple, giving the Aztecs a 54-50 lead with 15 minutes left in the game.

The Cowboys would respond with a 7-0 run of their own to take a 57-54 lead before Butler sank back-to-back triples, making it a 60-59 Aztecs advantage. Wyoming then took a 69-68 lead with 5:31 remaining before the Aztecs forced their 13th turnover of the game and followed that up with a Jaedon LeDee bucket down low to edge in front, 70-69. On the next possession, Matt Bradley drove to the basket and scored, giving SDSU a 72-69 lead with 3:54 remaining.

Bradley would come up clutch on the next possession to put the game out of reach for the Aztecs when he drained a three to give SDSU a 75-70 lead, and the Aztecs left Laramie with a 80-75 win.

Bradley and Butler finished with a combined 41 points in the win, and the Aztecs made 12 threes on Saturday afternoon.

San Diego	Sta	ite FG	3FG	FT	R	F	TP	Α	TO	S	B	MP
Johnson	*	3-8	1-2	0-0	2	2	7	0	0	0	0	17
Mensah	*	3-6	0-0	1-1	3	2	7	2	0	1	1	18
Butler	*	8-15	5-11	2-2	2	2	23	2	0	1	0	28
Trammell	*	1-5	1-2	1-2	0	2	4	3	2	2	0	26
Bradley	*	7-13	2-4	2-3	2	0	18	3	1	0	0	31
LeDee		2-2	0-0	4-4	9	2	8	0	1	1	0	18
Arop		1-2	0-1	0-0	1	3	2	0	1	1	0	9
Seiko		2-3	2-3	0-0	2	3	6	3	2	1	0	29
Parrish		2-4	1-3	0-0	4	4	5	1	2	1	1	24
TEAM					4				1			
Totals		29-58	12-26	10-12	29	20	80	14	10	8	2	200
							•••	•••		•	-	
Wyoming		FG	3FG	FT	R	F	TP	A	то	s	В	MP
Wyoming Agbonkpolo	*			FT 0-0						-	B 2	
	*	FG	3FG		R	F	TP	A	TO	s		MP
Agbonkpolo		FG 0-4	3FG 0-3	0-0	R 3	F 2	TP	A 2	TO 2	S 2	2	<u>MP</u> 28
<u>Agbonkpolo</u> Oden	*	FG 0-4 6-9	3FG 0-3 1-4	0-0	R 3 7	F 2 3	TP 0 15	A 2 2	TO 2 2	S 2	2	MP 28 39
Agbonkpolo Oden Wenzel	*	FG 0-4 6-9 5-5	3FG 0-3 1-4 4-4	0-0 2-2 0-0	R 3 7	F 2 3	TP 0 15 14	A 2 2 0	TO 2 2 0	S 2 1 0	2 0 0	MP 28 39 23
Agbonkpolo Oden Wenzel Anderson	* * *	FG 0-4 6-9 5-5 3-6	3FG 0-3 1-4 4-4 0-1	0-0 2-2 0-0 3-3	R 3 7 1 5	F 2 3 1 0	TP 0 15 14 9	A 2 2 0 3	TO 2 2 0 3	S 2 1 0 0	2 0 0 0	MP 28 39 23 36
Agbonkpolo Oden Wenzel Anderson Maldonado	* * *	FG 0-4 6-9 5-5 3-6 7-12	3FG 0-3 1-4 4-4 0-1 1-2	0-0 2-2 0-0 3-3 5-8	R 3 7 1 5 4	F 2 3 1 0 2	TP 0 15 14 9 20	A 2 2 0 3 3	TO 2 2 0 3 4	S 2 1 0 0 2	2 0 0 0 0	MP 28 39 23 36 40
Agbonkpolo Oden Wenzel Anderson Maldonado DuSell	* * *	FG 0-4 6-9 5-5 3-6 7-12 4-5	3FG 0-3 1-4 4-4 0-1 1-2 4-5	0-0 2-2 0-0 3-3 5-8 3-3	R 3 7 1 5 4 2	F 2 3 1 0 2 3	TP 0 15 14 9 20 15	A 2 2 0 3 3 1	TO 2 2 0 3 4 0	S 2 1 0 0 2 1	2 0 0 0 0 0 0	MP 28 39 23 36 40
Agbonkpolo Oden Wenzel Anderson Maldonado DuSell Powell	* * *	FG 0-4 6-9 5-5 3-6 7-12 4-5 0-0	3FG 0-3 1-4 4-4 0-1 1-2 4-5 0-0	0-0 2-2 0-0 3-3 5-8 3-3 0-0	R 3 7 1 5 4 2 0	F 2 3 1 0 2 3 0	TP 0 15 14 9 20 15 0	A 2 2 0 3 3 1 0	TO 2 2 0 3 4 0 0	S 2 1 0 0 2 1 0	2 0 0 0 0 0 0 0	MP 28 39 23 36 40 23 1

Halftime: San Diego State 43, Wyoming 42. FG%: Wyoming 57.8, San Diego State 50.0. 3FG%: San Diego State 46.2, Wyoming 45.5. FT%: San Diego State 83.3, Wyoming 81.3. Officials: Randy McCall, Mike Reed, Mike O'Neill. Technicals: none.



GAME 16 No. 23 San Diego State 74 Nevada 65

Jan. 10, 2023 | San Diego, Calif. Steve Fisher Court at Viejas Arena | Att.: 12,183

SAN DIEGO — Matt Bradley had 17 points and 10 rebounds and Lamont Butler added 15 points for No. 23 San Diego State, which beat Nevada 74-65 Tuesday night to take sole possession of first place in the Mountain West Conference.

"We've got to hold onto it," Bradley said. "We have a big target on our back now."

The Aztecs (13-3, 4-0 MWC) dominated on both ends of Steve Fisher Court in a showdown between the last two undefeated teams in the conference to extend their winning streak to six games. Keshad Johnson added 11 points for SDSU, which has beaten Nevada nine straight times.

Nick Davidson had 17, Kenan Blackshear 12 and Jarod Lucas 11 or Nevada (14-4, 4-1), whose six-game winning streak was snapped.

SDSU led 65-43 with 9:10 left before Nevada began pressing in the closing minutes, forcing the Aztecs into turnovers and bad shots and allowing the close to single digits. SDSU didn't make a field goal in the final 5:09.

"That was a great performance," coach Brian Dutcher said. "I thanked them after the game for the last three minutes. I said if they'd have played 40 minutes like they did the whole game, then they wouldn't need any coaching. I thanked them because now I get to coach them a little bit again. We'll work on the press offense.

The Aztecs marked their return to The AP Top 25 by dominating from the opening minute. Keshad Johnson had a steal and scored on an alley-oop slam dunk on a pass from Lamont Butler. Johnson and Butler hit consecutive 3-pointers to give the Aztecs a 10-0 lead and force Wolf Pack coach Steve Alford to take a timeout.

Johnson had a steal and slam dunk for a 42-23 lead late in the first half. It was 44-27 at halftime.

SDSU shot 50% while holding Nevada to 39.7%. The Aztecs outrebounded Nevada 33-29 and made 8 of 21 3-pointers.

BIG PICTURE

<u>Nevada</u>: The Wolf Pack committed three early turnovers in falling behind 10-0 and never recovered. They had six turnovers total in the first half and, although they enjoyed a height advantage, were outrebounded 19-13.

<u>San Diego State:</u> The Aztecs improved to 11-0 at home against Nevada in the MWC era and to 13-1 all-time at home against the Wolf Pack.

Nevada		FG	3FG	FT	R	F	TP	A	TO	S	B	MP
Williams	*	4-8	2-5	0-0	6	3	10	1	2	4	0	32
Coleman	*	0-2	0-2	1-2	1	1	1	2	0	1	0	29
Baker	*	2-7	1-3	2-2	3	2	7	0	1	0	0	20
Lucas	*	3-10	1-4	4-6	1	2	11	0	1	0	0	33
Blackshear	*	6-18	0-6	0-0	5	2	12	5	4	1	1	36
Davidson		5-10	1-5	6-6	7	4	17	0	0	1	0	20
Foster		0-0	0-0	0-0	0	1	0	0	0	1	0	10
Powell		0-0	0-0	0-0	2	1	0	0	0	0	0	7
Pettigrew		3-3	0-0	1-2	3	2	7	1	0	1	0	13
TEAM					1				0			
Totals		23-58	5-25	14-18	29	18	65	9	8	9	1	200
San Diego			3FG	FT	R	F	TP	A	T0	S	B	MP
Johnson	*	4-8	1-3	2-2	3	1	11	2	0	3	1	26
Mensah	*	3-4	0-0	2-2	5	0	8	2	0	1	0	29
Butler	*	5-9	2-5	3-4	2	4	15	4	4	2	0	31
Trammell	*	2-3	2-3	0-0	1	3	6	4	2	0	0	28
Bradley	*	5-14	2-6	5-7	10	2	17	2	1	0	1	27
Seiko		1-1	1-1	2-2	1	0	5	1	2	0	0	20
Parrish		1-6	0-2	1-2	4	2	3	1	2	0	1	15
LeDee		4-5	0-1	1-1	6	1	9	1	0	0	0	16
Arop		0-0	0-0	0-0	0	2	0	1	0	0	0	8
Arop TEAM			0-0	0-0	0	2	0	1	<u>0</u> 1	0	0	8
			0-0 8-21	0-0 16-20	0 1 33	2	0 74	1 18		0 6	0 3	8 200

Halftime: San Diego State 47, Nevada, 27. FG%: San Diego State 50.0, Nevada 39.7. 3FG%: San Diego State 38.1, Nevada 20.0. FT%: San Diego State 80.0, Nevada 77.8. Officials: Tony Padilla, John Higgins, Eric Curry. Technicals: Trammell (San Diego State).



GAME 17 New Mexico 76 No. 23 San Diego State 67

Jan. 14, 2023 | San Diego, Calif. Viejas Arena | Att.: 12,414

SAN DIEGO – Jaelen House scored 29 points, including three clutch 3-pointers down the stretch, and Jamal Mashburn Jr. had 22 for New Mexico, which used a 12-0 run to take control in beating No. 23 San Diego State 76-67 on Saturday night.

House had 10 points during the 12-0 run that gave the Lobos a 60-49 lead, and 13 points in a span of about three minutes. He scored 21 in the second half.

Morris Udeze had 10 points and 15 rebounds, and Javonte Johnson had 10 points for the Lobos (16-2, 3-2 Mountain West). The Lobos fell out of The Associated Press Top 25 after two losses last week while the Aztecs jumped back into the poll.

The Lobos "were ready to go," coach Richard Pitino said. "They were juiced up for this game."

Matt Bradley scored 14, Adam Seiko 13 and Keshad Johnson 10 for the Aztecs (13-4, 4-1), who had their six-game winning streak snapped.

Mashburn made a jumper and House made a 3-pointer and another jumper for a 60-49 lead with 6:01 to go. SDSU's Micah Parrish made one of two free throws to end New Mexico's run before House made another 3-pointer for a 63-50 lead.

Mensah fouling out changed the tone of the second half.

"I'd say that was a big part because he's a big body down there and he's affecting shots," House said. "They don't really have a backup that's doing the same things he's doing."

The Aztecs scored five straight points after House was called for a technical but it wasn't nearly enough.

"We've both got learning experiences in our locker room. Celebrate after the game," Pitino said. "House was terrific, but sometimes you've just got to like stun gun him a little bit and slow him down. But he was so good. Those refs, when you celebrate like that, they're going to get you."

The Aztecs pulled within four points before Udeze scored inside. Mashburn hit a jumper and two free throws in the final 1:20.

Mashburn and Udeze led the Lobos to a 38-28 halftime lead before the Aztecs tightened their defense and caught up seven minutes into the second half. Keshad Johnson scored six points for the Aztecs early in the second half and Parrish's putback tied it at 45.

The Lobos twice led by 11 points in the first half.

New Mexi	ico	FG	3FG	FT	R	F	TP	Α	TO	s	В	MP
Udeze	*	4.7	0-0	2-5	15	2	10	3	3	0	0	34
Allick	*	0-1	0-1	0-0	2	5	0	0	2	0	1	32
Mashburn Jr	r. *	9-18	1-3	3-5	3	3	22	1	3	1	0	37
House	*	10-21	3-8	6-6	6	2	29	0	1	4	0	34
Johnson	*	4-8	2-5	0-0	3	1	10	0	0	0	0	30
Jenkins		0-3	0-1	2-2	2	0	2	1	0	2	0	15
Seck		0-0	0-0	1-2	2	2	1	0	0	0	0	10
Dent		0-0	0-0	2-2	1	0	2	0	2	1	0	8
TEAM					2				1			
Totals		27-58	6-18	16-22	36	15	76	5	12	8	1	200
<u>San Diego</u>	Sta	te FG	3FG	FT	R	F	TP	A	TO	s	B	MP
<u>San Diego</u> Johnson	*	<u>te FG</u> 5-6	3FG 0-0	FT 0-4	R 7	2	TP 10	A 1	0	S 2	B 0	<u>MP</u> 28
Johnson Mensah	*					2	10 8		0 2	2	-	28 21
Johnson	*	5-6	0-0	0-4	7	2	10	1	0	2	0	28
Johnson Mensah	*	5-6 4-4	0-0 0-0	0-4 0-0	7 5	2	10 8	1 0	0 2	2	0	28 21
Johnson Mensah Butler	* * *	5-6 4-4 3-9	0-0 0-0 1-5	0-4 0-0 2-2	7 5 1	2 5 3	10 8 9	1 0 4	0 2 3	2 1 2	0 2 0	28 21 26
Johnson Mensah Butler Trammell	* * *	5-6 4-4 3-9 1-8	0-0 0-0 1-5 0-5	0-4 0-0 2-2 2-6	7 5 1	2 5 3	10 8 9 4	1 0 4 0	0 2 3 0	2 1 2 0	0 2 0 0	28 21 26 26
Johnson Mensah Butler Trammell Bradley	* * *	5-6 4-4 3-9 1-8 5-16	0-0 0-0 1-5 0-5 2-5	0-4 0-0 2-2 2-6 2-3	7 5 1 1 4	2 5 3 1 4	10 8 9 4 14	1 0 4 0 5	0 2 3 0 3	2 1 2 0 0	0 2 0 0 0	28 21 26 26 31
Johnson Mensah Butler Trammell Bradley LeDee	* * *	5-6 4-4 3-9 1-8 5-16 0-2	0-0 0-0 1-5 0-5 2-5 0-0	0-4 0-0 2-2 2-6 2-3 0-0	7 5 1 1 4 3	2 5 3 1 4 3	10 8 9 4 14 0	1 0 4 0 5 2	0 2 3 0 3 2	2 1 2 0 0 0	0 2 0 0 0 0	28 21 26 26 31 23
Johnson Mensah Butler Trammell Bradley LeDee Seiko	* * *	5-6 4-4 3-9 1-8 5-16 0-2 4-6	0-0 0-0 1-5 0-5 2-5 0-0 3-5	0-4 0-0 2-2 2-6 2-3 0-0 2-2	7 5 1 1 4 3 3	2 5 3 1 4 3 1	10 8 9 4 14 0 13	1 0 4 0 5 2 1	0 2 3 0 3 2 1	2 1 2 0 0 0 1	0 2 0 0 0 0 1 0	28 21 26 26 31 23 21
Johnson Mensah Butler Trammell Bradley LeDee Seiko Parrish	* * *	5-6 4-4 3-9 1-8 5-16 0-2 4-6 3-8	0-0 0-0 1-5 0-5 2-5 0-0 3-5 0-4	0-4 0-0 2-2 2-6 2-3 0-0 2-2 3-4	7 5 1 4 3 3 4	2 5 3 1 4 3 1 1	10 8 9 4 14 0 13 9	1 0 4 0 5 2 1 0	0 2 3 0 3 2 1 1	2 1 2 0 0 0 1 0	0 2 0 0 0 1 0 0	28 21 26 26 31 23 23 21 20

Halftime: New Mexico 38, San Diego State 28. FG%: New Mexico 46.6, San Diego State 42.4. 3FG%: New Mexico 33, San Diego State 25.0. FT%: New Mexico 72.7, San Diego State 52.4. Officials: Gerry Pollard, Tommy Nunez, Olandis Poole. Technicals: Mashburn Jr., House (New Mexico), Mensah (San Diego State).



GAME 18 San Diego State 82 Colorado State 76

Jan. 18, 2023 | Fort Collins, Colo. Moby Arena | Att.: 6,008

FORT COLLINS, Colo. — Lamont Butler scored a team-high 19 points and Micah Parrish was perfect from the field as the Aztecs earned an 82-76 overtime win at Colorado State.

SDSU (14-4, 5-1 MW) would set the tone early in overtime when Matt Bradley sank two foul shots and then the Aztecs made backto-back threes. Parrish nailed his third of the game and Butler sank his second to give San Diego State a 75-70 lead with two minutes to play. Then with 39 seconds left Bradley iced the game with another from the bonus distance to give the Aztecs an 80-73 lead and eventually their fifth conference win of the year.

Earlier on it was Colorado State (10-10, 2-5 MW) who jumped out to a 9-2 lead, before the Aztecs settled into the game courtesy of a Butler triple. Later in the half Jaedon Ledee threw down a monster dunk courtesy of a pass from Darrion Trammell, before Parrish picked off a pass and went the other way with it for another dunk, making it 19-17 Colorado State with 11:23 left in the first.

The Aztecs would take the lead with just over four minutes to go in the half when LeDee scooped up a loose ball in the paint and dunked to give SDSU a 26-25 lead with 4:22 left. However, it was the Rams who would close strong and take a 34-28 lead into the halftime break.

Both teams opened the second half with multiple defensive stops, and then the Aztecs ratched up its defense. On back-to-back possessions the Aztecs picked off passes leading to an Adam Seiko triple and another Parish dunk to cut the deficit to three, 40-37 with 13:59 left in the game.

A few minutes later Parrish drilled a three to give the Aztecs their second lead of the game, 44-43. The teams would trade buckets for the next few minutes as the Rams took a 54-53 lead with six minutes to go.

Parrish would make his basket of the game a few minutes later, this one a triple and the foul to tie the game at 56-56. He then made the following free-throw to give the Aztecs a 57-56 advantage with 4:59 remaining. Matt Bradley scored on a tough drive to the hoop with 2:59 to go to make it a 59-56 lead for SDSU.

The squads would trade baskets down the stretch and the Rams tied the game with five seconds left to force the game to overtime with the score tied at 65-65. The Aztecs then ran out 82-76 winners in overtime.

<u>San Diego</u>	o Stat	e FG	3FG	FT	R	F	TP	A	TO	S	B	M
Johnson	*	2-4	0-0	1-1	7	0	5	0	0	0	1	10
Mensah	*	2-6	0-0	2-3	6	3	6	0	0	1	3	2.
Butler	*	7-14	2-4	3-4	2	2	19	2	1	2	0	34
Trammell	*	4-11	0-5	3-4	3	0	11	6	5	3	0	32
Bradley	*	4-14	1-4	5-6	4	2	14	7	1	0	0	3
Seiko		1-4	1-3	0-0	0	3	3	0	0	0	0	2
Parrish		5-5	3-3	2-3	5	2	15	0	2	3	0	3
Arop		2-3	0-0	1-1	3	2	5	0	1	0	0	2
LeDee		2-3	0-0	0-3	6	3	4	2	0	1	0	1
TEAM					2				0			
			7.10	17-25	38	17	82	17	10	10	4	20
Totals	2	9-64	7-19	17-25	30	17	02	17	10	10	7	20
											-	
Totals <u>Colorado</u> Moors			7-19 3FG 0-0	FT 1-25	30 <u>R</u> 8	F 4	02 TP	<u>A</u>	10 TO 2	<u>s</u>		M
Colorado Moors	State	FG	3FG	FT 1-2	R	F	TP 1	A	то	s	B	M 2
<mark>Colorado</mark> Moors Tonje	State	FG 0-1 4-8	3FG 0-0 3-7	FT 1-2 2-2	R 8	F	TP 1 13	A 0	TO 2	S	B 4	M 2 2
Colorado Moors Tonje Stevens	State	FG 0-1 4-8 6-17	3FG 0-0 3-7 1-7	FT 1-2 2-2 3-3	R 8	F 4 4 2	TP 1 13 16	A 0 0 11	TO 2	S 0	B 4	M 2 2 4
Colorado Moors Tonje Stevens Lake	State	FG 0-1 4-8	3FG 0-0 3-7	FT 1-2 2-2	R 8 3 5	F 4	TP 1 13	A 0	TO 2 1	S 0 0 2	B 4 2	M 2 2 4 3
Colorado Moors Tonje Stevens	State	FG 0-1 4-8 6-17 6-8	3FG 0-0 3-7 1-7 5-7	FT 1-2 2-2 3-3 0-0	R 8 3 5	F 4 4 2 4	TP 1 13 16 17	A 0 0 11 3	TO 2 1 1	S 0 0 2 1	B 4 2	M 2 2 4 3 4
Colorado Moors Tonje Stevens Lake Rivera	State	FG 0-1 4-8 6-17 6-8 5-12	3FG 0-0 3-7 1-7 5-7 1-6	FT 1-2 2-2 3-3 0-0 3-4	R 8 3 5 1 5	F 4 2 4 1	TP 1 13 16 17 14	A 0 11 3 2	TO 2 1 1 3	S 0 0 2 1 2	B 4 2 1 0	M 2 2 4 3 4 2
Colorado Moors Tonje Stevens Lake Rivera Cartier	State	FG 0-1 4-8 6-17 6-8 5-12 4-6	3FG 0-0 3-7 1-7 5-7 1-6 0-0	FT 1-2 2-2 3-3 0-0 3-4 4-4	R 8 3 5 1 5 1	F 4 2 4 1 2	TP 1 13 16 17 14 12	A 0 11 3 2 2	TO 2 1 1 1 3 0	S 0 0 2 1 2 0	B 4 2 1 0 1 0	M 2 2 4 3 4 2 1
Colorado Moors Tonje Stevens Lake Rivera Cartier Jackson	State	FG 0-1 4-8 6-17 6-8 5-12 4-6 0-2	3FG 0-0 3-7 1-7 5-7 1-6 0-0 0-0	FT 1-2 2-2 3-3 0-0 3-4 4-4 0-0	R 8 3 5 1 5 1 0	F 4 2 4 1 2 1	TP 1 13 16 17 14 12 0	A 0 11 3 2 2 1	TO 2 1 1 1 3 0 4	S 0 2 1 2 0 1	B 4 2 1 0 1 0 0	M 2 2 4 3 4 2 1 2
Colorado Moors Tonje Stevens Lake Rivera Cartier Jackson Palmer	State	FG 0-1 4-8 6-17 6-8 5-12 4-6 0-2 1-3	3FG 0-0 3-7 1-7 5-7 1-6 0-0 0-0 1-2	FT 1-2 2-2 3-3 0-0 3-4 4-4 0-0 0-0 0-0	R 8 3 5 1 5 1 0 6	F 4 2 4 1 2 1 2 1 4	TP 1 13 16 17 14 12 0 3	A 0 11 3 2 2 1 0	TO 2 1 1 1 3 0 4 1	S 0 2 1 2 0 1 1	B 4 2 1 0 1 0 0 0 0 0	M 2 2 4 3

Halftime: Colorado State 34, San Diego State 28. FG%: Colorado State 45.6, San Diego State 45.3. 3FG%: Colorado State 37.9, San Diego State 36.8. FT%: Colorado State 86.7, San Diego State 68.0. Officials: David McCall, Gergory Nixon, DG Nelson. Technicals: none.



<u>GAME 19</u> San Diego State 70 Air Force 60

Jan. 21, 2023 | USAF Academy, Colo. Clune Arena | Att.: 1,489

COLORADO SPRINGS, Colo. – Keshad Johnson and Matt Bradley scored 13 points each and four Aztecs scored in double figures, as San Diego State beat Air Force 70-60 on Saturday night. The Aztecs used a 24-7 run late in the first half to take control of the game and earn the win.

"We found a way to do it (win the game)," said head men's basketball coach Brian Dutcher said. "And these games are so different from one another. In the first game at our place, we made 11 threes. I mean, that's a huge number for us. But today we made four and so we had a win at a different way. We had to win it on the glass and win it at the foul line. We were 22-for-23 from the foul line, and we outrebounded them by 20. That's a difference in the game. You got to find ways to win games. They're not always easy and sometimes you've got to figure it out as the games going on. As a team we did a great job at the line, and we did a great job on the glass and that was a difference in the game."

The Aztecs (15-4, 6-1 MW) and the Falcons (12-8, 3-4 MW) traded buckets for the majority of the first half before San Diego State came to life with just over five minutes remaining in the half.

With the Falcons leading 17-15 and 7:16 left in the half, SDSU responded in a big way and went on a 24-7 run to end the half. Over the course of those seven minutes the Aztecs sank two from bonus distance and Jaedon LeDee had two and-one opportunities which he converted into 3-point plays, to help SDSU take a 39-24 lead at the half.

San Diego State shot 12-12 from the free throw line in the first half, while Butler lead the Aztecs with nine points on 3-7 shooting from the field in the opening period.

Air Force put together a run to begin the second period. The Falcons used a 10-0 run to make it a single digit lead for the Aztecs, 48-40 with 11:00 to go. Butler then sank two free throws to stem the tide and re-establish the double-digit lead for the Aztecs, 50-40. The teams would trade blows for the next few minutes as the Falcons continued to push SDSU. Johnson sank a triple to make it 53-43 with 9:26 left in the game.

The teams would trade baskets the rest of the way, and the Aztecs made 9-10 free throws in the second half as SDSU ran out 70-60 winners on Saturday evening. The Aztecs shot 22-23 (95.7%) from the free throw line in the win.

San Diego	Sto	ite FG	3FG	FT	R	F	TP	Α	TO	S	В	MP
Johnson	*	3-5	1-2	6-7	10	2	13	0	0	0	1	28
Mensah	*	2-6	0-0	0-0	6	3	4	0	1	0	2	14
Butler	*	3-11	1-4	4-4	3	3	11	0	2	0	0	32
Trammell	*	5-11	1-4	1-1	2	1	12	2	2	1	0	30
Bradley	*	5-11	1-4	2-2	7	0	13	1	1	0	0	30
Parrish		0-4	0-1	7-7	2	3	7	2	0	0	0	24
LeDee		2-5	0-0	2-2	7	2	6	1	1	0	0	19
Arop		2-4	0-0	0-0	8	3	4	0	1	0	1	23
TEAM					0				0			
Totals		22-57	4-15	22-23	45	17	70	6	8	1	4	200
Air Force		FG	3FG	FT	R	F	TP	Α	TO	S	B	MP
								<u> </u>	10	<u> </u>	ע	INIE
Becker	*	2-4	1-1	1-1	1	4	6	2	0	0	0	15
<u>Becker</u> Heidbreder	*	2-4 7-15		1-1 0-0							-	
	_		1-1		1	4	6	2	0	0	0	15
Heidbreder	*	7-15	1-1 3-8	0-0	1 6	4	6 17	2 0	0 1	0	0	15 37
Heidbreder Taylor	*	7-15 5-10	1-1 3-8 2-6	0-0	1 6 1	4 3 1	6 17 12	2 0 3	0 1 2	0 1 4	0 0 0	15 37 38
Heidbreder Taylor Petraitis	* * * *	7-15 5-10 4-7	1-1 3-8 2-6 1-4	0-0 0-0 2-6	1 6 1 5	4 3 1 4	6 17 12 11	2 0 3 5	0 1 2 0	0 1 4 0	0 0 0 1	15 37 38 40
Heidbreder Taylor Petraitis McCreary	* * * *	7-15 5-10 4-7 0-2	1-1 3-8 2-6 1-4 0-1	0-0 0-0 2-6 0-0	1 6 1 5 1	4 3 1 4 1	6 17 12 11 0	2 0 3 5 0	0 1 2 0 1	0 1 4 0 0	0 0 0 1 0	15 37 38 40 14
Heidbreder Taylor Petraitis McCreary Vander Zwa	* * * *	7-15 5-10 4-7 0-2 1-1	1-1 3-8 2-6 1-4 0-1 1-1	0-0 0-0 2-6 0-0 0-0	1 6 1 5 1 2	4 3 1 4 1 1	6 17 12 11 0 3	2 0 3 5 0 1	0 1 2 0 1 2	0 1 4 0 0 1	0 0 0 1 0 0	15 37 38 40 14 18 25 9
Heidbreder Taylor Petraitis McCreary Vander Zwa Green	* * * *	7-15 5-10 4-7 0-2 1-1 4-7	1-1 3-8 2-6 1-4 0-1 1-1 0-1	0-0 0-0 2-6 0-0 0-0 1-3	1 6 1 5 1 2 3	4 3 1 4 1 1 3	6 17 12 11 0 3 9	2 0 3 5 0 1 2	0 1 2 0 1 2 0	0 1 4 0 0 1 0	0 0 0 1 0 0 3	15 37 38 40 14 18 25
Heidbreder Taylor Petraitis McCreary Vander Zwa Green Murphy	* * * *	7-15 5-10 4-7 0-2 1-1 4-7 1-4	1-1 3-8 2-6 1-4 0-1 1-1 0-1 0-2	0-0 0-0 2-6 0-0 0-0 1-3 0-0	1 6 1 5 1 2 3 1	4 3 1 4 1 1 3	6 17 12 11 0 3 9 2	2 0 3 5 0 1 2 0	0 1 2 0 1 2 0 0 0	0 1 4 0 0 1 0 0 0	0 0 1 0 0 3 0	15 37 38 40 14 18 25 9

Halftime: San Diego State 39, Air Force 24. FG%: Air Force 46.2, San Diego State 38.6. 3FG%: Air Force 30.8, San Diego State 26.7. FT%: San Diego State 95.7, Air Force 40.0. Officials: David Hall, Jim Schipper, Eric Anderson. Technicals: none.



GAME 20 San Diego State 85 Utah State 75

Jan. 25, 2023 | San Diego, Calif. Viejas Arena | Att.: 12,239

SAN DIEGO – Adam Seiko drained seven three pointers, including six in the first half, and the Aztecs beat Utah State on Wednesday night, 85-75. Seiko finished seven of nine from bonus distance and totaling a career-high 25 points.

2022-23 RECAPS AND BOX SCORES

Seiko's seven 3-pointers tie David Abramowitz (Feb. 10, 2000 vs. Utah) for the most in a game by an Aztec coming off the bench since at least the 1996-97 season.

In addition to Seiko, it was the Keshad Johnson show early in the game. The junior forward set the tone with a monster block in the opening minute, had five points and three rebounds in the first four minutes, helping the Aztecs (16-4, 7-1 MW) to an early 7-3 lead. He would finish with his second double double in as many games, (11 points & 10 rebounds) and cracked double figure scoring for the fourth time in the last five games.

Up next it was Seiko who took over for the Aztecs. The senior made three straight from bonus distance to give the Aztecs an 18-11 lead with 11:40 remaining in the first half. He then hit his next two to give him five made threes over seven minutes played as the Aztecs lead ballooned to 17, 28-11 with 7:30 left in the opening stanza.

Utah State (16-5, 5-3 MW) would go on a run of their own to close the gap to 12, 39-27 with 1:30 left in the half, before Seiko hit his sixth triple in the first 20 minutes, tying his career-high. He finished the half a perfect 6-6 from deep and the Aztecs took a 42-27 lead into the break.

The Aggies would begin a comeback in the second half, and cut the Aztecs advantage to nine, 64-55 with just under 10 minutes left in the game. Micah Parrish then hit a deep three to give San Diego State a double-digit advantage again, this time 69-55 with 7:28 left in the game.

Utah State would make another run to cut it to six, 72-66, but Darrion Trammell made a basket to put the SDSU back up eight with 3:20 left. A few possessions later, Lamont Butler drilled another three, San Diego State's 12th of the night, putting SDSU up by double digits again, 79-68 with 2:05 remaining.

Down eight with 1:05 left, the Aggies were forced to foul, but the Aztecs knocked down their last six free throw attempts and emerged 85-75 winners.

The victory is the 16th for San Diego State in the last 22 games against the Aggies and in Viejas Arena, SDSU has defeated Utah State in each of its last nine meetings.

Utah State	e	FG	3FG	FT	R	F	TP	Α	TO	S	В	MP
Funk	*	8-13	4-9	2-3	4	0	22	1	0	3	0	33
Dorius	*	1-2	0-0	0-0	3	3	2	0	3	0	2	15
Bairstow	*	7-16	3-6	1-2	5	3	18	4	3	0	0	34
Ashworth	*	3-10	2-7	0-0	2	2	8	7	2	0	0	37
Shugla	*	3-9	2-8	0-0	1	3	8	2	0	0	0	22
Akin		6-7	0-0	3-5	10	4	15	1	1	2	1	31
Eytle-Rock		0-1	0-1	0-0	0	0	0	1	1	0	0	9
Hamoda		0-2	0-2	0-0	2	1	0	0	0	0	0	15
Zapala		1-1	0-0	0-0	1	1	2	0	0	0	0	5
TEAM					2				0			
I L/MIN												
Totals		29-61	11-33	6-10	30	17	75	16	10	5	3	200
Totals San Diego		ite FG	3FG	FT	R	F	TP	A	TO	s	B	MP
Totals San Diego Johnson	*	<u>ite FG</u> 4-9	3FG 0-1	FT 3-3	R 10	F	TP	A	TO	S	B	<u>MP</u> 29
Totals San Diego Johnson Mensah	*	<u>ite FG</u> 4-9 4-6	3FG 0-1 0-0	FT 3-3 2-4	R 10 4	F	TP 11 10	A 1	TO 1	S 0	B 1	<u>MP</u> 29 20
Totals San Diego Johnson Mensah Butler	* * *	<u>tte</u> FG 4-9 4-6 2-5	3FG 0-1 0-0 2-2	FT 3-3 2-4 2-2	R 10 4 2	F 0 1 3	TP 11 10 8	A 1 0 4	TO 1 0 3	S 0 1 2	B 1 0	MP 29 20 24
Totals San Diego Johnson Mensah Butler Trammell	* * *	tte FG 4-9 4-6 2-5 2-7	3FG 0-1 0-0 2-2 1-3	FT 3-3 2-4 2-2 2-2	R 10 4 2 3	F 0 1 3 0	TP 11 10 8 7	A 1 0 4 4	TO 1 0 3	S 0 1 2 1	B 1 0 0	200 MP 29 20 24 29
Totals San Diego Johnson Mensah Butler Trammell Bradley	* * *	te FG 4-9 4-6 2-5 2-7 2-10	3FG 0-1 0-0 2-2 1-3 0-3	FT 3-3 2-4 2-2 2-2 0-0	R 10 4 2 3 1	F 0 1 3 0 2	TP 11 10 8 7 4	A 1 0 4 4 3	TO 1 0 3 1 0	S 0 1 2 1 1	B 1 0 0 0 0	MP 29 20 24 29 21
Totals San Diego Johnson Mensah Butler Trammell Bradley LeDee	* * *	nte FG 4-9 4-6 2-5 2-7 2-10 4-4	3FG 0-1 0-0 2-2 1-3 0-3 0-0	FT 3-3 2-4 2-2 2-2 0-0 1-1	R 10 4 2 3 1 3	F 0 1 3 0 2 2	TP 11 10 8 7 4 9	A 1 0 4 4 3 2	TO 1 0 3 1 0 0	S 0 1 2 1 1 0	B 1 0 0 0 0 0	MP 29 20 24 29 21 17
Totals San Diego Johnson Mensah Butler Trammell Bradley LeDee Seiko	* * *	te FG 4-9 4-6 2-5 2-7 2-10	3FG 0-1 0-0 2-2 1-3 0-3	FT 3-3 2-4 2-2 2-2 0-0 1-1 4-4	R 10 4 2 3 1 3 3 3	F 0 1 3 0 2	TP 11 10 8 7 4 9 25	A 1 0 4 4 3	TO 1 0 3 1 0	S 0 1 2 1 1	B 1 0 0 0	MP 29 20 24 29 21 17 27
Totals San Diego Johnson Mensah Butler Trammell Bradley LeDee	* * *	nte FG 4-9 4-6 2-5 2-7 2-10 4-4	3FG 0-1 0-0 2-2 1-3 0-3 0-0	FT 3-3 2-4 2-2 2-2 0-0 1-1	R 10 4 2 3 1 3 3 2	F 0 1 3 0 2 2	TP 11 10 8 7 4 9 25 9	A 1 0 4 4 3 2 1 1	TO 1 0 3 1 0 0	S 0 1 2 1 1 0	B 1 0 0 0 0 0	MP 29 20 24 29 21 17
Totals San Diego Johnson Mensah Butler Trammell Bradley LeDee Seiko	* * *	tte FG 4-9 4-6 2-5 2-7 2-7 2-10 4-4 7-10	3FG 0-1 0-0 2-2 1-3 0-3 0-0 7-9	FT 3-3 2-4 2-2 2-2 0-0 1-1 4-4	R 10 4 2 3 1 3 3 3 2 2 2	F 0 1 3 0 2 2 1	TP 11 10 8 7 4 9 25	A 1 0 4 4 3 2	TO 1 0 3 1 0 0 0 2 0 0 0	S 0 1 2 1 1 0 0	B 1 0 0 0 0 0 0 0	MP 29 20 24 29 21 17 27 21
Totals San Diego Johnson Mensah Butler Trammell Bradley LeDee Seiko Parrish	* * *	tte FG 4-9 4-6 2-5 2-7 2-10 4-4 7-10 2-6	3FG 0-1 0-0 2-2 1-3 0-3 0-0 7-9 2-4	FT 3-3 2-4 2-2 2-2 0-0 1-1 4-4 3-4	R 10 4 2 3 1 3 3 2	F 0 1 3 0 2 2 1 0	TP 11 10 8 7 4 9 25 9	A 1 0 4 4 3 2 1 1	TO 1 0 3 1 0 0 2 0	S 0 1 2 1 1 0 0 0	B 1 0 0 0 0 0 0 0 0 0	MP 29 20 24 29 21 17 27

Halftime: San Diego State 42, Utah State 27. FG%: San Diego State 48.3, Utah State 47.5. 3FG%: San Diego State 54.5, Utah State 33.3. FT%: San Diego State 85.0, Utah State 60.0. Officials: John Higgins, Doug Shows, Deron White. Technicals: none.



GAME 21 San Diego State 72 San Jose State 51

Jan. 28, 2023 | San Diego, Calif. Viejas Arena | Att.: 12,414

SAN DIEGO — Keshad Johnson scored 16 points and had eight rebounds, while Matt Bradley added 14 points, as the Aztecs beat San Jose State 72-51 on Saturday evening.

In the opening 12 minutes the Aztecs (17-1, 8-1 MW) limited the Spartans (13-9, 4-5 MW) to 5-17 from the field and 1-8 from deep.

Aguek Arop got the crowd into it with a nice pass to Jaedon LeDee who slammed it home to spark an Aztec run, and SDSU took a 22-13 lead with 6:20 left in the first half. Johnson then had another slam, putting the Aztecs up double digits, 24-13.

On the defensive end both Johnson and Arop had blocks in the first half. Arop's came with just under 3 minutes to go in the half, keeping the Aztec advantage in the double digits, 27-14. Then with 1:48 left in the first half, Darrion Trammell picked up a loose ball on the defensive end, threw it ahead to Micah Parrish, who threw a perfect lob to Johnson for his second slam of the night.

SDSU held the Spartans to 0-14 from the field in the final 10 minutes of the first half, taking a 33-14 lead into the halftime break. The Aztecs held San Jose State to 5-20 (25%) from the field in the first half and finished the first half on a 25-3 run.

San Diego State would open the second half on another run, outscoring the Spartans 13-5 over the opening 4:14 in the half, taking a 46-19 lead. During that span Matt Bradley scored six points, while Nathan Mensah added another dunk for the Aztecs.

San Jose State would then punch back, and go on a 18-4 run of their own, cutting the deficit to 51-37 with 10:40 left in the game. The Spartans would continue to chip away at the lead, and made it a 13 point game with 5:31 to play, 59-48.

A few minutes later, Adam Seiko, fresh off of his career-high 25 points on Thursday, drilled a three to give the Aztecs a 66-48 lead and they never looked back from there. Lamont Butler followed that up with a three on the next possession and put SDSU up 69-48 with 3:00 to play. Between the 6:45 mark and the 3:00 mark the Aztecs did not give up a point, and went on a 13-0 run to reestablish control of the game.

San Jose Sta	ite FG	3FG	FT	R	F	TP	A	TO	S	B	MP
Anderson *	2-6	2-2	2-2	2	2	8	1	0	0	0	18
Tolbert *	0-3	0-2	2-2	7	4	2	0	1	0	1	28
Diallo *	0-1	0-0	2-3	6	3	2	1	1	0	1	18
Moore *	3-10	2-5	3-4	7	0	11	3	2	0	1	36
Cardenas *	3-12	0-5	3-4	3	4	9	3	3	0	0	31
Gorener	2-6	0-4	0-0	1	3	4	1	2	0	0	20
Vaihola	6-7	0-0	0-0	3	2	12	0	2	0	0	23
Anderson	0-2	0-0	0-1	0	0	0	0	0	1	0	8
Elder	1-1	0-0	0-0	1	0	2	0	1	0	0	7
Torbor	0-0	0-0	1-2	0	1	1	0	0	0	0	5
Simeth	0-0	0-0	0-0	1	0	0	0	0	0	0	2
Perry	0-1	0-1	0-0	1	0	0	0	1	0	0	2
King	0-0	0-0	0-0	0	0	0	0	0	0	0	1
TEAM				4				0			
Totals	17-49	4-19	13-18	36	19	51	9	13	1	3	200
<u>San Diego S</u>		3FG	FT	R	F	TP	A	TO	S	B	MP
Johnson *	7-10	0-1	2-5	8	0	16	0	1	0	1	26
Johnson * Mensah *	7-10 3-5	0-1 0-0	2-5 2-2	8 8	0	16 8	0	1	0	1	26 17
Johnson * Mensah * Butler *	7-10 3-5 3-7	0-1 0-0 1-3	2-5 2-2 1-3	8 8 3	0 3 4	16 8 8	0 0 5	1 1 0	0 0 1	1 0 0	26 17 27
Johnson * Mensah * Butler * Trammell *	7-10 3-5 3-7 2-7	0-1 0-0 1-3 2-5	2-5 2-2 1-3 1-1	8 8 3 3	0 3 4 3	16 8 8 7	0 0 5 2	1 1 0 0	0 0 1 1	1 0 0 0	26 17 27 23
Johnson * Mensah * Butler * Trammell * Bradley *	7-10 3-5 3-7 2-7 5-13	0-1 0-0 1-3 2-5 1-2	2-5 2-2 1-3 1-1 3-3	8 3 3 0	0 3 4 3 1	16 8 8 7 14	0 0 5 2 2	1 1 0 0	0 0 1 1 0	1 0 0 0 0	26 17 27 23 22
Johnson * Mensah * Butler * Trammell * Bradley * Seiko	7-10 3-5 3-7 2-7 5-13 1-5	0-1 0-0 1-3 2-5 1-2 1-4	2-5 2-2 1-3 1-1 3-3 0-0	8 3 3 0 0	0 3 4 3 1 0	16 8 8 7 14 3	0 0 5 2 2 2 0	1 0 0 0 0	0 0 1 1 0 0	1 0 0 0 0 0	26 17 27 23 22 25
Johnson * Mensah * Butler * Trammell * Bradley * Seiko Parrish	7-10 3-5 3-7 2-7 5-13 1-5 1-2	0-1 0-0 1-3 2-5 1-2 1-4 0-0	2-5 2-2 1-3 1-1 3-3 0-0 0-0	8 3 3 0 0 4	0 3 4 3 1 0 2	16 8 8 7 14 3 2	0 0 5 2 2 0 1	1 0 0 0 0 1	0 0 1 1 0 0	1 0 0 0 0 0 0 0	26 17 27 23 22 25 20
Johnson * Mensah * Butler * Trammell * Bradley * Seiko Parrish LeDee	7-10 3-5 3-7 2-7 5-13 1-5 1-2 4-7	0-1 0-0 1-3 2-5 1-2 1-4 0-0 0-0	2-5 2-2 1-3 1-1 3-3 0-0 0-0 0-0 1-3	8 3 3 0 0 4 4	0 3 4 3 1 0 2 2	16 8 8 7 14 3 2 9	0 0 5 2 2 2 0 1	1 0 0 0 0 1 0	0 0 1 1 0 0 0 1 0	1 0 0 0 0 0 0 0 0	26 17 27 23 22 25 20 17
Johnson * Mensah * Butler * Trammell * Bradley * Seiko Parrish LeDee Arop	7-10 3-5 3-7 2-7 5-13 1-5 1-2 4-7 1-1	0-1 0-0 1-3 2-5 1-2 1-4 0-0 0-0 0-0	2-5 2-2 1-3 1-1 3-3 0-0 0-0 1-3 3-4	8 3 3 0 0 4 4 1	0 3 4 3 1 0 2 2 2	16 8 8 7 14 3 2 9 5	0 0 5 2 2 2 0 1 0 2	1 0 0 0 0 1 0 0	0 0 1 1 0 0 1 0 0	1 0 0 0 0 0 0 0 0 0 2	26 17 27 23 22 25 20 17 17
Johnson * Mensah * Butler * Trammell * Bradley * Seiko Parrish LeDee Arop Saunders	7-10 3-5 3-7 2-7 5-13 1-5 1-2 4-7 1-1 0-1	0-1 0-0 1-3 2-5 1-2 1-4 0-0 0-0 0-0 0-0	2-5 2-2 1-3 1-1 3-3 0-0 0-0 1-3 3-4 0-1	8 3 3 0 0 4 4 1 0	0 3 4 3 1 0 2 2 2 1 0	16 8 8 7 14 3 2 9 5 0	0 0 5 2 2 2 0 1 0 2 0 2 0	1 0 0 0 1 0 0 0 0 0 0 0	0 0 1 1 0 0 1 0 0 0	1 0 0 0 0 0 0 0 0 2 0	26 17 27 23 22 25 20 17 17 27
Johnson * Mensah * Butler * Trammell * Bradley * Seiko Parrish LeDee Arop Saunders Barnett	7-10 3-5 3-7 2-7 5-13 1-5 1-2 4-7 1-1 0-1 0-0	0-1 0-0 1-3 2-5 1-2 1-4 0-0 0-0 0-0 0-0 0-1 0-0	2-5 2-2 1-3 1-1 3-3 0-0 0-0 0-0 1-3 3-4 0-1 0-0	8 8 3 0 0 4 4 4 1 0 0	0 3 4 3 1 0 2 2 1 0 0	16 8 8 7 14 3 2 9 5 0 0	0 0 5 2 2 2 0 1 0 2 0 0 0 0	1 0 0 0 1 0 0 0 0 0 0	0 0 1 1 0 0 1 0 0 0 0 0 0	1 0 0 0 0 0 0 0 0 2 0 0 0 0	26 17 27 23 22 25 20 17 17 17 17 2 1
Johnson ** Mensah ** Butler ** Trammell ** Bradley * Seiko Parrish LeDee Arop Saunders Barnett Alger	7-10 3-5 3-7 2-7 5-13 1-5 1-2 4-7 1-1 0-1 0-0 0-0 0-0	0-1 0-0 1-3 2-5 1-2 1-4 0-0 0-0 0-0 0-0 0-1 0-0 0-0 0-0	2-5 2-2 1-3 1-1 3-3 0-0 0-0 1-3 3-4 0-1 0-0 0-0 0-0	8 3 3 0 0 4 4 4 1 0 0 0	0 3 4 3 1 0 2 2 2 1 0 0 0	16 8 8 7 14 3 2 9 5 0 0 0 0	0 0 5 2 2 0 1 0 2 0 0 0 0 0	1 0 0 0 1 0 0 0 0 0 0 0	0 0 1 1 0 0 1 0 0 0 0 0 0 0	1 0 0 0 0 0 0 0 0 2 0 0 0 0 0 0	26 17 27 23 22 25 20 17 17 17 2 1 1
Johnson * Mensah * Butler * Bradley * Bradley * Seiko Parrish LeDee Arop Saunders Barnett Alger Broughton, Ty,	7-10 3-5 3-7 2-7 5-13 1-5 1-2 4-7 1-1 0-1 0-0 0-0 0-0 0-0	0-1 0-0 1-3 2-5 1-2 1-4 0-0 0-0 0-0 0-0 0-1 0-0 0-0 0-0	2-5 2-2 1-3 1-1 3-3 0-0 0-0 1-3 3-4 0-1 0-0 0-0 0-0 0-0 0-0	8 3 3 0 0 4 4 4 1 0 0 0 0 0	0 3 4 3 1 0 2 2 1 0 0 0 0 0	16 8 8 7 14 3 2 9 5 0 0 0 0 0 0 0	0 0 5 2 2 2 0 1 0 2 0 0 0 0 0 0	1 0 0 0 1 0 0 0 0 0 0 0 0 0	0 0 1 1 0 0 0 0 0 0 0 0 0 0 0	1 0 0 0 0 0 0 0 0 2 0 0 0 0 0 0 0 0 0	26 17 27 23 22 25 20 17 17 17 2 1 1 1 1
Johnson * Mensah * Butler * Trammell * Bradley * Seiko Parrish LeDee Arop Saunders Barnett Alger Broughton, Ty. Broughton, Tr.	7-10 3-5 3-7 2-7 5-13 1-5 1-2 4-7 1-1 0-1 0-0 0-0 0-0	0-1 0-0 1-3 2-5 1-2 1-4 0-0 0-0 0-0 0-0 0-1 0-0 0-0 0-0	2-5 2-2 1-3 1-1 3-3 0-0 0-0 1-3 3-4 0-1 0-0 0-0 0-0	8 3 3 0 0 4 4 4 1 0 0 0 0 0 0 0	0 3 4 3 1 0 2 2 2 1 0 0 0	16 8 8 7 14 3 2 9 5 0 0 0 0	0 0 5 2 2 0 1 0 2 0 0 0 0 0	1 0 0 0 1 0 0 0 0 0 0 0 0 0 0	0 0 1 1 0 0 1 0 0 0 0 0 0 0	1 0 0 0 0 0 0 0 0 2 0 0 0 0 0 0	26 17 27 23 22 25 20 17 17 17 2 1 1
Johnson * Mensah * Butler * Bradley * Bradley * Seiko Parrish LeDee Arop Saunders Barnett Alger Broughton, Ty,	7-10 3-5 3-7 2-7 5-13 1-5 1-2 4-7 1-1 0-1 0-0 0-0 0-0 0-0	0-1 0-0 1-3 2-5 1-2 1-4 0-0 0-0 0-0 0-0 0-1 0-0 0-0 0-0	2-5 2-2 1-3 1-1 3-3 0-0 0-0 1-3 3-4 0-1 0-0 0-0 0-0 0-0 0-0	8 3 3 0 0 4 4 4 1 0 0 0 0 0	0 3 4 3 1 0 2 2 1 0 0 0 0 0	16 8 8 7 14 3 2 9 5 0 0 0 0 0 0 0	0 0 5 2 2 2 0 1 0 2 0 0 0 0 0 0	1 0 0 0 1 0 0 0 0 0 0 0 0 0	0 0 1 1 0 0 0 0 0 0 0 0 0 0 0	1 0 0 0 0 0 0 0 0 2 0 0 0 0 0 0 0 0 0	26 17 27 23 22 25 20 17 17 17 2 1 1 1 1

Halftime: San Diego State 33, San Jose State 14. FG%: San Diego State 46.6, San Jose State 34.7. 3F6%: San Diego State 31.3, San Jose State 21.1. FT%: San Jose State 72.2, San Diego State 59.1. Officials: Shawn Lehigh, Randy Richardson, James Ford. Technicals: Perry (San Jose State.



GAME 22 Nevada 75 No. 22 San Diego State 66

Jan. 31, 2023 | Reno, Nev. Lawlor Events Center | Att.: 9,357

RENO, Nev. – Jarod Lucas scored 26 points and Will Baker had 19 points and eight rebounds as Nevada beat No. 22 San Diego State 75-66 on Tuesday night.

Kenan Blackshear added 18 points and seven assists for the Wolf Pack (17-6, 7-3 MW), who won their second consecutive home game against a ranked opponent for the first time in program history. Nevada defeated then-No. 25 New Mexico 97-94 in double overtime last week.

Matt Bradley scored 16 points to lead the Aztecs (17-5, 8-2 MW).

Neither team had more than a three-point lead from the 9:27 mark of the second half until Blackshear made a layup to give Nevada a 67-62 advantage with 1:57 to play.

The Wolf Pack went 6 for 6 from the free throw line in the final 69 seconds to seal it.

Nevada's victory snapped SDSU's nine-game winning streak in the series.

Baker scored five points as Nevada opened the second half with a 14-5 spurt to take a 42-35 lead. But then Lamont Butler drained a 3-pointer and Aguek Arop made a layup as SDSU quickly answered and tied it at 42 with 12:52 to play.

SDSU's Darrion Trammell was assessed a technical foul in the opening minutes when Lucas was knocked down after a whistle in front of the Nevada bench. Some jawing ensued and San Diego State coaches had to restrain some Aztecs players from leaving their bench.

Lucas and Bradley each had 11 points at the 7:23 mark of the first half, more than half their team's total in a 20-20 game.

Lucas, a senior who transferred from Oregon State following the 2021-22 season, scored seven points during a 10-1 Nevada run that erased the Aztecs' 11-4 lead. But neither team had more than a four-point edge the rest of the half and SDSU took a 30-28 advantage into the break.



GAME 23 No. 22 San Diego State 72 Boise State 52

Feb. 3, 2023 | San Diego, Calif. Viejas Arena | Att.: 12,414

SAN DIEGO – Nathan Mensah scored 17 points as No. 22 San Diego State raced past Boise State 72-52 Friday night in a showdown of the Mountain West Conference's top two teams.

Keshad Johnson added 10 for SDSU (18-5, 9-2), which regained sole possession of first place. Bradley came in leading the Aztecs at 13.2 points per game but didn't score until making a jumper with 9:16 to play, finishing with three points. Trammell came in averaging 11.1 and didn't score until making a shot earlier in the second half, finishing with four.

Max Rice scored 16 for Boise State (18-6, 8-3), which was without its point guard Marcus Shaver Jr., who was out with a high ankle sprain.

The Aztecs raced to a 43-21 halftime lead despite getting zero points from Bradley and Trammell. Mensah led the way with 12 points and Adam Seiko had nine.

Mensah had six points during a 14-0 run that carried the Aztecs to a 29-10 lead with 5:47 left before halftime. Seiko made two 3-pointers, including a 27-footer to cap the run just before a timeout.

The combination of SDSU's defense and the absence of Shaver was too much for the Broncos. BSU shot only 33.3% in the first half and was called for a 10-second violation late in the first half. The Aztecs blocked three shots in the first 20 minutes, two by Aguek Arop and one by Mensah.

Mensah blocked a shot with three minutes left that set up a slam dunk by Johnson on an alley-oop pass from Seiko for a 70-50 lead. Mensah drew 10 fouls and made 9 of 12 free throws.

BIG PICTURE

<u>San Diego State:</u> It'll be touch-and-go whether the Aztecs remain in the AP Top 25. After popping back into the poll on Monday, the Aztecs lost 75-66 at Nevada on Tuesday night.

San Diego	Sta	te FG	3FG	FT	R	F	TP	A	TO	s	В	MP
Johnson	*]-]	0-0	2-2	4	2	4	0	0	0	0	20
Mensah	*	1-3	0-0	2-2	4	3	4	0	3	0	0	20
Butler	*	1-6	1-3	0-0	2	5	3	5	2	0	0	21
Trammell	*	4-10	0-5	0-0	1	2	10	4	2	2	0	22
Bradley	*	6-14	3-8	1-1	3	1	16	2	0	0	0	27
<u>Seiko</u>		2-4	2-4	0-0	1	2	6	1	1	1	0	25
Parrish		1-4	1-3	3-4	3	4	6	0	0	0	0	24
LeDee		3-4	0-0	2-2	5	3	8	1	1	0	0	20
Arop		2-2	0-0	5-6	2	0	9	0	1	0	1	22
TEAM					3				1			
Totals		21-48	7 0 2	17-19	28	22	66	13	11	3	1	200
Iotais		Z1-48	7-23	17-19	20	44	00	13		3		200
										-	-	
Nevada		FG	3FG	FT	R	F	TP	A	TO	s	В	MP
<u>Nevada</u> Williams	*	FG 0-3	3FG 0-2	FT 0-0	R 4	F 4	TP	A 2	TO	S	B	<u>MP</u> 24
<u>Nevada</u> Williams Coleman	*	FG 0-3 3-6	3FG 0-2 3-6	FT 0-0 2-2	R 4	F 4	TP 0 11	A 2 2	TO 1	S 1	B 0 3	<u>MP</u> 24 39
<u>Nevada</u> Williams	* * *	FG 0-3 3-6 6-10	3FG 0-2 3-6 0-2	FT 0-0 2-2 7-7	R 4 3 9	F 4 2	TP 0 11 19	A 2 2 0	TO	S 1 1 0	B 0 3 0	<u>MP</u> 24 39 32
Nevada Williams Coleman Baker Lucas	* * *	FG 0-3 3-6 6-10 9-14	3FG 0-2 3-6 0-2 1-4	FT 0-0 2-2 7-7 7-8	R 4 3 9 4	F 4 2 1	TP 0 11 19 26	A 2 2 0 0	TO 1	S 1 1 0	B 0 3 0 0	MP 24 39 32 38
Nevada Williams Coleman Baker Lucas Blackshear	* * *	FG 0-3 3-6 6-10 9-14 7-14	3FG 0-2 3-6 0-2 1-4 1-3	FT 0-0 2-2 7-7 7-8 3-4	R 4 3 9 4	F 4 2 1 1 2	TP 0 11 19 26 18	A 2 2 0 0 7	TO 1 2 1	S 1 1 0 1 2	B 0 3 0 0	MP 24 39 32 38 36
Nevada Williams Coleman Baker Lucas	* * *	FG 0-3 3-6 6-10 9-14	3FG 0-2 3-6 0-2 1-4	FT 0-0 2-2 7-7 7-8	R 4 3 9 4	F 4 2 1	TP 0 11 19 26	A 2 2 0 0	TO 1	S 1 1 0	B 0 3 0 0	MP 24 39 32 38
Nevada Williams Coleman Baker Lucas Blackshear	* * *	FG 0-3 3-6 6-10 9-14 7-14	3FG 0-2 3-6 0-2 1-4 1-3	FT 0-0 2-2 7-7 7-8 3-4	R 4 3 9 4	F 4 2 1 1 2	TP 0 11 19 26 18	A 2 2 0 0 7	TO 1 2 1	S 1 1 0 1 2	B 0 3 0 0	MP 24 39 32 38 36
Nevada Williams Coleman Baker Lucas Blackshear Davidson	* * *	FG 0-3 3-6 6-10 9-14 7-14 0-1	3FG 0-2 3-6 0-2 1-4 1-3 0-0	FT 0-0 2-2 7-7 7-8 3-4 0-0	R 4 3 9 4 1 2	F 4 1 1 2 5	TP 0 11 19 26 18 0	A 2 2 0 0 7 1	TO 1 2 1 1 0	S 1 1 0 1 2 0	B 0 3 0 0 1 0	MP 24 39 32 38 36 13
Nevada Williams Coleman Baker Lucas Blackshear Davidson Foster	* * *	FG 0-3 3-6 6-10 9-14 7-14 0-1 0-1	3FG 0-2 3-6 0-2 1-4 1-3 0-0 0-0	FT 0-0 2-2 7-7 7-8 3-4 0-0 1-2	R 4 3 9 4 1 2 0 1 0	F 4 2 1 1 2 5 0	TP 0 11 19 26 18 0 1	A 2 2 0 0 7 1 0	1 1 2 1 1 0 0	s 1 1 0 1 2 0 0	B 0 3 0 0 1 0 0	MP 24 39 32 38 36 13 11
Nevada Williams Coleman Baker Lucas Blackshear Davidson Foster Powell	* * *	FG 0-3 3-6 6-10 9-14 7-14 0-1 0-1 0-1	3FG 0-2 3-6 0-2 1-4 1-3 0-0 0-0 0-0	FT 0-0 2-2 7-7 7-8 3-4 0-0 1-2 0-0	R 4 3 9 4 1 2 0 1	F 4 2 1 1 2 5 0 0	TP 0 11 19 26 18 0 1 0	A 2 2 0 0 7 1 0 0	TO 1 1 1 1 1 0 0 0 0	S 1 1 2 0 0 0 0	B 0 3 0 0 1 0 0 0 0 0	MP 24 39 32 38 36 13 11 7

Halftime: San Diego State 30, Nevada 28. FG%: Nevada 50.0, San Diego State 43.8. 3FG%: San Diego State 30.4, Nevada 29.4. FT%: San Diego State 89.5, Utah State 87.0. Officials: Randy McCall, Eric Curry, DG Nekon. Technicals: Trammell (San Diego State).

Boise State	FG	3FG	FT	R	F	TP	Α	TO	S	B	MP
Degenhart *	4-10	1-4	0-0	4	4	9	1	1	1	0	27
Smith *	1-4	0-0	0-2	5	4	2	2	1	0	1	30
Agbo *	2-7	0-3	5-5	5	3	9	0	2	0	0	30
Rice *	7-15	0-5	2-2	1	3	16	2	0	3	0	35
Whiting *	0-2	0-2	0-0	4	0	0	2	4	0	0	16
Kuzmonovic	2-7	1-3	3-6	0	2	8	0	2	0	0	26
Young	0-1	0-1	1-2	4	0	1	1	0	0	1	12
Sylla	1-3	0-0	1-2	1	2	3	0	0	0	0	11
Minler	2-3	0-0	0-0	2	3	4	0	0	0	0	9
Smith	0-0	0-0	0-0	0	0	0	0	0	0	0	1
<u>NgaNga</u>	0-0	0-0	0-0	1	0	0	0	0	0	0	3
TEAM				1				2			
Totals	19-52	2-18	12-19	28	21	52	8	12	4	2	200
San Diego St	ate FG	3FG	FT	R	F	TP	A	TO	s	В	MP
Johnson *	5-5	0-0	0-1	5	1	10	0	1	0	0	23
Mensah *	4-4	0-0	9-12	6	1	17	0	1	0	2	25
Butler *	3-7	0-1	1-2	3	4	7	5	1	1	0	24
Trammell *	2-7	0-2	0-0	2	2	4	7	3	1	0	26
Bradley *	1-6	0-4	1-2	0	2	3	0	1	0	0	25
Arop	3-4	1.1	0-0	4	1	7	0	1	1	2	13
Seiko	3-7	3-7	0-0	0	0	9	1	1	0	0	19
Parrish	2-4	0-1	0-0	5	3	4	0	1	0	0	23
LeDee	2-5	0-1	5-6	4	2	9	0	0	0	0	16
Saunders	0-2	0-1	0-0	1	1	2	0	0	0	0	2
Johnson Jr.	0-0	0-0	0-0	1	0	0	0	0	0	0	1
Barnett	0-0	0-0	0-0	0	0	0	0	0	0	0	1
Alger	0-0	0-0	0-0	0	0	0	0	0	0	0	1
Brougton, Ty.	0-0	0-0	0-0	0	0	0	0	0	0	0	1
TEAM				5				0			
Totals	26-51	4-18	16-23	36	18	72	13	10	3	4	200

Halftime: San Diego State 43, Boise State 21. FG%: San Diego State 51.0, Boise State 36.5. 3FG%: San Diego State 22.2, Boise State 11.1.FT%: San Diego State 69.6, Boise State 63.2. Officials: Tony Padilla, Verne Harris, Mike Scyphers. Technicals: bench (San Diego State).



GAME 24 No. 25 San Diego State 63 Utah State 61

Feb. 8, 2023 | Logan, Utah Dee Glen Smith Spectrum | 8,756

LOGAN, Utah - Matt Bradley scored 18 points and No. 25 San Diego State held on to beat Utah State 63-61 on Wednesday night.

Bradley made his first seven shots and went 7 of 10 from the field overall to help keep the Aztecs (19-5, 10-2 Mountain West) atop the conference standings.

Jaedon LeDee had 14 points and 10 rebounds, while Micah Parrish added 12 points for San Diego State. The Aztecs' top three scorers grabbed a combined 22 rebounds.

Utah State trailed by double digits much of the game until Dan Akin made a pair of free throws to cap a 9-0 run that cut San Diego State's lead to 62-61 with a minute left.

Max Shulga missed a potential winning jumper in the final seconds, and Keshad Johnson went 1 of 2 from the line with 1.8 seconds left to seal the victory for San Diego State. The Aztecs didn't score a basket over the final 5 1/2 minutes.

Steven Ashworth had 18 points, six assists and five rebounds for Utah State (19-6, 8-4). Taylor Funk added 11 points and eight rebounds for the Aggies, who lost at home for just the second time this season.

Darrion Trammell and Parrish made back-to-back 3-pointers to spark a 20-4 run that gave San Diego State a 28-17 lead late in the first half. Seven players scored for the Aztecs during that stretch.

Utah State struggled to find a spark on offense before halftime. After Ashworth hit a 3-pointer to put the Aggies up 13-8, the Aztecs limited Utah State to only three baskets over the final 13 minutes of the first half.

San Diego State increased its lead to 40-25 after Parrish and Johnson combined to score baskets over three straight possessions. Johnson capped the 7-0 spurt with a layup off a steal.

Utah State hit nine of its first 12 shots after halftime and cut a double-digit deficit to 56-51 midway through the second half. Sean Bairstow capped an 8-0 run to make it a two-possession game. Bradley and Parrish halted the run with back-to-back jumpers.

The Aggies put together another rally in the final five minutes before falling short. Still, Utah State drew several positives from how they fought their way back into the game. **BIG PICTURE**

San Diego State: Stifling defense and efficient offense helped the Aztecs carve out an early double-digit lead and escape with their ninth win in their last 11 road games against Mountain West opponents.

San Diego S	state	e FG	3FG	FT	R	F	TP	Α	TO	S	B	MP
Johnson	*	2-6	0-3	2-4	4	1	6	1	1	0	0	25
Mensah	*	0-1	0-0	0-0	3	1	0	1	0	0	3	20
Butler	*	2-12	0-3	0-0	2	2	4	5	3	1	0	36
Trammell	*	2-5	1-2	0-1	1	2	5	1	0	0	0	10
Bradley	*	7-10	2-2	2-4	6	2	18	1	2	3	0	26
Seiko		0-3	0-2	0-0	0	4	0	1	0	0	0	17
Parish		5-10	2-4	0-0	6	5	12	0	1	1	0	21
LeDee		5-9	0-1	4-4	10	1	14	1	0	0	0	21
Arop		2-7	0-0	0-0	5	3	4	0	2	1	1	23
TEAM					5				4			
Totals	2	25-63	5-17	8-13	42	21	63	11	13	6	4	200
Utah State		FG	3FG	FT	R	F	TP	A	то	s	В	MP
	*	FG 4-9	3FG 2-4	FT 1-2	<u>R</u> 9	F	TP	A 0	TO	S 2	B 3	<u>MP</u> 33
Funk	*									-		
<u>Funk</u> Dorius		4-9	2-4	1-2	9	2	11	0	1	2	3	33
Funk Dorius Bairstow	*	4-9 3-4	2-4 0-0	1-2 1-2	9	2	11 7	0	1	2	3	<u>33</u> 19
<u>Funk</u> Dorius Bairstow Ashworth	*	4-9 3-4 4-13	2-4 0-0 1-5	1-2 1-2 0-0	9 3 6	2 1 2	11 7 9	0 0 4	1 1 0	2 1 1	3 2 1	33 19 35
<u>Funk</u> Dorius Bairstow Ashworth	* * *	4-9 3-4 4-13 5-11	2-4 0-0 1-5 2-5	1-2 1-2 0-0 6-6	9 3 6 5	2 1 2 2	11 7 9 18	0 0 4	1 1 0 2	2 1 1 0	3 2 1 0	33 19 35 38
Funk Dorius Bairstow Ashworth Shulga	* * *	4-9 3-4 4-13 5-11 2-11	2-4 0-0 1-5 2-5 0-3	1-2 1-2 0-0 6-6 3-6	9 3 6 5 3	2 1 2 2 2 2	11 7 9 18 7	0 0 4 6 1	1 1 0 2 3	2 1 1 0 2	3 2 1 0 0	33 19 35 38 35 26
Funk Dorius Bairstow Ashworth Shulga Akin Hamoda	* * *	4-9 3-4 4-13 5-11 2-11 1-1	2-4 0-0 1-5 2-5 0-3 0-0	1-2 1-2 0-0 6-6 3-6 5-6	9 3 6 5 3 3	2 1 2 2 2 2 5	11 7 9 18 7 7	0 0 4 6 1 0	1 0 2 3 2	2 1 1 0 2 1	3 2 1 0 0	33 19 35 38 35
Funk Dorius Bairstow Ashworth Shulga Akin	* * *	4-9 3-4 4-13 5-11 2-11 1-1 1-3	2-4 0-0 1-5 2-5 0-3 0-0 0-2	1-2 1-2 0-0 6-6 3-6 5-6 0-0	9 3 6 5 3 3 1	2 1 2 2 2 5 0	11 7 9 18 7 7 2	0 0 4 6 1 0 1	1 0 2 3 2 1	2 1 0 2 1 0	3 2 1 0 0 0 0	33 19 35 38 35 26 8

Halftime: San Diego State 44, Utah State 28. FG%: San Diego State 39.7, Utah State 38.5. 3FG%: San Diego State 29.4, Utah State 26.3. F1%: Utah State 72.7, San Diego State 61.5. Officials: Mike Reed, John Higgins, Nate Harris. Technicals: Seiko, coach (San Diego State); Ashworth, Funk, coach (Utah State).





GAME 25 No. 25 San Diego State 82 UNLV 71

Feb. 11, 2023 | San Diego, Calif. Viejas Arena | Att.: 12,414

SAN DIEGO – Adam Seiko scored all 18 points on 3-pointers and Matt Bradley added 17 points for No. 25 San Diego, the Mountain West Conference front-runner that beat UNLV 82-71 Saturday for its third straight win and seventh in eight games.

The Aztecs (20-5, 11-2 MWC) buried the Runnin' Rebels in a blizzard of 3-pointers and slam dunks, including during a 14-0 run midway through the first half, to sweep the season series and top UNLV the fifth straight time. Keshad Johnson scored 11 of his 14 points in the game's first 6 1/2 minutes and Nathan Mensah had 11 points and 11 rebounds.

SDSU has won 20 games in all six seasons under coach Brian Dutcher and for the 18th time since his predecessor and former boss, Steve Fisher, took over what had been a floundering program in 1999-2000.

Elijah Harkless scored 24 for UNLV (16-9, 5-8) before fouling out with 2:05 to go. Keshon Gilbert added 19 for the Runnin' Rebels, who didn't get their first assist until two minutes into the second half.

SDSU led by 23 points with 7:45 to play before the Rebels cut the gap. The Aztecs made 12 of 28 3-pointers overall and 7 of 19 in the first 20 minutes, when they dominated from the opening tip and led 43-23 at halftime.

SDSU opened the game with alley-oop slam dunks by Mensah and Johnson, with Lamont Butler assisting on both, and then began raining 3s on the Runnin' Rebels.

Seiko and Micah Parrish opened the 14-0 run with 3-pointers before the Aztecs showed a strong inside game with three straight slam dunks by Butler, Mensah - who converted a 3-point play and Bradley to take a 30-11 lead. Butler grabbed a loose ball and swooped in for his dunk and Bradley had a steal to set up his dunk.

Johnson's early points included a 3-pointer and a steal, after which he went coast-to-coast for a layup. Seiko had three 3-pointers in each half.

The Aztecs had 21 turnovers, including 13 in the second half.

BIG PICTURE

<u>San Diego State</u>: The Aztecs should solidify their spot in The Associated Press Top 25 after winning 63-61 at Utah State on Wednesday night and then easily handling UNLV. SDSU held on against Utah State after blowing most of a 16-point halftime lead.

UNLV		FG	3FG	FT	R	F	TP	A	TO	S	B	MP
lwuakor	*	0-0	0-0	0-0	1	2	0	0	1	0	0	20
Parquet	*	1-4	0-1	0-0	1	1	2	1	0	2	1	21
Gilbert	*	7-12	0-1	5-5	2	4	19	3	4	0	0	27
Rodriguez	*	0-8	0-6	3-4	4	2	3	0	1	0	0	27
Harkless	*	5-12	3-6	11-13	23	5	24	2	3	2	0	29
McCabe		1-5	0-2	0-0	0	0	2	1	0	0	0	16
Muoka		5-6	0-0	2-4	3	1	12	0	0	2	0	20
Webster		1-3	1-3	0-0	2	0	3	0	0	0	0	17
Nowell		2-4	2-3	0-0	0	2	6	3	0	4	0	23
TEAM					7				1			
Totals		22-54	6-22	21-26	23	17	71	10	10	10	1	200
<u>San Diego</u>			3FG	FT	R	F	TP	Α	TO	S	B	MP
Johnson	*	6-9	3FG 1-2	FT 1-2	R 4	3	14	A 2	TO 0	S 1	B 1	22
	*				4	3			0 1			22 24
Johnson	*	6-9	1-2	1-2	4	3	14	2	0	1	1	22
Johnson Mensah	*	6-9 4-7	1-2 0-0	1-2 3-5	4	3 2 4 1	14 11	2 0 7 6	0 1	1 0	1	22 24
Johnson Mensah Butler	* * *	6-9 4-7 3-8	1-2 0-0 1-5	1-2 3-5 0-0	4 11 7	3 2 4 1 3	14 11 7	2 0 7	0 1 5	1 0 1	1 0 0	22 24 26
Johnson Mensah Butler Trammell	* * *	6-9 4-7 3-8 0-4	1-2 0-0 1-5 0-2	1-2 3-5 0-0 0-0	4 11 7 1	3 2 4 1	14 11 7 0	2 0 7 6	0 1 5 6	1 0 1 0	1 0 0 2	22 24 26 23
Johnson Mensah Butler Trammell Bradley	* * *	6-9 4-7 3-8 0-4 6-8	1-2 0-0 1-5 0-2 3-5	1-2 3-5 0-0 0-0 2-2	4 11 7 1 4	3 2 4 1 3	14 11 7 0 17	2 0 7 6 2	0 1 5 6 1	1 0 1 0 1	1 0 0 2 1	22 24 26 23 25
Johnson Mensah Butler Trammell Bradley LeDee	* * *	6-9 4-7 3-8 0-4 6-8 2-5	1-2 0-0 1-5 0-2 3-5 0-0	1-2 3-5 0-0 0-0 2-2 2-3	4 11 7 1 4 3	3 2 4 1 3 3	14 11 7 0 17 6	2 0 7 6 2 1	0 1 5 6 1 2	1 0 1 0 1	1 0 0 2 1 1	22 24 26 23 25 20
Johnson Mensah Butler Trammell Bradley LeDee Seiko	* * *	6-9 4-7 3-8 0-4 6-8 2-5 6-11	1-2 0-0 1-5 0-2 3-5 0-0 6-10	1-2 3-5 0-0 0-0 2-2 2-3 0-0	4 11 7 1 4 3 2	3 2 4 1 3 3 2	14 11 7 0 17 6 18	2 0 7 6 2 1 1	0 1 5 6 1 2 1	1 0 1 1 1 0	1 0 0 2 1 1 0	22 24 26 23 25 20 25
Johnson Mensah Butler Trammell Bradley LeDee Seiko Parrish	* * *	6-9 4-7 3-8 0-4 6-8 2-5 6-11 4-8	1-2 0-0 1-5 0-2 3-5 0-0 6-10 1-4	1-2 3-5 0-0 0-0 2-2 2-3 0-0 0-0	4 11 7 1 4 3 2 4	3 2 4 1 3 3 2 3	14 11 7 0 17 6 18 9	2 0 7 6 2 1 1 1	0 1 5 6 1 2 1 1	1 0 1 1 1 0 1 1	1 0 2 1 1 0 0	22 24 26 23 25 20 25 20 25 24
Johnson Mensah Butler Trammell Bradley LeDee Seiko Parrish Arop	* * *	6-9 4-7 3-8 0-4 6-8 2-5 6-11 4-8 0-0	1-2 0-0 1-5 0-2 3-5 0-0 6-10 1-4 0-0	1-2 3-5 0-0 0-0 2-2 2-3 0-0 0-0 0-0 0-0	4 11 7 1 4 3 2 4 1	3 2 4 1 3 3 2 3 2 3 2	14 11 7 0 17 6 18 9 0	2 0 7 6 2 1 1 1 3	0 1 5 6 1 2 1 1 1	1 0 1 1 1 0 1 0	1 0 2 1 1 0 0 0 0	22 24 26 23 25 20 25 25 24 9

Halftime: San Diego State 43, UNLV 23. FG%: San Diego State 51.7, UNLV 40.7. 3FG%: San Diego State 42.9, UNLV 27.3. FT%: UNLV 80.8, San Diego State 66.7. Officials: Verne Harris, Kelly Pfeifer, Glen Mayberry. Technicals: LeDee (San Diego State).



GAME 26 No. 21 San Diego State 45 Fresno State 43

Feb. 15, 2023 | Fresno, Calif. Save Mart Center | Att.: 7,012

FRESNO, Calif. - Matt Bradley scored 10 points and No. 21 San Diego State slipped past Fresno State 45-43 on Wednesday night.

"I told the guys I don't care what anybody says, it was a beautiful win," San Diego State coach Brian Dutcher said. "We find a way to win. That's it."

San Diego State (21-5, 12-2 Mountain West Conference) has won four in a row and eight of nine overall, extending its win streak against the Bulldogs to eight games.

Nathan Mensah had eight points, eight rebounds and four blocks for SDSU, and Keshad Johnson added seven points and eight boards.

Isaiah Hill converted a three-point play and Anthony Holland made a 3-pointer before Jemarl Baker Jr. hit a turnaround jumper to cap an 8-0 run that gave Fresno State a 41-40 lead with 4:51 to play.

Darrion Trammell answered with a layup about a minute later and Jaedon LeDee hit one of two free throws to put SDSU ahead by two.

Hill made a layup that tied it 43-all with 2:42 remaining, but Fresno State went 0 for 6 from the field the rest of the way. LeDee sank one of two free throws with 2:07 left to give the Aztecs a 44-43 lead, and Mensah added a foul shot with six seconds to go. Hill missed a shot for the Bulldogs as time expired.

"I couldn't be more proud of our effort, how we hung together," Dutcher said. "Sometimes when things aren't going well, teams will crumble. They'll separate. They'll get frustrated. And we just stay singularly focused on trying to win the game."

Hill led Fresno State (9-16, 5-9) with 16 points and Eduardo Andre had 10 points, nine rebounds, two blocks and two steals.

The Bulldogs shot 31% (17 of 55) from the field and went just 2 of 25 from 3-point range.

Hill scored 11 points and Andre added eight points with five rebounds in the first half as Fresno State took a 25-23 lead into the break despite shooting 1 of 10 from 3-point distance and committing 10 turnovers.

Fresno State shot 6 of 28 (21.4%) from the field and scored just 18 points in the second half.

San Diego State is 9-0 this season when holding its opponent under 60 points.

UP NEXT

San Diego State hosts Colorado State on Tuesday.

San Diego	Sto	ite FG	3FG	FT	R	F	TP	A	TO	s	B	MP
Johnson	*	2-4].]	2-3	10	2	7	0	2	1	0	29
Mensah	*	3-5	0-0	2-6	8	1	8	2	1	0	4	24
Butler	*	1-6	0-2	0-0	2	1	2	1	1	2	0	29
Trammell	*	2-6	0-1	0-0	1	0	4	2	0	3	0	26
Bradley	*	4-12	2-3	0-1	3	1	10	3	2	3	1	29
Seiko		0-1	0-1	0-0	0	0	0	1	0	0	0	19
Parrish		2-8	2-3	0-0	3	1	6	0	1	0	0	19
LeDee		1-6	0-0	4-6	5	2	6	0	1	0	0	12
Arop		1-1	0-0	0-0	1	4	2	0	2	1	1	13
TEAM					1				2			
Totals		16-49	5-11	8-16	34	12	45	9	12	10	6	200
				• • •	•••						•	200
											-	
Fresno Sta		FG	3FG	FT	R	F	TP	A	то	s	B	MP
Fresno Sto Andre	*	FG 5-10	3FG 0-0	FT 0-0	R 9		TP 10	A 3	TO 2	S 2	B 2	<u>MP</u> 34
<mark>Fresno Sto</mark> Andre Baker Jr.	*	FG	3FG 0-0 0-10	FT	R	F 5	TP 10 4	A 3	TO 2 0	s	B 2 0	MP 34 34
<u>Fresno Sto</u> Andre Baker Jr. Hill	* * *	FG 5-10	3FG 0-0	FT 0-0	R 9	F	TP 10	A 3 1 3	TO 2 0 5	S 2	B 2	MP 34 34 35
<mark>Fresno Sto</mark> Andre Baker Jr.	*	FG 5-10 2-14	3FG 0-0 0-10	FT 0-0 0-0	R 9 5	F 5	TP 10 4	A 3	TO 2 0	S 2 0	B 2 0	MP 34 34
<u>Fresno Sto</u> Andre Baker Jr. Hill	* * *	FG 5-10 2-14 6-16	3FG 0-0 0-10 1-9	FT 0-0 0-0 3-3	R 9 5 6	F 5 1 3	TP 10 4 16	A 3 1 3	TO 2 0 5	S 2 0	B 2 0 0	MP 34 34 35
Fresno Sta Andre Baker Jr. Hill Colimerio	* * *	FG 5-10 2-14 6-16 0-2	3FG 0-0 0-10 1-9 0-0	FT 0-0 0-0 3-3 0-0	R 9 5 6 4	F 5 1 3	TP 10 4 16 0	A 3 1 3 0	TO 2 0 5 2	S 2 0 0	B 2 0 0 0	MP 34 34 35 31
Fresno Sta Andre Baker Jr. Hill Colimerio Holland	* * *	FG 5-10 2-14 6-16 0-2 1-3	3FG 0-0 0-10 1-9 0-0 1-2	FT 0-0 0-0 3-3 0-0 0-0	R 9 5 6 4 9	F 5 1 3 1 3	TP 10 4 16 0 3	A 3 1 3 0 1	TO 2 0 5 2 1	S 2 0 0 1 2	B 2 0 0 0 0	MP 34 34 35 31 34
Fresno Sto Andre Baker Jr. Hill Colimerio Holland Yap	* * *	FG 5-10 2-14 6-16 0-2 1-3 1-5	3FG 0-0 0-10 1-9 0-0 1-2 0-2	FT 0-0 0-0 3-3 0-0 0-0 4-4	R 9 5 6 4 9	F 5 1 3 1 3 0	TP 10 4 16 0 3 6	A 3 1 3 0 1 0	TO 2 0 5 2 1	S 2 0 0 1 2 0	B 2 0 0 0 0 0 0	MP 34 34 35 31 31 34 15
Fresno Sta Andre Baker Jr. Hill Colimerio Holland Yap Campbell	* * *	FG 5-10 2-14 6-16 0-2 1-3 1-5 2-5	3FG 0-0 0-10 1-9 0-0 1-2 0-2 0-2 0-3	FT 0-0 0-0 3-3 0-0 0-0 4-4 0-0	R 9 5 6 4 9 1 2	F 5 1 3 1 3 0 0	TP 10 4 16 0 3 6 4	A 3 1 3 0 1 0 0	TO 2 0 5 2 1 1 0	S 2 0 1 2 0 0 0 0	B 2 0 0 0 0 0 0 1	MP 34 34 35 31 34 15 14

Halftime: Fresno State 25, San Diego State 23. FG%: San Diego State 32.7, Fresno State 30.9. 3FG%: San Diego State 45.5, Fresno State 7.7. FT%: Fresno State 100.0, San Diego State 50.0, Officials: Gregory Nixon, Larry Spaulding, Tommy Nunez. Technicals: none.



<u>GAME 27</u> No. 22 San Diego State 77 Colorado State 58

Feb. 21, 2023 | San Diego, Calif. Viejas Arena | Att.: 12,414

SAN DIEGO – Jaedon LeDee scored 14 points and Matt Bradley scored 10 of his 13 in the first four minutes of the second half for No. 22 San Diego State, which overwhelmed Colorado State 77-58 Tuesday night for its fifth straight win.

Bradley, SDSU's leading scorer, appeared to hurt a finger on his left hand and was subbed out during a timeout with 7:47 left and the Aztecs leading 69-48. He returned with 4:55 to go but didn't play the final two minutes.

Micah Parrish added 12 and Lamont Butler and Darrion Trammell had 11 each for SDSU (22-5, 13-2 Mountain West), which solidified its lead in the conference race. The Aztecs have won nine of their last 10 games dating to an 82-76 overtime win at Colorado State on Jan. 18.

John Tonje scored 18 and Isaiah Rivera 15 for the Rams (12-16, 4-11), who have lost seven of nine.

The Aztecs used their trademark tough defense to take a 41-26 lead at halftime, when Bradley had just three points. But the senior guard got hot right away in the second half, hitting a 3-pointer, a jumper, a layup and another 3-pointer that gave the Aztecs a 52-32 lead and forced the Rams to call time out.

Bradley's only points in the first half came in a 3-point play less than four minutes in. Lamont Butler also converted a 3-point play and Darrion Trammell hit a 3-pointer to help the Aztecs start to pull away.

But it was the Aztecs' defense that stood out. They forced a shotclock violation and a 10-second violation early on, and the Rams had 10 turnovers in the first half.

BIG PICTURE

San Diego State: The Aztecs have beaten the Rams 10 times in the last 12 games overall and 10 of the last 12 times at Viejas Arena.

<u>Colorado State</u>: The Rams were coming off a thrilling finish at Fresno State, when they outscored the Bulldogs 12-2 in the final 1:30 to win 60-57. The Aztecs scored only 45 points in beating the Bulldogs by two points three nights earlier.

Colorado Sta	te FG	3FG	FT	R	F	TP	Α	TO	s	B	MP
Cartier *	1-3	0-1	0-0	4	4	2	1	3	0	0	24
Tonje *	7-12	1-3	3-4	3	2	18	1	1	1	0	27
Stevens *	7-13	0-2	1-1	1	1	15	2	3	2	0	38
Hebb *	0-4	0-1	2-2	2	1	2	1	1	0	0	15
Rivera *	1-1	0-0	0-0	1	2	2	1	2	0	0	12
Jackson	3-4	0-0	1-2	7	3	7	0	2	1	0	25
Moors	2-4	0-1	0-0	2	2	4	0	0	0	0	17
Lake	1-5	1-4	0-0	1	1	3	1	1	1	0	24
Palmer	2-4	1-2	0-0	3	2	5	1	0	0	1	19
Young	0-0	0-0	0-0	0	0	0	1	0	0	0	42
TEAM				2				3			
Totals	24-50	3-14	7-9	26	18	58	9	16	5	1	200
San Diego St		3FG	FT	R	F	TP	A	TO	s	В	MP
<u>Johnson *</u>	0-4	0-2	1-2	6	1	1	1	0	0	0	24
<u>Mensah</u> *	3-4	0-0	0-0	3	3	6	0	1	2	1	16
<u>Butler</u> *	3-4	0-1	5-5	3	1	11	5	2	3	0	24
<u>Trammell</u> *	4-8	1-3	2-3	2	0	11	5	1	0	0	29
Bradley *	5-9	2-5	1-1	2	0	13	1	1	0	1	24
LeDee	4-8	0-1	6-6	6	1	14	0	1	0	0	21
Seiko	0-3	0-2	0-0	2	1	0	0	1	0	0	20
Parrish	4-8	3-5	1-2	2	1	12	1	0	2	0	19
Arop	3-4	0-0	3-4	2	0	9	0	0	1	1	15
Saunders	0-0	0-0	0-0	1	0	0	0	0	1	0	2
Barnett	0-1	0-1	0-0	0	0	0	0	0	0	0	2
Johnson Jr.	0-0	0-0	0-0	0	0	0	0	0	0	0	2
Broughton, Ty.	0-1	0-1	0-0	0	0	0	0	0	0	0	2
Broughton, Tr.	0-0	0-0	0-0	0	0	0	0	0	0	0	2
TEAM				0				2			
Totals	26-54	6-21	19-23	29	8	77	13	9	9	3	200

Halftime: San Diego State 41, Colorado State 26. FG%: San Diego State 48.1, Colorado State 48.0. 3FG%: San Diego State 28.6, Colorado State 21.4. FT%: San Diego State 82.6, Colorado State 77.8. Officials: Jerry Pollard, Eric Curry, Scott Brown. Technicals: none.



GAME 28 No. 22 San Diego State 73 New Mexico 71

Feb. 25, 2023 | Albuquerque, N.M. The Pit | Att.: 15,431

ALBUQUERQUE, N.M. – Lamont Butler's 3-pointer at the buzzer gave No. 22 San Diego State a 73-71 win over New Mexico on Saturday night.

After Jaelen House's steal and end-to-end run for a layup with 5.6 seconds left gave New Mexico a 71-70 lead, Butler unhurriedly brought the ball up court before dropping his shot, giving him 10 points for the Aztecs (23-5, 14-2 Mountain West).

"I got the ball with around 5 seconds to go," Butler said. "I got to half court and I fumbled it a little bit. As soon as I looked up, there were 2 seconds left and I knew I had to let it go. I'm just happy the shot went in."

It appeared Micah Parrish's 3-pointer with 23 seconds left that put San Diego State up 70-66 was going to be enough. But Jamal Mashburn Jr. was fouled on a 3-point attempt with 16.7 seconds remaining and he hit all three free throws - setting the stage for the wild closing sequence.

"I was calm," Butler said. "I knew Dutch (Aztecs coach Brian Dutcher) drew up the play for me, so I knew I had to make a play to win the game. So many hours I put in, I came out today and shot the shot and I'm glad it went in."

Dutcher said the play was actually designed for Butler to take the ball to the basket.

"Obviously, I didn't draw a play up for Lamont to come down and shoot a 3 with 6 seconds," he said. "I said we have six dribbles with 6 seconds. We tried to get him up the sidelines and get him to the rim, try to win it at the rim.

"But he came to the middle, I don't know if they sent him to the middle or he came there, but he had the poise to raise up and knock down a really hard 3-point shot."

Darrion Trammell scored 18 points to lead the Aztecs, while Matt Bradley added 11 as San Diego State won a sixth straight.

Mashburn finished with 20 for New Mexico (20-9, 7-9) and House had 15.

BIG PICTURE

While the Aztecs' vaunted defense was absent for the first 30 minutes of the game, it clamped down by holding New Mexico without a bucket for more than four minutes late in the second half as they climbed back from a 56-47 deficit. Before forcing seven straight misses, San Diego State was allowing the Lobos to score at almost a 55% clip.

San Diego S	itat	te FG	3FG	FT	R	F	TP	Α	TO	S	B	MP
Johnson	*	4-7	1-1	0-0	10	1	9	0	1	1	2	29
Mensah	*	3-3	0-0	0-0	6	4	6	1	1	2	1	23
Butler	*	4-11	2-4	0-0	4	2	10	2	3	1	0	20
Trammell	*	6-15	4-9	2-4	2	1	18	3	2	2	0	32
Bradley	*	5-15	1-4	0-0	5	0	11	7	1	0	0	30
Arop		3-7	0-0	0-0	6	3	6	1	1	0	1	20
Seiko		1-4	0-2	0-0	2	1	2	1	1	0	0	19
Parrish		3-5]-]	0-0	1	1	7	2	1	0	0	20
LeDee		2-3	0-1	0-0	0	5	4	0	0	0	1	9
TEAM					5				1			
Totals	;	31-70	9-22	2-4	41	18	73	17	12	6	5	200
New Mexic	0	FG	3FG	FT	R	F	TP	A	TO	s	B	MP
	0 *	FG 4-8	3FG 0-0	FT 3-4	R 10	F	TP	A 2	TO 0	S 0	B 1	<u>MP</u> 37
Udeze												
Udeze Allick	*	4-8	0-0	3-4	10	1	11	2		0	1	37
<u>Udeze</u> Allick Mashburn Jr.	*	4-8 1-1	0-0 0-0	3-4 0-0	10 1	1	11 2	2	0	0	1	37 35
<u>Udeze Allick Mashburn Jr.</u> House	* * *	4-8 1-1 2-11	0-0 0-0 1-3	3-4 0-0 3-3	10 1 2	1 5 4	11 2 8	2 0 0	0 1 0	0 0 2	1 0 0	37 35 34
<u>Udeze Allick Mashburn Jr.</u> House	* * *	4-8 1-1 2-11 3-12	0-0 0-0 1-3 2-7	3-4 0-0 3-3 4-4	10 1 2 6	1 5 4 4	11 2 8 12	2 0 0 2	0 1 0 2	0 0 2 4	1 0 0 1	37 35 34 30
Udeze Allick Mashburn Jr. House Johnson	* * *	4-8 1-1 2-11 3-12 9-19	0-0 0-0 1-3 2-7 3-8	3-4 0-0 3-3 4-4 9-12	10 1 2 6 2	1 5 4 4 2	11 2 8 12 30	2 0 0 2 7	0 1 0 2 4	0 0 2 4 1	1 0 0 1 0	37 35 34 30 25
Udeze Allick Mashburn Jr. House Johnson Jenkins	* * *	4-8 1-1 2-11 3-12 9-19 1-3	0-0 0-0 1-3 2-7 3-8 1-1	3-4 0-0 3-3 4-4 9-12 0-0	10 1 2 6 2 3	1 5 4 4 2	11 2 8 12 30 3	2 0 0 2 7	0 1 0 2 4 1	0 0 2 4 1 0	1 0 0 1 0 0	37 35 34 30 25 22
Udeze Allick Mashburn Jr. House Johnson Jenkins Seck	* * *	4-8 1-1 2-11 3-12 9-19 1-3 3-7	0-0 0-0 1-3 2-7 3-8 1-1 2-3	3-4 0-0 3-3 4-4 9-12 0-0 3-5	10 1 2 6 2 3 3 3	1 5 4 4 2	11 2 8 12 30 3 11	2 0 2 7 7 0	0 1 0 2 4 1 3	0 0 2 4 1 0 0	1 0 1 1 0 0 0	37 35 34 30 25 22 18

Halftime: New Mexico 37, San Diego State 27. FG%: New Mexico 44.4, San Diego State 44.3. 3FG%: New Mexico 46.7, San Diego State 40.9. FT%: New Mexico 72.7, San Diego State 50.0. Officials: Mike Reed, Gregory Nixon, Glen Mayberry. Technicals: Johnson (San Diego State).

SAN DIEGO STATE SCHEDULE/RESULTS

Record: 23-5 (Home: 14-1, Away: 8-1, Neutral: 1-3) Mountain West: 14-2 (Home: 7-1, Away: 7-1)

	SDSU							San	Diego State High		
Date	NR	Opponent	SDSU	Result	W-L	Record	MW	Scorer	Rebounder	Assists	Attendance
Nov. 7	19 /20	CAL STATE FULLERTON	W	80-57	W1	1-0		Trammell - 18	Mensah - 6	Butler - 6	11,934
Nov. 11	19/20	BRIGHAM YOUNG	W	82-75	W2	2-0		LeDee - 23	Mensah - 10	Butler, Trammell - 4	12,414
Nov. 15	17/19	at Stanford	W	74-62	W3	3-0		LeDee - 14	Mensah - 6	Butler, Trammell - 6	3,954
Nov. 21	17/19	#vs. Ohio State (D)	W	88-77	W4	4-0		Bradley - 18	four players - 5	Trammell - 4	2,400
Nov. 22	17/19	#vs. 14/12 Arizona	L	70-87	LI	4-1		Trammell - 21	Mensah - 7	Trammell - 2	2,400
Nov. 23	17/19	#vs. 9/9 Arkansas	ot-L	74-78	L2	4-2		Bradley - 23	Bradley, Johnson - 7	Trammell - 2	2,400
Nov. 29	24/24	UC IRVINE	W	72-69	W1	5-2		Mensah - 18	Bradley, Mensah - 6	Trammell - 5	12,414
Dec. 2	24/24	OCCIDENTAL	W	95-57	W2	6-2		Seiko - 20	Saunders - 8	Bradley - 8	12,115
Dec. 5	22/22	TROY	W	60-55	W3	7-2		Bradley - 19	Mensah - 9	Trammell - 4	12,038
Dec. 10	22/22	^vs. Saint Mary's (D)	L	61-68	LI	7-3		Bradley - 13	LeDee - 8	Arop, Trammell - 4	4,781
Dec. 12	rv/rv	KENNESAW STATE	W	88-54	W1	8-3		Parrish - 19	Mensah - 9	Bradley, Trammell - 4	11,532
Dec. 20	rv/rv	UC SAN DIEGO	W	62-46	W2	9-3		Trammell - 18	LeDee - 12	Trammell - 4	12,414
Dec. 28	rv/rv	*AIR FORCE	W	71-55	W3	10-3	1-0	Bradley - 27	Mensah - 7	Trammell - 5	12,414
Dec. 31	rv/rv	*at UNLV (D)	W	76-67	W4	11-3	2-0	Bradley - 23	Mensah - 11	Trammell - 5	7,249
Jan. 7	rv/rv	*at Wyoming (D)	W	80-75	W5	12-3	3-0	Butler - 23	LeDee - 9	Bradley, Seiko, Trammell - 3	4,346
Jan. 10	23/25	*NEVADA	W	74-65	W6	13-3	4-0	Bradley - 17	Bradley - 10	Butler, Trammell - 4	12,183
Jan. 14	23/25	*NEW MEXICO	L	67-76	LI	13-4	4-1	Bradley - 14	Johnson - 7	Bradley - 5	12,414
Jan. 18	rv/rv	*at Colorado State	ot-W	82-76	W1	14-4	5-1	Butler - 19	Johnson - 7	Bradley - 7	6,008
Jan. 21	rv/rv	*at Air Force	W	70-60	W2	15-4	6-1	Bradley, Johnson - 13	Johnson - 10	Parrish, Trammell - 2	1,489
Jan. 25	rv/rv	*UTAH STATE	W	85-75	W3	16-4	7-1	Seiko - 25	Johnson - 10	Butler, Trammell - 4	12,239
Jan. 28	rv/rv	*SAN JOSE STATE	W	72-51	W4	17-4	8-1	Johnson - 16	Johnson, Mensah - 8	Butler - 5	12,414
Jan. 31	22/rv	*at Nevada	L	66-75	LI	17-5	8-2	Bradley - 16	LeDee - 5	Butler - 5	9,357
Feb. 3	22/rv	*BOISE STATE	W	72-52	W1	18-5	9-2	Mensah - 17	Mensah - 6	Trammell - 7	12,414
Feb. 8	25/23	*at Utah State	W	63-61	W2	19-5	10-2	Bradley - 18	LeDee - 10	Butler - 5	8,765
Feb. 11	25/23	*UNLV	W	82-71	W3	20-5	11-2	Seiko - 18	Mensah - 11	Butler - 7	12,414
Feb. 15	21/20	*at Fresno State	W	45-43	W4	21-5	12-2	Bradley - 10	Johnson - 10	Bradley - 3	7,012
Feb. 21	22/20	*COLORADO STATE	W	77-58	W5	22-5	13-2	LeDee - 14	Johnson, Ledee - 6	Butler, Trammell - 5	12,414
Feb. 25	22/20	*at New Mexico	W	73-71	W6	23-5	14-2	Trammell - 18	Johnson - 10	Bradley - 7	15,431
Feb. 28		*at Boise State									
March 4		*WYOMING									
March 9		+MW Quarterfinal									
March 10		+MW Semifinal									
March 11		+MW Championship									

Caps denotes home game. # - Maui Jim Maui Invitational (Lahaina, Maui). ^ - Jerry Colangelo Classic (Phoenix, Ariz.). * – Mountain West Game. + - Mountain West Men's Basketball Championship (Thomas & Mack Center; Las Vegas, Nevada). SDSU NR - San Diego State national ranking (Associated Press and USA Today coaches polls at game time). Time to the right of opponent name indicates time remaining on a game-winning shot. D - Indicates game played during the afternoon.

Record/Attendance Summary

G	W-L	Total	Average	High
15	14-1	183,767	12,251	12,414 vs. Brigham Young (Nov. 11), UC Irvine (Nov. 29), UC San Diego (Dec. 20), Air Force (Dec. 28), New Mexico (Jan. 14), San
				Jose State (Jan. 28), Boise State (Feb. 3), UNLY (Feb. 11), Colorado State (Feb. 21)
8	7-1	98,906	12,363	12,414 vs. Air Force (Dec. 28), New Mexico (Jan. 14), San Jose State (Jan. 28), Boise State (Feb. 3), UNLV (Feb. 11), Colorado State
				(Feb. 21)
9	8-1	63,602	6,067	15,431 at New Mexico (Feb. 25)
8	7-1	59,657	7,457	15,431 at New Mexico (Feb. 25)
4	1-3	11,981	2,995	4,781 vs. Saint Mary's (Dec. 10)
28	23-5	259,350	9,263	15,431 at New Mexico (Feb. 25)
16	14-2	158,563	9,910	15,431 at New Mexico (Feb. 25)
	8 9 8 4	15 14-1 8 7-1 9 8-1 8 7-1 4 1-3 28 23-5	15 14-1 183,767 8 7-1 98,906 9 8-1 63,602 8 7-1 59,657 4 1-3 11,981 28 23-5 259,350	15 14-1 183,767 12,251 8 7-1 98,906 12,363 9 8-1 63,602 6,067 8 7-1 59,657 7,457 4 1-3 11,981 2,995 28 23-5 259,350 9,263

Win/Loss Margin

•••••	2033		. 9																											
	1	2	3	4	5	6	7	8	9	10	11	12	13	14	15	16	17	18	19	20	21	22	23	25	34	38	=<3	=<5	=<10	
Win		3	1		2	1	1		2	2	2	1				2			1	1	1		1		1	1	4	5	11	
Loss				1			1		2								1											1	4	

SEASON STATISTICS

Record: 23-5 (Home: 14-1, Away: 8-1, Neutral: 1-3)

	TOTAL 3-PTS														REBO	UNDS										
No.	Player	GP	GS	Min	Avg	FG	FGA	Pct	3FG	FGA	Pct	FT	FTA	Pct	Off	Def	Tot	Avg	PF	FO	A	TO	Blk	Stl	Pts	Avg
20	BRADLEY, Matt	28	28	747	26.7	129	313	.412	45	121	.372	60	76	.789	20	89	109	3.9	44	1	64	42	7	20	363	13.0
12	TRAMMELL, Darrion	27	27	745	27.6	88	241	.365	36	113	.319	63	83	.759	7	52	59	2.2	41	0	99	47	3	40	275	10.2
05	BUTLER, Lamont	28	28	714	25.5	93	223	.417	29	87	.333	37	51	.725	9	57	66	2.4	78	1	91	57	2	46	252	9.0
00	JOHNSON, Keshad	28	28	618	22.1	84	153	.549	9	35	.257	43	70	.614	46	100	146	5.2	41	1	18	22	12	13	220	7.9
03	PARRISH, Micah	28	1	597	21.3	71	167	.425	36	91	.396	37	49	.755	21	66	87	3.1	53	1	17	31	5	24	215	7.7
13	LEDEE, Jaedon	28	1	496	17.7	70	145	.483	0	9	.000	68	88	.773	52	89	141	5.0	60	1	27	25	6	13	208	7.4
31	MENSAH, Nathan	28	27	591	21.1	73	130	.562	1	1	1.000	45	66	.682	60	107	167	6.0	59	3	14	30	43	22	192	6.9
02	SEIKO, Adam	26	0	533	20.5	53	114	.465	45	94	.479	19	24	.792	8	32	40	1.5	29	0	18	19	0	9	170	6.5
33	AROP, Aguek	26	0	404	15.5	51	76	.671	1	4	.250	15	23	.652	28	41	69	2.7	50	0	22	21	12	14	118	4.5
21	BYRD, Miles	4	0	40	10.0	7	13	.538	2	7	.286	1	2	.500	0	2	2	0.5	3	0	6	4	0	2	17	4.3
11	JOHNSON JR, Demarsha	5	0	27	5.4	3	5	.600	0	0	.000	2	2	1.000	1	4	5	1.0	1	0	1	3	1	0	8	1.6
14	ALGER, Cade	5	0	13	2.6	2	4	.500	2	4	.500	0	0	.000	0	2	2	0.4	1	0	0	0	0	0	6	1.2
25	SAUNDERS, Elijah	13	0	88	6.8	5	18	.278	2	11	.182	2	6	.333	5	12	17	1.3	3	0	8	7	1	1	14	1.1
04	BARNETT, Jared	6	0	24	4.0	1	6	.167	1	3	.333	0	0	.000	1	2	3	0.5	2	0	3	4	0	1	3	0.5
42	BROUGHTON, Triston	3	0	5	1.7	0	0	.000	0	0	.000	0	0	.000	0	0	0	0.0	1	0	0	0	0	0	0	0.0
24	BROUGHTON, Tyler	5	0	8	1.6	0	1	.000	0	1	.000	0	0	.000	0	1	1	0.2	0	0	0	2	0	1	0	0.0
	TEAM														37	47	84	3.1	0			25			0	
SAN	DIEGO STATE	28				730	1609	.454	209	581	.360	392	540	.726	295	703	998	35.6	466	8	388	339	92	206	2061	73.6
OPP	ONENTS	28				648	1530	.424	181	621	.291	339	456	.743	228	632	860	30.7	517	12	306	381	79	182	1816	64.9
							~-																			
	RE BY PERIODS:		<u>1st</u>		<u>2nd</u>		<u>OT</u>	<u>Total</u>																		
	DIEGO STATE		1,031	1	,006		24	-2,061																		
OPPO	NENTS		802		992		22	-1,816																		

Mountain West: 14-2 (Home: 7-1, Away: 7-1)

							TOTAL			3-PTS						REBO	UNDS									
No.	Player	GP	GS	Min	Avg	FG	FGA	Pct	3FG	FGA	Pct	FT	FTA	Pct	Off	Def	Tot	Avg	PF	FO	A	TO	Blk	Stl	Pts	Avg
20	BRADLEY, Matt	16	16	443	27.7	82	191	.429	33	76	.434	35	48	.729	12	46	58	3.6	23	0	41	19	4	12	232	14.5
05	BUTLER, Lamont	16	16	418	26.1	55	135	.407	19	56	.339	23	28	.821	8	32	40	2.5	46	1	53	36	0	21	152	9.5
00	JOHNSON, Keshad	16	16	379	23.7	51	94	.543	6	20	.300	25	41	.610	27	69	96	6.0	23	0	9	12	9	9	133	8.3
12	TRAMMELL, Darrion	16	16	425	26.6	43	123	.350	18	61	.295	26	39	.667	4	25	29	1.8	19	0	59	31	3	18	130	8.1
03	PARRISH, Micah	16	0	335	20.9	38	90	.422	17	43	.395	23	29	.793	17	38	55	3.4	35	1	11	17	3	12	116	7.3
13	LEDEE, Jaedon	16	0	278	17.4	39	74	.527	0	5	.000	34	44	.773	31	50	81	5.1	36	1	11	11	4	5	112	7.0
02	SEIKO, Adam	15	0	333	22.2	32	71	.451	30	60	.500	9	12	.750	4	16	20	1.3	19	0	12	13	0	4	103	6.9
31	MENSAH, Nathan	16	16	339	21.2	40	73	.548	0	0	.000	28	41	.683	39	57	96	6.0	34	1	9	14	24	10	108	6.8
33	AROP, Aguek	15	0	237	15.8	27	43	.628	1	2	.500	12	15	.800	16	26	42	2.8	29	0	10	14	10	6	67	4.5
25	SAUNDERS, Elijah	7	0	22	3.1	1	3	.333	0	2	.000	0	1	.000	1	4	5	0.7	1	0	1	1	0	1	2	0.3
04	BARNETT, Jared	3	0	4	1.3	0	1	.000	0	1	.000	0	0	.000	0	0	0	0.0	0	0	0	0	0	0	0	0.0
24	BROUGHTON, Tyler	3	0	4	1.3	0	1	.000	0	1	.000	0	0	.000	0	0	0	0.0	0	0	0	0	0	0	0	0.0
42	BROUGHTON, Triston	2	0	3	1.5	0	0	.000	0	0	.000	0	0	.000	0	0	0	0.0	1	0	0	0	0	0	0	0.0
11	JOHNSON JR, Demarsha	2	0	3	1.5	0	0	.000	0	0	.000	0	0	.000	0	1	1	0.5	0	0	0	0	0	0	0	0.0
14	ALGER, Cade	2	0	2	1.0	0	0	.000	0	0	.000	0	0	.000	0	0	0	0.0	0	0	0	0	0	0	0	0.0
	TEAM														19	26	45	3.0	0			20			0	
SAN	DIEGO STATE	16				408	899	.454	124	327	.379	215	298	.721	178	390	568	35.5	266	4	216	188	57	98	1155	72.2
OPP	ONENTS	16				366	856	.428	103	361	.285	196	257	.763	129	336	465	29.1	278	7	185	185	45	98	1031	64.4
<u>SCO</u>	RE BY PERIODS:		<u>l st</u>		<u>2nd</u>		<u>0T</u>	Tota																		
	DIEGO STATE		588		550		17	-1,155																		
OPPC	DNENTS		450		570		11	-1,031																		

HOME/AWAY STATISTICS

Home: 14-1

							TOTAL			3-PTS						REBO	UNDS									
No.	Player	GP	GS	Min	Avg	FG	FGA	Pct	3FG	FGA	Pct	FT	FTA	Pct	Off	Def	Tot	Avg	PF	FO	A	TO	Blk	Stl	Pts	Avg
20	BRADLEY, Matt	15	15	380	25.3	62	148	.419	22	58	.379	28	35	.800	11	43	54	3.6	22	0	37	20	5	8	174	11.6
12	TRAMMELL, Darrion	14	14	391	27.9	45	117	.385	22	60	.367	25	33	.758	5	27	32	2.3	22	0	55	24	3	16	137	9.8
31	MENSAH, Nathan	15	14	322	21.5	51	81	.630	1	1	1.000	32	45	.711	30	64	94	6.3	25	1	6	15	20	14	135	9.0
02	SEIKO, Adam	14	0	283	20.2	38	79	.481	35	67	.522	12	13	.923	6	17	23	1.6	11	0	9	9	0	5	123	8.8
13	LEDEE, Jaedon	15	1	282	18.8	40	81	.494	0	7	.000	43	57	.754	29	45	74	4.9	29	0	19	16	4	7	123	8.2
00	JOHNSON, Keshad	15	15	320	21.3	48	86	.558	3	18	.167	23	42	.548	27	48	75	5.0	20	0	14	11	7	9	122	8.1
05	BUTLER, Lamont	15	15	364	24.3	46	102	.451	14	45	.311	15	22	.682	5	37	42	2.8	46	0	62	35	1	34	121	8.1
03	PARRISH, Micah	15	1	305	20.3	37	92	.402	18	50	.360	21	29	.724	12	33	45	3.0	22	0	9	17	3	15	113	7.5
21	BYRD, Miles	4	0	40	10.0	7	13	.538	2	7	.286	1	2	.500	0	2	2	0.5	3	0	6	4	0	2	17	4.3
33	AROP, Aguek	13	0	155	11.9	18	25	.720	1	2	.500	6	12	.500	9	16	25	1.9	17	0	12	5	5	6	43	3.3
<u>11</u>	JOHNSON JR, Demarsha	5	0	27	5.4	3	5	.600	0	0	.000	2	2	1.000	1	4	5	1.0	1	0	1	3	1	0	8	1.6
25	SAUNDERS, Elijah	11	0	81	7.4	5	16	.313	2	10	.200	2	6	.333	5	12	17	1.5	2	0	8	6	1	1	14	1.3
14	ALGER, Cade	5	0	13	2.6	2	4	.500	2	4	.500	0	0	.000	0	2	2	0.4	1	0	0	0	0	0	6	1.2
04	BARNETT, Jared	6	0	24	4.0	1	6	.167	1	3	.333	0	0	.000	1	2	3	0.5	2	0	3	4	0	1	3	0.5
42	BROUGHTON, Triston	3	0	5	1.7	0	0	.000	0	0	.000	0	0	.000	0	0	0	0.0	1	0	0	0	0	0	0	0.0
24	BROUGHTON, Tyler	5	0	8	1.6	0	1	.000	0	1	.000	0	0	.000	0	1	1	0.2	0	0	0	2	0	1	0	0.0
	TEAM														17	28	45	3.0	0			11			0	
SAN	DIEGO STATE	15				403	856	.471	123	333	.369	210	298	.705	158	381	539	35.9	224	1	241	182	50	119	1,139	75.9
OPP	ONENTS	15				333	820	.406	94	336	.280	156	215	.726	124	320	444	29.6	275	4	151	221	30	102	916	61.1
					0 1	-																				
-	RE BY PERIODS:		<u>1 st</u>		2nd		otal																			
	DIEGO STATE		572		567	-1,1																				
OPPO	ONENTS		397		519	-9	916																			

Away/Neutral: 9-4 (Away: 8-1, Neutral: 1-3)

						TOTAL			3-PTS						REBO	UNDS									
No.	Player	GP GS	S Min	Avg	FG	FGA	Pct	3FG	FGA	Pct	FT	FTA	Pct	Off	Def	Tot	Avg	PF	FO	A	TO	Blk	Stl	Pts	Avg
20	BRADLEY, Matt	13 13	3 367	28.2	67	165	.406	23	63	.365	32	41	.780	9	46	55	4.2	22	1	27	22	2	12	189	14.5
12	TRAMMELL, Darrion	13 13	3 354	27.2	43	124	.347	14	53	.264	38	50	.760	2	25	27	2.1	19	0	44	23	0	24	138	10.6
05	BUTLER, Lamont	13 13	3 350	26.9	47	121	.388	15	42	.357	22	29	.759	4	20	24	1.8	32	1	29	22	1	12	131	10.1
03	PARRISH, Micah	13 (292	22.5	34	75	.453	18	41	.439	16	20	.800	9	33	42	3.2	31	1	8	14	2	9	102	7.8
00	JOHNSON, Keshad	13 13	3 298	22.9	36	67	.537	6	17	.353	20	28	.714	19	52	71	5.5	21	1	4	11	5	4	98	7.5
13	LEDEE, Jaedon	13 () 214	16.5	30	64	.469	0	2	.000	25	31	.806	23	44	67	5.2	31	1	8	9	2	6	85	6.5
33	AROP, Aguek	13 () 249	19.2	33	51	.647	0	2	.000	9	11	.818	19	25	44	3.4	33	0	10	16	7	8	75	5.8
31	MENSAH, Nathan	13 13	3 269	20.7	22	49	.449	0	0	.000	13	21	.619	30	43	73	5.6	34	2	8	15	23	8	57	4.4
02	SEIKO, Adam	12 (0 250	20.8	15	35	.429	10	27	.370	7	11	.636	2	15	17	1.4	18	0	9	10	0	4	47	3.9
25	SAUNDERS, Elijah	2 () 7	3.5	0	2	.000	0	1	.000	0	0	.000	0	0	0	0.0	1	0	0	1	0	0	0	0.0
	TEAM													20	19	39	3.3	0			14			0	
SAN	DIEGO STATE	13			327	753	.434	86	248	.347	182	242	.752	137	322	459	35.3	242	7	147	157	42	87	922	70.9
OPP	ONENTS	13			315	710	.444	87	285	.305	183	241	.759	104	312	416	32.0	242	8	155	160	49	80	900	69.2
	<u>RE BY PERIODS:</u>	_	st	<u>2nd</u>		<u>0T</u>	<u>Total</u>																		
SAN	DIEGO STATE	4	59	439		24	-922																		
OPPO	ONENTS	4	05	473		22	-900																		

WIN/LOSS STATISTICS

Wins: 23

							TOTAL			3-PTS						REBO	UNDS									
No.	Player	GP	GS	Min	Avg	FG	FGA	Pct	3FG	FGA	Pct	FT	FTA	Pct	Off	Def	Tot	Avg	PF	FO	A	TO	Blk	Stl	Pts	Avg
20	BRADLEY, Matt	23	23	602	26.2	104	242	.430	39	95	.411	45	58	.776	17	70	87	3.8	34	1	56	33	7	17	292	12.7
12	TRAMMELL, Darrion	22	22	606	27.5	69	183	.377	33	88	.375	49	63	.778	7	44	51	2.3	31	0	87	40	3	33	220	10.0
05	BUTLER, Lamont	23	23	592	25.7	81	184	.440	27	75	.360	27	36	.750	9	49	58	2.5	62	0	79	44	2	41	216	9.4
13	LEDEE, Jaedon	23	1	406	17.7	62	124	.500	0	9	.000	61	80	.763	47	74	121	5.3	47	1	22	19	5	10	185	8.0
03	PARRISH, Micah	23	1	481	20.9	62	140	.443	32	73	.438	28	37	.757	18	56	74	3.2	43	1	16	25	5	22	184	8.0
00	JOHNSON, Keshad	23	23	497	21.6	66	128	.516	8	32	.250	36	57	.632	39	80	119	5.2	30	0	16	20	11	10	176	7.7
31	MENSAH, Nathan	23	22	495	21.5	62	114	.544	1	1	1.000	40	60	.667	50	93	143	6.2	39	0	13	21	39	18	165	7.2
02	SEIKO, Adam	21	0	434	20.7	46	99	.465	40	81	.494	15	19	.789	7	25	32	1.5	23	0	15	13	0	5	147	7.0
21	BYRD, Miles	4	0	40	10.0	7	13	.538	2	7	.286	1	2	.500	0	2	2	0.5	3	0	6	4	0	2	17	4.3
33	AROP, Aguek	22	0	315	14.3	40	62	.645	1	3	.333	9	15	.600	23	35	58	2.6	43	0	17	18	9	13	90	4.1
11	JOHNSON JR, Demarsha	5	0	27	5.4	3	5	.600	0	0	.000	2	2	1.000	1	4	5	1.0	1	0	1	3	1	0	8	1.6
25	SAUNDERS, Elijah	11	0	80	7.3	5	16	.313	2	10	.200	2	6	.333	5	10	15	1.4	2	0	7	7	1	1	14	1.3
14	ALGER, Cade	5	0	13	2.6	2	4	.500	2	4	.500	0	0	.000	0	2	2	0.4	1	0	0	0	0	0	6	1.2
04	BARNETT, Jared	6	0	24	4.0	1	6	.167	1	3	.333	0	0	.000	1	2	3	0.5	2	0	3	4	0	1	3	0.5
42	BROUGHTON, Triston	3	0	5	1.7	0	0	.000	0	0	.000	0	0	.000	0	0	0	0.0	1	0	0	0	0	0	0	0.0
24	BROUGHTON, Tyler	5	0	8	1.6	0	1	.000	0	1	.000	0	0	.000	0	1	1	0.2	0	0	0	2	0	1	0	0.0
	TEAM														28	37	65	3.0	0			22			0	
SAN	DIEGO STATE	23				610		.462	188	482	.390	315	435	.724	252	584		36.3	362	3	338	275	83	174	1723	74.9
OPP	ONENTS	23				514	1255	.410	152	531	.286	252	339	.743	193	492	685	29.8	420	8	257	317	64	145	1432	62.3
			1		0		OT	τ.	اسد																	
-	RE BY PERIODS:		<u>1 st</u>		2nd		<u>OT</u>	_	<u>)tal</u>																	
	DIEGO STATE-		870		836		17	,	723																	
OPPC	DNENTS		638		783		11	-1,4	432																	

Losses: 5

				TOTAL			3-PTS						REBO	UNDS									
No. Player	GP GS	Min /	Avg FG	FGA	Pct	3FG	FGA	Pct	FT	FTA	Pct	Off	Def	Tot	Avg	PF	FO	Α	TO	Blk	Stl	Pts	Avg
20 BRADLEY, Matt	55	145 2	9.0 2	71	.352	6	26	.231	15	18	.833	3	19	22	4.4	10	0	8	9	0	3	71	14.2
12 TRAMMELL, Darrion	55	139 2	7.8 19	58	.328	3	25	.120	14	20	.700	0	8	8	1.6	10	0	12	7	0	7	55	11.0
00 JOHNSON, Keshad	55	121 2	4.2 18	25	.720	1	3	.333	7	13	.538	7	20	27	5.4	11	1	2	2	1	3	44	8.8
05 BUTLER, Lamont	55	122 2	4.4 12	39	.308	2	12	.167	10	15	.667	0	8	8	1.6	16	1	12	13	0	5	36	7.2
33 AROP, Aguek	4 0	89 2	2.3 1	14	.786	0	1	.000	6	8	.750	5	6	11	2.8	7	0	5	3	3	1	28	7.0
03 PARRISH, Micah	50	116 2	3.2	27	.333	4	18	.222	9	12	.750	3	10	13	2.6	10	0	1	6	0	2	31	6.2
31 MENSAH, Nathan	55	96 1	9.2 1	16	.688	0	0	.000	5	6	.833	10	14	24	4.8	20	3	1	9	4	4	27	5.4
02 SEIKO, Adam	50	99 1	9.8 7	15	.467	5	13	.385	4	5	.800	1	7	8	1.6	6	0	3	6	0	4	23	4.6
13 LEDEE, Jaedon	50	90 1	8.0 8	21	.381	0	0	.000	7	8	.875	5	15	20	4.0	13	0	5	6	1	3	23	4.6
25 SAUNDERS, Elijah	2 0	8	4.0 () 2	.000	0	1	.000	0	0	.000	0	2	2	1.0	1	0	1	0	0	0	0	0.0
TEAM												9	10	19	3.8	0			3			0	
SAN DIEGO STATE	5		120	288	.417	21	99	.212	77	105	.733	43	119	162	32.4	104	5	50	64	9	32	338	67.6
OPPONENTS	5		134	275	.487	29	90	.322	87	117	.744	35	140	175	35.0	97	4	49	64	15	37	384	76.8
SCORE BY PERIODS:	<u>1 st</u>	_	nd	<u>01</u>		tal																	
SAN DIEGO STATE	161	1	70	7	-:	338																	
OPPONENTS	164	2	09	11	-3	384																	

2022 MAUI JIM MAUI INVITATIONAL TOURNAMENT

Record: 1-2 (Neutral: 1-2)

						TOTAL			3-PTS						REBO	UNDS									
No.	Player	GP GS	Min	Avg	FG	FGA	Pct	3FG	FGA	Pct	FT	FTA	Pct	Off	Def	Tot	Avg	PF	FO	Α	TO	Blk	Stl	Pts	Avg
20	BRADLEY, Matt	3 3	76	25.3	16	39	.410	5	15	.333	9	11	.818	1	10	11	3.7	8	1	2	5	0	3	46	15.3
12	TRAMMELL, Darrion	3 3	87	29.0	12	37	.324	2	14	.143	14	17	.824	0	6	6	2.0	5	0	8	4	0	6	40	13.3
05	BUTLER, Lamont	3 3	77	25.7	11	29	.379	1	6	.167	5	7	.714	0	4	4	1.3	8	0	4	8	0	3	28	9.3
03	PARRISH, Micah	30	76	25.3	10	19	.526	5	14	.357	2	3	.667	0	10	10	3.3	5	0	2	4	0	2	27	9.0
00	JOHNSON, Keshad	33	74	24.7	9	16	.563	0	2	.000	6	9	.667	6	11	17	5.7	8	1	3	2	1	0	24	8.0
33	AROP, Aguek	30	63	21.0	8	10	.800	0	1	.000	3	4	.750	3	7	10	3.3	6	0	3	2	1	1	19	6.3
02	SEIKO, Adam	30	59	19.7	6	9	.667	2	5	.400	4	4	1.000	0	8	8	2.7	2	0	1	4	0	2	18	6.0
13	LEDEE, Jaedon	30	50	16.7	5	17	.294	0	0	.000	7	8	.875	2	7	9	3.0	7	0	2	2	1	3	17	5.7
31	MENSAH, Nathan	33	59	19.7	5	8	.625	0	0	.000	3	4	.750	6	10	16	5.3	9	1	1	3	5	3	13	4.3
25	SAUNDERS, Elijah	10	4	4.0	0	2	.000	0	1	.000	0	0	.000	0	0	0	0.0	1	0	0	0	0	0	0	0.0
	TEAM													7	3	10	3.3	0			1			0	
SAN	DIEGO STATE	3			82	186	.441	15	58	.259	53	67	.791	25	76	101	33.7	59	3	26	35	8	23	232	77.3
OPP	ONENTS	3			86	184	.467	19	59	.322	51	67	.761	27	88	115	38.3	62	2	33	43	11	19	242	80.7
		_					_																		
<u>SCO</u>	RE BY PERIODS:	<u>l st</u>		<u>2nd</u>		<u>0T</u>	Tot	al																	
SAN	DIEGO STATE	105		120		7	-23	32																	
OPPC	INENTS	89		142		11	-24	42																	

2022 JERRY COLANGELO CLASSIC

Record: 0-1 (Neutral: 0-1)

							TOTAL			3-PTS						REBO	UNDS									
No.	Player	GP	GS	Min	Avg	FG	FGA	Pct	3FG	FGA	Pct	FT	FTA	Pct	Off	Def	Tot	Avg	PF	FO	A	TO	Blk	Stİ	Pts	Avg
20	BRADLEY, Matt	1	1	29	29.0	4	13	.308	0	4	.000	5	5	1.000	1	4	5	5.0	2	0	0	3	0	0	13	13.0
00	JOHNSON, Keshad	1	1	21	21.0	5	6	.833	1	2	.500	1	1	1.000	1	3	4	4.0	0	0	0	0	0	1	12	12.0
05	BUTLER, Lamont	1	1	30	30.0	3	7	.429	0	1	.000	5	8	.625	0	3	3	3.0	2	0	2	0	0	1	11	11.0
12	TRAMMELL, Darrion	1	1	27	27.0	3	11	.273	1	4	.250	0	1	.000	0	2	2	2.0	3	0	4	2	0	0	7	7.0
33	AROP, Aguek	1	0	21	21.0	3	5	.600	0	0	.000	0	0	.000	3	0	3	3.0	2	0	4	1	1	1	6	6.0
31	MENSAH, Nathan	1	1	19	19.0	2	4	.500	0	0	.000	0	0	.000	2	2	4	4.0	5	1	0	2	1	0	4	4.0
03	PARRISH, Micah	1	0	19	19.0	1	4	.250	1	2	.500	1	2	.500	0	1	1	1.0	1	0	0	1	0	0	4	4.0
13	LEDEE, Jaedon	1	0	18	18.0	2	4	.500	0	0	.000	0	0	.000	3	5	8	8.0	2	0	1	2	0	0	4	4.0
02	SEIKO, Adam	1	0	16	16.0	0	2	.000	0	2	.000	0	1	.000	0	1	1	1.0	2	0	0	1	0	0	0	0.0
	TEAM														2	2	4	4.0	0			1			0	
SAN	DIEGO STATE	1				23	56	.411	3	15	.200	12	18	.667	12	23	35	35.0	19	1	11	13	2	3	61	61.0
OPP	ONENTS	1				24	49	.490	6	18	.333	14	20	.700	5	27	32	32.0	24	1	8	11	3	9	68	68.0

SCORE BY PERIODS:	1 st	2nd	Total
SAN DIEGO STATE	35	26	-61
OPPONENTS	35	33	-68

QUADRANT 1 & 2 GAMES

Record: 9-5 (Home: 3-1, Away: 5-1, Neutral: 1-3)

							TOTAL			3-PTS						REBO	UNDS									
No.	Player	GP	GS	Min	Avg	FG	FGA	Pct	3FG	FGA	Pct	FT	FTA	Pct	Off	Def	Tot	Avg	PF	FO	A	TO	Blk	Stl	Pts	Avg
<u>20</u>	BRADLEY, Matt	14	14	380	27.1	64	175	.366	22	70	.314	36	47	.766	9	49	58	4.1	31	1	30	23	2	10	186	13.3
12	TRAMMELL, Darrion	14	14	381	27.2	42	127	.331	15	59	.254	40	55	.727	2	29	31	2.2	22	0	52	25	0	20	139	9.9
05	BUTLER, Lamont	14	14	364	26.0	48	119	.403	14	38	.368	24	33	.727	2	23	25	1.8	40	1	43	30	1	16	134	9.6
00	JOHNSON, Keshad	14	14	329	23.5	46	78	.590	4	16	.250	17	28	.607	23	51	74	5.3	19	1	8	11	6	8	113	8.1
03	PARRISH, Micah	14	0	307	21.9	38	83	.458	17	45	.378	16	23	.696	14	34	48	3.4	29	1	7	15	2	9	109	7.8
<u>02</u>	SEIKO, Adam	14	0	289	20.6	28	55	.509	22	45	.489	15	19	.789	4	18	22	1.6	17	0	9	14	0	4	93	6.6
13	LEDEE, Jaedon	14	0	238	17.0	35	67	.522	0	4	.000	22	27	.815	16	46	62	4.4	33	1	12	8	3	5	92	6.6
33	AROP, Aguek	13	0	236	18.2	33	49	.673	1	2	.500	9	11	.818	16	24	40	3.1	27	0	13	13	7	7	76	5.8
<u>31</u>	MENSAH, Nathan	14	14	309	22.1	29	50	.580	0	0	.000	23	32	.719	28	48	76	5.4	35	3	6	16	20	10	81	5.8
25	SAUNDERS, Elijah	4	0	13	3.3	1	4	.250	0	2	.000	0	0	.000	0	3	3	0.8	2	0	1	1	0	0	2	0.5
04	BARNETT, Jared	1	0	1	1.0	0	0	.000	0	0	.000	0	0	.000	0	0	0	0.0	0	0	0	0	0	0	0	0.0
<u>11</u>	JOHNSON JR, Demarsha	1	0	1	1.0	0	0	.000	0	0	.000	0	0	.000	0	1	1	1.0	0	0	0	0	0	0	0	0.0
14	ALGER, Cade	1	0	1	1.0	0	0	.000	0	0	.000	0	0	.000	0	0	0	0.0	0	0	0	0	0	0	0	0.0
<u>24</u>	BROUGHTON, Tyler	1	0	1	1.0	0	0	.000	0	0	.000	0	0	.000	0	0	0	0.0	0	0	0	0	0	0	0	0.0
	TEAM														21	27	48	3.4	0			14			0	
<u>SAN</u>	DIEGO STATE	14				364	807	.451	95	281	.338	202	275	.735	135	353	488	34.9	255	8	181	170	41	89	1025	73.2
OPP	ONENTS	14				346	787	.440	91	305	.298	207	277	.747	118	334	452	32.3	268	8	160	168	47	89	990	70.7

SCORE BY PERIODS:	1 st	2nd	OT	Total
SAN DIEGO STATE	511	490	24	-1,025
OPPONENTS	427	541	22	-990

TEAM GAME-BY-GAME

Opponent	Site/Date	FG-FGA	Pct	3P-3PA	Pct	FT-FTA	Pct	Off-Def	Tot	PF	AT	TO	ST	BS	1 st-2nd	Pts
at (19/20) SDSU	H	28-52	.538	8-18	.444	16-23	.696	5-25	30	16	18	12	12	1	32-48	80
Cal State Fullerton	11/7	20-51	.392	4-22	.182	13-17	.765	8-23	31	20	6	18	6	3	25-32	57
at (19/20) SDSU	H	26-65	.400	4-14	.286	26-37	.703	14-25	39	19	15	10	16	4	36-46	82
Brigham Young	11/11	28-61	.459	9-26	.346	10-16	.625	10-27	37	26	10	20	5	4	40-35	75
(17/19) SDSU	A	26-51	.510	8-21	.381	14-18	.778	3-24	27	21	15	11	9	2	41-33	74
at Stanford	11/15	21-52	.404	4-18	.222	16-24	.667	12-20	32	19	10	17	3	4	30-32	62
(17/19) SDSU	N	31-61	.508	10-21	.476	16-20	.800	7-30	37	16	14	7	3	5	37-51	88
vs. Ohio State	11/21	28-66	.424	7-22	.318	14-15	.933	8-26	34	20	9	8	4	4	26-51	77
(17/19) SDSU	N	24-63	.381	3-19	.158	19-24	.792	11-19	30	20	4	13	11	1	33-37	70
vs. (14/12) Arizona	11/22	34-58	.586	9-20	.450	10-14	.714	9-32	41	22	16	19	6	4	37-50	87
(17/19) SDSU	N	27-63	.435	2-18	.111	18-23	.783	7-27	34	23	8	15	9	2	35-32-7	74
vs. (9/9) Arkansas	11/23	24-60	.400	3-17	.176	27-38	.711	10-30	40	20	8	16	9	3	26-41-11	78
at (24/24) SDSU	H	27-58	.466	6-21	.286	12-20	.600	10-24	34	15	16	14	9	3	32-40	72
UC Irvine	11/29	25-56	.446	7-17	.412	12-14	.857	7-24	31	19	13	16	7	1	30-39	69
at (24/24) SDSU	H	35-67	.522	19-37	.514	6-11	.545	15-26	41	4	26	12	5	4	59-36	95
Occidental	12/2	24-57	.421	7-21	.333	2-2	1.000	5-21	26	14	15	17	7	2	29-28	57
at (22/22) SDSU	H	22-53	.415	4-22	.182	12-13	.923	11-26	37	13	12	17	9	1	29-31	60
Troy	12/5	19-58	.328	9-28	.321	8-11	.727	13-19	32	16	10	17	7	2	33-22	55
(22/22) SDSU	N	23-56	.411	3-15	.200	12-18	.667	12-23	35	19	11	13	3	2	35-26	61
vs. Saint Mary's	12/10	24-49	.490	6-18	.333	14-20	.700	5-27	32	24	8	11	9	3	35-33	68
at (rv/rv) SDSU	H	31-61	.508	8-24	.333	18-25	.720	9-30	39	21	21	22	13	3	39-49	88
Kennesaw State	12/12	17-49	.347	8-23	.348	12-20	.600	6-22	28	25	12	21	9	2	25-29	54
at (rv/rv) SDSU	H	22-61	.361	10-24	.417	8-10	.800	13-34	47	13	12	15	9	7	35-27	62
UC San Diego	12/20	18-57	.316	5-28	.179	5-8	.625	6-25	31	14	4	16	12	2	16-30	46
at (rv/rv) SDSU	H	24-49	.490	11-23	.478	12-18	.667	9-21	30	13	10	14	8	5	36-35	71
Air Force	12/28	21-49	.429	8-22	.364	5-5	1.000	6-14	20	16	15	15	7	2	23-32	55
(rv/rv) SDSU	A	23-51	.451	11-21	.524	19-27	.704	14-25	39	16	8	22	8	4	44-32	76
at UNLV	12/31	22-60	.367	10-36	.278	13-15	.867	13-15	28	26	15	15	8	3	33-34	67
(rv/rv) SDSU	A	29-58	.500	12-26	.462	10-12	.833	11-18	29	20	14	10	8	2	43-37	80
at Wyoming	1/7	26-45	.578	10-22	.455	13-16	.813	4-20	24	12	11	14	6	2	42-33	75
at (23/25) SDSU	H	25-50	.500	8-21	.381	16-20	.800	7-26	33	15	18	12	6	3	44-30	74
(rv/rv) Nevada	1/10	23-58	.397	5-25	.200	14-18	.778	8-21	29	18	9	8	9	1	27-38	65
at (23/25) SDSU	H	25-59	.424	6-24	.250	11-21	.524	8-27	35	20	14	12	6	3	28-39	67
(rv/rv) New Mexico	1/14	27-58	.466	6-18	.333	16-22	.727	7-29	36	15	5	12	8	1	38-38	76
(rv/rv) SDSU	A	29-64	.453	7-19	.368	17-25	.680	14-24	38	17	17	10	10	4	28-37-17	82
at Colorado State	1/18	26-57	.456	11-29	.379	13-15	.867	7-25	32	23	19	14	7	8	34-31-11	76
(rv/rv) SDSU	A	22-57	.386	4-15	.267	22-23	.957	15-30	45	17	6	8	1	4	39-31	70
at Air Force	1/21	24-52	.462	8-26	.308	4-10	.400	4-21	25	19	14	6	6	4	24-36	60
at (rv/rv) SDSU	H	28-58	.483	12-22	.545	17-20	.850	13-20	33	10	18	9	6	1	42-43	85
Utah State	1/25	29-61	.475	11-33	.333	6-10	.600	12-18	30	17	16	10	5	3	27-48	75
at (rv/rv) SDSU	H	27-58	.466	5-16	.313	13-22	.591	11-23	34	17	12	3	3	3	33-39	72
San Jose State	1/28	17-49	.347	4-19	.211	13-18	.722	11-25	36	19	9	13	1	3	14-37	51

TEAM GAME-BY-GAME

Opponent	Site/Date	FG-FGA	Pct	3P-3PA	Pct	FT-FTA	Pct	Off-Def	Tot	PF	AT	TO	ST	BS	1 st-2nd	Pts
(No. 22/rv) SDSU	A	21-48	.438	7-23	.304	17-19	.895	5-23	28	22	13	11	3	1	30-36	66
at (rv/) Nevada	1/31	25-50	.500	5-17	.294	20-23	.870	4-22	26	16	12	6	5	4	28-47	75
at (No. 22/rv) SDSU	H	26-51	.510	4-18	.222	16-23	.696	5-31	36	18	13	10	3	4	43-29	72
(rv/) Boise State	2/3	19-52	.365	2-18	.111	12-19	.632	7-21	28	21	8	12	4	2	21-31	52
(No. 25/23) SDSU	A	25-63	.397	5-17	.294	8-13	.615	15-27	42	21	11	13	6	4	44-19	63
at (rv/rv) Utah State	2/8	20-52	.385	5-19	.263	16-22	.727	10-24	34	15	12	10	7	6	28-33	61
at (No. 25/23) SDSU	H	31-60	.517	12-28	.429	8-12	.667	18-24	42	23	23	21	5	5	43-39	82
UNLV	2/11	22-54	.407	6-22	.273	21-26	.808	10-13	23	17	10	10	10	1	23-48	71
(No. 21/20) SDSU	A	16-49	.327	5-11	.455	8-16	.500	9-25	34	12	9	12	10	6	23-22	45
at Fresno State	2/15	17-55	.309	2-25	.080	7-7	1.000	12-26	38	14	8	14	5	3	25-18	43
at (No. 22/20) SDSU	H	26-54	.481	6-21	.286	19-23	.826	10-19	29	8	13	9	9	3	41-36	77
Colorado State	2/21	24-50	.480	3-14	.214	7-9	.778	8-18	26	18	9	16	5	1	26-32	58
(No. 22/20) SDSU	A	31-70	.443	9-22	.409	2-4	.500	14-27	41	18	17	12	6	5	27-46	73
at New Mexico	2/25	24-54	.444	7-15	.467	16-22	.727	6-24	30	13	13	10	5	1	37-34	71

INDIVIDUAL GAME-BY-GAME (POINTS/REBOUNDS/ASSISTS)

	0 Keshad	2 Adam	3 Micah	4 Jared	5 Lamont	11 Demarshay	12 Darrion	13 Jaedon	14 Cade	20 Matt	21 Miles	24 Tyler	25 Elijah	31 Nathan	33 Aguek	42 Triston
Opponent	Johnson	Seiko	Parrish	Barnett	Butler	Johnson Jr.	Trammell	LeDee	Alger	Bradley	Byrd	Broughton	Saunders	Mensah	Arop	Broughton
CAL STATE FULLERTON	4/3/2	6/1/1	5/0/2	0/1/1	11/3/6	0/0/0	18/2/1	11/4/3	3/0/0	8/4/2	2/0/0	0/0/0	0/0/0	10/6/0	2/1/0	0/0/0
BRIGHAM YOUNG	4/2/0	0/2/1	7/2/2	CD	5/2/4	CD	21/3/4	23/6/0	CD	6/4/2	CD	CD	CD	14/10/1	2/4/1	CD
at Stanford	11/2/0	8/3/1	9/2/0	CD	11/0/6	CD	6/3/6	14/4/0	CD	7/5/0	CD	DNT	CD	2/6/0	6/0/2	DNT
#vs. Ohio State	6/5/2	14/5/0	15/5/1	CD	15/2/3	CD	6/2/4	6/5/1	INJ	18/1/1	INJ	DNT	CD	2/5/0	5/4/2	DNT
#vs. Arizona	8/5/0	2/1/0	10/4/0	CD	4/0/1	CD	21/2/2	5/3/1	INJ	5/3/0	INJ	DNT	0/0/0	9/7/0	6/3/0	DNT
#vs. Arkansas	10/7/1	2/2/1	2/1/1	CD	9/2/0	CD	13/2/2	6/1/0	INJ	23/7/1	INJ	DNT	CD	2/4/1	7/3/1	DNT
UC IRVINE	10/4/1	6/0/1	9/5/0	CD	6/4/4	CD	7/1/5	0/3/0	INJ	14/6/2	INJ	INJ	CD	18/6/0	2/3/0	INJ
OCCIDENTAL	6/5/1	20/1/1	14/2/0	3/2/0	9/4/3	8/3/1	INJ	7/5/2	3/2/0	9/4/8	8/1/6	INJ	4/8/3	4/2/1	INJ	INJ
TROY	0/2/0	3/2/0	0/2/0	CD	5/2/3	CD	14/4/4	4/2/0	CD	19/4/2	CD	CD	0/1/0	7/9/2	8/5/1	CD
^vs. Saint Mary's	12/4/0	0/1/0	4/1/0	CD	11/3/2	CD	7/2/4	4/8/1	CD	13/5/0	CD	DNT	CD	4/4/0	6/3/4	DNT
KENNESAW STATE	7/6/2	INJ	19/2/0	0/0/2	9/1/3	0/1/0	14/4/4	14/7/2	0/0/0	4/2/4	7/0/0	0/1/0	6/3/3	6/9/0	2/0/1	INJ
UC SAN DIEGO	9/5/0	6/2/0	5/6/0	CD	5/3/3	CD	18/5/4	2/12/3	CD	5/6/1	0/1/0	CD	2/0/1	6/3/0	4/1/0	CD
*AIR FORCE	9/5/1	9/4/0	6/1/0	CD	6/2/2	CD	6/0/5	6/6/0	CD	27/3/1	INJ	CD	0/1/0	2/7/0	0/1/1	CD
*at UNLV	0/1/0	4/0/0	4/5/1	CD	9/0/0	CD	21/6/5	0/4/0	CD	23/4/1	CD	DNT	0/0/0	3/11/1	12/5/0	DNT
*at Wyoming	7/2/0	6/2/3	5/4/1	CD	23/2/2	CD	4/0/3	8/9/0	DNT	18/2/3	CD	DNT	CD	7/3/2	2/1/0	DNT
*NEVADA	11/3/2	5/1/1	3/4/1	INJ	15/2/4	DND	6/1/4	9/6/1	CD	17/10/2	CD	INJ	CD	8/5/2	0/0/1	CD
*NEW MEXICO	10/7/1	13/3/1	9/4/0	INJ	9/1/4	CD	4/1/0	0/3/2	CD	14/4/5	CD	CD	0/2/1	8/5/0	INJ	CD
*at Colorado State	5/7/0	3/0/0	15/5/0	CD	19/2/2	CD	11/3/6	4/6/2	CD	14/4/7	CD	DNT	Ø	6/6/0	5/3/0	DNT
*at Air Force	13/10/0	DNT	7/2/2	CD	11/3/0	CD	12/2/2	6/7/1	CD	13/7/1	INJ	DNT	Ø	4/6/0	4/8/0	DNT
*UTAH STATE	11/10/0	21/3/1	9/2/1	CD	8/2/4	CD	7/3/4	9/3/2	CD	4/1/3	CD	CD	CD	10/4/0	2/2/2	CD
*SAN JOSE STATE	16/8/0	3/0/0	2/4/1	0/0/0	8/3/5	CD	7/3/2	9/4/0	0/0/0	14/0/2	CD	0/0/0	0/0/0	8/8/0	5/1/2	0/0/0
*at Nevada	4/4/0	6/1/1	6/3/0	CD	3/2/5	CD	10/1/4	8/5/1	CD	16/3/2	CD	DNT	Ø	4/4/0	9/2/0	DNT
*BOISE STATE	10/5/0	9/0/1	4/5/0	0/0/0	7/3/5	0/1/0	4/2/7	9/4/0	0/0/0	3/0/0	CD	0/0/0	2/1/0	17/6/0	7/4/0	CD
*at Utah State	6/4/1	0/0/1	12/6/0	CD	4/2/5	CD	5/1/1	14/10/1	CD	18/6/1	CD	DNT	CD	0/3/1	4/5/0	DNT
*UNLV	14/4/2	18/2/1	9/4/1	CD	1/1/1	CD	0/1/6	6/3/1	CD	17/4/2	CD	CD	0/0/0	11/11/0	0/1/3	CD
*at Fresno State	7/10/0	0/0/1	6/3/0	CD	2/2/1	CD	4/1/2	6/5/0	CD	10/3/3	CD	DNT	0/0/0	8/8/2	2/2/0	DNT
*COLORADO STATE	1/6/1	0/2/0	12/2/1	0/0/0	11/3/5	0/0/0	11/2/5	14/6/0	CD	13/2/1	CD	0/0/0	0/1/0	6/3/0	4/2/0	0/0/0
*at New Mexico	9/10/0	2/2/1	7/1/2	CD	10/4/2	CD	18/2/3	4/0/0	CD	11/5/7	CD	DNT	CD	6/6/1	6/6/1	DNT
*at Boise State																
*WYOMING																

+vs. (MWC-QF)

+vs. MWC-SF)

+vs. (MWC-CH)

Red indicates players started. CD — Did Not Play-Coach's Decision. DND - Did Not Dress. DNT - Did Not Travel. INJ — Did Not Play-Injured. SUSP - Suspension. Caps denotes home game. # - Lahaina Civic Center (Lahaina, Maui). ^ - Footprint Center, (Phoenix, Ariz.). * - Mountain West Game. + - Mountain West Man's Basketball Championship (Thomas & Mack Center; Las Vegas, Nevada).

STARTING LINEUPS

F	F	G	G	G	W-L	Record As SDSU Starter	Season	Career*
Johnson	Mensah	Bradley	Butler	Trammell	21-5	Matt Bradley	23-5	46-14
Johnson	Mensah	Bradley	Butler	Parrish	1-0	Lamont Butler	23-5	43-12
Johnson	LeDee	Bradley	Butler	Trammell	1-0	Keshad Johnson	23-5	46-14
						Jaedon LeDee	1-0	1-0

* - Aztec career

Darrion Trammell

Nathan Mensah

Micah Parrish

22-5

1-0

22-5

93-26

1-0

22-5

INDIVIDUAL SUPERLATIVES

Category	San Diego State	Opponent
Points Scored	27, Matt Bradley vs. Air Force* (12-28-22)	29, Jaelen House, New Mexico* (1-14-23)
Field Goals	9 - two times, last: Matt Bradley vs. Air Force* (12-28-22)	10, Jaelen House, New Mexico* (1-14-23)
Field Goals Attempted	20, Matt Bradley vs. Arkansas (11-23-22)	21, Jaelen House, New Mexico* (1-14-23)
Highest FG Percentage (min. 5 made)	1.000, two times, last: 5-5, Keshad Johnson vs. Boise State* (2-3-23)	.857 (6-7), Dan Akin, Utah State* (1-25-23)
Highest FG Percentage (min. 10 made)		.476 (10-21), Jaelen House, New Mexico* (1-14-23)
3-Point Field Goals Made	7, Adam Seiko vs. Utah State* (1-25-23)	5 - two times, last: Jalen Lake at Colorado State* (1-18-23)
3-Point Field Goals Attempted	11, Lamont Butler at Wyoming* (1-7-23)	10 - three times, last: Elijah Harkless, UNLV*, (12-31-22)
3-Point Field Goal Percentage (min. 4 made)	.857 (6-7), two times, last: Matt Bradley vs. Air Force* (12-28-22)	1.000 (5-5), Courtney Ramey, Arizona (11-22-22)
3-Point Field Goal Percentage (min. 5 made)	.857 (6-7), two times, last: Matt Bradley vs. Air Force* (12-28-22)	1.000 (5-5), Courtney Ramey, Arizona (11-22-22)
Free Throws	10, Jaedon LeDee vs. Kennesaw State (12-12-22)	11, Elijah Harkless, UNLV* (2-11-23)
Free Throws Attempted	12, Nathan Mensah vs. Boise State* (2-3-23)	13, Elijah Harkless, UNLV* (2-11-23)
Free Throw Percentage (min. 7 made)	1.000 (7-7), Micah Parrish at Air Force* (1-21-23)	1.000 (7-7), Will Baker, Nevada* (1-31-23)
Free Throw Percentage (min. 10 made)	.909 (10-11), Jaedon LeDee vs. Kennesaw State (12-12-22)	
Offensive Rebounds	7, Keshad Johnson vs. UNLV* (2-11-23)	4 - four times, last: Dan Akin, Utah State* (1-25-23)
Defensive Rebounds	9, Keshad Johnson at Fresno State* (2-15-23)	12, Morris Udeze, New Mexico* (1-14-23)
Total Rebounds	12, Jaedon LeDee, vs. UC San Diego (12-20-22)	15, Morris Udeze, New Mexico* (1-14-23)
Assists	8, Matt Bradley vs. Occidental (12-2-22)	11, Isaiah Stevens, Colorado State* (1-18-23)
Blocked Shots	4, two times, last: Nathan Mensah at Fresno State* (2-15-23)	4, James Moors, Colorado State* (1-18-23)
Steals	6, Lamont Butler vs. Brigham Young (11-11-22)	5 - two times, last: Bryce Pope & Jace Roquemore, UC San Diego (12-20-22)
Minutes Played	36:12, Lamont Butler at Utah State* (2-8-23)	44:12, Isaiah Stevens, Colorado State* (1-18-23)

* - Mountain West game

TEAM SUPERLATIVES

SDSU High	SDSU Low	Category	Opponent High	Opponent Low
95, vs. Occidental (12-2-22)	45, at Fresno State* (2-15-23)	Points Scored	87, Arizona (11-22-22)	43, Fresno State* (2-15-23)
35, vs. Occidental (12-2-22)	16, at Fresno State* (2-15-23)	Field Goals	34, Arizona (11-22-22)	17, two times, last: Fresno State* (2-15-23)
70, at New Mexico* (2-25-23)	48, at Nevada* (1-31-23)	Field Goals Attempted	66, Ohio State (11-21-22)	45, Wyoming* (1-7-23)
.538, vs. Cal State Fullerton (11-7-22)	.327, at Fresno State* (2-15-23)	FG Percentage	.586, Arizona (11-22-22)	.309, Fresno State* (2-15-23)
19, vs. Occidental (12-2-22)	2, vs. Arkansas (11-23-22)	3-Point Field Goals Made	11 - two times, last: Utah State* (1-25-23)	2, Fresno State* (2-15-23)
37, vs. Occidental (12-2-22)	1	-Point Field Goals Attempted	36, UNLV* (12-31-22)	15, New Mexico* (2-25-23)
.545, vs. Utah State* (1-25-23)		B-Point Field Goal Percentage	.455, Wyoming* (1-7-23)	.080, Fresno State* (2-15-23)
26, vs. Brigham Young (11-11-22)	2, at New Mexico* (2-25-23)	Free Throws Made	27, Arkansas (11-23-22)	2, Occidental (12-2-22)
37, vs. Brigham Young (11-11-22)	4, at New Mexico* (2-25-23)	Free Throws Attempted	38, Arkansas (11-23-22)	2, Occidental (12-2-22)
.957, at Air Force* (1-21-23)	.500 - two times, last at New Mexico* (2-25-23)		1.000 - three times, last: Fresno State* (2-15-23)	.600 - two times, last: Utah State* (1-25-23)
18, vs. UNLV* (2-11-23)	3, at Stanford (11-15-22)	Offensive Rebounds	13 - two times, last: UNLV* (12-31-22)	4 - two times, last: Air Force* (1-21-23)
34, vs. UC San Diego (12-20-22)	18, at Wyoming* (1-7-23)	Defensive Rebounds	32, Arizona (11-22-22)	13, vs. UNLV* (2-11-23)
47, vs. UC San Diego (12-20-22)	27, at Stanford (11-15-22)	Total Rebounds	41, Arizona (11-22-22)	20 - two times, last: Wyoming* (1-7-23)
23 - two times, last: vs. UNLV* (2-11-23)	4, vs. Occidental (12-2-22)	Fouls	26 - two times, last: UNLV* (12-31-22)	
1 1 1			1 1 1	12, Wyoming* (1-7-23)
2, vs. Arkansas (11-23-22)	0 - 17 times, last: vs. Boise State* (2-3-23)		2, UNLV* (12-31-22)	0 - 15 times, last: New Mexico* (2-25-23)
26, vs. Occidental (12-2-22)	4, vs. Arizona (11-22-22)	Assists	19, Colorado State* (1-18-23)	4, UC San Diego (12-20-22)
22, at UNLV* (12-31-22)	3, vs. San Jose State* (1-28-23)	Turnovers	21, Kennesaw State (12-12-22)	<u>6 - two times, last: Nevada* (1-31-23)</u>
7, vs. UC San Diego (12-20-22)	1 - five times, last: at Nevada* (1-31-23)	Blocked Shots	8, Colorado State* (1-18-23)	1 - five times, last: New Mexico* (2-25-23)
16, vs. Brigham Young (11-11-22)	1 at Air Force* (1-21-23)	Steals	12, UC San Diego (12-20-22)	1, vs. San Jose State* (1-28-23)
	· · · · · · · · · · · · · · · · · · ·			
59 (1st), vs. Occidental (12-2-22)	22 (2nd), at Fresno State* (2-15-23)	Points/Half	51 (2nd), Ohio State (11-21-22)	14 (1st), San Jose State* (1-28-23)
.654 (2nd), vs. Cal State Fullerton (11-7-22)	.286 (2nd), at UNLV* (12-31-22)	FG Percentage/Half	.677 (2nd), Arizona (11-22-22)	.207 (2nd), Troy (12-5-22)
5 vs. Colorado State* (2-21-23)	1 - three times, last: at Fresno State* (2-15-23		5 - two times, last: Colorado State (1-19-23)	1 - four times, last: Boise State* (2-3-23)
+20, at Air Force* (1-21-23)	-11, vs. Arizona (11-22-22)	Rebound Margin	-20, at Air Force* (1-21-23)	-16, UC San Diego (12-20-22)
+30, vs. Occidental (12-2-22)	-10 - two times, last: at New Mexico* (2-25-2	3)Halftime Scoring Margin	+10 - two times, last: New Mexico* (2-25-23)	-30, Occidental (12-2-22)

* - Mountain West game

BIGGEST LEADS/TIME IN LEAD/SPECIALTY STATISTICS

				SDSU Big	Opp Big			SDSU in	Opp in		Pa	int	Off	TOs	2nd	Ch.	Be	nch
Date	Opponent	SDS	U Result	Lead	Lead	Ties	LC	Lead	Lead	Tied	SD	Орр	SD	Орр	SD	Орр	SD	Орр
Nov. 7	CAL STATE FULLERTON	W	80-57	28	0	0	0	! 39:47	0:00	0:13	32	24	22	12	7	9	29	17
Nov. 11	BRIGHAM YOUNG	W	82-75	9	10	5	8	5:46	30:54	3:20	36	34	17	9	19	14	32	13
Nov. 15	at Stanford	W	74-62	17	0	0	0	! 39:35	0:00	0:25	26	34	21	7	0	11	37	32
Nov. 21	#vs. Ohio State	W	88-77	16	5	0	1	32:37	5:07	2:16	28	26	9	8	9	9	41	27
Nov. 22	#vs. Arizona	L	70-87	2	21	1	2	0:15	38:59	0:46	28	36	23	14	13	10	23	12
Nov. 23	#vs. Arkansas	ot-L	74-78	13	4	5	10	33:47	8:52	2:21	34	32	16	16	4	11	17	33
Nov. 29	UC IRVINE	W	72-69	9	4	3	8	29:08	8:27	2:25	32	30	9	16	5	8	17	16
Dec. 2	OCCIDENTAL	W	95-57	43	2	1	3	! 36:05	2:22	1:33	30	24	15	10	19	2	53	21
Dec. 5	TROY	W	60-55	8	8	6	4	15:50	18:47	5:23	30	16	14	7	15	5	15	34
Dec. 10	^vs. Saint Mary's	L	61-68	4	9	11	9	7:37	25:04	7:19	36	28	11	14	13	2	14	7
Dec. 12	KENNESAW STATE	W	88-54	40	3	2	6	! 35:03	4:14	0:43	40	16	19	17	14	2	48	22
Dec. 20	UC SAN DIEGO	W	62-46	26	0	0	0	! 38:18	0:00	1:42	18	16	17	10	8	10	23	8
Dec. 28	*AIR FORCE	W	71-55	19	0	1	0	! 38:57	0:00	1:03	20	22	26	8	17	7	21	26
Dec. 31	*at UNLV	W	76-67	14	7	2	5	! 31:10	7:03	1:47	18	20	16	18	12	17	20	8
Jan. 7	*at Wyoming	W	80-75	8	3	17	9	27:35	7:20	5:05	28	28	20	16	6	8	21	17
Jan. 10	*NEVADA	W	74-65	22	0	0	0	! 39:35	0:00	0:25	26	24	14	14	13	17	17	24
Jan. 14	*NEW MEXICO	L	67-76	2	13	5	3	1:26	35:17	3:17	28	34	8	14	8	2	22	5
Jan. 18	*at Colorado State	ot-W	82-76	7	9	6	7	13:27	29:03	2:30	28	28	20	10	6	9	27	15
Jan. 21	*at Air Force	W	70-60	18	5	1	2	! 29:06	9:44	1:10	32	30	10	4	18	0	17	14
Jan. 25	*UTAH STATE	W	85-75	20	1	0	2	! 38:48	1:00	0:12	28	34	14	17	17	12	45	17
Jan. 28	*SAN JOSE STATE	W	72-51	27	2	2	2	! 36:50	1:25	1:45	32	24	16	2	14	8	19	19
Jan. 31	*at Nevada	L	66-75	7	9	12	16	10:04	23:31	6:25	20	26	8	13	6	7	29	1
Feb. 3	*BOISE STATE	W	72-52	25	4	2	2	! 34:32	2:15	3:13	32	32	15	11	11	2	31	16
Feb. 8	*at Utah State	W	63-61	16	5	0	1	! 32:17	6:29	1:14	30	26	13	17	12	11	30	9
Feb. 11	*UNLV	W	82-71	23	0	0	0	! 39:42	0:00	0:18	30	30	10	21	22	11	33	23
Feb. 15	*at Fresno State	W	45-43	7	5	5	12	28:13	7:24	4:23	22	24	8	11	5	8	14	10
Feb. 21	*COLORADO STATE	W	77-58	25	2	1	3	! 37:16	1:11	1:33	30	34	15	11	9	8	35	19
Feb. 25	*at New Mexico	W	73-71	6	13	3	16	13:48	22:59	3:13	22	26	12	9	11	5	19	15

Caps denotes home game. ! - Game in which San Diego State never trailed in the second half. Red - Game in which San Diego State never trailed. D - Game what was played during the day (tip prior to 5 p.m. local time). # - Maui Jim Maui Invitational (Lahaina Givic Center; Lahaina, Maui). ^ - Jerry Colangelo Classic (Footprint Center; Phoenix, Ariz.). * – Mountain West Game. + - Mountain West Men's Basketball Championship (Thomas & Mack Center; Las Vegas, Nevada).

LARGEST LEADS/DEFICITS

LEADS AND DEFICITS	SEASON	MOUNTAIN WEST GAME
SDSU Biggest Halftime Lead	30, vs. Occidental (12-2-22)	22, vs. Boise State* (2-3-23)
SDSU Biggest Halftime Lead Lost	9, vs. Arkansas (11-23-22)	2, at Nevada* (1-31-23)
SDSU Biggest Halftime Lead Lost in a Loss	9, vs. Arkansas (11-23-22)	2, at Nevada* (1-31-23)
SDSU Biggest Halftime Deficit	10 - two times, last: at New Mexico* (2-25-23)	10 - two times, last: at New Mexico* (2-25-23)
SDSU Biggest Halftime Deficit Overcome	10 - two times, last: at New Mexico* (2-25-23)	10 - two times, last: at New Mexico* (2-25-23)
SDSU Biggest Halftime Deficit Overcome for Victory	10, at New Mexico* (2-25-23)	10, at New Mexico* (2-25-23)
SDSU Biggest Lead	43, vs. Occidental (12-2-22)	27, vs. San Jose State* (1-28-23)
SDSU Biggest Lead Lost	13, vs. Arkansas (11-23-22)	8, at Wyoming* (1-7-23)
SDSU Biggest Lead Lost in a Loss	13, vs. Arkansas (11-23-22)	7, at Nevada* (1-31-23)
SDSU Biggest Deficit	21 vs. Arizona (11-22-22)	13 - two times, last: at New Mexico* (2-25-23)
SDSU Biggest Deficit Overcome	16 vs. Arizona (11-22-22)	11, vs. New Mexico* (1-14-23)
SDSU Biggest Deficit Overcome in a Victory	13, at New Mexico* (2-25-23)	13 - two times, last: at New Mexico* (2-25-23)

MISCELLANEOUS STATISTICS

	SDSU Team	Leader		Games With					Double-Doubles	
SEASON	Points	Rebounds	Assists	10+ Pts	20+Pts	30+Pts	10+Rebs	10+Ast	Point/Reb.	Point/Ast.
Cade Alger										-
Aguek Arop			1							
Jared Barnett										
Matt Bradley	12	3	7	18	3		1		1	
Triston Broughton										
Tyler Broughton										
Lamont Butler	2		10	10	1					
Miles Byrd										
Demarshay Johnson Jr.										
Keshad Johnson	2	10		11			3		2	
Cam Lawin										
Jaedon LeDee	3	7		6	1		2		1	
Nathan Mensah	2	13		6			3		2	
Micah Parrish	1	1	1	7						
Elijah Saunders		1								
Adam Seiko	3	1	1	5	2					
Darrion Trammell	4		18	13	3					
CAREER	SDSU Team Points		Acciete	Games With 10+ Pts		3∩⊥Pte	10+Rohs	10±Ast	Double-Doubles Point /Reh	
CAREER	SDSU Team Points	Leader Rebounds	Assists	Games With 10+ Pts	20+Pts	30+Pts	10+Rebs	10+Ast	Double-Doubles- Point/Reb.	Point/Ast
Cade Alger		Rebounds		10+ Pts		30+Pts	10+Rebs	10+Ast		
Cade Alger Aguek Arop			Assists 4			30+Pts	10+Rebs	10+Ast		
Cade Alger Aguek Arop Jared Barnett	Points	Rebounds 4	4	10+ Pts 4	20+Pts	30+Pts		10+Ast	Point/Reb.	
Cade Alger Aguek Arop Jared Barnett Matt Bradley		Rebounds		10+ Pts		30+Pts 1	10+Rebs 5	10+Ast		
Cade Alger Aguek Arop Jared Barnett Matt Bradley Triston Broughton	Points	Rebounds 4	4	10+ Pts 4	20+Pts	30+Pts 1		10+Ast	Point/Reb.	
Cade Alger Aguek Arop Jared Barnett Matt Bradley Triston Broughton Tyler Broughton	Points 31	Rebounds 4	4 20	10+ Pts 4 115	20+Pts	30+Pts		10+Ast	Point/Reb.	
Cade Alger Aguek Arop Jared Barnett Matt Bradley Triston Broughton Tyler Broughton Lamont Butler	Points	Rebounds 4	4	10+ Pts 4	20+Pts 38	30+Pts		10+Ast	Point/Reb.	
Cade Alger Aguek Arop Jared Barnett Matt Bradley Triston Broughton Tyler Broughton Lamont Butler Miles Byrd	Points 31	Rebounds 4	4 20	10+ Pts 4 115	20+Pts 38	30+Pts 1		10+Ast	Point/Reb.	
Cade Alger Aguek Arop Jared Barnett Matt Bradley Triston Broughton Tyler Broughton Lamont Butler Miles Byrd Demarshay Johnson Jr.	Points 31 4	Rebounds 4 18	4 20 14	10+ Pts 4 115 22	20+Pts 38	30+Pts 1	5	10+Ast	Point/Reb.	
Cade Alger Aguek Arop Jared Barnett Matt Bradley Triston Broughton Tyler Broughton Lamont Butler Miles Byrd Demarshay Johnson Jr. Keshad Johnson	Points 31	Rebounds 4	4 20	10+ Pts 4 115	20+Pts 38	30+Pts 1		10+Ast	Point/Reb.	
Cade Alger Aguek Arop Jared Barnett Matt Bradley Triston Broughton Tyler Broughton Lamont Butler Miles Byrd Demarshay Johnson Jr. Keshad Johnson Cam Lawin	Points 31 4 33	Rebounds 4 18	4 20 14	10+ Pts 4 115 22 23	20+Pts 38 1	30+Pts 1	5	10+Ast	Point/Reb.	
Cade Alger Aguek Arop Jared Barnett Matt Bradley Triston Broughton Tyler Broughton Lamont Butler Miles Byrd Demarshay Johnson Jr. Keshad Johnson Cam Lawin Jaedon LeDee	Points 31 4 33 33 33	Rebounds 4 18 18 16 7	4 20 14	10+ Pts 4 115 22 23 14	20+Pts 38	30+Pts	5 7 2	10+Ast	Point/Reb. 5 4 1	
Cade Alger Aguek Arop Jared Barnett Matt Bradley Triston Broughton Tyler Broughton Lamont Butler Miles Byrd Demarshay Johnson Jr. Keshad Johnson Cam Lawin Jaedon LeDee Nathan Mensah	Points 31 4 33	Rebounds 4 18 18 16	4 20 14 3	10+ Pts 4 115 22 23 23 14 33	20+Pts 38 1 2	30+Pts	5 7 2 18	10+Ast	Point/Reb.	
Cade Alger Aquek Arop Jared Barnett Matt Bradley Triston Broughton Tyler Broughton Lamont Butler Miles Byrd Demarshay Johnson Jr. Keshad Johnson Cam Lawin Jaedon LeDee Nathan Mensah Micah Parrish	Points 31 4 3 3 3 3 8	Rebounds 4 18 16 7 49	4 20 14 3	10+ Pts 4 115 22 23 14	20+Pts 38 1	30+Pts	5 7 2	10+Ast	Point/Reb.	
Cade Alger Aguek Arop Jared Barnett Matt Bradley Triston Broughton Tyler Broughton Lamont Butler Miles Byrd Demarshay Johnson Jr. Keshad Johnson Cam Lawin Jaedon LeDee Nathan Mensah	Points 31 4 3 3 3 3 8	Rebounds 4 18 16 7 49	4 20 14 3	10+ Pts 4 115 22 23 23 14 33	20+Pts 38 1 2	30+Pts	5 7 2 18	10+Ast	Point/Reb.	

SEASON BESTS

DUNKS		Gm. High	Jaedon LeDee at Utah State* (2-8-23)	Lamont Butler vs. Kennesaw State (12-12-22)
Keshad Johnson		3	Keshad Johnson vs. Utah State* (1-25-23)10	Darrion Trammell at Stanford (11-15-22)
Nathan Mensah		3	Keshad Johnson at Air Force* (1-21-23)10	Nathan Mensah vs. Brigham Young (11-11-22)
Jaedon LeDee		2	Matt Bradlev vs. Nevada* (1-10-23)	Lamont Butler vs. Cal State Fullerton (11-7-22)
Aguek Arop	9	3	Nathan Mensah vs. Brigham Young (11-11-22)10	Lamont Butler vs. Colorado State* (2-21-23)
Lamont Butler	3	1		Matt Bradley at Fresno State* (2-15-23)
Elijah Saunders	3	2	TOP ASSISTS PERFORMANCES	Darrion Trammel at Fresno State* (2-15-23)
Demarshay Johnson Jr.	2	2	Matt Bradley vs. Occidental (12-2-22)	Matt Bradley at Utah State* (2-8-23)
Micah Parrish	2	2	Matt Bradley at New Mexico* (2-25-23)	Matt Bradley at Utah State* (2-8-23) Micah Parrish at Colorado State* (1-18-23) Darrion Trammell at Colorado State* (1-18-23)
Miles Byrd	2	1	Lamont Butler vs. UNLV* (2-11-23)	Darrion Trammell at Colorado State* (1-18-23)
Matt Bradley		1	Darrion Trammell vs. Boise State* (2-3-23)	Keshad Johnson vs. Nevada* (1-10-23) 3
TOTAL	82	7	Matt Bradley at Colorado State* (1-18-23)7	Darrion Trammell at UNLV* (12-31-22)
			Darrion Trammell vs. UNLV* (2-11-23)	Darrion Trammell vs. UC San Diego (12-20-22)
TOP SCORING PERFORMANCES			Darrion Trammell at Colorado State* (1-18-23)6	Darrion Trammell vs. UC San Diego (12-20-22)
Matt Bradley vs. Air Force* (12-28-22)			Miles Byrd vs. Occidental (12-2-22)	Matt Bradley vs. Arkansas (11-23-22)
Adam Seiko vs. Utah State* (1-25-23)		25	Lamont Butler vs. Stanford (11-15-22)	Jaedon LeDee vs. Arizona (11-22-22)
Lamont Rutler at Wyomina* (1-7-73)		23	Darrion Trammell at Stanford (11-15-22)6	Darrion Trammell vs. Arizona (11-22-22)
Matt Bradley at UNLY" (12-31-22) Matt Bradley vs. Arkansas (11-23-22) Jaedon LeDee vs. Brigham Young (11-11-22)			Lamont Butler vs. Cal State Fullerton (11-7-22)	Darrion Trammell vs. Arizona (11-22-22) 3 Aguek Arop at Stanford (11-15-22) 3 Micah Parrish vs. Brigham Young (11-11-22) 3 Darrion Trammell vs. Cal State Fullerton (11-7-22) 3
Matt Bradley vs. Arkansas (11-23-22)				Micah Parrish vs. Brigham Young (11-11-22)
Jaedon LeDee vs. Brigham Young (11-11-22)		23	TOP 3-POINT FG PERFORMANCES	Darrion Trammell vs. Cal State Fullerton (11-7-22)
Darrion Irammell at UNLV* (12-31-22)			Adam Seiko vs. Utah State* (1-25-23)7	
Darrion Trammell vs. Arizona (11-22-22)			Adam Seiko vs. UNLV* (2-11-23)6	GAMES MISSED
Darrion Trammell vs. Brigham Young (11-11-22)			Matt Bradley vs. Air Force* (12-28-22)	Miles Byrd
Adam Seiko vs. Occidental (12-2-22)		20	Matt Bradley vs. Air Force* (12-28-22) 6 Adam Seiko vs. Occidental (12-2-22) 6	Cade Alaer
Lamont Butler at Colorado State* (1-18-23)			Lamont Butler at Wyoming* (1-7-23)5	I vier Broughton
Micah Parrish vs. Kennesaw State (12-12-22)			Lamont Butler at Wyoming* (1-7-23)	Jared Barnett
Matt Bradley vs. Troy (12-5-22)			Darrion Trammell at New Mexico* (2-25-23)	Triston Broughton
			Darrion Trammell at UNLV* (12-31-22)	Aguek Arop
TOP REBOUNDING PERFORMANCES			Darrion Trammell vs. UC San Diego (12-20-22)	Aguek Arop Adam Seiko
Jaedon LeDee vs. UC San Diego (12-20-22)		12	Matt Bradley vs. Ohio State (11-Ž1-22)	Demarshav Johnson Jr
Nathan Mensah vs. UNLV* (2-11-23)		11	Darrion Trammell vs. Cal State Fullerton (11-7-22)	Darrion Trammell 1
Nathan Mensah at UNLV* (12-31-22)				* - conference game. ^ - conference tournament game. red - career high
Keshad Johndon at New Mexico* (2-25-23)		10	TOP STEALS PERFORMANCES	
Keshad Johnson at Fresno State* (2-15-23)		10	Lamont Butler vs. Brigham Young (11-11-22)6	
			· · · ·	•

SEASON/CAREER HIGHS

#0 • KESHAD JOHNSON

	Season	Career
Points	16 vs. San Jose State*, 1-28-23	16 vs. San Jose State*, 1-28-23
Rebounds	10 - 4x; last: at New Mexico*, 2-25-23	13 vs. San Jose State*, 2-8-21
Assists	2 - 5x; last: vs. UNLV*, 2-11-23	4 vs. UC San Diego, 12-22-21
Steals	3 vs. Nevada*, 1-10-23	3 - 3x; last: vs. Nevada*, 1-10-23
Blocked Shots	2 - at New Mexico*, 2-25-23	3 - 2x; last: at Nevada*, 3-5-22
Minutes	35:16 vs. Arkansas, 11-23-22	42:06 vs. Fresno State*, 3-3-22
10+ Scoring Games	11 times (8-3)	23 times (20-3)
10+ Rebounding Games	3 times (3-0)	7 times (7-0)
Double-Doubles	2 times (2-0)	4 times (4-0)

#2 • ADAM SEIKO

	Season	Career
Points	25 vs. Utah State* (1-26-23)	25 vs. Utah State* (1-26-23)
Rebounds	5 vs. Ohio State, 11-21-22	7 at UNLV*, 1-1-22
Assists	3 at Wyoming* (1-7-23)	5 - 2x; last: vs. San Jose State*, 2-8-21
Steals	2 vs. Troy (12-5-22)	3 vs. Jackson State, 11-27-18
Blocked Shots	• • •	1 at New Mexico*, 2-5-19
Minutes	28:52 at Wyoming* (1-7-23)	38:06 at UNLV*, 1-1-22
20+ Scoring Games	2 times (2-0)	2 times (2-0)
10+ Scoring Games	5 times (4-1)	14 times (12-2)

#3 • MICAH PARRISH

	Season	Career
Points	19 vs. Kennesaw State, 12-12-22	20 - 3x; last Wright State#, 3-3-22
Rebounds	6 - 2x; last: at Utah State*, 2-8-23	12 - 3x; last: at West Virginia#, 11-9-21
Assists	2 - 4x; last: at New Mexico*, 2-25-23	4 - 5x; last: at Robert Morris#, 2-11-22
Steals	3 - 2x; last: at Colorado State*, 1-18-23	4 - 7x; last: vs. IUPUI#, 3-1-22
Blocked Shots	2 vs. UC San Diego, 12-20-22	2 - 5x; last: vs. UC San Diego, 12-20-22
Minutes	29:45 at Colorado State*, 1-18-23	48:09 at Milwaukee#, 2-20-21
20+ Scoring Games		3 times (1-2)
10+ Scoring Games	7 times (6-1)	40 times (23-17)
10+ Rebounding Games		5 times (0-5)
Double-Doubles		4 times (0-4)

#4 • JARED BARNETT

	Season	Career
Points	3 vs. Occidental, 12-2-22	3 vs. Occidental, 12-2-22
Rebounds	2 vs. Occidental, 12-2-22	2 vs. Occidental, 12-2-22
Assists	2 vs. Kennesaw State, 12-12-22	vs. Kennesaw State, 12-12-22
Steals	1 vs. Occidental, 12-2-22	1 - 6x; last: vs. Occidental, 12-2-22
Blocked Shots		
Minutes	11:13 vs. Occidental, 12-2-22	11:13 vs. Occidental, 12-2-22
		•

#5 • LAMONT BUTLER

	Season	Career
Points	23 at Wyoming* (1-7-23)	23 at Wyoming* (1-7-23)
Rebounds	7 vs. UNLV* (2-11-23)	7 vs. UNLV* (2-11-23)
Assists	7 vs. UNLV* (2-11-23)	7 vs. UNLV* (2-11-23)
Steals	6 vs. Brigham Young, 11-11-22	6 vs. Brigham Young, 11-11-22
Blocked Shots	1 - 2x; last: vs. UC Irvine, 11-29-22	1 - 7x; last: vs. UC Irvine, 11-29-22
Minutes	36:12 at Utah State* (2-8-23)	36:12 at Utah State* (2-8-23)
20+ Scoring Games	1 time (1-0)	1 time (1-0)
10+ Scoring Games	11 times (10-1)	23 times (19-4)

#11 • DEMARSHAY JOHNSON JR.

	Season	Career
Points	8 vs. Occidental, 12-2-22	8 vs. Occidental, 12-2-22
Rebounds	3 vs. Occidental, 12-2-22	3 vs. Occidental, 12-2-22
Assists	1 vs. Occidental, 12-2-22	1 vs. Occidental, 12-2-22
Steals		
Blocked Shots	1 vs. Occidental, 12-2-22	1 vs. Occidental, 12-2-22
Minutes	13:54 vs. Occidental, 12-2-22	13:54 vs. Occidental, 12-2-22
10+ Scoring Games		

#12 • DARRION TRAMMELL

	Season	Career
Points	21 - 3x; last: at UNLV*, 12-31-22	39 vs. Abilene Christian+, 3-11-22
Rebounds	6 at UNLV*, 12-31-22	8 vs. Utah Valley+, 1-12-22
Assists	7 vs. Boise State*, 2-3-23	13 vs. Portland+, 12-30-20
Steals	4 at Stanford, 11-15-22	6 - 3x; last: at Stanford, 11-15-22
Blocked Shots	2 vs. UNLV* (2-11-23)	2 - 2x; last vs. UNLV* (2-11-23)
Minutes	35:46 vs. Troy (12-5-22)	41 at Cal Baptist+, 1-17-22
20+ Scoring Games	3 times (2-1)	25 times (14-11)
10+ Scoring Games	13 times (10-3)	62 times (42-20)
10+ Assist Games		1 time (1-0)
Double-Doubles		1 time (1-0)

#13 • JAEDON LeDEE

	Season	Career
Points	23 vs. Brigham Young, 11-11-22	23 vs. Brigham Young, 11-11-22
Rebounds	12 vs. UC San Diego, 12-20-22	12 vs. UC San Diego, 12-20-22
Assists	3 - 3x; last: vs. UC San Diego, 12-20-22	3 - 3x; last: vs. UC San Diego, 12-20-22
Steals	3 vs. Arizona, 11-22-22	3 - 2x; last: vs. Arizona, 11-22-22
Blocked Shots	1 - 6x; last: at New Mexico*, 2-25-23	4 vs. Purdue Fort Wayne@, 11-11-18
Minutes	28:35 vs. Brigham Young, 11-11-22	24 vs. UC Irvine&, 11-21-19
20+ Scoring Games	1 time (1-0)	2 times (1-1)
10+ Scoring Games	6 times (6-0)	14 times (10-4)
10+ Rebounding Games	2 times (2-0)	2 times (2-0)

#14 • CADE ALGER

	Season	Career
Points	3 - 2x; last: vs. Occidental, 12-2-22	6 vs. Wyoming, 1-30-21
Rebounds	2 vs. Occidental, 12-2-22	2 - 2x; last: vs. Occidental, 12-2-22
Assists		
Steals		1 - 2x; last: vs. Long Beach State, 11-30-21
Blocked Shots		1 vs. UNLV, 1-24-22
Minutes	5:08 vs. Occidental, 12-2-22	5:08 vs. Occidental, 12-2-22
10+ Scoring Games		

#20 • MATT BRADLEY

	Season	Career
Points	27 vs. Air Force*, 12-28-22	30 at Wyoming*, (2-28-22)
Rebounds	10 vs. Nevada*, 1-10-23	10 - 5x; last: vs. Nevada*, 1-10-23
Assists	8 vs. Occidental, 12-2-22	8 vs. Occidental, 12-2-22
Steals	3 - 4x; last: at Fresno State*, 2-15-23	4 vs. Colorado~, 3-13-19
Blocked Shots	2 vs. UC San Diego, 12-20-22	2 - 3x; last: vs. UC San Diego, 12-20-22
Minutes	35:29 - 2x; last: at UNLV*, 12-31-22	42 vs. Washington~, 1-11-20
20+ Scoring Games	3 times (2-1)	38 times (21-17)
10+ Scoring Games	19 times (15-4)	116 times (60-56)
10+ Rebounding Games	1 time (1-0)	5 times (3-2)
Double-Doubles	1 times (1-0)	5 times (3-2)

#21 • MILES BYRD

	Season	Career
Points	8 vs. Occidental, 12-2-22	8 vs. Occidental, 12-2-22
Rebounds	1 - 2x; last: vs. UC San Diego, 12-20-22	1 - 2x; last: vs. UC San Diego, 12-20-22
Assists	6 vs. Occidental, 12-2-22	6 vs. Occidental, 12-2-22
Steals	1 - 2x; last: vs. Kennesaw St., 12-12-22	1 - 2x; last: vs. Kennesaw St., 12-12-2
Blocked Shots		
Minutes	19:35 vs. Occidental, 12-2-22	19:35 vs. Occidental, 12-2-22
10+ Scoring Games		

#25 • ELIJAH SAUNDERS

	Season	Career
Points	6 vs. Kennesaw State, 12-12-22	6 vs. Kennesaw State, 12-12-22
Rebounds	8 vs. Occidental, 12-2-22	8 vs. Occidental, 12-2-22
Assists	3 - 2x; last: vs. Kennesaw St., 12-12-22	3 - 2x; last: vs. Kennesaw St., 12-12-22
Steals		
Blocked Shots	1 vs. Occidental, 12-2-22	1 vs. Occidental, 12-2-22
Minutes	24:58 vs. Occidental, 12-2-22	24:58 vs. Occidental, 12-2-22
10+ Scoring Games		

* - Mountain West game; ^ - Mountain West Tournament game; ~ - at California; # - at Oakland; @ - at Ohio State; + - at Seattle U; & - at TCU

SEASON/CAREER HIGHS

#31 • NATHAN MENSAH

	Season	Career
Points	18 vs. UC Irvine, 11-29-22	19 vs. UC San Diego, 12-22-21
Rebounds	11 - 2x; last vs. UNLV* (2-11-23)	15 at Arizona State, 12-10-20
Assists	2 - 4x; last: at Fresno State* (2-15-23)	4 vs. San Jose State*, 3-2-19
Steals	4 vs. Brigham Young, 11-11-22	5 vs. New Mexico*, 1-31-22
Blocked Shots	4 - 2x; last: at Fresno State* (2-15-23)	6 vs. Saint Mary's, 12-22-20
Minutes	30:38 vs. Troy (12-5-22)	34:12 vs. Utah State*, 2-15-22
10+ Scoring Games	6 times (6-0)	34 times (29-5)
10+ Rebounding Games	3 times (3-0)	18 times (16-2)
Double-Doubles	2 time (2-0)	8 times (7-1)

#33 • AGUEK AROP

Season	Career
12 at UNLV*, 12-31-22	14, at Air Force*, 1-22-21
6 at New Mexico*, 2-25-23	8 - 3x; last: at Colorado State*, 2-4-22
4 vs. Saint Mary's, 12-10-22 2	4 vs. Saint Mary's, 12-10-22
3 at Stanford, 11-15-22	4 - 2x; last:: at UNLV*, 1-1-22
2 - 2x; last: vs. Boise State*, 2-3-23	3 - 9x; last: vs. San Jose State*, 1-28-23
28:09 vs. Arkansas, 11-23-22	30:34 vs. Creighton, 3-17-22
1 time (1-0)	6 times (5-1)
	12 at UNLV*, 12-31-22 6 at New Mexico*, 2-25-23 4 vs. Saint Mary's, 12-10-22 2 3 at Stanford, 11-15-22 2 - 2x; last: vs. Boise State*, 2-3-23 28:09 vs. Arkansas, 11-23-22

* - Mountain West game; ^ - Mountain West Tournament game

LARGEST SAN DIEGO STATE RUNS (runs of at least 10-0)

Date	Opponent	Run	H Ti	me Elapsed	SDSU First Scored	Opponent Scored	SDSU FGM-A	SDSU 3FG-A	SDSU FTM-A	Opp. FGM-A	Opp. 3FG-A	Opp. FTM-A	San Diego State Points By:
Nov. 7	CAL STATE FULLERTON	13-0	2nd	3:43	18:44	15:01	5-8	2-3	1-2	0-3	0-3	0-0	Butler 5, Johnson 3, Trammell 3, Bradley 2
Nov. 11	BRIGHAM YOUNG	12-0	1 st	2:46	14:32	11:46	3-6	1-3	5-5	0-2	0-0	0-0	Parrish 5, LeDee 4, Trammell 3
Nov. 15	at Stanford	10-0	1 st	1:56	14:22	12:26	3-3	3-3	1-1	0-5	0-0	0-0	Parrish 4, Johnson 3, Butler 3
Nov. 23	#vs. Arkansas	11-0	1 st	5:03	9:47	5:44	3-5	0-1	5-7	0-6	0-3	0-0	Bradley 4, LeDee 4, Butler 3
Dec. 2	OCCIDENTAL	13-0	1st/2nd	3:35	0:59/1st	17:19/2nd	5-8	3-3	0-0	0-5	0-1	0-0	Bradley 6, Byrd 3, Johnson 2, Mensah 2
Dec. 5	TROY	11-0	2nd	6:14	10:24	4:10	4-8	2-3	1-1	0-9	0-1	0-0	Butler 3, Seiko 3, Arop 2, Bradley 2, Trammell 1
Dec. 12	KENNESAW STATE	11-0	1 st	3:30	11:03	7:33	4-9	1-7	2-2	0-5	0-2	0-0	Butler 5, Bradley 2, Johnson 2, Mensah 2
		10-0	2nd	2:36	14:16	11:40	2-2	0-0	6-6	0-4	0-2	0-0	LeDee 8, Trammell 2
Dec. 20	UC SAN DIEGO	11-0	1 st	4:23	18:18	13:55	5-7	1-2	0-0	0-4	0-2	0-0	Johnson 4, Buter 3, Bradley 2, Trammell 2
Dec. 28	*AIR FORCE	13-0	1 st	4:05	18:23	14:18	5-7	2-4	1-1	0-4	0-1	0-0	Johnson 5, Bradley 3, Trammell 2, Mensah 2
Jan. 10	*NEVADA	10-0	1 st	3:27	19:35	16:08	4-7	2-4	0-0	0-4	0-2	0-0	Johnson 5, Butler 3, Mensah 2
Jan. 25	*UTAH STATE	18-0	1 st	6:00	12:47	6:47	6-10	4-5	2-2	0-8	0-8	0-0	Seiko 12, Butler 2, LeDee 2, Mensah 2
Jan. 28	*SAN JOSE STATE	11-0	1st/2nd	6:05	4:15/1st	18:10/2nd	5-7	0-2	1-4	0-7	0-0	0-2	Johnson 6, Bradley 2, Mensah 2, Arop 1
		13-0	2nd	4:21	5:06	0:45	3-4	3-3	4-4	0-5	0-3	0-1	Butler 3, LeDee 3, Seiko 3, Arop 2, Johnson 2
Feb. 3	*BOISE STATE	14-0	1 st	3:39	9:26	5:47	5-7	2-4	2-2	0-4	0-0	0-0	Mensah 6, Seiko 6, Johnson 2
Feb. 8	*at Utah State	12-0	1 st	3:05	12:47	9:42	4-7	2-3	2-2	0-3	0-2	0-0	Parrish 3, Trammell 3, Arop 2, Bradley 2, LeDee 2
Feb. 11	*UNLV	14-0	1 st	3:22	12:07	8:45	5-5	2-2	2-3	0-3	0-2	0-0	Mensah 3, Parrish 3, Seiko 3, Bradley 2, Butler 2, Johnson 1

Caps denotes home game. D - Game what was played during the day. # - Maui Jim Maui Invitational (Lahaina, Maui). @ - Jerry Colangelo Classic (Phoenix, Ariz.). * — Mountain West Game. + - Mountain West Men's Basketball Championship (Thomas & Mack Center; Las Vegas, Nevada).

MISCELLANEOUS STATISTICS

San Diego State's Record When...

	2022-23	Dutcher	SDSU	
Category	Season		Streak	Note CDCU: 27.0: In Let 20. CC C: In Let (0 and (4.4): In Let 70 have a more 14 more than the demonstrate the Mark (1.14.20)
Home Away	<u>14-1</u> 8-1	81-10 39-22	Won 5 Won 3	SDSU is 37-2 in its last 39, 55-5 in its last 60 and 64-6 in its last 70 home games; 16-game homecourt win streak snapped vs. New Mexico (1-14-23) SDSU is 31-8 in its last 39 road games and 94-51 in its last 145 road games; Aztecs are 91-41 in last 132 road games vs. non-AP top 25 teams.
Neutral	1-3	21-13	Lost 3	Aztecs have wan 54 of the last 84 games at neutral sites (54-30); Wan four of last nine meetings with AP Top 25 teams
Scoring First	17-2	99-22	Won 7	SDSU is 216-56 in its last 272 games in which it has scored first. Last loss: vs. New Mexico (1-14-23)
Opponent Scores First	7-3	43-23	Won 2	SDSU is 32-11 in its last 43 and 114-49 in its last 163 games in which the opponent has scored first
Leading at Half Trailing at Half	<u>18-2</u> 5-2	122-15 18-27	Won 4 Won 3	SDSU is 53:4 in its last 57; 91-7 in its last 98 and 185:23 in its last 208 games when ahead at half; 148-9 in last 157 at home when leading at half SDSU is 23:38 the last 61 times trailing at the half and 48:67 since the start of '10-11
Tied at Half	0-1	1-3	Lost 1	SDSU is 2-30 the last of nines italing at the lath and 4-37 since the start of 10-11
			2001 1	
Leading with 5:00 Left	19-1	129-9	Won 16	Won 382 of last 396; 164-game win streak snapped vs. Boise (2-27-16); Last loss before 164-game win streak: at WYO (1-9-10); 37-game streak snapped vs. Creighton (3-17-22)
Trailing with 5:00 Left	4-3	10-32	Won 1	SDSU is 17-75 in its last 92; Last wins: at Colorado State (1-19-23), at Wyoming (1-7-23), vs. UC Irvine (11-29-22), vs. Brigham Young (11-11-22), vs. Fresno State (3-4-22)
Tied with 5:00 Left	0-1	3-4	Lost 3	SDSU is 6-7 in last 12 outings SDSU is 24.4 is its Last 29 is OT. Last last up Advance (11.92.29). Were last size OT have some
In Overtime	1-1	3-2	Won 1	SDSU is 24-4 in its last 28 in OT; Last loss: vs. Arkansas (11-23-22); Won last nine OT home games
SDSU Outrebounds Opp.	19-2	104-12	Won 5	SDSU is 56-3 in its last 59; 73-4 in its last 77; 135-19 in its last 154 and 245-38 in its last 283 games
SDSU is Outrebounded	4-3	32-33	Won 2	SDSU is 22-18 in its last 40 and 72-63 in its last 135 games when outrebounded; Last win: at Fresno State (2-15-23)
SDSU Commits Fewer TOs	16-2	98-18	Won 12	SDSU is 70-12 in its last 82 and 143-25 in its last 168 when committing fewer turnovers. Last loss: vs. Arkansas (11-23-22)
Opp. Commits Fewer TOs	6-2	32-23	Won 3	SDSU is 95-57 in its last 152 games when committing more turnovers; Last win: at New Mexico (2-25-23)
SDSU More FT Attempts	17-1	92-8	Won 15	SDSU is 63-3 in its last 66 and 230-33 in its last 263 games in the category. Last loss: vs. Arizona (11-22-22)
Opp. More FT Attempts	6-4	46-32	Won 3	SDSU is 89-63 in its last 152 games in this category. Last win: at New Mexico (2-25-23)
SDSU Shoots Better than Opp.	18-1	119-8	Won 15	SDSU is 37-2 in last 39; 91-4 in last 95; 121-8 in last 129; 281-18 in last 299 with higher FG pct. Last loss: vs. Arkansas (11-23-22)
Opp. Shoots Better than SDSU	5-4	22-37	Won 1	SDSU is 57-2 in rules 37, 71-4 in rules 75, 121-0 in rules 127, 201-10 in rules 277 with rules 10 pct. Last ross. vs. Arkansis (11-23-22)
SDSU Shoots 50% or Better	9-0	52-1	Won 40	70-game win streak snapped at California (12-8-18). Have won 96 straight at home when FG pct. >= 50.0 pct. (last loss: UNLV, 1-26-02)
SDSU Shoots Between 40-50%	10-4	65-22	Won 2	Since March 3, 2010, SDSU is 160-40 overall and 86-11 at home
SDSU Shoots 40% or Less	4-1	24-22	Won 4	SDSU is 165-31 when shooting 38.9 pct. or better (since Jan. 31, 2015); SDSU is 124-8 since Feb. 22, 2012, at home, when shooting at least 38.9 pct.
0 CL - C0% D	1.0	0.10		1 · · · · · · · · · · · · · · · · · · ·
Opp. Shoots 50% or Better Opp. Shoots Between 40-50%	1-2	3-13 49-23	Lost 1 Won 6	Last win: at Wyoming (1-7-23) Last loss: vs. New Mexico (1-14-23); Last win: at New Mexico (2-25-23)
Opp. Shoots 40% or Less	12-2	90-9	Won 9	SDSU is 68-6 in last 74; 299-39 in last 338 times the opponent has shot 40 pct. or less; Last loss: vs. Arkansas (11-23-22)
Opp. Shoots 35% or Less	5-0	42-2	Won 6	Had won 35 straight until vs. Boise State (1-22-22); Prior last loss in the category was at CSU (2-25-17); SDSU 38-1 in last 39 gms. at Viejas dating back to 12-18-15 (GCU)
SDSU Bench Outscores Opp.	19-4	92-22	Won 6	SDSU is 71-14 in its last 85 and 219-46 in this category since the beginning of the 2010-11 season; Aztecs are 187-42 in last 229 games
Opp. Bench Outscores SDSU	3-1	46-22	Won 3	SDSU is 102-56 in this category since the beginning of the 2010-11 season
SDSII Seeres Less Three 40	1.0	2 14	Wen 1	SDSU is 26-44 in its last 70 games when scoring less than 60 points; Last wins: at Fresno State (2/15/23), vs. Fresno State (3-10-22) - snapped 9-game losing streak
SDSU Scores Less Than 60 SDSU Scores At Least 60 & Less Than 70	1-0	<u>3-16</u> 37-19	Won 1 Won 1	SDSU is 20-44 in its last 70 games when scoring less man of points, Last while a rresno state (2/15/23), vs. rresno state (3-10-22) - shapped 9-game losing streak SDSU is 93-42 in its last 135 games. Last loss: at Nevada (1-31-23); 70-4 since March 15, 2019
SDSU Scores Between 70-79	10-2	53-7	Won 9	SDSU is 55-7 in last 62, 142-15 in its last 157 when scoring 70-79; 31-game win streak snapped vs. Arizona (11-22-22); 53-3 at home in last 56
SDSU Scores Between 80-89	8-0	34-3	Won 27	SDSU is 55-5 in its las/ 60 games when scoring between 80-89 points
SDSU Scores Between 90-99	1-0	14-0	Won 29	The Aztecs have won 29 straight games and are 39-2 since 1999-2000 when scoring 90+ points
SDSU Scores 100+		1-0	Won 27	The Aztecs have won 27 straight games when reaching triple digits. SDSU is 4-0 in games where it has scored 100+ points since the 1999-2000 season.
Opp. Scores Less Than 50	2.0	15-1	Won 4	SDSU is 19-1 in last 20; 68-4 in last 72 in this category (losses: at UW, 12-7-14; vs. Wyo., 3-14-15; Little Rock, 11-21-15; vs. Boise 1-22-22)
Opp. Scores Less Than 50	<u>2-0</u> 10-0	76-7	Won 10	SDSU is 19-1 in tast 20; 00-4 in tast 72 in this category (tasses: at 04, 12-7-14, vs. wyo., 3-14-15; Linte Rock, 11-21-15; vs. base 1-22-22) SDSU is 85-7 in its last 92 games in the category; Last loss: vs. Boise State (3-12-22)
opp. scores less mun oo	10-0	70-7	WOILLO	SDSU is 30-7 in it is its? 72 games in the category, cash loss, v.e. doise State (3-12-22) SDSU is 139-4 the last 143 home games when holding the opponent to 60 points or less (last loss; v.s. Boise State, 1-22-22)
Opp. Scores Between 50-59	6-0	57-5	Won 6	SDSU is 57-5 in its last 62 games and 97-13 in last 10 games in this rategory
Opp. Scores Between 60-69	6-1	42-9	Won 4	SDSU is 25-3 in last 28 games; 97-31 in the category since the start of 2010-11.
Opp. Scores Between 70-79	7-3	23-15	Won 1	SDSU is 39-36 in its last 75 games when allowing between 70-79 points
Opp. Scores Between 80-89	0-1	1-11	Lost 5	SDSU is 3-16 since the beginning of the 2010-11 season in this category.
Opp. Scores Between 90-99		0-3	Lost 3	SDSU snapped a 24-game losing streak in the category by winning at TCU (3-3-12)
Opp. Scores 100+			Lost 9	The Aztecs are 0-3 in this category since the 1999-2000 season.
Wearina Black	7-2	47-28	Won 3	SDSU is 33-11 in last 44 and 90-59 in its last 149 in the black uniforms; Last worn at home: vs. Air Force (2-12-22)
Wearing Alternate Black (Red Writin		18-4	Won 4	Worn for first time of season at Colorado State (1-18-23), and again at Air Force (1-21-23), at Utah State (2-8-23) and at Fresno State (2-15-23), all wins
Wearing Red		2-0	Won 3	Aztecs are 17-5 in their last 22 when wearing red since the start of 2010-11; Last worn: vs. Nevada (1-18-20)
Wearing White	15-2	87-16	Won 5	57-7 in last 64; Last worn on the road at Stanford (11-15-22); Last neutral: vs. Arkansas (11-23-22); 15-game win streak ended vs. Utah State (3-7-20)
Wearing Retro White		3-1	Won 2	Wore vs. USD and vs. No. 2/3 Kansas in 2015-16; vs. Alabama State, Wyoming, Air Force in 2016-17; vs. Georgia and California, USU, CSU in 2017-18
Wearing Retro White Shorts		7-0	Won 7	Debuted vs. Colorado State (1-4-21)
Wearing Camouflage Wearing Pewter Gray			Lost 1 Won 2	SDSU lost to No. 9/9 Syracuse (11-11-12) Uniforms made its debut vs. USD (12-15-12); Also worn against UNLV (1-16-13), FS (2-9-13), BSU (3-13-13)
Wearing Turquoise	1-1	6-1	Lost 1	Made its debut vs. Bakersfield (11-20-14); Also vs. SD Christian (11-18-15), vs. Savannah St. (11-28-16), vs. McNeese (11-17-17), vs. Jackson St. (11-27-18),
		•	2001 1	vs. Tennessee State (11-25-19), vs. UC Irvine (11-27-20), vs. UT Arlington (11-20-21), vs. UC Irvine (11-29-22). vs. Saint Mary's (12-10-22)
On Monday	4-0	11-1	Won 10	Aztecs are 23-3 on Monday since the beginning of 2010-11. Last loss: vs. (1/1) Duke (11-19-18)
On Tuesday On Wednesday	5-2	24-8	Won 1	SDSU is 56-15 in its last 71 games played on Tuesday. Last loss: at Nevada (1-31-23)
On Wednesday On Thursday	5-1	<u>26-7</u> 17-3	Won 5 Lost 1	SDSU is 41-11 in last 52 and 71-19 in its last 90 games played on Wednesday Aztecs played just 42 Thursday games since the start of the 2010-11 season.
On Friday	3-0	17-5	Won 5	SDSU is 39-10 in its last 49 games played on the day
On Saturday	7-2	40-20	Won 4	SDSU is 97-10 m is last 77 games played on Intel aug SDSU is 94-44 in its last 138 games played on Saturday. Seven-game win streak snapped vs. UNLV (2-22-20)
On Sunday		7-1	Won 7	The Aztecs have played only 28 Sunday games since the beginning of the 2010-11 campaign (20-8)
In November	5-2	30-8	Won 1	SDSU is 64-17 in November since the beginning of the 2010-11 campaign
In December In January	6-1	24-8 34-14	Won 4	The Aztecs are 68-17 in their last 85 games played in December. Last loss: vs. Saint Mary's (12-10-22) SDSU is 62-21 in last 83 and 78-25 in last 103 January games
In February	<u>6-2</u> 6-0	34-14	Lost 1 Won 8	SDSU is 62-21 in last 63 and 78-25 in last 103 January games SDSU is 64-20 in its last 84 games played during the month
In March	0-0	17-8	Lost 2	The Aztecs are 63-25 in their last 88 March games
			2001 2	